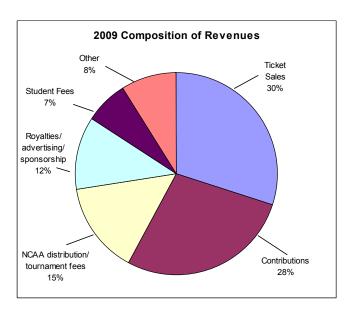
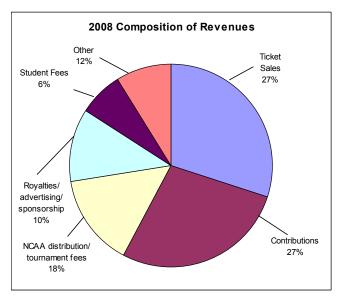
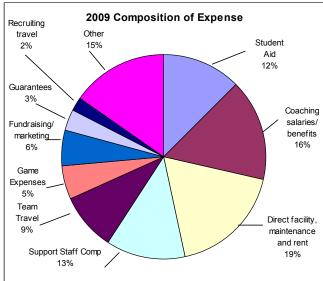
### WEST VIRGINIA UNIVERSITY DEPARTMENT OF INTERCOLLEGIATE ATHLETICS Morgantown, West Virginia

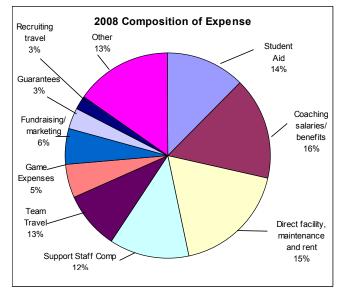
NCAA FINANCIAL REPORTING INCLUDING AGREED-UPON PROCEDURES June 30, 2009

## WEST VIRGINIA UNIVERSITY FINANCIAL STATEMENT HIGHLIGHTS COMPOSITION OF REVENUES AND EXPENSES (Unaudited) June 30, 2009 and 2008

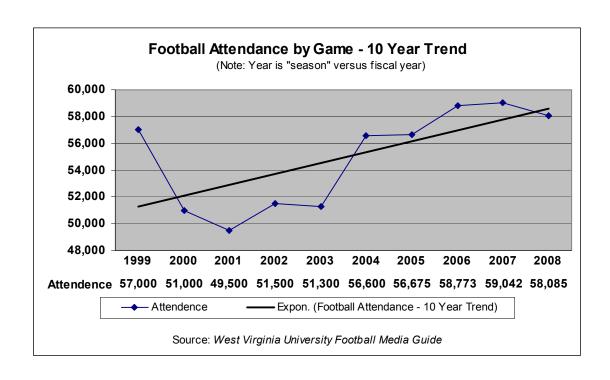


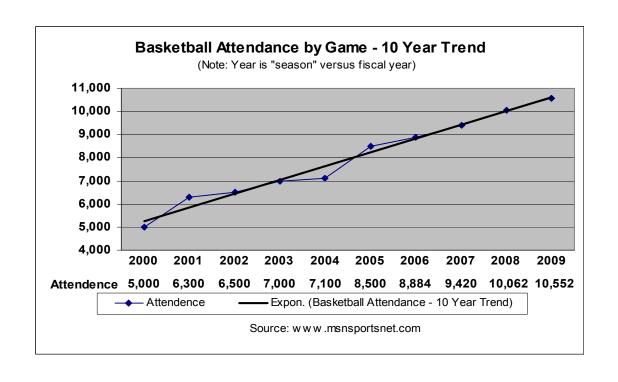




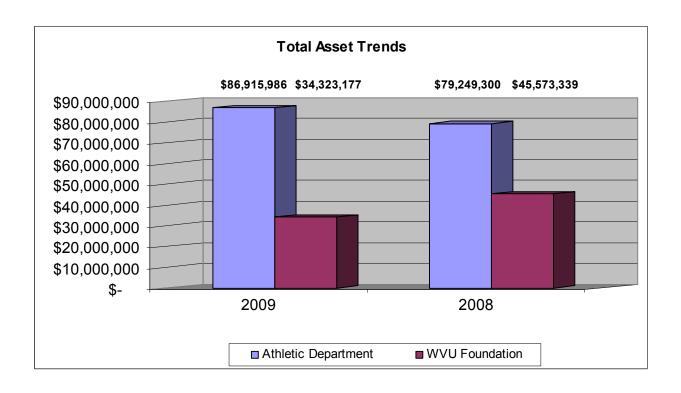


## WEST VIRGINIA UNIVERSITY FINANCIAL STATEMENT HIGHLIGHTS FOOTBALL AND BASKETBALL ATTENDANCE BY GAME 10-YEAR TREND (Unaudited)





#### WEST VIRGINIA UNIVERSITY FINANCIAL STATEMENT HIGHLIGHTS TOTAL ASSET TRENDS (Unaudited)



# WEST VIRGINIA UNIVERSITY DEPARTMENT OF INTERCOLLEGIATE ATHLETICS AND OUTSIDE ORGANIZATIONS BALANCE SHEETS (Unaudited) June 30, 2009 and 2008

	June 30, 2009			June 30, 2008			
	Athletic	Outside		Athletic	Outside		
	Department	Organizations	Total	Department	Organizations	Total	
		. <u></u>	•		. <u> </u>		
ASSETS							
Deposits with the State Treasurer	\$ 2,789,377	\$ -	\$ 2,789,377	\$ 4,016,790	\$ -	\$ 4,016,790	
Current accounts receivable	1,008,104	-	1,008,104	749,717	-	749,717	
Non-current accounts receivable	586,724	-	586,724	-	-	-	
Construction in progress	2,199,552	-	2,199,552	5,135,722	-	5,135,722	
Property, plant and equipment	107,765,096	-	107,765,096	88,500,967	-	88,500,967	
Less: accumulated depreciation	(27,432,867)	-	(27,432,867)	(19,153,896)	-	(19,153,896)	
Assets with the WVU Foundation in accounts of the Athletic Dept.:							
Deposits	-	7,263,461	7,263,461	-	6,981,156	6,981,156	
Cumulative Unavailable to Spend		105,029	105,029	-	-	-	
Gifts	-	-	-	-	69,098	69,098	
Gifts in Transit to Investment Principle	-	30,590	30,590	-	8,375	8,375	
Next year's spending distribution	-	377,362	377,362	-	1,441,381	1,441,381	
Short-term investments	-	-	-	-	5,487	5,487	
Advances	-	108,543	108,543	-	61,408	61,408	
Investments at fair value		26,308,640	26,308,640		37,006,434	37,006,434	
TOTAL ASSETS	\$ 86,915,986	\$ 34,193,625	\$ 121,109,611	\$ 79,249,300	\$ 45,573,339	\$ 124,822,639	
LIABILITIES							
Advance season ticket sales	\$ 10,132,770	s -	\$ 10,132,770	\$ 10,527,500	\$ -	\$ 10,527,500	
Other deferred revenue	ψ 10,10 <u>2,</u> 110	-	-	-	-	-	
Amounts owed to WVU	3,124,230	_	3,124,230	4,438,348	_	4,438,348	
Amounts owed to WVUF	4,400,000	_	4,400,000	-	_	-	
Accrued interest	59,340	_	59,340	59,378	_	59,378	
Accrued payroll and benefits	535,131	_	535,131	646,235	_	646,235	
Deferred compensation payable	1,322,396	2,792,986	4,115,382	1,783,132	4,137,596	5,920,728	
Bond indebtedness	32,482,528	-	32,482,528	33,082,385	-	33,082,385	
Vouchers payable	1,199,583	-	1,199,583	1,385,932	-	1,385,932	
Other liabilities	116,752	138,746	255,498	56,462	15,699	72,161	
Total liabilities	53,372,730	2,931,732	56,304,462	51,979,372	4,153,295	56,132,667	
FUND BALANCE							
Reserved	-	24,464,145	24,464,145	-	35,180,546	35,180,546	
Unreserved	33,543,256	6,797,748	40,341,004	27,269,928	6,239,498	33,509,426	
Total fund balance	33,543,256	31,261,893	64,805,149	27,269,928	41,420,044	68,689,972	
TOTAL LIABILITIES AND							
FUND BALANCE	\$ 86,915,986	\$ 34,193,625	\$ 121,109,611	\$ 79,249,300	\$ 45,573,339	\$ 124,822,639	

## WEST VIRGINIA UNIVERSITY DEPARTMENT OF INTERCOLLEGIATE ATHLETICS AND OUTSIDE ORGANIZATIONS INCOME STATEMENTS AND CHANGES IN FUND BALANCES (Unaudited)

June 30, 2009 and 2008

	June 30, 2009			June 30, 2008			
	Athletic Outside			Athletic Outside			
	Department	Organizations	Total	Department	Organizations	Total	
REVENUES COLLECTED							
Ticket sales	\$ 16,630,357	\$ -	\$ 16,630,357	\$ 14,691,173	\$ -	\$ 14,691,173	
Student fees	3,953,618	-	3,953,618	3,490,753	-	3,490,753	
Guarantees	1,297,625	-	1,297,625	1,231,582	-	1,231,582	
Contributions	596,000	14,895,852	15,491,852	105,000	14,558,736	14,663,736	
Direct state or other governmental support	100,000	-	100,000	100,000	-	100,000	
Direct facility/institutional support	102,230	-	102,230	61,562	-	61,562	
NCAA distribution/tournament fees	8,241,924	-	8,241,924	9,624,636	-	9,624,636	
Broadcast/radio/television/internet revenue	362,285	-	362,285	213,873	-	213,873	
Program sales, concession, novelty							
sales and parking	1,990,265	-	1,990,265	1,964,803	-	1,964,803	
Royalties, advertisements and sponsorships	6,466,556	-	6,466,556	5,608,873	_	5,608,873	
Camp revenue	1,073,863	_	1,073,863	1,231,223	_	1,231,223	
Endowment and investment income (loss)	-	(1,371,421)	(1,371,421)	545	1,049,511	1,050,056	
Other revenue	1,203,718	115,293	1,319,011	158,315	172,131	330,446	
Total revenues collected	42,018,441	13,639,724	55,658,165	38,482,338	15,780,378	54,262,716	
EXPENSES AND COSTS PAID							
Student aid	4,893,965	1,723,263	6,617,228	5,003,138	1,660,532	6,663,670	
Guarantees	1,816,500	-	1,816,500	1,373,500	-	1,373,500	
Coaching salaries/benefits	8,667,998	_	8,667,998	7,657,024	_	7,657,024	
Support staff compensation	5,391,433	1,294,119	6,685,552	4,531,459	1,187,268	5,718,727	
Severance payments	1,546	1,204,110	1,546	2,772	1,107,200	2,772	
Recruiting travel	746,833	399,774	1,146,607	973,105	594,290	1,567,395	
Team travel	4,844,464	-	4,844,464	6,449,326	48,828	6,498,154	
Equipment/uniforms/supplies	1,473,282	_	1,473,282	638,584	-0,020	638,584	
Game expenses	2,688,292	96,587	2,784,879	2,519,117	108,837	2,627,954	
Fundraising, marketing and promotion	2,375,985	603,369	2,979,354	2,329,059	640,928	2,969,987	
Sports camps	823,842	000,000	823,842	714,935	-	714,935	
Direct facilities, maintenance and rental	8,897,903	733,155	9,631,058	7,382,146	191,960	7,574,106	
Direct support (band)	180,342	733,133	180,342	82,914	191,900	82,914	
Medical expense and insurance	390,479	_	390,479	556,487	-	556,487	
Memberships and dues	28,041	-	28,041	23,373	-	23,373	
Other expenses	4,711,570	- 585,293	5,296,863	3,553,515	829,612	4,383,127	
•							
Total expenses and costs paid	47,932,475	5,435,560	53,368,035	43,790,454	5,262,255	49,052,709	
Excess (deficiency) of revenues							
collected over expenses and costs paid	(5,914,034)	8,204,164	2,290,130	(5,308,116)	10,518,123	5,210,007	
Net unrealized loss on investments		(8,838,555)	(8,838,555)		(2,284,094)	(2,284,094)	
CHANGE IN FUND BALANCE	(5,914,034)	(634,391)	(6,548,425)	(5,308,116)	8,234,029	2,925,913	
FUND BALANCE, BEGINNING OF YEAR	27,269,928	41,420,044	68,689,972	16,060,449	43,000,457	59,060,906	
Capital adjustment	742,321	-	742,321	4,775,971	-	4,775,971	
Transfer - Deferred Comp	-	1,314,893	1,314,893	-	-	-	
Transfer to WVU - Financial Aid	4,562,697	(4,562,697)	-	-	-	-	
Transfer to WVU - Salary Reimbursement	172,891	(172,891)	-	-	-	-	
Transfer to WVU - Capital Project/Bond Reimb.	6,709,453	(6,103,065)	606,388	-	-	-	
Cum. Effect of Adoption of Acct. Principle	-	-	-	1,057,156	-	1,057,156	
Reimbursements from WVUF	-	-	-	10,684,468	-	10,684,468	
Reimbursements to WVU from WVUF					(9,814,442)	(9,814,442)	
FUND BALANCE, END OF YEAR	\$ 33,543,256	\$ 31,261,893	\$ 64,805,149	\$ 27,269,928	\$ 41,420,044	\$ 68,689,972	