

WOMEN'S BASKETBALL

WVU ATHLETIC COMMUNICATIONS PO Box 877 | Morgantown, WV 26507-0877 304.293.2821

WVVUSPCRTS.com

2016-17 SCHEDULE/RESULTS

OVERALL:	21-10
BIG 12:	8-10
HOME:	15-3
AWAY:	2-7
NEUTRAL:	4-0

DATE	OPPONENT	TIME/RESULT
Oct. 31	Concord (exh.)	W, 104-48
Nov. 12	Charleston Southern	W, 88-38
Nov. 15	Howard	W, 95-49
Nov. 19	Coppin State	W, 69-39
Nov. 22	vs. North Carolina A&T ^	W, 80-64
Nov. 23	vs. East Carolina ^	W, 79-47
Nov. 24	vs. Auburn^	W, 56-52
Nov. 27	High Point	W, 82-59
Nov. 30	Morehead State	W, 94-53
Dec. 4	Ole Miss ^{&} (Nexstar)	W, 66-61
Dec. 10	USC Upstate	W, 91-33
Dec. 17	vs. Longwood #	W, 107-40
Dec. 21	Mount St. Mary's	W, 77-45
Dec. 29	at TCU [*]	W, 83-61
Jan. 1	at K-State [*] (Cox Kansas)	L, 86-71
Jan. 4	#2 Baylor [*] (FS2)	L, 91-56
Jan. 8	#20/24 Oklahoma (FS1)	W, 83-73
Jan. 11	at Texas Tech * (FCS Pacific)	L, 75-66
Jan. 14	#16/17 Texas	L, 73-63
Jan. 18	at Kansas * (ESPN3)	W, 62-51
Jan. 21	at #2/2 Baylor * (FSN)	L, 79-73
Jan. 25	Texas Tech	W, 89-79
Jan. 29	at #12/13 Texas * (FS1)	L, 69-54
Feb. 4	Iowa State	L, 80-55
Feb. 7	at #19/22 Oklahoma * (FCS Central)	L, 90-87 (2OT)
Feb. 11	Oklahoma State	W, 79-53
Feb. 15	#24 K-State (ROOT SPORTS)	
Feb. 18	at Iowa State *	L, 68-53
Feb. 22	TCU	W, 77-73
Feb. 25	at Oklahoma State [*]	L, 67-63
Feb. 27	Kansas * (ROOT SPORTS)	W, 73-54
Mar. 4	vs. #19 Oklahoma (FSN)+	W, 82-58
Mar. 5	vs. #12/14 Texas (FS1)*	5:00 p.m.

^ Savannah Invitational (Savannah, Ga.)
 & SEC/Big 12 Challenge
 # Played in Charleston, W.Va.

* Big 12 Conference Game

+ Phillips 66 Big 12 Championship (Oklahoma City, Okla.) <u>All times Eas</u>tern • Dates and times subject to change

MEDIA CONTACT:

Russell Luna/Associate Director
Email: Russell.Luna@mail.wvu.edu
Office: (304) 293-2821
Cell: (304) 290-6236

GAME 32 // (6) WEST VIRGINIA VS. (2) TEXAS

SUN., MARCH 5, 2017 | 5 P.M. ET | CHESAPEAKE ENERGY ARENA (8,919) | OKLAHOMA CITY, OKLA.

T

#12/14 TEXAS

GAME INFORMATION



WEST VIRGINIA

Ranking (AP/Coaches)NR	/NR
2016-17 Record21-10, 7-10 Big	g 12
Head Coach Mike Ca	arey
16th Season at WVU343-181 (.6	655)
29th Season Overall631-283 (.e	<u>590)</u>
Scoring LeaderT. Martin, 17.9	ppg
Rebounding Leader Montgomery, 9.0) rpg
Assists Leader Ray, 6.1	apg
Steals LeaderMartin, 1.8	spg
Blocks Leader Montgomery, 2.8	bpg

THE TREND

MOUNTAINEERS EXCEL ON OFFENSE



> WVU's 82-point performance against Oklahoma marked the highest scoring game for the Mountaineers in the Big 12 Championship. WVU's 48 first half points were the most since Texas' 52 in 2008.

WEST VIRGINIA'S PROBABLE STARTERS

P #	Name	Ht.	CI.	Hometown	PPG	RPG	FG%	3FG%	Other Stat
G 12	Chania RAY	5-8	Jr.	Alexandria, Va.	8.5	4.0	33.9	28.9	6.1 APG
	Katrina PARDEE	5-9	So.	Cedar Park, Texas	7.2	2.0	36.6	36.4	1.4 3PTPG
G 5	Tynice MARTIN	5-10	So.	Atlanta, Ga.	17.9	4.2	40.7	36.1	1.8 SPG
F 11	Teana MULDROW	6-1	Jr.	East Orange, N.J.	14.9	8.5	48.7	38.2	1.4 SPG
C 15	Lanay MONTGOMER	Y 6-5	Sr.	Pittsburgh, Pa.	11.2	9.0	68.2	0.0	2.8 BPG

QUICK HITTERS

- No. 6-seed West Virginia (21-10) and No. 2-seed Texas (23-7) meet for the third time in the Phillips 66 Big 12 Championship semifinal. The two squads first met in 2014, with WVU advancing to the title game with a 67-60 win. Texas won the most recent matchup last season, 67-51. Overall, UT holds an 8-5 edge in the series and has won five straight.
- The Mountaineers are making their 17th overall conference tournament semifinal appearance and the third in five seasons since joining the Big 12. This is West Virginia's first back-to-back semifinal appearance in a conference tournament since the 2006-07 seasons in the Big East.
- WVU claimed its third top-25 win of the season with an 82-58 win over No. 19 Oklahoma on Saturday. All-Big 12 First Team performer Tynice Martin led the team with 21 points. Teana Muldrow followed with 19 points and eight rebounds. Other double-digit scorers included 13 points from Katrina Pardee and 12 from Lanay Montgomery.





STATISTICAL COMPARISONS

	WVU	UT
Scoring	2319	2230
Per Game		
Scoring Margin	+12.9	+12.9
Scoring Defense		
Field Goals-Att	846-1881	896-1986
Field Goal %	450	451
Field Goal Defense	370	363
3-Pt FG-Att	. 209-592	120-344
3-Pt FG %	353	349
3-Pt FG Per Game	6.7	4.0
3-Pt FG Defense	297	316
Free Throws	. 418-578	318-483
FT Percentage	723	658
FT Made Per Game	13.5	10.6
Rebounds	1282	1294
Per Game	41.4	43.1
Margin	+6.5	+10.3
Assists	496	427
Per Game	16.0	14.2
Turnovers	520	455
Per Game	16.8	15.2
Margin	0.4	+1.6
Assist/TO Ratio	1.0	0.9
Steals	263	227
Per Game	8.5	7.6
Blocks	182	167
Per Game		
Win/Loss Streak	W2	W2

SERIES HISTORY

TEXAS LEADS SERIES, 8-5

In Morgantown: WVU leads, 3-2
In Austin: Texas leads, 5-0
At Netural Site: W/V/LL leads 2-1

Last Five Meetings:

Jan. 29, 2017 - L, 69-54 - Austin
Jan. 14, 2017 - L, 73-63 - Morgantown
Mar. 6, 2016 - L, 67-51 - Oklahoma City
Feb. 21, 2016 - L, 73-50 - Austin
Dec. 30, 2015 - L, 65-54 - Morgantown

SCOUTING TEXAS

• No. 12/14 Texas (22-7, 15-3) heads into the matchup with the Mountaineers riding a two game win streak. UT knocked off Oklahoma State 71-60 in the Big 12 Championship quarterfinals on Saturday. Four Longhorns scored double-figures in the win against the Cowairls.

• The Longhorns are led by Big 12 Player of the Year Brooke McCarty, who is averaging 14.1 points per game and is shooting 42.9 percent from three. Ariel Atkins (13 ppg) and Joyner Holmes (12 ppg) are also averaging double-figures.

• The Mountaineers and the Longhorns have met twice this season, with Texas winning both matchups. UT won 73-63 in Morgantown on January 14 and 69-54 in Austin, Texas, on January 29.

 The two squads meet in the Big 12 Tournament for a third time. WVU won 67-60 in 2014 and UT claimed a 67-51 win in 2016.

2016-17 NUMERICAL ROSTER & PRONUNCIATIONS



No. Name	Pronunced	Pos.	Ht.	Yr.	Hometown/Previous School
					Buffalo, Ky./Bardstown
4 Nia Staples	NEE-uh	G	5-9	Fr.	Cincinnati, Ohio/Lakota West
5 Tynice Martin	TIE-neece	G	5-10	So.	Atlanta, Ga./SW Atlanta Christian Aca.
11 Teana Muldrow	tee-AH-nuh MULL-dro	h.F	6-1	Jr.	East Orange, N.J./East Orange
12 Chania Ray	shuh-NYE-uh	G	5-8	Jr.	Alexandria, Va./Florida State
13 Kristina King		F	6-3	Jr.	Mebane, N.C./Gulf Coast State
14 Bailey Thomas		G	5-9	Fr.	Rochester Hills, Mich./Centennial (Nev.)
15 Lanay Montgomery	luh-NAY	C	6-5	Sr.	Pittsburgh, Pa./Aca. of the Holy Cross
20 Desiree Rhodes	DEZ-uh-ray	P	6-1	Sr.	Aurora, III./Wabash Valley College
22 Katrina Pardee	par-DEE	G	5-9	So.	Cedar Park, Texas/Vista Ridge
23 Aisha Edwards	eye-EE-shuh	G	5-8	Jr.	Boca Raton, Fla./Chipola College
24 Anja Martin	ANN-juh	F/G	5-11	So.	San Antonio, Texas/John Paul Stevens
34 Theresa Ekhelar'	EK-hel-ARR	C	6-6	So.	Woodbridge, N.J./Ohio State
45 Marlena Schmidt		F	6-6	r-Fr.	Eighty Four, Pa./Ringgold
55 Krystaline McCune	CHRIS-tuh-lynn mih-CYOO	NF	6-4	Fr.	Louisville, Ky./duPont Manual

- Must sit out until the end of the fall 2017 semester due to NCAA transfer rules Head Coach: Mike Carey (16th season)

Associate Head Coach: Chester Nichols (9th season)

Assistant Coaches: Diane Richardson (1st season), Lester Rowe (6th season)

LAST TIME OUT

- Sixth-seeded West Virginia (21-10) shot 55.9 percent (33-of-59) from the field en route to an 82-59 win over No. 3-seed Oklahoma in the Phillips 66 Big 12 Championship quarterfinal on Saturday.
- Tynice Martin poured in a game-high 21 points, while Teana Muldrow added 19 points and eight rebounds. Other doublefigure scorers included 13 points from Katrina Pardee and 12 points from Lanay Montgomery.
- WVU's 48 first half points were the most scored in a Big 12 Tournament game for the Mountaineers and the most scored in a half since Texas' 52 in 2008.
- WVU's win is the fifth time in the Big 12 Championship that a No. 6 seed has upset a No. 3 seed in the second round, and only the second time in the last 13 years (Texas, 2015).

BOLSTERING THE RESUME

- As of Sunday, West Virginia holds a team RPI of 53 with six top 100 RPI victories.
- WVU holds four top 50 RPI wins including two over No. 20 Oklahoma, one over No. 21 Kansas State and another against No. 38 Auburn.
- WVU has three wins over AP Top 25 opponents this season (OU twice, K-State) - the most since the 2013-14 season.

WVU ADVANCES TO BIG 12 SEMIS

- West Virginia is the No. 6-seed for the second time in the Phillips 66 Big 12 Championship. WVU was also the No. 6-seed in the 2013 tournament.
- In previous years, WVU earned a No. 2-seed in 2014 after sharing the regularseason title, a No. 7-seed in 2015 and a No. 3-seed in 2016.
- WVU is 3-2 overall in the conference tournament as a No. 6-seed.
- With an 82-58 win over No. 3-seed Oklahoma on Saturday, WVU advances to its third Big 12 semifinal apperance in five years (2014, 2016 and 2017).
- West Virginia is making back-to-back conference tournament semifinal appearances for the first time since 2006-07.
- Overall, the program has made 17 conference tournament semifinal appearances with eight of those under Mike Carey. Carey's teams are 17-15 (.531) all-time in conference tournaments.
- A win Sunday would give WVU its fifth conference tournament title game appearance and second in the Big 12 (1989, 2006, 2010, 2014).
- WVU reached the Big 12 Championship finals in 2014 after knocking off Texas, 67-60. in the semifinal round.
- Texas won the regular-season series with a 69-54 win in Austin (Jan. 29) and a 73-63

2



IN THE POLLS

Associated Press Poll (Feb. 27)

AS	Socialeu FIESS FU		
	Team	W-L	Pts.
1.	Connecticut (33)	28-0	825
	Baylor	27-2	784
3.	Notre Dame	27-3	755
4.	Maryland	27-2	699
5.	South Carolina	24-4	690
	Mississippi State	27-3	
6.	Oregon State	27-3	619
8.	Florida State	25-5	561
	Ohio State	25-5	550
10.	Stanford	25-5	539
11.	Washington	27-4	534
	Texas	21-7	
13.	Duke	25-4	470
14.	Louisville	25-6	411
15.	UCLA	22-7	369
16.	Miami	21-7	293
	NC State	22-7	
18.	DePaul	24-6	237
	Oklahoma	22-7	
20.	Kentucky	20-9	177
21.	Syracuse	20-9	
	Drake	23-4	128
23.	Missouri	21-9	
24.	Kansas State	21-8	66
25.	Temple	22-6	49

OTHERS RECEIVING VOTES: Creighton 41, Tennessee 31, Michigan 15, South Florida 12, Belmont University 7, Green Bay 5, Arizona State 3, Colorado State 1.

US	SA Today Coaches'	Poll (Feb. 28)
	Team	W-L	Pts.
1.	Connecticut (32)	29-0	800
2.	Baylor	28-2	757
3.	Notre Dame	27-3	731
4.	Maryland	27-2	707
5.	South Carolina	24-4	638
6.	Oregon State	27-3	629
7.	Mississippi State	27-3	614
8.	Ohio State	25-5	562
9.	Stanford	25-5	536
10.	Washington	27-4	517
11.	Duke	25-4	460
12.	Florida State	25-5	457
13.	Louisville	25-6	439
14.	Texas	22-7	407
15.	UCLA	22-7	
16.	Miami	21-7	301
17.	DePaul	24-6	280
18.	NC State	22-7	258
	Oklahoma	22-8	
20.	Syracuse	20-9	170
	Temple	23-6	144
	Drake	23-4	
23.	Creighton	22-6	78
	Kentucky	20-9	53
25.	Arizona State	18-11	47

OTHERS RECEIVING VOTES: Missouri 44, Tennessee 32, South Florida 22, Michigan 15, Indiana 10, Kansas State 6, Virginia 3, Marquette 3, Little Rock 3, Jacksonville 2, George Washington 2, Stetson 1, Northwestern 1, New Hampshire 1, Elon 1.

victory in Morgantown (Jan. 14). THREE GRAB BIG 12 HONORS

- Three Mountaineers grabbed Big 12 honors, as announced by the league last week.
- Tynice Martin was a unanimous selection to the All-Big 12 First Team.
- Lanay Montgomery earned a spot on the Big 12 All-Defensive Team for a second year, while garnering All-Big 12 Honorable Mention.
- Junior Teana Muldrow earned her first conference recognition with All-Big 12 Honorable Mention.

MULDROW REACHES 1,000 POINTS

- Teana Muldrow became just the 33rd Mountaineer to reach the 1,000-point milestone with a made free throw at the 5:10 mark of the second guarter vs. TCU (Feb. 22).
- In the victory over TCU, the junior from East Orange, New Jersey, scored a career-best 25 points and grabbed 14 rebounds for her seventh double-double of the season.
- Currently, she has reached double-digit scoring in eight consecutive games.
- The All-Big 12 Honorable Mention selection is third in the Big 12 with 5.9 defensive rebounds per game, third with 8.5 rebounds per game and is seventh with 14.9 points per game.
- Muldrow is 12th all-time at WVU with 115 career made treys, 12th with 85 blocks and 14th with 617 rebounds.
- Muldrow is the active team leader with 54 games scored in double-figures.

SINGLE-SEASON NOTABLES

- Tynice Martin (554) is third all-time on WVU's sophomore scoring list.
- Martin is the 16th Mountaineer to score 500 or more points in a season.
- Martin's 65 3-pointers are sixth for a Mountaineer sophomore.
- Lanay Montgomery's 86 blocked shots are second all-time by a West Virginia senior and sixth overall.
- If the season concluded today, Montgomery's 68.2 field goal percentage would break her own WVU single-season record (58.9%).
- Chania Ray's 188 assists are third all-time by a Mountaineer junior and seventh all-time. She needs 12 more to pass Sarah Miles (199) for sixth all-time and secondas a junior.
- Ray's 83.1 free throw percentage (59-of-71) is currently the second-best ever by a WVU junior and 11th all-time.
- WVU's 209 three-point makes this season are third all-time, while the team's 182 blocks are sixth all-time.

KEY NUMBERS TO A WIN

- WVU is 21-1 when ahead at halftime.
- WVU is 20-1 when shooting higher than its opponent and 8-0 when shooting better than 50 percent from the field.
- WVU is 20-2 when it wins the rebound battle.
- The Mountaineers are 15-0 when holding their opponents to to less than 60 points.

Team	Big 12	Overall
Baylor	17-1	29-2
Texas	15-3	23-7
Oklahoma	13-5	22-9
Kansas State	11-7	22-9
Iowa State	9-9	18-12
West Virginia	8-10	21-10
Oklahoma State	6-12	17-14
Texas Tech	5-13	14-17
TCU	4-14	12-18
Kansas	2-16	8-22

Sunday, March 5 - Big 12 Semifinal Round* G7: (4) K-State vs. (1) Baylor (FS1), 2:30 p.m.

G8: (2) Texas vs. (6) West Virginia (FS1), 5 p.m.

Monday, March 6 - Big 12 Championship* G9: G7 Winner vs. G8 Winner (FS1), 9 p.m.

- played at Chesapeake Energy Arena (Oklahoma City, Okla.)

STAT RANKINGS

- West Virginia ranks in the top-30 nationally in four statistical categories: 11th in blocked shots (5.9 bpg), 27th in scoring margin (+12.9), 30th in scoring offense (74.8 ppg) and 30th in rebounding margin (+6.5).
- Chania Ray is 22nd nationally and leads the Big 12 with 6.1 assists per game.
- Tynice Martin is second in the Big 12 and 63rd nationally with 17.9 points per game.
- Lanay Montgomery's 2.8 blocked shots per game are first in the league and 14th nationally.
- Montgomery paces the Big 12 with a 68.2 field goal percentage (146-of-214).
- Sophomore guard Alexis Brewer leads the Big 12 with a 44.6 3-point field goal percentage (33-of-74).

DOUBLE-DOUBLE MANIA

- WVU has surpassed its double-double total of nine from last season with 22 in 2016-17.
- The 22 double-doubles are the most in the Mike Carey era.
- This year, five different players have recorded double-doubles, including a career-best 10 from senior center Lanay Montgomery.
- Montgomery and Teana Muldrow have combined for 19 double-doubles.
- With Muldrow's three consecutive doubledoubles from Feb. 22 to Feb. 27, she became the first Mountaineer since Korinne Campbell (2010) to registered three doubledoubles.

QUICK FACTS

Location:	Morgantown, W.Va.
Enrollment:	31,514
Founded:	1864
Nickname:	Mountaineers
Colors:	Old Gold & Blue
Conference:	Big 12
President:	E. Gordon Gee
Director of Athletics:	Shane Lyons
Arena:	WVU Coliseum (14,000)
Program Record:	736-554 (44 years)
2015-16 Record:	25-10 (12-6, 3rd in Big 12)
2015-16 Postseason:	NCAA Second Round
NCAA Appearances:	11 (Last in 2016)
WNIT Appearances:	4 (Last in 2015)
Starters R/L:	3/2
Newcomers:	5
Letterwinners R/L:	8/4
Head Coach:	Mike Carey (Salem, '80)
Record at WVU:	343-181 (16 years)
Overall Record:	631-283 (29 years)
Associate HC:	Chester Nichols
Assistant Coaches:	Diane Richardson, Lester Rowe
Dir. of Ops/Ast. to HC:	Pat Biondo
Video Coordinator:	Craig Carey
Cor. of Player Development:	Lauren Reda

MEDIA INFORMATION

WVU ATHLETIC COMMUNICATIONS

Russell Luna/Associate Director/WBB Contac
russell.luna@mail.wvu.edu
304-293-2821 (o)
304-290-6236 (c)

CREDENTIALS

Photographers and media members who wish to cover a game at the WVU Coliseum should contact women's basketball contact/associate director of athletic communications Russell Luna at least 24 hours in advance. Credential pickup is located at the Gold Gate and opens one hour prior to each game.

GAMEDAY

Parking is free and open to the public in the Coliseum parking lot. Parking passes will be provided for only games that coincide with WVU men's basketball games.

The working press area is located on the east side of the main floor at concourse level (22 rows from the playing floor). Press should enter through the Gold Gate with their credentials. Forty-eight seats are available for working media; four television slings are also available. West Virginia grants broadcast rights to the official radio outlet of the visiting team on reciprocal basis.

Accredited photographers may work along the playing floor at both baselines behind the restriction line established by the NCAA. Cutline writers or equipment carriers are not permitted on the playing floor.

The WVU Coliseum also supports wireless internet access. Please see women's basketball contact Russell Luna for login and password information.

Complete statistics are provided to all working media at halftime and postgame. Requested team members and coach Carey will be available for interviews following a 15-minute grace period.

DURING THE WEEK

Any member of the media wishing to interview a player or member of the coaching staff during the week should contact West Virginia women's basketball contact/associate director of athletic communications Russell Luna at least 24 hours in advance.

Cell phone numbers will not be made available and all WVU student-athletes have been instructed to not conduct interviews without prior approval of the athletic communications staff.

ANOTHER 20-WIN SEASON

- West Virginia secured its 11th 20-win season under the direction of 16th year coach Mike Carey with a 73-54 victory over Kansas.
- Overall, the program has produced 15 20win seasons with 11 of those coming under Carey.
- WVU's victory set a school-record as the fourth consecutive year of reaching 20 or more wins.

MONTGOMERY CLIMBS TO FOURTH

- Lanay Montgomery has 905 total rebounds, which rank fourth all-time at WVU.
- Additionally, Montgomery has corralled 313 career offensive rebounds, which are fourth.
- Montgomery leads the Big 12 with a 68.2 field goal percentage (146-of-214).
- If the trend continues, Montgomery can become the Mountaineers' best shooter in program history surpassing Olayinka Sanni (55.7%). Her career field goal percentage of 59.9% currently ranks first at WVU.
- She has shot 41 percent or better in 27-of-31 games this season.
- She earned All-Big 12 Honorable Mention and was selected to the Big 12 All-Defensive Team for a second consecutive year.
- WVU is 12-2 this season when Montgomery makes six or more field goals in a contest.
- Montgomery's 10 double-doubles this season are a career-best and are 14th alltime.
- Montgomery is the first Mountaineer since Maria Tchobanova in 1999 to reach 19 or more career double-doubles. Her 19 doubledoubles are seventh all-time at WVU.
- Montgomery's 319 career blocks are second all-time at WVU and fourth all-time in the Big 12 Conference.
- With her five blocks against Mount St. Mary's on Dec. 21, Montgomery moved past Asya Bussie (270) for No. 2 on WVU's alltime career blocks list.
- Montgomery's 17/18 performance against Charleston Southern is the best for a Mountaineer since Donna Abbott inked 22 points and grabbed 19 rebounds against Rutgers in Feb. 1991.
- Montgomery tallied a career-high 23 points, grabbed 18 rebounds and blocked six shots against Morehead State on Nov. 30.
- She joined Georgeann Wells (1984) as the only Mountaineers to score 20+, rebound 18+ and block 5+ in a game.
- On Dec. 7, Montgomery garnered NCAA Weekly Starting Five honors for her performance against Morehead State.

MONTGOMERY CAREER WATCH

Record	Total	Rank
Field Goal %	59.9	1st
Blocked Shots	319	2nd
Total Rebounds	905	4th
Offensive Rebs.	313	4th
Rebound Avg.	7.1	7th
Double-Doubles	19	7th

RADIO INFORMATION

RADIO COVERAGE

The Mountaineer Sports Network from IMG will air every women's basketball game on radio stations throughout West Virginia and on WVUsports.com with announcer Dan Zangrilli on the call and Meg Bulger with the analysis. Fans can also listen to the network on WVUsports.com, the WVU Gameday app and by using the Tuneln Radio app (most broadcasts).

RADIO AFFILIATES

	•	
Beckley	W228CF-FM	93.5
Beckley	WBKW-AM	1070
Clarksburg	WPDX-AM	750
Clarksburg	WPDX-FM	104.9
Fairmont	WMMN-AM	920
Fairmont	WRLF-FM	94.3
Montgomery	WMON-AM	1340
Morgantown	WZST-FM	100.9
Parkersburg	WADC-AM	1050
South Charleston	WSCW-AM	1410
St. Albans	WJYP-AM	1300

MEDIA PLANNER

/5	WVU vs. Texas (FS1) - 5 p.m.
/6	Big 12 Championship (FS1) - 9 p.m.

All other media requests need to be arranged through Russell Luna.



WITTS MAKE MAJOR GIFT TO WBB

- Loyal West Virginia University supporters Byron and Susan Witt have contributed a major gift of \$150,000 to the WVU women's basketball program to help renovate the Mountaineers' locker room inside the WVU Coliseum. This donation is in addition to another \$100,000 the Witts gave to the program in 2014 for women's basketball facility upgrades in the Basketball Practice Facility and WVU Coliseum.
- The donation will help the program update flooring, lockers and other items that will give the Mountaineers some of the best accommodations in the Big 12 Conference and nationally.



WHEN WEST VIRGINIA...

Plays a Home Game:	15-3
Plays a Road Game:	2-7
Plays at a Neutral Site:	4-0
Plays a Big 12 Game:	8-10
Plays a Non-Conference Game:	12-0
Plays on Monday:	1-0
Dieve on Tuesday	2-1
Plays on Tuesday:	
Plays on Wednesday:	7-2
Plays on Thursday:	2-0
Plays on Friday:	0-0
Plays on Saturday:	6-5
Plays on Sunday:	3-2
Wears White Uniforms:	14-2
Wears Navy Uniforms:	5-7
Wears Gold Uniforms:	2-1
Wins the Tipoff:	18-5
Does Not Win the Tip:	3-5
Is Ahead at Halftime:	21-1
Is Behind at Halftime:	0-9
Is Tied at the Half:	0-0
Plays an Overtime Game:	0-1
Leads by 10 or More Points:	21-2
Trails by 10 or More Points:	0-8
Leads Entering the Final Minute:	20-0
Trails Entering the Final Minute:	0-10
Is Tied Entering the Final Minute:	1-0
50% or Better From the Field:	8-0
Less than 50% From the Field:	13-10
Allows Opp. to shoot 50%+:	0-3
Holds Opp. to less than 50%:	21-7
Shoots Higher than Opponent:	20-1
Shoots Lower than Opponent:	1-9
Shoots the same as Opponent:	0-0
Shoots the same as Opponent.	0-0
Outrebounds the Onnonents	00.0
Outrebounds the Opponent:	20-2
Is Outrebounded by the Opponent:	1-7
Has the Same Number of Rebs.:	0-1
Outscores the Opponent's Bench:	12-2
Is Outscored by Opponent's Bench:	9-7
Same Number of Bench Points:	0-1
Makes More FTs than Opponent:	13-4
Makes Less FTs than Opponent:	8-6
Makes Same Number of FTs:	0-0
Commits More Fouls Than Opp.:	7-4
Fewer Fouls Than Opponent:	12-4
Commits Same Number of Fouls:	2-2
Has More Turnovers than Opp.:	8-6
Has Fewer Turnovers than Opp.:	12-1
Has the Same Number of TOs:	1-3
Scores Less than 60 Points:	1-4
Scores 60-69 Points:	4-3
Scores 70-79 Points:	5-2
Scores 80 or more Points:	11-1
Helde Opperant Under CO Dutet	15.0
Holds Opponent Under 60 Points:	15-0
Allows Opponent 60-69 Points:	3-3
Allows Opponent 70-79 Points:	3-3
Allows Opponent 80+ points:	0-4
Win-Loss Margin	
Margin: 1 2-5 6-10 11-20 21-30	31+
Record: 0-0 3-2 3-3 3-3 4-1	8-1

ALMOST HEAVEN, WEST VIRGINIA

- With an 83-73 win over No. 20 Oklahoma on Jan. 8, WVU reached 10+ home wins in for the 12 time in 16 seasons under Mike Carey.
- WVU has won 13 or more home games in each of the last four seasons.
- WVU collected its 15th home victory, which is the third-most wins at home in school history.
- WVU's 14-game home win streak was snapped with a loss to Baylor on Jan. 4, which was the sixth-longest in program history.
- WVU has won a school-record 32 consecutive nonconference games inside the Coliseum dating back to Nov. 24, 2013.
- The Mountaineers' last loss against a nonconference opponent at the WVU Coliseum came to Ohio State on Nov. 8, 2013, with WVU falling 70-61.
- The previous record of 19 lasted from Dec. 30, 2008 to Jan. 2, 2011.
- West Virginia is 105-7 (.938) at home against nonconference opponents since 2002.
- WVU is 197-49 (.801) all-time at home under Mike Carey, including 17-0 in 2010.
- With a 9-0 mark, WVU recorded its 10th undefeated season at home against
- nonconference competition in 16 years under Mike Carey.
- WVU has won 80 percent or more of its home games in seven of the last eight years.
- WVU is 393-157 (.715) at the Coliseum all-time.

HOME RECORDS UNDER CAREY

2016-17	15-3* (.833)
2015-16	13-2 (.867)
2014-15	19-4* (.827)
2013-14	13-2 (.867)
2012-13	9-6 (.600)
2011-12	14-3 (.824)
2010-11	13-3 (.813)
2009-10	17-0 (1.000)
2008-09	11-6 (.647)
2007-08	11-1 (.917)
2006-07	13-1 (.929)
2005-06	7-6 (.538)
2004-05	14-3 (.824)
2003-04	10-2 (.833)
2002-03	9-4 (.692)
2001-02	9-3 (.750)

* - WVU played the 2015 WNIT Championship game at the Charleston Civic Center. The NCAA counted the game as a home contest for WVU. WVU also played Longwood in Charleston as a home game in Dec. 2016.

CAREY COACHES 900TH GAME

- On Nov. 27 against High Point, program all-time wins leader Mike Carey (343-181) coached his 500th game at West Virginia.
- Carey coached his 900th collegiate game on Jan. 11 at Texas Tech.
- Carey is in his 16th season at the helm of the WVU women's basketball program.
- He produced 288 wins at Salem and has 344 victories at West Virginia.
- His .655 winning percentage in 16 seasons at WVU is a program-best.
- Mike Carey (631) recorded his 600th career win at the collegiate level with WVU's 72-35 victory over Kansas on Jan. 16, 2016.
- With a win over Morehead State on Dec. 2, 2015, Carey surpassed Kittle Blakemore as WVU's all-time wins leader.

STATISTICAL RANKINGS

Big 12	NCAA
2nd	30th
4th	114th
2nd	27th
4th	91st
3rd	32nd
3rd	46th
4th	96th
5th	50th
3rd	91st
3rd	30th
2nd	11th
2nd	40th
3rd	118th
8th	200th
5th	107th
	2nd 4th 2nd 3rd 3rd 4th 5th 3rd 3rd 2nd 2nd 2nd 3rd 8th

Individual Top 5 Rankings in the Big 12 Big 12 NCAA

Scoring	-	
Tynice Martin (17.9)	2nd	63rd
Daharmalian		
Rebounding	0	
Lanay Montgomery (9.0)	2nd	52nd
Teana Muldrow (8.5)	3rd	81st
Field Goal Percentage		
Lanay Montgomery (68.2%)	1st	
Free Throw Percentage		
Tynice Martin (79.8%)	5th	
Assists		
Chania Ray (6.1)	1st	22nd
Steals		
Tynice Martin (1.8)	4th	169th
Chania Ray (1.8)	5th	183rd
3-Point Field Goal Percentage		
Alexis Brewer (44.6%)	1st	
Blocked Shots		
Lanay Montgomery (2.8)	1st	14th
Offensive Rebounds		
Lanay Montgomery (3.3)	3rd	
Defensive Rebounds		
Teana Muldrow (5.9)	3rd	
Lanay Montgomery (5.8)	4th	



LENDING A HELPING HAND

- The WVU women's basketball team assisted with the flood recovery efforts that devastated the state in June 2016.
- As a group, the team donated supplies and other items needed. On July 15, 2016, the Mountaineers visited Rainelle, West Virginia, to assist with the efforts. The team helped 'gut' a home by removing anything that had been touched by the flood waters including the kitchen, bathroom, walls and flooring.
- On November 1, 2016, the Mountaineers played an exhibition game against Concord at Robert C. Byrd High School in Clarksburg, West Virginia. All of the proceeds from the contest will be given to those affected by the flooding in Rainelle.

🕐 @WVUWBB #HailWV 🞯 @WVUWBB

SPECIALTY STATS (WVU/OPP)

	Paint	Off TO	2nd Chance	Fast Break
CSU	38/2	24/10	21/10	14/0
HOW	32/18	34/18	14/0	14/2
COP	22/18	23/17	15/12	8/10
NCAT	22/14	25/20	17/12	2/2
ECU	34/22	28/13	14/11	2/0
AUB	22/18	8/14	3/5	0/2
HPU	42/8	27/6	18/15	14/2
MSU	52/24	19/11	30/9	12/2
MISS	30/26	13/9	10/4	8/0
UPST	54/14	19/6	15/2	14/4
LONG	40/12	29/7	21/6	10/4
MSM	56/22		12/8	8/0
TCU	32/24		12/13	20/3
KSU	22/54		7/13	8/4
BU	26/46	11/12	7/33	8/4
ŌŪ	38/32	15/18	17/6	10/10
TTU	30/30	13/18	6/9	0/4
UT	24/48	10/30	9/16	6/16
KU	28/20	18/13	18/6	0/2
BU	42/44		14/13	6/2
TTU	38/22		11/11	2/0
UT	22/28	10/22	9/11	2/10
ISU	6/26	5/10	6/14	0/0
OU	20/44	15/29	15/18	0/4
OSU	10/24	9/7	8/4	2/6
KSU	28/22	19/13	15/12	6/6
ISU	24/26	7/22	8/12	2/0
TCU	32/34		13/7	2/4
OSU	28/28		8/16	11/6
KU	38/26	18/23	12/16	6/6
OU	34/26	26/16	13/19	2/2
UT				

SCORING BREAKDOWN (WVU/OPP)

	Bench	1st half	2nd ha	lf Largest Lead
CSU	23/10	41/13	47/25	50/0
HOW	29/13	39/20	56/29	46/1
COP	8/10	33/13	36/26	32/0
NCAT	16/15	52/28	28/36	29/0
ECU	19/4	39/25	40/22	32/0
AUB	14/8	31/28	25/24	14/1
HPU	19/35	45/31	37/28	25/0
MSU	19/10	52/28	42/25	43/2
MISS	34/18	26/20	40/41	11/2
UPST	28/23	42/19	49/14	60/0
LONG	36/24	62/22	45/18	67/0
MSM	18/18	40/17	37/28	35/0
TCU	4/15	41/19	42/42	36/2
KSU	0/28	39/51	32/35	3/22
BU	6/27	27/42	29/49	1/37
OU	22/30	42/25	41/48	17/2
TTU	12/17	25/29	41/46	10/17
UT	3/18	25/34	38/39	6/22
KU	7/22	31/24	32/27	12/3
BU	9/16	34/40	39/39	6/12
TTU	14/18	43/24	46/55	22/0
UT	12/22	26/30	28/39	4/19
ISU	9/7	28/37	27/43	1/29
OU	10/42	33/25	34/42	20/2315/4
OSU	16/10	39/24	40/29	28/0
KSU	12/16	39/25	27/34	19/2
ISU	7/5	26/29	27/39	3/21
TCU	11/22	43/35	34/38	14/4
OSU	4/16	27/33	36/34	6/11
KU	35/17	41/18	32/36	29/1
OU	11/30	48/24	34/34	37/0
UT				

AGAINST RANKED COMPETITION

- West Virginia has won 45 games over AP Poll ranked competition since 1980 and 35 contests under coach Mike Carey.
- WVU's top-25 wins this season are over No. 20 Oklahoma (83-73), No. 24 K-State (66-59) and No. 19 Oklahoma (82-58).
- WVU has knocked off at least two top-25 teams in the last eight seasons.

RAY GRASPING THE POINT

- Junior guard Chania Ray leads the Big 12 Conference and ranks 22nd nationally with 6.1 assists per game.
- Ray's 188 assists are third-most by a Mountaineer junior and her 244 handouts are 19th all-time at WVU.
- Ray has distributed multiple assists in 33 consecutive games since March 2016.
- She has eclipsed the double-digit assists plateau four times with 11 vs. Charleston Southern (Nov. 12), 10 against Oklahoma (Jan. 8),10 vs. K-State (Feb. 15) and 10 vs. Oklahoma (March 4).
- Ray inked her first double-double with 14 ponits and 10 assists in the win over No. 24 Kansas State (Feb. 15).
- She was named the Big 12 Conference Co-Player of the Week on Jan. 2, along with Oklahoma's Peyton Little.

MARTIN ON VERGE OF 1,000-POINTS

- Sophomore Tynice Martin is 84 points away from becoming the 34th Mountaineer to reach 1,000 career points.
- Martin has been on fire since Feb. 13, 2016. The sophomore has reached double figures in 37 of the last 41 contests. She reached double-digits in 23 consecutive games from March 18, 2016, to Jan. 25, 2017.
- She joined Bria Holmes as the only WVU sophomores to garner unanimous All-Big 12 First Team honors.
- This season, she is averaging 17.9 points per game, which is second in the Big 12.
- West Virginia is 11-1 when Martin scores 20 or more points in a game.
- She made a career-high 35 points at Oklahoma (Feb. 7), ranking as the secondbest game performance by a WVU sophomore.
- She followed up with 30 points vs. Oklahoma State (Feb. 11), becoming the first Mountaineer since Meg Bulger in 2005 to score 30+ points in back-to-back games.
- Martin was named the Big 12 Conference Player of the Week on Feb. 13 after averaging 32.5 points, 6.5 rebounds and 1.0 assists per game last week.
- In the win over No. 20 Oklahoma, Martin inked her first double-double with 18 points and 11 rebounds.
- Martin made 30 consecutive free throws from March 18, 2016 to Nov. 24, 2016 - the second longest streak in program history.

TEAM LEADERS

	Points		
Martin, T. Muldrow, T. Montgomery, L. Ray, C.	G 31 31 31 31 31	Points 554 461 348 264	P/G 17.9 14.9 11.2 8.5
Montgomery, L. Muldrow, T. King, K. Martin, T.	Rebounds G 31 31 31 31 31	Rebounds 280 264 149 131	R/G 9.0 8.5 4.8 4.2
Ray, C. Muldrow, T. Martin, T. Brewer, A.	Assists G 31 31 31	Assists 188 83 73	A/G 6.1 2.7 2.4
Dicwei, A.	28	53	1.9

GAME FIRSTS

First Points... Pardee (CSU), Montgomery (HOW), Montgomery (COP), Muldrow (NCAT), Muldrow (ECU), Montgomery (AUB), T. Martin (HPU), Pardee (MSU), Muldrow (MISS), Pardee (UPST), Montgomery (LU), Muldrow (MSM), Muldrow (TCU), Martin (KSU), T. Martin (BU), T. Martin (OU), Pardee (TTU), Ray (UT), Montgomery (KU), Montgomery (BU), Montgomery (TTU), Muldrow (UT), Pardee (ISU), Martin (OU), Martin (OSU), Montgomery (KSU), Ray (ISU), Martin (TCU), Muldrow (OSU), Muldrow (KU), Pardee (OU)

First Sub... Brewer (CSU), Brewer (HOW), Rhodes (COP), Rhodes (NCAT), Rhodes (ECU), Brewer (AUB), Brewer (HPU), Brewer (MSU), Brewer (MISS), King (UPST), Brewer (LU), Brewer (MSM), A. Martin (TCU), Rhodes (KSU), King (BU), Brewer (OU), Brewer (TTU), King (UT), King (KU), King (BU), Brewer (TTU), King (UT), Brewer (ISU), Brewer (OU), Brewer (OSU), Brewer (KSU), Brewer (ISU), Rhodes (TCU), Brewer (OSU), Brewer (KU), King (OU)

AWARD WINNERS

NCAA Team of the Week - Dec. 20, 2016

Alexis Brewer

- Academic All-Big 12 Second Team

Kristina King

Preseason Big 12 Newcomer of the Year

Tynice Martin

- All-Big 12 First Team - Savannah Invitational MVP/All-Tournament
- Big 12 Player of the Week (Feb. 13)
- NCAA Weekly Starting Five (Feb. 15)

Lanay Montgomery

_anaj menigenerj
- Academic All-Big 12 First Team
- Big 12 All-Defensive Team
- All-Big 12 Honorable Mention
- WVU Student-Athlete of the Week (Nov. 14)
- WVU Student-Athlete of the Week (Dec. 5)
- WVU Student-Athlete of the Week (Dec. 13)

- NCAA Weekly Starting Five (Dec. 7)
 WBCA Allstate Good Works Team Nominee
- WBCA Allstate Good Works Team N
 Senior CLASS Award Candidate

Teana Muldrow

All-Big 12 Honorable Mention	
Savannah Invitational All-Tournament Team	

Katrina Pardee - Academic All-Big 12 First Team

Chania Ray - Academic All-Big 12 Second Team - Big 12 Co-Player of the Week (Jan. 2)



MIKE CAREY Head Coach

16th Season Three-Time Conference Coach of the Year (2003-04 & 2009-10 & 2013-14)

THE MIKE CAREY FILE

Date of Birth: July 4 Hometown: Clarksburg, W.Va. Alma Mater: Salem, 1980

Coaching Career:

West Virginia University	
women's head coach	2001-present
Salem International/Teikyo	
men's head coach	1988-2001
Salem	
assistant coach	1987-88
Flemington & Clarksburg Lik	erty High
Flemington & Clarksburg Lik Boy's & Girl's head coach	berty High 1980-87
v	
v	
Boy's & Girl's head coach	
Boy's & Girl's head coach Playing Career:	1980-87
Boy's & Girl's head coach Playing Career: Four-year letterman at Salem	1980-87 1977-80
Boy's & Girl's head coach Playing Career: Four-year letterman at Salem WVIAC scoring champion	1980-87 1977-80 1978

-- scored more than 2,000 career points

CAREY'S RECORD

Career Record:	631-283 (.690)/29th year
NCAA D-I Career WBB Record: 343-181 (.655)/16th year	
WVU Record:	343-181 (.655)/16th year
Salem International Record:	288-102 (.611)/13 years
Big 12 Reg. Season:	52-38 (.578) /fifth year
Big 12 Tournament:	5-4 (.556)/fifth year
NCAA Record:	7-9 (.438)/9 appearances
WNIT Record:	10-3 (.769)/3 appearances

CAREY ALL-TIME VS. THE BIG 12

Baylor	1-11
Iowa State	7-4
Kansas	8-2
Kansas State	9-2
Oklahoma	7-6
Oklahoma State	6-4
TCU	11-1
Texas	5-8
Texas Tech	6-5

WVU BESTS UNDER CAREY

- Recorded his 600th career win with a 72-35 victory over Kansas on Jan. 16, 2016
- Became the program's all-time wins leader after recording his 302nd career victory vs. Morehead State on Dec. 2, 2015, surpassing Kittie Blakemore (301)
- > Set a single-season record with 19 homes wins in 2014-15 season
- Registered a postseason record with five postseason victories in the 2015 Postseason WNIT
- > Named 2014 Big 12 Coach of the Year
- > Defeated No. 6/5 Baylor, 71-69, on March 2, 2014, snapping a 35-game Big 12 win streak on its home court en route to a share of the 2014 Big 12 Conference Regular-Season Title in only second year in the league.
- Has recorded 34 victories over top 25 opponents, including four over top 15 opponents in the 2014 season, a program first.
- > Broke WVU's record for most regular-season wins with 27 in the 2014 season.
- > A school record 30 wins in 2013-14.
- > Set a new women's basketball attendance record at the WVU Coliseum with 13,447 fans in attendance against No. 1 Baylor on March 2, 2013.
- Recorded its biggest upset, defeating second-ranked Notre Dame 65-63 on Feb. 21, 2012 at Purcell Pavilion in front of a sellout crowd on national television. It was the highest-ranked opponent WVU has defeated and first-ever win at Notre Dame.
- > Closed out the 2011-12 season with its field-goal percentage defense ranked No. 3 and scoring defense No. 6 nationally, remaining in the top-10 for the entire season.
- Five consecutive NCAA tournament appearances for first time in program history (2010, 2011, 2012, 2013, 2014).
- > Highest preseason ranking in the 2010-11 Associated Press and USA Today/ESPN Coaches' preseason polls at No. 11.
- Ranking of No. 6 in Coaches' Poll and AP Poll in 2010-11 marked the highest in school history.

>	Recorded the best start to a season in school history
	(16-0 in 2010-11); matching the longest win streak in
	school history.

- > The 2010-11 team set a school record for total (49,648) and average (3,103) home attendance; ranking 35th of all NCAA Division I programs and recording the fifthlargest per game increase nationally from the previous season.
- > Best 28-game start in school history (25-3 in 2009-10).
- > Two Big East Championship game appearances (2006 and 2010), a WVU first.
- > Went a perfect 17-0 at home in 2009-10
- > Highest Big East regular-season finish (2nd) in school history with a 13-3 mark in 2009-10
- > Four top four Big East finishes in six years (2006-2012)
- Preseason ranked for the first time in the AP (18) and USA Today/ESPN Coaches' (22) Polls (2007-08)
- Consecutive NCAA tournament appearances for first time in school history (2007-08)
- > Defeated then-highest ranked team in program history with 63-54 victory over No. 4 Rutgers, Jan. 29, 2008
- > Defeated then-highest ranked road team in program history with 79-70 victory over No. 5 Louisville, Feb. 7, 2009
- > Ten 21-win seasons in 11 years (2004, 2005, 2007, 2008, 2010, 2011, 2012, 2014, 2015, 2016), a school record
- > WVU's 11 Big East wins marked a seven-game improvement from 2006 to 2007, the second-best turnaround in league history
- > Became first No. 12 seed in 24-year history of Big East women's basketball to win a game, let alone advance all the way to the championship (2006)
- > Won more postseason Big East games than any other coach in WVU history
- > 2 Postseason WNIT title game appearances (2005, 2015)
- > Nine NCAA tournament appearances (2004, 2007, 2008, 2010, 2011, 2012, 2013, 2014, 2016)
- > 20 regular-season wins in 2006-07 were the most since 1992 (25)

Overall

14-14

15-13

Conference

4-12 (t-11th)

6-10 (10th)

MIKE CAREY'S OVERALL COACHING RECORD

		ANEI	3 UVER		
School	Season	Overall	Conference	School	Season
Salem	1988-89	14-13	9-10 (9th)	WVU	2001-02
Salem	1989-90	19-12	11-9 (7th)	WVU	2002-03
Salem	1990-91	22-9	14-6 (4th)	WVU	2003-04
Salem	1991-92	9-17	7-13 (11th)	WVU	2004-05
Salem	1992-93	25-7	18-3 (1st)	WVU	2005-06
Salem	1993-94	24-4	17-2 (1st)	WVU	2006-07
Salem	1994-95	17-10	13-5 (2nd)	WVU	2007-08
Salem	1995-96	20-9	12-7 (4th)	WVU	2008-09
Salem	1996-97	28-3	19-0 (1st)	WVU	2009-10
Salem	1997-98	28-3	18-1 (1st)	WVU	2010-11
Salem	1998-99	28-4	18-1 (1st)	WVU	2011-12
Salem	1999-00	28-4	· · · ·	WVU	2012-13
		-	16-3 (3rd)	WVU	2013-14
Salem	2000-01	26-7	14-4 (3rd)	WVU	2014-15
Overall	13 seasons	288-102	(.738)	WVU	2015-16
	2 NAIA Appe			WVU	2016-17

5 NCAA Division II 5 WVIAC Championships

003-04 21-11 10-6 (6th)* 21-13 004-05 7-9 (t-6th)# 005-06 15-16 4-12 (12th)@ 21-11 006-07 11-5 (4th)* 007-08 25-8 12-4 (3rd)* 008-09 18-15 5-11 (11th) 009-10 29-6 13-3 (2nd)@* 010-11 24-10 8-8 (10th)* 24-10 011-12 11-5 (t-4th)* 012-13 17-14 9-9 (t-5th)* 013-14 30-5 16-2 (t-1st)@ 014-15 23-15 7-11 (t-7th)# 015-16 25-10 12-6 (3rd)* 016-17 21-10 8-10 (6th) 16 seasons Overall 343-181 (.655)

9 NCAA Appearances; 3 WNIT Appearances 3 Conference Championship Game Appearances

3 Conference Coach of the Year Awards

*NCAA Tournament, @Conference Championship Game, #WNIT Runner-Up



❤

WVU BESTS UNDER MIKE CAREY

Individual

Team

Points	114, at Robert Morris, 2002
Rebounds	62, 2x, last Morehead State, 2016
Offensive Rebounds	
Defensive Rebounds	42, 2x, last vs. Longwood, 2016
Field Goal %	71.7%, (43/60) at Robert Morris, 2002
Free Throws Made	
Free Throws Attempted	
Free Throw %	94.4% (17-18), vs. Notre Dame, 2004
3-Point FGM	17, Oklahoma State, 2017
• • • • • • • • • • • • • • • • • • • •	
3-Point FGA	
3-Point FGA 3-Point %	
3-Point FGA 3-Point % Assists	30, 2x, last, at Oklahoma, 2017 69.2% (9/13), at Robert Morris, 2002
3-Point FGA 3-Point % Assists Steals	
3-Point FGA 3-Point % Assists Steals Blocks	
3-Point FGA	
3-Point FGA 3-Point % Assists Steals Blocks Largest Margin of Victory Fewest Points Allowed in a Game	

Points
Rebounds
Offensive Rebounds 10, Chakhia Cole at Providence, 2005
FGM 15, Meg Bulger vs. Cleveland State, 2006
FGA
FG Percentage (min. 10)100.0 (13-13), Olayinka Sanni vs. Kennsaw State, 2005
3-Point FGM8, 5x, last by Taylor Palmer vs. Oklahoma, 2013
3-Point FGA16, 3x, last by Taylor Palmer vs. Youngstown State, 2011
3-Point % (min. 8)
FTM14, Britney Davis-White vs. Rutgers, 2006
FTA20, Britney Davis-White vs. Rutgers, 2006
FT % (min. 10) 100.0 (12-12) Yolanda Paige vs. St. John's, 2005
Assists
Steals9, Sarah Miles vs. Central Connecticut State, 2010
Blocks

COACHES MIKE CAREY HAS DEFEATED AT WVU

	_
Katie Abrahamson-Henderson UAlban	v
Katie Abrahamson-Henderson UAlban Lynn Agee UNC Greensbor Jane Albright (2) Wichita Stat	2
Iano Albright (2)	~
Jane Albright (2)	5
Nevad	а
Nevad Fred ApplinCharleston Souther Karen Aston (4)Charleston Souther Sharon Baldwin-Tener (2)East Carolin Caurter Decembert	n
Karen Aston (4)Texa	s
Sharon Baldwin-Tener (2) East Carolin	а
Courtney Banghart Princeto	n
Karon Parafaat	5
Kalen Dareioot	
John Barnes	e
Karen BarefootElo John Barnes	S
Jennifer Bednarek	С
Laura Booman Hawa	iii -
Agnus Berenato (11)	tt
Agnus Berenato (11) Pir Vanessa Blair (2) Mount St. Mary	2
Cindu Diadaatt	5
Cindy BlodgettMain	e
Lisa Bluderlow Bob Boldon (2)	а
Bob Boldon (2) Youngstown Stat	е
Joanne Boyle (2) Virgini	а
Anthony Bozzella Seton Ha	III.
Lynn Bria (2)	\sim
Kenny Brooks (2) James Madiso	n
Dorok Brown (7)	
Lynn Bria (2)Oh Kenny Brooks (2)James Madiso Derek Brown (7)Coppin Stat Doug Bruno (3)DePau	5
Doug Bruno (3) DePau	IL
Todd Buchanan Housto	
Barbara Burgess Delaware Stat	е
DeWayne BurroughsCoppin Stat	е
Dan Burt (4)	е
Jean Marie Burr Brow	n
Sal Buscaglia (2)Robert Morri	s
Tonya Cardoza Templ	e
Kristin Caruso (2)Longwoo	ď
Royce Chadwick (10) Marsha	
Keith Cieplicki (4)Syracus	~
Data Cinalla (0)	5
Pete Cinella (3) Fairleigh Dickinso Cori Close	ņ
Cori CloseUCL	A
Sherri Coale (7) Oklahom	а
Tom Collen (3)Louisvill	е
Beth CombsNorthwester	n
Jim Crowley (3)St. Bonaventur	е
Joe Curl (2) Housto	'n
Matt Daniel (4) Marsha	
Matt Daniel (4) Marsha June Daugherty Washington Stat Ed Davis (2) Delaware Stat	
Ed Davia (2)	5
Eu Davis (2) Delaware Stat	e
Mickie DeMossKentuck	y
Anne Donovan (2) Seton Ha	ΠI.
Shirley DuncanLongwoo	
Dan Durkin (6) Duquesn	е
Dana Eikenberg (2) UMK(С
Jamelle Elliott (4)Cincinna	ti
Oties EppsEvansvill	e
	-

Edgar Farmer	Wofford
Kathy Fedoriaka (3)	Bucknell
Kathy Fedorjaka (3) Bill Fennelly (7)	
Bill Fennelly (7)	Iowa State
Jose Fernandez (7)	USF
Jose Fernandez (7) Don Flanagan	New Mexico
Joe Frager Beckie Francis (2)	Fairtieid
Beckie Francis (2)	Oakland
Marianna Freeman	Syracuse
	Disada Jalawal
Torn Garrick	Rhode Island
Tammy George (2)	USC Upstate
Tom Garrick Tammy George (2) Brian Giorgis	Marist
Gail Goestenkors	Toyoo
Gall Goesterikors	Iexas
Kelly Greenberg (2)	Boston
Tv Grace	Howard
Kelly Greenberg (2) Ty Grace Allison Guth	Valo
Aiiison dutii	
J. Kelly Hall Joe Haigh	Cincinnati
Joe Haigh	Saint Francis
Adell Harris	LINC Wilmington
DeUnna Hendrix	Lich Doint
	High Point
Bonnie Henrickson	Virginia Tech (3)
	Kansas (2)
Quantin Hilloman (5)	Surroouso
	Sylacuse
Quentin Hillsman (5) Matt Insell (2)	Ole Miss
Jim Jabir	Providence
MaChelle Joseph	Georgia Tech
Kally Kannady	Akron
Kelly Kellnedy	AKION
Patrick Knapp (2)	Georgetown
Kelly Kennedy Patrick Knapp (2) Ferne Labati (2) Dania LaForce-Mann	Miami. Fla.
Dania LaForce-Mann	Northeastern
Ealiaba Lagatta Jaak	Buffele
Felisha Legette-Jack	
Jim Lewis	Fordham
Jim Littell (6)	()klahoma State
Joe Logan Tamika Louis	Lovola Maryland
Tamilia Lauia	Deleuvere Ctete
	Delaware State
Tooey Loy	High Point
Phyllis Mangina (4)	Seton Hall
loe Mathews (2)	Towson
Tooey Loy Phyllis Mangina (4) Joe Mathews (2) Trent May	Crend Centrer
Irent way	Grand Canyon
Heather Macy Suzie McConnell-Serio (4)	East Carolina
Suzie McConnell-Serio (4)	Duquesne
Melissa McFerrin (2)	Amorican
	American
Kevin McGuff	Xavier
Muffet McGraw (3)	Notre Dame
Margaret McKeon	NIIT
Torri Mitchall (4)	Morguette
	warquette
Terri Mitchell (4) Jeff Mittie (10)	TCU
. ,	Kansas State
Teri Moren	Indiana
	Carata Olava
Jeriniier Wountain (2)	Santa Clara
Teri Moren Jennifer Mountain (2) Kim Mulkey Tajama Abraham Ngognba	Baylor
Taiama Abraham Nooonba	Radford
.,	

Cathy Parson Howard Deb Patterson (4) Kansas State Chris Paul IPFW Raegan Pebley (5) TCU Harry Perretta (7) Villanova Kate Peterson Cleveland State Mike Peterson Cleveland State Mike Peterson Cleveland State Mike Peterson Cleveland State Beryl Piper Central Connecticut State Laurie Pirtle Cincinnati Jill Poe (2) St. Francis, Pa. Bill Reinson (2) Longwood Deana Richard Mercyhurst Joli Robinson (3) North Carolina Central Chrissy Roberts (2) Eastern Kentucky Tarrell Robinson Fruchtl (2) St. Francis, Pa. Lynn Roman (2) FlU Debbie Ryan Virginia Brandon Schneider (4) Kansas Phil Seymore (6) Providence Charlotte Smith (3) Elon Dayna Smith Cornell Pechone Stepps St. John's Gail Striegler Central Florida Mary Tappmeyer North Florida Larry T
Debbie Hyan Virginia Brandon Schneider (4)
Traci WaitesPitt Jeff Walz (4)Louisville

TRENDS

Starts/Games Played

	2016-1	7 Career	Consecutive
	GP-GS	GP-GS	
Lanay Montgomery.	31-31.	.128-103	75
Teana Muldrow	31-30.	102-48.	1
Tynice Martin	31-31.	66-31	
Katrina Pardee	30-29.	65-64	
Alexis Brewer	28-0	62-0	0
Chania Ray	31-31.	56-55	
Desiree Rhodes	26-1	47-1	0
Anja Martin	27-0	41-0	0
Kristina King	31-2	31-2	0
Bailey Thomas	14-0	14-0	0
Marlena Schmidt	7-0	7-0	0

30-Point Games

20-Point Games

	2016-17	Caree
Tynice Martin		12
Teana Muldrow	6	11
Lanay Montgomery	2	
Chania Ray	1	1

Double-Figure Scoring Games

	2016-17	Career
Teana Muldrow		54
Tynice Martin		48
Lanay Montgomery		
Katrina Pardee		
Kristina King		
Chania Ray		
Alexis Brewer		

Double-Figure Rebound Games

-	2016-17	Career
Lanay Montgomery		
Teana Muldrow	11	14
Desiree Rhodes		1
Kristina King		1
Tynice Martin		1

Double-Doubles

	2016-17	Career
Lanay Montgomery	10	19
Teana Muldrow	9	10
Kristina King	1	1
Tynice Martin	1	1
Chania Ray		

Games as WVU Scoring Leader

	2016-17	Career
Tynice Martin		25
Teana Muldrow	8	14
Lanay Montgomery	7	10
Katrina Pardee	2	5
Kristina King	2	2
Chania Ray		
Alexis Brewer		

Games as WVU Rebounding Leader

	2016-17	Career
Lanay Montgomery		45
Teana Muldrow		
Kristina King		
Chania Ray		
Desiree Rhodes		

THE LAST TIME...

Individual

Scored 35 or more points:	
Scored 30 or more points: 3	
Scored 25 or more points:	
Had 25 or more rebounds:	5 5 1 2
Had 20 or more rebounds:	24 by Lanay Montgomery vs. Temple, 4-1-15
Had 15 or more rebounds:	15 by Teana Muldrow, at Kansas, 1-18-17
Had nine or more offensive rebounds:	
Had 18 or more assists:18	3 by Yolanda Paige vs. Northwestern, 11-22-04
Had 15 or more assists:	, , , , , , , , , , , , , , , , , , , ,
Had 10 or more assists:	10 by Chania Ray, vs. Oklahoma, 3-4-17
Had 10 or more steals:	
Had 10 or more blocks:11	,
Had 5 or more blocks:	6 by Lanay Montgomery, at Kansas, 1-18-17
Recorded at least 30 points and 15 rebounds: 35	-19 by Georgeann Wells vs. Marshall, 12-22-84
Recorded at least 30 points and 10 rebounds:	32-10 by Madina Ali vs. Syracuse, 1-15-11
Recorded at least 20 points and 15 rebounds 23-18 b	
Recorded at least 20 points and 10 rebounds:	
Recorded at least 20 points and 15 assists: 22-15	by Rosemary Kosiorek vs. Duquesne, 2-24-92
Recorded at least 20 points and 10 assists: 20-1	1 by Yolanda Paige at Boston College, 1-20-05
Recorded a triple double: 12 pts, 11 rebs., 10 asst.	by Dionne Morris vs. St. Bonaventure, 12-21-87
Recorded two consecutive double-doubles:	Teana Muldrow, 2-22-17 & 2-25-17
Recorded three consecutive double-doubles:	Teana Muldrow, 2-22-17 to 2-27-17
Recorded back-to-back 30-point games:	Tynice Martin, at Oklahoma (35), 2-7-17
	Oklahoma State (30), 2-11-17
Had five consecutive 20-point games:	
Had four consecutive 20-point games:	Meg Bulger, 1-8-05 to 1-20-05
Had three consecutive 20-point games:	
Had two consecutive 20-point games:	Tynice Martin, 2-7-17 to 2-11-17
Two players scored 20 points in a game:	. Muldrow (25) & T. Martin (25), TCU, 2-22-17
Three players scored 20 points in a game:	
	at TCU, 1-24-16
Two players recorded double-doubles in a game:	L. Montgomery (12p/12r) & C. Ray (14p/10a)
	Kansas State, 2-15-17

Team

Scored 100 points:	107, Longwood, 12-17-16
Gave up 100 points:	100 vs. Connecticut, 3-2-04
Won by 50 or more points:	67, Longwood, 12-17-16
Lost by 50 or more points:	63 vs. Connecticut, 2-20-01
Won by 40 or more points:	41, Morehead State, 11-30-16
Lost by 40 or more points:	40 at Ohio State, 12-22-14
Won by 30 or more points:	vs. Mount St. Mary's, 12-21-16
Lost by 30 or more points:	35 vs. Baylor, 1-4-17
Won by 20 or more points:	
Lost by 20 or more points:	25 vs. Iowa State, 2-4-17
Won after trailing by 10+ points:vs. TCU, won 83-72 after trailing b	y 13 in the third quarter, 2-24-16
Won 10 or more consecutive games:	
Won 10 or more consecutive games at home:	14, 2/6/16-12/21/16
Lost five or more consecutive games:	
Played before 5,000 or more people:	
Played before 10,000 or more people:	
West Virginia beat a Top 25 team at home:WVU 66, No	
West Virginia beat a Top 10 team at home:No. 12 WVU	J 63, No. 4 Rutgers 54, 1-29-08
West Virginia beat a Top 25 team away from home:WVU 82,	
West Virginia beat a Top 10 team away from home: No. 11/10 WV	U 71, No. 6/5 Baylor 69, 3-2-14
West Virginia was ranked in the AP Top 25:	-
West Virginia was ranked in the AP Top 10:	
West Virginia was ranked in the Coaches' Poll Top 25:	
West Virginia was ranked in the Coaches' Poll Top 10:	
Played an overtime game:	USC 78, WVU 67, 11-23-15
Played a double-overtime game:at Oklahon	na 90, West Virginia 87, 2-7-17

f WVU Women's Basketball 💟 @WVUWBB #HailWV 🎯 @WVUWBB



WVU QUARTER RECORDS

Team

Most Points	
Fewest Points	3, overtime, vs. USC, 11-23-15
Most Rebounds	20, 3rd quarter, TCU, 2-22-17
Highest Field Goal %	78.6%, (11/14), 1st quarter, Fairleigh Dickinson, 12-6-15
Lowest Field Goal %	
Most Free Throws Made	
Most Free Throws Attempted	
Highest Free Throw% (min 10)	100.0% (10/10), 4th quarter, vs. Grand Canyon, 11-24-15
Most 3-Point FGM	
Most 3-Point FGA	11, 3x, last in 1st quarter, Kansas State, 2-15-17
Highest 3-Point% (min 10)	70.0% (7/10), 2nd quarter, Oklahoma State, 2-11-17
Most Assists	11, 2x, 2nd quarter, Longwood, 12-17-16
Most Blocks	5, 4x, last, 3rd quarter, Ole Miss, 12-4-16
Most Steals	

Individual

OPPONENT QUARTER RECORDS

Team

Most Points	
Fewest Points4, 4	x, last in 4th quarter, East Carolina, 11-23-16
Most Rebounds	19, 4th quarter, at Ohio State, 3-20-16
Highest Field Goal %64.7%	6, (11/17), 1st quarter, Morehead State, 12-2-15
Lowest Field Goal % 9.1%, (1/11), 2	, last 4th quarter, vs. East Carolina, 11-23-16
Most Free Throws Made	13, 4th quarter, Baylor, 1-4-17
Most Free Throws Attempted	14, 2x, last, 4th quarter, Baylor, 1-4-17
Highest Free Throw %	100.0% (9/9), 4th quarter, at TCU, 1-24-16
Most 3-Point FGM	5, 3x, last, 3rd quarter, Texas Tech, 1-25-17
Most 3-Point FGA	11, 4th quarter, Mount St. Mary's, 12-21-16
Highest 3-Point %	100.0% (4/4), 3rd quarter, at Baylor, 1-12-16
Most Assists	
Most Blocks	4, 4x, last 4th quarter, at Baylor, 1-21-17
Most Steals	

Individual

STREAKS

Consecutive Games with a Made Field Goals (5+ Games)

Player	Streak	Date Started
Tynice Martin		Feb. 13, 2016
Teana Muldrow		
Lanay Montgomery		,
Chania Ray		

Consecutive Games with Multiple Assists (+5 Games)

Player	Streak	Date Started
Chania Ray		March 18, 2016

Consecutive Games with a Three-Pointer (+5 Games)

Player	Streak	Date Started
Chania Ray	9	Feb. 4, 2017

Consecutive Games with A Rebound (+5 Games)

Player	Śtreak	Date Started
Lanay Montgomery		
Teana Muldrow		
Chania Ray		
Tynice Martin		
Kristina King		
č		
Operation Operation of		

Consecutive Games with a Steal	I (+5 Games)	
Player	Streak	Date Started
Chania Ray	6	Feb. 15, 2017

2016-17 OVERALL STATS

	RECO	RD:			ov	ERA	LL	н	ОМЕ		A	WAY	,		NEUT	R/	AL.					
	ALL G	AMES			2	21-10			15-3			2-7			4-	0		_				
	CONF	ERENC	E			8-10			6-3			2-7			0-	0						
	NON-	CONFE	RENC	E		13-0			9-0			0-0			4-	0						
					Total		3-Poi	nt	F-Thro	W		Rebou	inds									
##	Player	qp-qs	min	avq	fg-fga	fg%	3fg-fga	3fg%	ft-fta	ft%	off	def	tot	avq	pf	dq	а	to	blk	stl	pts	avg
05	Martin, Tynice	31-31			199-489		65-180		91-114	.798	12	119	131	4.2	53	0	73	54		57	554	17.9
11	Muldrow, Teana	31-30			167-343	.487	29-76		98-124	.790	82	182		8.5	93	3	83	90		44	461	14.9
15	Montgomery, Lanay	31-31			146-214	.682	0-0	.000	56-78	.718	101	179	280	9.0	83	2	26			16	348	11.2
12		31-31			85-251		35-121	.289	59-71	.831	10	114	124	4.0	83	2	188	113		56	264	8.5
22	Pardee, Katrina	30-29			74-202	.366		.364	24-29	.828	17	44	61	2.0	57	0	34	39	4	28	215	7.2
13	King, Kristina	31-2			91-170	.535	0-4	.000	34-66	.515	64	85	149	4.8	61	0	23	48	22		216	7.0
02	Brewer, Alexis	28-0	651		57-141	.404	33-74	.446	42-60	.700	9	52	61	2.2	65	1	53	54		17	189	6.8
24	Martin, Anja	27-0	179	6.6		.538	3-8	.375	6-17	.353	14	10	24	0.9	24	0	5	7	1	5	37	1.4
20	Rhodes, Desiree	26-1	279	10.7	11-32	.344	0-3	.000	3-13	.231	25	47	72	2.8	38	0	8	22	16	8	25	1.0
14	Thomas, Bailey	14-0	58	4.1	2-12	.167	1-8	.125	5-6	.833	1	1	2	0.1	8	0	3	1	1	5	10	0.7
45	Schmidt, Marlena	7-0	19	2.7	0-1	.000	0-0	.000	0-0	.000	1	3	4	0.6	2	0	0	1	0	0	0	0.0
10	Team		10	2.1	U	.000	00	.000		.000	61	49	110	0.0	1	Ŭ	Ū	11	Ŭ	Ŭ	Ū	0.0
	Total	31	6250		846-1881	450	209-592	.353	418-578	.723	397		1282	41.4	568	8	496		182	263	2319	74.8
	Opponents	31	6250		688-1861		152-512		391-562	.696			1082		558		319					61.9
	opponenterin	•	0200						00.001					••		Ū	0.0					••
SC P S FIII 3 F 3 F S F R R R R R R R	AM STATISTICS CORING voints per game cooring margin ELD GOALS-ATT ield goal pct POINT FG-ATT -point FG pct -pt FG made per game REE THROWS-ATT ree throw pct -Throws made per game Rebounds per game Rebounding margin SSISTS	9	2 +1 846-1 209- 418- 1 1 4 4 +	450 592 353 6.7	OF 19 61 688-186 .3 152-5 .29 4 391-56 .69 108 34 34 33	19 .9 .51 70 12 97 .9 .52 .6 .6 .32 .9		^ ^ & #	Date 11-12-16 11-15-16 11-19-16 11-22-16 11-23-16 11-24-16 12-4-16 12-4-16 12-17-16 12-21-16 12-21-16 12-29-16 12-29-16 12-17 1-4-17	CI HC VS VS VS HI M U U U U U U U U U U U U U U U U U U	OWAF OPPIN East Aubu GH P OREH LE MI SC UF	ESTO RD N STA Caroli Irn OINT IEAD SS PSTAT /OOD SS. N as Sta	TE lina A ina STAT TE MARY	E	RN		W W W W W W W W W W W W W W W W W W W	1	Scor 88-3 95-4 69-3 80-6 79-4 56-5 82-5 94-5 66-6 91-3 107-2 77-4 83-6 71-8 55-9	.8 9 9 9 7 7 2 9 3 1 3 1 3 1 3 1 3 1 1 3 1 1 3 1 1 3 1 1 3 1 1 3 1 1 3 1 1 3 1 1 3 1 1 3 1 1 3 1	1 1 2 1 2 1 2 1 1 4	Att. 144 052 173 319 249 417 134 179 634 435 024 269 270 825 466
TU T A ST BL B AT H N N <u>Scc</u> We	est Virginia 6	1st 2n 314 54 400 43	38 18-2 d 3rd 5 584	- d 4t 4 55	26 8 2 4627 9-460 4-120 h OT 0 6 11	09 .4 .6 62 .5 36 .8 77 04	<u>Totals</u> 2319 1919	* * * * * * * * *	1-8-17 1-11-17 1-14-17 1-21-17 1-25-17 1-29-17 2-4-17 2-7-17 2-15-17 2-15-17 2-25-17 2-25-17 2-27-17 3-4-17	OI at TE at TE at IC At CI At TC At	KLAH Texas EXAS Kans Baylo EXAS Texas WA S Oklah	OMA s Tech as r TECH s TATE ioma S STA S STA State s S	I STATI	E			W L L W L W L L W L W L W L W L W W L W W L W W L W W L W	2	83-7 66-7 62-5 73-7 54-6 55-8 87-9 79-5 53-6 77-7 63-6 73-5 82-5	3 5 3 1 9 9 9 9 9 9 9 9 9 9 9 9 9 9 9 9 9 9	2 4 1 6 2 4 3 4 1 10 2 1 2	563 829 118 833 462 051 123 058 890 024 642 824 147 884 661 852

^ = Savannah Invitational (Savannah, Ga.)

& = SEC/Big 12 Challenge

= Played in Charleston, W.Va. * = Big 12 Conference game

+ = Phillips 66 Big 12 Championship (Oklahoma City, Okla.)

11

¥

2016-17 BIG 12 CONFERENCE STATS

	RECOR					'ERA	LL		ΟΜΕ			WAY	,		NEU		۹L	_				
	ALL GAM		_			8-10			6-3			2-7				-0						
	CONFER NON-CO			F		8-10 0-0			6-3 0-0			2-7 0-0				-0 -0						
	NON-CO			-		0-0			0-0			0-0			0	0						
					Total		3-Poir	nt	F-Thro	W		Rebou	unds									
## Player	g	p-gs	min	avg	fg-fga	fg%	3fg-fga	3fg%	ft-fta	ft%	off	def	tot	avg	pf	dq	а	to	blk	stl	pts	avg
05 Martin, Tynice	e 1	8-18	673	37.4	110-284	.387	40-99	.404	51-63	.810	6	74	80	4.4	30	0	42	38	3	34	311	17.3
11 Muldrow, Tea	na 1	8-17	586	32.6	95-211	.450	21-56	.375	64-77	.831	49	109	158	8.8	58	2	45	61	17	17	275	15.3
15 Montgomery,	Lanay 1	8-18			77-122	.631	0-0	.000	33-46	.717	53	102	155	8.6	55	1	15	51	43		187	10.4
12 Ray, Chania	1	8-18			53-161	.329	22-78	.282	37-43	.860	7	66	73	4.1	57	2	108	68	2	30	165	9.2
02 Brewer, Alexi	s 1	5-0		24.3		.395	20-43	.465	19-25	.760	5	22	27	1.8	39	1	27	25	1	5	103	6.9
22 Pardee, Katri		7-16			37-111	.333	23-66	.348	15-16	.938	11	17	28	1.6	29	0	14	25		17	112	6.6
13 King, Kristina		8-2	317	17.6	37-83	.446	0-2	.000	8-19	.421	28	42	70	3.9	31	0	11	29	12	11	82	4.6
24 Martin, Anja		14-0	81	5.8	6-12	.500	0-2	.000	2-6	.333	5	4	9	0.6	6	0	2	2	1	2	14	1.0
20 Rhodes, Desi	ree 1	13-1	103	7.9	2-10	.200	0-2	.000	0-3	.000	7	11	18	1.4	14	0	3	7	5	2	4	0.3
14 Thomas, Bail	ey	6-0	6	1.0	0-1	.000	0-0	.000	0-0	.000	0	0	0	0.0	0	0	0	0	0	0	0	0.0
45 Schmidt, Mar	lena	3-0	4	1.3	0-0	.000	0-0	.000	0-0	.000	0	0	0	0.0	1	0	0	0	0	0	0	0.0
Team											42	24	66		1			5				
Total		18	3650		449-1076	.417	126-348	.362	229-298	.768	213	471	684	38.0	321	6	267	311	85	131	1253	69.6
Opponents		18	3650		472-1108	.426	105-305	.344	232-317	.732	200	448	648	36.0	297	3	229	262	66	155	1281	71.2
TEAM STATISTI	CS			NU	OF				Date		ppone	ent							Scor			Att.
SCORING				253	128				12-29-16		TCU	_					W		83-6			770
Points per game				9.6 1.6	71	.2			1-1-17			as Sta	ite				L		71-8			825
Scoring margin FIELD GOALS-A	тт		449-10		472-110	-			1-4-17		AYLO						L		56-9 83-7			466
Field goal pct		-		417	.42				1-8-17 1-11-17		KLAH	OMA s Tecł					W		83-7 66-7			563 829
3 POINT FG-ATT			126-3		105-30				1-14-17		EXAS	5 100	1				L		63-7			118
3-point FG pct				362	.34	4			1-18-17		Kans	as					w		62-5			833
3-pt FG made pe				7.0		.8			1-21-17		Baylo						L		73-7			462
FREE THROWS-	ATT		229-2		232-31				1-25-17	TE	EXÁS	TECH	ł				W		89-7			051
Free throw pct				768	.73				1-29-17		Теха						L		54-6			123
F-Throws made REBOUNDS	per game			2.7 684	12 64				2-4-17			STATE					L		55-8			058
Rebounds per g	ame			8.0	36				2-7-17 2-11-17		Oklał		OTATI	_			Lo		87-9 79-5			890 024
Rebounding mai				·2.0	00	-			2-11-17			S STA	STATI				W		66-5			642
ASSISTS	5			267	22	29			2-18-17		lowa						L		53-6			824
Assists per gam	e			4.8	12				2-22-17		CU	01010					w		77-7			147
TURNOVERS				311	26			*	2-25-17	at	Oklał	noma	State				L		63-6	7	1	884
Turnovers per g				7.3	14	.6		*	2-27-17	K	ANSA	S					W		73-5	4	2	661
Turnover margin				2.7	0	-			-					-								
Assist/turnover r STEALS	allo			0.9 131	15	.9			Savanna				annah	, Ga.)								
Steals per game				7.3		.6			SEC/Big													
BLOCKS				85		6			Big 12 Co				ι.									
Blocks per game	9			4.7		.7			Big 12 0		loo gu											
ATTENDANCE			24	730	4144	10																
Home games-Av			9-2	748	9-460																	
Neutral site-Avg	/Game			-	0.	-0																
Score by Periods	s 1st	2nd	3rc	d 4t	h OT (DT2	Totals															
West Virginia	318	291	296	5 32	8 11	9 12	1253															
Opponents	254		358	3 35	6 11		1281															

									Pot	oound	le								
Team	Date	1st-2nd-OT	FGM-FGA	Pct.	3FGM-3FGA	Pct.	FTM-FTA	Pct.	0	D	Tot.	PF-DQ	Α	то	в	s	Backcourt	Frontcourt	Bench
West Virginia	11/12/16	41-47-0	32-63	.508	9-23	.391	15-25	.600	19	41	60	20-0	20	17	2	11	31	34	23
vs. Charleston Sou		13-25-0	11-62	.177	5-25	.200	11-18	.611	15	16	31	24-0	8	16	1	10	26	2	10
West Virginia	11/15/16	39-56-0	31-67	.463	10-23	.435	23-29	.793	20	28	48	19-0	15	19	6	15	48	18	29
vs. Howard	11/19/16	20-29-0 33-36-0	16-50 24-60	.320	3-15 5-23	.200	14-24 16-21	.583	10 15	18 30	28 45	23-0 20-1	6 13	27	2	7	25 43	11 18	13 8
West Virginia	11/19/16	33-36-0 13-26-0	24-60 14-62	.400	5-23 1-11	.217		.625	20	30 24	45 44	20-1	7	23	2	10	43 23	6	8 10
/s. Coppin State Nest Virginia	11/22/16	52-28-0	25-56	.220	4-11	.364	10-16 26-29	.897	12	24	44	20-0	14	17	7	5	45	19	16
vs. North Carolina		28-36-0	19-59	.322	6-13	.462	20-29	.690	17	20	37	23-0	6	17	2	6	43	7	15
West Virginia	11/23/16	39-40-0	29-60	.483	5-16	.313	16-22	.727	14	27	41	20-0	9	15	1	11	35	25	19
vs. East Carolina		25-22-0	19-53	.358	4-13	.308	5-13	.385	10	22	32	18-0	3	21	0	4	32	11	4
West Virginia	11/24/16	31-25-0	20-52	.385	6-16	.385	6-16	.375	7	35	42	21-0	11	22	5	4	21	21	14
vs. Auburn		28-24-0	16-58	.276	5-20	.250	15-20	.750	9	30	39	18-0	7	14	4	11	37	7	8
Nest Virginia	11/27/16	45-37-0	33-66	.500	5-17	.294	11-21	.524	16	26	42	12-0	20	17	8	16	36	27	19
/s. High Point		31-28-0	21-59	.356	5-14	.357	12-15	.800	13	21	34	16-0	12	24	0	11	17	7	35
Vest Virginia	11/30/16	52-42-0	36-76	.474	7-17	.412	15-27	.556	19	40	59	19-0	20	13	15	8	34	41	19
s. Morehead State		28-25-0	20-68	.294	1-14	.071	12-23	.522	14	29	43	22-1	7	18	2	10	25	18	10
Vest Virginia	12/4/16	26-40-0	23-43	.535	2-11	.182	18-32	.563	10	30	40	24-1	12	25	8	7	16	16	34
s. Ole Miss	10/10/10	20-41-0	19-59	.322	4-11	.364	19-26	.731	15	15	30	26-1	7	16	2	14	24	19	18
Vest Virginia	12/10/16	42-49-0	37-62	.597	7-20	.350	10-13	.769	11	38	49	12-0	24	14	5	14	32	31	28
s. USC Upstate	12/17/16	19-14-0 62-45-0	14-59 42-74	.237	2-13 12-29	.154	3-5	.600	8	15 32	23 49	13-0	3 32	17 12	1 9	7	6 35	4 36	23 36
Vest Virginia	12/17/16	62-45-0 22-18-0	42-74 12-51	.568 .231	3-16	.188	13-21	.647	9	32 19	49 28	20-0	32 5	24	9	5	35 12	36 4	36 24
s. Longwood Vest Virginia	12/21/16	40-37-0	32-67	.231	2-18	.188	13-21	.619 .611	9 15	36	28 51	14-0	5 19	7	8	5	29	30	18
s. Mount St. Mary		17-28-0	17-59	.288	4-26	.154	7-12	.583	10	21	31	18-0	10	11	3	7	29 9	18	18
Vest Virginia	12/29/16	41-42-0	26-60	.433	5-21	.238	26-32	.813	12	30	42	16-0	20	14	10	17	38	41	4
t TCU	12/23/10	29-42-0	20-53	.377	8-17	.471	13-20	.650	7	25	32	26-0	12	20	2	6	29	17	15
Vest Virginia	1/1/17	39-32-0	25-59	.424	14-29	.483	7-9	.778	10	18	28	17-0	17	17	3	7	37	34	0
t Kansas State		51-35-0	35-64	.547	7-19	.368	9-12	.750	11	24	35	12-0	19	14	4	7	25	33	28
lest Virginia	1/4/17	27-29-0	19-61	.311	5-13	.385	13-21	.619	7	23	30	15-0	12	11	6	6	23	27	6
s. Baylor		42-49-0	34-77	.442	5-12	.417	18-21	.857	22	36	60	16-1	14	11	6	6	40	24	27
Vest Virginia	1/8/17	42-41-0	32-61	.525	10-21	.476	9-14	.643	11	30	41	20-0	20	22	6	10	34	27	22
s. Oklaĥoma		25-48-0	27-67	.403	7-20	.350	12-17	.706	12	21	33	14-0	9	17	4	11	37	6	30
Vest Virginia	1/11/17	25-41-0	27-62	.435	7-21	.333	5-7	.714	7	25	32	19-2	16	11	4	5	30	24	12
t Texas Tech		29-46-0	28-64	.438	8-16	.500	11-14	.786	12	28	40	8-0	10	11	2	6	52	6	17
Vest Virginia	1/14/17	25-38-0	23-51	.451	6-13	.462	11-15	.733	15	20	35	17-1	10	21	4	4	26	34	3
s. Texas		34-39-0	32-64	.500	0-10	.000	9-13	.692	14	14	28	17-0	9	11	2	11	30	25	18
Vest Virginia	1/18/17	31-31-0	21-57	.368	4-12	.333	16-20	.800	17	35	52	20-0	10	25	9	9	28	27	(
at Kansas	1/01/17	24-27-0	16-58	.276	5-21	.238	14-19	.737	10	22 22	32 38	20-0	10 14	16	5	13	29 42	0	22 9
Vest Virginia at Baylor	1/21/17	34-39-0 40-39-0	30-72 28-62	.417	4-18 3-10	.222	9-13 20-26	.692 .769	16 14	22	38 42	24-0 15-1	23	12 14	5 9	5 5	42 35	22 28	9 16
Vest Virginia	1/25/17	43-46-0	33-62	.432	7-14	.500	16-19	.842	8	20	37	13-1	20	14	5	8	32	43	10
s. Texas Tech	1/25/17	24-55-0	30-63	.476	13-24	.542	6-12	.500	7	22	29	21-0	13	16	2	7	48	13	18
Vest Virginia	1/29/17	26-28-0	18-46	.391	3-7	.429	15-21	.714	10	18	28	21-1	9	23	4	7	21	21	12
t Texas		30-39-0	26-55	.473	4-6	.667	13-17	.765	12	23	35	21-0	15	18	5	8	24	23	22
Vest Virginia	2/4/17	28-27-0	19-64	.297	7-29	.241	10-17	.588	14	22	36	15-0	12	12	1	16	35	11	9
s. Iowa State		37-43-0	29-56	.518	8-23	.348	14-18	.778	6	35	41	17-0	15	12	2	5	61	12	7
Vest Virginia	2/7/17	33-34-11-9	26-71	.366	11-30	.367	24-27	.889	17	27	44	27-2	14	21	5	8	45	32	10
t Oklahoma		25-42-11-12	30-67	.448	5-16	.313	25-34	.735	14	30	44	21-1	15	17	2	8	45	3	42
lest Virginia	2/11/17	39-40-0	29-63	.460	17-29	.586	4-5	.800	8	29	37	15-0	16	11	3	4	47	16	16
s. Oklahoma State		24-29-0	19-51	.373	2-12	.167	13-18	.722	6	26	32	13-0	10	12	2	4	9	34	10
lest Virginia	2/15/17	39-27-0	25-55	.455	8-22	.364	8-10	.800	14	24	38	12-0	20	21	3	10	32	22	12
s. Kansas State		25-34-0	23-56	.411	8-22	.364	5-11	.455	11	18	29	16-0	15	19	5	14	22	21	16
lest Virginia	2/18/17	26-27-0	19-60	.317	3-17	.176	12-15	.800	10	28	38	15-0	15	16	3	5	20	26	7
lowa State	0/00/11-	29-39-0	25-65	.385	7-21	.333	11-14	.786	12	32	44	17-0	15	14	5	7	56	7	5
lest Virginia	2/22/17	43-34-0	26-62	.419	6-19	.316	19-22	.864	17	32	49	18-0	21	22	4	8	36	30	11
s. TCU	0/05/47	35-38-0	27-63	.429	5-23	.217	14-20	.700	6	20	26	19-0	8	13	5	14	47	4	22
lest Virginia	2/25/17	27-36-0	23-52	.442	6-15	.400	11-11	1.000	8	27	35	19-0	10	18	4	8	31	28	4
t Oklahoma State	0/07/47	33-34-0	25-62	.403	7-17	.412	10-14	.714	12	21	33	9-0	9	10	3	13	23	28	16
lest Virginia	2/27/17	41-32-0	28-58	.483	3-18	.167	14-20	.700	12	32	44	17-0	11	19	6	4	31	1	35
s. Kansas	3/4/17	18-36-0 48-34-0	18-61 33-59	.295 .559	3-16 9-20	.188	15-17 7-9	.882 .778	12 9	21 22	33 31	15-0 24-0	8 20	17 14	1 8	10 11	<u>11</u> 40	26 31	17 11
Vest Virginia	3/4/17	48-34-0 24-34-0	33-59 18-54		9-20 4-16	.450	7-9 18-23	.778	9 16	18	31 34	24-0 19-0	20 9	14	8	5	40 27	1	30
/s. Oklahoma		24-34-0	10-04	.333	4-10	.250	10-23	./03	10	10	34	19-0	Э	19	1	Э	21	1	30

GAME-BY-GAME COMPARISON

WVU Game Highs	WVU Game Lows
Points 107 LU 12/17/16	Points 53at ISU2/18/17
FGM42LU12/17/16	FGM18at UT1/29/17
FGA	FGA
FG Pct 59.7% UPST 12/10/16	FG Pct 29.7% ISU
3FGM 17 OSU 2/11/17	3FGM2, 2x,MSM12/21/16
3FGA 30at OU	3FGA7at UT 1/29/17
3FG Pct 58.6% OSU 2/11/17	3FG Pct 11.1% MSM 12/21/16
FTM	FTM4OSU
FTA	FTA5OSU2/11/17
FT Pct 100% at OSU 2/25/17	FT Pct52.4%HPU11/27/16
Rebounds.60CSU11/12/16	Rebounds.28, 2x, at UT 1/29/17
Assists 32 LU 12/17/16	Assists 9, 2x, at UT 1/29/17
Steals 17 TCU 12/29/16	Steals4, 4x,KU2/27/17
Blocks 15 MSU 11/30/16	Blocks1, 2x,ISU
Turnovers 25, 2x,at KU 1/18/17	Turnovers7MSM12/21/16

OPP Game Highs
Points 91 BU 1/4/17
FGM
FGA
FG Pct 54.7%at KSU 1/1/17
3FGM 13 TTU 1/25/17
3FGA 26 MSM 12/21/16
3FG Pct 66.7% at UT 1/29/17
FTM25at OU2/7/17
FTA
FT Pct88.2%KU2/27/17
Rebounds.60BU1/4/17
Assists 23at BU 1/21/17
Steals 14, 3x,TCU
Blocks9at BU1/21/17
Turnovers27HOW11/15/16

OPP Game Lows

•			
Points	. 33	UPST	12/10/16
FGM	. 11	.CSU	11/12/16
FGA	. 50	.HOW	11/15/16
FG Pct	. 17.7% .	.CSU	11/12/16
3FGM	. 1, 2x,	.MSU	11/30/16
3FGA	. 6	.at UT	1/29/17
3FG Pct	.0.0%	.UT	1/14/17
FTM	.3	UPST	12/10/16
FTA	.5	UPST	12/10/16
FT Pct	. 38.5% .	vs. ECU	11/23/16
Rebounds	.23	UPST	12/10/16
Assists	. 3, 2x,	UPST	12/10/16
Steals	.4, 2x,	.OSU	2/11/17
Blocks	. 0, 3x,	.LU	12/17/16
Turnovers.	. 10	at OSU .	2/25/17

*****€|[



GAME HIGHS

			GAI		,		
Opponent	Date	Score	Points	Rebounds	Assists	Steals	Blocked shots
CHARLESTON SOUTHER	N 11-12-16	88-38	17-Montgomery, Lana	18-Montgomery, Lana	11-Ray, Chania	2-King, Kristina	1-Montgomery, Lanay
			Martin, Tynice	• •		Ray, Chania	Muldrow, Teana
			Muldrow, Teana			Muldrow, Teana	
HOWARD	11-15-16	95-49		13-Montgomery, Lana	5-Ray, Chania	5-Ray, Chania	2-Martin, Tynice
							Montgomery, Lanay
COPPIN STATE	11-19-16	69-39	19-Martin, Tynice	7-Muldrow, Teana	8-Ray, Chania	3-Martin, Tynice	7-Montgomery, Lanay
			· · · , , · ·	Ray, Chania	· · , , · · ·	Muldrow, Teana	
				Montgomery, Lanay		Ray, Chania	
vs North Carolina A&T	11-22-16	80-64	28-Martin, Tynice	9-Muldrow, Teana	6-Ray, Chania	2-Martin, Tynice	3-Montgomery, Lanay
vs East Carolina	11-23-16	79-47		10-Muldrow, Teana	4-Ray, Chania	3-Muldrow, Teana	1-Muldrow, Teana
vs Auburn	11-24-16	56-52		14-Muldrow, Teana	4-Ray, Chania	2-Martin, Tynice	3-Montgomery, Lanay
HIGH POINT	11-24-10	82-59		14-Montgomery, Lana		4-Ray, Chania	5-Montgomery, Lanay
	11-27-10	02-00	Z I-INIGIUII, I YIIICO	14-Wongomery, Lana	o-itay, oriania	Martin, Tynice	5-Monigomery, Lanay
MOREHEAD STATE	11-30-16	94-53	23 Montaomony Lana	18-Montgomery, Lana	4-Ray, Chania	3-Muldrow, Teana	6-Montgomery, Lanay
WORLIEAD OTATE	11-00-10	54-55	20-Monigomery, Lana	TO-Monigoniery, Lana	King, Kristina	5-Wuldrow, realia	o-monigomery, Lanay
	40.4.40	CC C4	40 King Kristing	O King Kristing	Muldrow, Teana	A Muldanu Taasa	A King Kaisting
OLE MISS	12-4-16	66-61	0,	9-King, Kristina	4-Ray, Chania	4-Muldrow, Teana	4-King, Kristina
USC UPSTATE	12-10-16	91-33	16-Montgomery, Lana	10-Montgomery, Lana	7-Ray, Chania	4-Ray, Chania	5-Montgomery, Lanay
	40.47.40	107.10	King, Kristina			Muldrow, Teana	
LONGWOOD	12-17-16	107-40	21-Martin, Tynice	9-Rhodes, Desiree	10-Pardee, Katrina	2-Brewer, Alexis	3-Montgomery, Lanay
						King, Kristina	
MOUNT ST. MARY'S	12-21-16	77-45	16-Montgomery, Lana		6-Ray, Chania	3-Ray, Chania	5-Montgomery, Lanay
			Martin, Tynice	Montgomery, Lanay			
at TCU	12-29-16	83-61	21-Martin, Tynice	11-Montgomery, Lana	9-Ray, Chania	6-Ray, Chania	5-Montgomery, Lanay
						Martin, Tynice	
at Kansas State	1-1-17	71-86	23-Ray, Chania	9-Montgomery, Lanay	7-Ray, Chania	3-Martin, Tynice	2-King, Kristina
BAYLOR	1-4-17	56-91	16-Muldrow, Teana	7-Muldrow, Teana	8-Ray, Chania	2-Martin, Tynice	4-Montgomery, Lanay
OKLAHOMA	1-8-17	83-73	18-Martin, Tynice	14-Montgomery, Lana	10-Ray, Chania	4-Montgomery, Lanay	4-Montgomery, Lanay
at Texas Tech	1-11-17	66-75	18-Montgomery, Lana	10-Muldrow, Teana	8-Ray, Chania	3-Martin, Tynice	3-Montgomery, Lanay
TEXAS	1-14-17	63-73	22-Muldrow, Teana	14-Montgomery, Lana	3-Ray, Chania	1-Martin, Tynice	3-Montgomery, Lanay
						Montgomery, Lanay	
						Pardee, Katrina	
						Brewer, Alexis	
at Kansas	1-18-17	62-51	21-Martin, Tynice	15-Muldrow, Teana	6-Muldrow, Teana	3-Pardee, Katrina	6-Montgomery, Lanay
				,	,	Martin, Tynice	0,,,,,,
at Baylor	1-21-17	73-79	20-Muldrow, Teana	8-Muldrow, Teana	5-Ray, Chania	3-Ray, Chania	2-Montgomery, Lanay
					· · · · · · · · · · · · · · · · · · ·	· · · · · · · · · · · · · · · · · · ·	Muldrow, Teana
TEXAS TECH	1-25-17	89-79	22-Muldrow, Teana	9-Muldrow, Teana	7-Muldrow, Teana	3-Martin, Tynice	3-Montgomery, Lanay
	1 20 11	00 10	EE maidrow, round	Montgomery, Lanay		o maran, Tymoo	o mongomory, Landy
at Texas	1-29-17	54-69	11-Montgomery, Lana	7-King, Kristina	3-Ray, Chania	4-Ray, Chania	1-Martin, Anja
ut loxuo	1 20 11	0100	r i mongomory, zana	r rung, rundand	o ray, onana	r ray, onana	Muldrow, Teana
							Rhodes, Desiree
							Montgomery, Lanay
IOWA STATE	2-4-17	55-80	16-Pardee, Katrina	9-Muldrow, Teana	5-Martin, Tynice	3-Muldrow, Teana	1-Montgomery, Lanay
IOWA DIAIL	2-4-17	55-00	To-T aldee, Italina	Montgomery, Lanay	5-Martin, Tymoe	5-Mululow, Teana	r-wongomery, Lanay
at Oklahama	0747	07.00	25 Martin Tuniaa	13-Muldrow, Teana	E Day Chania	2 Dhadaa Daairaa	2 Dhadaa Daairaa
at Oklahoma	2-7-17	07-90	35-Martin, Tynice	13-IVIUIDIOW, Teana	5-Ray, Chania	2-Rhodes, Desiree	2-Rhodes, Desiree
					Muldrow, Teana	Muldrow, Teana	
	0 4 4 4 -					Ray, Chania	
OKLAHOMA STATE	2-11-17	79-53	30-Martin, Tynice	13-Muldrow, Teana	7-Ray, Chania	1-King, Kristina	2-Muldrow, Teana
						Muldrow, Teana	
						Montgomery, Lanay	
						Pardee, Katrina	
KANSAS STATE	2-15-17	66-59	14-Pardee, Katrina	12-Montgomery, Lana	10-Ray, Chania	3-Pardee, Katrina	1-Montgomery, Lanay
			Ray, Chania			Martin, Tynice	Rhodes, Desiree
							King, Kristina
at Iowa State	2-18-17	53-68	15-Montgomery, Lana	10-Montgomery, Lana	7-Ray, Chania	2-Muldrow, Teana	3-Montgomery, Lanay
			Martin, Tynice				
TCU	2-22-17	77-73	25-Muldrow, Teana	14-Muldrow, Teana	8-Ray, Chania	3-Ray, Chania	2-King, Kristina
			Martin, Tynice			Pardee, Katrina	
at Oklahoma State	2-25-17	63-67	19-Muldrow, Teana	10-Muldrow, Teana	6-Ray, Chania	2-Martin, Tynice	2-Muldrow, Teana
			Martin, Tynice			Montgomery, Lanay	
KANSAS	2-27-17	73-54	17-Martin, Tynice	11-Muldrow, Teana	5-Ray, Chania	1-King, Kristina	4-Montgomery, Lanay
				*		Ray, Chania	
						Montgomery, Lanay	
						Martin, Tynice	
vs Oklahoma	3-4-17	82-58	21-Martin, Tynice	8-Muldrow, Teana	10-Ray, Chania	3-Pardee, Katrina	3-Montgomery, Lanay
. 5 enterrente	• • • •	02 00					Muldrow, Teana

POINTS-REBOUNDS-ASSISTS														
				02	05	11	12	13	14	15				
Opponent	Date	Score		BREWER,ALE	MARTIN, TYN	MULDROW, TE	RAY,CHANIA	KING,KRIST	THOMAS, BAI					
••••••••••••••••••		88-38	W	2-5-1	17-3-2	17-7-3	6-4-11	8-3-0	3-1-0	17-18-1				
HOWARD	11-15-16	95-49	W	13-2-2	27-4-2	11-8-4	17-4-5	12-6-0	2-0-0	7-13-1				
COPPIN STATE	11-19-16	69-39	W	0-1-0	19-3-2	11-7-0	7-7-8	5-6-0	0-0-0	7-7-0				
vs North Carolina A&T	11-22-16	80-64	W	2-3-4	28-2-3	15-9-1	9-4-6	8-6-0	DNP	4-7-0				
vs East Carolina	11-23-16 11-24-16	79-47 56-52	W	3-0-1 6-3-2	16-6-2 16-2-1	21-10-0 8-14-3	9-5-4 2-5-4	16-8-0 8-5-0	DNP	4-3-1				
vs Auburn HIGH POINT	11-24-16	56-52 82-59	W	13-3-2	21-3-4	12-10-3	2-5-4 6-2-8	6-5-0 4-2-0	DNP DNP	13-5-1 15-14-3				
MOREHEAD STATE	11-30-16	94-53	W	5-3-3	17-6-1	18-13-4	8-2-4	4-2-0	0-0-1	23-18-0				
OLE MISS	12-4-16	66-61	W	12-2-3	10-5-1	8-5-2	4-2-4	16-9-1	DNP	8-5-1				
JSC UPSTATE	12-10-16	91-33	W	4-5-4	14-5-3	15-6-5	9-4-7	16-9-1	0-0-0	16-10-2				
LONGWOOD	12-17-16	107-40	W	16-5-1	21-6-7	17-4-5	8-3-3	11-5-2	4-1-2	19-8-1				
MOUNT ST. MARY'S	12-21-16	77-45	W	3-2-3	16-4-2	14-5-5	8-6-6	14-10-2	1-0-0	16-10-0				
at TCU	12-29-16	83-61	W	DNP	21-4-5	19-9-3	17-6-9	14-5-1	DNP	8-11-0				
at Kansas State	1-1-17	71-86	L	DNP	14-0-6	15-1-2	23-4-7	11-6-0	DNP	8-9-1				
BAYLOR	1-4-17	56-91	L	DNP	11-2-2	16-7-1	9-6-8	4-4-0	0-0-0	11-4-1				
OKLAHOMA	1-8-17	83-73	W	15-2-0	18-11-4	11-5-3	6-2-10	5-3-1	0-0-0	16-14-2				
at Texas Tech	1-11-17	66-75	L	8-2-1	17-3-3	6-10-3	3-5-8	2-3-1	DNP	18-7-0				
TEXAS	1-14-17	63-73	L	3-0-1	14-5-2	22-7-2	12-2-3	0-0-0	DNP	12-14-2				
at Kansas	1-18-17	62-51	W	5-3-1	21-5-0	12-15-6	7-2-3	2-8-0	DNP	15-13-0				
at Baylor	1-21-17	73-79	L	3-1-1	18-3-4	20-8-0	11-3-5	6-7-1	DNP	2-5-1				
TEXAS TECH at Texas	1-25-17 1-29-17	89-79 54-69	W	8-2-3 8-3-1	11-5-4 8-1-2	22-9-7 10-2-1	12-6-2 7-3-3	6-3-0 0-7-2	DNP DNP	21-9-2 11-5-0				
OWA STATE	2-4-17	55-80	L	9-2-3	13-3-5	6-9-1	6-2-2	0-7-2	0-0-0	5-9-0				
at Oklahoma	2-7-17	87-90	L	9-2-3	35-5-0	22-13-5	6-3-5	1-2-0	DNP	10-9-0				
OKLAHOMA STATE	2-11-17	79-53	W	12-1-2	30-8-2	14-13-2	5-4-7	4-1-1	0-0-0	2-6-1				
ANSAS STATE	2-15-17	66-59	W	6-2-5	4-3-0	10-6-2	14-2-10	6-3-1	DNP	12-12-1				
at Iowa State	2-18-17	53-68	L	7-0-2	15-2-0	11-9-3	5-6-7	0-4-0	0-0-0	15-10-2				
ſĊŬ	2-22-17	77-73	W	3-1-3	25-8-1	25-14-2	5-7-8	4-3-1	DNP	5-3-1				
at Oklahoma State	2-25-17	63-67	L	0-2-0	19-6-1	19-10-1	6-5-6	4-2-0	DNP	9-6-1				
KANSAS	2-27-17	73-54	W	7-4-2	17-6-1	15-11-1	11-5-5	13-5-1	0-0-0	7-9-0				
vs Oklahoma	3-4-17	82-58	W	7-0-0	21-2-1	19-8-3	6-3-10	2-3-2	0-0-0	12-7-0				
				20	22	24	45							
Opponent	Date	Score		RHODES,DES	PARDEE,KAT	MARTIN, ANJ	SCHMIDT,MA							
CHARLESTON SOUTHERN		88-38	W	2-12-0	8-0-1	8-4-1	DNP							
HOWARD	11-15-16	95-49	W	0-4-1	4-1-0	2-1-0	DNP							
COPPIN STATE	11-19-16	69-39	W	2-3-1	17-6-2	1-1-0	DNP							
s North Carolina A&T	11-22-16	80-64	W	6-6-0	8-2-0	0-0-0	DNP							
vs East Carolina	11-23-16	79-47	W	0-5-0	10-2-1	0-2-0	DNP							
rs Auburn HGH POINT	11-24-16 11-27-16	56-52 82-59	W	0-1-0 1-1-0	3-1-0 9-2-0	0-0-0 1-1-0	DNP DNP							
IGH POINT IOREHEAD STATE	11-27-16	82-59 94-53	W	0-0-0	9-2-0 9-5-2	0-0-1	0-0-0							
DLE MISS	12-4-16	94-55 66-61	W	6-5-0	2-3-0	0-0-1	DNP							
JSC UPSTATE	12-10-16		W	2-3-0	9-3-2	6-0-0	0-1-0							
ONGWOOD	12-17-16	107-40		0-9-0	6-2-10	5-3-1	0-1-0							
MOUNT ST. MARY'S	12-21-16	77-45		0-3-1	5-2-0	0-2-0	0-2-0							
at TCU	12-29-16	83-61	W	0-2-1	DNP	4-2-1	DNP							
at Kansas State	1-1-17	71-86	L	0-1-0	0-2-1	0-2-0	DNP							
BAYLOR	1-4-17	56-91	L	0-0-0	3-2-0	2-1-0	DNP							
OKLAHOMA	1-8-17	83-73	W	0-0-0	10-0-0	2-0-0	DNP							
t Texas Tech	1-11-17	66-75	L	DNP	10-2-0	2-0-0	DNP							
EXAS	1-14-17	63-73	L	DNP	0-2-0	0-0-0	DNP							
it Kansas	1-18-17	62-51	W	DNP	0-0-0	0-2-0	DNP							
at Baylor	1-21-17	73-79	L	0-2-0	13-4-2	DNP	DNP							
TEXAS TECH	1-25-17 1-29-17	89-79 54-69	W	DNP 4-3-0	9-1-2 6-1-0	DNP 0-0-0	DNP DNP							
at Texas OWA STATE	2-4-17	54-69 55-80	L	4-3-0 DNP	16-5-0	0-0-0	0-0-0							
it Oklahoma	2-4-17 2-7-17	87-90	L	0-5-1	4-1-1	DNP	DNP							
OKLAHOMA STATE	2-11-17	79-53	W	0-0-0	12-0-1	0-0-0	0-0-0							
ANSAS STATE	2-15-17	66-59	W	0-0-0	14-0-1	DNP	DNP							
at Iowa State	2-18-17	53-68	L	0-0-0	0-1-1	0-0-0	DNP							
rcu	2-22-17	77-73	W	0-2-0	6-3-4	4-2-1	DNP							
at Oklahoma State	2-25-17	63-67	L	0-0-0	6-4-1	0-0-0	DNP							
	2-27-17	73-54		0-2-1	3-0-0	0-0-0	0-0-0							
KANSAS	2-21-11	13-04	VV	0-2-1	3-0-0	0-0-0	0-0-0							

╱╬┫║



GAME-BY-GAME STARTERS

Opponent	Point Guard	Guard	Guard	Guard/Forward	Center	Total*
Charleston Southern	Chania Ray	Katrina Pardee	Tynice Martin	Teana Muldrow	Lanay Montgomery	10
Howard	Chania Ray	Katrina Pardee	Tynice Martin	Teana Muldrow	Lanay Montgomery	10
Coppin State	Chania Ray	Katrina Pardee	Tynice Martin	Teana Muldrow	Lanay Montgomery	10
vs. North Carolina A&T	Chania Ray	Katrina Pardee	Tynice Martin	Teana Muldrow	Lanay Montgomery	9
vs. East Carolina	Chania Ray	Katrina Pardee	Tynice Martin	Teana Muldrow	Lanay Montgomery	9
/s. Auburn	Chania Ray	Katrina Pardee	Tynice Martin	Teana Muldrow	Lanay Montgomery	9
High Point	Chania Ray	Katrina Pardee	Tynice Martin	Teana Muldrow	Lanay Montgomery	9
Norehead State	Chania Ray	Katrina Pardee	Tynice Martin	Teana Muldrow	Lanay Montgomery	10
Ole Miss	Chania Ray	Katrina Pardee	Tynice Martin	Teana Muldrow	Lanay Montgomery	9
JSC Upstate	Chania Ray	Katrina Pardee	Tynice Martin	Teana Muldrow	Lanay Montgomery	11
_ongwood	Chania Ray	Katrina Pardee	Tynice Martin	Teana Muldrow	Lanay Montgomery	11
Nount St. Mary's	Chania Ray	Katrina Pardee	Tynice Martin	Teana Muldrow	Lanay Montgomery	11
at TCU	Chania Ray	Tynice Martin	Teana Muldrow	Kristina King	Lanay Montgomery	7
at Kansas State	Chania Ray	Tynice Martin	Teana Muldrow	Kristina King	Lanay Montgomery	8
Baylor	Chania Ray	Katrina Pardee	Tynice Martin	Teana Muldrow	Lanay Montgomery	9
Dklahoma	Chania Ray	Katrina Pardee	Tynice Martin	Teana Muldrow	Lanay Montgomery	10
at Texas Tech	Chania Ray	Katrina Pardee	Tynice Martin	Teana Muldrow	Lanay Montgomery	8
Texas	Chania Ray	Katrina Pardee	Tynice Martin	Teana Muldrow	Lanay Montgomery	8
at Kansas	Chania Ray	Katrina Pardee	Tynice Martin	Teana Muldrow	Lanay Montgomery	8
at Baylor	Chania Ray	Katrina Pardee	Tynice Martin	Teana Muldrow	Lanay Montgomery	8
Texas Tech	Chania Ray	Katrina Pardee	Tynice Martin	Teana Muldrow	Lanay Montgomery	7
at Texas	Chania Ray	Katrina Pardee	Tynice Martin	Teana Muldrow	Lanay Montgomery	9
owa State	Chania Ray	Katrina Pardee	Tynice Martin	Teana Muldrow	Lanay Montgomery	10
at Oklahoma	Chania Ray	Katrina Pardee	Tynice Martin	Teana Muldrow	Lanay Montgomery	8
Oklahoma State	Chania Ray	Katrina Pardee	Tynice Martin	Teana Muldrow	Lanay Montgomery	11
Kansas State	Chania Ray	Katrina Pardee	Tynice Martin	Teana Muldrow	Lanay Montgomery	8
at Iowa State	Chania Ray	Katrina Pardee	Tynice Martin	Teana Muldrow	Lanay Montgomery	10
TCU	Chania Ray	Katrina Pardee	Tynice Martin	Teana Muldrow	Lanay Montgomery	9
at Oklahoma State	Chania Ray	Katrina Pardee	Tynice Martin	Teana Muldrow	Lanay Montgomery	9
Kansas	Chania Ray	Katrina Pardee	Tynice Martin	Desiree Rhodes	Lanay Montgomery	11
vs. Oklahoma	Chania Ray	Katrina Pardee	Tynice Martin	Teana Muldrow	Lanay Montgomery	10

*Total stands for the total number of Mountaineer players that saw playing time in each game

RECORDS BY STARTING LINEUP

Record	Point Guard	Guard	Guard	Guard/Forward	Center
19-9	Chania Ray	Katrina Pardee	Tynice Martin	Teana Muldrow	Lanay Montgomery
1-0	Chania Ray	Katrina Pardee	Tynice Martin	Desiree Rhodes	Lanay Montgomery
1-1	Chania Ray	Tynice Martin	Teana Muldrow	Kristina King	Lanay Montgomery

		PLUS	S/MINUS	STATIST	ICS		
Player	Minutes	PF	PA	+/-	+-/40	G	+-/Gm
Montgomery, Lanay	757:17	1446	1105	+341	+18.01	31	+11.00
Thomas, Bailey	57:18	92	68	+24	+16.75	14	+1.71
Pardee, Katrina	653:32	1202	980	+222	+13.59	30	+7.40
Muldrow, Teana	911:24	1721	1422	+299	+13.12	31	+9.65
Martin, Tynice	1101:07	2089	1729	+360	+13.08	31	+11.61
Ray, Chania	1069:32	2010	1669	+341	+12.75	31	+11.00
Brewer, Alexis	656:45	1211	1003	+208	+12.67	28	+7.43
King, Kristina	572:48	1030	882	+148	+10.34	31	+4.77
Martin, Anja	181:43	300	263	+37	+8.14	27	+1.37
Rhodes, Desiree	275:02	459	439	+20	+2.91	26	+0.77
Schmidt, Marlena	23:29	35	35	+0	+0.00	7	+0.00

VS. TEXAS 2016-17 SERIES STATS **RECORD:** OVERALL NEUTRAL HOME AWAY ALL GAMES 0-2 0-1 0-1 0-0 CONFERENCE 0-0 0-2 0-1 0-1 NON-CONFERENCE 0-0 0-0 0-0 0-0 Total 3-Point F-Throw Rebounds ft-fta Player min avg fg-fga fg% 3fg-fga 3fg% ft% off def tot avg pf dq to blk stl pts ## ap-as а avg 2-2 46 23.0 4-8 .857 3 6 9 4.5 7 3 7 2 0 32 16.0 11-19 .579 .500 6-7 1 11 Muldrow, Teana 2-2 0-0 7 2 Montgomery, Lanay 66 33.0 9-13 .692 .000 5-6 .833 7 12 19 9.5 0 9 4 2 23 11.5 15 Martin, Tynice 2-2 73 36.5 8-21 .381 1-2 .500 5-8 .625 0 6 6 3.0 2 0 4 1 0 1 22 11.0 05 Ray, Chania 2-2 57 28.5 6-18 .333 0-4 .000 7-8 .875 1 4 5 2.5 8 1 6 8 0 4 19 9.5 12 44 22.0 .600 2-2 2 Brewer, Alexis 2-0 3-5 1.000 3-6 .500 0 3 3 1.5 6 0 4 0 1 11 5.5 02 20 Rhodes, Desiree 1-0 12 12.0 2-5 .400 0-0 .000 0-1 .000 2 1 3 3.0 1 0 0 1 1 0 4 4.0 2-2 56 28.0 .286 .500 0-0 2 3 0 0 2-7 2-4 .000 1.5 5 0 5 2 6 3.0 Pardee, Katrina 1 22 Martin, Anja 2-0 11 5.5 0-1 .000 0-0 .000 0-0 .000 0 0 0 0.0 0 0 0 1 1 0 0 0.0 24 2 0 King, Kristina 2-0 35 17.5 0-8 .000 0-0 .000 0-0 .000 3 4 7 3.5 2 0 7 1 0 0.0 13 Team 7 1 8 1 2 41-97 .423 9-20 .450 26-36 .722 25 38 63 31.5 38 2 19 44 8 11 117 58.5 Total..... 400 Opponents..... 2 400 58-119 .487 4-16 .250 22-30 .733 26 37 63 31.5 38 0 24 29 7 19 142 71.0

*

TEAM STATISTICS			WV	U	OPP
SCORING			11	7	142
Points per game			58.	5	71.0
Scoring margin			-12.	5	-
FIELD GOALS-ATT			41-9	7	58-119
Field goal pct			.42	3	.487
3 POINT FG-ATT			9-2	0	4-16
3-point FG pct			.45	0	.250
3-pt FG made per game			4.	5	2.0
FREE THROWS-ATT			26-3	6	22-30
Free throw pct			.72	2	.733
F-Throws made per gam	е		13.	0	11.0
REBOUNDS			6	3	63
Rebounds per game			31.	5	31.5
Rebounding margin			+0.	0	-
ASSISTS			1	9	24
Assists per game			9.	5	12.0
TURNOVERS			4	4	29
Turnovers per game			22.	0	14.5
Turnover margin			-7.	5	-
Assist/turnover ratio			0.	4	0.8
STEALS			1	1	19
Steals per game			5.	5	9.5
BLOCKS				8	7
Blocks per game			4.	0	3.5
ATTENDANCE			411	8	4123
Home games-Avg/Game			1-411	8	1-4123
Neutral site-Avg/Game				-	0-0
Score by Periods	1st	2nd	3rd	4th	Totals
West Virginia	30	21	35	31	117
Opponents	30	34	43	35	142

Date	Opponent		Score	Att.
1-14-17	TEXAS	L	63-73	4118
1-29-17	at Texas		54-69	4123

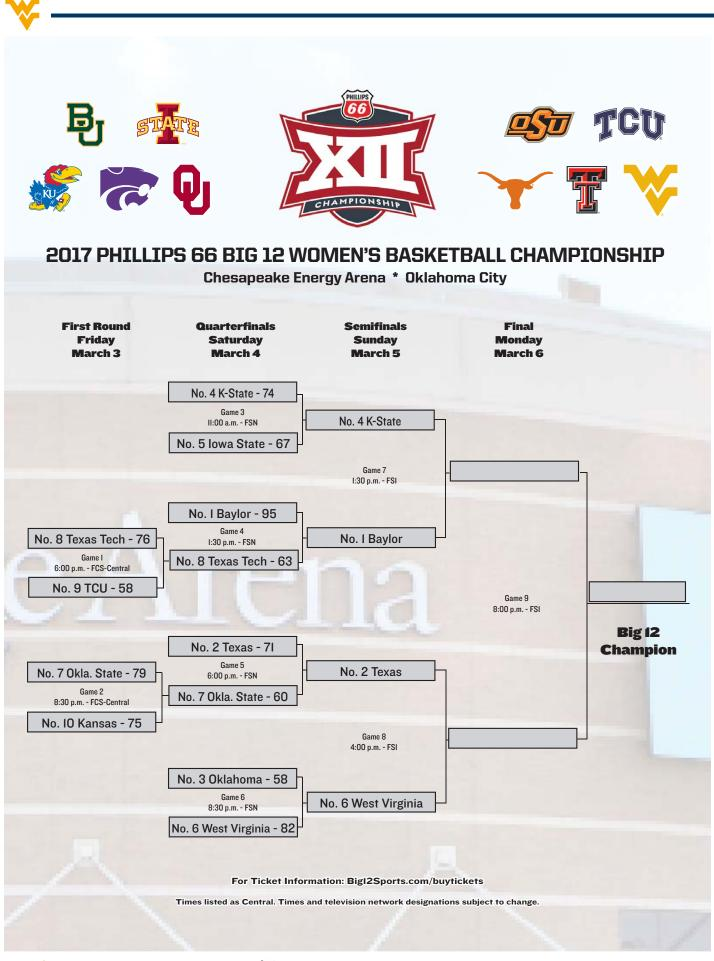
^ = Savannah Invitational (Savannah, Ga.)

& = SEC/Big 12 Challenge

= Played in Charleston, W.Va.

* = Big 12 Conference game

+ = Phillips 66 Big 12 Championship (Oklahoma City, Okla.)





Conference Tournament History Under Mike Carey West Virginia is 17-15 all-time in conference tournament action under Coach Mike Carey. WVU makes its third Big 12 Championship semifinal appearance in the last five seasons. Year-by-Year Results Since 2002 **2002 (10) -- Piscataway, N.J. (Big EAST Championship)** 3/2/02 vs. (7) Syracuse (First Round) L, 60-80 **2003 (12) -- Piscataway, N.J. (Big EAST Championship)** 3/2/03 vs. (5) Virginia Tech (First Round) L, 60-66 2004 (6) -- Hartford, Conn. (Big EAST Championship) vs. (11) St. John's (First Round) W, 84-59 vs. (3) Villanova (Quarterfinals) W, 58-47 3/6/04 3/7/04 3/8/04 2005 (7) -- Hartford, Conn. (Big EAST Championship) 3/5/05 vs. (10) Pitt (First Round). W, 77-68 vs. (2) Notre Dame (Quarterfinals). L, 59-70 3/6/05 2006 (12) -- Hartford, Conn. (Big EAST Championship) vs. (5) Louisville (First Round) W, 54-45 vs. (4) St. John's (Quarterfinals) W, 55-49 3/4/06 3/5/06 vs. (1) Rutgers (Semifinals) W, 56-40 3/6/06 3/7/06 vs. (2) Connecticut (Finals) L, 44-50 2007 (4) -- Hartford, Conn. (Big EAST Championship) vs. (5) Louisville (Quarterfinals) L, 56-68 3/4/07
 2009 (11) -- Hartford, Conn. (Big EAST Championship)

 3/6/09
 vs. (14) Providence (First Round)

 3/7/09
 vs. (6) DePaul (Quarterfinals)
 2010 (2) -- Hartford, Conn. (Big EAST Championship) vs. (7) DePaul (Quarterfinals). W, 47-41 3/7/10 vs. (6) Rutgers (Semifinals) W, 56-49 vs. (1) Connecticut (Finals) L, 32-60 3/8/10 3/9/10 **2011 (10)** -- Hartford, Conn. (Big EAST Championship) 3/4/11 vs. (15) Cincinnati (First Round) W, 66-41 3/5/11 vs. (7) St. John's (Second Round). L, 51-59 2012 (5) -- Hartford, Conn. (Big EAST Championship) vs. (12) Syracuse (Second Round) W, 63-48 vs. (4) Georgetown (Quarterfinals) W, 39-32 vs. (1) Notre Dame (Semifinals) L, 45-73 3/3/12 3/4/12 3/5/12 **2013 (6) -- Dallas, Texas (Big 12 Championship)** 3/9/13 vs. (3) Oklahoma (Quarterfinals) L, 64-65 2014 (2) -- Oklahoma City, Okla. (Big 12 Championship) 3/10/14 vs. (1) Baylor (Finals).....L, 71-74
 2015 (7)
 -- Dallas, Texas (Big 12 Championship)

 3/6/15
 vs. (10) Texas Tech (First Round)
 W, 59-40

 3/7/15
 vs. (2) Oklahoma (Quarterfinals)
 L, 55-67
 2016 (3) -- Oklahoma City, Okla. (Big 12 Championship) 3/5/16 vs. (6) Kansas State (Quarterfinals). . . . W, 74-65 3/6/16 vs. (2) Texas (Semifinals) L, 51-67 2017 (6) -- Oklahoma City, Okla. (Big 12 Championship) Big 12 Tournament Record vs. Opponents: Baylor Kansas State 1-0 Oklahoma TCU Toyac

Tournament Records as Seeds

Texas Tech

#1	0-1	
#2^\$ #3 #4 #5*	5-3	
#3	3-3	
#4	4-5	
#5*	5-3	
#6 #7	3-2	
#7	5-6	
#8	1-2	
#10	1-2	
#11	1-2	
#12^	3-2	
#13	0-1	

1-0

- Won Atlantic 10 Championship

^- Reached Big EAST Championship Finals ^{\$} - Reached Big 12 Championship Finals

Regular-Season Championships Tournament Championships Title Game Appearances Semifinal Appearances Overall Record Atlantic 10 Tournament Record Big East Championship Record Big 12 Championship Record Tournament Record under Carey Consecutive Tournament Games Won Largest Margin of Victory Closest Margin of Victory Largest Margin of Defeat Closest Margin of Defeat **Overtime Games**

WVU Big 12 Championship Records

Points:

Most Points Scored by a Player in a Tournament Game: 24, Bria Holmes vs. Baylor (3/10/14)

Most Points Scored by a Player in a Career: 112, Bria Holmes (2013-16)

Most Points Scored by a Player in a Tournament: 54, Bria Holmes (2014)

Most Scored by Team in a Tournament: 205 points (2014)

Most Points Scored by Team in a Game: 82 points vs. Oklahoma (3/4/17)

Rebounds:

Most Rebounds by a Player in a Game: 13, Asya Bussie vs. TCU (3/8/14)

Most Rebounds by a Player in a Caree 33, Lanay Montgomery (2014-17)

Most Rebounds by a Player in a Tournament: 22, Asya Bussie (2014)

Most Rebounds by a Team in a Tournament: 102 rebounds (2014)

Most Rebounds by a Team in a Game: 45 rebounds vs. Oklahoma (3/9/13)

Field Goals:

Most Field Goals made by a Player in a Game: 8, Tynice Martin vs. Kansas State (3/5/16) 8, Bria Holmes vs. Baylor (3/10/14) 8, Asya Bussie vs. TCU (3/8/14) 8, Christal Caldwell vs. Oklahoma (3/9/13)

Most Field Goals made by a Player in a Career: 37, Bria Holmes (2013-16)

Most Field Goals made by a Player in a Tournament: 16, Bria Holmes (2014)

Most Field Goals made by a Team in a Tournament: 65 FGM (2014)

Most Field Goals made by a Team in a Game: 28 FGM vs. Kansas State (3/5/16)

3-Point Field Goals Made:

Most 3-Point Field Goals made by a Player in a Game: 5, Christal Caldwell vs. Oklahoma (3/9/13)

Most 3-Point Field Goals made by a Player in a Career: 10, Bria Holmes (2013-16)

Most 3-Point Field Goals made by a Player in a Tournament: 6, Bria Holmes (2014) 6, Taylor Palmer (2014)

Most 3-Point Field Goals made by a Team in a Tournament: 13, 3FGM (2014)

Most 3-Point Field Goals made by a Team in a Game: 10, 3FGM vs. Oklahoma (3/9/13)

2 (1992 - Atlantic 10, 2014 - Big 12) 1 (1989 - Atlantic 10) 4 (89, 06, 10, 14) 17 (83, 84, 85, 86, 89, 90, 91, 93, 95, 04, 06, 07, 10, 12, 14, 16, 17) 32-32 (.500) 12-12 (.500) 15-16 (.484) 5-4 (.556) 17-15 (.531) 4 (1989, first game of '90) 25, 2x, last (66-41) vs. Cincinnati (3/4/11), Big EAST first round 1, (62-61) vs. Massachusetts (3/8/95), A-10 quarterfinals 43, (109-66) vs. Penn State (3/8/91), A-10 semifinals 1, 3x, last (65-64) vs. Oklahoma (3/9/13), Big 12 quarterfinals 2x, last (75-72, OT) vs. DePaul (3/7/09), Big EAST quarterfinals

Free Throws Made:

Most Free Throws made by a Player in a Game: 9, Bria Holmes vs. Texas (3/9/14)

Most Free Throws made by a Player in a Career: 28, Bria Holmes (2013-16)

Most Free Throws made by a Player in a Tournament: 16, Bria Holmes (2014)

Most Free Throws made by Team in a Tournament: 62 Free Throws (2014)

Most Free Throws made by Team in a Game: 28 Free Throws vs. Texas (3/9/14)

Assists:

Most Assists by a Player in a Game: 10, Chania Ray vs. Oklahoma (3/5/17)

Most Assists by a Player in a Career: 20, Linda Stepney (2013-15)

Most Assists by a Player in a Tournament: 13, Linda Stepney (2015)

Most Assists by Team in a Tournament: 27 assists (2015)

Most Assists by Team in a Game: 15 assists vs. Oklahoma (3/9/14)

Blocks:

Most Blocks by a Player in a Game: 3, Lanay Montgomery vs. Kansas State (3/5/16)

Most Blocks by a Player in a Career 11, Lanay Montgomery (2014-17)

Most Blocks by a Player in a Tournament: 3, Lanay Montgomery (2017) 3, Lanay Montgomery (2016) 3, Lanay Montgomery (2015) 3, Averee Fields (2014)

Most Blocks by Team in a Tournament: 11 Blocks (2015)

Most Blocks by Team in a Game: 8 Blocks vs. Oklahoma (3/4/17)

Steals:

Most Steals by a Player in a Game: 3. Katrina Pardee vs. Oklahoma (3/4/17)

- 3, Jessica Morton vs. Texas (3/6/16) 3, Kayla Montgomery vs. Texas Tech (3/6/15) 3, Linda Stepney vs. Texas Tech (3/6/15)
- 3, Asya Bussie vs. Baylor (3/10/14) 3, Asya Bussie vs. Texas (3/10/14)

Most Steals by a Player in a Career: 7, Averee Fields (2013-present)

Most Steals by a Player in a Tournament: 7, Asya Bussie (2014)

Most Steals by Team in a Tournament: 19 Steals (2014)

Most Steals by Team in a Game: 12 vs. Texas Tech (3/6/15)

🕐 @WVUWBB #HailWV 🐻 @WVUWBB



Game #1 #22/25 West Virginia 88, Charleston Southern 38 Nov. 12, 2016 • WVU Coliseum Morgantown, W.Va.

Charleston Southern 38 • 0-1

		Total	3-Ptr		Ret	nun	ds							
	Plaver	EG-EGA	FG-FGA	FT-FTA	Off	Def	Tot	PF	TP	A	то	Blk	Sti	Min
14	Kiploks, Elyse		0-0	0-0	0	0	0	4	2	2	1	0	1	24
24	Lakes, Brianna		0-0	0-0	0	0	0	4	õ	0	Ô	Ő	1	17
03	Jackson, Ke'Asia		2-7	0-0	0	0	ŏ	2	10	1	3	1	5	32
			1-4	5-10	5	3	8	2	10	1	0	0	1	31
20			1-4	3-4	1	4	5	4	10	4	7	0	1	31
23	Mann, Alyssa	0-0	0-0	0-0		4	0	4	0	4	0	0	0	34
05	Long, Nayla					0	0					0	0	6
12	Webster, Anna	0-1	0-0	0-0	0				0	0	0			
21	Dobson, Shauntavia	0-2	0-1	3-4	0	0	0	0		0	1	0	1	7
22	Bretches, Breannah	0-4	0-2	0-0	0	1	1	1	0	0	1	0	0	6
25		1-2	1-1	0-0	2	3	5	0	3	0	1	0	0	16
42	Saunders, Breanna	1-1	0-0	0-0	1	1	2	3	2	0	1	0	1	16
44	Blackmon, Jasmine	1-1	0-0	0-0	0	3	3	2	2	0	1	0	0	8
	Team				6	1	7							
	Totals	11-62	5-25	11-18	15	16	31	24	38	8	16	1	10	200
	- FG %: 3-18 16.7% 2nd: 2-1	11.8%	3rd: 4-14		4th:	2-13		5.4%	Gam	e: 11-	62 :	17.7%		Deadbal
	3FG %: 1-7 14.3% 0-5 FT %: 2-2 100.0% 0.0	0.0%	4-9			0-4		0.0%		5-		20.0%		ebound
	FT %: 2-2 100.0% 0-0	0.0%	2-4	50.0%		7-12	: 5	8.3%		11	18 6	51.1%		2
We	est Virginia 88 • 1-0													
		Total	3-Ptr		Ret	oun	ds							
	Player	FG-FGA	FG-FGA	FT-FTA	Off	Def	Tot	PF	TP	A	то	Blk	Stl	Min
11	Muldrow, Teana	7-12	2-2	1-1	2	5	7	3	17	3	1	1	2	23
15	Montgomery, Lanay		0-0	3-4	7	11	18	1	17	1	4	1	õ	21
05	Martin, Tynice		3-7	0-0	Ó	3	3	Ô	17	2	1	Ô	1	26
12	Ray, Chania		0-3	4-6	1	3	4	2	6	11	4	ŏ	2	33
22	Pardee, Katrina		2-4	0-0	0	0	0	4	8	1	0	ő	õ	16
02	Brewer, Alexis	1-4	0-1	0-0	0	5	5	1	2	1	1	ő	1	19
13	King, Kristina	2-6	0-1	4-8	2	1	3	4	8	Ô	2	ő	2	19
14	Thomas, Bailey	1-4	1-3	0-0	1	0	1	2	3	0	0	0	1	9
20	Rhodes, Desiree	0-3	0-1	2-4	3	9	12	ő	2	ő	3	ő	1	18
		3-3	1-1	1-2	2	2	4	3	2	1	1	0	1	16
24	Martin, Anja Team	3-3	1-1	1-2	1	2	4	3	8	1	1	U	1	16
	Totals	32-63	9-23	15-25	19	41	60	20	88	20	17	2	11	200
	Totals	52=05	9-25	113-23	119	41	00	20	00	20	1/	2	11	200
	- FG %: 7-15 46.7% 2nd: 9-18		3rd: 11-1		4th:	5-12		1.7%	Gam	e: 32-		50.8%		Deadbal
	3FG %: 2-7 28.6% 0-1 FT %: 0-0 0.0% 7-10	0.0%	6-11 5-6	54.5% 83.3%		1-4	23	5.0%		9- 15-	23 3	99.1% 50.0%		ebound 6
														0
	tials: Dee Kantner, Jules Gallien, inical fouls: Charleston Southerr		et Viroloi	Nene										
Atter	ndance: 1144	Findine. we	isc virgina	s-none.										
	re by periods 1st			Total				In	0		2nd	Fa		
	rleston Southern 9	4 14		38		Point	s	Paint 2	T/ 1		hano 10		eak n	Bench 10
Wes	t Virginia 16	25 33	3 14	88		WVU		38	2		21		4	23
	FG - CSU 4th-01:09, WVU 4th-00:3 est lead - CSU None, WVU by 50 4th								core t ad ch					
	led for 00:00. WVU led for 39:37. G		ed for 00.3	23				L	rau Cr	lange	u - U	unies	•	
			00.3											

Montgomery Achieves Historic Feat in Opener Senior Lanay Montgomery's recorded a historic

performance of 17 points and 18 rebounds to pace the No. 22/25 ranked West Virginia University women's basketball team to a season-opening, 88-38, victory over Charleston Southern on Saturday.

West Virginia (1-0) sprinted out to an 11-5 lead before Charleston Southern (0-1) cut the game to 11-9 midway through the first quarter. WVU utilized a 12-2 run and held CSU scoreless for a seven minute stretch that lasted late in the second quarter and the first three minutes of the third quarter. The Mountaineers are now 13-3 all-time in season openers under Mike Carey and 29-15 all-time.

Montgomery was one of three WVU players to score 17 points in the contest and did something a Mountaineer had not accomplished in 25 years. The senior from Pittsburgh, Pennsylvania, connected a perfect 7-of-7 from the field and added 3-of-4 from the charity stripe in 21 minutes. Montgomery's impressive 17 point and 18 rebound performance was the best for a WVU women's basketball player since Donna Abbott posted 22 points and 19 rebounds against Rutgers on Feb. 28, 1991. The double-double marked the 10th in Montgomery's career and she has now pulled down double-digit boards in back-to-back games.

Overall, West Virginia connected on 50.8 percent (32of-63) from the field and 39.1 percent from behind the arc (9-of-23). The Mountaineers held CSU to just 17.7 percent (11-of-62) shooting, as the Buccaneers became the 17th opponent in WVU program history to only make 11 or less field goals.

West Virginia outmanned Charleston Southern, 60-31, on the boards and outscored CSU 38-2 in the paint. WVU capitalized with 21 second chance points and 24 points off 16 Buccaneers turnovers.

Junior Teana Muldrow scored 17 points, collected seven rebounds, dished out three assists and snatched a pair of steals. Tynice Martin also eclipsed double figures with 17 points, making 7-of-13 from the field and 3-of-7 from the 3-point line.

Chania Ray distributed a career-high 11 assists – the most for a Mountaineer point guard since Linda Stepney recorded 12 against Saint Francis in Dec. 2014. Ray also registered four rebounds and two steals.

A couple of other Mountaineers reach career highs: Anja Martin tallied a personal-best eight points and Desiree Rhodes corralled a new career-high in 12 boards. Kristina King, the Big 12 Conference Preseason Newcomer of the Year, scored eight points in her WVU debut.

Game #2 #21/25 West Virginia 95, Howard 49 Nov. 15, 2016 • WVU Coliseum Morgantown, W.Va.

			Total	3-Ptr			ooun								
	Player		FG-FGA	FG-FGA	FT-FTA	Off				TP	А		Blk		
01	BLAINE,Erin	f	1-2	0-0	2-4	0	5	5	3	4	0	3	0	1	3!
14	BRYANT,Imani	f	1-2	0-0	0-2	1	2	3	4	2	0	1	1	0	19
35	JOHNSON, Sydni	f	2-4	1-2	0-0	2	0	2	1	5	0	4	0	0	2
02	HESLIP, Te'Shya	g	8-23	0-1	9-12	3	2	5	4	25	4	4	0	2	3
05	EDMOND,Sarah	9	0-3	0-3	0-0	0	0	0	4	0	0	4	0	1	17
03	McCANTS, Asia		0-1	0-1	0-0	1	0	1	1	0	0	1	0	0	
04	WILLIAMS, Ayonna		1-3	0-1	0-0	0	0	0	0	2	2	2	0	0	
10	DOPSON, Tajzhane		0-2	0-0	0-0	1	0	1	0	0	0	1	0	0	
12	HILL, Jasmine		2-8	2-6	0-0	1	0	1	1	6	0	3	0	2	2
13	SHUMATE, Da'Shae		1-1	0-0	1-2	0	1	1	0	3	0	0	0	0	1
21	FITZGERALD-GREER,S.		0-1	0-1	2-4	1	4	5	2	2	0	3	0	1	17
45	GRIFFIN, Danielle		0-0	0-0	0-0	0	1	1	2	0	0	0	1	0	8
	Team					0	3	3	1			1			
	Totals		16-50	3-15	14-24	10	18	28	23	49	6	27	2	7	20
	- FG %: 4-13 30.8% 2nd: 1		9.1%	3rd: 7-14	50.0%	4th:		2 33	3.3%	Game	: 16-		32.0%		Deadt
	3FG %: 0-4 0.0% 0 FT %: 3-4 75.0% 7	-11	0.0%	1-4 3-7	25.0% 42.9%		2-6	3	3.3%		3-: 14-	15	20.0%	F	ebou 6
															0
We	st Virginia 95 • 2-0														
			Total	3-Ptr			ooun								
	Player			FG-FGA	FT-FTA					TP			Blk		
**															
11	Muldrow, Teana	f	4-10	1-1	2-2	3	5	8	2	11	4	3	0	3	
11 15	Montgomery, Lanay	с	2-10	0-0	3-4	7	6	13	3	7	1	3	2	0	20
11 15 05	Montgomery, Lanay Martin, Tynice		2-10 7-14	0-0 3-9	3-4 10-10	7	6 3	13 4	3 3	7 27	1	3	2	0	2
11 15 05	Montgomery, Lanay Martin, Tynice Ray, Chania	с 9 9	2-10 7-14 7-14	0-0 3-9 3-7	3-4 10-10 0-0	7 1 0	6 3 4	13 4 4	3 3 1	7 27 17	1 2 5	3 1 3	2 2 0	035	20 29 30
11 15 05 12 22	Montgomery, Lanay Martin, Tynice Ray, Chania Pardee, Katrina	c g	2-10 7-14 7-14 1-2	0-0 3-9 3-7 0-0	3-4 10-10 0-0 2-4	7 1 0 0	6 3 4 1	13 4 4 1	3 3 1 3	7 27 17 4	1 2 5 0	3 1 3 1	2 2 0	0 3 5	2 2 3 2
11 15 05 12 22 02	Montgomery, Lanay Martin, Tynice Ray, Chania Pardee, Katrina Brewer, Alexis	с 9 9	2-10 7-14 7-14 1-2 5-9	0-0 3-9 3-7 0-0 3-5	3-4 10-10 0-0 2-4 0-0	7 1 0 0	6 3 4 1 2	13 4 4 1 2	3 3 1 3 2	7 27 17 4 13	1 2 5 0 2	3 1 3 1 1	2 2 0 0	0 3 5 1	20 29 30 20 18
11 15 05 12 22 02 13	Montgomery, Lanay Martin, Tynice Ray, Chania Pardee, Katrina Brewer, Alexis King, Kristina	с 9 9	2-10 7-14 7-14 1-2 5-9 4-5	0-0 3-9 3-7 0-0 3-5 0-0	3-4 10-10 0-0 2-4 0-0 4-7	7 1 0 0 0 4	6 3 4 1 2 2	13 4 4 1 2 6	3 1 3 2 1	7 27 17 4 13 12	1 2 5 0 2 0	3 1 3 1 1	2 2 0 0 0 1	0351	20 29 30 20 18 21
11 15 05 12 22 02 13 14	Montgomery, Lanay Martin, Tynice Ray, Chania Pardee, Katrina Brewer, Alexis King, Kristina Thomas, Bailey	с 9 9	2-10 7-14 7-14 1-2 5-9 4-5 0-0	0-0 3-9 3-7 0-0 3-5 0-0 0-0 0-0	3-4 10-10 0-0 2-4 0-0 4-7 2-2	7 1 0 0 4 0	6 3 4 1 2 2 0	13 4 1 2 6 0	3 1 3 2 1 0	7 27 17 4 13 12 2	1 2 5 0 2 0 0	3 1 3 1 1 1 0	2 2 0 0 1	0 3 5 1 1 2 0	20 29 30 20 18 21
11 15 05 12 22 02 13 14 20	Montgomery, Lanay Martin, Tynice Ray, Chania Pardee, Katrina Brewer, Alexis King, Kristina Thomas, Bailey Rhodes, Desiree	с 9 9	2-10 7-14 7-14 1-2 5-9 4-5 0-0 0-1	0-0 3-9 3-7 0-0 3-5 0-0 0-0 0-0 0-0	3-4 10-10 0-0 2-4 0-0 4-7 2-2 0-0	7 1 0 0 4 0 2	6 3 4 1 2 2 0 2	13 4 1 2 6 0 4	3 3 1 3 2 1 0 2	7 27 17 4 13 12 2 0	1 2 5 0 2 0 0 1	3 1 3 1 1 1 0 3	2 2 0 0 0 1 1 0	0351120000	20 29 30 20 18 21 14
11 15 05 12 22 02 13 14 20	Montgomery, Lanay Martin, Tynice Ray, Chania Pardee, Katrina Brewer, Alexis King, Kristina Thomas, Bailey Rhodes, Desiree Martin, Anja	с 9 9	2-10 7-14 7-14 1-2 5-9 4-5 0-0	0-0 3-9 3-7 0-0 3-5 0-0 0-0 0-0	3-4 10-10 0-0 2-4 0-0 4-7 2-2	7 1 0 0 4 0 2 1	6 3 4 1 2 2 0 2 0 2 0	13 4 1 2 6 0 4 1	3 1 3 2 1 0	7 27 17 4 13 12 2	1 2 5 0 2 0 0	3 1 1 1 1 0 3 0	2 2 0 0 1	0 3 5 1 1 2 0	20 29 30 20 18 21 14
11 15 05 12 22 02 13 14	Montgomery, Lanay Martin, Tynice Ray, Chania Pardee, Katrina Brewer, Alexis King, Kristina Thomas, Bailey Rhodes, Desiree Martin, Anja Team	с 9 9	2-10 7-14 7-14 1-2 5-9 4-5 0-0 0-1 1-2	0-0 3-9 3-7 0-0 3-5 0-0 0-0 0-0 0-0 0-1	3-4 10-10 0-0 2-4 0-0 4-7 2-2 0-0 0-0 0-0	7 1 0 0 4 0 2 1 2	6 3 4 1 2 2 0 2 0 3	13 4 1 2 6 0 4 1 5	3 3 1 3 2 1 0 2 2	7 27 17 4 13 12 2 0 2	1 2 5 0 2 0 0 1 0	3 1 1 1 1 0 3 0 3	2 2 0 0 1 0 1 0	0 3 5 1 2 0 0 0	20 29 30 20 18 21 14 11
11 15 05 12 22 02 13 14 20	Montgomery, Lanay Martin, Tynice Ray, Chania Pardee, Katrina Brewer, Alexis King, Kristina Thomas, Bailey Rhodes, Desiree Martin, Anja	с 9 9	2-10 7-14 7-14 1-2 5-9 4-5 0-0 0-1	0-0 3-9 3-7 0-0 3-5 0-0 0-0 0-0 0-0	3-4 10-10 0-0 2-4 0-0 4-7 2-2 0-0	7 1 0 0 4 0 2 1	6 3 4 1 2 2 0 2 0 2 0	13 4 1 2 6 0 4 1	3 3 1 3 2 1 0 2 2	7 27 17 4 13 12 2 0	1 2 5 0 2 0 0 1 0	3 1 1 1 1 0 3 0	2 2 0 0 0 1 1 0	0351120000	20 29 30 20 18 21 14 11
111 15 05 12 22 02 13 14 20 24	Montgomery, Lanay Martin, Tynice Ray, Chania Pardee, Katrina Brewer, Alexis King, Kristina Thomas, Bailey Rhodes, Desiree Martin, Anja Team Totals (76% : 219 368% 2011 5	c 9 9	2-10 7-14 7-14 1-2 5-9 4-5 0-0 0-1 1-2 31-67 27.8%	0-0 3-9 3-7 0-0 3-5 0-0 0-0 0-0 0-1 10-23 3rd: 11-13	3-4 10-10 0-0 2-4 0-0 4-7 2-2 0-0 0-0 0-0 23-29 7 64.7%	7 1 0 4 0 2 1 2 20	6 3 4 1 2 0 2 0 3 2 8-1	13 4 1 2 6 0 4 1 5 48 6	3 3 1 3 2 1 0 2 2 2 19	7 27 17 4 13 12 2 0 2 95	1 2 5 0 2 0 1 0 1 0 1 5 31-	3 1 1 1 1 0 3 0 3 19 67	2 2 0 0 1 0 1 0 1 0 46.3%	0 3 5 1 2 0 0 0 0 15	20 29 30 20 18 21 14 11 200 200
111 15 05 12 22 02 13 14 20 24	Montgomery, Lanay Martin, Tynice Ray, Chania Prardee, Katrina Brewer, Alexis King, Kristina Thomas, Bailey Rhodes, Desiree Martin, Anja Team Totals	с 9 9	2-10 7-14 7-14 1-2 5-9 4-5 0-0 0-1 1-2 31-67	0-0 3-9 3-7 0-0 3-5 0-0 0-0 0-0 0-1 10-23 3rd: 11-13 44	3-4 10-10 0-0 2-4 0-0 4-7 2-2 0-0 0-0 0-0 23-29 7 64.7%	7 1 0 4 0 2 1 2 20	6 3 4 1 2 2 0 2 0 3 28	13 4 1 2 6 0 4 1 5 48 6 5	3 1 3 2 1 0 2 2 2	7 27 17 4 13 12 2 0 2 95	1 2 5 0 2 0 1 0 1 0 1 5	3 1 1 1 1 0 3 0 3 19 67	2 2 0 0 1 0 1 0 1 0 46.3%	0351120000000000000000000000000000000000	20 29 30 20 18 21 14 11 200 Deadb
11 15 05 12 22 13 14 20 24	Montgomery, Lanay Martin, Tynice Ray, Chania Pardee, Katrina Brewer, Alexis King, Kristina Thomas, Bailey Rhodes, Desiree Martin, Anja Team Totals Coll: 25 400% (1977): 44 66 67% (25)	c g g g g	2-10 7-14 7-14 1-2 5-9 4-5 0-0 0-1 1-2 31-67 27.8% 90.0%	0-0 3-9 3-7 0-0 3-5 0-0 0-0 0-0 0-1 10-23 3rd: 11-11 4-4 6-6	3-4 10-10 0-0 2-4 0-0 4-7 2-2 0-0 0-0 23-29 64.7%	7 1 0 4 0 2 1 2 20	6 3 4 1 2 2 0 2 0 3 28 8-11 4-7	13 4 1 2 6 0 4 1 5 48 6 5	3 3 1 3 2 1 0 2 2 2 19	7 27 17 4 13 12 2 0 2 95	1 2 5 0 2 0 1 0 1 0 1 5 	3 1 1 1 1 0 3 0 3 19 67	2 2 0 0 1 0 1 0 1 0 46.3%	0351120000000000000000000000000000000000	20 20 10 10 10 10 10 10 10 10 10 10 10 10 10
111 15 05 12 22 02 13 14 20 24 1st	Montgomery, Lanay Martin, Tynice Ray, Chania Pardee, Katrina Brewer, Alexis King, Kristina Thomas, Bailey Rhodes, Desiree Martin, Tynice Martin, Ang Team Totals Frist, 46 627% Mais: Roy Gubeyan, Doug Kini	-18 -18 -7 -10 qht,	2-10 7-14 7-14 1-2 5-9 4-5 0-0 0-1 1-2 31-67 27.8% 0.0% Billy Smit	0-0 3-9 3-7 0-0 3-5 0-0 0-0 0-0 0-1 10-23 3rd: 11-1 4-4 6-6 th	3-4 10-10 0-0 2-4 0-0 4-7 2-2 0-0 0-0 23-29 64.7%	7 1 0 4 0 2 1 2 20	6 3 4 1 2 2 0 2 0 3 28 8-11 4-7	13 4 1 2 6 0 4 1 5 48 6 5	3 3 1 3 2 1 0 2 2 2 19	7 27 17 4 13 12 2 0 2 95	1 2 5 0 2 0 1 0 1 0 1 5 	3 1 1 1 1 0 3 0 3 19 67	2 2 0 0 1 0 1 0 1 0 46.3%	0351120000000000000000000000000000000000	20 20 10 10 10 10 10 10 10 10 10 10 10 10 10
11 15 05 12 22 02 13 14 20 24 1st 0ffic rech	Montgomery, Lanay Martin, Tynice Ray, Chania Pardee, Katrina Brewer, Alexis King, Kristina Thomas, Bailey Rhodes, Desiree Martin, Anja Team Totals Coll: 25 400% (1977): 44 66 67% (25)	-18 -18 -7 -10 qht,	2-10 7-14 7-14 1-2 5-9 4-5 0-0 0-1 1-2 31-67 27.8% 0.0% Billy Smit	0-0 3-9 3-7 0-0 3-5 0-0 0-0 0-0 0-1 10-23 3rd: 11-1 4-4 6-6 th	3-4 10-10 0-0 2-4 0-0 4-7 2-2 0-0 0-0 23-29 64.7%	7 1 0 4 0 2 1 2 20	6 3 4 1 2 2 0 2 0 3 28 8-11 4-7	13 4 1 2 6 0 4 1 5 48 6 5	3 3 1 3 2 1 0 2 2 2 19	7 27 17 4 13 12 2 0 2 95	1 2 5 0 2 0 1 0 1 0 1 5 	3 1 1 1 1 0 3 0 3 19 67	2 2 0 0 1 0 1 0 1 0 46.3%	0351120000000000000000000000000000000000	20 29 30 20 18 21 14 11 200 Deadb
11 15 05 12 22 02 13 14 20 24 1st 0ffic ech	Montgomery, Lanay Martin, Tynice Ray, Chania Pardee, Katrina Brewer, Alexis King, Kristina Thomas, Baile Martin, Anja Team Totals T% 1, 21 & 3.6.% Martin, Anja Team Totals Martin, Anja Table: Roy Guileyan, Doug Knig Marte: Howard-TEAM, Widdmen: 1052	-18 9 9 9 9 9	2-10 7-14 7-14 1-2 5-9 4-5 0-0 0-1 1-2 31-67 27.8% 0.0% 80.0% Billy Smith /irginia-No	0-0 3-9 3-7 0-0 3-5 0-0 0-0 0-0 0-1 10-23 3rd: 11-1 4-4 6-6 th one.	3-4 10-10 0-0 2-4 0-0 4-7 2-2 0-0 0-0 23-29 7 64.7% 100.0%	7 1 0 4 0 2 1 2 20	6 3 4 1 2 2 0 2 0 3 28 8-11 4-7	13 4 1 2 6 0 4 1 5 48 6 5	3 3 1 3 2 1 0 2 2 2 19 19	7 27 17 4 13 12 2 0 2 95 Game	1 2 5 0 2 0 0 1 0 15 31- 23-	3 1 3 1 1 1 1 0 3 0 3 19 67 23 29	2 2 0 0 0 1 1 0 1 0 46.3% 43.5% 43.5% 79.3%	0 3 5 1 1 2 0 0 0 0 0 15	20 20 10 10 10 10 10 10 10 10 10 10 10 10 10
11 15 05 12 22 13 14 20 24 1st 0ffic ech Mte	Montgomery, Lanay Martin, Tynice Ray, Chania Pardee, Katrina Brewer, Alexis King, Kristina Thomas, Bailey Rhodes, Desiree Martin, Anja Team Totals (76%): 7.19 3.45%, 24.65% (76%) (76%): 7.19 3.45%, 24.65% (76%) (76%): 7.19 3.45%, 24.65% (76%) (76%): 7.19 3.45%, 24.65% (76%) (76%): 7.19 3.45%, 24.65% (76%): 7.10%) (76%): 7.10% (76%): 7.10%(76%): 7.10% (76%): 7.10%(76%): 7.10% (7	-18 9 9 9 9 9 9 9 9 9 9 9 9 9 9 9 9 9 9 9	2-10 7-14 7-14 1-2 5-9 4-5 0-0 0-1 1-2 31-67 27.8% 0.0% 90.0% Billy Smill	0-0 3-9 3-7 0-0 3-5 0-0 0-0 0-0 0-1 10-23 3rd: 11-1 4-4 6-6 th one.	3-4 10-10 0-0 2-4 0-0 4-7 2-2 0-0 0-0 23-29 7 64.7% 100.0%	7 1 0 4 0 2 1 2 20	6 3 4 1 2 2 0 2 0 3 28 8-11 4-7	13 4 4 1 2 6 0 4 1 5 48 6 5 5	3 3 1 3 2 1 0 2 2 2 19	7 27 17 4 13 12 2 0 2 95 Game	1 2 5 0 2 0 0 1 0 15 23-	3 1 3 1 1 1 1 0 3 0 3 0 3 19 67 23 29 2nd	2 2 0 0 0 1 1 0 1 0 46.3% 43.5% 43.5% 79.3%	0 3 5 1 1 2 0 0 0 0 15	2(29 3(20 18 2: 14 1: 20(Deadt ebour 4
11 15 05 12 22 13 14 20 24 1st 0ffic ech Wtte	Montgomery, Lanay Martin, Tynice Ray, Chania Pardee, Katrina Brewer, Alexis King, Kristlina Thomas, Balley Totals Thomas, Balley The descrete Totals The descrete Thomas, Totals Thomas, Totals Thomas, Totals Thomas, Totals Totals Totals Totals Totals Totals Tabley Totals	c 9 9 9 9 9 9 9 9 9 9 9 9 9 9 9 9 9 9 9	2-10 7-14 7-14 1-2 5-9 4-5 0-0 0-1 1-2 31-67 27.8% 90.0% Billy Smith /irginia-No 27.8% 90.0%	0-0 3-9 3-7 0-0 3-5 0-0 0-0 0-1 10-23 3rd: 11-1 44 4-4 6-6 th one.	3-4 10-10 0-0 2-4 0-0 4-7 2-2 0-0 0-0 23-29 7 64.7% 100.0%	7 1 0 4 0 2 1 2 20	6 3 4 1 2 2 0 2 0 3 2 8-11 4-7 4-7 Poln	13 4 4 1 2 6 0 4 1 5 5 5 5	3 3 1 3 2 1 0 2 2 19 5% 5% 5.1%	7 27 17 4 13 12 2 0 2 95 Game	1 2 5 0 2 0 0 1 1 0 15 23- 10- 23- 10- 23-	3 1 3 1 1 1 1 0 3 0 3 19 67 23 29 2nd 2nd 2nd	2 2 0 0 0 1 0 1 0 1 0 0 46.3% 43.5% 79.3%	0 3 5 1 1 2 0 0 0 0 0 15 5 5 1 1 2 0 0 0 0 0 0 0 0 0	Deadb ebou 4 Benc 13
11 15 05 12 22 13 14 20 24 1st 0ffic ech Wtte	Montgomery, Lanay Martin, Tynice Ray, Chania Pardee, Katrina Brewer, Alexis King, Kristlina Thomas, Bailey Modes, Desire Martin, Tynica Totals Totals Tresser, Alexis Martin, Angia Martin,	-18 9 9 9 9 9 9 9 9 9 9 9 9 9 9 9 9 9 9 9	2-10 7-14 7-14 1-2 5-9 4-5 0-0 0-1 1-2 31-67 27.8% 0.0% 90.0% Billy Smill	0-0 3-9 3-7 0-0 3-5 0-0 0-0 0-1 10-23 3rd: 11-1 44 4-4 6-6 th one.	3-4 10-10 0-0 2-4 0-0 4-7 2-2 0-0 0-0 23-29 7 64.7% 100.0%	7 1 0 4 0 2 1 2 20	6 3 4 1 2 2 0 2 0 2 0 3 2 8-1: 4-7 4-7 Poin	13 4 4 1 2 6 0 4 1 5 5 5 5	3 3 1 3 2 1 0 2 2 19 19 5% 7.1%	7 27 17 4 13 12 2 0 2 95 Game	1 2 5 0 2 0 0 1 1 0 15 23- 10- 23- 10- 23-	3 1 1 1 1 1 1 1 0 3 0 3 19 67 67 23 29 2nd	2 2 0 0 0 1 0 1 0 1 0 0 46.3% 43.5% 79.3%	0 3 5 1 1 2 0 0 0 0 0 15 5 5 1 1 2 0 0 0 0 0 0	20 20 10 20 10 20 20 20 20 20 20 20 20 20 20 20 20 20

Martin's Career-High 27 Paces WVU Past Howard

Sophomore Tynice Martin netted a career-high 27 points to lead the No. 21/25-ranked West Virginia University women's basketball team to a 95-49 victory over Howard on Tuesday evening at the WVU Coliseum.

Howard senior Te'Shya Heslip's layup cut the WVU lead to 16-11 with 1:41 remaining in the first quarter. However, West Virginia answered with a 21-0 run that lasted six minutes into the second quarter.

The Mountaineers (2-0) tallied 54 of their 95 points in the second half to cruise to their 26th consecutive victory against a nonconference opponent at the WVU Coliseum.

Martin bested her previous career-high of 20 points and became the ninth WVU player to finish perfect from the free throw line with 10 or more points. The sophomore from Atlanta finished the evening 7-of-14 from the field, 3-of-9 from behind the arc and 10-of-10 from the free throw line. She grabbed four rebounds, collected three steals, dished out two assists and blocked two shots in 29 minutes.

In addition to Martin, four other Mountaineers eclipsed double-figures. Junior Chania Ray netted a career-best 17 points, going 7-of-14 from the field, while dishing out five assists and snatching a career-high five steals.

Alexis Brewer connected on a career-best three triples and finished 5-of-9 with 13 points. Big 12 Preseason Newcomer of the Year Kristina King tallied 12 points and corralled six rebounds. Teana Muldrow finished with 11 points, eight rebounds four assists and three steals. Lanay Montgomery blocked a shot for a 26th straight game and registered her third consecutive double-figure rebounding game with a game-high 13 boards. The senior scored seven points, just three shy of a doubledouble.

Overall, WVU shot 46.3 percent (31-of-67) from the field and 43.5 percent (10-of-23) from behind the arc. From the charity stripe, WVU knocked down 23-of-29 free throw attempts for 79.3 percent. Howard was limited to 32.0 percent shooting (16-of-15) from the field and 3-of-15 (20.0 percent) from behind the arc. The Mountaineers won the rebound battle, 48-28 and outscored Howard 32-18 in the paint. WVU forced 27 Howard turnovers and converted those into 34 points.

Game #3 #21/25 West Virginia 69, Coppin State 39 Nov. 19, 2016 • WVU Coliseum Morgantown, W.Va.

			Total		3-Ptr			oour								
	Player		FG-FG	A F	G-FGA	FT-FTA	Off	Def	Tot	PF	TP	A	то	Blk	Stl	Min
14	GOODE, Tiara	f	1-10		0-3	2-4	4	3	7	4	4	0	1	0	0	35
20	NEAL, Vanessa	f	1-4		0-0	0-0	1	1	2	4	2	1	2	0	1	21
02	LUCAS, Genesis	q	2-16		1-6	0-2	0	5	5	4	5	3	6	0	2	29
1	SAMUELS,Keena	g	7-15		0-2	4-4	0	7	7	2	18	2	6	0	6	35
4	ADENIJI. Oluwaseun	a	0-3		0-0	0-0	3	0	3	3	0	1	1	1	1	22
1	CROOMS, Mia		0-1		0-0	0-0	0	0	0	1	0	0	3	0	0	5
2	OLOYEDE, Oluwadamilol		0-1		0-0	0-0	1	0	1	0	0	0	0	0	0	4
3	GRAHAM, Chance		1-6		0-0	2-4	3	2	5	1	4	0	1	0	0	20
24	TAYLOR, Alexis		2-6	Т	0-0	2-2	1	2	3	1	6	0	0	1	0	26
5	PICKETT, Jordan Meaur		0-0		0-0	0-0	0	0	0	0	0	0	0	0	0	3
	Team						7	4	11				3			
	Totals		14-62	2	1-11	10-16	20	24	44	20	39	7	23	2	10	200
147	- FG %: 2-11 18.2% 2nd: 2-	5	13.3%	· .	ind: 7-20	35.0%	4th:	3-1	6 1	8.8%	Gam	e: 14	62	22.6%		Deadb
•••	3FG %: 0-1 0.0% 0- FT %: 3-4 75.0% 2-	3	0.0%		0-2	0.0%	-	1.5	5 2	0.0%	Gam	1-	11	9.1%	5	tebour
	F1%: 3-4 75.0% 2-	2	100.0%		0-2	0.0%		5-2	5 6	2.5%		10	16	62.5%		4
Ne	st Virginia 69 • 3-0															
			Total		3-Ptr			Dour								
\$	Player		FG-FG.	A F	G-FGA	FT-FTA	Off	Def	Tot	PF	TP	A	TO	Blk	Stl	Mir
1	Muldrow, Teana	f	5-8	Т	0-1	1-1	2	5	7	5	11	0	3	2	3	20
5	Montgomery, Lanay	с	3-5		0-0	1-2	5	2	7	1	7	0	2	7	0	21
5	Martin, Tynice	q	6-17		1-7	6-6	1	2	3	2	19	2	2	0	3	33
2	Ray, Chania	g.	1-5		1-4	4-6	1	6	7	1	7	8	3	1	3	36
22	Pardee, Katrina	a	6-12		3-7	2-2	0	6	6	2	17	2	1	1	0	20
02	Brewer, Alexis	Ť.	0-3		0-2	0-0	0	1	1	0	0	0	1	0	0	7
3	King, Kristina		2-7	11	0-0	1-2	1	5	6	3	5	0	3	0	2	20
4	Thomas, Bailey		0-2		0-2	0-0	0	0	Ő	3	Ő	ō	1	ō	2	-
0	Rhodes, Desiree		1-1	1	0-0	0-0	1	2	3	2	2	1	1	3	0	15
24	Martin, Anja		0-0		0-0	1-2	1	õ	1	1	1	Ô	0	Ő	ő	10
	Team		00	Т	00		3	1	4	-	-		0	0	0	
-	Totals	-	24-60	5	5-23	16-21	15	30	45	20	69	13	17	14	13	200
	- FG %- 4-16 25.0% 2nd 7:		41.2%	۲.	bel: 8-13	61.5%	·	5.1		5 7%		e 24		40.0%		Deadb
150	3FG %: 2-8 25.0% 1-		16.7%	3	1-2	50.0%	4th:	1-7	7 1	4.3%	Gam	5	23	40.0%		Deado tebour
	FT %: 4-4 100.0% 4-	4	100.0%		5-7	71.4%		3-6	5 5	0.0%		16	21	76.2%		2
ffic	ials: Jesse Dickerson, Kevin Pe	th	el Katie	• Lu	kanich											
ect	nical fouls: Coppin State-None	. v	Vest Virg	ginia	a-None.											
	ndance: 2173															
iulo	Irow (WVU) fouled out with 1:0	2	ert in th	e gi	ame.											
	re by periods 1s	t		rd		Total				In		ff .	2nd		ist	
	pin State 7			.4	12	39		Poin		Paint 18	T/		hand 12		aak 0	Bench 10
Ne:	t Virginia 14	ŧ.	19 2	22	14	69		WVL		22	2		15		в	8
	FG - COP 4th-02:47. WVU 4th-00:											ied -				

WVU Clips Eagles to Complete Homestand

Three players reached double-figures in the West Virginia University women's basketball team's 69-39 victory over Coppin State on Saturday.

No. 21/25-ranked West Virginia (3-0) opened the game on a 10-0 run, but shot just 33.3 percent (11-of-33) in the opening half. For a third consecutive game, the Mountaineers bounced back and shot over 60 percent (8-of-13) in the third quarter and took command of the contest for the team's 27th consecutive win at the WVU Coliseum against nonconference opponents. With the loss, Coppin State fell to 0-4 on the year.

Sophomore Tynice Martin led all scorers with 19 points. Martin connected on six field goals and connected on a perfect 6-of-6 from the free throw line. The Atlanta native has now made 19 consecutive free throws dating back to the Princeton game on March 18, 2016, last season.

Katrina Pardee finished with a season-high 17 points and registered a career-high six rebounds in 29 minutes. Teana Muldrow tallied 11 points and pulled down seven rebounds for fourth consecutive double-figure scoring game. The junior made 5-of-8 from the field, snatched three steals and blocked two shots.

Lanay Montgomery had her best blocking performance since April 2015, leading the way with seven of WVU's 14 blocks on the evening. Montgomery also tallied seven points and grabbed seven rebounds. Chania Ray led WVU with eight assists, while grabbing seven rebounds and collecting three steals.

Overall, West Virginia shot 40.0 percent (24-of-60) from the field and 21.7 percent (5-of-23) from behind the three-point line. Coppin State became the fourth consecutive WVU opponent to shoot below 40 percent, connecting on just 22.6 percent (14-of-62) from the field and 9.1 percent (1-of-11) from behind the arc.

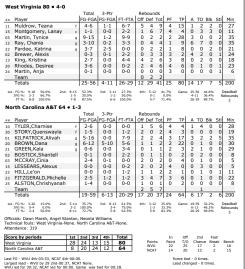
West Virginia opened the first quarter on a 10-0 run. However, Coppin State answered with a 7-4 run to close Mountaineer lead to 14-7 at the end of one.

Despite shooting just 25 percent (4-of-16) in the first quarter, the Mountaineers answered in the second quarter by connecting on of 7-of-17 for 41.2 percent. WVU used a 13-0 run over a four minute span to push its lead to 24 points with four minutes remaining in the opening half. Pardee paced WVU with 10 points followed by eight from Martin.

Muldrow connected on nine of WVU's first 11 points to open the third quarter. West Virginia outscored CSU, 22-14, and held a 55-27 advantage after three periods. The Mountaineers added 14 more points in the fourth quarter to secure their ninth win over Coppin State.



Game #4 #19/23 West Virginia 80, N.C. A&T 64 Nov. 22, 2016 • Savannah Civic Center Savannah, Ga.



Martin Nets Career-Best 28 in Return Home

Atlanta native Tynice Martin excelled in her return home to Georgia, scoring a career-high 28 points in the No. 19/23-ranked West Virginia University women's basketball team's, 80-64, win over North Carolina A&T on day one of the Savannah Invitational.

West Virginia (4-0) came out on fire with a 22-2 run in the first quarter. The Aggies (1-3) outscored WVU, 24-13, in the third quarter to trim the Mountaineer lead to 13. However, a 9-1 West Virginia run in the fourth quarter helped the Mountaineers squash the North Carolina A&T comeback attempt.

Martin made 9-of-15 from the field and finished with a career-best 28 points, while dishing out three assists and collecting two steals. She connected on 9-of-9 from the charity stripe, pushing her consecutive free throw streak to 28 makes since March 18, 2016. Teana Muldrow added 15 points and corralled a

Teana Muldrow added 15 points and corralled a season-high nine rebounds. Chania Ray added nine points and dished out six assists in the victory. Katrina Pardee and Kristina King each added eight points. Center Lanay Montgomery, largely limited due to foul trouble, finished with seven rebounds, four points and three blocks.

West Virginia shot 44.6 percent (25-of-56) from the field and 32.2 percent (19-of-59) from behind the three-point line. North Carolina A&T was the fifth straight Mountaineer opponent to shoot less than 40 percent, connecting on 19-of-59 for 32.2 percent. The Aggies made 6-of-13 from behind the arc for 46.2 percent. The Mountaineers sprinted out to a 22-2 and held

The Mountaineers sprinted out to a 22-2 and held a 28-8 advantage at the end of the first quarter. In a stretch halfway through the quarter, Martin made four consecutive free throws and hit two jumpers as Pardee netted a triple to push the Mountaineers lead to 20.

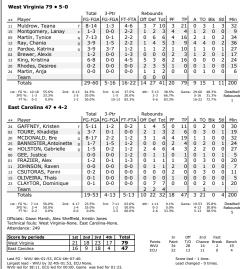
The second half was much closer as the Aggies became the first WVU opponent to reach 20 points in a quarter this season. Montgomery and Muldrow were limited in the quarter with two fouls each. The Mountaineers led 52-28 at the break. WVU shot 51.5 percent (17-of-33) from the field compared to NC A&T's 23.5 percent (8-of-34).

It was a continuation of the second half for North Carolina A&T, as the Aggies jumped out on a 14-3 run to trim the game to 55-42 with 6:30 remaining. Dana Brown's jumper with 49.5 seconds left in the quarter cut the Mountaineer advantage to 65-52.

A 9-1 fourth quarter start extended the Mountaineer lead back to 21 points with 6:44 remaining. Montgomery and Ray made back-to-back layups followed by a Martin jumper. The exclamation point to the run was a Muldrow slicing layup that drew the and-one opportunity which she connected on to put WVU up 74-53.

Game #5

#19/23 West Virginia 79, East Carolina 47 Nov. 23, 2016 • Savannah Civic Center Savannah, Ga.



Mountaineers Roll Past East Carolina

Teana Muldrow's double-double paced the No. 19/23-ranked West Virginia University women's basketball team to a 79-47 victory over East Carolina on Wednesday in the Savannah Invitational held at the Savannah Civic Center.

Three extended runs propelled the Mountaineers (5-0) to their fifth victory of the season. WVU used a 10-2 spurt in the first quarter, a 16-2 second quarter run and a 12-1 fourth quarter run to thwart the Pirates. East Carolina fell to 4-2 after being held to a season-low 47 points.

Muldrow, a junior from East Orange, New Jersey, recorded her second career double-double by scoring season-highs with 21 points and 10 rebounds. Wednesday marked a breakout performance for Kristina King. The junior made 6-of-8 from the field and added four free throws for 16 points. King finished second in rebounds with eight.

Tynice Martin etched her seventh consecutive double-figure scoring game with 16 points. She grabbed six rebounds and collected two steals in 34 minutes. Chania Ray dished out four assists to lead WVU. Lanay Montgomery was limited for a second straight game due to foul trouble, scoring four points and pulling down three boards.

West Virginia made 29-of-60 from the field for 48.3 percent shooting and connected on 5-of-16 from 3-point range for 31.3 percent. ECU was held to 35.8 percent shooting (19-of-53) from the field, becoming the fifth WVU opponent this season to shoot less than 40 percent.

In the rebounds column, WVU outmanned ECU, 41-32, and outscored the Pirates 34-22 inside the paint. For a fourth game this season, West Virginia recorded double-figure steals with 11.

West Virginia opened the first quarter on a 10-2 run. ECU would use a 7-3 run to trim the Mountaineer advantage to 13-9. Teana Muldrow added back-to-back buckets to put WVU up 21-16 at the end of the quarter.

In the second quarter, West Virginia utilized a 16-2 run and held the Pirates for nearly a five minute stretch. Martin's layup with 1:08 on the clock gave WVU a 39-25 edge to end the half.

East Carolina trimmed the game to 12 points on multiple occasions in the third period. King snapped a three-plus minute scoring drought with five consecutive points. She picked up a steal and used the fast break to score the layup and connect on the and-one. King then hit another layup to extend the Mountaineer lead to 21 points.

WVU used a 12-1 in the fourth quarter capped by a Muldrow three-pointer to push the edge to 30 points.

Game #6

#19/23 West Virginia 56, Auburn 52 Nov. 24, 2016 • Savannah Civic Center Savannah, Ga.

Auburn 52 • 5-1

Au	burn 52 • 5-1														
			Total	3-Ptr			ound								
**	Player		FG-FGA	FG-FGA	FT-FTA	Off	Def 1	Γot	PF	TP	А	то	Blk	Stl	Min
15	Jazmine Jones	f	1-1	0-0	1-2	2	3	5	3	3	1	1	0	1	22
23	Jessica Jones	f	1-2	0-0	2-4	1	3	4	1	4	1	2	4	0	38
10	Brandy Montgomery	g	2-9	0-4	0-0	1	1	2	0	4	0	1	0	0	18
13	Katie Frerking	g	6-18	5-9	1-2	2	8	10	3	18	1	1	0	3	33
33	Janiah McKay	9	5-21	0-5	5-6	0	2	2	2	15	2	3	0	2	31
01	Tyra Johnson		0-0	0-0	0-0	0	0	0	2	0	2	1	0	0	5
03	Erica Sanders		1-2	0-0	0-0	0	4	4	2	2	0	1	0	4	17
05	Emari Jones		0-0	0-0	2-2	1	1	2	2	2	0	1	0	0	7
14	Tiffany Lewis		0-3	0-2	4-4	1	3	4	3	4	0	0	0	1	22
22	Ekiya Gray		0-0	0-0	0-0	0	1	1	0	0	0	0	0	0	2
40	Khady Dieng		0-2	0-0	0-0	0	0	0	0	0	0	2	0	0	5
	Team					1	4	5				1			
	Totals		16-58	5-20	15-20	9	30	39	18	52	7	14	4	11	200
	3FG %: 2-8 25.0% FT %: 5-6 83.3%	3-12 2-3 7-10	25.0% 66.7% 70.0%	3rd: 6-15 1-4 2-2	40.0% 25.0% 100.0%	4th:	4+15 0-5 1+2	- 0	5.7% 0.0% 0.0%	Game	: 16- 5-2 15-	20 3	27.6% 25.0% 75.0%		Deadball Lebounds 3
We	est Virginia 56 • 6-0		Total	3-Ptr			nound								
										1					
\$\$	Player			FG-FGA					PF	TP	A		Blk	Stl	Min
11	Muldrow, Teana	f	3-14	0-2	2-4	1		14	2	8	3	2	1	0	34
15	Montgomery, Lanay	с	6-8 5-14	0-0	1-2	2	3	5 2	4	13	1	1	3	0	22
12	Martin, Tynice	9	0-4	0-3	2-2	0	5	5	2	2	4	4	0	0	39
22	Ray, Chania Pardee, Katrina	g	1-3	1-2	0-0	0	1	1	2	3	4	-4	0	1	14
22 02	Brewer, Alexis	9	2-5	2-3	0-0	1	2	3	2	6	2	4	0	1	27
13	King, Kristina		3-4	0-0	2-5	1	4	5	2	8	2	2	0	0	17
13 20	Rhodes, Desiree		0-0	0-0	0-0	0	1	1	3	Ő	0	1	0	0	7
20	Martin, Ania		0-0	0-0	0-0	0	0	ó	1	0	0	0	0	0	1
	Team		00		00	2	4	6		Ĭ		1		0	
-	Totals		20-52	6-16	10-17	7		42	21	56	11	22	5	4	200
1st	- FG %: 7-13 53.8% 2nd 3FG %: 2-5 40.0% FT %: 6-7 85.7%	3-12 2-5 1-2	25.0% 40.0% 50.0%	3rd: 6-15 1-3 0-3	40.0% 33.3% 0.0%	4th:	4+12 1+3 3+5	33	8.3% 8.3% 0.0%	Game	: 20- 6-: 10-	16	38.5% 37.5% 58.8%		Deadball lebounds 2
Tecl	tials: Mark McClenney, Alex Inical fouls: Auburn-None. Indance: 417	Sheffi West V	eld, Kriste irginia-No	n Jones ne.											
Sco	re by periods	1st	2nd 3rd	4th	Total				In	of		2nd		st	
Aub	urn	13	15 15		52		Points	5	Paint	T/I			e Bri		Bench
We	st Virginia	22	9 13	12	56		AU WVU		18 22	14		5 3		2	8 14
Larg	FG - AU 4th-01:19, WVU 4th- est lead - AU by 1 4th-08:04, ed for 01:35. WVU led for 35:3	WVU by								ore ti ad ch			es. times		

WVU Edges Auburn for Savannah Invite Title Lanay Montgomery's layup with 12 seconds

remaining gave the No. 19/23-ranked West Virginia University women's basketball team a 56-52 victory over Auburn to claim the Savannah Invitational Championship on Thursday evening at the Savannah Civic Center.

The Mountaineers (6-0) led by as many as 14 points in the first half before Auburn (5-1) closed the period on a 15-4 run to cut the halftime lead to 31-28. WVU pushed its advantage to 10, 38-28, with a Montgomery layup at 7:06 left in the third. The Tigers held a brief one-point lead for 1:35 in the fourth quarter, but the Mountaineers maintained a slim lead down the stretch.

Auburn's Jessica Jones made a layup with 1:19 left to tie the game at 52-52. With 12 seconds remaining, Teana Muldrow grabbed an offensive rebound and Montgomery converted the layup for the game-winning basket. Tynice Martin closed out the game with two free throws to give West Virginia its best start since the 2010-11 season.

Montgomery finished with 13 points, five rebounds and three blocks in 22 minutes. Martin led the team with 16 points, which nine of those points were from behind the arc. Muldrow matched her career-high with 14 rebounds and finished with eight points and three assists. Kristina King made 3-of-4 from the field and added two free throws to finish with eight points.

Martin, a native of Atlanta, earned Savannah Invitational MVP honors and Muldrow was named to the All-Tournament Team.

West Virginia shot 38.5 percent (20-of-52) from the field and made 37.5 percent (6-of-16) of its three point attempts. Auburn shot 27.6 percent (16-of-58) from the field and 25.0 percent (5-of-20) behind the arc. Auburn became the seventh consecutive WVU opponent to shoot less than 40 percent from the field. The Mountaineers withstood the Auburn defensive attack, turning the ball over just 22 times. The Tigers came into the game forcing an average of 30-plus turnovers

Montgomer forcing an average of 30-plus turnovers. Montgomery scored the Mountaineers first three points and WVU eventually pushed out to a 14-3 lead. A King layup make on the fast break drew the and-one to push the WVU advantage to 22-13 at the end of one WVU lead 31-28 at halftime.

West Virginia opened the third quarter on a 10-0 run, but Auburn fired back. And trimmed the game to one on multiple occasions. King's layup gave WVU a 44-43 edge at the end of three.

Auburn took its only lead in the game with Frerking layup with 8:04 left in the contest. WVU answered immediately with a King jumper. The game went backand-forth, including a Jones layup with 1:19 on the clock to tie the game at 52-52. From there, WVU used its four-point spurt to secure the sixth win of the season.

2

¥

Game #7 #19/23 West Virginia 82, High Point 59 Nov. 27, 2016 • WVU Coliseum Morgantown, W.Va.

High Point 59 • 1-4

	III FOILE 39 • 1-4		Total	3-Ptr		Deb	nun								
88	Player			FG-FGA						TP	A		Blk		
11	McGLASHAN, Taylor	f	0-3	0-0	0-0	3	2	5	4	0	2	4	0	1	22
14	MORGAN, Shea	f	2-4	0-0	3-4	2	3	5	3	7	0	1	0	1	40
01	HARRIS, Kat	9	2-4	2-4	2-2	2	0	2	3	8	0	3	0	0	15
03	KEYS, Kaylah	9	0-2	0-0	0-0	0	0	0	1	0	0	3	0	2	6
10	BOCKRATH, Emma	9	4-15	0-2	1-3	2	5	7	1	9	5	5	0	2	32
02	BROWN, Camryn		6-18	3-8	4-4	1	5	6	2	19	5	4	0	3	34
21	EDWARDS, Lindsey		7-12	0-0	2-2	1	2	3	1	16	0	2	0	1	33
33	OBUSEK, Carol-Anne		0-1	0-0	0-0	0	1	1	0	0	0	0	0	1	7
40	VANSLOOTEN, Olivia		0-0	0-0	0-0	0	2	2	1	0	0	2	0	0	11
	Team					2	1	3							
	Totals		21-59	5-14	12-15	13	21	34	16	59	12	24	0	11	200
1st	FG %: 8-15 53.3% 2nd: 3FG %: 2-3 66.7% FT %: 4-4 100.0%	4-11 0-2 1-2	36.4% 0.0% 50.0%	3rd: 4-13 1-2 3-5	30.8% 50.0% 60.0%	4th:	5-20 2-7 4-4	- 28	5.0% 8.6% 0.0%	Gam	e: 21 5- 12-	14 3	85.6% 85.7% 80.0%		Deadbal lebound 2
We	st Virginia 82 • 7-0														
			Total	3-Ptr			oun								
12	Player		FG-FGA	FG-FGA	FT-FTA	Off	Def	Tot	PF	TP	Α	то	Blk	Stl	Min
11	Muldrow, Teana	f	5-13	0-2	2-5	4	6	10	2	12	3	5	2	2	32
15	Montgomery, Lanay	с	6-9	0-0	3-4	6	8	14	1	15	3	5	5	2	31
05	Martin, Tynice	q	10-20	1-6	0-1	0	3	3	2	21	4	1	1	4	33
12	Ray, Chania	a	2-5	2-3	0-0	0	2	2	3	6	8	3	0	4	34
22	Pardee, Katrina	g	4-9	1-3	0-0	1	1	2	0	9	ō	õ	Õ	2	25
02	Brewer, Alexis		4-7	1-3	4-5	0	3	3	2	13	2	1	0	2	27
13	King, Kristina		2-3	0-0	0-2	1	1	2	1	4	0	1	Õ	0	10
20	Rhodes, Desiree		0-0	0-0	1-2	0	1	1	1	1	0	0	0	0	5
24	Martin, Anja		0-0	0-0	1-2	1	ō	1	0	1	ō	ō	Õ	Õ	3
	Team				_	3	1	4		-		1			
	Totals		33-66	5-17	11-21	16	26	42	12	82	20	17	8	16	200
	- FG %: 12-17 70.6% 2nd: 3FG %: 1-4 25.0% FT %: 3-6 50.0% ials: Cameron Inouye, Briar	7-17 3-7 0-1	41.2% 42.9% 0.0%	3rd: 9-17 0-3 0-1	52.9% 0.0% 0.0%	4th:	5-15 1-3 8-13	33	3.3% 3.3% 1.5%	Gam	e: 33- 5- 11-	17 3	50.0% 19.4% 52.4%		Deadbal Iebound 6
Tech Atte	nical fouls: High Point-None ndance: 1134	e. Wes	t Virginia	-None.											
	re by periods		2nd 3rd		Total		Point	-	In Paint	0		2nd bano	Fa		Bench
	Point	22	9 12		59 82		HPU	-	8	é		15		2	35
Wes	t Virginia	28	17 18	19	82		WVU		42	2	7	18	1	4	19
ast	FG - HPU 4th-01:16. WVU 4th-	01:24. 5 4th-1							S	ore t	ied - I	0 time	15.		

WVU Downs High Point for 7-0 Start

Four Mountaineers eclipsed double-figures with Tynice Martin's 21 points leading the way in the No. 19/23-ranked West Virginia University women's basketball team's 82-59 victory over High Point on Sunday at the WVU Coliseum.

A high-scoring first quarter saw the Mountaineers hold a slight 28-22 edge. The team built its halftime advantage to 45-31. West Virginia led the entire game and stretched its lead to 25 points in the fourth quarter. WVU improved to 7-0, the program's best start since the 2010-11 season, and extended its program-record nonconference win streak at the WVU Coliseum to 28.

Martin made 10-of-20 from the field to finish with 21 points, four assists and four steals. The performance was Martin's third 20-point game of the season and her ninth consecutive game in double-figure scoring.

Lanay Montgomery had a standout performance, registering her second double-double this season and the 11th of her career, with 15 points and 14 rebounds. Montgomery blocked five shots, dished out three assists and snatched two steals in 31 minutes. Teana Muldrow also recorded a double-double with 12 points and 10 rebounds.

Overall, West Virginia made 33-of-66 from the field for 50 percent shooting and held its eighth consecutive opponent to less than 40 percent shooting as High Point shot at a 35.6 percent (21-of-59) clip. From three-point range, WVU connected on 5-of-17 for 29.4 percent compared to HPU's 5-of-14 for 35.7 percent. The Mountaineers matched a season-high with 20 assists.

Defensively, West Virginia netted a season-high 16 steals and blocked eight shots. The Mountaineers converted 24 High Point turnovers into 27 points.

West Virginia opened the game to a 9-3 advantage, capitalizing on four early High Point miscues. The Panthers battled back to trim the game to an 11-9 WVU edge after a 6-2 spurt. A Kristina King layup pushed WVU's lead to 23-10 with 2:11 remaining in the period. HPU closed the period on a 12-5 run to narrow the gap to 28-22.

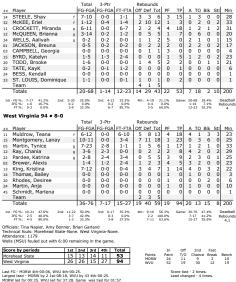
Ray's three-pointer at 6:30 extended the Mountaineer lead to 14, capping a 9-1 WVU run to open the second quarter. Just a minute later, High Point narrowed the lead to 10 points. However, West Virginia maintained a 14-point cushion with a 45-31 halftime advantage.

Martin and Muldrow combined for 12 of West Virginia's first 14 points in the third quarter. A jumper by Martin with 5:53 remaining pushed the Mountaineer lead to 23. Katrina Pardee's jumper gave WVU a 63-43 edge at the end of three. Pardee would finish with nine points.

WVU scored its first eight points from the free throw line the fourth quarter until a Martin jumper at 5:06. The Mountaineers outpaced HPU 19-16 in the frame.

Game #8 #16/17 West Virginia 94, Morehead State 53 Nov. 30, 2016 • WVU Coliseum Morgantown, W.Va.

Morehead State 53 • 5-3



Montgomery Moves WVU Past Morehead State

A stellar performance from senior center Lanay Montgomery propelled the No. 16/17-ranked West Virginia University women's basketball team to a 94-53 victory over Morehead State on Wednesday at the WVU Coliseum.

West Virginia held an early eight-point advantage, but MSU's Katelyn Byrd made a triple with 3:09 remaining in the first quarter to give Morehead State a 15-14 lead. Montgomery's layup 35 seconds later sparked a 13-0 Mountaineer run. Later in the second quarter, WVU used a Montgomery layup and a Katrina Pardee three-pointer to jump start a 17-0 spurt. West Virginia (8-0) scored its second-most points of the season and rolled to a 29th consecutive win against nonconference competition at the WVU Coliseum. Morehead State's two-game win streak was snapped, as the Eagles fell to 5-3 on the season.

Montgomery's historic performance included a careerhigh 23 points, matching a season-high 18 rebounds and blocking six shots in 25 minutes. She made 10-of-11 field goal attempts for 90.9 percent shooting from the field. The Pittsburgh native was just the second WVU player in history to score at least 20-plus points, grab at least 18-plus rebounds and block five or more shots. Only WVU Hall of Famer Georgeann Wells had a better performance against Marshall in 1984, scoring 35 points, pulling down 19 rebounds and blocking eight shots. The double-double was the third for Montgomery this year and the 12th of her career.

Teana Muldrow also netted her third double-double this season with 18 points and 13 rebounds. The junior matched a career-high four assists, blocked three shots and collected three steals. Montgomery and Muldrow are the first WVU duo to tally double-doubles in back-to-back games since Liz Repella and Takisha Granberry accomplished the feat versus FIU and NJIT in November 2008.

Tynice Martin reached double-figure scoring for a 10th consecutive game with 17 points. Also in double-figures, Kristina King posted 14 and grabbed seven rebounds.

West Virginia shot 47.4 percent (36-of-76) from the field and 41.2 percent (7-of-17) from behind the arc. The Mountaineers held their ninth consecutive opponent to less than 40 percent shooting and their fourth opponent this season to less than 30 percent shooting, as Morehead State was limited to 29.4 percent (20-of-68) from the field.

In the rebound column, WVU grabbed 59 boards compared to MSU's 43. The Mountaineers blocked a seasonbest 15 shots, the most since deflecting 15 against Kansas State on Jan. 21, 2015. WVU also matched a season-high with 20 assists.

Game #9 #16/17 West Virginia 66, Ole Miss 61 Dec. 4, 2016 • WVU Coliseum Morgantown, W.Va.

	Miss 61 • 6-2														
			Total	3-Ptr			ooun								
	Player		FG-FGA	FG-FGA	FT-FTA	Off	Def	Tot	PF	TP	A	TO	Blk	Stl	Min
11	Joseph, Shequila	f	2-8	1-3	1-2	6	5	11	2	6	1	0	0	0	32
50	Manuel, Taylor	f	4-14	0-0	5-9	2	2	4	4	13	1	3	2	2	25
05	Sisk, Erika	g	5-7	0-0	1-1	2	0	2	4	11	3	2	0	0	25
20	Muhammad, Madinah	g	1-7	0-2	2-2	1	2	3	5	4	0	2	0	3	28
23	Sessom, Shandricka	q	3-9	0-1	3-4	1	1	2	4	9	2	4	0	5	34
10	Muhate, Cecilia		0-1	0-0	0-0	0	0	0	0	0	0	0	0	0	2
24	Hart, Bretta		0-0	0-0	0-0	1	0	1	1	0	0	1	0	0	1
25	Alston, Alissa		0-5	0-0	2-2	0	1	1	2	2	0	2	0	0	17
42	Gibson, Shelby		2-5	1-2	3-4	0	3	3	2	8	0	1	0	2	19
44	Lewis, Torri		2-3	2-3	2-2	0	1	1	2	8	0	1	0	2	17
	Team					2	0	2							
	Totals		19-59	4-11	19-26	15	15	30	26	61	7	16	2	14	200
1st	3FG %: 2-7 28.6%	2-11 1-1	18.2% 100.0%	3rd: 6-18 0-1	33.3%	4th:	1-2	5	2.9%	Gam	e: 19 4-	11 3	32.2% 36.4%		Deadba
	FT %: 2-2 100.0%	7-8	87.5%	5-8	62.5%		5-8	6.	2.5%		19	26	73.1%		2,1
We	est Virginia 66 • 9-0														
			Total	3-Ptr			boun								
	Player			FG-FGA	FT-FTA	Off	Def		PF	TP	A	TO	Blk	Stl	Min
11	Muldrow, Teana	f	4-8	0-1	0-0	0	5	5	4	8	2	4	1	4	20
15	Montgomery, Lanay	с	3-3	0-0	2-4	2	3	5	5	8	1	2	2	0	14
05	Martin, Tynice	9	3-9	1-4	3-6	1	4	5	3	10	1	4	0	1	39
12	Ray, Chania	9	1-3	0-2	2-4	0	2	2	4	4	4	4	0	0	29
22	Pardee, Katrina	9	1-5	0-2	0-0	1	2	3	2	2	0	1	0	0	17
02	Brewer, Alexis		2-3	1-2	7-12	0	2	2	1	12	3	6	0	0	34
13	King, Kristina		6-7	0-0	4-6	2	7	9	1	16	1	2	4	2	28
20	Rhodes, Desiree		3-5	0-0	0-0	2	3	5	3	6	0	1	1	0	18
24	Martin, Anja		0-0	0-0	0-0	0	1	1	1	0	0	0	0	0	1
	Team					2	1	3				1			
	Totals		23-43	2-11	18-32	10	30	40	24	66	12	25	8	7	200
1st	- FG %: 5-10 50.0% 2nd: 3FG %: 2-3 66.7%	6-13	46.2%	3rd: 5-10	50.0%	4th:	7-1	7	0.0%	Gam	e: 23	43	53.5%		Deadba
	FT %: 2-2 100.0%	0-2	0.0%	7-16	43.8%		9-12		5.0%		18		56.3%	н	eboun 8
Offic	ials: Bob Trammell, Jesse D	lickers	on. Mai F	orshera											
	inical fouls: Ole Miss-None.	West	Virginia-N	lone.											
	ndance: 2634 toomery (WVU) fouled out v														
	ammad (OM) fouled out wit														
Sco	re by periods	1st	2nd 3rd	4th	Total				In	0	ff	2nd	B	st	
Ole	Miss	8	12 17		61		Poin	ts	Paint	T/		hanc		sak	Bench
Wes	t Virginia	14	12 17	23	66		OM WVL		26 30	1		4		D	18 34
arg	FG - OM 4th-00:04, WVU 4th-0 sst lead - OM by 2 3rd-05:26, V ed for 01:21. WVU led for 34:0	NVU b			L.					core t	ied -		es. times		

Bench Scoring Lifts WVU Past Ole Miss

The No. 16/17-ranked West Virginia University women's basketball team used a season-high 34 points from its bench to knock off Ole Miss, 66-61, in the SEC/Big 12 Challenge on Sunday afternoon at the WVU Coliseum.

An 8-2 run to start the third quarter gave Ole Miss (6-2) a lead for a minute and 21 seconds. However, West Virginia used two free throws from Alexis Brewer and layups from Tynice Martin and Kristina King to regain the lead, 34-30, with three minutes remaining. With 4:20 remaining in the game, the Rebels trimmed the

With 4:20 remaining in the game, the Rebels trimmed the contest to 54-52 after Erika Sisk made a layup and converted the and-one. However, WVU's Brewer and Lanay Montgomery quickly responded with back-to-back buckets to extend the lead back to four.

West Virginia (9-0) utilized a King layup and nine free throws in the final 1:13 to secure its 30th consecutive win over a nonconference opponent and 11th straight victory at the WVU Coliseum. The Mountaineers are off to their best start since opening the year 16-0 in the 2010-11 season.

King narrowly missed a double-double with a game-high 16 points, season-high nine rebounds and season-best four blocks in 28 minutes. Brewer finished with 12 points, seven of which came from the charity stripe.

Martin reached double-figure scoring for an 11th consecutive game with 10 points. Montgomery and Teana Muldrow contributed with eight points and five rebounds each in limited minutes. Desiree Rhodes filled in the post with six points and five rebounds.

The Mountaineers shot 53.5 percent (23-of-43) from the field in just 43 field goal attempts, the lowest since shooting 43 at Georgetown on Jan. 25, 2011. Ole Miss was limited to 32.2 percent (19-of-59) shooting from the field, marking the 10th consecutive game that West Virginia has held its opponents to shooting less than 40 percent. West Virginia shot well in the second quarter, but

West Virginia shot well in the second quarter, but committed nine more turnovers for a total of 18 at the half. WVU converted on 6-of-13 attempts in the second quarter. Rhodes' layup in the final seconds stretched the Mountaineer advantage to 26-20. Muldrow led WVU with eight points, while Ole Miss' Torri Lewis had eight. The Rebels only made one two-point basket in the first half, which came with 1:38 remaining in the second stanza.

Ole Miss opened the third quarter on a 10-2 run to tie the game with a Taylor Manuel layup at the 6:31 mark. Shandricka Sessom's bucket with 5:26 left in the third quarter gave the Rebels their first lead of the game at 30-28. However, West Virginia responded with a 6-0 run including layups from King and Martin. After starting the game 2-of-10 from the charity stripe, WVU concluded the quarter with four consecutive free throw makes. Manuel would finish with a team-high 13 points for Mississippi.

Despite Ole Miss' Sisk scoring the layup and converting the and-one, WVU outscored Ole Miss 13-to-10 down the final stretch to secure the Big 12 Conference's fourth victory in the SEC/Big 12 Challenge.



Game #10 #13/14 West Virginia 91, USC Upstate 33 Dec. 10, 2016 • WVU Coliseum Morgantown, W.Va.

USC Upstate 33 • 4-6	
----------------------	--

USC Opstate 33 • 4-6	Total	3-Ptr		Rebounds			
					PF TP	A TO BIK St	Min
## Player							
21 POPPLEWELL, Riley		0-0	0-0	0 0 0	2 4	0 2 0 1	22
24 DAVIS, A'Lexxus		0-0	0-0	1 1 2	4 0	0 2 1 0	
13 JEFFERSON, Raven		1-5	0-0	0 1 1	0 3	0 2 0 1	
20 WENSLER, Bailey		1-1	0-0	0 0 0	0 3	0 0 0 0	
23 SWAIN, DeNisha		0-2	0-0	0 1 1	1 0	2 1 0 1 1 3 0 2	
00 DELVA, Brittney	6-10	0-1	0-0	0 6 6	1 12		
01 THORPE, Tamera	2-5	0-1	0-0				
03 JEFFERSON, Breanna	0-2	0-1	0-0	0 1 1	0 0	0 2 0 1	
10 PARKHURST, Rylie	2-9	0-1	3-4	1 3 4		0 3 0 0	
14 AGRUSA, Vanessa 15 RITTER, Coco	0-2	0-1	0-1	1 3 4	2 7	0 1 0 1	22
	0-2	0-0	0-1	4 2 6	3 0	0 1 0 1	22
Team Totals	14-59	2-13	3-5		13 33	3 17 1 7	200
TOLDIS	14-39	2-13	1 2-2	0 10 201	13 33	51/1/	200
ist - FG %: 4-13 30.8% 2nd: 4-17 3FG %: 0-1 0.0% 1-5 1-5 FT %: 0-0 0.0% 2-2	23.5% 20.0% 100.0%	3rd: 3-13 0-3 1-2	0.0%	4th: 3-12 25.0 1-4 25.0 0-1 0.0	0%		Deadball Rebounds 1
West Virginia 91 • 10-0							
	Total	3-Ptr		Rebounds			
## Player	FG-FGA	FG-FGA	FT-FTA	Off Def Tot	PF TP	A TO Blk Stl	Min
11 Muldrow, Teana f	5-8	0-1	5-5	1 5 6	3 15	5 3 0 4	25
15 Montgomery, Lanay of	8-9	0-0	0-0	4 6 10	0 16	2 0 5 0	22
os Martin, Tynice g	5-12	3-6	1-4	1 4 5	0 14	3 1 0 2	31
12 Ray, Chania g		1-2	0-0	0 4 4	0 9	7 4 1 4	
22 Pardee, Katrina g	4-9	1-6	0-0	1 2 3	2 9	2 1 0 0	
02 Brewer, Alexis	1-3	0-2	2-2	0 5 5	1 4	4 4 0 2	
13 King, Kristina	7-9	0-0	2-2	3 6 9	2 16	1 1 0 1	
14 Thomas, Bailey	0-1	0-1	0-0	0 0 0	0 0	0 0 0 1	
20 Rhodes, Desiree	1-1	0-0	0-0	0 3 3	0 2	0 0 0 0	
24 Martin, Anja	2-3	2-2	0-0	0 0 0	3 6	0 0 0 0	
45 Schmidt, Marlena	0-1	0-0	0-0	0 1 1	1 0	0 0 0 0	7
Team				1 2 3			
Totals	37-62	7-20	10-13	11 38 49 3	12 91	24 14 6 14	200
1st - FG %: 12-19 63.2% 2nd: 7-11 3FG %: 3-8 37.5% 1-2 FT %: 0-0 0.0% 0-2	63.6% 50.0% 0.0%	3rd: 11-1 1-6 6-6	16.7%	4th: 7-13 53.8 2-4 50.0 4-5 80.0	0%		Deadball Rebounds 2
Officials: Lisa Mattingly, Tina Napier, Technical fouls: USC Upstate-None. 1							2
Attendance: 1435							
Score by periods 1st	2nd 3rd		Total		In Of		
USC Upstate 8	11 7	7	33	Points I UPST	Paint T/ 14 6		Bench 23
West Virginia 27	15 29	20	91	WVU	54 19		28
Last FG - UPST 4th-00:00, WVU 4th-00:3	1.				Score ti	ed - 0 times.	
Largest lead - UPST None, WVU by 60 4t UPST led for 00:00, WVU led for 39:41, 0		ad for 00-	10		Lead ch	anged - 0 times.	
	more was t		***				

WVU Women's Hoops Improve to 10-0

The No. 13/14-ranked West Virginia University women's basketball team shot a season-high 59.7 percent from the field and improved to 10-0 in a 91-33 victory over USC Upstate on Saturday.

West Virginia opened the contest on an 11-2 run and never trailed. The Mountaineers used a 21-0 scoring spurt in the third and fourth quarters to pick up their 31st consecutive win over a nonconference opponent at the WVU Coliseum. WVU's 12th straight win at the Coliseum ranks seventh all-time, while the 10-game win streak is tied for the 10th longest in program history. Saturday's win also tied the Mountaineers second-best start in program history, matching the 10-0 start in 2002-03. USC Upstate's 33 points were the lowest for a Mountaineer opponent since Georgetown was limited to 32 in 2012. The Spartans fell to 4-6 on the season.

32 in 2012. The Spartans fell to 4-6 on the season. Senior center Lanay Montgomery recorded her fourth double-double of the year with 16 points and 10 rebounds. She blocked four shots and made 8-of-9 from the field for an 88.9 shooting percentage. For a second consecutive game, Kristina King matched season-highs with 16 points and nine rebounds in 19 minutes. Teana Muldrow finished with 15 points, six rebounds and five assists. Additionally, Tynice Martin eclipsed doublefigures for a 12th consecutive game with 14 points.

Chania Ray finished with nine points and led WVU with seven assists and four steals. Sophomore Katrina Pardee also tallied nine points in the contest. West Virginia limited its 11th consecutive opponent to less than 40 percent shooting as USC Upstate made just 14-of-59 for 23.7 percent. WVU dished out 24 assists and collected 14 steals in the victory.

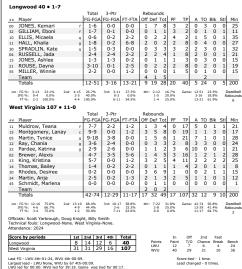
Pardee scored West Virginia's first seven points as the Mountaineers opened the contest to an 11-2 lead. Montgomery also added eight points and blocked two shots in seven minutes in the opening quarter.

Six of the first eight points were scored by the USC Upstate to start the second quarter. Montgomery, King and Pardee sparked a 10-3 Mountaineer run. West Virginia closed the half with a 42-19 lead and shot a season-best 63.3 percent from the field in the opening half.

Muldrow made four of West Virginia's first six points in the second half, all of which came from the charity stripe. The Mountaineers closed the third quarter on a 14-point run to extend the margin to 45 points.

WVU added seven more consecutive points to stretch the lead to 79-26 with 7:40 remaining. A layup from Vanessa Agrusa snapped the 21-0 run, but WVU added 13 more points in the quarter for its largest margin of victory win of the season. Brittney Delva led the Spartans with 12 points.

Game #11 #14 West Virginia 107, Longwood 40 Dec. 17, 2016 • Charleston Civic Center Charleston, W.Va.



WVU Dishes Out 32 Assists in Win over Longwood

The No. 14-ranked West Virginia University women's basketball team tied a school-record 32 assists in a 107-40 victory over Longwood on Saturday afternoon at the Charleston Civic Center.

A 16-4 run and another 16-0 spurt in the first quarter set the tone for the Mountaineers. West Virginia shot 71.4 percent (25-of-35) in the first half. Although WVU (11-0) cooled down in the second half, the Mountaineers finished the game shooting 56.8 percent (42-of-74) from the field. WVU's 32 assists on 42 field goals matched 32 assists dished out against Indiana State (Nov. 23, 1984) and Duquesne (Nov. 7, 1984). Longwood fell to 1-7 on the season.

Tynice Martin led the Mountaineers with 21 points for her sixth career 20-point performance. Martin dished out a career-high seven assists and matched a season-high six rebounds. Lanay Montgomery made 9-of-9 from the field and finished with 19 points, eight rebounds and three blocks. Junior guard Teana Muldrow also went a perfect 7-of-7 from the field to finishing the day with 17 points, while dishing out five assists and grabbing four rebounds.

Alexis Brewer eclipsed double figures with a careerhigh 16 points in 28 minutes. Kristina King rounded out WVU's double-digit scoring with 11 points, and sophomore Katrina Pardee led the team with a careerhigh 10 assists and zero turnovers in 21 minutes. Desiree Rhodes paced the team with nine rebounds.

Saturday's victory gave West Virginia its 11th straight win, tying for the seventh-longest win streak and second-best start to a season in program history. Longwood became the Mountaineers' 12th consecutive opponent to shoot less than 40 percent from the field, knocking down just 23.5 percent (12-of-51). West Virginia won the rebound battle, 49-28, and outscored the Lancers, 40-12, in the paint. WVU converted 24 Longwood turnovers into 29 points. WVU's 107-point performance was the most since tallying 109 against Delaware State on Dec. 18, 2013.

West Virginia opened the game with four different Mountaineers making three-pointers to put WVU up 16-4 with 6:31 left in the first quarter. The team capped a 16-0 run in the first quarter and led 31-8, marking the 15th time this season WVU has limited its opponents to under double-figure scoring in a quarter. Game #12

Mount St. Mary's 45 • 2-9 Player CARTER, Alexis DICKSON, Katrice HUMMELL, Caroline BELANGER-FINN, Kathl JOHNSON, Mikal WHITE, Ashlee BATES, Kayla AGENTOWICZ, Kayla Tot PF TP A 2 2 1 1 2 2 1 1 2 2 1 1 2 2 1 1 7 2 13 0 0 1 2 3 3 2 7 0 4 3 4 3 5 1 7 0 2 2 0 0 3 1 7 1 0 2 2 2 2 2 2 0 21 20 38 23 21 19 25 14 19 00000 2 0 2 0 2 0 2 0 1 0 0 LAWLESS, Juliette Team 17-59 4-26 7-12 10 21 31 18 45 10 11 3 7 200 1st - FG %: 5-14 35.7% 2nd: 2-15 13.3% 3FG %: 0-7 0.0% FT %: 1-5 20.0% 2-2 100.0% 3rd: 6-15 40.0% 1-3 33.3% 2-2 100.0% 4th: 4-15 26.7% 3-11 27.3% 2-3 66.7% Game: 17-59 28.8% Deadball 4-26 15.4% Rebounds 7.12 58.3% West Virginia 77 • 12-0 $\begin{array}{c} \mbox{Total} & 3-\mbox{Ptr} & \mbox{Rebounds} \\ \mbox{FG-FGA} (F-FGA) (F-TTA) (OT DeT Tot) PF \\ \mbox{G-FGA} (F-FGA) (F-TTA) (OT DeT Tot) PF \\ \mbox{G-FGA} (F-FGA) (F-TA) (OT DET (FA) (F-FA) (F-F$ F TP J 14 5 16 0 16 2 8 6 5 0 3 3 14 2 1 0 0 1 0 1 0 0 0 0 A TO Blk 5 1 0 0 0 5 2 0 1 6 2 1 0 0 0 3 0 0 2 0 0 0 0 0 1 0 1 0 1 0 0 1 0 Player Muldrow, Teana Montgomery, Lanay Martin, Tynice Ray, Chania Pardee, Katrina Brewer, Alexis King, Kristina Thomas, Bailey Rhodes, Desiree Martin, Anja Schmidt, Marlena Team Min 17 22 31 34 18 18 22 10 13 9 6 05 12 22 02 13 14 1 3 1 0 1 0 1 0 0 Team Totals 77 19 7 7 200 8 2nd: 7-16 43.8% 3rd: 8-19 42.1% 4th: 6-15 40.0% 1-7 14.3% 0-4 0.0% 0-2 0.0% 2-2 100.0% 6-10 60.0% 3-6 50.0% 1st - FG %: 11-17 64.7% 3FG %: 1-5 20.0% FT %: 0-0 0.0% Game: 32-67 47.8% Deadball 2-18 11.1% Rebound 11-18 61.1% 6 Officials: Brian Hall, Amy Bonner, Kevin Pethtel Technical fouls: Mount St. Mary's-CARTER, Alexis; JOHNSON, Mikal; TEAM. West Vignina-TEAM. Attendance: 1269 1st 2nd 3rd 4th Total 11 6 15 13 45 23 17 22 15 77 Score by periods Off 2nd T/O Chance 9 8 17 12 Points Paint MOUNT 22 WVU 56 Fast Break 0 8 Bench 18 18 West Virginia 0:03. WVU 4th-03:15. Largest lead - MOUNT None, WVU by 35 4th-00:12. MOUNT led for 00:00. WVU led for 39:12. Game was tied for 00:48.

WVU Caps Nonconference Play Unbeaten

The No. 13/12 West Virginia University women's basketball team completed the nonconference slate perfect for the third time in program history with a 77-45 win over Mount St. Mary's on Wednesday evening at the WVU Coliseum.

West Virginia (12-0) sprinted out to a 19-3 run in the first quarter and never relinquished the lead in the team's 32nd straight win against nonconference opponents at the WVU Coliseum. The Mount (2-9) trimmed the WVU lead to 10 points early in the second quarter, but the Mountaineers responded with 11 consecutive points to seal the team's 14th consecutive win at the WVU Coliseum. West Virginia joins the 2010-11 squad (14-0) and the 2002-03 team (11-0) in finishing the nonconference schedule undefeated.

Lanay Montgomery paced the Mountaineers with 16 points and 10 rebounds for her fifth double-double of the season. Montgomery finished with five blocks on Wednesday pushing her career total to 273 and passing former teammate Aysa Bussie (270) for second on WVU's all-time career blocks list. The senior made her first five shots to extend her consecutive field goals made streak to 14, before it ended in the first half. She finished 7-of-9 from the field for 77.8 percent shooting.

finished 7-of-9 from the field for 77.8 percent shooting. Kristina King, the Big 12 Preseason Newcomer of the Year, registered her first double-double at West Virginia with 14 points and 10 rebounds. Tynice Martin added 16 points followed by 14 from junior Teana Muldrow. Chania Ray led the Mountaineers with six assists, while scoring eight points and grabbing six rebounds in 34 minutes.

eight points and grabbing six rebounds in 34 minutes. Offensively, West Virginia ended the evening with a 47.8 shooting percentage from the field (32-of-67) and scored a season-high 56 points inside the paint. The Mountaineers outrebounded Mount St. Mary's, 51-31. WVU limited the Mount to 28.8 percent (17-of-59) from the field, marking the 13th consecutive opponent to shoot less than 40 percent. Also, Mount St. Mary's is the seventh opponent this season to shoot less than 30 percent.

Montgomery made eight of WVU's first 15 points, as the Mountaineers opened the contest on a 19-3 run in the first five minutes. Mount St. Mary's finished the period with an 8-4 run of its own, including four points from Katrice Dickson to cut the WVU lead to 23-11.

Mount St. Mary's Caroline Hummell scored the first bucket in the second quarter. WVU answered with 11 consecutive points. Montgomery tallied six of her 14 first half points and led the team with seven rebounds at the break.

WVU outscored the Mount 22-15 in the third quarter to stretch its lead to 62-32 at the end of the period. The fourth quarter was much closer as the Mountaineers edged Mount St. Mary's, 15-13. Hummell finished with a team-high 13 points for the Mount.



Game #13 #12 West Virginia 83, TCU 61 Dec. 29, 2016 • Schollmaier Arena Fort Worth, Texas

West Virginia 83 • 13-0, 1-0

***	st virginia 65 • 15-0	, 1-	Total	3-Ptr		Pot	boun	de							
	Plaver			FG-FGA	ET.ETA		Def		PF	TP		то	DII/	Stl	Min
11	Muldrow, Teana	f	5-16	1-7	8-10	1	8	9	3	19	3	2	1	2	37
	King, Kristina	f	6-13	0-0	2-4	3	2	5	1	14	1	1	2	2	38
13	Montgomery, Lanay	f c	3-3	0-0	2-4	3	2	11	4	14	0	4	2	2	21
15	Martin, Tynice		7-17	3-10	4-6	0	4	4	2	21	5	0	1	6	40-
	Ray, Chania	9	4-10	3-10	4-b 8-8	0	6	4	2	17	9	3	0	6	40-
12	Rhodes, Desiree	9	0-0	0-0	0-0	1	1	2	4	0	1	3	1	0	14
20			1-1	0-0	2-2	2	0	2	4	4	1	3	0	1	14
24	Martin, Anja		1-1	0-0	2=2	2	1	2	1	4	1	1	U	1	11
_	Team		26-60	5-21	26-32	12	30	42	16	83	20	14	10	17	200
1st	- FG %: 9-21 42.9% 2nd: 3FG %: 1-6 16.7% FT %: 0-0 0.0%	6-13 3-7 7-9	46.2% 42.9% 77.8%	3rd: 11-11 1-5 9-11	20.0%	4th:	0-3	2 8	0.0% 0.0% 3.3%	Gam	e: 26 5- 26	21	43.3% 23.8% 81.3%		ebour 3
тс	U 61 • 8-4, 0-1														
			Total	3-Ptr			boun								
88	Player			FG-FGA		Off	Def		PF	TP		TO	Blk		Min
00	Okonkwo, Amy	f	5-8	1-2	6-8	0	8	8	2	17	1	2	2	0	32
22	Moore, Jordan	f	0-4	0-0	0-0	0	2	2	4	0	0	0	0	0	10
15	Butts, Jada	9	1-6	0-1	2-6	0	1	1	2	4	5	8	0	0	30
23	Alix, AJ	q	4-16	3-8	0-0	0	1	1	4	11	3	4	0	4	33
25	Ray, Kianna	q	4-10	2-3	4-5	1	10	11	3	14	3	2	0	1	34
01	Thompson, Toree		3-6	1-2	0-0	1	2	3	4	7	0	1	0	0	20
03	Christian, Mikayla		1-1	1-1	0-0	0	1	1	2	3	0	3	0	1	11
31	Hellessey, Ella		0-0	0-0	0-0	0	0	0	0	0	0	0	0	0	3
33	Akomolafe, Adeola		2-2	0-0	1-1	2	0	2	2	5	0	0	0	0	21
55	Willie, Carol		0-0	0-0	0-0	0	0	0	3	0	0	0	0	0	6
	Team					3	0	3							
	Totals		20-53	8-17	13-20	7	25	32	26	61	12	20	2	6	200
1st	- FG %: 3-14 21.4% 2nd: 3FG %: 0-2 0.0% FT %: 1-2 50.0%	3-9 1-2 5-7	33.3% 50.0% 71.4%	3rd: 7-14 5-9 1-4	50.0% 55.6% 25.0%	4th:	7-1 2-4 6-7	5	3.8% 0.0% 5.7%	Gam	e: 20 8- 13	17 -	37.7% 47.1% 65.0%		Deadba ebour
[ect	tials: Tina Napier, Metta Rob nnical fouls: West Virginia-M ndance: 1770				None.										,
	ere by periods		2nd 3rd		Total		Poin		In Paint	0		2nd Thanc		ast eak	Bench
	st Virginia	19	22 32		83		WVL		Paint 32	1		.nanc 12		eak !0	Bench 4
TCL	J	7	12 20	22	61		TCU		24	2	D	13		3	15
larg	FG - WVU 3rd-00:39, TCU 4th- est lead - WVU by 36 3rd-01:16 I led for 36:56. TCU led for 00:3	5, TCU	by 2 1st-0		0.					icore t ead ch					

No. 12 WVU Downs TCU in Big 12 Opener

Strong defensive play and a 32-point third quarter performance propelled the No. 12-ranked West Virginia University women's basketball team to an 83-61 win over TCU on Thursday evening in the Big 12 Conference opener at the Ed and Rae Schollmaier Arena.

WVU (13-0, 1-0) used a series of runs, including a 10-3 spurt in the first quarter to maintain the lead. In the third quarter, West Virginia outscored TCU, 32-20, to stretch its lead to as much as 36. The Horned Frogs (8-4, 0-1) committed 20 turnovers, resulting in 19 Mountaineer points. West Virginia's 17 steals were the most in a Big 12 game for the Mountaineers since joining the league in 2012-13. Tynice Martin led West Virginia with 21 points, while

Tynice Martin led West Virginia with 21 points, while matching a team high with six steals. Teana Muldrow followed with 19 points and nine rebounds. Guard Chania Ray matched a career-high with 17 points, dished out nine assists, grabbed six boards and collected career-best six steals. Kristina King reached double-digit scoring for a sixth consecutive game with 14 points. Lanay Montgomery led WVU with 11 rebounds, while corralling eight rebounds.

West Virginia's 13-0 start is the second-best in program history. WVU's 13-game win streak is tied for fifth all-time.

Offensively, West Virginia made 26-of-60 from the field for 43.3 percent shooting. WVU connected on 26-of-32 from the field for an 81.3 free throw percentage. The Mountaineers won the rebound battle, 42-32.

For a 14th straight game, West Virginia held its opponent to less than 40 percent shooting. The Frogs made 37.7 percent (20-of-53) from the field and shot 47.1 percent (8-of-17) from three-point range. TCU entered the game leading the country in three-point field goal percentage. WVU's 10 blocks were the most since deflecting 15 against Morehead State on Nov. 30.

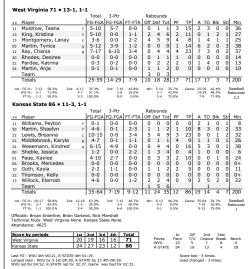
West Virginia sprinted out to a 9-4 lead in the first five minutes of the game. Montgomery scored on a putback with 11 seconds remaining and Muldrow hit a jumper to cap a 10-3 run and give the Mountaineers a 19-7.

TCU was limited to just one three-point make in the first quarter. The Frogs connected on three more, but WVU utilized an 8-0 run midway through the quarter to stretch its lead to as much as 23 points.

The Mountaineers outscored TCU 32-20 in the third quarter despite the Frogs shooting 5-of-9 from three-point range. West Virginia utilized another nine-point spurt and held a 73-39 lead at the end of the third quarter.

Toree Thompson made back-to-back buckets to spark a 12-2 run in the fourth quarter. Amy Oknonkwo's threepointer with 6:23 remaining trimmed the Mountaineer lead to 75-51. However, WVU added eight more points to seal its 13th straight win. Okonkwo led the Frogs with 17 points and eight rebounds.

Game #14 K-State 86, #12 West Virginia 71 Jan. 1, 2017 • Bramlage Coliseum Manhattan, Kan.



Ray's 23 Paces WVU in Loss at K-State

The No. 12-ranked West Virginia University women's basketball team could not overcome Kansas State's strong offensive play, as the Mountaineers fell 86-71 to the Wildcats on Sunday at Bramlage Coliseum.

Kansas State (11-3, 1-1) dominated inside during the first half, scoring 34 of its 51 first half points inside the paint to hold a 51-39 advantage at halftime. The Mountaineers (13-1, 1-1) trimmed the contest to six points with eight minutes left in the third quarter, but K-State proceeded on an 11-2 run to push the lead back to 15 points. WVU trimmed the deficit to 14 late in the fourth quarter, but Kansas State held on to snap the Mountaineers' 13-game winning streak.

Chania Ray scored a career-high 23 points, which included a personal-best six three-point makes. The junior from Alexandria, Virginia, dished out seven assists, grabbed four rebounds and collected two steals. Teana Muldrow followed with 15 points, including 5-of-7 from beyond the arc. WVU's other double-figure scorers included Tynice Martin (14) and Kristina King (11). Lanay Montgomery paced WVU with nine rebounds.

WVU's 14 three-point makes were second all-time in a single-game. The Mountaineers shot 42.4 percent (25-of-59) from the field and 48.3 percent (14-of-29) from behind the arc. Kansas State finished shooting 54.7 percent (35-of-64) from the field – snapping WVU's 14-game streak of holding opponents to less than 40 percent shooting. The Wildcats outscored WVU, 54-22, in the paint and won the rebound battle 35-28. Breanna Lewis paced K-State with 23 points.

The Mountaineers held a 9-6 lead midway through the first quarter. K-State outscored WVU 10-6 in final 3:39, which included back-to-back layups from Lewis to end the quarter.

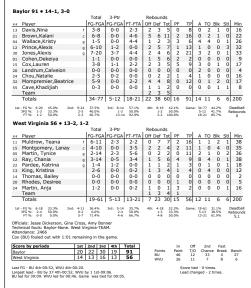
Kansas State opened the second quarter on an 8-3 run and extended its lead to 10 points with 7:25 remaining. Karyla Middlebrook's layup with 38 seconds on the clock pushed the lead to 14. Muldrow answered with a triple to trim the advantage to 11, but Willock made a free throw to push the edge to 51-39 at halftime.

The paint advantage was dominated by Kansas State as WVU was outscored 34-8, as K-State shot 61.1 percent (22-of-36) from the field. Ray led WVU with 15 points.

West Virginia opened the third period on an 8-2 run, which included back-to-back threes from Ray and Martin. However, K-State made back-to-back treys that sparked an 11-2 run to stretch its lead to 15 with 4:57 left in the quarter. With 27 seconds left in the third, K-State stretched its lead to 21 points.

In the fourth quarter, West Virginia trimmed the game to 17 points and Kansas State scoreless for four-plus minutes. Muldrow's three-pointer cut the game to 14 points with three minutes remaining, but K-State held on to collect its second win against WVU.

Game #15 #2 Baylor 91, #17/16 West Virginia 56 Jan. 4, 2017 • WVU Coliseum Morgantown, W.Va.



Muldrow Nets 16 in Baylor Setback

Junior forward Teana Muldrow led the No. 17/16-ranked West Virginia University women's basketball team with 16 points, as the Mountaineers fell, 91-56, to No. 2/2 Baylor on Wednesday at the WVU Coliseum.

The game remained near-even with an 8-7 BU lead for the first four minutes, but a 10-0 Baylor run later in the quarter stretched the Lady Bear advantage. West Virginia (13-2, 1-2) trimmed the contest to 21 points in the third quarter, but Baylor (14-1, 3-0) maintained the lead to collect its 12th consecutive win.

Muldrow made 6-of-11 from the field and paced WVU with 16 points and led the team with seven rebounds. Lanay Montgomery eclipsed double-digits with 11 points, while grabbing four rebounds and blocking four shots. Tynice Martin tallied 11 points for her 17th consecutive doublefigures scoring contest. Junior Chania Ray finished with nine points, a game-high eight assists and six rebounds.

Offensively, West Virginia was limited to 31.1 percent shooting (19-of-61) from the field and 38.5 percent (5-of-13) from behind the arc. Baylor shot at a 44.2 percent clip (34-of-77) from the field and 41.7 percent (5-of-12) from three-point range. BU won the rebound battle, 60-30, and outscored WVU, 46-26, inside the paint.

Ray's jumper with 5:49 left in the first quarter trimmed the Baylor lead to 8-7. However, the Lady Bears answered with 10 consecutive points to take an 18-7 lead. WVU finished the period with a 7-2 run of its own, trailing 20-14 at the end of one quarter.

In the second quarter, Baylor jumped out to a 10-1 run before Muldrow's layup ended the drought at the 4:11 mark. The Lady Bears held a 42-27 halftime lead.

BU opened the second half on a 13-3 run. WVU's Muldrow scored nine consecutive points, including two free throws to trim the deficit to 21 points. However, Baylor capped the quarter with an eight-point spurt to hold a 72-43 advantage. WVU held BU to its lowest point total of the game, 19, in the fourth quarter. Kalani Brown led the Lady Bears with 16 points and 11 rebounds.



Game #16 #17/16 West Virginia 83, #20/24 Oklahoma 73 Jan. 8, 2017 • WVU Coliseum Morgantown, W.Va.

UR	lahoma 73 • 12-4, 3	-1												
			Total	3-Ptr			ounds							
33	Player			FG-FGA					TP	A	TO		Stl	Min
32	Mulkey, Nancy	с	3-5	0-0	0-0	1		5 1	6	0	3	2	0	15
10	Little, Peyton	g	7-17	3-7	0-0	2	1 3		17	3	2	0	2	37
21	Ortiz, Gabbi	q	4-10	3-6	4-5	1	4 !	5 1	15	3	1	1	0	35
23	Manning, Maddie	g	0-4	0-2	3-4	0		1 0	3	1	3	0	1	35
33	Dungee, Chelsea	q	1-2	0-1	0-0	0	1 :	1 0	2	0	2	0	0	14
00	Pierre-Louis, Vionise		3-7	0-0	3-4	2		5 4	9	1	2	0	1	20
01	Williams, LaNesia		3-4	0-0	0-0	0	1 :	1 0	6	0	0	0	0	8
02	Edwards, T'ona		5-10	1-2	0-2	1	2 3	3 3	11	1	2	0	2	14
24	Odimgbe, Ijeoma		0-1	0-0	0-0	0	0 0		0	0	0	0	1	4
25	Carter, Gioya		1-7	0-2	2-2	3	0 3	3 4	4	0	2	1	4	18
	Team					2	3 !	5						
	Totals		27-67	7-20	12-17	12	21 3	3 14	73	9	17	4	11	200
1st	- FG %: 4-15 26.7% 2nd: 3FG %: 0-3 0.0%	6-17	35.3%	3rd: 7-15	46.7%	4th:	10-20	50.0%	Gam	e: 27- 7-3	67 4	0.3%		Deadball
	FT%: 2-4 50.0%	2-2	100.0%	4-5	80.0%			66.7%		12-		0.6%	к	ebounds 3
			_											2
we	st Virginia 83 • 14-	2, 2-	Z Total	3-Ptr		01	ounds							
	Plaver			IFG-FGA				t PF	TP	А	то	ou.	Stl	Min
-			4-10	0-2	3-3	1	4 !		11	3	3	1		22
11	Muldrow, Teana	f		0-2	0-0	6	8 14		16	2	5	4	1	35
15	Montgomery, Lanay	с	8-12											
05	Martin, Tynice	q	6-13	4-7	2-2	0	11 1		18	4	6	1	2	40-
12	Ray, Chania	g	1-3	1-2	3-4	0	2 2		6	10	1	0	1	27
22	Pardee, Katrina	q	4-8	2-5	0-0	0		3	10	0	3	0	2	19
02	Brewer, Alexis		6-10	3-4	0-0	0		2 3	15	0	1	0	0	31
13	King, Kristina		2-3	0-0	1-2	1	2 3		5	1	3	0	0	20
	Thomas, Bailey		0-0	0-0	0-0	0	0 0		0	0	0	0	0	0+
20	Rhodes, Desiree		0-0	0-0	0-2	0		0 0	0	0	0	0	0	1
24	Martin, Anja Team		1-2	0-1	0-1	0	0 0		2	0	0	0	0	5
	Totals		32-61	10-21	9-14	11	30 4		83	20	22	6	10	200
		11-21	52.4%	3rd: 5-10		475		25.0%		20		2 5%		200 Jeadball
*90	3FG %: 1-6 16.7%	3-6	50.0%	2-4 1-2	50.0%	Hen:	4-5	80.0%	Jam	10-	21 4	7.6%		ebound
	FT %: 2-2 100.0%	0-1	0.0%	1-2	50.0%		0-9	00.7%		9-3	.+ E	+.5%		2
Offic	ials: Mark Zentz, Laura Mo	тis, К	evin Petht	el										
	nical fouls: Oklahoma-Non ndance: 2563	e. We	it Virginia	-None.										
Sco	re by periods	1st	2nd 3rd	i 4th	Total			In	0		2nd	Fa		
Okla	ahoma	10	15 21	. 27	73		Points	Paint 32	T/		hance 6	Bro		Bench 30
Wes	t Virginia	17	25 13	28	83		WVU	32	1		6 17	1		30
								50	-	-	- /	-	-	

No. 17 Mountaineers Topple No. 20 Oklahoma The No. 17/16-ranked West Virginia University women's basketball team withstood a fourth quarter Oklahoma comeback attempt and prevailed 83-73 over the No. 20/24 Sooners on Sunday at the WVU Coliseum.

The Mountaineers (14-2, 2-2) led by 17, 42-25, at halftime. However, the Sooners (12-4, 3-1) outscored WVU, 21-13, in the third to trim the lead. With 8:32 remaining in regulation, OU trailed by five, 55-50, with the ball. Teana Muldrow collected a steal and scored a layup to draw the and-one. She followed up with another layup, thanks to a steal from Lanay Montgomery to push the Mountaineer advantage back to 10. West Virginia maintained an eight-point cushion from that point forward to collect its 43rd victory and first this season over an Associated Press Top 25 team.

Five Mountaineers reached double-figures as Tynice Martin netted her first career double-double with 18 points and a career-high 11 rebounds. Lanay Montgomery tallied 16 points, grabbed 14 rebounds, blocked four shots and collected four steals in the victory, becoming just the fourth Mountaineer to record that stat line. Muldrow added 11 points and five rebounds in limited minutes due to foul trouble.

Returning for action for the first time since Mount St. Mary's on Dec. 21, Alexis Brewer made 6-of-10 from the field for 15 points. Katrina Pardee finished in doublefigures with 10 points.

West Virginia shot 52.5 percent (32-of-61) from the field and held Oklahoma to 40.3 percent (27-of-67) shooting. The Mountaineers were 10-of-21 (47.6 percent) from three-point range. WVU won the rebound battle, 41-33, and dished out 20 assists. WVU won the battle of the paint, outscoring OU, 38-32.

West Virginia pushed its lead to 10-6 with 3:50 left in the first quarter, but a Gioya Carter layup a minute later trimmed the game to one. WVU closed the quarter on a 7-1 run to take a 17-10 advantage.

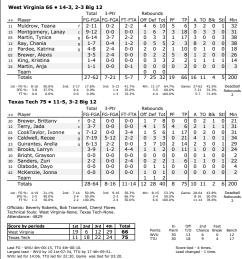
Oklahoma tied the game, 17-17, after scoring seven consecutive points including a Peyton Little threepointer. From there, WVU utilized a 22-6 run.

The Sooners started the third quarter making 4-of-7 from the field. Little's jumper with 1:11 remaining in the quarter trimmed the Mountaineer lead to 55-46. Oklahoma outscored West Virginia, 21-13, in the frame.

Buckets from Vionise Pierre-Louis and T'ona Edwards trimmed the game to 55-50 with 8:53 left. However, Muldrow converted a steal into a layup along with the and-one opportunity to push the edge back to eight. WVU stretched the lead to as many as 15 late in the game before back-to-back treys from OU. Little led the Sooners with 17 points.

Game #17

Texas Tech 75, #18/19 West Virginia 66 Jan. 11, 2017 • United Supermarkets Arena Lubbock, Texas



Comeback Effort Falls Short at Texas Tech

A valiant fourth quarter comeback effort fell short, as No. 18/19-ranked West Virginia fell, 75-66, to Texas Tech on Wednesday evening at the United Supermarkets Arena.

WVU (14-3, 2-3) trailed by 14 at the end of the third quarter. The Mountaineers utilized a 21-4 run over six minutes in the fourth quarter, eventually tying the game at 3:02 with a Lanay Montgomery jumper. Ivonne CookTaylor hit a two to put TTU up 62-60. WVU responded with two free throws from Teana Muldrow to tie the game once again. However, Recee' Caldwell responded with a three to give the Lady Raiders the go-ahead bucket. TTU (11-5, 3-2) scored eight consecutive points down the stretch to remain undefeated in Lubbock with a 10-0 record.

Montgomery paced WVU with 18 points, while collecting seven rebounds. Tynice Martin finished with 17 points after finishing the first half scoreless and Katrina Pardee added 10 points. Muldrow led the Mountaineers with 10 rebounds and Chania Ray dished out eight assists.

WVU shot 43.5 percent (27-of-62) from the field and gave up 43.8 percent shooting (28-of-64) to Texas Tech. The Lady Raiders won the rebound column, 40-32, and scored 18 points off 11 WVU turnovers.

Pardee and Montgomery combined for WVU's 10-0 run to start the contest. Pardee hit two treys and Montgomery connected on two buckets in the first two and a half minutes. WVU maintained a 19-11 lead at the end of one. Pardee had 10 of WVU's first 19 points.

A poor shooting second quarter hampered the Mountaineers. WVU made just 3-of-17 in the frame for season-low 17.6 shooting percentage in a quarter compared to 7-of-14 for 50 percent from TTU. WVU was scoreless for nearly four minutes, as Texas Tech capitalized with an 8-0 run. Muldrow's layup with 24 seconds left in the half, trimmed the deficit to 29-25.

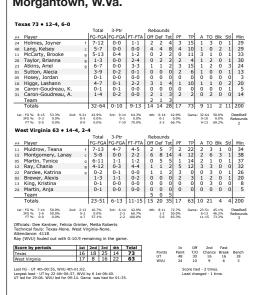
West Virginia again started the third quarter with slow shooting, making just 1-of-8 in the first five minutes. Texas Tech stretched its lead to 14 at the end of the third with a jumper from Zuri Sanders.

Martin's 3-pointer trimmed the TTU lead to 10 points with 6:41 remaining in the fourth. WVU then used a 15-2 run to trim the game to four. Montgomery and Muldrow tied the game on two occasions at 3:41 and 3:01.

However, TTU scored eight points down the stretch to win its 10th game at home this season. Caldwell led the way with 21 points.

Game #18

#16/17 Texas 73, #18/19 West Virginia 63 Jan. 14, 2017 • WVU Coliseum Morgantown, W.Va.



No. 16 WVU Falls to No. 18 Texas

Another fourth quarter comeback attempt fell short, as the No. 18/19-ranked West Virginia University women's basketball team dropped a 73-63 decision to No. 16/17 Texas on Saturday in front of 4,118 fans at the WVU Coliseum.

The Mountaineers (14-4, 2-4) were outscored 43-24 in the second and third quarters, as the Longhorns (12-4, 6-0) built up their lead to 22 points. WVU used a 15-1 run over a four-minute span in the fourth quarter to trim the deficit to eight points, 68-60, with 2:13 remaining. However, Texas scored five points in the final two minutes to secure the victory.

Teana Muldrow led West Virginia with a seasonhigh 22 points, one short of her career-best 23, while grabbing seven rebounds. Senior Lanay Montgomery registered her seventh double-double of the year with 14 points and 12 rebounds. Other double-figure scorers included 14 points from Tynice Martin and 12 from Chania Rav.

Overall, West Virginia shot 45.1 percent (23-of-51) from the field and surrendered 50 percent (32-of-64) shooting from Texas. WVU made 6-of-13 (46.2%) from behind the arc and held UT to no three-point makes. The Mountaineers won the rebound battle, but were outscored, 48-24, in the paint.

Muldrow scored eight of West Virginia's first 10 points in a five-minute span. The Longhorns stormed back on an 8-2 run to tie the game at 10 with 3:08 remaining. The contest went back-and-forth with WVU holding a 17-16 edge at the end of the period.

Texas utilized an 18-1 run at the end of the first quarter and the first in seven minutes of the second quarter. Muldrow's free throw at 3:08 snapped the scoring drought. The Mountaineers closed the half with a 7-2 run to narrow the UT halftime lead to 34-25. WVU shot just 16.7 percent (2-of-12) from the field compared to UT's 42.9 percent (9-of-21). Muldrow led WVU with 16 points.

In the third quarter, the two squads traded the first nine points before Texas went on a 9-0 spurt to extend its lead to 19 points. The Texas advantage stretched to 22 with 6:47 remaining in the contest. WVU used a 15-1 run and trimmed the deficit to eight, but Texas held on for its 10th consecutive win. Joyner Holmes and Ariel Atkins each had 15 points to lead the Longhorns.

H WVU Women's Basketball

¥

Game #19 #24/23 West Virginia 62, Kansas 51 Jan. 18, 2017 • Allen Fieldhouse Lawrence, Kan.

West Virginia 62 • 15-4, 3-4 Rebounds Off Def Tot 6 9 2 11 1 4 0 2 0 0 3 3 5 3 0 2 1 4 TO Blk Stl 4 1 0 5 6 0 2 0 3 7 0 2 3 0 3 2 0 0 1 2 1 0 0 0 FG-FGA Player Muldrow, Tea -G-FGA 5-12 12 15 21 7 0 5 2 0 A 0 0 3 0 1 0 0 34 36 36 34 19 24 13 4 2 4 3 1 3 2 1 Muldrow, Teana Montgomery, Lanay Martin, Tynice Ray, Chania Pardee, Katrina Brewer, Alexis King, Kristina Martin, Anja Team 11 15 05 12 22 02 13 24 0-0 2-4 1-3 0-3 1-2 0-0 0-0 3-4 9-12 6-8 5-20 2-4 0-5 2-5 1-3 0-0 9-12 2-2 0-0 0-0 0-0 0-0 Team Totals 21-57 4-12 16-20 17 35 52 20 62 10 25 9 200 9 1st - FG %: 9-15 60.0% 2nd: 4-14 28.6% 3rd: 3-13 23.1% 3FG %: 2-4 50.0% 1-3 33.3% 1-4 25.0% FT %: 0-0 0.0% 2-2 100.0% 1-2 50.0% 4th: 5-15 33.3% 0-1 0.0% 13-16 81.3% Game: 21-57 36.8% 4-12 33.3% 16-20 80.0% Dea Kansas 51 • 6-12, 0-7 Player Umeri, Sydney Washington, Jessica Christopher, Jayde Cheadle, Chayla Kopatich, Kylee Lott, Chelsea G-FGA 0-3 7-22 0-3 0-7 2-6 0-0 00 03 20 22 19 35 26 23 27 2 22 17 12 17 0-0 2-9 0-0 0-1 1-3 0-0 2-6 0-1 0-1 0-1 0-0 3 5 5 6 1 2 3 4 3 4 0 0 0-0 8-13 0-0 0-0 0-0 4-4 2-2 0-0 0-0 0 24 0 5 0 12 2 2 6 3 3 0 4 2 2 0 1 Lott, Chelsea Calvert, McKenzie Brown, Jada Robertson, Aisia ManningAllen,Cael 3-10 0-1 1-2 3-4 1 3 1 5 02 04 15 25 0 1 Team Totals 1 0 1 16-58 5-21 14-19 10 22 32 20 51 10 16 5 13 200 1st - FG %: 4-15 26.7% 2nd: 5-15 33.3% 3rd: 3-12 25.0% 3FG %: 0-3 0.0% 1-5 20.0% 1-4 25.0% FT %: 2-2 100.0% 3-3 100.0% 6-10 60.0% 4-16 25.0% 3-9 33.3% 3-4 75.0% Game: 16-58 27.6% 5-21 23.8% 14-19 73.7% Deadball Rebounds Officials: Beverly Roberts, Lisa Mattingly, Billy Smith Technical fouls: West Virginia-None. Kansas-None. Attendance: 1833 Score by periods 1st 2nd 3rd 4th Total Off 2nd Fast T/O Chance Break Bench 18 18 0 7 13 6 2 22 In Paint 28 20 Points WVU 20 11 8 23 62 10 14 13 14 51 Last FG - WVU 4th-01:42, KU 4th-00:26. Largest lead - WVU by 12 2nd-09:38, KU by 3 3rd-03:44. WVU led for 34:49. KU led for 03:18. Game was tied for 01:53 Score tied - 1 time. Lead changed - 2 times

No. 24/23 WVU Outlasts Kansas

Lanay Montgomery and Teana Muldrow each recorded a double-double in the No. 24/23-ranked West Virginia University women's basketball team's 62-51 victory over Kansas on Wednesday evening at Allen Fieldhouse. West Virginia (15-4, 3-4) led by 12 points in the second

West Virginia (15-4, 3-4) led by 12 points in the second quarter. However, Kansas (6-12, 0-7) fought back with a 13-3 run to open the third quarter and take a 35-34 lead with 4:06 left in the period. A Tynice Martin trey with 48 seconds remaining in the third, gave WVU the 39-37 go-ahead lead. The Jayhawks trimmed the game to three early in the fourth, but the Mountaineers made 12 free throws in the final 45 seconds to secure the win; giving Kansas its 25th consecutive Big 12 loss.

Montgomery etched her eighth double-double this season with 15 points and 13 rebounds, while blocking six shots. Muldrow inked her fourth double-double this season with 12 points and a career-high 15 rebounds, while dishing out out a team-leading six assists. Martin netted a team-high 21 points, including 9-of-12 from the charity stripe.

West Virginia shot 36.8 percent (21-of-57) from the field and held Kansas to 27.6 percent shooting (16-of-58). The Jayhawks were the 14th WVU opponent to shoot less than 40 percent from the field this season. The Mountaineers won the rebound battle, 52-32, and outscored the Jayhawks, 28-20, inside the paint. WVU outscored KU, 18-6, in secondchance point opportunities. Kansas forced 25 Mountaineer turnovers, but only converted 13 into points.

Montgomery and Martin combined for West Virginia's first 10 points to open the game in the first five minutes. WVU added 10 more points to finish the period and led 20-10 at the end of one.

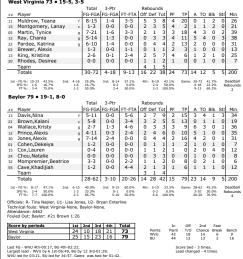
Kansas opened the second quarter on a 7-2 run. KU's Jessica Washington hit a three-pointer and made two free throws to trim the deficit to 28-24. Chania Ray drained a trey as time expired in the half, putting the Mountaineers up 31-24. WVU shot 44.8 percent (13-of-29) from the field and held KU to 30.0 percent shooting (9-of-30).

In the third quarter, the Jayhawks started a 13-3 run and took a 35-34 lead with a McKenzie Calvert 3-pointer with four minutes remaining. However, Martin responded with a trey with 39 seconds left to give WVU a 39-37 edge at the end of three.

Muldrow's back-to-back layups stretched the Mountaineer lead to 47-40 with 6:10 remaining in the contest. The Mountaineers connected on 12 free throws down the stretch to secure their third Big 12 win this season. Washington finished with a game-high 24 points for the Jayhawks.

Game #20 #2/2 Baylor 79, #24/23 West Virginia 73 Jan. 21, 2017 • Ferrell Center Waco, Texas

West Virginia 73 • 15-5, 3-5



No. 24 WVU Battles, Falls at No. 2 Baylor

No. 24/23-ranked West Virginia battled No. 2/2 Baylor, but fell, 79-73, in a hard-fought contest on Saturday afternoon in front of 6,462 fans at the Ferrell Center.

West Virginia (15-5, 3-5) held brief leads in the first and second quarters and for a total of 3:21 in the game. Baylor (19-1, 8-0) held a 40-34 advantage at the half, marking the closest halftime margin for the Lady Bears in Big 12 play.

Katrina Pardee made a layup and hit a three-pointer to trim the game to four, 65-61, with 5:51 left in the game. However, BU made six free throws in the final minute to collect the win.

BU came into Saturday's game with a +35.1 scoring margin in Big 12 games and had its closest game, a 23-point victory over TCU. WVU's 73 points were the most scored against the Lady Bears this season.

Teana Muldrow led WVU with a game-high 20 points and grabbed eight rebounds. Tynice Martin tallied 18 points, while dishing out four assists. Pardee finished with 13 points, followed by 11 points and five assists from Chania Ray.

Baylor finished shooting 45.2 percent (28-of-62) from the field compared to WVU's 41.7 percent (30-of-72). The Lady Bears won the rebound battle, 42-38, and edged WVU, 44-42, inside the paint. Baylor made 20-of-26 from the charity stripe for 76.9 percent compared to West Virginia's 9-of-13 for 69.2 percent.

Pardee, Muldrow and Ray combined for West Virginia's six-point run to take a 12-6 lead with 6:42 left in the first. However, Baylor proceeded on a 13-1 to push its lead to seven. The Mountaineers fought back and Muldrow's trey capped the period, trimming the contest to 25-24.

Martin's layup at the 8:10 mark gave West Virginia its first lead, 28-27. The two teams traded buckets throughout the game, but BU eventually stretched out to a 40-34 lead at halftime after outscoring the Mountaineers, 15-10, in the quarter.

WVU shot 35.9 percent from the field (14-of-39) compared to Baylor's 43.8 percent (14-of-32) at the half.

An Alexis Jones layup pushed Baylor's lead to 11 points at the 5:21 mark in the third. Alexis Brewer followed up with a layup plus connected on the and-one, while Martin added a jumper to trim the contest back to six. BU made six of its next eight to extend its lead to 59-47 with 1:25 left in the third. At the end of three, Baylor maintained a 63-52 advantage.

Pardee's bucket with 6:39 left in the fourth trimmed the game to 65-58. She followed up the next possession with a three to narrow the game to four. However, Baylor responded with back-to-back jumpers to extend the lead to eight.

Muldrow made a bucket and converted the and-one to trim the game to 73-68 with less than two minutes remaining. However, Baylor kept its distance down the stretch to improve to 8-0 in the Big 12.

Game #21 #22 West Virginia 89, Texas Tech 79 Jan. 25, 2017 • WVU Coliseum Morgantown, W.Va.

Te	xas Tech 79 • 11-8,	3-5													
			Total	3-Ptr			ound								
88	Player		FG-FGA	FG-FGA		Off	Def '	Tot		TP	A		Blk	Stl	Mir
20	Brewer, Brittany	f	0-1	0-0	2-2	2	6	8	3	2	1	2	1	1	23
12	Terry, Jada	с	5-9	0-0	1-2	1	8	9	2	11	0	2	1	0	24
02	CookTaylor, Ivonne	9	8-12	3-3	0-0	2	3	5	4	19	1	2	0	3	3
04	Caldwell, Recee	q	6-18	4-10	0-2	0	2	2	3	16	5	3	0	1	36
05	Brooks, Larryn	9	4-12	2-6	3-4	0	1	1	3	13	4	2	0	0	34
00	Blaire, Brielle		1-1	0-0	0-0	0	0	0	1	2	0	1	0	0	4
10	Bright, Grayson		0-0	0-0	0-0	1	0	1	0	0	0	0	0	0	
23	Guirantes, Arella		3-6	2-2	0-0	0	1	1	4	8	2	2	0	2	2
30	Sanders, Zuri		0-0	0-0	0-0	1	1	2	0	0	0	2	0	0	1
32	Olabode, Dayo		3-4	2-3	0-2	0	0	0	1	8	0	0	0	0	15
	Team					0	0	0							
	Totals		30-63	13-24	6-12	7	22	29	21	79	13	16	2	7	200
	-FG %: 3-14 21.4% 2nd: 3FG %: 2-3 66.7% FT %: 0-2 0.0%	6-14 3-8 1-4	42.9% 37.5% 25.0%	3rd: 11-1 5-6 4-4	57.9% 83.3% 100.0%	4th:	10-16 3-7 1-2	- 4	2.5% 2.9% 0.0%	Gam	e: 30 13 6-	24	47.6% 54.2% 50.0%		Deadt lebou 3
we	est virginia 89 • 16-	5, 4-:	5 Total	3-Ptr		Pot	nun	de							
	Plaver			FG-FGA	FT-FTA		Def '		PF	TP	А	то	Blk	Stl	Mi
11	Muldrow, Teana	f	8-16	0-1	6-6	3	6	9	4	22	7	3	2	1	3
15	Montgomery, Lanay	c	9-14	0-0	3-3	2	7	9	1	21	2	5	3	Ô	3
15	Martin, Tynice		4-11	1-4	2-2	1	4	5	0	11	4	Ő	0	3	3
12	Ray, Chania	a	4-6	1-2	3-4	Ô	6	6	4	12	2	2	ő	2	3
22	Pardee, Katrina		3-5	3-5	0-0	ō	1	1	2	9	2	2	ō	0	2
02	Brewer, Alexis	4	2-4	2-2	2-4	ő	2	2	2	8	3	1	ő	1	2
13	King, Kristina		3-6	0-0	0-0	1	2	3	1	6	õ	ź	ő	1	1
	Team					1	1	2	-			-		-	
-	Totals		33-62	7-14	16-19	8		37	14	89	20	15	5	8	200
1st	-FG %: 11-19 57.9% 2nd: 3FG %: 2-7 28.6% FT %: 0-0 0.0%	9-17 1-1 0-0	52.9% 100.0% 0.0%	3rd: 7-17 2-3 3-4	41.2% 66.7% 75.0%	4th:	6-9 2-3 13-19	6	6.7% 6.7% 6.7%	Gam	e: 33 7: 16	14	53.2% 50.0% 84.2%		Deadt lebou 2
Tech Atte	tials: Dee Kantner, Mark Ze inical fouls: Texas Tech-Nor ndance: 2051	ne. We	st Virginia	-None.											
	re by periods	1st 8	2nd 3rd 16 31	4th 24	Total 79		Point	~	In Paint	0		2nd band		ist Nak	Bend
	as Tech						TTU	-	22	1	6	11)	18
Wes	it Virginia	24	19 19	27	89		WVU		38	1	8	11		2	14
Larg	FG - TTU 4th-00:48, WVU 4th- est lead - TTU None, WVU by 2 led for 00:00. WVU led for 39:	3.					ore t ad ch			es. times					

No. 22 West Virginia Downs Texas Tech

Lanay Montgomery and Teana Muldrow combined for 43 points, as the No. 22-ranked West Virginia University women's basketball team collected an 89-79 win over Texas Tech on Wednesday evening at the WVU Coliseum.

The Mountaineers (16-5, 4-5) opened up to a 22-point lead late in the second quarter, before the Lady Raiders (11-8, 3-5) stormed back nailing five three-pointers and outscoring WVU, 31-19, in the third quarter. Texas Tech cut the game to within seven in the final quarter, but West Virginia outscored TTU, 27-24, in the period to collect their 16th victory of the season.

Muldrow matched a season-high with 22 points, grabbed nine rebounds and dished out a career-high seven assists. Montgomery followed with 21 points, nine rebounds and three blocks. Chania Ray reached double-figure scoring with 12 points and six rebounds. Tynice Martin finished with 11 points and five rebounds. Katrina Pardee and Alexis Brewer added nine and eight points, respectively.

Statistically, the Mountaineers shot 53.2 percent from the field (33-of-62) compared to Texas Tech's 47.6 percent (30-of-63). The Lady Raiders made 13 three-pointers for 54.2 percent shooting, while WVU made 7-of-14 for 50 percent from behind the arc. The Mountaineers connected on 16-of-19 free throws for 84.2 percent. WVU dished out 20 assists, collected eight steals and blocked five shots.

West Virginia came out on fire with a 16-2 run to open the game in the first five minutes. Texas Tech made just 3-of-14 in the quarter, as the Mountaineers maintained a 24-8 lead at the end of the period.

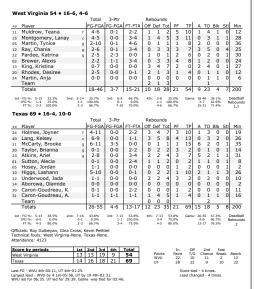
Texas Tech used three-pointers from Larryn Brooks and Recce' Caldwell to trim the deficit to 14 points. WVU stretched its lead to 22 with a Montgomery layup at the 1:45 mark, but WVU held a 43-24 advantage at break.

To open the third quarter, the Lady Raiders opened by making seven three-pointers in the first six minutes to trim the deficit to 50-43. TTU would outscore WVU, 31-19, in the third quarter and trim the deficit to five points after a pair of Brooks free throws at the 1:43 mark.

Montgomery made a layup early in the fourth quarter and converted on the and-one to extend WVU's lead back to 10. TTU would trim the game to within seven on three occasions, but WVU responded each time to collect the victory. Ivonne CookTaylor led TTU with 19 points in the contest.



Game #22 #12 Texas 69, #22 West Virginia 54 Jan. 29, 2017 • Frank Erwin Center Austin, Texas



No. 22 West Virginia Falls at No. 12 Texas

The No. 22-ranked West Virginia University women's basketball team couldn't overcome a 12-point fourth quarter run by No. 12 Texas, as the Mountaineers fell, 69-54, on Sunday afternoon in front of 4,123 fans at the Frank Erwin Center.

There were four lead changes and West Virginia (16-6, 4-6) led by as many as four in the first quarter. WVU had trimmed the deficit to three, 48-45, at the end of the third quarter. However, UT (16-4, 10-0) used a 12-point spurt to push its lead to 15 points. The victory gave Texas its 14th consecutive victory and 10th in Big 12 play.

Lanay Montgomery led the team with 11 points and five rebounds after making 4-of-5 from the field. Teana Muldrow also reached double-figures with 10 points in just 12 minutes because of foul trouble. Kristina King paced the team with seven points.

WVU shot 39.1 percent (18-of-46) from the field compared to Texas' 47.3 percent (26-of-55). The Longhorns won the rebound battle, 35-28, and outscored WVU inside the paint, 28-22. The Mountaineers dished out nine assists and collected seven steals, but UT converted 23 WVU turnovers into 22 points.

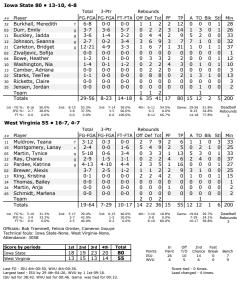
Foul trouble hampered the Mountaineers in the opening half as Chania Ray, Montgomery and Muldrow were all limited most of the half due to two fouls each. Muldrow scored six of West Virginia's first eight points, as the Mountaineers opened the first five minutes with an 8-4 advantage. Texas used its size inside to utilize a 10-2 run and took a 14-10 lead. Alexis Brewer's trey as time expired at the end of the quarter snapped a three-minute drought and made it at the 14-13 contest.

WVU used a Brewer layup and a Pardee trey to take an 18-14 lead at the 8:23 mark. UT's Kelsey Lang scored a layup and made the and-one to push the Longhorn lead to six with two minutes left in the opening half. Desiree Rhodes' layup trimmed the West Virginia deficit to 30-26 at the break.

Muldrow's basket early in the third cut the contest to within two. However a 6-0 Longhorn run pushed UT to a nine-point lead. The Mountaineers fought back with a 6-0 run and eventually closed the gap to 48-45 at the end of three.

Brooke McCarty's back-to-back three-pointers and two buckets from Joyner Holmes sparked a 12-0 fourth quarter run to give Texas a comfortable 15-point lead. McCarty finished with a team-leading 15 points for the Longhorns.

Game #23 Iowa State 80, #22/23 West Virginia 55 Feb. 4, 2017 • WVU Coliseum Morgantown, W.Va.



No. 22/23 West Virginia Falls to Iowa State

The No. 22/23 West Virginia University women's basketball team suffered an 80-55 loss to lowa State on Saturday afternoon at the WVU Coliseum.

The Mountaineers (16-7, 4-7 Big 12 Conference) suffered their first loss to the Cyclones (13-10, 4-8) in the last four games and fell to 7-3 all-time in the series. After the two teams traded the lead four times in the opening two minutes, ISU took a 7-5 lead and never looked back.

Sophomore guard Katrina Pardee led the Mountaineers with 16 points, including a career-high-tying 12 from threepoint range, and added five rebounds. Sophomore guard Tynice Martin also reached double figures, with 13 points, all in the second half, and a team-high five assists. On the glass, senior center Lanay Montgomery and junior forward Teana Muldrow each had nine rebounds.

The Mountaineers shot 29.7 percent (19-64) and 24.1 percent from three-point range (7-29). WVU's bench outscored lowa State's, 9-7.

outscored lowa State's, 9-7. The Mountaineers trailed early, as the Cyclones opened the game shooting 6-8 from the field to take a 14-8 lead. After a timeout on the floor, ISU extended the advantage to 16-8 before West Virginia chipped away at the deficit. A Muldrow jumper and a Brewer three made it a 16-13 game before lowa State scored the final points of the quarter to take an 18-13 lead after 10 minutes of play. The WVU defense held lowa State to 2-8 from the field and

The WVU defense held lowa State to 2-8 from the field an. 0-3 from beyond the arc in the final 4:22 of the first quarter. Pardee opened the second guarter with a three, her

Paradee opened the second quarter with a three, her third of the game, to cut the lowa State lead to just two at 18-16. The Cyclones responded with a 12-3 run, holding the Mountaineers scoreless for nearly three minutes. A jumper by junior guard Chania Ray halted the scoring drought, and Brewer followed with a three to make it 32-24. Ray then converted on a four-point play, where she was fouled while making a three and made the ensuing free throw.

With 1:27 left, the Cyclone lead had been cut to 32-28. The visitors responded with a 5-0 run to end the half, taking a 37-28 lead into the locker room.

West Virginia was 10-33 from the field and 6-16 from 3-point range in the first half, while Iowa State was 16-31 and 5-15 from beyond the arc. ISU held a 14-6 advantage in points in the paint and a 9-2 edge in second-chance points. The Cyclones had 23 rebounds to the Mountaineers' 16.

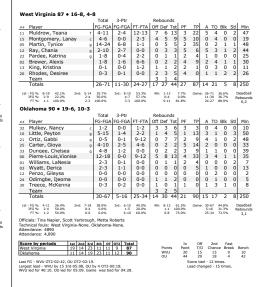
Múldrow opened the scoring in the third quarter with a jumper, but the Cyclones answered with a three to make it a 10-point game, 40-30. Iowa State extended its advantage to 13, its largest of the game, at 46-33. Out of a WVU timeout, Martin hit a jumper, but ISU

Out of a WVU timeout, Martin hit a jumper, but ISU answered right back with a three. The lowa State lead reached 17 at 54-37, the largest lead of the game, before a Martin jumper made it 54-39. Jowa State closed the quarter on a 6-2 run to take a 60-41 lead into the fourth quarter.

A pair of free throws in the opening minute of the final quarter extended lowa State's lead to 21, at 62-41. Martin quickly answered with a jumper to cut the deficit to 19 points, but that was as close as the Mountaineers could get. Iowa State outscored West Virginia 20-14 in the final 10 minutes to seal the victory.

Game #24

#19/20 Oklahoma 90, West Virginia 87 (20T) Feb. 7, 2017 • Lloyd Noble Center Norman, Okla.



Mountaineers Fall to No. 19 Sooners in Double OT The West Virginia University women's basketball team was unable to hold a 15-point lead and eventually fell, 90-87, in a double overtime loss to No. 19 Oklahoma on Tuesday, at the Lloyd Noble Center.

The Mountaineers (16-8, 4-8) opened the game with a 9-0 run and held a 15-point lead midway through the third quarter. However, Oklahoma (19-6, 10-3) used a 23-11 fourth quarter period to take force of the game to overtime. Both teams traded 11 points in the first overtime, but eventually OU scored four consecutive points late in the second OT to take the victory. Overall, there were 11 ties and 15 lead changes in the contest.

Sophomore Tynice Martin led the Mountaineers with a career-high 35 points, just one shy of tying the sophomore program record of 36 scored by Meg Bulger. Teana Muldrow contributed with her fifth double-double of the season with 22 points and 13 rebounds. Lanay Montgomery finished with 10 points and nine rebounds. Chania Ray and Muldrow each dished out five assists in the setback.

Offensively, WVU shot just 36.6 percent (26-of-71) from the field compared to Oklahoma's 44.8 percent (30-of-67). Both teams corralled 44 rebounds each. WVU's 21 turnovers resulted in 29 Oklahoma points, while 17 OU miscues resulted in 17 points for the Mountaineers. West Virginia knocked down 11 three-pointers in the loss.

West Virginia sprinted out to a nine-point lead in the first three and a half minutes, which included six points from Martin and buckets from Katrina Pardee and Montgomery. The Sooners were held scoreless for the first six minutes, but fought back to trim the game to 11-8. However, WVU used an 8-3 run to close the period and take a 19-11 advantage at the end of the period.

Montgomery's putback and Pardee's two free throws stretched the Mountaineer lead to 12, 25-13, with 5:25 remaining. The Sooners cut the game to eight on a couple of occasions and trimmed the contest to 33-25 at halftime after a Gioya Carter jumper.

Martin opened the third quarter with back-to-back three-pointers to push the WVU advantage to 39-25. Vionise Pierre-Louis' two consecutive layups sparked a 6-2 Sooner run to trim the game to 10. WVU responded with a Ray three-pointer, while Martin made a jumper and converted the and-one to push the Mountaineer lead to 15 points. West Virginia held a 12-point lead, 56-44, at the end of three.

Oklahoma used a 14-2 run in the fourth quarter and trim the West Virginia lead to 60-53 with 6:39 remaining. The Mountaineers made only one field goal in the fourth quarter and were outscored 23-11 as the game was tied 67-67 at the end of regulation.

Both teams swapped buckets in the overtime period as the Mountaineers and Sooners swapped leads and finished tied at 78-78 at the end of the first OT.

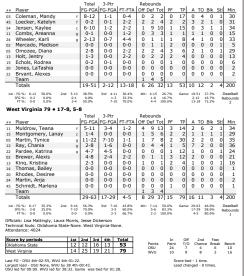
A Wyatt three-pointer and five Sooner free throw makes in the last minute sealed the Oklahoma win. Pierre-Louis led Oklahoma with 33 points and 13 rebounds.

🕐 @WVUWBB #HailWV 🔞 @WVUWBB

V

Game #25 West Virginia 79, Oklahoma State 53 Feb. 11, 2017 • WVU Coliseum Morgantown, W.Va.





WVU Nails Record 17 Treys in Rout of Cowgirls The West Virginia University women's basketball team knocked down a school-record 17 three-pointers in a 79-53 win over Oklahoma State on Saturday evening in front of

4,024 fans at the WVU Coliseum for the Play4Kay pink game. After one period of play, it remained a two-point margin as WVU held a 14-12 advantage. However, WVU responded with seven three-pointers in the second quarter and held a 39-24 halftime edge. The three-point hot streak continued in the second half, as WVU responded with eight more makes from behind the arc. The Mountaineers (17-8, 5-8) maintained a comfortable lead in the second half and never trailed the Cowgirls (13-11, 3-10).

Coming off a 35-point performance at Oklahoma, sophomore Tynice Martin once again had a stellar game by scoring a game-high 30 points and grabbing eight rebounds in 35 minutes. The sophomore became the first Mountaineer since Meg Bulger in 2005 to score 30 or more points in back-to-back games. The Atlanta native knocked down a career-best 7-of-10 from three-point range, tying for the second-most three-pointers made by a West Virginia sophomore in a game.

Teana Muldrow registered her sixth double-double of the season and second consecutive with 14 points and 13 rebounds. She also blocked two shots in 34 minutes. Katrina Pardee made 4-of-5 from three-point range and finished with 12 points.

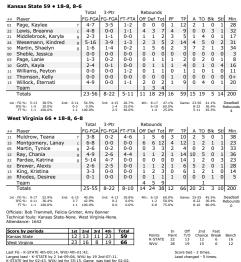
Offensively, WVU shot 46.0 percent (29-of-63) from the field and 58.6 percent (17-of-29) from behind the arc. Oklahoma State was limited to 37.3 percent shooting (19-of-51) and 16.7 percent (2-of-12) from3-point range. WVU won the rebound battle, 37-32.

A pair of Martin jumpers and a Muldrow three-pointer put the Mountaineers up 7-2 in the first three and a half minutes of Saturday's contest. However, Oklahoma State fought back to trim the game to one, 7-6. The game remained close for the rest of the period, but a Brewer driving layup gave WVU a 14-12 edge at the end of the guarter.

Strong perimeter play in the second quarter propelled the Mountaineers to a 39-24 halftime advantage. Seven of West Virginia's nine field goals were from behind the arc, setting a new school quarter record. Pardee banked three treys, while Muldrow followed with two. Martin and Brewer also knocked down triples. WVU outscore OSU, 25-12, in the period.

In the third quarter, WVU added three more treys in contest and Martin led WVU with nine points in the period. A Martin jumper and the connection on the and-one stretched WVU's lead to 23. The Mountaineers added 21 points in the fourth quarter. Martin's three-point make at the 3:08 mark tied the previous school record of 16 treys against Providence in 1998. Less than a minute later, Brewer broke the school record with her second three-pointer of the game.

Game #26 West Virginia 66, #24 K-State 59 Feb. 15, 2017 • WVU Coliseum Morgantown, W.Va.



West Virginia Knocks Off No. 24 K-State

The West Virginia University women's basketball team staved off a Kansas State fourth quarter rally to knock off the 24th-ranked Wildcats, 66-59, on Wednesday evening at the WVU Coliseum.

The Mountaineers (18-8, 6-8) had built up a 19-point lead in the first half, but K-State (18-8, 8-6) slowly chipped away in the second half. The Wildcats trimmed the game to two points on two occasions in the fourth quarter, which included a Kaylee Page triple at the 4:34 mark to make it a 52-50 contest. Teana Muldrow's layup followed by a bucket from Kristina King sparked a nine-point Mountaineer run over the next two minutes to push the West Virginia lead back to 11.

KSU could only trim the game to seven in the final 2:22, giving West Virginia its second top 25 win of the season. Earlier on Jan. 8, WVU picked up an 83-73 victory over No. 20/24 Oklahoma. The Mountaineers have won at least two games over ranked opponents in the last eight years and in 11 of the last 12 seasons.

Junior guard Chania Ray registered her first career doubledouble with 14 points and dishing out a game-high 10 assists. Katrina Pardee again had a strong performance from the perimeter, banking four three-pointers and finishing with 14 points. Despite being limited due to foul trouble, Lanay Montgomery etched her ninth double-double of the season and 18th of her career with 12 points and 12 rebounds. The Pittsburgh native made 6-of-8 from the field for a 75 shooting percentage.

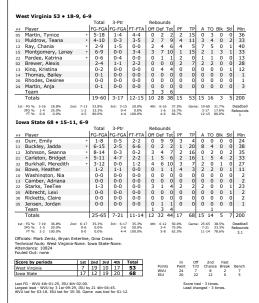
Muldrow also eclipsed double-figures with 10 points, while grabbing six rebounds. The junior is just 16 points away from becoming the 33rd Mountaineer to reach the 1,000-point plateau.

Offensively, West Virginia shot 45.5 percent (25-of-55) from the field and made 36.4 percent (8-of-22) from behind the arc. Kansas State was limited to 41.1 percent (23-of-56) from the field, but shot 36.4 percent (8-of-22) from three-point range. WVU won the rebound battle, 38-29, and outscored the Wildcats, 28-22, in the paint. The Mountaineers dished out 20 assists, collected 10 steals and blocked three shots.

It remained a near-even game in the first five minutes of Wednesday's contest. A Breanna Lewis layup, along with the and-one, put the Wildcats up 10-8 with 5:31 remaining. The Mountaineers fought back with a 15-2 run which started with a Muldrow layup, a Ray three-pointer and a Montgomery bucket to give WVU a 15-10 edge. The Mountaineers led 23-12 at the end on of the opening period.

The Mountaineers added seven more points for a 22-2 run and pushed their lead to 19 after Pardee made a layup at the 5:20 mark. KSU used a 9-3 spurt of its own to close the half and trim West Virginia's advantage to 39-25. Pardee led all scorers with 14 points, while Montgomery had 10 rebounds in the first half.

Game #27 Iowa State 68, West Virginia 53 Feb. 18, 2017 • Hilton Coliseum Ames, Iowa



West Virginia Drops Contest at Iowa State

A 13-point lowa State run in the third quarter hampered the West Virginia University women's basketball team in a 68-53 loss to the Cyclones at the Hilton Coliseum on Saturday afternoon.

lowa State (15-11, 6-9) closed out the first quarter with a 17-7 lead. However, West Virginia (18-9, 6-9) fought back and took a brief 26-25 lead with two minutes remaining in the first half. ISU used a four-point spurt to lead, 29-26, at the break. In the third quarter, the Mountaineers trimmed the game to 29-28, but lowa State used a 13-point run to stretch its lead to double-figures. In the fourth quarter, WVU trimmed the game to 10, but a 9-3 run to open the period pushed the Cyclone lead to 18 points.

Lanay Montgomery paced West Virginia with 15 points and 10 rebounds, while blocking three shots. The doubledouble was Montgomery's 10th of the season. The senior center became the first Mountaineer since Maria Tchobanova in 1999 to record 19 or more double-doubles in her career. Teana Muldrow tallied 11 points, just five shy of 1,000

Teana Muldrow tallied 11 points, just five shy of 1,000 career points, and grabbed nine rebounds in 33 minutes. Tynice Martin scored 15 points followed by seven from Alexis Brewer. Chania Ray led the way with a team-leading seven assists and grabbed six rebounds.

Offensively, WVU was limited to 31.7 percent shooting (19-of-60) from the field compared to lowa State's 38.5 percent (25-of-65). The Mountaineers made just 3-of-17 (17.6 percent) from behind the arc, while lowa State connected on 7-of-21 (33.3%). ISU scored 22 points off 16 WVU turnovers and won the rebound battle, 44-38.

Ray opened the contest with a three-pointer, but Iowa State responded with six consecutive points to take a 6-3 edge in the first five minutes. The Cyclones closed the final period on an 11-4 run to take a 17-7 lead at the end of one.

West Virginia used a five-point turnaround thanks to a Muldrow bucket plus and-one and a Martin fast break score trim the game to 21-17 with 5:13 left in the half. WVU capped a 9-2 run and tied the game, 21-21, with 3:14 left. WVU took a brief 26-25 lead after a Brewer three. However, the Cyclones closed the half on a four-point run to hold a 29-26 advantage. The Mountaineers shot 34.5 percent (10-of-29) from the filed compared to ISU's 36.1 percent (13-of-36).

A Muldrow layup trimmed the contest to one, 29-28. However, Iowa State responded with Bridget Carleton and Jadda Buckley three-pointers coupled with a Seanna Johnson layup that began the front-end of a 13-0 Cyclone run. WVU trimmed the ISU 14-point lead to 10, but the Cyclones maintained a 48-36 edge at the end of three.

The fourth quarter started off slowly for West Virginia, as the Mountaineers started 0-of-8 from the field and ISU used a 9-3 run to push its lead to 57-39 with 5:42 remaining. Iowa State held on to pick up the regular-season series sweep over WVU. Buckley led the Cyclones with 20 points in the win.



Game #28 West Virginia 77, TCU 73 Feb. 22, 2017 • WVU Coliseum Morgantown, W.Va.

TCU 73 • 12-15, 4-12

		Total	3-Ptr			bound	İs							
==	Player	FG-FGA	FG-FGA	FT-FTA	Off	Def 1	Гot	PF	TP	Α	то	Blk	Stl	Min
22	Moore, Jordan c	2-3	0-0	0-2	1	1	2	2	4	0	1	1	0	14
01	Thompson, Toree g	2-7	1-3	2-2	1	4	5	2	7	1	0	0	3	28
15	Butts, Jada g	5-12	1-3	7-7	0	0	0	1	18	1	1	1	2	30
23	Alix, AJ g	9-15	3-6	0-0	0	1	1	3	21	5	4	0	4	37
25	Ray, Kianna g	0-5	0-3	1-4	1	4	5	2	1	0	1	1	3	29
00	Okonkwo, Amy	4-8	0-1	3-4	1	8	9	1	11	0	3	0	0	18
04	Ramirez, Amber	4-11	0-6	1-1	0	1	1	2	9	1	2	0	0	20
10	Rainey, Danielle	0-1	0-1	0-0	0	0	0	0	0	0	0	0	0	1
21	Coleman, Sydney	0-0	0-0	0-0	0	0	0	0	0	0	0	0	0	2
31	Hellessey, Ella	0-0	0-0	0-0	0	0	0	0	0	0	0	0	0	1
33	Akomolafe, Adeola	1-1	0-0	0-0	1	1	2	4	2	0	1	2		14
55	Willie, Carol	0-0	0-0	0-0	0	0	0	2	0	0	0	0	0	6
	Team				1	0	1			-		-		
	Totals	27-63	5-23	14-20	6	20	26	19	73	8	13	5	14	200
1st	- FG %: 4-12 33.3% 2nd: 8-17	47.1%	3rd: 5-17	29.4%	4th	10-17		3.8%	Game	: 27		2.9%		Deadball
	3FG %: 1+6 16.7% 0-2 FT %: 7-8 87.5% 3-3	0.0%	2-6	33.3%		2-9		1.2%		5-3 14-	23 2	1.7%	R	ebounds 4
			0.0	0.0 %		4.9				14		0.0 %		4
We	est Virginia 77 • 19-9, 7-													
		Total	3-Ptr			bound								
22	Player	FG-FGA	FG-FGA	FT-FTA	Off	Def 1	Γot	PF	TP	Α	TO	Blk	Stl	Min
11	Muldrow, Teana f	7-11	2-2	9-10	3	11	14	2	25	2	7	1	1	35
15	Montgomery, Lanay c	2-2	0-0	1-2	1	2	3	3	5	1	1	0	0	17
05	Martin, Tynice g	10-21	2-6	3-4	0	8	8	3	25	1	4	0	1	36
12	Ray, Chania g	1-10	1-6	2-2	2	5	7	2	5	8	4	0	3	39
22	Pardee, Katrina g	1-6	0-3	4-4	2	1	3	3	6	4	3	1	3	25
02	Brewer, Alexis	1-4	1-2	0-0	1	0	1	2	3	3	2	0	0	19
13	King, Kristina	2-5	0-0	0-0	3	0	3	3	4	1	1	2	0	16
20	Rhodes, Desiree	0-0	0-0	0-0	0	2	2	0	0	0	0	0	0	6
24	Martin, Anja	2-3	0-0	0-0	1	1	2	0	4	1	0	0	0	7
	Team				4	2	6		_			4		
	Totals	26-62	6-19	19-22	17	32 ·	49	18	77	21	22	4	8	200
1st	- FG %: 5-16 31.3% 2nd: 10-14	71.4%	3rd: 8-22	36.4%	4th	3-10	30	0.0%	Game	: 26		1.9%		Deadball
	3FG %: 2-6 33.3% 2-5 FT %: 2-2 100.0% 7-8	40.0% 87.5%	0-4	0.0%		2-4		0.0%		6-		1.6% 6.4%	R	ebounds
				0.0 %		10-11								2
	ials: Lisa Mattingly, Cameron Inc inical fouls: TCU-Alix, AJ, West V													
	ndance: 2147	rynna-Nol	ie.											
	re by periods 1st	2nd 3rd		Total		Delete		In	0		2nd	Fa		Beech
TCU		19 12		73		Points	5	Paint 34	T/ 2		hance 7	Bre		Bench 22
Wes	it Virginia 14	29 16	18	77		WVU		32	1		13			11
	FG - TCU 4th-00:02. WVU 4th-02:12							c .	core ti					
	rst lead - TCU by 4 1st-01:51. WVU t	v 14 3rd-0	1:39.						core ti zad ch					
	led for 03:36. WVU led for 32:50. Ga			L.										

Muldrow and Martin Power WVU Past TCU

Teana Muldrow and Tynice Martin combined for 50 points, as West Virginia held on for a 77-73 win over TCU on Wednesday evening at the WVU Coliseum. West Virginia (19-9, 7-9) led by 14 points at the end of

West Virginia (19-9, 7-9) led by 14 points at the end of three quarters, but TCU (12-15, 4-12) opened the fourth quarter on an 11-1 run to trim the game to two points. Martin banked a trey on the next possession, followed by free throw makes from Muldrow and Katrina Pardee to push the Mountaineer lead back to nine. The relentless Horned Frogs fought back and trimmed the game to three, 76-73, with 26 seconds remaining after an AJ Alix three-point make. Again, Muldrow and Martin answered with three combined free throws to seal West Virginia's 14th home victory, tying for the third-most home wins in program history.

Muldrow had a banner evening, scoring a career-high 25 points and corralling 14 rebounds for her seventh doubledouble of the season. She connected on 9-of-10 from the charity stripe, while making 7-of-11 from the field. With a free throw make at the 5:10 mark in the second quarter, the junior from East Orange, New Jersey, became the 33rd Mountaineer to reach the 1,000-point milestone.

Martin netted her ninth 20-point performance of the year, scoring 25 points and grabbing eight rebounds. The Atlanta sophomore made 10 field goals and two triples. The Mountaineers shot 41.9 percent (26-0f-62) from the

The Mountaineers shot 41.9 percent (26-of-62) from the field, while the Horned Frogs connected on 42.9 percent (27-of-63). WVU made 19-of-22 for an 86.4 free throw percentage. The rebound battle was handily won by the Mountaineers, as WVU edged TCU, 49-36. West Virginia dished out 21 assists, but committed 22 turnovers in the contest.

West Virginia opened up to a 10-5 lead in the first five minutes of Wednesday's contest. However, Lanay Montgomery exited early due to foul trouble. TCU used a nine-point run to take a 16-14 lead at the end of one.

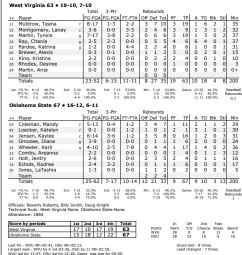
The Mountaineers came out firing in the second quarter, knocking down 10-of-14 from the field for a 71.4 shooting percentage. Muldrow and Martin combined for 18 of WVU's 29 points in the period. A Martin layup extended WVU's lead to 43-33 with 21 seconds remaining. TCU's Jada Butts made two free throws to end the half and trim the lead to 43-35. Martin led all scorers with 14 points and Muldrow added 13 in the opening two quarters.

Martin, Montgomery and Muldrow combined for all eight of West Virginia's field goals in the third quarter.

TCU opened the fourth quarter on an 11-1 spurt, which included back-to-back layups from Amy Okonkwo to trim the Mountaineer lead to 60-56 with 7:36 remaining. Moore made a jumper to cut the game to 60-58. However, on the next possession Martin answered with a three to push the lead back to 63-58. Four consecutive free throws from Teana Muldrow and Katrina Pardee pushed the lead back to nine. TCU cut the game to three with six seconds remaining. West Virginia executed the free throw attempts down the stretch to collect the team's 19th win of the season.

Game #29

Oklahoma State 67, West Virginia 63 Feb. 25, 2017 • Gallagher-Iba Arena Stillwater, Okla.



WVU Fights Back, Falls at Oklahoma State

The West Virginia Úniversity women's basketball team fought back from an 11-point fourth quarter deficit, but fell short in a 67-63 loss at Oklahoma State on Saturday evening at the Gallagher-Iba Arena.

The Mountaineers (19-10, 7-10) held a six-point lead in the first quarter, but Oklahoma State (16-12, 6-11) used an 8-0 run to open the second quarter and held a 33-27 halftime lead. WVU fought back to take a 44-42 lead with 1:19 left in the third, but OSU would answer with a three to regain the advantage and extended its advantage to seven after opening the fourth quarter on an 11-5 run.

The Cowgirls would push their lead to 11, but the Mountaineers fought back to cut the game to six, 60-54, with 2:23 left. Tynice Martin banked a three-pointer with a minuteplus left to trim the game to two. However, the Cowgirls responded with a jumper and two free throws in the final 40 seconds to secure the victory.

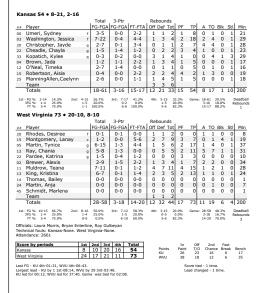
Teana Muldrow recorded her eighth double-double of the season with 19 points and 10 rebounds. Martin followed with 19 points and made a team-leading three treys. Lanay Montgomery scored nine points and grabbed six rebounds in 32 minutes. Chania Ray led the team with six assists.

West Virginia shot 44.2 percent from the field (23-of-52) and 40.0 percent (6-of-15) from three-point range. The Mountaineers converted 11-of-11 from the free throw line. Oklahoma State shot 40.3 percent (25-of-62) and banked 41.2 percent (7-of-17) from three.

West Virginia made six of its first 10 shots in the contest, including three from beyond the arc. A Martin three extended the WVU edge to 15-9 with 3:36 left in the first quarter. Field goals from OSU's Diana Omozee and LaTashia Jones trimmed the WVU lead to 17-15 at the end of one. The Cowgirls opened the second quarter on an 8-0 run in the first three minutes and took a 23-19 lead. Oklahoma State used a 14-4 run to take a 33-27 halftime lead, including an eight-point spurt to end the half. WU's 15 turnovers in the first thalf resulted in 17 OSU points. Muldrow led the Mountaineers with 11 points.

Martin, Montgomery and Muldrow combined for West Virginia's first 10 points in the third quarter, as a 10-4 Mountaineer run tied the game at 37-37 at the 6:08 mark. The game was tied three times and the lead changed twice. Kristina King's layup gave WVU a 44-42 lead at the 1:19 mark, but Oklahoma State answered with a quarter-ending threepointer from Rodrea Echols to hold a 45-44 lead.

In the fourth quarter, Oklahoma State opened on an 11-5 run and extended its lead to 11. However, WVU answered with a quick five-point run to trail by five with 2-plus minutes remaining. Montgomery's offensive rebound and score cut the game to 61-56 with 2:02 left. Martin followed with a trey 40 seconds later to trim the game to two. OSU knocked down a jumper from Omozee and made two free throws to seal the win. Kaylee Jensen led the Cowgirls with 16 points and eight rebounds in the victory.



WVU Rolls Past Kansas on Senior Night

Four Mountaineers reached double-figure scoring, as the West Virginia University women's basketball team closed out the regular season with a 73-54 win over Kansas on Senior Night at the WVU Coliseum.

A free throw early in the first quarter gave Kansas (8-21, 2-16) a lead for 12 seconds, but the Mountaineers would use a 15-3 run from there to take a double-figure lead for the remainder of the contest. WVU extended its lead to 29 in the third quarter, but KU outscored the Mountaineers, 16-11, in the final period.

Tynice Martin finished with a team-high 17 points, while grabbing six rebounds. Teana Muldrow became the first Mountaineer since Korinne Campbell in 2010 to record a double-double in three consecutive games after scoring 15 points and grabbing a game-high 11 rebounds. Junior Kristina King knocked down 6-of-7 from the field and finished with 13 points and five rebounds. Chania Ray eclipsed double-figures with 11 points, while grabbing five boards and distributing a game-best five assists.

Prior to Monday evening's game, the Mountaineers honored seniors Lanay Montgomery and Desiree Rhodes. Montgomery, a Pittsburgh native, finished with nine rebounds and seven points. Her nine rebounds moved her fourth all-time with 898 career rebounds. Rhodes, a native of Aurora, Illinois, made her first career start at WVU and completed the night with two rebounds and an assist.

Offensively, West Virginia shot 48.3 percent from the field (28-of-58) and made 70.0 percent (14-of-20) from the free throw line. WVU won the rebound battle, 44-33, and dished out 11 assists and blocked six shots. KU was limited to 29.5 percent (18-of-61) from the field and 18.8 percent (3-of-16) from three-point range. The Mountaineers opened up the contest with a 15-4

The Mountaineers opened up the contest with a 15-4 lead, which included an 11-point run over a stretch of three minutes. King added five consecutive points in a minute to push the West Virginia edge to 20-6 at the 1:37 mark. Muldrow's two layups to end the quarter gave WVU a 24-10 lead.

King added two more buckets to open the second quarter and West Virginia used an 11-2 run to take a 26 point lead. The Mountaineers held a 41-18 lead at the half, their largest in Big 12 play this season. Muldrow paced the team with 17 points and seven rebounds.

After remaining scoreless in the first half due to foul trouble, Montgomery responded with five of WVU's first 12 points. A six-point run stretched the Mountaineer lead to 27 after a three-pointer from Martin at the 5:55 mark. Kansas closed the half with 12 points in the final four minutes of the third quarter to trim the deficit to 24. In the fourth quarter, six points from KU's Jayde

In the fourth quarter, six points from KU's Jayde Christopher and Chayla Cheadle trimmed the Mountaineer lead to 22. KU would outscored WVU by five in the stanza. The Jayhawks' Jessica Washington led all scorers with 18 points.



Game #31 - Big 12 Quarterfinal West Virginia 82, #19 Oklahoma 58 March 4, 2017 • Chesapeake Energy Arena Oklahoma City, Okla.

West Virginia	82 •	21-10.8-10
west virginia	02.0	21-10, 0-10

			Total	3-Ptr		0-1	ound								
	Plaver			FG-FGA	-		Def '		PF	TP	А	то	Blk	CH	Min
<i>a a</i>															
05	Martin, Tynice		7-20	4-11	3-4	0	2	2	2	21	1	0	0	1	35
11	Muldrow, Teana	*	8-11	1-1	2-2	5	3	8	2	19	3	1	3	2	26
12	Ray, Chania		2-6	1-2	1-1	0	3	3	3	6	10	2	0	1	37
15	Montgomery, Lanay	*	6-8	0-0	0-0	2	5	7	4	12	0	3	3	1	18
22	Pardee, Katrina	*	5-8	2-4	1-1	0	4	4	3	13	2	1	0	3	30
02	Brewer, Alexis		3-4	1-2	0-1	0	0	0	4	7	0	3	0	1	17
13	King, Kristina		1-1	0-0	0-0	1	2	3	3	2	2	1	0	0	13
14	Thomas, Bailey		0-0	0-0	0-0	0	0	0	0	0	0	0	0	0	1
20	Rhodes, Desiree		1-1	0-0	0-0	1	1	2	3	2	2	2	2	2	19
24	Martin, Anja		0-0	0-0	0-0	0	0	0	0	0	0	1	0	0	4
	Team					0	2	2							
	Totals		33-59	9-20	7-9	9	22	31	24	82	20	14	8	11	200
147	- FG %: 11-18 61.1% 2nd:	8-15	53.3%	3rd: 9-16	56.3%	4th-	5-10	50	0.0%	Game	× 33-	50	55.9%		Deadbal
	3FG %: 2-5 40.0%	4+6	66.7%	1-3	33.3%		2.6	33	3.3%		9-3	20 -	45.0%		ebound
	FT %: 2-4 50.0%	2-2	100.0%	3-3	100.0%		0-0	-	0.0%		7	9	77.8%		1
Ok	lahoma 58 • 22-9, 1	3-5													
			Total	3-Ptr		Ret	noune	1s							
	Plaver		EG-EGA	FG-FGA	FT-FTA	Off	Def '	Totl	PF	TP	А	то	Blk	Stl	Min
10	Little, Pevton		2-7	1-1	0-0	0	1	1	3	5	1	0	0	0	21
21	Ortiz, Gabbi		1-5	0-3	2-2	0	1	1	1	4	2	3	0	0	26
23	Manning, Maddie		4-8	1-2	5-5	2	3	5	1	14	2	4	1	0	30
23	Carter, Gioya		1-6	0-2	2-2	1	1	2	2	4	1	0	0	1	18
	Mulkey, Nancy		0-0	0-2	1-2	1	3	4	1	1	0	1	0	1	10
32	Pierre-Louis, Vionise		5-10	0-0	0-2	3	5	8	1	10	1	0	0	1	22
00			0-4	0-0	3-4	0	0		2		0			1	17
01	Williams, LaNesia			0-1	1-2	1	1	0	0	3	2	2	0	1	14
02	Edwards, T'ona		0-1		0-0	0	0	6	2	1	0			0	
03	Wyatt, Derica		2-6	2-6								1	0		13
22	Kellogg, Shaya		0-0	0-0	0-0	0	0	0	0	0	0	0	0	0	2
24	Odimgbe, Ijeoma		2-3	0-0	2-2	1	1	2	2	6	0	1	0	0	10
33	Dungee, Chelsea		1-4	0-1	2-2	2	0	2	4	4	0	3	0	2	18
	Team					5	2	7			_			-	
	Totals		18-54	4-16	18-23	16	18	34	19	58	9	19	1	5	200
1st	- FG %: 3-13 23.1% 2nd:	4-15	26.7%	3rd: 1-10	10.0%	4th:	10-16	5 63	2.5%	Game	c 18-	54	33.3%		Deadbal
	3FG %: 0-1 0.0% FT %: 4-4 100.0%	1-7 5-6	14.3% 83.3%	1-5	20.0%		2-3		5.7%		4-		25.0%	R	ebound
					/5.0%		2.2	04	2.0%		10	25	/0.379		3
	ials: Laura Morris, Scott Ya														
	nical fouls: West Virginia-N ndance: 3852	one. (Oklahoma	-None.											
	7 Phillips 66 Big 12 Women	's Cha	mnionshin	- Quarter	rfinal #4										
	ed Out:														
			2nd 3rd	1 4th	Total				In	0		2nd	Fa		
Sco	re by periods	1st													
Sco Wes	t Virginia	26	22 22		82		Point	s	Paint 34	T/		hanc 13			Bench 11
Sco Wes				12 25	82 58			s			5			2	
Sco Wes Okla	t Virginia ahoma	26 10	22 22				WVU	s	34 26	20	5	13 19		2	11
Sco Wes Okla	t Virginia	26 10	22 22 14 9				WVU	s	34 26 Si	21	5 5 ed - (13 19) time	s.	2	11

Explosive Mountaineers Advance to Big 12 Semis The West Virginia University women's basketball used an explosive 48-point first half en route to an 82-58 win over No. 19-ranked Oklahoma on Saturday evening in the quarterfinal round of the Phillips 66 Big 12 Championships held at the Chesapeake Energy Arena.

The sixth-seeded Mountaineers (21-10) sprinted out to a 12-point lead in the first four minutes. No. 3-seed Oklahoma (22-9) trimmed the lead to eight twice in the first quarter, but WVU responded each time with jumpers from Teana Muldrow and Tynice Martin. WVU would go on to score 48 points in the opening half, the most in a Big 12 Tournament game since Texas tallied 52 in 2008. West Virginia held as much as a 37-point lead late in the third quarter. OU outscored WVU, 25-12, in the final quarter, as the Mountaineers picked up their third win this season over an Associated Press Top 25 team.

Martin poured in a game-high 21 points, connecting on seven field goals which included four triples. Muldrow followed with 19 points and grabbed eight rebounds, dished out three assists, blocked three shots and collected two steals. The East Orange, New Jersey, native made 8-of-11 from the field for 72.3 percent shooting.

Katrina Pardee knocked down 5-of-8 (62.5 percent) from the field to finish with 13 points. Lanay Montgomery also reached double-figure scoring with 12 points and seven rebounds. Chania Ray distributed 10 assists and scored six points in 37 minutes.

Offensively, West Virginia shot 55.9 percent (33-of-59) from the field and 45.0 percent (9-of-20) from three-point range. WVU dished out 20 assists, collected 11 steals and blocked eight shots.

The Mountaineers opened up with a 12-0 lead in the first four minutes of the game. Montgomery and Pardee combined for all 12 points as WVU made five of their first eight buckets. WVU would score 26 points in the quarter and hold a 26-10 lead after shooting 61.1 percent (11-of-18) in the first quarter.

Martin and Montgomery continued the Mountaineers' offensive spark as Martin drained two triples and Montgomery made two buckets to extend WVU's lead to 36-13 with 7:20 remaining. The Mountaineers closed the second quarter with 12 more points to hold a 48-24 advantage.

West Virginia continued its shooting barrage, knocking down 56.3 percent (9-of-16) from the field and extending its lead to as many as 37 late in the third quarter and finished the period with a 70-33 lead.

OU opened the fourth quarter with back-to-back buckets from Maddie Manning and Peyton Little to trim the game to 32. Manning would pace OU with 14 points. The Sooners finished with 25 points in the quarter, but the Mountaineers held on for their third Big 12 semifinal appearance.



ALEXIS BREWER

Guard • 5-9 • So. • Buffalo, Ky. • Bardstown

Major: Undergraduate Studies • Academic All-Big 12 Second Team

2016-17 Highlights: Distributed four assists, grabbed three rebounds and connected on two free throws vs. North Carolina A&T...Posted 12 points in a career-high 34 minutes against Ole Miss (Dec. 4)...Netted a career-high 16 points and grabbed five rebounds in a win over Longwood (Dec. 17)...Returned from injury against No. 20 Oklahoma (Jan. 8), scoring 15 points and making three treys in the win...Tallied 12 points and made 4-of-8 from the field in the win over Oklahoma State (Feb. 11)... Dished out a career-high five assists and finished with six points in the win over No. 24 K-State (Feb. 15)...Finished with seven points and two assists at Iowa State (Feb. 18)...Scored seven points, grabbed four rebounds and dished out two assists vs. Kansas (Feb. 27)...Scored seven points in the win over No. 19 Oklahoma in the Big 12 Championship quarterfinal.

Alexis Brewer 2016-17 Game-By-Game

				Tota	el I	3-Poin	ters	Free th	rows		Rebour	nds								
Opponent	Date	gs	min	fg-fga	pct	3fg-fga	pct	ft-fta	pct	off	def	tot	avg	pf	а	t/o	blk	stl	pts	avg
CHARLESTON SOUTHER	11-12-16		19	1-4	.250	0-1	.000	0-0	.000	0	5	5	5.0	1	1	1	0	1	2	2.0
HOWARD	11-15-16		18	5-9	.556	3-5	.600	0-0	.000	0	2	2	3.5	2	2	1	0	1	13	7.5
COPPIN STATE	11-19-16		7	0-3	.000	0-2	.000	0-0	.000	0	1	1	2.7	0	0	1	0	0	0	5.0
vs North Carolina A&T	11-22-16		24	0-3	.000	0-1	.000	2-2	1.000	0	3	3	2.8	3	4	2	0	1	2	4.3
vs East Carolina	11-23-16		17	1-2	.500	0-0	.000	1-3	.333	0	0	0	2.2	2	1	2	0	1	3	4.0
vs Auburn	11-24-16		27	2-5	.400	2-3	.667	0-0	.000	1	2	3	2.3	2	2	4	0	1	6	4.3
HIGH POINT	11-27-16		27	4-7	.571	1-3	.333	4-5	.800	0	3	3	2.4	2	2	1	0	2	13	5.6
MOREHEAD STATE	11-30-16		23	1-4	.250	1-2	.500	2-4	.500	1	2	3	2.5	4	3	2	0	0	5	5.5
OLE MISS	12-4-16		34	2-3	.667	1-2	.500	7-12	.583	0	2	2	2.4	1	3	6	0	0	12	6.2
USC UPSTATE	12-10-16		27	1-3	.333	0-2	.000	2-2	1.000	0	5	5	2.7	1	4	4	0	2	4	6.0
LONGWOOD	12-17-16		28	4-7	.571	3-5	.600	5-6	.833	1	4	5	2.9	3	1	2	1	2	16	6.9
MOUNT ST. MARY'S	12-21-16		18	1-6	.167	1-3	.333	0-0	.000	1	1	2	2.8	1	3	0	0	0	3	6.6
OKLAHOMA	1-8-17		31	6-10	.600	3-4	.750	0-0	.000	0	2	2	2.8	3	0	1	0	0	15	7.2
at Texas Tech	1-11-17		26	3-5	.600	2-4	.500	0-0	.000	0	2	2	2.7	5	1	2	0	0	8	7.3
TEXAS	1-14-17		20	1-3	.333	1-1	1.000	0-2	.000	0	0	0	2.5	2	1	2	0	1	3	7.0
at Kansas	1-18-17		24	2-5	.400	1-2	.500	0-0	.000	0	3	3	2.6	3	1	2	0	0	5	6.9
at Baylor	1-21-17		13	1-3	.333	0-0	.000	1-1	1.000	0	1	1	2.5	2	1	0	0	0	3	6.6
TEXAS TECH	1-25-17		27	2-4	.500	2-2	1.000	2-4	.500	0	2	2	2.4	2	3	1	0	1	8	6.7
at Texas	1-29-17		24	2-2	1.000	1-1	1.000	3-4	.750	0	3	3	2.5	4	1	2	0	0	8	6.8
IOWA STATE	2-4-17		25	3-7	.429	2-5	.400	1-2	.500	1	1	2	2.5	2	3	1	0	0	9	6.9
at Oklahoma	2-7-17		30	1-8	.125	1-6	.167	6-6	1.000	0	2	2	2.4	4	2	4	1	1	9	7.0
OKLAHOMA STATE	2-11-17		21	4-8	.500	2-4	.500	2-2	1.000	0	1	1	2.4	3	2	0	0	0	12	7.2
KANSAS STATE	2-15-17		28	2-6	.333	2-5	.400	0-0	.000	1	1	2	2.3	1	5	2	0	1	6	7.2
at Iowa State	2-18-17		28	2-4	.500	1-1	1.000	2-2	1.000	0	0	0	2.3	2	2	2	0	0	7	7.2
TCU	2-22-17		19	1-4	.250	1-2	.500	0-0	.000	1	0	1	2.2	2	3	2	0	0	3	7.0
at Oklahoma State	2-25-17		15	0-3	.000	0-1	.000	0-0	.000	1	1	2	2.2	3	0	2	0	1	0	6.7
KANSAS	2-27-17		34	2-9	.222	1-5	.200	2-2	1.000	1	3	4	2.3	1	2	2	0	0	7	6.7
vs Oklahoma	3-4-17		17	3-4	.750	1-2	.500	0-1	.000	0	0	0	2.2	4	0	3	0	1	7	6.8
Totals		0	651	57-141	.404	33-74	.446	42-60	.700	9	52	61	2.2	65	53	54	2	17	189	6.8

Games played: 28 Minutes/game: 23.3 Points/game: 6.8 FG Pct: 40.4 3FG Pct: 44.6 FT Pct: 70.0 Rebounds/game: 2.2 Assists/game: 1.9 Turnovers/game: 1.9 Assist/turnover ratio: 1.0 Steals/game: 0.6 Blocks/game: 0.1

Alexis Brewer Conference Statistical Totals

			lotal		3-Point		F-Throw	S		Rebo	unds								Scorir	ng	
Season	gp-gs	min/avg	fg-fga	pct	fg-fga	pct	ft-fta	pct	off	def	tot	avg	pf	fo	ast	to	blk	stl	pts	avg	
2015-10	6 18-0	211/11.7	16-39	.410	11-29	.379	11-16	.688	4	9	13	0.7	17	0	12	11	3	6	54	3.0	
2016-1	7 15-0	365/24.3	32-81	.395	20-43	.465	19-25	.760	5	22	27	1.8	39	1	27	25	1	5	103	6.9	
TOTAL	33-0	576/17.5	48-120	.400	31-72	.431	30-41	.732	9	31	40	1.2	56	1	39	36	4	11	157	4.8	

Alexis Brewer Career Statistical Totals

			Total		3-Point		F-Throw	s		Reb	ounds								Scori	ng
Season	gp-gs	min/avg	fg-fga	pct	fg-fga	pct	ft-fta	pct	off	def	tot	avg	pf	fo	ast	to	blk	stl	pts	avg
2015-16	34-0	376/11.1	39-91	.429	23-60	.383	31-44	.705	9	25	34	1.0	41	1	25	24	5	12	132	3.9
2016-17	28-0	651/23.3	57-141	.404	33-74	.446	42-60	.700	9	52	61	2.2	65	1	53	54	2	17	189	6.8
TOTAL	62-0	1027/16.6	96-232	.414	56-134	.418	73-104	.702	18	77	95	1.5	106	2	78	78	7	29	321	5.2

Brewer's Season Highs

	•
Points	16, Longwood (12/17/16)
Minutes	34, 2x, last, Kansas (2/27/17)
FGM	
FGA	
FG%	100.0%, at Texas (1/29/17)
3FGM	. 3, 3x, last, Oklahoma (1/8/17)
3FGA	6, last, at Oklahoma (2/7/17)
3FG% 100.0%	%, 5x, last at Iowa State (2/18/17)
FTM	
FTA	
FT% 100.	.0%, 7x, last, Kansas (2/27/17)
Rebounds5,	3x, last, Longwood (12/17/16)
Assists	
Turnovers	
Blocks	1, 2x, last, at Oklahoma (2/7/17)
Steals2,	3x, last, Longwood (12/17/16)

Brewer's Career Highs

Points 16, Longwood (12/17/16)
Minutes
FGM 6, 2x, last, Oklahoma (1/8/17)
FGA10, Oklahoma (1/8/17)
FG% 100.0%, 3x, last at Texas (1/29/17)
3FGM 3, 3x, last, Oklahoma (1/8/17)
3FGA 6, last, at Oklahoma (2/7/17)
3FG% 100.0%, 7x, last at Iowa State (2/18/17)
FTM7, Ole Miss (12/4/16)
FTA 12, Ole Miss (12/4/16)
FT% 100.0%, 11x, last, Kansas (2/27/17)
Rebounds5, 3x, last, Longwood (12/17/16)
Assists5, Kansas State (2/15/17)
Turnovers
Blocks1, 7x, last, at Oklahoma (2/7/17)
Steals2, 6x, last, Longwood (12/17/16)





AISHA EDWARDS

Guard • 5-8• Jr. • Boca Raton, Fla.• Chipola College

Major: Multidisciplinary Studies

Prior to WVU: National Junior College Athletic Association (NJCAA) Second Team All-American...Tabbed the No. 2 junior college freshman by the Collegiate Girls Basketball Report...Averaged 14.4 points, 3.3 rebounds, 5.8 assists and 2.3 assists per contest...Her 161 assists ranked 15th in the NJCAA, while her 2.0 assist-to-turnover ratio was 35th...Tied for the team lead in points per contest...Shot 43.5 percent from the field and 30.2 percent from behind the three-point line...Reached double-figure scoring in 21 of 28 games...Tallied a game-high 32 points in Chipola's 78-64 upset win over eventual NJCAA National Champion Gulf Coast State on Feb. 6...Dished out 14 assists in a 69-55 win over Northwest Florida State on Jan. 12.

Aisha Edwards 2016-17 Game-By-Game

Edwards' Season Highs

Points
Minutes
FGM
FGA
FG%
3FGM
FIA
FT%
Rebounds
Assists
Turnovers
3FGM

Edwards' Career Highs

Points
Minutes
FGM
FGA
FG%
3FGM
3FGA
3FG%
FTM
FTA
FT%
Rebounds
Assists
Turnovers
Blocks
Steals

Aisha Edwards Conference Statistical Totals

Aisha Edwards Career Statistical Totals



KRISTINA KING

Forward • 6-3 • Jr. • Mebane, N.C. • Gulf Coast State

Major: Multidisciplinary Studies • Big 12 Commissioner's Honor Roll

2016-17 Highlights: Made her WVU debut vs. Charleston Southern (Nov. 12), scoring eight points and grabbing three rebounds in 19 minutes...Scored a season-high 16 points and grabbed eight rebounds in the win over East Carolina (Nov. 23)...Led WVU by matching a season-high with 16 points and setting new season marks in rebounds (9) and blocks (4) against Ole Miss (Dec. 4)...Registered first double-double at WVU with 14 points and 10 rebounds against Mount St. Mary's (Dec. 21)...Made a critical 3-of-3 from the field and finished with six points in the fourth quarter to help WVU upset No. 24 K-State (Feb. 15)...Tallied 13 points, grabbed five rebounds and went 6-of-7 from the field (85.7%) against Kansas (Feb. 27)...Scored a bucket and grabbed three rebounds vs. Oklahoma (March 4).

Kristina King 2016-17 Game-By-Game

				Tota	i	3-Point	ers	Free th	rows		Rebou	nds								
Opponent	Date	gs	min	fg-fga	pct	3fg-fga	pct	ft-fta	pct	off	def	tot	avg	pf	а	t/o	blk	stl	pts	avg
CHARLESTON SOUTHER	11-12-16		19	2-6	.333	0-1	.000	4-8	.500	2	1	3	3.0	4	0	2	0	2	8	8.0
HOWARD	11-15-16		21	4-5	.800	0-0	.000	4-7	.571	4	2	6	4.5	1	0	1	1	2	12	10.0
COPPIN STATE	11-19-16		20	2-7	.286	0-0	.000	1-2	.500	1	5	6	5.0	3	0	3	0	2	5	8.3
vs North Carolina A&T	11-22-16		18	2-7	.286	0-0	.000	4-4	1.000	4	2	6	5.3	3	0	2	0	0	8	8.3
vs East Carolina	11-23-16		24	6-8	.750	0-0	.000	4-5	.800	5	3	8	5.8	2	0	0	0	2	16	9.8
vs Auburn	11-24-16		17	3-4	.750	0-0	.000	2-5	.400	1	4	5	5.7	2	0	2	0	0	8	9.5
HIGH POINT	11-27-16		10	2-3	.667	0-0	.000	0-2	.000	1	1	2	5.1	1	0	1	0	0	4	8.7
MOREHEAD STATE	11-30-16		22	7-12	.583	0-0	.000	0-4	.000	3	4	7	5.4	1	4	0	3	2	14	9.4
OLE MISS	12-4-16		28	6-7	.857	0-0	.000	4-6	.667	2	7	9	5.8	1	1	2	4	2	16	10.1
USC UPSTATE	12-10-16		19	7-9	.778	0-0	.000	2-2	1.000	3	6	9	6.1	2	1	1	0	1	16	10.7
LONGWOOD	12-17-16		25	5-7	.714	0-0	.000	1-2	.500	3	2	5	6.0	4	2	2	2	2	11	10.7
MOUNT ST. MARY'S	12-21-16		22	7-11	.636	0-1	.000	0-0	.000	6	4	10	6.3	3	2	2	0	1	14	11.0
at TCU	12-29-16	*	38	6-13	.462	0-0	.000	2-4	.500	3	2	5	6.2	1	1	1	2	2	14	11.2
at Kansas State	1-1-17	*	27	5-10	.500	0-0	.000	1-1	1.000	2	4	6	6.2	2	0	1	2	1	11	11.2
BAYLOR	1-4-17		12	2-6	.333	0-0	.000	0-2	.000	1	3	4	6.1	1	0	4	0	0	4	10.7
OKLAHOMA	1-8-17		20	2-3	.667	0-0	.000	1-2	.500	1	2	3	5.9	3	1	3	0	0	5	10.4
at Texas Tech	1-11-17		14	1-4	.250	0-0	.000	0-0	.000	0	3	3	5.7	2	1	1	1	1	2	9.9
TEXAS	1-14-17		8	0-1	.000	0-0	.000	0-0	.000	0	0	0	5.4	0	0	3	0	0	0	9.3
at Kansas	1-18-17		13	1-3	.333	0-0	.000	0-0	.000	5	3	8	5.5	2	0	1	2	1	2	8.9
at Baylor	1-21-17		25	2-6	.333	0-1	.000	2-4	.500	2	5	7	5.6	4	1	2	1	0	6	8.8
TEXAS TECH	1-25-17		15	3-6	.500	0-0	.000	0-0	.000	1	2	3	5.5	1	0	2	0	1	6	8.7
at Texas	1-29-17		27	0-7	.000	0-0	.000	0-0	.000	3	4	7	5.5	2	2	4	0	1	0	8.3
IOWA STATE	2-4-17		15	0-1	.000	0-0	.000	0-0	.000	2	2	4	5.5	2	1	0	0	1	0	7.9
at Oklahoma	2-7-17		11	0-1	.000	0-0	.000	1-2	.500	1	1	2	5.3	2	0	3	0	0	1	7.6
OKLAHOMA STATE	2-11-17		16	2-3	.667	0-0	.000	0-0	.000	1	0	1	5.2	2	1	0	0	1	4	7.5
KANSAS STATE	2-15-17		14	3-3	1.000	0-0	.000	0-0	.000	1	2	3	5.1	0	1	2	1	0	6	7.4
at Iowa State	2-18-17		12	0-2	.000	0-0	.000	0-0	.000	0	4	4	5.0	0	0	0	0	1	0	7.1
TCU	2-22-17		16	2-5	.400	0-0	.000	0-0	.000	3	0	3	5.0	3	1	1	2	0	4	7.0
at Oklahoma State	2-25-17		10	2-2	1.000	0-0	.000	0-0	.000	0	2	2	4.9	2	0	0	1	0	4	6.9
KANSAS	2-27-17		24	6-7	.857	0-1	.000	1-4	.250	2	3	5	4.9	2	1	1	0	1	13	7.1
vs Oklahoma	3-4-17		13	1-1	1.000	0-0	.000	0-0	.000	1	2	3	4.8	3	2	1	0	0	2	7.0
Totals		2	575	91-170	.535	0-4	.000	34-66	.515	64	85	149	4.8	61	23	48	22	27	216	7.0

Games played: 31 Minutes/game: 18.5 Points/game: 7.0 FG Pct: 53.5 3FG Pct: 0.0 FT Pct: 51.5

Rebounds/game: 4.8 Assists/game: 0.7 Turnovers/game: 1.5 Assist/turnover ratio: 0.5 Steals/game: 0.9 Blocks/game: 0.7

Kristina King Conference Statistical Totals

			Total		3-Point		F-Throw	s		Rebo	unds								Scori	ng
Season	gp-gs	min/avg	fg-fga	pct	fg-fga	pct	ft-fta	pct	off	def	tot	avg	pf	fo	ast	to	blk	stl	pts	avg
2016-17 TOTAL		317/17.6 317/17.6	37-83 37-83	.446 .446	0-2 0-2	.000 .000		.421 .421		42 42	70 70									4.6 4.6

Kristina King Career Statistical Totals

		1	Total	- 1	3-Point		F-Throw	s		Rebo	unds								Scorir	ng
Season	gp-gs	min/avg	fg-fga	pct	fg-fga	pct	ft-fta	pct	off	def	tot	avg	pf	fo	ast	to	blk	stl	pts	avg
2016-17 TOTAL		575/18.5 575/18.5	91-170 91-170	.535 .535	0-4 0-4	.000. .000	34-66 34-66	.515 .515			149 149		61 61					27 27		

King's Season Highs

Points16, 3x, last, USC Upstate (12/10/16)
Minutes
FGM 7, 3x, last, Mount St. Mary's (12/21/16)
FGA 13, at TCU (12/29/16)
FG%100.0%, 3x, last, vs. Oklahoma (3/4/17)
3FGMN/A
3FGA1, 4x, last, Kansas (2/27/17)
3FG%N/A
FTM 4, 5x, last, Ole Miss (12/4/16)
FTA
FT% 100.0%, 3x, last, at K-State (1/1/17)
Rebounds 10, Mount St. Mary's (12/21/16)
Assists4, Morehead State (11/30/16)
Turnovers
Blocks 4, Ole Miss (12/4/16)
Steals2, 8x, last, at TCU (12/29/16)

King's Career Highs

0
Points16, 3x, last, USC Upstate (12/10/16)
Minutes
FGM 7, 3x, last, Mount St. Mary's (12/21/16)
FGA13, at TCU (12/29/16)
FG%100.0%, 3x, last, vs. Oklahoma (3/4/17)
3FGMN/A
3FGA1, 4x, last, Kansas (2/27/17)
3FG%N/A
FTM 4, 5x, last, Ole Miss (12/4/16)
FTA
FT% 100.0%, 3x, last, at K-State (1/1/17)
Rebounds 10, Mount St. Mary's (12/21/16)
Assists4, Morehead State (11/30/16)
Turnovers
Blocks 4, Ole Miss (12/4/16)
Steals2, 8x, last, at TCU (12/29/16)

King's Double-Doubles (1)

14 pts, 10 rebs.... Mount St. Mary's (12/21/16)





ANJA MARTIN

Forward/Guard • 5-11 • So. • San Antonio, Texas • John Paul Stevens

Major: Broadcast Journalism

2016-17 Highlights: Netted a career-high eight points after making 3-of-3 from the field and 1-of-1 from behind the three-point line in a season-opening win over Charleston Southern (Nov. 12)...Scored a field goal in 11 minutes vs. Howard (Nov. 15)... Made a free throw and grabbed a rebound against Coppin State (Nov. 19)...Made a career-high two three-pointers in the span of nine minutes vs. USC Upstate (Dec. 10)...Tallied five points and grabbed three rebounds in 12 minutes against Longwood (Dec. 17)...Scored four points and corralled two rebounds at TCU (Dec. 29)...Made a field goal and grabbed a steal against Baylor (Jan. 4)...Scored a field goal in five minutes against Oklahoma (Jan. 8)...Connected on 2-of-3 from the field and finished with four points, two rebounds and an assist vs. TCU (Feb. 22)...Had a steal vs. Oklahoma (March 4).

Anja Martin 2016-17 Game-By-Game

				Tota	al	3-Poin	ters	Free th	nrows		Rebou	nds								
Opponent	Date	gs	min	fg-fga	pct	3fg-fga	pct	ft-fta	pct	off	def	tot	avg	pf	а	t/o	blk	stl	pts	avg
CHARLESTON SOUTHER	11-12-16		16	3-3	1.000	1-1	1.000	1-2	.500	2	2	4	4.0	3	1	1	0	1	8	8.0
HOWARD	11-15-16		11	1-2	.500	0-1	.000	0-0	.000	1	0	1	2.5	2	0	0	0	0	2	5.0
COPPIN STATE	11-19-16		10	0-0	.000	0-0	.000	1-2	.500	1	0	1	2.0	1	0	0	0	0	1	3.7
vs North Carolina A&T	11-22-16		6	0-1	.000	0-0	.000	0-0	.000	0	0	0	1.5	3	0	0	0	1	0	2.8
vs East Carolina	11-23-16		6	0-0	.000	0-0	.000	0-0	.000	1	1	2	1.6	0	0	1	0	0	0	2.2
vs Auburn	11-24-16		1	0-0	.000	0-0	.000	0-0	.000	0	0	0	1.3	1	0	0	0	0	0	1.8
HIGH POINT	11-27-16		3	0-0	.000	0-0	.000	1-2	.500	1	0	1	1.3	0	0	0	0	0	1	1.7
MOREHEAD STATE	11-30-16		10	0-0	.000	0-0	.000	0-0	.000	0	0	0	1.1	1	1	0	0	0	0	1.5
OLE MISS	12-4-16		1	0-0	.000	0-0	.000	0-0	.000	0	1	1	1.1	1	0	0	0	0	0	1.3
USC UPSTATE	12-10-16		9	2-3	.667	2-2	1.000	0-0	.000	0	0	0	1.0	3	0	0	0	0	6	1.8
LONGWOOD	12-17-16		12	2-5	.400	0-2	.000	1-3	.333	2	1	3	1.2	2	1	1	0	1	5	2.1
MOUNT ST. MARY'S	12-21-16		9	0-0	.000	0-0	.000	0-2	.000	1	1	2	1.3	1	0	1	0	0	0	1.9
at TCU	12-29-16		11	1-1	1.000	0-0	.000	2-2	1.000	2	0	2	1.3	1	1	0	0	1	4	2.1
at Kansas State	1-1-17		10	0-1	.000	0-1	.000	0-0	.000	1	1	2	1.4	0	0	0	0	0	0	1.9
BAYLOR	1-4-17		16	1-2	.500	0-0	.000	0-2	.000	1	0	1	1.3	3	0	0	0	1	2	1.9
OKLAHOMA	1-8-17		5	1-2	.500	0-1	.000	0-1	.000	0	0	0	1.3	0	0	0	0	0	2	1.9
at Texas Tech	1-11-17		3	1-1	1.000	0-0	.000	0-1	.000	0	0	0	1.2	0	0	0	0	0	2	1.9
TEXAS	1-14-17		5	0-1	.000	0-0	.000	0-0	.000	0	0	0	1.1	0	0	0	0	0	0	1.8
at Kansas	1-18-17		4	0-0	.000	0-0	.000	0-0	.000	0	2	2	1.2	1	0	0	0	0	0	1.7
at Texas	1-29-17		6	0-0	.000	0-0	.000	0-0	.000	0	0	0	1.1	0	0	1	1	0	0	1.7
IOWA STATE	2-4-17		2	0-0	.000	0-0	.000	0-0	.000	0	0	0	1.0	1	0	0	0	0	0	1.6
OKLAHOMA STATE	2-11-17		2	0-0	.000	0-0	.000	0-0	.000	0	0	0	1.0	0	0	0	0	0	0	1.5
at Iowa State	2-18-17		3	0-1	.000	0-0	.000	0-0	.000	0	0	0	1.0	0	0	0	0	0	0	1.4
TCU	2-22-17		7	2-3	.667	0-0	.000	0-0	.000	1	1	2	1.0	0	1	0	0	0	4	1.5
at Oklahoma State	2-25-17		0	0-0	.000	0-0	.000	0-0	.000	0	0	0	1.0	0	0	0	0	0	0	1.5
KANSAS	2-27-17		7	0-0	.000	0-0	.000	0-0	.000	0	0	0	0.9	0	0	1	0	0	0	1.4
vs Oklahoma	3-4-17		4	0-0	.000	0-0	.000	0-0	.000	0	0	0	0.9	0	0	1	0	0	0	1.4
Totals		0	179	14-26	.538	3-8	.375	6-17	.353	14	10	24	0.9	24	5	7	1	5	37	1.4

Games played: 27 Minutes/game: 6.6 Points/game: 1.4 FG Pct: 53.8 3FG Pct: 37.5 FT Pct: 35.3

Rebounds/game: 0.9 Assists/game: 0.2 Turnovers/game: 0.3 Assist/turnover ratio: 0.7 Steals/game: 0.2 Blocks/game: 0.0

Anja Martin Conference Statistical Totals

			Total		3-Point		F-Throw	s		Rebo	unds								Scori	ng
Season	gp-gs	min/avg	fg-fga	pct	fg-fga	pct	ft-fta	pct	off	def	tot	avg	pf	fo	ast	to	blk	stl	pts	avg
2015-16	6-0	12/2.0	0-1	.000	0-0	.000	0-0	.000	0	0	0	0.0	3	0	0	0	0	0	0	0.0
2016-17	14-0	81/5.8	6-12	.500	0-2	.000	2-6	.333	5	4	9	0.6	6	0	2	2	1	2	14	1.0
TOTAL	20-0	93/4.7	6-13	.462	0-2	.000	2-6	.333	5	4	9	0.5	9	0	2	2	1	2	14	0.7

Anja Martin Career Statistical Totals

			Total		3-Point		F-Throw	s		Rebo	unds								Scorir	ng
Season	gp-gs	min/avg	fg-fga	pct	fg-fga	pct	ft-fta	pct	off	def	tot	avg	pf	fo	ast	to	blk	stl	pts	avg
2015-16	14-0	92/6.6	2-20	.100	0-2	.000	3-4	.750	6	3	9	0.6	10	0	2	3	1	1	7	0.5
004047	07.0	1-010-0																		
2016-17	27-0	179/6.6	14-26	.538	3-8	.375	6-17	.353	14	10	24	0.9	24	0	5	7	1	5	37	1.4

Martin's Season Highs

Points8, Charleston Southern (11/12/16) Minutes8, Charleston Southern (11/12/16) FGM3, Charleston Southern (11/12/16) FGA5, Longwood (12/17/16) FG%100.0%, 3x, last, at Texas Tech (1/11/17) 3FGM2, USC Upstate (12/10/16) 3FGA2, Longwood (12/17/16) 3FG%100.0%, 2x, last, USC Upstate (12/10/16) FTM2, at TCU (12/29/16) FTM2, at TCU (12/29/16) FT%100.0%, at TCU (12/29/16) Rebounds4, Charleston Southern (11/12/16) Assists1, 5x, last, at TCU (2/22/17) Turnovers1, 7x, last, vs. Oklahoma (3/4/17) Blocks1, 5x, last, Baylor (1/4/17)	u u u u u u u u u u u u u u u u u u u
FGM3, Charleston Southern (11/12/16) FGA3, Charleston Southern (11/12/16) FGA5, Longwood (12/17/16) FGM2, USC Upstate (12/10/16) 3FGA2, USC Upstate (12/10/16) 3FG%100.0%, 2x, last, USC Upstate (12/10/16) 3FG%100.0%, 2x, last, USC Upstate (12/10/16) FTM2, at TCU (12/29/16) FTA3, Longwood (12/17/16) FT%100.0%, at TCU (12/29/16) Rebounds4, Charleston Southern (11/12/16) Assists1, 5x, last, at TCU (2/22/17) Turnovers1, 7x, last, vs. Oklahoma (3/4/17) Blocks1, 20/17)	Points8, Charleston Southern (11/12/16)
FGA	Minutes16, 2x, last Baylor (1/4/17)
FG% 100.0%, 3x, last, at Texas Tech (1/11/17) 3FGM	FGM3, Charleston Southern (11/12/16)
3FGM	FGA 5, Longwood (12/17/16)
3FGA	FG% 100.0%, 3x, last, at Texas Tech (1/11/17)
3FG%100.0%, 2x, last, USC Upstate (12/10/16) FTM 2, at TCU (12/29/16) FTA 3, Longwood (12/17/16) FT% 100.0%, at TCU (12/29/16) Rebounds4, Charleston Southern (11/12/16) Assists1, 5x, last, at TCU (2/22/17) Turnovers1, 7x, last, vs. Oklahoma (3/4/17) Blocks	3FGM2, USC Upstate (12/10/16)
FTM 2, at TCU (12/29/16) FTA 3, Longwood (12/17/16) FT% 100.0%, at TCU (12/29/16) Rebounds4, Charleston Southern (11/12/16) Assists	3FGA 2, Longwood (12/17/16)
FTA	3FG%100.0%, 2x, last, USC Upstate (12/10/16)
FT%	FTM 2, at TCU (12/29/16)
Rebounds4, Charleston Southern (11/12/16) Assists	FTA 3, Longwood (12/17/16)
Assists	FT% 100.0%, at TCU (12/29/16)
Turnovers 1, 7x, last, vs. Oklahoma (3/4/17) Blocks 1, at Texas (1/29/17)	Rebounds4, Charleston Southern (11/12/16)
Blocks1, at Texas (1/29/17)	Assists 1, 5x, last, at TCU (2/22/17)
	Turnovers 1, 7x, last, vs. Oklahoma (3/4/17)
Steals1, 5x, last, Baylor (1/4/17)	Blocks1, at Texas (1/29/17)
	Steals1, 5x, last, Baylor (1/4/17)

Martin's Career Highs

Points 8, Charleston Southern (11/12/16)
Minutes16, 2x, last Baylor (1/4/17)
FGM3, Charleston Southern (11/12/16)
FGA5, 2x, last, Longwood (12/17/16)
FG%100.0%, 3x, last, at Texas Tech (1/11/17)
3FGM2, USC Upstate (12/10/16)
3FGA2, 2x, last, Longwood (12/17/16)
3FG%100.0%, 2x, last, USC Upstate (12/10/16)
FTM 3, vs. Grand Canyon (11/24/15)
FTA 4, vs. Grand Canyon (11/24/15)
FT% 100.0%, at TCU (12/29/16)
Rebounds4, Charleston Southern (11/12/16)
Assists 2, vs. Grand Canyon (11/24/15)
Turnovers 2, vs. Grand Canyon (11/24/15)
Blocks1, 2x, last at Texas (1/29/17)
Steals1, 5x, last, Baylor (1/4/17)



TYNICE MARTIN

Guard • 5-10 • So. • Atlanta, Ga. • Southwest Atlanta Christian Academy

Major: Multidisciplinary Studies • Co-Captain • All-Big 12 First Team

2016-17 Highlights: Led West Virginia with a career-high 35 points at Oklahoma (Feb. 7), ranking as the second-best singlegame performance by a WVU sophomore ... Her 14 field goals at OU tied a school sophomore single-game record...Scored 30 points and made a career-high seven three-pointers in the win over Oklahoma State (Feb. 11)...Earned Big 12 Player of the Week Honors (Feb. 13) after becoming first Mountaineer since Meg Bulger (2005) to score 30 or more points in back-to-back games...Tallied 25 points and snatched eight rebounds in the win over TCU on Feb. 22 ... WVU is 10-1 over the last two years when she scores 20 or more points in a game...In the win over Kansas (Feb. 27), scored a team-high 17 points and grabbed six rebounds...Paced the Mountaineers with a game-high 21 points in the win over No. 19 Oklahoma (March 4).

Tynice Martin 2016-17 Game-By-Game

				Total		3-Point	iers	Free thr	ows		Rebou	inds								
Opponent	Date	gs	min	fg-fga	pct	3fg-fga	pct	ft-fta	pct	off	def	tot	avg	pf	а	t/o	blk	stl	pts	avg
CHARLESTON SOUTHER	11-12-16	*	26	7-13	.538	3-7	.429	0-0	.000	0	3	3	3.0	0	2	1	0	1	17	17.0
HOWARD	11-15-16	*	29	7-14	.500	3-9	.333	10-10	1.000	1	3	4	3.5	3	2	1	2	3	27	22.0
COPPIN STATE	11-19-16	*	33	6-17	.353	1-7	.143	6-6	1.000	1	2	3	3.3	2	2	2	0	3	19	21.0
vs North Carolina A&T	11-22-16	*	35	9-15	.600	1-2	.500	9-9	1.000	0	2	2	3.0	2	3	0	0	2	28	22.8
vs East Carolina	11-23-16	*	34	7-13	.538	0-1	.000	2-2	1.000	0	6	6	3.6	4	2	1	0	2	16	21.4
vs Auburn	11-24-16	*	39	5-14	.357	3-6	.500	3-4	.750	0	2	2	3.3	2	1	2	1	2	16	20.5
HIGH POINT	11-27-16	*	33	10-20	.500	1-6	.167	0-1	.000	0	3	3	3.3	2	4	1	1	4	21	20.6
MOREHEAD STATE	11-30-16	*	33	7-23	.304	2-8	.250	1-1	1.000	1	5	6	3.6	1	1	2	1	0	17	20.1
OLE MISS	12-4-16	*	39	3-9	.333	1-4	.250	3-6	.500	1	4	5	3.8	3	1	4	0	1	10	19.0
USC UPSTATE	12-10-16	*	31	5-12	.417	3-6	.500	1-4	.250	1	4	5	3.9	0	3	1	0	2	14	18.5
LONGWOOD	12-17-16	*	28	9-18	.500	3-8	.375	0-0	.000	1	5	6	4.1	1	7	1	0	1	21	18.7
MOUNT ST. MARY'S	12-21-16	*	31	7-17	.412	0-6	.000	2-4	.500	0	4	4	4.1	1	2	0	1	1	16	18.5
at TCU	12-29-16	*	40	7-17	.412	3-10	.300	4-6	.667	0	4	4	4.1	2	5	0	1	6	21	18.7
at Kansas State	1-1-17	*	38	5-12	.417	3-9	.333	1-2	.500	0	0	0	3.8	1	6	2	0	3	14	18.4
BAYLOR	1-4-17	*	36	2-14	.143	2-3	.667	5-6	.833	0	2	2	3.7	0	2	1	0	2	11	17.9
OKLAHOMA	1-8-17	*	40	6-13	.462	4-7	.571	2-2	1.000	0	11	11	4.1	0	4	6	1	2	18	17.9
at Texas Tech	1-11-17	*	38	6-14	.429	3-7	.429	2-2	1.000	0	3	3	4.1	1	3	0	0	3	17	17.8
TEXAS	1-14-17	*	37	6-11	.545	1-1	1.000	1-2	.500	0	5	5	4.1	1	2	1	0	1	14	17.6
at Kansas	1-18-17	*	36	5-20	.250	2-4	.500	9-12	.750	1	4	5	4.2	4	0	2	0	3	21	17.8
at Baylor	1-21-17	*	39	7-21	.333	1-6	.167	3-3	1.000	2	1	3	4.1	3	4	3	0	2	18	17.8
TEXAS TECH	1-25-17	*	38	4-11	.364	1-4	.250	2-2	1.000	1	4	5	4.1	0	4	0	0	3	11	17.5
at Texas	1-29-17	*	36	2-10	.200	0-1	.000	4-6	.667	0	1	1	4.0	1	2	0	0	0	8	17.0
IOWA STATE	2-4-17	*	33	5-18	.278	0-6	.000	3-4	.750	0	3	3	4.0	1	5	3	0	1	13	16.9
at Oklahoma	2-7-17	*	48	14-24	.583	6-8	.750	1-1	1.000	0	5	5	4.0	2	0	2	1	1	35	17.6
OKLAHOMA STATE	2-11-17	*	35	11-22	.500	7-10	.700	1-1	1.000	1	7	8	4.2	2	2	2	0	0	30	18.1
KANSAS STATE	2-15-17	*	33	2-6	.333	0-2	.000	0-0	.000	0	3	3	4.1	2	0	2	0	3	4	17.6
at Iowa State	2-18-17	*	36	5-18	.278	1-4	.250	4-4	1.000	0	2	2	4.0	2	0	3	0	0	15	17.5
TCU	2-22-17	*	36	10-21	.476	2-6	.333	3-4	.750	0	8	8	4.2	3	1	4	0	1	25	17.8
at Oklahoma State	2-25-17	*	37	7-17	.412	3-8	.375	2-2	1.000	0	6	6	4.2	3	1	3	0	2	19	17.8
KANSAS	2-27-17	*	37	6-15	.400	1-3	.333	4-4	1.000	1	5	6	4.3	2	1	4	0	1	17	17.8
vs Oklahoma	3-4-17	*	35	7-20	.350	4-11	.364	3-4	.750	0	2	2	4.2	2	1	0	0	1	21	17.9
Totals		31	1099	199-489	.407	65-180	.361	91-114	.798	12	119	131	4.2	53	73	54	9	57	554	17.9

Games played: 31 Minutes/game: 35.5 Points/game: 17.9 FG Pct: 40.7 3FG Pct: 36.1 FT Pct: 79.8

Rebounds/game: 4.2 Assists/game: 2.4 Turnovers/game: 1.7 Assist/turnover ratio: 1.4 Steals/game: 1.8 Blocks/game: 0.3

Tynice Martin Conference Statistical Totals

			Total		3-Point		F-Throv	VS		Rebo	ounds								Scor	ing
Season	gp-gs	min/avg	fg-fga	pct	fg-fga	pct	ft-fta	pct	off	def	tot	avg	pf	fo	ast	to	blk	stl	pts	avg
2015-16	18-0	442/24.6	79-208	.380	21-76	.276	22-22	1.000	8	37	45	2.5	17	0	29	23	3	24	201	11.2
2016-17	18-18	673/37.4	110-284	.387	40-99	.404	51-63	.810	6	74	80	4.4	30	0	42	38	3	34	311	17.3
TOTAL	36-18	1115/31.0	189-492	.384	61-175	.349	73-85	.859	14	111	125	3.5	47	0	71	61	6	58	512	14.2

Tynice Martin Career Statistical Totals

			Total		3-Point		F-Throw	s		Rebo	ounds								Scor	ing
Season	gp-gs	min/avg	fg-fga	pct	fg-fga	pct	ft-fta	pct	off	def	tot	avg	pf	fo	ast	to	blk	stl	pts	avg
2015-16	35-0	828/23.7	140-347	.403	28-110	.255	54-67	.806	19	93	112	3.2	46	0	54	52	7	34	362	10.3
2016-17	31-31	1099/35.5	199-489	.407	65-180	.361		.798			131		53							17.9
TOTAL	66-31	1927/29.2	339-836	.406	93-290	.321	145-181	.801	31	212	243	3.7	99	0	127	106	16	91	916	13.9

Martin's Double-Doubles (1) 18 pts, 11 rebs.....Oklahoma (1/8/17)

is, 11 reps......Okianonia (1/6/17)

Martin's Season Highs

Points	
Minutes	
FGM	
FGA	
FG%	60.0%, vs. NC A&T (11/22/16)
3FGM	7, Oklahoma State (2/11/17)
3FGA	11, vs. Oklahoma (3/5/17)
3FG%	100.0%, Texas (1/14/17)
FTM	10, Howard (11/15/16)
FTA	12, at Kansas (1/18/17)
FT% 100.	.0%, 14x, last, Kansas (2/27/17)
Rebounds	11, Oklahoma (1/8/17)
Assists	
Turnovers	6, Oklahoma (1/8/17)
Blocks	2, Howard (11/15/16)
Steals	

Martin's Career Highs

•
Points
Minutes
FGM14, at Oklahoma (2/7/17)
FGA24, at Oklahoma (2/7/17)
FG%
3FGM 4, 2x, last, Oklahoma (1/8/17)
3FGA 11, vs. Oklahoma (3/5/17)
3FG%100.0%, 5x, last, Texas (1/14/17)
FTM 10, Howard (11/15/16)
FTA 12, at Kansas (1/18/17)
FT% 100.0%, 27x, last, Kansas (2/27/17)
Rebounds 11, Oklahoma (1/8/17)
Assists 7, Longwood (12/17/16)
Turnovers 6, Oklahoma (1/8/17)
Blocks2, Howard (11/15/16)
Steals6, at TCU (12/29/16)

Martin's 20-Point Games (10)

20	Oklahoma State (2	2/27/16)
20	Kansas State	(3/5/16)
27	Howard (11	(15/16)
	vs. North Carolina A&T (11	
21	High Point (11	/27/16)
	Longwood (12	
	at TCU (12	
	at Kansas (1	
25	TCU (2	2/22/17)
	vs. Oklahoma	
		· ,

Martin's 30-Point Games (2) 35.....at Oklahoma (2/7/17)

♥ @WVUWBB #HailWV 🐻 @WVUWBB

30...... Oklahoma State (2/11/17)





KRYSTALINE McCUNE

Forward • 6-4• Fr. • Louisville, Ky.• duPont Manual

Major: Multidisciplinary Studies • Big 12 Commissioner's Honor Roll

Prior to WVU: Averaged 9.5 points and 8.9 rebounds and shot 50 percent from the field as a senior...Led the Crimsons to a 21-8 record, a Region 7 title and a Kentucky Sweet 16 appearance....Named to the Louisville Courier Journal's All-State Girls Basketball First Team...Region 7 Player of the Year...Listed as a candidate for the 2016 Miss Kentucky Basketball Award... Tabbed a 2016 Kentucky East-West All-Star...Nominee for the 2016 McDonald's All-American Game...Suffered a knee injury in the Sweet 16 game versus Murray in spring 2016...As a junior, averaged 10.0 points and 8.6 rebounds...Named second team All-State by the Lexington Herald-Leader in 2015...Garnered 2015 Louisville Courier Journal's Third Team All-State honors... Ranked as the No. 15 best player in her position by ESPN HoopGurlz.

Krystaline McCune 2016-17 Game-By-Game

McCune's Season Highs

Points	
Minutes	
FGM	
FGA	
FG%	
3FGM	
3FGA	
3FG%	
FTM	
FTA	
FT%	
Rebounds	
Assists	
Turnovers	
Blocks	
Steals	

McCune's Career Highs

Krystaline McCune Conference Statistical Totals

Krystaline McCune Career Statistical Totals



LANAY MONTGOMERY

Center • 6-5 • Sr. • Pittsburgh, Pa. • Academy of the Holy Cross

Bachelor's: Psychology • Graduate School: Communications Studies • Co-Captain • Academic All-Big 12 First Team • Big 12 DII-Defensive Team • All-Big 12 Honorable Mention

2016-17 Highlights: Scored the go-ahead layup with 12 seconds remaining against Auburn (Nov. 24), finishing with 13 points, five rebounds and three blocks...NCAA Weekly Starting Five (Dec. 7)...Grabbed nine rebounds and scored eight points at Kansas State (Jan. 1)...Senior CLASS Award candidate...Became first Mountaineer since Maria Tchobanova (1999) to reach 19 or more career double-doubles with 15 points and 10 rebounds, while blocking three shots at Iowa State (Feb. 18)...Pulled down nine rebounds, scored seven points and blocked four shots against Kansas on Senior Night (Feb. 27)...Tallied 12 points, grabbed seven rebounds and blocked three shots vs. Oklahoma (March 4).

Lanay Montgomery 2016-17 Game-By-Game

-	_			Tota	- I	3-Point	ers	Free th	rows		Rebou	nds								
Opponent	Date	gs	min	fg-fga	pct	3fg-fga	pct	ft-fta	pct	off	def	tot	avg	pf	а	t/o	blk	stl	pts	avg
CHARLESTON SOUTHER	11-12-16	*	21	7-7	1.000	0-0	.000	3-4	.750	7	11	18	18.0	1	1	4	1	0	17	17.0
HOWARD	11-15-16	*	20	2-10	.200	0-0	.000	3-4	.750	7	6	13	15.5	3	1	3	2	0	7	12.0
COPPIN STATE	11-19-16	*	21	3-5	.600	0-0	.000	1-2	.500	5	2	7	12.7	1	0	2	7	0	7	10.3
vs North Carolina A&T	11-22-16	*	11	1-1	1.000	0-0	.000	2-2	1.000	1	6	7	11.3	4	0	3	3	0	4	8.8
vs East Carolina	11-23-16	*	9	1-3	.333	0-0	.000	2-2	1.000	1	2	3	9.6	4	1	2	0	0	4	7.8
vs Auburn	11-24-16	*	22	6-8	.750	0-0	.000	1-2	.500	2	3	5	8.8	4	1	1	3	0	13	8.7
HIGH POINT	11-27-16	*	31	6-9	.667	0-0	.000	3-4	.750	6	8	14	9.6	1	3	5	5	2	15	9.6
MOREHEAD STATE	11-30-16	*	25	10-11	.909	0-0	.000	3-4	.750	7	11	18	10.6	1	0	3	6	0	23	11.3
OLE MISS	12-4-16	*	14	3-3	1.000	0-0	.000	2-4	.500	2	3	5	10.0	5	1	2	2	0	8	10.9
USC UPSTATE	12-10-16	*	22	8-9	.889	0-0	.000	0-0	.000	4	6	10	10.0	0	2	0	5	0	16	11.4
LONGWOOD	12-17-16	*	17	9-9	1.000	0-0	.000	1-2	.500	3	5	8	9.8	0	1	1	3	0	19	12.1
MOUNT ST. MARY'S	12-21-16	*	22	7-9	.778	0-0	.000	2-2	1.000	1	9	10	9.8	0	0	0	5	0	16	12.4
at TCU	12-29-16	*	21	3-3	1.000	0-0	.000	2-2	1.000	3	8	11	9.9	4	0	4	5	0	8	12.1
at Kansas State	1-1-17	*	25	3-6	.500	0-0	.000	2-2	1.000	4	5	9	9.9	4	1	4	1	1	8	11.8
BAYLOR	1-4-17	*	35	4-10	.400	0-0	.000	3-5	.600	2	2	4	9.5	2	1	0	4	0	11	11.7
OKLAHOMA	1-8-17	*	35	8-12	.667	0-0	.000	0-0	.000	6	8	14	9.8	3	2	5	4	4	16	12.0
at Texas Tech	1-11-17	*	31	9-12	.750	0-0	.000	0-0	.000	1	6	7	9.6	3	0	3	3	0	18	12.4
TEXAS	1-14-17	*	38	5-8	.625	0-0	.000	2-2	1.000	6	8	14	9.8	4	2	6	3	1	12	12.3
at Kansas	1-18-17	*	36	6-8	.750	0-0	.000	3-4	.750	2	11	13	10.0	4	0	5	6	0	15	12.5
at Baylor	1-21-17	*	21	1-3	.333	0-0	.000	0-0	.000	2	3	5	9.8	4	1	1	2	0	2	12.0
TEXAS TECH	1-25-17	*	33	9-14	.643	0-0	.000	3-3	1.000	2	7	9	9.7	1	2	5	3	0	21	12.4
at Texas	1-29-17	*	28	4-5	.800	0-0	.000	3-4	.750	1	4	5	9.5	3	0	3	1	1	11	12.3
IOWA STATE	2-4-17	*	25	2-4	.500	0-0	.000	1-6	.167	5	4	9	9.5	2	0	2	1	0	5	12.0
at Oklahoma	2-7-17	*	19	4-6	.667	0-0	.000	2-3	.667	4	5	9	9.5	5	0	4	0	0	10	11.9
OKLAHOMA STATE	2-11-17	*	29	1-4	.250	0-0	.000	0-0	.000	1	5	6	9.3	2	1	1	1	1	2	11.5
KANSAS STATE	2-15-17	*	23	6-8	.750	0-0	.000	0-0	.000	6	6	12	9.4	4	1	2	1	1	12	11.5
at Iowa State	2-18-17	*	33	6-9	.667	0-0	.000	3-4	.750	3	7	10	9.4	1	2	1	3	1	15	11.7
TCU	2-22-17	*	17	2-2	1.000	0-0	.000	1-2	.500	1	2	3	9.2	3	1	1	0	0	5	11.4
at Oklahoma State	2-25-17	*	32	3-6	.500	0-0	.000	3-3	1.000	2	4	6	9.1	3	1	3	1	2	9	11.3
KANSAS	2-27-17	*	19	1-2	.500	0-0	.000	5-6	.833	2	7	9	9.1	3	0	1	4	1	7	11.2
vs Oklahoma	3-4-17	*	18	6-8	.750	0-0	.000	0-0	.000	2	5	7	9.0	4	0	3	3	1	12	11.2
Totals		31	753	146-214	.682	0-0	.000	56-78	.718	101	179	280	9.0	83	26	80	88	16	348	11.2

Games played: 31	Rebounds/game: 9.0
Minutes/game: 24.3	Assists/game: 0.8
Points/game: 11.2	Turnovers/game: 2.6
FG Pct: 68.2	Assist/turnover ratio: 0.3
FT Pct: 71.8	Steals/game: 0.5
	Blocks/game: 2.8

Lanay Montgomery Conference Statistical Totals

			Total		3-Point		F-Throw	S		Rebo	ounds								Scori	ng
Season	gp-gs	min/avg	fg-fga	pct	fg-fga	pct	ft-fta	pct	off	def	tot	avg	pf	fo	ast	to	blk	stl	pts	avg
2013-14	11-0	30/2.7	2-3	.667	0-0	.000	1-7	.143	3	4	7	0.6	3	0	0	5	1	1	5	0.5
2014-15	18-17	427/23.7	26-63	.413	0-0	.000	10-29	.345	59	79	138	7.7	48	1	5	32	59	12	62	3.4
2015-16	18-18	427/23.7	54-93	.581	0-0	.000	25-34	.735	35	98	133	7.4	48	0	3	43	46	9	133	7.4
2016-17	18-18	500/27.8	77-122	.631	0-0	.000	33-46	.717	53	102	155	8.6	55	1	15	51	43	13	187	10.4
TOTAL	65-53	1384/21.3	159-281	.566	0-0	.000	69-116	.595	150	283	433	6.7	154	2	23	131	149	35	387	6.0

Lanay Montgomery Career Statistical Totals

			Total		3-Point		F-Throw	/S		Rebo	ounds								Scori	ing
Season	gp-gs	min/avg	fg-fga	pct	fg-fga	pct	ft-fta	pct	Off	def	tot	avg	pf	fo	ast	to	blk	stl	pts	avg
2013-14	24-0	139/5.8	14-23	.609	0-0	.000	13-29	.448	16	31	47	2.0	20	0	2	18	10	2	41	1.7
2014-15	38-37	875/23.0	68-140	.486	0-0	.000	20-51	.392	111	183	294	7.7	102	4	8	70	124	28	156	4.1
2015-16	35-35	852/24.3	116-197	.589	0-0	.000	55-81	.679	85	199	284	8.1	90	1	9	78	97	22	287	8.2
2016-17	31-31	753/24.3	146-214	.682	0-0	.000	56-78	.718	101	179	280	9.0	83	2	26	80	88	16	348	11.2
TOTAL	128-103	2619/20.5	344-574	.599	0-0	.000	144-239	.603	313	592	905	7.1	295	7	45	246	319	68	832	6.5

Montgomery's Double-Doubles (19)

10 pts, 12 rebs	Coppin State (12/6/14)	1
15 pts, 14 rebs	vs. Marshall (12/20/14)	17
12 pts, 17 rebs	No. 5 Baylor (1/10/15)	15
12 pts, 18 rebs	Morehead State (12/2/15)	23
13 pts, 12 rebs	vs. Marshall (12/13/15)	16
13 pts, 10 rebs	vs. Indiana (12/21/15)	16
	Kansas (1/16/16)	
17 pts, 10 rebs	at Texas Tech (2/2/16)	12

15 pts, 15 rebs	lowa State (2/10/16)	
17 pts, 18 rebs	Charleston Southern (11/12/16)	
	High Point (11/27/16)	
16 pts, 10 rebs	USC Upstate (12/10/16)	
16 pts, 10 rebs	Mount St. Mary's (12/21/16)	
16 pts, 14 rebs	Oklahoma (1/8/17)	
12 pts, 14 rebs	Texas (1/14/17)	

Montgomery's Season	High

S

Points23, Morehead State (11/30/16)
Minutes 38, Texas (1/14/17)
FGM10, Morehead State (11/30/16)
FGA14, Texas Tech (1/25/17)
FG% 100.0%, 6x, last, at TCU (2/22/17)
3FGMN/A
3FGAN/A
3FG%N/A
FTM5, Kansas (2/27/17)
FTA6, Kansas (2/27/17)
FT% 100.0%, 8x, last, at Oklahoma State (2/25/17)
Rebounds 18, 2x, last, Morehead State (11/30/16)
Assists
Turnovers
Blocks7, Coppin St. (11/19/16)
Steals4, Oklahoma (1/8/17)

Montgomery's Career Highs

Points23, Morehead State (11/30/16)
Minutes
FGM10, Morehead State (11/30/16)
FGA14, Texas Tech (1/25/17)
FG%100.0, 16x, last, at TCU (2/22/17)
3FGMN/A
3FGAN/A
3FG%N/A
FTM7, vs. Marshall (12/13/15)
FTA
FT% 100.0%, 16x, last, at Oklahoma State (2/25/17)
Rebounds24, Temple (4/1/15)
Assists
Turnovers
Blocks
Steals4, Oklahoma (1/8/17)

Montgomery's 20-Point Games (3)

23	Morehead State (11/30/16)
	Elon (12/28/15)
	Texas Tech (1/25/17)

15 pts, 13 rebs	at Kansas (1/18/17)
12 pts, 12 rebs	K-State (2/15/17)
15 pts, 10 rebs	at Iowa State (2/18/17)



TEANA MULDROW

Forward • 6-1 • Jr. • East Orange, N.J.• East Orange

Major: Criminology • Big 12 Commissioner's Honor Roll • All-Big 12 Honorable Mention

2016-17 Highlights: Scored a career-high 25 points and grabbed a game-best 14 rebounds in the win over TCU (Feb. 22) ... With a free throw at the 5:10 mark of the second quarter vs. TCU (Feb. 22), she became the 33rd Mountaineer to reach the 1,000-point plateau...Collected eighth double-double of the season with 19 points and a team-leading 10 rebounds at Oklahoma State (Feb. 25)...Became the first Mountaineer since Korinne Campbell in 2010 to register three consecutive double-doubles with 15 points and 11 rebounds against Kansas (Feb. 27)...Finished with 1 9points, eight rebounds, three assists and three blocks vs. No. 19 Oklahoma in the Big 12 Championship quarterfinal (March 4).

Teana Muldrow 2016-17 Game-By-Game

		-		Tota	al l	3-Poir	ters	Free th	rows	-	Rebou	nds	-							
Opponent	Date	gs	min	fg-fga	pct	3fg-fga	pct	ft-fta	pct	off	def	tot	avg	pf	а	t/o	blk	stl	pts	avg
CHARLESTON SOUTHER	11-12-16	*	23	7-12	.583	2-2	1.000	1-1	1.000	2	5	7	7.0	3	3	1	1	2	17	17.0
HOWARD	11-15-16	*	26	4-10	.400	1-1	1.000	2-2	1.000	3	5	8	7.5	2	4	3	0	3	11	14.0
COPPIN STATE	11-19-16	*	20	5-8	.625	0-1	.000	1-1	1.000	2	5	7	7.3	5	0	3	2	3	11	13.0
vs North Carolina A&T	11-22-16	*	27	4-6	.667	1-1	1.000	6-7	.857	5	4	9	7.8	4	1	2	2	0	15	13.5
vs East Carolina	11-23-16	*	32	8-14	.571	1-3	.333	4-6	.667	3	7	10	8.2	3	0	3	1	3	21	15.0
vs Auburn	11-24-16	*	34	3-14	.214	0-2	.000	2-4	.500	1	13	14	9.2	2	3	2	1	0	8	13.8
HIGH POINT	11-27-16	*	32	5-13	.385	0-2	.000	2-5	.400	4	6	10	9.3	2	3	5	2	2	12	13.6
MOREHEAD STATE	11-30-16	*	23	6-12	.500	0-0	.000	6-10	.600	5	8	13	9.8	4	4	1	3	3	18	14.1
OLE MISS	12-4-16	*	20	4-8	.500	0-1	.000	0-0	.000	0	5	5	9.2	4	2	4	1	4	8	13.4
USC UPSTATE	12-10-16	*	25	5-8	.625	0-1	.000	5-5	1.000	1	5	6	8.9	3	5	3	0	4	15	13.6
LONGWOOD	12-17-16	*	21	7-7	1.000	2-2	1.000	1-2	.500	1	3	4	8.5	0	5	0	1	1	17	13.9
MOUNT ST. MARY'S	12-21-16	*	17	6-9	.667	0-3	.000	2-2	1.000	1	4	5	8.2	1	5	1	0	0	14	13.9
at TCU	12-29-16	*	37	5-16	.313	1-7	.143	8-10	.800	1	8	9	8.2	3	3	2	1	2	19	14.3
at Kansas State	1-1-17	*	36	5-10	.500	5-7	.714	0-0	.000	0	1	1	7.7	3	2	3	0	0	15	14.4
BAYLOR	1-4-17	*	38	6-11	.545	2-3	.667	2-2	1.000	0	7	7	7.7	2	1	1	2	1	16	14.5
OKLAHOMA	1-8-17	*	22	4-10	.400	0-2	.000	3-3	1.000	1	4	5	7.5	4	3	3	1	1	11	14.3
at Texas Tech	1-11-17	*	32	2-11	.182	0-2	.000	2-2	1.000	4	6	10	7.6	5	3	2	0	1	6	13.8
TEXAS	1-14-17	*	34	7-13	.538	4-7	.571	4-5	.800	2	5	7	7.6	2	2	3	1	0	22	14.2
at Kansas	1-18-17	*	34	5-12	.417	0-0	.000	2-2	1.000	6	9	15	8.0	2	6	4	1	0	12	14.1
at Baylor	1-21-17	*	26	8-15	.533	1-4	.250	3-5	.600	5	3	8	8.0	4	0	1	2	0	20	14.4
TEXAS TECH	1-25-17	*	32	8-16	.500	0-1	.000	6-6	1.000	3	6	9	8.0	4	7	3	2	1	22	14.8
at Texas	1-29-17	*	12	4-6	.667	0-1	.000	2-2	1.000	1	1	2	7.8	5	1	4	1	0	10	14.5
IOWA STATE	2-4-17	*	33	3-12	.250	0-3	.000	0-0	.000	2	7	9	7.8	2	1	1	0	3	6	14.2
at Oklahoma	2-7-17	*	47	4-11	.364	2-4	.500	12-13	.923	7	6	13	8.0	3	5	4	0	2	22	14.5
OKLAHOMA STATE	2-11-17	*	34	5-11	.455	3-4	.750	1-2	.500	4	9	13	8.2	3	2	6	2	1	14	14.5
KANSAS STATE	2-15-17	*	38	3-8	.375	0-2	.000	4-6	.667	1	5	6	8.2	3	2	5	0	1	10	14.3
at Iowa State	2-18-17	*	33	4-10	.400	0-3	.000	3-5	.600	2	7	9	8.2	4	3	4	0	2	11	14.2
TCU	2-22-17	*	35	7-11	.636	2-2	1.000	9-10	.900	3	11	14	8.4	2	2	7	1	1	25	14.6
at Oklahoma State	2-25-17	*	35	8-17	.471	1-3	.333	2-2	1.000	3	7	10	8.4	3	1	6	2	1	19	14.7
KANSAS	2-27-17		28	7-11	.636	0-1	.000	1-2	.500	4	7	11	8.5	4	1	2	1	0	15	14.7
vs Oklahoma	3-4-17	*	26	8-11	.727	1-1	1.000	2-2	1.000	5	3	8	8.5	2	3	1	3	2	19	14.9
Totals		30	912	167-343	.487	29-76	.382	98-124	.790	82	182	264	8.5	93	83	90	34	44	461	14.9

Games played: 31	Rebounds/game: 8.5
Minutes/game: 29.4	Assists/game: 2.7
Points/game: 14.9	Turnovers/game: 2.9
FG Pct: 48.7	Assist/turnover ratio: 0.9
3FG Pct: 38.2	Steals/game: 1.4
FT Pct: 79.0	Blocks/game: 1.1

Teana Muldrow Conference Statistical Totals

			Total		3-Point		F-Throw	/S		Rebo	ounds								Scori	ng
Season	gp-gs	min/avg	fg-fga	pct	fg-fga	pct	ft-fta	pct	off	def	tot	avg	pf	fo	ast	to	blk	stl	pts	avg
2014-15	18-5	221/12.3		.312	18-67	.269		.538	15	42	57	3.2		0	13	34	10	6		5.2
2015-16	16-1	347/21.7	58-109	.532	20-39	.513	24-42	.571	30	55	85	5.3	46	2	18	34	19	9		10.0
2016-17	18-17	586/32.6	95-211	.450	21-56	.375	64-77	.831	49	109	158	8.8	58	2	45	61	17	17	275	15.3
TOTAL	52-23	1154/22.2	187-429	.436	59-162	.364	95-132	.720	94	206	300	5.8	130	4	76	129	46	32	528	10.2

Teana Muldrow Career Statistical Totals

			Total		3-Point		F-Throw	/S		Rebo	ounds								Scori	ng
Season	gp-gs	min/avg	fg-fga	pct	fg-fga	pct	ft-fta	pct	off	def	tot	avg	pf	fo	ast	to	blk	stl	pts	avg
2014-15	38-17	618/16.3	96-277	.347	47-157	.299	23-45	.511	50	107	157	4.1	75	2	29	76	19	22	262	6.9
2015-16	33-1	768/23.3	127-256	.496	39-86	.453	57-88	.648	59	137	196	5.9	93	2	42	70	32	42	350	10.6
2016-17	31-30	912/29.4	167-343	.487	29-76	.382	98-124	.790	82	182	264	8.5	93	3	83	90	34	44	461	14.9
TOTAL	102-48	2298/22.5	390-876	.445	115-319	.361	178-257	.693	191	426	617	6.0	261	7	154	236	85	108	1073	10.5

Muldrow's 20-Point Games (11)

38	MOUNTAINEER WOMEN'S BASKETBALL	
21	vs. East Carolina (11/23/16)	
		2
21	at TCU (1/24/16)	2
20	vs. Yale (11/29/15)	2
20	Buffalo (3/19/15)	2
23	Saint Francis (12/29/14)	2

22	Texas (1/14/17)
20	at Baylor (1/21/17)
22	Texas Tech (1/25/17)
22	Oklahoma (2/7/17)
25	TCU (2/22/17)
	20 22 22

Muldrow's Season Highs
Points25, TCU (2/22/17)
Minutes
FGM8, 4x, last, at Oklahoma State (2/25/17)
FGA 17, at Oklahoma State (2/25/17)
FG% 100.0%, Longwood (12/17/16)
3FGM5, at K-State (1/1/17)
3FGA7, 3x, last, Texas (1/14/17)
3FG%100.0%, 6x, last, vs. Oklahoma (3/4/17)
FTM 12, at Oklahoma (2/7/17)
FTA13, at Oklahoma (2/7/17)
FT% 100.0%, 13x, last, vs. Oklahoma (3/4/17)
Rebounds 15, at Kansas (1/18/17)

Assists7, Texas Tech (1/25/17) Turnovers7, TCU (2/22/17) Blocks3, 2x, last, vs. Oklahoma (3/4/17) Steals4, 2x, last, USC Upstate (12/10/16)

Muldrow's Career Highs

.
Points
Minutes
FGM10, 2x, last at TCU (1/24/16)
FGA 16, 2x, last, Texas Tech (1/25/17)
FG% 100.0%, Longwood (12/17/16)
3FGM6, Seton Hall (11/17/14)
3FGA11, Seton Hall (11/17/14)
3FG%100.0%, 12x, last, vs. Oklahoma (3/4/17))
FTM 12, at Oklahoma (2/7/17)
FTA13, at Oklahoma (2/7/17)
FT% 100.0%, 21x, last vs. Oklahoma (3/4/17)
Rebounds 15, at Kansas (1/18/17)
Assists7, Texas Tech (1/25/17)
Turnovers
Blocks3, 6x, last, vs. Oklahoma (3/4/17)
Steals4, 4x, last, USC Upstate (12/10/16)

Muldrow's Double-Doubles (10)

21 pts, 10 rebsat TCU (1/24/16)
21 pts, 10 rebs vs. East Carolina (11/23/16)
12 pts, 10 rebsHigh Point (11/27/16)
18 pts, 13 rebsMorehead State (11/30/16)
12 pts, 15 rebs at Kansas (1/18/17)
22 pts, 13 rebsat Oklahoma (2/7/17)
14 pts, 13 rebsOklahoma State (2/11/17)
25 pts, 14 rebs TCU (2/22/17)
19 pts, 10 rebs at Oklahoma State (2/25/17)
15 pts, 11 rebsKansas (2/27/17)



KATRINA PARDEE

Guard • 5-9 • So. • Cedar Park, Texas • Vista Ridge

Major: Exercise Physiology • Big 12 Commissioner's Honor Roll • Academic All-Big 12 First Team

2016-17 Highlights: Scored 17 points and grabbed a career-high six rebounds in the win over Coppin State (Nov. 19)... Handed out a career-high 10 assists and scored six points against Longwood (Dec. 17)...Missed the game at TCU (Dec. 29) due to injury...Shot a career-high 80 percent from 3-point range (4-of-5) and scored 12 points vs. Oklahoma State (Feb. 11)... Made four triples and finished with 14 points and matched a career-high three steals in the win over No. 24 K-State (Feb. 15)... Grabbed a rebound and dished out an assist at Iowa State (Feb. 18)...Scored six points in 31 minutes at Oklahoma State (Feb. 25) ... Finished with three points vs. Kansas (Feb. 27)...Poured in 13 points, grabbed four rebounds and hit two treys in the win over No. 19 Oklahoma (March 4).

Katrina Pardee 2016-17 Game-By-Game

				Tota		3-Point	ers	Free th	rows	Rebounds										
Opponent	Date	gs	min	fg-fga	pct	3fg-fga	pct	ft-fta	pct	off	def	tot	avg	pf	а	t/o	blk	stl	pts	avg
CHARLESTON SOUTHER	11-12-16	*	16	3-5	.600	2-4	.500	0-0	.000	0	0	0	0.0	4	1	0	0	0	8	8.0
HOWARD	11-15-16	*	20	1-2	.500	0-0	.000	2-4	.500	0	1	1	0.5	3	0	1	0	1	4	6.0
COPPIN STATE	11-19-16	*	29	6-12	.500	3-7	.429	2-2	1.000	0	6	6	2.3	2	2	1	1	0	17	9.7
vs North Carolina A&T	11-22-16	*	21	3-7	.429	2-5	.400	0-0	.000	0	2	2	2.3	1	0	0	2	0	8	9.3
vs East Carolina	11-23-16	*	27	3-9	.333	3-7	.429	1-2	.500	1	1	2	2.2	1	1	1	0	1	10	9.4
vs Auburn	11-24-16	*	14	1-3	.333	1-2	.500	0-0	.000	0	1	1	2.0	2	0	5	0	1	3	8.3
HIGH POINT	11-27-16	*	25	4-9	.444	1-3	.333	0-0	.000	1	1	2	2.0	0	0	0	0	2	9	8.4
MOREHEAD STATE	11-30-16	*	25	2-8	.250	2-4	.500	3-4	.750	0	5	5	2.4	3	2	3	0	1	9	8.5
OLE MISS	12-4-16	*	17	1-5	.200	0-2	.000	0-0	.000	1	2	3	2.4	2	0	1	0	0	2	7.8
USC UPSTATE	12-10-16	*	18	4-9	.444	1-6	.167	0-0	.000	1	2	3	2.5	2	2	1	0	0	9	7.9
LONGWOOD	12-17-16	*	21	2-9	.222	2-6	.333	0-0	.000	1	1	2	2.5	3	10	0	0	1	6	7.7
MOUNT ST. MARY'S	12-21-16	*	18	2-5	.400	1-2	.500	0-0	.000	1	1	2	2.4	2	0	0	0	1	5	7.5
at Kansas State	1-1-17		13	0-3	.000	0-2	.000	0-0	.000	0	2	2	2.4	2	1	4	0	0	0	6.9
BAYLOR	1-4-17	*	18	1-4	.250	1-2	.500	0-0	.000	1	1	2	2.4	1	0	1	0	1	3	6.6
OKLAHOMA	1-8-17	*	19	4-8	.500	2-5	.400	0-0	.000	0	0	0	2.2	3	0	3	0	2	10	6.9
at Texas Tech	1-11-17	*	18	4-8	.500	2-4	.500	0-0	.000	2	0	2	2.2	1	0	1	0	0	10	7.1
TEXAS	1-14-17	*	26	0-2	.000	0-1	.000	0-0	.000	1	1	2	2.2	3	0	3	0	1	0	6.6
at Kansas	1-18-17	*	19	0-5	.000	0-3	.000	0-0	.000	0	0	0	2.1	1	0	3	0	3	0	6.3
at Baylor	1-21-17	*	31	6-10	.600	1-4	.250	0-0	.000	0	4	4	2.2	2	2	0	0	0	13	6.6
TEXAS TECH	1-25-17	*	25	3-5	.600	3-5	.600	0-0	.000	0	1	1	2.1	2	2	2	0	0	9	6.8
at Texas	1-29-17	*	30	2-5	.400	2-3	.667	0-0	.000	1	0	1	2.0	2	0	2	0	1	6	6.7
IOWA STATE	2-4-17	*	27	4-13	.308	4-10	.400	4-4	1.000	2	3	5	2.2	1	0	0	0	1	16	7.1
at Oklahoma	2-7-17	*	25	1-8	.125	0-4	.000	2-2	1.000	0	1	1	2.1	2	1	0	0	0	4	7.0
OKLAHOMA STATE	2-11-17	*	24	4-7	.571	4-5	.800	0-0	.000	0	0	0	2.0	1	1	0	0	1	12	7.2
KANSAS STATE	2-15-17	*	23	5-14	.357	4-7	.571	0-0	.000	0	0	0	2.0	0	1	2	0	3	14	7.5
at Iowa State	2-18-17	*	13	0-6	.000	0-4	.000	0-0	.000	0	1	1	1.9	2	1	1	0	0	0	7.2
TCU	2-22-17	*	25	1-6	.167	0-3	.000	4-4	1.000	2	1	3	2.0	3	4	3	1	3	6	7.1
at Oklahoma State	2-25-17	*	31	1-2	.500	0-0	.000	4-4	1.000	2	2	4	2.0	0	1	0	0	1	6	7.1
KANSAS	2-27-17	*	10	1-5	.200	0-4	.000	1-2	.500	0	0	0	2.0	3	0	0	0	0	3	7.0
vs Oklahoma	3-4-17	*	30	5-8	.625	2-4	.500	1-1	1.000	0	4	4	2.0	3	2	1	0	3	13	7.2
Totals		29	658	74-202	.366	43-118	.364	24-29	.828	17	44	61	2.0	57	34	39	4	28	215	7.2

Games played: 30 Minutes/game: 21.9 Points/game: 7.2 FG Pct: 36.6 3FG Pct: 36.4 FT Pct: 82.8 Rebounds/game: 2.0 Assists/game: 1.1 Turnovers/game: 1.3 Assist/turnover ratio: 0.9 Steals/game: 0.9 Blocks/game: 0.1

Katrina Pardee Conference Statistical Totals

			Total		3-Point		F-Throv	VS		Rebo	unds								Scori	ng
Season	gp-gs	min/avg	fg-fga	pct	fg-fga	pct	ft-fta	pct	off	def	tot	avg	pf	fo	ast	to	blk	stl	pts	avg
2015-16 2016-17 TOTAL	18-18 17-16 35-34	222/12.3 377/22.2 599/17.1	37-111	.330 .333 .332	14-49 23-66 37-115	.286 .348 .322	15-16	1.000 .938 .955	11	22 17 39	33 28 61	1.8 1.6 1.7	24 29 53	1 0 1	12 14 26	18 25 43	0 1 1	9 17 26	112	

Katrina Pardee Career Statistical Totals

			Total		3-Point		F-Throw	s		Rebo	ounds								Scori	ng
Season	gp-gs	min/avg	fg-fga	pct	fg-fga	pct	ft-fta	pct	off	def	tot	avg	pf	fo	ast	to	blk	stl	pts	avg
2015-16 2016-17 TOTAL	35-35 30-29 65-64	498/14.2 658/21.9 1156/17.8	75-225 74-202 149-427	.333 .366 .349	43-118	.287 .364 .323	18-21 24-29 42-50	.857 .828 .840	17	48 44 92	68 61 129	1.9 2.0 2.0		0		39	0 4 4	16 28 44	207 215 422	7.2

Pardee's Season Highs

Points 17, Coppin St. (11/19/16)
Minutes 31, 2x, last, at Oklahoma State (2/25/17)
FGM 6, 2x, at Baylor (1/21/17)
FGA 14, Kansas State (2/15/17)
FG% 62.5%, vs. Oklahoma (3/4/15)
3FGM4, 3x, last, Kansas State (2/15/17)
3FGA 10, Iowa State (2/4/17)
3FG% 80.0%, Oklahoma State (2/11/17)
FTM4, 3x, last, at Oklahoma State (2/25/17)
FTA 4, 4x, last, at Oklahoma State (2/25/17)
FT% 100.0%, 6x, last, vs. Oklahoma (3/4/17)
Rebounds 6, Coppin St. (11/19/16)
Assists 10, Longwood (12/17/16)
Turnovers5, vs. Auburn (11/24/16)
Blocks2, vs. NC A&T (11/22/16)
Steals

Pardee's Career Highs

Points19, Fairleigh Dickinson (12/6/15)
Minutes 31, 2x, last, at Oklahoma State (2/25/17)
FGM7, Fairleigh Dickinson (12/6/15)
FGA14, 3x, last, Kansas State (2/15/17)
FG%80.0%, at Kansas (1/3/16)
3FGM4, 5x, last, Kansas State (2/15/17)
3FGA9, Delaware State (11/14/15)
3FG% 80.0%, Oklahoma State (2/11/17)
FTM4, 3x, last, at Oklahoma State (2/25/17)
FTA 4, 5x, last, at Oklahoma State (2/25/17)
FT% 100.0%, 13x, last, vs. Oklahoma (3/4/17)
Rebounds 6, Coppin St. (11/19/16)
Assists 10, Longwood (12/17/16)
Turnovers5, vs. Auburn (11/24/16)
Blocks2, vs. NC A&T (11/22/16)
Steals

<u>39</u>





CHANIA RAY

Guard • 5-8 • Jr. • Alexandria, Va. • Florida State Major: Criminology • Co-Captain • Academic All-Big 12 Second Team

2016-17 Highlights: Dished out a personal-best 11 assists and scored six points in the season-opening win over Charleston Southern (Nov. 12)...Made six three-pointers, which is tied for third in a single-game for a WVU junior, and finished with a career-high 23 points and seven assists at Kansas State (Jan. 1)...Named Big 12 Co-Player of the Week (Jan. 2)...Registered first career double-double with 14 points and 10 assists in the win over No. 24 Kansas State (Feb. 15)...Scored 11 points, grabbed five rebounds and distributed five assists versus Kansas (Feb. 27)...Registered fourth double-figure assist game this season with 10 assists, six points and three rebounds against No. 19 Oklahoma (March 4).

Chania Ray 2016-17 Game-By-Game

				Tota		3-Point	ers	Free throws			Rebou	Inds								
Opponent	Date	gs	min	fg-fga	pct	3fg-fga	pct	ft-fta	pct	off	def	tot	avg	pf	а	t/o	blk	stl	pts	avg
CHARLESTON SOUTHER	11-12-16	*	33	1-6	.167	0-3	.000	4-6	.667	1	3	4	4.0	2	11	4	0	2	6	6.0
HOWARD	11-15-16	*	36	7-14	.500	3-7	.429	0-0	.000	0	4	4	4.0	1	5	3	0	5	17	11.5
COPPIN STATE	11-19-16	*	36	1-5	.200	1-4	.250	4-6	.667	1	6	7	5.0	1	8	3	1	3	7	10.0
vs North Carolina A&T	11-22-16	*	35	3-10	.300	0-2	.000	3-3	1.000	0	4	4	4.8	1	6	7	0	0	9	9.8
vs East Carolina	11-23-16	*	36	3-9	.333	1-5	.200	2-2	1.000	1	4	5	4.8	3	4	4	0	2	9	9.6
vs Auburn	11-24-16	*	39	0-4	.000	0-3	.000	2-2	1.000	0	5	5	4.8	3	4	4	0	0	2	8.3
HIGH POINT	11-27-16	*	34	2-5	.400	2-3	.667	0-0	.000	0	2	2	4.4	3	8	3	0	4	6	8.0
MOREHEAD STATE	11-30-16	*	29	3-6	.500	2-3	.667	0-0	.000	0	2	2	4.1	2	4	2	0	2	8	8.0
OLE MISS	12-4-16	*	29	1-3	.333	0-2	.000	2-4	.500	0	2	2	3.9	4	4	4	0	0	4	7.6
USC UPSTATE	12-10-16	*	27	4-6	.667	1-2	.500	0-0	.000	0	4	4	3.9	0	7	4	1	4	9	7.7
LONGWOOD	12-17-16	*	24	3-6	.500	2-4	.500	0-0	.000	0	3	3	3.8	2	3	3	0	0	8	7.7
MOUNT ST. MARY'S	12-21-16	*	34	2-10	.200	0-3	.000	4-4	1.000	0	6	6	4.0	1	6	2	1	3	8	7.8
at TCU	12-29-16	*	39	4-10	.400	1-4	.250	8-8	1.000	0	6	6	4.2	1	9	3	0	6	17	8.5
at Kansas State	1-1-17	*	37	7-17	.412	6-10	.600	3-4	.750	0	4	4	4.1	4	7	3	0	2	23	9.5
BAYLOR	1-4-17	*	38	3-14	.214	0-5	.000	3-4	.750	1	5	6	4.3	4	8	4	0	1	9	9.5
OKLAHOMA	1-8-17	*	27	1-3	.333	1-2	.500	3-4	.750	0	2	2	4.1	4	10	1	0	1	6	9.3
at Texas Tech	1-11-17	*	38	1-7	.143	0-4	.000	1-2	.500	0	5	5	4.2	2	8	2	0	0	3	8.9
TEXAS	1-14-17	*	32	4-12	.333	0-3	.000	4-4	1.000	1	1	2	4.1	5	3	3	0	0	12	9.1
at Kansas	1-18-17	*	34	2-4	.500	1-3	.333	2-2	1.000	0	2	2	3.9	3	3	7	0	2	7	8.9
at Baylor	1-21-17	*	38	5-14	.357	1-3	.333	0-0	.000	0	3	3	3.9	4	5	4	0	3	11	9.1
TEXAS TECH	1-25-17	*	30	4-6	.667	1-2	.500	3-4	.750	0	6	6	4.0	4	2	2	0	2	12	9.2
at Texas	1-29-17	*	25	2-6	.333	0-1	.000	3-4	.750	0	3	3	4.0	3	3	5	0	4	7	9.1
IOWA STATE	2-4-17	*	37	2-9	.222	1-5	.200	1-1	1.000	0	2	2	3.9	4	2	4	0	0	6	9.0
at Oklahoma	2-7-17	*	44	2-10	.200	2-7	.286	0-0	.000	0	3	3	3.8	5	5	3	1	2	6	8.8
OKLAHOMA STATE	2-11-17	*	36	2-8	.250	1-6	.167	0-0	.000	0	4	4	3.8	1	7	2	0	0	5	8.7
KANSAS STATE	2-15-17	*	36	4-9	.444	2-6	.333	4-4	1.000	1	1	2	3.8	1	10	5	0	1	14	8.9
at Iowa State	2-18-17	*	40	2-9	.222	1-5	.200	0-0	.000	2	4	6	3.9	4	7	5	0	1	5	8.7
TCU	2-22-17	*	39	1-10	.100	1-6	.167	2-2	1.000	2	5	7	4.0	2	8	4	0	3	5	8.6
at Oklahoma State	2-25-17	*	37	2-5	.400	2-3	.667	0-0	.000	0	5	5	4.0	4	6	4	0	1	6	8.5
KANSAS	2-27-17	*	31	5-8	.625	1-3	.333	0-0	.000	0	5	5	4.0	2	5	7	1	1	11	8.6
vs Oklahoma	3-4-17	*	37	2-6	.333	1-2	.500	1-1	1.000	0	3	3	4.0	3	10	2	0	1	6	8.5
Totals		31	1067	85-251	.339	35-121	.289	59-71	.831	10	114	124	4.0	83	188	113	5	56	264	8.5

Games played: 31 Minutes/game: 34.4 Points/game: 8.5 FG Pct: 33.9 3FG Pct: 28.9 FT Pct: 83.1 Rebounds/game: 4.0 Assists/game: 6.1 Turnovers/game: 3.6 Assist/turnover ratio: 1.7 Steals/game: 1.8 Blocks/game: 0.2

Chania Ray Conference Statistical Totals

			Total		3-Point					Rebo	unds								Scorir	ng
Season	gp-gs	min/avg	fg-fga	pct	fg-fga	pct	ft-fta	pct	off	def	tot	avg	pf	fo	ast	to	blk	stl	pts	avg
2015-16	18-17	315/17.5	24-73	.329	9-36	.250	16-32	.500	9	27	36		39		40	42	1	14	73	4.1
2016-17	18-18	638/35.4	53-161	.329	22-78	.282	37-43	.860	7	66	73	4.1	57	2	108	68	2	30	165	9.2
TOTAL	36-35	953/26.5	77-234	.329	31-114	.272	53-75	.707	16	93	109	3.0	96	3	148	110	3	44	238	6.6

Chania Ray Career Statistical Totals

			Total 3-Point			F-Throw	s		Rebo	ounds								Scori	ng	
Season	gp-gs	min/avg	fg-fga	pct	fg-fga	pct	ft-fta	pct	off	def	tot	avg	pf	fo	ast	to	blk	stl	pts	avg
2015-16	25-24	472/18.9	35-115	.304	16-59	.271	29-49	.592	10	39	49	2.0	54	1	56	63	2	22	115	4.6
2016-17	31-31	1067/34.4	85-251	.339	35-121	.289	59-71	.831	10	114	124	4.0	83	2	188	113	5	56	264	8.5
TOTAL	56-55	1539/27.5	120-366	.328	51-180	.283	88-120	.733	20	153	173	3.1	137	3	244	176	7	78	379	6.8

Ray's Double-Doubles (1)

14 pts, 10 asts Kansas State (2/15/17)

Ray's Season Highs

	•
Points	23, at K-State (1/1/17)
Minutes	
FGM	7, 2x, last, at K-State (1/1/17)
FGA	17, at K-State (1/1/17)
FG%66.7%	6, 2x, last, Texas Tech (1/25/17)
3FGM	6, at K-State (1/1/17)
3FGA	10, at K-State (1/1/17)
3FG% 66.7%	, 2x, last, Morehead St. (11/30/16)
FTM	
FTA	
FT% 100.0%	, 11x, last, vs. Oklahoma (3/4/17)
Rebounds	
Assists 11,	Charleston Southern (11/12/16)
Turnovers	.7, 3x, last, at Kansas (2/27/17)
Blocks	1, 6x, last, Kansas (2/27/17)
Steals	6, at TCU (12/29/16)

Ray's Career Highs

· · · · · · · · · · · · · · · · · · ·
Points23, at K-State (1/1/17)
Minutes39, 2x, last, at TCU (12/29/16)
FGM7, 2x, last, at K-State (1/1/17)
FGA 17, at K-State (1/1/17)
FG% .100.0%, 2x, last, Kansas State (2/6/16)
3FGM6, at K-State (1/1/17)
3FGA 10, at K-State (1/1/17)
3FG% 100.0%, 2x, last vs. Texas (3/6/16)
FTM 8, at TCU (12/29/16)
FTA
FT%100.0%, 14x, last, vs. Oklahoma (3/4/17)
Rebounds
Assists 11, Charleston Southern (11/12/16)
Turnovers7, 3x, last, at Kansas (2/27/17)
Blocks1, 8x, last, Kansas (2/27/17)
Steals6, at TCU (12/29/16)
* - WVU career-highs only

Ray's 20-Point Games (1)

23...... at Kansas State (1/1/17)



DESIREE RHODES

Post • 6-1 • Sr. • Aurora, III. • Wabash Valley College

Major: Sociology and Anthropology • Academic All-Big 12 Second Team

2016-17 Highlights: Grabbed a career-high 12 rebounds and made two free throws in the season-opening win over Charleston Southern (Nov. 12)...Snatched four rebounds, dished out an assist and blocked a shot in 14 minutes vs. Howard (Nov. 15)... Made a field goal, blocked a career-best three shots and grabbed three rebounds vs. Coppin State (Nov. 19)...Registered a career-high six points and grabbed six rebounds vs. North Carolina A&T (Nov. 22)...Matched career high with three field goals and six points in WVU's victory over Ole Miss on Dec. 4...Led WVU with nine rebounds in the win over Longwood (Dec. 17)... Made her first career start vs. Kansas (Feb. 27), collecting two rebounds and dishing out an assist...Grabbed two rebounds, dished out a career-high two assists, collected two steals and scored a field in 19 minutes vs. No. 19 Oklahoma (March 4).

Desiree Rhodes 2016-17 Game-By-Game

papenent Date gs min fg-fga pcl ff-fga pcl <th< th=""><th></th><th></th><th></th><th>1</th><th></th><th>. I</th><th>0.0.1.1</th><th></th><th colspan="3">Free throws</th><th></th><th></th><th>1</th><th></th><th></th><th></th><th></th><th></th><th></th><th></th></th<>				1		. I	0.0.1.1		Free throws					1							
AARLESTON SOUTHER 11-12-16 18 0-3 .000 0-1 .000 2.4 .500 3 9 12 12.0 0 0 3 0 1 2 2.4 OWARD 11-15-16 14 0-1 .000 0-0 .000 0-0 .000 1 2 3 6.3 2 1 3 0 0 1 1 3 0 1 2 3 6.3 2 1 3 0 0 1 1 0 0 1 1 0 0 1 1 0 0 1 1 0 0 0 1 1 0 0 0 1 1 0 0 1 1 0 0 0 1 1 0 0 0 0 0 0 0 0 0 0 0 1 1 0 0 0 0 0 0 0 0 1 1 0 0 0 0 0 0 0<	Oppopopt	Data	ac	min										0.00	of	0	+/0	blk	etl	nto	00.00
OWARD 11-15-16 14 0-1 .000 0-0 .000 2 2 4 8.0 2 1 3 1 0 0 1 OPPINSTATE 11-19-16 15 1-1 1.000 0-0 .000 0-2 .000 1 2 3 6.3 2 1 1 3 0 2 1 SNoth Carolina A&T 11-22-16 23 .3-6 .500 0-0 .000 0-0 .000 2 4 6 6.3 4 0 1 0 0 0 2 1 1 0 0 0 0 2 1 1 0<			gs			1									P			-			
OPPIN STATE 11-19-16 15 1-1 1.00 0-0 .000 0-0 .000 1 2 3 6.3 2 1 1 3 0 2 1. North Carolina A&T 11-22-16 23 3-6 .500 0-0 .000 0-2 .000 2 4 6 6.3 4 0 1 0 1 6 2 2. 5 East Carolina 11-22-16 15 0-2 .000 0-0 .000 0-0 .000 0 1 1 5 6.0 1 0							• •				-	-				1	-	-		-	
North Carolina A&T 11-22-16 23 3-6 .500 0-0 .000 0-2 .000 2 4 6 6.3 4 0 1 0 1 6 2.2 S East Carolina 11-23-16 15 0-2 .000 0-0 .000 0-0 .000 0 1 1 5.2 3 0 1 0 0 0 0 2 S Auburn 11-24-16 7 0-0 .000 0-0 .000 0 1 1 5.2 3 0 1 0 <t< td=""><td></td><td></td><td></td><td></td><td></td><td></td><td></td><td></td><td></td><td></td><td>-</td><td>_</td><td></td><td></td><td>_</td><td>1</td><td>1</td><td></td><td>-</td><td>•</td><td></td></t<>											-	_			_	1	1		-	•	
East Carolina 11-23-16 15 0-2 0.00 0-0 0.00 2 3 5 6.0 1 0 1 0 0 0 0 1 Aubum 11-24-16 7 0-0 0.00 0-0 0.00 1 1 5 3 0 1 0 0 0 1 1 1 5 3 0 1 0 0 0 1 1 1 5 0 1 0 0 0 1 1 1 5 0 0 0 1 1 1 1 0 0 0 0 1 1 0 <td></td> <td>-</td> <td>-</td> <td></td> <td>-</td> <td>0</td> <td>1</td> <td>-</td> <td>-</td> <td>-</td> <td></td>												-	-		-	0	1	-	-	-	
SAuburn 11-24-16 7 0-0 .000 0-0 .000 0 1 1 5.2 3 0 1 0 0 0 1 1 5.2 3 0 1 0 0 0 0 1 1 5.2 3 0 1 0 0 0 0 1 1 4.6 1 0 0 0 0 1 1 4.6 1 0 0 0 0 1 1 1 0 0 0 0 0 1 1 1 0 0 0 0 0 0 0 0 0 1 1 1 1 1 1 1 1 1 1 1 1 0													-		4	0	1	-		-	
IGH POINT 11-27-16 5 0-0 .000 0-0 .000 1-2 .500 0 1 1 4.6 1 0 0 0 0 1 1 OREHEAD STATE 11-30-16 6 0-0 .000 0-0 .000 0-0 .000 0-0 .000 2 3 5 4.1 3 0<												-	-		2	0	1	-			
OREHEAD STATE 11-30-16 6 0-0 0.00 0-0 0.00 0 <th< td=""><td></td><td></td><td></td><td></td><td></td><td></td><td></td><td></td><td></td><td></td><td>-</td><td></td><td></td><td></td><td>3</td><td>•</td><td></td><td>-</td><td>-</td><td>0</td><td></td></th<>											-				3	•		-	-	0	
LE MISS 124-16 18 3-5 600 0-0 000 0-0 000 2 3 5 4.1 3 0 1 1 0 6 1.1 SC UPSTATE 12-10-16 8 1-1 1.000 0-0 0.000 0-0 0.000 0 3 3 4.0 0 0 0 0 0 2 1 1 0 1 1 0 1 1 0 1 1 0 1 1 0											-				1	-	-	-		0	
SC UPSTATE 12-10-16 8 1-1 1.00 0-0 0.00 0-0 0.00 0 3 3 4.0 0				-							-	-	-		1	•	0	2	•	•	
NGWOOD 12-17-16 15 0-2 .000 0-0 .000 0-0 .000 3 6 9 4.5 1 0 2 1 1 0 1 0 1 0 1 0 1 0 1 0 1 0 1 1 0 1 1 0 1 1 0 1 1 0 1 1 0 1 1 0 1 1 0 1 1 0 1 1 0 1 1 0 1 1 0 1 0											-	-	-		-	-	1	1		-	
OUNT ST. MARY'S 12-21-16 13 0-0 .000 0-0 .000 0-2 .000 2 1 3 4.3 3 1 0 1 1 0 1 1 0 1 1 0 1 1 0 1 1 0 1 1 0 1 1 0 1 1 0 1 1 0 1 1 0 1 1 0 1 1 0 1 1 3 1 0 0 0 0 0 1 1 3 1 0 1 1 1 0 1 1 1 1 1 1 1 1 1 1 <td></td> <td></td> <td></td> <td>-</td> <td></td> <td></td> <td></td> <td></td> <td></td> <td></td> <td></td> <td>-</td> <td>-</td> <td></td> <td>-</td> <td>-</td> <td>-</td> <td>0</td> <td>0</td> <td>-</td> <td></td>				-								-	-		-	-	-	0	0	-	
TCU 12-29-16 14 0-0 .000 0-0 .000 0-0 .000 1 1 2 4.2 4 1 3 1 0 0 1.1 Kansas State 1-1-17 14 0-0 .000 0-0 .000 0-0 .000 0 1 1 3.9 1 0											-	-	-			0	-	1	1		
Kansas State 1-1-17 14 0-0 .000 0-0 .000 0-0 .000 0 1 1 3.9 1 0											-		-		•	1	-	1		-	
AYLOR 1-4-17 5 0-0 .000 0-0 .000 0 0 0 3.7 1 0 0 0 0 1 KLAHOMA 1-8-17 1 0-0 .000 0-0 .000 0 0 0 3.7 1 0 0 0 0 1 1 2 3.4 1 0 0 0 0 1 1 2 3.4 1 0 1 0 0 0 0 1 1 0 0 0 0 0 0 0 0 0 0 0 0 0 0 0 0 0 0 1 1 0 0 0 0 0 0 0 1 1 0 0 0 0 0 0 0 0 0 0 0 0 0 0 0 1 1 0 0 0 0 0 0 0 0 0 0 0 0 0 0													-		4	1	-	1			
KLAHOMA 1-8-17 1 0-0 .000 0-0 .000 0-2 .000 0 <th1< td=""><td></td><td></td><td></td><td></td><td></td><td></td><td></td><td></td><td></td><td></td><td>-</td><td></td><td></td><td></td><td>1</td><td>-</td><td>-</td><td>-</td><td>-</td><td>-</td><td>1.4</td></th1<>											-				1	-	-	-	-	-	1.4
Baylor 1-21-17 7 0-0 .000 0-0 .000 0-0 .000 1 1 2 3.4 1 0 1 0 0 0 1 Texas 1-29-17 12 2-5 .400 0-0 .000 0-1 .000 2 1 3 3.3 1 0 1 0 4 1. Oklahoma 2-7.17 26 0-3 .000 0-1 .000 0	BAYLOR			5							0	0	0		1	0	0	0	0	0	1.3
Texas 1-29-17 12 2-5 .400 0-0 .000 0-1 .000 2 1 3 3.3 1 0 1 1 0 4 1. Oklahoma 2-7.17 26 0-3 .000 0-1 .000 2 3 5 3.4 4 1 1 2 2 0 1. KLAHOMA STATE 2-11-17 1 0-0 .000 0-0 .000 0	OKLAHOMA										-	0	-		0	0	0	0	0	0	1.2
Oklahoma 2-7-17 26 0-3 .000 0-1 .000 0-0 .000 2 3 5 3.4 4 1 1 2 2 0 1.1 KLAHOMA STATE 2:11-17 1 0-0 .000 0-0 .000 0-0 .000 0	at Baylor	1-21-17		7	0-0	.000	0-0	.000	0-0	.000	1	1	2	3.4	1	0	1	0	0	0	1.1
KLAHOMA STATE 2:11-17 1 0-0 .000 0-0 .000 0 <t< td=""><td>at Texas</td><td>1-29-17</td><td></td><td></td><td>2-5</td><td>.400</td><td>0-0</td><td>.000</td><td>0-1</td><td>.000</td><td>2</td><td>1</td><td>3</td><td>3.3</td><td>1</td><td>0</td><td>1</td><td>1</td><td>0</td><td>4</td><td>1.3</td></t<>	at Texas	1-29-17			2-5	.400	0-0	.000	0-1	.000	2	1	3	3.3	1	0	1	1	0	4	1.3
ANSAS STATE 2-15-17 5 0-1 .000 0-0 .000 0 1 1 3.1 1 0 0 1 0 0 1 0 0 1 0 0 1 0 0 1 0 0 1 0 0 1 0 0 1 0 0 1 0 0 1 0 0 1 0 0 1 0 0 1 0 0 1 0 0 1 0 0 1 0 0 1 0 0 1 0 <t< td=""><td>at Oklahoma</td><td>2-7-17</td><td></td><td>26</td><td>0-3</td><td>.000</td><td>0-1</td><td>.000</td><td>0-0</td><td>.000</td><td>2</td><td>3</td><td>5</td><td>3.4</td><td>4</td><td>1</td><td>1</td><td>2</td><td>2</td><td>0</td><td>1.2</td></t<>	at Oklahoma	2-7-17		26	0-3	.000	0-1	.000	0-0	.000	2	3	5	3.4	4	1	1	2	2	0	1.2
Iowa State 2-18-17 1 0-0 .000 0-0 .000 0-0 .000 0 <t< td=""><td>OKLAHOMA STATE</td><td>2-11-17</td><td></td><td>1</td><td>0-0</td><td>.000</td><td>0-0</td><td>.000</td><td>0-0</td><td>.000</td><td>0</td><td>0</td><td>0</td><td>3.3</td><td>0</td><td>0</td><td>0</td><td>0</td><td>0</td><td>0</td><td>1.2</td></t<>	OKLAHOMA STATE	2-11-17		1	0-0	.000	0-0	.000	0-0	.000	0	0	0	3.3	0	0	0	0	0	0	1.2
CU 2-22-17 6 0-0 .000 0-0 .000 0-0 .000 0 2 2 3.0 0 0 0 0 0 1 1 Oklahoma State 2-25-17 3 0-0 .000 0-0 .000 0 0 0 0 0 0 0 0 0 1 1 ANSAS 2-27-17 * 8 0-1 .000 0-1 .000 0-0 .000 1 1 2 2.8 0 1 1 0 <td>KANSAS STATE</td> <td>2-15-17</td> <td></td> <td>5</td> <td>0-1</td> <td>.000</td> <td>0-0</td> <td>.000</td> <td>0-0</td> <td>.000</td> <td>0</td> <td>1</td> <td>1</td> <td>3.1</td> <td>1</td> <td>0</td> <td>0</td> <td>1</td> <td>0</td> <td>0</td> <td>1.1</td>	KANSAS STATE	2-15-17		5	0-1	.000	0-0	.000	0-0	.000	0	1	1	3.1	1	0	0	1	0	0	1.1
Oklahoma State 2-25-17 3 0-0 .000 0-0 .000 0-0 .000 0 0 0 2.8 1 0 0 0 0 1 1 ANSAS 2-27-17 * 8 0-1 .000 0-0 .000 1 1 2 2.8 0 1 1 0	at Iowa State	2-18-17		1	0-0	.000	0-0	.000	0-0	.000	0	0	0	3.0	0	0	0	0	0	0	1.0
ANSAS 2-27-17 * 8 0-1 .000 0-1 .000 0-0 .000 1 1 2 2.8 0 1 1 0 0 0 0.9 Oklahoma 3-4-17 19 1-1 1.000 0-0 .000 0-0 .000 1 1 2 2.8 3 2 2 2 2 2 1.1	TCU	2-22-17		6	0-0	.000	0-0	.000	0-0	.000	0	2	2	3.0	0	0	0	0	0	0	1.0
Oklahoma 3-4-17 19 1-1 1.000 0-0 .000 0-0 .000 1 1 2 2.8 3 2 2 2 2 1 .1	at Oklahoma State	2-25-17		3	0-0	.000	0-0	.000	0-0	.000	0	0	0	2.8	1	0	0	0	0	0	1.0
	KANSAS	2-27-17	*	8	0-1	.000	0-1	.000	0-0	.000	1	1	2	2.8	0	1	1	0	0	0	0.9
ntals 1 279 11-32 .344 0-3 .000 3-13 .231 25 47 72 2.8 38 8 22 16 8 25 1.0	vs Oklahoma	3-4-17		19	1-1	1.000	0-0	.000	0-0	.000	1	1	2	2.8	3	2	2	2	2	2	1.0
	Totals		1	279	11-32	.344	0-3	.000	3-13	.231	25	47	72	2.8	38	8	22	16	8	25	1.0

Games played: 26 Minutes/game: 10.7 Points/game: 1.0 FG Pct: 34.4 3FG Pct: 0.0 FT Pct: 23.1 Rebounds/game: 2.8 Assists/game: 0.3 Turnovers/game: 0.8 Assist/turnover ratio: 0.4 Steals/game: 0.3 Blocks/game: 0.6

Desiree Rhodes Conference Statistical Totals

			Total		3-Poin	t	F-Throw	S		Rebo	ounds								Scori	ng
Season	gp-gs	min/avg	fg-fga	pct	fg-fga	pct	ft-fta	pct	off	def	tot	avg	pf	fo	ast	to	blk	stl	pts	avg
2015-16 2016-17 TOTAL	12-0 13-1 25-1	85/7.1 103/7.9 188/7.5		.625 .200 .389	0-2	1.000 .000 .333	0-3	.500 .000 .200	7	16 11 27	23 18 41	1.9 1.4 1.6	14	0	2 3 5	7	2 5 7	4 2 6	4	1.0 0.3 0.6

Desiree Rhodes Career Statistical Totals

			Total		3-Poin					Rebo	unds								Scori	ng
Season	gp-gs	min/avg	fg-fga	pct	fg-fga	pct	ft-fta	pct	off	def	tot	avg	pf	fo	ast	to	blk	stl	pts	avg
2015-16	21-0	125/6.0	9-15	.600	1-1	1.000	2-6	.333	11	25	36	1.7	18	1	3	6	4	4	21	1.0
2016-17	26-1	279/10.7	11-32	.344	0-3	.000	3-13	.231	25	47	72	2.8	38	0	8	22	16	8	25	1.0
TOTAL	47-1	404/8.6	20-47	.426	1-4	.250	5-19	.263	36	72	108	2.3	56	1	11	28	20	12	46	1.0

Rhodes' Season Highs

U
Points6, 2x, last, Ole Miss (12/4/16)
Minutes25, at Oklahoma (2/7/17)
FGM3, 2x, last, Ole Miss (12/4/16)
FGA5, 4x, last, Iowa State (2/4/17)
FG%100.0%, 3x, last, vs. Oklahoma (3/4/17)
3FGMN/A
3FGA1, 3x, last, Kansas (2/27/17)
3FG%N/A
FTM2, Charleston Southern (11/12/16)
FTA4, Charleston Southern (11/12/16)
FT% 50.0%, 2x, last, High Point (11/27/16)
Rebounds 12, Charleston Southern (11/12/16)
Assists2, vs. Oklahoma (3/4/17)
Turnovers
Blocks
Steals

Rhodes' Career Highs

Points6, 2x, last, Ole Miss (12/4/16)
Minutes
FGM
FGA5, 4x, last, lowa State (2/4/17)
FG% 100.0%, 6x, last, vs. Oklahoma (3/4/17)
3FGM1, at Kansas (1/3/16)
3FGA1, 4x, last, Kansas (2/27/17)
3FG%100.0%, at Kansas (1/3/16)
FTM2, Charleston Southern (11/12/16)
FTA4, Charleston Southern (11/12/16)
FT% 50.0%, 2x, last, High Point (11/27/16)
Rebounds 12, Charleston Southern (11/12/16)
Assists2, vs. Oklahoma (3/4/17)
Turnovers
Blocks
Steals 4, at Kansas (1/3/16)





MARLENA SCHMIDT

Forward • 6-6• R-Fr. • Eighty Four, Pa.• Ringgold

Major: Undergraduate Studies • Big 12 Commissioner's Honor Roll

2016-17 Highlights: Made her collegiate debut against Morehead State (Nov. 30), logging one minute of action...Registered a rebound in seven minutes played against USC Upstate (Dec. 10)...Grabbed a rebound in the win over Longwood (Dec. 17)... Netted two rebounds in six minutes against Mount St. Mary's (Dec. 21)...Played two minutes vs. Iowa State (Feb. 4)...Saw a minute of action against Oklahoma State (Feb. 11)...Logged a minute of action vs. Kansas (Feb. 27).

Marlena Schmidt 2016-17 Game-By-Game

				Tota			Rebou	nds												
Opponent	Date	gs	min	fg-fga	pct	3fg-fga	pct	ft-fta	pct	off	def	tot	avg	pf	а	t/o	blk	stl	pts	avg
MOREHEAD STATE	11-30-16		1	0-0	.000	0-0	.000	0-0	.000	0	0	0	0.0	0	0	0	0	0	0	0.0
USC UPSTATE	12-10-16		7	0-1	.000	0-0	.000	0-0	.000	0	1	1	0.5	1	0	0	0	0	0	0.0
LONGWOOD	12-17-16		1	0-0	.000	0-0	.000	0-0	.000	0	1	1	0.7	0	0	0	0	0	0	0.0
MOUNT ST. MARY'S	12-21-16		6	0-0	.000	0-0	.000	0-0	.000	1	1	2	1.0	0	0	1	0	0	0	0.0
IOWA STATE	2-4-17		2	0-0	.000	0-0	.000	0-0	.000	0	0	0	0.8	0	0	0	0	0	0	0.0
OKLAHOMA STATE	2-11-17		1	0-0	.000	0-0	.000	0-0	.000	0	0	0	0.7	1	0	0	0	0	0	0.0
KANSAS	2-27-17		1	0-0	.000	0-0	.000	0-0	.000	0	0	0	0.6	0	0	0	0	0	0	0.0
Totals		0	19	0-1	.000	0-0	.000	0-0	.000	1	3	4	0.6	2	0	1	0	0	0	0.0

Games played: 7 Minutes/game: 2.7 FG Pct: 0.0 Rebounds/game: 0.6 Turnovers/game: 0.1

Marlena Schmidt Conference Statistical Totals

			Total		3-Point		F-Throw	s	Rebounds									Scori	ng	
Season	gp-gs	min/avg	fg-fga	pct	fg-fga	pct	ft-fta	pct	off	def	tot	avg	pf	fo	ast	to	blk	stl	pts	avg
2016-17	3-0	4/1.3	0-0	.000	0-0	.000	0-0	.000	0	0	0	0.0	1	0	0	0	0	0	0	0.0
TOTAL	3-0	4/1.3	0-0	.000	0-0	.000	0-0	.000	0	0	0	0.0	1	0	0	0	0	0	0	0.0

Marlena Schmidt Career Statistical Totals

			Total		3-Point	3-Point F-Throws Rebounds						nrows Rebounds					Scoring			
Season	gp-gs	min/avg	fg-fga	pct	fg-fga	pct	ft-fta	pct	off	def	tot	avg	pf	fo	ast	to	blk	stl	pts	avg
2016-17	7-0	19/2.7	0-1	.000	0-0	.000	0-0	.000	1	3	4	0.6	2	0	0	1	0	0	0	0.0
TOTAL	7-0	19/2.7	0-1	.000	0-0	.000	0-0	.000	1	3	4	0.6	2	0	0	1	0	0	0	0.0

Schmidt's Season Highs

Points	N/A
Minutes	7, USC Upstate (12/10/16)
FGM	N/A
FGA	1, USC Upstate (12/10/16)
FG%	N/A
3FGM	N/A
3FGA	N/A
3FG%	N/A
FTM	N/A
FTA	N/A
FT%	N/A
Rebounds	2, Mount St. Mary's (12/21/16)
Assists	N/A
Turnovers	1, Mount St. Mary's (12/21/16)
Blocks	N/A
Steals	N/A

Schmidt's Career Highs

PointsN/A	4
Minutes	5)
FGMN/#	4
FGA1, USC Upstate (12/10/16	5)
FG%N/A	4
3FGMN/#	4
3FGAN/#	4
3FG%N/A	4
FTMN/#	4
FTAN/#	4
FT%N/#	4
Rebounds2, Mount St. Mary's (12/21/16	5)
AssistsN/A	4
Turnovers 1, Mount St. Mary's (12/21/16	5)
BlocksN/A	4
StealsN/A	4





NIA STAPLES

Guard • 5-9 • Fr. • Cincinnati, Ohio • Lakota West Major: Sport and Exercise Psychology • Big 12 Commissioner's Honor Roll

Prior to WVU: Lettered four years at Lakota West High in Cincinnati, Ohio, under coach Andy Fishman...Rated as a the nation's No. 27 point guard by ESPN HoopGurlz...Finished her high school career with 1,270 points, 400 rebounds, 209 steals and a program-record 268 assists...Guided Lakota West to a 93-13 record during her four years; including a 38-game win streak... Averaged 16.9 points, 5.5 rebounds, 2.5 steals and 2.4 assists per game as a senior...Shot at a 51.6 percent clip from the field and 37.1 percent from behind the three-point line as a senior...Selected as the 2016 Associated Press Ohio co-Player of the Year...Tabbed the 2016 Sportswoman of the Year by the Ohio-Northern Kentucky Women's Sports Association...Selected as the Cincinnati Enquirer's 2016 Girl's Basketball Player of the Year...2016 Greater Miami Conference Player of the Year.

Nia Staples 2016-17 Game-By-Game

Stapl	es'	Season	Highs
Deter			

L	Points
L	Minutes
L	FGM
L	FGA
- 11	FG%
L	3FGM
	3FGA
	3FG%
L	FTM
L	FTA
11	FT%
11	Rebounds
Ш	Assists
11	Turnovers
11	Blocks
Ш	Steals
L	016013

Staples' Career Highs

Points
Minutes
FGM
FGA
FG%
3FGM
3FGA
3FG%
FTM
FTA
FT%
Rebounds
Assists
Turnovers
Blocks
Steals

Nia Staples Conference Statistical Totals

Nia Staples Career Statistical Totals

43





BAILEY THOMAS

Guard • 5-9• Fr. • Rochester Hills, Mich. • Centennial (Nev.)

Major: Multidisciplinary Studies • Big 12 Commissioner's Honor Roll

2016-17 Highlights: Connected on a three-pointer and collected a steal in her collegiate debut against Charleston Southern (Nov. 12)...Made two free throws in the win vs. Howard (Nov. 15)...Had a pair of steals in nine minutes of action against Coppin State (Nov. 19)...Handed out an assist in three minutes against Morehead State (Nov. 30)...Collected a steal in seven minutes played vs. USC Upstate (Dec. 10)...Scored four points, dished out two assists, grabbed a rebound, blocked a shot and collected a steal in eight minutes vs. Longwood (Dec. 17)...Made a free throw in 10 minutes against Mount St. Mary's (Dec. 21)...Logged two minutes against Baylor (Jan. 4)...Saw less than a minute of action against Oklahoma (Jan. 8)...Played one minute vs. Iowa State (Feb. 4)...Logged one minute vs. Oklahoma (March 4).

Bailey Thomas 2016-17 Game-By-Game

				Tota		3-Point	ers	Free th	rows		Rebou	nds								
Opponent	Date	gs i	min	fg-fga	pct	3fg-fga	pct	ft-fta	pct	off	def	tot	avg	pf	а	t/o	blk	stl	pts	avg
CHARLESTON SOUTHER	11-12-16		9	1-4	.250	1-3	.333	0-0	.000	1	0	1	1.0	2	0	0	0	1	3	3.0
HOWARD	11-15-16		5	0-0	.000	0-0	.000	2-2	1.000	0	0	0	0.5	0	0	0	0	0	2	2.5
COPPIN STATE	11-19-16		9	0-2	.000	0-2	.000	0-0	.000	0	0	0	0.3	3	0	1	0	2	0	1.7
MOREHEAD STATE	11-30-16		3	0-0	.000	0-0	.000	0-0	.000	0	0	0	0.3	1	1	0	0	0	0	1.3
USC UPSTATE	12-10-16		7	0-1	.000	0-1	.000	0-0	.000	0	0	0	0.2	0	0	0	0	1	0	1.0
LONGWOOD	12-17-16		8	1-4	.250	0-2	.000	2-2	1.000	0	1	1	0.3	1	2	0	1	1	4	1.5
MOUNT ST. MARY'S	12-21-16		10	0-0	.000	0-0	.000	1-2	.500	0	0	0	0.3	1	0	0	0	0	1	1.4
BAYLOR	1-4-17		2	0-0	.000	0-0	.000	0-0	.000	0	0	0	0.3	0	0	0	0	0	0	1.3
OKLAHOMA	1-8-17		0	0-0	.000	0-0	.000	0-0	.000	0	0	0	0.2	0	0	0	0	0	0	1.1
IOWA STATE	2-4-17		1	0-0	.000	0-0	.000	0-0	.000	0	0	0	0.2	0	0	0	0	0	0	1.0
OKLAHOMA STATE	2-11-17		1	0-0	.000	0-0	.000	0-0	.000	0	0	0	0.2	0	0	0	0	0	0	0.9
at Iowa State	2-18-17		1	0-1	.000	0-0	.000	0-0	.000	0	0	0	0.2	0	0	0	0	0	0	0.8
KANSAS	2-27-17		1	0-0	.000	0-0	.000	0-0	.000	0	0	0	0.2	0	0	0	0	0	0	0.8
vs Oklahoma	3-4-17		1	0-0	.000	0-0	.000	0-0	.000	0	0	0	0.1	0	0	0	0	0	0	0.7
Totals		0	58	2-12	.167	1-8	.125	5-6	.833	1	1	2	0.1	8	3	1	1	5	10	0.7

Games played: 14 Minutes/game: 4.1 Points/game: 0.7 FG Pct: 16.7 3FG Pct: 12.5 FT Pct: 83.3 Rebounds/game: 0.1 Assists/game: 0.2 Turnovers/game: 0.1 Assist/turnover ratio: 3.0 Steals/game: 0.4 Blocks/game: 0.1

Bailey Thomas Conference Statistical Totals

			Total		3-Point		F-Throw	's		Rebo	unds								Scori	ng
Season	gp-gs	min/avg	fg-fga	pct	fg-fga	pct	ft-fta	pct	off	def	tot	avg	pf	fo	ast	to	blk	stl	pts	avg
2016-17	6-0	6/1.0	0-1	.000	0-0	.000	0-0	.000	0	0	0	0.0	0	0	0	0	0	0	0	0.0
TOTAL	6-0	6/1.0	0-1	.000	0-0	.000	0-0	.000	0	0	0	0.0	0	0	0	0	0	0	0	0.0

Bailey Thomas Career Statistical Totals

			Total		3-Point		F-Throw	s	Rebounds								Scori	ng		
Season	gp-gs	min/avg	fg-fga	pct	fg-fga	pct	ft-fta	pct	off	def	tot	avg	pf	fo	ast	to	blk	stl	pts	avg
2016-17	14-0	58/4.1	2-12	.167	1-8	.125	5-6	.833	1	1	2	0.1	8	0	3	1	1	5	10	0.7
TOTAL	14-0	58/4.1	2-12	.167	1-8	.125	5-6	.833	1	1	2	0.1	8	0	3	1	1	5	10	0.7

Thomas' Season Highs

.......
Points 4, Longwood (12/17/16)
Minutes 10, Mount St. Mary's (12/21/16)
FGM1, 2x, last, Longwood (12/17/16)
FGA4, 2x, last, Longwood (12/17/16)
FG% 25.0%, 2x, last, Longwood (12/17/16)
3FGM 1, Charleston Southern (11/12/16)
3FGA 3, Charleston Southern (11/12/16)
3FG%33.3%, Charleston Southern (11/12/16)
FTM2, 2x, last, Longwood (12/17/16)
FTA 2, 3x, last, Mount St. Mary's (12/21/16)
FT%100.0%, 2x, last, Longwood (12/17/16)
Rebounds1, 2x, last, Longwood (12/17/16)
Assists 2, Longwood (12/17/16)
Turnovers
Blocks 1, Longwood (12/17/16)
Steals2, Coppin St. (11/19/16)

Thomas' Career Highs

Points 4, Longwood (12/17/16))
Minutes 10, Mount St. Mary's (12/21/16))
FGM1, 2x, last, Longwood (12/17/16))
FGA4, 2x, last, Longwood (12/17/16))
FG% 25.0%, 2x, last, Longwood (12/17/16))
3FGM1, Charleston Southern (11/12/16))
3FGA)
3FG%33.3%, Charleston Southern (11/12/16))
FTM2, 2x, last, Longwood (12/17/16))
FTA 2, 3x, last, Mount St. Mary's (12/21/16))
FT%100.0%, 2x, last, Longwood (12/17/16))
Rebounds1, 2x, last, Longwood (12/17/16))
Assists 2, Longwood (12/17/16))
Turnovers 1, Coppin St. (11/19/16))
Blocks 1, Longwood (12/17/16))
Steals2, Coppin St. (11/19/16))



XII

WEST

VIRGINI A

ALL-AMERICA CANDIDATE

PERSONAL

- Hometown: Atlanta, Ga.
- Height: 5-10
- Class: Sophomore
- Position: Guard
- Major: Multidisciplinary Studies

MARTIN NOTABLES

- Team Co-Captain
- 2017 All-Big 12 First Team
- Big 12 Conference Player of the Week (Feb. 13)
- NCAA Starting Five (Feb. 14)
- 2016 Savannah Invitational MVP
- 2016 Savannah Invitational All-Tournament Team
- 2016 Big 12 Freshman of the Year
- 2016 Big 12 All-Freshman Team
- 2016 USBWA National Freshman of the Year Finalist
- 2016 Waco Tribune All-Freshman Team
- Big 12 Commissioner's Honor Roll
- Garrett Ford Academic Honor Roll

STATISTICALLY SPEAKING

- Her 17.9 points per game are second in the Big 12.
- Averaging 1.8 steals per game, which is fourth in the league.
- Ranks fifth in the league with a 79.8 free throw percentage.
- Seventh in the Big 12 with 2.1 three-pointers per game.
- Has tallied 916 points and 127 assists in 66 career games.
- Third on WVU's sophomore list with 554 points.
- Her 65 three-pointers are sixth on WVU's sophomore list.
- Reached double-figure scoring in 29 of 31 games this season
- Scored a career-high 35 points at Oklahoma (Feb. 7), ranking as the second-best single-game performance by a West Virginia sophomore.
- Netted 30 points against Oklahoma State (Feb. 11), becoming the first Mountaineer since Meg Bulger in 2005 to score 30 or more points in back-to-back games
- Had first career double-double with 18 points and 11 rebounds in the win over No. 20 Oklahoma (Jan. 8).

WHAT THEY'RE SAYING

"She's an incredible player. She comes from a great high school program, and has really expanded her game since she's come here. She's done a great job of taking her game to a new level."
 Ole Miss Head Coach Matt Insell

65-180

MARTIN CAREER STATS



WF

PERSONAL

- Hometown: Pittsburgh, Pa.
- Height: 6-5
- Class: Senior
- Position: Center
- Major: Bachelor's in pyschology/communications (Graduate)

MONTGOMERY NOTABLES

- Team Co-Captain
- Big 12 All-Academic First Team
- 2017 & 2016 Big 12 All-Defensive Team
- 2017 All-Big 12 Honorable Mention
- Three-Time WVU Student-Athlete of the Week
- NCAA Weekly Starting Five (Dec. 7)
- 2016 All-Big 12 Second Team
- Big 12 Commissioner's Honor Roll
- Garrett Ford Academic Honor Roll

STATISTICALLY SPEAKING

- Second all-time at WVU with 319 career blocks.
- Fourth all-time in the Big 12 in career blocks.
- Leads the Big 12 with a 68.2 field goal percentage.
- Ranks 12th in the NCAA with 2.8 blocks per game.
- On track to set school record with a career 59.9 field goal percentage.
- Fourth all-time at WVU with 905 career rebounds.
- Fourth all-time at WVU with 313 career offensive boards.
- Second in rebounding in the Big 12 with 9.0 boards per game.
- Her 3.3 offensive rebounds per game are third in the Big 12.
- Currently fourth in the Big 12 with 5.8 defensive rebounds per game.
- Her 19 career double-doubles are seventh-most all-time at WVU and the most for a Mountaineer since 1999.
- Montgomery's 17/18 performance against Charleston Southern is the best for a Mountaineer since Donna Abbott inked 22 points and grabbed 19 rebounds against Rutgers Feb. 1991.
- Montgomery tallied a career-high 23 points, grabbed 18 rebounds and blocked six shots against Morehead State on Nov. 30. She joined Georgeann Wells (1984) as the only Mountaineers to score 20+, rebound 18+ and block 5+ in a game.
- Voted as the NCAA's Toughest Defender by HeroSports.com.

.392 111 183 .679 85 199 .718 101 179 .603 313 592

78 80

88

287 348

0-0 0-0 0-0 0-0 0-0

000

56-78 144-239

MONTGOMERY CAREER STATS

146-214 682

	EST VIRGINIA MOUNTAINEERS 16-17 Record: 21-10, 8-10 BIG	12 Tynice MARTIN TIE-né KRYSTALINE McCUNE CHRIS- LANAY Montgomery Lub-N	E-shuh uh ece tuh-lynn mih-CYO AY	Assistant Oseshul astar Davis
	nkings: NR (AP)/NR (Coaches)		H-nuh mull-DRO IGH-uh h-ray EE h	Operations/Asst. to HC: Patrick Biondo Video Coordinator: Craig Carey Coordinator of Player Development: Lauren Reda
$ \begin{array}{ c c c c c c c c c c c c c c c c c c c$				
	Alexis BREWER	1	3FG FT 44.6 70.0	Academic All-Big 12 Second Team Leads Big 12 with 44.6% 3-PT FG percentage
2	Guard, 5-9, So1L Buffalo, Ky./Bardstown	Career 5.2 1.5 1.3 41.4 Season: Pts: 16 Reb: 5 Ast: 5 Career: Pts: 16 Reb: 5 Ast: 5		Made at least one 3-PTR in last 10 of last 11 GMs Tallied 7 points vs. Oklahoma (March 4) Finished with 7 PTs and 4 REBs vs. Kansas
4	Nia STAPLES Guard, 5-9, FrHS Cincinnati, Ohio/Lakota West	Season	3FG FT	 Averaged 16.9 ppg, 5.5 rpg, 2.5 spg and 2.4 apg at Lakota West '16 AP Ohio co-Player of the Year '16 Sports Woman of the Year by Ohio-Northern
		Season: Pts: Reb: Ast: PPG RPG APG FG	3FG FT	Kentucky Women's Sports Association Unanimous All-Big 12 First Team
5	Tynice MARTIN Guard, 5-10, So1L Atlanta, Ga./SW Atlanta Christian Aca.	Season 17.9 4.2 2.4 40.7 Career 13.9 3.7 1.9 40.6 Season: Pts: 35 Reb: 11 Ast: 7 Career: Pts: 35 Reb: 11 Ast: 7	36.1 79.8 32.1 80.1	 2nd in Big 12 with 17.9 points per game 3rd on WVU sophomore scoring list (554) Made 5+ FGs and scored 15+ in last 5 GMs Netted 21 points in win over Oklahoma (March 4)
	Teana MULDROW	PPG RPG APG FG	3FG FT	All-Big 12 Honorable Mention
	Forward, 6-1, Jr2L East Orange, N.J./East Orange	Season 14.9 8.5 2.7 48.7 Career 10.5 6.0 1.5 44.5 Season: Pts: 25 Reb: 15 Ast: 7 Career: Pts: 25 Reb: 15 Ast: 7	38.2 79.0 36.1 69.3	 Became 33rd Mountaineer to reach 1,000-PT club Reached double-figures in last 8 games Tallied 19 PTs and 8 REBs vs. Oklahoma vs. TcU (Feb. 22), had CH 25 PTs and 14 REBs
	Chania RAY	PPG RPG APG FG Season 8.5 4.0 6.1 33.9	3FG FT 28.9 83.1	Academic All-Big 12 Second Team Leads Big 12 & 22nd in NCAA with 6.1 APG
12	Guard, 5-8, Jr1L Alexandria, Va./Florida State	Career 6.8 3.1 4.4 32.8 Season: Pts: 23 Reb: 7 Ast: 11 Career: Pts: 23 Reb: 7 Ast: 11	28.3 73.3	Dished out 5+ ASTs in last 10 games Inked 10 ASTs and 6 PTs vs. Oklahoma (March 4) Tallied 11 PTs and had 5 REBS vs. Kansas
	Kristina KING	PPG RPG APG FG Season 7.0 4.8 0.7 53.5	3FG FT 0.0 51.5	 Grabbed 2+ rebounds in last 6 games Finished with 2 PTs, 3 REBs and 2 ASTs vs. OU
13	Forward, 6-3, JrTR Mebane, N.C./Gulf Coast State			 Scored 13 PTs and had 5 REBs vs. Kansas Tallied 14 PTs and 5 REBs at TCU (Dec. 29)
		Season: Pts: 16 Reb: 10 Ast: 4 PPG RPG APG FG	3FG FT	 Matched SH 16 PTs & had SH 9 REBs vs. Ole Miss Logged one minute vs. Oklahoma (March 4)
14	Bailey THOMAS Guard, 5-9, FrHS Rochester Hills, Mich./Centennial (Nev.)	Season 0.7 0.1 0.2 16.7	12.5 83.3	 Played SH 10 mins vs. Mount St. Mary's Scored SH 4 PTS and had 2 ASTs vs. Longwood Made collegiate debut vs. Charleston Southern
		Season: Pts: 4 Reb: 1 Ast: 2 PPG RPG APG BPG	FG FT	(Nov. 12), hitting a trey and grabbing a reboundBig 12 All-Defensive Team
15	Lanay MONTGOMERY Center, 6-5, Sr3L		68.2 71.8 59.9 60.3	All-Big 12 Honorable MentionLeads the Big 12 with a 68.2 FG%
	Pittsburgh, Pa./Aca. of the Holy Cross	Season: Pts: 23 Reb: 18 Blk: 7 Career: Pts: 23 Reb: 24 Blk: 9		4th at WVU 319 career BLKs & 4th with 905 REBs Inked 12 PTs and 7 REBs vs. Oklahoma (March 4)
	Desiree RHODES	PPG RPG APG BPG Season 1.0 2.8 0.3 0.6		 Academic All-Big 12 Second Team Had 2 PTs, CH 2 ASTs, 2 STLS & 2 REBs vs. OU
20	Post, 6-1, Sr1L	Career 1.0 2.3 0.2 0.4 Season: Pts: 6 Reb: 12 Blk: 3	42.6 26.3	 Had 5 REBs, 2 BLKs and 2 STLs at Oklahoma Led WVU with 9 REBS in the win over Longwood
	Aurora, III./Wabash Valley College	Career: Pts: 6 Reb: 12 Blk: 3 PPG RPG APG FG	3FG FT	Grabbed CH 12 REBs in win over Charleston So. Academic All-Big 12 First Team
	Katrina PARDEE Guard, 5-9, So1L		36.4 82.8	 Made 5-of-8 and had 13 PTs vs. Oklahoma Had 6 PTs and 4 REBs at Oklahoma State (Feb. 25)
22	Cedar Park, Texas/Vista Ridge	Season: Pts: 17 Reb: 6 Ast: 10 Career: Pts: 19 Reb: 6 Ast: 10		 Netted 12 PTs & had a CH 80% 3-PTFG% vs. OSU Netted SH 17 PTs and CH 6 REBs vs. Coppin St.
00	Aisha EDWARDS Guard, 5-8, JrTR		3FG FT	NJCAA Second Team All-America Averaged 14.4 ppg, 5.8 apg and 3.3 rpg at Chipola Junior College
23	Boca Raton, Fla./Chipola JC	Season: Pts: Reb: Ast:		Previously played with Miami (Fla.) before playing at Chipola JC in 2015-16
	Anja MARTIN		3FG FT 37.5 35.3	 Played four minutes vs. Oklahoma (March 4) Made 2-of-3 and finished with 4 PTs vs. TCU
<u>24</u>	Forward/Guard, 5-11, So1L San Antonio, Texas/John Paul Stevens	Career 1.1 0.8 0.2 34.8 Season: Pts: 8 Reb: 4 Blk: 1 Career: Pts: 8 Reb: 4 Blk: 1 East 1 East 2 Blk: 1 East 2 East 2 <theast 2<="" th=""> <theast 2<="" th=""> <theast 2<="" th=""></theast></theast></theast>	30.0 42.9	Tallied 4 PTs, 2 REBs and an AST at TCU (Dec. 29) Netted CH 8 PTs and 4 REBs in win over CSU (Nov. 12)
	Marlena SCHMIDT		3FG FT 0.0 0.0	 Logged one minute vs. Kansas (Feb. 27) Grabbed a rebound in 2 MINs vs. Iowa State
45	Forward, 6-6, FrRS Eighty Four, Pa./Ringgold			Collected SH 2 REBs vs. Mount St. Mary's Grabbed a rebound in win over USC Upstate
		Season: Pts: 0 Reb: 2 Ast: 0 PPG RPG APG FG	3FG FT	 Redshirted during the 2015-16 season Averaged 9.5 points and 8.5 rebounds as a senior
55	Krystaline McCUNE Forward, 6-4, FrHS Louisville, Ky./duPont Manual	Season		at duPont Manual • Suffered a knee injury during the Kentucky State Tournament as a senior
		Season: Pts: Reb: Ast:		

2016-17 WVU PHOTO ROSTER

