

WOMEN'S BASKETBALL

WVU ATHLETIC COMMUNICATIONS PO Box 877 | Morgantown, WV 26507-0877 304.293.2821

WVVUSPCRTS.com

2016-17 SCHEDULE/RESULTS

OVERALL:	15-5
BIG 12:	3-5
HOME:	10-2
AWAY:	2-3
NEUTRAL:	3-0

DATE	OPPONENT	TIME/RESULT
<u>Oct. 31</u>	Concord (exh.)	W, 104-48
<u>Nov. 12</u>	Charleston Southern	W, 88-38
<u>Nov. 15</u>	Howard	W, 95-49
<u>Nov. 19</u>	Coppin State	W, 69-39
<u>Nov. 22</u>	vs. North Carolina A&T ^	W, 80-64
<u>Nov. 23</u>	vs. East Carolina ^	W, 79-47
<u>Nov. 24</u>	vs. Auburn ^	W, 56-52
Nov. 27	High Point	W, 82-59
Nov. 30	Morehead State	W, 94-53
Dec. 4	Ole Miss ^{&} (Nexstar)	W, 66-61
Dec. 10	USC Upstate	W, 91-33
Dec. 17	vs. Longwood #	W, 107-40
Dec. 21	Mount St. Mary's	W, 77-45
Dec. 29	at TCU *	W, 83-61
Jan. 1	at K-State [*] (Cox Kansas)	L, 86-71
Jan. 4	#2 Baylor (FS2)	L, 91-56
Jan. 8	#20/24 Oklahoma (FS1)	W, 83-73
Jan. 11	at Texas Tech * (FCS Pacific)	L, 75-66
Jan. 14	#16/17 Texas	L, 73-63
Jan. 18	at Kansas [*] (ESPN3)	W, 62-51
Jan. 21	at #2/2 Baylor * (FSN)	L, 79-73
Jan. 25	Texas Tech	7:00 p.m.
Jan. 29	at #12/13 Texas (FS1)	4:00 p.m.
Feb. 4	Iowa State	12:00 p.m.
Feb. 7	at Oklahoma [*] (FCS Central)	8:00 p.m.
Feb. 11	Oklahoma State [*]	6:30 p.m.
Feb. 15	K-State (ROOT SPORTS)	7:00 p.m.
Feb. 18	at Iowa State *	1:00 p.m.
Feb. 22	TCU	7:00 p.m.
Feb. 25	at Oklahoma State *	6:00 p.m.
Feb. 27	Kansas [*] (ROOT SPORTS)	7:00 p.m.
	Phillips 66 Big 12 Champ	

^ Savannah Invitational (Savannah, Ga.)

& SEC/Big 12 Challenge

Played in Charleston, W.Va.

* Big 12 Conference Game

+ Phillips 66 Big 12 Championship (Oklahoma City, Okla.) All times Eastern • Dates and times subject to change

MEDIA CONTACT:

Russell Luna/Associate Director
Email: Russell.Luna@mail.wvu.edu
Office: (304) 293-2821
Cell: (304) 290-6236

GAME 21 // #22/22 WEST VIRGINIA vs. TEXAS TECH

WED., JAN. 25, 2017 | 7 P.M. ET | WVU COLISEUM (14,000) | MORGANTOWN, W.VA.



TEXAS TECH

GAME INFORMATION



#22/22 WEST VIRGINIA

Ranking (AP/Coaches)22/22
2016-17 Record 15-5, 3-5 Big 12
Head Coach Mike Carey
16th Season at WVU337-176 (.657)
29th Season Overall625-278 (.692)
Scoring LeaderT. Martin, 17.8 ppg
Rebounding Leader Montgomery, 9.8 rpg
Assists Leader Ray, 6.2 apg
Steals Leader T. Martin, 2.2 spg
Blocks Leader Montgomery, 3.5 bpg

THE TREND

MOUNTAINEERS RISE IN POLLS



Ranking (AP/Coaches)NR/NR 2016-17 Record 11-7, 3-4 Big 12 Head Coach Candi Whitaker 4th Season at TTU....... 45-65 (.409) 8th Season Overall 122-158 (.436) Scoring Leader Caldwell, 16.3 ppg Rebounds Leader Caldwell, 16.3 apg Steals Leader Caldwell, 4.3 apg Steals Leader Two, tied at 1.1 spg Blocks Leader Brewer, 1.6 bpg

> Despite a tough, 79-73, loss at No. 2 Baylor on Saturday, West Virginia climbed to No. 22 in the Associated Press Top 25 Poll and USA TODAY Coaches polls this week.

WEST VIRGINIA'S PROBABLE STARTERS

Р#	Name	Ht.	CI.	Hometown	PPG	RPG	FG%	3FG%	Other Stat
	Chania RAY	5-8	Jr.	Alexandria, Va.	9.1	3.9	34.5	29.3	6.2 APG
G 5	Tynice MARTIN	5-10	So.	Atlanta, Ga.	17.8	4.1	41.0	34.2	2.2 SPG
G 22	Katrina PARDEE	5-9	So.	Cedar Park, Texas	6.6	2.2	38.2	34.8	1.3 3PTPG
F 11	Teana MULDROW	6-1	Jr.	East Orange, N.J.	14.4	8.0	48.4	39.2	1.5 SPG
C 15	Lanay MONTGOMERY	6-5	Sr.	Pittsburgh, Pa.	12.0	9.8	69.9	0.0	3.5 BPG

QUICK HITTERS

- No. 22/22 West Virginia (15-5, 3-5) and Texas Tech (11-7, 3-4) conclude the regularseason series on Wednesday. The Lady Raiders won, 75-66, on Jan. 11 in Lubbock.
- After a 10-point start for WVU, TTU outscored the Mountaineers, 40-18, in the second and third quarters. WVU used a 21-4 run in the fourth to tie the game, but fell short.
- The Mountaineers are coming off a 79-73 loss at No. 2 Baylor. WVU scored the most points this season against the Lady Bears and held BU to its lowest margin of victory in a Big 12 game. Junior Teana Muldrow led the way with 20 points and eight rebounds.
- WVU ranks in the top 30 nationally in seven statistical categories, including third nationally with 6.8 blocked shots per game and 12th in field goal percentage defense (34.6%).
- Lanay Montgomery leads the nation with her 69.9 field goal percentage and is sixth in the NCAA with 3.5 blocks per game.
- Excluding Baylor and Texas, WVU is 8-0 at home the last two seasons vs. Big 12 teams.



STATISTICAL COMPARISONS

	WVU	TTU
Scoring	1541	
Per Game		
Scoring Margin	+18.6	+6.6
Scoring Defense		
Field Goals-Att		
Field Goal %	461	442
Field Goal Defense	346	369
3-Pt FG-Att	129-372	116-295
3-Pt FG %	347	393
3-Pt FG Per Game.	6.5	6.4
3-Pt FG Defense	272	241
Free Throws	278-402	188-275
FT Percentage	692	684
FT Made Per Game	13.9	10.4
Rebounds	865	712
Per Game	43.2	39.6
Margin	+8.2	0.6
Assists	328	227
Per Game	16.4	12.6
Turnovers	328	258
Per Game	16.4	14.3
Margin	+0.7	1.2
Assist/TO Ratio	1.0	0.9
Steals	184	118
Per Game	9.2	6.6
Blocks	136	93
Per Game		
Win/Loss Streak	L1	L2

SERIES HISTORY

SERIES TIED, 5-5

In Morgantown: Series tied, 2-2
In Lubbock: TTU leads, 3-2
At Netural Site: WVU leads, 1-0

Last Five Meetings:

Jan. 11, 2017 - L, 75-66 - Lubbock
Feb. 2, 2016 - W, 69-42 - Lubbock
Jan. 9, 2016 - W, 79-57 - Morgantown
March 6, 2015 - W, 59-40 - Dallas
Jan. 28, 2015 - L, 73-57 - Lubbock

SCOUTING TEXAS TECH

• Texas Tech (11-7, 3-4) has lost three of its last four, including a 77-57 loss to No. 12 Texas on Saturday.

• The Lady Raiders won the previous matchup with WVU, 75-66, on Jan. 11. TTU is seeking to sweep the regular-season series with West Virginia for the third time. Tech swept the series in 2013 and 2015, while WVU swept the series in 2014 and 2016.

• Texas Tech leads the country with a 24.1 three-point field goal percentage defense and is 12th nationally with fewest fouls per game (13.6).

• The Lady Raiders are seeking their first road win this season and the first since upending Kansas, 69-58, on Feb. 27, 2016.

• Reece' Caldwell leads the Lady Raiders with 16.3 points, 51 3-pointers and 77 assists. Arella Guirantes follows with 12.3 ppg. Jada Terry is averaging 11.5 ppg and paces the team with 6.7 rebounds per game.

2016-17 NUMERICAL ROSTER & PRONUNCIATIONS



	NI		Design and the	D		M	Here is a (Dec. is a Octored
ŀ	No. Name		Pronunced	Pos.	HT	<u> </u>	Hometown/Previous School
	2 Alexis B	rewer		G	5-9	So.	Buffalo, Ky./Bardstown
	4 Nia Stap	les	NEE-uh	G	5-9	Fr.	Cincinnati, Ohio/Lakota West
	5 Tynice M	lartin	TIE-neece	G	5-10	So.	Atlanta, Ga./SW Atlanta Christian Aca.
	11 Teana M	uldrow	tee-AH-nuh MULL-dro	ohF	6-1	Jr.	East Orange, N.J./East Orange
	12 Chania F	Ray	shuh-NYE-uh	G	5-8	Jr.	Alexandria, Va./Florida State
	13 Kristina	King		F	6-3	Jr.	Mebane, N.C./Gulf Coast State
	14 Bailey Tl	nomas		G	5-9	Fr.	Rochester Hills, Mich./Centennial (Nev.)
	15 Lanay Mo	ntgomery	luh-NAY	C	6-5	Sr.	Pittsburgh, Pa./Aca. of the Holy Cross
	20 Desiree	Rhodes	DEZ-uh-ray	P	6-1	Sr.	Aurora, III./Wabash Valley College
	22 Katrina F	Pardee	par-DEE	G	5-9	So.	Cedar Park, Texas/Vista Ridge
	23 Aisha Ec	lwards	eye-EE-shuh	G	5-8	Jr.	Boca Raton, Fla./Chipola College
	24 Anja Ma	rtin	ANN-juh	F/G	5-11	So.	San Antonio, Texas/John Paul Stevens
	34 Theresa	Ekhelar*	EK-hel-ARR	С	6-6	So.	Woodbridge, N.J./Ohio State
	45 Marlena S	Schmidt		F	6-6	r-Fr.	Eighty Four, Pa./Ringgold
	55 Krystaline	McCune	CHRIS-tuh-lynn mih-CYOOI	NF	6-4	Fr.	Louisville, Ky./duPont Manual

55 Krystaline Miccune UHKIS-tun-lynn min-cituun F 6-4 Fr.

* - Must sit out until the end of the fall 2017 semester due to NCAA transfer rules Head Coach: Mike Carey (16th season)

Associate Head Coach: Chester Nichols (9th season)

Assistant Coaches: Diane Richardson (1st season), Lester Rowe (6th season)

LAST TIME OUT

- No. 24/23 West Virginia dropped a 79-73 decision at No. 2 Baylor on Saturday. The Mountaineers trimmed the game to four points with three minutes remaining.
- The six-point loss was the closest margin of victory for BU in Big 12 play. WVU's 73 points were the most scored against the Lady Bears in a contest this season.
- Teana Muldrow led WVU with 20 points and eight rebounds. Tynice Martin notched 18 points and dished out four assists in 39 minutes. Other double-figure scorers included Katrina Pardee with 13 points and Chania Ray with 11 points.

MONTGOMERY MAGIC

- Senior center Lanay Montgomery leads the nation with a 69.9 field goal percentage through 20 games this season.
- Montgomery has shot 40 percent or better in 17 of 20 games this season.
- WVU is 9-1 this season when Montgomery makes six or more field goals in a contest.
- Montgomery's 59.3 career field goal percentage is on pace to set a WVU career record.
- Montgomery's eight double-doubles this season are a career-best.
- She inked back-to-back double-doubles vs. Texas (12p/14r) and at Kansas (15p/13r).

MOUNTAINEERS CLIMB IN AP POLL

- West Virginia moved up two spots to No. 22 in the Associated Press Top 25 Poll and in the USA TODAY Sports Coaches Poll.
- WVU has appeared in the AP Poll for 15 consecutive weeks dating back to Feb. 29, 2016.
- WVU was tabbed to finish fourth in the Big 12 coaches preseason poll.
- Other Big 12 teams include: Baylor (2/2), Texas (12/13), Oklahoma (20/20) and Kansas State (25/RV).

SINGLE-SEASON NOTABLES

- Tynice Martin (356) is 54 points away from reaching the top 10 in points scored by a WVU sophomore.
- Martin's 40 3-pointers are 10th all-time by a Mountaineer sophomore.
- Lanay Montgomery's 70 blocked shots are third all-time by a West Virginia senior. She needs two shots to surpass Asya Bussie (71) for second all-time.
- If the season concluded today, Montgomery's 69.9 field goal percentage would set a WVU single-season record and it would be the ninth-best single-season field goal percentage in NCAA history.
- Chania Ray's 123 assists are eighth all-time by a Mountaineer junior. She needs four more to pass Lisa Ribble for seventh.

2



IN THE POLLS

Associated Press Poll (Jan. 23)

AS	sociated Press P		
	Team	W-L	
	Connecticut (33)	18-0	
2.		19-1	
3.	Maryland	19-1	743
4.	Mississippi State	20-0	
5.	South Carolina	16-1	702
6.	Florida State	19-2	657
7.	Washington	19-2	616
	Notre Dame	18-3	576
9.	Louisville	18-4	
10.	Stanford	17-3	515
11.	Oregon State	18-2	
12.	Texas	14-4	460
13.	UCLA	15-4	434
14.	Duke	17-3	405
15.	Ohio State	17-5	
	Arizona State	14-5	271
17.	Miami	14-5	254
	NC State	15-5	247
19.	Virginia Tech	16-3	221
20.	Oklahoma	15-5	202
21.	DePaul	16-5	159
22.	West Virginia	15-5	104
23.	South Florida	15-3	102
24.	Green Bay	17-2	90
25.	Kansas State	15-5	54

OTHERS RECEIVING VOTES: Syracuse 44, Kentucky 15, Temple 13, Texas A&M 13, Tennessee 11, Michigan 10, Marquette 8, Northwestern 7, California 3, Drake 3, Oregon 2, Wyoming 2, Harvard 1.

USA Today Coaches' Poll (Jan. 24)

Team	W-L	Pts.
1. Connecticut	18-0	800
2. Baylor	19-1	762
3. Maryland	19-1	722
4. South Carolina	17-1	713
5. Mississippi State	20-1	671
6. Florida State	19-2	637
7. Washington	19-2	605
8. Louisville	18-4	557
9. Notre Dame	18-3	546
10. Stanford	17-3	
11. Oregon State	18-2	474
12. UCLA	15-4	469
13. Texas	14-4	401
14. Ohio State	17-5	396
15. Duke	17-3	355
16. Arizona State	14-5	277
17. Miami	14-5	238
18. NC State	15-5	233
19. DePaul	16-5	177
20. Oklahoma	15-5	165
21. Virginia Tech	16-3	162
22. West Virginia	15-5	125
23. South Florida	15-3	121
24. Syracuse	14-7	93
25. Green Bay	17-2	86

OTHERS RECEIVING VOTES: Michigan 27, California 22, Northwestern 18, Temple 17, Tennessee 10, Kansas State 8, Texas A&M 6, Creighton 4, Marquette 2, Tulane 1.

NATION'S BEST

- West Virginia sits in the top 30 nationally in seven statistical categories.
- WVU is third in blocked shots per game (6.8 bpg), 12th in FG% defense (34.6%), 13th in scoring margin (+18.6), 20th in field goal percentage (46.1%), 23rd in scoring offense (77.1 ppg), 24th in rebounding margin (+8.2), and 24th in 3-point field goal percentage defense (27.2%).
- Chania Ray is 20th nationally and leads the Big 12 with 6.2 assists per game.
- Ray's 81.8 free throw percentage is fifth in the Big 12.
- Tynice Martin is second in the Big 12 and 58th nationally with 17.8 points per game.
- Lanay Montgomery's 3.5 blocked shots per game are first in the league and sixth nationally.
- Montgomery also leads the nation with a 69.9 field goal percentage (102-of-146).
- Sophomore guard Alexis Brewer leads the Big 12 with a 47.5 3-point field goal percentage (19-of-40).

PHYSICAL FOR 40

- West Virginia has limited 14 of 20 opponents this season to less than 40 percent shooting and eight of those less than 30 percent.
- Through 20 games, opponents are shooting just 34.6 percent (418-of-1208), which ranks 12th in field goal percentage defense.
- WVU has converted 342 opponent turnovers (17.1 TOPG) into 375 points (18.8 ppg) this season.
- WVU has reached 10+ blocks in three games this season: 14 vs. Coppin State, 15 vs.
 Morehead State and 10 at TCU.
- The 11 field goals for Charleston Southern marked the 17th time in program history that WVU has held an opponent to 11 or fewer field goals in a game since 2004.
- USC Upstate's 33 points were the lowest score for a Mountaineer opponent since Georgetown was limited to 32 points on March 4, 2012.
- Texas was held without a 3-pointer on Jan.
 14, marking the fourth time in the last three seasons WVU has held an opponent without a 3-point make: Texas (2017), Oklahoma (2016), Hampton (2015) and Oklahoma State (2015).

DOUBLE-DOUBLE MANIA

- The Mountaineers have surpassed their double-double total of nine from last season with 14 in 2016-17.
- This year, four different players each recorded double-doubles including a career-best eight from senior center Lanay Montgomery.
- Montgomery and Teana Muldrow have combined for 12 double-doubles this season, including back-to-back double-double games vs. High Point and Morehead State.
- Montgomery has double-doubles in backto-back games against Texas (12p/14r) and Kansas (15p/13r).

Team	Big 12	Overall
Baylor	8-0	19-1
Texas	8-0	14-4
Oklahoma	6-2	15-5
Kansas State	5-3	15-5
Texas Tech	3-4	11-7
West Virginia	3-5	15-5
Oklahoma State	2-5	12-6
Iowa State	2-6	11-8
TCU	2-6	10-9
Kansas	0-8	6-13

Wednesday, January 25

Texas Tech at West Virginia*, 7 p.m. lowa State at Oklahoma*, 8 p.m. Kansas at Oklahoma State* (FSSW+), 8 p.m. Baylor at K-State* (ESPN3), 8 p.m. Texas at TCU* (FSSW+), 9 p.m.

Saturday, January 28

Texas Tech at Kansas* (FSN), 12 p.m. TCU at Iowa State*, 1 p.m. Oklahoma State at K-State* (FSN), 4 p.m.

Sunday, January 29

West Virginia at Texas* (FS1), 4 p.m. Oklahoma at Baylor* (ESPN2), 6 p.m.

Wednesday, February 1

Kansas at Öklahoma*, 11:30 a.m. K-State at Texas Tech* (FSSW+), 7:30 p.m. Texas at Oklahoma State* (FS Oklahoma), 8 p.m. Baylor at Iowa State*, 8 p.m.

Saturday, February 4

Iowa State at West Virginia*, Noon Oklahoma at Oklahoma State* (FSN), 1 p.m. Baylor at Texas Tech*, 3 p.m. K-State at Texas* (LHN), 8 p.m.

Sunday, February 5

TCU at Kansas* (ESPN3), 2:30 p.m.

Tuesday, February 7 West Virginia at Oklahoma* (FCS), 8 p.m.

Wednesday, February 8 Texas Tech at TCU* (FSSW), 8 p.m. Oklahoma State at Kansas* (ESPN3), 8 p.m.

Saturday, February 11

Iowa State at K-State* (FSN), 2 p.m. Kansas at Texas* (LHN), 2:30 p.m. **Oklahoma State at West Virginia*, 6:30 p.m.** Oklahoma at Texas Tech* (FSSW+), 7:30 p.m.

Sunday, February 12 Baylor at TCU* (ESPN2), 4 p.m.

Monday, February 13 Texas at Florida State (ESPN2), 7 p.m.

Wednesday, February 15

TCU at Oklahoma State* (FS Oklahoma), 7 p.m. K-State at WVU* (ROOT SPORTS), 7 p.m. Texas Tech at Iowa State*, 8 p.m.

QUICK FACTS

Location:	Morgantown, W.Va.
Enrollment:	31,514
Founded:	1864
Nickname:	Mountaineers
Colors:	Old Gold & Blue
Conference:	Big 12
President:	E. Gordon Gee
Director of Athletics:	Shane Lyons
Arena:	WVU Coliseum (14,000)
Program Record:	730-549 (44 years)
2015-16 Record:	25-10 (12-6, 3rd in Big 12)
2015-16 Postseason:	NCAA Second Round
NCAA Appearances:	11 (Last in 2016)
WNIT Appearances:	4 (Last in 2015)
Starters R/L:	3/2
Newcomers:	5
Letterwinners R/L:	8/4
Head Coach:	Mike Carey (Salem, '80)
Record at WVU:	337-176 (16 years)
Overall Record:	625-278 (29 years)
Associate HC:	Chester Nichols
Assistant Coaches:	Diane Richardson, Lester Rowe
Dir. of Ops/Ast. to HC:	Pat Biondo
Video Coordinator:	Craig Carey
Cor. of Player Development:	Lauren Reda

MEDIA INFORMATION

WVU ATHLETIC COMMUNICATIONS

Russell Luna/Associate Director/WBB Contact
russell.luna@mail.wvu.edu
304-293-2821 (o)
304-290-6236 (c)

CREDENTIALS

Photographers and media members who wish to cover a game at the WVU Coliseum should contact women's basketball contact/associate director of athletic communications Russell Luna at least 24 hours in advance. Credential pickup is located at the Gold Gate and opens one hour prior to each game.

GAMEDAY

Parking is free and open to the public in the Coliseum parking lot. Parking passes will be provided for only games that coincide with WVU men's basketball games.

The working press area is located on the east side of the main floor at concourse level (22 rows from the playing floor). Press should enter through the Gold Gate with their credentials. Forty-eight seats are available for working media; four television slings are also available. West Virginia grants broadcast rights to the official radio outlet of the visiting team on reciprocal basis.

Accredited photographers may work along the playing floor at both baselines behind the restriction line established by the NCAA. Cutline writers or equipment carriers are not permitted on the playing floor.

The WVU Coliseum also supports wireless internet access. Please see women's basketball contact Russell Luna for login and password information.

Complete statistics are provided to all working media at halftime and postgame. Requested team members and coach Carey will be available for interviews following a 15-minute grace period.

DURING THE WEEK

Any member of the media wishing to interview a player or member of the coaching staff during the week should contact West Virginia women's basketball contact/associate director of athletic communications Russell Luna at least 24 hours in advance.

Cell phone numbers will not be made available and all WVU student-athletes have been instructed to not conduct interviews without prior approval of the athletic communications staff.

RAY GRASPING THE POINT

- Junior guard Chania Ray has excelled at the point guard position this season. She leads the Big 12 Conference and ranks 20th nationally with 6.2 assists per game. Ray has distributed multiple assists in 22
- consecutive games since March 2016. She has eclipsed the double-digit assists plateau twice this season with 11 vs.
- Charleston Southern (Nov. 12) and 10 against Oklahoma (Jan. 8). She was named the Big 12 Conference
- Co-Player of the Week on Jan. 2, along with Oklahoma's Peyton Little.

ALMOST HEAVEN, WEST VIRGINIA

- In the last two years, West Virginia is 8-0 against Big 12 teams at home, excluding Baylor and Texas. WVU's last loss other than BU or UT came to Oklahoma State, 52-46, on Feb. 18, 2015.
- With an 83-73 victory over No. 20 Oklahoma on Jan. 8, WVU has reached 10+ home wins in 12 of 16 seasons under Mike Carey.
- West Virginia's 14-game home win streak was snapped with a loss to Baylor on Jan. 4. The streak was the sixth-longest in program history.
- WVU has won a school-record 32 consecutive nonconference games inside the Coliseum dating back to Nov. 24, 2013.
- The Mountaineers' last loss against a nonconference opponent at the WVU Coliseum came to Ohio State on Nov. 8, 2013, with WVU falling 70-61.
- The previous record of 19 lasted from Dec. 30, 2008 to Jan. 2, 2011.
- West Virginia is 105-7 (.938) at home against nonconference opponents since 2002.
- WVU is 192-48 (.800) all-time at home under Mike Carey, including 17-0 in 2010.
- With a 9-0 mark, WVU recorded its 10th undefeated season at home against nonconference competition in 16 years under Mike Carey.
- WVU has won 80 percent or more of its home games in seven of the last eight years.
 WVU is 397-167 (.704) at the Coliseum all-time.

HOME RECORDS UNDER CAREY

2016-17	10-2* (.833)
2015-16	13-2 (.867)
2014-15	19-4* (.827)
2013-14	13-2 (.867)
2012-13	9-6 (.600)
2011-12	14-3 (.824)
2010-11	13-3 (.813)
2009-10	17-0 (1.000)
2008-09	11-6 (.647)
2007-08	11-1 (.917)
2006-07	13-1 (.929)
2005-06	7-6 (.538)
2004-05	14-3 (.824)
2003-04	10-2 (.833)
2002-03	9-4 (.692)
2001-02	9-3 (.750)

* - WVU played the 2015 WNIT Championship game at the Charleston Civic Center. The NCAA counted the game as a home contest for WVU. WVU also played Longwood in Charleston as a home game in Dec. 2016.

RADIO INFORMATION

RADIO COVERAGE

The Mountaineer Sports Network from IMG will air every women's basketball game on radio stations throughout West Virginia and on WVUsports.com with announcer Dan Zangrilli on the call and Meg Bulger with the analysis. Fans can also listen to the network on WVUsports.com, the WVU Gameday app and by using the Tuneln Radio app (most broadcasts).

RADIO AFFILIATES

	-	
Beckley	W228CF-FM	93.5
Beckley	WBKW-AM	1070
Clarksburg	WPDX-AM	750
Clarksburg	WPDX-FM	104.9
Fairmont	WMMN-AM	920
Fairmont	WRLF-FM	94.3
Montgomery	WMON-AM	1340
Morgantown	WZST-FM	100.9
Parkersburg	WADC-AM	1050
South Charleston	WSCW-AM	1410
St. Albans	WJYP-AM	1300

UPCOMING TV GAMES

Date	Game	Network
Jan. 29	Texas	FS1
Feb. 7	at Oklahoma	FCS Central
Feb. 15	K-State	ROOT SPORTS
Feb. 27	Kansas	ROOT SPORTS
Mar. 3-6	Big 12 Tournament	FCS/FSN/FS1/FS2

MEDIA PLANNER

1/24	Interviews at Coliseum Tunnel - 2:30 p.m.
1/25	WVU vs. Texas Tech - 7 p.m.
1/27	Interviews at BPF floor - 3:30 p.m.
1/29	WVU at Texas (FS1) - 4 p.m.

All other media requests need to be arranged through Russell Luna.



WHEN WEST VIRGINIA...,

		۰
Plays a Hon	ne Game:	10-2
Plays a Roa		2-3
Plays at a N		3-0
Plays a Big		3-5
	-Conference Game:	12-0
Plays on Mo		0-0
Plays on Tu		2-0
Plays on We		4-2
Plays on Th		2-0
Plays on Fri		0-0
Plays on Sa		4-2
Plays on Su		3-1
Wears White	e Uniforms:	10-1
Wears Navy	Uniforms:	4-3
Wears Gold	Uniforms:	1-1
Wins the Tip	ooff:	13-2
Does Not W	in the Tip:	1-4
Is Ahead at	Halftime:	15-0
Is Behind at	Halftime:	0-5
Is Tied at th	e Half:	0-0
	ertime Game:	0-0
Leads by 10	or More Points:	15-1
	or More Points:	0-5
	ring the Final Minute:	14-0
	ng the Final Minute:	0-5
Is fied Ente	ring the Final Minute:	1-0
500/		0.0
	er From the Field:	6-0
	0% From the Field:	9-5
	to shoot 50%+:	0-2
Shooto High	to less than 50%: her than Opponent:	15-3
	er than Opponent:	0-5
	same as Opponent:	0-0
Outrebound	s the Opponent:	15-1
	nded by the Opponent:	0-4
Has the San	ne Number of Rebs.:	0-0
	he Opponent's Bench:	10-0
	d by Opponent's Bench:	5-5
	per of Bench Points:	0-0
	e FTs than Opponent:	10-1
Makes Less	FTs than Opponent:	5-4
Makes Sam	e Number of FTs:	0-0
Commito M	oro Foulo Thon Opp (10
Eower Fould	ore Fouls Than Opp.: Than Opponent:	<u>4-2</u> 9-2
Commits Sc	ame Number of Fouls:	2-1
Commus Sa	ane number of Fouls.	2-1
Has More T	urnovers than Opp.:	5-2
Has Fewer	Turnovers than Opp.:	9-1
Has the San	ne Number of TOs:	1-2
		· -
Scores Less	s than 60 Points:	1-1
Scores 60-6	9 Points:	3-2
Scores 70-7	9 Points:	2-2
	r more Points:	9-0
Holds Oppo	nent Under 60 Points:	11-0
Allows Opp	onent 60-69 Points:	3-0
Allows Opp	onent 70-79 Points:	1-3
	onent 80+ points:	0-2
Win-Loss M		04
Margin: 1	2-5 6-10 11-20 21-30	31+

Margin:	1	2-5	6-10	11-20	21-30	31+
Record:	0-0	2-0	1-3	2-1	2-0	8-1

WELCOME BACK HOME

- West Virginia has played five of its first eight Big 12 games on the road.
- The Mountaineers return home for four of their next six contests.
- WVU has won 80 percent or better of its home games in each of the last four seasons.

WVU'S THREE Ms

 West Virginia's three Ms (Tynice Martin, Lanay Montgomery and Teana Muldrow) provide the bulk of the Mountaineers' offense with an average of 44.2 points scored per game.

LANAY NO. 2 IN CAREER BLOCKS

- With her five blocks against Mount St. Mary's on Dec. 21, Lanay Montgomery moved past Asya Bussie (270) for No. 2 on WVU's all-time career blocks list.
- Montgomery's 301 blocks are fifth all-time in the Big 12. She is fourth in the NCAA among active career leaders.
- She has 820 total rebounds, which ranks seventh all-time at WVU.
- Additionally, Montgomery has corralled 284 career offensive rebounds, which is fourth.
- Montgomery's eight double-doubles this season are a career-best.
- Her 17 career double-doubles are tied for eighth all-time with Dionne Morris, Jean Mewshaw and Yolanda Paige.
- If the trend continues, Montgomery can become the Mountaineers' best shooter in program history surpassing Olayinka Sanni (55.7%). Her career field goal percentage of 59.3% currently ranks first at WVU.
- Montgomery's 17/18 performance against Charleston Southern is the best for a Mountaineer since Donna Abbott inked 22 points and grabbed 19 rebounds against Rutgers Feb. 1991.
- Montgomery tallied a career-high 23 points, grabbed 18 rebounds and blocked six shots against Morehead State on Nov. 30.
- She joined Georgeann Wells (1984) as the only Mountaineers to score 20+, rebound 18+ and block 5+ in a game.
- On Dec. 7, Montgomery garnered NCAA
 Weekly Starting Five honors for her
 performance against Morehead State.
- Montgomery was named one of 30 women's basketball candidates announced for the 2017 Senior CLASS Award earlier in January.
- Montgomery is also a nominee for the Allstate Good Works Team.

MONTGOMERY CAREER WATCH

Total	Rank
301	2nd
820	7th
284	4th
7.0	8th
17	T-8th
	301 820 284 7.0

STATISTICAL RANKINGS

Category	Big 12	NCAA
Scoring Offense	2nd	23rd
Scoring Defense	3rd	48th
Scoring Margin	2nd	13th
Free Throw Pct.	4th	168th
Field Goal Pct.	2nd	20th
Field Goal Pct. Defense	2nd	12th
3-Point FG Per Game	4th	115th
3-Point FG Pct.	4th	68th
3-Point FG Pct. Defense	3rd	24th
Rebounding Margin	3rd	24th
Blocked Shots Per Game	2nd	3rd
Assists Per Game	3rd	36th
Steals Per Game	3rd	92nd
Turnover Margin	8th	147th
Assist/Turnover Ratio	5th	83rd

Individual Top 5 Rankings in the Big 12 Big 12 NCAA

Scoring		
Tynice Martin (17.8)	2nd	58th
Rebounding		
Lanay Montgomery (9.8)	2nd	36th
Field Goal Percentage		
Lanay Montgomery (69.9%)	1st	1st
Assists		
Chania Ray (6.2)	1st	20th
Free Throw Percentage		
Chania Ray (81.8%)	5th	
Steals		
Tynice Martin (2.2)	2nd	94th
Chania Ray (2.0)	4th	136th
3-Point Field Goal Percentag		
Alexis Brewer (47.5%)	1st	
Blocked Shots		
Lanay Montgomery (3.5)	1st	6th
Offensive Rebounds		
Lanay Montgomery (3.6)	2nd	
Defensive Rebounds		
Lanay Montgomery (6.2)	2nd	
Teana Muldrow (5.7)	4th	



LENDING A HELPING HAND

- The WVU women's basketball team assisted with the flood recovery efforts that devastated the state in June 2016.
- As a group, the team donated supplies and other items needed. On July 15, 2016, the Mountaineers visited Rainelle, West Virginia, to assist with the efforts. The team helped 'gut' a home by removing anything that had been touched by the flood waters including the kitchen, bathroom, walls and flooring.
- On November 1, 2016, the Mountaineers played an exhibition game against Concord at Robert C. Byrd High School in Clarksburg, West Virginia. All of the proceeds from the contest will be given to those affected by the flooding in Rainelle.

SPECIALTY STATS (WVU/OPP)

	Paint	Off TO	2nd Chance	Fast Break
CSU	38/2	24/10	21/10	14/0
HOW	32/18	34/18	14/0	14/2
COP	22/18	23/17	15/12	8/10
NCAT	22/14	25/20	17/12	2/2
ECU	34/22	28/13	14/11	2/0
AUB	22/18	8/14	3/5	0/2
HPU	42/8	27/6	18/15	14/2
MSU	52/24	19/11	30/9	12/2
MISS	30/26	13/9	10/4	8/0
UPST	54/14	19/6	15/2	14/4
LONG	40/12	29/7	21/6	10/4
MSM	56/22	17/9	12/8	8/0
TCU	32/24	19/20	12/13	20/3
KSU	22/54	5/16	7/13	8/4
BU	26/46	11/12	7/33	8/4
OU	38/32	15/18	17/6	10/10
TTU	30/30	13/18	6/9	0/4
UT	24/48	10/30	9/16	6/16
KU	28/20	18/13	18/6	0/2
BU	42/44	18/12	14/13	6/2
TTU				
UT				
ISU				
OU				
OSU				
KSU				
ISU				
TCU				
OSU				
KU				

SCORING BREAKDOWN (WVU/OPP)

	Bench	1st half	2nd half	Largest Lead
CSU	23/10	41/13	47/25	50/0
HOW	29/13	39/20	56/29	46/1
COP	8/10	33/13	36/26	32/0
NCAT	16/15	52/28	28/36	29/0
ECU	19/4	39/25	40/22	32/0
AUB	14/8	31/28	25/24	14/1
HPU	19/35	45/31	37/28	25/0
MSU	19/10	52/28	42/25	43/2
MISS	34/18	26/20	40/41	11/2
UPST	28/23	42/19	49/14	60/0
LONG	36/24	62/22	45/18	67/0
MSM	18/18	40/17	37/28	35/0
TCU	4/15	41/19	42/42	36/2
KSU	0/28	39/51	32/35	3/22
BU	6/27	27/42	29/49	1/37
OU	22/30	42/25	41/48	17/2
TTU	12/17	25/29	41/46	10/17
UT	3/18	25/34	38/39	6/22
KU	7/22	31/24	32/27	12/3
BU	9/16	34/40	39/39	6/12
TTU				
UT				
ISU				
OU				
OSU				
KSU				
ISU				
TCU				
OSU				
KU				

CAREY COACHES 900TH GAME

- On Nov. 27 against High Point, program all-time wins leader Mike Carey (337-176) coached his 500th game at West Virginia.
- Carey coached 900th collegiate game on Jan. 11 at Texas Tech.
- Carey is in his 16th season at the helm of the WVU women's basketball program.
- He produced 288 wins at Salem and has 337 victories at West Virginia.
- His .657 winning percentage in 16 seasons at WVU is a program-best.
- Mike Carey (625) recorded his 600th career win at the collegiate level with WVU's 72-35 victory over Kansas on Jan. 16, 2016.
- With a win over Morehead State on Dec. 2, 2015, Carey surpassed Kittie Blakemore as WVU's all-time wins leader.

MARTIN ON A ROLL

- Sophomore Tynice Martin has been on fire since Feb. 13, 2016. The sophomore has reached double figures in 28 of the last 30 contests, including 22 consecutive.
- This season, she is averaging 17.8 points per game, which is second in the Big 12.
- West Virginia is 8-0 when Martin scores 20 or more points in a game.
- She netted a career-high 28 points and matched a career-best nine field goals in the win over North Carolina A&T on Nov. 22. Martin added another 27 points vs. Howard.
- Martin averaged 20.0 points, 3.3 rebounds and 2.0 assists in the Savanah Invitational to earn MVP honors.
- In the win over No. 20 Oklahoma, Martin inked her first double-double with 18 points and 11 rebounds
- Martin made 30 consecutive free throws from March 18, 2016 to Nov. 24, 2016 - the second longest streak in program history.

MAGNIFICENT MULDROW

- Junior Teana Muldrow needs 100 points to become the 33rd Mountaineer to reach the 1.000-point club.
- Muldrow is seventh in the Big 12 with 8.0 rebounds per game and 10th with 14.4 points per game.
- Muldrow is 14th all-time at WVU with 106 made trevs and needs two more to pass Mandy Ronay for 13th.
- She is 14th all-time with 73 career blocks. Muldrow is the active team leader with 44 games scored in double-figures.
- Muldrow earned her first career All-Tournament accolade at the Savannah Invitational.

NONCONFERENCE SUCCESS

- West Virginia finished its nonconference slate undefeated (12-0) with a win over Mount St. Mary's on Dec. 21. The Mountaineers finished nonleague play unbeaten for a third time with a 12-0 record in program history joining an 11-0 mark in 2002-03 and a 14-0 record in 2010-11.
- West Virginia's 13-0 start was the secondbest in program history.
- WVU started the season 13-0, tying for the fifth-longest win streak in school history.
- Until the loss at Kansas State, WVU was one of seven remaining unbeaten NCAA Division I teams.

TEAM LEADERS

Martin, T. Muldrow, T. Montgomery, L. Ray, C.	Points G 20 20 20 20 20	Points 356 288 239 181	P/G 17.8 14.4 12.0 9.1
Montgomery, L. Muldrow, T. King, K. Martin, T.	Rebound G 20 20 20 20 20	s Rebounds 195 160 112 82	R/G 9.8 8.0 5.6 4.1
Ray, C. Martin, T. Muldrow, T. Brewer, A.	Assists G 20 20 20 20 17	Assists 123 56 55 30	A/G 6.2 2.8 2.8 1.8
Martin, T. Ray, C. Muldrow, T.	Steals G 20 20 20	Steals 44 40 30	S/G 2.2 2.0 1.5

GAME FIRSTS

First Points... Pardee (CSU), Montgomery (HOW), Montgomery (COP), Muldrow (NCAT), Muldrow (ECU), Montgomery (AUB), T. Martin (HPU), Pardee (MSU), Muldrow (MISS), Pardee (UPST), Montgomery (LU), Muldrow (MSM), Muldrow (TCU), Martin (KSU), T. Martin (BU), T. Martin (OU), Pardee (TTU), Ray (UT), Montgomery (KU), Montgomery (BU)

First Sub... Brewer (CSU), Brewer (HOW), Rhodes (COP), Rhodes (NCAT), Rhodes (ECU), Brewer (AUB), Brewer (HPU), Brewer (MSU), Brewer (MISS), King (UPST), Brewer (LU), Brewer (MSM), A. Martin (TCU), Rhodes (KSU), King (BU), Brewer (OU), Brewer (TTU), King (UT), King (KU), King (BU)

AWARD WINNERS

NCAA Team of the Week - Dec. 20, 2016

Kristina King

- Preseason Big 12 Newcomer of the Year

Tynice Martin

Preseason All-Big 12 Honorable Mention - Savannah Invitational MVP/All-Tournament

Lanay Montgomery

- Preseason All-Big 12 Honorable Mention
 WVU Student-Athlete of the Week (Nov. 14)
- WVU Student-Athlete of the Week (Dec. 5)
- WVU Student-Athlete of the Week (Dec. 13) NCAA Weekly Starting Five (Dec. 7
- WBCA Allstate Good Works Team Nominee

Teana Muldrow

Savannah Invitational All-Tournament Team

Chania Ray - Big 12 Co-Player of the Week (Jan. 2)



MIKE CAREY Head Coach

16th Season Three-Time Conference Coach of the Year (2003-04 & 2009-10 & 2013-14)

THE MIKE CAREY FILE

Date of Birth: July 4 Hometown: Clarksburg, W.Va. Alma Mater: Salem, 1980

Coaching Career:

West Virginia University	
women's head coach	2001-present
Salem International/Teikyo	
men's head coach	1988-2001
Salem	
assistant coach	1987-88
Flemington & Clarksburg Lib	erty High
Boy's & Girl's head coach	1980-87
Playing Career:	
Four-year letterman at Salem	1977-80
· · · · · · · · · · · · · · · · · · ·	
WVIAC scoring champion	1978
WVIAC scoring champion Salem MVP	1978 1979

-- scored more than 2,000 career points

CAREY'S RECORD

Career Record:	625-278 (.692)/29th year
NCAA D-I Career WBB Record: 337-176 (.657)/16th year	
WVU Record:	337-176 (.657)/16th year
Salem International Record:	288-102 (.611)/13 years
Big 12 Reg. Season:	47-33 (.588) /fifth year
Big 12 Tournament:	4-4 (.500)/fourth year
NCAA Record:	7-9 (.438)/9 appearances
WNIT Record:	10-3 (.769)/3 appearances

CAREY ALL-TIME VS. THE BIG 12

Baylor	1-11
Iowa State	7-2
Kansas	7-2
Kansas State	8-2
Oklahoma	6-5
Oklahoma State	5-3
TCU	10-1
Texas	5-7
Texas Tech	5-5

WVU BESTS UNDER CAREY

- Recorded his 600th career win with a 72-35 victory over Kansas on Jan. 16, 2016
- Became the program's all-time wins leader after > recording his 302nd career victory vs. Morehead State on Dec. 2, 2015, surpassing Kittie Blakemore (301)
- Set a single-season record with 19 homes wins in 2014-15 season
- Registered a postseason record with five postseason > victories in the 2015 Postseason WNIT
- Named 2014 Big 12 Coach of the Year
- Defeated No. 6/5 Baylor, 71-69, on March 2, 2014, > snapping a 35-game Big 12 win streak on its home court en route to a share of the 2014 Big 12 Conference Regular-Season Title in only second year in the league.
- Has recorded 34 victories over top 25 opponents, including four over top 15 opponents in the 2014 season, a program first.
- Broke WVU's record for most regular-season wins with 27 in the 2014 season.
- A school record 30 wins in 2013-14.
- Set a new women's basketball attendance record at the WVU Coliseum with 13,447 fans in attendance against No. 1 Baylor on March 2, 2013.
- Recorded its biggest upset, defeating second-ranked Notre Dame 65-63 on Feb. 21, 2012 at Purcell Pavilion in front of a sellout crowd on national television. It was the highest-ranked opponent WVU has defeated and first-ever win at Notre Dame.
- Closed out the 2011-12 season with its field-goal percentage defense ranked No. 3 and scoring defense No. 6 nationally, remaining in the top-10 for the entire season.
- Five consecutive NCAA tournament appearances for first time in program history (2010, 2011, 2012, 2013, 2014)
- > Highest preseason ranking in the 2010-11 Associated Press and USA Today/ESPN Coaches' preseason polls at No. 11.
- Ranking of No. 6 in Coaches' Poll and AP Poll in 2010-> 11 marked the highest in school history.

>	Recorded the best start to a season in school history
	(16-0 in 2010-11); matching the longest win streak in
	school history.

- > The 2010-11 team set a school record for total (49,648) and average (3,103) home attendance; ranking 35th of all NCAA Division I programs and recording the fifthlargest per game increase nationally from the previous season.
- Best 28-game start in school history (25-3 in 2009-10). >
- Two Big East Championship game appearances (2006 and 2010), a WVU first.
- Went a perfect 17-0 at home in 2009-10
- Highest Big East regular-season finish (2nd) in school history with a 13-3 mark in 2009-10
- Four top four Big East finishes in six years (2006-2012)
- Preseason ranked for the first time in the AP (18) and USA Today/ESPN Coaches' (22) Polls (2007-08)
- Consecutive NCAA tournament appearances for first time in school history (2007-08)
- Defeated then-highest ranked team in program history with 63-54 victory over No. 4 Rutgers, Jan. 29, 2008
- Defeated then-highest ranked road team in program > history with 79-70 victory over No. 5 Louisville, Feb. 7, 2009
- Ten 21-win seasons in 11 years (2004, 2005, 2007, 2008, 2010, 2011, 2012, 2014, 2015, 2016), a school record
- > WVU's 11 Big East wins marked a seven-game improvement from 2006 to 2007, the second-best turnaround in league history
- > Became first No. 12 seed in 24-year history of Big East women's basketball to win a game, let alone advance all the way to the championship (2006)
- Won more postseason Big East games than any other > coach in WVU history
- 2 Postseason WNIT title game appearances (2005, 2015) >
- Nine NCAA tournament appearances (2004, 2007, 2008, 2010, 2011, 2012, 2013, 2014, 2016)
- 20 regular-season wins in 2006-07 were the most since 1992 (25)

Overall

14-14

15-13

21-11

21-13

15-16

21-11

25-8

18-15

29-6

24-10

24-10

17-14

30-5

23-15

25-10

Conference

4-12 (t-11th)

6-10 (10th)

10-6 (6th)*

7-9 (t-6th)#

11-5 (4th)*

12-4 (3rd)*

5-11 (11th)

13-3 (2nd)@*

8-8 (10th)*

11-5 (t-4th)*

9-9 (t-5th)*

16-2 (t-1st)@

7-11 (t-7th)#

4-12 (12th)@

MIKE CAREY'S OVERALL COACHING RECORD

MIKE CARE I'S OVERALL COACHI					
School	Season	Overall	Conference	School	Season
Salem	1988-89	14-13	9-10 (9th)	WVU	2001-02
Salem	1989-90	19-12	11-9 (7th)	WVU	2002-03
Salem	1990-91	22-9	14-6 (4th)	WVU	2003-04
Salem	1991-92	9-17	7-13 (11th)	WVU	2004-05
Salem	1992-93	25-7	18-3 (1st)	WVU	2005-06
Salem	1993-94	24-4	17-2 (1st)	WVU	2006-07
Salem	1994-95	17-10	13-5 (2nd)	WVU	2007-08
Salem	1995-96	20-9	12-7 (4th)	WVU	2008-09
Salem	1996-97	28-3	19-0 (1st)	WVU	2009-10
Salem	1997-98	28-3	18-1 (1st)	WVU	2010-11
Salem	1998-99	28-4	18-1 (1st)	WVU	2011-12
Salem	1999-00	28-4	16-3 (3rd)	WVU	2012-13
		-		WVU	2013-14
Salem	2000-01	26-7	14-4 (3rd)	WVU	2014-15
Overall	13 seasons	288-102	(.738)	WVU	2015-16
	2 NAIA Appe			WVU	2016-17

5 NCAA Division II 5 WVIAC Championships

12-6 (3rd)* 5-17 3-5 15-5 Overall 16 seasons 337-176 (.657) 9 NCAA Appearances; 3 WNIT Appearances

3 Conference Championship Game Appearances 3 Conference Coach of the Year Awards

*NCAA Tournament, @Conference Championship Game, #WNIT Runner-Up





❤

WVU BESTS UNDER MIKE CAREY

Individual

Team

Points	114, at Robert Morris, 2002
Rebounds	62, 2x, last Morehead State, 2016
Offensive Rebounds	
Defensive Rebounds	
Field Goal %	.71.7%, (43/60) at Robert Morris, 2002
Free Throws Made	
Free Throws Attempted	43 at Duquesne, 2013
Free Throw %	94.4% (17-18), vs. Notre Dame, 2004
3-Point FGM	14, at Kansas State, 2017
3-Point FGA	30 at Iowa State, 2014
3-Point %	69.2% (9/13), at Robert Morris, 2002
Assists	32, Longwood, 2017
Steals	27, North Carolina Central, 2011
Blocks	17, vs. Cincinnati, 2011
Largest Margin of Victory	73, North Carolina Central, 2011
Fewest Points Allowed in a Game	21, Marshall, 2010
Fewest Points Allowed in a Big 12 Cont	est

Points
Rebounds24, Lanay Montgomery vs. Temple, 2015
Offensive Rebounds 10, Chakhia Cole at Providence, 2005
FGM 15, Meg Bulger vs. Cleveland State, 2006
FGA
FG Percentage (min. 10)100.0 (13-13), Olayinka Sanni vs. Kennsaw State, 2005
3-Point FGM8, 5x, last by Taylor Palmer vs. Oklahoma, 2013
3-Point FGA16, 3x, last by Taylor Palmer vs. Youngstown State, 2011
3-Point % (min. 8)
FTM14, Britney Davis-White vs. Rutgers, 2006
FTA20, Britney Davis-White vs. Rutgers, 2006
FT % (min. 10) 100.0 (12-12) Yolanda Paige vs. St. John's, 2005
Assists
Steals9, Sarah Miles vs. Central Connecticut State, 2010
Blocks9, Lanay Montgomery vs. Kansas State, 2015

COACHES MIKE CAREY HAS DEFEATED AT WVU

Edgar Farmer...... Wofford

Katie Abrahamson-Hende Lynn Agee Jane Albright (2)	erson LIAlbany
	LINC Groonsboro
Jane Albright (2)	Wichita State
	Nevada
Fred Applin	Charleston Southern
Fred Applin Karen Aston (4) Sharon Baldwin-Tener (2)	Toyas
Sharon Baldwin-Tener (2)	East Carolina
Courrney Bandnart	Princeton
Karen Barefoot	Flon
Karen Barefoot John Barnes Kim Barnes-Arico (12)	Voungstown State
Join Dames (10)	
Kim Barnes-Arico (12)	St. John's
Jennifer Bednarek	UMBC
Laura Reeman	Hawaii
Agnus Berenato (11)	Pitt
Agnus Berenato (11) Vanessa Blair (2)	Maynet Ct. Marrila
vanessa Biair (2)	Mount St. Mary S
Cindy Blodgett	Maine
Lisa Bluder	lowa
Lisa Bluder Bob Boldon (2)	Voungstown State
Joanne Boyle (2)	Virginio
	virginia
Anthony Bozzella	Seton Hall
Lvnn Bria (2)	Ohio
Kenny Brooks (2)	James Madison
Lynn Bria (2) Kenny Brooks (2) Derek Brown (7) Doug Bruno (3)	Coppin State
Doug Bruno (3)	DePaul
Todd Buchanan	Houston
Barbara Burgess	Delaware State
DeWayne Burroughs	Coppin State
Dee Durt (4)	
Dan Burt (4)	Elon/Duquesne
Jean Marie Burr Sal Buscaglia (2)	Brown
Sal Buscaglia (2)	Robert Morris
Tonya Cardoza	Tomplo
Kristin Carusa (2)	bongwood
Rinstin Garuso (2)	Longwood
Royce Chadwick (10)	Marshall
Kristin Caruso (2) Royce Chadwick (10) Keith Cieplicki (4) Pete Cinella (3) Cori Close	Syracuse
Pete Cinella (3)	Fairleigh Dickinson
Cori Close	
Charry Caala (C)	Oklahama
Sherri Coale (6) Tom Collen (3)	
Iom Collen (3)	Louisville
Beth Combs Jim Crowley (3)	Northwestern
lim Crowley (3)	St Bonaventure
Joe Curl (2)	Loueton
Joe Curr (2)	
Matt Daniel (4)	Marshall
June Daugherty	Washington State
Ed Davis (2)	Delaware State
Mickie DeMoss	Kentucky
	Cotor U-I
Anne Donovan (2)	Seton Hall
Shirley Duncan	Longwood
Dan Durkin (6)	Duquesne
Dana Eikenberg (2)	LIMKC
Jamelle Elliott (4)	Cincinneti
Otias Error	
Oties Epps	Evansville

Kathy Fedorjaka (3)	Bucknell
Rill Fennelly (7)	Iowa State
Bill Fennelly (7) Jose Fernandez (7)	LISE
Don Flanagan	New Mexico
loe Frager	Fairfield
Joe Frager Beckie Francis (2)	∩akland
Marianna Freeman	Svracusa
Tom Garrick	Rhode Island
Tammy George (2)	
Brian Giorgis	Mariet
Gail Goestenkors	Toyas
Kelly Greenberg (2)	Roston
Ty Grace	Howard
Ty Grace Allison Guth	Volo
J. Kelly Hall	Cincinnati
	Soint Francia
Joe Haigh Adell Harris	
Dellana Handriv	
DeUnna Hendrix Bonnie Henrickson	
Bonnie Henrickson	Virginia Tech (3)
Quentin Hillsman (5)	Kansas (2)
Quentin Hillsman (5)	Syracuse
Matt Insell (2)	
Jim Jabir	Providence
MaChelle Joseph	Georgia lech
Kelly Kennedy	Akron
Patrick Knapp (2) Ferne Labati (2)	Georgetown
Ferne Labati (2)	Iviiami, Fia.
Dania LaForce-Mann	
Felisha Legette-Jack	Βυπαιο
Jim Lewis.	Fordham
Jim Littell (5)	Oklanoma State
Joe Logan Tamika Louis	Loyola Maryland
Iamika Louis	Delaware State
Tooey Loy	High Point
Phyllis Mangina (4) Joe Mathews (2)	Seton Hall
Joe Mathews (2)	Iowson
Irent May	Grand Canvon
Heather Macy	East Carolina
Suzie McConnell-Serio (4) Melissa McFerrin (2)	Duquesne
Melissa McFerrin (2)	American
Kevin McGuff	Xavier
Muffet McGraw (3)	Notre Dame
Margaret McKeon Terri Mitchell (4)	NJIT
Ierri Mitchell (4)	Marquette
Jeff Mittie (9)	TCU
	Kansas State
Ieri Moren	Indiana
Teri Moren Jennifer Mountain (2)	Santa Clara
Kim Mulkey Tajama Abraham Ngognba	Baylor
Tajama Abraham Ngognba	Radford

Cathy Parson Deb Patterson (4) Chris Paul Raegan Pebley (4) Harry Perretta (7) Kate Peterson Beryl PiperCent Laurie Pirtle Jill Poe (2) Bill Reinson (2) Deanna Richard Joli Robinson (3) Chrissy Roberts (2) Tarrell Robinson Fruchtl (2 Lynn Roman (2) Cindy Russo (2) Debbie Ryan Brandon Schneider (3) Phil Seymore (6) Charlotte Smith (3) Dayna Smith Pechone Stepps Gail Striegler Mary Tappmeyer Larry Tidwell Colby Tilley Greg Todd (2) David Six Phil Stern C. Vivian Stringer (6) Lessica Vanco	IPFW TCU Villanova Cleveland State Wake Forest ral Connecticut State Cincinnati St. Francis, Pa. Longwood Mercyhurst Jorth Carolina Central Eastern Kentucky North Carolina A&T 2) St. Francis, Pa. Robert Morris FIU Virginia Kansas Providence Elon Cornell
Tarrell Robinson	North Carolina A&T
Susan Robinson Fruchtl (2	2) St. Francis, Pa.
Lynn Roman (2)	Robert Morris
Ćindy Russo (2)	FIU
Debbie Ryan	Virginia
Brandon Schneider (3)	Kansas
Charlotte Smith (3)	Providence
Davna Smith	Cornell
De als aux a Ottaurus a	Ot 1 - 1 1-
Gail Striegler	Central Florida
Mary Tappmeyer	North Florida
Larry Tidwell	Lamar
Greg Todd (2)	Morehead State
David Six	Hampton
Phil Stern	UMBC
C. Vivian Stringer (6)	Rutgers
Jessica Vanco	Presbyterian
Sharon Versyp Darcie Vincent	Maine
Traci Waites	Appalachian State
Jeff Walz (4)	
Candi Whitaker (5)	Tayas Tach
Bryan Whitten (2)	Mount St. Mary's
Adrian Wiggins (2)	Fresno State
Bryan Whiten (2) Adrian Wiggins (2) Bridgett Williams (3)	Wright State
Jeff Williams	La Salle
Terri Williams-Flournoy (6)	Georgetown
Toyelle Wilson Susan Yow (3)	Prairie View A&M
Susan Yow (3)	Providence
ierry Zen	Ganisius
(#) number of victories over	er opposing coach

TRENDS

Starts/Games Played

		7 Career GP-GS	Consecutive
Lanay Montgomery.	20-20	.117-92.	64
Teana Muldrow	20-20	91-38	
Tynice Martin	20-20	55-20	
Katrina Pardee	19-18	54-53	6
Alexis Brewer	17-0	51-0	C
Chania Ray	20-20	45-44	
Desiree Rhodes	17-0	38-0	C
Anja Martin	19-0	33-0	C
Kristina King	20-2	20-2	C
Bailey Thomas			
Marlena Schmidt			

20-Point Games

2	016-17	Career
Tynice Martin	6	8
Teana Muldrow	3	8
Lanay Montgomery	1	2
Chania Ray		

Double-Figure Scoring Games

	2016-17	Career
Teana Muldrow	17	44
Tynice Martin	20	39
Lanay Montgomery	12	
Katrina Pardee		
Kristina King	9	9
Chania Ray		
Alexis Brewer		

Double-Figure Rebound Games

	2016-17	Career
Lanay Montgomery	10	
Teana Muldrow		
Desiree Rhodes	1	1
Kristina King	1	1
Tynice Martin		

Double-Doubles

	2016-17	
Lanay Montgomery	8	17
Teana Muldrow	4	5
Kristina King		
Tynice Martin	1	1

Games as WVU Scoring Leader

	2016-17	Career
Tynice Martin		
Teana Muldrow		
Lanay Montgomery		
Katrina Pardee		
Kristina King		
Chania Ray		
Alexis Brewer		

Games as WVU Rebounding Leader

	2016-17	Career
Lanay Montgomery	11	41
Teana Muldrow	8	18
Kristina King	2	2
Chania Ray		
Desiree Rhodes		

Charges Drawn

Chania Ray	7
Alexis Brewer	1
Anja Martin	1
Katrina Pardee	1
Desiree Rhodes	1
Team Total	

THE LAST TIME...

Individual

manyidaan	
Scored 35 or more points:	36 by Bria Holmes vs. Seton Hall, 11-17-14
Scored 30 or more points:	3
Scored 25 or more points: 28 by Ty	
Had 25 or more rebounds:	
Had 20 or more rebounds:	24 by Lanay Montgomery vs. Temple, 4-1-15
Had 15 or more rebounds:	15 by Teana Muldrow, at Kansas, 1-18-17
Had nine or more offensive rebounds:	9 by Arielle Roberson vs. Iowa State, 2-10-16
Had 18 or more assists:1	8 by Yolanda Paige vs. Northwestern, 11-22-04
Had 15 or more assists:	17 by Yolanda Paige vs. Longwood, 12-1-04
Had 10 or more assists:	10 by Chania Ray, Oklahoma, 1-8-17
Had 10 or more steals:	
Had 10 or more blocks: 11	by Georgeann Wells vs. Massachusetts, 3-1-85
Had 5 or more blocks:	6 by Lanay Montgomery, at Kansas, 1-18-17
Recorded at least 30 points and 15 rebounds: 35	-19 by Georgeann Wells vs. Marshall, 12-22-84
Recorded at least 30 points and 10 rebounds:	32-10 by Madina Ali vs. Syracuse, 1-15-11
Recorded at least 20 points and 15 rebounds23-18 b	y Lanay Montgomery, Morehead State, 11-30-16
Recorded at least 20 points and 10 rebounds: 21-1	0 by Teana Muldrow vs. East Carolina, 11-23-16
Recorded at least 20 points and 15 assists: 22-15	by Rosemary Kosiorek vs. Duquesne, 2-24-92
Recorded at least 20 points and 10 assists: 20-1	1 by Yolanda Paige at Boston College, 1-20-05
Recorded a triple double: 12 pts, 11 rebs., 10 asst.	by Dionne Morris vs. St. Bonaventure, 12-21-87
Recorded two consecutive double-doubles:	Lanay Montgomery, 1-14-17 & 1-18-17
Recorded three consecutive double-doubles:	Korinne Campbell, 2-16-10 to 2-23-10
Recorded back-to-back 30-point games:	Meg Bulger vs. Marshall (36), 1-11-05
	vs. Seton Hall (30), 1-15-05
Had five consecutive 20-point games:	Rosemary Kosiorek, 1-22-92 to 2-4-92
Had four consecutive 20-point games:	Meg Bulger, 1-8-05 to 1-20-05
Had three consecutive 20-point games:	Bria Holmes, 12-29-14 to 1-7-15
Had two consecutive 20-point games:	Bria Holmes, 3-18-16 to 3-20-16
Two players scored 20 points in a game: B. Holmes	; (27) & T. Martin (20) vs. Oklahoma St., 2-27-16
Three players scored 20 points in a game:	I. Morton (26), B. Holmes (24) & T. Muldrow (21)
	at TCU, 1-24-16
Two players recorded double-doubles in a game:	L. Montgomery (15p/13r) & T. Muldrow (12p/15r)
	at Kansas, 1-18-17

Team

Scored 100 points:	107, Longwood, 12-17-16
Gave up 100 points:	100 vs. Connecticut, 3-2-04
Won by 50 or more points:	67, Longwood, 12-17-16
Lost by 50 or more points:	63 vs. Connecticut, 2-20-01
Won by 40 or more points:4	1, Morehead State, 11-30-16
Lost by 40 or more points:	40 at Ohio State, 12-22-14
Won by 30 or more points:	. Mount St. Mary's, 12-21-16
Lost by 30 or more points:	35 vs. Baylor, 1-4-17
Won by 20 or more points:	22, TCU, 12-29-16
Lost by 20 or more points:	23 at No. 8/7 Texas, 2-21-16
Won after trailing by 10+ points:vs. TCU, won 83-72 after trailing by	13 in the third quarter, 2-24-16
Won 10 or more consecutive games:	
Won 10 or more consecutive games at home:	
Lost five or more consecutive games:	8, 2-4-06 to 2-28-06
Played before 5,000 or more people:	6,462 at Baylor, 1-21-17
Played before 10,000 or more people:	
West Virginia beat a Top 25 team at home: WVU 83,	No. 22 Oklahoma 73, 1-8-17
West Virginia beat a Top 10 team at home:No. 12 WVU	63, No. 4 Rutgers 54, 1-29-08
West Virginia beat a Top 25 team away from home: WVU 61, No. 21/2	20 Oklahoma State 49, 1-17-15
West Virginia beat a Top 10 team away from home: No. 11/10 WVU	71, No. 6/5 Baylor 69, 3-2-14
West Virginia was ranked in the AP Top 25:	
West Virginia was ranked in the AP Top 10:	5, 3-10-14
West Virginia was ranked in the Coaches' Poll Top 25:	
West Virginia was ranked in the Coaches' Poll Top 10:	7, 3-11-14
Played an overtime game:	USC 78, WVU 67, 11-23-15
Played a double-overtime game:W	



WVU QUARTER RECORDS

Team

Most Points	
Fewest Points	3, overtime, vs. USC, 11-23-15
Most Rebounds	20, 2nd quarter, Morehead State, 11-30-16
Highest Field Goal % 78.6%	6, (11/14), 1st quarter, Fairleigh Dickinson, 12-6-15
Lowest Field Goal %	
Most Free Throws Made	13, 4th quarter, at Kansas, 1-18-17
Most Free Throws Attempted	
Highest Free Throw% (min 10)100.0%	6 (10/10), 4th quarter, vs. Grand Canyon, 11-24-15
Most 3-Point FGM6, 2x, las	st in 3rd quarter, Charleston Southern, 11-12-16
Most 3-Point FGA 11, 2x, las	st in 3rd quarter, Charleston Southern, 11-12-16
Highest 3-Point %	80.0% (4/5), 3x, 4th quarter, Oklahoma, 1-8-17
Most Assists	11, 2x, 2nd quarter, Longwood, 12-17-16
Most Blocks	5, 4x, last, 3rd quarter, Ole Miss, 12-4-16
Most Steals	

Individual

Most Points
Rebounds10 by Teana Muldrow, 4th quarter, Morehead State, 11-30-16
Highest Field Goal % (min. 5)100.0 %, (5/5), 3x, last, L. Montgomery, 1st quarter, Morehead State, 11-30-16
Most Free Throws Made8 by Tynice Martin, 4th quarter, at Kansas, 1-18-17
Most Free Throws Attempted 10 by Tynice Martin, 4th quarter, at Kansas, 1-18-17
Highest Free Throw % (min. 5) 100.0% (6/6), Tynice Martin, 2nd quarter, Howard, 11-15-16
Most 3-Point FGM3, 5x, last by Tynice Martin, 2nd quarter, at TCU, 12-29-16
Most 3-Point FGA5, 2x, last by Tynice Martin, 2nd quarter, at TCU, 12-29-16
Highest 3-Point % (min. 4)60.0% (3/5), by Tynice Martin, at TCU, 12-29-16
Most Assists
Most Blocks
Most Steals

OPPONENT QUARTER RECORDS

Team

Most Points	
Fewest Points	4, 4x, last in 4th quarter, East Carolina, 11-23-16
Most Rebounds	19, 4th quarter, at Ohio State, 3-20-16
Highest Field Goal %	64.7%, (11/17), 1st quarter, Morehead State, 12-2-15
Lowest Field Goal % 9.1%, (1/1	1), 2x, last 4th quarter, vs. East Carolina, 11-23-16
Most Free Throws Made	13, 4th quarter, Baylor, 1-4-17
Most Free Throws Attempted	14, 2x, last, 4th quarter, Baylor, 1-4-17
Highest Free Throw %	100.0% (9/9), 4th quarter, at TCU, 1-24-16
Most 3-Point FGM	5, 2x, last, 3rd quarter, at TCU, 12-29-16
Most 3-Point FGA	11, 4th quarter, Mount St. Mary's, 12-21-16
Highest 3-Point %	100.0% (4/4), 3rd quarter, at Baylor, 1-12-16
Most Assists	9, 3rd quarter, at Baylor, 1-21-17
Most Blocks	4, 4x, last 4th quarter, at Baylor, 1-21-17
Most Steals	

Individual

Most Points
Rebounds8, by Kalani Brown, 1st quarter, Baylor, 1-4-17
Highest Field Goal % (min. 5)83.3%, (5/6), 4x, last by K. Brown, 1st quarter, Baylor, 1-4-17
Most Free Throws Made7, by Kelsey Mitchell, 3rd quarter, at Ohio State, 3-20-16
Most Free Throws Attempted8, 3x, last by Jessica Washington, 3rd quarter, at Kansas, 1-18-17
Highest Free Throw % (min. 5)100.0%, (6/6), by Megan Deines, 4th quarter, vs. K-State, 3-5-16
Most 3-Point FGM3, 5x, last by Gabbi Ortiz, 3rd quarter, Oklahoma, 1-8-17
Most 3-Point FGA6, by AJ Alix, 3rd quarter, at TCU, 12-29-16
Highest 3-Point % (min. 4) 60.0% (3/5), 2x, last by Gabbi Ortiz, Oklahoma, 1-8-17
Most Assists
Most Blocks
Most Steals

STREAKS

Consecutive Games with Do Player	0 01	,						
Tynice Martin								
Consecutive Games with a I		,						
Player Tynice Martin								
Teana Muldrow								
Lanay Montgomery		March 18, 2016						
Chania Ray		Nov. 27, 2016						
Alexis Brewer								
Consecutive Games with Multiple Assists (+5 Games) Player								
Chania Ray								
Consecutive Games with a Made 3-Pointer (+5 Games) PlayerDate Started								

Tynice Martin Dec. 29, 2016

Consecutive Free Throws Made

Player	Streak	Date Started
Tynice Martin	3	Jan. 21, 2016
Consecutive Games with	Rebound	
Player	Streak	Date Started
Lanav Montgomeny	94	March 23, 2014

Lanay Montgomery		
Teana Muldrow		April 1, 2015
Chania Ray		Nov. 12, 2016
Consecutive Games with A Block		
	- ·	

Player	Streak	Date Started
Lanay Montgomery	15 (55 of last 58 games)	Nov. 24, 2016

Consecutive Games with A Steal (+5 Games)							
Player	Streak	Date Started					
Tynice Martin		Dec. 4, 2016					

2016-17 OVERALL STATS

	RECO	01	OVERALL HOME					AWAY NEUTRAL															
	ALL GA					15-5 10-2						2-3					3-0						
	CONFE		E			3-5			1-2			2-3				-0							
	NON-CONFERENCE					12-0		9-0				0-0			3.								
					Total		3-Poir		F-Thro			Rebou											
##	Player	gp-gs	min	avg	fg-fga	fg%		3fg%	ft-fta	ft%	off	def	tot	avg		dq	а		blk		pts	avg	
05	Martin, Tynice	20-20			126-307	.410		.342	64-82	.780	9	73	82	4.1	33	0	56	31	8	44	356	17.8	
11	Muldrow, Teana	20-20			106-219	.484		.392	56-74	.757	47	113	160	8.0	58	2	55	47		30	288	14.4	
15	Montgomery, Lanay	20-20			102-146	.699	0-0	.000	35-47	.745	72	123	195	9.8	52	1	18	54	70	8	239	12.0	
12	Ray, Chania	20-20	675	33.8	57-165	.345	22-75	.293	45-55	.818	5	73	78	3.9	50	1	123	70	3	40	181	9.1	
13	King, Kristina	20-2	402	20.1	72-132	.545	0-3	.000	32-60	.533	49	63	112	5.6	42	0	14	34	18	21	176	8.8	
02	Brewer, Alexis	17-0	383	22.5	35-82	.427	19-40	.475	24-37	.649	4	38	42	2.5	37	1	30	33	1	12	113	6.6	
22	Pardee, Katrina	19-18	395	20.8	47-123	.382	24-69	.348	8-12	.667	10	31	41	2.2	38	0	21	28	3	15	126	6.6	
24	Martin, Anja	19-0	148	7.8	12-22	.545	3-8	.375	6-17	.353	13	9	22	1.2	23	0	4	4	0	5	33	1.7	
20	Rhodes, Desiree	17-0	198	11.6	8-21	.381	0-1	.000	3-12	.250	19	38	57	3.4	28	0	4	17	10	4	19	1.1	
14	Thomas, Bailey	9-0	53	5.9	2-11	.182	1-8	.125	5-6	.833	1	1	2	0.2	8	0	3	1	1	5	10	1.1	
45	Schmidt, Marlena	4-0	15	3.8	0-1	.000	0-0	.000	0-0	.000	1	3	4	1.0	1	0	0	1	0	0	0	0.0	
	Team										40	30	70		1	Ť		8					
	Total	20	4000		567-1229	.461	129-372	347	278-402	.692	270	595		43.2	371	5	328	328	136	184	1541	77.1	
	Opponents	20	4000		418-1208		86-316		247-364	.679	252	450		35.1		4	187				1169	58.5	
	000000000000000000000000000000000000000	20	4000		10-1200	.040	00 010	.212	247 004	.075	202	400	102	00.1	010	т	107	072	00	107	1105	00.0	
TE	AM STATISTICS		M	NU	OF	P			Date	0	ppone	ent							Scor	e		Att.	
	CORING 1541 1169						11-12-16				N SO	JTHE	RN		W		88-3			144			
Po	pints per game			7.1	58	.5			11-15-16		OWAF						W		95-49 105				
	coring margin			8.6		-			11-19-16	С	OPPIN	N STA	TE				W		69-3	9	2173		
	LD GOALS-ATT		567-1		418-120				11-22-16	vs North Carolina A&T							W						
	eld goal pct			461	.34				11-23-16		East		ina				W		79-4		249		
	OINT FG-ATT		129-		86-3 .2				11-24-16								W		56-5		417		
	point FG pct pt FG made per game			347 6.5		.3			11-27-16				0 T 1 T	_			W		82-5			134	
	EE THROWS-ATT		278-		247-36				11-30-16 12-4-16		LE MI		STAT	E			W		94-5 66-6			179 634	
	ee throw pct			692	.67				12-10-16		SC UF		F				W		91-3			435	
	Throws made per game			3.9	12				12-17-16		DNGW						Ŵ		107-4			024	
	BOUNDS			865	70)2			12-21-16				MARY	'S			W		77-4			269	
	ebounds per game			3.2	35	.1		*	12-29-16		TCU						W		83-6	1	1	770	
	ebounding margin			8.2		-		*	1-1-17	at	Kans	as Sta	ite				L		71-8		4	825	
	SISTS			328	18				1-4-17		AYLO						L		56-9			466	
	ssists per game			6.4		.4			1-8-17		KLAH						W		83-7			563	
	RNOVERS Irnovers per game			328 6.4	34 17	12 1			1-11-17		Texa	s leci	ו				L		66-7			829	
	irnover margin			-0.7	17	. I _			1-14-17 1-18-17		EXAS Kans	~~					L		63-7			118 833	
	ssist/turnover ratio			1.0	0	.5			01-21-17		Baylo						W		62-5 73-7			462	
	EALS			184					01-21-17	a	Dayic	/1					L		10-1	5	0	702	
-	eals per game			9.2		.4		^ =	Savanna	h Invita	ational	(Sava	annah	Ga.)									
	JCKS Č			136	ł	53			= SEC/Big					,,									
	ocks per game			6.8		.7			Played ir				۱.										
	TENDANCE			191	2070			* =	Big 12 Co	onferer	ice ga	me											
	ome games-Avg/Game		12-1	933	5-394																		
Ne	eutral site-Avg/Game			-	3-32	28																	
<u>Sc</u> c	re by Periods 1	st 2nd		d 4t	h Totals	5																	
Wes	st Virginia 4	20 346																					
Opp	ponents 2	59 269	9 35	7 28	4 116	9																	

11

¥

2016-17 BIG 12 CONFERENCE STATS

	RECORD: OVERALL						LL	н	ЮМЕ		A	WAY	,		NEUTRAL							
	ALL GA	AMES				3-5			1-2 1-2			2-3			0	-0		_				
						3-5						2-3			0							
	NON-C	ONFE	RENC	Έ		0-0			0-0			0-0			0	-0						
					Total		3-Poii	nt	F-Thro	W.		Rebou	inds									
##	Player	qp-qs	min	avg		fg%		3fg%		ft%	off	def	tot	avg	pf	dq	а	to	blk	stl	pts	avg
	Martin, Tynice	<u>99 90</u> 8-8	304		44-122	.361	19-47	.404		.771	3	30	33	4.1	12	0	26	15	2		134	16.8
	Muldrow, Teana	8-8			42-98	.429		.406		.828	19	43	62	7.8	25	1	20	19	8	5	121	15.1
15	Montgomery, Lanay	8-8		30.3		.629	0-0	.000		.800	26	51	77	9.6	28	0	7	28	28	6	90	11.3
12	Ray, Chania	8-8			27-81	.333	10-34	.294	24-28	.857	20	28	30	3.8	27	1	53	27	0		88	11.0
02	Brewer, Alexis	5-0		22.8	13-26	.500	7-11	.636	1-3	.333	0	8	8	1.6	15	1	4	7	0	1	34	6.8
	King, Kristina	8-2		19.6		.300	0-1	.000	6-13	.462	14	22	36	4.5	15	0	4	16	8	5	44	5.5
13	-	7-6		20.6	15-40	.375	6-21	.286	0-13	.402		8	12	4.5	13	0	4	15	0		36	5.1
22	Pardee, Katrina										4									7		
24	Martin, Anja	7-0	54		4-8	.500	0-2	.000	2-6	.333	4	3	7	1.0	5	0	1	0	0	2	10	1.4
14	Thomas, Bailey	2-0	2		0-0	.000	0-0	.000	0-0	.000	0	0	0	0.0	0	0	0	0	0	0	0	0.0
20	Rhodes, Desiree	5-0	41	8.2	0-0	.000	0-0	.000	0-2	.000	2	3	5	1.0	7	0	1	4	1	0	0	0.0
	Team	•				100	/ / 0	070	00.101		21	7	28	07.0	1			2	4-			
	Total	8	1600		203-483		55-148		96-131	.733	95	203		37.2	148		119	133	47		557	69.6
	Opponents	8	1600		220-509	.432	43-125	.344	106-142	.746	102	200	302	37.8	128	2	106	114	34	65	589	73.6
тг			١٨	NU	OF	סנ			Data	0	nnon	ont							Sco	ro		Λ ++
	AM STATISTICS ORING			557	-	<u>89</u>		-	Date 12-29-16		ppone TCU	ent					14/		Scor 83-6			Att. 770
	pints per game			69.6 73.6				*	12-29-16		Kans	ac Sta	ato				W		03-0 71-8			825
	coring margin			-4.0		-		*	1-4-17		AYLO		ile i				L		56-9			466
	LD ĞOALŠ-ATT		203-	483	220-50)9		*	1-8-17		OKLAHOMA						w		83-7			563
Fie	eld goal pct			420	.43			*	1-11-17		at Texas Tech					L	66-75				829	
	OINT FG-ATT		55-		43-12			*	1-14-17	TE	EXAS						L		63-7	73	4	118
	point FG pct			372	.34			*	1-18-17		at Kansas						W		62-5		1833	
	pt FG made per game EE THROWS-ATT		96-	6.9	د 106-14	.4 12		* 01-21-17 at Baylor							L		73-7	'9	6	462		
	ee throw pct			733	.74			^ = Savannah Invitational (Savannah, Ga														
	Throws made per game			12.0	13				= SEC/Big				annan	, Ga.)								
	BOUNDS			298)2			= Played ir				9									
Re	ebounds per game			37.2	37				Big 12 Co				••									
	ebounding margin			-0.5		-			0		Ŭ											
	SISTS			119	1(
	sists per game			4.9	13																	
	RNOVERS			133 16.6	1 [.] 14																	
_	irnovers per game			-2.4	14																	
	sist/turnover ratio			0.9	0	.9																
	EALS			63																		
	eals per game			7.9		.1																
BLC	DCKS			47	3	34																
	ocks per game			5.9		.3																
	TENDANCE			147	197																	
	ome games-Avg/Game eutral site-Avg/Game		3-3	049 -	5-394 0	44 -0																
<u>Sco</u>		st 2nd																				
Wes	st Virginia 18	50 114																				
Орр	oonents 12	23 14 ⁻	1 17	7 14	8 589	9																

									Ret	ound	s								
Team	Date	1st-2nd-OT		Pct.	3FGM-3FGA		FTM-FTA		0	D	Tot.	PF-DQ	Α	то	в	S	Backcourt	Frontcourt	
West Virginia	11/12/16	41-47-0	32-63	.508	9-23	.391	15-25	.600	19	41	60	20-0	20	17	2	11	31	34	23
vs. Charleston So		13-25-0	11-62	.177	5-25	.200	11-18	.611	15	16	31	24-0	8	16	1	10	26	2	10
West Virginia	11/15/16	39-56-0	31-67	.463	10-23	.435	23-29	.793	20	28	48	19-0	15	19	6	15	48	18	29
vs. Howard		20-29-0	16-50	.320	3-15	.200	14-24	.583	10	18	28	23-0	6	27	2	7	25	11	13
West Virginia	11/19/16	33-36-0	24-60	.400	5-23	.217	16-21	.762	15	30	45	20-1	13	17	14	13	43	18	8
vs. Coppin State		13-26-0	14-62	.226	1-11	.091	10-16	.625	20	24	44	20-0	7	23	2	10	23	6	10
West Virginia	11/22/16	52-28-0	25-56	.446	4-11	.364	26-29	.897	12	29	41	25-0	14	17	7	5	45	19	16
vs. North Carolina		28-36-0	19-59	.322	6-13	.462	20-29	.690	17	20	37	24-0	6	17	2	6	42	7	15
West Virginia	11/23/16	39-40-0	29-60	.483	5-16	.313	16-22	.727	14	27	41	20-0	9	15	1	11	35	25	19
vs. East Carolina		25-22-0	19-53	.358	4-13	.308	5-13	.385	10	22	32	18-0	3	21	0	4	32	11	4
West Virginia	11/24/16	31-25-0	20-52	.385	6-16	.385	6-16	.375	7	35	42	21-0	11	22	5	4	21	21	14
vs. Auburn		28-24-0	16-58	.276	5-20	.250	15-20	.750	9	30	39	18-0	7	14	4	11	37	7	8
West Virginia	11/27/16	45-37-0	33-66	.500	5-17	.294	11-21	.524	16	26	42	12-0	20	17	8	16	36	27	19
vs. High Point		31-28-0	21-59	.356	5-14	.357	12-15	.800	13	21	34	16-0	12	24	0	11	17	7	35
West Virginia	11/30/16	52-42-0	36-76	.474	7-17	.412	15-27	.556	19	40	59	19-0	20	13	15	8	34	41	19
vs. Morehead Stat	te	28-25-0	20-68	.294	1-14	.071	12-23	.522	14	29	43	22-1	7	18	2	10	25	18	10
West Virginia	12/4/16	26-40-0	23-43	.535	2-11	.182	18-32	.563	10	30	40	24-1	12	25	8	7	16	16	34
vs. Ole Miss		20-41-0	19-59	.322	4-11	.364	19-26	.731	15	15	30	26-1	7	16	2	14	24	19	18
West Virginia	12/10/16	42-49-0	37-62	.597	7-20	.350	10-13	.769	11	38	49	12-0	24	14	5	14	32	31	28
vs. USC Upstate		19-14-0	14-59	.237	2-13	.154	3-5	.600	8	15	23	13-0	3	17	1	7	6	4	23
West Virginia	12/17/16	62-45-0	42-74	.568	12-29	.414	11-17	.647	17	32	49	17-0	32	12	9	10	35	36	36
vs. Longwood		22-18-0	12-51	.231	3-16	.188	13-21	.619	9	19	28	20-0	5	24	0	5	12	4	24
West Virginia	12/21/16	40-37-0	32-67	.478	2-18	.111	11-18	.611	15	36	51	14-0	19	7	8	7	29	30	18
vs. Mount St. Mar	y's	17-28-0	17-59	.288	4-26	.154	7-12	.583	10	21	31	18-0	10	11	3	7	9	18	18
West Virginia	12/29/16	41-42-0	26-60	.433	5-21	.238	26-32	.813	12	30	42	16-0	20	14	10	17	38	41	4
at TCU		29-42-0	20-53	.377	8-17	.471	13-20	.650	7	25	32	26-0	12	20	2	6	29	17	15
West Virginia	1/1/17	39-32-0	25-59	.424	14-29	.483	7-9	.778	10	18	28	17-0	17	17	3	7	37	34	0
at Kansas State		51-35-0	35-64	.547	7-19	.368	9-12	.750	11	24	35	12-0	19	14	4	7	25	33	28
West Virginia	1/4/17	27-29-0	19-61	.311	5-13	.385	13-21	.619	7	23	30	15-0	12	11	6	6	23	27	6
vs. 2/2 Baylor		42-49-0	34-77	.442	5-12	.417	18-21	.857	22	36	60	16-1	14	11	6	6	40	24	27
West Virginia	1/8/17	42-41-0	32-61	.525	10-21	.476	9-14	.643	11	30	41	20-0	20	22	6	10	34	27	22
vs. 20/24 Oklahon	na	25-48-0	27-67	.403	7-20	.350	12-17	.706	12	21	33	14-0	9	17	4	11	37	6	30
West Virginia	1/11/17	25-41-0	27-62	.435	7-21	.333	5-7	.714	7	25	32	19-2	16	11	4	5	30	24	12
at Texas Tech		29-46-0	28-64	.438	8-16	.500	11-14	.786	12	28	40	8-0	10	11	2	6	52	6	17
West Virginia	1/14/17	25-38-0	23-51	.451	6-13	.462	11-15	.733	15	20	35	17-1	10	21	4	4	26	34	3
vs. 16/17 Texas		34-39-0	32-64	.500	0-10	.000	9-13	.692	14	14	28	17-0	9	11	2	11	30	25	18
West Virginia	1/18/17	31-31-0	21-57	.368	4-12	.333	16-20	.800	17	35	52	20-0	10	25	9	9	28	27	7
at Kansas		24-27-0	16-58	.276	5-21	.238	14-19	.737	10	22	32	20-0	10	16	5	13	29	0	22
West Virginia	1/21/17	34-39-0	30-72	.417	4-18	.222	9-13	.692	16	22	38	24-0	14	12	5	5	42	22	9
at Baylor		40-39-0	28-62	.452	3-10	.300	20-26	.769	14	28	42	15-1	23	14	9	5	35	28	16

GAME-BY-GAME COMPARISON

WVU Game Highs	WVU Game Lows
Points 107 LU 12/17/16	Points 56, 2x, BU 1/4/17
FGM	FGM19BU1/4/17
FGA	FGA
FG Pct 59.7% UPST 12/10/16	FG Pct 31.1%BU 1/4/17
3FGM 14at KSU 1/1/17	3FGM2, 2x,MSM12/21/16
3FGA 29, 2x,at KSU 1/1/17	3FGA 11, 2x, MISS 12/4/16
3FG Pct 48.3% at KSU 1/1/17	3FG Pct 11.1% MSM 12/21/16
FTM	FTM5at TTU1/11/17
FTA	FTA7at TTU 1/11/17
FT Pct 89.7% vs. NCAT 11/22/16	FT Pct52.4%HPU11/27/16
Rebounds.60CSU11/12/16	Rebounds.28at KSU1/1/17
Assists 32 LU 12/17/16	Assists 9 vs. ECU 11/23/16
Steals 17 TCU 12/29/16	Steals4, 2x, UT1/14/17
Blocks 15 MSU 11/30/16	Blocks1vs. ECU11/23/16
Turnovers25, 2x,at KU 1/18/17	Turnovers7MSM12/21/16

OPP Game Highs	
Points91Bl	J 1/4/17
FGM35at	KSU1/1/17
FGA	J1/4/17
FG Pct 54.7% at	KSU1/1/17
3FGM8, 2x,at	TTU 1/11/17
3FGA 26 M	SM12/21/16
3FG Pct 50.0% at	TTU 1/11/17
FTM20, 2x,at	BU 1/21/17
FTA26at	BU 1/21/17
FT Pct85.7%Bl	J 1/4/17
Rebounds.60Bl	J 1/4/17
Assists 23at	BU 1/21/17
Steals14M	ISS 12/4/16
Blocks9at	BU 1/21/17
Turnovers27Ho	OW11/15/16

OPP Game Lows



GAME HIGHS

			G				
Opponent	Date	Score	Points	Rebounds	Assists	Steals	Blocked shots
CHARLESTON SOUTHERN	11-12-16	88-38	17-Montgomery, Lana Martin, Tynice Muldrow, Teana	18-Montgomery, Lana	11-Ray, Chania	2-King, Kristina Ray, Chania Muldrow, Teana	1-Montgomery, Lanay Muldrow, Teana
HOWARD	11-15-16	95-49	27-Martin, Tynice	13-Montgomery, Lana	5-Ray, Chania	5-Ray, Chania	2-Martin, Tynice Montgomery, Lanay
COPPIN STATE	11-19-16	69-39	19-Martin, Tynice	7-Muldrow, Teana Ray, Chania Montgomery, Lanay	8-Ray, Chania	3-Martin, Tynice Muldrow, Teana Ray, Chania	7-Montgomery, Lanay
vs North Carolina A&T	11-22-16	80-64	28-Martin, Tynice	9-Muldrow, Teana	6-Ray, Chania	2-Martin, Tynice	3-Montgomery, Lanay
vs East Carolina	11-23-16	79-47	21-Muldrow, Teana	10-Muldrow, Teana	4-Ray, Chania	3-Muldrow, Teana	1-Muldrow, Teana
vs Auburn	11-24-16	56-52	16-Martin, Tynice	14-Muldrow, Teana	4-Ray, Chania	2-Martin, Tynice	3-Montgomery, Lanay
HIGH POINT	11-27-16	82-59	21-Martin, Tynice	14-Montgomery, Lana	8-Ray, Chania	4-Ray, Chania Martin, Tynice	5-Montgomery, Lanay
MOREHEAD STATE	11-30-16	94-53	23-Montgomery, Lana	18-Montgomery, Lana	4-Ray, Chania King, Kristina Muldrow, Teana	3-Muldrow, Teana	6-Montgomery, Lanay
OLE MISS	12-4-16	66-61	16-King, Kristina	9-King, Kristina	4-Ray, Chania	4-Muldrow, Teana	4-King, Kristina
USC UPSTATE	12-10-16	91-33	16-Montgomery, Lana King, Kristina	10-Montgomery, Lana	7-Ray, Chania	4-Ray, Chania Muldrow, Teana	5-Montgomery, Lanay
LONGWOOD	12-17-16	107-40	21-Martin, Tynice	9-Rhodes, Desiree	10-Pardee, Katrina	2-Brewer, Alexis King, Kristina	3-Montgomery, Lanay
MOUNT ST. MARY'S	12-21-16	77-45	16-Montgomery, Lana Martin, Tynice	10-King, Kristina Montgomery, Lanay	6-Ray, Chania	3-Ray, Chania	5-Montgomery, Lanay
at TCU	12-29-16	83-61	21-Martin, Tynice	11-Montgomery, Lana	9-Ray, Chania	6-Ray, Chania Martin, Tynice	5-Montgomery, Lanay
at Kansas State	1-1-17	71-86	23-Ray, Chania	9-Montgomery, Lanay	7-Ray, Chania	3-Martin, Tynice	2-King, Kristina
BAYLOR	1-4-17	56-91	16-Muldrow, Teana	7-Muldrow, Teana	8-Ray, Chania	2-Martin, Tynice	4-Montgomery, Lanay
OKLAHOMA	1-8-17	83-73	18-Martin, Tynice	14-Montgomery, Lana	10-Ray, Chania	4-Montgomery, Lanay	4-Montgomery, Lanay
at Texas Tech	1-11-17	66-75	18-Montgomery, Lana	10-Muldrow, Teana	8-Ray, Chania	3-Martin, Tynice	3-Montgomery, Lanay
TEXAS	1-14-17	63-73	22-Muldrow, Teana	14-Montgomery, Lana	3-Ray, Chania	1-Martin, Tynice Montgomery, Lanay Pardee, Katrina Brewer, Alexis	3-Montgomery, Lanay
at Kansas	1-18-17	62-51	21-Martin, Tynice	15-Muldrow, Teana	6-Muldrow, Teana	3-Pardee, Katrina Martin, Tynice	6-Montgomery, Lanay
at Baylor	01-21-17	73-79	20-Muldrow, Teana	8-Muldrow, Teana	5-Ray, Chania	3-Ray, Chania	2-Montgomery, Lanay Muldrow, Teana

			Ρ	OINTS-	REBOU	NDS-AS	SISTS			
				02	05	11	12	13	14	15
Opponent	Date	Score		BREWER,ALE	MARTIN, TYN	MULDROW, TE	RAY,CHANIA	KING,KRIST	THOMAS, BAI	MONTGOMER
CHARLESTON SOUTHERN		88-38	W	2-5-1	17-3-2	17-7-3	6-4-11	8-3-0	3-1-0	17-18-1
HOWARD	11-15-16	95-49	W	13-2-2	27-4-2	11-8-4	17-4-5	12-6-0	2-0-0	7-13-1
COPPIN STATE	11-19-16	69-39	W	0-1-0	19-3-2	11-7-0	7-7-8	5-6-0	0-0-0	7-7-0
vs North Carolina A&T	11-22-16	80-64	W	2-3-4	28-2-3	15-9-1	9-4-6	8-6-0	DNP	4-7-0
vs East Carolina	11-23-16	79-47	W	3-0-1	16-6-2	21-10-0	9-5-4	16-8-0	DNP	4-3-1
vs Auburn	11-24-16	56-52	W	6-3-2	16-2-1	8-14-3	2-5-4	8-5-0	DNP	13-5-1
HIGH POINT	11-27-16	82-59	W	13-3-2	21-3-4	12-10-3	6-2-8	4-2-0	DNP	15-14-3
MOREHEAD STATE	11-30-16	94-53	W	5-3-3	17-6-1	18-13-4	8-2-4	14-7-4	0-0-1	23-18-0
OLE MISS	12-4-16	66-61	W	12-2-3	10-5-1	8-5-2	4-2-4	16-9-1	DNP	8-5-1
USC UPSTATE	12-10-16	91-33	W	4-5-4	14-5-3	15-6-5	9-4-7	16-9-1	0-0-0	16-10-2
LONGWOOD	12-17-16	107-40	W	16-5-1	21-6-7	17-4-5	8-3-3	11-5-2	4-1-2	19-8-1
MOUNT ST. MARY'S	12-21-16	77-45	W	3-2-3	16-4-2	14-5-5	8-6-6	14-10-2	1-0-0	16-10-0
at TCU	12-29-16	83-61	W	DNP	21-4-5	19-9-3	17-6-9	14-5-1	DNP	8-11-0
at Kansas State	1-1-17	71-86	L	DNP	14-0-6	15-1-2	23-4-7	11-6-0	DNP	8-9-1
BAYLOR	1-4-17	56-91	L	DNP	11-2-2	16-7-1	9-6-8	4-4-0	0-0-0	11-4-1
OKLAHOMA	1-8-17	83-73	W	15-2-0	18-11-4	11-5-3	6-2-10	5-3-1	0-0-0	16-14-2
at Texas Tech	1-11-17	66-75	L	8-2-1	17-3-3	6-10-3	3-5-8	2-3-1	DNP	18-7-0
TEXAS	1-14-17	63-73	L	3-0-1	14-5-2	22-7-2	12-2-3	0-0-0	DNP	12-14-2
at Kansas	1-18-17	62-51	W	5-3-1	21-5-0	12-15-6	7-2-3	2-8-0	DNP	15-13-0
at Baylor	01-21-17	73-79	L	3-1-1	18-3-4	20-8-0	11-3-5	6-7-1	DNP	2-5-1
Opponent	Date	Score		20 RHODES,DES	22 PARDEE,KAT	24 MARTIN,ANJ	45 SCHMIDT,MA			
CHARLESTON SOUTHERN		88-38	W	2-12-0	8-0-1	8-4-1	DNP			
HOWARD	11-15-16	95-49	W	0-4-1	4-1-0	2-1-0	DNP			
COPPIN STATE	11-19-16	69-39	w	2-3-1	17-6-2	1-1-0	DNP			
vs North Carolina A&T	11-22-16	80-64	W	6-6-0	8-2-0	0-0-0	DNP			
vs East Carolina	11-23-16	79-47	W	0-5-0	10-2-1	0-2-0	DNP			
vs Auburn	11-24-16	56-52	W	0-1-0	3-1-0	0-2-0	DNP			
HIGH POINT	11-27-16	82-59	W	1-1-0	9-2-0	1-1-0	DNP			
MOREHEAD STATE	11-30-16	94-53	W	0-0-0	9-5-2	0-0-1	0-0-0			
OLE MISS	12-4-16	66-61	W	6-5-0	2-3-0	0-1-0	DNP			
USC UPSTATE	12-10-16		w	2-3-0	9-3-2	6-0-0	0-1-0			
LONGWOOD	12-10-10	107-40		0-9-0	6-2-10	5-3-1	0-1-0			
MOUNT ST. MARY'S	12-17-16	77-45		0-9-0	5-2-10	0-2-0	0-1-0			
at TCU	12-21-16	83-61		0-3-1	DNP	0-2-0 4-2-1	DNP			
	12-29-16	71-86	W	0-2-1	0-2-1	0-2-0	DNP			
at Kansas State BAYLOR	1-1-17	56-91	L	0-1-0	3-2-0	2-1-0	DNP			
			L		3-2-0 10-0-0	2-1-0	DNP			
OKLAHOMA at Texas Tech	1-8-17	83-73	W	0-0-0	10-0-0	2-0-0	DNP			
	1-11-17	66-75	L	DNP						
TEXAS	1-14-17	63-73	L	DNP	0-2-0	0-0-0	DNP			
at Kansas	1-18-17	62-51	W	DNP	0-0-0	0-2-0	DNP			
at Baylor	01-21-17	73-79	L	0-2-0	13-4-2	DNP	DNP			

>;∙⊺[



GAME-BY-GAME STARTERS

Opponent	Point Guard	Guard	Guard	Guard/Forward	Center	Total*
Charleston Southern	Chania Ray	Katrina Pardee	Tynice Martin	Teana Muldrow	Lanay Montgomery	10
Howard	Chania Ray	Katrina Pardee	Tynice Martin	Teana Muldrow	Lanay Montgomery	10
Coppin State	Chania Ray	Katrina Pardee	Tynice Martin	Teana Muldrow	Lanay Montgomery	10
vs. North Carolina A&T	Chania Ray	Katrina Pardee	Tynice Martin	Teana Muldrow	Lanay Montgomery	9
vs. East Carolina	Chania Ray	Katrina Pardee	Tynice Martin	Teana Muldrow	Lanay Montgomery	9
vs. Auburn	Chania Ray	Katrina Pardee	Tynice Martin	Teana Muldrow	Lanay Montgomery	9
High Point	Chania Ray	Katrina Pardee	Tynice Martin	Teana Muldrow	Lanay Montgomery	9
Morehead State	Chania Ray	Katrina Pardee	Tynice Martin	Teana Muldrow	Lanay Montgomery	10
Ole Miss	Chania Ray	Katrina Pardee	Tynice Martin	Teana Muldrow	Lanay Montgomery	9
USC Upstate	Chania Ray	Katrina Pardee	Tynice Martin	Teana Muldrow	Lanay Montgomery	11
Longwood	Chania Ray	Katrina Pardee	Tynice Martin	Teana Muldrow	Lanay Montgomery	11
Mount St. Mary's	Chania Ray	Katrina Pardee	Tynice Martin	Teana Muldrow	Lanay Montgomery	11
at TCU	Chania Ray	Tynice Martin	Teana Muldrow	Kristina King	Lanay Montgomery	7
at Kansas State	Chania Ray	Tynice Martin	Teana Muldrow	Kristina King	Lanay Montgomery	8
Baylor	Chania Ray	Katrina Pardee	Tynice Martin	Teana Muldrow	Lanay Montgomery	9
Oklahoma	Chania Ray	Katrina Pardee	Tynice Martin	Teana Muldrow	Lanay Montgomery	10
at Texas Tech	Chania Ray	Katrina Pardee	Tynice Martin	Teana Muldrow	Lanay Montgomery	8
Texas	Chania Ray	Katrina Pardee	Tynice Martin	Teana Muldrow	Lanay Montgomery	8
at Kansas	Chania Ray	Katrina Pardee	Tynice Martin	Teana Muldrow	Lanay Montgomery	8
at Baylor	Chania Ray	Katrina Pardee	Tynice Martin	Teana Muldrow	Lanay Montgomery	8

 $\ensuremath{^*\text{Total}}$ stands for the total number of Mountaineer players that saw playing time in each game

RECORDS BY STARTING LINEUP

Record	Point Guard	Guard	Guard	Guard/Forward	Center
14-4	Chania Ray	Katrina Pardee	Tynice Martin	Teana Muldrow	Lanay Montgomery
1-1	Chania Ray	Tynice Martin	Teana Muldrow	Kristina King	Lanay Montgomery

		PLUS	S/MINUS	STATIST	ICS		
Player	Minutes	PF	PA	+/-	+-/40	G	+-/Gm
Montgomery, Lanay	480:10	974	677	+297	+24.74	20	+14.85
Pardee, Katrina	394:53	770	567	+203	+20.56	19	+10.68
Brewer, Alexis	383:11	725	531	+194	+20.25	17	+11.41
Thomas, Bailey	54:20	91	64	+27	+19.88	9	+3.00
Martin, Tynice	694:32	1380	1041	+339	+19.52	20	+16.95
Muldrow, Teana	558:31	1115	848	+267	+19.12	20	+13.35
Ray, Chania	674:51	1316	1011	+305	+18.08	20	+15.25
King, Kristina	401:20	728	579	+149	+14.85	20	+7.45
Martin, Anja	152:18	257	213	+44	+11.56	19	+2.32
Rhodes, Desiree	192:18	324	291	+33	+6.86	17	+1.94
Schmidt, Marlena	17:21	25	23	+2	+4.61	4	+0.50

WVU AT TEXAS TECH BOX - 1/11/17

West Virginia 66 • 14-3, 2-3 Big 12

			Total	3-Ptr		Ret	ooun	ds							
##	Player		FG-FGA	FG-FGA	FT-FTA	Off	Def	Tot	PF	ΤP	Α	то	Blk	Stl	Min
11	Muldrow, Teana	f	2-11	0-2	2-2	4	6	10	5	6	3	2	0	1	32
15	Montgomery, Lanay	с	9-12	0-0	0-0	1	6	7	3	18	0	3	3	0	31
05	Martin, Tynice	g	6-14	3-7	2-2	0	3	3	1	17	3	0	0	3	38
12	Ray, Chania	g	1-7	0-4	1-2	0	5	5	2	3	8	2	0	0	38
22	Pardee, Katrina	g	4-8	2-4	0-0	2	0	2	1	10	0	1	0	0	18
02	Brewer, Alexis		3-5	2-4	0-0	0	2	2	5	8	1	2	0	0	26
13	King, Kristina		1-4	0-0	0-0	0	3	3	2	2	1	1	1	1	14
24	Martin, Anja		1-1	0-0	0-1	0	0	0	0	2	0	0	0	0	3
	Team					0	0	0							
	Totals		27-62	7-21	5-7	7	25	32	19	66	16	11	4	5	200
1st	- FG %: 8-16 50.0% 2n 3FG %: 3-8 37.5% FT %: 0-0 0.0%	d: 3-17 0-4 0-0	17.6% 0.0% 0.0%	3rd: 5-12 1-4 1-3	41.7% 25.0% 33.3%	4th:	11-1 3-5 4-4	6	4.7% 0.0% 0.0%	Game	e: 27- 7-3 5-	21 3	43.5% 33.3% 71.4%		Deadball ebounds 2

Texas Tech 75 • 11-5, 3-2 Big 12

			Total	3-Ptr		Ret	oun	ds							
##	Player		FG-FGA	FG-FGA	FT-FTA	Off	Def	Tot	PF	TP	Α	то	Blk	Stl	Min
20	Brewer, Brittany	f	0-2	0-0	0-0	1	7	8	0	0	0	2	1	0	21
12	Terry, Jada	с	3-7	0-0	0-0	4	1	5	4	6	2	1	1	1	31
02	CookTaylor, Ivonne	g	7-12	0-0	3-4	1	5	6	1	17	0	2	0	0	31
04	Caldwell, Recee	g	7-19	5-12	2-2	0	3	3	0	21	4	1	0	1	34
23	Guirantes, Arella	g	6-13	2-2	0-0	3	7	10	2	14	2	3	0	1	29
05	Brooks, Larryn		3-9	1-2	4-4	1	1	2	0	11	1	0	0	2	24
10	Bright, Grayson		0-0	0-0	0-0	0	0	0	0	0	0	1	0	0	2
30	Sanders, Zuri		2-2	0-0	2-4	0	2	2	1	6	1	1	0	1	22
32	Olabode, Dayo		0-0	0-0	0-0	0	1	1	0	0	0	0	0	0	4
42	McKenzie, Ionna		0-0	0-0	0-0	1	0	1	0	0	0	0	0	0	2
	Team					1	1	2							
	Totals		28-64	8-16	11-14	12	28	40	8	75	10	11	2	6	200
1st	- FG %: 4-19 21.1% 2nd: 3FG %: 2-5 40.0% FT %: 1-2 50.0%	7-14 2-4 2-2	50.0% 50.0% 100.0%	3rd: 9-16 2-3 2-4	56.3% 66.7% 50.0%	4th:	8-15 2-4 6-6	50	3.3%).0%).0%	Game	e: 28- 8-: 11-	16 !	43.8% 50.0% 78.6%		Deadball ebounds 2

Officials: Beverly Roberts, Bob Trammell, Cheryl Flores Technical fouls: West Virginia-None. Texas Tech-None. Attendance: 4829

Score by periods	1st	2nd	3rd	4th	Total
West Virginia	19	6	12	29	66
Texas Tech	11	18	22	24	75

	In	Off	2nd	Fast	
Points	Paint	T/O	Chance	Break	Bench
WVU	30	13	6	0	12
TTU	30	18	9	4	17

Score tied - 4 times. Lead changed - 1 time.

Last FG - WVU 4th-00:15, TTU 4th-00:10.	
Largest lead - WVU by 10 1st-07:34, TTU by 17 4th-09:51.	

WVU led for 14:06. TTU led for 22:30. Game was tied for 03:20.



Game #1 #22/25 West Virginia 88, Charleston Southern 38 Nov. 12, 2016 • WVU Coliseum Morgantown, W.Va.

Charleston Southern 38 • 0-1

		Total	3-Ptr		Ret	nun	ds							
	Plaver	EG-EGA	FG-FGA	FT-FTA	Off	Def	Tot	PF	TP	A	то	Blk	Sti	Min
14	Kiploks, Elyse		0-0	0-0	0	0	0	4	2	2	1	0	1	24
24	Lakes, Brianna		0-0	0-0	0	0	0	4	õ	0	Ô	Ő	1	17
03	Jackson, Ke'Asia		2-7	0-0	0	0	ŏ	2	10	1	3	1	5	32
			1-4	5-10	5	3	8	2	10	1	0	0	1	31
20			1-4	3-4	1	4	5	4	10	4	7	0	1	31
23	Mann, Alyssa	0-0	0-0	0-0		4	0	4	0	4	0	0	0	34
05	Long, Nayla					0	0					0	0	6
12	Webster, Anna	0-1	0-0	0-0	0				0	0	0			
21	Dobson, Shauntavia	0-2	0-1	3-4	0	0	0	0		0	1	0	1	7
22	Bretches, Breannah	0-4	0-2	0-0	0	1	1	1	0	0	1	0	0	6
25		1-2	1-1	0-0	2	3	5	0	3	0	1	0	0	16
42	Saunders, Breanna	1-1	0-0	0-0	1	1	2	3	2	0	1	0	1	16
44	Blackmon, Jasmine	1-1	0-0	0-0	0	3	3	2	2	0	1	0	0	8
	Team				6	1	7							
	Totals	11-62	5-25	11-18	15	16	31	24	38	8	16	1	10	200
	- FG %: 3-18 16.7% 2nd: 2-1	11.8%	3rd: 4-14		4th:	2-13		5.4%	Gam	e: 11-	62 :	17.7%		Deadbal
	3FG %: 1-7 14.3% 0-5 FT %: 2-2 100.0% 0.0	0.0%	4-9			0-4		0.0%		5-		20.0%		ebound
	FT %: 2-2 100.0% 0-0	0.0%	2-4	50.0%		7-12	: 5	8.3%		11	18 6	51.1%		2
We	est Virginia 88 • 1-0													
		Total	3-Ptr		Ret	oun	ds							
	Player	FG-FGA	FG-FGA	FT-FTA	Off	Def	Tot	PF	TP	A	то	Blk	Stl	Min
11	Muldrow, Teana	7-12	2-2	1-1	2	5	7	3	17	3	1	1	2	23
15	Montgomery, Lanay		0-0	3-4	7	11	18	1	17	1	4	1	õ	21
05	Martin, Tynice		3-7	0-0	Ó	3	3	Ô	17	2	1	Ô	1	26
12	Ray, Chania		0-3	4-6	1	3	4	2	6	11	4	ŏ	2	33
22	Pardee, Katrina		2-4	0-0	0	0	0	4	8	1	0	ő	õ	16
02	Brewer, Alexis	1-4	0-1	0-0	0	5	5	1	2	1	1	ő	1	19
13	King, Kristina	2-6	0-1	4-8	2	1	3	4	8	Ô	2	ő	2	19
14	Thomas, Bailey	1-4	1-3	0-0	1	0	1	2	3	0	0	0	1	9
20	Rhodes, Desiree	0-3	0-1	2-4	3	9	12	ő	2	ő	3	ő	1	18
		3-3	1-1	1-2	2	2	4	3	2	1	1	0	1	16
24	Martin, Anja Team	3-3	1-1	1-2	1	2	4	3	8	1	1	U	1	16
	Totals	32-63	9-23	15-25	19	41	60	20	88	20	17	2	11	200
	Totals	52=05	9-25	113-23	119	41	00	20	00	20	1/	2	11	200
	- FG %: 7-15 46.7% 2nd: 9-18		3rd: 11-1		4th:	5-12		1.7%	Gam	e: 32-		50.8%		Deadbal
	3FG %: 2-7 28.6% 0-1 FT %: 0-0 0.0% 7-10	0.0%	6-11 5-6	54.5% 83.3%		1-4	23	5.0%		9- 15-	23 3	9.1% 50.0%		ebound 6
														0
	tials: Dee Kantner, Jules Gallien, inical fouls: Charleston Southerr		et Virolois	Nene										
Atter	ndance: 1144	Findine. we	isc virgina	s-none.										
	re by periods 1st			Total				In	0		2nd	Fa		
	rleston Southern 9	4 14		38		Point	s	Paint 2	T/ 1		hano 10		eak n	Bench 10
Wes	t Virginia 16	25 33	3 14	88		WVU		38	2		21		4	23
	FG - CSU 4th-01:09, WVU 4th-00:3 est lead - CSU None, WVU by 50 4th								core t ad ch					
	led for 00:00. WVU led for 39:37. G		ed for 00.3	23				L	rau Cr	lange	u - U	unies	•	
			00.2											

Montgomery Achieves Historic Feat in Opener Senior Lanay Montgomery's recorded a historic

performance of 17 points and 18 rebounds to pace the No. 22/25 ranked West Virginia University women's basketball team to a season-opening, 88-38, victory over Charleston Southern on Saturday.

West Virginia (1-0) sprinted out to an 11-5 lead before Charleston Southern (0-1) cut the game to 11-9 midway through the first quarter. WVU utilized a 12-2 run and held CSU scoreless for a seven minute stretch that lasted late in the second quarter and the first three minutes of the third quarter. The Mountaineers are now 13-3 all-time in season openers under Mike Carey and 29-15 all-time.

Montgomery was one of three WVU players to score 17 points in the contest and did something a Mountaineer had not accomplished in 25 years. The senior from Pittsburgh, Pennsylvania, connected a perfect 7-of-7 from the field and added 3-of-4 from the charity stripe in 21 minutes. Montgomery's impressive 17 point and 18 rebound performance was the best for a WVU women's basketball player since Donna Abbott posted 22 points and 19 rebounds against Rutgers on Feb. 28, 1991. The double-double marked the 10th in Montgomery's career and she has now pulled down double-digit boards in back-to-back games.

Overall, West Virginia connected on 50.8 percent (32of-63) from the field and 39.1 percent from behind the arc (9-of-23). The Mountaineers held CSU to just 17.7 percent (11-of-62) shooting, as the Buccaneers became the 17th opponent in WVU program history to only make 11 or less field goals.

West Virginia outmanned Charleston Southern, 60-31, on the boards and outscored CSU 38-2 in the paint. WVU capitalized with 21 second chance points and 24 points off 16 Buccaneers turnovers.

Junior Teana Muldrow scored 17 points, collected seven rebounds, dished out three assists and snatched a pair of steals. Tynice Martin also eclipsed double figures with 17 points, making 7-of-13 from the field and 3-of-7 from the 3-point line.

Chania Ray distributed a career-high 11 assists – the most for a Mountaineer point guard since Linda Stepney recorded 12 against Saint Francis in Dec. 2014. Ray also registered four rebounds and two steals.

A couple of other Mountaineers reach career highs: Anja Martin tallied a personal-best eight points and Desiree Rhodes corralled a new career-high in 12 boards. Kristina King, the Big 12 Conference Preseason Newcomer of the Year, scored eight points in her WVU debut.

Game #2 #21/25 West Virginia 95, Howard 49 Nov. 15, 2016 • WVU Coliseum Morgantown, W.Va.

f f g g g g g R,S. 2nd: 1-11 0-1 7-11 -0	f 1-2 f 1-2 f 2-4 g 8-23 g 0-3 0-1 1-3 0-2 2-8 1-1 0-1 0-1 0-0 16-50 16-50 16-50 16-50 Total FG-FGA f 4-10	FG-FGA 0-0 0-0 1-2 0-1 0-3 0-1 0-0 2-6 0-0 0-1 0-0 3-15 3-15 3-Ptr	FT-FTA 2-4 0-2 0-0 9-12 0-0 0-0 0-0 0-0 1-2 2-4 0-0 1-2 2-4 0-0 14-24 50.0% 42.9%	0 1 2 3 0 1 0 1 1 0 1 1 0 1 0 1 0 1 0 1 0	5 2 0 2 0 0 0 0 0 0 0 1 4 1 3	5 3 2 5 0 1 0 1 1 1 1 5 1 3 2 8	PF 3 4 1 4 4 4 1 0 0 1 0 2 2 1 3% 3%	TP 4 2 5 25 0 0 2 0 0 6 3 2 0 0 6 3 2 0 0 6 3 2 0 0 6 3 2 5 0 0 0 2 5 5 0 0 0 2 5 5 0 0 0 2 5 5 0 0 0 0	0 0 4 0 2 0 0 0 0 0 0 0 0 0 0 0	3 1 4 4 4 4 1 2 1 3 0 3 0 1 27 50	Blk 0 1 0 0 0 0 0 0 0 0 0 0 0 1 1	Stl 1 0 2 1 0 0 0 2 0 0 1 0 7 7	35 19 26 34 17 4 6 7 22 5 17 8
f f g g g R,S. 2nd: 1-11 0-1 7-11 -0	r 1-2 f 2-4 g 8-23 g 0-3 0-1 1-3 0-2 2-8 1-1 0-1 0-0 16-50 16-50 Total FG-FGA f 4-10	0-0 1-2 0-1 0-3 0-1 0-1 0-0 2-6 0-0 0-1 0-0 3-15 3rd; 7-14 3-7	0-2 0-0 9-12 0-0 0-0 0-0 0-0 0-0 1-2 2-4 0-0 14-24	1 2 3 0 1 1 1 1 0 1 1 0 0 1 0 10	2 0 0 0 0 0 0 1 4 1 3 18 	3 2 5 0 1 1 1 1 1 5 1 3 28	4 1 4 1 0 0 1 0 2 2 1 23 3%	2 5 25 0 0 2 0 6 3 2 0 49	0 4 0 2 0 0 0 0 0 0 0 0 0 0 0 0	1 4 4 4 1 2 1 3 0 3 0 1 27	1 0 0 0 0 0 0 0 0 0 1	0 2 1 0 0 0 2 0 1 0 7	19 26 34 17 22 5 17 8 200
r, S. R, S. 2nd: 1-11 0-1 7-11 -0 f / c	f 2-4 g 8-23 g 0-3 0-1 1-3 0-2 2-8 1-1 0-1 0-0 16-50 1	1-2 0-1 0-3 0-1 0-0 2-6 0-0 0-1 0-0 3-15 3rd: 7-14 1-4 3-7	0-0 9-12 0-0 0-0 0-0 0-0 1-2 2-4 0-0 14-24	2 3 0 1 1 0 1 1 0 1 0 0 10	0 2 0 0 0 0 0 0 1 4 1 3 18 	2 5 0 1 1 1 1 5 1 3 28	1 4 4 1 0 0 1 0 2 2 1 23 3%	5 25 0 2 0 6 3 2 0 49	0 4 0 2 0 0 0 0 0 0 0 0 0 0 0 0	4 4 1 2 1 3 0 3 0 1 27	0 0 0 0 0 0 0 0 0 1	0 2 1 0 0 2 0 2 0 1 0 7	200 34 17 22 5 17 8 200
g g R ₇ S. 2nd: 1-11 0-1 7-11 -0 f / c	9 8-23 9 0-3 0-1 1-3 0-2 2-8 1-1 0-0 16-50 1 63-5% Total FG-FGA f 4-10	0-1 0-3 0-1 0-1 0-0 2-6 0-0 0-1 0-0 3-15 3rd: 7.14 1-4 3-7	9-12 0-0 0-0 0-0 0-0 1-2 2-4 0-0 14-24	3 0 1 1 1 0 1 0 1 0 0 1 0	2 0 0 0 0 1 4 1 3 18 4-12 2-6	5 0 1 1 1 5 1 3 28	4 4 1 0 1 0 2 2 1 23 3%	25 0 2 0 6 3 2 0 49	4 0 2 0 0 0 0 0 0 0 0 0 0 0	4 4 1 2 1 3 0 3 0 1 27	0 0 0 0 0 0 0 1	2 1 0 0 2 0 1 0 7	34 17 22 17 8 200
g R ₇ S. 2nd: 1-11 0-1 7-11 -0 f / c	9 0-3 0-1 1-3 0-2 2-8 1-1 0-0 0-0 16-50 16-50 16-50 16-50 16-50 16-56 FG-FGA f 4-10	0-3 0-1 0-0 2-6 0-0 0-1 0-0 3-15 3rd: 7-14 1-4 3-7	0-0 0-0 0-0 0-0 1-2 2-4 0-0 14-24	0 1 0 1 1 0 1 0 0 1 0 0	0 0 0 0 1 4 1 3 18 4-12 2-6	0 1 1 1 1 5 1 3 28	4 1 0 1 0 2 2 1 23 3%	0 2 0 6 3 2 0 49	0 2 0 0 0 0 0 0 0 0 0 0 0 0 0	4 1 2 1 3 0 3 0 1 27	000000000000000000000000000000000000000	1 0 0 2 0 1 0 7	1:
g R ₇ S. 2nd: 1-11 0-1 7-11 -0 f / c	9 0-3 0-1 1-3 0-2 2-8 1-1 0-2 2-8 1-1 0-0 16-50 16-50 16-50 Total FG-FGA f 4-10	0-1 0-1 0-0 2-6 0-0 0-1 0-0 3-15 3rd: 7-14 1-4 3-7	0-0 0-0 0-0 1-2 2-4 0-0 14-24	1 0 1 1 0 1 0 0 10	0 0 0 1 4 1 3 18 4-12 2-6	1 0 1 1 5 1 3 28	1 0 1 0 2 2 1 23 3%	0 2 0 6 3 2 0 49	0 2 0 0 0 0 0 0 0 0	1 2 1 3 0 3 0 1 27	0 0 0 0 0 1	0 0 2 0 1 0 7	200
2nd: 1-11 0-1 7-11 -0	1-3 0-2 2-8 1-1 0-0 16-5	0-1 0-0 2-6 0-0 0-1 0-0 3-15 3rd: 7-14 1-4 3-7	0-0 0-0 1-2 2-4 0-0 14-24	0 1 1 0 1 0 0 10	0 0 1 4 1 3 18 4-12 2-6	0 1 1 5 1 3 28	0 0 1 0 2 2 1 23 3%	2 0 6 3 2 0 49	2 0 0 0 0 0 0	2 1 3 0 3 0 1 27	000000000000000000000000000000000000000	0 0 2 0 1 0 7	22
2nd: 1-11 0-1 7-11 -0	0-2 2-8 1-1 0-1 0-0 16-50 1 0.0% 1 63.6% Total FG-FGA f 4-10	0-0 2-6 0-0 0-1 0-0 3-15 3rd: 7-14 1-4 3-7	0-0 0-0 1-2 2-4 0-0 14-24	1 1 0 1 0 0 10	0 0 1 4 1 3 18 	1 1 5 1 3 28	0 1 0 2 1 23 3%	0 6 3 2 0 49	000000000000000000000000000000000000000	1 3 0 3 0 1 27	00001	0 2 0 1 0 7	2
2nd: 1-11 0-1 7-11 -0	2-8 1-1 0-1 0-0 16-50 1 9.1% 63.6% Total FG-FGA f 4-10	2-6 0-0 0-1 0-0 3-15 3rd: 7-14 1-4 3-7	0-0 1-2 2-4 0-0 14-24	1 0 1 0 0 10	0 1 4 1 3 18 4-12 2-6	1 5 1 3 28	1 0 2 2 1 23 3%	0 6 3 2 0 49	0 0 0 0	3 0 3 0 1 27	0001	2 0 1 0 7	22 1 200
2nd: 1-11 0-1 7-11 -0	1-1 0-1 0-0 16-50 1 9.1% 1 63.6% Total FG-FGA f 4-10	0-0 0-1 0-0 3-15 3rd: 7-14 1-4 3-7	1-2 2-4 0-0 14-24	0 1 0 0 10	1 4 1 3 18 4-12 2-6	1 5 1 3 28	0 2 2 1 23 3%	3 2 0 49	0 0 0 6	0 3 0 1 27	0 1 2	0 1 0 7	200
2nd: 1-11 0-1 7-11 -0	0-1 0-0 16-50 1 9.1% 1 63.6% Total FG-FGA f 4-10	0-1 0-0 3-15 3rd: 7-14 1-4 3-7	2-4 0-0 14-24	1 0 0 10	4 1 3 18 4-12 2-6	5 1 3 28	2 2 1 23	2 0 49	0 0 6	3 0 1 27	0 1 2	1 0 7	17 8 200
2nd: 1-11 0-1 7-11 -0	0-0 16-50 1 9.1% 1 0.0% 1 63.6% Total FG-FGA f 4-10	0-0 3-15 3rd: 7-14 1-4 3-7	0-0 14-24	0 0 10	1 3 18 4-12 2-6	1 3 28	2 1 23 3%	2 0 49	6	0 1 27 50 3	1	0	17 8 200
2nd: 1-11 0-1 7-11 -0	0-0 16-50 1 9.1% 1 0.0% 1 63.6% Total FG-FGA f 4-10	3-15 3rd: 7-14 1-4 3-7	14-24 50.0%	0	3 18 4-12 2-6	3 28 33.	1 23 3%	0 49	6	1 27	2	7	200
-0 f	16-50 1. 9.1% 0.0% 1. 63.6% Total FG-FGA f 4-10	3-15 3rd: 7-14 1-4 3-7	14-24 50.0%	0	3 18 4-12 2-6	3 28 33.	1 23 3%	49	: 16-	1 27	2	7	200
-0 f	1 9.1% 0.0% 1 63.6% Total FG-FGA f 4-10	3rd: 7-14 1-4 3-7	50.0%	10	18 4-12 2-6	28 33.	3%		: 16-	27	-		
-0 f	1 9.1% 0.0% 1 63.6% Total FG-FGA f 4-10	3rd: 7-14 1-4 3-7	50.0%		4-12	33.	3%		: 16-	50 3			
f / c	FG-FGA	3-Ptr					0%		14-		0.0%		tebou 6
/ c	f 4-10		I — — ·		oound								
/ c							PF	TP		TO		Stl	Mi
		1-1	2-2	3	5	8	2	11	4	3	0	3	26
9		0-0	3-4	7		13	3	7	1	3	2	0	20
		3-9	10-10	1	3	4	3	27	2	1	2	3	29
9		3-7	0-0	0	4	4	1	17	5	3	0	5	36
9		0-0	2-4	0	1	1	3	4	0	1	0	1	2
													18
													2
	0-1	0-0							1				14
	1-2	0-1	0-0				2	2	0		0	0	1:
				20	28 .	481							200
	31-67	10-23	23=29						10	19	0		1 20
2nd: 5-18 0-7	8 27.8%	3rd: 11-11		4th:	8-13		5%		: 31-	67 4	16.3% 13.5%		Deadt
		5-9 4-5 0-0	5-9 3-5 4-5 0-0 0-0 0-0 0-1 0-0 1-2 0-1	5-9 3-5 0-0 4-5 0-0 4-7 0-0 0-0 2-2 0-1 0-0 0-0 1-2 0-1 0-0	5-9 3-5 0-0 0 4-5 0-0 4-7 4 0-0 0-0 2-2 0 0-1 0-0 0-0 2 1-2 0-1 0-0 1 2 0 1 2	5-9 3-5 0-0 0 2 4-5 0-0 4-7 4 2 0-0 0-0 2-2 0 0 0-1 0-0 0-0 2 2 1-2 0-1 0-0 1 0 2 3 3 3 3	$ \begin{array}{cccccccccccccccccccccccccccccccccccc$	$ \begin{array}{cccccccccccccccccccccccccccccccccccc$	$ \begin{array}{c ccccccccccccccccccccccccccccccccccc$	$ \begin{array}{c ccccccccccccccccccccccccccccccccccc$	$ \begin{array}{cccccccccccccccccccccccccccccccccccc$	$ \begin{array}{cccccccccccccccccccccccccccccccccccc$	$ \begin{array}{cccccccccccccccccccccccccccccccccccc$

Martin's Career-High 27 Paces WVU Past Howard

Sophomore Tynice Martin netted a career-high 27 points to lead the No. 21/25-ranked West Virginia University women's basketball team to a 95-49 victory over Howard on Tuesday evening at the WVU Coliseum.

Howard senior Te'Shya Heslip's layup cut the WVU lead to 16-11 with 1:41 remaining in the first quarter. However, West Virginia answered with a 21-0 run that lasted six minutes into the second quarter.

The Mountaineers (2-0) tallied 54 of their 95 points in the second half to cruise to their 26th consecutive victory against a nonconference opponent at the WVU Coliseum.

Martin bested her previous career-high of 20 points and became the ninth WVU player to finish perfect from the free throw line with 10 or more points. The sophomore from Atlanta finished the evening 7-of-14 from the field, 3-of-9 from behind the arc and 10-of-10 from the free throw line. She grabbed four rebounds, collected three steals, dished out two assists and blocked two shots in 29 minutes.

In addition to Martin, four other Mountaineers eclipsed double-figures. Junior Chania Ray netted a career-best 17 points, going 7-of-14 from the field, while dishing out five assists and snatching a career-high five steals.

Alexis Brewer connected on a career-best three triples and finished 5-of-9 with 13 points. Big 12 Preseason Newcomer of the Year Kristina King tallied 12 points and corralled six rebounds. Teana Muldrow finished with 11 points, eight rebounds four assists and three steals. Lanay Montgomery blocked a shot for a 26th straight game and registered her third consecutive double-figure rebounding game with a game-high 13 boards. The senior scored seven points, just three shy of a doubledouble.

Overall, WVU shot 46.3 percent (31-of-67) from the field and 43.5 percent (10-of-23) from behind the arc. From the charity stripe, WVU knocked down 23-of-29 free throw attempts for 79.3 percent. Howard was limited to 32.0 percent shooting (16-of-15) from the field and 3-of-15 (20.0 percent) from behind the arc. The Mountaineers won the rebound battle, 48-28 and outscored Howard 32-18 in the paint. WVU forced 27 Howard turnovers and converted those into 34 points.

Game #3 #21/25 West Virginia 69, Coppin State 39 Nov. 19, 2016 • WVU Coliseum Morgantown, W.Va.

	ppin State 39 • 0-4		-													
			Tota		3-Ptr			oour								
2.2	Player					FT-FTA					TP	A		Blk		Min
14	GOODE, Tiara	f	1-10		0-3	2-4	4	3	7	4	4	0	1	0	0	35
20	NEAL, Vanessa	f	1-4		0-0	0-0	1	1	2	4	2	1	2	0	1	21
02	LUCAS, Genesis	g	2-16		1-6	0-2	0	5	5	4	5	3	6	0	2	29
21	SAMUELS,Keena	g	7-1		0-2	4-4	0	7	7	2	18	2	6	0	6	35
34	ADENIJI, Oluwaseun	g	0-3		0-0	0-0	3	0	3	3	0	1	1	1	1	22
01	CROOMS,Mia		0-1		0-0	0-0	0	0	0	1	0	0	3	0	0	5
12	OLOYEDE, Oluwadamilol		0-1		0-0	0-0	1	0	1	0	0	0	0	0	0	4
23	GRAHAM,Chance		1-6		0-0	2-4	3	2	5	1	4	0	1	0	0	20
24	TAYLOR, Alexis		2-6		0-0	2-2	1	2	3	1	6	0	0	1	0	26
25	PICKETT, Jordan Meaur		0-0		0-0	0-0	0	0	0	0	0	0	0	0	0	3
	Team						7	4	11				3			
	Totals		14-6	2	1-11	10-16	20	24	44	20	39	7	23	2	10	200
	FT %: 3-4 75.0% 2	-15)-3 2-2	13.3% 0.0% 100.0%		3rd: 7-20 0-2 0-2	35.0% 0.0% 0.0%	4th:	3-1 1-5 5-8	2	8.8% 0.0% 2.5%	Gam	e: 14 1- 10	11	22.6% 9.1% 62.5%		Deadba Leboun 4
we	est Virginia 69 • 3-0		Tota		3-Ptr		Rol		de							
						FT-FTA			Tot		тр		-	Blk		
55	Player	_										A				Mir
11	Muldrow, Teana	f	5-8		0-1	1-1	2	5	7	5	11	0	3	2	3	20
15	Montgomery, Lanay	с	3-5		0-0	1-2	5	2	7	1	7	0	2	7	0	21
5	Martin, Tynice	9	6-17		1-7	6-6	1	2	3	2	19	2	2	0	3	33
12	Ray, Chania	g	1-5		1-4	4-6	1	6	7	1	7	8	3	1	3	36
22	Pardee, Katrina	g	6-12		3-7	2-2	0	6	6	2	17	2	1	1	0	29
02	Brewer, Alexis		0-3		0-2	0-0	0	1	1	0	0	0	1	0	0	7
13	King, Kristina		2-7		0-0	1-2	1	5	6	3	5	0	3	0	2	20
14	Thomas, Bailey		0-2		0-2	0-0	0	0	0	3	0	0	1	0	2	9
20	Rhodes, Desiree		1-1	.	0-0	0-0	1	2	3	2	2	1	1	3	0	15
24	Martin, Anja		0-0		0-0	1-2	1	0	1	1	1	0	0	0	0	10
	Team			_			3	1	4				_			
	Totals		24-6	0	5-23	16-21	15	30	45	20	69	13	17	14	13	200
1st		-17 1-6 1-4	41.2% 16.7% 100.0%		3rd: 8-13 1-2 5-7	61.5% 50.0% 71.4%	4th:	5-1 1-7 3-6	1 1	5.7% 4.3% 0.0%	Gam	e: 24 5 16	23	40.0% 21.7% 76.2%		Deadba teboun 2
Tech Atte Mulo	cials: Jesse Dickerson, Kevin P nnical fouls: Coppin State-Non ndance: 2173 Irow (WVU) fouled out with 1:	e. W 02 I	Vest Vir left in t	rgin he q	ia-None. game.											
		st 7		3rd 14	4th 12	Total 39		Poin	**	In Paint	0 T/	ff o c	2nd hand		ast eak	Bench
								COP		18	í	7	12	1	10	10
We	st Virginia 1	.4	19	22	14	69		WVL	J	22	2	3	15		8	8
Laro	FG - COP 4th-02:47, WVU 4th-00 est lead - COP None, WVU by 32 4 led for 00:00. WVU led for 39:51.	\$th-I	06:05.	s tie	d for 00:0	8.						led - lange		es. times	i.	

WVU Clips Eagles to Complete Homestand

Three players reached double-figures in the West Virginia University women's basketball team's 69-39 victory over Coppin State on Saturday.

No. 21/25-ranked West Virginia (3-0) opened the game on a 10-0 run, but shot just 33.3 percent (11-of-33) in the opening half. For a third consecutive game, the Mountaineers bounced back and shot over 60 percent (8-of-13) in the third quarter and took command of the contest for the team's 27th consecutive win at the WVU Coliseum against nonconference opponents. With the loss, Coppin State fell to 0-4 on the year.

Sophomore Tynice Martin led all scorers with 19 points. Martin connected on six field goals and connected on a perfect 6-of-6 from the free throw line. The Atlanta native has now made 19 consecutive free throws dating back to the Princeton game on March 18, 2016, last season.

Katrina Pardee finished with a season-high 17 points and registered a career-high six rebounds in 29 minutes. Teana Muldrow tallied 11 points and pulled down seven rebounds for fourth consecutive double-figure scoring game. The junior made 5-of-8 from the field, snatched three steals and blocked two shots.

Lanay Montgomery had her best blocking performance since April 2015, leading the way with seven of WVU's 14 blocks on the evening. Montgomery also tallied seven points and grabbed seven rebounds. Chania Ray led WVU with eight assists, while grabbing seven rebounds and collecting three steals.

Overall, West Virginia shot 40.0 percent (24-of-60) from the field and 21.7 percent (5-of-23) from behind the three-point line. Coppin State became the fourth consecutive WVU opponent to shoot below 40 percent, connecting on just 22.6 percent (14-of-62) from the field and 9.1 percent (1-of-11) from behind the arc.

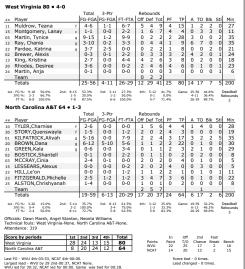
West Virginia opened the first quarter on a 10-0 run. However, Coppin State answered with a 7-4 run to close Mountaineer lead to 14-7 at the end of one.

Despite shooting just 25 percent (4-of-16) in the first quarter, the Mountaineers answered in the second quarter by connecting on of 7-of-17 for 41.2 percent. WVU used a 13-0 run over a four minute span to push its lead to 24 points with four minutes remaining in the opening half. Pardee paced WVU with 10 points followed by eight from Martin.

Muldrow connected on nine of WVU's first 11 points to open the third quarter. West Virginia outscored CSU, 22-14, and held a 55-27 advantage after three periods. The Mountaineers added 14 more points in the fourth quarter to secure their ninth win over Coppin State.



Game #4 #19/23 West Virginia 80, N.C. A&T 64 Nov. 22, 2016 • Savannah Civic Center Savannah, Ga.



Martin Nets Career-Best 28 in Return Home

Atlanta native Tynice Martin excelled in her return home to Georgia, scoring a career-high 28 points in the No. 19/23-ranked West Virginia University women's basketball team's, 80-64, win over North Carolina A&T on day one of the Savannah Invitational.

West Virginia (4-0) came out on fire with a 22-2 run in the first quarter. The Aggies (1-3) outscored WVU, 24-13, in the third quarter to trim the Mountaineer lead to 13. However, a 9-1 West Virginia run in the fourth quarter helped the Mountaineers squash the North Carolina A&T comeback attempt.

Martin made 9-of-15 from the field and finished with a career-best 28 points, while dishing out three assists and collecting two steals. She connected on 9-of-9 from the charity stripe, pushing her consecutive free throw streak to 28 makes since March 18, 2016. Teana Muldrow added 15 points and corralled a

Teana Muldrow added 15 points and corralled a season-high nine rebounds. Chania Ray added nine points and dished out six assists in the victory. Katrina Pardee and Kristina King each added eight points. Center Lanay Montgomery, largely limited due to foul trouble, finished with seven rebounds, four points and three blocks.

West Virginia shot 44.6 percent (25-of-56) from the field and 32.2 percent (19-of-59) from behind the three-point line. North Carolina A&T was the fifth straight Mountaineer opponent to shoot less than 40 percent, connecting on 19-of-59 for 32.2 percent. The Aggies made 6-of-13 from behind the arc for 46.2 percent. The Mountaineers sprinted out to a 22-2 and held

The Mountaineers sprinted out to a 22-2 and held a 28-8 advantage at the end of the first quarter. In a stretch halfway through the quarter, Martin made four consecutive free throws and hit two jumpers as Pardee netted a triple to push the Mountaineers lead to 20.

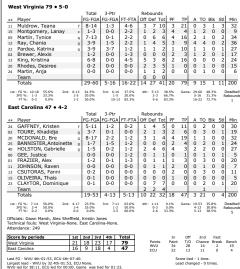
The second half was much closer as the Aggies became the first WVU opponent to reach 20 points in a quarter this season. Montgomery and Muldrow were limited in the quarter with two fouls each. The Mountaineers led 52-28 at the break. WVU shot 51.5 percent (17-of-33) from the field compared to NC A&T's 23.5 percent (8-of-34).

It was a continuation of the second half for North Carolina A&T, as the Aggies jumped out on a 14-3 run to trim the game to 55-42 with 6:30 remaining. Dana Brown's jumper with 49.5 seconds left in the quarter cut the Mountaineer advantage to 65-52.

A 9-1 fourth quarter start extended the Mountaineer lead back to 21 points with 6:44 remaining. Montgomery and Ray made back-to-back layups followed by a Martin jumper. The exclamation point to the run was a Muldrow slicing layup that drew the and-one opportunity which she connected on to put WVU up 74-53.

Game #5

#19/23 West Virginia 79, East Carolina 47 Nov. 23, 2016 • Savannah Civic Center Savannah, Ga.



Mountaineers Roll Past East Carolina

Teana Muldrow's double-double paced the No. 19/23-ranked West Virginia University women's basketball team to a 79-47 victory over East Carolina on Wednesday in the Savannah Invitational held at the Savannah Civic Center.

Three extended runs propelled the Mountaineers (5-0) to their fifth victory of the season. WVU used a 10-2 spurt in the first quarter, a 16-2 second quarter run and a 12-1 fourth quarter run to thwart the Pirates. East Carolina fell to 4-2 after being held to a season-low 47 points.

Muldrow, a junior from East Orange, New Jersey, recorded her second career double-double by scoring season-highs with 21 points and 10 rebounds. Wednesday marked a breakout performance for Kristina King. The junior made 6-of-8 from the field and added four free throws for 16 points. King finished second in rebounds with eight.

Tynice Martin etched her seventh consecutive double-figure scoring game with 16 points. She grabbed six rebounds and collected two steals in 34 minutes. Chania Ray dished out four assists to lead WVU. Lanay Montgomery was limited for a second straight game due to foul trouble, scoring four points and pulling down three boards.

West Virginia made 29-of-60 from the field for 48.3 percent shooting and connected on 5-of-16 from 3-point range for 31.3 percent. ECU was held to 35.8 percent shooting (19-of-53) from the field, becoming the fifth WVU opponent this season to shoot less than 40 percent.

In the rebounds column, WVU outmanned ECU, 41-32, and outscored the Pirates 34-22 inside the paint. For a fourth game this season, West Virginia recorded double-figure steals with 11.

West Virginia opened the first quarter on a 10-2 run. ECU would use a 7-3 run to trim the Mountaineer advantage to 13-9. Teana Muldrow added back-to-back buckets to put WVU up 21-16 at the end of the quarter.

In the second quarter, West Virginia utilized a 16-2 run and held the Pirates for nearly a five minute stretch. Martin's layup with 1:08 on the clock gave WVU a 39-25 edge to end the half.

East Carolina trimmed the game to 12 points on multiple occasions in the third period. King snapped a three-plus minute scoring drought with five consecutive points. She picked up a steal and used the fast break to score the layup and connect on the and-one. King then hit another layup to extend the Mountaineer lead to 21 points.

WVU used a 12-1 in the fourth quarter capped by a Muldrow three-pointer to push the edge to 30 points.

Game #6

#19/23 West Virginia 56, Auburn 52 Nov. 24, 2016 • Savannah Civic Center Savannah, Ga.

Auburn 52 • 5-1

Total	3-Ptr											
FG-FGA	FG-FGA	FT-FTA	Off	Def 1	Tot	PF	TP	А	то	Blk	Stl	Min
1-1	0-0	1-2	2	3	5	3	3	1	1	0	1	22
1-2	0-0	2-4	1	3	4	1	4	1	2	4	0	38
2-9	0-4	0-0	1	1	2	0	4	0	1	0	0	18
6-18	5-9	1-2	2	8	10	3	18	1	1	0	3	33
5-21	0-5	5-6	0	2	2	2	15	2	3	0	2	31
0-0	0-0	0-0	0	0	0		0	2	1	0	0	5
1-2	0-0	0-0	0	4	4	2	2	0	1	0	4	17
0-0	0-0	2-2	1	1	2			0	1	0	0	7
0-3	0-2	4-4	1	3	4			0	0	0	1	22
0-0	0-0	0-0	0	1		0		0	0	0		2
0-2	0-0	0-0	0	0	0	0	0	0	2	0	0	5
			1	4	5				1			
16-58	5-20	15-20	9	30	39	18	52	7	14	4	11	200
						704				22.00		Deadball
66.7%	1-4	25.0%	wen:	0-5	- 0	1.0%	Game	5-2	20	25.0%		ebounds
70.0%	2-2	100.0%		1-2	50	1.0%		15-	20	75.0%		3
Total	3-Ptr		Reb	ound	İs							
EG-EGA	EG-EGA	FT-FTA	Off	Def 1	Fot	PF	TP	А	то	Blk	Sti	Min
3-14	0-2	2-4	1			2	8	3	2	1	0	34
6-8	0-0	1-2	2		5	4	13	1	1		0	22
5-14	3-6	3-4	ō	2	2	2	16	1	2	1	2	39
0-4	0-3	2-2	0	5	5	3	2	4	4	0	0	39
1-3	1-2	0-0	0	1	1	2	3	0	5	0	1	14
2-5	2-3	0-0	1	2	3	2	6	2	4	0	1	27
3-4	0-0	2-5	1	4	5	2	8	0	2	0	0	17
0-0	0-0	0-0	0	1	1	3	0	0	1	0	0	7
0-0	0-0	0-0	0	0	0	1	0	0	0	0	0	1
			2	4					1			
20-52	6-16	10-17	7	35	42	21	56	11	22	5	4	200
35.066	244 6.15	40.0%	dist.	4.12	23	286	and	. 20-		20 506		Deadball
40.0%	1-3	33.3%	-	1-3	33	1.3%	Calling	6-:	16	37.5%		ebounds
50.0%	0-3	0.0%		3+5	60	1.0%		10-	17 :	58.8%		2
eld, Kriste	in Jones											
irginia-No	ne.											
	4th	Total				In	Of		2nd	Ea		
2nd 3rd												
15 15	9	52		Points		Paint	T/0			e Bri		Bench
	9			Points AU WVU	5		T/0 14 8		hanc 5 3	1	ak 2)	Bench 8 14
15 15	9	52		AU		Paint 18 22	14		5 3	i	2	8
15 15	9	52		AU	5	Paint 18 22 Sc	14 8 tore ti	ed - 4	5 3	i	2	8
	FG-FGA 1-1 1-2 2-9 6-18 5-21 0-0 1-2 0-0 1-2 0-0 1-2 0-0 1-2 0-0 1-2 0-0 1-2 0-0 1-2 0-0 1-1-2 0-0 1-2 0-0 2-5 3-4 0-7 2-5 3-4 0-0 0-0 2-5 3-4 0-7 2-5 3-4 0-7 2-5 3-4 0-7 2-5 3-6 3-74 5-76 3-74 3-75 3-74 3-75	$\begin{array}{c} Formal Ferrar Barrier Formal Ferrar Barrier Barri$	$\begin{array}{c} \frac{1}{10} - r_{GA} \frac{1}{10} - r_{GA} A \\ 1 - 1 & 0 & 0 & 1 - 2 \\ 1 - 2 & 0 & 0 & 1 - 2 \\ 2 - 9 & 0 & 4 & 0 - 0 \\ 6 - 18 & 5 - 9 & 1 - 2 \\ 6 & 0 & 0 & 0 & 1 \\ 5 - 9 & 1 & 0 & 0 \\ 0 & 0 & 0 & 0 & 0 \\ 0 & 0 & 0$	$\begin{array}{c} r_{1-r_{1-r_{1-r_{1-r_{1-r_{1-r_{1-r_{1-$	$\begin{array}{c} \frac{r_{\rm cr-GA}(r_{\rm cr-GA}) (r_{\rm cr-GA})}{11 & 0 & 0 & 2 & 2 & 3 \\ 1-2 & 0 & 0 & 2-4 & 1 & 3 \\ 2-9 & 0-4 & 0-0 & 1 & 1 & 1 \\ 6-13 & 5-3 & 1-2 & 2 & 8 & 5 \\ 1-2 & 0-0 & 1-1 & 1 & 1 \\ 6-13 & 5-3 & 1-2 & 2 & 8 & 5 \\ 1-2 & 0-0 & 0-0 & 0 & 1 & 0 & 1 \\ 0-3 & 0-0 & 0-0 & 0-0 & 0 & 1 & 0 \\ 0-0 & 0-0 & 2-2 & 1 & 1 & 1 \\ 0-3 & 0-2 & 4-4 & 1 & 3 & 0 \\ 0-2 & 0-0 & 0-0 & 0 & 1 & 4 & 0 \\ 0-2 & 0-0 & 0-0 & 0 & 1 & 4 & 0 \\ 1-6-58 & 5-20 & 15-20 & 9 & 30 & 0 \\ 1-6-58 & 5-20 & 15-20 & 9 & 30 & 0 \\ 1-6-58 & 5-20 & 15-20 & 9 & 30 & 0 \\ 1-6-58 & 5-20 & 15-20 & 9 & 30 & 0 \\ 1-6-58 & 5-20 & 15-20 & 9 & 30 & 0 \\ 1-6-58 & 5-20 & 15-20 & 9 & 30 & 0 \\ 1-6-58 & 5-20 & 15-20 & 9 & 30 & 0 \\ 1-6-58 & 5-20 & 15-20 & 9 & 30 & 0 \\ 1-6-58 & 5-20 & 15-20 & 9 & 30 & 0 \\ 1-6-58 & 5-20 & 15-20 & 9 & 30 & 0 \\ 1-6-58 & 5-20 & 15-20 & 9 & 1 \\ 1-0-0 & 0-0 & 0-0 & 0 & 1 \\ 2-52 & 6-16 & 10-17 & 7 & 35 & 1 \\ 1-6-0 & 0-0 & 0-0 & 0 & 0 \\ 1-25 & 2-6 & 1-6 & 10-17 & 7 & 35 & 1 \\ 1-6-0 & 0-0 & 0-0 & 0 & 0 \\ 1-25 & 1-58 & 1-58 & 1-58 & 1 \\ 1-6-8 & 1-20 & 1-20 & 1 \\ 1-7 & 1-20 & 1-20 & 1 \\ 1-7 & 1-20 & 1-20 & 1 \\ 1-7 & 1-20 & 1-20 & 1 \\ 1-7 & 1-20 & 1-20 & 1 \\ 1-7 & 1-20 & 1-20 & 1 \\ 1-7 & 1-20 & 1-20 & 1 \\ 1-7 & 1-20 & 1-20 & 1 \\ 1-7 & 1-20 & 1-20 & 1 \\ 1-7 & 1-20 & 1-20 & 1 \\ 1-7 & 1-20 & 1-20 & 1 \\ 1-7 & 1-20 & 1-20 & 1 \\ 1-7 & 1-20 & 1-20 & 1 \\ 1-7 & 1-20 & 1-20 & 1 \\ 1-7 & 1-20 & 1-20 & 1 \\ 1-7 & 1-20 & 1-20 & 1 \\ 1-7 & 1-20 & 1-20 & 1 \\ 1-7 & 1-20 & 1-20 & 1 \\ 1-7 & 1-20 & 1-20 & 1 \\ 1-7 & 1-20 & 1-20 & 1-20 & 1 \\ 1-7 & 1-20 & 1-20 & 1-20 & 1 \\ 1-7 & 1-20 & 1-20 & 1$	$ \begin{array}{c} \mbox{FG-FGA} FG-FGA \mbox{FF}-FA \mbox{Off} \m$	$\begin{array}{c} \begin{split} & \begin{array}{c} F_{G}-F_{G} F_{G} F_{G} F_{G} F_{G} F_{G} & \mbox{from} \\ \hline 1 & 1 & 0 & 0 & 1 & 2 & 2 & 3 & 5 & 3 \\ \hline 1 & 2 & 0 & 0 & 2 & 4 & 1 & 3 & 4 & 1 \\ 2 & 9 & 0 & 4 & 0 & 0 & 1 & 2 & 0 & 6 \\ \hline 1 & 2 & 9 & 0 & 1 & 0 & 0 & 1 & 2 & 0 & 6 \\ \hline 1 & 2 & 9 & 0 & 0 & 0 & 2 & 1 & 2 & 0 & 0 & 0 \\ \hline 1 & 2 & 9 & 0 & 0 & 0 & 0 & 0 & 0 & 0 & 0 & 2 \\ \hline 1 & 2 & 0 & 0 & 0 & 0 & 0 & 0 & 0 & 0 & 0$	$\begin{array}{c} r_{1-1}r_{1-0}r_{1-0}r_{1-1}r_{1-1}&r_{1-1}r_{1-1}&r_{1-1}r_{1-1}&r_{1-1}r_{1-1}&r_{1-1}&r_{1-1}&r_{1-1}\\ r_{1-1}r_{1-0}r_{1-0}&r_{1-1}&r_{1-1}&r_{1-1}&r_{1-1}&r_{1-1}\\ r_{2-0}r_{1-1}r_{1-1}&r_{2-1}&r_{2-1}&r_{2-1}&r_{1-1}&r_{1-1}\\ r_{2-0}r_{1-1}r_{2-1}&r_{2-1}&r_{2-1}&r_{2-1}&r_{2-1}&r_{2-1}&r_{2-1}\\ r_{2-1}r_{2-1}r_{2-1}&r_{2-1}&r_{2-1}&r_{2-1}&r_{2-1}&r_{2-1}&r_{2-1}\\ r_{2-1}r_{2-1}r_{2-1}&r_{2-1}&r_{2-1}&r_{2-1}&r_{2-1}&r_{2-1}&r_{2-1}\\ r_{2-1}r_{2-1}r_{2-1}&r_{2$	$ \begin{array}{c} \frac{\Gamma_{cr-GA}(\Gamma_{cr-GA}) = \Gamma_{cr-FA} \ \ \ \ \ \ \ \ \ \ \ \ \ \ \ \ \ \ \$	$\begin{array}{c} r_{0}r_{0}r_{0}r_{0}r_{0}r_{0}r_{0}r_{0}$	$ \begin{array}{c} r_{1-1}r_{1-0}r_{1-0}r_{1-1}r_{1-1}r_{1-0}r$	$ \begin{array}{c} \frac{\Gamma_{1}\Gamma_{2}\Gamma_{3}\Gamma_{1}\Gamma_{2}\Gamma_{3}\left(\operatorname{pri} \Gamma_{2}\Gamma_{3}\left(\operatorname{pri} \Gamma_{2}\Gamma_{3}\left(\operatorname{pri} \Gamma_{2}\Gamma_{3}\right) \right)}{1-1 \\ 1-2 \\ 2-9 \\ 2$

WVU Edges Auburn for Savannah Invite Title Lanay Montgomery's layup with 12 seconds

remaining gave the No. 19/23-ranked West Virginia University women's basketball team a 56-52 victory over Auburn to claim the Savannah Invitational Championship on Thursday evening at the Savannah Civic Center.

The Mountaineers (6-0) led by as many as 14 points in the first half before Auburn (5-1) closed the period on a 15-4 run to cut the halftime lead to 31-28. WVU pushed its advantage to 10, 38-28, with a Montgomery layup at 7:06 left in the third. The Tigers held a brief one-point lead for 1:35 in the fourth quarter, but the Mountaineers maintained a slim lead down the stretch.

Auburn's Jessica Jones made a layup with 1:19 left to tie the game at 52-52. With 12 seconds remaining, Teana Muldrow grabbed an offensive rebound and Montgomery converted the layup for the game-winning basket. Tynice Martin closed out the game with two free throws to give West Virginia its best start since the 2010-11 season.

Montgomery finished with 13 points, five rebounds and three blocks in 22 minutes. Martin led the team with 16 points, which nine of those points were from behind the arc. Muldrow matched her career-high with 14 rebounds and finished with eight points and three assists. Kristina King made 3-of-4 from the field and added two free throws to finish with eight points.

Martin, a native of Atlanta, earned Savannah Invitational MVP honors and Muldrow was named to the All-Tournament Team.

West Virginia shot 38.5 percent (20-of-52) from the field and made 37.5 percent (6-of-16) of its three point attempts. Auburn shot 27.6 percent (16-of-58) from the field and 25.0 percent (5-of-20) behind the arc. Auburn became the seventh consecutive WVU opponent to shoot less than 40 percent from the field. The Mountaineers withstood the Auburn defensive attack, turning the ball over just 22 times. The Tigers came into the grame forcing an average of 30-plus turnovers.

Montgomer forcing an average of 30-plus turnovers. Montgomery scored the Mountaineers first three points and WVU eventually pushed out to a 14-3 lead. A King layup make on the fast break drew the and-one to push the WVU advantage to 22-13 at the end of one WVU lead 31-28 at halftime.

West Virginia opened the third quarter on a 10-0 run, but Auburn fired back. And trimmed the game to one on multiple occasions. King's layup gave WVU a 44-43 edge at the end of three.

Auburn took its only lead in the game with Frerking layup with 8:04 left in the contest. WVU answered immediately with a King jumper. The game went back-and-forth, including a Jones layup with 1:19 on the clock to tie the game at 52-52. From there, WVU used its four-point spurt to secure the sixth win of the season.

19

¥

Game #7 #19/23 West Virginia 82, High Point 59 Nov. 27, 2016 • WVU Coliseum Morgantown, W.Va.

High Point 59 • 1-4

	III FOILE 39 • 1-4		Total	3-Ptr		Deb	nun								
88	Player			FG-FGA						TP	A		Blk		
11	McGLASHAN, Taylor	f	0-3	0-0	0-0	3	2	5	4	0	2	4	0	1	22
14	MORGAN, Shea	f	2-4	0-0	3-4	2	3	5	3	7	0	1	0	1	40
01	HARRIS, Kat	9	2-4	2-4	2-2	2	0	2	3	8	0	3	0	0	15
03	KEYS, Kaylah	9	0-2	0-0	0-0	0	0	0	1	0	0	3	0	2	6
10	BOCKRATH, Emma	9	4-15	0-2	1-3	2	5	7	1	9	5	5	0	2	32
02	BROWN, Camryn		6-18	3-8	4-4	1	5	6	2	19	5	4	0	3	34
21	EDWARDS, Lindsey		7-12	0-0	2-2	1	2	3	1	16	0	2	0	1	33
33	OBUSEK, Carol-Anne		0-1	0-0	0-0	0	1	1	0	0	0	0	0	1	7
40	VANSLOOTEN, Olivia		0-0	0-0	0-0	0	2	2	1	0	0	2	0	0	11
	Team					2	1	3							
	Totals		21-59	5-14	12-15	13	21	34	16	59	12	24	0	11	200
1st	FG %: 8-15 53.3% 2nd: 3FG %: 2-3 66.7% FT %: 4-4 100.0%	4-11 0-2 1-2	36.4% 0.0% 50.0%	3rd: 4-13 1-2 3-5	30.8% 50.0% 60.0%	4th:	5-20 2-7 4-4	- 28	5.0% 8.6% 0.0%	Gam	e: 21 5- 12-	14 3	85.6% 85.7% 80.0%		Deadbal lebound 2
We	st Virginia 82 • 7-0														
			Total	3-Ptr			oun								
12	Player		FG-FGA	FG-FGA	FT-FTA	Off	Def	Tot	PF	TP	Α	то	Blk	Stl	Min
11	Muldrow, Teana	f	5-13	0-2	2-5	4	6	10	2	12	3	5	2	2	32
15	Montgomery, Lanay	с	6-9	0-0	3-4	6	8	14	1	15	3	5	5	2	31
05	Martin, Tynice	q	10-20	1-6	0-1	0	3	3	2	21	4	1	1	4	33
12	Ray, Chania	a	2-5	2-3	0-0	0	2	2	3	6	8	3	0	4	34
22	Pardee, Katrina	g	4-9	1-3	0-0	1	1	2	0	9	ō	õ	Õ	2	25
02	Brewer, Alexis		4-7	1-3	4-5	0	3	3	2	13	2	1	0	2	27
13	King, Kristina		2-3	0-0	0-2	1	1	2	1	4	0	1	Õ	0	10
20	Rhodes, Desiree		0-0	0-0	1-2	0	1	1	1	1	0	0	0	0	5
24	Martin, Anja		0-0	0-0	1-2	1	ō	1	0	1	ō	ō	Õ	Õ	3
	Team				_	3	1	4		-		1			
	Totals		33-66	5-17	11-21	16	26	42	12	82	20	17	8	16	200
	- FG %: 12-17 70.6% 2nd: 3FG %: 1-4 25.0% FT %: 3-6 50.0% ials: Cameron Inouye, Briar	7-17 3-7 0-1	41.2% 42.9% 0.0%	3rd: 9-17 0-3 0-1	52.9% 0.0% 0.0%	4th:	5-15 1-3 8-13	33	3.3% 3.3% 1.5%	Gam	e: 33- 5- 11-	17 3	50.0% 19.4% 52.4%		Deadbal Iebound 6
Tech Atte	nical fouls: High Point-None ndance: 1134	e. Wes	t Virginia	-None.											
	re by periods		2nd 3rd		Total		Point	-	In Paint	0		2nd bano	Fa		Bench
	Point	22	9 12		59 82		HPU	-	8	é		15		2	35
Wes	t Virginia	28	17 18	19	82		WVU		42	2	7	18	1	4	19
Last FG - HPU 4th-01:16, WVU 4th-01:24. Score tied - 0 times. Largest lasd - HPU More, WVU by 75 4th-02:14. Lasd changed - 0 times. PPU lasf 0:01:00: WVU bu for 97:37:2. Game was tied for 00:35.															

WVU Downs High Point for 7-0 Start

Four Mountaineers eclipsed double-figures with Tynice Martin's 21 points leading the way in the No. 19/23-ranked West Virginia University women's basketball team's 82-59 victory over High Point on Sunday at the WVU Coliseum.

A high-scoring first quarter saw the Mountaineers hold a slight 28-22 edge. The team built its halftime advantage to 45-31. West Virginia led the entire game and stretched its lead to 25 points in the fourth quarter. WVU improved to 7-0, the program's best start since the 2010-11 season, and extended its program-record nonconference win streak at the WVU Coliseum to 28.

Martin made 10-of-20 from the field to finish with 21 points, four assists and four steals. The performance was Martin's third 20-point game of the season and her ninth consecutive game in double-figure scoring.

Lanay Montgomery had a standout performance, registering her second double-double this season and the 11th of her career, with 15 points and 14 rebounds. Montgomery blocked five shots, dished out three assists and snatched two steals in 31 minutes. Teana Muldrow also recorded a double-double with 12 points and 10 rebounds.

Overall, West Virginia made 33-of-66 from the field for 50 percent shooting and held its eighth consecutive opponent to less than 40 percent shooting as High Point shot at a 35.6 percent (21-of-59) clip. From three-point range, WVU connected on 5-of-17 for 29.4 percent compared to HPU's 5-of-14 for 35.7 percent. The Mountaineers matched a season-high with 20 assists.

Defensively, West Virginia netted a season-high 16 steals and blocked eight shots. The Mountaineers converted 24 High Point turnovers into 27 points.

West Virginia opened the game to a 9-3 advantage, capitalizing on four early High Point miscues. The Panthers battled back to trim the game to an 11-9 WVU edge after a 6-2 spurt. A Kristina King layup pushed WVU's lead to 23-10 with 2:11 remaining in the period. HPU closed the period on a 12-5 run to narrow the gap to 28-22.

Ray's three-pointer at 6:30 extended the Mountaineer lead to 14, capping a 9-1 WVU run to open the second quarter. Just a minute later, High Point narrowed the lead to 10 points. However, West Virginia maintained a 14-point cushion with a 45-31 halftime advantage.

Martin and Muldrow combined for 12 of West Virginia's first 14 points in the third quarter. A jumper by Martin with 5:53 remaining pushed the Mountaineer lead to 23. Katrina Pardee's jumper gave WVU a 63-43 edge at the end of three. Pardee would finish with nine points.

WVU scored its first eight points from the free throw line the fourth quarter until a Martin jumper at 5:06. The Mountaineers outpaced HPU 19-16 in the frame.

Game #8 #16/17 West Virginia 94, Morehead State 53 Nov. 30, 2016 • WVU Coliseum Morgantown, W.Va.

Morehead State 53 • 5-3 Player STEELE, Shay McKEE, Eriel CROCKETT, Miranda McQUEEN, Brianna WELLS, Aaliyah JACKSON, Breuna CAMPBELL, Georgia -FTA Off Def Tot 0-0 0-4 0-0 0-2 0-2 0-2 0-2 0-0 14 32 1-1 1-4 6-7 1-2 0-0 0-2 0-0 2-4 0-0 1-2 0-0 0-1 28 33 31 20 15 17 3 3 6 2 10 12 0 6-11 3-14 0-2 0-5 0-0 1-5 1-6 0-2 0-0 1-1 18 7 0 0 5 2 1 0 2 2 6 2 5 1 0 4 5 2 1 0 5 0 0 1 0 0 0 1 2 2 1 0 0 0 CAMPBELL, Georgia BYRD, Katelyn TODD, Brooke TATE, KayK BESS, Kendall ST. LOUIS, Dominique Team Totals 1st - FG %: 7-17 41.2% 2nd: 5-20 25.0% 3FG %: 1-6 16.7% 0-2 0.0% FT %: 0-2 0.0% 3-9 33.3% 3rd: 4-12 33.3% 0-2 0.0% 6-7 85.7% 4th: 4-19 21.1% 0-4 0.0% 3-5 60.0% Game 20-68 29.4% Deadball 1-14 7.1% Rebounds 12-23 52.2% 4 West Virginia 94 • 8-0
 Rebounds

 Off Def Tot

 5
 8

 7
 11

 1
 5

 0
 2

 0
 5

 1
 2

 3
 4

 0
 0

 0
 0

 0
 0

 0
 0

 0
 0

 0
 0

 0
 0

 0
 0

 0
 0

 0
 0

 0
 0

 0
 0

 0
 0

 0
 0

 0
 0

 0
 0

 0
 0

 0
 0

 2
 3
 Player Muldrow, Teana Montgomery, Lanay Martin, Tynice Ray, Chania Pardee, Katrina King, Kristina Thomas, Bailey Rhodes, Desiree
 A
 TO
 Blk

 4
 1
 3

 0
 3
 6

 1
 2
 1

 4
 2
 0

 3
 2
 0

 3
 2
 0

 4
 0
 3

 1
 0
 0

 0
 0
 2

 1
 0
 0

 0
 0
 2

 1
 0
 0
 FT-FTA 6-10 3-4 1-1 0-0 3-4 2-4 0-4 0-0 0-0 0-0 0-0 0-0 0-0 TP 18 23 17 8 9 5 14 0 0 0 0 FG-FGJ 0-0 2-8 2-3 2-4 1-2 0-0 0-0 0-0 0-0 0-0 0-0 0-0 0-0 Min 23 25 33 29 25 23 22 22 3 10-11 7-23 3-6 2-8 1-4 7-12 0-0 0-0 0-0 0-0 0-0 0-0 0 0 2 1 0 2 0 0 0 0 0 0 05 12 22 02 13 14 Rhodes, Desiree Martin, Anja Schmidt, Marlena Team 1st - FG %: 10-21 47.6% 2nd: 11-22 50.0% 3FG %: 2-5 40.0% 3-7 42.9% FT %: 4-5 80.0% 1-3 33.3% 3rd: 6-17 35.3% 0-3 0.0% 3-8 37.5% 9-16 56.3% 2-2 100.0% 7-11 63.6% Game: 36-76 47.4% 7-17 41.2% 15-27 55.6% Officials: Tina Napier, Amy Bonner, Brian Garland Technical fouls: Morehead State-None. West Virginia-None Attendance: 1179 Wells (MSU) fouled out with 6:00 remaining in the game.
 1st
 2nd
 3rd
 4th
 Total

 15
 13
 14
 11
 53

 26
 26
 15
 27
 94
 Score by periods Points Paint MORW 24 WVU 52 T/O 11 19 2110 Past Chance Break 9 2 30 12 Bendt 10 19 Last FG - MORW 4th-00:06, WVU 4th-00:25. Largest lead - MORW by 2 1st-08:18, WVU by 43 4th-00:25. MORW led for 00:35 WVU led for 37:28 Game was lied for 01:57.

Montgomery Moves WVU Past Morehead State

A stellar performance from senior center Lanay Montgomery propelled the No. 16/17-ranked West Virginia University women's basketball team to a 94-53 victory over Morehead State on Wednesday at the WVU Coliseum.

West Virginia held an early eight-point advantage, but MSU's Katelyn Byrd made a triple with 3:09 remaining in the first quarter to give Morehead State a 15-14 lead. Montgomery's layup 35 seconds later sparked a 13-0 Mountaineer run. Later in the second quarter, WVU used a Montgomery layup and a Katrina Pardee three-pointer to jump start a 17-0 spurt. West Virginia (8-0) scored its second-most points of the season and rolled to a 29th consecutive win against nonconference competition at the WVU Coliseum. Morehead State's two-game win streak was snapped, as the Eagles fell to 5-3 on the season.

Montgomery's historic performance included a careerhigh 23 points, matching a season-high 18 rebounds and blocking six shots in 25 minutes. She made 10-of-11 field goal attempts for 90.9 percent shooting from the field. The Pittsburgh native was just the second WVU player in history to score at least 20-plus points, grab at least 18-plus rebounds and block five or more shots. Only WVU Hall of Famer Georgeann Wells had a better performance against Marshall in 1984, scoring 35 points, pulling down 19 rebounds and blocking eight shots. The double-double was the third for Montgomery this year and the 12th of her career.

Teana Muldrow also netted her third double-double this season with 18 points and 13 rebounds. The junior matched a career-high four assists, blocked three shots and collected three steals. Montgomery and Muldrow are the first WVU duo to tally double-doubles in back-to-back games since Liz Repella and Takisha Granberry accomplished the feat versus FIU and NJIT in November 2008.

Tynice Martin reached double-figure scoring for a 10th consecutive game with 17 points. Also in double-figures, Kristina King posted 14 and grabbed seven rebounds.

West Virginia shot 47.4 percent (36-of-76) from the field and 41.2 percent (7-of-17) from behind the arc. The Mountaineers held their ninth consecutive opponent to less than 40 percent shooting and their fourth opponent this season to less than 30 percent shooting, as Morehead State was limited to 29.4 percent (20-of-68) from the field.

In the rebound column, WVU grabbed 59 boards compared to MSU's 43. The Mountaineers blocked a seasonbest 15 shots, the most since deflecting 15 against Kansas State on Jan. 21, 2015. WVU also matched a season-high with 20 assists.

Game #9 #16/17 West Virginia 66, Ole Miss 61 Dec. 4, 2016 • WVU Coliseum Morgantown, W.Va.

Ole	Miss 61 • 6-2														
			Total	3-Ptr		Rel	boun	ds							
	Player		FG-FGA	FG-FGA	FT-FTA	Off	Def	Tot	PF	TP	A	то	Blk	Stl	Mi
11	Joseph, Shequila	f	2-8	1-3	1-2	6	5	11	2	6	1	0	0	0	3
50	Manuel, Taylor	f	4-14	0-0	5-9	2	2	4	4	13	1	3	2	2	2
05	Sisk, Erika	g	5-7	0-0	1-1	2	0	2	4	11	3	2	0	0	2
20	Muhammad, Madinah	9	1-7	0-2	2-2	1	2	3	5	4	0	2	0	3	2
23	Sessom, Shandricka	g	3-9	0-1	3-4	1	1	2	4	9	2	4	0	5	3
10	Muhate, Cecilia		0-1	0-0	0-0	0	0	0	0	0	0	0	0	0	
24	Hart, Bretta		0-0	0-0	0-0	1	0	1	1	0	0	1	0	0	
25	Alston, Alissa		0-5	0-0	2-2	0	1	1	2	2	0	2	0	0	1
42	Gibson, Shelby		2-5	1-2	3-4	0	3	3	2	8	0	1	0	2	1
44	Lewis, Torri		2-3	2-3	2-2	0	1	1	2	8	0	1	0	2	1
	Team					2	0	2							
	Totals		19-59	4-11	19-26	15	15	30	26	61	7	16	2	14	20
1st	- FG %: 2-13 15.4% 2nd: 3FG %: 2-7 28.6% FT %: 2-2 100.0%	2-11 1-1 7-8	18.2% 100.0% 87.5%	3rd: 6-18 0-1 5-8	33.3% 0.0% 62.5%	4th	9-1 1-2 5-8	5	2.9% 1.0% 2.5%	Gam	e: 19 4- 19	11 .	32.2% 36.4% 73.1%		Dead Rebou 2,1
We	est Virginia 66 • 9-0			3-Ptr											
			Total				boun				L .			-	
**	Player			FG-FGA			Def		PF	TP		TO		Stl	
11	Muldrow, Teana	f	4-8	0-1	0-0	0	5	5	4	8	2	4	1	4	2
15	Montgomery, Lanay	с	3-3	0-0	2-4	2	3	5	5	8	1	2	2	0	1
05	Martin, Tynice	9	3-9	1-4	3-6	1	4	5	3	10	1	4	0	1	3
12	Ray, Chania	9	1-3	0-2	2-4	0	2	2	4	4	4	4	0	0	2
22	Pardee, Katrina	9	1-5	0-2	0-0	1	2	3	2	2	0	1	0	0	1
02	Brewer, Alexis		2-3	1-2	7-12	0	2	2	1	12	3	6	0	0	3
13	King, Kristina		6-7	0-0	4-6	2	7	9	1	16	1	2	4	2	2
20	Rhodes, Desiree		3-5	0-0	0-0	2	3	5	3	6	0	1	1	0	1
24	Martin, Anja		0-0	0-0	0-0	0	1	1	1	0	0	0	0	0	
	Team					2	1	3				1			
	Totals		23-43	2-11	18-32	10	30	40	24	66	12	25	8	7	20
1st	- FG %: 5-10 50.0% 2nd: 3FG %: 2-3 66.7% FT %: 2-2 100.0%	6-13 0-2 0-2	46.2% 0.0% 0.0%	3rd: 5-10 0-4 7-16	50.0% 0.0% 43.8%	4th:	7-10 0-2 9-11		1.0% 1.0% 5.0%	Gam		11	53.5% 18.2% 56.3%		Dead tebou 8
Tech Atte	ials: Bob Trammell, Jesse D inical fouls: Ole Miss-None. 1 ndance: 2634	West	Virginia-N	lone.											
	tgomery (WVU) fouled out w ammad (OM) fouled out with		8 remainir	ng in the g	jame.										
	re by periods	1st	2nd 3rd		Total		Poin		In Paint	0		2nd		nst nak	Beck
	Miss	8	12 17		61		OM	ts.	Paint 26	T/		Thanc 4		eak D	Bend 18
We	t Virginia	14	12 17	23	66		WVL		30	1		10		в	34
arg	FG - OM 4th-00:04, WVU 4th-0 est lead - OM by 2 3rd-05:26, V ed for 01:21. WVU led for 34:08	VVU b	/ 11 2nd-0 ne was tie	3:44. d for 04:31	L						ied - nange		es. times		

Bench Scoring Lifts WVU Past Ole Miss

The No. 16/17-ranked West Virginia University women's basketball team used a season-high 34 points from its bench to knock off Ole Miss, 66-61, in the SEC/Big 12 Challenge on Sunday afternoon at the WVU Coliseum.

An 8-2 run to start the third quarter gave Ole Miss (6-2) a lead for a minute and 21 seconds. However, West Virginia used two free throws from Alexis Brewer and layups from Tynice Martin and Kristina King to regain the lead, 34-30, with three minutes remaining. With 4:20 remaining in the game, the Rebels trimmed the

With 4:20 remaining in the game, the Rebels trimmed the contest to 54-52 after Erika Sisk made a layup and converted the and-one. However, WVU's Brewer and Lanay Montgomery quickly responded with back-to-back buckets to extend the lead back to four.

West Virginia (9-0) utilized a King layup and nine free throws in the final 1:13 to secure its 30th consecutive win over a nonconference opponent and 11th straight victory at the WVU Coliseum. The Mountaineers are off to their best start since opening the year 16-0 in the 2010-11 season.

King narrowly missed a double-double with a game-high 16 points, season-high nine rebounds and season-best four blocks in 28 minutes. Brewer finished with 12 points, seven of which came from the charity stripe.

Martin reached double-figure scoring for an 11th consecutive game with 10 points. Montgomery and Teana Muldrow contributed with eight points and five rebounds each in limited minutes. Desiree Rhodes filled in the post with six points and five rebounds.

The Mountaineers shot 53.5 percent (23-of-43) from the field in just 43 field goal attempts, the lowest since shooting 43 at Georgetown on Jan. 25, 2011. Ole Miss was limited to 32.2 percent (19-of-59) shooting from the field, marking the 10th consecutive game that West Virginia has held its opponents to shooting less than 40 percent. West Virginia shot well in the second quarter, but

West Virginia shot well in the second quarter, but committed nine more turnovers for a total of 18 at the half. WVU converted on 6-of-13 attempts in the second quarter. Rhodes' layup in the final seconds stretched the Mountaineer advantage to 26-20. Muldrow led WVU with eight points, while Ole Miss' Torri Lewis had eight. The Rebels only made one two-point basket in the first half, which came with 1:38 remaining in the second stanza.

Ole Miss opened the third quarter on a 10-2 run to tie the game with a Taylor Manuel layup at the 6:31 mark. Shandricka Sessom's bucket with 5:26 left in the third quarter gave the Rebels their first lead of the game at 30-28. However, West Virginia responded with a 6-0 run including layups from King and Martin. After starting the game 2-of-10 from the charity stripe, WVU concluded the quarter with four consecutive free throw makes. Manuel would finish with a team-high 13 points for Mississippi.

Despite Ole Miss' Sisk scoring the layup and converting the and-one, WVU outscored Ole Miss 13-to-10 down the final stretch to secure the Big 12 Conference's fourth victory in the SEC/Big 12 Challenge.



Game #10 #13/14 West Virginia 91, USC Upstate 33 Dec. 10, 2016 • WVU Coliseum Morgantown, W.Va.

USC Upstate 33 • 4-6

			Total	3-Ptr		Rel	oun	ds							
	Plaver			FG-FGA	FT-FTA				PF	TP	А	то	Blk	Stl	Min
21	POPPLEWELL, Riley	c	2-6	0-0	0-0	0	0	0	2	4	0	2	0	1	22
24	DAVIS, A'Lexxus	6	0-5	0-0	0-0	1	1	2	4	0	0	2	1	Ô	21
13	JEFFERSON, Raven	0	1-10	1-5	0-0	0	1	1	0	3	0	2	Ô	1	24
20	WENSLER, Bailey	q	1-10	1-1	0-0	0	Ô	ó	0	3	Ő	0	ő	Ô	17
23	SWAIN, DeNisha	a	0-8	0-2	0-0	0	1	1	1	0	2	1	0	1	18
00	DELVA, Brittney	4	6-10	0-1	0-0	0	6	6	1	12	1	3	ő	2	25
01	THORPE, Tamera		2-5	0-1	0-0	0	0	ŏ	0	4	Ô	0	ő	0	13
03	JEFFERSON, Breanna		0-2	0-1	0-0	0	1	1	0	0	0	2	0	1	8
10	PARKHURST, Rylie		0-2	0-1	0-0	1	ô	1	0	ŏ	0	1	ő	Ô	12
14	AGRUSA, Vanessa		2-9	0-1	3-4	1	3	4	2	7	0	3	0	0	18
15	RITTER, Coco		0-2	0-0	0-1	1	0	1	3	ó	0	1	ő	1	22
13	Team		0-2	0-0	0-1	4	2	6	5		0	-	0	-	22
-	Totals	-	14-59	2-13	3-5	8	15	23	13	33	3	17	1	7	200
			14-35	2-15	1 2-2	0	15	201	15	22	5	1,	-		200
1st	- FG %: 4-13 30.8% 2nd: 4	1-17	23.5%	3rd: 3-17	17.6%	4th:	3-12	25	5.0%	Game	: 14-0 2-1		3.7%		Deadball
		2-2	20.0%	0-3	50.0%		0-1		5.0%		2-1		0.0%	R	ebound:
															•
We	st Virginia 91 • 10-0														
			Total	3-Ptr			oun								
88	Player				FT-FTA		Def			TP		TO	Blk	Stl	Min
11	Muldrow, Teana	f	5-8	0-1	5-5	1	5	6	3	15	5	3	0	4	25
15	Montgomery, Lanay	с	8-9	0-0	0-0	4	6	10	0	16	2	0	5	0	22
05	Martin, Tynice	9	5-12	3-6	1-4	1	4	5	0	14	3	1	0	2	31
12	Ray, Chania	9	4-6	1-2	0-0	0	4	4	0	9	7	4	1	4	27
22	Pardee, Katrina	9	4-9	1-6	0-0	1	2	3	2	9	2	1	0	0	18
02	Brewer, Alexis		1-3	0-2	2-2	0	5	5	1	4	4	4	0	2	27
13	King, Kristina		7-9	0-0	2-2	3	6	9	2	16	1	1	0	1	19
14	Thomas, Bailey		0-1	0-1	0-0	0	0	0	0	0	0	0	0	1	7
20	Rhodes, Desiree		1-1	0-0	0-0	0	3	3	0	2	0	0	0	0	8
24	Martin, Anja		2-3	2-2	0-0	0	0	o	3	6	0	0	0	0	9
45	Schmidt, Marlena		0-1	0-0	0-0	0	1	1	1	0	0	0	0	0	7
	Team					1	2	3							
	Totals	_	37-62	7-20	10-13	11	38	49	12	91	24	14	6	14	200
														1	
1st	- FG %: 12-19 63.2% 2nd: 7 3FG %: 3-8 37.5%	1-2	63.6% 50.0%	3rd: 11-19 1-6	57.9%	4th:	7-13	53	3.8%	Gami	1: 37-1 7-2	52 5 10 3	0.7%		Deadball ebounds
	FT %: 0-0 0.0%	0-2	0.0%	6-6	100.0%		4-5	80	0.0%		10-	13 7	6.9%		2
Offic	ials: Lisa Mattingly, Tina Napi	ier. B	Beverly R	oberts											
Tech	nical fouls: USC Upstate-Non	e. W	lest Virgin	ia-None.											
Atte	ndance: 1435														
Sco	re by periods	lst	2nd 3rd	4th	Total				In	0	¥	2nd	Fa	e	
		8	11 7	7	33		Point		Paint	τ/	o c	hance	Bre	ak	Bench
		77	15 29		91		UPST		14	6		2	4		23
wes	c virginia d	-/	13 29	20	91		WVU		54	19	Э	15	1	4	28
Last	FG - UPST 4th-00:00. WVU 4th-0	0:31							s	core ti	ed - 0	time	s.		
Larg	st lead - UPST None, WVU by 60	4th	-00:31.							ad ch					
JPŚT	led for 00:00. WVU led for 39:4	1. G	ame was t	ied for 00:	19.										

WVU Women's Hoops Improve to 10-0

The No. 13/14-ranked West Virginia University women's basketball team shot a season-high 59.7 percent from the field and improved to 10-0 in a 91-33 victory over USC Upstate on Saturday.

West Virginia opened the contest on an 11-2 run and never trailed. The Mountaineers used a 21-0 scoring spurt in the third and fourth quarters to pick up their 31st consecutive win over a nonconference opponent at the WVU Coliseum. WVU's 12th straight win at the Coliseum ranks seventh all-time, while the 10-game win streak is tied for the 10th longest in program history. Saturday's win also tied the Mountaineers second-best start in program history, matching the 10-0 start in 2002-03. USC Upstate's 33 points were the lowest for a Mountaineer opponent since Georgetown was limited to 32 in 2012. The Spartans fell to 4-6 on the season.

32 in 2012. The Spartans fell to 4-6 on the season. Senior center Lanay Montgomery recorded her fourth double-double of the year with 16 points and 10 rebounds. She blocked four shots and made 8-of-9 from the field for an 88.9 shooting percentage. For a second consecutive game, Kristina King matched season-highs with 16 points and nine rebounds in 19 minutes. Teana Muldrow finished with 15 points, six rebounds and five assists. Additionally, Tynice Martin eclipsed doublefigures for a 12th consecutive game with 14 points.

Chania Ray finished with nine points and led WVU with seven assists and four steals. Sophomore Katrina Pardee also tallied nine points in the contest. West Virginia limited its 11th consecutive opponent to less than 40 percent shooting as USC Upstate made just 14-of-59 for 23.7 percent. WVU dished out 24 assists and collected 14 steals in the victory.

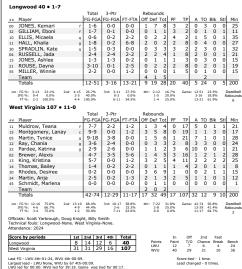
Pardee scored West Virginia's first seven points as the Mountaineers opened the contest to an 11-2 lead. Montgomery also added eight points and blocked two shots in seven minutes in the opening quarter.

Six of the first eight points were scored by the USC Upstate to start the second quarter. Montgomery, King and Pardee sparked a 10-3 Mountaineer run. West Virginia closed the half with a 42-19 lead and shot a season-best 63.3 percent from the field in the opening half.

Muldrow made four of West Virginia's first six points in the second half, all of which came from the charity stripe. The Mountaineers closed the third quarter on a 14-point run to extend the margin to 45 points.

WVU added seven more consecutive points to stretch the lead to 79-26 with 7:40 remaining. A layup from Vanessa Agrusa snapped the 21-0 run, but WVU added 13 more points in the quarter for its largest margin of victory win of the season. Brittney Delva led the Spartans with 12 points.

Game #11 #14 West Virginia 107, Longwood 40 Dec. 17, 2016 • Charleston Civic Center Charleston, W.Va.



WVU Dishes Out 32 Assists in Win over Longwood

The No. 14-ranked West Virginia University women's basketball team tied a school-record 32 assists in a 107-40 victory over Longwood on Saturday afternoon at the Charleston Civic Center.

A 16-4 run and another 16-0 spurt in the first quarter set the tone for the Mountaineers. West Virginia shot 71.4 percent (25-of-35) in the first half. Although WVU (11-0) cooled down in the second half, the Mountaineers finished the game shooting 56.8 percent (42-of-74) from the field. WVU's 32 assists on 42 field goals matched 32 assists dished out against Indiana State (Nov. 23, 1984) and Duquesne (Nov. 7, 1984). Longwood fell to 1-7 on the season.

Tynice Martin led the Mountaineers with 21 points for her sixth career 20-point performance. Martin dished out a career-high seven assists and matched a season-high six rebounds. Lanay Montgomery made 9-of-9 from the field and finished with 19 points, eight rebounds and three blocks. Junior guard Teana Muldrow also went a perfect 7-of-7 from the field to finishing the day with 17 points, while dishing out five assists and grabbing four rebounds.

Alexis Brewer eclipsed double figures with a careerhigh 16 points in 28 minutes. Kristina King rounded out WVU's double-digit scoring with 11 points, and sophomore Katrina Pardee led the team with a careerhigh 10 assists and zero turnovers in 21 minutes. Desiree Rhodes paced the team with nine rebounds.

Saturday's victory gave West Virginia its 11th straight win, tying for the seventh-longest win streak and second-best start to a season in program history. Longwood became the Mountaineers' 12th consecutive opponent to shoot less than 40 percent from the field, knocking down just 23.5 percent (12-of-51). West Virginia won the rebound battle, 49-28, and outscored the Lancers, 40-12, in the paint. WVU converted 24 Longwood turnovers into 29 points. WVU's 107-point performance was the most since tallying 109 against Delaware State on Dec. 18, 2013.

West Virginia opened the game with four different Mountaineers making three-pointers to put WVU up 16-4 with 6:31 left in the first quarter. The team capped a 16-0 run in the first quarter and led 31-8, marking the 15th time this season WVU has limited its opponents to under double-figure scoring in a quarter. Game #12

Mount St. Mary's 45 • 2-9 Player CARTER, Alexis DICKSON, Katrice HUMMELL, Caroline BELANGER-FINN, Kathl JOHNSON, Mikal WHITE, Ashlee BATES, Kayla AGENTOWICZ, Kayla Tot PF TP A 2 2 1 1 2 4 4 2 7 2 13 0 0 1 2 3 3 2 7 0 4 3 4 3 5 1 7 0 2 2 0 0 3 1 7 1 0 2 2 2 2 2 2 2 0 21 20 38 23 21 19 25 14 19 00000 2 0 2 0 2 0 2 0 1 0 0 LAWLESS, Juliette Team 17-59 4-26 7-12 10 21 31 18 45 10 11 3 7 200 1st - FG %: 5-14 35.7% 2nd: 2-15 13.3% 3FG %: 0-7 0.0% FT %: 1-5 20.0% 2-2 100.0% 3rd: 6-15 40.0% 1-3 33.3% 2-2 100.0% 4th: 4-15 26.7% 3-11 27.3% 2-3 66.7% Game: 17-59 28.8% Deadball 4-26 15.4% Rebounds 7.12 58.3% West Virginia 77 • 12-0 $\begin{array}{c} \mbox{Total} & 3-\mbox{Ptr} & \mbox{Rebounds} \\ \mbox{FG-FGA} (F-FGA) (F-TTA) (OT DeT Tot) PF \\ \mbox{G-FGA} (F-FGA) (F-TTA) (OT DeT Tot) PF \\ \mbox{G-FGA} (F-FGA) (F-TA) (OT DET (FA) (F-FA) (F-F$ Player Multdrow, Teana Montgomery, Lanay Martin, Tynice Ray, Chania Pardee, Katina Brewer, Alexis King, Kristina Thomas, Bailey Rhodes, Desiree Martin, Anja Schmidt, Marlena Team TP A 14 5 16 0 16 2 8 6 5 0 3 3 14 2 1 0 0 1 0 0 0 0 Min 17 22 31 34 18 18 22 10 13 9 6 05 12 22 02 13 14 Team Totals 77 19 7 7 200 8 2nd: 7-16 43.8% 3rd: 8-19 42.1% 4th: 6-15 40.0% 1-7 14.3% 0-4 0.0% 0-2 0.0% 2-2 100.0% 6-10 60.0% 3-6 50.0% 1st - FG %: 11-17 64.7% 3FG %: 1-5 20.0% FT %: 0-0 0.0% Game: 32-67 47.8% Deadball 2-18 11.1% Rebound 11-18 61.1% 6 Officials: Brian Hall, Amy Bonner, Kevin Pethtel Technical fouls: Mount St. Mary's-CARTER, Alexis; JOHNSON, Mikal; TEAM. West Vignina-TEAM. Attendance: 1269 1st 2nd 3rd 4th Total 11 6 15 13 45 23 17 22 15 77 Score by periods Off 2nd T/O Chance 9 8 17 12 Points Paint MOUNT 22 WVU 56 Fast Break 0 8 Bench 18 18 West Virginia 0:03. WVU 4th-03:15. Largest lead - MOUNT None, WVU by 35 4th-00:12. MOUNT led for 00:00. WVU led for 39:12. Game was tied for 00:48.

WVU Caps Nonconference Play Unbeaten

The No. 13/12 West Virginia University women's basketball team completed the nonconference slate perfect for the third time in program history with a 77-45 win over Mount St. Mary's on Wednesday evening at the WVU Coliseum.

West Virginia (12-0) sprinted out to a 19-3 run in the first quarter and never relinquished the lead in the team's 32nd straight win against nonconference opponents at the WVU Coliseum. The Mount (2-9) trimmed the WVU lead to 10 points early in the second quarter, but the Mountaineers responded with 11 consecutive points to seal the team's 14th consecutive win at the WVU Coliseum. West Virginia joins the 2010-11 squad (14-0) and the 2002-03 team (11-0) in finishing the nonconference schedule undefeated.

Lanay Montgomery paced the Mountaineers with 16 points and 10 rebounds for her fifth double-double of the season. Montgomery finished with five blocks on Wednesday pushing her career total to 273 and passing former teammate Aysa Bussie (270) for second on WVU's all-time career blocks list. The senior made her first five shots to extend her consecutive field goals made streak to 14, before it ended in the first half. She finished 7-of-9 from the field for 77.8 percent shooting. Kristina King, the Big 12 Preseason Newcomer of the

Kristina King, the Big 12 Preseason Newcomer of the Year, registered her first double-double at West Virginia with 14 points and 10 rebounds. Tynice Martin added 16 points followed by 14 from junior Teana Muldrow. Chania Ray led the Mountaineers with six assists, while scoring eight points and grabbing six rebounds in 34 minutes.

eight points and grabbing six rebounds in 34 minutes. Offensively, West Virginia ended the evening with a 47.8 shooting percentage from the field (32-of-67) and scored a season-high 56 points inside the paint. The Mountaineers outrebounded Mount St. Mary's, 51-31. WVU limited the Mount to 28.8 percent (17-of-59) from the field, marking the 13th consecutive opponent to shoot less than 40 percent. Also, Mount St. Mary's is the seventh opponent this season to shoot less than 30 percent.

Montgomery made eight of WVU's first 15 points, as the Mountaineers opened the contest on a 19-3 run in the first five minutes. Mount St. Mary's finished the period with an 8-4 run of its own, including four points from Katrice Dickson to cut the WVU lead to 23-11.

Mount St. Mary's Caroline Hummell scored the first bucket in the second quarter. WVU answered with 11 consecutive points. Montgomery tallied six of her 14 first half points and led the team with seven rebounds at the break.

WVU outscored the Mount 22-15 in the third quarter to stretch its lead to 62-32 at the end of the period. The fourth quarter was much closer as the Mountaineers edged Mount St. Mary's, 15-13. Hummell finished with a team-high 13 points for the Mount.

			Total	3-Ptr			ooun								
8.8	Player				FT-FTA					TP			Blk		
11	Muldrow, Teana	f	5-16	1-7	8-10	1	8	9	3	19	3	2	1	2	37
13	King, Kristina	f	6-13	0-0	2-4	3	2	5	1	14	1	1	2	2	38
15	Montgomery, Lanay	с	3-3	0-0	2-2	3	8	11	4	8	0	4	5	0	21
)5	Martin, Tynice	9	7-17	3-10	4-6	0	4	4	2	21	5	0	1	6	40-
2	Ray, Chania	9	4-10	1-4	8-8	0	6	6	1	17	9	3	0	6	39
20	Rhodes, Desiree		0-0	0-0	0-0	1	1	2	4	0	1	3	1	0	14
24	Martin, Anja		1-1	0-0	2-2	2	0	2	1	4	1	0	0	1	11
	Team					2	1	3				1			
	Totals		26-60	5-21	26-32	12	30	42	16	83	20	14	10	17	200
1st		6-13	46.2%	3rd: 11-18		4th:			0.0%	Gam	e: 26		43.3%		Deadba
	3FG %: 1+6 16.7% FT %: 0+0 0.0%	3-7 7-9	42.956 77.856	1-5 9-11	20.0% 81.8%		0-3		0.0% 3.3%		5 26-		23.8% 81.3%		leboun 3
тс	U 61 • 8-4, 0-1														
ic	0 01 • 8-4, 0-1		Total	3-Ptr		Pol	20110	de							
	Plaver				FT-FTA				PF	TP		то	Blk	CH	Min
10	Okonkwo, Amy	f	5-8	1-2	6-8	0	8	8	2	17	1	2	2	0	32
10	Moore, Jordan	f	0-4	0-0	0-0	0	2	2	4	0	0	0	0	0	10
5	Butts, Jada		1-6	0-0	2-6	0	1	1	2	4	5	8	0	0	30
3	Alix, AJ	9	4-16	3-8	0-0	0	1	1	4	11	3	4	0	4	33
13	Ray, Kianna	9	4-10	2-3	4-5	1	10	11	3	14	3	2	0	-4	34
11	Thompson, Toree	9	3-6	1-2	0-0	1	2	3	4	7	0	1	0	0	20
13	Christian, Mikayla		1-1	1-1	0-0	Ô	1	1	2	3	0	3	ő	1	11
31	Hellessev, Ella		0-0	0-0	0-0	0	0	Ó	0	0	0	0	0	0	3
33	Akomolafe, Adeola		2-2	0-0	1-1	2	0	2	2	5	0	0	ő	0	21
55	Willie, Carol		0-0	0-0	0-0	0	0	0	3	0	0	0	0	0	6
5	Team		0-0	0-0	0-0	3	0	3	2	0	U	0	0	0	0
-	Totals		20-53	8-17	13-20	7	25	32	26	61	12	20	2	6	200
	- FG %- 3-14 21 4% 2nd	3.9	33.3%	3rd 7.14	50.0%		7:1		3.8%	0.000	e: 20-	62	37 7%		Deadba
***	3FG %: 0-2 0.0%	1-2	50.0%	5-9	55.6%	401.	2-4	- 9	0.0%	Califi	8-	17 -	47.1%		leboun
	FT %: 1-2 50.0%	5-7	71.4%	1-4	25.0%		6-7	8	5.7%		13-	20	65.0%		3
	ials: Tina Napier, Metta Ro														
	nical fouls: West Virginia-M ndance: 1770	lontgo	mery, Lan	ay. TCU-I	None.										
ute	ndance: 1770														
Sco	re by periods	1st			Total				In	0		2nd		ist	
Nes	t Virginia	19	22 32	10	83		Poin WVI		Paint 32	T/		hanc 12		eak n	Bench 4
rcu	L	7	12 20	22	61		TCU		24	2		13		3	15
	FG - WVU 3rd-00:39, TCU 4th		by 2 1st-0							core t ad ch					

No. 12 WVU Downs TCU in Big 12 Opener

Strong defensive play and a 32-point third quarter performance propelled the No. 12-ranked West Virginia University women's basketball team to an 83-61 win over TCU on Thursday evening in the Big 12 Conference opener at the Ed and Rae Schollmaier Arena.

WVU (13-0, 1-0) used a series of runs, including a 10-3 spurt in the first quarter to maintain the lead. In the third quarter, West Virginia outscored TCU, 32-20, to stretch its lead to as much as 36. The Horned Frogs (8-4, 0-1) committed 20 turnovers, resulting in 19 Mountaineer points. West Virginia's 17 steals were the most in a Big 12 game for the Mountaineers since joining the league in 2012-13.

Tynice Martin led West Virginia With 21 points, while matching a team high with six steals. Teana Muldrow followed with 19 points and nine rebounds. Guard Chania Ray matched a career-high with 17 points, dished out nine assists, grabbed six boards and collected career-best six steals. Kristina King reached double-digit scoring for a sixth consecutive game with 14 points. Lanay Montgomery led WVU with 11 rebounds, while corralling eight rebounds.

West Virginia's 13-0 start is the second-best in program history. WVU's 13-game win streak is tied for fifth all-time.

Offensively, West Virginia made 26-of-60 from the field for 43.3 percent shooting. WVU connected on 26-of-32 from the field for an 81.3 free throw percentage. The Mountaineers won the rebound battle, 42-32.

For a 14th straight game, West Virginia held its opponent to less than 40 percent shooting. The Frogs made 37.7 percent (20-of-53) from the field and shot 47.1 percent (8-of-17) from three-point range. TCU entered the game leading the country in three-point field goal percentage. WVU's 10 blocks were the most since deflecting 15 against Morehead State on Nov. 30.

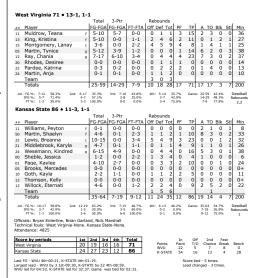
West Virginia sprinted out to a 9-4 lead in the first five minutes of the game. Montgomery scored on a putback with 11 seconds remaining and Muldrow hit a jumper to cap a 10-3 run and give the Mountaineers a 19-7.

TCU was limited to just one three-point make in the first quarter. The Frogs connected on three more, but WVU utilized an 8-0 run midway through the quarter to stretch its lead to as much as 23 points.

The Mountaineers outscored TCU 32-20 in the third quarter despite the Frogs shooting 5-of-9 from three-point range. West Virginia utilized another nine-point spurt and held a 73-39 lead at the end of the third quarter.

Toree Thompson made back-to-back buckets to spark a 12-2 run in the fourth quarter. Amy Oknonkwo's threepointer with 6:23 remaining trimmed the Mountaineer lead to 75-51. However, WVU added eight more points to seal its 13th straight win. Okonkwo led the Frogs with 17 points and eight rebounds.

Game #14 K-State 86, #12 West Virginia 71 Jan. 1, 2017 • Bramlage Coliseum Manhattan, Kan.



Ray's 23 Paces WVU in Loss at K-State

The No. 12-ranked West Virginia University women's basketball team could not overcome Kansas State's strong offensive play, as the Mountaineers fell 86-71 to the Wildcats on Sunday at Bramlage Coliseum.

Kansas State (11-3, 1-1) dominated inside during the first half, scoring 34 of its 51 first half points inside the paint to hold a 51-39 advantage at halftime. The Mountaineers (13-1, 1-1) trimmed the contest to six points with eight minutes left in the third quarter, but K-State proceeded on an 11-2 run to push the lead back to 15 points. WVU trimmed the deficit to 14 late in the fourth quarter, but Kansas State held on to snap the Mountaineers' 13-game winning streak.

Chania Ray scored a career-high 23 points, which included a personal-best six three-point makes. The junior from Alexandria, Virginia, dished out seven assists, grabbed four rebounds and collected two steals. Teana Muldrow followed with 15 points, including 5-of-7 from beyond the arc. WVU's other double-figure scorers included Tynice Martin (14) and Kristina King (11). Lanay Montgomery paced WVU with nine rebounds.

WVU's 14 three-point makes were second all-time in a single-game. The Mountaineers shot 42.4 percent (25-of-59) from the field and 48.3 percent (14-of-29) from behind the arc. Kansas State finished shooting 54.7 percent (35-of-64) from the field – snapping WVU's 14-game streak of holding opponents to less than 40 percent shooting. The Wildcats outscored WVU, 54-22, in the paint and won the rebound battle 35-28. Breanna Lewis paced K-State with 23 points.

The Mountaineers held a 9-6 lead midway through the first quarter. K-State outscored WVU 10-6 in final 3:39, which included back-to-back layups from Lewis to end the quarter.

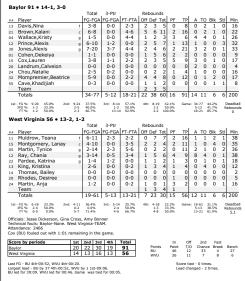
Kansas State opened the second quarter on an 8-3 run and extended its lead to 10 points with 7:25 remaining. Karyla Middlebrook's layup with 38 seconds on the clock pushed the lead to 14. Muldrow answered with a triple to trim the advantage to 11, but Willock made a free throw to push the edge to 51-39 at halftime.

The paint advantage was dominated by Kansas State as WVU was outscored 34-8, as K-State shot 61.1 percent (22-of-36) from the field. Ray led WVU with 15 points.

West Virginia opened the third period on an 8-2 run, which included back-to-back threes from Ray and Martin. However, K-State made back-to-back treys that sparked an 11-2 run to stretch its lead to 15 with 4:57 left in the quarter. With 27 seconds left in the third, K-State stretched its lead to 21 points.

In the fourth quarter, West Virginia trimmed the game to 17 points and Kansas State scoreless for four-plus minutes. Muldrow's three-pointer cut the game to 14 points with three minutes remaining, but K-State held on to collect its second win against WVU.

Game #15 #2 Baylor 91, #17/16 West Virginia 56 Jan. 4, 2017 • WVU Coliseum Morgantown, W.Va.



Muldrow Nets 16 in Baylor Setback

Junior forward Teana Muldrow led the No. 17/16-ranked West Virginia University women's basketball team with 16 points, as the Mountaineers fell, 91-56, to No. 2/2 Baylor on Wednesday at the WVU Coliseum.

The game remained near-even with an 8-7 BU lead for the first four minutes, but a 10-0 Baylor run later in the quarter stretched the Lady Bear advantage. West Virginia (13-2, 1-2) trimmed the contest to 21 points in the third quarter, but Baylor (14-1, 3-0) maintained the lead to collect its 12th consecutive win.

Muldrow made 6-of-11 from the field and paced WVU with 16 points and led the team with seven rebounds. Lanay Montgomery eclipsed double-digits with 11 points, while grabbing four rebounds and blocking four shots. Tynice Martin tallied 11 points for her 17th consecutive doublefigures scoring contest. Junior Chania Ray finished with nine points, a game-high eight assists and six rebounds.

Offensively, West Virginia was limited to 31.1 percent shooting (19-of-61) from the field and 38.5 percent (5-of-13) from behind the arc. Baylor shot at a 44.2 percent clip (34-of-77) from the field and 41.7 percent (5-of-12) from three-point range. BU won the rebound battle, 60-30, and outscored WVU, 46-26, inside the paint.

Ray's jumper with 5:49 left in the first quarter trimmed the Baylor lead to 8-7. However, the Lady Bears answered with 10 consecutive points to take an 18-7 lead. WVU finished the period with a 7-2 run of its own, trailing 20-14 at the end of one quarter.

In the second quarter, Baylor jumped out to a 10-1 run before Muldrow's layup ended the drought at the 4:11 mark. The Lady Bears held a 42-27 halftime lead.

BU opened the second half on a 13-3 run. WVU's Muldrow scored nine consecutive points, including two free throws to trim the deficit to 21 points. However, Baylor capped the quarter with an eight-point spurt to hold a 72-43 advantage. WVU held BU to its lowest point total of the game, 19, in the fourth quarter. Kalani Brown led the Lady Bears with 16 points and 11 rebounds.



Game #16 #17/16 West Virginia 83, #20/24 Oklahoma 73 Jan. 8, 2017 • WVU Coliseum Morgantown, W.Va.

	Oklahoma 73 • 12-4, 3-1 Total 3-Ptr Rebounds														
	Plaver			FG-FGA	ET-ETA				PF	TP	А	то	BIŁ	Stl	Min
32	Mulkey, Nancy	c	3-5	0-0	0-0	1	4	5	1	6	0	3	2	0	15
10	Little, Pevton	q	7-17	3-7	0-0	2	1	3	1	17	3	2	0	2	37
21	Ortiz, Gabbi	q	4-10	3-6	4-5	ĩ	4	5	1	15	3	ĩ	1	õ	35
23	Manning, Maddie		0-4	0-2	3-4	0	1	1	0	3	1	3	0	1	35
33	Dungee, Chelsea		1-2	0-1	0-0	õ	1	1	õ	2	0	2	õ	õ	14
00	Pierre-Louis, Vionise		3-7	0-0	3-4	2	4	6	4	9	1	2	0	1	20
01	Williams, LaNesia		3-4	0-0	0-0	õ	1	1	ö	6	Ô	õ	ŏ	Ô	- 8
02	Edwards, T'ona		5-10	1-2	0-2	1	2	3	3	11	1	2	0	2	14
24	Odimobe, Iieoma		0-1	0-0	0-0	Ô	ñ	ő	ő	0	Ô	õ	ň	1	4
25	Carter, Gioya		1-7	0-2	2-2	3	ō	3	4	4	ō	2	1	4	18
	Team					2	3	5			-	-	-	-	
-	Totals		27-67	7-20	12-17	12	21	33	14	73	9	17	4	11	200
1st	- FG %: 4-15 26.7% 2nd: 3FG %: 0-3 0.0%	6-17	35.3% 33.3%	3rd: 7-15 3-7	46.7%	4th:	10-20		1.0%	Gam	e: 27- 7-2	67 4 Hi 3	0.3%		Deadbal
	FT %: 2-4 50.0%	2-2	100.0%	4-5	80.0%		4-6		5.7%		12-		0.6%		3
w	est Virginia 83 • 14-2	2 2-	2												
		-,	Total	3-Ptr		Pol	oun	de la							
	Plaver			FG-FGA	-				PF	TP	А	то	о ш.	Stl	Min
11	Muldrow, Teana	f	4-10	0-2	3-3	1	4	5	4	11	3	3	1	<u>5u</u>	22
11 15	Montgomery, Lanay	f	8-12	0-2	0-0	6		14	4	16	2	5	4	4	35
15			6-13	4-7	2-2	0		11	0	18	4	6	1	2	40-
	Martin, Tynice Ray, Chania	q	1-3	4-7	3-4	0	2	2	4	18	10	1	0	2	27
12	Pardee, Katrina	g	4-8	2-5	0-0	0	0	6	3	10	10	3	0	2	19
22	Brewer, Alexis	q	4-8	3-4	0-0	0	2	2	3	10	0	1	0	2	31
13	King, Kristina		2-3	0-0	1-2	1	2	3	3	15	1	3	0	0	20
	Thomas, Bailey		0-0	0-0	0-0	0	0	0	0	0	0	0	0	0	0+
14 20	Rhodes, Desiree		0-0	0-0	0-0	0	0	ö	0	0	0	0	0	0	0+
	Martin, Ania		1-2	0-0	0-2	0	0	0	0	2	0	0	0	0	5
24	Martin, Anja Team		1=2	0-1	0-1	3	1	4	U	2	0	0	0	0	5
_	Totals		32-61	10-21	9-14	11		41	20	83	20	22	6	10	200
_	TULAIS		52-01	110-21	9-14	111	ъJ	41	20	03	20	22	0	10	200
															Deadbal
1st		11-21	52.4%	3rd: 5-10		4th:	9-12		5.0%	Gam	e: 32-		2.5%		
1st	- FG %: 7-18 38.9% 2nd: 3FG %: 1-6 16.7% FT %: 2-2 100.0%	11-21 3-6 0-1	52.4% 50.0% 0.0%	3rd: 5-10 2-4 1-2	50.0% 50.0% 50.0%	4th:	9-12 4-5 6-9	80	5.0% 5.0%	Gam	e: 32- 10- 9-1	21 4	2.5% 7.6% 4.3%		ebound 2
	3FG %: 1-6 16.7% FT %: 2-2 100.0%	3-6 0-1	50.0% 0.0%	2-4 1-2	50.0%	4th:	4-5	80	0.0%	Gam	10-	21 4	7.6%		ebound 2
Offic	3FG %: 1-6 16.7% FT %: 2-2 100.0% cials: Mark Zentz, Laura Mor	3-6 0-1 ris, Ke	50.0% 0.0% evin Petht	2-4 1-2	50.0%	4th:	4-5	80	0.0%	Gam	10-	21 4	7.6%		
Offic Tech	3FG %: 1-6 16.7% FT %: 2-2 100.0%	3-6 0-1 ris, Ke	50.0% 0.0% evin Petht	2-4 1-2	50.0%	4th:	4-5	80	0.0%	Gam	10-	21 4	7.6%		
Offic Tech Atte	3FG %: 1-6 16.7% FT %: 2-2 100.0% cials: Mark Zentz, Laura Mot hnical fouls: Oklahoma-None endance: 2563	3-6 0-1 rris, Ke	50.0% 0.0% evin Petht it Virginia	2-4 1-2 el None.	50.0% 50.0%	4th:	4-5	80	0.0% 5.7%		10- 9-1	21 4 14 6	7.6% 4.3%	R	
Offic Tech Atte	3FG %: 1-6 16.7% FT %: 2-2 100.0% cials: Mark Zentz, Laura Mon hnical fouls: Oklahoma-None indance: 2563	3-6 0-1 rris, Ke 2. Wes	50.0% 0.0% evin Petht it Virginia- 2nd 3rd	2:4 1:2 None.	50.0% 50.0% Total	4th:	4-5	80	0.0%	0	10- 9-1	21 4	7.6% 4.3% Fa	R	
Offic Tech Atte	3FG %: 1-6 16.7% FT %: 2-2 100.7% cials: Mark Zentz, Laura Mor hnical fouls: Oklahoma-Norm endance: 2563 bre by periods ahoma	3-6 0-1 ris, Ke 2. Wes 1st 10	50.0% 0.0% evin Petht it Virginia- 2nd 3rd 15 21	2:4 1:2 None.	50.0% 50.0% Total 73	4th:	4-5 6-9 Point OU	80	In Paint 32	0 T/ 1	10- 9-1 0 C	21 4 14 6 2nd hance 6	7.6% 4.3% Fa	R st sak 0	2 Bench 30
Offic Tech Atte	3FG %: 1-6 16.7% FT %: 2-2 100.0% cials: Mark Zentz, Laura Mon hnical fouls: Oklahoma-None indance: 2563	3-6 0-1 rris, Ke 2. Wes	50.0% 0.0% evin Petht it Virginia- 2nd 3rd	2:4 1:2 None.	50.0% 50.0% Total	4th:	4-5 6-9 Point	80	In Paint	0 T/	10- 9-1 0 C	21 4 4 6 2nd hano	7.6% 4.3% Fa	R st sak 0	2 Bench
Offic Tech Atte Scc Okl We:	3FG %: 1-6 16.7% FT %: 2-2 100.7% cials: Mark Zentz, Laura Mor hnical fouls: Oklahoma-Norm endance: 2563 bre by periods ahoma	3-6 0-1 rris, Ke 2. Wes 1st 10 17	50.0% 0.0% evin Petht it Virginia- 2nd 3rd 15 21	2:4 1:2 None.	50.0% 50.0% Total 73	4th:	4-5 6-9 Point OU	80	In Paint 32 38	0 T/ 1	10- 9-1 0 C 8 5	21 4 4 6 2nd hanot 6 17	7.6% 4.3% Fa Bre 1 1	R st sak 0	2 Bench 30

No. 17 Mountaineers Topple No. 20 Oklahoma The No. 17/16-ranked West Virginia University women's basketball team withstood a fourth quarter Oklahoma comeback attempt and prevailed 83-73 over the No. 20/24 Sooners on Sunday at the WVU Coliseum.

The Mountaineers (14-2, 2-2) led by 17, 42-25, at halftime. However, the Sooners (12-4, 3-1) outscored WVU, 21-13, in the third to trim the lead. With 8:32 remaining in regulation, OU trailed by five, 55-50, with the ball. Teana Muldrow collected a steal and scored a layup to draw the and-one. She followed up with another layup, thanks to a steal from Lanay Montgomery to push the Mountaineer advantage back to 10. West Virginia maintained an eight-point cushion from that point forward to collect its 43rd victory and first this season over an Associated Press Top 25 team.

Five Mountaineers reached double-figures as Tynice Martin netted her first career double-double with 18 points and a career-high 11 rebounds. Lanay Montgomery tallied 16 points, grabbed 14 rebounds, blocked four shots and collected four steals in the victory, becoming just the fourth Mountaineer to record that stat line. Muldrow added 11 points and five rebounds in limited minutes due to foul trouble.

Returning for action for the first time since Mount St. Mary's on Dec. 21, Alexis Brewer made 6-of-10 from the field for 15 points. Katrina Pardee finished in doublefigures with 10 points.

West Virginia shot 52.5 percent (32-of-61) from the field and held Oklahoma to 40.3 percent (27-of-67) shooting. The Mountaineers were 10-of-21 (47.6 percent) from three-point range. WVU won the rebound battle, 41-33, and dished out 20 assists. WVU won the battle of the paint, outscoring OU, 38-32.

West Virginia pushed its lead to 10-6 with 3:50 left in the first quarter, but a Gioya Carter layup a minute later trimmed the game to one. WVU closed the quarter on a 7-1 run to take a 17-10 advantage.

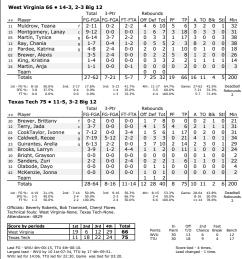
Oklahoma tied the game, 17-17, after scoring seven consecutive points including a Peyton Little threepointer. From there, WVU utilized a 22-6 run.

The Sooners started the third quarter making 4-of-7 from the field. Little's jumper with 1:11 remaining in the quarter trimmed the Mountaineer lead to 55-46. Oklahoma outscored West Virginia, 21-13, in the frame.

Buckets from Vionise Pierre-Louis and T'ona Edwards trimmed the game to 55-50 with 8:53 left. However, Muldrow converted a steal into a layup along with the and-one opportunity to push the edge back to eight. WVU stretched the lead to as many as 15 late in the game before back-to-back treys from OU. Little led the Sooners with 17 points.

Game #17

Texas Tech 75, #18/19 West Virginia 66 Jan. 11, 2017 • United Supermarkets Arena Lubbock, Texas



Comeback Effort Falls Short at Texas Tech

A valiant fourth quarter comeback effort fell short, as No. 18/19-ranked West Virginia fell, 75-66, to Texas Tech on Wednesday evening at the United Supermarkets Arena.

WVU (14-3, 2-3) trailed by 14 at the end of the third quarter. The Mountaineers utilized a 21-4 run over six minutes in the fourth quarter, eventually tying the game at 3:02 with a Lanay Montgomery jumper. Ivonne CookTaylor hit a two to put TTU up 62-60. WVU responded with two free throws from Teana Muldrow to tie the game once again. However, Recee' Caldwell responded with a three to give the Lady Raiders the go-ahead bucket. TTU (11-5, 3-2) scored eight consecutive points down the stretch to remain undefeated in Lubbock with a 10-0 record.

Montgomery paced WVU with 18 points, while collecting seven rebounds. Tynice Martin finished with 17 points after finishing the first half scoreless and Katrina Pardee added 10 points. Muldrow led the Mountaineers with 10 rebounds and Chania Ray dished out eight assists.

WVU shot 43.5 percent (27-of-62) from the field and gave up 43.8 percent shooting (28-of-64) to Texas Tech. The Lady Raiders won the rebound column, 40-32, and scored 18 points off 11 WVU turnovers.

Pardee and Montgomery combined for WVU's 10-0 run to start the contest. Pardee hit two treys and Montgomery connected on two buckets in the first two and a half minutes. WVU maintained a 19-11 lead at the end of one. Pardee had 10 of WVU's first 19 points.

A poor shooting second quarter hampered the Mountaineers. WVU made just 3-of-17 in the frame for season-low 17.6 shooting percentage in a quarter compared to 7-of-14 for 50 percent from TTU. WVU was scoreless for nearly four minutes, as Texas Tech capitalized with an 8-0 run. Muldrow's layup with 24 seconds left in the half, trimmed the deficit to 29-25.

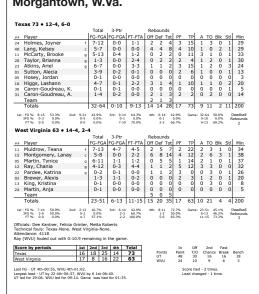
West Virginia again started the third quarter with slow shooting, making just 1-of-8 in the first five minutes. Texas Tech stretched its lead to 14 at the end of the third with a jumper from Zuri Sanders.

Martin's 3-pointer trimmed the TTU lead to 10 points with 6:41 remaining in the fourth. WVU then used a 15-2 run to trim the game to four. Montgomery and Muldrow tied the game on two occasions at 3:41 and 3:01.

However, TTU scored eight points down the stretch to win its 10th game at home this season. Caldwell led the way with 21 points.

Game #18

#16/17 Texas 73, #18/19 West Virginia 63 Jan. 14, 2017 • WVU Coliseum Morgantown, W.Va.



No. 16 WVU Falls to No. 18 Texas

Another fourth quarter comeback attempt fell short, as the No. 18/19-ranked West Virginia University women's basketball team dropped a 73-63 decision to No. 16/17 Texas on Saturday in front of 4,118 fans at the WVU Coliseum.

The Mountaineers (14-4, 2-4) were outscored 43-24 in the second and third quarters, as the Longhorns (12-4, 6-0) built up their lead to 22 points. WVU used a 15-1 run over a four-minute span in the fourth quarter to trim the deficit to eight points, 68-60, with 2:13 remaining. However, Texas scored five points in the final two minutes to secure the victory.

Teana Muldrow led West Virginia with a seasonhigh 22 points, one short of her career-best 23, while grabbing seven rebounds. Senior Lanay Montgomery registered her seventh double-double of the year with 14 points and 12 rebounds. Other double-figure scorers included 14 points from Tynice Martin and 12 from Chania Rav.

Overall, West Virginia shot 45.1 percent (23-of-51) from the field and surrendered 50 percent (32-of-64) shooting from Texas. WVU made 6-of-13 (46.2%) from behind the arc and held UT to no three-point makes. The Mountaineers won the rebound battle, but were outscored, 48-24, in the paint.

Muldrow scored eight of West Virginia's first 10 points in a five-minute span. The Longhorns stormed back on an 8-2 run to tie the game at 10 with 3:08 remaining. The contest went back-and-forth with WVU holding a 17-16 edge at the end of the period.

Texas utilized an 18-1 run at the end of the first quarter and the first in seven minutes of the second quarter. Muldrow's free throw at 3:08 snapped the scoring drought. The Mountaineers closed the half with a 7-2 run to narrow the UT halftime lead to 34-25. WVU shot just 16.7 percent (2-of-12) from the field compared to UT's 42.9 percent (9-of-21). Muldrow led WVU with 16 points.

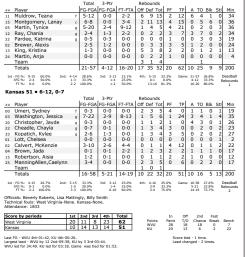
In the third quarter, the two squads traded the first nine points before Texas went on a 9-0 spurt to extend its lead to 19 points. The Texas advantage stretched to 22 with 6:47 remaining in the contest. WVU used a 15-1 run and trimmed the deficit to eight, but Texas held on for its 10th consecutive win. Joyner Holmes and Ariel Atkins each had 15 points to lead the Longhorns.

H WVU Women's Basketball

-23

Game #19 #24/23 West Virginia 62, Kansas 51 Jan. 18, 2017 • Allen Fieldhouse Lawrence, Kan.

West Virginia 62 • 15-4, 3-4



No. 24/23 WVU Outlasts Kansas

Lanay Montgomery and Teana Muldrow each recorded a double-double in the No. 24/23-ranked West Virginia University women's basketball team's 62-51 victory over Kansas on Wednesday evening at Allen Fieldhouse. West Virginia (15-4, 3-4) led by 12 points in the second

quarter. However, Kansas (6-12, 0-7) fought back with a 13-3 run to open the third quarter and take a 35-34 lead with 4:06 left in the period. A Tynice Martin trey with 48 seconds remaining in the third, gave WVU the 39-37 go-ahead lead. The Jayhawks trimmed the game to three early in the fourth, but the Mountaineers made 12 free throws in the final 45 seconds to secure the win; giving Kansas its 25th consecutive Big 12 loss.

Montgomery etched her eighth double-double this season with 15 points and 13 rebounds, while blocking six shots. Muldrow inked her fourth double-double this season with 12 points and a career-high 15 rebounds, while dishing out out a team-leading six assists. Martin netted a team-high 21 points, including 9-of-12 from the charity stripe.

West Virginia shot 36.8 percent (21-of-57) from the field and held Kansas to 27.6 percent shooting (16-of-58). The Jayhawks were the 14th WVU opponent to shoot less than 40 percent from the field this season. The Mountaineers won the rebound battle, 52-32, and outscored the Jayhawks, 28-20, inside the paint. WVU outscored KU, 18-6, in secondchance point opportunities. Kansas forced 25 Mountaineer turnovers, but only converted 13 into points.

Montgomery and Martin combined for West Virginia's first 10 points to open the game in the first five minutes. WVU added 10 more points to finish the period and led 20-10 at the end of one.

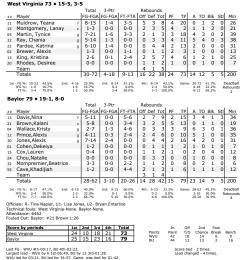
Kansas opened the second quarter on a 7-2 run. KU's Jessica Washington hit a three-pointer and made two free throws to trim the deficit to 28-24. Chania Ray drained a trey as time expired in the half, putting the Mountaineers up 31 24. WVU shot 44.8 percent (13-of-29) from the field and held KU to 30.0 percent shooting (9-of-30).

In the third quarter, the Jayhawks started a 13-3 run and took a 35-34 lead with a McKenzie Calvert 3-pointer with four minutes remaining. However, Martin responded with a trey with 39 seconds left to give WVU a 39-37 edge at the end of three

Muldrow's back-to-back layups stretched the Mountaineer lead to 47-40 with 6:10 remaining in the contest. The Mountaineers connected on 12 free throws down the stretch to secure their third Big 12 win this season. Washington finished with a game-high 24 points for the Jayhawks.

Game #20 #2/2 Baylor 79, #24/23 West Virginia 73 Jan. 21, 2017 • Ferrell Center Waco, Texas

West Virginia 73 • 15-5, 3-5



No. 24 WVU Battles, Falls at No. 2 Bavlor

No. 24/23-ranked West Virginia battled No. 2/2 Baylor, but fell, 79-73, in a hard-fought contest on Saturday afternoon in front of 6,462 fans at the Ferrell Center.

West Virginia (15-5, 3-5) held brief leads in the first and second quarters and for a total of 3:21 in the game. Baylor (19-1, 8-0) held a 40-34 advantage at the half, marking the closest halftime margin for the Lady Bears in Big 12 play.

Katrina Pardee made a layup and hit a three-pointer to trim the game to four, 65-61, with 5:51 left in the game. However, BU made six free throws in the final minute to collect the win

BU came into Saturday's game with a +35.1 scoring margin in Big 12 games and had its closest game, a 23-point victory over TCU. WVU's 73 points were the most scored against the Lady Bears this season.

Teana Muldrow led WVU with a game-high 20 points and grabbed eight rebounds. Tynice Martin tallied 18 points, while dishing out four assists. Pardee finished with 13 points, followed by 11 points and five assists from Chania Ray.

Baylor finished shooting 45.2 percent (28-of-62) from the field compared to WVU's 41.7 percent (30-of-72). The Lady Bears won the rebound battle, 42-38, and edged WVU, 44-42, inside the paint. Baylor made 20-of-26 from the charity stripe for 76.9 percent compared to West Virginia's 9-of-13 for 69.2 percent.

Pardee, Muldrow and Ray combined for West Virginia's six-point run to take a 12-6 lead with 6:42 left in the first. However, Baylor proceeded on a 13-1 to push its lead to seven. The Mountaineers fought back and Muldrow's trey capped the period, trimming the contest to 25-24.

Martin's layup at the 8:10 mark gave West Virginia its first lead, 28-27. The two teams traded buckets throughout the game, but BU eventually stretched out to a 40-34 lead at halftime after outscoring the Mountaineers, 15-10, in the quarter.

WVU shot 35.9 percent from the field (14-of-39) compared to Baylor's 43.8 percent (14-of-32) at the half.

An Alexis Jones layup pushed Baylor's lead to 11 points at the 5:21 mark in the third. Alexis Brewer followed up with a lavup plus connected on the and-one, while Martin added a jumper to trim the contest back to six. BU made six of its next eight to extend its lead to 59-47 with 1:25 left in the third. At the end of three, Baylor maintained a 63-52 advantage.

Pardee's bucket with 6:39 left in the fourth trimmed the game to 65-58. She followed up the next possession with a three to narrow the game to four. However, Baylor responded with back-to-back jumpers to extend the lead to eight.

Muldrow made a bucket and converted the and-one to trim the game to 73-68 with less than two minutes remaining. However, Baylor kept its distance down the stretch to improve to 8-0 in the Big 12.



ALEXIS BREWER

Guard • 5-9 • So. • Buffalo, Ky. • Bardstown

Major: Undergraduate Studies

2016-17 Highlights: Corralled a career-high five defensive rebounds and matched a career best with five rebounds in 19 minutes vs. Charleston Southern (Nov. 12)...Matched a career-high with four assists, grabbed three rebounds and connected on two free throws vs. North Carolina A&T...Posted 12 points in a career-high 34 minutes against Ole Miss (Dec. 4)...Netted a career-high 16 points and grabbed five rebounds in a win over Longwood (Dec. 17)...Returned from injury against No. 20 Oklahoma (Jan. 8), scoring 15 points and making three treys in the win...Tallied eight points and two rebounds at Texas Tech (Jan. 11)...Hit a trey and dished out an assist vs. Texas (Jan. 14)...Finished with five points and three rebounds in the win at Kansas (Jan. 18)...Tallied three points and an assist at No. 2 Baylor (Jan. 21).

Alexis Brewer 2016-17 Game-By-Game

				Tota		3-Poin	ters	Free th	rows	Rebounds		nds								
Opponent	Date	gs	min	fg-fga	pct	3fg-fga	pct	ft-fta	pct	off	def	tot	avg	pf	а	t/o	blk	stl	pts	avg
CHARLESTON SOUTHER	11-12-16		19	1-4	.250	0-1	.000	0-0	.000	0	5	5	5.0	1	1	1	0	1	2	2.0
HOWARD	11-15-16		18	5-9	.556	3-5	.600	0-0	.000	0	2	2	3.5	2	2	1	0	1	13	7.5
COPPIN STATE	11-19-16		7	0-3	.000	0-2	.000	0-0	.000	0	1	1	2.7	0	0	1	0	0	0	5.0
vs North Carolina A&T	11-22-16		24	0-3	.000	0-1	.000	2-2	1.000	0	3	3	2.8	3	4	2	0	1	2	4.3
vs East Carolina	11-23-16		17	1-2	.500	0-0	.000	1-3	.333	0	0	0	2.2	2	1	2	0	1	3	4.0
vs Auburn	11-24-16		27	2-5	.400	2-3	.667	0-0	.000	1	2	3	2.3	2	2	4	0	1	6	4.3
HIGH POINT	11-27-16		27	4-7	.571	1-3	.333	4-5	.800	0	3	3	2.4	2	2	1	0	2	13	5.6
MOREHEAD STATE	11-30-16		23	1-4	.250	1-2	.500	2-4	.500	1	2	3	2.5	4	3	2	0	0	5	5.5
OLE MISS	12-4-16		34	2-3	.667	1-2	.500	7-12	.583	0	2	2	2.4	1	3	6	0	0	12	6.2
USC UPSTATE	12-10-16		27	1-3	.333	0-2	.000	2-2	1.000	0	5	5	2.7	1	4	4	0	2	4	6.0
LONGWOOD	12-17-16		28	4-7	.571	3-5	.600	5-6	.833	1	4	5	2.9	3	1	2	1	2	16	6.9
MOUNT ST. MARY'S	12-21-16		18	1-6	.167	1-3	.333	0-0	.000	1	1	2	2.8	1	3	0	0	0	3	6.6
OKLAHOMA	1-8-17		31	6-10	.600	3-4	.750	0-0	.000	0	2	2	2.8	3	0	1	0	0	15	7.2
at Texas Tech	1-11-17		26	3-5	.600	2-4	.500	0-0	.000	0	2	2	2.7	5	1	2	0	0	8	7.3
TEXAS	1-14-17		20	1-3	.333	1-1	1.000	0-2	.000	0	0	0	2.5	2	1	2	0	1	3	7.0
at Kansas	1-18-17		24	2-5	.400	1-2	.500	0-0	.000	0	3	3	2.6	3	1	2	0	0	5	6.9
at Baylor	01-21-17		13	1-3	.333	0-0	.000	1-1	1.000	0	1	1	2.5	2	1	0	0	0	3	6.6
Totals		0	383	35-82	.427	19-40	.475	24-37	.649	4	38	42	2.5	37	30	33	1	12	113	6.6

Games played: 17 Minutes/game: 22.5 Points/game: 6.6 FG Pct: 42.7 3FG Pct: 47.5 FT Pct: 64.9

Rebounds/game: 2.5 Assists/game: 1.8 Turnovers/game: 1.9 Assist/turnover ratio: 0.9 Steals/game: 0.7 Blocks/game: 0.1

Brewer's Season Highs

· · · · · · · · · · · · · · · · · · ·	
Points 16, Longwood (12/17/16	5)
Minutes 34, Ole Miss (12/4/16	6)
FGM6, Oklahoma (1/8/17	7)
FGA10, Oklahoma (1/8/17	7)
FG% 66.7%, Ole Miss (12/4/16	6)
3FGM 3, 3x, last, Oklahoma (1/8/1	7)
3FGA5, 2x, last, Longwood (12/17/16	ô)
3FG%100.0%, Texas (1/14/17	7)
FTM7, Ole Miss (12/4/16	ô)
FTA 12, Ole Miss (12/4/16	ô)
FT% 100.0%, 3x, last, at Baylor (1/21/1	7)
Rebounds5, 3x, last, Longwood (12/17/16	ô)
Assists4, 2x, last, USC Upstate (12/10/16	6)
Turnovers 6, Ole Miss (12/4/16	6)
Blocks 1, Longwood (12/17/16	6)
Steals2, 3x, last, Longwood (12/17/16	ô)

Brewer's Career Highs

	·
Points16, Longwood (1	2/17/16)
Minutes 34, Ole Miss	(12/4/16)
FGM 6, 2x, last, Oklahoma	a (1/8/17)
FGA10, Oklahoma	a (1/8/17)
FG%100.0%, 2x, last at OU	(1/27/16)
3FGM 3, 3x, last, Oklahoma	a (1/8/17)
3FGA5, 2x, last, Longwood (1	2/17/16)
3FG% 100.0%, 4x, last, Texas	(1/14/17)
FTM7, Ole Miss	(12/4/16)
FTA 12, Ole Miss	(12/4/16)
FT% 100.0%, 7x, last, at Baylor	(1/21/17)
Rebounds5, 3x, last, Longwood (1	2/17/16)
Assists4, 4x, last, USC Upstate (1	2/10/16)
Turnovers 6, Ole Miss	(12/4/16)
Blocks1, 6x, last, Longwood (1	2/17/16)
Steals2, 6x, last, Longwood (1	2/17/16)

Alexis Brewer Conference Statistical Totals

			Total		3-POIN		F-TULON	S		Repo	unas								SCOLI	ng	
Season	gp-gs	min/avg	fg-fga	pct	fg-fga	pct	ft-fta	pct	off	def	tot	avg	pf	fo	ast	to	blk	stl	pts	avg	
2015-16	18-0	211/11.7	16-39	.410	11-29	.379	11-16	.688	4	9	13	0.7	17	0	12	11	3	6	54	3.0	
2016-17	5-0	114/22.8	13-26	.500	7-11	.636	1-3	.333	0	8	8	1.6	15	1	4	7	0	1	34	6.8	
TOTAL	23-0	325/14.1	29-65	.446	18-40	.450	12-19	.632	4	17	21	0.9	32	1	16	18	3	7	88	3.8	

Alexis Brewer Career Statistical Totals

			Total		3-Point	t	F-Throw	'S		Rebo	ounds								Scori	ng
Season	gp-gs	min/avg	fg-fga	pct	fg-fga	pct	ft-fta	pct	off	def	tot	avg	pf	fo	ast	to	blk	stl	pts	avg
2015-16	34-0	376/11.1	39-91	.429	23-60	.383	31-44	.705	9	25	34	1.0	41	1	25	24	5	12	132	3.9
2016-17	17-0	383/22.5	35-82	.427	19-40	.475	24-37	.649	4	38	42	2.5	37	1	30	33	1	12	113	6.6
TOTAL	51-0	759/14.9	74-173	.428	42-100	.420	55-81	.679	13	63	76	1.5	78	2	55	57	6	24	245	4.8





AISHA EDWARDS

Guard • 5-8• Jr. • Boca Raton, Fla.• Chipola College

Major: Multidisciplinary Studies

Prior to WVU: National Junior College Athletic Association (NJCAA) Second Team All-American...Tabbed the No. 2 junior college freshman by the Collegiate Girls Basketball Report...Averaged 14.4 points, 3.3 rebounds, 5.8 assists and 2.3 assists per contest...Her 161 assists ranked 15th in the NJCAA, while her 2.0 assist-to-turnover ratio was 35th...Tied for the team lead in points per contest...Shot 43.5 percent from the field and 30.2 percent from behind the three-point line...Reached double-figure scoring in 21 of 28 games...Tallied a game-high 32 points in Chipola's 78-64 upset win over eventual NJCAA National Champion Gulf Coast State on Feb. 6...Dished out 14 assists in a 69-55 win over Northwest Florida State on Jan. 12.

Aisha Edwards 2016-17 Game-By-Game

Edwards' Season Highs

Points	
Minutes	
FGM	
FGA	
FG%	
3FGM	
3FGA	
3FG%	
FTM	
FTA	
FT%	
Rebounds	
Assists	
Turnovers	
Blocks	
Steals	

Edwards' Career Highs

Points
Minutes
FGM
FGA
FG%
3FGM
3FGA
3FG%
FTM
FTA
FT%
Rebounds
Assists
Turnovers
Blocks
Steals

Aisha Edwards Conference Statistical Totals

Aisha Edwards Career Statistical Totals



KRISTINA KING

Forward • 6-3 • Jr. • Mebane, N.C. • Gulf Coast State

Major: Multidisciplinary Studies • Big 12 Commissioner's Honor Roll

2016-17 Highlights: Made her WVU debut vs. Charleston Southern (Nov. 12), scoring eight points and grabbing three rebounds in 19 minutes...Scored a season-high 16 points and grabbed eight rebounds in the win over East Carolina (Nov. 23)... Led WVU by matching a season-high with 16 points and setting new season marks in rebounds (9) and blocks (4) against Ole Miss (Dec. 4)...Registered first double-double at WVU with 14 points and 10 rebounds against Mount St. Mary's (Dec. 21)... Tallied 14 points and grabbed five rebounds in a season-high 38 minutes at TCU (Dec. 29)...Made a field goal and grabbed three rebounds in 14 minutes at Texas Tech (Jan. 11)...At Kansas (Jan. 18), finished with eight rebounds and a field goal in 13 minutes...Scored six points and snatched seven rebounds at No. 2 Baylor (Jan. 21).

Kristina King 2016-17 Game-By-Game

				Total		3-Point	ers	Free th	rows		Rebou	nds								
Opponent	Date	gs	min	fg-fga	pct	3fg-fga	pct	ft-fta	pct	off	def	tot	avg	pf	а	t/o	blk	stl	pts	avg
CHARLESTON SOUTHER	11-12-16		19	2-6	.333	0-1	.000	4-8	.500	2	1	3	3.0	4	0	2	0	2	8	8.0
HOWARD	11-15-16		21	4-5	.800	0-0	.000	4-7	.571	4	2	6	4.5	1	0	1	1	2	12	10.0
COPPIN STATE	11-19-16		20	2-7	.286	0-0	.000	1-2	.500	1	5	6	5.0	3	0	3	0	2	5	8.3
vs North Carolina A&T	11-22-16		18	2-7	.286	0-0	.000	4-4	1.000	4	2	6	5.3	3	0	2	0	0	8	8.3
vs East Carolina	11-23-16		24	6-8	.750	0-0	.000	4-5	.800	5	3	8	5.8	2	0	0	0	2	16	9.8
vs Auburn	11-24-16		17	3-4	.750	0-0	.000	2-5	.400	1	4	5	5.7	2	0	2	0	0	8	9.5
HIGH POINT	11-27-16		10	2-3	.667	0-0	.000	0-2	.000	1	1	2	5.1	1	0	1	0	0	4	8.7
MOREHEAD STATE	11-30-16		22	7-12	.583	0-0	.000	0-4	.000	3	4	7	5.4	1	4	0	3	2	14	9.4
OLE MISS	12-4-16		28	6-7	.857	0-0	.000	4-6	.667	2	7	9	5.8	1	1	2	4	2	16	10.1
USC UPSTATE	12-10-16		19	7-9	.778	0-0	.000	2-2	1.000	3	6	9	6.1	2	1	1	0	1	16	10.7
LONGWOOD	12-17-16		25	5-7	.714	0-0	.000	1-2	.500	3	2	5	6.0	4	2	2	2	2	11	10.7
MOUNT ST. MARY'S	12-21-16		22	7-11	.636	0-1	.000	0-0	.000	6	4	10	6.3	3	2	2	0	1	14	11.0
at TCU	12-29-16	*	38	6-13	.462	0-0	.000	2-4	.500	3	2	5	6.2	1	1	1	2	2	14	11.2
at Kansas State	1-1-17	*	27	5-10	.500	0-0	.000	1-1	1.000	2	4	6	6.2	2	0	1	2	1	11	11.2
BAYLOR	1-4-17		12	2-6	.333	0-0	.000	0-2	.000	1	3	4	6.1	1	0	4	0	0	4	10.7
OKLAHOMA	1-8-17		20	2-3	.667	0-0	.000	1-2	.500	1	2	3	5.9	3	1	3	0	0	5	10.4
at Texas Tech	1-11-17		14	1-4	.250	0-0	.000	0-0	.000	0	3	3	5.7	2	1	1	1	1	2	9.9
TEXAS	1-14-17		8	0-1	.000	0-0	.000	0-0	.000	0	0	0	5.4	0	0	3	0	0	0	9.3
at Kansas	1-18-17		13	1-3	.333	0-0	.000	0-0	.000	5	3	8	5.5	2	0	1	2	1	2	8.9
at Baylor	01-21-17		25	2-6	.333	0-1	.000	2-4	.500	2	5	7	5.6	4	1	2	1	0	6	8.8
Totals		2	402	72-132	.545	0-3	.000	32-60	.533	49	63	112	5.6	42	14	34	18	21	176	8.8

Games played: 20 Minutes/game: 20.1 Points/game: 8.8 FG Pct: 54.5 3FG Pct: 0.0 FT Pct: 53.3 Rebounds/game: 5.6 Assists/game: 0.7 Turnovers/game: 1.7 Assist/turnover ratio: 0.4 Steals/game: 1.1 Blocks/game: 0.9

Kristina King Conference Statistical Totals

			Total		3-Point		F-Throw	/S		Rebo	unds								Scori	ng
Season	gp-gs	min/avg	fg-fga	pct	fg-fga	pct	ft-fta	pct	off	def	tot	avg	pf	fo	ast	to	blk	stl	pts	avg
2016-17	8-2	157/19.6	19-46	.413	0-1	.000	6-13	.462	14	22	36	4.5	15	0	4	16	8	5	44	5.5
TOTAL	8-2	157/19.6	19-46	.413	0-1	.000	6-13	.462	14	22	36	4.5	15	0	4	16	8	5	44	5.5

Kristina King Career Statistical Totals

			Total		3-Point		F-Throw	/S		Rebo	unds								Scori	
Season	gp-gs	min/avg	fg-fga	pct	fg-fga	pct	ft-fta	pct	off	def	tot	avg	pf	fo	ast	to	blk	stl	pts	avg
2016-17 TOTAL		402/20.1 402/20.1		.545 .545		.000 .000	32-60 32-60													

King's Season Highs

Points16, 3x, last, USC Upstate (12/10/16)
Minutes
FGM 7, 3x, last, Mount St. Mary's (12/21/16)
FGA13, at TCU (12/29/16)
FG% 85.7%, Ole Miss (12/4/16)
3FGMN/A
3FGA1, 3x, last, at Baylor (1/21/17)
3FG%N/A
FTM 4, 5x, last, Ole Miss (12/4/16)
FTA
FT% 100.0%, 3x, last, at K-State (1/1/17)
Rebounds 10, Mount St. Mary's (12/21/16)
Assists4, Morehead State (11/30/16)
Turnovers
Blocks 4, Ole Miss (12/4/16)
Steals2, 8x, last, at TCU (12/29/16)

King's Career Highs

Points16, 3x, last, USC Upstate (12/10/16)
Minutes
FGM 7, 3x, last, Mount St. Mary's (12/21/16)
FGA 13, at TCU (12/29/16)
FG% 85.7%, Ole Miss (12/4/16)
3FGMN/A
3FGA1, 3x, last, at Baylor (1/21/17)
3FG%N/A
FTM 4, 5x, last, Ole Miss (12/4/16)
FTA
FT% 100.0%, 3x, last, at K-State (1/1/17)
Rebounds 10, Mount St. Mary's (12/21/16)
Assists4, Morehead State (11/30/16)
Turnovers
Blocks 4, Ole Miss (12/4/16)
Steals2, 8x, last, at TCU (12/29/16)

King's Double-Doubles

14 pts, 10 rebs.... Mount St. Mary's (12/21/16)





ANJA MARTIN

Forward/Guard • 5-11 • So. • San Antonio, Texas • John Paul Stevens

Major: Broadcast Journalism

2016-17 Highlights: Netted a career-high eight points after making 3-of-3 from the field and 1-of-1 from behind the three-point line in a season-opening win over Charleston Southern (Nov. 12)...Scored a field goal in 11 minutes vs. Howard (Nov. 15)... Made a free throw and grabbed a rebound against Coppin State (Nov. 19)...Made a career-high two three-pointers in the span of nine minutes vs. USC Upstate (Dec. 10)...Tallied five points and grabbed three rebounds in 12 minutes against Longwood (Dec. 17)...Scored four points and corralled two rebounds at TCU (Dec. 29)...Pulled down two rebounds in 10 minutes at Kansas State (Jan. 1)....Made a field goal and grabbed a steal against Baylor (Jan. 4)...Scored a field goal in five minutes against Oklahoma (Jan. 8)...Had two rebounds in four minutes at Kansas (Jan. 18).

Anja Martin 2016-17 Game-By-Game

-				Tota	al	3-Poin	ters	Free th	rows		Rebou	nds								
Opponent	Date	gs	min	fg-fga	pct	3fg-fga	pct	ft-fta	pct	off	def	tot	avg	pf	а	t/o	blk	stl	pts	avg
CHARLESTON SOUTHER	11-12-16		16	3-3	1.000	1-1	1.000	1-2	.500	2	2	4	4.0	3	1	1	0	1	8	8.0
HOWARD	11-15-16		11	1-2	.500	0-1	.000	0-0	.000	1	0	1	2.5	2	0	0	0	0	2	5.0
COPPIN STATE	11-19-16		10	0-0	.000	0-0	.000	1-2	.500	1	0	1	2.0	1	0	0	0	0	1	3.7
vs North Carolina A&T	11-22-16		6	0-1	.000	0-0	.000	0-0	.000	0	0	0	1.5	3	0	0	0	1	0	2.8
vs East Carolina	11-23-16		6	0-0	.000	0-0	.000	0-0	.000	1	1	2	1.6	0	0	1	0	0	0	2.2
vs Auburn	11-24-16		1	0-0	.000	0-0	.000	0-0	.000	0	0	0	1.3	1	0	0	0	0	0	1.8
HIGH POINT	11-27-16		3	0-0	.000	0-0	.000	1-2	.500	1	0	1	1.3	0	0	0	0	0	1	1.7
MOREHEAD STATE	11-30-16		10	0-0	.000	0-0	.000	0-0	.000	0	0	0	1.1	1	1	0	0	0	0	1.5
OLE MISS	12-4-16		1	0-0	.000	0-0	.000	0-0	.000	0	1	1	1.1	1	0	0	0	0	0	1.3
USC UPSTATE	12-10-16		9	2-3	.667	2-2	1.000	0-0	.000	0	0	0	1.0	3	0	0	0	0	6	1.8
LONGWOOD	12-17-16		12	2-5	.400	0-2	.000	1-3	.333	2	1	3	1.2	2	1	1	0	1	5	2.1
MOUNT ST. MARY'S	12-21-16		9	0-0	.000	0-0	.000	0-2	.000	1	1	2	1.3	1	0	1	0	0	0	1.9
at TCU	12-29-16		11	1-1	1.000	0-0	.000	2-2	1.000	2	0	2	1.3	1	1	0	0	1	4	2.1
at Kansas State	1-1-17		10	0-1	.000	0-1	.000	0-0	.000	1	1	2	1.4	0	0	0	0	0	0	1.9
BAYLOR	1-4-17		16	1-2	.500	0-0	.000	0-2	.000	1	0	1	1.3	3	0	0	0	1	2	1.9
OKLAHOMA	1-8-17		5	1-2	.500	0-1	.000	0-1	.000	0	0	0	1.3	0	0	0	0	0	2	1.9
at Texas Tech	1-11-17		3	1-1	1.000	0-0	.000	0-1	.000	0	0	0	1.2	0	0	0	0	0	2	1.9
TEXAS	1-14-17		5	0-1	.000	0-0	.000	0-0	.000	0	0	0	1.1	0	0	0	0	0	0	1.8
at Kansas	1-18-17		4	0-0	.000	0-0	.000	0-0	.000	0	2	2	1.2	1	0	0	0	0	0	1.7
Totals		0	148	12-22	.545	3-8	.375	6-17	.353	13	9	22	1.2	23	4	4	0	5	33	1.7

Games played: 19 Minutes/game: 7.8 Points/game: 1.7 FG Pct: 54.5 3FG Pct: 37.5 FT Pct: 35.3 Rebounds/game: 1.2 Assists/game: 0.2 Turnovers/game: 0.2 Assist/turnover ratio: 1.0 Steals/game: 0.3

Anja Martin Conference Statistical Totals

			Total		3-Point		F-Throw	s		Rebo	unds								Scori	ng
Season	gp-gs	min/avg	fg-fga	pct	fg-fga	pct	ft-fta	pct	off	def	tot	avg	pf	fo	ast	to	blk	stl	pts	avg
2015-16	6-0	12/2.0	0-1	.000	0-0	.000	0-0	.000	0	0	0	0.0	3	0	0	0	0	0	0	0.0
2016-17	7-0	54/7.7	4-8	.500	0-2	.000	2-6	.333	4	3	7	1.0	5	0	1	0	0	2	10	1.4
TOTAL	13-0	66/5.1	4-9	.444	0-2	.000	2-6	.333	4	3	7	0.5	8	0	1	0	0	2	10	0.8

Anja Martin Career Statistical Totals

			Total		3-Point		F-Throw:	s		Rebo	unds								Scori	ng
Season	gp-gs	min/avg	fg-fga	pct	fg-fga	pct	ft-fta	pct	off	def	tot	avg	pf	fo	ast	to	blk	stl	pts	avg
2015-16	14-0	92/6.6	2-20	.100	0-2	.000	3-4	.750	6	3	9	0.6	10	0	2	3	1	1	7	0.5
2016-17	19-0	148/7.8	12-22	.545	3-8	.375	6-17	.353	13	9	22	1.2	23	0	4	4	0	5	33	17
	13-0	140/1.0	12-22	.040	J=0	.375	0-17	.303	15	9	22	1.2	25	0	4	4	0	J	00	1.7

Martin's Season Highs

Points 8, Charleston Southern (11/12/16)
Minutes16, 2x, last Baylor (1/4/17)
FGM3, Charleston Southern (11/12/16)
FGA 5, Longwood (12/17/16)
FG% 100.0%, 3x, last, at Texas Tech (1/11/17)
3FGM2, USC Upstate (12/10/16)
3FGA 2, Longwood (12/17/16)
3FG%100.0%, 2x, last, USC Upstate (12/10/16)
FTM 2, at TCU (12/29/16)
FTA 3, Longwood (12/17/16)
FT% 100.0%, at TCU (12/29/16)
Rebounds4, Charleston Southern (11/12/16)
Assists 1, 4x, last, at TCU (12/29/16)
Turnovers 1, 4x, last, Mount St. Mary's (12/21/16)
BlocksN/A
Steals1, 5x, last, Baylor (1/4/17)

Martin's Career Highs

Points
Minutes16, 2x, last Baylor (1/4/17)
FGM3, Charleston Southern (11/12/16)
FGA5, 2x, last, Longwood (12/17/16)
FG%100.0%, 3x, last, at Texas Tech (1/11/17)
3FGM2, USC Upstate (12/10/16)
3FGA2, 2x, last, Longwood (12/17/16)
3FG%100.0%, 2x, last, USC Upstate (12/10/16)
FTM 3, vs. Grand Canyon (11/24/15)
FTA 4, vs. Grand Canyon (11/24/15)
FT% 100.0%, at TCU (12/29/16)
Rebounds4, Charleston Southern (11/12/16)
Assists 2, vs. Grand Canyon (11/24/15)
Turnovers 2, vs. Grand Canyon (11/24/15)
Turnovers 2, vs. Grand Canyon (11/24/15) Blocks 1, Coppin State (11/16/15)



TYNICE MARTIN

Guard • 5-10 • So. • Atlanta, Ga. • Southwest Atlanta Christian Academy

Major: Multidisciplinary Studies • Co-Captain • Preseason All-Big 12 Honorable Mention

2016-17 Highlights: In her return to Georgia, she scored a career-best 28 points and went 9-of-9 from the field in the victory over North Carolina A&T...Led the Mountaineers with 16 points against Auburn (Nov. 24) en route to Savannah Invitational MVP accolades...Led the Mountaineers with 21 points, while dishing out a career-high seven assists and corralling six rebounds against Longwood (Dec. 17)...Paced WVU with 21 points, collected a career-high six steals and dished out five assists at TCU (Dec. 29)...Inked first double-double with 18 points and a career-high 11 rebounds vs. No. 20 Oklahoma (Jan. 8)...Tallied 17 points, all in the second half, at Texas Tech (Jan. 11)....Registered her eighth career 20-point game with 21 points and five rebounds at Kansas (Jan. 18)...Tallied 18 points, dished out four assists and grabbed three rebounds at No. 2 Baylor (Jan. 21).

Tynice Martin 2016-17 Game-By-Game

				Total		3-Poin	ters	Free th	rows	Rebounds			Rebounds							
Opponent	Date	gs	min	fg-fga	pct	3fg-fga	pct	ft-fta	pct	off	def	tot	avg	pf	а	t/o	blk	stl	pts	avg
CHARLESTON SOUTHER	11-12-16	*	26	7-13	.538	3-7	.429	0-0	.000	0	3	3	3.0	0	2	1	0	1	17	17.0
HOWARD	11-15-16	*	29	7-14	.500	3-9	.333	10-10	1.000	1	3	4	3.5	3	2	1	2	3	27	22.0
COPPIN STATE	11-19-16	*	33	6-17	.353	1-7	.143	6-6	1.000	1	2	3	3.3	2	2	2	0	3	19	21.0
vs North Carolina A&T	11-22-16	*	35	9-15	.600	1-2	.500	9-9	1.000	0	2	2	3.0	2	3	0	0	2	28	22.8
vs East Carolina	11-23-16	*	34	7-13	.538	0-1	.000	2-2	1.000	0	6	6	3.6	4	2	1	0	2	16	21.4
vs Auburn	11-24-16	*	39	5-14	.357	3-6	.500	3-4	.750	0	2	2	3.3	2	1	2	1	2	16	20.5
HIGH POINT	11-27-16	*	33	10-20	.500	1-6	.167	0-1	.000	0	3	3	3.3	2	4	1	1	4	21	20.6
MOREHEAD STATE	11-30-16	*	33	7-23	.304	2-8	.250	1-1	1.000	1	5	6	3.6	1	1	2	1	0	17	20.1
OLE MISS	12-4-16	*	39	3-9	.333	1-4	.250	3-6	.500	1	4	5	3.8	3	1	4	0	1	10	19.0
USC UPSTATE	12-10-16	*	31	5-12	.417	3-6	.500	1-4	.250	1	4	5	3.9	0	3	1	0	2	14	18.5
LONGWOOD	12-17-16	*	28	9-18	.500	3-8	.375	0-0	.000	1	5	6	4.1	1	7	1	0	1	21	18.7
MOUNT ST. MARY'S	12-21-16	*	31	7-17	.412	0-6	.000	2-4	.500	0	4	4	4.1	1	2	0	1	1	16	18.5
at TCU	12-29-16	*	40	7-17	.412	3-10	.300	4-6	.667	0	4	4	4.1	2	5	0	1	6	21	18.7
at Kansas State	1-1-17	*	38	5-12	.417	3-9	.333	1-2	.500	0	0	0	3.8	1	6	2	0	3	14	18.4
BAYLOR	1-4-17	*	36	2-14	.143	2-3	.667	5-6	.833	0	2	2	3.7	0	2	1	0	2	11	17.9
OKLAHOMA	1-8-17	*	40	6-13	.462	4-7	.571	2-2	1.000	0	11	11	4.1	0	4	6	1	2	18	17.9
at Texas Tech	1-11-17	*	38	6-14	.429	3-7	.429	2-2	1.000	0	3	3	4.1	1	3	0	0	3	17	17.8
TEXAS	1-14-17	*	37	6-11	.545	1-1	1.000	1-2	.500	0	5	5	4.1	1	2	1	0	1	14	17.6
at Kansas	1-18-17	*	36	5-20	.250	2-4	.500	9-12	.750	1	4	5	4.2	4	0	2	0	3	21	17.8
at Baylor	01-21-17	*	39	7-21	.333	1-6	.167	3-3	1.000	2	1	3	4.1	3	4	3	0	2	18	17.8
Totals		20	695	126-307	.410	40-117	.342	64-82	.780	9	73	82	4.1	33	56	31	8	44	356	17.8

Games played: 20 Minutes/game: 34.8 Points/game: 17.8 FG Pct: 41.0 3FG Pct: 34.2 FT Pct: 78.0 Rebounds/game: 4.1 Assists/game: 2.8 Turnovers/game: 1.6 Assist/turnover ratio: 1.8 Steals/game: 2.2 Blocks/game: 0.4

Tynice Martin Conference Statistical Totals

		1	Total		3-Point		F-Throw	vs		Rebo	unds								Scor	ng
Season	gp-gs	min/avg	fg-fga	pct	fg-fga	pct	ft-fta	pct	off	def	tot	avg	pf	fo	ast	to	blk	stl	pts	avg
2015-16	18-0	442/24.6	79-208	.380	21-76	.276	22-22	1.000	8	37	45	2.5	17	0	29	23	3	24	201	11.2
2016-17	8-8	304/38.0	44-122	.361	19-47	.404	27-35	.771	3	30	33	4.1	12	0	26	15	2	22	134	16.8
TOTAL	26-8	746/28 7	123-330	373	40-123	325	49-57	860	11	67	78	3.0	29	0	55	38	5	46	335	12.9

Tynice Martin Career Statistical Totals

			Total		3-Point		F-Throw	s		Rebo	ounds								Scori	ing
Season	gp-gs	min/avg	fg-fga	pct	fg-fga	pct	ft-fta	pct	off	def	tot	avg	pf	fo	ast	to	blk	stl	pts	avg
2015-16	35-0	828/23.7	140-347	.403	28-110	.255	54-67	.806	19	93	112	3.2	46	0	54	52	7	34	362	10.3
2016-17	20-20	695/34.8	126-307	.410	40-117	.342	64-82	.780			82	4.1	33	0	56	31	8	44	356	17.8
TOTAL	55-20	1523/27.7	266-654	.407	68-227	.300	118-149	.792	28	166	194	3.5	79	0	110	83	15	78	718	13.1

Martin's Season Highs

Points	
Minutes	40, 2x, last, Oklahoma (1/8/17)
FGM	
FGA	23, Morehead State (11/30/16)
FG%	.60.0%, vs. NC A&T (11/22/16)
3FGM	
3FGA	
3FG%	
FTM	
FTA	12, at Kansas (1/18/17)
FT% 100.	.0%, 8x, last, at Baylor (1/21/17)
Rebounds	11, Oklahoma (1/8/17)
Assists	
Turnovers	
Blocks	2, Howard (11/15/16)
Steals	

Martin's Career Highs

Points	
Minutes	40, 2x, last, Oklahoma (1/8/17)
FGM	10, High Point (11/27/16)
FGA	
FG%	75.0%, Oklahoma State (2/27/16)
3FGM	4, 2x, last, Oklahoma (1/8/17)
3FGA	
3FG%	100.0%, 5x, last, Texas (1/14/17)
FTM	
FTA	12, at Kansas (1/18/17)
FT%	.100.0%, 21x, last, at Baylor (1/21/17)
Rebounds.	11, Oklahoma (1/8/17)
Assists	
Turnovers	6, Oklahoma (1/8/17)
Blocks	2, Howard (11/15/16)
Steals	

Martin's 20-Point Games

20	Oklahoma State (2/27/16)
20	Kansas State (3/5/16)
	Howard (11/15/16)
28	vs. North Carolina A&T (11/22/16)
21	High Point (11/27/16)
	Longwood (12/17/16)
21	at TCU (12/29/16)
21	at Kansas (1/18/17)

Martin's Double-Doubles

18 pts, 11 rebs..... Oklahoma (1/8/17)





KRYSTALINE McCUNE

Forward • 6-4• Fr. • Louisville, Ky.• duPont Manual

Major: Multidisciplinary Studies • Big 12 Commissioner's Honor Roll

Prior to WVU: Averaged 9.5 points and 8.9 rebounds and shot 50 percent from the field as a senior...Led the Crimsons to a 21-8 record, a Region 7 title and a Kentucky Sweet 16 appearance....Named to the Louisville Courier Journal's All-State Girls Basketball First Team...Region 7 Player of the Year...Listed as a candidate for the 2016 Miss Kentucky Basketball Award... Tabbed a 2016 Kentucky East-West All-Star...Nominee for the 2016 McDonald's All-American Game...Suffered a knee injury in the Sweet 16 game versus Murray in spring 2016...As a junior, averaged 10.0 points and 8.6 rebounds...Named second team All-State by the Lexington Herald-Leader in 2015...Garnered 2015 Louisville Courier Journal's Third Team All-State honors... Ranked as the No. 15 best player in her position by ESPN HoopGurlz.

Krystaline McCune 2016-17 Game-By-Game

McCune's Season Highs

Points
Minutes
FGM
FGA
FG%
3FGM
3FGA
3FG%
FTM
FTA
FT%
Rebounds
Assists
Turnovers
Blocks
Steals

McCune's Career Highs

Delinte
Points
Minutes
FGM
FGA
FG%
3FGM
3FGA
3FG%
FTM
FTA
FT%
Rebounds
Assists
Turnovers
Blocks
Steals

Krystaline McCune Conference Statistical Totals

Krystaline McCune Career Statistical Totals



LANAY MONTGOMERY

Center • 6-5 • Sr. • Pittsburgh, Pa. • Academy of the Holy Cross

Bachelor's: Psychology • Graduate School: Communications Studies • Co-Captain • Preseason All-Big 12 Honorable Mention

2016-17 Highlights: Scored the go-ahead layup with 12 seconds remaining against Auburn (Nov. 24), finishing with 13 points, five rebounds and three blocks...NCAA Weekly Starting Five (Dec. 7)...Grabbed nine rebounds and scored eight points at Kansas State (Jan. 1)...Senior CLASS Award candidate...Led WVU with 18 points, grabbed seven rebounds and blocked three shots at Texas Tech (Jan. 11)...Inked seventh double-double of the year with 12 points and 14 rebounds vs. Texas (Jan. 14)... Netted a double-double with 15 points, 13 rebounds and blocked six shots in the win at Kansas on Jan. 18...Grabbed five rebounds, blocked two shots, made a field goal and dished out an assist at No. 2 Baylor (Jan. 21).

Scoring

62

90 11.3

12 9 6

28

32 59

28 28

WVU Women's Basketball

134

pts avg

5 0.5 62 3.4

133 74

290 5.3

Lanay Montgomery 2016-17 Game-By-Game

				Tota	.	3-Point	ors	Free th	rows		Rebou	nds	1							
Opponent	Date	as	min	fa-faa		3fq-fqa	pct	ft-fta	pct	off	def	tot	avo	pf	а	t/o	blk	stl	pts	avq
CHARLESTON SOUTHER			21	7-7	1.000	0-0	.000	3-4	.750	7	11	18	18.0	1	1	4	1	0	17	17.0
HOWARD	11-15-16	*	20	2-10	.200	0-0	.000	3-4	.750	7	6	13	15.5	3	1	3	2	0	7	12.0
COPPIN STATE	11-19-16	*	21	3-5	.600	0-0	.000	1-2	.500	5	2	7	12.7	1	0	2	7	0	7	10.3
vs North Carolina A&T	11-22-16	*	11	1-1	1.000	0-0	.000	2-2	1.000	1	6	7	11.3	4	0	3	3	0	4	8.8
vs East Carolina	11-23-16	*	9	1-3	.333	0-0	.000	2-2	1.000	1	2	3	9.6	4	1	2	0	0	4	7.8
vs Auburn	11-24-16	*	22	6-8	.750	0-0	.000	1-2	.500	2	3	5	8.8	4	1	1	3	0	13	8.7
HIGH POINT	11-27-16	*	31	6-9	.667	0-0	.000	3-4	.750	6	8	14	9.6	1	3	5	5	2	15	9.6
MOREHEAD STATE	11-30-16	*	25	10-11	.909	0-0	.000	3-4	.750	7	11	18	10.6	1	0	3	6	0	23	11.3
OLE MISS	12-4-16	*	14	3-3	1.000	0-0	.000	2-4	.500	2	3	5	10.0	5	1	2	2	0	8	10.9
USC UPSTATE	12-10-16	*	22	8-9	.889	0-0	.000	0-0	.000	4	6	10	10.0	0	2	0	5	0	16	11.4
LONGWOOD	12-17-16	*	17	9-9	1.000	0-0	.000	1-2	.500	3	5	8	9.8	0	1	1	3	0	19	12.1
MOUNT ST. MARY'S	12-21-16	*	22	7-9	.778	0-0	.000	2-2	1.000	1	9	10	9.8	0	0	0	5	0	16	12.4
at TCU	12-29-16	*	21	3-3	1.000	0-0	.000	2-2	1.000	3	8	11	9.9	4	0	4	5	0	8	12.1
at Kansas State	1-1-17	*	25	3-6	.500	0-0	.000	2-2	1.000	4	5	9	9.9	4	1	4	1	1	8	11.8
BAYLOR	1-4-17	*	35	4-10	.400	0-0	.000	3-5	.600	2	2	4	9.5	2	1	0	4	0	11	11.7
OKLAHOMA	1-8-17	*	35	8-12	.667	0-0	.000	0-0	.000	6	8	14	9.8	3	2	5	4	4	16	12.0
at Texas Tech	1-11-17	*	31	9-12	.750	0-0	.000	0-0	.000	1	6	7	9.6	3	0	3	3	0	18	12.4
TEXAS	1-14-17	*	38	5-8	.625	0-0	.000	2-2	1.000	6	8	14	9.8	4	2	6	3	1	12	12.3
at Kansas	1-18-17	*	36	6-8	.750	0-0	.000	3-4	.750	2	11	13	10.0	4	0	5	6	0	15	12.5
at Baylor	01-21-17	*	21	1-3	.333	0-0	.000	0-0	.000	2	3	5	9.8	4	1	1	2	0	2	12.0
Totals		20	477	102-146	.699	0-0	.000	35-47	.745	72	123	195	9.8	52	18	54	70	8	239	12.0

Games played: 20 Minutes/game: 23.9 Points/game: 12.0 FG Pct: 69.9 FT Pct: 74.5

2013-14 2014-15

2015-16

2016-17

11-0

18-17

18-18

8-8

30/2.7

427/23.7

427/237

242/30.3

2-3 .667

26-63 .413

54-93 581

39-62 .629 Rebounds/game: 9.8 Assists/game: 0.9 Turnovers/game: 2.7 Assist/turnover ratio: 0.3 Steals/game: 0.4 Blocks/game: 3.5

Rebound

98 51

133

77

0.6 7.7 3 0 0 5 5

48

48 0 3 7 43 46

28 Õ

Montgomery's Season Highs

Points23, Morehead State (11/30/16)
Minutes
FGM10, Morehead State (11/30/16)
FGA 12, 2x, last, at Texas Tech (1/11/17)
FG% 100.0%, 5x, last, at TCU (12/29/16)
3FGMN/A
3FGAN/A
3FG%N/A
FTM 3, 5x, last, at Kansas (1/18/17)
FTA5, Baylor (1/4/17)
FT% 100.0%, 6x, last, Texas (1/14/17)
Rebounds 18, 2x, last, Morehead State (11/30/16)
Assists
Turnovers 6, Texas (1/14/17)
Blocks
Steals4, Oklahoma (1/8/17)

Montgomery's Career Highs

Points23, Morehead State (11/30/16)
Minutes42, Temple (4/1/15)
FGM10, Morehead State (11/30/16)
FGA 12, 3x, last, at Texas Tech (1/11/17)
FG%100.0, 15x, last, at TCU (12/29/16)
3FGMN/A
3FGAN/A
3FG%N/A
FTM7, vs. Marshall (12/13/15)
FTA 8, 2x, vs. Marshall (12/13/15)
FT% 100.0%, 14x, last, Texas (1/14/17)
Rebounds24, Temple (4/1/15)
Assists
Turnovers 6, Texas (1/14/17)
Blocks
Steals4, Oklahoma (1/8/17)

7.4 9.6 6.5 .000 127 15 TOTAL 55-43 1126/20.5 121-221 548 0-0 000 48-85 565 123 232 355 1 108 Lanav Montgomery Career Statistical Totals

a-faa

0-0 .000

0-0 .000

0-0 000

0-0

Lanay Montgomery Conference Statistical Totals

1-7 143 3 4

10-29 .345 59 79 138

25-34 735 35

12-15 .800 26

	ci y i		.90		·			-												
			Total		3-Point		F-Throw	/S		Rebo	ounds								Scori	ng
Season	gp-gs	min/avg	fg-fga	pct	fg-fga	pct	ft-fta	pct	off	def	tot	avg	pf	fo	ast	to	blk	stl	pts	avg
2013-14	24-0	139/5.8	14-23	.609	0-0	.000	13-29	.448	16	31	47	2.0	20	0	2	18	10	2	41	1.7
2014-15	38-37	875/23.0	68-140	.486	0-0	.000	20-51	.392	111	183	294	7.7	102	4	8	70	124	28	156	4.1
2015-16	35-35	852/24.3	116-197	.589	0-0	.000	55-81	.679	85	199	284	8.1	90	1	9	78	97	22	287	8.2
2016-17	20-20	477/23.9	102-146	.699	0-0	.000	35-47	.745	72	123	195	9.8	52	1	18	54	70	8	239	12.0
TOTAL	117-92	2343/20.0	300-506	.593	0-0	.000	123-208	.591	284	536	820	7.0	264	6	37	220	301	60	723	6.2

Montgomery's Double-Doubles

10 pts, 12 rebs	Coppin State (12/6/14)	1
15 pts, 14 rebs	vs. Marshall (12/20/14)	1
12 pts, 17 rebs	No. 5 Baylor (1/10/15)	1
12 pts, 18 rebs	Morehead State (12/2/15)	2
13 pts, 12 rebs	vs. Marshall (12/13/15)	1
13 pts, 10 rebs	vs. Indiana (12/21/15)	1
14 pts, 17 rebs	Kansas (1/16/16)	1
17 pts, 10 rebs	at Texas Tech (2/2/16)	1

17 pts, 18 rebs 15 pts, 14 rebs 23 pts, 18 rebs 16 pts, 10 rebs	lowa State (2/10/16) Charleston Southern (11/12/16) High Point (11/27/16) Morehead State (11/30/16) USC Upstate (12/10/16)	
	Mount St. Mary's (12/21/16)	
16 pts, 14 rebs	Oklahoma (1/8/17)	
12 pts, 14 rebs	Texas (1/14/17)	

Montgomery's 20-Point Games

23	Morehead Sta	te (11/30/16)
21	Elo	on (12/28/15)

15 pts, 13 rebsat Kansas (1/18/17)

31





TEANA MULDROW

Forward • 6-1 • So. • East Orange, N.J.• East Orange

Major: Criminology • Big 12 Commissioner's Honor Roll

2016-17 Highlights: Registered her second career double-double with 21 points and 10 rebounds in the win over ECU (Nov. 23)...Named to the Savannah Invitational All-Tournament Team...Matched career-high with five assists, while scoring 14 points and grabbing five boards against Mount St. Mary's (Dec. 21)...Led West Virginia with 16 points and seven rebounds against Baylor (Jan. 4)...Recorded a season-best 22 points and grabbed seven rebounds against No. 16 Texas (Jan. 14)...Tallied 12 points and recorded career-highs with 15 rebounds and six assists in the victory at Kansas (Jan. 18)...Led WVU with 20 points and eight rebounds at No. 2 Baylor (Jan. 21).

Teana Muldrow 2016-17 Game-By-Game

				Tota	I	3-Poin	ters	Free th	rows		Rebou	nds								
Opponent	Date	gs	min	fg-fga	pct	3fg-fga	pct	ft-fta	pct	off	def	tot	avg	pf	а	t/o	blk	stl	pts	avg
CHARLESTON SOUTHER	11-12-16	*	23	7-12	.583	2-2	1.000	1-1	1.000	2	5	7	7.0	3	3	1	1	2	17	17.0
HOWARD	11-15-16	*	26	4-10	.400	1-1	1.000	2-2	1.000	3	5	8	7.5	2	4	3	0	3	11	14.0
COPPIN STATE	11-19-16	*	20	5-8	.625	0-1	.000	1-1	1.000	2	5	7	7.3	5	0	3	2	3	11	13.0
vs North Carolina A&T	11-22-16	*	27	4-6	.667	1-1	1.000	6-7	.857	5	4	9	7.8	4	1	2	2	0	15	13.5
vs East Carolina	11-23-16	*	32	8-14	.571	1-3	.333	4-6	.667	3	7	10	8.2	3	0	3	1	3	21	15.0
vs Auburn	11-24-16	*	34	3-14	.214	0-2	.000	2-4	.500	1	13	14	9.2	2	3	2	1	0	8	13.8
HIGH POINT	11-27-16	*	32	5-13	.385	0-2	.000	2-5	.400	4	6	10	9.3	2	3	5	2	2	12	13.6
MOREHEAD STATE	11-30-16	*	23	6-12	.500	0-0	.000	6-10	.600	5	8	13	9.8	4	4	1	3	3	18	14.1
OLE MISS	12-4-16	*	20	4-8	.500	0-1	.000	0-0	.000	0	5	5	9.2	4	2	4	1	4	8	13.4
USC UPSTATE	12-10-16	*	25	5-8	.625	0-1	.000	5-5	1.000	1	5	6	8.9	3	5	3	0	4	15	13.6
LONGWOOD	12-17-16	*	21	7-7	1.000	2-2	1.000	1-2	.500	1	3	4	8.5	0	5	0	1	1	17	13.9
MOUNT ST. MARY'S	12-21-16	*	17	6-9	.667	0-3	.000	2-2	1.000	1	4	5	8.2	1	5	1	0	0	14	13.9
at TCU	12-29-16	*	37	5-16	.313	1-7	.143	8-10	.800	1	8	9	8.2	3	3	2	1	2	19	14.3
at Kansas State	1-1-17	*	36	5-10	.500	5-7	.714	0-0	.000	0	1	1	7.7	3	2	3	0	0	15	14.4
BAYLOR	1-4-17	*	38	6-11	.545	2-3	.667	2-2	1.000	0	7	7	7.7	2	1	1	2	1	16	14.5
OKLAHOMA	1-8-17	*	22	4-10	.400	0-2	.000	3-3	1.000	1	4	5	7.5	4	3	3	1	1	11	14.3
at Texas Tech	1-11-17	*	32	2-11	.182	0-2	.000	2-2	1.000	4	6	10	7.6	5	3	2	0	1	6	13.8
TEXAS	1-14-17	*	34	7-13	.538	4-7	.571	4-5	.800	2	5	7	7.6	2	2	3	1	0	22	14.2
at Kansas	1-18-17	*	34	5-12	.417	0-0	.000	2-2	1.000	6	9	15	8.0	2	6	4	1	0	12	14.1
at Baylor	01-21-17	*	26	8-15	.533	1-4	.250	3-5	.600	5	3	8	8.0	4	0	1	2	0	20	14.4
Totals		20	559	106-219	.484	20-51	.392	56-74	.757	47	113	160	8.0	58	55	47	22	30	288	14.4

Games played: 20 Minutes/game: 28.0 Points/game: 14.4 FG Pct: 48.4 3FG Pct: 39.2 FT Pct: 75.7

Rebounds/game: 8.0 Assists/game: 2.8 Turnovers/game: 2.4 Assist/turnover ratio: 1.2 Steals/game: 1.5 Blocks/game: 1.1

indiaron o occoor riigilo
Points
Minutes
FGM8, 2x, last, at Baylor (1/21/17)
FGA16, at TCU (12/29/16)
FG% 100.0%, Longwood (12/17/16)
3FGM5, at K-State (1/1/17)
3FGA7, 3x, last, Texas (1/14/17)
3FG% 100.0%, 4x, last, Longwood (12/17/16)
FTM 8, at TCU (12/29/16)
FTA10, 2x, last, at TCU (12/29/16)
FT% 100.0%, 9x, last, at Kansas (1/18/17)
Rebounds 15, at Kansas (1/18/17)
Assists6, at Kansas (1/18/17)
Turnovers5, High Point (11/27/16)
Blocks3, Morehead State (11/30/16)
Steals4, 2x, last, USC Upstate (12/10/16)

Muldrow's Season Highs

Muldrow's Career Highs

U
Points 23, Saint Francis (12/29/14)
Minutes
FGM10, 2x, last at TCU (1/24/16)
FGA16, at TCU (12/29/16)
FG% 100.0%, Longwood (12/17/16)
3FGM6, Seton Hall (11/17/14)
3FGA11, Seton Hall (11/17/14)
3FG% 100.0%, 10x, last, Longwood (12/17/16)
FTM7, vs. Yale (11/29/15)
FTA 11, vs. Yale (11/29/15)
FT% 100.0%, 17x, last, at Kansas (1/18/17)
Rebounds 15, at Kansas (1/18/17)
Assists6, at Kansas (1/18/17)
Turnovers
Blocks. 3, 5x, last, Morehead State (11/30/16)
Steals4, 4x, last, USC Upstate (12/10/16)

Teana Muldrow Conference Statistical Totals

	Total	3-Point	F-Throws	Rebou	unds					Scoring
Season gp-gs min/avg	fg-fga pc	t fg-fga pct	ft-fta pct	off def	tot avg	pf	fo a	ast to	blk stl	pts avg
2014-15 18-5 221/12.3 2015-16 16-1 347/21.7 2016-17 8-8 259/32.4 TOTAL 42-14 827/19.7	58-109 .532 42-98 .429	20-39 .513 13-32 .406	24-42 .571 24-29 .828	30 55 19 43	57 3.2 85 5.3 62 7.8 204 4.9	46 25	2 1 1 2	13 34 18 34 20 19 51 87	10 6 19 9 8 5 37 20	160 10.0 121 15.1

Teana Muldrow Career Statistical Totals

			Total		3-Point		F-Throw	s		Rebo	ounds								Scori	ng
Season	gp-gs	min/avg	fg-fga	pct	fg-fga	pct	ft-fta	pct	off	def	tot	avg	pf	fo	ast	to	blk	stl	pts	avg
2014-15	38-17	618/16.3	96-277	.347	47-157	.299	23-45	.511	50	107	157	4.1	75	2	29	76	19	22	262	6.9
2015-16	33-1	768/23.3	127-256	.496	39-86	.453	57-88	.648	59	137	196	5.9	93	2	42	70	32	42	350	10.6
2016-17	20-20	559/28.0	106-219	.484	20-51	.392	56-74	.757	47	113	160	8.0	58	2	55	47	22	30	288	14.4
TOTAL	91-38	1945/21.4	329-752	.438	106-294	.361	136-207	.657	156	357	513	5.6	226	6	126	193	73	94	900	9.9

21 pts, 10 rebs	at TCU (1/24/16)
21 pts, 10 rebs	vs. East Carolina (11/23/16)
12 pts, 10 rebs	High Point (11/27/16)
	Morehead State (11/30/16)
12 pts, 15 rebs	at Kansas (1/18/17)

Muldrow's Double-Doubles Muldrow's 20-Point Games

23	Saint Francis (12/29/14)
	Buffalo (3/19/15)
20	vs. Yale (11/29/15)
21	at TCU (1/24/16)
	TCU (2/24/16)
21	vs. Auburn (11/24/16)

22	Texas (1/14/17)
20	. at Baylor (1/21/17)



KATRINA PARDEE

Guard • 5-9 • So. • Cedar Park, Texas • Vista Ridge

Major: Exercise Physiology • Big 12 Commissioner's Honor Roll

2016-17 Highlights: Made 3-of-5 from the field and finished with eight points against Charleston Southern (Nov. 12)...Scored 17 points and grabbed a career-high six rebounds in the win over Coppin State (Nov. 19)...Hit three treys and finished with 10 points in the victory over East Carolina (Nov. 23)...Netted nine points with two steals in the win over High Point (Nov. 27).. Handed out a career-high 10 assists and scored six points against Longwood (Dec. 17)...Missed the game at TCU (Dec. 29) due to injury...Scored 10 points and collected two steals against No. 20 Oklahoma (Jan. 8)...Tallied 10 points and grabbed two rebounds in 18 minutes at Texas Tech (Jan. 11)...Collected a career-high 13 minutes.

Katrina Pardee 2016-17 Game-By-Game

				Total		3-Point	ers	Free th	rows		Rebou	nds								
Opponent	Date	gs	min	fg-fga	pct	3fg-fga	pct	ft-fta	pct	off	def	tot	avg	pf	а	t/o	blk	stl	pts	avg
CHARLESTON SOUTHER	11-12-16	*	16	3-5	.600	2-4	.500	0-0	.000	0	0	0	0.0	4	1	0	0	0	8	8.0
HOWARD	11-15-16	*	20	1-2	.500	0-0	.000	2-4	.500	0	1	1	0.5	3	0	1	0	1	4	6.0
COPPIN STATE	11-19-16	*	29	6-12	.500	3-7	.429	2-2	1.000	0	6	6	2.3	2	2	1	1	0	17	9.7
vs North Carolina A&T	11-22-16	*	21	3-7	.429	2-5	.400	0-0	.000	0	2	2	2.3	1	0	0	2	0	8	9.3
vs East Carolina	11-23-16	*	27	3-9	.333	3-7	.429	1-2	.500	1	1	2	2.2	1	1	1	0	1	10	9.4
vs Auburn	11-24-16	*	14	1-3	.333	1-2	.500	0-0	.000	0	1	1	2.0	2	0	5	0	1	3	8.3
HIGH POINT	11-27-16	*	25	4-9	.444	1-3	.333	0-0	.000	1	1	2	2.0	0	0	0	0	2	9	8.4
MOREHEAD STATE	11-30-16	*	25	2-8	.250	2-4	.500	3-4	.750	0	5	5	2.4	3	2	3	0	1	9	8.5
OLE MISS	12-4-16	*	17	1-5	.200	0-2	.000	0-0	.000	1	2	3	2.4	2	0	1	0	0	2	7.8
USC UPSTATE	12-10-16	*	18	4-9	.444	1-6	.167	0-0	.000	1	2	3	2.5	2	2	1	0	0	9	7.9
LONGWOOD	12-17-16	*	21	2-9	.222	2-6	.333	0-0	.000	1	1	2	2.5	3	10	0	0	1	6	7.7
MOUNT ST. MARY'S	12-21-16	*	18	2-5	.400	1-2	.500	0-0	.000	1	1	2	2.4	2	0	0	0	1	5	7.5
at Kansas State	1-1-17		13	0-3	.000	0-2	.000	0-0	.000	0	2	2	2.4	2	1	4	0	0	0	6.9
BAYLOR	1-4-17	*	18	1-4	.250	1-2	.500	0-0	.000	1	1	2	2.4	1	0	1	0	1	3	6.6
OKLAHOMA	1-8-17	*	19	4-8	.500	2-5	.400	0-0	.000	0	0	0	2.2	3	0	3	0	2	10	6.9
at Texas Tech	1-11-17	*	18	4-8	.500	2-4	.500	0-0	.000	2	0	2	2.2	1	0	1	0	0	10	7.1
TEXAS	1-14-17	*	26	0-2	.000	0-1	.000	0-0	.000	1	1	2	2.2	3	0	3	0	1	0	6.6
at Kansas	1-18-17	*	19	0-5	.000	0-3	.000	0-0	.000	0	0	0	2.1	1	0	3	0	3	0	6.3
at Baylor	01-21-17	*	31	6-10	.600	1-4	.250	0-0	.000	0	4	4	2.2	2	2	0	0	0	13	6.6
Totals		18	395	47-123	.382	24-69	.348	8-12	.667	10	31	41	2.2	38	21	28	3	15	126	6.6

Games played: 19 Minutes/game: 20.8 Points/game: 6.6 FG Pct: 38.2 3FG Pct: 34.8 FT Pct: 66.7 Rebounds/game: 2.2 Assists/game: 1.1 Turnovers/game: 1.5 Assist/turnover ratio: 0.8 Steals/game: 0.8 Blocks/game: 0.2

Katrina Pardee Conference Statistical Totals

			Total		3-Point		F-Throv	VS		Rebo	unds								Scori	ng
Season	gp-gs	min/avg	fg-fga	pct	fg-fga	pct	ft-fta	pct	off	def	tot	avg	pf	fo	ast	to	blk	stl	pts	avg
2015-16	18-18	222/12.3	30-91	.330	14-49	.286	6-6	1.000	11	22	33	1.8	24	1	12	18	0	9	80	4.4
2016-17	7-6	144/20.6	15-40	.375	6-21	.286	0-0	.000	4	8	12	1.7	13	0	3	15	0	7	36	5.1
TOTAL	25-24	366/14.6	45-131	.344	20-70	.286	6-6	1.000	15	30	45	1.8	37	1	15	33	0	16	116	4.6
		_	_	-			.				_	_								

Katrina Pardee Career Statistical Totals

			Total		3-Point		F-Throw	s		Rebo	ounds								Scori	ng
Season	gp-gs	min/avg	fg-fga	pct	fg-fga	pct	ft-fta	pct	off	def	tot	avg	pf	fo	ast	to	blk	stl	pts	avg
2015-16 2016-17 TOTAL	35-35 19-18 54-53	498/14.2 395/20.8 893/16.5	75-225 47-123 122-348	.333 .382 .351	24-69	.287 .348 .307	8-12	.857 .667 .788		31	68 41 109	1.9 2.2 2.0		0	21		0 3 3			6.6

Pardee's Season Highs

J	
Points 17, Coppin St. (11/19/16	5)
Minutes)
FGM6, 2x, at Baylor (1/21/17	')
FGA 12, Coppin St. (11/19/16	5)
FG% 60.0%, 2x, last, at Baylor (1/21/17)
3FGM.3, 2x, last, vs. East Carolina (11/23/16	5)
3FGA7, 2x, last, vs. East Carolina (11/23/16	5)
3FG%50.0%, 5x, last, at Texas Tech (1/11/17	7)
FTM 3, Morehead State (11/30/16	5)
FTA 4, 2x, last, Morehead State (11/30/16	5)
FT%100.0%, Coppin St. (11/19/16	5)
Rebounds 6, Coppin St. (11/19/16	5)
Assists 10, Longwood (12/17/16	5)
Turnovers5, vs. Auburn (11/24/16	5)
Blocks2, vs. NC A&T (11/22/16	5)
Steals 3, at Kansas (1/18/17	')

Pardee's Career Highs

Points19, Fairleigh Dickinson (12/6/15)
Minutes
FGM7, Fairleigh Dickinson (12/6/15)
FGA14, 2x, last, FDU (12/6/15)
FG%80.0%, at Kansas (1/3/16)
3FGM4, 2x, last at Iowa State (12/21/15)
3FGA9, Delaware State (11/14/15)
3FG% 66.7%, vs. Grand Canyon (11/24/15)
FTM 3, Morehead State (11/30/16)
FTA 4, 2x, last, Morehead State (11/30/16)
FT%100.0%, 8x, last, Coppin St. (11/19/16)
Rebounds 6, Coppin St. (11/19/16)
Assists 10, Longwood (12/17/16)
Turnovers5, vs. Auburn (11/24/16)
Blocks2, vs. NC A&T (11/22/16)
Steals

33





CHANIA RAY

Guard • 5-8 • Jr. • Alexandria, Va. • Florida State

Major: Criminology • Co-Captain

2016-17 Highlights: Dished out a personal-best 11 assists and scored six points in the season-opening win over Charleston Southern (Nov. 12)...Scored 17 points, including 8-of-8 from the free throw line, and dished out nine assists with a career-best six steals at TCU (Dec. 29)...Made six three-pointers, which is tied for third in a single-game for a WVU junior, and finished with a career-high 23 points and seven assists at Kansas State (Jan. 1)...Named Big 12 Co-Player of the Week (Jan. 2)...Distributed 10 assists and scored six points vs. Oklahoma (Jan. 8)...Netted 12 points, three assists and two rebounds vs. No. 16 Texas (Jan. 16)...Finished with 11 points, five assists and three steals at No. 2 Baylor (Jan. 21).

Chania Ray 2016-17 Game-By-Game

				Total		3-Point	ers	Free th	rows		Rebou	nds								
Opponent	Date	gs	min	fg-fga	pct	3fg-fga	pct	ft-fta	pct	off	def	tot	avg	pf	а	t/o	blk	stl	pts	avg
CHARLESTON SOUTHER	11-12-16	*	33	1-6	.167	0-3	.000	4-6	.667	1	3	4	4.0	2	11	4	0	2	6	6.0
HOWARD	11-15-16	*	36	7-14	.500	3-7	.429	0-0	.000	0	4	4	4.0	1	5	3	0	5	17	11.5
COPPIN STATE	11-19-16	*	36	1-5	.200	1-4	.250	4-6	.667	1	6	7	5.0	1	8	3	1	3	7	10.0
vs North Carolina A&T	11-22-16	*	35	3-10	.300	0-2	.000	3-3	1.000	0	4	4	4.8	1	6	7	0	0	9	9.8
vs East Carolina	11-23-16	*	36	3-9	.333	1-5	.200	2-2	1.000	1	4	5	4.8	3	4	4	0	2	9	9.6
vs Auburn	11-24-16	*	39	0-4	.000	0-3	.000	2-2	1.000	0	5	5	4.8	3	4	4	0	0	2	8.3
HIGH POINT	11-27-16	*	34	2-5	.400	2-3	.667	0-0	.000	0	2	2	4.4	3	8	3	0	4	6	8.0
MOREHEAD STATE	11-30-16	*	29	3-6	.500	2-3	.667	0-0	.000	0	2	2	4.1	2	4	2	0	2	8	8.0
OLE MISS	12-4-16	*	29	1-3	.333	0-2	.000	2-4	.500	0	2	2	3.9	4	4	4	0	0	4	7.6
USC UPSTATE	12-10-16	*	27	4-6	.667	1-2	.500	0-0	.000	0	4	4	3.9	0	7	4	1	4	9	7.7
LONGWOOD	12-17-16	*	24	3-6	.500	2-4	.500	0-0	.000	0	3	3	3.8	2	3	3	0	0	8	7.7
MOUNT ST. MARY'S	12-21-16	*	34	2-10	.200	0-3	.000	4-4	1.000	0	6	6	4.0	1	6	2	1	3	8	7.8
at TCU	12-29-16	*	39	4-10	.400	1-4	.250	8-8	1.000	0	6	6	4.2	1	9	3	0	6	17	8.5
at Kansas State	1-1-17	*	37	7-17	.412	6-10	.600	3-4	.750	0	4	4	4.1	4	7	3	0	2	23	9.5
BAYLOR	1-4-17	*	38	3-14	.214	0-5	.000	3-4	.750	1	5	6	4.3	4	8	4	0	1	9	9.5
OKLAHOMA	1-8-17	*	27	1-3	.333	1-2	.500	3-4	.750	0	2	2	4.1	4	10	1	0	1	6	9.3
at Texas Tech	1-11-17	*	38	1-7	.143	0-4	.000	1-2	.500	0	5	5	4.2	2	8	2	0	0	3	8.9
TEXAS	1-14-17	*	32	4-12	.333	0-3	.000	4-4	1.000	1	1	2	4.1	5	3	3	0	0	12	9.1
at Kansas	1-18-17	*	34	2-4	.500	1-3	.333	2-2	1.000	0	2	2	3.9	3	3	7	0	2	7	8.9
at Baylor	01-21-17	*	38	5-14	.357	1-3	.333	0-0	.000	0	3	3	3.9	4	5	4	0	3	11	9.1
Totals		20	675	57-165	.345	22-75	.293	45-55	.818	5	73	78	3.9	50	123	70	3	40	181	9.1

Games played: 20 Minutes/game: 33.8 Points/game: 9.1 FG Pct: 34.5 3FG Pct: 29.3 FT Pct: 81.8 Rebounds/game: 3.9 Assists/game: 6.2 Turnovers/game: 3.5 Assist/turnover ratio: 1.8 Steals/game: 2.0 Blocks/game: 0.2

Chania Ray Conference Statistical Totals

			Total		3-Point		F-Throw	'S		Rebo	unds								Scori	ng
Season	gp-gs	min/avg	fg-fga	pct	fg-fga	pct	ft-fta	pct	off	def	tot	avg	pf	fo	ast	to	blk	stl	pts	avg
2015-16	18-17	315/17.5	24-73	.329	9-36	.250	16-32	.500	9	27	36	2.0	39	1	40	42	1	14	73	4.1
2016-17	8-8	283/35.4	27-81	.333	10-34	.294	24-28	.857	2	28	30	3.8	27	1	53	27	0	15	88	11.0
TOTAL	26-25	598/23.0	51-154	.331	19-70	.271	40-60	.667	11	55	66	2.5	66	2	93	69		29	161	6.2

Chania Ray Career Statistical Totals

			Total		3-Point		F-Throw	s		Rebo	unds								Scori	ng
Season	gp-gs	min/avg	fg-fga	pct	fg-fga	pct	ft-fta	pct	off	def	tot	avg	pf	fo	ast	to	blk	stl	pts	avg
2015-16	25-24	472/18.9	35-115	.304	16-59	.271	29-49	.592	10	39	49	2.0	54	1	56	63	2	22	115	4.6
2016-17	20-20	675/33.8	57-165	.345	22-75	.293	45-55	.818	5	73	78	3.9	50	1	123	70	3	40	181	9.1
TOTAL	45-44	1147/25.5	92-280	.329	38-134	.284	74-104	.712	15	112	127	2.8	104	2	179	133	5	62	296	6.6

Ray's Season Highs

Points23, at K-State (1/1/17)
Minutes	;)
FGM7, 2x, last, at K-State (1/1/17)
FGA 17, at K-State (1/1/17)
FG% 66.7%, USC Upstate (12/10/16	5)
3FGM6, at K-State (1/1/17)
3FGA10, at K-State (1/1/17)
3FG% 66.7%, 2x, last, Morehead St. (11/30/16	5)
FTM 8, at TCU (12/29/16	5)
FTA8, at TCU (12/29/16	5)
FT% 100.0%, 7x, last, at Kansas (1/18/17)
Rebounds	5)
Assists 11, Charleston Southern (11/12/16	5)
Turnovers7, 2x, last, at Kansas (1/18/17)
Blocks1, 4x, last, Baylor (1/4/16	5)
Steals6, at TCU (12/29/16	i)

Ray's Career Highs

	•
Points	
Minutes	39, 2x, last, at TCU (12/29/16)
FGM	.7, 2x, last, at K-State (1/1/17)
FGA	
FG%.100.0%,	2x, last, Kansas State (2/6/16)
3FGM	
3FGA	
3FG% 100.	0%, 2x, last vs. Texas (3/6/16)
FTM	
FTA	
FT% 100.0%,	10x, last, at Kansas (1/18/17)
Rebounds	
Assists 11, C	harleston Southern (11/12/16)
Turnovers	7, 2x, last, at Kansas (1/18/17)
Blocks	1, 6x, last, Baylor (1/4/16)
Steals	6, at TCU (12/29/16)
* - WVU career-highs	only

Ray's 20-Point Games

23.....at Kansas State (1/1/17)



DESIREE RHODES

Post • 6-1 • Sr. • Aurora, III. • Wabash Valley College

Major: Sociology and Anthropology

2016-17 Highlights: Grabbed a career-high 12 rebounds and made two free throws in the season-opening win over Charleston Southern (Nov. 12)...Snatched four rebounds, dished out an assist and blocked a shot in 14 minutes vs. Howard (Nov. 15)... Made a field goal, blocked a career-best three shots and grabbed three rebounds vs. Coppin State (Nov. 19)...Registered a career-high six points and grabbed six rebounds vs. North Carolina A&T (Nov. 22)...Corralled five rebounds in the victory over East Carolina (Nov. 23)...Matched career high with three field goals and six points in WVU's victory over Ole Miss on Dec. 4... Led WVU with nine rebounds in the win over Longwood (Dec. 17)...Collected a rebound in 14 minutes at Kansas State (Jan. 1)...Corralled two rebounds in seven minutes at No. 2 Baylor (Jan. 21).

Desiree Rhodes 2016-17 Game-By-Game

				Tota	al	3-Point	ers	Free th	rows	-	Rebour	nds								
Opponent	Date	gs r	min	fg-fga	pct	3fg-fga	pct	ft-fta	pct	off	def	tot	avg	pf	а	t/o	blk	stl	pts	avg
CHARLESTON SOUTHER	11-12-16		18	0-3	.000	0-1	.000	2-4	.500	3	9	12	12.0	0	0	3	0	1	2	2.0
HOWARD	11-15-16		14	0-1	.000	0-0	.000	0-0	.000	2	2	4	8.0	2	1	3	1	0	0	1.0
COPPIN STATE	11-19-16		15	1-1	1.000	0-0	.000	0-0	.000	1	2	3	6.3	2	1	1	3	0	2	1.3
vs North Carolina A&T	11-22-16		23	3-6	.500	0-0	.000	0-2	.000	2	4	6	6.3	4	0	1	0	1	6	2.5
vs East Carolina	11-23-16		15	0-2	.000	0-0	.000	0-0	.000	2	3	5	6.0	1	0	1	0	0	0	2.0
vs Auburn	11-24-16		7	0-0	.000	0-0	.000	0-0	.000	0	1	1	5.2	3	0	1	0	0	0	1.7
HIGH POINT	11-27-16		5	0-0	.000	0-0	.000	1-2	.500	0	1	1	4.6	1	0	0	0	0	1	1.6
MOREHEAD STATE	11-30-16		6	0-0	.000	0-0	.000	0-0	.000	0	0	0	4.0	1	0	0	2	0	0	1.4
OLE MISS	12-4-16		18	3-5	.600	0-0	.000	0-0	.000	2	3	5	4.1	3	0	1	1	0	6	1.9
USC UPSTATE	12-10-16		8	1-1	1.000	0-0	.000	0-0	.000	0	3	3	4.0	0	0	0	0	0	2	1.9
LONGWOOD	12-17-16		15	0-2	.000	0-0	.000	0-0	.000	3	6	9	4.5	1	0	2	1	1	0	1.7
MOUNT ST. MARY'S	12-21-16		13	0-0	.000	0-0	.000	0-2	.000	2	1	3	4.3	3	1	0	1	1	0	1.6
at TCU	12-29-16		14	0-0	.000	0-0	.000	0-0	.000	1	1	2	4.2	4	1	3	1	0	0	1.5
at Kansas State	1-1-17		14	0-0	.000	0-0	.000	0-0	.000	0	1	1	3.9	1	0	0	0	0	0	1.4
BAYLOR	1-4-17		5	0-0	.000	0-0	.000	0-0	.000	0	0	0	3.7	1	0	0	0	0	0	1.3
OKLAHOMA	1-8-17		1	0-0	.000	0-0	.000	0-2	.000	0	0	0	3.4	0	0	0	0	0	0	1.2
at Baylor	01-21-17		7	0-0	.000	0-0	.000	0-0	.000	1	1	2	3.4	1	0	1	0	0	0	1.1
Totals		0 '	198	8-21	.381	0-1	.000	3-12	.250	19	38	57	3.4	28	4	17	10	4	19	1.1

Games played: 17 Minutes/game: 11.6 Points/game: 1.1 FG Pct: 38.1 3FG Pct: 0.0 FT Pct: 25.0 Rebounds/game: 3.4 Assists/game: 0.2 Turnovers/game: 1.0 Assist/turnover ratio: 0.2 Steals/game: 0.2 Blocks/game: 0.6

Rhodes' Season Highs

•
Points6, 2x, last, Ole Miss (12/4/16)
Minutes23, NC A&T (11/22/16)
FGM3, 2x, last, Ole Miss (12/4/16)
FGA5, 2x, last, Ole Miss (12/4/16)
FG%100.0%, 2x, last, USC Upstate (12/10/16)
3FGMN/A
3FGA1, Charleston Southern (11/12/16)
3FG%N/A
FTM2, Charleston Southern (11/12/16)
FTA4, Charleston Southern (11/12/16)
FT% 50.0%, 2x, last, High Point (11/27/16)
Rebounds 12, Charleston Southern (11/12/16)
Assists1, 4x, last, at TCU (12/29/16)
Turnovers
Blocks
Steals1, 4x, last, Mount St. Mary's (12/21/16)

Rhodes' Career Highs

0
Points6, 2x, last, Ole Miss (12/4/16)
Minutes23, NC A&T (11/22/16)
FGM3, 2x, last, Ole Miss (12/4/16)
FGA5, 2x, last, Ole Miss (12/4/16)
FG% 100.0%, 5x, last, USC Upstate (12/10/16)
3FGM 1, at Kansas (1/3/16)
3FGA 1, 2x, last Charleston Southern (11/12/16)
3FG%100.0%, at Kansas (1/3/16)
FTM2, Charleston Southern (11/12/16)
FTA4, Charleston Southern (11/12/16)
FT% 50.0%, 2x, last, High Point (11/27/16)
Rebounds 12, Charleston Southern (11/12/16)
Assists1, 7x, last, at TCU (12/29/16)
Turnovers
Blocks
Steals 4, at Kansas (1/3/16)

Desiree Rhodes Conference Statistical Totals

			Total		3-Poin	t	F-Throw	/S		Rebo	ounds								Scori	ng
Season	gp-gs	min/avg	fg-fga	pct	fg-fga	pct	ft-fta	pct	off	def	tot	avg	pf	fo	ast	to	blk	stl	pts	avg
2015-16	12-0	85/7.1	5-8	.625	1-1	1.000	1-2	.500		16	23	1.9		1	2	2	2	4	12	1.0
2016-17	5-0	41/8.2	0-0	.000	0-0	.000	0-2	.000	2	3	5	1.0	7	0	1	4	1	0	0	0.0
TOTAL	17-0	126/7.4	5-8	.625	1-1	1.000	1-4	.250	9	19	28	1.6	17	1	3	6	3	4	12	0.7

Desiree Rhodes Career Statistical Totals

			Total		3-Poin	t	F-Throw	s		Rebo	unds								Scori	ng
Season	gp-gs	min/avg	fg-fga	pct	fg-fga	pct	ft-fta	pct	off	def	tot	avg	pf	fo	ast	to	blk	stl	pts	avg
2015-16	21-0	125/6.0	9-15	.600	1-1	1.000	2-6	.333	11	25	36	1.7	18	1	3	6	4	4	21	1.0
2016-17	17-0	198/11.6	8-21	.381	0-1	.000	3-12	.250	19	38	57	3.4	28	0	4	17	10	4	19	1.1
TOTAL	38-0	323/8.5	17-36	.472	1-2	.500	5-18	.278	30	63	93	2.4	46	1	7	23	14	8	40	1.1





MARLENA SCHMIDT

Forward • 6-6• R-Fr. • Eighty Four, Pa.• Ringgold

Major: Undergraduate Studies • Big 12 Commissioner's Honor Roll

2016-17 Highlights: Made her collegiate debut against Morehead State (Nov. 30), logging one minute of action...Registered a rebound in seven minutes played against USC Upstate (Dec. 10)...Grabbed a rebound in the win over Longwood (Dec. 17)... Netted two rebounds in six minutes against Mount St. Mary's (Dec. 21).

Marlena Schmidt 2016-17 Game-By-Game

				Total	- I	3-Point	ers	Free th	rows		Rebou	nds								
Opponent	Date	gs	min	fg-fga	pct	3fg-fga	pct	ft-fta	pct	off	def	tot	avg	pf	а	t/o	blk	stl	pts	avg
MOREHEAD STATE	11-30-16	6	1	0-0	.000	0-0	.000	0-0	.000	0	0	0	0.0	0	0	0	0	0	0	0.0
USC UPSTATE	12-10-16	6	7	0-1	.000	0-0	.000	0-0	.000	0	1	1	0.5	1	0	0	0	0	0	0.0
LONGWOOD	12-17-16	6	1	0-0	.000	0-0	.000	0-0	.000	0	1	1	0.7	0	0	0	0	0	0	0.0
MOUNT ST. MARY'S	12-21-16	6	6	0-0	.000	0-0	.000	0-0	.000	1	1	2	1.0	0	0	1	0	0	0	0.0
Totals		0	15	0-1	.000	0-0	.000	0-0	.000	1	3	4	1.0	1	0	1	0	0	0	0.0

Games played: 4 Minutes/game: 3.8 FG Pct: 0.0 Rebounds/game: 1.0 Turnovers/game: 0.3

Marlena Schmidt Conference Statistical Totals

Marlena Schmidt Career Statistical Totals

			Total		3-Point		F-Throw	s		Rebo	unds								Scori	ng
Season	gp-gs	min/avg	fg-fga	pct	fg-fga	pct	ft-fta	pct	off	def	tot	avg	pf	fo	ast	to	blk	stl	pts	avg
2016-17	4-0	15/3.8	0-1	.000	0-0	.000	0-0	.000	1	3	4	1.0	1	0	0	1	0	0	0	0.0
TOTAL	4-0	15/3.8	0-1	.000	0-0	.000	0-0	.000	1	3	4	1.0	1	0	0	1	0	0	0	0.0

Schmidt's Season Highs

Points	N/A
Minutes	7, USC Upstate (12/10/16)
FGM	N/A
FGA	1, USC Upstate (12/10/16)
FG%	N/A
3FGM	N/A
3FGA	N/A
3FG%	N/A
FTM	N/A
FTA	N/A
FT%	N/A
Rebounds2	, Mount St. Mary's (12/21/16)
Assists	N/A
Turnovers 1	, Mount St. Mary's (12/21/16)
Blocks	N/A
Steals	N/A

Schmidt's Career Highs

PointsN	J/A
Minutes7, USC Upstate (12/10/	16)
FGMN	J/A
FGA 1, USC Upstate (12/10/	16)
FG%N	J/A
3FGMN	J/A
3FGAN	J/A
3FG%N	J/A
FTMN	J/A
FTAN	J/A
FT%N	J/A
Rebounds2, Mount St. Mary's (12/21/	16)
AssistsN	J/A
Turnovers 1, Mount St. Mary's (12/21/	16)
BlocksN	J/A
StealsN	J/A





NIA STAPLES

Guard • 5-9 • Fr. • Cincinnati, Ohio • Lakota West Major: Sport and Exercise Psychology • Big 12 Commissioner's Honor Roll

Prior to WVU: Lettered four years at Lakota West High in Cincinnati, Ohio, under coach Andy Fishman...Rated as a the nation's No. 27 point guard by ESPN HoopGurlz...Finished her high school career with 1,270 points, 400 rebounds, 209 steals and a program-record 268 assists...Guided Lakota West to a 93-13 record during her four years; including a 38-game win streak... Averaged 16.9 points, 5.5 rebounds, 2.5 steals and 2.4 assists per game as a senior...Shot at a 51.6 percent clip from the field and 37.1 percent from behind the three-point line as a senior...Selected as the 2016 Associated Press Ohio co-Player of the Year...Tabbed the 2016 Sportswoman of the Year by the Ohio-Northern Kentucky Women's Sports Association...Selected as the Cincinnati Enquirer's 2016 Girl's Basketball Player of the Year...2016 Greater Miami Conference Player of the Year.

Nia Staples 2016-17 Game-By-Game

Staples	s' Seas	on H	ighs
Points			
Minutes			

Minutes
FGM
FGA
FG%
3FGM
3FGA
3FG%
FTM
FTA
FT%
Rebounds
Assists
Turnovers
Blocks
Steals

Staples' Career Highs

Points
Minutes
FGM
FGA
FG%
3FGM
3FGA
3FG%
FTM
FTA
FT%
Rebounds
Assists
Turnovers
Blocks
Steals

Nia Staples Conference Statistical Totals

Nia Staples Career Statistical Totals





BAILEY THOMAS

Guard • 5-9• Fr. • Rochester Hills, Mich. • Centennial (Nev.)

Major: Multidisciplinary Studies • Big 12 Commissioner's Honor Roll

2016-17 Highlights: Connected on a three-pointer and collected a steal in her collegiate debut against Charleston Southern (Nov. 12)...Made two free throws in the win vs. Howard (Nov. 15)...Had a pair of steals in nine minutes of action against Coppin State (Nov. 19)...Handed out an assist in three minutes against Morehead State (Nov. 30)...Collected a steal in seven minutes played vs. USC Upstate (Dec. 10)...Scored four points, dished out two assists, grabbed a rebound, blocked a shot and collected a steal in eight minutes vs. Longwood (Dec. 17)...Made a free throw in 10 minutes against Mount St. Mary's (Dec. 21)...Logged two minutes against Baylor (Jan. 4)...Saw less than a minute of action against Oklahoma (Jan. 8).

Bailey Thomas 2016-17 Game-By-Game

-				Tota	tal 3-Pointers		Free throws		Rebounds											
Opponent	Date	gs	min	fg-fga	pct	3fg-fga	pct	ft-fta	pct	off	def	tot	avg	pf	а	t/o	blk	stl	pts	avg
CHARLESTON SOUTHER	11-12-16		9	1-4	.250	1-3	.333	0-0	.000	1	0	1	1.0	2	0	0	0	1	3	3.0
HOWARD	11-15-16		5	0-0	.000	0-0	.000	2-2	1.000	0	0	0	0.5	0	0	0	0	0	2	2.5
COPPIN STATE	11-19-16		9	0-2	.000	0-2	.000	0-0	.000	0	0	0	0.3	3	0	1	0	2	0	1.7
MOREHEAD STATE	11-30-16		3	0-0	.000	0-0	.000	0-0	.000	0	0	0	0.3	1	1	0	0	0	0	1.3
USC UPSTATE	12-10-16		7	0-1	.000	0-1	.000	0-0	.000	0	0	0	0.2	0	0	0	0	1	0	1.0
LONGWOOD	12-17-16		8	1-4	.250	0-2	.000	2-2	1.000	0	1	1	0.3	1	2	0	1	1	4	1.5
MOUNT ST. MARY'S	12-21-16		10	0-0	.000	0-0	.000	1-2	.500	0	0	0	0.3	1	0	0	0	0	1	1.4
BAYLOR	1-4-17		2	0-0	.000	0-0	.000	0-0	.000	0	0	0	0.3	0	0	0	0	0	0	1.3
OKLAHOMA	1-8-17		0	0-0	.000	0-0	.000	0-0	.000	0	0	0	0.2	0	0	0	0	0	0	1.1
Totals		0	53	2-11	.182	1-8	.125	5-6	.833	1	1	2	0.2	8	3	1	1	5	10	1.1

Games played: 9 Minutes/game: 5.9 Points/game: 1.1 FG Pct: 18.2 3FG Pct: 12.5 FT Pct: 83.3 Rebounds/game: 0.2 Assists/game: 0.3 Turnovers/game: 0.1 Assist/turnover ratio: 3.0 Steals/game: 0.6 Blocks/game: 0.1

Bailev Thomas Conference Statistical Totals

			Total		3-Point		F-Throw	'S		Rebo	unds								Scori	ng
Season	gp-gs	min/avg	fg-fga	pct	fg-fga	pct	ft-fta	pct	off	def	tot	avg	pf	fo	ast	to	blk	stl	pts	avg
2016-17	2-0	2/1.0	0-0	.000	0-0	.000	0-0	.000	0	0	0	0.0	0	0	0	0	0	0	0	0.0
TOTAL	2-0	2/1.0	0-0	.000	0-0	.000	0-0	.000	0	0	0	0.0	0	0	0	0	0	0	0	0.0

Bailey Thomas Career Statistical Totals

		1	Total		3-Point		F-Throw	s		Rebo	unds								Scori	ng
Season	gp-gs	min/avg	fg-fga	pct	fg-fga	pct	ft-fta	pct	off	def	tot	avg	pf	fo	ast	to	blk	stl	pts	avg
2016-17 TOTAL	9-0 9-0	53/5.9 53/5.9	2-11 2-11	.182 .182		.125 .125		.833 .833		1 1	2 2	0.2 0.2			3 3				10 10	1.1 1.1

Thomas' Season Highs

	•
	Points 4, Longwood (12/17/16)
	Minutes 10, Mount St. Mary's (12/21/16)
	FGM1, 2x, last, Longwood (12/17/16)
	FGA4, 2x, last, Longwood (12/17/16)
	FG% 25.0%, 2x, last, Longwood (12/17/16)
	3FGM1, Charleston Southern (11/12/16)
	3FGA 3, Charleston Southern (11/12/16)
	3FG%33.3%, Charleston Southern (11/12/16)
	FTM2, 2x, last, Longwood (12/17/16)
	FTA 2, 3x, last, Mount St. Mary's (12/21/16)
	FT%100.0%, 2x, last, Longwood (12/17/16)
	Rebounds1, 2x, last, Longwood (12/17/16)
	Assists 2, Longwood (12/17/16)
	Turnovers 1, Coppin St. (11/19/16)
	Blocks 1, Longwood (12/17/16)
	Steals
1	

Thomas' Career Highs

•	
Points 4, Longwood (12/17/	16)
Minutes 10, Mount St. Mary's (12/21/	16)
FGM1, 2x, last, Longwood (12/17/	16)
FGA4, 2x, last, Longwood (12/17/	16)
FG% 25.0%, 2x, last, Longwood (12/17/	16)
3FGM 1, Charleston Southern (11/12/	16)
3FGA 3, Charleston Southern (11/12/	16)
3FG%33.3%, Charleston Southern (11/12/	16)
FTM2, 2x, last, Longwood (12/17/	16)
FTA 2, 3x, last, Mount St. Mary's (12/21/	16)
FT%100.0%, 2x, last, Longwood (12/17/	16)
Rebounds1, 2x, last, Longwood (12/17/	16)
Assists 2, Longwood (12/17/	16)
Turnovers 1, Coppin St. (11/19/	16)
Blocks 1, Longwood (12/17/	16)
Steals 2, Coppin St. (11/19/	16)

			A Educate		ava EE -bd		
201	ST VIRGINIA MOUNTAINEERS 6-17 Record: 15-5, 3-5 BIG 12 hkings: 22 (AP)/22 (Coaches)	Tynic KRYS LANA TEAN	A Edwards Martin A MARTIN TALINE McCU Montgome IA MULDROV NIA Ray REF Bloodes	UNE ery V	eye-EE-shuh ANN-juh TIE-neece CHRIS-tuh-lynn Luh-NAY tee-AH-nuh m sha-NIGH-uh DFZ-ub-ray		Assistant Coach: Lester Rowe Operations/Asst. to HC: Patrick Biondo
		Katrir NIA S	NIA Ray REE Rhodes na PARDEE itaples		sha-NIGH-uh DEZ-uh-ray par-DEE NEE-uh		Video Coordinator: Craig Carey Coordinator of Player Development: Lauren Reda
	PPG FG% 3FG% 3P/G FT% RM APG TM 77.1 46.1 34.7 6.5 69.2 +8.2 16.4 +0.7 atents 58.5 34.6 27.2 4.3 67.9 - 9.4 - Rank 2 2 4 4 3 3 8 Rank 23 20 68 115 168 24 36 147	SPG BPG 9.2 6.8 8.4 2.7 2 2 92 3	Wednesd • Senior o	ay. TTU v center Lar	von the pre nay Montgo	vious m mery le	Tech close out the regular-season series on natchup, 75-66, on Jan. 11. ads the nation with a 69.9 field goal percentage. s 8-0 against Big 12 teams at home the last two years.
2	Alexis BREWER Guard, 5-9, So1L Buffalo, Ky./Bardstown	Season 6.6 Career 4.8 Season: Pts Career: Pts	2.5 1.5 : 16 Reb: 5 : 16 Reb: 5	1.1 4 5 Ast: 4 5 Ast: 4	2.7 47.5 2.8 42.0	FT 64.9 67.9	 Finished with 3 PTs, 1 AST and 1 REB at Baylor Netted 5 PTs and 3 REBs at Kansas (Jan. 18) Returned from injury, scoring 15 PTs vs. Oklahoma Scored CH 16 PTs & had 5 REBs vs. Longwood Tallied 13 PTs in win over Howard (Nov. 15)
9 4	Nia STAPLES Guard, 5-9, FrHS Cincinnati, Ohio/Lakota West	Season Season: Pts		Ast:			 Averaged 16.9 ppg, 5.5 rpg, 2.5 spg and 2.4 apg at Lakota West '16 AP Ohio co-Player of the Year '16 Sports Woman of the Year by Ohio-Northern Kentucky Women's Sports Association
5	Tynice MARTIN Guard, 5-10, So1L Atlanta, Ga./SW Atlanta Christian Aca.	Season 17.3 Career 13.3 Season: Pts Career: Pts	8 4.1 1 3.5 : 28 Reb: 1 : 28 Reb: 1	2.0 4 I1 Ast: 7 I1 Ast: 7	1.0 34.2 0.7 30.0	FT 78.0 79.2	 2nd in Big 12 with 17.8 points per game Tallied 18 PTs, 4 ASTs and 3 REBs at Baylor Led WVU with 21 PTs at Kansas (Jan. 18) 1st DBL-DBL with 18 PTS/11 REBs vs. Oklahoma Netted CH 28 pts & 6 REBs vs. NC A&T
	Teana MULDROW Forward, 6-1, Jr2L East Orange, N.J./East Orange	Season 14. Career 9.9 Season: Pts Career: Pts	4 8.0 5.6 : 22 Reb: 1 : 23 Reb: 1	1.4 4 15 Ast: 6 15 Ast: 6	8.4 39.2 3.8 36.1	FT 75.7 65.7	 Scored 20 PTs and grabbed 8 REBs at Baylor Tallied 12 PTs & CH 15 REBs and 6 ASTs at KU Netted SH 22 PTs and had 7 REBs vs. Texas Had 11 PTs, 5 REBs & 3 ASTs vs. Oklahoma Savannah Invitational All-Tournament Team
12	Chania RAY Guard, 5-8, Jr1L Alexandria, Va./Florida State	Season 9.1 Career 6.6 Season: Pts: Career: Pts:	3.9 2.8 : 23 Reb: 7 23 Reb: 7	4.0 3 ' Ast: 11 ' Ast: 11	4.5 29.3 2.9 28.4	FT 81.8 71.2	 Leads Big 12 & 20th in NCAA with 6.2 APG Scored 11 PTs and had 5 ASTs at Baylor (Jan. 21) Tallied 12 PTs vs. Texas (Jan. 14) Named Big 12 Co-Player of the Week (Jan. 2) Led WVU with 23 PTs and 6 3-PT FGs at K-State
1 3	Kristina KING Forward, 6-3, JrTR Mebane, N.C./Gulf Coast State	PPo Season 8.8 Season: Pts	5.6		4.5 0.0	FT 53.3	Netted 6 PTs and grabbed 7 REBs at Baylor Had 8 REBs in win at Kansas (Jan. 18) Inked 11 PTs and 6 REBs at Kansas State (Jan. 1) Tallied 14 PTs and 5 REBs at TCU (Dec. 29) Matched SH 16 PTs & had SH 9 REBs vs. Ole Miss
14	Bailey THOMAS Guard, 5-9, FrHS Rochester Hills, Mich./Centennial (Nev.)	PP Season 1.1 Season: Pts	0.2		G 3FG 8.2 12.5	FT 83.3	 Did not play in the last four games Played SH 10 mins vs. Mount St. Mary's Scored SH 4 PTS and had 2 ASTs vs. Longwood Made collegiate debut vs. Charleston Southern (Nov. 12), hitting a trey and grabbing a rebound
15	Lanay MONTGOMERY Center, 6-5, Sr3L Pittsburgh, Pa./Aca. of the Holy Cross	PP Season 12. Career 6.2 Season: Pts Career: Pts	0 9.8 7.0 : 23 Reb: 1	0.9 3 0.3 2 8 Blk: 7	PG FG .5 69.9 .6 59.3	FT 74.5 59.1	 Leads nation with 69.9 FG% Second all-time at WVU with 301 career blocks Grabbed 5 REBs and scored a FG at Baylor Had 15 PTs, 13 REBs and 6 BLKs at Kansas Scored 18 PTs and had 7 REBs at Texas Tech
20	Desiree RHODES Post, 6-1, Sr1L Aurora, III./Wabash Valley College	Season 1.1 Career 1.1 Season: Pts: Career: Pts:	2.4 6 Reb: 12 6 Reb: 12	0.2 0 0.2 0 2 Blk: 3 2 Blk: 3	.6 38.1 .4 47.2	FT 25.0 27.8	 Had two REBs in 7 MINs at Baylor (Jan. 21) Led WVU with 9 REBS in the win over Longwood Matched SH with 6 PTs & had 5 REBs vs. Ole Miss Netted SH 6 PTs vs. North Carolina A&T Grabbed CH 12 REBs in win over Charleston So.
22	Katrina PARDEE Guard, 5-9, So1L Cedar Park, Texas/Vista Ridge	Season 6.6 Career 6.2 Season: Pts: Career: Pts:	2.2 2.0 : 17 Reb: 6 : 19 Reb: 6	1.0 3 Ast: 10 6 Ast: 10	8.2 34.8 5.1 30.7	FT 66.7 78.8	 Inked 13 PTs and 4 REBs at Baylor (Jan. 21) Had career-high 3 STLs at Kansas (Jan. 18) Tallied 10 points at Texas Tech (Jan. 11) Scored 10 PTs in 27 MINs vs. ECU (Nov. 23) Netted SH 17 PTs and CH 6 REBs vs. Coppin St.
23	Aisha EDWARDS Guard, 5-8, JrTR Boca Raton, Fla./Chipola JC	Season Season: Pts:		Ast:			 NJCAA Second Team All-America Averaged 14.4 ppg, 5.8 apg and 3.3 rpg at Chipola Junior College Previously played with Miami (Fla.) before playing at Chipola JC in 2015-16
24	Anja MARTIN Forward/Guard, 5-11, So1L San Antonio, Texas/John Paul Stevens	Season 1.7 Career 1.2 Season: Pts: Career: Pts:	1.2 0.9 8 Reb: 4 8 Reb: 4	0.2 3 Blk: 0 Blk: 1	4.5 37.5 3.3 30.0		 Did not play at Baylor (Jan. 21) Has not committed a TO in last 7 games Tallied 4 PTs, 2 REBs and an AST at TCU (Dec. 29) Netted CH 8 PTs and 4 REBs in win over CSU (Nov. 12)
45	Marlena SCHMIDT Forward, 6-6, FrRS Eighty Four, Pa./Ringgold	Season 0.0 Season: Pts:	1.0 : 0 Reb: 2		.0 0.0	0.0	Has not played in the last eight games Collected SH 2 REBs vs. Mount St. Mary's Grabbed a rebound in win over USC Upstate Redshirted during the 2015-16 season Expected to see some minutes at the 5 position
55	Krystaline McCUNE Forward, 6-4, FrHS Louisville, Ky./duPont Manual	PP(Season Season: Pts:		APG F	G 3FG	FT	 Averaged 9.5 points and 8.5 rebounds as a senior at duPont Manual Suffered a knee injury during the Kentucky State Tournament as a senior

2016-17 WVU PHOTO ROSTER

