

WOMEN'S BASKETBALL

WVU ATHLETIC COMMUNICATIONS PO Box 877 | Morgantown, WV 26507-0877 304.293.2821

WVVUSPCRTS.com

2016-17 SCHEDULE/RESULTS

OVERALL:	12-0
BIG 12:	0-0
HOME:	9-0
AWAY:	0-0
NEUTRAL:	3-0

DATE	OPPONENT	TIME/RESULT
Oct. 31	Concord (exh.)	W, 104-48
<u>Nov. 12</u>	Charleston Southern	W, 88-38
Nov. 15	Howard	W, 95-49
<u>Nov. 19</u>	Coppin State	W, 69-39
<u>Nov. 22</u>	vs. North Carolina A&T ^	W, 80-64
Nov. 23	vs. East Carolina ^	W, 79-47
Nov. 24	vs. Auburn^	W, 56-52
Nov. 27	High Point	W, 82-59
Nov. 30	Morehead State	W, 94-53
Dec. 4	Ole Miss ^{&} (Nexstar)	W, 66-61
Dec. 10	USC Upstate	W, 91-33
Dec. 17	vs. Longwood #	W, 107-40
Dec. 21	Mount St. Mary's	W, 77-45
Dec. 29	at TCU [*]	7:30 p.m.
Jan. 1	at K-State * (Cox Kansas)	
Jan. 4	Baylor (FS2)	7:00 p.m.
Jan. 8	Oklahoma (FS1)	4:00 p.m.
Jan. 11	at Texas Tech * (FCS Atlantic)	
Jan. 14	Texas	4:00 p.m.
Jan. 18	at Kansas [*] (ESPN3)	8:00 p.m.
Jan. 21	at Baylor [*] (FSN)	2:00 p.m.
Jan. 25	Texas Tech	7:00 p.m.
Jan. 29	at Texas [*] (FS1)	4:00 p.m.
Feb. 4	Iowa State	12:00 p.m.
Feb. 7	at Oklahoma * (SoonerSportsTV	
Feb. 11	Oklahoma State [*]	6:30 p.m.
Feb. 15	K-State (ROOT SPORTS)	7:00 p.m.
Feb. 18	at Iowa State *	1:00 p.m.
Feb. 22	TCU [·]	7:00 p.m.
Feb. 25	at Oklahoma State *	6:00 p.m.
Feb. 27	Kansas [*] (ROOT SPORTS)	7:00 p.m.
Mar. 3-6		

GAME 13 // #12/12 WEST VIRGINIA vs. TCU

THURS., DEC. 29, 2016 | 7:30 P.M. ET | SCHOLLMAIER ARENA (6,700) | FORT WORTH, TEXAS

ŢĊIJ

GAME INFORMATION

Tickets.....GoFrogs.com Radio ...Mountaineer Sports Network from IMG TalentDan Zangrilli Live Stats/VideoGoFrogs.com Live Twitter Updates.....@WVUWBB



тси

Ranking (AP/Coaches)	NR/NR
2016-17 Record	8-3, 0-0 Big 12
Head Coach	Raegan Pebley
3rd Season at TCU	
14th Season Overall	200-207 (.491)
Scoring Leader Oko	onkwo, 11.8 ppg
Rebounds Leader	Moore, 6.3 rpg
Assists Leader	Alix, 4.5 apg
Steals Leader	
Blocks Leader	. Moore, 1.8 bpg

#12/12 WEST VIRGINIA

Ranking (AP/Coaches)12/12
2016-17 Record 12-0, 0-0 Big 12
Head CoachMike Carey
16th Season at WVU334-171 (.661)
29th Season Overall 622-273 (.695)
Scoring LeaderT. Martin, 18.5 ppg
Rebounding Leader Montgomery, 9.8 rpg
Assists Leader Ray, 5.8 apg
Steals Leader Two, tied at 2.1 spg
Blocks Leader Montgomery, 3.5 bpg

THE TREND

ONE OF EIGHT UNBEATEN



No. 12 West Virginia is one of just eight NCAA Division I teams that remain unbeaten. The Mountaineers (12-0) are off to their second-best start in program history.

WEST VIRGINIA'S PROBABLE STARTERS

Р#	Name	Ht.	CI.	Hometown	PPG	RPG	FG%	3FG%	Other Stat
G 12	Chania RAY	5-8	Jr.	Alexandria, Va.	7.8	4.0	35.7	29.3	5.8 APG
G 22	Katrina PARDEE	5-9	So.	Cedar Park, Texas	7.5	2.4	38.6	37.5	1.5 3PG
G 5	Tynice MARTIN	5-10	So.	Atlanta, Ga.	18.5	4.1	44.3	30.0	1.8 SPG
				East Orange, N.J.					
C 15	Lanay MONTGOMERY	6-5	Sr.	Pittsburgh, Pa.	12.4	9.8	75.0	0.0	3.5 BPG

QUICK HITTERS

- For a third time in program history, West Virginia (12-0) concluded its nonconference slate undefeated with a 77-45 win over Mount St. Mary's on Dec. 21.
- Lanay Montgomery led the way with 16 points, 10 rebounds and five blocked shots.
- Since March 20, 2016, West Virginia has held its last 13 opponents to less than 40
 percent shooting from the field. Seven opponents were held to less than 30 percent.
- The Mountaineers rank in the NCAA's top 10 in seven categories, including leading the nation with a 28.3 field goal percentage defense.
- No. 12 WVU opens its fifth Big 12 Conference season on Thursday. The Mountaineers are 44-28 in regular-season games since joining the league in 2012-13. WVU finished third last season with a 12-6 mark.
- WVU and TCU (8-3) meet for the 12th time on Thursday. WVU holds a 10-1 edge in the series and swept the two-game series last year.



^ Savannah Invitational (Savannah, Ga.)

All times Eastern • Dates and times subject to change

MEDIA CONTACT:

Russell Luna/Associate Director Email: Russell.Luna@mail.wvu.edu Office: (304) 293-2821 Cell: (304) 290-6236

💟 @WVUWBB #HailWV 🎯 @WVUWBB



STATISTICAL COMPARISONS

	WVU	TCU
Scoring	984	834
Per Game		
Scoring Margin	+33.7	+18.6
Scoring Defense		
Field Goals-Att	364-646	302-636
Field Goal %	488	475
Field Goal Defense	283	337
3-Pt FG-Att	. 74-224	93-211
3-Pt FG %	330	441
3-Pt FG Per Game.	6.2	8.5
3-Pt FG Defense	225	289
Free Throws	182-271	137-205
FT Percentage	672	668
FT Made Per Game	15.2	12.5
Rebounds	567	416
Per Game	47.2	37.8
Margin	+13.9	+1.5
Assists	209	213
Per Game	17.4	19.4
Turnovers	195	177
Per Game	16.3	16.1
Margin	+2.8	+2.5
Assist/TO Ratio	1.1	1.2
Steals	121	103
Per Game	10.1	9.4
Blocks	89	73
Per Game		
Win/Loss Streak	W12	W3

SERIES HISTORY

WVU LEADS SERIES, 10-1

In Morgantown: WVU leads, 4-0		
In Fort Worth: WVU leads, 3-1		
At Netural Site: WVU leads, 3-0		

Last Five Meetings:

Feb. 24, 2016 - W, 83-72 - Morgantown Jan. 24, 2016 - W, 97-84 - Fort Worth Feb. 24, 2015 - L, 73-63 - Fort Worth Feb. 4, 2015 - W, 76-71- Morgantown March 8, 2014 - W, 67-59 - Oklahoma City

SCOUTING TCU

TCU finished its nonconference slate with an 8-3 mark for a third consecutive year.
The Horned Frogs have won three consecutive games with victories over McNeese (74-70), Texas Southern (77-48) and Alcorn State (95-39).

TCU is averaging 75.8 points per game and surrendering just 57.2 ppg. The Frogs are shooting 47.5 percent from the field and lead the nation with a 44.1 three-point field goal percentage. The Frogs are seventh in the NCAA with 6.6 blocked shots per game and are ninth with 19.4 assists per contest.
TCU has four players averaging doublefigures including Amy Okonkwo's 11.8 points per contest. Veteran returners Jada Butts (10.6 ppg), Jordan Moore (10.4 ppg) and AJ Alix (10.1 ppg) round out the double-figure scoring. Alix paces TCU with 26 threepointers and 50 assists. Moore is TCU's top rebounder with 6.3 boards per game.

2016-17 NUMERICAL ROSTER & PRONUNCIATIONS



No.	Name	Pronunced	Pos.	Ht.	Yr.	Hometown/Previous School
2	Alexis Brewer		G	5-9	So.	Buffalo, Ky./Bardstown
4	Nia Staples	NEE-uh	G	5-9	Fr.	Cincinnati, Ohio/Lakota West
5	Tynice Martin	TIE-neece	G	5-10	So.	Atlanta, Ga./SW Atlanta Christian Aca.
11	Teana Muldrow	tee-AH-nuh MULL-d	rohF	6-1	Jr.	East Orange, N.J./East Orange
12	Chania Ray	shuh-NYE-uh	G	5-8	Jr.	Alexandria, Va./Florida State
13	Kristina King		F	6-3	Jr.	Mebane, N.C./Gulf Coast State
14	Bailey Thomas		G	5-9	Fr.	Rochester Hills, Mich./Centennial (Nev.)
15	Lanay Montgomery	luh-NAY	C	6-5	Sr.	Pittsburgh, Pa./Aca. of the Holy Cross
20	Desiree Rhodes	DEZ-uh-ray	P	6-1	Sr.	Aurora, III./Wabash Valley College
22	Katrina Pardee	par-DEE	G	5-9	So.	Cedar Park, Texas/Vista Ridge
23	Aisha Edwards	eye-EE-shuh	G	5-8	Jr.	Boca Raton, Fla./Chipola College
24	Anja Martin	ANN-juh	F/G	5-11	So.	San Antonio, Texas/John Paul Stevens
						Eighty Four, Pa./Ringgold
55	Krystaline McCune	CHRIS-tuh-lynn mih-CYO	DN F	6-4	Fr.	Louisville, Ky./duPont Manual
1100	d Caasha Miles C	aray (1 Cth acco	2			

Head Coach: Mike Carey (16th season)

Associate Head Coach: Chester Nichols (9th season)

Assistant Coaches: Diane Richardson (1st season), Lester Rowe (6th season)

LAST TIME OUT

- West Virginia rolled to a 77-45 win over Mount St. Mary's on Dec. 21, to finish the nonconference slate undefeated for a third time in program history and the first since the 2010-11 season.
- Lanay Montgomery registered a doubledouble with 16 points and 10 rebounds, while blocking five shots. Kristina King recorded her first double-double as a Mountaineer with 14 points and 10 boards. Tynice Martin (16) and Teana Muldrow (14) also reached double-figure scoring.
- With Mount St. Mary's shooting just 28.8 percent from the field, WVU has held its last 13 opponents to less than 40 percent shooting and seven of those under the 30-percent mark.

OPENING BIG 12 ACTION

- West Virginia opens its fifth season in the Big 12 Conference.
- WVU is 44-28 (.611) in regular-season games since joining the Big 12 in 2012-13.
- WVU claimed a share of the Big 12 regularseason title with Baylor after posting a 16-2 mark in 2014.
- The Mountaineers placed third in the Big 12 last season with a 12-6 record.
- WVU is 1-3 in Big 12 openers, including a 65-54 loss to Texas last season.
 - West Virginia is 10-1 all-time against TCU.

PHYSICAL FOR 40

- West Virginia has limited its first 12 opponents this season to less than 40 percent shooting and seven of those less than 30 percent: Charleston Southern (17.7%), Howard (32.0%), Coppin State (22.6%), NC A&T (32.2%), ECU (35.8%), Auburn (27.6%), High Point (35.6%), Morehead State (29.4%), Ole Miss (32.2%), USC Upstate (23.7%), Longwood (23.5%) and Mount St. Mary's (28.8%).
- Through 12 games, opponents are shooting just 28.3 percent (198-of-699), which leads the NCAA in field goal percentage defense.
- WVU has converted 228 opponent turnovers (19.0 TOPG) into 266 points (22.2 ppg) this season.
- The Mountaineers have 121 steals and are averaging 10.1 steals per game.
- The 11 field goals for Charleston Southern marked the 17th time in program history that WVU has held an opponent to 11 or fewer field goals in a game since 2004.
- In the win over Coppin State, WVU's 14 blocks were the 10th-most in program history and the highest since deflecting 14 against Temple on April 1, 2015.
- USC Upstate's 33 points were the lowest scored for a Mountaineer opponent since Georgetown was limited to 32 points on March 4, 2012.

MOUNTAINEER WOMEN'S BASKETBALL

2



IN THE POLLS

Associated Press Poll (Dec. 26)

70	50014104110551		
	Team	W-L	
1.	Connecticut (33)	11-0	
2.	Notre Dame	11-1	
	Baylor	11-1	759
4.		12-0	740
5.		13-0	
6.		10-1	664
	Florida State	12-1	629
8.	Louisville	12-2	593
9.	Washington	12-1	539
10.	UCLA	9-2	517
11.	Miami	11-1	473
12.	West Virginia	12-0	451
13.	Stanford	9-2	408
14.	Ohio State	10-4	400
15.	Duke	11-1	
	Texas	6-4	
	Kentucky	9-3	251
	Arizona State	9-2	247
	Virginia Tech	12-0	227
20.	Colorado	10-1	188
21.	California	12-0	159
	Oregon State	10-1	
	South Florida	10-1	117
24.	Oklahoma	9-3	112
25.	Syracuse	9-4	76

OTHERS RECEIVING VOTES: DePaul 60, Kansas State 22, Oregon 18, USC 17, Gonzaga 12, Tennessee 11, Oklahoma State 8, Texas A&M 7, Utah 4, Northwestern 4, Ole Miss 3, Vanderbilt 2, Marquette 2, Green Bay 1, Clemson 1, Michigan 1, Georgetown 1, Boise State 1.

USA Today Coaches' Poll (Dec. 27)

Team	W-L	Pts.
1. Connecticut (32)	11-0	800
2. Notre Dame	11-1	757
3. Maryland	12-0	730
4. Baylor	11-1	709
5. Mississippi State	13-0	663
6. South Carolina	10-1	650
7. Florida State	12-1	610
8. Louisville	12-2	575
9. Washington	12-1	534
10. UCLA	9-2	
11. Miami	11-1	468
12. West Virginia	12-0	441
13. Ohio State	10-4	396
14. Stanford	9-2	383
15. Oregon State	10-1	328
16. Texas	6-4	267
17. Duke	11-1	259
18. California	12-0	240
19. Arizona State	9-2	235
20. Virginia Tech	12-0	172
21. Syracuse	9-4	154
22. DePaul	8-4	137
23. Kentucky	9-3	107
24. Oklahoma	9-3	80
25. South Florida	10-1	76

OTHERS RECEIVING VOTES: Michigan State 29, Oklahoma State 22, Gonzaga 15, Green Bay 14, Michigan 12, Texas A&M 11, Northwestern 9, Utah 6, Tennessee 6, Colorado 3, Temple 2, Oregon 2, Tulane 1, Penn State 1, LSU 1.

A BLAZING START

- West Virginia's 12-0 start is the second-best in program history, surpassing a 10-0 opening to the 2002-03 season.
- West Virginia started the 2010-11 campaign with a 16-0 mark for the best opening in program history. WVU's top four starts are under coach Mike Carey.
- WVU is one of eight DI NCAA teams still undefeated. Other teams are UConn (11-0), Virginia Tech (12-0), Maryland (12-0), Buffalo (9-0), California (12-0), Utah (11-0) and Mississippi State (13-0).

MOUNTAINEER QUARTET

- West Virginia's three Ms (Tynice Martin, Lanay Montgomery and Teana Muldrow) along with newcomer Kristina King provide the bulk of the Mountaineers' offense with an average of 55.8 points scored per game.
- Martin is third in the Big 12 with 18.5 points per game. She has reached double-figures in 14 consecutive games dating back to March 18, 2016. Martin has made a field goal in 22 consecutive games.
- Muldrow is second on the squad with 13.9 points per contest and 8.2 rebounds per game. Muldrow's rebound average is sixth in the league. Muldrow has made a field goal in 21 consecutive games.
- Montgomery is second in the Big 12 with 9.8 rebounds. She leads the league with 3.5 blocked shots per game and 3.8 offensive rebounds per game.
- Montgomery's 75.0 field goal percentage leads the nation as of Dec. 27.
- Montgomery and Muldrow have combined for eight double-doubles this season, including back-to-back double-double games against High Point and Morehead State.
- Kristina King is fourth on the team with 11.0 points per game and third with 6.3 rebounds per contest.
- King has shot 58 percent or higher from the field in each of the last eight games.

STREAKS OF NOTE

- West Virginia's 12-game win streak is tied for sixth all-time with the 2014 team. A win on Thursday would tie the streak for fifth-longest in history, matching a 13-game win streak in 2013-14.
- Lanay Montgomery has blocked at least one shot in 47 of the last 50 contests.
- West Virginia's Tynice Martin has reached double-figure scoring in 20 of her last 22 games, including the last 14 contests.

NONCONFERENCE SUCCESS

 West Virginia closed its nonconference slate undefeated with a win over Mount St. Mary's on Dec. 21. The Mountaineers finished nonleague play unbeaten for a third time with a 12-0 record in program history joining an 11-0 mark in 2002-03 and a 14-0 record in 2010-11.

Team	Big 12	Overall
West Virginia	0-0	12-0
Baylor	0-0	11-1
Oklahoma State	0-0	10-1
Kansas State	0-0	10-2
Iowa State	0-0	9-2
Oklahoma	0-0	9-3
TCU	0-0	8-3
Texas Tech	0-0	8-3
Texas	0-0	6-4
Kansas	0-0	6-5

Thursday, December 29

West Virginia at TCU*, 7:30 p.m. K-State at Baylor* (FSSW+), 8 p.m. Oklahoma at Kansas* (ESPN3), 8 p.m. Texas Tech at Texas* (LHN), 8 p.m. Iowa State at Oklahoma State*, 8 p.m.

Sunday, January 1

Texas at Iowa State* (FSN), 1 p.m. West Virginia at K-State* (COX), 2 p.m. Kansas at Baylor* (FSSW), 3 p.m. Oklahoma State at Texas Tech*, 3 p.m. TCU at Oklahoma*, 3 p.m.

Wednesday, January 4

Baylor at West Virginia* (FS2), 7 p.m. Iowa State at Texas Tech* (FSSW+), 7 p.m. K-State at Oklahoma*, 8 p.m. Texas at Kansas* (ESPN3), 8 p.m. Oklahoma State at TCU* (FSSW+), 9 p.m.

Saturday, January 7

Baylor at Oklahoma State*, 3 p.m. TCU at Texas* (LHN), 7 p.m. Texas Tech at K-State*, 7 p.m.

Sunday, January 8

Kansas at Iowa State* (ESPNU), 2 p.m. Oklahoma at West Virginia* (FS1), 4 p.m.

Tuesday, January 10

Oklahoma State at Texas* (LHN), 8 p.m.

Wednesday, January 11

West Virginia at Texas Tech* (FSSW+), 7:30 p.m. TCU at Baylor* (FSSW), 8 p.m. Kansas at K-State* (ESPN3), 8 p.m. Oklahoma at Iowa State*, 8 p.m.

Saturday, January 14

Texas Tech at Oklahoma*, 3 p.m. Texas at West Virginia* , 4 p.m. K-State at Oklahoma State* (FS Oklahoma), 5 p.m.

Sunday, January 15

Iowa State at TCU* (FSSW+), 1 p.m. Baylor at Kansas* (ESPNU), 2 p.m.

Tuesday, January 17 Oklahoma at Texas* (FS1), 7 p.m.

Wednesday, January 18

lowa State at Baylor* (FSSW+), 8 p.m. TCU at K-State* (FCS), 8 p.m. West Virginia at Kansas* (ESPN3), 8 p.m.

¥

QUICK FACTS

/	
Location:	Morgantown, W.Va.
Enrollment:	31,514
Founded:	1864
Nickname:	Mountaineers
Colors:	Old Gold & Blue
Conference:	Big 12
President:	E. Gordon Gee
Director of Athletics:	Shane Lyons
Arena:	WVU Coliseum (14,000)
Program Record:	726-544 (44 years)
2015-16 Record:	25-10 (12-6, 3rd in Big 12)
2015-16 Postseason:	NCAA Second Round
NCAA Appearances:	11 (Last in 2016)
WNIT Appearances:	4 (Last in 2015)
Starters R/L:	3/2
Newcomers:	5
Letterwinners R/L:	8/4
Head Coach:	Mike Carey (Salem, '80)
Record at WVU:	334-171 (16 years)
Overall Record:	622-273 (29 years)
Associate HC:	Chester Nichols
Assistant Coaches:	Diane Richardson, Lester Rowe
Dir. of Ops/Ast. to HC:	Pat Biondo
Video Coordinator:	Craig Carey
Cor. of Player Development:	Lauren Reda

MEDIA INFORMATION

WVU ATHLETIC COMMUNICATIONS

Russell Luna/Associate Director/WBB Contact
russell.luna@mail.wvu.edu
304-293-2821 (o)
304-290-6236 (c)

CREDENTIALS

Photographers and media members who wish to cover a game at the WVU Coliseum should contact women's basketball contact/associate director of athletic communications Russell Luna at least 24 hours in advance. Credential pickup is located at the Gold Gate and opens one hour prior to each game.

GAMEDAY

Parking is free and open to the public in the Coliseum parking lot. Parking passes will be provided for only games that coincide with WVU men's basketball games.

The working press area is located on the east side of the main floor at concourse level (22 rows from the playing floor). Press should enter through the Gold Gate with their credentials. Forty-eight seats are available for working media; four television slings are also available. West Virginia grants broadcast rights to the official radio outlet of the visiting team on reciprocal basis.

Accredited photographers may work along the playing floor at both baselines behind the restriction line established by the NCAA. Cutline writers or equipment carriers are not permitted on the playing floor.

The WVU Coliseum also supports wireless internet access. Please see women's basketball contact Russell Luna for login and password information.

Complete statistics are provided to all working media at halftime and postgame. Requested team members and coach Carey will be available for interviews following a 15-minute grace period.

DURING THE WEEK

Any member of the media wishing to interview a player or member of the coaching staff during the week should contact West Virginia women's basketball contact/associate director of athletic communications Russell Luna at least 24 hours in advance.

Cell phone numbers will not be made available and all WVU student-athletes have been instructed to not conduct interviews without prior approval of the athletic communications staff.

HARD TIME TO FIND A DIME

- West Virginia has limited 11 of its first 12 opponents to scoring less than 10 points in at least one quarter.
- The Mountaineers have held opponents under double figures in 17 quarters this season.
- The most points allowed in a quarter this season were 24 against NC A&T (Nov. 22) and Ole Miss (Dec. 4).
- ECU was limited to four points in the fourth quarter on Nov. 23, tying a record-low for points scored in a quarter by a WVU opponent.

ALMOST HEAVEN, WEST VIRGINIA

- WVU has won a school-record 32 consecutive nonconference games inside the Coliseum dating back to Nov. 24, 2013.
- The Mountaineers last loss against a nonconference opponent at the WVU Coliseum came to Ohio State on Nov. 8,
- 2013, with WVU falling 70-61. The previous record of 19 lasted from Dec.
- 30, 2008 to Jan. 2, 2011.
- West Virginia is 105-7 (.938) at home against nonconference opponents since 2002.
- WVU's current 14-game win streak at the Coliseum is the sixth-longest.
- WVU is 191-46 (.806) all-time at home under Mike Carey, including 17-0 in 2010.
- With a 9-0 mark, WVU recorded its 10th undefeated season at home against nonconference competition in 16 years under Mike Carey.
- WVU has reached 10+ home wins in 11 of 15 seasons under Mike Carey.
- WVU has won 80 percent or more of its home games in seven of the last eight years.
 WVU is 396-165 (.706) at the Coliseum
 - all-time.

HOME RECORDS UNDER CAREY

2016-17	9-0* (1.000)
2015-16	13-2 (.867)
2014-15	19-4* (.827)
2013-14	13-2 (.867)
2012-13	9-6 (.600)
2011-12	14-3 (.824)
2010-11	13-3 (.813)
2009-10	17-0 (1.000)
2008-09	11-6 (.647)
2007-08	11-1 (.917)
2006-07	13-1 (.929)
2005-06	7-6 (.538)
2004-05	14-3 (.824)
2003-04	10-2 (.833)
2002-03	9-4 (.692)
2001-02	9-3 (.750)

* - WVU played the 2015 WNIT Championship game at the Charleston Civic Center. The NCAA counted the game as a home contest for WVU. WVU also played Longwood in Charleston as a home game in Dec. 2016.

TIME CRUNCH

 West Virginia has led for 463 minutes and 15 seconds out of 480 minutes in the first 12 games. WVU has only trailed for a total of 3:44 - :13 seconds vs. Howard; 1:35 against Auburn and :35 seconds against Morehead State; 1:21 vs. Ole Miss.

RADIO INFORMATION

RADIO COVERAGE

The Mountaineer Sports Network from IMG will air every women's basketball game on radio stations throughout West Virginia and on WVUsports.com with announcer Dan Zangrilli on the call and Meg Bulger with the analysis. Fans can also listen to the network on WVUsports.com, the WVU Gameday app and by using the Tuneln Radio app (most broadcasts).

RADIO AFFILIATES

	-	
Beckley	W228CF-FM	93.5
Beckley	WBKW-AM	1070
Clarksburg	WPDX-AM	750
Clarksburg	WPDX-FM	104.9
Fairmont	WMMN-AM	920
Fairmont	WRLF-FM	94.3
Montgomery	WMON-AM	1340
Morgantown	WZST-FM	100.9
Parkersburg	WADC-AM	1050
South Charleston	WSCW-AM	1410
St. Albans	WJYP-AM	1300

UPCOMING TV GAMES

r -		
Date	Game	Network
Jan. 1	at K-State	Cox Kansas
Jan. 4	Baylor	FS2
Jan. 8	Oklahoma	FS1
Jan. 11	Texas Tech	FSSW+
Jan. 18	at Kansas	ESPN3
Jan. 21	at Baylor	FSN
Jan. 29	Texas	FS1
Feb. 7	at Oklahoma	SoonerSportsTV
Feb. 15	K-State	ROOT SPORTS
Feb. 27	Kansas	ROOT SPORTS
Mar. 3-6	Big 12 Tournament	FCS/FSN/FS1/FS2

MEDIA PLANNER

12/28	Interviews at BPF HOT - 2:40 p.m.
12/29	WVU at TCU - 7:30 p.m.
12/31	Interviews by phone (if requested)
1/1	WVU at K-State (FCS) - 2 p.m.
1/3	Interviews at Coliseum - 12:30 p.m.
1/4	WVU vs. Baylor (FS2) - 7 p.m.
1/6	Interviews at Coliseum Tunnel - 2:30 p.m.
1/8	WVU vs. Oklahoma (FS1) - 4 p.m.

All other media requests need to be arranged through Russell Luna.



WHEN WEST VIRGINIA...,

Plays a Home Game:	9-0
Plays a Road Game:	0-0
Plays at a Neutral Site:	3-0
Plays a Big 12 Game:	0-0
Plays a Non-Conference Game:	12-0
Plays on Monday:	0-0
Plays on Tuesday:	2-0
Plays on Wednesday:	3-0
Plays on Thursday:	1-0
Plays on Friday:	0-0
Plays on Saturday:	4-0
Plays on Sunday:	2-0
Wears White Uniforms:	9-0
Wears Navy Uniforms:	2-0
Wears Gold Uniforms:	1-0
Wins the Tipoff:	12-0
Does Not Win the Tip:	0-0
Is Ahead at Halftime:	12-0
Is Behind at Halftime:	0-0
Is Tied at the Half:	0-0
Plays an Overtime Game:	0-0
Leads by 10 or More Points:	12-0
Trails by 10 or More Points:	0-0
Leads Entering the Final Minute:	11-0
Trails Entering the Final Minute:	0-0
Is Tied Entering the Final Minute:	1-0
50% or Better From the Field:	5-0
Less than 50% From the Field:	7-0
Allows Opp. to shoot 50%+:	0-0
Holds Opp. to less than 50%:	12-0
Shoots Higher than Opponent:	12-0
Shoots Lower than Opponent:	0-0
Shoots the same as Opponent:	0-0
····	
Outrebounds the Opponent:	12-0
Is Outrebounded by the Opponent:	0-0
Has the Same Number of Rebs.:	0-0
Outscores the Opponent's Bench:	10-0
Is Outscored by Opponent's Bench:	2-0
Same Number of Bench Points:	0-0
Makes More FTs than Opponent:	8-0
Makes Less FTs than Opponent:	4-0
Makes Same Number of FTs:	0-0
Commits More Fouls Than Opp.:	3-0
Fewer Fouls Than Opponent:	8-0
Commits Same Number of Fouls:	1-0
Has More Turnovers than Opp.:	3-0
Has Fewer Turnovers than Opp.:	8-0
Has the Same Number of TOs:	1-0
Scores Less than 60 Points:	1-0
Scores 60-69 Points:	2-0
Scores 70-79 Points:	2-0
Scores 80 or more Points:	7-0
	10.0
Holds Opponent Under 60 Points:	10-0
Allows Opponent 60-69 Points:	2-0
Allows Opponent 70-79 Points:	0-0
Allows Opponent 80+ points:	0-0
Win-Loss Margin	

Win-Loss Margin

Margin:	1	2-5	6-10	11-20	21-30	31+
Record:	0-0	2-0	0-0	1-0	1-0	8-0

WVU NO. 12 IN THE POLLS

- West Virginia climbed one spot to No. 12 in the Associated Press Poll and stayed at No. 12 in the USA TODAY Sports Coaches Poll. WVU was tabbed to finish fourth in the Big
- 12 coaches preseason poll.
- Other Big 12 teams include: Baylor (3/4), Texas (16/16) and Oklahoma (24/24).

NATION'S BEST

- West Virginia sits in the top 10 nationally in seven statistical categories.
- Through games on Dec. 23, WVU leads the country in field goal percentage defense (28.3%) and is second in scoring defense (48.3 ppg), second in blocked shots per game (7.4 bpg), third in scoring margin (+33.7), fourth in 3-point defense (22.5%), fifth in rebounding margin (+13.9) and 10th in field goal percentage (48.8%).
- Chania Ray is 26th nationally and second in the Big 12 with 5.8 assists per game.
- Tynice Martin is third in the Big 12 and is 46th nationally with 18.5 points per game.
- Lanay Montgomery's 3.5 blocked shots per game are first in the league and fifth nationally.
- Montgomery's 75.0 field goal percentage leads the country.

LANAY NO. 2 IN CAREER BLOCKS

- With her five blocks against Mount St. Mary's on Dec. 21, center Lanay Montgomery moved past Asya Bussie (270) for No. 2 on WVU's all-time career blocks list with 273.
- Montgomery's blocked shot total is sixth all-time in the Big 12.
- She has 743 total rebounds, which ranks 10th all-time at WVU. She is 14 away from passing Maria Tchobanova (756) for ninth.
- Additionally, Montgomery has corralled 258 career offensive rebounds, which is sixth. She is seven away from reaching fifth.
- If trends continue, Montgomery can become the Mountaineers' best shooter in program history surpassing Olayinka Sanni (55.7%). Her career field goal percentage of 58.8% currently ranks first at WVU.
- Montgomery's 17/18 performance against Charleston Southern is the best for a Mountaineer since Donna Abbott inked 22 points and grabbed 19 rebounds against Rutgers Feb. 1991.
- Montgomery tallied a career-high 23 points, grabbed 18 rebounds and blocked six shots against Morehead State on Nov. 30.
- She joined Georgeann Wells (1984) as the only Mountaineers to score 20+, rebound 18+ and block 5+ in a game.
- On Dec. 7, Montgomery garnered NCAA Weekly Starting Five honors for her performance against Morehead State.
- Montgomery was named a nominee for the Allstate Good Works Team on Nov. 30.

MONTGOMERY CAREER WATCH

Record	Total	Rank
Blocked Shots	273	2nd
Total Rebounds	743	10th
Offensive Rebs.	258	6th
Rebound Avg.	6.8	10th

STATISTICAL RANKINGS

Category	Big 12	NCAA
Scoring Offense	3rd	T-18th
Scoring Defense	1st	2nd
Scoring Margin	2nd	3rd
Free Throw Pct.	4th	208th
Field Goal Pct.	2nd	10th
Field Goal Pct. Defense	1st	1st
3-Point FG Per Game	6th	146th
3-Point FG Pct.	8th	123rd
3-Point FG Pct. Defense	1st	4th
Rebounding Margin	2nd	5th
Blocked Shots Per Game	2nd	2nd
Assists Per Game	4th	26th
Steals Per Game	2nd	61st
Turnover Margin	4th	77th
Assist/Turnover Ratio	4th	59th

Individual Top 5 Rankings in the Big 12 Big 12 NCAA

Scoring		
Tynice Martin (18.5)	3rd	46th
Rebounding		
Lanay Montgomery (9.8)	2nd	33rd
Field Goal Percentage		
Lanay Montgomery (75.0%)	1st	1st
Assists		
Chania Ray (5.8)	2nd	26th
Steals		
Teana Muldrow (2.1)	T-3rd	148th
Chania Ray (2.1)	T-3rd	148th
Blocked Shots		
Lanay Montgomery (3.5)	1st	5th
Offensive Rebounds		
Lanay Montgomery (3.8)	1st	
Defensive Rebounds		
Lanay Montgomery (6.0)	2nd	
Teana Muldrow (5.8)	T-4th	



LENDING A HELPING HAND

- The WVU women's basketball team assisted with the flood recovery efforts that devastated the state in June 2016.
- As a group, the team donated supplies and other items needed. On July 15, 2016, the Mountaineers visited Rainelle, West Virginia, to assist with the efforts. The team helped 'gut' a home by removing anything that had been touched by the flood waters including the kitchen, bathroom, walls and flooring.
- On November 1, 2016, the Mountaineers played an exhibition game against Concord at Robert C. Byrd High School in Clarksburg, West Virginia. All of the proceeds from the contest will be given to those affected by the flooding in Rainelle.

SPECIALTY STATS (WVU/OPP)

	Paint	Off TO	2nd Chance	Fast Break
CSU	38/2	24/10	21/10	14/0
HOW	32/18	34/18	14/0	14/2
COP	22/18	23/17	15/12	8/10
NCAT	22/14	25/20	17/12	2/2
ECU	34/22	28/13	14/11	2/0
AUB	22/18	8/14	3/5	0/2
HPU	42/8	27/6	18/15	14/2
MSU	52/24	19/11	30/9	12/2
MISS	30/26	13/9	10/4	8/0
UPST	54/14	19/6	15/2	14/4
LONG	40/12	29/7	21/6	10/4
MSM	56/22	17/9	12/8	8/0
TCU				
KSU				
BU				
OU				
TTU				
UT				
KU				
BU				
TTU				
UT				
ISU				
OU				
OSU				
KSU				
ISU TCU				
OSU				
KU				

SCORING BREAKDOWN (WVU/OPP)

	Bench	1st half	2nd half	Largest Lead
CSU	23/10	41/13	47/25	50/0
HOW	29/13	39/20	56/29	46/1
COP	8/10	33/13	36/26	32/0
NCAT	16/15	52/28	28/36	29/0
ECU	19/4	39/25	40/22	32/0
AUB	14/8	31/28	25/24	14/1
HPU	19/35	45/31	37/28	25/0
MSU	19/10	52/28	42/25	43/2
MISS	34/18	26/20	40/41	11/2
UPST	28/23	42/19	49/14	60/0
LONG	36/24	62/22	45/18	67/0
MSM	18/18	40/17	37/28	35/0
TCU				
KSU				
BU				
OU				
TTU				
UT				
KU				
BU				
TTU				
UT				
ISU				
OU				
OSU				
KSU				
ISU				
TCU				
OSU				
KU				

KING FINDING A RHYTHM

- Kristina King, the Preseason Big 12 Newcomer of the Year, has reached doublefigure scoring in seven games this season, including the last five contests.
- She registered 16 points in wins over East Carolina. Ole Miss and USC Upstate.
- King has grabbed five or more rebounds in 10 of 12 games this season
- Also, King has shot better than 58 percent in each of the last eight games.
- She recorded her first double-double as a Mountaineer with 14 points and 10 rebounds vs. Mount St. Mary's on Dec. 21.

MARTIN ON A ROLL

- Sophomore Tynice Martin has been on fire since Feb. 13, 2016. The sophomore has reached double-figures in 20 of the last 22 contests, including 14 consecutive.
- This season, she is averaging 18.5 points per game, which is third in the Big 12.
- West Virginia is 6-0 when Martin scores 20 or more points in a game.
- She netted a career-high 28 points and matched a career-best nine field goals in the win over North Carolina A&T on Nov. 22. Martin added another 27 points against Howard on Nov. 15. Martin tallied 21 points in the win over High Point (Nov. 27).
- Martin averaged 20.0 points, 3.3 rebounds and 2.0 assists in the Savanah Invitational to earn MVP honors - the first regular-season tournament accolade in her career.
- Martin made 30 consecutive free throws from March 18, 2016 to Nov. 24, 2016 - the second longest streak in program history.

MAGNIFICENT MULDROW

- Junior Teana Muldrow needs 221 points to become the 33rd Mountaineer to reach the 1,000-point club.
- Muldrow ranks sixth in the Big 12 with 8.2 rebounds per game.
- Muldrow is 16th all-time at WVU with 93 made treys and needs just two more to pass Takisha Granberry for 15th.
- She is tied for 15th in career blocks (65).
- The East Orange, New Jersey, native is the active team leader with 37 games scored in double-figures.
- Muldrow earned her first career All-Tournament accolade at the Savannah Invitational.

CAREY COACHES 500TH WVU GAME

- On Nov. 27 against High Point, program all-time wins leader Mike Carey (334-171) coached his 500th game at West Virginia.
- Carev is in his 16th season at the helm of the WVU women's basketball program.
- Carey collected his 325th win at WVU with a 69-39 victory over Coppin State.
- He produced 288 wins at Salem and has 334 victories at West Virginia.
- His .661 winning percentage in 16 seasons at WVU is a program-best.
- Mike Carev (622) recorded his 600th career win at the collegiate level with WVU's 72-35 victory over Kansas on Jan. 16, 2016.
- With a win over Morehead State on Dec. 2, 2015, Carey surpassed Kittie Blakemore as WVU's all-time wins leader.

TEAM LEADERS

	Points		
	G	Points	P/G
Martin, T.	12	222	18.5
Muldrow, T.	12	167	13.9
Montgomery, L.	12	149	12.4
King, K.	12	132	11.0
	Rebound	ls	
	G	Rebounds	R/G
Montgomery, L.	12	118	9.8
Muldrow, T.	12	98	8.2
King, K.	12	76	6.3
Rhodes, D.	12	52	4.3
,			
	Assists		
	G	Assists	A/G
Ray, C.	12	70	5.8
Muldrow, T.	12	35	2.9
Martin, T.	12	30	2.5
Brewer, A.	12	26	2.2
	Steals		
	G	Steals	S/G
Muldrow, T.	12	25	2.1
Ray, C.	12	25	2.1
Martin, T.	12	22	1.8
King, K.	12	16	1.3

GAME FIRSTS

First Points... Pardee (CSU), Montgomery (HOW), Montgomery (COP), Muldrow (NCAT), Muldrow (ECU), Montgomery (AUB), T. Martin (HPU), Pardee (MSU), Muldrow (MISS), Pardee (UPST), Montgomery (LU), Muldrow (MSM)

First Sub... Brewer (CSU), Brewer (HOW), Rhodes (COP), Rhodes (NCAT), Rhodes (ECU), Brewer (AUB), Brewer (HPU), Brewer (MSU), Brewer (MISS), King (UPST), Brewer (LU), Brewer (MSM)

AWARD WINNERS

NCAA Team of the Week - Dec. 20, 2016

Kristina King - Preseason Big 12 Newcomer of the Year

Tvnice Martin

Preseason All-Big 12 Honorable Mention - Savannah Invitational MVP/All-Tournament

- Lanay Montgomery Preseason All-Big 12 Honorable Mention
- WVU Student-Athlete of the Week (Nov. 14)
- WVU Student-Athlete of the Week (Dec. 5) - WVU Student-Athlete of the Week (Dec. 13)
- NCAA Weekly Starting Five (Dec. 7) WBCA Allstate Good Works Team Nominee

Teana Muldrow

Savannah Invitational All-Tournament Team



MIKE CAREY Head Coach

16th Season Three-Time Conference Coach of the Year (2003-04 & 2009-10 & 2013-14)

THE MIKE CAREY FILE

Date of Birth: July 4 Hometown: Clarksburg, W.Va. Alma Mater: Salem, 1980

Coaching Career:

West Virginia University	
women's head coach	2001-present
Salem International/Teikyo	
men's head coach	1988-2001
Salem	
assistant coach	1987-88
Flemington & Clarksburg Lik	erty High
Flemington & Clarksburg Lik Boy's & Girl's head coach	berty High 1980-87
v	
v	
Boy's & Girl's head coach	
Boy's & Girl's head coach Playing Career:	1980-87
Boy's & Girl's head coach Playing Career: Four-year letterman at Salem	1980-87 1977-80
Boy's & Girl's head coach Playing Career: Four-year letterman at Salem WVIAC scoring champion	1980-87 1977-80 1978

-- scored more than 2,000 career points

CAREY'S RECORD

Career Record:	622-273 (.695)/29th year
NCAA D-I Career WBB Record: 334-171 (.661)/16th year	
WVU Record:	334-171 (.661)/16th year
Salem International Record:	288-102 (.611)/13 years
Big 12 Reg. Season:	44-28 (.611) /fourth year
Big 12 Tournament:	4-4 (.500)/fourth year
NCAA Record:	7-9 (.438)/9 appearances
WNIT Record:	10-3 (.769)/3 appearances

CAREY ALL-TIME VS. THE BIG 12

Baylor	1-9
Iowa State	7-2
Kansas	6-2
Kansas State	8-1
Oklahoma	5-5
Oklahoma State	5-3
TCU	9-1
Texas	5-6
Texas Tech	5-4

WVU BESTS UNDER CAREY

- Recorded his 600th career win with a 72-35 victory over Kansas on Jan. 16, 2016
- Became the program's all-time wins leader after recording his 302nd career victory vs. Morehead State on Dec. 2, 2015, surpassing Kittie Blakemore (301)
- > Set a single-season record with 19 homes wins in 2014-15 season
- Registered a postseason record with five postseason victories in the 2015 Postseason WNIT
- > Named 2014 Big 12 Coach of the Year
- > Defeated No. 6/5 Baylor, 71-69, on March 2, 2014, snapping a 35-game Big 12 win streak on its home court en route to a share of the 2014 Big 12 Conference Regular-Season Title in only second year in the league.
- Has recorded 34 victories over top 25 opponents, including four over top 15 opponents in the 2014 season, a program first.
- > Broke WVU's record for most regular-season wins with 27 in the 2014 season.
- > A school record 30 wins in 2013-14.
- > Set a new women's basketball attendance record at the WVU Coliseum with 13,447 fans in attendance against No. 1 Baylor on March 2, 2013.
- Recorded its biggest upset, defeating second-ranked Notre Dame 65-63 on Feb. 21, 2012 at Purcell Pavilion in front of a sellout crowd on national television. It was the highest-ranked opponent WVU has defeated and first-ever win at Notre Dame.
- > Closed out the 2011-12 season with its field-goal percentage defense ranked No. 3 and scoring defense No. 6 nationally, remaining in the top-10 for the entire season.
- Five consecutive NCAA tournament appearances for first time in program history (2010, 2011, 2012, 2013, 2014).
- > Highest preseason ranking in the 2010-11 Associated Press and USA Today/ESPN Coaches' preseason polls at No. 11.
- Ranking of No. 6 in Coaches' Poll and AP Poll in 2010-11 marked the highest in school history.

>	Recorded the best start to a season in school history
	(16-0 in 2010-11); matching the longest win streak in
	school history.

- > The 2010-11 team set a school record for total (49,648) and average (3,103) home attendance; ranking 35th of all NCAA Division I programs and recording the fifthlargest per game increase nationally from the previous season.
- > Best 28-game start in school history (25-3 in 2009-10).
- > Two Big East Championship game appearances (2006 and 2010), a WVU first.
- > Went a perfect 17-0 at home in 2009-10
- > Highest Big East regular-season finish (2nd) in school history with a 13-3 mark in 2009-10
- > Four top four Big East finishes in six years (2006-2012)
- Preseason ranked for the first time in the AP (18) and USA Today/ESPN Coaches' (22) Polls (2007-08)
- Consecutive NCAA tournament appearances for first time in school history (2007-08)
- > Defeated then-highest ranked team in program history with 63-54 victory over No. 4 Rutgers, Jan. 29, 2008
- > Defeated then-highest ranked road team in program history with 79-70 victory over No. 5 Louisville, Feb. 7, 2009
- > Ten 21-win seasons in 11 years (2004, 2005, 2007, 2008, 2010, 2011, 2012, 2014, 2015, 2016), a school record
- > WVU's 11 Big East wins marked a seven-game improvement from 2006 to 2007, the second-best turnaround in league history
- > Became first No. 12 seed in 24-year history of Big East women's basketball to win a game, let alone advance all the way to the championship (2006)
- > Won more postseason Big East games than any other coach in WVU history
- > 2 Postseason WNIT title game appearances (2005, 2015)
- Nine NCAA tournament appearances (2004, 2007, 2008, 2010, 2011, 2012, 2013, 2014, 2016)
- > 20 regular-season wins in 2006-07 were the most since 1992 (25)

Overall

14-14

Conference

6-10 (10th)

MIKE CAREY'S OVERALL COACHING RECORD

		JANEI	3 UVER/		JACHI
School	Season	Overall	Conference	School	Season
Salem	1988-89	14-13	9-10 (9th)	WVU	2001-02
Salem	1989-90	19-12	11-9 (7th)	WVU	2002-03
Salem	1990-91	22-9	14-6 (4th)	WVU	2003-04
Salem	1991-92	9-17	7-13 (11th)	WVU	2004-05
Salem	1992-93	25-7	18-3 (1st)	WVU	2005-06
Salem	1993-94	24-4	17-2 (1st)	WVU	2006-07
Salem	1994-95	17-10	13-5 (2nd)	WVU	2007-08
Salem	1995-96	20-9	12-7 (4th)	WVU	2008-09
Salem	1996-97	28-3	19-0 (1st)	WVU	2009-10
Salem	1997-98	28-3	18-1 (1st)	WVU	2010-11
Salem	1998-99	28-4		WVU	2011-12
		-	18-1 (1st)	WVU	2012-13
Salem	1999-00	28-4	16-3 (3rd)	WVU	2013-14
Salem	2000-01	26-7	14-4 (3rd)	WVU	2014-15
Overall	13 seasons	288-102	(.738)	WVU	2015-16
	2 NAIA Appe			WVU	2016-17
	5 NCAA Divi	ision II		<u> ••••0</u>	2010-17

5 WVIAC Championships

02-03 15-13 4-12 (t-11th) 03-04 21-11 10-6 (6th)* 04-05 21-13 7-9 (t-6th)# 05-06 15-16 4-12 (12th)@ 21-11 06-07 11-5 (4th)* 07-08 25-8 12-4 (3rd)* 08-09 18-15 5-11 (11th) 09-10 29-6 13-3 (2nd)@* 10-11 24-10 8-8 (10th)* 24-10 11-12 11-5 (t-4th)* 12-13 17-14 9-9 (t-5th)* 13-14 30-5 16-2 (t-1st)@ 7-11 (t-7th)# 14-15 23-15 15-16 25-10 12-6 (3rd)* 016-17 12-0 0-0 16 seasons Overall 334-171 (.661)

9 NCAA Appearances; 3 WNIT Appearances

3 Conference Championship Game Appearances 3 Conference Coach of the Year Awards

*NCAA Tournament, @Conference Championship Game, #WNIT Runner-Up

❣

WVU BESTS UNDER MIKE CAREY

Individual

Team

Points	114, at Robert Morris, 2002
Rebounds	62, 2x, last Morehead State, 2016
Offensive Rebounds	30, North Carolina Central, 2011
Defensive Rebounds	42, 2x, last vs. Longwood, 2016
Field Goal %71	.7%, (43/60) at Robert Morris, 2002
Free Throws Made	
Free Throws Attempted	
Free Throw %94	I.4% (17-18), vs. Notre Dame, 2004
3-Point FGM13, vs. NJIT, 2008; at	Cincinnati, 2008; vs. Oklahoma St.;
	at Iowa State, 2016
3-Point FGA	30 at Iowa State, 2014
3-Point %6	9.2% (9/13), at Robert Morris, 2002
Assists	
Steals	27, North Carolina Central, 2011
Blocks	17, vs. Cincinnati, 2011
Largest Margin of Victory	73, North Carolina Central, 2011
Fewest Points Allowed in a Game	21, Marshall, 2010
Fewest Points Allowed in a Big 12 Contest	

Points
Rebounds24, Lanay Montgomery vs. Temple, 2015
Offensive Rebounds 10, Chakhia Cole at Providence, 2005
FGM 15, Meg Bulger vs. Cleveland State, 2006
FGA
FG Percentage (min. 10)100.0 (13-13), Olayinka Sanni vs. Kennsaw State, 2005
3-Point FGM
3-Point FGA16, 3x, last by Taylor Palmer vs. Youngstown State, 2011
3-Point % (min. 8)
FTM14, Britney Davis-White vs. Rutgers, 2006
FTA20, Britney Davis-White vs. Rutgers, 2006
FT % (min. 10) 100.0 (12-12) Yolanda Paige vs. St. John's, 2005
Assists
Steals9, Sarah Miles vs. Central Connecticut State, 2010
Blocks9, Lanay Montgomery vs. Kansas State, 2015

COACHES MIKE CAREY HAS DEFEATED AT WVU

Katie Abrahamson-Hende	rson UAlbany
I vnn Agee	LINC Greenshoro
Katie Abrahamson-Hende Lynn Agee Jane Albright (2)	Wichita State
	Nevada
Fire of Area line	Ob auto at an O auth auto
Fred Applin Karen Aston (4) Sharon Baldwin-Tener (2)	Charleston Southern
Karen Aston (4)	Iexas
Sharon Baldwin-Tener (2)	East Carolina
Courney Banonart	Princeton
Karen Barefoot	Elon
Karen Barefoot John Barnes Kim Barnes-Arico (12)	Youngstown State
Kim Barnes-Arico (12)	St John's
Jennifer Bednarek	
Laura Beeman	Hawali
Agnus Berenato (11) Vanessa Blair (2)	Pitt
Vanessa Blair (2)	Mount St. Mary's
Cindy Blodgett	Maine
Lisa Bluder	lowa
Lisa Bluder Bob Boldon (2)	Youngstown State
Joanne Boyle (2)	Virginia
Anthony Bozzella	Soton Hall
Anthony Dozzelia	Obio
Lynn Bria (2)	
Kenny Brooks (2)	James Madison
Derek Brown (7)	Coppin State
Lynn Bria (2) Kenny Brooks (2) Derek Brown (7) Doug Bruno (3)	DePaul
Todd Buchanan	Houston
Barbara Burgess	Delaware State
DeWayne Burroughs	Coppin State
Dan Burt (4) Jean Marie Burr	Flon/Duquesne
Jean Marie Burr	Brown
Sal Buscaglia (2)	Debart Marria
Jai Buscaylla (2)	
Tonya Cardoza	
Kristin Caruso (2)	Longwood
Royce Chadwick (10)	Marshall
Keith Cieplicki (4)	Syracuse
Pete Cinella (3)	Fairleigh Dickinson
Cori Close	UCLA
Sherri Coale (5)	Oklahoma
Tom Collen (3)	
Beth Combs	Northwostorp
Beth Company (0)	
Jim Crowley (3)	St. Bonaventure
Joe Curl (2)	Houston
Matt Daniel (4) June Daugherty Ed Davis (2)	Marshall
June Daugherty	Washington State
Ed Davis (2)	Delaware State
Mickie DeMoss	Kentuckv
Anne Donovan (2)	
Shirley Duncan	Longwood
Dan Durkin (6)	
Dana Eikophorg (2)	
Dana Eikenberg (2)	
Jamelle Elliott (4) Oties Epps	
Oties Epps	Evansville

Edgar Farmer	Wofford
Kathy Fedoriaka (3)	Bucknell
Kathy Fedorjaka (3) Bill Fennelly (7)	Laura Ctata
Bill Fennelly (7)	Iowa State
Jose Fernandez (7)	USF
Jose Fernandez (7) Don Flanagan	New Mexico
Loo Fragar	Eairfield
Joe Frager Beckie Francis (2)	Fairlieid
Beckie Francis (2)	Oakland
Marianna Freeman	Svracuse
Tom Corrick	Dhada laland
Tom Garrick Tammy George (2)	Rhode Island
Tammy George (2)	USC Upstate
Brian Giorgis	Marist
Gail Goestenkors	Тохос
Gall Goesterikors	Iexas
Kelly Greenberg (2)	Boston
Tv Grace	Howard
Kelly Greenberg (2) Ty Grace Allison Guth	Vale
J. Kelly Hall	Cincinnati
Joe Haigh	Saint Francis
Adell Harris	LINC Wilmington
Del Inne Handrix	High Doint
Deonna Hendrix	High Point
DeUnna Hendrix Bonnie Henrickson	Virginia Tech (3)
	Kansas (2)
Quentin Hillsman (5) Matt Insell (2)	Syracuse
IVIATT INSEII (2)	Ole IVIISS
Jim Jabir	Providence
MaChelle Joseph	Georgia Tech
Kelly Kennedy	Akron
Patrick Knapp (2)	Georgetown
Patrick Knapp (2) Ferne Labati (2) Dania LaForce-Mann	Miami, Fla.
Dania LaForce-Mann	Northeastern
Felisha Legette-Jack	Buffalo
I elisità Legette-Jack	
Jim Lewis	Fordham
Jim Littell (5)	Oklahoma State
Joe Logan	Lovola Maryland
Joe Logan Tamika Louis	Doloworo Stato
	Delawale State
Tooey Loy	High Point
Phyllis Mangina (4)	Seton Hall
Joe Mathews (2) Trent May	Towson
Tront Mov	Grand Canvon
	Granu Canyon
Heather Macy Suzie McConnell-Serio (4)	East Carolina
Suzie McConnell-Serio (4)	Duauesne
Melissa McFerrin (2)	American
Kevin McGuff	Xavier
Muffet McGraw (3)	Notre Dame
Margaret McKeon Terri Mitchell (4)	NJIT
Terri Mitchell (4)	Marquette
Jeff Mittie (9)	ICU
	Kansas State
Teri Moren	Indiana
lennifer Mountain (2)	Santa Clara
Teri Moren Jennifer Mountain (2) Kim Mulkey Tajama Abraham Ngognba	Baylor
Tajama Abraham Ngognba	Radford
, , , , , , , , , , , , , , , , , , , ,	

Cathy Parson Deb Patterson (4) Chris Paul Raegan Pebley (3) Harry Perretta (7) Kate Peterson Beryl PiperCentral Laurie Pirtle Jill Poe (2) Bill Reinson (2) Deanna Richard Joli Robinson (3)Nor Chrissy Roberts (2) Tarrell Robinson Sruchtl (2). Lynn Roman (2) Cindy Russo (2) Debbie Ryan Brandon Schneider (2) Phil Seymore (6) Charlotte Smith (3) Dayna Smith Pechone Stepps Gail Striegler Mary Tappmeyer Larry Tidwell Colby Tilley Greg Todd (2) David Six Phil Stern C. Vivian Stringer (6) Jessica Vanco Sharon Versyp Darcie Vincent Traci Waites Jeff Walz (4) Candi Whitaker (5) Bryan Whitten (2) Adrian Wiggins (3) Jeff Williams Terri Williams-Flournoy (6) Toyelle Wilson Susan_Yow (3)	IPFW TCU Villanova Cleveland State Wake Forest Connecticut State Connecticut State Connecticut State Connecticut State Connecticut State Connecticut State Mercyhurst th Carolina Central Eastern Kentucky North Carolina Central Eastern Kentucky North Carolina A&T St. Francis, Pa. Robert Morris FIU St. Francis, Pa. North Florida North Florida North Florida Cornell St. John's Central Florida North Florida North Florida North Florida North Florida North Florida North Florida Presbyterian JUMBC Rutgers Presbyterian Appalachian State Pitt Louisville Texas Tech Mount St. Mary's Fresno State Wright State La Salle Georgetown Auburn Pravidence
Toyelle Wilson	Prairie View A&M
Susan Yow (3)	Providence
Torny Zoh	Conicius
Terry Zeh	Canisius
(#) number of victories over o	opposing coach

TRENDS

Starts/Games Played

		7 Career GP-GS	Consecutive
Lanay Montgomery	12-12	109-84.	56
Teana Muldrow	12-12	92-33	12
Katrina Pardee	12-12	47-47	47
Tynice Martin	12-12	47-12	12
Alexis Brewer	12-0	46-0	0
Chania Ray	12-12	37-36	17
Desiree Rhodes	12-0	33-0	0
Anja Martin	12-0	26-0	0
Kristina King	12-0	12-0	0
Bailey Thomas	7-0	7-0	0
Marlena Schmidt	4-0	4-0	0

20-Point Games

	2016-17	Career
Tynice Martin	4	6
Teana Muldrow		
Lanay Montgomery		2

Double-Figure Scoring Games

	2016-17	Career
Teana Muldrow		37
Tynice Martin		31
Lanay Montgomery	7	
Katrina Pardee	2	10
Kristina King	7	7
Alexis Brewer	4	5
Chania Ray		

Double-Figure Rebound Games

	2016-17	Career
Lanay Montgomery	6	30
Teana Muldrow	4	7
Desiree Rhodes	1	1
Kristina King	1	1

Double-Doubles

	2016-17	Career
Lanay Montgomery	5	14
Teana Muldrow	3	4
Kristina King	1	1

Games as WVU Scoring Leader

	2016-17	Career
Tynice Martin	8	15
Teana Muldrow	2	8
Lanay Montgomery	4	7
Katrina Pardee	0	3
Kristina King	2	2
Alexis Brewer		

Games as WVU Rebounding Leader

	2016-17	Career
Lanay Montgomery	7	37
Teana Muldrow	4	14
Kristina King	2	2
Chania Ray	1	1
Desiree Rhodes	1	2

Charges Drawn

Chania Ray	5
Alexis Brewer	
Desiree Rhodes	1
Katrina Pardee	1
Team Total	B

THE LAST TIME...

Individual

Individudi	
Scored 35 or more points:	
Scored 30 or more points:	
Scored 25 or more points:	
Had 25 or more rebounds:	5
Had 20 or more rebounds:	5
Had 15 or more rebounds:	6
Had nine or more offensive rebounds:	6
Had 18 or more assists:	4
Had 15 or more assists:	4
Had 10 or more assists: 10 by Katrina Pardee, Longwood, 12-17-1	
Had 10 or more steals:11 by Maria Tchobanova vs. Pitt, 1-4-9	
Had 10 or more blocks:	
Had 5 or more blocks: 5 by Lanay Montgomery, Mount St. Mary's, 12-21-1	6
Recorded at least 30 points and 15 rebounds: 35-19 by Georgeann Wells vs. Marshall, 12-22-8	4
Recorded at least 30 points and 10 rebounds: 32-10 by Madina Ali vs. Syracuse, 1-15-1	1
Recorded at least 20 points and 15 rebounds 23-18 by Lanay Montgomery, Morehead State, 11-30-1	
Recorded at least 20 points and 10 rebounds: 21-10 by Teana Muldrow vs. East Carolina, 11-23-1	6
Recorded at least 20 points and 15 assists: 22-15 by Rosemary Kosiorek vs. Duquesne, 2-24-9	2
Recorded at least 20 points and 10 assists: 20-11 by Yolanda Paige at Boston College, 1-20-0	5
Recorded a triple double: 12 pts, 11 rebs., 10 asst. by Dionne Morris vs. St. Bonaventure, 12-21-8	37
Recorded two consecutive double-doubles: L. Montgomery & T. Muldrow, 11-27-16 & 11-30-1	
Recorded three consecutive double-doubles: Korinne Campbell, 2-16-10 to 2-23-1	0
Recorded back-to-back 30-point games: Meg Bulger vs. Marshall (36), 1-11-0	5
vs. Seton Hall (30), 1-15-0	
Had five consecutive 20-point games:Rosemary Kosiorek, 1-22-92 to 2-4-9	2
Had four consecutive 20-point games: Meg Bulger, 1-8-05 to 1-20-0	5
Had three consecutive 20-point games: Bria Holmes, 12-29-14 to 1-7-1	5
Had two consecutive 20-point games: Bria Holmes, 3-18-16 to 3-20-1	
Two players scored 20 points in a game: B. Holmes (27) & T. Martin (20) vs. Oklahoma St., 2-27-1	6
Three players scored 20 points in a game: J. Morton (26), B. Holmes (24) & T. Muldrow (21)	I)
at TCU, 1-24-1	6
Two players recorded double-doubles in a game:L. Montgomery (16p/10r) & K. King (16p/10r)	

Mount St. Mary's, 12-21-16

Team

Scored 100 points:	
Gave up 100 points:	
Won by 50 or more points:	
Lost by 50 or more points:	63 vs. Connecticut, 2-20-01
Won by 40 or more points:	41, Morehead State, 11-30-16
Lost by 40 or more points:	
Won by 30 or more points:	
Lost by 30 or more points:	
Won by 20 or more points:	
Lost by 20 or more points:	
Won after trailing by 10+ points:vs. TCU, won 83-72	after trailing by 13 in the third quarter, 2-24-16
Won 10 or more consecutive games:	12, 11/12/16-present
Won 10 or more consecutive games at home:	14, 2/6/16-present
Lost five or more consecutive games:	
Played before 5,000 or more people:	
Played before 10,000 or more people:	
West Virginia beat a Top 25 team at home:	
West Virginia beat a Top 10 team at home:	No. 12 WVU 63, No. 4 Rutgers 54, 1-29-08
West Virginia beat a Top 25 team away from home: W	/VU 61, No. 21/20 Oklahoma State 49, 1-17-15
West Virginia beat a Top 10 team away from home:	No. 11/10 WVU 71, No. 6/5 Baylor 69, 3-2-14
West Virginia was ranked in the AP Top 25:	-
West Virginia was ranked in the AP Top 10:	
West Virginia was ranked in the Coaches' Poll Top	
West Virginia was ranked in the Coaches' Poll Top 10	
Played an overtime game:	
Played a double-overtime game:	

f WVU Women's Basketball 💟 @WVUWBB #HailWV 🎯 @WVUWBB



WVU QUARTER RECORDS

Team

Most Points	
Fewest Points	3, overtime, vs. USC, 11-23-15
Most Rebounds	20, 2nd quarter, Morehead State, 11-30-16
Highest Field Goal % 78.6%, (11/14), 1st quarter, Fairleigh Dickinson, 12-6-15
Lowest Field Goal %	
Most Free Throws Made	
Most Free Throws Attempted	
Highest Free Throw% (min 10)100.0% (10/10), 4th quarter, vs. Grand Canyon, 11-24-15
Most 3-Point FGM6, 2x, last i	n 3rd quarter, Charleston Southern, 11-12-16
Most 3-Point FGA 11, 2x, last i	n 3rd quarter, Charleston Southern, 11-12-16
Highest 3-Point %	80.0% (4/5), 2x, 1st quarter, at K-State, 1-6-16
Most Assists	11, 2x, 2nd quarter, Longwood, 12-17-16
Most Blocks	5, 4x, last, 3rd quarter, Ole Miss, 12-4-16
Most Steals	

Individual

Most Points
Rebounds10 by Teana Muldrow, 4th quarter, Morehead State, 11-30-16
Highest Field Goal % (min. 5)100.0 %, (5/5), 3x, last, L. Montgomery, 1st quarter, Morehead State, 11-30-16
Most Free Throws Made 6, 2x, last by Teana Muldrow, 4th quarter, Morehead State, 11-30-16
Most Free Throws Attempted8 by Alexis Brewer, 3rd quarter, Ole Miss, 12-4-16
Highest Free Throw % (min. 5) 100.0% (6/6), Tynice Martin, 2nd quarter, Howard, 11-15-16
Most 3-Point FGM
Most 3-Point FGA 5 by Tynice Martin, 3rd quarter, Charleston Southern, 11-12-16
Highest 3-Point % (min. 4) 50.0% (2/4), 4x, last by T. Martin, Morehead State, 11-30-16
Most Assists
Most Blocks4 by Lanay Montgomery, 3rd quarter, Coppin State, 11-19-16
Most Steals

OPPONENT QUARTER RECORDS

Team

Most Points	
Fewest Points	4, 4x, last in 4th quarter, East Carolina, 11-23-16
Most Rebounds	
Highest Field Goal %	64.7%, (11/17), 1st quarter, Morehead State, 12-2-15
Lowest Field Goal %	9.1%, (1/11), 2x, last 4th quarter, vs. East Carolina, 11-23-16
Most Free Throws Ma	ade12, 2x, last 4th quarter, vs. K-State, 3-5-16
Most Free Throws Atte	empted 14, 4th quarter, vs. K-State, 3-5-16
Highest Free Throw %	6 100.0% (9/9), 4th quarter, at TCU, 1-24-16
Most 3-Point FGM	5, 4th quarter, at TCU, 1-24-16
Most 3-Point FGA	11, 4th quarter, Mount St. Mary's, 12-21-16
Highest 3-Point %	
Most Assists	
Most Blocks	4, 3x, last 4th quarter, at TCU, 1-24-165
Most Steals	

Individual

Most Points
Rebounds
Highest Field Goal % (min. 5) 83.3%, (5/6), 3x, last by K. Mitchell, 2nd quarter, at Ohio State, 3-20-16
Most Free Throws Made7, by Kelsey Mitchell, 3rd quarter, at Ohio State, 3-20-16
Most Free Throws Attempted8, 2x, last by Kelsey Mitchell, 4th quarter, at Ohio State, 3-20-16
Highest Free Throw % (min. 5)100.0%, (6/6), by Megan Deines, 4th quarter, vs. K-State, 3-5-16
Most 3-Point FGM3, 3x, last by Dana Brown, 3rd quarter, vs. NC A&T, 11-22-16
Most 3-Point FGM
Most 3-Point FGA 5, 4x, last by Karli Wheeler, 4th quarter, OSU, 2-27-16
Most 3-Point FGA

STREAKS

Consecutive Games with Double-Figure Scoring

Player	Streak	Date Started
Tynice Martin		March 18, 2016
Kristina King		Nov. 30, 2016

Consecutive Games with a Made Field Goals (5+ Games)

Player	Streak	Date Started
Tynice Martin		Feb. 13, 2016
Teana Muldrow		Feb. 17, 2016
Katrina Pardee		March 1, 2016
Lanay Montgomery		March 18, 2016
Kristina King		Nov. 12, 2016
Alexis Brewer	8	Nov. 23, 2016
Chania Ray	6	Nov. 27, 2016
Onallia hay	0	

Consecutive Games with Multiple Assists (+5 Games)

Player	Streak	Date Started
Chania Ray		March 18, 2016
Teana Muldrow	7	Nov. 24, 2016

Consecutive Games with A Rebound

Player	Streak	Date Started
Lanay Montgomery		March 23, 2014
Teana Muldrow		April 1, 2015
Tynice Martin		Feb. 24, 2016
Kristina King		Nov. 12, 2016
Chania Ray		Nov. 12, 2016
Katrina Pardee		Nov. 15, 2016
Alexis Brewer		Nov. 24, 2016

Consecutive Games with A Block

Player	Streak	Date Started
Lanay Montgomery	7 (47 of last 50 games)	Nov. 24, 2016

2016-17 OVERALL STATS

RECOR	RD:			ov	'ERA	LL	н	ОМЕ		A	WAY	,		NEU.	TRA	۱L	_				
ALL GA	MES				12-0			9-0			0-0			3-0							
CONFE					0-0			0-0			0-0				-0						
NON-C	ONFE	RENC	Έ		12-0			9-0			0-0			3.	-0						
				Total		3-Poir	nt	F-Thro	W		Rebou	unds									
## Player	gp-gs	min	avg	fg-fga	fg%	3fg-fga	3fg%	ft-fta	ft%	off	def	tot	avg		dq	а		blk	stl	pts	avg
05 Martin, Tynice	12-12	391	32.6	82-185	.443	21-70	.300	37-47	.787	6	43	49	4.1	21	0	30	16	6	22	222	18.5
11 Muldrow, Teana	12-12	300	25.0	64-121	.529	7-19	.368	32-45	.711	28	70	98	8.2	33	1	35	28	14	25	167	13.9
15 Montgomery, Lanay	12-12	235	19.6	63-84	.750	0-0	.000	23-32	.719	46	72	118	9.8	24	1	11	26	42	2	149	12.4
13 King, Kristina	12-0	245	20.4	53-86	.616	0-2	.000	26-47	.553	35	41	76	6.3	27	0	10	18	10	16	132	11.0
12 Ray, Chania	12-12	392	32.7	30-84	.357	12-41	.293	21-27	.778	3	45	48	4.0	23	0	70	43	3	25	93	7.8
22 Pardee, Katrina	12-12	251	20.9	32-83	.386	18-48	.375	8-12	.667	6	23	29	2.4	25	0	18	13	3	8	90	7.5
02 Brewer, Alexis	12-0	269	22.4	22-56	.393	12-29	.414	23-34	.676	4	30	34	2.8	22	0	26	26	1	11	79	6.6
24 Martin, Anja	12-0	94	7.8	8-14	.571	3-6	.500	4-11	.364	9	6	15	1.3	18	0	3	4	0	3	23	1.9
20 Rhodes, Desiree	12-0	157	13.1	8-21	.381	0-1	.000	3-10	.300	17	35	52	4.3	21	0	3	13	9	4	19	1.6
14 Thomas, Bailey	7-0	51	7.3	2-11	.182	1-8	.125	5-6	.833	1	1	2	0.3	8	0	3	1	1	5	10	1.4
45 Schmidt, Marlena	4-0	15		0-1	.000	0-0	.000	0-0	.000	1	3	4	1.0	1	0	0	1	0	0	0	0.0
Team										19	23	42					6				
Total	12	2400		364-746	.488	74-224	.330	182-271	.672	175	392		47.2	223	2	209	195	89	121	984	82.0
Opponents	12	2400		198-699		43-191		141-222	.635	150	250		33.3	242	2	81	228	19	102	580	48.3
							-														
TEAM STATISTICS		W	NU	OF	P			Date	0	opone	ent							Scor	e		Att.
SCORING			984	58				11-12-16 CHARLESTON SOUTHERN					RN		W		88-38 1144				
Points per game			32.0	48	.3			11-15-16		HOWARD					W		95-49 1052)52		
Scoring margin			33.7		-			11-19-16	C	OPPIN	N STA	TE				W		69-39 2173			
FIELD GOALS-ATT		364-		198-69				11-22-16			North Carolina A&T				W				319		
Field goal pct 3 POINT FG-ATT		74-	488	.28 43-19				11-23-16		vs East Carolina vs Auburn HIGH POINT					W					249	
3-point FG pct			224 330	43-18				11-24-16 11-27-16							W					417 1134	
3-pt FG made per game			6.2		.6			11-27-16				STAT	F			W		oz-5 94-5			134 179
FREE THROWS-ATT		182-		141-22				12-4-16				01/11	_			Ŵ		66-6			534
Free throw pct			672	.63	35			12-10-16			PSTAT	ΓE				W		91-3			435
F-Throws made per game			5.2	11			#	12-17-16	LC	DNGW	/OOD					W		107-4	10	2)24
REBOUNDS			567	4(12-21-16	Μ	OUNT	ST. I	MARY	'S			W		77-4	5	1	269
Rebounds per game			17.2 13.9	33	.3						<i>(</i> 0		• •								
Rebounding margin ASSISTS			209	ş	- 31			Savanna				annah	, Ga.)								
Assists per game			17.4		.8			SEC/Big Played ir													
TURNOVERS			195	22				Big 12 Co													
Turnovers per game		1	6.3	19	.0																
Turnover margin		4	-2.8		-																
ATTENDANCE		14	034	98																	
Home games-Avg/Game		9-1	559	0	-0																
Neutral site-Avg/Game			-	3-32	28																
Score by Periods 14	st 2nr	d Sri	d 4t	h Total	5																
West Virginia 27																					
Opponents 13	36 128	8 18	0 13	6 580)																
Turnover margin Assist/turnover ratio STEALS Steals per game BLOCKS Blocks per game ATTENDANCE Home games-Avg/Game Neutral site-Avg/Game Score by Periods 13 West Virginia 27		14 9-1 d <u>3rc</u> 2 26	1.1 121 10.1 89 7.4 034 559 - d 4t 6 21	10 8 98 0 3-32 <u>h Totals</u> 6 984	.5 19 .6 35 -0 28																

11



GAME-BY-GAME COMPARISON

									Reb	ound	s								
Team	Date	1st-2nd-OT	FGM-FGA	Pct.	3FGM-3FGA	Pct.	FTM-FTA	Pct.	0	D	Tot.	PF-DQ	Α	то	в	s	Backcourt	Frontcourt	Bench
West Virginia	11/12/16	41-47-0	32-63	.508	9-23	.391	15-25	.600	19	41	60	20-0	20	17	2	11	31	34	23
vs. Charleston Sour	thern	13-25-0	11-62	.177	5-25	.200	11-18	.611	15	16	31	24-0	8	16	1	10	26	2	10
West Virginia	11/15/16	39-56-0	31-67	.463	10-23	.435	23-29	.793	20	28	48	19-0	15	19	6	15	48	18	29
vs. Howard		20-29-0	16-50	.320	3-15	.200	14-24	.583	10	18	28	23-0	6	27	2	7	25	11	13
West Virginia	11/19/16	33-36-0	24-60	.400	5-23	.217	16-21	.762	15	30	45	20-1	13	17	14	13	43	18	8
vs. Coppin State		13-26-0	14-62	.226	1-11	.091	10-16	.625	20	24	44	20-0	7	23	2	10	23	6	10
West Virginia	11/22/16	52-28-0	25-56	.446	4-11	.364	26-29	.897	12	29	41	25-0	14	17	7	5	45	19	16
vs. North Carolina /	A&T	28-36-0	19-59	.322	6-13	.462	20-29	.690	17	20	37	24-0	6	17	2	6	42	7	15
West Virginia	11/23/16	39-40-0	29-60	.483	5-16	.313	16-22	.727	14	27	41	20-0	9	15	1	11	35	25	19
vs. East Carolina		25-22-0	19-53	.358	4-13	.308	5-13	.385	10	22	32	18-0	3	21	0	4	32	11	4
West Virginia	11/24/16	31-25-0	20-52	.385	6-16	.385	6-16	.375	7	35	42	21-0	11	22	5	4	21	21	14
vs. Auburn		28-24-0	16-58	.276	5-20	.250	15-20	.750	9	30	39	18-0	7	14	4	11	37	7	8
West Virginia	11/27/16	45-37-0	33-66	.500	5-17	.294	11-21	.524	16	26	42	12-0	20	17	8	16	36	27	19
vs. High Point		31-28-0	21-59	.356	5-14	.357	12-15	.800	13	21	34	16-0	12	24	0	11	17	7	35
West Virginia	11/30/16	52-42-0	36-76	.474	7-17	.412	15-27	.556	19	40	59	19-0	20	13	15	8	34	41	19
vs. Morehead State	e	28-25-0	20-68	.294	1-14	.071	12-23	.522	14	29	43	22-1	7	18	2	10	25	18	10
West Virginia	12/4/16	26-40-0	23-43	.535	2-11	.182	18-32	.563	10	30	40	24-1	12	25	8	7	16	16	34
vs. Ole Miss		20-41-0	19-59	.322	4-11	.364	19-26	.731	15	15	30	26-1	7	16	2	14	24	19	18
West Virginia	12/10/16	42-49-0	37-62	.597	7-20	.350	10-13	.769	11	38	49	12-0	24	14	5	14	32	31	28
vs. USC Upstate		19-14-0	14-59	.237	2-13	.154	3-5	.600	8	15	23	13-0	3	17	1	7	6	4	23
West Virginia	12/17/16	62-45-0	42-74	.568	12-29	.414	11-17	.647	17	32	49	17-0	32	12	9	10	35	36	36
vs. Longwood		22-18-0	12-51	.231	3-16	.188	13-21	.619	9	19	28	20-0	5	24	0	5	12	4	24
West Virginia	12/21/16	40-37-0	32-67	.478	2-18	.111	11-18	.611	15	36	51	14-0	19	7	8	7	29	30	18
vs. Mount St. Mary	's	17-28-0	17-59	.288	4-26	.154	7-12	.583	10	21	31	18-0	10	11	3	7	9	18	18

Points	107	LU	12/17/16
FGM	42	LU	12/17/16
FGA	76	MSU	11/30/16FG
Pct	59.7%	UPST.	12/10/16
3FGM	12	LU	12/17/16
3FGA	29	LU	12/17/16
3FG Pct.	43.5%	HOW	11/15/16
FTM	26	vs. NC	AT11/22/16

WVU Game Highs

WVII	Game	

wvu Gam	e Lows	
Points	. 56	.vs. AUB 11/24/16
FGM	. 20	.vs. AUB 11/24/16
FGA	. 43	.MISS 12/4/16
FG Pct	.38.5% .	.vs. AUB 11/24/16
3FGM	.2, 2x,	.MSM12/21/16
3FGA	. 11, 2x, .	.MISS 12/4/16
3FG Pct	. 11.1% .	.MSM12/21/16
FTM	. 10, 2x, .	.UPST12/10/16
FTA	. 13	.UPST12/10/16
FT Pct	.52.4% .	.HPU11/27/16
Rebounds	. 40	.MISS 12/4/16
Assists	.9	.vs. ECU 11/23/16
Steals	. 4	.vs. AUB 11/24/16
Blocks	. 1	.vs. ECU 11/23/16
Turnovers.	.7	.MSM 12/21/16

OPP Game Highs
Points 64vs. NCAT 11/22/16
FGM21HPU11/27/16
FGA 68 MSU 11/30/16
FG Pct 35.8%vs. ECU 11/23/16
3FGM6vs. NCAT 11/22/16
3FGA 26 MSM 12/21/16
3FG Pct 46.2%vs. NCAT 11/22/16
FTM 20 vs. NCAT 11/22/16
FTA 29 vs. NCAT 11/22/16
FT Pct 80.0% HPU 11/27/16
Rebounds.44COP11/19/16
Assists 12 HPU 11/27/16
Steals 14 MISS 12/4/16
Blocks4vs. AUB 11/24/16
Turnovers27HOW11/15/16

OPP Game Lows

OFF Game Lows	
Points 33 UPST	12/10/16
FGM 11CSU	11/12/16
FGA 50 HOW	11/15/16
FG Pct 17.7% CSU	11/12/16
3FGM 1, 2x, MSU	11/30/16
3FGA 11, 2x, MISS	12/4/16
3FG Pct 7.1% MSU	11/30/16
FTM3 UPST	12/10/16
FTA5 UPST	12/10/16
FT Pct 38.5% vs. ECU.	11/23/16
Rebounds.23UPST	12/10/16
Assists 3, 2x, UPST	12/10/16
Steals4vs. ECU.	11/23/16
Blocks 0, 3x, LU	12/17/16
Turnovers 11MSM	12/21/16

 FTA
 32
 MISS
 12/4/16

 FT Pct
 89.7%
 vs. NCAT
 11/22/16

 Rebounds
 60
 CSU
 11/12/16

 Assists
 32
 12/17/16
 12/17/16

 Steals
 16
 HPU
 11/27/16

 Blocks
 15
 MSU
 11/30/16

 Turnovers
 25
 MISS
 12/4/16



			G	AME HIGH	IS		
Opponent	Date	Score	Points	Rebounds	Assists	Steals	Blocked shots
CHARLESTON SOUTHERN	11-12-16	88-38	17-Montgomery, Lana Martin, Tynice Muldrow, Teana	18-Montgomery, Lana	11-Ray, Chania	2-King, Kristina Ray, Chania Muldrow, Teana	1-Montgomery, Lana Muldrow, Teana
HOWARD	11-15-16	95-49	27-Martin, Tynice	13-Montgomery, Lana	5-Ray, Chania	5-Ray, Chania	2-Martin, Tynice Montgomery, Lana
COPPIN STATE	11-19-16	69-39	19-Martin, Tynice	7-Muldrow, Teana Ray, Chania Montgomery, Lanay	8-Ray, Chania	3-Martin, Tynice Muldrow, Teana Ray, Chania	7-Montgomery, Lana
vs North Carolina A&T	11-22-16	80-64	28-Martin, Tynice	9-Muldrow, Teana	6-Ray, Chania	2-Martin, Tynice	3-Montgomery, Lana
vs East Carolina	11-23-16	79-47	21-Muldrow, Teana	10-Muldrow, Teana	4-Ray, Chania	3-Muldrow, Teana	1-Muldrow, Teana
vs Auburn	11-24-16	56-52	16-Martin, Tynice	14-Muldrow, Teana	4-Ray, Chania	2-Martin, Tynice	3-Montgomery, Lana
HIGH POINT	11-27-16	82-59	21-Martin, Tynice	14-Montgomery, Lana	8-Ray, Chania	4-Ray, Chania Martin, Tynice	5-Montgomery, Lana
MOREHEAD STATE	11-30-16	94-53	23-Montgomery, Lana	18-Montgomery, Lana	4-Ray, Chania King, Kristina Muldrow, Teana	3-Muldrow, Teana	6-Montgomery, Lana
OLE MISS	12-4-16	66-61	16-King, Kristina	9-King, Kristina	4-Ray, Chania	4-Muldrow, Teana	4-King, Kristina
USC UPSTATE	12-10-16	91-33	16-Montgomery, Lana King, Kristina	10-Montgomery, Lana	7-Ray, Chania	4-Ray, Chania Muldrow, Teana	5-Montgomery, Lana
LONGWOOD	12-17-16	107-40	21-Martin, Tynice	9-Rhodes, Desiree	10-Pardee, Katrina	2-Brewer, Alexis King, Kristina	3-Montgomery, Lana
MOUNT ST. MARY'S	12-21-16	77-45	16-Montgomery, Lana Martin, Tynice	10-King, Kristina Montgomery, Lanay	6-Ray, Chania	3-Ray, Chania	5-Montgomery, Lana

13

POINTS-REBOUNDS-ASSISTS 02 05 11 12 13 14 15 BREWER,ALE Score MARTIN, TYN MULDROW, TE RAY, CHANIA KING, KRIST THOMAS, BAI MONTGOMER Opponent Date CHARLESTON SOUTHERN 11-12-16 88-38 W 2-5-1 17-3-2 17-7-3 6-4-11 8-3-0 3-1-0 17-18-1 HOWARD 11-15-16 95-49 13-2-2 27-4-2 11-8-4 17-4-5 12-6-0 2-0-0 7-13-1 W 19-3-2 COPPIN STATE 11-19-16 69-39 W 0-1-0 11-7-0 7-7-8 5-6-0 0-0-0 7-7-0 vs North Carolina A&T 11-22-16 80-64 2-3-4 28-2-3 15-9-1 9-4-6 8-6-0 DNP 4-7-0 W vs East Carolina 11-23-16 79-47 W 3-0-1 16-6-2 21-10-0 9-5-4 16-8-0 DNP 4-3-1 vs Auburn 11-24-16 56-52 w 6-3-2 16-2-1 8-14-3 2-5-4 8-5-0 DNP 13-5-1 **HIGH POINT** 11-27-16 82-59 13-3-2 21-3-4 12-10-3 6-2-8 4-2-0 DNP 15-14-3 W MOREHEAD STATE 11-30-16 94-53 5-3-3 17-6-1 18-13-4 8-2-4 14-7-4 0-0-1 23-18-0 W OLE MISS 66-61 12-2-3 10-5-1 8-5-2 4-2-4 16-9-1 DNP 8-5-1 12-4-16 W USC UPSTATE 12-10-16 91-33 4-5-4 14-5-3 15-6-5 9-4-7 16-9-1 0-0-0 16-10-2 W 107-40 w 21-6-7 8-3-3 19-8-1 LONGWOOD 12-17-16 16-5-1 17-4-5 11-5-2 4-1-2

16-4-2

14-5-5

8-6-6

14-10-2

1-0-0

16-10-0

				20	22	24	45
Opponent	Date	Score		RHODES,DES	PARDEE,KAT	MARTIN, ANJ	SCHMIDT,MA
CHARLESTON SOUTHERN	11-12-16	88-38	W	2-12-0	8-0-1	8-4-1	DNP
HOWARD	11-15-16	95-49	W	0-4-1	4-1-0	2-1-0	DNP
COPPIN STATE	11-19-16	69-39	W	2-3-1	17-6-2	1-1-0	DNP
vs North Carolina A&T	11-22-16	80-64	W	6-6-0	8-2-0	0-0-0	DNP
vs East Carolina	11-23-16	79-47	W	0-5-0	10-2-1	0-2-0	DNP
vs Auburn	11-24-16	56-52	W	0-1-0	3-1-0	0-0-0	DNP
HIGH POINT	11-27-16	82-59	W	1-1-0	9-2-0	1-1-0	DNP
MOREHEAD STATE	11-30-16	94-53	W	0-0-0	9-5-2	0-0-1	0-0-0
OLE MISS	12-4-16	66-61	W	6-5-0	2-3-0	0-1-0	DNP
USC UPSTATE	12-10-16	91-33	W	2-3-0	9-3-2	6-0-0	0-1-0
LONGWOOD	12-17-16	107-40	W	0-9-0	6-2-10	5-3-1	0-1-0
MOUNT ST. MARY'S	12-21-16	77-45	W	0-3-1	5-2-0	0-2-0	0-2-0

3-2-3

MOUNT ST. MARY'S

12-21-16

77-45 w



GAME-BY-GAME STARTERS

Opponent	Point Guard	Guard	Guard	Guard/Forward	Center	Total*
Charleston Southern	Chania Ray	Katrina Pardee	Tynice Martin	Teana Muldrow	Lanay Montgomery	10
Howard	Chania Ray	Katrina Pardee	Tynice Martin	Teana Muldrow	Lanay Montgomery	10
Coppin State	Chania Ray	Katrina Pardee	Tynice Martin	Teana Muldrow	Lanay Montgomery	10
North Carolina A&T	Chania Ray	Katrina Pardee	Tynice Martin	Teana Muldrow	Lanay Montgomery	9
East Carolina	Chania Ray	Katrina Pardee	Tynice Martin	Teana Muldrow	Lanay Montgomery	9
Auburn	Chania Ray	Katrina Pardee	Tynice Martin	Teana Muldrow	Lanay Montgomery	9
High Point	Chania Ray	Katrina Pardee	Tynice Martin	Teana Muldrow	Lanay Montgomery	9
Norehead State	Chania Ray	Katrina Pardee	Tynice Martin	Teana Muldrow	Lanay Montgomery	10
Ole Miss	Chania Ray	Katrina Pardee	Tynice Martin	Teana Muldrow	Lanay Montgomery	9
USC Upstate	Chania Ray	Katrina Pardee	Tynice Martin	Teana Muldrow	Lanay Montgomery	11
Longwood	Chania Ray	Katrina Pardee	Tynice Martin	Teana Muldrow	Lanay Montgomery	11
Mount St. Mary's	Chania Ray	Katrina Pardee	Tynice Martin	Teana Muldrow	Lanay Montgomery	11

 $^{\star}\mbox{Total}$ stands for the total number of Mountaineer players that saw playing time in each game

RECORDS BY STARTING LINEUP

Record	Point Guard	Guard	Guard	Guard/Forward	Center
12-0	Chania Ray	Katrina Pardee	Tynice Martin	Teana Muldrow	Lanay Montgomery

PLUS/MINUS STATISTICS											
Player	Minutes	PF	PA	+/-	+-/40	G	+-/Gm				
Montgomery, Lanay	236:25	552	247	+305	+51.60	12	+25.42				
Pardee, Katrina	252:33	542	307	+235	+37.22	12	+19.58				
Muldrow, Teana	297:58	652	375	+277	+37.19	12	+23.08				
Martin, Tynice	390:24	833	486	+347	+35.55	12	+28.92				
Ray, Chania	392:46	821	487	+334	+34.02	12	+27.83				
Brewer, Alexis	271:08	532	325	+207	+30.54	12	+17.25				
King, Kristina	245:24	461	289	+172	+28.04	12	+14.33				
Martin, Anja	97:02	159	100	+59	+24.32	12	+4.92				
Thomas, Bailey	52:55	89	57	+32	+24.19	7	+4.57				
Rhodes, Desiree	154:13	254	204	+50	+12.97	12	+4.17				
Schmidt, Marlena	17:21	25	23	+2	+4.61	4	+0.50				

vs. TCU 2015-16 SERIES STATS

RECORD:	OVERALL	HOME	AWAY	NEUTRAL
ALL GAMES	2-0	1-0	1-0	0-0
CONFERENCE	2-0	1-0	1-0	0-0
NON-CONFERENCE	0-0	0-0	0-0	0-0

					Tota		3-Poir	nt	F-Thr	ЭW	I	Rebou	nds									
##	Player	gp-gs	min	avg	fg-fga	fg%	3fg-fga	3fg%	ft-fta	ft%	off	def	tot	avg	pf	dq	а	to	blk	stl	pts	avg
23	Holmes, Bria	2-2	76	38.0	18-36	.500	5-12	.417	13-17	.765	1	6	7	3.5	4	0	12	11	5	3	54	27.0
11	Muldrow, Teana	2-0	55	27.5	16-23	.696	3-5	.600	6-7	.857	10	9	19	9.5	5	0	5	2	1	0	41	20.5
21	Morton, Jessica	2-0	49	24.5	13-21	.619	2-5	.400	6-9	.667	3	4	7	3.5	5	0	7	6	0	3	34	17.0
32	Roberson, Arielle	2-2	71	35.5	6-12	.500	0-0	.000	4-6	.667	3	10	13	6.5	2	0	4	2	2	5	16	8.0
15	Montgomery, Lanay	2-2	32	16.0	7-7	1.000	0-0	.000	0-0	.000	0	4	4	2.0	5	0	1	4	3	0	14	7.0
05	Martin, Tynice	2-0	48	24.0	4-16	.250	1-6	.167	0-0	.000	0	7	7	3.5	1	0	4	0	1	7	9	4.5
22	Pardee, Katrina	2-2	20	10.0	3-9	.333	2-6	.333	0-0	.000	0	3	3	1.5	2	0	2	1	0	1	8	4.0
12	Ray, Chania	2-2	27	13.5	1-4	.250	1-3	.333	0-2	.000	1	1	2	1.0	2	0	4	4	0	1	3	1.5
02	Brewer, Alexis	2-0	16	8.0	0-1	.000	0-1	.000	1-2	.500	0	2	2	1.0	1	0	1	0	0	2	1	0.5
03	Seggie, Olivia	1-0	4	4.0	0-0	.000	0-0	.000	0-0	.000	0	0	0	0.0	0	0	0	1	0	0	0	0.0
20	Rhodes, Desiree	1-0	2	2.0	0-0	.000	0-0	.000	0-0	.000	0	0	0	0.0	0	0	0	0	0	0	0	0.0
	Team										8	6	14									
	Total	2	400		68-129	.527	14-38	.368	30-43	.698	26	52	78	39.0	27	0	40	31	12	22	180	90.0
	Opponents	2	400		60-125	.480	18-36	.500	18-20	.900	13	40	53	26.5	40	0	31	35	7	21	156	78.0

TEAM STATISTICS	WVU	J OPP
SCORING	180) 156
Points per game	90.0) 78.0
Scoring margin	+12.0) -
FIELD GOALS-ATT	68-12	9 60-125
Field goal pct	.52	7.480
3 POINT FG-ATT	14-38	3 18-36
3-point FG pct	.36	3.500
3-pt FG made per game	7.0	9.0
FREE THROWS-ATT	30-43	3 18-20
Free throw pct	.698	.900
F-Throws made per game	15.0) 9.0
REBOUNDS	78	
Rebounds per game	39.0	
Rebounding margin	+12.	5 -
ASSISTS	40) 31
Assists per game	20.0) 15.5
TURNOVERS	3	
Turnovers per game	15.	5 17.5
Turnover margin	+2.0	
Assist/turnover ratio	1.3	
STEALS	22	2 21
Steals per game	11.0) 10.5
BLOCKS	1:	
Blocks per game	6.0) 3.5
ATTENDANCE	160	
Home games-Avg/Game	1-160	5 1-2087
Neutral site-Avg/Game		- 0-0
Score by Periods 1st	2nd 3rd	4th Totals
West Virginia 41	54 35	50 180
Opponents 35	31 48	42 156

	Date	Opponent		Score	Att.
*	1-24-16	at TCU	W	97-84	2087
*	2-24-16	TCU	W	83-72	1606

* = Big 12 Conference game + = Phillips 66 Big 12 Championship (Oklahoma City, Okla.) \$ = NCAA Championship First and Second Rounds (Columbus, Ohio)



Game #1

#22/25 West Virginia 88, Charleston Southern 38 Nov. 12, 2016 • WVU Coliseum Morgantown, W.Va.

			Total	3-Ptr		Reb	ound	s							
1.0	Player		FG-FGA	FG-FGA	FT-FTA	Off	Def T	ot	PF	TP	А	то	Blk	Stl	Min
4	Kiploks, Elyse	f	1-3	0-0	0-0	0	0	0	4	2	2	1	0	1	24
24	Lakes, Brianna	f	0-2	0-0	0-0	0	0	ol	4	0	0	0	0	1	17
33	Jackson, Ke'Asia	9	4-20	2-7	0-0	0	0	0	2	10	1	3	1	5	32
20	Burns, Rachel	g	2-13	1-4	5-10	5	3	8	2	10	1	0	0	1	31
23	Mann, Alyssa	9	1-13	1-10	3-4	1	4	5	4	6	4	7	0	0	34
35	Long, Nayla		0-0	0-0	0-0	0	0	0	2	0	0	0	0	0	3
12	Webster, Anna		0-1	0-0	0-0	0	0	0	0	0	0	0	0	0	6
21	Dobson, Shauntavia		0-2	0-1	3-4	0	0	0	0	3	0	1	0	1	7
22	Bretches, Breannah		0-4	0-2	0-0	0	1	1	1	0	0	1	0	0	6
25	Steede, Tierra		1-2	1-1	0-0	2	3	5	0	3	0	1	0	0	16
42	Saunders, Breanna		1-1	0-0	0-0	1	1	2	3	2	0	1	0	1	16
44	Blackmon, Jasmine		1-1	0-0	0-0	0	3	3	2	2	0	1	0	0	8
	Team					6	1	7							
	Totals		11-62	5-25	11-18	15	16 3	31	24	38	8	16	1	10	200
1st		2-17	11.8%	3rd: 4-14	28.6%	4th:	2-13		.4%	Game	: 11-	62 :	17.7%		Deadba
	3FG %: 1-7 14.3% FT %: 2-2 100.0%	0-5	0.0%	4-9	44.4%		0-4		.0%		5-2		20.0%	F	leboun
		0.0	0.0 %	2.4	30.0 %		/-11								2
Ne	est Virginia 88 • 1-0														
			Total	3-Ptr			ound								
3	Player			FG-FGA	FT-FTA		Def T		PF	TP	Α		Blk		Min
11	Muldrow, Teana	f	7-12	2-2	1-1	2	5	7	3	17	3	1	1	2	23
15	Montgomery, Lanay	с	7-7	0-0	3-4	7		18	1	17	1	4	1	0	21
05	Martin, Tynice	q	7-13	3-7	0-0	0	3	3	0	17	2	1	0	1	26
12	Ray, Chania	9	1-6	0-3	4-6	1	3	4	2	6	11	4	0	2	33
22	Pardee, Katrina	q	3-5	2-4	0-0	0	0	0	4	8	1	0	0	0	16
02	Brewer, Alexis		1-4	0-1	0-0	0	5	5	1	2	1	1	0	1	19
13	King, Kristina		2-6	0-1	4-8									2	
14	Thomas, Bailey		1-4 0-3	1-3	0-0	1	0	1	2	3	0	0	0	1	9
20	Rhodes, Desiree		3-3	1-1	1-2	2	2	4	3	2	1	3	0	1	18
24	Martin, Anja Team		3-3	1-1	1=2	2	2	3	3	8	1	1	0	1	16
	Totals		32-63	9-23	15-25	19			20	88	20	17	2	11	200
	10(8)3		52-05	5-25	13-23	119	41 (001	20	001	20	1,	2	11	200
	- EG %- 7-15 46 2% 2nd-		50.0%	3rd: 11-18	61.1%	4th	5-12	41	.7%	Game	: 32-	63	50.8%		Deadba
1st		9-18	0.0%	6:11	54 5%										eboun 6
1st					54.5% 83.3%		1-4 3-9	25.	.0% .3%		9-2 15-	25 6	50.0%		
	3FG %: 2-7 28.6%	0-1 7-10	0.0%	6-11	54.5%		1-4	25.			9-2 15-	25 6			0
Offic	3FG %: 2-7 28.6% FT %: 0-0 0.0% cials: Dee Kantner, Jules Gal	0-1 7-10	0.0% 70.0% Brian Hall	6-11 5-6	54.5% 83.3%		1-4	25.			9-3 15-	25 6			
Offic	3FG %: 2-7 28.6% FT %: 0-0 0.0% tials: Dee Kantner, Jules Gal	0-1 7-10	0.0% 70.0% Brian Hall	6-11 5-6	54.5% 83.3%		1-4	25.			9-3	25 6			0
offic ect	3FG %: 2-7 28.6% FT %: 0-0 0.0% cials: Dee Kantner, Jules Gal	0-1 7-10	0.0% 70.0% Brian Hall	6-11 5-6 st Virginia	54.5% 83.3%		1-4 3-9	25 33	.3% In	o	15-	25 6 2nd	50.0% Fz		-
offic ect tte	3FG %: 2-7 28.6% FT %: 0-0 0.0% cials: Dee Kantner, Jules Gal unical fouls: Charleston Sout ndance: 1144	0-1 7-10 llien, E	0.0% 70.0% Brian Hall None. We	6-11 5-6 st Virginia	54.5% 83.3%		1-4 3-9 Points	25 33	.3% In Paint	Τ/	15- ¥ C	25 e 2nd hano	Fz Bri	ak	Bench
Offic ect tte	3FG %: 2-7 28.6% FT %: 0-0 0.0% cials: Dee Kantner, Jules Gal nical fouls: Charleston Sout ndance: 1144	0-1 7-10 llien, E thern-	0.0% 70.0% Brian Hall None. We	6-11 5-6 st Virginia	54.5% 83.3% -None. Total		1-4 3-9	25 33	.3% In		15- 7 0 C	25 6 2nd	Fz Bri	ak	-
offic tte	3FG %: 2-7 28.6% FT %: 0-0 0.0% cials: Dee Kantner, Jules Gal inical fouls: Charleston Sout ndance: 1144 re by periods rfeston Southern	0-1 7-10 llien, E thern- 1st 9 16	0.0% 70.0% Brian Hall None. We 2nd 3rd 4 14 25 33	6-11 5-6 st Virginia	54.5% 83.3% -None. Total 38		1-4 3-9 Points CSU	25 33	In Paint 2 38	T/ 10	15- 7 C	25 e 2nd hano 10 21	60.0% Fz 8 Bro 0 1	aak)	Bench 10

Montgomery Achieves Historic Feat in Opener Senior Lanay Montgomery's recorded a historic

performance of 17 points and 18 rebounds to pace the No. 22/25 ranked West Virginia University women's basketball team to a season-opening, 88-38, victory over Charleston Southern on Saturday.

West Virginia (1-0) sprinted out to an 11-5 lead before Charleston Southern (0-1) cut the game to 11-9 midway through the first quarter. WVU utilized a 12-2 run and held CSU scoreless for a seven minute stretch that lasted late in the second quarter and the first three minutes of the third quarter. The Mountaineers are now 13-3 all-time in season openers under Mike Carey and 29-15 all-time.

Montgomery was one of three WVU players to score 17 points in the contest and did something a Mountaineer had not accomplished in 25 years. The senior from Pittsburgh, Pennsylvania, connected a perfect 7-of-7 from the field and added 3-of-4 from the charity stripe in 21 minutes. Montgomery's impressive 17 point and 18 rebound performance was the best for a WVU women's basketball player since Donna Abbott posted 22 points and 19 rebounds against Rutgers on Feb. 28, 1991. The double-double marked the 10th in Montgomery's career and she has now pulled down double-digit boards in back-to-back games.

Overall, West Virginia connected on 50.8 percent (32of-63) from the field and 39.1 percent from behind the arc (9-of-23). The Mountaineers held CSU to just 17.7 percent (11-of-62) shooting, as the Buccaneers became the 17th opponent in WVU program history to only make 11 or less field goals.

West Virginia outmanned Charleston Southern, 60-31, on the boards and outscored CSU 38-2 in the paint. WVU capitalized with 21 second chance points and 24 points off 16 Buccaneers turnovers.

Junior Teana Muldrow scored 17 points, collected seven rebounds, dished out three assists and snatched a pair of steals. Tynice Martin also eclipsed double figures with 17 points, making 7-of-13 from the field and 3-of-7 from the 3-point line.

Chania Ray distributed a career-high 11 assists – the most for a Mountaineer point guard since Linda Stepney recorded 12 against Saint Francis in Dec. 2014. Ray also registered four rebounds and two steals.

A couple of other Mountaineers reach career highs: Anja Martin tallied a personal-best eight points and Desiree Rhodes corralled a new career-high in 12 boards. Kristina King, the Big 12 Conference Preseason Newcomer of the Year, scored eight points in her WVU debut.

Game #2 #21/25 West Virginia 95, Howard 49 Nov. 15, 2016 • WVU Coliseum Morgantown, W.Va.

		Total	3-Ptr			ound								
## Player		FG-FGA	FG-FGA	FT-FTA	Off I	Def '	Tot	PF	TP	А	то	Blk	Stl	Min
01 BLAINE,Erin	f	1-2	0-0	2-4	0	5	5	3	4	0	3	0	1	35
14 BRYANT,Imani	f	1-2	0-0	0-2	1	2	3	4	2	0	1	1	0	19
35 JOHNSON, Sydni	f	2-4	1-2	0-0	2	0	2	1	5	0	4	0	0	26
2 HESLIP, Te'Shva	q	8-23	0-1	9-12	3	2	5	4	25	4	4	0	2	34
os EDMOND, Sarah	a	0-3	0-3	0-0	0	0	0	4	0	0	4	0	1	17
McCANTS, Asia		0-1	0-1	0-0	1	0	1	1	0	0	1	0	0	4
04 WILLIAMS, Ayonna		1-3	0-1	0-0	0	0	0	0	2	2	2	0	0	6
10 DOPSON, Tajzhane		0-2	0-0	0-0	1	0	1	0	0	0	1	0	0	7
12 HILL Jasmine		2-8	2-6	0-0	1	0	1	1	6	0	3	0	2	22
13 SHUMATE, Da'Shae		1-1	0-0	1-2	0	1	1	0	3	0	0	0	0	5
21 FITZGERALD-GREER,S	i.	0-1	0-1	2-4	1	4	5	2	2	0	3	0	1	17
45 GRIFFIN, Danielle		0-0	0-0	0-0	0	1	1	2	0	0	0	1	0	8
Team					0	3	3	1			1			
Totals		16-50	3-15	14-24	10	18	28	23	49	6	27	2	7	200
1st - FG %: 4-13 30.8% 2nd:	1-11	9.1%	3rd: 7-14	50.0%	4th:	4-12	33	3.3%	Game	: 16-	50 3	32.0%		Deadba
3FG %: 0-4 0.0% FT %: 3-4 75.0%	0-1 7-11	0.0%	1-4	25.0% 42.9%		2-6	33	3.3%		3-: 14-	15	20.0%	R	ebound
														6
West Virginia 95 • 2-0														
		Total	3-Ptr			ound								
## Player		FG-FGA	FG-FGA	FT-FTA	Off I		Γot	PF	TP	Α	TO	Blk	Stl	Min
11 Muldrow, Teana	f	4-10	1-1	2-2	3	5	8	2	11	4	3	0	3	26
Muldrow, Teana Montgomery, Lanay	f	4-10 2-10	1-1 0-0	2-2 3-4	3 7	5 6	8 13	2 3	11 7	4	3 3	0	3 0	26 20
Muldrow, Teana Montgomery, Lanay Martin, Tynice		4-10 2-10 7-14	1-1 0-0 3-9	2-2 3-4 10-10	3 7 1	5 6 3	8 13 4	2 3 3	11 7 27	4 1 2	3 3 1	0 2 2	3 0 3	26 20 29
11 Muldrow, Teana 15 Montgomery, Lanay 15 Martin, Tynice 12 Ray, Chania	с	4-10 2-10 7-14 7-14	1-1 0-0 3-9 3-7	2-2 3-4 10-10 0-0	3 7 1 0	5 6 3 4	8 13 4 4	2 3 3	11 7 27 17	4 1 2 5	3 3 1 3	0 2 2 0	3 0 3 5	26 20 29 36
11 Muldrow, Teana 15 Montgomery, Lanay 15 Martin, Tynice 12 Ray, Chania	c g	4-10 2-10 7-14	1-1 0-0 3-9	2-2 3-4 10-10	3 7 1	5 6 3 4	8 13 4 4 1	2 3 3 1 3	11 7 27	4 1 2	3 3 1	0 2 2	3 0 3	26 20 29
11 Muldrow, Teana 15 Montgomery, Lanay 15 Martin, Tynice 12 Ray, Chania 22 Pardee, Katrina	с 9 9	4-10 2-10 7-14 7-14	1-1 0-0 3-9 3-7	2-2 3-4 10-10 0-0	3 7 1 0	5 6 3 4	8 13 4 1 2	2 3 3	11 7 27 17	4 1 2 5	3 3 1 3	0 2 2 0	3 0 3 5	26 20 29 36
11 Muldrow, Teana 15 Montgomery, Lanay 16 Martin, Tynice 12 Ray, Chania 22 Pardee, Katrina 10 Brewer, Alexis	с 9 9	4-10 2-10 7-14 7-14 1-2	1-1 0-0 3-9 3-7 0-0	2-2 3-4 10-10 0-0 2-4	3 7 1 0 0 0 4	5 6 3 4 1 2 2	8 13 4 1 2 6	2 3 1 3 2 1	11 7 27 17 4 13 12	4 1 2 5 0	3 3 1 3 1	0 2 2 0 0 0	3 0 3 5 1 1 2	26 20 29 36 20 18 21
11 Muldrow, Teana 15 Montgomery, Lanay 15 Martin, Tynice 12 Ray, Chania 12 Pardee, Katrina 13 King, Kristina	с 9 9	4-10 2-10 7-14 7-14 1-2 5-9	1-1 0-0 3-9 3-7 0-0 3-5	2-2 3-4 10-10 0-0 2-4 0-0	3 7 1 0 0	5 6 3 4 1 2	8 13 4 1 2	2 3 1 3 2	11 7 27 17 4 13	4 1 2 5 0 2	3 3 1 3 1	0 2 2 0 0 0	3 0 3 5 1	26 20 29 36 20 18
11 Muldrow, Teana 15 Montgomery, Lanay 26 Martin, Tynice 12 Ray, Chania 22 Pardee, Katrina 22 Pardee, Katrina 23 King, Kristina 34 King, Kristina 34 Thomas, Bailey	с 9 9	4-10 2-10 7-14 7-14 1-2 5-9 4-5	1-1 0-0 3-9 3-7 0-0 3-5 0-0	2-2 3-4 10-10 0-0 2-4 0-0 4-7	3 7 1 0 0 0 4	5 6 3 4 1 2 2	8 13 4 1 2 6	2 3 1 3 2 1	11 7 27 17 4 13 12	4 1 2 5 0 2 0	3 1 3 1 1 1	0 2 2 0 0 0	3 0 3 5 1 1 2	26 20 29 36 20 18 21
11 Muldrow, Teana 15 Montgomery, Lanay 15 Martin, Tynice 12 Ray, Chania 12 Pardee, Katrina 13 Brewer, Alexis 13 King, Kristina 14 Thomas, Bailey 20 Rhodes, Desiree	с 9 9	4-10 2-10 7-14 7-14 1-2 5-9 4-5 0-0	1-1 0-0 3-9 3-7 0-0 3-5 0-0 0-0	2-2 3-4 10-10 0-0 2-4 0-0 4-7 2-2	3 7 1 0 0 0 4 0	5 6 3 4 1 2 2 0	8 13 4 1 2 6 0	2 3 1 3 2 1 0	11 7 27 17 4 13 12 2	4 1 2 5 0 2 0 0	3 3 1 3 1 1 1 1 0	0 2 2 0 0 0 1	3 0 3 5 1 1 2 0	26 20 29 36 20 18 21 5
Muldrow, Teana Montgomery, Lanay Martin, Tynice Ray, Chania Pardee, Katrina Brewer, Alexis Ring, Kristina Thomas, Bailey Rodes, Desiree	с 9 9	4-10 2-10 7-14 7-14 1-2 5-9 4-5 0-0 0-1	1-1 0-0 3-9 3-7 0-0 3-5 0-0 0-0 0-0 0-0	2-2 3-4 10-10 0-0 2-4 0-0 4-7 2-2 0-0	3 7 1 0 0 0 4 0 2	5 6 3 4 1 2 2 0 2	8 13 4 1 2 6 0 4	2 3 1 3 2 1 0 2	11 7 27 17 4 13 12 2 0	4 1 2 5 0 2 0 0 1	3 3 1 3 1 1 1 1 3 3	0 2 2 0 0 0 1 1 0 1	3 0 3 5 1 1 2 0 0	26 20 29 36 20 18 21 5 14
Muldrow, Teana Martin, Tynice Ray, Chania Ray, Chania	с 9 9	4-10 2-10 7-14 7-14 1-2 5-9 4-5 0-0 0-1	1-1 0-0 3-9 3-7 0-0 3-5 0-0 0-0 0-0 0-0	2-2 3-4 10-10 0-0 2-4 0-0 4-7 2-2 0-0	3 7 1 0 0 0 4 0 2 1	5 6 3 4 1 2 2 0 2 0 2 0 3	8 13 4 1 2 6 0 4 1	2 3 1 3 2 1 0 2 2	11 7 27 17 4 13 12 2 0	4 1 5 0 2 0 1 0	3 1 3 1 1 1 1 0 3 0	0 2 2 0 0 0 1 1 0 1	3 0 3 5 1 1 2 0 0	26 20 29 36 20 18 21 5 14 11
11 Muldrow, Teana 15 Montgomery, Lanay 15 Montgomery, Lanay 12 Ray, Chania 22 Pardee, Katina 22 Brewer, Alexis 23 King, Kristina 14 Thomas, Bailey 20 Rhodes, Desiree 24 Martin, Anja Team Totals	с 9 9	4-10 2-10 7-14 7-14 1-2 5-9 4-5 0-0 0-1 1-2	1-1 0-0 3-9 3-7 0-0 3-5 0-0 0-0 0-0 0-0 0-1	2-2 3-4 10-10 0-0 2-4 0-0 4-7 2-2 0-0 0-0 0-0 23-29	3 7 1 0 0 4 0 2 1 2 20	5 6 3 4 1 2 2 0 2 0 2 0 3	8 13 4 1 2 6 0 4 1 5 48	2 3 1 3 2 1 0 2 2	11 7 27 17 4 13 12 2 0 2 95	4 1 5 0 2 0 1 0	3 1 1 1 1 1 0 3 0 3 19	0 2 2 0 0 0 1 0 1 0 1 0 1 0	3 5 1 1 2 0 0 0 15	26 20 29 36 20 18 21 5 14 11
11 Muldrow, Teana 13 Montgomery, Lanay 15 Montgomery, Lanay 15 Montgomery, Lanay 12 Ray, Chania 12 Ray, Chania 12 Ray, Chania 12 Ray, Chania 12 Ray, Chania 13 Ring, Kristina 14 Thomas, Bailey 14 Montes, Desiree 24 Martin, Anja Totals 14 Montes, 24 Monte 15 Montes, 24 Monte 15 Montes, 24 Monte 15 Montes, 24 Monte 16 Montes, 24 Monte 17 Montes, 24 Montes,	c g g g 5-18 0-7	4-10 2-10 7-14 7-14 1-2 5-9 4-5 0-0 0-1 1-2 31-67 27.8%	1-1 0-0 3-9 3-7 0-0 3-5 0-0 0-0 0-0 0-0 0-1 10-23 3rd: 11-13 4-4	2-2 3-4 10-10 0-0 2-4 0-0 4-7 2-2 0-0 0-0 23-29 64.7%	3 7 1 0 0 4 0 2 1 2 20	5 6 3 4 1 2 2 0 2 0 3 28 8-13 4-7	8 13 4 4 1 2 6 0 4 1 5 48 6 5	2 3 1 3 2 1 0 2 2 19	11 7 27 17 4 13 12 2 0 2 95	4 1 2 5 0 2 0 0 1 0 1 0 1 5 	3 3 1 1 1 1 1 1 0 3 0 3 19	0 2 2 0 0 0 1 0 1 0 1 0 6	3 5 1 1 2 0 0 0 15	26 20 29 36 20 18 21 5 14 11 200 200 200
11 Muldrow, Teana 15 Montgomery, Lanay 15 Montgomery, Lanay 16 Martin, Tynice 17 Ray, Chania 18 Ray, Chania 18 Ray, Kristina 19 Thomas, Bailey 10 Rhodes, Desiree 24 Martin, Anja Team Totals 14 G %: 2.5 40.0% 17 %: 4.6 6.2% 20d:	c g g g 5-18 0-7 9-10	4-10 2-10 7-14 7-14 1-2 5-9 4-5 0-0 0-1 1-2 31-67 27.8% 90.0%	1-1 0-0 3-9 3-7 0-0 3-5 0-0 0-0 0-0 0-0 0-1 10-23 3rd: 11-13 4-4 6-6	2-2 3-4 10-10 0-0 2-4 0-0 4-7 2-2 0-0 0-0 23-29 7 64.7%	3 7 1 0 0 4 0 2 1 2 20	5 6 3 4 1 2 2 0 2 0 3 28 8-13	8 13 4 4 1 2 6 0 4 1 5 48 6 5	2 3 1 3 2 1 0 2 2 2 19	11 7 27 17 4 13 12 2 0 2 95	4 1 2 5 0 2 0 0 1 0 1 0 1 5 31-	3 3 1 1 1 1 1 1 0 3 0 3 19	0 2 2 0 0 0 1 0 1 0 1 0 1 0	3 5 1 1 2 0 0 0 15	26 20 29 36 20 18 21 5 14 11 200
11 Muldrow, Teana 15 Montgomery, Lanay 05 Martin, Tynice 12 Ray, Chania 12 Ray, Chania 122 Ray, Chania 220 Radee, Katrina 02 Barker, Alexis 13 King, Kristina 14 Thomas, Balley 20 Rhodes, Desiree 24 Martin, Anja Team Totals 19 10 34.6% 19 4.6 4.6%	c g g g 5-18 0-7 9-10 night,	4-10 2-10 7-14 7-14 1-2 5-9 4-5 0-0 0-1 1-2 31-67 22.8% 0.0% 80.0% Billy Smil	1-1 0-0 3-9 3-7 0-0 3-5 0-0 0-0 0-0 0-0 0-1 10-23 3rd: 11-1 4-4 6-6	2-2 3-4 10-10 0-0 2-4 0-0 4-7 2-2 0-0 0-0 23-29 64.7%	3 7 1 0 0 4 0 2 1 2 20	5 6 3 4 1 2 2 0 2 0 3 28 8-13 4-7	8 13 4 4 1 2 6 0 4 1 5 48 6 5	2 3 1 3 2 1 0 2 2 19	11 7 27 17 4 13 12 2 0 2 95	4 1 2 5 0 2 0 0 1 0 1 0 1 5 	3 3 1 1 1 1 1 1 0 3 0 3 19	0 2 2 0 0 0 1 0 1 0 1 0 6	3 5 1 1 2 0 0 0 15	26 20 29 36 20 18 21 5 14 11 200 200 200
11 Multarow, Teana 13 Multarow, Y.Lanay 55 Martan, Tynice 12 Ray, Chania 12 Ray, Chania 12 Ray, Chania 122 Ray, Chania 122 Ray, Chania 122 Ray, Chania 123 King, Kristina 13 King, Kristina 14 Thomas, Balley 100 Rodes, Desiree 24 Martin, Anja Team Team 176 24 126 136, 7,13 127 24 126 26, 7,3 127 24 126 26, 7,3 127 24 126 26, 7, 9 127 24 127 24 126 36, 7,9 127 24 126 26, 7,9 127 24 128 26, 7,9 129 26, 7,9 <	c g g g 5-18 0-7 9-10 night,	4-10 2-10 7-14 7-14 1-2 5-9 4-5 0-0 0-1 1-2 31-67 22.8% 0.0% 80.0% Billy Smil	1-1 0-0 3-9 3-7 0-0 3-5 0-0 0-0 0-0 0-0 0-1 10-23 3rd: 11-1 4-4 6-6	2-2 3-4 10-10 0-0 2-4 0-0 4-7 2-2 0-0 0-0 23-29 64.7%	3 7 1 0 0 4 0 2 1 2 20	5 6 3 4 1 2 2 0 2 0 3 28 8-13 4-7	8 13 4 4 1 2 6 0 4 1 5 48 6 5	2 3 1 3 2 1 0 2 2 19	11 7 27 17 4 13 12 2 0 2 95	4 1 2 5 0 2 0 0 1 0 1 0 1 5 	3 3 1 1 1 1 1 1 0 3 0 3 19	0 2 2 0 0 0 1 0 1 0 1 0 6	3 5 1 1 2 0 0 0 15	26 20 29 36 20 18 21 5 14 11 200 200 200
111 Multdrow, Teana 125 Montgomery, Lanay 205 Martin, Tynice 21 Ray, Chania 22 Pardee, Katrina 22 Pardee, Katrina 22 Pardee, Katrina 23 Robdes, Desiree 24 Martin, Anja Team Totals 26 Robdes, Desiree 24 Martin, Anja Team Totals 26 Robdes, Desiree 26 Robdes, Desiree 26 Robdes, Desiree 26 Robdes, Desiree 26 Robdes, Desiree 27 Robbes, Desiree 26 Robbes, Desiree 27 Robbes, Desiree 26 Robbes, Desiree 27 Robbes, Desiree 26 Robbes, Desiree 27 Robbes, Desiree 27 Robbes, Desiree 28 Robbes, Desiree 28 Robbes, Desiree 29 Robbes, Desiree 20 R	c g g g g g s-18 s-18 s-19 -7 9-10 night, Vest	4-10 2-10 7-14 7-14 7-14 1-2 5-9 4-5 0-0 0-1 1-2 31-67 27.8% 0.0% 90.0% Billy Smither	1-1 0-0 3-9 3-7 0-0 0-0 0-0 0-0 0-0 0-1 10-23 3rd: 11-13 4-4 6-6 th one.	2-2 3-4 10-10 0-0 2-4 0-0 4-7 2-2 0-0 0-0 23-29 7 64.7% 100.0%	3 7 1 0 0 4 0 2 1 2 20	5 6 3 4 1 2 2 0 2 0 3 28 8-13 4-7	8 13 4 4 1 2 6 0 4 1 5 48 6 5	2 3 3 1 3 2 1 0 2 2 1 9 .1%	11 7 27 17 4 13 12 2 0 2 95 Gam	4 1 2 5 0 2 0 0 1 0 15 31- 23-	3 3 1 1 1 1 1 1 1 3 0 3 0 3 19 67	0 2 2 0 0 0 1 0 1 0 1 0 6 46.3%	3 0 3 5 1 1 2 0 0 0 0 0	26 20 29 36 20 18 21 5 14 11 200 200 200
11 Muldrow, Teana 13 Muldrow, Teana 15 Montgomery, Lanay 06 Martin, Tynice 12 Ray, Chania 12 Ray, Chania 22 Pardee, Katrina 02 Brewer, Alexis 13 King, Kristina 14 Thortas, Bailey 02 Robods, Desire 14 Martin, Annja 14 Martin, Annja 14 Martin, Annja 17 Totals 14 Martin, Annja 17 Totals 14 Martin, Annja 17 Totals 14 Martin, Annja 17 Totals 16 Martin, 16 Martin, 17 Martin, 18 Martin, 19	c 9 9 9 9-10 1st	4-10 2-10 7-14 7-14 1-2 5-9 4-5 0-0 0-1 1-2 31-67 31-67 90.0% Billy Smi Virginia-N	1-1 0-0 3-9 3-7 0-0 3-5 0-0 0-0 0-0 0-1 10-23 3rd: 11-1 4-6-6 th one.	2-2 3-4 10-10 0-0 2-4 0-0 4-7 2-2 0-0 0-0 23-29 ^{64.7%} 100.0% Total	3 7 1 0 0 4 0 2 1 2 20	5 6 3 4 1 2 2 0 2 0 3 28 8-13 4-7	8 13 4 4 1 2 6 0 4 1 5 48 6 5 5 5	2 3 1 3 2 1 0 2 2 19	11 7 27 17 4 13 12 2 0 2 95 Gam	4 1 2 5 0 2 0 0 1 0 15 31- 10- 23- 7 7	3 3 1 1 1 1 1 1 0 3 0 3 19	0 2 2 0 0 0 1 0 1 0 1 0 1 0 6 46.3%	3 0 3 5 1 1 2 0 0 0 0 0 15	266 200 299 366 200 188 211 5 144 111 2000 Deadbaa
11 Multidrow, Teana 15 Moltgomery, Lanay 05 Moltgomery, Lanay 05 Moltgomery, Lanay 05 Martin, Tynice 12 Ray, Chanla 22 Parcke, Alatina 05 Berner, Alacha 13 Thomas, Balley 06 Rhodes, Desiree 24 Martin, Anja Team Totals 14 Thomas, Balley 07 24 14 Thomas, Balley 08 Addresser, Alatina 14 Thomas, Balley 08 Team Totals Score Maryan, Doug Ko 7 Totals 16 Thomard-TEAH. V Metandanci 102 Score by periods Totals	c 9 9 9 9-10 night, West V 11	4-10 2-10 7-14 1-2 5-9 4-5 0-0 0-1 1-2 31-67 27.8% 0.0% 90.0% 80.0% 90.0% 918	1-1 0-0 3-9 3-7 0-0 3-5 0-0 0-0 0-1 10-23 3rd: 11-11 4-4 6-6 th one.	2-2 3-4 10-10 0-0 2-4 0-0 4-7 2-2 0-0 0-0 23-29 23-29 24 0-0 0-0 23-29 7 64.7% 100.0	3 7 1 0 0 0 4 0 2 1 2 20 4th:	5 6 3 4 1 2 2 0 2 2 0 3 2 8 -13 4-7 4-7 Pointc	8 13 4 4 1 2 6 0 4 1 5 48 6 5 5 5	2 3 3 1 3 2 1 0 2 2 2 19 4.5% 7.1% 7.1% 18	11 7 27 17 4 13 12 2 0 2 95 Gam	4 1 2 5 0 2 0 0 1 1 0 15 23- 10- 23- 10- 23-	3 3 1 3 1 1 1 1 1 1 1 1 1 0 3 3 19 67 	0 2 2 0 0 0 1 1 0 1 1 0 6 46.3% 9.3%	3 0 3 5 1 1 2 0 0 0 0 0 15	266 200 299 366 200 188 211 5 144 111 2000 Deadbaa 4 Bench 13
11 Multidrow, Teana 15 Moltgomery, Lanay 05 Moltgomery, Lanay 05 Moltgomery, Lanay 05 Martin, Tynice 12 Ray, Chanla 22 Parcke, Alatina 05 Berner, Alacha 13 Thomas, Balley 06 Rhodes, Desiree 24 Martin, Anja Team Totals 14 Thomas, Balley 07 24 14 Thomas, Balley 08 Addresser, Alatina 14 Thomas, Balley 08 Team Totals Score Maryan, Doug Ko 7 Totals 16 Thomard-TEAH. V Metandanci 102 Score by periods Totals	c 9 9 9 9-10 1st	4-10 2-10 7-14 7-14 1-2 5-9 4-5 0-0 0-1 1-2 31-67 31-67 90.0% Billy Smi Virginia-N	1-1 0-0 3-9 3-7 0-0 3-5 0-0 0-0 0-1 10-23 3rd: 11-11 4-4 6-6 th one.	2-2 3-4 10-10 0-0 2-4 0-0 4-7 2-2 0-0 0-0 23-29 ^{64.7%} 100.0% Total	3 7 1 0 0 0 4 0 2 1 2 20 4th:	5 6 3 4 1 2 2 0 2 2 0 3 2 8 8-13 4-7 8-13 4-7 Points	8 13 4 4 1 2 6 0 4 1 5 48 6 5 5 5	2 3 3 1 3 2 1 0 2 2 19 19 5.1%	11 7 27 17 4 13 12 2 0 2 95 Gam	4 1 2 5 0 2 0 0 1 1 0 15 23- 10- 23- 10- 23-	3 3 1 1 1 1 1 1 1 1 0 3 0 3 19 67 	0 2 2 0 0 0 1 1 0 1 1 0 6 46.3% 9.3%	3 0 3 5 1 1 2 0 0 0 0 0 15	266 200 299 366 200 188 211 5 144 111 2000 Deadbaa ebounn 4 Bench
111 Muldrow, Teana 121 Muldrow, Teana 135 Mortgomery, Lanay 125 Ray, Chania 128 Ray, Chania 129 Raydee, Katrina 120 Berever, Adexa 120 Bere	c 9 9 9 9-10 night, West V 11	4-10 2-10 7-14 1-2 5-9 4-5 0-0 0-1 1-2 31-67 27.8% 0.0% 90.0% 80.0% 90.0% 918	1-1 0-0 3-9 3-7 0-0 3-5 0-0 0-0 0-1 10-23 3rd: 11-11 4-4 6-6 th one.	2-2 3-4 10-10 0-0 2-4 0-0 4-7 2-2 0-0 0-0 23-29 23-29 24 0-0 0-0 23-29 7 64.7% 100.0	3 7 1 0 0 0 4 0 2 1 2 20 4th:	5 6 3 4 1 2 2 0 2 2 0 3 2 8 -13 4-7 4-7 Pointc	8 13 4 4 1 2 6 0 4 1 5 48 6 5 5 5	2 3 3 1 3 2 1 0 2 2 2 19 4.5% 7.1% 7.1% 18	11 7 27 17 4 13 12 2 0 2 95 Gam	4 1 2 5 0 2 0 0 1 1 0 15 23- 10- 23- 10- 23-	3 3 1 3 1 1 1 1 1 1 1 1 1 0 3 3 19 67 	0 2 2 0 0 0 1 1 0 1 1 0 1 1 0 6 46.3% 9.3%	3 0 3 5 1 1 2 0 0 0 0 0 15	2) Dea ebc

Martin's Career-High 27 Paces WVU Past Howard

Sophomore Tynice Martin netted a career-high 27 points to lead the No. 21/25-ranked West Virginia University women's basketball team to a 95-49 victory over Howard on Tuesday evening at the WVU Coliseum.

Howard senior Te'Shya Heslip's layup cut the WVU lead to 16-11 with 1:41 remaining in the first quarter. However, West Virginia answered with a 21-0 run that lasted six minutes into the second quarter.

The Mountaineers (2-0) tallied 54 of their 95 points in the second half to cruise to their 26th consecutive victory against a nonconference opponent at the WVU Coliseum.

Martin bested her previous career-high of 20 points and became the ninth WVU player to finish perfect from the free throw line with 10 or more points. The sophomore from Atlanta finished the evening 7-of-14 from the field, 3-of-9 from behind the arc and 10-of-10 from the free throw line. She grabbed four rebounds, collected three steals, dished out two assists and blocked two shots in 29 minutes.

In addition to Martin, four other Mountaineers eclipsed double-figures. Junior Chania Ray netted a career-best 17 points, going 7-of-14 from the field, while dishing out five assists and snatching a career-high five steals.

Alexis Brewer connected on a career-best three triples and finished 5-of-9 with 13 points. Big 12 Preseason Newcomer of the Year Kristina King tallied 12 points and corralled six rebounds. Teana Muldrow finished with 11 points, eight rebounds four assists and three steals. Lanay Montgomery blocked a shot for a 26th straight game and registered her third consecutive double-figure rebounding game with a game-high 13 boards. The senior scored seven points, just three shy of a doubledouble.

Overall, WVU shot 46.3 percent (31-of-67) from the field and 43.5 percent (10-of-23) from behind the arc. From the charity stripe, WVU knocked down 23-of-29 free throw attempts for 79.3 percent. Howard was limited to 32.0 percent shooting (16-of-15) from the field and 3-of-15 (20.0 percent) from behind the arc. The Mountaineers won the rebound battle, 48-28 and outscored Howard 32-18 in the paint. WVU forced 27 Howard turnovers and converted those into 34 points.

Game #3

#21/25 West Virginia 69, Coppin State 39 Nov. 19, 2016 • WVU Coliseum Morgantown, W.Va.

			Total	3-Ptr			oour								
==	Player		FG-FG	A FG-FGA	FT-FTA	Off	Def	Tot	PF	TP	A	TO	Blk	Stl	Min
14	GOODE, Tiara	f	1-10	0-3	2-4	4	3	7	4	4	0	1	0	0	35
20	NEAL, Vanessa	f	1-4	0-0	0-0	1	1	2	4	2	1	2	0	1	21
22	LUCAS.Genesis	a	2-16	1-6	0-2	0	5	5	4	5	3	6	0	2	29
21	SAMUELS,Keena	g	7-15	0-2	4-4	0	7	7	2	18	2	6	0	6	35
34	ADENIJI, Oluwaseun	a	0-3	0-0	0-0	3	0	3	3	0	1	1	1	1	22
11	CROOMS,Mia		0-1	0-0	0-0	ō	Ő	Ő	1	ō	0	3	0	0	5
12	OLOYEDE, Oluwadamilol		0-1	0-0	0-0	1	õ	1	0	ō	ō	õ	ō	õ	4
2	GRAHAM, Chance		1-6	0-0	2-4	3	2	5	1	4	0	1	0	0	20
24	TAYLOR, Alexis		2-6	0-0	2-2	1	2	3	1	6	ō	õ	1	õ	26
25	PICKETT, Jordan Meaur		0-0	0-0	0-0	0	0	0	0	0	0	0	0	0	3
	Team		00	00	00	7	4	11	0		0	3	0		
	Totals		14-62	1-11	10-16		24	44	20	39	7	23	2	10	200
1st	- FG %: 2-11 18.2% 2nd: 2 3FG %: 0-1 0.0%	15	13.3%	3rd: 7-20	35.0%	4th	3-1		3.8%	Gam	e: 14		22.6%		Deadba
	FT %: 3-4 75.0%	2-2	100.0%	0-2	0.0%		5-8	6	2.5%		10	16	62.5%		4
Ν.	est Virginia 69 • 3-0														
			Total	3-Ptr		Ro		de							
	Plaver			A FG-FGA	ET.ETA		Def		PF	TP	A	то	Blk	Sti	Min
1	Muldrow, Teana	f	5-8	0-1	1-1	2	5	7	5	11	0	3	2	3	20
			3-5	0-1	1-1	5	2	7			0	2	7	0	20
15	Montgomery, Lanay	с							1	7		2			
5	Martin, Tynice	g	6-17	1-7	6-6	1	2	3	2	19	2	2	0	3	33
12	Ray, Chania	g	1-5	1-4	4-6					7			1		36
22	Pardee, Katrina	9	6-12	3-7	2-2	0	6	6	2	17	2	1	1	0	29
02	Brewer, Alexis		0-3	0-2	0-0	0	1	1	0	0	0	1	0	0	7
13	King, Kristina		2-7	0-0	1-2	1	5	6	3	5	0	3	0	2	20
14	Thomas, Bailey		0-2	0-2	0-0	0	0	0	3	0	0	1	0	2	9
20	Rhodes, Desiree		1-1	0-0	0-0	1	2	3	2	2	1	1	3	0	15
24	Martin, Anja		0-0	0-0	1-2	1	0	1	1	1	0	0	0	0	10
	Team					3	1	4							
	Totals		24-60	5-23	16-21	15	30	45	20	69	13	17	14	13	200
1st	- FG %: 4-16 25.0% 2nd: 7	-17	41.2%	3rd: 8-13	61.5%	4th	5-1	4 3	5.7%	Gam	e: 24	-60	40.0%		Deadba
	3FG %: 2-8 25.0% FT %: 4-4 100.0%	1-6	16.7%	1-2	50.0%		1.7	1	4.3%			23	21.7%	R	tebouni
	FI %: 4-4 100.0%	4-4	100.0%	5-7	/1.4%		3-6	5	1.0%		16	-21	/6.2%		2
	cials: Jesse Dickerson, Kevin P														
	nnical fouls: Coppin State-Non ndance: 2173	e.V	Vest Virg	unia-None.											
	ndance: 2173 drow (WVU) fouled out with 1:	02	left in th	e game											
		st	2nd 3		Total				In	0		2nd		ist	
		7		4 12	39		Poin		Paint 18	T/		Thanc 12	e Bri	nak n	Bench 10
We	st Virginia	14	19 2	2 14	69		WVL		22	2		15		В	8
ast	FG - COP 4th-02:47, WVU 4th-00 est lead - COP None, WVU by 32	1:45	06-05							core t			es. times		
	led for 00:00. WVU led for 39:51			tied for 00.0	IR.				-	uu U	ige	~ 0	unites		

WVU Clips Eagles to Complete Homestand

Three players reached double-figures in the West Virginia University women's basketball team's 69-39 victory over Coppin State on Saturday.

No. 21/25-ranked West Virginia (3-0) opened the game on a 10-0 run, but shot just 33.3 percent (11-of-33) in the opening half. For a third consecutive game, the Mountaineers bounced back and shot over 60 percent (8-of-13) in the third quarter and took command of the contest for the team's 27th consecutive win at the WVU Coliseum against nonconference opponents. With the loss, Coppin State fell to 0-4 on the year.

Sophomore Tynice Martin led all scorers with 19 points. Martin connected on six field goals and connected on a perfect 6-of-6 from the free throw line. The Atlanta native has now made 19 consecutive free throws dating back to the Princeton game on March 18, 2016, last season.

Katrina Pardee finished with a season-high 17 points and registered a career-high six rebounds in 29 minutes. Teana Muldrow tallied 11 points and pulled down seven rebounds for fourth consecutive double-figure scoring game. The junior made 5-of-8 from the field, snatched three steals and blocked two shots.

Lanay Montgomery had her best blocking performance since April 2015, leading the way with seven of WVU's 14 blocks on the evening. Montgomery also tallied seven points and grabbed seven rebounds. Chania Ray led WVU with eight assists, while grabbing seven rebounds and collecting three steals.

Overall, West Virginia shot 40.0 percent (24-of-60) from the field and 21.7 percent (5-of-23) from behind the three-point line. Coppin State became the fourth consecutive WVU opponent to shoot below 40 percent, connecting on just 22.6 percent (14-of-62) from the field and 9.1 percent (1-of-11) from behind the arc.

West Virginia opened the first quarter on a 10-0 run. However, Coppin State answered with a 7-4 run to close Mountaineer lead to 14-7 at the end of one.

Despite shooting just 25 percent (4-of-16) in the first quarter, the Mountaineers answered in the second quarter by connecting on of 7-of-17 for 41.2 percent. WVU used a 13-0 run over a four minute span to push its lead to 24 points with four minutes remaining in the opening half. Pardee paced WVU with 10 points followed by eight from Martin.

Muldrow connected on nine of WVU's first 11 points to open the third quarter. West Virginia outscored CSU, 22-14, and held a 55-27 advantage after three periods. The Mountaineers added 14 more points in the fourth quarter to secure their ninth win over Coppin State.



Game #4 #19/23 West Virginia 80, N.C. A&T 64 Nov. 22, 2016 • Savannah Civic Center Savannah, Ga.

West Virginia 80 • 4-0 Player Muldrow, Teana Montgomery, Lanay Martin, Tynice Ray, Chania Pardee, Katrina Brewer, Alexis King, Kristina Rhodes, Desiree Martin, Anja Team_____ Total 3-Ptr FG-FGA FG-FGA FG 4-6 1-1 1-1 9-15 1-2 3-10 0-2 3-7 2-5 0-3 0-1 2-7 0-0 3-6 0-0 0-1 0-1 0-0 0-1 0-0 0-1 FTA Off Def Tot 15 4 28 9 8 2 8 6 0 27 11 35 35 21 24 18 23 6 5 4 9 1 6 7 0 2 2 0 4 4 0 2 2 0 3 3 4 2 6 2 4 6 0 0 0 0 4 2 1 3 3 4 3 11 6-7 2-2 9-9 3-3 0-0 2-2 4-4 0-2 0-0 05 12 22 02 13 20 24 Team Totals 25-56 4-11 26-29 12 29 41 25 80 14 17 5 200 2nd: 8-15 53.3% 1-5 20.0% 7-8 87.5% 3rd: 3-11 27.3% 1-2 50.0% 6-6 100.0% 4th: 5-12 41.7% 0-1 0.0% 5-7 71.4% Game: 25-56 44.6% 4-11 36.4% 26-29 89.7% 1st - FG %: 9-18 50.0% 3FG %: 2-3 66.7% FT %: 8-8 100.0% Deadball Rebounds North Carolina A&T 64 Rebounds 1 5 6 2 0 2 2 2 4 1 1 2 0 1 1 0 1 1 2 0 2 1 1 2 0 1 1 2 0 2 1 1 2 3 4 7 1 0 1 2 5 7 Player TYLER, Charnise STORY, Quenswayla KILPATRICK, Aliyah BROWN, Dana GREEN, Kala BOSTICK, Shantell MCCRAY, Cinia LESSEARS, Alexus TP 4 3 17 22 3 2 4 0 1 6 2 A TO Blk 1 4 0 0 0 0 3 2 2 0 1 0 2 1 0 0 2 0 0 1 0 0 3 0 0 3 0 0 1 0 0 1 0 0 1 0 1 1 0 1 1 1 Min 28 19 35 30 29 8 5 5 2-6 1-5 5-16 6-12 0-6 0-1 2-4 0-0 0-0 2-5 1-4 0-0 0-0 5-10 0-0 0-1 0-0 0-1 0-0 0-0 1-2 0-0 0-0 1-2 7-9 5-6 3-4 2-2 0-0 0-2 1-2 1-2 1-2 0-0 4 3 2 2 0 0 4 2 3 0 0 0 0 0 0 0 0 1 0 0 01 20 21 02 03 15 22 2 1 0 2 2 1 3 HILL,Le'on FITZGERALD,Michelle ALSTON,Chrishvanah 11 22 8 Team Totals 2 5 7 1 19-59 6-13 20-29 17 20 37 24 64 6 17 2 6 200 4th: 3-12 25.0% 1-3 33.3% 5-6 83.3% Game: 19-59 32.2% Deadball 6-13 46.2% Rebound: 20-29 69.0% 3 Officials: Dawn Marsh, Angel Stanton, Neonta Williams Technical fouls: West Virginia-None. North Carolina A&T-None. Attendance: 319 1st 2nd 3rd 4th Total 28 24 13 15 80 8 20 24 12 64 Score by periods In Off 2nd Fast Points Paint T/O Chance Break Bench WVU 22 25 17 2 16 NCAT 14 20 12 2 15 est Virginia rth Carolina A&T Last FG - WVU 4th-03:53, NCAT 4th-00:00. Largest lead - WVU by 29 2nd-00:37, NCAT None. WVU led for 39:32. NCAT led for 00:00. Game was tied for 00:28. Score tied - 0 times. Lead changed - 0 times

Martin Nets Career-Best 28 in Return Home Atlanta native Tynice Martin excelled in her return home to Georgia, scoring a career-high 28 points in the No. 19/23-ranked West Virginia University women's basketball team's, 80-64, win over North Carolina A&T on day one of the Savannah Invitational.

West Virginia (4-0) came out on fire with a 22-2 run in the first quarter. The Aggies (1-3) outscored WVU, 24-13, in the third quarter to trim the Mountaineer lead to 13. However, a 9-1 West Virginia run in the fourth quarter helped the Mountaineers squash the North Carolina A&T comeback attempt.

Martin made 9-of-15 from the field and finished with a career-best 28 points, while dishing out three assists and collecting two steals. She connected on 9-of-9 from the charity stripe, pushing her consecutive free throw streak

to 28 makes since March 18, 2016. Teana Muldrow added 15 points and corralled a season-high nine rebounds. Chania Ray added nine points and dished out six assists in the victory. Katrina Pardee and Kristina King each added eight points. Center Lanay Montgomery, largely limited due to foul trouble, finished with seven rebounds, four points and three blocks.

West Virginia shot 44.6 percent (25-of-56) from the field and 32.2 percent (19-of-59) from behind the three-point line. North Carolina A&T was the fifth straight Mountaineer opponent to shoot less than 40 percent, connecting on 19-of-59 for 32.2 percent. The Aggies made 6-of-13 from behind the arc for 46.2 percent.

The Mountaineers sprinted out to a 22-2 and held a 28-8 advantage at the end of the first quarter. In a stretch halfway through the quarter, Martin made four consecutive free throws and hit two jumpers as Pardee netted a triple to push the Mountaineers lead to 20.

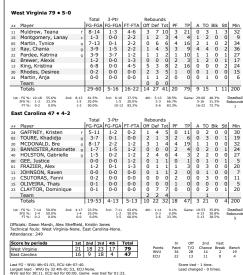
The second half was much closer as the Aggies became the first WVU opponent to reach 20 points in a quarter this season. Montgomery and Muldrow were limited in the quarter with two fouls each. The Mountaineers led 52-28 at the break. WVU shot 51.5 percent (17-of-33) from the field compared to NC A&T's 23.5 percent (8-of-34).

It was a continuation of the second half for North Carolina A&T, as the Aggies jumped out on a 14-3 run to trim the game to 55-42 with 6:30 remaining. Dana Brown's jumper with 49.5 seconds left in the quarter cut the Mountaineer advantage to 65-52.

A 9-1 fourth quarter start extended the Mountaineer lead back to 21 points with 6:44 remaining. Montgomery and Ray made back-to-back layups followed by a Martin jumper. The exclamation point to the run was a Muldrow slicing layup that drew the and-one opportunity which she connected on to put WVU up 74-53.

Game #5

#19/23 West Virginia 79, East Carolina 47 Nov. 23, 2016 • Savannah Civic Center Savannah, Ga.



Mountaineers Roll Past East Carolina

Teana Muldrow's double-double paced the No. 19/23-ranked West Virginia University women's basketball team to a 79-47 victory over East Carolina on Wednesday in the Savannah Invitational held at the Savannah Civic Center.

Three extended runs propelled the Mountaineers (5-0) to their fifth victory of the season. WVU used a 10-2 spurt in the first quarter, a 16-2 second quarter run and a 12-1 fourth quarter run to thwart the Pirates. East Carolina fell to 4-2 after being held to a season-low 47 points.

Muldrow, a junior from East Orange, New Jersey, recorded her second career double-double by scoring season-highs with 21 points and 10 rebounds. Wednesday marked a breakout performance for Kristina King. The junior made 6-of-8 from the field and added four free throws for 16 points. King finished second in rebounds with eight.

Tynice Martin etched her seventh consecutive double-figure scoring game with 16 points. She grabbed six rebounds and collected two steals in 34 minutes. Chania Ray dished out four assists to lead WVU. Lanay Montgomery was limited for a second straight game due to foul trouble, scoring four points and pulling down three boards.

West Virginia made 29-of-60 from the field for 48.3 percent shooting and connected on 5-of-16 from 3-point range for 31.3 percent. ECU was held to 35.8 percent shooting (19-of-53) from the field, becoming the fifth WVU opponent this season to shoot less than 40 percent.

In the rebounds column, WVU outmanned ECU, 41-32, and outscored the Pirates 34-22 inside the paint. For a fourth game this season, West Virginia recorded double-figure steals with 11.

West Virginia opened the first quarter on a 10-2 run. ECU would use a 7-3 run to trim the Mountaineer advantage to 13-9. Teana Muldrow added back-to-back buckets to put WVU up 21-16 at the end of the quarter.

In the second quarter, West Virginia utilized a 16-2 run and held the Pirates for nearly a five minute stretch Martin's layup with 1:08 on the clock gave WVU a 39-25 edge to end the half.

East Carolina trimmed the game to 12 points on multiple occasions in the third period. King snapped a three-plus minute scoring drought with five consecutive points. She picked up a steal and used the fast break to score the layup and connect on the and-one. King then hit another layup to extend the Mountaineer lead to 21 points

WVU used a 12-1 in the fourth quarter capped by a Muldrow three-pointer to push the edge to 30 points.

Game #6 #19/23 West Virginia 56, Auburn 52 Nov. 24, 2016 • Savannah Civic Center Savannah, Ga.

Au	burn 52 • 5-1														
			Total	3-Ptr			ooun								
**	Player		FG-FGA	FG-FGA	FT-FTA	Off	Def	Tot	PF	TP	А	то	Blk	Stl	Min
15	Jazmine Jones	f	1-1	0-0	1-2	2	3	5	3	3	1	1	0	1	22
23	Jessica Jones	f	1-2	0-0	2-4	1	3	4	1	4	1	2	4	0	38
10	Brandy Montgomery	9	2-9	0-4	0-0	1	1	2	0	4	0	1	0	0	18
13	Katie Frerking	a	6-18	5-9	1-2	2	8	10	3	18	1	1	0	3	33
33	Janiah McKay	g	5-21	0-5	5-6	0	2	2	2	15	2	3	õ	2	31
01	Tyra Johnson		0-0	0-0	0-0	0	0	0	2	0	2	1	0	0	5
03	Frica Sanders		1-2	0-0	0-0	õ	4	4	2	2	0	1	õ	4	17
05	Emari Jones		0-0	0-0	2-2	1	1	2	2	2	Ő	1	Ő	0	
14	Tiffany Lewis		0-3	0-2	4-4	1	3	4	3	4	0	Ô	0	1	22
22	Ekiya Gray		0-0	0-0	0-0	Ô	1	1	0	o	Ő	Ő	ő	Ô	2
40	Khady Dieng		0-2	0-0	0-0	0	0	0	0	ő	0	2	0	0	5
40	Team		0-2	0.0	0-0	1	4	5	0	4	0	1	0	0	
-	Totals		16-58	5-20	15-20	9	30	39	18	52	7	14	4	11	200
	TOLDIS		10-30	5-20	13=20	1 9	50	29	10	52		14	4	11	200
1st	- FG %: 3-16 18.8% 2nd 3FG %: 2-8 25.0% FT %: 5-6 83.3%	: 3-12 2-3 7-10	25.0% 66.7% 70.0%	3rd: 6-15 1-4 2-2	40.0% 25.0% 100.0%	4th:	4-15 0-5 1-2		6.7% 0.0% 0.0%	Game	5-	20 3	7.6% 5.0%		ebour 2
	est Virginia 56 • 6-0		Total	3-Ptr			ooun								
22	Player			FG-FGA						TP			Blk		Min
11	Muldrow, Teana	f	3-14	0-2	2-4	1	13	14	2	8	3	2	1	0	34
15	Montgomery, Lanay	с	6-8	0-0	1-2	2	3	5	4	13	1	1	3	0	22
05	Martin, Tynice	9	5-14	3-6	3-4	0	2	2	2	16	1	2	1	2	39
12	Ray, Chania	9	0-4	0-3	2-2	0		5	3	2	4	4	0	0	39
22	Pardee, Katrina	9	1-3	1-2	0-0	0	1	1	2	3	0	5	0	1	14
02	Brewer, Alexis		2-5	2-3	0-0	1	2	3	2	6	2	4	0	1	27
13	King, Kristina		3-4	0-0	2-5	1	4	5	2	8	0	2	0	0	17
20	Rhodes, Desiree		0-0	0-0	0-0	0	1	1	3	0	0	1	0	0	7
24	Martin, Anja		0-0	0-0	0-0	0	0	0	1	0	0	0	0	0	1
_	Team					2	4	6				1	-		
	Totals		20-52	6-16	10-17	1 /	35	42	21	56	11	22	5	4	200
	3FG %: 2-5 40.0%	: 3-12 2-5	25.0% 40.0%	3rd: 6-15 1-3	40.0% 33.3%	4th:	4-12	3	3.3% 3.3%	Game	6-	16 3	18.5% 17.5%		Deadba
	FT %: 6-7 85.7%	1-2	50.0%	0-3	0.0%		3-5	6	0.0%		10-	17 1	8.8%		2
Offic	ials: Mark McClenney, Alex	Sheffi	eld, Kriste	en Jones											
Atte	nnical fouls: Auburn-None. ndance: 417	West V	irginia-No	ne.											
Sco	re by periods	1st	2nd 3rd	4th	Total				In	of	ŕ	2nd	Fa	st	
Aub		13	15 15		52		Point	s	Paint	T/I		hano			Bench
							AU		18	14		5			8
Wee	st Viminia	22	9 13	12	56										
Wes	st Virginia	22	9 13	12	56		WVU		22	8		3	Ċ		14

WVU Edges Auburn for Savannah Invite Title Lanay Montgomery's layup with 12 seconds

remaining gave the No. 19/23-ranked West Virginia University women's basketball team a 56-52 victory over Auburn to claim the Savannah Invitational Championship on Thursday evening at the Savannah Civic Center.

The Mountaineers (6-0) led by as many as 14 points in the first half before Auburn (5-1) closed the period on a 15-4 run to cut the halftime lead to 31-28. WVU pushed its advantage to 10, 38-28, with a Montgomery layup at 7:06 left in the third. The Tigers held a brief one-point lead for 1:35 in the fourth quarter, but the Mountaineers maintained a slim lead down the stretch.

Auburn's Jessica Jones made a layup with 1:19 left to tie the game at 52-52. With 12 seconds remaining, Teana Muldrow grabbed an offensive rebound and Montgomery converted the layup for the game-winning basket. Tynice Martin closed out the game with two free throws to give West Virginia its best start since the 2010-11 season.

Montgomery finished with 13 points, five rebounds and three blocks in 22 minutes. Martin led the team with 16 points, which nine of those points were from behind the arc. Muldrow matched her career-high with 14 rebounds and finished with eight points and three assists. Kristina King made 3-of-4 from the field and added two free throws to finish with eight points.

Martin, a native of Atlanta, earned Savannah Invitational MVP honors and Muldrow was named to the All-Tournament Team.

West Virginia shot 38.5 percent (20-of-52) from the field and made 37.5 percent (6-of-16) of its three point attempts. Auburn shot 27.6 percent (16-of-58) from the field and 25.0 percent (5-of-20) behind the arc. Auburn became the seventh consecutive WVU opponent to shoot less than 40 percent from the field. The Mountaineers withstood the Auburn defensive attack, turning the ball over just 22 times. The Tigers came into

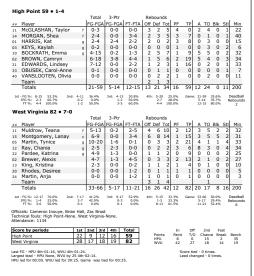
the game forcing an average of 30-plus turnovers. Montgomery scored the Mountaineers first three points and WVU eventually pushed out to a 14-3 lead. A King layup make on the fast break drew the and-one to push the WVU advantage to 22-13 at the end of one WVU lead 31-28 at halftime.

West Virginia opened the third quarter on a 10-0 run, but Auburn fired back. And trimmed the game to one on multiple occasions. King's layup gave WVU a 44-43 edge at the end of three.

Auburn took its only lead in the game with Frerking layup with 8:04 left in the contest. WVU answered immediately with a King jumper. The game went back-and-forth, including a Jones layup with 1:19 on the clock to tie the game at 52-52. From there, WVU used its fourpoint spurt to secure the sixth win of the season.



Game #7 #19/23 West Virginia 82, High Point 59 Nov. 27, 2016 • WVU Coliseum Morgantown, W.Va.



WVU Downs High Point for 7-0 Start

Four Mountaineers eclipsed double-figures with Tynice Martin's 21 points leading the way in the No. 19/23-ranked West Virginia University women's basketball team's 82-59 victory over High Point on Sunday at the WVU Coliseum.

A high-scoring first quarter saw the Mountaineers hold a slight 28-22 edge. The team built its halftime advantage to 45-31. West Virginia led the entire game and stretched its lead to 25 points in the fourth quarter. WVU improved to 7-0, the program's best start since the 2010-11 season, and extended its program-record nonconference win streak at the WVU Coliseum to 28.

Martin made 10-of-20 from the field to finish with 21 points, four assists and four steals. The performance was Martin's third 20-point game of the season and her ninth consecutive game in double-figure scoring.

Lanay Montgomery had a standout performance, registering her second double-double this season and the 11th of her career, with 15 points and 14 rebounds. Montgomery blocked five shots, dished out three assists and snatched two steals in 31 minutes. Teana Muldrow also recorded a double-double with 12 points and 10 rebounds.

Overall, West Virginia made 33-of-66 from the field for 50 percent shooting and held its eighth consecutive opponent to less than 40 percent shooting as High Point shot at a 35.6 percent (21-of-59) clip. From three-point range, WVU connected on 5-of-17 for 29.4 percent compared to HPU's 5-of-14 for 35.7 percent. The Mountaineers matched a season-high with 20 assists.

Defensively, West Virginia netted a season-high 16 steals and blocked eight shots. The Mountaineers converted 24 High Point turnovers into 27 points.

West Virginia opened the game to a 9-3 advantage, capitalizing on four early High Point miscues. The Panthers battled back to trim the game to an 11-9 WVU edge after a 6-2 spurt. A Kristina King layup pushed WVU's lead to 23-10 with 2:11 remaining in the period. HPU closed the period on a 12-5 run to narrow the gap to 28-22.

Ray's three-pointer at 6:30 extended the Mountaineer lead to 14, capping a 9-1 WVU run to open the second quarter. Just a minute later, High Point narrowed the lead to 10 points. However, West Virginia maintained a 14-point cushion with a 45-31 halftime advantage.

Martin and Muldrow combined for 12 of West Virginia's first 14 points in the third quarter. A jumper by Martin with 5:53 remaining pushed the Mountaineer lead to 23. Katrina Pardee's jumper gave WVU a 63-43 edge at the end of three. Pardee would finish with nine points.

WVU scored its first eight points from the free throw line the fourth quarter until a Martin jumper at 5:06. The Mountaineers outpaced HPU 19-16 in the frame.

Game #8 #16/17 West Virginia 94, Morehead State 53 Nov. 30, 2016 • WVU Coliseum Morgantown, W.Va.

Morehead State 53 • 5-3 Player STEELE, Shay McKEE, Eriel CROCKETT, Miranda McQUEEN, Brianna -FTA Off Def Tot 0-0 0-4 0-0 0-2 0-2 0-2 0-2 0-0 14 32 1-1 1-4 6-7 1-2 0-0 0-2 0-0 2-4 0-0 1-2 0-0 0-1 3 3 6 2 10 12 3 0 2 2 0 1 2 0 2 1 0 2 1 0 0 0 0 0 28 33 31 20 15 17 6-11 3-14 0-2 0-5 0-0 1-5 1-6 0-2 0-0 1-1 18 7 0 0 5 2 1 0 2 2 2 5 1 0 4 5 2 1 0 5 0 0 1 WELLS, Aaliyah JACKSON, Breuna CAMPBELL, Georgi 34 01 03 15 20 CAMPBELL, Georgia BYRD, Katelyn TODD, Brooke TATE, KayK BESS, Kendall ST. LOUIS, Dominique Team Totals 1st - FG %: 7-17 41.2% 2nd: 5-20 25.0% 3FG %: 1-6 16.7% 0-2 0.0% FT %: 0-2 0.0% 3-9 33.3% 3rd: 4-12 33.3% 0-2 0.0% 6-7 85.7% 4th: 4-19 21.1% 0-4 0.0% 3-5 60.0% Game 20-68 29.4% Deadball 1-14 7.1% Rebounds 12-23 52.2% 4 West Virginia 94 • 8-0
 Rebounds

 Off Def Tot

 5
 8

 7
 11

 1
 5

 0
 2

 0
 5

 1
 2

 3
 4

 0
 0

 0
 0

 0
 0

 0
 0

 0
 0

 0
 0

 0
 0

 0
 0

 0
 0

 0
 0

 0
 0

 0
 0

 0
 0

 0
 0

 0
 0

 0
 0

 0
 0

 0
 0

 2
 3
 Player
 Muldrow, Teana
 Montgomery, Lanay
 Martin, Tynice
 Ray, Chania
 Brewer, Alexis
 King, Kristina
 Thomas, Bailey
 Rhodes, Desiree
 Martin, Anja
 Schmidt, Marlena
 Team
 A
 TO
 Blk

 4
 1
 3

 0
 3
 6

 1
 2
 1

 4
 2
 0

 3
 2
 0

 3
 2
 0

 4
 0
 3

 1
 0
 0

 0
 0
 2

 1
 0
 0

 0
 0
 2

 1
 0
 0
 FT-FTA 6-10 3-4 1-1 0-0 3-4 2-4 0-4 0-0 0-0 0-0 0-0 0-0 0-0 TP 18 23 17 8 9 5 14 0 0 0 0 Min 23 25 33 29 25 23 22 22 3 11 15 05 12 22 02 13 14 0-0 0-0 2-8 2-3 2-4 1-2 0-0 0-0 0-0 0-0 0-0 0-0 0-0 10-12 7-23 3-6 2-8 1-4 7-12 0-0 0-0 0-0 0-0 0-0 0 0 2 1 0 2 0 0 0 0 0 0 Team 36-76 1st - FG %: 10-21 47.6% 2nd: 11-22 50.0% 3FG %: 2-5 40.0% 3-7 42.9% FT %: 4-5 80.0% 1-3 33.3% 3rd: 6-17 35.3% 0-3 0.0% 3-8 37.5% 4th: 9+16 56.3% 2+2 100.0% 7+11 63.6% Game: 36-76 47.4% 7-17 41.2% 15-27 55.6% Officials: Tina Napier, Amy Bonner, Brian Garland Technical fouls: Morehead State-None. West Virginia-None Attendance: 1179 Wells (MSU) fouled out with 6:00 remaining in the game.
 1st
 2nd
 3rd
 4th
 Total

 15
 13
 14
 11
 53

 26
 26
 15
 27
 94
 Score by periods 2nd ⊩as⊾ Chance Break 9 2 30 12 0ff T/O 11 19 Points Paint MORW 24 WVU 52 Bendt 10 19 Last FG - MORW 4th-00:06, WVU 4th-00:25. Largest lead - MORW by 2 1st-08:18, WVU by 43 4th-00:25. MORW led for 00:35 WVU led for 37:28 Game was lied for 01:57.

Montgomery Moves WVU Past Morehead State

A stellar performance from senior center Lanay Montgomery propelled the No. 16/17-ranked West Virginia University women's basketball team to a 94-53 victory over Morehead State on Wednesday at the WVU Coliseum.

West Virginia held an early eight-point advantage, but MSU's Katelyn Byrd made a triple with 3:09 remaining in the first quarter to give Morehead State a 15-14 lead. Montgomery's layup 35 seconds later sparked a 13-0 Mountaineer run. Later in the second quarter, WVU used a Montgomery layup and a Katrina Pardee three-pointer to jump start a 17-0 spurt. West Virginia (8-0) scored its second-most points of the season and rolled to a 29th consecutive win against nonconference competition at the WVU Coliseum. Morehead State's two-game win streak was snapped, as the Eagles fell to 5-3 on the season.

Montgomery's historic performance included a careerhigh 23 points, matching a season-high 18 rebounds and blocking six shots in 25 minutes. She made 10-of-11 field goal attempts for 90.9 percent shooting from the field. The Pittsburgh native was just the second WVU player in history to score at least 20-plus points, grab at least 18-plus rebounds and block five or more shots. Only WVU Hall of Famer Georgeann Wells had a better performance against Marshall in 1984, scoring 35 points, pulling down 19 rebounds and blocking eight shots. The double-double was the third for Montgomery this year and the 12th of her career.

Teana Muldrow also netted her third double-double this season with 18 points and 13 rebounds. The junior matched a career-high four assists, blocked three shots and collected three steals. Montgomery and Muldrow are the first WVU duo to tally double-doubles in back-to-back games since Liz Repella and Takisha Granberry accomplished the feat versus FIU and NJIT in November 2008.

Tynice Martin reached double-figure scoring for a 10th consecutive game with 17 points. Also in double-figures, Kristina King posted 14 and grabbed seven rebounds.

West Virginia shot 47.4 percent (36-of-76) from the field and 41.2 percent (7-of-17) from behind the arc. The Mountaineers held their ninth consecutive opponent to less than 40 percent shooting and their fourth opponent this season to less than 30 percent shooting, as Morehead State was limited to 29.4 percent (20-of-68) from the field.

In the rebound column, WVU grabbed 59 boards compared to MSU's 43. The Mountaineers blocked a seasonbest 15 shots, the most since deflecting 15 against Kansas State on Jan. 21, 2015. WVU also matched a season-high with 20 assists. Game #9 #16/17 West Virginia 66, Ole Miss 61 Dec. 4, 2016 • WVU Coliseum Morgantown, W.Va.

			Total	3-Ptr		Ret	oun	ds							
	Player	F	G-FGA	FG-FGA	FT-FTA	Off	Def	Tot	PF	TP	Α	то	Blk	Stl	Min
11	Joseph, Shequila	f	2-8	1-3	1-2	6	5	11	2	6	1	0	0	0	32
50	Manuel, Taylor	f	4-14	0-0	5-9	2	2	4	4	13	1	3	2	2	25
05	Sisk, Erika	9	5-7	0-0	1-1	2	0	2	4	11	3	2	0	0	25
20	Muhammad, Madinah	9	1-7	0-2	2-2	1	2	3	5	4	0	2	0	3	28
23	Sessom, Shandricka	9	3-9	0-1	3-4	1	1	2	4	9	2	4	0	5	34
10	Muhate, Cecilia		0-1	0-0	0-0	0	0	0	0	0	0	0	0	0	2
24	Hart, Bretta		0-0	0-0	0-0	1	0	1	1	0	0	1	0	0	1
25	Alston, Alissa		0-5	0-0	2-2	0	1	1	2	2	0	2	0	0	17
42	Gibson, Shelby		2-5	1-2	3-4	0	3	3	2	8	0	1	0	2	19
44	Lewis, Torri		2-3	2-3	2-2	0	1	1	2	8	0	1	0	2	17
	Team					2	0	2							
	Totals		19-59	4-11	19-26	15	15	30	26	61	7	16	2	14	200
1st	- FG %: 2-13 15.4% 2nd: 2-1	1 :	18.2%	3rd: 6-18	33.3%	4th:	9-17	5	2.9%	Game	: 19	59	32.2%		Deadba
	3FG %: 2-7 28.6% 1- FT %: 2-2 100.0% 7-		00.0%	0-1 5-8	0.0%		1-2		0.0%		4-		36.4% 73.1%	R	ebound
				3-0	04.370		5-0				.,	20			2,1
We	est Virginia 66 • 9-0														
			Total	3-Ptr			oun								
**	Player	F		FG-FGA	FT-FTA	Off			PF	TP	A		Blk	Stl	Min
11	Muldrow, Teana	f	4-8	0-1	0-0	0	5	5	4	8	2	4	1	4	20
15	Montgomery, Lanay	c	3-3	0-0	2-4	2	3	5	5	8	1	2	2	0	14
05	Martin, Tynice	9	3-9	1-4	3-6	1	4	5	3	10	1	4	0	1	39
12		9	1-3	0-2	2-4	0	2	2	4	4	4	4	0	0	29
22	Pardee, Katrina	9	1-5	0-2	0-0	1	2	3	2	2	0	1	0	0	17
02	Brewer, Alexis		2-3	1-2	7-12	0	2	2	1	12	3	6	0	0	34
13	King, Kristina		6-7	0-0	4-6	2	7	9	1	16	1	2	4	2	28
20	Rhodes, Desiree		3-5	0-0	0-0	2	3	5	3	6	0	1	1	0	18
24	Martin, Anja		0-0	0-0	0-0	0	1	1	1	0	0	0	0	0	1
	Team					2	1	3				1			
	Totals	12	23-43	2-11	18-32	10	30	40	24	66	12	25	8	7	200
1st	- FG %: 5-10 50.0% 2nd: 6-1	3 4	46.2%	3rd: 5-10	50.0%	4th:	7-10	7	0.0%	Game	: 23	43	53.5%		Deadba
	3FG %: 2-3 66.7% 0- FT %: 2-2 100.0% 0-	2	0.0%	0-4	0.0%		0-2		0.0%		2-	11	18.2%	F	ebound
					43.8%		9-13	: 7	5.0%		18	32	56.3%		8
Jine	cials: Bob Trammell, Jesse Dicke nnical fouls: Ole Miss-None, Wes	ersor	n, Maj H	orsberg											
	ndance: 2634		iginu ii	one.											
	tgomery (WVU) fouled out with														
Muh	ammad (OM) fouled out with 1:	13 r	emainin	ig in the g	ame.										
	re by periods 1s	t 2	nd 3rd	4th	Total				In	0	ff	2nd	Fa	st	
Sco			12 17	24	61		Point	s	Paint 26	T/	0 0	hand 4	e Bre		Bench
Scc Ole	Miss 8														
Ole	Miss 8 st Virginia 14		12 17	23	66										24
Ole			2 17	23	66		WVU		30	1		10	8		34

Bench Scoring Lifts WVU Past Ole Miss

The No. 16/17-ranked West Virginia University women's basketball team used a season-high 34 points from its bench to knock off Ole Miss, 66-61, in the SEC/Big 12 Challenge on Sunday afternoon at the WVU Coliseum.

An 8-2 run to start the third quarter gave Ole Miss (6-2) a lead for a minute and 21 seconds. However, West Virginia used two free throws from Alexis Brewer and layups from Tynice Martin and Kristina King to regain the lead, 34-30, with three minutes remaining. With 4:20 remaining in the game, the Rebels trimmed the

With 4:20 remaining in the game, the Rebels trimmed the contest to 54-52 after Erika Sisk made a layup and converted the and-one. However, WVU's Brewer and Lanay Montgomery quickly responded with back-to-back buckets to extend the lead back to four.

West Virginia (9-0) utilized a King layup and nine free throws in the final 1:13 to secure its 30th consecutive win over a nonconference opponent and 11th straight victory at the WVU Coliseum. The Mountaineers are off to their best start since opening the year 16-0 in the 2010-11 season.

King narrowly missed a double-double with a game-high 16 points, season-high nine rebounds and season-best four blocks in 28 minutes. Brewer finished with 12 points, seven of which came from the charity stripe.

Martin reached double-figure scoring for an 11th consecutive game with 10 points. Montgomery and Teana Muldrow contributed with eight points and five rebounds each in limited minutes. Desiree Rhodes filled in the post with six points and five rebounds.

The Mountaineers shot 53.5 percent (23-of-43) from the field in just 43 field goal attempts, the lowest since shooting 43 at Georgetown on Jan. 25, 2011. Ole Miss was limited to 32.2 percent (19-of-59) shooting from the field, marking the 10th consecutive game that West Virginia has held its opponents to shooting less than 40 percent. West Virginia shot well in the second quarter, but

West Virginia shot well in the second quarter, but committed nine more turnovers for a total of 18 at the half. WVU converted on 6-of-13 attempts in the second quarter. Rhodes' layup in the final seconds stretched the Mountaineer advantage to 26-20. Muldrow led WVU with eight points, while Ole Miss' Torri Lewis had eight. The Rebels only made one two-point basket in the first half, which came with 1:38 remaining in the second stanza.

Ole Miss opened the third quarter on a 10-2 run to tie the game with a Taylor Manuel layup at the 6:31 mark. Shandricka Sessom's bucket with 5:26 left in the third quarter gave the Rebels their first lead of the game at 30-28. However, West Virginia responded with a 6-0 run including layups from King and Martin. After starting the game 2-of-10 from the charity stripe, WVU concluded the quarter with four consecutive free throw makes. Manuel would finish with a team-high 13 points for Mississippi.

Despite Ole Miss' Sisk scoring the layup and converting the and-one, WVU outscored Ole Miss 13-to-10 down the final stretch to secure the Big 12 Conference's fourth victory in the SEC/Big 12 Challenge.

(f) WVU Women's Basketball

V

Game #10 #13/14 West Virginia 91, USC Upstate 33 Dec. 10, 2016 • WVU Coliseum Morgantown, W.Va.

USC Upstate 33 • 4-6

2-6 0-5 1-10 1-1 0-8 6-10 2-5 0-2 0-1 2-5 0-2 0-1 2-5 0-2 14-59 20.5% 100.0%	3-Ptr FG-FGA 0-0 0-0 1-5 1-1 0-1 0-1 0-1 0-1 0-1 0-1 0-1	0-0 0-0 0-0 0-0 0-0 0-0 0-0 0-0 0-0 0-0	Off 0 0 0 0 0 0 0 0 1 1 1 1 4 4 th:		rot 0 2 1 0 1 6 0 1 1 6 0 1 1 4 1 6 23	PF 2 4 0 0 1 1 0 0 0 0 2 3 13 .0% PF 3	TP 4 0 3 3 0 12 4 0 0 7 0 33 33 Game	0 0 2 1 0 0 0 0 0 0 0 0 0 0 0 0 0 0 0 0	3 1 5 6 TO	0 1 0 0 0 0 0 0 0 0 0 0 0 0 0		Min 22 21 24 17 18 25 13 8 22 18 22 200 200 200 200 1 1 Min
2-6 0-5 1-10 	0-0 0-0 1-5 1-1 0-1 0-1 0-1 0-1 0-1 0-1 0-1 0-2 0-3 1-2 3 ⁻¹² 	0-0 0-0 0-0 0-0 0-0 0-0 0-0 0-0 0-0 3-4 0-1 3-5 50.0% FT-FTA 5-5 0-0	0 1 0 0 0 0 0 0 1 1 1 1 1 1 4 4th: Reb	0 1 1 0 1 1 0 1 1 6 0 1 1 0 1 1 0 1 1 0 1 1 0 1 1 0 1 1 0 1 1 0 1 1 0 1 1 0 1 1 0 0 1 1 0 0 1 1 0 0 1 0 0 1 0 0 1 0 0 1 0 0 1 0 0 0 1 0 0 0 0 0 0 0 0 0 0 0 0 0	0 2 1 0 1 6 0 1 1 4 1 6 0 1 1 4 1 6 0 1 1 4 1 6 0 1 1 6 0 1 1 6 0 1 1 6 0 1 1 6 0 1 1 6 0 1 1 1 6 0 1 1 1 6 1 1 1 1	2 4 0 0 1 1 0 0 0 2 3 3 13 .0%	4 0 3 3 0 12 4 0 0 7 0 3 3 3 Game	0 0 2 1 0 0 0 0 0 0 0 0 0 0 0 0 0 0 0 0	2 2 0 1 3 0 2 1 3 1 1 7 5 5 6 7 7 7 7 7 7 7 7 7 7 7 7 7 7 7 7	0 1 0 0 0 0 0 0 0 0 0 0 0 0 0	1 0 1 2 0 1 0 0 1 0 0 1 2 0 1 0 0 1 2 0 1 0 0 1 2 0 1 0 1	22 21 24 17 18 25 13 8 12 18 22 200 200 Desdball ebound 1
0-5 1-10 1-1 0-8 6-10 2-5 0-2 0-1 2-9 0-2 14-59 23.5% 20.0% 100.0% Total FG-FGA 5-8 8-9 5-12	0-0 1-5 1-1 0-1 0-1 0-1 0-1 0-1 0-1 0-1	0-0 0-0 0-0 0-0 0-0 0-0 0-0 0-0 0-0 0-0	1 0 0 0 0 0 0 1 1 1 1 4 4 th: Ret	1 1 0 1 6 0 1 0 1 0 0 1 0 0 1 0 0 1 0 0 1 0 0 1 0 0 1 0 0 1 0 0 1 0 0 0 0 0 0 0 0 0 0 0 0 0	2 1 0 1 6 0 1 1 4 1 6 23 25 0 1 5 fot	4 0 0 1 1 0 0 0 2 3 1 3 .0%	0 3 3 0 12 4 0 0 7 0 33 Game	0 0 2 1 0 0 0 0 0 0 0 0 0 0 0 0 0 0 0 0	2 2 0 1 3 0 2 1 3 1 17 5 6 6 70	1 0 0 0 0 0 0 0 0 0 0 0 0 0 0 0 0 0 0 0	0 1 2 0 1 0 0 1 0 0 1 1 7 7 8 8	21 24 17 18 25 13 8 12 18 22 200 200 200 200 200
1-10 1-10 1-1 0-8 6-10 2-5 0-2 0-1 2-9 0-2 14-59 23.5% 20.0% 100.0% Total FG-FGA 5-8 8-9 5-12	1-5 1-1 0-2 0-1 0-1 0-1 0-1 0-0 2-13 3rd: 3-17 1-2 3-Ptr FG-FGA 0-1 0-0	0-0 0-0 0-0 0-0 0-0 0-0 0-0 3-4 0-1 3-5 17.6% 50.0% FT-FTA 5-5 0-0	0 0 0 0 0 0 0 1 1 1 1 4 8 4th: Ref	1 0 1 6 0 1 0 3 0 2 15 3-12 1-4 0-1 0 0 1 0 2 0 1 0 0 0 1 0 0 0 1 0 0 0 1 0 0 0 0	1 0 1 6 0 1 1 4 1 6 23 25 25 0 0 1 5 fot	0 0 1 1 0 0 0 2 3 1 1 3 .0%	3 3 0 12 4 0 0 7 0 33 Game	0 0 2 1 0 0 0 0 0 0 0 0 0 3 3 4 4 4 3	2 0 1 3 0 2 1 3 1 17 5 2 1 3 1 17 5 5	0 0 0 0 0 0 0 0 0 0 0 0 0 0 0 0 0 0 0	1 0 1 2 0 1 0 0 1 7 7 8 8	24 17 18 25 13 8 12 18 22 200 Deadball ebound 1
1-1 0-8 6-10 2-5 0-2 0-1 2-9 0-2 14-59 14-59 100.0% Total FG-FGA 5-8 8-9 5-12	1-1 0-2 0-1 0-1 0-1 0-1 0-0 2-13 3rd: 3-17 1-2 3-Ptr FG-FGA 0-1 0-0	0-0 0-0 0-0 0-0 0-0 0-0 3-4 0-1 3-5 17,6% 50.0% FT-FTA 5-5 0-0	0 0 0 1 1 1 4 8 4th: Rel: Off 1	0 1 6 0 1 0 3 0 2 15 3 15 3 15 3 15 0 2 0 2 15 0 0 2 0 0 2 0 0 2 0 0 2 0 0 2 0 0 0 0	0 1 6 0 1 1 4 1 6 23 255 0 0 4 5 fot	0 1 1 0 0 2 3 13 .0% .0% .0%	3 0 12 4 0 7 0 33 Game	0 2 1 0 0 0 0 0 0 0 0 0 0 0 0 0 0 0 0 0	0 1 3 0 2 1 3 1 17 5 6 7 7 7 7 7 7 7 7 7 7 7 7 7	0 0 0 0 0 0 0 0 0 0 0 0 0 0 0 0 0 0 0	0 1 2 0 1 0 0 1 1 7 7 8 Stl	17 18 25 13 8 12 18 22 200 Deadball ebound 1
0-8 6-10 2-5 0-2 0-1 2-9 0-2 14-59 23.5% 20.0% 100.0% Total FG-FGA 5-8 8-9 5-12	0-2 0-1 0-1 0-1 0-1 0-1 0-1 0-0 2-13 3rd: 3-17 0-3 1-2 3-Ptr FG-FGA 0-1 0-0	0-0 0-0 0-0 0-0 0-0 3-4 0-1 3-5 17.6% 0.0% 50.0%	0 0 0 1 1 1 1 4 8 4th: Rel: Off 1	1 6 0 1 3 0 2 15 3-12 1-4 0-1 0 0 0 0 2	1 6 0 1 1 4 1 6 23 25 0 0 1 5 7 0 1	1 0 0 2 3 13 .0% .0% .0%	0 12 4 0 7 0 33 Game	2 1 0 0 0 0 0 0 0 0 0 0 0 0 0 0 0 0 0 0	1 3 0 2 1 3 1 1 7 5 6 7 7 0 2 1 3 1 1 7 7 7 7 7 7 7	0 0 0 0 0 0 0 0 0 0 0 0 0 0 0 0 0 0 0	1 2 0 1 0 0 1 7 7 8 8	18 25 13 8 12 18 22 200 Deadball ebound 1
6-10 2-5 0-2 0-1 12-9 0-2 14-59 23.5% 20.0% 100.0% Total FG-FGA 5-8 8-9 5-12	0-1 0-1 0-1 0-1 0-0 2-13 3rd: 3-17 0-0 2-13 3rd: 3-17 0-3 1-2 3-Ptr FG-FGA 0-1 0-0	0-0 0-0 0-0 0-0 3-4 0-1 3-5 17.6% 0.0% 50.0% FT-FTA 5-5 0-0	0 0 1 1 1 4 8 4th: Ret Off 1	6 0 1 0 3 0 2 15 3-12 1-4 0-1 2 0 0 0 2 0 0 0 2 0 0 0 2 0 0 0 2 0	6 0 1 1 4 1 6 23 25 25 0 0 1 1 1 4 1 6 23	1 0 0 2 3 13 .0% .0% .0%	12 4 0 7 0 33 Game	1 0 0 0 0 3 14 2-1 3	3 0 2 1 3 1 17 5 2 3 1 5 6 70 70	0 0 0 0 0 0 1 3.7% 5.4% 0.0% Blk	2 0 1 0 1 7 7 8 8	25 13 8 12 18 22 200 200 200 200
2-5 0-2 0-1 2-9 0-2 14-59 23.5% 20.0% 100.0% Total FG-FGA 5-8 8-9 5-12	0-1 0-1 0-1 0-1 0-0 2-13 3rd: 3-17 0-3 1-2 3-Ptr FG-FGA 0-1 0-0	0-0 0-0 0-0 3-4 0-1 3-5 50.0% FT-FTA 5-5 0-0	0 0 1 1 1 4 8 4th: Ret Off 1	0 1 0 3 0 2 15 3-12 1-4 0-1 2 0 0 0 0 2 0 0 0 0 0 0 0 0 0 0 0 0 0	0 1 4 1 6 23 25 25 0 1 5 1 5 1 1 6 23	0 0 2 3 13 .0% .0%	4 0 7 0 33 Game	0 0 0 0 3 14-1 3	0 2 1 3 1 17 59 2 3 1 5 6 TO	0 0 0 0 1 3.7% 5.4% 0.0% Blk	0 1 0 1 7 8 Stl	13 8 12 18 22 200 200 200 200
0-2 0-1 2-9 0-2 14-59 23.5% 20.0% 100.0% Total FG-FGA 5-8 8-9 5-12	0-1 0-1 0-1 0-0 2-13 3rd: 3-17 0-3 1-2 3-Ptr FG-FGA 0-1 0-0	0-0 0-0 3-4 0-1 3-5 17.6% 0.0% 50.0%	0 1 1 4 4th: Ret Off	1 0 3 0 2 15 3-12 1-4 0-1 0-1	1 4 1 6 23 25 25 0 1 5 1 5	0 0 2 3 13 .0%	0 0 7 0 33 Game	0 0 0 3 14-1 2-1 3	2 1 3 1 17 5 6 70	0 0 0 1 3.7% 5.4% 0.0% Blk	1 0 1 7 8 Stl	8 12 18 22 200 Deadball ebound 1
0-1 2-9 0-2 14-59 20.0% 20.0% 100.0% Total FG-FGA 5-8 8-9 5-12	0-1 0-1 0-0 2-13 3rd: 3-17 0-3 1-2 3-Ptr FG-FGA 0-1 0-0	0-0 3-4 0-1 3-5 17.6% 50.0% FT-FTA 5-5 0-0	1 1 4 4th: Ret Off	0 3 0 2 15 3-12 1-4 0-1 0-1	1 4 1 23 25 0 1 5 Fot	0 2 3 13 .0% .0% PF	0 7 0 33 Game	0 0 0 3 : 14-: 2-:1 3-: 3-:	1 3 1 17 5 2 3 1 5 6 TO	0 0 0 3.7% 5.4% 0.0% Blk	0 1 7 8 Stl	12 18 22 200 Deadball ebound 1
2-9 0-2 14-59 20.0% 100.0% Total FG-FGA 5-8 8-9 5-12	0-1 0-0 2-13 3rd: 3-17 0-3 1-2 3-Ptr FG-FGA 0-1 0-0	3-4 0-1 3-5 17.6% 50.0% FT-FTA 5-5 0-0	1 1 4 8 4th: Rel: Off 1	3 0 2 15 3-12 1-4 0-1	4 1 6 23 25 0 1 5 Fot	2 3 13 .0% .0% PF	7 0 33 Game	0 0 3 14-1 2-1 3-1	3 1 17 59 2 3 1 5 6 TO	0 0 1 3.7% 5.4% 0.0% Blk	0 1 7 8 Stl	18 22 200 Deadball ebound 1
0-2 14-59 23.5% 20.0% 100.0% Total FG-FGA 5-8 8-9 5-12	0-0 2-13 3rd: 3-17 0-3 1-2 3-Ptr FG-FGA 0-1 0-0	0-1 3-5 17.6% 50.0% 50.0% FT-FTA 5-5 0-0	1 4 4th: Reb Off	0 2 15 3-12 1-4 0-1	1 23 25. 0 15 Fot	3 .0% .0% .0%	0 33 Game TP	0 3 : 14- 2-1 3- 3-	1 17 59 2 3 1 5 6 TO	0 1 3.7% 5.4% 0.0% Blk	1 7 R Stl	22 200 Deadball ebound 1
23.5% 20.0% 100.0% Total FG-FGA 5-8 8-9 5-12	2-13 3rd: 3-17 0-3 1-2 3-Ptr FG-FGA 0-1 0-0	3-5 17.6% 0.0% 50.0% FT-FTA 5-5 0-0	4 4th: Ret Off	2 15 3-12 1-4 0-1 Def 1	6 23 25 25 0 15 Fot	13 .0% .0% PF	33 Game	3 14- 2-1 3-	17 59 2 3 1 5 6 TO	1 3.7% 5.4% 0.0% Blk	7 R Sti	200 Deadball ebound 1
23.5% 20.0% 100.0% Total FG-FGA 5-8 8-9 5-12	3rd: 3-17 0-3 1-2 3-Ptr FG-FGA 0-1 0-0	17.6% 0.0% 50.0% FT-FTA 5-5 0-0	8 4th: Ret Off 1	15 3-12 1-4 0-1	23 25 25 0 1s Fot	.0% .0% .0%	Game	: 14- 2-1 3-	59 2 3 1 5 6 TO	3.7% 5.4% 0.0% Blk	C R Stl	Deadball ebound 1
23.5% 20.0% 100.0% Total FG-FGA 5-8 8-9 5-12	3rd: 3-17 0-3 1-2 3-Ptr FG-FGA 0-1 0-0	17.6% 0.0% 50.0% FT-FTA 5-5 0-0	4th: Ret Off	3-12 1-4 0-1 Def 1	25. 25. 0. is	.0% .0% .0%	Game	: 14- 2-1 3-	59 2 3 1 5 6 TO	3.7% 5.4% 0.0% Blk	C R Stl	Deadball ebound 1
Total FG-FGA 5-8 8-9 5-12	0-3 1-2 3-Ptr FG-FGA 0-1 0-0	0.0% 50.0% FT-FTA 5-5 0-0	Reb Off	1-4 0-1 bound	25 0 Is Fot	.0% .0%	ТР	2-1 3-	3 1 5 6 TO	5.4% 0.0% Blk	R	ebound 1
Total FG-FGA 5-8 8-9 5-12	3-Ptr FG-FGA 0-1 0-0	50.0% FT-FTA 5-5 0-0	Off 1	0-1 Dound	o. İs Fot	.0% PF		3-: A	5 6 TO	Blk	Stl	1
FG-FGA 5-8 8-9 5-12	FG-FGA 0-1 0-0	5-5 0-0	Off 1	Def 1	Γot							-
FG-FGA 5-8 8-9 5-12	FG-FGA 0-1 0-0	5-5 0-0	Off 1	Def 1	Γot							Min
FG-FGA 5-8 8-9 5-12	FG-FGA 0-1 0-0	5-5 0-0	Off 1	Def 1	Γot							Min
5-8 8-9 5-12	0-1 0-0	5-5 0-0	1									PHILI
8-9 5-12	0-0	0-0										
5-12				6				5	3	0		25
	3-0		1		10	0	16 14	2	0	5	0	22
			1	4								
4-6	1-2	0-0	0	4	4	0	9	7	4	1	4	27
1-3	0-2	2-2		5	5	1	4	4	4	0	2	27
7-9	0-2	2-2	3	5	9	2	16	4	4	0	2	19
0-1	0-0	0-0	0	0	0	0	10	0	0	0	1	7
1-1	0-1	0-0	0	3	3	0	2	0	0	0	0	8
												9
												7
0-1	0-0	0-0				1	0	U	U	0	0	
37-62	7-20	10-13				12	91	24	14	6	14	200
										-		
63.6% 50.0%			4th:				Game					Deadbal
0.0%	6-6	100.0%		4-5	80.	.0%		10-	13 7	6.9%	R	2
Beverly R	oberts											
2nd 3rd	i 4th	Total				In						
11 7	7	33			5	Paint		c c				Bench 23
15 29	20	91							15	1		
												28
				WVU						-		28
1.				wvu		S	core ti ad ch	ed - C	l time	s		28
	2-3 0-1 37-62 63.6% 50.0% Beverly R Vest Virgin 2nd 3rc 11 7	2-3 2-2 0-1 0-0 37-62 7-20 63.6% 3rd: 11-11 50.0% 6 Beverly Roberts Vest Virginia-None. 2nd 3rd 4th 11 7 7	2-3 2-2 0-0 0-1 0-0 0-0 37-62 7-20 10-13 50.5% 3-4% 1-19 57.9% 0.0% 6-6 100.0% 6-6 100.0% Beverty Roberts vest Virginia-None. 2nd 3rd 4th Total 11 7 7 33	2-3 2-2 0-0 0 0-1 0-0 0-0 0 37-62 7-20 10-13 11 37-64 7-20 10-13 11 50.5% 11-15 57.5% 40% 50.5% 64.50.2% 40% 92% 64.50.2% 10-13 20% 64.50.2% 100.5% Beverty Roberts 100.5% 100.5% 11 7 7 33	2-3 2-2 0-0 0 0 0-1 0-0 0-0 0 1 1 37-62 7-20 10-13 11 38 0.56 56.06 16.06 14 34 0.56 56.06 16.06 44 7.01 Deverty Roberts Seeving Roberts 33 Peter Roberts	$\begin{array}{cccccccccccccccccccccccccccccccccccc$	$\begin{array}{cccccccccccccccccccccccccccccccccccc$	$\begin{array}{cccccccccccccccccccccccccccccccccccc$	$\begin{array}{c ccccccccccccccccccccccccccccccccccc$	$\begin{array}{c ccccccccccccccccccccccccccccccccccc$	$\begin{array}{cccccccccccccccccccccccccccccccccccc$	$\begin{array}{c ccccccccccccccccccccccccccccccccccc$

WVU Women's Hoops Improve to 10-0

The No. 13/14-ranked West Virginia University women's basketball team shot a season-high 59.7 percent from the field and improved to 10-0 in a 91-33 victory over USC Upstate on Saturday.

West Virginia opened the contest on an 11-2 run and never trailed. The Mountaineers used a 21-0 scoring spurt in the third and fourth quarters to pick up their 31st consecutive win over a nonconference opponent at the WVU Coliseum. WVU's 12th straight win at the Coliseum ranks seventh all-time, while the 10-game win streak is tied for the 10th longest in program history. Saturday's win also tied the Mountaineers second-best start in program history, matching the 10-0 start in 2002-03. USC Upstate's 33 points were the lowest for a Mountaineer opponent since Georgetown was limited to 32 in 2012. The Spartans fell to 4-6 on the season.

32 in 2012. The Spartans fell to 4-6 on the season. Senior center Lanay Montgomery recorded her fourth double-double of the year with 16 points and 10 rebounds. She blocked four shots and made 8-of-9 from the field for an 88.9 shooting percentage. For a second consecutive game, Kristina King matched season-highs with 16 points and nine rebounds in 19 minutes. Teana Muldrow finished with 15 points, six rebounds and five assists. Additionally, Tynice Martin eclipsed doublefigures for a 12th consecutive game with 14 points.

Chania Ray finished with nine points and led WVU with seven assists and four steals. Sophomore Katrina Pardee also tallied nine points in the contest. West Virginia limited its 11th consecutive opponent to less than 40 percent shooting as USC Upstate made just 14-of-59 for 23.7 percent. WVU dished out 24 assists and collected 14 steals in the victory.

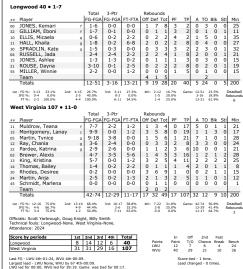
Pardee scored West Virginia's first seven points as the Mountaineers opened the contest to an 11-2 lead. Montgomery also added eight points and blocked two shots in seven minutes in the opening quarter.

Six of the first eight points were scored by the USC Upstate to start the second quarter. Montgomery, King and Pardee sparked a 10-3 Mountaineer run. West Virginia closed the half with a 42-19 lead and shot a season-best 63.3 percent from the field in the opening half.

Muldrow made four of West Virginia's first six points in the second half, all of which came from the charity stripe. The Mountaineers closed the third quarter on a 14-point run to extend the margin to 45 points.

WVU added seven more consecutive points to stretch the lead to 79-26 with 7:40 remaining. A layup from Vanessa Agrusa snapped the 21-0 run, but WVU added 13 more points in the quarter for its largest margin of victory win of the season. Brittney Delva led the Spartans with 12 points.

Game #11 #14 West Virginia 107, Longwood 40 Dec. 17, 2016 • Charleston Civic Center Charleston, W.Va.



WVU Dishes Out 32 Assists in Win over Longwood

The No. 14-ranked West Virginia University women's basketball team tied a school-record 32 assists in a 107-40 victory over Longwood on Saturday afternoon at the Charleston Civic Center.

A 16-4 run and another 16-0 spurt in the first quarter set the tone for the Mountaineers. West Virginia shot 71.4 percent (25-of-35) in the first half. Although WVU (11-0) cooled down in the second half, the Mountaineers finished the game shooting 56.8 percent (42-of-74) from the field. WVU's 32 assists on 42 field goals matched 32 assists dished out against Indiana State (Nov. 23, 1984) and Duquesne (Nov. 7, 1984). Longwood fell to 1-7 on the season.

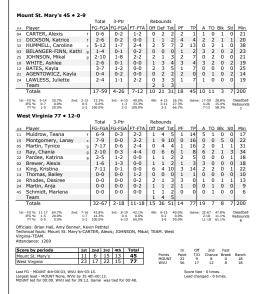
Tynice Martin led the Mountaineers with 21 points for her sixth career 20-point performance. Martin dished out a career-high seven assists and matched a season-high six rebounds. Lanay Montgomery made 9-of-9 from the field and finished with 19 points, eight rebounds and three blocks. Junior guard Teana Muldrow also went a perfect 7-of-7 from the field to finishing the day with 17 points, while dishing out five assists and grabbing four rebounds.

Alexis Brewer eclipsed double figures with a careerhigh 16 points in 28 minutes. Kristina King rounded out WVU's double-digit scoring with 11 points, and sophomore Katrina Pardee led the team with a careerhigh 10 assists and zero turnovers in 21 minutes. Desiree Rhodes paced the team with nine rebounds.

Saturday's victory gave West Virginia its 11th straight win, tying for the seventh-longest win streak and second-best start to a season in program history. Longwood became the Mountaineers' 12th consecutive opponent to shoot less than 40 percent from the field, knocking down just 23.5 percent (12-of-51). West Virginia won the rebound battle, 49-28, and outscored the Lancers, 40-12, in the paint. WVU converted 24 Longwood turnovers into 29 points. WVU's 107-point performance was the most since tallying 109 against Delaware State on Dec. 18, 2013.

West Virginia opened the game with four different Mountaineers making three-pointers to put WVU up 16-4 with 6:31 left in the first quarter. The team capped a 16-0 run in the first quarter and led 31-8, marking the 15th time this season WVU has limited its opponents to under double-figure scoring in a quarter.

Game #12 #13 West Virginia 77, Mount St. Mary's Dec. 21, 2016 • WVU Coliseum Morgantown, W.Va.



WVU Caps Nonconference Play Unbeaten

The No. 13/12 West Virginia University women's basketball team completed the nonconference slate perfect for the third time in program history with a 77-45 win over Mount St. Mary's on Wednesday evening at the WVU Coliseum.

West Virginia (12-0) sprinted out to a 19-3 run in the first quarter and never relinquished the lead in the team's 32nd straight win against nonconference opponents at the WVU Coliseum. The Mount (2-9) trimmed the WVU lead to 10 points early in the second quarter, but the Mountaineers responded with 11 consecutive points to seal the team's 14th consecutive win at the WVU Coliseum. West Virginia joins the 2010-11 squad (14-0) and the 2002-03 team (11-0) in finishing the nonconference schedule undefeated.

Lanay Montgomery paced the Mountaineers with 16 points and 10 rebounds for her fifth double-double of the season. Montgomery finished with five blocks on Wednesday pushing her career total to 273 and passing former teammate Aysa Bussie (270) for second on WVU's all-time career blocks list. The senior made her first five shots to extend her consecutive field goals made streak to 14, before it ended in the first half. She finished 7-of-9 from the field for 77.8 percent shooting.

finished 7-of-9 from the field for 77.8 percent shooting. Kristina King, the Big 12 Preseason Newcomer of the Year, registered her first double-double at West Virginia with 14 points and 10 rebounds. Tynice Martin added 16 points followed by 14 from junior Teana Muldrow. Chania Ray led the Mountaineers with six assists, while scoring eight points and grabbing six rebounds in 34 minutes. Offensively, West Virginia ended the evening with a

Offensively, West Virginia ended the evening with a 47.8 shooting percentage from the field (32-of-67) and scored a season-high 56 points inside the paint. The Mountaineers outrebounded Mount St. Mary's, 51-31. WVU limited the Mount to 28.8 percent (17-of-59) from the field, marking the 13th consecutive opponent to shoot less than 40 percent. Also, Mount St. Mary's is the seventh opponent this season to shoot less than 30 percent.

Montgomery made eight of WVU's first 15 points, as the Mountaineers opened the contest on a 19-3 run in the first five minutes. Mount St. Mary's finished the period with an 8-4 run of its own, including four points from Katrice Dickson to cut the WVU lead to 23-11.

Mount St. Mary's Caroline Hummell scored the first bucket in the second quarter. WVU answered with 11 consecutive points. Montgomery tallied six of her 14 first half points and led the team with seven rebounds at the break.

WVU outscored the Mount 22-15 in the third quarter to stretch its lead to 62-32 at the end of the period. The fourth quarter was much closer as the Mountaineers edged Mount St. Mary's, 15-13. Hummell finished with a team-high 13 points for the Mount.



ALEXIS BREWER

Guard • 5-9 • So. • Buffalo, Ky. • Bardstown

Major: Undergraduate Studies

2016-17 Highlights: Corralled a career-high five defensive rebounds and matched a career best with five rebounds in 19 minutes vs. Charleston Southern (Nov. 12)...Recorded career-high three triples and finished with 13 points in win over Howard (Nov. 15)...Matched a career-high with four assists, grabbed three rebounds and connected on two free throws vs. North Carolina A&T...Scored 13 points and grabbed three rebounds against High Point (Nov. 27)...Posted 12 points in a career-high 34 minutes against Ole Miss (Dec. 4)...Grabbed five rebounds, dished out four assists and scored four points against USC Upstate (Dec. 10)...Netted a career-high 16 points and grabbed five rebounds in a win over Longwood (Dec. 17)...Made a three-pointer, dished out three assists and grabbed two rebounds vs. Mount St. Mary's (Dec. 21).

Alexis Brewer 2016-17 Game-By-Game

				Total		3-Point	ers	Free th	rows		Reboui	nds								
Opponent	Date	gs	min	fg-fga	pct	3fg-fga	pct	ft-fta	pct	off	def	tot	avg	pf	а	t/o	blk	stl	pts	avg
CHARLESTON SOUTHER	11-12-16		19	1-4	.250	0-1	.000	0-0	.000	0	5	5	5.0	1	1	1	0	1	2	2.0
HOWARD	11-15-16		18	5-9	.556	3-5	.600	0-0	.000	0	2	2	3.5	2	2	1	0	1	13	7.5
COPPIN STATE	11-19-16		7	0-3	.000	0-2	.000	0-0	.000	0	1	1	2.7	0	0	1	0	0	0	5.0
vs North Carolina A&T	11-22-16		24	0-3	.000	0-1	.000	2-2	1.000	0	3	3	2.8	3	4	2	0	1	2	4.3
vs East Carolina	11-23-16		17	1-2	.500	0-0	.000	1-3	.333	0	0	0	2.2	2	1	2	0	1	3	4.0
vs Auburn	11-24-16		27	2-5	.400	2-3	.667	0-0	.000	1	2	3	2.3	2	2	4	0	1	6	4.3
HIGH POINT	11-27-16		27	4-7	.571	1-3	.333	4-5	.800	0	3	3	2.4	2	2	1	0	2	13	5.6
MOREHEAD STATE	11-30-16		23	1-4	.250	1-2	.500	2-4	.500	1	2	3	2.5	4	3	2	0	0	5	5.5
OLE MISS	12-4-16		34	2-3	.667	1-2	.500	7-12	.583	0	2	2	2.4	1	3	6	0	0	12	6.2
USC UPSTATE	12-10-16		27	1-3	.333	0-2	.000	2-2	1.000	0	5	5	2.7	1	4	4	0	2	4	6.0
LONGWOOD	12-17-16		28	4-7	.571	3-5	.600	5-6	.833	1	4	5	2.9	3	1	2	1	2	16	6.9
MOUNT ST. MARY'S	12-21-16		18	1-6	.167	1-3	.333	0-0	.000	1	1	2	2.8	1	3	0	0	0	3	6.6
Totals		0	269	22-56	.393	12-29	.414	23-34	.676	4	30	34	2.8	22	26	26	1	11	79	6.6

Games played: 12 Minutes/game: 22.4 Points/game: 6.6 FG Pct: 39.3 3FG Pct: 41.4 FT Pct: 67.6 Rebounds/game: 2.8 Assists/game: 2.2 Turnovers/game: 2.2 Assist/turnover ratio: 1.0 Steals/game: 0.9 Blocks/game: 0.1

Alexis Brewer Conference Statistical Totals

			Total		3-Point		F-Throw	S		Rebo	unds								Scori	ng
Season	gp-gs	min/avg	fg-fga	pct	fg-fga	pct	ft-fta	pct	off	def	tot	avg	pf	fo	ast	to	blk	stl	pts	avg
2015-16	18-0	211/11.7	16-39	.410	11-29	.379	11-16	.688	4	9	13	0.7	17	0	12	11	3	6	54	3.0
TOTAL	18-0	211/11.7	16-39	.410	11-29	.379	11-16	.688	4	9	13	0.7	17	0	12	11	3	6	54	3.0

Alexis Brewer Career Statistical Totals

			Total		3-Point		F-Throw	s		Rebo	ounds								Scori	ng
Season	gp-gs	min/avg	fg-fga	pct	fg-fga	pct	ft-fta	pct	off	def	tot	avg	pf	fo	ast	to	blk	stl	pts	avg
2015-16	34-0	376/11.1	39-91	.429	23-60	.383	31-44	.705	9	25	34	1.0	41	1	25	24	5	12	132	3.9
2016-17	12-0	269/22.4	22-56	.393	12-29	.414	23-34	.676	4	30	34	2.8	22	0	26	26	1	11	79	6.6
TOTAL	46-0	645/14.0	61-147	.415	35-89	.393	54-78	.692	13	55	68	1.5	63	1	51	50	6	23	211	4.6

Brewer's Season Highs

	Points 16, Longwood (12/17/16)
	Minutes 34, Ole Miss (12/4/16)
	FGM5, Howard (11/15/16)
	FGA9, Howard (11/15/16)
	FG% 66.7%, Ole Miss (12/4/16)
	3FGM3, 2x, last, Longwood (12/17/16)
	3FGA5, 2x, last, Longwood (12/17/16)
	3FG% 66.7%, vs. Auburn (11/24/16)
	FTM7, Ole Miss (12/4/16)
	FTA 12, Ole Miss (12/4/16)
	FT%100.0%, 2x, last, USC Upstate (12/10/16)
	Rebounds5, 3x, last, Longwood (12/17/16)
	Assists4, 2x, last, USC Upstate (12/10/16)
	Turnovers 6, Ole Miss (12/4/16)
	Blocks 1, Longwood (12/17/16)
	Steals2, 3x, last, Longwood (12/17/16)
1	

Brewer's Career Highs

•
Points 16, Longwood (12/17/16)
Minutes 34, Ole Miss (12/4/16)
FGM6, Delaware State (11/14/15)
FGA9, Howard (11/15/16)
FG% 100.0%, 2x, last at OU (1/27/16)
3FGM3, 2x, last, Longwood (12/17/16)
3FGA5, 2x, last, Longwood (12/17/16)
3FG% 100.0%, 3x, last at OHST (3/20/16)
FTM7, Ole Miss (12/4/16)
FTA 12, Ole Miss (12/4/16)
FT% 100.0%, 6x, last vs. NC A&T (11/22/16)
Rebounds5, 3x, last, Longwood (12/17/16)
Assists4, 4x, last, USC Upstate (12/10/16)
Turnovers 6, Ole Miss (12/4/16)
Blocks1, 6x, last, Longwood (12/17/16)
Steals2, 6x, last, Longwood (12/17/16)

21





AISHA EDWARDS

Guard • 5-8• Jr. • Boca Raton, Fla.• Chipola College

Major: Multidisciplinary Studies

Prior to WVU: National Junior College Athletic Association (NJCAA) Second Team All-American...Tabbed the No. 2 junior college freshman by the Collegiate Girls Basketball Report...Averaged 14.4 points, 3.3 rebounds, 5.8 assists and 2.3 assists per contest...Her 161 assists ranked 15th in the NJCAA, while her 2.0 assist-to-turnover ratio was 35th...Tied for the team lead in points per contest...Shot 43.5 percent from the field and 30.2 percent from behind the three-point line...Reached double-figure scoring in 21 of 28 games...Tallied a game-high 32 points in Chipola's 78-64 upset win over eventual NJCAA National Champion Gulf Coast State on Feb. 6...Dished out 14 assists in a 69-55 win over Northwest Florida State on Jan. 12.

Aisha Edwards 2016-17 Game-By-Game

Edwards' Season Highs

Points
Minutes
FGM
FGA
FG%
3FGM
3FGA
3FG%
FTM
FTA
FT%
Rebounds
Assists
Turnovers
Blocks
Steals

Edwards' Career Highs

Points
Minutes
FGM
FGA
FG%
3FGM
3FGA
3FG%
FTM
FTA
FT%
Rebounds
Assists
Turnovers
Blocks
Steals

Aisha Edwards Conference Statistical Totals

Aisha Edwards Career Statistical Totals



KRISTINA KING

Forward • 6-3 • Jr. • Mebane, N.C. • Gulf Coast State

Major: Multidisciplinary Studies

2016-17 Highlights: Made her WVU debut vs. Charleston Southern (Nov. 12), scoring eight points and grabbing three rebounds in 19 minutes...Netted 12 points, going 4-of-5 from the field, while grabbing six rebounds in win over Howard (Nov. 15)...Scored a season-high 16 points and grabbed eight rebounds in the win over East Carolina (Nov. 23)...Led WVU by matching a season-high with 16 points and setting new season marks in rebounds (9) and blocks (4) against Ole Miss (Dec. 4)...Again matched season-high 16 points and nine rebounds in the win over USC Upstate (Dec. 10)...In the win over Longwood (Dec. 17), she scored 11 points and grabbed five rebounds in 25 minutes...Registered first double-double at WVU with 14 points and 10 rebounds season-high St. Mary's (Dec. 21).

Kristina King 2016-17 Game-By-Game

				Total		3-Point	ers	Free th	rows		Rebour	nds								
Opponent	Date	gs	min	fg-fga	pct	3fg-fga	pct	ft-fta	pct	off	def	tot	avg	pf	а	t/o	blk	stl	pts	avg
CHARLESTON SOUTHER	11-12-16		19	2-6	.333	0-1	.000	4-8	.500	2	1	3	3.0	4	0	2	0	2	8	8.0
HOWARD	11-15-16		21	4-5	.800	0-0	.000	4-7	.571	4	2	6	4.5	1	0	1	1	2	12	10.0
COPPIN STATE	11-19-16		20	2-7	.286	0-0	.000	1-2	.500	1	5	6	5.0	3	0	3	0	2	5	8.3
vs North Carolina A&T	11-22-16		18	2-7	.286	0-0	.000	4-4	1.000	4	2	6	5.3	3	0	2	0	0	8	8.3
vs East Carolina	11-23-16		24	6-8	.750	0-0	.000	4-5	.800	5	3	8	5.8	2	0	0	0	2	16	9.8
vs Auburn	11-24-16		17	3-4	.750	0-0	.000	2-5	.400	1	4	5	5.7	2	0	2	0	0	8	9.5
HIGH POINT	11-27-16		10	2-3	.667	0-0	.000	0-2	.000	1	1	2	5.1	1	0	1	0	0	4	8.7
MOREHEAD STATE	11-30-16		22	7-12	.583	0-0	.000	0-4	.000	3	4	7	5.4	1	4	0	3	2	14	9.4
OLE MISS	12-4-16		28	6-7	.857	0-0	.000	4-6	.667	2	7	9	5.8	1	1	2	4	2	16	10.1
USC UPSTATE	12-10-16		19	7-9	.778	0-0	.000	2-2	1.000	3	6	9	6.1	2	1	1	0	1	16	10.7
LONGWOOD	12-17-16		25	5-7	.714	0-0	.000	1-2	.500	3	2	5	6.0	4	2	2	2	2	11	10.7
MOUNT ST. MARY'S	12-21-16		22	7-11	.636	0-1	.000	0-0	.000	6	4	10	6.3	3	2	2	0	1	14	11.0
Totals		0	245	53-86	.616	0-2	.000	26-47	.553	35	41	76	6.3	27	10	18	10	16	132	11.0

Games played: 12 Minutes/game: 20.4 Points/game: 11.0 FG Pct: 61.6 3FG Pct: 0.0 FT Pct: 55.3 Rebounds/game: 6.3 Assists/game: 0.8 Turnovers/game: 1.5 Assist/turnover ratio: 0.6 Steals/game: 1.3 Blocks/game: 0.8

Kristina King Conference Statistical Totals

Kristina King Career Statistical Totals

			Total		3-Point		F-Throw	/S		Rebo	unds								Scoring pts avg
Season	gp-gs	min/avg	fg-fga	pct	fg-fga	pct	ft-fta	pct	off	def	tot	avg	pf	fo	ast	to	blk	stl	pts avg
2016-17 TOTAL		245/20.4	53-86	.616		.000	26-47	.553	35	41	76	6.3	27	0	10	18	10	16l	132 11.0 132 11.0

King's Season Highs

Points16, 3x, last, USC Upstate (12/10/16)
Minutes 28, Ole Miss (12/4/16)
FGM 7, 3x, last, Mount St. Mary's (12/21/16)
FGA12, Morehead State (11/30/16)
FG% 85.7%, Ole Miss (12/4/16)
3FGMN/A
3FGA. 1, 2x, last, Mount St. Mary's (12/21/16)
3FG%N/A
FTM 4, 5x, last, Ole Miss (12/4/16)
FTA
FT% 100.0%, 2x, last, USC Upstate (12/10/16)
Rebounds 10, Mount St. Mary's (12/21/16)
Assists4, Morehead State (11/30/16)
Turnovers
Blocks 4, Ole Miss (12/4/16)
Steals2, 7x, last, Longwood (12/17/16)

King's Career Highs

Points16, 3x, last, USC Upstate (12/10/16)
Minutes 28, Ole Miss (12/4/16)
FGM 7, 3x, last, Mount St. Mary's (12/21/16)
FGA12, Morehead State (11/30/16)
FG% 85.7%, Ole Miss (12/4/16)
3FGMN/A
3FGA. 1, 2x, last, Mount St. Mary's (12/21/16)
3FG%N/A
FTM 4, 5x, last, Ole Miss (12/4/16)
FTA
FT%100.0%, 2x, last, USC Upstate (12/10/16)
Rebounds10, Mount St. Mary's (12/21/16)
Assists4, Morehead State (11/30/16)
Turnovers
Blocks 4, Ole Miss (12/4/16)
Steals2, 7x, last, Longwood (12/17/16)

King's Double-Doubles

14 pts, 10 rebs.... Mount St. Mary's (12/21/16)





ANJA MARTIN

Forward/Guard • 5-11 • So. • San Antonio, Texas • John Paul Stevens

Major: Broadcast Journalism

2016-17 Highlights: Netted a career-high eight points after making 3-of-3 from the field and 1-of-1 from behind the three-point line in a season-opening win over Charleston Southern (Nov. 12)...Scored a field goal in 11 minutes vs. Howard (Nov. 15)... Made a free throw and grabbed a rebound against Coppin State (Nov. 19)...Recorded a steal in six minutes of action vs. North Carolina A&T (Nov. 22)...Grabbed two rebounds in six minutes against East Carolina (Nov. 23)...Made a free throw and grabbed a rebound in three minutes against High Point (Nov. 27)...Made a career-high two three-pointers in the span of nine minutes vs. USC Upstate (Dec. 10)...Tallied five points and grabbed three rebounds in 12 minutes against Longwood (Dec. 17)...Corralled two rebounds in the win over Mount St. Mary's (Dec. 21).

Anja Martin 2016-17 Game-By-Game

-				Tota	al	3-Poin	ters	Free th	rows		Rebou	nds								
Opponent	Date	gs	min	fg-fga	pct	3fg-fga	pct	ft-fta	pct	off	def	tot	avg	pf	а	t/o	blk	stl	pts	avg
CHARLESTON SOUTHER	11-12-16		16	3-3	1.000	1-1	1.000	1-2	.500	2	2	4	4.0	3	1	1	0	1	8	8.0
HOWARD	11-15-16		11	1-2	.500	0-1	.000	0-0	.000	1	0	1	2.5	2	0	0	0	0	2	5.0
COPPIN STATE	11-19-16		10	0-0	.000	0-0	.000	1-2	.500	1	0	1	2.0	1	0	0	0	0	1	3.7
vs North Carolina A&T	11-22-16		6	0-1	.000	0-0	.000	0-0	.000	0	0	0	1.5	3	0	0	0	1	0	2.8
vs East Carolina	11-23-16		6	0-0	.000	0-0	.000	0-0	.000	1	1	2	1.6	0	0	1	0	0	0	2.2
vs Auburn	11-24-16		1	0-0	.000	0-0	.000	0-0	.000	0	0	0	1.3	1	0	0	0	0	0	1.8
HIGH POINT	11-27-16		3	0-0	.000	0-0	.000	1-2	.500	1	0	1	1.3	0	0	0	0	0	1	1.7
MOREHEAD STATE	11-30-16		10	0-0	.000	0-0	.000	0-0	.000	0	0	0	1.1	1	1	0	0	0	0	1.5
OLE MISS	12-4-16		1	0-0	.000	0-0	.000	0-0	.000	0	1	1	1.1	1	0	0	0	0	0	1.3
USC UPSTATE	12-10-16		9	2-3	.667	2-2	1.000	0-0	.000	0	0	0	1.0	3	0	0	0	0	6	1.8
LONGWOOD	12-17-16		12	2-5	.400	0-2	.000	1-3	.333	2	1	3	1.2	2	1	1	0	1	5	2.1
MOUNT ST. MARY'S	12-21-16		9	0-0	.000	0-0	.000	0-2	.000	1	1	2	1.3	1	0	1	0	0	0	1.9
Totals		0	94	8-14	.571	3-6	.500	4-11	.364	9	6	15	1.3	18	3	4	0	3	23	1.9

Games played: 12 Minutes/game: 7.8 Points/game: 1.9 FG Pct: 57.1 3FG Pct: 50.0 FT Pct: 36.4 Rebounds/game: 1.3 Assists/game: 0.3 Turnovers/game: 0.3 Assist/turnover ratio: 0.8 Steals/game: 0.3

Anja Martin Conference Statistical Totals

		Total		3-Point		F-Throw	s		Rebo	unds								Scorir	ng
Season gp-gs	min/avg	fg-fga	pct	fg-fga	pct	ft-fta	pct	off	def	tot	avg	pf	fo	ast	to	blk	stl	pts	avg
2015-16 6-0 TOTAL 6-0			.000 .000	0-0 0-0	.000 .000	0-0 0-0	.000. .000	0	0	0	0.0 0.0	3	0	0	0	0	0	0	0.0

Anja Martin Career Statistical Totals

-			Total		3-Point		F-Throw	s		Rebo	unds								Scori	ng
Season	gp-gs	min/avg	fg-fga	pct	fg-fga	pct	ft-fta	pct	off	def	tot	avg	pf	fo	ast	to	blk	stl	pts	avg
2015-16	14-0	92/6.6	2-20	.100	0-2	.000	3-4	.750	6	3	9	0.6	10	0	2	3	1	1	7	0.5
2016-17	12-0	94/7.8	8-14	.571	3-6	.500	4-11	.364	9	6	15	1.3	18	0	3	4	0	3	23	1.9
TOTAL	26-0	186/7.2	10-34	.294	3-8	.375	7-15	.467	15	9	24	0.9	28	0	5	7	1	4	30	1.2

Martin's Season Highs

•
Points 8, Charleston Southern (11/12/16)
Minutes 16, Charleston Southern (11/12/16)
FGM3, Charleston Southern (11/12/16)
FGA 5, Longwood (12/17/16)
FG%100.0%, Charleston Southern (11/12/16)
3FGM2, USC Upstate (12/10/16)
3FGA 2, Longwood (12/17/16)
3FG%100.0%, 2x, last, USC Upstate (12/10/16)
FTM1, 4x, last, Longwood (12/17/16)
FTA
FT% 50.0%, 3x, last, High Point (11/27/16)
Rebounds4, Charleston Southern (11/12/16)
Assists 1, 3x, last, Longwood (12/17/16)
Turnovers1, 4x, last, Mount St. Mary's (12/21/16)
BlocksN/A
Steals1, 3x, last, Longwood (12/17/16)

Martin's Career Highs

Points 8, Charleston Southern (11/12/16)
Minutes 15, Fairleigh Dickinson (12/6/15)
FGM3, Charleston Southern (11/12/16)
FGA5, 2x, last, Longwood (12/17/16)
FG% 100.0%, Charleston Southern (11/12/16)
3FGM2, USC Upstate (12/10/16)
3FGA2, 2x, last, Longwood (12/17/16)
3FG%100.0%, 2x, last, USC Upstate (12/10/16)
FTM 3, vs. Grand Canyon (11/24/15)
FTA 4, vs. Grand Canyon (11/24/15)
FT%75.0%, vs. Grand Canyon (11/24/15)
Rebounds4, Charleston Southern (11/12/16)
Assists 2, vs. Grand Canyon (11/24/15)
Turnovers 2, vs. Grand Canyon (11/24/15)
Blocks1, Coppin State (11/16/15)
Steals1, 4x, last, Longwood (12/17/16)



TYNICE MARTIN

Guard • 5-10 • So. • Atlanta, Ga. • Southwest Atlanta Christian Academy

Major: Multidisciplinary Studies • Co-Captain • Preseason All-Big 12 Honorable Mention

2016-17 Highlights: Tallied 27 points and set career-highs in free throws made (10) and blocks (2) in WVU's win over Howard (Nov. 15)...In her return to Georgia, she scored a career-best 28 points and went 9-of-9 from the field in the victory over North Carolina A&T...Led the Mountaineers with 16 points against Auburn (Nov. 24) en route to Savannah Invitational MVP accolades...Connected on a career-high 10 field goals and led WVU with 21 points in the win over High Point (Nov. 27)...Tallied 10 points and grabbed five rebounds in the win over Ole Miss (Dec. 4)...Led the Mountaineers with 21 points, while dishing out a career-high seven assists and corralling six rebounds against Longwood (Dec. 17)...Tallied 16 points and four rebounds in the win over Mount St. Mary's (Dec. 21).

Tynice Martin 2016-17 Game-By-Game

				Total		3-Point	ers	Free th	rows		Rebou	nds								
Opponent	Date	gs	min	fg-fga	pct	3fg-fga	pct	ft-fta	pct	off	def	tot	avg	pf	а	t/o	blk	stl	pts	avg
CHARLESTON SOUTHER	11-12-16	*	26	7-13	.538	3-7	.429	0-0	.000	0	3	3	3.0	0	2	1	0	1	17	17.0
HOWARD	11-15-16	*	29	7-14	.500	3-9	.333	10-10	1.000	1	3	4	3.5	3	2	1	2	3	27	22.0
COPPIN STATE	11-19-16	*	33	6-17	.353	1-7	.143	6-6	1.000	1	2	3	3.3	2	2	2	0	3	19	21.0
vs North Carolina A&T	11-22-16	*	35	9-15	.600	1-2	.500	9-9	1.000	0	2	2	3.0	2	3	0	0	2	28	22.8
vs East Carolina	11-23-16	*	34	7-13	.538	0-1	.000	2-2	1.000	0	6	6	3.6	4	2	1	0	2	16	21.4
vs Auburn	11-24-16	*	39	5-14	.357	3-6	.500	3-4	.750	0	2	2	3.3	2	1	2	1	2	16	20.5
HIGH POINT	11-27-16	*	33	10-20	.500	1-6	.167	0-1	.000	0	3	3	3.3	2	4	1	1	4	21	20.6
MOREHEAD STATE	11-30-16	*	33	7-23	.304	2-8	.250	1-1	1.000	1	5	6	3.6	1	1	2	1	0	17	20.1
OLE MISS	12-4-16	*	39	3-9	.333	1-4	.250	3-6	.500	1	4	5	3.8	3	1	4	0	1	10	19.0
USC UPSTATE	12-10-16	*	31	5-12	.417	3-6	.500	1-4	.250	1	4	5	3.9	0	3	1	0	2	14	18.5
LONGWOOD	12-17-16	*	28	9-18	.500	3-8	.375	0-0	.000	1	5	6	4.1	1	7	1	0	1	21	18.7
MOUNT ST. MARY'S	12-21-16	*	31	7-17	.412	0-6	.000	2-4	.500	0	4	4	4.1	1	2	0	1	1	16	18.5
Totals		12	391	82-185	.443	21-70	.300	37-47	.787	6	43	49	4.1	21	30	16	6	22	222	18.5

Games played: 12 Minutes/game: 32.6 Points/game: 18.5 FG Pct: 44.3 3FG Pct: 30.0 FT Pct: 78.7 Rebounds/game: 4.1 Assists/game: 2.5 Turnovers/game: 1.3 Assist/turnover ratio: 1.9 Steals/game: 1.8 Blocks/game: 0.5

Martin's Season Highs

· · · · · · · · · · · · · · · · · · ·
Points28, vs. NC A&T (11/22/16)
Minutes
FGM10, High Point (11/27/16)
FGA23, Morehead State (11/30/16)
FG%60.0%, vs. NC A&T (11/22/16)
3FGM3, 5x, last, Longwood (12/17/16)
3FGA9, Howard (11/15/16)
3FG%50.0%, 3x, last, USC Upstate (12/10/16)
FTM 10, Howard (11/15/16)
FTA10, Howard (11/15/16)
FT% 100.0%, 5x, last, vs. Morehead St. (11/30/16)
Rebounds6, 3x, last, Longwood (12/17/16)
Assists 7, Longwood (12/17/16)
Turnovers 4, Ole Miss (12/4/16)
Blocks2, Howard (11/15/16)
Steals4, High Point (11/27/16)

Martin's Career Highs

Ŭ
Points28, vs. NC A&T (11/22/16)
Minutes
FGM10, High Point (11/27/16)
FGA23, Morehead State (11/30/16)
FG%75.0%, Oklahoma State (2/27/16)
3FGM4, at Kansas State (1/6/16)
3FGA9, Howard (11/15/16)
3FG% 100.0%, 4x, last, Oklahoma (2/17/16)
FTM 10, Howard (11/15/16)
FTA10, Howard (11/15/16)
FT%100.0%, 18x, last, vs. Morehead St. (11/30/16)
Rebounds 8, 3x last at Ohio State (3/20/16
Assists 7, Longwood (12/17/16)
Turnovers
Blocks2, Howard (11/15/16)
Steals5, TCU (2/24/16)

Martin's 20-Point Games

20	Oklahoma State (2/27/16)
	Kansas State (3/5/16)
27	Howard (11/15/16)
	vs. North Carolina A&T (11/22/16)
21	High Point (11/27/16)
	Longwood (12/17/16)

Tynice Martin Conference Statistical Totals

			Total		3-Point		F-Throw	/S		Rebo	unds								Scori	ng
Season	gp-gs	min/avg	fg-fga	pct	fg-fga	pct	ft-fta	pct	off	def	tot	avg	pf	fo	ast	to	blk	sti	pts	avg
2015-16 TOTAL	18-0 18-0	442/24.6 442/24.6	79-208 79-208	.380 .380		.276 .276	22-22 22-22					2.5 2.5								

Tynice Martin Career Statistical Totals

			Total		3-Point		F-Throw	s		Rebo	ounds								Scorin	ng
Season	gp-gs	min/avg	fg-fga	pct	fg-fga	pct	ft-fta	pct	off	def	tot	avg	pf	fo	ast	to	blk	stl	pts	avg
2015-16 2016-17 TOTAL		828/23.7 391/32.6 1219/25.9	82-185	.403 .443 .417		.255 .300 .272	37-47	.787	6	43		4.1	21	0	30	16	6	22	222	18.5





KRYSTALINE McCUNE

Forward • 6-4• Fr. • Louisville, Ky.• duPont Manual

Major: Multidisciplinary Studies

Prior to WVU: Averaged 9.5 points and 8.9 rebounds and shot 50 percent from the field as a senior...Led the Crimsons to a 21-8 record, a Region 7 title and a Kentucky Sweet 16 appearance....Named to the Louisville Courier Journal's All-State Girls Basketball First Team...Region 7 Player of the Year...Listed as a candidate for the 2016 Miss Kentucky Basketball Award... Tabbed a 2016 Kentucky East-West All-Star...Nominee for the 2016 McDonald's All-American Game...Suffered a knee injury in the Sweet 16 game versus Murray in spring 2016...As a junior, averaged 10.0 points and 8.6 rebounds...Named second team All-State by the Lexington Herald-Leader in 2015....Garnered 2015 Louisville Courier Journal's Third Team All-State honors.... Ranked as the No. 15 best player in her position by ESPN HoopGurlz.

Krystaline McCune 2016-17 Game-By-Game

McCune's Season Highs

Points
Minutes
FGM
FGA
FG%
3FGM
3FGA
3FG%
FTM
FTA
FT%
Rebounds
Assists
Turnovers
Blocks
Steals

McCune's Career Highs

Delinte
Points
Minutes
FGM
FGA
FG%
3FGM
3FGA
3FG%
FTM
FTA
FT%
Rebounds
Assists
Turnovers
Blocks
Steals

Krystaline McCune Conference Statistical Totals

Krystaline McCune Career Statistical Totals



LANAY MONTGOMERY

Center • 6-5 • Sr. • Pittsburgh, Pa. • Academy of the Holy Cross

Bachelor's: Psychology • Graduate School: Communications Studies • Co-Captain • Preseason All-Big 12 Honorable Mention

2016-17 Highlights: Scored the go-ahead layup with 12 seconds remaining against Auburn (Nov. 24), finishing with 13 points, five rebounds and three blocks...Inked a double-double with 15 points and 14 rebounds, while dishing out a career-high three assists and blocking five shots vs. High Point (Nov. 27)...NCAA Weekly Starting Five (Dec. 7)...Connected on 9-of-9 from the field and finished with 19 points and eight rebounds in the win over Longwood (Dec. 17)...Tallied 16 points and 10 rebounds in the win over Mount St. Mary's (Dec. 21) ... Her five blocked shots against Mount St. Mary's (Dec. 21), moved her to No. 2 on WVU's all-time blocked shots list.

Lanay Montgomery 2016-17 Game-By-Game

				Tota	al	3-Point	lers	Free th	rows		Rebou	nds								
Opponent	Date	gs	min	fg-fga	pct	3fg-fga	pct	ft-fta	pct	off	def	tot	avg	pf	а	t/o	blk	stl	pts	avg
CHARLESTON SOUTHER	11-12-16	*	21	7-7	1.000	0-0	.000	3-4	.750	7	11	18	18.0	1	1	4	1	0	17	17.0
HOWARD	11-15-16	*	20	2-10	.200	0-0	.000	3-4	.750	7	6	13	15.5	3	1	3	2	0	7	12.0
COPPIN STATE	11-19-16	*	21	3-5	.600	0-0	.000	1-2	.500	5	2	7	12.7	1	0	2	7	0	7	10.3
vs North Carolina A&T	11-22-16	*	11	1-1	1.000	0-0	.000	2-2	1.000	1	6	7	11.3	4	0	3	3	0	4	8.8
vs East Carolina	11-23-16	*	9	1-3	.333	0-0	.000	2-2	1.000	1	2	3	9.6	4	1	2	0	0	4	7.8
vs Auburn	11-24-16	*	22	6-8	.750	0-0	.000	1-2	.500	2	3	5	8.8	4	1	1	3	0	13	8.7
HIGH POINT	11-27-16	*	31	6-9	.667	0-0	.000	3-4	.750	6	8	14	9.6	1	3	5	5	2	15	9.6
MOREHEAD STATE	11-30-16	*	25	10-11	.909	0-0	.000	3-4	.750	7	11	18	10.6	1	0	3	6	0	23	11.3
OLE MISS	12-4-16	*	14	3-3	1.000	0-0	.000	2-4	.500	2	3	5	10.0	5	1	2	2	0	8	10.9
USC UPSTATE	12-10-16	*	22	8-9	.889	0-0	.000	0-0	.000	4	6	10	10.0	0	2	0	5	0	16	11.4
LONGWOOD	12-17-16	*	17	9-9	1.000	0-0	.000	1-2	.500	3	5	8	9.8	0	1	1	3	0	19	12.1
MOUNT ST. MARY'S	12-21-16	*	22	7-9	.778	0-0	.000	2-2	1.000	1	9	10	9.8	0	0	0	5	0	16	12.4
Totals		12	235	63-84	.750	0-0	.000	23-32	.719	46	72	118	9.8	24	11	26	42	2	149	12.4

Games played: 12 Minutes/game: 19.6 Points/game: 12.4 FG Pct: 75.0 FT Pct: 71.9 Rebounds/game: 9.8 Assists/game: 0.9 Turnovers/game: 2.2 Assist/turnover ratio: 0.4 Steals/game: 0.2 Blocks/game: 3.5

Montgomery's Season Highs

	3.10
Points23, Morehead State (11/30	0/16)
Minutes31, High Point (11/2)	7/16)
FGM10, Morehead State (11/30	0/16)
FGA11, Morehead State (11/30	0/16)
FG% . 100.0%, 4x, last, Longwood (12/17	7/16)
3FGM	.N/A
3FGA	.N/A
3FG%	.N/A
FTM 3, 3x, last, Morehead State (11/30	0/16)
FTA4, 4x, last, Ole Miss (12/4	4/16)
FT% 100.0%, 3x, last, Mount St. Mary's (12/2	21/16)
Rebounds 18, 2x, last, Morehead State (11/3	0/16)
Assists	7/16)
Turnovers5, High Point (11/2)	7/16)
Blocks 7, Coppin St. (11/19	9/16)
Steals2, High Point (11/2)	7/16)

Montgomery's Career Highs

Morehead State (11/30/16)
Morehead State (11/30/16)
3x, last, Ole Miss (12/4/16)
N/A
N/A
N/A
7, vs. Marshall (12/13/15)
2x, vs. Marshall (12/13/15)
10x, last, vs. ECU (11/23/16)
10x, last, vs. ECU (11/23/16) 24, Temple (4/1/15)
24, Temple (4/1/15)
24, Temple (4/1/15) 3, High Point (11/27/16)

Lanay Montgomery Conference Statistical Totals

			lotal		3-Point		F-Throw	/S		Rebo	ounds								Scorii	ng
Season	gp-gs	min/avg	fg-fga	pct	fg-fga	pct	ft-fta	pct	off	def	tot	avg	pf	fo	ast	to	blk	stl	pts	avg
2013-14	11-0	30/2.7	2-3	.667	0-0	.000	1-7	.143	3	4	7	0.6	3	0	0	5	1	1	5	0.5
2014-15	18-17	427/23.7	26-63	.413	0-0	.000	10-29	.345	59	79	138	7.7	48	1	5	32	59	12	62	3.4
2015-16	18-18	427/23.7	54-93	.581	0-0	.000	25-34	.735	35	98	133	7.4	48	0	3	43	46	9	133	7.4
TOTAL	47-35	884/18.8	82-159	.516	0-0	.000	36-70	.514	97	181	278	5.9	99	1	8	80	106	22	200	4.3

Lanay Montgomery Career Statistical Totals

			Total		3-Point		F-Throw	S		Rebo	ounds								Scori	ing
Season	gp-gs	min/avg	fg-fga	pct	fg-fga	pct	ft-fta	pct	off	def	tot	avg	pf	fo	ast	to	blk	stl	pts	avg
2013-14	24-0	139/5.8	14-23	.609	0-0	.000	13-29	.448	16	31	47	2.0	20	0	2	18	10	2	41	1.7
2014-15	38-37	875/23.0	68-140	.486	0-0	.000	20-51	.392	111	183	294	7.7	102	4	8	70	124	28	156	4.1
2015-16	35-35	852/24.3	116-197	.589	0-0	.000	55-81	.679	85	199	284	8.1	90	1	9	78	97	22	287	8.2
2016-17	12-12	235/19.6	63-84	.750	0-0	.000	23-32	.719	46	72	118	9.8	24	1	11	26	42	2	149	12.4
TOTAL	109-84	2101/19.3	261-444	.588	0-0	.000	111-193	.575	258	485	743	6.8	236	6	30	192	273	54	633	5.8

Montgomery's Double-Doubles

10 pts, 12 rebs		
15 pts, 14 rebs	vs. Marshall (12/20/14)	1
12 pts, 17 rebs	No. 5 Baylor (1/10/15)	1
12 pts, 18 rebs	Morehead State (12/2/15)	2
13 pts, 12 rebs	vs. Marshall (12/13/15)	1
	vs. Indiana (12/21/15)	1
14 pts, 17 rebs	Kansas (1/16/16)	
	at Texas Tech (2/2/16)	

15 pts, 15 rebs	lowa State (2/10/16)
	Charleston Southern (11/12/16)
	High Point (11/27/16)
16 pts, 10 rebs	USC Upstate (12/10/16)
16 pts, 10 rebs	Mount St. Mary's (12/21/16)

Montgomery's 20-Point Games

23	Morehead State	(11/30/16)
21	Elon	(12/28/15)







TEANA MULDROW

Forward • 6-1 • So. • East Orange, N.J.• East Orange

Major: Criminology

2016-17 Highlights: Registered her second career double-double with a season-high 21 points and 10 rebounds in the win over ECU (Nov. 23)...Named to the Savannah Invitational All-Tournament Team...Netted third double-double of the year with 18 points and 13 rebounds, while recording a season-high three blocks and three steals against Morehead State (Nov. 30)... Scored 15 points, pulled down 16 rebounds and distributed a career-high five assists vs. USC Upstate (Dec. 10)...Finished with 17 points, five assists and four rebounds, while making 7-of-7 from the field in the win over Longwood (Dec. 17)...Matched career-high with five assists, while scoring 14 points and grabbing five boards against Mount St. Mary's (Dec. 21).

Teana Muldrow 2016-17 Game-By-Game

				Tota	al 🛛	3-Poin	ters	Free th	rows		Rebou	nds								
Opponent	Date	gs	min	fg-fga	pct	3fg-fga	pct	ft-fta	pct	off	def	tot	avg	pf	а	t/o	blk	stl	pts	avg
CHARLESTON SOUTHER	11-12-16	*	23	7-12	.583	2-2	1.000	1-1	1.000	2	5	7	7.0	3	3	1	1	2	17	17.0
HOWARD	11-15-16	*	26	4-10	.400	1-1	1.000	2-2	1.000	3	5	8	7.5	2	4	3	0	3	11	14.0
COPPIN STATE	11-19-16	*	20	5-8	.625	0-1	.000	1-1	1.000	2	5	7	7.3	5	0	3	2	3	11	13.0
vs North Carolina A&T	11-22-16	*	27	4-6	.667	1-1	1.000	6-7	.857	5	4	9	7.8	4	1	2	2	0	15	13.5
vs East Carolina	11-23-16	*	32	8-14	.571	1-3	.333	4-6	.667	3	7	10	8.2	3	0	3	1	3	21	15.0
vs Auburn	11-24-16	*	34	3-14	.214	0-2	.000	2-4	.500	1	13	14	9.2	2	3	2	1	0	8	13.8
HIGH POINT	11-27-16	*	32	5-13	.385	0-2	.000	2-5	.400	4	6	10	9.3	2	3	5	2	2	12	13.6
MOREHEAD STATE	11-30-16	*	23	6-12	.500	0-0	.000	6-10	.600	5	8	13	9.8	4	4	1	3	3	18	14.1
OLE MISS	12-4-16	*	20	4-8	.500	0-1	.000	0-0	.000	0	5	5	9.2	4	2	4	1	4	8	13.4
USC UPSTATE	12-10-16	*	25	5-8	.625	0-1	.000	5-5	1.000	1	5	6	8.9	3	5	3	0	4	15	13.6
LONGWOOD	12-17-16	*	21	7-7	1.000	2-2	1.000	1-2	.500	1	3	4	8.5	0	5	0	1	1	17	13.9
MOUNT ST. MARY'S	12-21-16	*	17	6-9	.667	0-3	.000	2-2	1.000	1	4	5	8.2	1	5	1	0	0	14	13.9
Totals		12	300	64-121	529	7-19	368	32-45	711	28	70	98	82	33	35	28	14	25	167	13.9

Games played: 12 Minutes/game: 25.0 Points/game: 13.9 FG Pct: 52.9 3EG Pct: 36.8 FT Pct: 71.1

Rebounds/game: 8.2 Assists/game: 2.9 Turnovers/game: 2.3 Assist/turnover ratio: 1.3 Steals/game: 2.1 Blocks/game: 1.2

Muldrow's Season Highs

Points 21, vs. East Carolina (11/23/16)
Minutes
FGM 8, vs. East Carolina (11/23/16)
FGA14, 2x, last, vs. Auburn (11/24/16)
FG% 100.0%, Longwood (12/17/16)
3FGM2, 2x, last, Longwood (12/17/16)
3FGA. 3, 2x, last, Mount St. Mary's (12/21/16)
3FG% 100.0%, 4x, last, Longwood (12/17/16)
FTM 6, 2x, last, Morehead State (11/30/16)
FTA10, Morehead State (11/30/16)
FT% 100.0%, 5x, last, Mount St. Mary's (12/21/16)
Rebounds 14, vs. Auburn (11/24/16)
Assists 5, 3x, last, Mount St. Mary's (12/21/16)
Turnovers5, High Point (11/27/16)
Blocks3, Morehead State (11/30/16)
Steals4, 2x, last, USC Upstate (12/10/16)

Muldrow's Career Highs

Teana Muldrow Conference Statistical Totals

			Total		3-Point		F-Throw	/S		Rebo	ounds								Scori	ng
Season	gp-gs	min/avg	fg-fga	pct	fg-fga	pct	ft-fta	pct	off	def	tot	avg	pf	fo	ast	to	blk	stl	pts	avg
2014-15 2015-16 TOTAL	18-5 16-1 34-6	347/21.7	58-109	.312 .532 .422	18-67 20-39 38-106	.269 .513 .358	24-42	.538 .571 .564	30	42 55 97	57 85 142	3.2 5.3 4.2	26 46 72	2	13 18 31	34 34 68	10 19 29	6 9 15	160	5.2 10.0 7.4

Teana Muldrow Career Statistical Totals

			Total		3-Point		F-Throw	s		Rebo	ounds								Scor	ing
Season	gp-gs	min/avg	fg-fga	pct	fg-fga	pct	ft-fta	pct	off	def	tot	avg	pf	fo	ast	to	blk	stl	pts	avg
2014-15	38-17	618/16.3	96-277	.347	47-157	.299	23-45	.511	50	107	157	4.1	75	2	29	76	19	22	262	6.9
2015-16	33-1	768/23.3	127-256	.496	39-86	.453	57-88	.648	59	137	196	5.9	93	2	42	70	32	42	350	10.6
2016-17	12-12	300/25.0	64-121	.529	7-19	.368	32-45	.711	28	70	98	8.2	33	1	35	28	14	25	167	13.9
TOTAL	83-30	1686/20.3	287-654	.439	93-262	.355	112-178	.629	137	314	451	5.4	201	5	106	174	65	89	779	9.4

21 pts, 10 rebs.....at TCU (1/24/16) 21 pts, 10 rebs.... vs. East Carolina (11/23/16) 12 pts, 10 rebs.....High Point (11/27/16) 18 pts, 13 rebs......Morehead State (11/30/16)

Muldrow's Double-Doubles Muldrow's 20-Point Games

23	Saint Francis (12/29/14)
20	Buffalo (3/19/15)
20	vs. Yale (11/29/15)
	at TCU (1/24/16)
	TCU (2/24/16)
	vs. Auburn (11/24/16)



KATRINA PARDEE

Guard • 5-9 • So. • Cedar Park, Texas • Vista Ridge

Major: Exercise Physiology

2016-17 Highlights: Made 3-of-5 from the field and finished with eight points against Charleston Southern (Nov. 12)...Scored 17 points and grabbed a career-high six rebounds in the win over Coppin State (Nov. 19)...Hit three treys and finished with 10 points in the victory over East Carolina (Nov. 23)...Connected on a three-pointer, while grabbing a rebound and a steal vs. Auburn (Nov. 24)...Netted nine points and matched a career-high with two steals in the win over High Point (Nov. 27)...Against Morehead State (Nov. 30), scored nine points and grabbed five rebounds...Made four field goals to finish with nine points in the win over USC Upstate (Dec. 10)...Handed out a career-high 10 assists and scored six points against Longwood (Dec. 17)... Tallied five points and two rebounds in the win over Mount St. Mary's (Dec. 21).

Katrina Pardee 2016-17 Game-By-Game

				Total		3-Point	ers	Free th	rows		Rebour	nds								
Opponent	Date	gs	min	fg-fga	pct	3fg-fga	pct	ft-fta	pct	off	def	tot	avg	pf	а	t/o	blk	stl	pts	avg
CHARLESTON SOUTHER	11-12-16	*	16	3-5	.600	2-4	.500	0-0	.000	0	0	0	0.0	4	1	0	0	0	8	8.0
HOWARD	11-15-16	*	20	1-2	.500	0-0	.000	2-4	.500	0	1	1	0.5	3	0	1	0	1	4	6.0
COPPIN STATE	11-19-16	*	29	6-12	.500	3-7	.429	2-2	1.000	0	6	6	2.3	2	2	1	1	0	17	9.7
vs North Carolina A&T	11-22-16	*	21	3-7	.429	2-5	.400	0-0	.000	0	2	2	2.3	1	0	0	2	0	8	9.3
vs East Carolina	11-23-16	*	27	3-9	.333	3-7	.429	1-2	.500	1	1	2	2.2	1	1	1	0	1	10	9.4
vs Auburn	11-24-16	*	14	1-3	.333	1-2	.500	0-0	.000	0	1	1	2.0	2	0	5	0	1	3	8.3
HIGH POINT	11-27-16	*	25	4-9	.444	1-3	.333	0-0	.000	1	1	2	2.0	0	0	0	0	2	9	8.4
MOREHEAD STATE	11-30-16	*	25	2-8	.250	2-4	.500	3-4	.750	0	5	5	2.4	3	2	3	0	1	9	8.5
OLE MISS	12-4-16	*	17	1-5	.200	0-2	.000	0-0	.000	1	2	3	2.4	2	0	1	0	0	2	7.8
USC UPSTATE	12-10-16	*	18	4-9	.444	1-6	.167	0-0	.000	1	2	3	2.5	2	2	1	0	0	9	7.9
LONGWOOD	12-17-16	*	21	2-9	.222	2-6	.333	0-0	.000	1	1	2	2.5	3	10	0	0	1	6	7.7
MOUNT ST. MARY'S	12-21-16	*	18	2-5	.400	1-2	.500	0-0	.000	1	1	2	2.4	2	0	0	0	1	5	7.5
Totals		12	251	32-83	.386	18-48	.375	8-12	.667	6	23	29	2.4	25	18	13	3	8	90	7.5

Games played: 12 Minutes/game: 20.9 Points/game: 7.5 FG Pct: 38.6 3FG Pct: 37.5 FT Pct: 66.7

Rebounds/game: 2.4 Assists/game: 1.5 Turnovers/game: 1.1 Assist/turnover ratio: 1.4 Steals/game: 0.7 Blocks/game: 0.3

Katrina Pardee Conference Statistical Totals

			Total		3-Point	- [F-Throw	s		Rebo	unds								Scori	ng
Season	gp-gs	min/avg	fg-fga	pct	fg-fga	pct	ft-fta	pct	off	def	tot	avg	pf	fo	ast	to	blk	stl	pts	avg
2015-16	18-18	222/12.3	30-91	.330	14-49	.286	6-6	1.000	11	22	33	1.8	24	1	12	18	0	9	80	4.4
TOTAL	18-18	222/12.3	30-91	.330	14-49	.286	6-6	1.000	11	22	33	1.8	24	1	12	18	0	9	80	4.4

Katrina Pardee Career Statistical Totals

			Total		3-Point		F-Throw	s		Rebo	ounds								Scori	ng
Season	gp-gs	min/avg	fg-fga	pct	fg-fga	pct	ft-fta	pct	off	def	tot	avg	pf	fo	ast	to	blk	stl	pts	avg
2015-16 2016-17 TOTAL	35-35 12-12 47-47	498/14.2 251/20.9 749/15.9	32-83	.333 .386 .347	18-48	.287 .375 .310	8-12	.857 .667 .788	6	23	68 29 97	2.4	55 25 80	0	18	13	3	8		7.5

Pardee's Season Highs

Points 17, Coppin St. (11/19/16)
Minutes
FGM6, Coppin St. (11/19/16)
FGA 12, Coppin St. (11/19/16)
FG% 60.0%, Charleston Southern (11/12/16)
3FGM.3, 2x, last, vs. East Carolina (11/23/16)
3FGA7, 2x, last, vs. East Carolina (11/23/16)
3FG%50.0%, 3x, last, Mount St. Mary's (12/21/16)
FTM 3, Morehead State (11/30/16)
FTA 4, 2x, last, Morehead State (11/30/16)
FT%100.0%, Coppin St. (11/19/16)
Rebounds 6, Coppin St. (11/19/16)
Assists 10, Longwood (12/17/16)
Turnovers
Blocks2, vs. NC A&T (11/22/16)
Steals2, High Point (11/27/16)

Pardee's Career Highs

•
Points
Minutes
FGM7, Fairleigh Dickinson (12/6/15)
FGA14, 2x, last, FDU (12/6/15)
FG%80.0%, at Kansas (1/3/16)
3FGM4, 2x, last at lowa State (12/21/15)
3FGA9, Delaware State (11/14/15)
3FG% 66.7%, vs. Grand Canyon (11/24/15)
FTM 3, Morehead State (11/30/16)
FTA 4, 2x, last, Morehead State (11/30/16)
FT%100.0%, 8x, last, Coppin St. (11/19/16)
Rebounds
Assists 10, Longwood (12/17/16)
Turnovers5, vs. Auburn (11/24/16)
Blocks2, vs. NC A&T (11/22/16)
Steals2, 2x, last, High Point (11/27/16)





CHANIA RAY

Guard • 5-8 • Jr. • Alexandria, Va. • Florida State

Major: Criminology • Co-Captain

2016-17 Highlights: Dished out a personal-best 11 assists and scored six points in the season-opening win over Charleston Southern (Nov. 12)...Registered a career-high 17 points, seven field goals, three treys and five steals in the win over Howard (Nov. 15)...Led the team with eight assists, while grabbing a career-best seven rebounds and scoring seven points in the win over Coppin State (Nov. 19)...Led WVU with eight assists, scored six points and grabbed four steals against High Point (Nov. 27)...Tallied eight points, distributed three assists and grabbed three boards in the win over Longwood (Dec. 17)...Recorded eight points, six rebounds and six against Mount St. Mary's (Dec. 21).

Chania Ray 2016-17 Game-By-Game

				Total		3-Point	ers	Free th	rows		Rebour	nds								
Opponent	Date	gs	min	fg-fga	pct	3fg-fga	pct	ft-fta	pct	off	def	tot	avg	pf	а	t/o	blk	stl	pts	avg
CHARLESTON SOUTHER	11-12-16	*	33	1-6	.167	0-3	.000	4-6	.667	1	3	4	4.0	2	11	4	0	2	6	6.0
HOWARD	11-15-16	*	36	7-14	.500	3-7	.429	0-0	.000	0	4	4	4.0	1	5	3	0	5	17	11.5
COPPIN STATE	11-19-16	*	36	1-5	.200	1-4	.250	4-6	.667	1	6	7	5.0	1	8	3	1	3	7	10.0
vs North Carolina A&T	11-22-16	*	35	3-10	.300	0-2	.000	3-3	1.000	0	4	4	4.8	1	6	7	0	0	9	9.8
vs East Carolina	11-23-16	*	36	3-9	.333	1-5	.200	2-2	1.000	1	4	5	4.8	3	4	4	0	2	9	9.6
vs Auburn	11-24-16	*	39	0-4	.000	0-3	.000	2-2	1.000	0	5	5	4.8	3	4	4	0	0	2	8.3
HIGH POINT	11-27-16	*	34	2-5	.400	2-3	.667	0-0	.000	0	2	2	4.4	3	8	3	0	4	6	8.0
MOREHEAD STATE	11-30-16	*	29	3-6	.500	2-3	.667	0-0	.000	0	2	2	4.1	2	4	2	0	2	8	8.0
OLE MISS	12-4-16	*	29	1-3	.333	0-2	.000	2-4	.500	0	2	2	3.9	4	4	4	0	0	4	7.6
USC UPSTATE	12-10-16	*	27	4-6	.667	1-2	.500	0-0	.000	0	4	4	3.9	0	7	4	1	4	9	7.7
LONGWOOD	12-17-16	*	24	3-6	.500	2-4	.500	0-0	.000	0	3	3	3.8	2	3	3	0	0	8	7.7
MOUNT ST. MARY'S	12-21-16	*	34	2-10	.200	0-3	.000	4-4	1.000	0	6	6	4.0	1	6	2	1	3	8	7.8
Totals		12	392	30-84	.357	12-41	.293	21-27	.778	3	45	48	4.0	23	70	43	3	25	93	7.8

Games played: 12 Minutes/game: 32.7 Points/game: 7.8 FG Pct: 35.7 3FG Pct: 29.3 FT Pct: 77.8 Rebounds/game: 4.0 Assists/game: 5.8 Turnovers/game: 3.6 Assist/turnover ratio: 1.6 Steals/game: 2.1 Blocks/game: 0.3

Chania Ray Conference Statistical Totals

		1	Total		3-Point		F-Throw	s		Rebo	unds								Scori	ng
Season	gp-gs	min/avg	fg-fga	pct	fg-fga	pct	ft-fta	pct	off	def	tot	avg	pf	fo	ast	to	blk	stl	pts	avg
2015-16 TOTAL		315/17.5 315/17.5		.329 .329		.250 .250		.500 .500		27 27	36 36	2.0 2.0		1 1		42 42		14 14		

Chania Ray Career Statistical Totals

		Ī	Total		3-Point		F-Throw	s		Rebo	unds								Scori	ng
Season	gp-gs	min/avg	fg-fga	pct	fg-fga	pct	ft-fta	pct	off	def	tot	avg	pf	fo	ast	to	blk	stl	pts	avg
2015-16	25-24	472/18.9	35-115	.304	16-59	.271	29-49	.592	10	39	49	2.0	54	1	56	63	2	22	115	4.6
2016-17	12-12	392/32.7	30-84	.357	12-41	.293	21-27	.778	3	45	48	4.0	23	0	70	43	3	25	93	7.8
TOTAL	37-36	864/23.4	65-199	.327	28-100	.280	50-76	.658	13	84	97	2.6	77	1	126	106	5	47	208	5.6

Ray's Season Highs

Points	-	•
FGM7, Howard (11/15/16) FGA14, Howard (11/15/16) FG%66.7%, USC Upstate (12/10/16) 3FGM	Points	17, Howard (11/15/16)
FGA14, Howard (11/15/16) FG% FGM66.7%, USC Upstate (12/10/16) 3FGM66.7%, USC Upstate (12/10/16) 3FGA7, Howard (11/15/16) 3FG%	Minutes	39, vs. Auburn (11/24/16)
FG%	FGM	7, Howard (11/15/16)
3FGM3, Howard (11/15/16) 3FGA7, Howard (11/15/16) 3FG%66.7%, 2x, last, Morehead St. (11/30/16) FTM 4, 3x, last, Mount St. Mary's (12/21/16) FTA6, 2x, last, Coppin St. (11/19/16) FT% 100.0%, 4x, last, Mount St. Mary's (12/21/16) Rebounds7, Coppin St. (11/19/16) Assists 11, Charleston Southern (11/12/16) Turnovers7, vs. NC A&T (11/22/16)	FGA	14, Howard (11/15/16)
3FGA7, Howard (11/15/16) 3FG%66.7%, 2x, last, Morehead St. (11/30/16) FTM4, 3x, last, Mount St. Mary's (12/21/16) FTA6, 2x, last, Coppin St. (11/19/16) FT%100.0%, 4x, last, Mount St. Mary's (12/21/16) Rebounds7, Coppin St. (11/19/16) Assists11, Charleston Southern (11/12/16) Turnovers7, vs. NC A&T (11/22/16)	FG%	66.7%, USC Upstate (12/10/16)
3FG% 66.7%, 2x, last, Morehead St. (11/30/16) FTM 4, 3x, last, Mount St. Mary's (12/21/16) FTA6, 2x, last, Coppin St. (11/19/16) FT% 100.0%, 4x, last, Mount St. Mary's (12/21/16) Rebounds7, Coppin St. (11/19/16) Assists 11, Charleston Southern (11/12/16) Turnovers7, vs. NC A&T (11/22/16)	3FGM	3, Howard (11/15/16)
FTM 4, 3x, last, Mount St. Mary's (12/21/16) FTA6, 2x, last, Coppin St. (11/19/16) FT% 100.0%, 4x, last, Mount St. Mary's (12/21/16) Rebounds7, Coppin St. (11/19/16) Assists 11, Charleston Southern (11/12/16) Turnovers7, vs. NC A&T (11/22/16)	3FGA	7, Howard (11/15/16)
FTA6, 2x, last, Coppin St. (11/19/16) FT% 100.0%, 4x, last, Mount St. Mary's (12/21/16) Rebounds7, Coppin St. (11/19/16) Assists 11, Charleston Southern (11/12/16) Turnovers7, vs. NC A&T (11/22/16)	3FG% 66.7%,	2x, last, Morehead St. (11/30/16)
FT% 100.0%, 4x, last, Mount St. Mary's (12/21/16) Rebounds7, Coppin St. (11/19/16) Assists 11, Charleston Southern (11/12/16) Turnovers7, vs. NC A&T (11/22/16)	FTM 4, 3x, las	st, Mount St. Mary's (12/21/16)
Rebounds7, Coppin St. (11/19/16) Assists 11, Charleston Southern (11/12/16) Turnovers7, vs. NC A&T (11/22/16)	FTA6,	2x, last, Coppin St. (11/19/16)
Assists 11, Charleston Southern (11/12/16) Turnovers	FT% 100.0%, 4	x, last, Mount St. Mary's (12/21/16)
Turnovers7, vs. NC A&T (11/22/16)	Rebounds	
	Assists 11, C	harleston Southern (11/12/16)
Blocks1, 3x, last, Mount St. Mary's (12/21/16)	Turnovers	7, vs. NC A&T (11/22/16)
	Blocks1, 3x, la	ast, Mount St. Mary's (12/21/16)
Steals5, Howard (11/15/16)	Steals	5, Howard (11/15/16)

Ray's Career Highs

	•
Points	17, Howard (11/15/16)
Minutes	36, 2x, last, Coppin St. (11/19/16)
FGM	7, Howard (11/15/16)
FGA	
FG% .100.0	%, 2x, last, Kansas State (2/6/16)
3FGM	
3FGA	
3FG% 1	00.0%, 2x, last vs. Texas (3/6/16)
FTM	
FTA	6, 5x, last, Coppin St. (11/19/16)
FT%100.0%	%, 7x, last, Mount St. Mary's (12/21/16)
Rebounds	
Assists 11	1, Charleston Southern (11/12/16)
Turnovers	
Blocks1, 5	x, last, Mount St. Mary's (12/21/16)
Steals	5, Howard (11/15/16)
* - WVU career-h	highs only



DESIREE RHODES

Post • 6-1 • Sr. • Aurora, III. • Wabash Valley College

Major: Sociology and Anthropology

2016-17 Highlights: Grabbed a career-high 12 rebounds and made two free throws in the season-opening win over Charleston Southern (Nov. 12)...Snatched four rebounds, dished out an assist and blocked a shot in 14 minutes vs. Howard (Nov. 15)... Made a field goal, blocked a career-best three shots and grabbed three rebounds vs. Coppin State (Nov. 19)...Registered a career-high six points and grabbed six rebounds vs. North Carolina A&T (Nov. 22)...Corralled five rebounds in the victory over East Carolina (Nov. 23)...Blocked two shots against Morehead State (Nov. 30)...Matched career high with three field goals and six points in WVU's victory over Ole Miss on Dec. 4...Led WVU with nine rebounds in the win over Longwood (Dec. 17)... Corralled three boards against Mount St. Mary's (Dec. 21).

Desiree Rhodes 2016-17 Game-By-Game

				Tot	al	3-Point	ers	Free th	rows		Rebou	nds								
Opponent	Date	gs	min	fg-fga	pct	3fg-fga	pct	ft-fta	pct	off	def	tot	avg	pf	а	t/o	blk	stl	pts	avo
CHARLESTON SOUTHER	11-12-16		18	0-3	.000	0-1	.000	2-4	.500	3	9	12	12.0	0	0	3	0	1	2	2.0
HOWARD	11-15-16		14	0-1	.000	0-0	.000	0-0	.000	2	2	4	8.0	2	1	3	1	0	0	1.0
COPPIN STATE	11-19-16		15	1-1	1.000	0-0	.000	0-0	.000	1	2	3	6.3	2	1	1	3	0	2	1.3
vs North Carolina A&T	11-22-16		23	3-6	.500	0-0	.000	0-2	.000	2	4	6	6.3	4	0	1	0	1	6	2.5
vs East Carolina	11-23-16		15	0-2	.000	0-0	.000	0-0	.000	2	3	5	6.0	1	0	1	0	0	0	2.0
vs Auburn	11-24-16		7	0-0	.000	0-0	.000	0-0	.000	0	1	1	5.2	3	0	1	0	0	0	1.7
HIGH POINT	11-27-16		5	0-0	.000	0-0	.000	1-2	.500	0	1	1	4.6	1	0	0	0	0	1	1.6
MOREHEAD STATE	11-30-16		6	0-0	.000	0-0	.000	0-0	.000	0	0	0	4.0	1	0	0	2	0	0	1.4
OLE MISS	12-4-16		18	3-5	.600	0-0	.000	0-0	.000	2	3	5	4.1	3	0	1	1	0	6	1.9
USC UPSTATE	12-10-16		8	1-1	1.000	0-0	.000	0-0	.000	0	3	3	4.0	0	0	0	0	0	2	1.9
LONGWOOD	12-17-16		15	0-2	.000	0-0	.000	0-0	.000	3	6	9	4.5	1	0	2	1	1	0	1.7
MOUNT ST. MARY'S	12-21-16		13	0-0	.000	0-0	.000	0-2	.000	2	1	3	4.3	3	1	0	1	1	0	1.6
Totals		0	157	8-21	.381	0-1	.000	3-10	.300	17	35	52	4.3	21	3	13	9	4	19	1.6

Games played: 12 Minutes/game: 13.1 Points/game: 1.6 FG Pct: 38.1 3FG Pct: 0.0 FT Pct: 30.0 Rebounds/game: 4.3 Assists/game: 0.3 Turnovers/game: 1.1 Assist/turnover ratio: 0.2 Steals/game: 0.3 Blocks/game: 0.8

Desiree Rhodes Conference Statistical Totals

			Total	1	3-Poin	t	F-Throw	/S		Rebo	unds								Scori	ng
Season	gp-gs	min/avg	fg-fga	pct	fg-fga	pct	ft-fta	pct	off	def	tot	avg	pf	fo	ast	to	blk	stl	pts	avg
2015-16 TOTAL	12-0 12-0	85/7.1 85/7.1	5-8 5-8	.625 .625		1.000 1.000	1-2 1-2	.500 .500		16 16	23 23	1.9 1.9		1 1	2 2	2 2	2 2	4 4	12 12	1.0 1.0

Desiree Rhodes Career Statistical Totals

			Total		3-Poin	t	F-Throw	s		Rebo	unds								Scori	ng
Season	gp-gs	min/avg	fg-fga	pct	fg-fga	pct	ft-fta	pct	off	def	tot	avg	pf	fo	ast	to	blk	stl	pts	avg
2015-16	21-0	125/6.0	9-15	.600	1-1	1.000	2-6	.333	11	25	36	1.7	18	1	3	6	4	4	21	1.0
2016-17	12-0	157/13.1	8-21	.381	0-1	.000	3-10	.300	17	35	52	4.3	21	0	3	13	9	4	19	1.6
TOTAL	33-0	282/8.5	17-36	.472	1-2	.500	5-16	.313	28	60	88	2.7	39	1	6	19	13	8	40	1.2

Rhodes' Season Highs

Points6, 2x, last, Ole Miss (12/4/16)
Minutes23, NC A&T (11/22/16)
FGM3, 2x, last, Ole Miss (12/4/16)
FGA5, 2x, last, Ole Miss (12/4/16)
FG%100.0%, 2x, last, USC Upstate (12/10/16)
3FGMN/A
3FGA1, Charleston Southern (11/12/16)
3FG%N/A
FTM2, Charleston Southern (11/12/16)
FTA4, Charleston Southern (11/12/16)
FT% 50.0%, 2x, last, High Point (11/27/16)
Rebounds 12, Charleston Southern (11/12/16)
Assists 1, 3x, last, Mount St. Mary's (12/21/16)
Turnovers
Blocks
Steals1, 4x, last, Mount St. Mary's (12/21/16)

Rhodes' Career Highs

Points	.6, 2x, last, Ole Miss (12/4/16)
Minutes	23, NC A&T (11/22/16)
FGM	.3, 2x, last, Ole Miss (12/4/16)
FGA	.5, 2x, last, Ole Miss (12/4/16)
FG% 100.0%,	5x, last, USC Upstate (12/10/16)
3FGM	1, at Kansas (1/3/16)
3FGA 1, 2x, las	t Charleston Southern (11/12/16)
3FG%	100.0%, at Kansas (1/3/16)
FTM2, C	harleston Southern (11/12/16)
FTA 4, C	harleston Southern (11/12/16)
FT% 50.0%,	2x, last, High Point (11/27/16)
Rebounds 12,	Charleston Southern (11/12/16)
Assists 1, 6x, l	ast, Mount St. Mary's (12/21/16)
Turnovers	3, 2x, last, Howard (11/15/16)
Blocks	
Steals	4, at Kansas (1/3/16)





MARLENA SCHMIDT

Forward • 6-6• R-Fr. • Eighty Four, Pa.• Ringgold

Major: Undergraduate Studies

2016-17 Highlights: Made her collegiate debut against Morehead State (Nov. 30), logging one minute of action...Registered a rebound in seven minutes played against USC Upstate (Dec. 10)...Grabbed a rebound in the win over Longwood (Dec. 17)... Netted two rebounds in six minutes against Mount St. Mary's (Dec. 21).

П

Marlena Schmidt 2016-17 Game-By-Game

				Total		3-Point	lers	Free th	rows		Rebou	nds								
Opponent	Date	gs	min	fg-fga	pct	3fg-fga	pct	ft-fta	pct	off	def	tot	avg	pf	а	t/o	blk	stl	pts	avg
MOREHEAD STATE	11-30-16	i	1	0-0	.000	0-0	.000	0-0	.000	0	0	0	0.0	0	0	0	0	0	0	0.0
USC UPSTATE	12-10-16	i	7	0-1	.000	0-0	.000	0-0	.000	0	1	1	0.5	1	0	0	0	0	0	0.0
LONGWOOD	12-17-16	i	1	0-0	.000	0-0	.000	0-0	.000	0	1	1	0.7	0	0	0	0	0	0	0.0
MOUNT ST. MARY'S	12-21-16	i i	6	0-0	.000	0-0	.000	0-0	.000	1	1	2	1.0	0	0	1	0	0	0	0.0
Totals		0	15	0-1	.000	0-0	.000	0-0	.000	1	3	4	1.0	1	0	1	0	0	0	0.0

Games played: 4 Minutes/game: 3.8 FG Pct: 0.0 Rebounds/game: 1.0 Turnovers/game: 0.3

Marlena Schmidt Conference Statistical Totals

Marlena Schmidt Career Statistical Totals

			Total		3-Point		F-Throw	s		Rebo	unds								Scori	ng
Season	gp-gs	min/avg	fg-fga	pct	fg-fga	pct	ft-fta	pct	off	def	tot	avg	pf	fo	ast	to	blk	stl	pts	avg
2016-17	4-0	15/3.8	0-1	.000	0-0	.000	0-0	.000	1	3	4	1.0	1	0	0	1	0	0	0	0.0
TOTAL	4-0	15/3.8	0-1	.000	0-0	.000	0-0	.000	1	3	4	1.0	1	0	0	1	0	0	0	0.0

PointsN/A
Minutes
FGMN/A
FGA 1, USC Upstate (12/10/16)
FG%N/A
3FGMN/A
3FGAN/A
3FG%N/A
FTMN/A
FTAN/A
FT%N/A
Rebounds2, Mount St. Mary's (12/21/16)
AssistsN/A
Turnovers 1, Mount St. Mary's (12/21/16)
BlocksN/A
StealsN/A

Schmidt's Career Highs

Points	N/A
Minutes	7, USC Upstate (12/10/16)
FGM	N/A
FGA	1, USC Upstate (12/10/16)
FG%	N/A
3FGM	N/A
3FGA	N/A
3FG%	N/A
FTM	N/A
FTA	N/A
FT%	N/A
Rebounds 2	, Mount St. Mary's (12/21/16)
Assists	N/A
Turnovers 1	, Mount St. Mary's (12/21/16)
Blocks	N/A
Steals	N/A





NIA STAPLES

Guard • 5-9 • Fr. • Cincinnati, Ohio • Lakota West

Major: Sport and Exercise Psychology

Prior to WVU: Lettered four years at Lakota West High in Cincinnati, Ohio, under coach Andy Fishman...Rated as a the nation's No. 27 point guard by ESPN HoopGurlz...Finished her high school career with 1,270 points, 400 rebounds, 209 steals and a program-record 268 assists...Guided Lakota West to a 93-13 record during her four years; including a 38-game win streak... Averaged 16.9 points, 5.5 rebounds, 2.5 steals and 2.4 assists per game as a senior...Shot at a 51.6 percent clip from the field and 37.1 percent from behind the three-point line as a senior...Selected as the 2016 Associated Press Ohio co-Player of the Year...Tabbed the 2016 Sportswoman of the Year by the Ohio-Northern Kentucky Women's Sports Association...Selected as the Cincinnati Enquirer's 2016 Girl's Basketball Player of the Year...2016 Greater Miami Conference Player of the Year.

Nia Staples 2016-17 Game-By-Game

Staples' Season Highs
Points
Minutes
FGM
FGA
FG%
3FGM
3FGA
3FG%
FTM
FTA
FT%
Rebounds
Assists
Turnovers
Blocks
Steals

Staples' Career Highs

Points
Minutes
FGM
FGA
FG%
3FGM
3FGA
3FG%
FTM
FTA
FT%
Rebounds
Assists
Turnovers
Blocks
Steals

Nia Staples Conference Statistical Totals

Nia Staples Career Statistical Totals

33





BAILEY THOMAS

Guard • 5-9• Fr. • Rochester Hills, Mich. • Centennial (Nev.)

Major: Multidisciplinary Studies

2016-17 Highlights: Connected on a three-pointer and collected a steal in her collegiate debut against Charleston Southern (Nov. 12)...Made two free throws in the win vs. Howard (Nov. 15)...Had a pair of steals in nine minutes of action against Coppin State (Nov. 19)...Handed out an assist in three minutes against Morehead State (Nov. 30)...Collected a steal in seven minutes played vs. USC Upstate (Dec. 10)...Scored four points, dished out two assists, grabbed a rebound, blocked a shot and collected a steal in eight minutes vs. Longwood (Dec. 17)...Made a free throw in 10 minutes against Mount St. Mary's (Dec. 21).

Bailey Thomas 2016-17 Game-By-Game

•				Tota	·	3-Point	ers	Free th	rows		Rebou	nds								
Opponent	Date	gs	min	fg-fga	pct	3fg-fga	pct	ft-fta	pct	off	def	tot	avg	pf	а	t/o	blk	stl	pts	avg
CHARLESTON SOUTHER	11-12-16		9	1-4	.250	1-3	.333	0-0	.000	1	0	1	1.0	2	0	0	0	1	3	3.0
HOWARD	11-15-16		5	0-0	.000	0-0	.000	2-2	1.000	0	0	0	0.5	0	0	0	0	0	2	2.5
COPPIN STATE	11-19-16		9	0-2	.000	0-2	.000	0-0	.000	0	0	0	0.3	3	0	1	0	2	0	1.7
MOREHEAD STATE	11-30-16		3	0-0	.000	0-0	.000	0-0	.000	0	0	0	0.3	1	1	0	0	0	0	1.3
USC UPSTATE	12-10-16		7	0-1	.000	0-1	.000	0-0	.000	0	0	0	0.2	0	0	0	0	1	0	1.0
LONGWOOD	12-17-16		8	1-4	.250	0-2	.000	2-2	1.000	0	1	1	0.3	1	2	0	1	1	4	1.5
MOUNT ST. MARY'S	12-21-16		10	0-0	.000	0-0	.000	1-2	.500	0	0	0	0.3	1	0	0	0	0	1	1.4
Totals		0	51	2-11	.182	1-8	.125	5-6	.833	1	1	2	0.3	8	3	1	1	5	10	1.4

Games played: 7 Minutes/game: 7.3 Points/game: 1.4 FG Pct: 18.2 3FG Pct: 12.5 FT Pct: 83.3 Rebounds/game: 0.3 Assists/game: 0.4 Turnovers/game: 0.1 Assist/turnover ratio: 3.0 Steals/game: 0.7 Blocks/game: 0.1

Bailey Thomas Conference Statistical Totals

Bailey Thomas Career Statistical Totals

			Total		3-Point		F-Throw	s		Rebo	unds								Scori	ng
Season	gp-gs	min/avg	fg-fga	pct	fg-fga	pct	ft-fta	pct	off	def	tot	avg	pf	fo	ast	to	blk	stl	pts	avg
2016-17	7-0	51/7.3	2-11	.182	1-8	.125	5-6	.833	1	1	2	0.3	8	0	3	1	1	5	10	1.4
TOTAL	7-0	51/7.3	2-11	.182	1-8	.125	5-6	.833	1	1	2	0.3	8	0	3	1	1	5	10	1.4

Thomas' Season Highs

	•
	Points 4, Longwood (12/17/16)
	Minutes 10, Mount St. Mary's (12/21/16)
	FGM1, 2x, last, Longwood (12/17/16)
	FGA4, 2x, last, Longwood (12/17/16)
	FG% 25.0%, 2x, last, Longwood (12/17/16)
	3FGM 1, Charleston Southern (11/12/16)
	3FGA 3, Charleston Southern (11/12/16)
	3FG%33.3%, Charleston Southern (11/12/16)
	FTM2, 2x, last, Longwood (12/17/16)
	FTA 2, 3x, last, Mount St. Mary's (12/21/16)
	FT%100.0%, 2x, last, Longwood (12/17/16)
	Rebounds1, 2x, last, Longwood (12/17/16)
	Assists 2, Longwood (12/17/16)
	Turnovers 1, Coppin St. (11/19/16)
	Blocks 1, Longwood (12/17/16)
	Steals
1	

Thomas' Career Highs

Points 4, Longwood (12/17/16)
Minutes 10, Mount St. Mary's (12/21/16)
FGM1, 2x, last, Longwood (12/17/16)
FGA4, 2x, last, Longwood (12/17/16)
FG% 25.0%, 2x, last, Longwood (12/17/16)
3FGM 1, Charleston Southern (11/12/16)
3FGA 3, Charleston Southern (11/12/16)
3FG%33.3%, Charleston Southern (11/12/16)
FTM2, 2x, last, Longwood (12/17/16)
FTA 2, 3x, last, Mount St. Mary's (12/21/16)
FT%100.0%, 2x, last, Longwood (12/17/16)
Rebounds1, 2x, last, Longwood (12/17/16)
Assists 2, Longwood (12/17/16)
Turnovers 1, Coppin St. (11/19/16)
Blocks 1, Longwood (12/17/16)
Steals2, Coppin St. (11/19/16)

2016	ST VIRGINIA MOUNTAINEERS 5-17 Record: 12-0, 0-0 BIG 12 kings: 12 (AP)/12 (Coaches)	Tynic KRYS LANA TEAN	A Edwards Martin e MARTIN TALINE McCUN Y Montgomery A MULDROW IIA Ray teE Rhodes a PARDEE taples	E CHRIS Luh-	EE-shuh -juh eece S-tuh-lynn mil NAY H-nuh mull- NIGH-uh uh-ray DEE uh		Head Coach: Mike Carey Associate Head Coach: Chester Nichols Assistant Coach: Diane Richardson Assistant Coach: Lester Rowe Operations/Asst. to HC: Patrick Biondo Video Coordinator: Craig Carey Coordinator of Player Development: Lauren Reda
WVU Oppone Big 12 F NCAA		SPG BPG 10.1 7.4 8.5 1.6 2 2 61 2	The Mour WVU lead	ntaineers (1 Is the cour	2-0) are o try with a	ne of just 28.3 field	n in the Big 12 Conference on Thursday. eight teams left in NCAA D1 that are unbeaten. goal percentage defense. eld goal percentage is No. 1 nationally.
2	Alexis BREWER Guard, 5-9, So1L Buffalo, Ky./Bardstown	Season 6.6 Career 4.6 Season: Pts: Career: Pts:	2.8 2. 1.5 1. 16 Reb: 5 7 16 Reb: 5 7	.1 41.5 Ast: 4 Ast: 4	39.3 6	7.6 • Sco 9.2 • Fini • Mat • Talli	de a trey and dished out 3 ASTs vs. Mount ored CH 16 PTs & had 5 REBs vs. Longwood ished with 12 PTs and 3 ASTs vs. Ole Miss tched SH with 13 PTs vs. High Point (Nov. 27) ied 13 PTs in win over Howard (Nov. 15)
9 4	Nia STAPLES Guard, 5-9, FrHS Cincinnati, Ohio/Lakota West	Season Season: Pts:	Reb:	PG FG Ast:	3FG F	at La • '16 • '16 Kentu	eraged 16.9 ppg, 5.5 rpg, 2.5 spg and 2.4 apg kota West AP Ohio co-Player of the Year Sports Woman of the Year by Ohio-Northern ucky Women's Sports Association
5	Tynice MARTIN Guard, 5-10, So1L Atlanta, Ga./SW Atlanta Christian Aca.	Season 18.5 Career 12.4 Season: Pts: Career: Pts:	5 4.1 2. 4 3.4 1. 28 Reb: 6 7 28 Reb: 8 7	.8 41.7 Ast: 7 Ast: 7	27.2 7	8.7 • Sco 9.8 • Tied • Led • Net	rd in Big 12 with 18.5 points per game ored double-figures in 20 of last 22 games d for TH with 16 PTs in win vs. Mount St. Mary's MVU w/21 PTs & had CH 7 ASTs vs. LWU tted CH 28 pts & SH 6 REBs vs. NC A&T
11	Teana MULDROW Forward, 6-1, Jr2L East Orange, N.J./East Orange	Season 13.9 Career 9.4 Season: Pts: Career: Pts:	8.2 2. 5.4 1. 21 Reb: 14 23 Reb: 14	.3 43.9 Ast: 5 Ast: 5	35.5 6	1.1 • Hac 2.9 • DBI • Tiec • Sav	tted 14 PTs, 5 REBs & 5 ASTs vs. the Mount d 17 PTs and 5 ASTs in win over Longwood L-DBL with 18 PTs & 13 REBs vs. Morehead St. d CH 14 REBs & scored 8 PTs vs. Auburn vannah Invitational All-Tournament Team
12	Chania RAY Guard, 5-8, Jr1L Alexandria, Va./Florida State	PPC Season 7.8 Career 5.6 Season: Pts: Career: Pts:	4.0 5. 2.6 3. 17 Reb: 7 A	.4 32.7 Ast: 11	29.3 7	7.8 • Talli 5.8 • Had • Inke	cond in Big 12 with 5.8 APG ied 8 PTs, 6 REBs and 6 ASTs vs. the Mount d 8 PTs, 3 REBs and 3 ASTs vs. Longwood ed CH 17 PTs vs. Howard (Nov. 15) tted CH 11 ASTs vs. Charleston Southern
13	Kristina KING Forward, 6-3, JrTR Mebane, N.C./Gulf Coast State	PP(Season 11.(Season: Pts:	0 6.3 0.		3FG F 0.0 5	5.3 • Had • Mat • '16	ot 58% or higher from the field in last 8 GMs d 1st DBL-DBL with 14 PTs/10 REBs vs. Mount tched SH 16 PTs & had SH 9 REBs vs. Ole Miss WBCA and NJCAA National Player of the Year 12 Preseason Newcomer of the Year
14	Bailey THOMAS Guard, 5-9, FrHS Rochester Hills, Mich./Centennial (Nev.)	PP(Season 1.4 Season: Pts:	0.3 0.		3FG F 12.5 8	3.3 • Sco • Sna • Mad	yed SH 10 mins vs. Mount St. Mary's ored SH 4 PTS and had 2 ASTs vs. Longwood atched two steals against Coppin St. (Nov. 19) de collegiate debut vs. Charleston Southern 12), hitting a trey and grabbing a rebound
15	Lanay MONTGOMERY Center, 6-5, Sr3L Pittsburgh, Pa./Aca. of the Holy Cross	PPC Season 12.4 Career 5.8 Season: Pts: Career: Pts:	9.8 0. 6.8 0. 23 Reb: 18	.3 2.5 Blk: 7	75.0 7	1.9 • Sec 7.5 • Talli • 2nd	in NCAA with 75.0 FG% & 5th with 3.5 BPG cond all-time at WVU with 273 career blocks ied 16 PTs and 10 REBs vs. Mount St. Mary's d WVU player to score 20+, rebound 18+ and < 5+ with 23pts/18rebs/6blks vs. Morehead St.
20	Desiree RHODES Post, 6-1, Sr1L Aurora, Ill./Wabash Valley College	Season 1.6		3 0.8 2 0.4 Blk: 3		0.0 • Led 1.3 • Mat • Net	d three rebounds in win over Mount St. Mary's I WVU with 9 REBS in the win over Longwood tched SH with 6 PTs & had 5 REBs vs. Ole Miss ted SH 6 PTs vs. North Carolina A&T labbed CH 12 REBs in win over Charleston So.
22	Katrina PARDEE Guard, 5-9, So1L Cedar Park, Texas/Vista Ridge	PPC Season 7.5 Career 6.3 Season: Pts: Career: Pts:	2.4 1. 2.1 1. 17 Reb: 6 A	0 34.7 Ast: 10	3FG F 37.5 6 31.0 7	6.7 • Disl 8.8 • Sco • Sco	ied 5 PTs and had 2 REBs vs. Mount St. Mary's hed out a CH 10 ASTs in win over Longwood ored 9 PTs & had 5 REBs against Morehead St. ored 10 PTs in 27 MINs vs. ECU (Nov. 23) tted SH 17 PTs and CH 6 REBs vs. Coppin St.
23	Aisha EDWARDS Guard, 5-8, JrTR Boca Raton, Fla./Chipola JC	PPC Season Season: Pts:	RPG A		3FG F	• Ave Junio • Pre	CAA Second Team All-America rraged 14.4 ppg, 5.8 apg and 3.3 rpg at Chipola or College viously played with Miami (Fla.) before playing hipola JC in 2015-16
24	Anja MARTIN Forward/Guard, 5-11, So1L San Antonio, Texas/John Paul Stevens	PPC Season 1.9 Career 1.2 Season: Pts: Career: Pts:	1.3 0. 0.9 0. 8 Reb: 4 E	2 29.4 3lk: 0		6.4 • Talli 6.7 • Hit	bbed two boards vs. Mount St. Mary's ied 5 PTs and 3 REBs vs. Longwood (Dec. 17) a CH 2 treys and scored 6 PTs vs. USC Upstate ted CH 8 PTs and 4 REBs in win over CSU 12)
45	Marlena SCHMIDT Forward, 6-6, FrRS Eighty Four, Pa./Ringgold	PPC Season 0.0 Season: Pts:	1.0 0.		3FG F 0.0 0	.0 • Had • Gra • Red	lected SH 2 REBs vs. Mount St. Mary's d a rebound against Longwood (Dec. 17) abbed a rebound in win over USC Upstate dshirted during the 2015-16 season bected to see some minutes at the 5 position
55	Krystaline McCUNE Forward, 6-4, FrHS Louisville, Ky./duPont Manual		G RPG A	PG FG	3FG F	T • Ave at dul • Suff	eraged 9.5 points and 8.5 rebounds as a senior Pont Manual fered a knee injury during the Kentucky State nament as a senior

2016-17 WVU PHOTO ROSTER

