

WOMEN'S BASKETBALL

WVU ATHLETIC COMMUNICATIONS PO Box 877 | Morgantown, WV 26507-0877 304.293.2821

WVVUSPCRT5.com

2016-17 SCHEDULE/RESULTS

OVERALL:	20-10
BIG 12:	8-10
HOME:	15-3
AWAY:	2-7
NEUTRAL:	3-0

DATE	OPPONENT	TIME/RESULT
Oct. 31	Concord (exh.)	W, 104-48
Nov. 12	Charleston Southern	W, 88-38
Nov. 15	Howard	W, 95-49
Nov. 19	Coppin State	W, 69-39
Nov. 22	vs. North Carolina A&T ^	W, 80-64
Nov. 23	vs. East Carolina ^	W, 79-47
Nov. 24	vs. Auburn^	W, 56-52
Nov. 27	High Point	W, 82-59
Nov. 30	Morehead State	W, 94-53
Dec. 4	Ole Miss ^{&} (Nexstar)	W, 66-61
Dec. 10	USC Upstate	W, 91-33
Dec. 17	vs. Longwood #	W, 107-40
Dec. 21	Mount St. Mary's	W, 77-45
Dec. 29	at TCU *	W, 83-61
Jan. 1	at K-State [*] (Cox Kansas)	L, 86-71
Jan. 4	#2 Baylor (FS2)	L, 91-56
Jan. 8	#20/24 Oklahoma (FS1)	W, 83-73
Jan. 11	at Texas Tech * (FCS Pacific)	L, 75-66
Jan. 14	#16/17 Texas	L, 73-63
Jan. 18	at Kansas * (ESPN3)	W, 62-51
Jan. 21	at #2/2 Baylor * (FSN)	L, 79-73
Jan. 25	Texas Tech	W, 89-79
Jan. 29	at #12/13 Texas * (FS1)	L, 69-54
Feb. 4	Iowa State	L, 80-55
Feb. 7	at #19/22 Oklahoma * (FCS Central)	
Feb. 11	Oklahoma State [*]	W, 79-53
Feb. 15	#24 K-State (ROOT SPORTS)	W, 66-59
Feb. 18	at Iowa State *	L, 68-53
Feb. 22	TCU	W, 77-73
Feb. 25	at Oklahoma State *	L, 67-63
Feb. 27	Kansas * (ROOT SPORTS)	W, 73-54
Mar. 4	vs. #19 Oklahoma (FSN)+	9:30 p.m.

Savannah Invitational (Savannah, Ga.) & SEC/Big 12 Challenge

Played in Charleston, W.Va.

Big 12 Conference Game

+ Phillips 66 Big 12 Championship (Oklahoma City, Okla.)

All times Eastern • Dates and times subject to change

MEDIA CONTACT:

Russell Luna/Associate Director Email: Russell.Luna@mail.wvu.edu Office: (304) 293-2821 Cell: (304) 290-6236

GAME 31 // (6) WEST VIRGINIA VS. (3) OKLAHOMA

SAT., MARCH 4, 2017 | 9:30 P.M. ET | CHESAPEAKE ENERGY ARENA (8,919) | OKLAHOMA CITY, OKLA.



Ranking (AP/Coaches)19/19 Head Coach Sherri Coale 21st Season at OU464-225 (.673) 21st Season OverallSame Scoring Leader Manning, 12.7 ppg Rebounds Leader ... Pierre-Louis, 7.9 rpg Assists Leader Ortiz, 3.7 apg Steals Leader Manning, 2.1 spg Blocks Leader Mulkey, 2.0 bpg

CHAMPIONSHIP

OKLAHOMA

GAME INFORMATION

Television ... FSN/ROOT SPORTS Pittsburah Talent.. Ron Thulin and Brenda VanLengen Radio ... Mountaineer Sports Network from IMG Talent Dan Zangrilli and Meg Bulger Live Updates@WVUWBB



WEST VIRGINIA

Ranking (AP/Coaches)	NR/NR
2016-17 Record20-10	0, 7-10 Big 12
Head Coach	Mike Carey
16th Season at WVU3	342-181 (.654)
29th Season Overall6	30-283 (.690)
Scoring LeaderT. Ma	artin, 17.8 ppg
Rebounding Leader Mor	tgomery, 9.1 rpg
Assists Leader	Ray, 5.9 apg
Steals LeaderN	lartin, 1.9 spg
Blocks Leader Montgo	mery, 2.8 bpg

THE TREND

FIFTH BIG 12 CHAMPIONSHIP

West Virginia participates in its fifth Big 12 Women's Basketball Championship in 2017. WVU has advanced to the Big 12 semis twice (2014 and 2016) and the title game once (2014).

WEST VIRGINIA'S PROBABLE STARTERS

P #	Name	Ht.	CI.	Hometown	PPG	RPG	FG%	3FG%	Other Stat
G 12	Chania RAY	5-8	Jr.	Alexandria, Va.	8.6	4.0	33.9	28.6	5.9 APG
G 22	Katrina PARDEE	5-9	So.	Cedar Park, Texas	7.0	2.0	35.6	36.0	1.4 3PTPG
G 5	Tynice MARTIN	5-10	So.	Atlanta, Ga.	17.8	4.3	40.9	36.1	1.9 SPG
F 11	Teana MULDROW	6-1	Jr.	East Orange, N.J.	14.7	8.5	47.9	37.3	1.4 SPG
C 15	Lanay MONTGOMERY	6-5	Sr.	Pittsburgh, Pa.	11.2	9.1	68.0	0.0	2.8 BPG

QUICK HITTERS

- No. 6-seed West Virginia (20-10, 8-10) and No. 3-seed Oklahoma (22-8, 13-5) meet in the Phillips 66 Big 12 Championship for the third time in five seasons on Saturday.
- The Mountaineers and Sooners met in WVU's inaugural Big 12 season in 2013, as OU edged WVU, 65-64, in Dallas. The two squads met again two years later with OU prevailing, 67-55.
- This season, the teams split the regular-season series. WVU won, 83-73, at home on Jan. 8, while OU outlasted West Virginia, 90-87, in double-overtime on Feb. 7, in Norman.
- Three Mountaineers earned Big 12 honors, as announced by the league on Wednesday.
- Tynice Martin became the second Mountaineer to earn unanimous All-Big 12 First Team honors as a sophomore. Lanay Montgomery was named to the Big 12 All-Defensive Team, while earning All-Big 12 Honorable Mention. Teana Muldrow also earned All-Big 12 Honorable Mention.



🕐 @WVUWBB #HailWV 🔞 @WVUWBB



STATISTICAL COMPARISONS

	WVU	OU
Scoring		
Per Game	74.6	74.2
Scoring Margin	+12.5	+6.1
Scoring Defense	62.0	68.1
Field Goals-Att	813-1822	795-1917
Field Goal %	446	415
Field Goal Defense	371	390
3-Pt FG-Att	200-572	194-578
3-Pt FG %	350	336
3-Pt FG Per Game.	6.7	6.5
3-Pt FG Defense	298	335
Free Throws	411-569	442-607
FT Percentage		
FT Made Per Game		
Rebounds	1251	1199
Per Game	41.7	40.0
Margin	+6.8	1.1
Assists		
Per Game		
Turnovers	506	467
Per Game	16.9	15.6
Margin		
Assist/TO Ratio		
Steals		
Per Game		
Blocks		
Per Game		
Win/Loss Streak		

SERIES HISTORY

WVU LEADS SERIES, 7-6

In Morgantown: WVU leads, 5-0
In Norman: OU leads, 4-2
At Netural Site: OU leads, 2-0

Last Five Meetings:

Feb. 7, 2017 - L, 90-87 (2OT) - Norman Jan. 8, 2017 - W, 83-73 - Morgantown Feb. 17, 2016 - W, 63-55 - Morgantown Jan. 27, 2016 - L, 57-54 - Norman March 7, 2015 - L, 67-55 - Dallas

SCOUTING OKLAHOMA

• Oklahoma (22-8, 13-5) has lost two of its last three games, including a 103-64 loss at No. 2 Baylor on Monday.

• The Sooners are averaging 74.2 points per game, while surrendering 68.1 ppg. OU leads the league with 9.5 steals per game and is second with 18.3 turnovers forced per contest. OU is second in the league with a 72.8 free throw percentage (442-of-607).

• Three Oklahoma players are averaging double-figures with Maddie Manning leading the way with 12.7 points per game. All-Big 12 Second Team performers Peyton Little and Vionise Pierre-Louis follow with 12.4 points and 12.0 points per game, respectively. Pierre-Louis also leads the team with 7.9 rebounds per game.

• In the two previous meetings this season, WVU's Tynice Martin averaged 26.5 points per game followed by 16.5 ppg from Teana Muldrow.

2016-17 NUMERICAL ROSTER & PRONUNCIATIONS



	Nama	Duamana	Dee	1.14	V.	Llawsstaure (Description Calesal
						Hometown/Previous School
.2	Alexis Brewer		G	5-9	So.	Buffalo, Ky./Bardstown
4	Nia Staples	NEE-uh	G	5-9	Fr.	Cincinnati, Ohio/Lakota West
5	Tynice Martin	TIE-neece	G	5-10	So.	Atlanta, Ga./SW Atlanta Christian Aca
11	Teana Muldrow	tee-AH-nuh MULL-dro	h.F	6-1	Jr.	East Orange, N.J./East Orange
12	Chania Ray	shuh-NYE-uh	G	5-8	Jr.	Alexandria, Va./Florida State
13	Kristina King		F	6-3	Jr.	Mebane, N.C./Gulf Coast State
14	Bailey Thomas		G	5-9	Fr.	Rochester Hills, Mich./Centennial (Ne
15	Lanay Montgomery	luh-NAY	C	6-5	Sr.	Pittsburgh, Pa./Aca. of the Holy Cross
20	Desiree Rhodes	DEZ-uh-ray	P	6-1	Sr.	Aurora, III./Wabash Valley College
.22	Katrina Pardee	par-DEE	G	5-9	So.	Cedar Park, Texas/Vista Ridge
23	Aisha Edwards	eye-EE-shuh	G	5-8	Jr.	Boca Raton, Fla./Chipola College
24	Anja Martin	ANN-juh	F/G	5-11	So.	San Antonio, Texas/John Paul Steven
34	Theresa Ekhelar*	EK-hel-ARR	С	6-6	So.	Woodbridge, N.J./Ohio State
45	Marlena Schmidt		F	6-6	r-Fr.	Eighty Four, Pa./Ringgold
55	Krystaline McCune	CHRIS-tuh-lynn mih-CYOO	NF	6-4	Fr.	Louisville, Kv./duPont Manual

* - Must sit out until the end of the fall 2017 semester due to NCAA transfer rules

Head Coach: Mike Carey (16th season)

Associate Head Coach: Chester Nichols (9th season)

Assistant Coaches: Diane Richardson (1st season), Lester Rowe (6th season)

LAST TIME OUT

- West Virginia (20-10, 8-10) rolled to a 73-54 win over Kansas to conclude the regular season on Monday. The Mountaineers opened the first quarter with a 24-8 lead and only trailed for 12 seconds.
- Tynice Martin led all scorers with 17 points, while Teana Muldrow became the first Mountaineer since Korinne Campbell in 2010 to register her third consecutive double-double performance with 15 points and 11 rebounds for her ninth double-double this season.
- With the victory, West Virginia claimed its 11th 20-win season in 16 years under coach Mike Carey.
- WVU has reached the 20-win plateau for a school-record four consecutive years.

THREE GRAB BIG 12 HONORS

- Three Mountaineers grabbed Big 12 honors, as announced by the league on Wednesday.
- Tynice Martin was a unanimous selection to the All-Big 12 First Team.
- Lanay Montgomery earned a spot on the Big 12 All-Defensive Team for a second year, while garnering All-Big 12 Honorable Mention.
 - Junior Teana Muldrow earned her first conference recognition with All-Big 12 Honorable Mention.

BIG 12 CHAMPIONSHIP PREVIEW

v.)

- West Virginia is the No. 6-seed for the second time in the Phillips 66 Big 12 Championship. WVU was also the No. 6-seed in the 2013 tournament.
- In previous years, WVU earned a No. 2-seed in 2014 after sharing the regularseason title, a No. 7-seed in 2015 and a No. 3-seed in 2016.
- WVU is 2-2 overall in the conference tournament as a No. 6-seed.
- West Virginia owns a 2-2 mark in the Big 12 Championship quarterfinal round. WVU lost to Oklahoma (65-64) in 2013, won vs. TCU (67-59) in 2014, lost to OU (67-55) in 2015 and won (74-65) over Kansas State in 2016.
- WVU reached the Big 12 Championship finals in 2014 after knocking off Texas, 67-60, in the semifinal round.
- Overall, the program has made 16 conference tournament semifinal appearances with seven of those under Mike Carey. Carey's teams are 16-15 (.516) all-time in conference tournaments.
- WVU and Oklahoma meet for the 14th time on Saturday. WVU owns a 7-6 edge in the all-time series. OU has won the previous two meetings in the Big 12 Tournament.
- West Virginia and OU split the regularseason series in 2017. West Virginia won, 83-73, in Morgantown on Jan. 8, while the Sooners outlasted WVU, 90-87, in doubleovertime in Norman on Feb. 7.

2



IN THE POLLS

Associated Press Poll (Feb. 27)

AS	Socialeu Fiess Foi		
	Team	W-L	
1.		28-0	
	Baylor	27-2	
3.	Notre Dame	27-3	
	Maryland	27-2	699
5.	South Carolina	24-4	690
	Mississippi State	27-3	619
6.	Oregon State	27-3	619
8.	Florida State	25-5	561
9.	Ohio State	25-5	550
10.	Stanford	25-5	539
11.	Washington	27-4	534
	Texas	21-7	472
13.	Duke	25-4	470
14.	Louisville	25-6	411
15.	UCLA	22-7	369
16.	Miami	21-7	293
17.	NC State	22-7	265
18.	DePaul	24-6	237
19.	Oklahoma	22-7	230
20.	Kentucky	20-9	177
21.	Syracuse	20-9	170
	Drake	23-4	128
23.	Missouri	21-9	98
24.	Kansas State	21-8	66
25.	Temple	22-6	49

OTHERS RECEIVING VOTES: Creighton 41, Tennessee 31, Michigan 15, South Florida 12, Belmont University 7, Green Bay 5, Arizona State 3, Colorado State 1.

USA Today Coaches' Poll (Feb. 28)

Team	W-L	Pts.
1. Connecticut (32)	29-0	800
2. Baylor	28-2	757
3. Notre Dame	27-3	731
4. Maryland	27-2	707
5. South Carolina	24-4	638
6. Oregon State	27-3	629
Mississippi State	27-3	
8. Ohio State	25-5	
9. Stanford	25-5	536
10. Washington	27-4	517
11. Duke	25-4	460
12. Florida State	25-5	457
13. Louisville	25-6	439
14. Texas	22-7	407
15. UCLA	22-7	355
16. Miami	21-7	301
17. DePaul	24-6	280
18. NC State	22-7	258
19. Oklahoma	22-8	184
20. Syracuse	20-9	170
21. Temple	23-6	144
22. Drake	23-4	130
23. Creighton	22-6	78
24. Kentucky	20-9	53
25. Arizona State	18-11	47

OTHERS RECEIVING VOTES: Missouri 44, Tennessee 32, South Florida 22, Michigan 15, Indiana 10, Kansas State 6, Virginia 3, Marquette 3, Little Rock 3, Jacksonville 2, George Washington 2, Stetson 1, Northwestern 1, New Hampshire 1, Elon 1.

ANOTHER 20-WIN SEASON FOR WVU

West Virginia secured its 11th 20-win season under the direction of 16th year coach Mike Carey with a 73-54 victory over Kansas.

• Overall, the program has produced 15 20-win seasons with 11 of those coming under Carey.

- WVU's victory set a school-record as the fourth consecutive year of reaching 20 or more wins.
- As of Thursday, West Virginia holds a team RPI of 62 with four top 100 RPI victories.
- WVU holds top 50 RPI victories over No. 19 Oklahoma, No. 23 Kansas State and No. 38 Auburn.

MULDROW REACHES 1,000 POINTS

- Teana Muldrow became just the 33rd Mountaineer to reach the 1,000-point milestone with a made free throw at the 5:10 mark of the second quarter vs. TCU (Feb. 22).
- In the victory over TCU, the junior from East Orange, New Jersey, scored a career-best 25 points and grabbed 14 rebounds for her seventh double-double of the season.
- Currently, she has reached double-digit scoring in seven consecutive games.
 The All Big 10 Lengrable Meeting schedule
- The All-Big 12 Honorable Mention selection is third in the Big 12 with 6.0 defensive rebounds per game, third with 8.5 rebounds per game and is seventh with 14.7 points per game. Muldrow is 12th all-time at WVU with 114
- career made treys, 12th with 82 blocks and 14th with 609 rebounds.
- Muldrow is the active team leader with 53 games scored in double-figures.

SINGLE-SEASON NOTABLES

- Tynice Martin (533) is fourth all-time on WVU's sophomore scoring list. She is 11 away from passing Liz Repella (543) for third.
- Martin is the 16th Mountaineer to score 500 or more points in a season.
- Martin's 61 3-pointers are sixth for a Mountaineer sophomore.
- Lanay Montgomery's 85 blocked shots are second all-time by a West Virginia senior and sixth overall.
- If the season concluded today, Montgomery's 68.0 field goal percentage would break her own WVU single-season record (58.9%).
- Chania Ray's 178 assists are fourth all-time by a Mountaineer junior and eighth all-time. She needs four more to pass Rosemark Kosiorek (178) for seventh all-time and third as a junior.
- Ray's 82.9 free throw percentage (58-of-70) is currently the second-best ever by a WVU junior and 11th all-time.
- WVU's 200 three-point makes this season are sixth all-time, while the team's 174 blocks are eighth all-time.

KEY NUMBERS TO A WIN

- WVU is 20-1 when ahead at halftime.
- WVU is 19-1 when shooting higher than its opponent and 7-0 when shooting better than 50 percent from the field.
- WVU is 20-2 when it wins the rebound battle.The Mountaineers are 14-0 when holding their
 - opponents to to less than 60 points.

WIL UPDATE

Team	Big 12	Overall
Baylor	17-1	28-2
Texas	15-3	22-7
Oklahoma	13-5	22-8
Kansas State	11-7	21-9
Iowa State	9-9	18-11
West Virginia	8-10	20-10
Oklahoma State	6-12	16-13
Texas Tech	5-13	13-16
TCU	4-14	12-17
Kansas	2-16	8-21

Friday, March 3 - Big 12 First Round*

G1: (8) Texas Tech vs. (9) TCU (FCS), 7 p.m. G2: (7) Oklahoma State vs. (10) Kansas (FCS), 9:30 p.m.

Saturday, March 4 - Big 12 Quarterfinal Round*

 G3: (4) K-State vs. (5) Iowa State (FSN), Noon

 G4: (1) Baylor vs. G1 Winner (FSN), 2:30 p.m.

 G5: (2) Texas vs. G2 Winner (FSN), 7 p.m.

 G6: (3) Oklahoma vs. (6) WVU (FSN), 9:30 p.m.

Sunday, March 5 - Big 12 Semifinal Round* G7: G3 Winner vs. G4 Winner (FSN), 2:30 p.m. G8: G5 Winner vs. G6 Winner (FSN), 5 p.m.

Monday, March 6 - Big 12 Championship* G9: G7 Winner vs. G8 Winner (FS1), 9 p.m.

 * - played at Chesapeake Energy Arena (Oklahoma City, Okla.)

STAT RANKINGS

- West Virginia ranks in the top-30 nationally in four statistical categories: ninth in blocked shots (5.8 bpg), tied for 29th in scoring offense (74.6 ppg), 29th in rebounding margin (+6.8) and 30th in scoring margin (+12.5).
- Chania Ray is 24th nationally and leads the Big 12 with 5.9 assists per game.
- Tynice Martin is second in the Big 12 and 62nd nationally with 17.8 points per game.
- Lanay Montgomery's 2.8 blocked shots per game are first in the league and 14th nationally.
- Montgomery paces the Big 12 with a 68.0 field goal percentage (140-of-206).
- Sophomore guard Alexis Brewer leads the Big 12 with a 44.4 3-point field goal percentage (32-of-72).

DOUBLE-DOUBLE MANIA

- WVU has surpassed its double-double total of nine from last season with 22 in 2016-17.
- The 22 double-doubles the most in the Mike Carey era.
- This year, five different players have recorded double-doubles, including a career-best 10 from senior center Lanay Montgomery.
- Montgomery and Teana Muldrow have combined for 19 double-doubles.

💟 @WVUWBB #HailWV 🐻 @WVUWBB

With Muldrow's three consecutive doubledoubles from Feb. 22 to Feb. 27, she became the first Mountaineer since Korinne Campbell (2010) to registered three doubledoubles.

QUICK FACTS

Location:	Morgantown, W.Va.
Enrollment:	31,514
Founded:	1864
Nickname:	Mountaineers
Colors:	Old Gold & Blue
Conference:	Big 12
President:	E. Gordon Gee
Director of Athletics:	Shane Lyons
Arena:	WVU Coliseum (14,000)
Program Record:	735-554 (44 years)
2015-16 Record:	25-10 (12-6, 3rd in Big 12)
2015-16 Postseason:	NCAA Second Round
NCAA Appearances:	11 (Last in 2016)
WNIT Appearances:	4 (Last in 2015)
Starters R/L:	3/2
Newcomers:	5
Letterwinners R/L:	8/4
Head Coach:	Mike Carey (Salem, '80)
Record at WVU:	342-181 (16 years)
Overall Record:	630-283 (29 years)
Associate HC:	Chester Nichols
Assistant Coaches:	Diane Richardson, Lester Rowe
Dir. of Ops/Ast. to HC:	Pat Biondo
Video Coordinator:	Craig Carey
Cor. of Player Development:	Lauren Reda

MEDIA INFORMATION

WVU ATHLETIC COMMUNICATIONS

Russell Luna/Associate Director/WBB Contact
russell.luna@mail.wvu.edu
304-293-2821 (o)
304-290-6236 (c)

CREDENTIALS

Photographers and media members who wish to cover a game at the WVU Coliseum should contact women's basketball contact/associate director of athletic communications Russell Luna at least 24 hours in advance. Credential pickup is located at the Gold Gate and opens one hour prior to each game.

GAMEDAY

Parking is free and open to the public in the Coliseum parking lot. Parking passes will be provided for only games that coincide with WVU men's basketball games.

The working press area is located on the east side of the main floor at concourse level (22 rows from the playing floor). Press should enter through the Gold Gate with their credentials. Forty-eight seats are available for working media; four television slings are also available. West Virginia grants broadcast rights to the official radio outlet of the visiting team on reciprocal basis.

Accredited photographers may work along the playing floor at both baselines behind the restriction line established by the NCAA. Cutline writers or equipment carriers are not permitted on the playing floor.

The WVU Coliseum also supports wireless internet access. Please see women's basketball contact Russell Luna for login and password information.

Complete statistics are provided to all working media at halftime and postgame. Requested team members and coach Carey will be available for interviews following a 15-minute grace period.

DURING THE WEEK

Any member of the media wishing to interview a player or member of the coaching staff during the week should contact West Virginia women's basketball contact/associate director of athletic communications Russell Luna at least 24 hours in advance.

Cell phone numbers will not be made available and all WVU student-athletes have been instructed to not conduct interviews without prior approval of the athletic communications staff.

MONTGOMERY CLIMBS TO FOURTH

• Lanay Montgomery has 898 total rebounds, which rank fourth all-time at WVU.

- Additionally, Montgomery has corralled 311 career offensive rebounds, which are fourth.
 Montgomery leads the Big 12 with a 68.0
- field goal percentage (140-of-206).
- If the trend continues, Montgomery can become the Mountaineers' best shooter in program history surpassing Olayinka Sanni (55.7%). Her career field goal percentage of 59.7% currently ranks first at WVU.
- She has shot 41 percent or better in 26-of-30 games this season.
- She earned All-Big 12 Honorable Mention and was selected to the Big 12 All-Defensive Team for a second consecutive year.
- WVU is 11-2 this season when Montgomery makes six or more field goals in a contest. Montgomery's 10 double-doubles this
- season are a career-best and are 14th alltime.
- Montgomery is the first Mountaineer since Maria Tchobanova in 1999 to reach 19 or more career double-doubles. Her 19 doubledoubles are seventh all-time at WVU.
- Montgomery's 316 career blocks are second all-time at WVU and fourth all-time in the Big 12 Conference.
- With her five blocks against Mount St. Mary's on Dec. 21, Montgomery moved past Asya Bussie (270) for No. 2 on WVU's alltime career blocks list.
- Montgomery's 17/18 performance against Charleston Southern is the best for a Mountaineer since Donna Abbott inked 22 points and grabbed 19 rebounds against Rutgers in Feb. 1991.
- Montgomery tallied a career-high 23 points, grabbed 18 rebounds and blocked six shots against Morehead State on Nov. 30.
- She joined Georgeann Wells (1984) as the only Mountaineers to score 20+, rebound 18+ and block 5+ in a game.
- On Dec. 7, Montgomery garnered NCAA Weekly Starting Five honors for her performance against Morehead State.

MONTGOMERY CAREER WATCH

Record	Total	Rank	
Field Goal %	59.7	1st	
Blocked Shots	316	2nd	
Total Rebounds	898	4th	
Offensive Rebs.	311	4th	
Rebound Avg.	7.1	7th	
Double-Doubles	19	7th	

AGAINST RANKED COMPETITION

- West Virginia has won 44 games over AP Poll ranked competition since 1980 and 34 contests under coach Mike Carey.
- WVU's top-25 wins this season are an 83-73 win over No. 20 Oklahoma (Jan. 8) and a 66-59 vicotry over No. 24 K-State (Feb. 15).
- WVU has knocked off at least two top-25 teams in the last eight seasons.
- West Virginia has defeated at least two ranked opponents in 11 of the last 12 seasons.

RADIO INFORMATION

RADIO COVERAGE

The Mountaineer Sports Network from IMG will air every women's basketball game on radio stations throughout West Virginia and on WVUsports.com with announcer Dan Zangrilli on the call and Meg Bulger with the analysis. Fans can also listen to the network on WVUsports.com, the WVU Gameday app and by using the Tuneln Radio app (most broadcasts).

RADIO AFFILIATES

Beckley	W228CF-FM	93.5
Beckley	WBKW-AM	1070
Clarksburg	WPDX-AM	750
Clarksburg	WPDX-FM	104.9
Fairmont	WMMN-AM	920
Fairmont	WRLF-FM	94.3
Montgomery	WMON-AM	1340
Morgantown	WZST-FM	100.9
Parkersburg	WADC-AM	1050
South Charleston	WSCW-AM	1410
St. Albans	WJYP-AM	1300

MEDIA PLANNER

3/2	Interviews at BPF HOT - 2:40 p.m.
3/3	Chesapeake Energy Arena - 9:30 a.m.
3/4	WVU vs. Oklahoma (FSN) - 9:30 p.m.
3/5	Big 12 Semifinals (FS1) - 5 p.m.
3/6	Big 12 Championship (FS1) - 9 p.m.

All other media requests need to be arranged through Russell Luna.



WITTS MAKE MAJOR GIFT TO WBB

- Loyal West Virginia University supporters Byron and Susan Witt have contributed a major gift of \$150,000 to the WVU women's basketball program to help renovate the Mountaineers' locker room inside the WVU Coliseum. This donation is in addition to another \$100,000 the Witts gave to the program in 2014 for women's basketball facility upgrades in the Basketball Practice Facility and WVU Coliseum.
- The donation will help the program update flooring, lockers and other items that will give the Mountaineers some of the best accommodations in the Big 12 Conference and nationally.



WHEN WEST VIRGINIA...

	Plays	a Hom	ne Game:			15-3
			d Game:			2-7
			eutral Site	e:		3-0
_			12 Game:			8-10
-			-Confere	nce Gan	ne:	12-0
-		on Mo on Tue				1-0 2-1
-			ednesday:			7-2
-			ursday:			2-0
1		on Fri				0-0
-			turday:			5-5
1		on Su				3-2
_			e Uniform			14-2
-			Uniforms			4-7
-	wear	s Gold	Uniforms			2-1
	Wine	the Tip	off.			18-5
-			in the Tip			2-5
1			Halftime:			20-1
Ĩ			Halftime			0-9
	Is Tie	d at th	e Half:			0-0
_			ertime Ga			0-1
_			or More			20-2
-			or More F ing the Fi		utor	0-8 19-0
-			ng the Fir			0-10
-			ring the F			1-0
1						
			er From t			7-0
			0% From		d:	13-10
_			to shoot			0-3
_			to less the			20-7
-			er than C er than O			<u>19-1</u> 1-9
-			same as C			0-0
1	0.100			ppone		
	Outre	bound	s the Opp	onent:		20-2
	Is Ou	trebou	nded by t	he Opp	onent:	0-7
1	Has t	he San	ne Numbe	er of Re	bs.:	0-1
	• • •					10.0
-			he Oppon d by Oppo			12-2
-			per of Ben			8-7 0-1
-			FTs than			13-4
1			FTs than			7-6
Ĩ			e Numbei			0-0
_	Com	nits M	ore Fouls	Than O	pp.:	6-4
_	Fewe	r Fouls	Than Op	ponent:		12-4
-	Com	nits Sa	me Num	ber of F	ouis:	2-2
	Has	Nore Ti	urnovers	than On	n ·	8-6
-			Turnovers			11-1
			ne Numbe			1-3
_			than 60	Points:		1-4
_			9 Points:			4-3
-			9 Points:	inter		5-2
-	Score	5 00 0	r more Po	mus:		10-1
	Holds		nent Und	er 60 Po	pints:	14-0
-			onent 60-			3-3
-	Allow	s Opp	onent 70-	79 Poin	ts:	3-3
-			onent 80+			0-4
		Loss M		11.00	01 00	24
	Marg	n: 1 rd: 0-0	<u>2-5 6-10</u>		<u>21-30</u> 3-1	<u>31+</u> 8-1
	neco	u . 0-0	3-2 3-3	3-3	3-1	0-1

ALMOST HEAVEN, WEST VIRGINIA

- With an 83-73 win over No. 20 Oklahoma on Jan. 8, WVU reached 10+ home wins in for the 12 time in 16 seasons under Mike Carey.
 WVU has won 13 or more home games in
- each of the last four seasons.WVU collected its 15th home victory, which
- is the third-most wins at home in school history.
- WVU's 14-game home win streak was snapped with a loss to Baylor on Jan. 4, which was the sixth-longest in program history.
- WVU has won a school-record 32 consecutive nonconference games inside the Coliseum dating back to Nov. 24, 2013.
- The Mountaineers' last loss against a nonconference opponent at the WVU Coliseum came to Ohio State on Nov. 8, 2013, with WVU falling 70-61.
- The previous record of 19 lasted from Dec. 30, 2008 to Jan. 2, 2011.
- West Virginia is 105-7 (.938) at home against nonconference opponents since 2002.
- WVU is 197-49 (.801) all-time at home under Mike Carey, including 17-0 in 2010.
- With a 9-0 mark, WVU recorded its 10th undefeated season at home against nonconference competition in 16 years under Mike Carey.
- WVU has won 80 percent or more of its
- home games in seven of the last eight years.WVU is 393-157 (.715) at the Coliseum
- all-time.

HOME RECORDS UNDER CAREY

2016-17	15-3* (.833)
2015-16	13-2 (.867)
2014-15	19-4* (.827)
2013-14	13-2 (.867)
2012-13	9-6 (.600)
2011-12	14-3 (.824)
2010-11	13-3 (.813)
2009-10	17-0 (1.000)
2008-09	11-6 (.647)
2007-08	11-1 (.917)
2006-07	13-1 (.929)
2005-06	7-6 (.538)
2004-05	14-3 (.824)
2003-04	10-2 (.833)
2002-03	9-4 (.692)
2001-02	9-3 (.750)

* - WVU played the 2015 WNIT Championship game at the Charleston Civic Center. The NCAA counted the game as a home contest for WVU. WVU also played Longwood in Charleston as a home game in Dec. 2016.

CAREY COACHES 900TH GAME

- On Nov. 27 against High Point, program all-time wins leader Mike Carey (342-181) coached his 500th game at West Virginia.
- Carey coached his 900th collegiate game on Jan. 11 at Texas Tech.
- Carey is in his 16th season at the helm of the WVU women's basketball program.
- He produced 288 wins at Salem and has 343 victories at West Virginia.
- His .654 winning percentage in 16 seasons at WVU is a program-best.
- Mike Carey (630) recorded his 600th career win at the collegiate level with WVU's 72-35 victory over Kansas on Jan. 16, 2016.
- With a win over Morehead State on Dec. 2, 2015, Carey surpassed Kittie Blakemore as WVU's all-time wins leader.

STATISTICAL RANKINGS

Category	Big 12	NCAA
Scoring Offense	2nd	T-29th
Scoring Defense	4th	117th
Scoring Margin	3rd	30th
Free Throw Pct.	4th	90th
Field Goal Pct.	3rd	33rd
Field Goal Pct. Defense	3rd	47th
3-Point FG Per Game	4th	97th
3-Point FG Pct.	5th	48th
3-Point FG Pct. Defense	3rd	95th
Rebounding Margin	3rd	29th
Blocked Shots Per Game	2nd	9th
Assists Per Game	2nd	40th
Steals Per Game	3rd	118th
Turnover Margin	8th	197th
Assist/Turnover Ratio	5th	108th

Individual Top 5 Rankings in the Big 12 Big 12 NCAA

2nd	62nd
	55th
3rd	81st
1st	
1st	24th
	(70.)
	173rd
1-5th	184th
_	
1st	
1.04	14th
ISL	1401
T-2nd	
1 2110	
3rd	
4th	
	2nd 3rd 1st 1st 4th T-5th e 1st 1st T-2nd 3rd



LENDING A HELPING HAND

- The WVU women's basketball team assisted with the flood recovery efforts that devastated the state in June 2016.
- As a group, the team donated supplies and other items needed. On July 15, 2016, the Mountaineers visited Rainelle, West Virginia, to assist with the efforts. The team helped 'gut' a home by removing anything that had been touched by the flood waters including the kitchen, bathroom, walls and flooring.
- On November 1, 2016, the Mountaineers played an exhibition game against Concord at Robert C. Byrd High School in Clarksburg, West Virginia. All of the proceeds from the contest will be given to those affected by the flooding in Rainelle.

5

SPECIALTY STATS (WVU/OPP)

	Paint	Off TO	2nd Chance	Fast Break
CSU	38/2	24/10	21/10	14/0
HOW	32/18	34/18	14/0	14/2
COP	22/18	23/17	15/12	8/10
NCAT	22/14	25/20	17/12	2/2
ECU	34/22	28/13	14/11	2/0
AUB	22/18	8/14	3/5	0/2
HPU	42/8	27/6	18/15	14/2
MSU	52/24	19/11	30/9	12/2
MISS	30/26	13/9	10/4	8/0
UPST	54/14	19/6	15/2	14/4
LONG	40/12	29/7	21/6	10/4
MSM	56/22		12/8	8/0
TCU	32/24		12/13	20/3
KSU	22/54	5/16	7/13	8/4
BU	26/46	11/12	7/33	8/4
OU	38/32	15/18	17/6	10/10
TTU	30/30	13/18	6/9	0/4
UT	24/48	10/30	9/16	6/16
KU	28/20	18/13	18/6	0/2
BU	42/44	18/12	14/13	6/2
TTU	38/22	18/16	11/11	2/0
UT	22/28	10/22	9/11	2/10
ISU	6/26	5/10	6/14	0/0
OU	20/44	15/29	15/18	0/4
OSU	10/24	9/7	8/4	2/6
KSU	28/22	19/13	15/12	6/6
ISU	24/26	7/22	8/12	2/0
TCU	32/34	16/23	13/7	2/4
OSU	28/28	8/23	8/16	11/6
KU	38/26	18/23	12/16	6/6
OU				

SCORING BREAKDOWN (WVU/OPP)

	Bench	1st half	2nd ha	llf Largest Lead
CSU	23/10	41/13	47/25	50/0
HOW	29/13	39/20	56/29	46/1
COP	8/10	33/13	36/26	32/0
NCAT	16/15	52/28	28/36	29/0
ECU	19/4	39/25	40/22	32/0
AUB	14/8	31/28	25/24	14/1
HPU	19/35	45/31	37/28	25/0
MSU	19/10	52/28	42/25	43/2
MISS	34/18	26/20	40/41	11/2
UPST	28/23	42/19	49/14	60/0
LONG	36/24	62/22	45/18	67/0
MSM	18/18	40/17	37/28	35/0
TCU	4/15	41/19	42/42	36/2
KSU	0/28	39/51	32/35	3/22
BU	6/27	27/42	29/49	1/37
OU	22/30	42/25	41/48	17/2
TTU	12/17	25/29		10/17
UT	3/18	25/34	38/39	6/22
KU	7/22	31/24	32/27	12/3
BU	9/16	34/40	39/39	6/12
TTU	14/18	43/24	46/55	22/0
UT	12/22	26/30	28/39	4/19
ISU	9/7	28/37	27/43	1/29
OU	10/42	33/25	34/42	20/2315/4
OSU	16/10	39/24	40/29	28/0
KSU	12/16	39/25	27/34	19/2
ISU	7/5	26/29	27/39	3/21
TCU	11/22	43/35	34/38	14/4
OSU	4/16	27/33	36/34	6/11
KU	35/17	41/18	32/36	29/1

RAY GRASPING THE POINT

- Junior guard Chania Ray leads the Big 12 Conference and ranks 24th nationally with 5.9 assists per game.
- Ray's 178 assists are fourth-most by a Mountaineer junior and her 234 handouts are tied for 20th all-time at WVU.
- Ray has distributed multiple assists in 32 consecutive games since March 2016.
- She has eclipsed the double-digit assists plateau three times with 11 vs. Charleston Southern (Nov. 12), 10 against Oklahoma (Jan. 8) and 10 vs. K-State (Feb. 15).
- Ray inked her first double-double with 14 ponits and 10 assists in the win over No. 24 Kansas State (Feb. 15).
- She was named the Big 12 Conference Co-Player of the Week on Jan. 2, along with Oklahoma's Peyton Little.

MARTIN ON A ROLL

- Sophomore Tynice Martin has been on fire since Feb. 13, 2016. The sophomore has reached double figures in 36 of the last 40 contests. She reached double-digits in 23 consecutive games from March 18, 2016, to Jan. 25, 2017.
- She joined Bria Holmes as the only WVU sophomores to garner unanimous All-Big 12 First Team honors.
- This season, she is averaging 17.8 points per game, which is second in the Big 12.
- West Virginia is 10-1 when Martin scores 20 or more points in a game.
- She made a career-high 35 points at Oklahoma (Feb. 7), ranking as the secondbest game performance by a WVU sophomore.
- She followed up with 30 points vs. Oklahoma State (Feb. 11), becoming the first Mountaineer since Meg Bulger in 2005 to score 30+ points in back-to-back games.
- Martin was named the Big 12 Conference Player of the Week on Feb. 13 after averaging 32.5 points, 6.5 rebounds and 1.0 assists per game last week.
- In the win over No. 20 Oklahoma, Martin inked her first double-double with 18 points and 11 rebounds.
- Martin made 30 consecutive free throws from March 18, 2016 to Nov. 24, 2016 - the second longest streak in program history.

NONCONFERENCE SUCCESS

- West Virginia finished its nonconference slate undefeated (12-0) with a win over Mount St. Mary's on Dec. 21. The Mountaineers finished nonleague play unbeaten for a third time with a 12-0 record in program history joining an 11-0 mark in 2002-03 and a 14-0 record in 2010-11.
- West Virginia's 13-0 start was the secondbest in program history.
- WVU started the season 13-0, tying for the fifth-longest win streak in school history.
- Until the loss at K-State, WVU was one of seven unbeaten NCAA Division I teams.

TEAM LEADERS

	G	Points	P/G
Martin, T.	30	533	17.8
Muldrow, T.	30	442	14.7
Montgomery, L.	30	336	11.2
Ray, Č.	30	258	8.6
	Rebounds	•	
	G	Rebounds	R/G
Montgomery, L.	30	273	9.1
Muldrow, T.	30	256	8.5
King, K.	30	146	4.9
Martin, T.	30	129	4.3
	Assists		
	G	Assists	A/G
Ray, C.	30	178	5.9
Muldrow, T.	30	80	2.7
Martin, T.	30	72	2.4
Brewer, A.	27	53	2.0
	Steals		
	G	Steals	S/G
Martin, T.	30	56	1.9
Ray, C.	30	55	1.8
Muldrow, T.	30	42	1.4
King, K.	30	27	0.9

GAME FIRSTS

First Points... Pardee (CSU), Montgomery (HOW), Montgomery (COP), Muldrow (NCAT), Muldrow (ECU), Montgomery (AUB), T. Martin (HPU), Pardee (MSU), Muldrow (MISS), Pardee (UPST), Montgomery (LU), Muldrow (MSM), Muldrow (TCU), Martin (KSU), T. Martin (BU), T. Martin (OU), Pardee (TTU), Ray (UT), Montgomery (KU), Montgomery (BU), Montgomery (TTU), Muldrow (UT), Pardee (ISU), Martin (OU), Martin (OSU), Montgomery (KSU), Ray (ISU), Martin (TCU), Muldrow (OSU), Muldrow (KU)

First Sub... Brewer (CSU), Brewer (HOW), Rhodes (COP), Rhodes (NCAT), Rhodes (ECU), Brewer (AUB), Brewer (HPU), Brewer (MSU), Brewer (MISS), King (UPST), Brewer (LU), Brewer (MSM), A. Martin (TCU), Rhodes (KSU), King (BU), Brewer (OU), Brewer (TTU), King (UT), King (KU), King (BU), Brewer (TU), King (UT), Brewer (ISU), Brewer (OU), Brewer (OSU), Brewer (KSU), Brewer (ISU), Rhodes (TCU), Brewer (OSU), Brewer (KU)

AWARD WINNERS

NCAA Team of the Week - Dec. 20, 2016

Alexis Brewer

- Academic All-Big 12 Second Team

Kristina King

Preseason Big 12 Newcomer of the Year

Tynice Martin

- All-Big 12 First Team - Savannah Invitational MVP/All-Tournament
- Big 12 Player of the Week (Feb. 13)

- NCAA Weekly Starting Five (Feb. 15)

Lanay Montgomery

- Academic All-Big 12 First Team	
- Big 12 All-Defensive Team	
- All-Big 12 Honorable Mention	
- WVU Student-Athlete of the Week (Nov 14)	

	o oluuu	Autore	or the	WCCK	(1100.1-	T)
- W\	/U Stude	ent-Athlete	of the	Week ((Dec. 5))

- WVU Student-Athlete of the Week (Dec. 13)
- NCAA Weekly Starting Five (Dec. 7) - WBCA Allstate Good Works Team Nominee
- WBCA Allstate Good Works Team I - Senior CLASS Award Candidate

Teana Muldrow

All-Big 12 Honorable Mention
Savannah Invitational All-Tournament Team

Katrina Pardee - Academic All-Big 12 First Team

Academic All-Big 12 First Team

Chania Ray

 Academic All-Big 12 Second Team

 Big 12 Co-Player of the Week (Jan. 2)

6



MIKE CAREY Head Coach

16th Season Three-Time Conference Coach of the Year (2003-04 & 2009-10 & 2013-14)

THE MIKE CAREY FILE

Date of Birth: July 4 Hometown: Clarksburg, W.Va. Alma Mater: Salem, 1980

Coaching Career:

West Virginia University						
women's head coach	2001-present					
Salem International/Teikyo						
men's head coach	1988-2001					
Salem						
assistant coach	1987-88					
Flemington & Clarksburg Lib	erty High					
Boy's & Girl's head coach	1980-87					
Playing Career:						
Four-year letterman at Salem	1977-80					
· · · · · · · · · · · · · · · · · · ·						
WVIAC scoring champion	1978					
WVIAC scoring champion Salem MVP	1978 1979					

-- scored more than 2,000 career points

CAREY'S RECORD

Career Record:	630-283 (.690)/29th year
NCAA D-I Career WBB Recor	r d: 342-181 (.654)/16th year
WVU Record:	342-181 (.654)/16th year
Salem International Record:	288-102 (.611)/13 years
Big 12 Reg. Season:	52-38 (.578) /fifth year
Big 12 Tournament:	4-4 (.500)/fourth year
NCAA Record:	7-9 (.438)/9 appearances
WNIT Record:	10-3 (.769)/3 appearances

CAREY ALL-TIME VS. THE BIG 12

Baylor	1-11
Iowa State	7-4
Kansas	8-2
Kansas State	9-2
Oklahoma	6-6
Oklahoma State	6-4
TCU	11-1
Texas	5-8
Texas Tech	6-5

WVU BESTS UNDER CAREY

- Recorded his 600th career win with a 72-35 victory over Kansas on Jan. 16, 2016
- > Became the program's all-time wins leader after recording his 302nd career victory vs. Morehead State on Dec. 2, 2015, surpassing Kittie Blakemore (301)
- > Set a single-season record with 19 homes wins in 2014-15 season
- Registered a postseason record with five postseason victories in the 2015 Postseason WNIT
- > Named 2014 Big 12 Coach of the Year
- > Defeated No. 6/5 Baylor, 71-69, on March 2, 2014, snapping a 35-game Big 12 win streak on its home court en route to a share of the 2014 Big 12 Conference Regular-Season Title in only second year in the league.
- Has recorded 34 victories over top 25 opponents, including four over top 15 opponents in the 2014 season, a program first.
- > Broke WVU's record for most regular-season wins with 27 in the 2014 season.
- > A school record 30 wins in 2013-14.
- > Set a new women's basketball attendance record at the WVU Coliseum with 13,447 fans in attendance against No. 1 Baylor on March 2, 2013.
- Recorded its biggest upset, defeating second-ranked Notre Dame 65-63 on Feb. 21, 2012 at Purcell Pavilion in front of a sellout crowd on national television. It was the highest-ranked opponent WVU has defeated and first-ever win at Notre Dame.
- > Closed out the 2011-12 season with its field-goal percentage defense ranked No. 3 and scoring defense No. 6 nationally, remaining in the top-10 for the entire season.
- Five consecutive NCAA tournament appearances for first time in program history (2010, 2011, 2012, 2013, 2014).
- > Highest preseason ranking in the 2010-11 Associated Press and USA Today/ESPN Coaches' preseason polls at No. 11.
- Ranking of No. 6 in Coaches' Poll and AP Poll in 2010-11 marked the highest in school history.

>	Recorded the best start to a season in school history
	(16-0 in 2010-11); matching the longest win streak in
	school history.

- > The 2010-11 team set a school record for total (49,648) and average (3,103) home attendance; ranking 35th of all NCAA Division I programs and recording the fifthlargest per game increase nationally from the previous season.
- > Best 28-game start in school history (25-3 in 2009-10).
- > Two Big East Championship game appearances (2006 and 2010), a WVU first.
- > Went a perfect 17-0 at home in 2009-10
- > Highest Big East regular-season finish (2nd) in school history with a 13-3 mark in 2009-10
- > Four top four Big East finishes in six years (2006-2012)
- Preseason ranked for the first time in the AP (18) and USA Today/ESPN Coaches' (22) Polls (2007-08)
- Consecutive NCAA tournament appearances for first time in school history (2007-08)
- > Defeated then-highest ranked team in program history with 63-54 victory over No. 4 Rutgers, Jan. 29, 2008
- > Defeated then-highest ranked road team in program history with 79-70 victory over No. 5 Louisville, Feb. 7, 2009
- > Ten 21-win seasons in 11 years (2004, 2005, 2007, 2008, 2010, 2011, 2012, 2014, 2015, 2016), a school record
- > WVU's 11 Big East wins marked a seven-game improvement from 2006 to 2007, the second-best turnaround in league history
- > Became first No. 12 seed in 24-year history of Big East women's basketball to win a game, let alone advance all the way to the championship (2006)
- > Won more postseason Big East games than any other coach in WVU history
- > 2 Postseason WNIT title game appearances (2005, 2015)
- Nine NCAA tournament appearances (2004, 2007, 2008, 2010, 2011, 2012, 2013, 2014, 2016)
- > 20 regular-season wins in 2006-07 were the most since 1992 (25)

Overall

14-14

15-13

21-11

21-13

15-16

21-11

25-8

18-15

29-6

24-10

24-10

17-14

30-5

23-15

25-10

20-10

Conference

4-12 (t-11th)

6-10 (10th)

10-6 (6th)*

7-9 (t-6th)#

11-5 (4th)*

12-4 (3rd)*

5-11 (11th)

13-3 (2nd)@*

8-8 (10th)*

11-5 (t-4th)*

9-9 (t-5th)*

16-2 (t-1st)@

7-11 (t-7th)#

12-6 (3rd)*

8-10 (6th)

4-12 (12th)@

MIKE CAREY'S OVERALL COACHING RECORD

School	Season	Overall	Conference	School	Season
Salem	1988-89	14-13	9-10 (9th)	WVU	2001-02
Salem	1989-90	19-12	11-9 (7th)	WVU	2002-03
Salem	1990-91	22-9	14-6 (4th)	WVU	2003-04
Salem	1991-92	9-17	7-13 (11th)	WVU	2004-05
Salem	1992-93	25-7	18-3 (1st)	WVU	2005-06
Salem	1993-94	24-4	17-2 (1st)	WVU	2006-07
Salem	1994-95	17-10	13-5 (2nd)	WVU	2007-08
Salem	1995-96	20-9	12-7 (4th)	WVU	2008-09
Salem	1996-97	28-3	19-0 (1st)	WVU	2009-10
Salem	1997-98	28-3	18-1 (1st)	WVU	2010-11
Salem	1998-99	28-4	18-1 (1st)	WVU	2011-12
		_		WVU	2012-13
Salem	1999-00	28-4	16-3 (3rd)	WVU	2013-14
Salem	2000-01	26-7	14-4 (3rd)	WVU	2014-15
Overall	13 seasons	288-102	(.738)	WVU	2015-16
	2 NAIA Appe 5 NCAA Divi			WVU	2016-17

5 NCAA Division II 5 WVIAC Championships

Overall 16 seasons 342-181 (.654) 9 NCAA Appearances; 3 WNIT Appearances 3 Conference Championship Game Appearances

3 Conference Coach of the Year Awards

*NCAA Tournament, @Conference Championship Game, #WNIT Runner-Up





❤

WVU BESTS UNDER MIKE CAREY

Individual

Team

Points	114, at Robert Morris, 2002
Rebounds	62, 2x, last Morehead State, 2016
Offensive Rebounds	
Defensive Rebounds	42, 2x, last vs. Longwood, 2016
Field Goal %	71.7%, (43/60) at Robert Morris, 2002
Free Throws Made	
Free Throws Attempted	
Free Throw %	94.4% (17-18), vs. Notre Dame, 2004
3-Point FGM	17, Oklahoma State, 2017
• • • • • • • • • • • • • • • • • • • •	
3-Point FGA	
3-Point FGA 3-Point %	
3-Point FGA 3-Point % Assists	30, 2x, last, at Oklahoma, 2017 69.2% (9/13), at Robert Morris, 2002
3-Point FGA 3-Point % Assists Steals	
3-Point FGA 3-Point % Assists Steals Blocks	
3-Point FGA	
3-Point FGA 3-Point % Assists Steals Blocks Largest Margin of Victory Fewest Points Allowed in a Game	

Points
Rebounds24, Lanay Montgomery vs. Temple, 2015
Offensive Rebounds 10, Chakhia Cole at Providence, 2005
FGM 15, Meg Bulger vs. Cleveland State, 2006
FGA
FG Percentage (min. 10)100.0 (13-13), Olayinka Sanni vs. Kennsaw State, 2005
3-Point FGM8, 5x, last by Taylor Palmer vs. Oklahoma, 2013
3-Point FGA16, 3x, last by Taylor Palmer vs. Youngstown State, 2011
3-Point % (min. 8)
FTM14, Britney Davis-White vs. Rutgers, 2006
FTA20, Britney Davis-White vs. Rutgers, 2006
FT % (min. 10) 100.0 (12-12) Yolanda Paige vs. St. John's, 2005
Assists
Steals9, Sarah Miles vs. Central Connecticut State, 2010
Blocks

COACHES MIKE CAREY HAS DEFEATED AT WVU

	_
Katie Abrahamson-Henderson UAlban Lynn Agee UNC Greensbor Jane Albright (2) Wichita Stat	v
	,
Iano Albright (2)	~
	-
Nevad	а
Nevad Fred ApplinCharleston Souther Karen Aston (4)Texa Sharon Baldwin-Tener (2)East Carolin Caurter Deschart	n
Karen Aston (4)Texa	s
Sharon Baldwin-Tener (2) East Carolin	а
Courtney Banghart Princeto	n
Karon Parafaat	n
Kalen Dareioot	
Karen BarefootElo John Barnes	e
Kim Barnes-Arico (12)St. John'	s
Jennifer Bednarek	С
Laura Booman Hawa	
Agnus Berenato (11) Pir Vanessa Blair (2) Mount St. Mary'	tt
Vanessa Blair (2) Mount St Mary'	
Cindy Diadaatt	2
Cindy BlodgettMain	e
Lisa BluderIow	а
Lisa Bluderlow Bob Boldon (2)	е
Joanne Boyle (2) Virgini	а
Anthony Bozzella Seton Ha	
Lynn Bria (2)	\sim
Kenny Brooks (2)	n
Dorok Brown (7)	~
Lynn Bria (2)	-
Doug Bruno (3) DePau	ш
Todd Buchanan Housto	
Barbara Burgess Delaware Stat	е
DeWayne BurroughsCoppin Stat	е
Dan Burt (4)	е
Jean Marie Burr Brow	n
Sal Buscaglia (2)Robert Morri	s
Tonya Cardoza Templ	A
Kristin Caruso (2)Longwood	ď
Royce Chadwick (10) Marsha	iii ii
Keith Cieplicki (4)Syracus	
Dete Cinelle (0)	-
Pete Cinella (3) Fairleigh Dickinso Cori Close UCL	n
Cori CloseUCL	4
Sherri Coale (6) Oklahom	а
Tom Collen (3)Louisvill	е
Beth CombsNorthwester	n
Jim Crowley (3) St. Bonaventur	е
Joe Curl (2) Housto	'n
Matt Daniel (1) Marsha	ii.
Matt Daniel (4) Marsha June Daugherty Washington Stat Ed Davis (2) Delaware Stat	
Ed Davia (2)	0
Eu Davis (2) Delaware Stat	e
Mickie DeMossKentuck	y
Anne Donovan (2) Seton Ha	11
Shirley DuncanLongwood	
Dan Durkin (6) Duquesn	е
Dana Eikenberg (2) UMK(С
Jamelle Elliott (4)Cincinna	ti
Oties EppsEvansvill	e
	-

Edgar Farmer	Wofford
Kathy Fedoriaka (3)	Bucknell
Kathy Fedorjaka (3) Bill Fennelly (7)	
Bill Fennelly (7)	Iowa State
Jose Fernandez (7)	USF
Jose Fernandez (7) Don Flanagan	New Mexico
Joe Frager Beckie Francis (2)	Fairtieid
Beckie Francis (2)	Oakland
Marianna Freeman	Syracuse
	Disada Jalawal
Torn Garrick	Rhode Island
Tammy George (2)	USC Upstate
Tom Garrick Tammy George (2) Brian Giorgis	Marist
Gail Goestenkors	Toyoo
Gall Goesterikors	Iexas
Kelly Greenberg (2)	Boston
Tv Grace	Howard
Kelly Greenberg (2) Ty Grace Allison Guth	Valo
Aiiison dutii	
J. Kelly Hall Joe Haigh	Cincinnati
Joe Haigh	Saint Francis
Adell Harris	LINC Wilmington
DeUnna Hendrix	Lich Doint
	High Point
Bonnie Henrickson	Virginia Tech (3)
	Kansas (2)
Quantin Hilloman (5)	Surroouso
	Sylacuse
Quentin Hillsman (5) Matt Insell (2)	Ole Miss
Jim Jabir	Providence
MaChelle Joseph	Georgia Tech
Kally Kannady	Akron
Kelly Kellnedy	AKION
Patrick Knapp (2)	Georgetown
Kelly Kennedy Patrick Knapp (2) Ferne Labati (2) Dania LaForce-Mann	Miami. Fla.
Dania LaForce-Mann	Northeastern
Ealiaba Lagatta Jaak	Buffele
Felisha Legette-Jack	
Jim Lewis	Fordham
Jim Littell (6)	()klahoma State
Joe Logan Tamika Louis	Lovola Maryland
Tamilia Lauia	Deleuvere Ctete
	Delaware State
Tooey Loy	High Point
Phyllis Mangina (4)	Seton Hall
loe Mathews (2)	Towson
Tooey Loy Phyllis Mangina (4) Joe Mathews (2) Trent May	Crend Centrer
Irent way	Grand Canyon
Heather Macy Suzie McConnell-Serio (4)	East Carolina
Suzie McConnell-Serio (4)	Duquesne
Melissa McFerrin (2)	Amorican
	American
Kevin McGuff	Xavier
Muffet McGraw (3)	Notre Dame
Margaret McKeon	NIIT
Torri Mitchall (4)	Morguette
	warquette
Terri Mitchell (4) Jeff Mittie (10)	TCU
. ,	Kansas State
Teri Moren	Indiana
	Carata Olava
Jeriniier Wountain (2)	Santa Clara
Teri Moren Jennifer Mountain (2) Kim Mulkey Tajama Abraham Ngognba	Baylor
Taiama Abraham Nooonba	Radford
.,	

Cathy Parson	
Jeff Williams La Salle	Э
Auburn Toyelle Wilson Susan Yow (3) Terry Zeh Canisius (#) number of victories over opposing coach	ו 1 פ

TRENDS

Starts/Games Played

	2016-1	7 Career	Consecutive
	GP-GS	GP-GS	
Lanay Montgomery.	30-30	127-102	74
Teana Muldrow	30-29	101-47	0
Tynice Martin	30-30	65-30	30
Katrina Pardee	29-28	64-63	
Alexis Brewer	27-0	61-0	0
Chania Ray	30-30	55-54	
Desiree Rhodes			
Anja Martin	26-0	40-0	0
Kristina King			
Bailey Thomas	13-0	13-0	0
Marlena Schmidt	7-0	7-0	0

30-Point Games

20-Point Games

	2016-17	
Tynice Martin	9	11
Teana Muldrow		
Lanay Montgomery		
Chania Ray	1	1

Double-Figure Scoring Games

	2016-17	Career
Teana Muldrow		53
Tynice Martin		47
Lanay Montgomery		
Katrina Pardee		
Kristina King		
Chania Ray		
Alexis Brewer		

Double-Figure Rebound Games

-	2016-17	Career
Lanay Montgomery		
Teana Muldrow	11	14
Desiree Rhodes		1
Kristina King	1	1
Tynice Martin		1

Double-Doubles

	2016-17	Career
Lanay Montgomery	10	19
Teana Muldrow	9	10
Kristina King	1	1
Tynice Martin	1	1
Chania Ray		

Games as WVU Scoring Leader

	2016-17	Career
Tynice Martin		24
Teana Muldrow	8	14
Lanay Montgomery	7	10
Katrina Pardee	2	5
Kristina King	2	2
Chania Ray	2	2
Alexis Brewer	0	1

Games as WVU Rebounding Leader

	2016-17	Career
Lanay Montgomery	15	45
Teana Muldrow	15	
Kristina King	3	
Chania Ray		
Desiree Rhodes		

THE LAST TIME...

Individual

marriada	
Scored 35 or more points:	
Scored 30 or more points:	
Scored 25 or more points:	
Had 25 or more rebounds:	6-85
Had 20 or more rebounds:	1-15
Had 15 or more rebounds:15 by Teana Muldrow, at Kansas, 1-1	8-17
Had nine or more offensive rebounds:9 by Arielle Roberson vs. Iowa State, 2-1	0-16
Had 18 or more assists:	2-04
Had 15 or more assists:17 by Yolanda Paige vs. Longwood, 12-	1-04
Had 10 or more assists: 10 by Chania Ray, Kansas State, 2-1	5-17
Had 10 or more steals:	4-96
Had 10 or more blocks:	1-85
Had 5 or more blocks:6 by Lanay Montgomery, at Kansas, 1-1	8-17
Recorded at least 30 points and 15 rebounds: 35-19 by Georgeann Wells vs. Marshall, 12-2	2-84
Recorded at least 30 points and 10 rebounds: 32-10 by Madina Ali vs. Syracuse, 1-1	5-11
Recorded at least 20 points and 15 rebounds 23-18 by Lanay Montgomery, Morehead State, 11-3	30-16
Recorded at least 20 points and 10 rebounds:	2-17
Recorded at least 20 points and 15 assists: 22-15 by Rosemary Kosiorek vs. Duquesne, 2-2	4-92
Recorded at least 20 points and 10 assists: 20-11 by Yolanda Paige at Boston College, 1-2	0-05
Recorded a triple double: 12 pts, 11 rebs., 10 asst. by Dionne Morris vs. St. Bonaventure, 12-2	21-87
Recorded two consecutive double-doubles: Teana Muldrow, 2-22-17 & 2-2	5-17
Recorded three consecutive double-doubles:Teana Muldrow, 2-22-17 to 2-2	7-17
Recorded back-to-back 30-point games: Tynice Martin, at Oklahoma (35), 2-	7-17
Oklahoma State (30), 2-1	1-17
Had five consecutive 20-point games:Rosemary Kosiorek, 1-22-92 to 2-	4-92
Had four consecutive 20-point games:Meg Bulger, 1-8-05 to 1-2	0-05
Had three consecutive 20-point games: Bria Holmes, 12-29-14 to 1-	7-15
Had two consecutive 20-point games:Tynice Martin, 2-7-17 to 2-1	1-17
Two players scored 20 points in a game:T. Muldrow (25) & T. Martin (25), TCU, 2-2	2-17
Three players scored 20 points in a game:J. Morton (26), B. Holmes (24) & T. Muldrow	[,] (21)
at TCU, 1-2	
Two players recorded double-doubles in a game:L. Montgomery (12p/12r) & C. Ray (14p/10	a)
Kansas State, 2-1	5-17

Team

Scored 100 points:	107, Longwood, 12-17-16
Gave up 100 points:	100 vs. Connecticut, 3-2-04
Won by 50 or more points:	67, Longwood, 12-17-16
Lost by 50 or more points:	63 vs. Connecticut, 2-20-01
Won by 40 or more points:41	1, Morehead State, 11-30-16
Lost by 40 or more points:	40 at Ohio State, 12-22-14
Won by 30 or more points:	. Mount St. Mary's, 12-21-16
Lost by 30 or more points:	35 vs. Baylor, 1-4-17
Won by 20 or more points:	
Lost by 20 or more points:	25 vs. Iowa State, 2-4-17
Won after trailing by 10+ points:vs. TCU, won 83-72 after trailing by	13 in the third quarter, 2-24-16
Won 10 or more consecutive games:	
Won 10 or more consecutive games at home:	
Lost five or more consecutive games:	
Played before 5,000 or more people:	6,462 at Baylor, 1-21-17
Played before 10,000 or more people:1	0,824 at Iowa State, 2-18-17
West Virginia beat a Top 25 team at home: WVU 66, No. 2	24 Kansas State 59, 2-15-17
West Virginia beat a Top 10 team at home:No. 12 WVU 6	63, No. 4 Rutgers 54, 1-29-08
West Virginia beat a Top 25 team away from home: WVU 61, No. 21/2	0 Oklahoma State 49, 1-17-15
West Virginia beat a Top 10 team away from home: No. 11/10 WVU	71, No. 6/5 Baylor 69, 3-2-14
West Virginia was ranked in the AP Top 25:	
West Virginia was ranked in the AP Top 10:	5, 3-10-14
West Virginia was ranked in the Coaches' Poll Top 25:	
West Virginia was ranked in the Coaches' Poll Top 10:	
Played an overtime game:	
Played a double-overtime game:at Oklahoma	



WVU QUARTER RECORDS

Team

Most Points	
Fewest Points	3, overtime, vs. USC, 11-23-15
Most Rebounds	20, 3rd quarter, TCU, 2-22-17
Highest Field Goal %	78.6%, (11/14), 1st quarter, Fairleigh Dickinson, 12-6-15
Lowest Field Goal %	
Most Free Throws Made	
Most Free Throws Attempted	
Highest Free Throw% (min 10)	100.0% (10/10), 4th quarter, vs. Grand Canyon, 11-24-15
Most 3-Point FGM	
Most 3-Point FGA	11, 3x, last in 1st quarter, Kansas State, 2-15-17
Highest 3-Point% (min 10)	70.0% (7/10), 2nd quarter, Oklahoma State, 2-11-17
Most Assists	11, 2x, 2nd quarter, Longwood, 12-17-16
Most Blocks	5, 4x, last, 3rd quarter, Ole Miss, 12-4-16
Most Steals	

Individual

Most Points
Rebounds10 by Teana Muldrow, 4th quarter, Morehead State, 11-30-16
Highest Field Goal % (min. 5)100.0 %, (5/5), 3x, last, L. Montgomery, 1st quarter, Morehead State, 11-30-16
Most Free Throws Made8 by Tynice Martin, 4th quarter, at Kansas, 1-18-17
Most Free Throws Attempted 10 by Tynice Martin, 4th quarter, at Kansas, 1-18-17
Highest Free Throw % (min. 5) 100.0% (6/6), 2x, last by Teana Muldrow, 4th quarter, at Oklahoma, 2-7-17
Most 3-Point FGM3, 6x, last by Tynice Martin, 4th quarter, Oklahoma State, 2-11-17
Most 3-Point FGA 5, 3x, last by Tynice Martin, 4th quarter, at Oklahoma State, 2-25-17
Highest 3-Point % (min. 4)60.0% (3/5), by Tynice Martin, at TCU, 12-29-16
Most Assists
Most Blocks 4, 2x, last by Lanay Montgomery, 1st quarter, at TCU, 12-29-16
Most Steals

OPPONENT QUARTER RECORDS

Team

Most Points	
Fewest Points4, 4	Ix, last in 4th quarter, East Carolina, 11-23-16
Most Rebounds	19, 4th quarter, at Ohio State, 3-20-16
Highest Field Goal %64.7%	6, (11/17), 1st quarter, Morehead State, 12-2-15
Lowest Field Goal % 9.1%, (1/11), 2x	, last 4th quarter, vs. East Carolina, 11-23-16
Most Free Throws Made	13, 4th quarter, Baylor, 1-4-17
Most Free Throws Attempted	14, 2x, last, 4th quarter, Baylor, 1-4-17
Highest Free Throw %	100.0% (9/9), 4th quarter, at TCU, 1-24-16
Most 3-Point FGM	5, 3x, last, 3rd quarter, Texas Tech, 1-25-17
Most 3-Point FGA	11, 4th quarter, Mount St. Mary's, 12-21-16
Highest 3-Point %	100.0% (4/4), 3rd quarter, at Baylor, 1-12-16
Most Assists	
Most Blocks	4, 4x, last 4th quarter, at Baylor, 1-21-17
Most Steals	

Individual

Most Points17, Kelsey Mitchell, 3rd quarter, at Ohio State, 3-20-16
Rebounds8, by Kalani Brown, 1st quarter, Baylor, 1-4-17
Highest Field Goal % (min. 5) 100%, (5/5), by I. CookTaylor, 4th quarter, Texas Tech, 1-25-17
Most Free Throws Made7, by Kelsey Mitchell, 3rd quarter, at Ohio State, 3-20-16
Most Free Throws Attempted8, 3x, last by Jessica Washington, 3rd quarter, at Kansas, 1-18-17
Highest Free Throw % (min. 5)100.0%, (6/6), by Megan Deines, 4th quarter, vs. K-State, 3-5-16
Most 3-Point FGM3, 7x, last by K. Wesemann, 4th quarter, Kansas State, 2-15-17
Most 3-Point FGA6, by AJ Alix, 3rd quarter, at TCU, 12-29-16
Highest 3-Point % (min. 4)75.0% (3/4), by K. Wesemann, 4th quarter, Kansas State, 2-15-17
Most Assists5, 2x, last by Zahna Medley, 3rd quarter, TCU, 2-24-16
Most Blocks
Most Steals 3, 5x, last by Kaylee Jensen, 1st quarter, at Oklahoma State, 2-25-17

STREAKS

Date Started
Feb. 7, 2017
Date Started
Feb. 13, 2016
Feb. 17, 2016
arch 18, 2016
Nov. 27, 2016

Consecutive Games with Multiple Assists (+5 Games)

Player	Streak	Date Started
Chania Ray		March 18, 2016

Consecutive Games with a Three-Pointer (+5 Games)

Player	Streak	Date Started
Chania Ray	8	Feb. 4, 2017

Consecutive Free Throws Made

Player	Streak	Date Started
Alexis Brewer		
Tynice Martin		Feb. 22, 2017

Consecutive Games with A Rebound (+5 Games)

Player	Streak	Date Started
_anay Montgomery		
Teana Muldrow		April 1, 2015
Chania Ray		Nov. 12, 2016
Tynice Martin		
Kristina King		Jan. 18. 2017

Player	Streak	Date Started
Chania Ray	5	Feb. 15, 2017

2016-17 OVERALL STATS

	RECO	RD:			ov	/ERA	LL	н	OME		А	WAY	,		NEU	TR/	٩L					
	ALL G	AMES				20-10			15-3			2-7			3	-0		-				
	CONF	ERENC	Е			8-10			6-3			2-7			0	-0						
	NON-0	CONFE	RENC	E		12-0			9-0			0-0			3	-0						
					Tatal		0 D-1	_ 1	с ть			Dahai										
	D				Total		3-Poir		F-Thro			Rebou			c							
##	Player	gp-gs	min	avg	fg-fga	fg%		3fg%	ft-fta	ft%	off	def	tot	avg	pf	dq	a 70		blk		pts	avg
05	Martin, Tynice	30-30			192-469		61-169		88-110	.800	12	117	129	4.3	51	0	72	54	9	56	533	17.8
11	Muldrow, Teana	30-29			159-332	.479			96-122	.787	77	179	256	8.5	91	3	80	89	31		442	14.7
15	Montgomery, Lanay	30-30			140-206	.680	0-0	.000	56-78	.718	99	174	273	9.1	79	2	26	77	85		336	11.2
12	Ray, Chania	30-30			83-245	.339		.286	58-70	.829	10	111	121	4.0	80	2	178	111	5	55	258	8.6
13	King, Kristina	30-2			90-169	.533	0-4	.000	34-66	.515	63	83	146	4.9	58	0	21	47	22		214	7.1
22	Pardee, Katrina	29-28	628	21.7	69-194	.356	41-114	.360	23-28	.821	17	40	57	2.0	54	0	32	38	4	25	202	7.0
02	Brewer, Alexis	27-0	634	23.5	54-137	.394	32-72	.444	42-59	.712	9	52	61	2.3	61	1	53	51	2	16	182	6.7
24	Martin, Anja	26-0	175	6.7	14-26	.538	3-8	.375	6-17	.353	14	10	24	0.9	24	0	5	6	1	5	37	1.4
20	Rhodes, Desiree	25-1	260	10.4	10-31	.323	0-3	.000	3-13	.231	24	46	70	2.8	35	0	6	20	14	6	23	0.9
14	Thomas, Bailey	13-0	57	4.4	2-12	.167	1-8	.125	5-6	.833	1	1	2	0.2	8	0	3	1	1	5	10	0.8
45	Schmidt, Marlena	7-0	19	2.7	0-1	.000	0-0	.000	0-0	.000	1	3	4	0.6	2	0	0	1	0	0	0	0.0
	Team										61	47	108		1			11				
_	Total	30	6050		813-1822	.446	200-572	.350	411-569	.722	388			41.7	544	8	476	506	174	252	2237	74.6
	Opponents	30	6050		670-1807		148-496		373-539	.692	350		1048		539	5	310	490				62.0
	oppononto	00	0000		010 1001	.07.1	110 100	.200	010 000	.002	000	000	1010	01.0	000	Ū	0.0	100	00	201	1001	02.0
TF	AM STATISTICS		W	NU	OF	P			Date	0	ppone	ent							Scor	re.		Att.
	ORING			237	186				11-12-16		HARL		N SO		RN		W		88-3	-		144
P	oints per game			74.6	62				11-15-16		OWAF		1100				w		95-4			052
S	coring margin			2.5		-			11-19-16		OPPI		TE				W		69-3			173
	ELD GOALS-ATT		813-1		670-180			۸	11-22-16	VS	s North	n Carc	lina A	&T			W		80-6			319
	ield goal pct			446	.37			۸	11-23-16	VS	s East	Carol	ina				W		79-4	7		249
	POINT FG-ATT		200-		148-49				11-24-16		s Aubu						W		56-5			417
	-point FG pct			350	.29				11-27-16		IGH P			_			W		82-5			134
	-pt FG made per game		444	6.7	4 373-53	.9			11-30-16		ORE		STAT	E			W		94-5			179
	REE THROWS-ATT		411-	569 722	373-53 .69			&	12-4-16		LE MI						W		66-6			634
_	-Throws made per game	<u>,</u>		122	.03				12-10-16		SC UF						W		91-3			435 024
	BOUNDS			251	104			#	12-17-16 12-21-16		ONGV OUN1			'C			W W		107-4 77-4			024 269
	lebounds per game			11.7	34			*	12-29-16		TCU	51.1		0			W		83-6			770
	lebounding margin			-6.8		-			1-1-17		Kans	as Sta	ate				L		71-8			825
	SISTS			476	3	10			1-4-17		AYLO						L		56-9			466
A	ssists per game			5.9	10	.3			1-8-17		KLAH						W		83-7			563
	IRNOVERS			506	49			*	1-11-17	at	Texa	s Tecł	۱				L		66-7		4	829
Т	urnovers per game		1	6.9	16	.3			1-14-17		EXAS						L		63-7			118
	urnover margin			-0.5		-		*	1-18-17		Kans						W		62-5			833
	ssist/turnover ratio			0.9		.6			1-21-17		Baylo						L		73-7			462
	EALS			252	25				1-25-17		EXAS		1				W		89-7			051
	iteals per game .OCKS			8.4 174		.6 35			1-29-17		Texa						L		54-6			123
	locks per game			5.8		.8			2-4-17 2-7-17		WA S						L		55-8			058
	TENDANCE		38	5.6 774	4242				2-7-17 2-11-17		: Oklał KLAH		CT VT	F			Lo W		87-9 79-5			890 024
	lome games-Avg/Game		18-2		9-460				2-11-17 2-15-17		ANSA			L			W		79-5 66-5			024 642
	leutral site-Avg/Game			-	3-32				2-13-17		lowa						L		53-6			824
					2 01	-			2-10-17		CU	Sidie					W		77-7			147
Sc		1st 2n		d 4t	h OT (OT2	Totals		2-25-17		: Oklał	noma	State				L		63-6			884
We	est Virginia 5	588 52	3 56	2 54	4 11	9	2237		2-27-17		ANSA						w		73-5			661
Ор	ponents 3	390 41	8 53	8 49	2 11	12	1861															
								<u>۸</u> –	Cavanna	بيؤثر مراما	امحمناه	1000	annah	(a)								

^ = Savannah Invitational (Savannah, Ga.)

& = SEC/Big 12 Challenge

= Played in Charleston, W.Va. * = Big 12 Conference game

11

¥

2016-17 BIG 12 CONFERENCE STATS

	RECOR					'ERA	LL		ΟΜΕ			WAY	,		NEU		۹L	_				
	ALL GAM		_			8-10			6-3			2-7				-0						
	CONFER NON-CO			F		8-10 0-0			6-3 0-0			2-7 0-0				-0 -0						
	NON-CO			-		0-0			0-0			0-0			0	0						
					Total		3-Poir	nt	F-Thro	W		Rebou	unds									
## Player	g	p-gs	min	avg	fg-fga	fg%	3fg-fga	3fg%	ft-fta	ft%	off	def	tot	avg	pf	dq	а	to	blk	stl	pts	avg
05 Martin, Tynice	e 1	8-18	673	37.4	110-284	.387	40-99	.404	51-63	.810	6	74	80	4.4	30	0	42	38	3	34	311	17.3
11 Muldrow, Tea	na 1	8-17	586	32.6	95-211	.450	21-56	.375	64-77	.831	49	109	158	8.8	58	2	45	61	17	17	275	15.3
15 Montgomery,	Lanay 1	8-18			77-122	.631	0-0	.000	33-46	.717	53	102	155	8.6	55	1	15	51	43		187	10.4
12 Ray, Chania	1	8-18			53-161	.329	22-78	.282	37-43	.860	7	66	73	4.1	57	2	108	68	2	30	165	9.2
02 Brewer, Alexi	s 1	5-0		24.3		.395	20-43	.465	19-25	.760	5	22	27	1.8	39	1	27	25	1	5	103	6.9
22 Pardee, Katri		7-16			37-111	.333	23-66	.348	15-16	.938	11	17	28	1.6	29	0	14	25		17	112	6.6
13 King, Kristina		8-2	317	17.6	37-83	.446	0-2	.000	8-19	.421	28	42	70	3.9	31	0	11	29	12	11	82	4.6
24 Martin, Anja		14-0	81	5.8	6-12	.500	0-2	.000	2-6	.333	5	4	9	0.6	6	0	2	2	1	2	14	1.0
20 Rhodes, Desi	ree 1	13-1	103	7.9	2-10	.200	0-2	.000	0-3	.000	7	11	18	1.4	14	0	3	7	5	2	4	0.3
14 Thomas, Bail	ey	6-0	6	1.0	0-1	.000	0-0	.000	0-0	.000	0	0	0	0.0	0	0	0	0	0	0	0	0.0
45 Schmidt, Mar	lena	3-0	4	1.3	0-0	.000	0-0	.000	0-0	.000	0	0	0	0.0	1	0	0	0	0	0	0	0.0
Team											42	24	66		1			5				
Total		18	3650		449-1076	.417	126-348	.362	229-298	.768	213	471	684	38.0	321	6	267	311	85	131	1253	69.6
Opponents		18	3650		472-1108	.426	105-305	.344	232-317	.732	200	448	648	36.0	297	3	229	262	66	155	1281	71.2
TEAM STATISTI	CS			NU	OF				Date		ppone	ent							Scor			Att.
SCORING				253	128				12-29-16		TCU	_					W		83-6			770
Points per game				9.6 1.6	71	.2			1-1-17			as Sta	ite				L		71-8			825
Scoring margin FIELD GOALS-A	тт		449-10		472-110	-			1-4-17		AYLO						L		56-9 83-7			466
Field goal pct		-		417	.42				1-8-17 1-11-17		KLAH	OMA s Tecł					W		83-7 66-7			563 829
3 POINT FG-ATT			126-3		105-30				1-14-17		EXAS	5 100	1				L		63-7			118
3-point FG pct				362	.34	4			1-18-17		Kans	as					w		62-5			833
3-pt FG made pe				7.0		.8			1-21-17		Baylo						L		73-7			462
FREE THROWS-	ATT		229-2		232-31				1-25-17	TE	EXÁS	TECH	ł				W		89-7			051
Free throw pct				768	.73				1-29-17		Теха						L		54-6			123
F-Throws made REBOUNDS	per game			2.7 684	12 64				2-4-17			STATE					L		55-8			058
Rebounds per g	ame			8.0	36				2-7-17 2-11-17		Oklał		OTATI	_			Lo		87-9 79-5			890 024
Rebounding mai				·2.0	00	-			2-11-17			S STA	STATI				W		66-5			642
ASSISTS	5			267	22	29			2-18-17		lowa						L		53-6			824
Assists per gam	e			4.8	12				2-22-17		CU	01010					w		77-7			147
TURNOVERS				311	26			*	2-25-17	at	Oklał	noma	State				L		63-6	7	1	884
Turnovers per g				7.3	14	.6		*	2-27-17	K	ANSA	S					W		73-5	4	2	661
Turnover margin				2.7	0	-			-					-								
Assist/turnover r STEALS	allo			0.9 131	15	.9			Savanna				annah	, Ga.)								
Steals per game				7.3		.6			SEC/Big													
BLOCKS				85		6			Big 12 Co				ι.									
Blocks per game	9			4.7		.7			Big 12 0		loo gu											
ATTENDANCE			24	730	4144	10																
Home games-Av			9-2	748	9-460																	
Neutral site-Avg	/Game			-	0.	-0																
Score by Periods	s 1st	2nd	3rc	d 4t	h OT (DT2	Totals															
West Virginia	318	291	296	5 32	8 11	9 12	1253															
Opponents	254		358	3 35	6 11		1281															

Team West Virginia vs. Charleston Sour Vest Virginia vs. Howard West Virginia vs. Coppin State West Virginia vs. North Carolina / West Virginia vs. East Carolina	11/15/16	1st-2nd-OT 41-47-0 13-25-0	FGM-FGA 32-63	Pct.	3FGM-3FGA	Pct	FTM-FTA	Det		bound									
vs. Charleston Soui West Virginia vs. Howard West Virginia vs. Coppin State West Virginia vs. North Carolina A West Virginia	thern 11/15/16		32-63				FINI-FIA	Pct.	0	D	Tot.	PF-DQ	Α	то	в	s	Backcourt	Frontcourt	Bench
West Virginia vs. Howard West Virginia vs. Coppin State West Virginia vs. North Carolina A West Virginia	11/15/16	13-25-0		.508	9-23	.391	15-25	.600	19	41	60	20-0	20	17	2	11	31	34	23
vs. Howard West Virginia vs. Coppin State West Virginia vs. North Carolina / West Virginia			11-62	.177	5-25	.200	11-18	.611	15	16	31	24-0	8	16	1	10	26	2	10
West Virginia vs. Coppin State West Virginia vs. North Carolina A West Virginia		39-56-0	31-67	.463	10-23	.435	23-29	.793	20	28	48	19-0	15	19	6	15	48	18	29
vs. Coppin State Vest Virginia vs. North Carolina A Vest Virginia		20-29-0	16-50	.320	3-15	.200	14-24	.583	10	18	28	23-0	6	27	2	7	25	11	13
Vest Virginia s. North Carolina A Vest Virginia	11/19/16	33-36-0	24-60	.400	5-23	.217	16-21	.762	15	30	45	20-1	13	17	14	13	43	18	8
s. North Carolina A Vest Virginia		13-26-0	14-62	.226	1-11	.091	10-16	.625	20	24	44	20-0	7	23	2	10	23	6	10
Vest Virginia	11/22/16	52-28-0	25-56	.446	4-11	.364	26-29	.897	12	29	41	25-0	14	17	7	5	45	19	16
		28-36-0	19-59	.322	6-13	.462	20-29	.690	17	20	37	24-0	6	17	2	6	42	7	15
s. East Carolina	11/23/16	39-40-0	29-60	.483	5-16	.313	16-22	.727	14	27	41	20-0	9	15	1	11	35	25	19
		25-22-0	19-53	.358	4-13	.308	5-13	.385	10	22	32	18-0	3	21	0	4	32	11	4
Vest Virginia	11/24/16	31-25-0	20-52	.385	6-16	.385	6-16	.375	7	35	42	21-0	11	22	5	4	21	21	14
s. Auburn		28-24-0	16-58	.276	5-20	.250	15-20	.750	9	30	39	18-0	7	14	4	11	37	7	8
Vest Virginia	11/27/16	45-37-0	33-66	.500	5-17	.294	11-21	.524	16	26	42	12-0	20	17	8	16	36	27	19
s. High Point		31-28-0	21-59	.356	5-14	.357	12-15	.800	13	21	34	16-0	12	24	0	11	17	7	35
lest Virginia	11/30/16	52-42-0	36-76	.474	7-17	.412	15-27	.556	19	40	59	19-0	20	13	15	8	34	41	19
s. Morehead State		28-25-0	20-68	.294	1-14	.071	12-23	.522	14	29	43	22-1	7	18	2	10	25	18	10
lest Virginia	12/4/16	26-40-0	23-43	.535	2-11	.182	18-32	.563	10	30	40	24-1	12	25	8	7	16	16	34
s. Ole Miss		20-41-0	19-59	.322	4-11	.364	19-26	.731	15	15	30	26-1	7	16	2	14	24	19	18
lest Virginia	12/10/16	42-49-0	37-62	.597	7-20	.350	10-13	.769	11	38	49	12-0	24	14	5	14	32	31	28
s. USC Upstate		19-14-0	14-59	.237	2-13	.154	3-5	.600	8	15	23	13-0	3	17	1	7	6	4	23
lest Virginia	12/17/16	62-45-0	42-74	.568	12-29	.414	11-17	.647	17	32	49	17-0	32	12	9	10	35	36	36
s. Longwood		22-18-0	12-51	.231	3-16	.188	13-21	.619	9	19	28	20-0	5	24	0	5	12	4	24
lest Virginia	12/21/16	40-37-0	32-67	.478	2-18	.111	11-18	.611	15	36	51	14-0	19	7	8	7	29	30	18
s. Mount St. Mary		17-28-0	17-59	.288	4-26	.154	7-12	.583	10	21	31	18-0	10	11	3	7	9	18	18
est Virginia	12/29/16	41-42-0	26-60	.433	5-21	.238	26-32	.813	12	30	42	16-0	20	14	10	17	38	41	4
TCU		29-42-0	20-53	.377	8-17	.471	13-20	.650	7	25	32	26-0	12	20	2	6	29	17	15
lest Virginia	1/1/17	39-32-0	25-59	.424	14-29	.483	7-9	.778	10	18	28	17-0	17	17	3	7	37	34	0
Kansas State		51-35-0	35-64	.547	7-19	.368	9-12	.750	11	24	35	12-0	19	14	4	7	25	33	28
lest Virginia	1/4/17	27-29-0	19-61	.311	5-13	.385	13-21	.619	7	23	30	15-0	12	11	6	6	23	27	6
s. Baylor	4/0/47	42-49-0	34-77	.442	5-12	.417	18-21	.857	22	36	60	16-1	14	11	6	6	40	24	27
lest Virginia	1/8/17	42-41-0	32-61	.525	10-21	.476	9-14	.643	11	30	41	20-0	20 9	22	6	10	34	27	22
s. Oklahoma	4 /4 4 /4 7	25-48-0	27-67	.403	7-20	.350	12-17	.706	12	21 25	33 32	14-0 19-2	9 16	17	4	11	37 30	6	30
lest Virginia	1/11/17	25-41-0	27-62	.435 .438	7-21	.333 .500	5-7	.714	12	25 28	32 40		10		4 2	5 6	30 52	24 6	12 17
t Texas Tech	1/14/17	29-46-0 25-38-0	28-64 23-51		8-16 6-13		<u>11-14</u> 11-15	.786	12	28	35	8-0	10	11 21	4	4	26	34	3
lest Virginia	1/14/17			.451		.462							9						
s. Texas	1/18/17	34-39-0 31-31-0	32-64 21-57	.500	0-10	.000	9-13 16-20	.692	14 17	14 35	28 52	<u>17-0</u> 20-0	9 10	11 25	2	11 9	30 28	25 27	18
lest Virginia	1/16/17	24-27-0		.368	4-12 5-21	.238			10	35 22	52 32	20-0	10	25 16	9 5	9 13	28 29	0	22
t Kansas /est Virginia	1/21/17	34-39-0	16-58 30-72	.276	4-18	.238	14-19 9-13	.737	10	22	32	20-0	10	10	5	5	42	22	9
t Baylor	1/21/17	34-39-0 40-39-0	30-72 28-62	.417	4-18 3-10	.222	9-13 20-26	.692	10	22 28	38 42	24-0 15-1	23	14	э 9	5 5	42 35	22	9 16
lest Virginia	1/25/17	43-46-0	33-62	.532	7-14	.500	16-19	.842	8	20	37	14-0	20	15	5	8	32	43	10
s. Texas Tech	1/25/17	24-55-0	30-63	.476	13-24	.542	6-12	.500	7	22	29	21-0	13	16	2	7	48	13	18
est Virginia	1/29/17	26-28-0	18-46	.470	3-7	.429	15-21	.714	10	18	28	21-0	9	23	4	7	21	21	12
Texas	1/23/11	30-39-0	26-55	.473	4-6	.667	13-17	.765	12	23	35	21-0	15	18	5	8	24	23	22
lest Virginia	2/4/17	28-27-0	19-64	.473	7-29	.241	10-17	.588	14	22	36	15-0	12	12	1	16	35	11	9
s. Iowa State	2/4/17	37-43-0	29-56	.518	8-23	.348	14-18	.778	6	35	41	17-0	15	12	2	5	61	12	9 7
est Virginia	2/7/17	33-34-11-9	26-71	.366	11-30	.367	24-27	.889	17	27	44	27-2	14	21	5	8	45	32	10
Oklahoma	2/1/11	25-42-11-12		.448	5-16	.313	25-34	.735	14	30	44	21-1	15	17	2	8	45	3	42
est Virginia	2/11/17	39-40-0	29-63	.460	17-29	.586	4-5	.800	8	29	37	15-0	16	11	3	4	47	16	16
. Oklahoma State		24-29-0	19-51	.373	2-12	.167	13-18	.722	6	26	32	13-0	10	12	2	4	9	34	10
est Virginia	2/15/17	39-27-0	25-55	.455	8-22	.364	8-10	.800	14	24	38	12-0	20	21	3	10	32	22	12
. Kansas State		25-34-0	23-55	.433	8-22	.364	5-11	.455	11	18	29	16-0	15	19	5	14	22	21	16
est Virginia	2/18/17	26-27-0	19-60	.317	3-17	.176	12-15	.800	10	28	38	15-0	15	16	3	5	20	26	7
lowa State		29-39-0	25-65	.385	7-21	.333	11-14	.786	12	32	44	17-0	15	14	5	7	20 56	7	5
lest Virginia	2/22/17	43-34-0	26-62	.303	6-19	.316	19-22	.864	17	32	49	18-0	21	22	4	8	36	30	11
s. TCU	2/22/11	35-38-0	27-63	.419	5-23	.217	14-20	.700	6	20	26	19-0	8	13	5	14	47	4	22
lest Virginia	2/25/17	27-36-0	23-52	.429	6-15	.400	11-11	1.000	8	27	35	19-0	10	18	4	8	31	28	4
t Oklahoma State		33-34-0	25-62	.442	7-17	.400	10-14	.714	12	21	33	9-0	9	10	3	13	23	28	4 16
Vest Virginia	2/27/17	41-32-0	28-58	.403	3-18	.167	14-20	.700	12	32	44	17-0	11	10	6	4	31	7	35
s. Kansas	2/21/11	18-36-0	18-61	.405	3-16	.188	15-17	.882	12	21	33	15-0	8	17	1	10	11	26	17

GAME-BY-GAME COMPARISON

WVU Game Highs	WVU G
Points 107 LU	Points
FGM42LU12/17/16	FGM
FGA	FGA
FG Pct 59.7% UPST 12/10/16	FG Pct.
3FGM17OSU2/11/17	3FGM
3FGA 30at OU	3FGA
3FG Pct 58.6% OSU	3FG Pct
FTM	FTM
FTA	FTA
FT Pct 100% at OSU 2/25/17	FT Pct
Rebounds.60CSU11/12/16	Reboun
Assists 32 LU 12/17/16	Assists.
Steals 17 TCU 12/29/16	Steals
Blocks 15 MSU 11/30/16	Blocks
Turnovers25, 2x,at KU1/18/17	Turnove

WVU Gam	e Lows		
Points	. 53	.at ISU	2/18/17
FGM	. 18	.at UT	1/29/17
FGA	. 43	.MISS	12/4/16
FG Pct	.29.7% .	.ISU	2/4/17
3FGM	.2, 2x,	.MSM	12/21/16
3FGA	.7	.at UT	1/29/17
3FG Pct	.11.1% .	.MSM	12/21/16
FTM	. 4	.OSU	2/11/17
FTA	. 5	.OSU	2/11/17
FT Pct	.52.4% .	.HPU	11/27/16
Rebounds	.28, 2x, .	.at UT	1/29/17
Assists	.9, 2x,	.at UT	1/29/17
Steals	. 4, 4x,	.KU	2/27/17
Blocks	. 1, 2x,	.ISU	2/4/17
Turnovers.	.7	.MSM	12/21/16

OPP Gam	e Highs		
Points		.BU	1/4/17
FGM	. 35	.at KSU	1/1/17
FGA	. 77	.BU	1/4/17
FG Pct	.54.7% .	.at KSU	1/1/17
3FGM	. 13	.TTU	1/25/17
3FGA	. 26	.MSM	12/21/16
3FG Pct	.66.7% .	.at UT	1/29/17
FTM		.at OU	2/7/17
FTA	. 34	.at OU	2/7/17
FT Pct	.88.2% .	.KU	2/27/17
Rebounds	. 60	.BU	1/4/17
Assists	.23	.at BU	1/21/17
Steals	. 14, 3x, .	.TCU	2/22/17
Blocks	.9	.at BU	1/21/17
Turnovers.	. 27	.HOW	11/15/16

OPP Game Lows

THE LOW	3	
33	UPST	12/10/16
11	CSU	11/12/16
50	HOW	11/15/16
17.79	%CSU	11/12/16
1, 2x	, MSU	11/30/16
6	at UT	1/29/17
0.0%	UT	1/14/17
3	UPST	12/10/16
5	UPST	12/10/16
38.59	%vs. ECL	J11/23/16
ds.23	UPST	12/10/16
3, 2x	, UPST	12/10/16
4, 2x	, OSU	2/11/17
0, 3x	, LU	12/17/16
rs10	at OSU	2/25/17

XII



GAME HIGHS

Opponent	Date	Score	Points	Rebounds	Assists	Steals	Blocked shots
CHARLESTON SOUTHERN		88-38		18-Montgomery, Lana		2-King, Kristina	1-Montgomery, Lanay
			Martin, Tynice Muldrow, Teana		,,	Ray, Chania Muldrow, Teana	Muldrow, Teana
HOWARD	11-15-16	95-49		13-Montgomery, Lana	5-Ray, Chania	5-Ray, Chania	2-Martin, Tynice
COPPIN STATE	11-19-16	69-39	10 Martin Tunica	7 Muldrow Toono	8 Pay Charic	3 Martin Tunica	Montgomery, Lanay
UUI FIN STATE	11-19-10	09-99	19-Martin, Tynice	7-Muldrow, Teana Ray, Chania Montgomery, Lanay	8-Ray, Chania	3-Martin, Tynice Muldrow, Teana Ray, Chania	7-Montgomery, Lanay
vs North Carolina A&T	11-22-16	80-64	28-Martin, Tynice	9-Muldrow, Teana	6-Ray, Chania	2-Martin, Tynice	3-Montgomery, Lanay
vs East Carolina	11-23-16	79-47		10-Muldrow, Teana	4-Ray, Chania	3-Muldrow, Teana	1-Muldrow, Teana
vs Auburn	11-24-16		16-Martin, Tynice	14-Muldrow, Teana	4-Ray, Chania	2-Martin, Tynice	3-Montgomery, Lanay
HIGH POINT	11-27-16		21-Martin, Tynice	14-Montgomery, Lana		4-Ray, Chania Martin, Tynice	5-Montgomery, Lanay
MOREHEAD STATE	11-30-16	94-53	23-Montgomery, Lana	18-Montgomery, Lana	4-Ray, Chania King, Kristina Muldrow, Teana	3-Muldrow, Teana	6-Montgomery, Lanay
OLE MISS	12-4-16	66-61	16-King, Kristina	9-King, Kristina	4-Ray, Chania	4-Muldrow, Teana	4-King, Kristina
USC UPSTATE	12-10-16	91-33	16-Montgomery, Lana King, Kristina	•	7-Ray, Chania	4-Ray, Chania Muldrow, Teana	5-Montgomery, Lanay
LONGWOOD	12-17-16	107-40	21-Martin, Tynice	9-Rhodes, Desiree	10-Pardee, Katrina	2-Brewer, Alexis King, Kristina	3-Montgomery, Lanay
MOUNT ST. MARY'S	12-21-16	77-45	16-Montgomery, Lana Martin, Tynice	10-King, Kristina Montgomery, Lanay	6-Ray, Chania	3-Ray, Chania	5-Montgomery, Lanay
at TCU	12-29-16	83-61	21-Martin, Tynice	11-Montgomery, Lana	9-Ray, Chania	6-Ray, Chania Martin, Tynice	5-Montgomery, Lanay
at Kansas State	1-1-17	71-86	23-Ray, Chania	9-Montgomery, Lanay	7-Ray, Chania	3-Martin, Tynice	2-King, Kristina
BAYLOR	1-4-17	56-91	16-Muldrow, Teana	7-Muldrow, Teana	8-Ray, Chania	2-Martin, Tynice	4-Montgomery, Lanay
OKLAHOMA	1-8-17	83-73	18-Martin, Tynice	14-Montgomery, Lana	10-Ray, Chania	4-Montgomery, Lanay	4-Montgomery, Lanay
at Texas Tech	1-11-17	66-75	18-Montgomery, Lana	10-Muldrow, Teana	8-Ray, Chania	3-Martin, Tynice	3-Montgomery, Lanay
TEXAS	1-14-17	63-73	22-Muldrow, Teana	14-Montgomery, Lana	3-Ray, Chania	1-Martin, Tynice Montgomery, Lanay Pardee, Katrina Brewer, Alexis	3-Montgomery, Lanay
at Kansas	1-18-17	62-51	21-Martin, Tynice	15-Muldrow, Teana	6-Muldrow, Teana	3-Pardee, Katrina Martin, Tynice	6-Montgomery, Lanay
at Baylor	1-21-17	73-79	20-Muldrow, Teana	8-Muldrow, Teana	5-Ray, Chania	3-Ray, Chania	2-Montgomery, Lanay Muldrow, Teana
TEXAS TECH	1-25-17	89-79	22-Muldrow, Teana	9-Muldrow, Teana Montgomery, Lanay	7-Muldrow, Teana	3-Martin, Tynice	3-Montgomery, Lanay
at Texas	1-29-17	54-69	11-Montgomery, Lana	7-King, Kristina	3-Ray, Chania	4-Ray, Chania	1-Martin, Anja Muldrow, Teana Rhodes, Desiree Montgomery, Lanay
IOWA STATE	2-4-17	55-80	16-Pardee, Katrina	9-Muldrow, Teana Montgomery, Lanay	5-Martin, Tynice	3-Muldrow, Teana	1-Montgomery, Lanay
at Oklahoma	2-7-17	87-90	35-Martin, Tynice	13-Muldrow, Teana	5-Ray, Chania Muldrow, Teana	2-Rhodes, Desiree Muldrow, Teana Ray, Chania	2-Rhodes, Desiree
OKLAHOMA STATE	2-11-17	79-53	30-Martin, Tynice	13-Muldrow, Teana	7-Ray, Chania	1-King, Kristina Muldrow, Teana Montgomery, Lanay Pardee, Katrina	2-Muldrow, Teana
KANSAS STATE	2-15-17	66-59	14-Pardee, Katrina Ray, Chania	12-Montgomery, Lana	10-Ray, Chania	3-Pardee, Katrina Martin, Tynice	1-Montgomery, Lanay Rhodes, Desiree King, Kristina
at Iowa State	2-18-17	53-68	15-Montgomery, Lana Martin, Tynice	10-Montgomery, Lana	7-Ray, Chania	2-Muldrow, Teana	3-Montgomery, Lanay
ſĊŬ	2-22-17	77-73		14-Muldrow, Teana	8-Ray, Chania	3-Ray, Chania Pardee, Katrina	2-King, Kristina
at Oklahoma State	2-25-17	63-67		10-Muldrow, Teana	6-Ray, Chania	2-Martin, Tynice Montgomery, Lanay	2-Muldrow, Teana
KANSAS	2-27-17	73-54	17-Martin, Tynice	11-Muldrow, Teana	5-Ray, Chania	1-King, Kristina Ray, Chania Montgomery, Lanay Martin, Tynice	4-Montgomery, Lanay

Martin, Tynice

			P	OINTS-I	REBOU	NDS-AS	SISTS			
				02	05	11	12	13	14	15
Opponent	Date	Score		BREWER,ALE	MARTIN, TYN	MULDROW, TE	RAY,CHANIA	KING,KRIST		MONTGOMER
		88-38	W	2-5-1	17-3-2	17-7-3	6-4-11	8-3-0	3-1-0	17-18-1
	11-15-16	95-49	W	13-2-2	27-4-2	11-8-4	17-4-5	12-6-0	2-0-0	7-13-1
COPPIN STATE vs North Carolina A&T	11-19-16 11-22-16	69-39 80-64	W	0-1-0 2-3-4	19-3-2 28-2-3	11-7-0 15-9-1	7-7-8 9-4-6	5-6-0 8-6-0	0-0-0 DNP	7-7-0 4-7-0
vs East Carolina	11-22-16	79-47	W	2-3-4 3-0-1	16-6-2	21-10-0	9-4-0 9-5-4	16-8-0	DNP	4-7-0 4-3-1
vs Auburn	11-24-16	56-52	W	6-3-2	16-2-1	8-14-3	2-5-4	8-5-0	DNP	13-5-1
HIGH POINT	11-27-16	82-59	W	13-3-2	21-3-4	12-10-3	6-2-8	4-2-0	DNP	15-14-3
MOREHEAD STATE	11-30-16	94-53	W	5-3-3	17-6-1	18-13-4	8-2-4	14-7-4	0-0-1	23-18-0
OLE MISS	12-4-16	66-61	W	12-2-3	10-5-1	8-5-2	4-2-4	16-9-1	DNP	8-5-1
USC UPSTATE	12-10-16	91-33	W	4-5-4	14-5-3	15-6-5	9-4-7	16-9-1	0-0-0	16-10-2
LONGWOOD	12-17-16	107-40	W	16-5-1	21-6-7	17-4-5	8-3-3	11-5-2	4-1-2	19-8-1
MOUNT ST. MARY'S at TCU	12-21-16 12-29-16	77-45 83-61	W	3-2-3 DNP	16-4-2 21-4-5	14-5-5 19-9-3	8-6-6 17-6-9	14-10-2 14-5-1	1-0-0 DNP	16-10-0 8-11-0
at Kansas State	12-29-10	71-86	W	DNP	14-0-6	19-9-3	23-4-7	14-5-1	DNP	8-9-1
BAYLOR	1-4-17	56-91	L	DNP	14-0-0	16-7-1	9-6-8	4-4-0	0-0-0	11-4-1
OKLAHOMA	1-8-17	83-73	W	15-2-0	18-11-4	11-5-3	6-2-10	5-3-1	0-0-0	16-14-2
at Texas Tech	1-11-17	66-75	L	8-2-1	17-3-3	6-10-3	3-5-8	2-3-1	DNP	18-7-0
TEXAS	1-14-17	63-73	L	3-0-1	14-5-2	22-7-2	12-2-3	0-0-0	DNP	12-14-2
at Kansas	1-18-17	62-51	W	5-3-1	21-5-0	12-15-6	7-2-3	2-8-0	DNP	15-13-0
at Baylor	1-21-17	73-79	L	3-1-1	18-3-4	20-8-0	11-3-5	6-7-1	DNP	2-5-1
TEXAS TECH	1-25-17	89-79	W	8-2-3	11-5-4	22-9-7	12-6-2	6-3-0	DNP	21-9-2
at Texas	1-29-17	54-69	L	8-3-1	8-1-2	10-2-1	7-3-3 6-2-2	0-7-2	DNP	11-5-0
IOWA STATE at Oklahoma	2-4-17 2-7-17	55-80 87-90	L	9-2-3 9-2-2	13-3-5 35-5-0	6-9-1 22-13-5	6-2-2 6-3-5	0-4-1 1-2-0	0-0-0 DNP	5-9-0 10-9-0
OKLAHOMA STATE	2-11-17	79-53	W	12-1-2	30-8-2	14-13-2	5-4-7	4-1-1	0-0-0	2-6-1
KANSAS STATE	2-15-17	66-59	W	6-2-5	4-3-0	10-6-2	14-2-10	6-3-1	DNP	12-12-1
at Iowa State	2-18-17	53-68	L	7-0-2	15-2-0	11-9-3	5-6-7	0-4-0	0-0-0	15-10-2
TCU	2-22-17	77-73	W	3-1-3	25-8-1	25-14-2	5-7-8	4-3-1	DNP	5-3-1
at Oklahoma State	2-25-17	63-67	L	0-2-0	19-6-1	19-10-1	6-5-6	4-2-0	DNP	9-6-1
KANSAS	2-27-17	73-54	W	7-4-2	17-6-1	15-11-1	11-5-5	13-5-1	0-0-0	7-9-0
				20	22	24	45			
Opponent	Date	Score		RHODES,DES	PARDEE,KAT	MARTIN, ANJ	SCHMIDT,MA			
CHARLESTON SOUTHERN		88-38	W	2-12-0	8-0-1	8-4-1	DNP			
HOWARD	11-15-16	95-49	W	0-4-1	4-1-0	2-1-0	DNP			
COPPIN STATE	11-19-16	69-39	W	2-3-1	17-6-2	1-1-0	DNP			
vs North Carolina A&T	11-22-16 11-23-16	80-64 79-47	W	6-6-0 0-5-0	8-2-0 10-2-1	0-0-0 0-2-0	DNP DNP			
vs East Carolina vs Auburn	11-23-16	56-52	W	0-5-0	3-1-0	0-2-0	DNP			
HIGH POINT	11-27-16	82-59	W	1-1-0	9-2-0	1-1-0	DNP			
MOREHEAD STATE	11-30-16	94-53	W	0-0-0	9-5-2	0-0-1	0-0-0			
OLE MISS	12-4-16	66-61	W	6-5-0	2-3-0	0-1-0	DNP			
USC UPSTATE	12-10-16	91-33	W	2-3-0	9-3-2	6-0-0	0-1-0			
LONGWOOD	12-17-16	107-40		0-9-0	6-2-10	5-3-1	0-1-0			
MOUNT ST. MARY'S	12-21-16		W	0-3-1	5-2-0	0-2-0	0-2-0			
at TCU at Kansas State	12-29-16 1-1-17	83-61 71-86	W	0-2-1 0-1-0	DNP 0-2-1	4-2-1 0-2-0	DNP DNP			
BAYLOR	1-1-17	56-91	L	0-0-0	3-2-0	2-1-0	DNP			
OKLAHOMA	1-8-17	83-73	W	0-0-0	10-0-0	2-0-0	DNP			
at Texas Tech	1-11-17	66-75	L	DNP	10-2-0	2-0-0	DNP			
TEXAS	1-14-17	63-73	L	DNP	0-2-0	0-0-0	DNP			
at Kansas	1-18-17	62-51	W	DNP	0-0-0	0-2-0	DNP			
at Baylor	1-21-17	73-79	L	0-2-0	13-4-2	DNP	DNP			
TEXÁS TECH	1-25-17	89-79	W	DNP	9-1-2	DNP	DNP			
at Texas	1-29-17	54-69	L	4-3-0	6-1-0	0-0-0	DNP			
IOWA STATE	2-4-17	55-80	L	DNP	16-5-0 4-1-1	0-0-0	0-0-0 DNP			
at Oklahoma OKLAHOMA STATE	2-7-17 2-11-17	87-90 79-53	L	0-5-1 0-0-0	4-1-1 12-0-1	DNP 0-0-0	0-0-0			
KANSAS STATE		66-59	W	0-0-0	12-0-1	DNP	DNP			
	2-15-17 2-18-17									
at Iowa State TCU	2-18-17	53-68 77-73	L	0-0-0	0-1-1	0-0-0	DNP			
at Iowa State	2-15-17 2-18-17 2-22-17 2-25-17 2-27-17	53-68	L W L							

};€⊺[



at Kansas

at Baylor

at Texas Iowa State

Texas Tech

at Oklahoma

Kansas State

at Iowa State

TCU

Kansas

Oklahoma State

at Oklahoma State

GAME-BY-GAME STARTERS Point Guard Guard Guard Guard/Forward Center Total* Opponent Tynice Martin Charleston Southern Chania Ray Katrina Pardee Teana Muldrow Lanay Montgomery 10 Howard Katrina Pardee Chania Ray Tynice Martin Teana Muldrow Lanay Montgomery 10 Coppin State Chania Ray Katrina Pardee Tynice Martin Teana Muldrow Lanay Montgomery 10 vs. North Carolina A&T Chania Ray Katrina Pardee Tvnice Martin Teana Muldrow Lanay Montgomery 9 Katrina Pardee Teana Muldrow Lanay Montgomery Chania Rav Tynice Martin 9 vs. East Carolina Lanay Montgomery Lanay Montgomery 9 Chania Rav Katrina Pardee Tvnice Martin Teana Muldrow vs. Auburn High Point Chania Ray Katrina Pardee Tynice Martin Teana Muldrow 9 Lanay Montgomery Lanay Montgomery Morehead State Katrina Pardee Chania Ray Tynice Martin Teana Muldrow 10 Tynice Martin Ole Miss Chania Ray Katrina Pardee Teana Muldrow 9 USC Upstate Chania Ray Katrina Pardee Tynice Martin Teana Muldrow Lanay Montgomery 11 Longwood Chania Ray Katrina Pardee Tynice Martin Teana Muldrow Lanay Montgomery 11 Mount St. Mary's Chania Ray Katrina Pardee Tynice Martin Teana Muldrow Lanay Montgomery 11 Lanay Montgomery Lanay Montgomery Typice Martin at TCU Chania Rav Teana Muldrow Kristina King Teana Muldrow 8 at Kansas State Chania Rav Tvnice Martin Kristina King Lanay Montgomery Lanay Montgomery Bavlor Chania Ray Katrina Pardee Tynice Martin Teana Muldrow 9 Oklahoma Chania Ray Katrina Pardee Tynice Martin Teana Muldrow 10 Tynice Martin at Texas Tech Chania Ray Katrina Pardee Teana Muldrow Lanay Montgomery 8 Texas Chania Ray Katrina Pardee Tynice Martin Teana Muldrow Lanay Montgomery 8

Tynice Martin

Tvnice Martin

Tvnice Martin

Tynice Martin

Tynice Martin

Tynice Martin

Tynice Martin

Tynice Martin

Tynice Martin

Tvnice Martin

Tynice Martin

Tynice Martin

Teana Muldrow

Desiree Rhodes

Lanay Montgomery

Lanay Montgomery

Lanay Montgomery

Lanay Montgomery Lanay Montgomery

Lanay Montgomery

Lanay Montgomery

Lanay Montgomery

Lanay Montgomery

Lanay Montgomery

Lanay Montgomery

Lanay Montgomery

8

8

9

10

8

11

8

10

9

9

11

*Total stands for the total number of Mountaineer players that saw playing time in each game

Chania Ray

Chania Ray

Chania Rav

Chania Ray

Katrina Pardee

RECORDS BY STARTING LINEUP

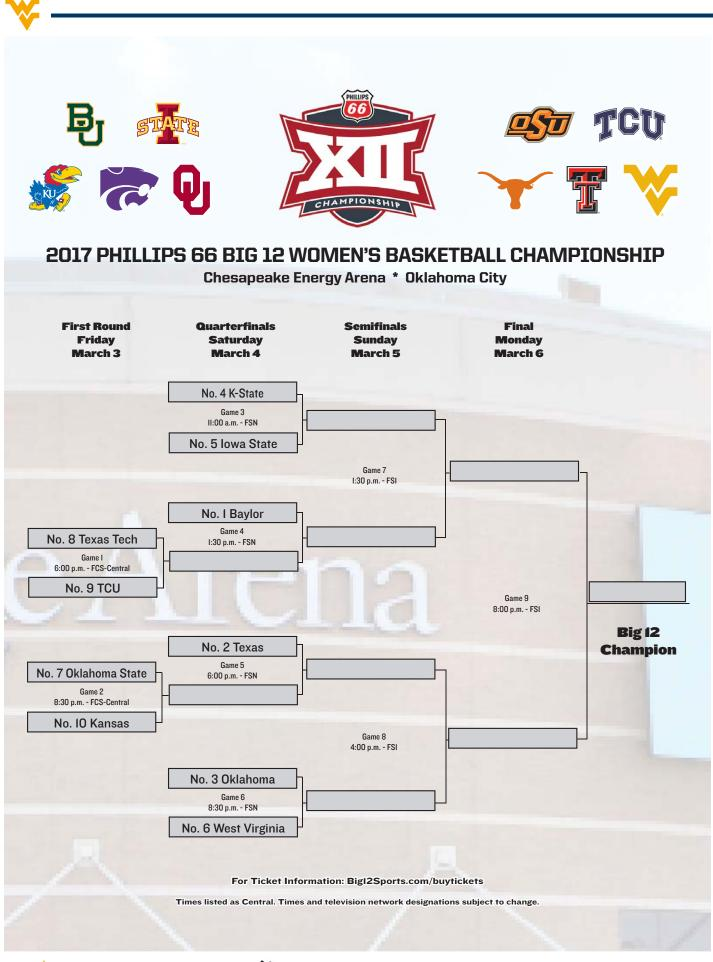
Record	Point Guard	Guard	Guard	Guard/Forward	Center
18-9	Chania Ray	Katrina Pardee	Tynice Martin	Teana Muldrow	Lanay Montgomery
1-0	Chania Ray	Katrina Pardee	Tynice Martin	Desiree Rhodes	Lanay Montgomery
1-1	Chania Ray	Tynice Martin	Teana Muldrow	Kristina King	Lanay Montgomery

PLUS/MINUS STATISTICS													
Player	Minutes	PF	PA	+/-	+-/40	G	+-/Gm						
Thomas, Bailey	56:24	92	66	+26	+18.44	13	+2.00						
Montgomery, Lanay	740:16	1407	1092	+315	+17.02	30	+10.50						
Brewer, Alexis	638:56	1176	971	+205	+12.83	27	+7.59						
Pardee, Katrina	624:55	1139	939	+200	+12.80	29	+6.90						
Martin, Tynice	1066:17	2019	1684	+335	+12.57	30	+11.17						
Muldrow, Teana	885:46	1665	1391	+274	+12.37	30	+9.13						
Ray, Chania	1032:46	1932	1615	+317	+12.28	30	+10.57						
King, Kristina	559:35	1004	859	+145	+10.36	30	+4.83						
Martin, Anja	177:44	295	251	+44	+9.90	26	+1.69						
Rhodes, Desiree	255:44	421	402	+19	+2.97	25	+0.76						
Schmidt, Marlena	23:29	35	35	+0	+0.00	7	+0.00						

		VS	. OK	LAH	IOM	A 2	016-	17 S	ER	IES	SS	TAT	ſS							
RECO	RD:		0\	/ERAI		н	ОМЕ		۵۱	NAY			NEU [.]	TRA						
ALL G CONF	GAMES ERENCE CONFEF			1-1 1-1 0-0			1-0 1-0 0-0		()-1)-1)-0			0	-0 -0 -0	<u>. </u>	-				
NON		LINCL		0-0			0-0		,	5-0			0	0						
			Tota	I	3-Poi	nt	F-Thr	WC	I	Rebou	nds									
## Player	gp-gs	min avg	fg-fga	fg%	3fg-fga	3fg%	ft-fta	ft%	off	def	tot	avg	pf		а		blk		pts	av
5 Martin, Tynice	2-2	88 44.0	20-37	.541	10-15	.667	3-3	1.000	0	16	16	8.0	2	0	4	8	2	3	53	26.
1 Muldrow, Teana	2-2	69 34.5	8-21	.381	2-6	.333	15-16	.938	8	10	18	9.0	7		8	7	1	3	33	16.
5 Montgomery, Lanay	2-2	54 27.0	12-18	.667	0-0	.000	2-3	.667	10	13		11.5	8	1	2	9	4	4	26	13.
2 Brewer, Alexis	2-0	61 30.5	7-18	.389	4-10	.400	6-6	1.000	0	4	4	2.0	7	0	2	5	1	1	24	12.
2 Pardee, Katrina	2-2	44 22.0	5-16	.313	2-9	.222	2-2	1.000	0	1	1	0.5	5	0	1	3	0	2	14	7.
2 Ray, Chania	2-2	71 35.5	3-13	.231	3-9	.333	3-4	.750	0	5	5	2.5	9	1	15	4	1	3	12	6.
3 King, Kristina	2-0	31 15.5	2-4	.500	0-0	.000	2-4	.500	2	3	5	2.5	5	0	1	6	0	0	6	3.0
4 Martin, Anja	1-0	5 5.0	1-2	.500	0-1	.000	0-1	.000	0	0	0	0.0	0	0	0	0	0	0	2	2.
20 Rhodes, Desiree	2-0	27 13.5	0-3	.000	0-1	.000	0-2	.000	2	3	5	2.5	4	0	1	1	2	2	0	0.0
14 Thomas, Bailey	1-0	0 0.0	0-0	.000	0-0	.000	0-0	.000	0	0	0	0.0	0	0	0	0	0	0	0	0.0
Team									6	2	8									
Total	2	450	58-132	.439	21-51	.412		.805	28	57		42.5	47	2	34		11	18	170	85.0
Opponents	2	450	57-134	.425	12-36	.333	37-51	.725	26	51	77	38.5	35	1	24	34	6	19	163	81.
				סר			Data	0.5		-+							C			Λ ++
EAM STATISTICS		170		⊃ <u>P</u> 63			Date		pone								Scor			Att.
Points per game		85.0		l.5			1-8-17 2-7-17		(LAH) Oklah						W Lo2		83-7 87-9			563 890
Scoring margin		+3.5		-			2-1-11	al	Unian	oma					LOZ	2	07-9	0	4	090
FIELD GOALS-ATT		58-132	57-1	34		^ =	Savanna	ah Invita	tional	(Sava	nnah	. Ga.)								
Field goal pct		.439		25			SEC/Bi					, ,								
POINT FG-ATT		21-51	12-			# =	Played i	n Charle	ston,	W.Va										
3-point FG pct		.412		33		* =	Big 12 C	onferen	ce gai	ne										
3-pt FG made per game REE THROWS-ATT		10.5 33-41	37-	5.0 51																
Free throw pct		.805		25																
F-Throws made per gam	е	16.5		3.5																
REBOUNDS		85		77																
Rebounds per game		42.5	38	3.5																
Rebounding margin		+4.0		-																
ASSISTS		34		24																
Assists per game FURNOVERS		17.0 43		2.0 34																
Turnovers per game		21.5		7.0																
Turnover margin		-4.5		-																
Assist/turnover ratio		0.8	().7																
STEALS		18		19																
Steals per game		9.0	ç	9.5																
BLOCKS Blocks por some		11 5.5		6																
Blocks per game		5.5 2563	48	3.0 an																
Home games-Avg/Game		1-2563	1-48																	
Neutral site-Avg/Game)-0																
Score by Periods Vest Virginia	<u>1st 2nc</u> 36 39	36 3	9 11	9	Totals 170															
pponents	21 29	9 40 5	0 11	12	163															

17

2:11





Conference Tournament History Under Mike Carey West Virginia is 16-15 all-time in conference tournament action under Coach Mike Carey. WVU and OU meet for the third time in five seasons in the Phillips 66 Big 12 Championship. Year-by-Year Results Since 2002 **2003 (12) -- Piscataway, N.J. (Big EAST Championship)** 3/2/03 vs. (5) Virginia Tech (First Round) L, 60-66 2004 (6) -- Hartford, Conn. (Big EAST Championship) vs. (11) St. John's (First Round) W, 84-59 vs. (3) Villanova (Quarterfinals) W, 58-47 3/6/04 3/7/04 3/8/04 2005 (7) -- Hartford, Conn. (Big EAST Championship) 3/5/05 vs. (10) Pitt (First Round). W, 77-68 vs. (2) Notre Dame (Quarterfinals). L, 59-70 3/6/05 2006 (12) -- Hartford, Conn. (Big EAST Championship) vs. (5) Louisville (First Round) W, 54-45 vs. (4) St. John's (Quarterfinals) W, 55-49 3/4/06 3/5/06 vs. (1) Rutgers (Semifinals) W, 56-40 3/6/06 3/7/06 vs. (2) Connecticut (Finals) L, 44-50 2007 (4) -- Hartford, Conn. (Big EAST Championship) vs. (5) Louisville (Quarterfinals) L, 56-68 3/4/07
 2009 (11) -- Hartford, Conn. (Big EAST Championship)

 3/6/09
 vs. (14) Providence (First Round)

 3/7/09
 vs. (6) DePaul (Quarterfinals)
 2010 (2) -- Hartford, Conn. (Big EAST Championship) vs. (7) DePaul (Quarterfinals). W, 47-41 3/7/10 vs. (6) Rutgers (Semifinals) W, 56-49 vs. (1) Connecticut (Finals) L, 32-60 3/8/10 3/9/10 **2011 (10)** -- Hartford, Conn. (Big EAST Championship) 3/4/11 vs. (15) Cincinnati (First Round) W, 66-41 3/5/11 vs. (7) St. John's (Second Round). L, 51-59 2012 (5) -- Hartford, Conn. (Big EAST Championship) vs. (12) Syracuse (Second Round) W, 63-48 vs. (4) Georgetown (Quarterfinals) W, 39-32 vs. (1) Notre Dame (Semifinals) L, 45-73 3/3/12 3/4/12 3/5/12 **2013 (6) -- Dallas, Texas (Big 12 Championship)** 3/9/13 vs. (3) Oklahoma (Quarterfinals) L, 64-65 2014 (2) -- Oklahoma City, Okla. (Big 12 Championship) 3/10/14 vs. (1) Baylor (Finals).....L, 71-74
 2015 (7) -- Dallas, Texas (Big 12 Championship)

 3/6/15
 vs. (10) Texas Tech (First Round)

 3/7/15
 vs. (2) Oklahoma (Quarterfinals)
 2016 (3) -- Oklahoma City, Okla. (Big 12 Championship)

- 3/5/16 vs. (6) Kansas State (Quarterfinals). . . . W, 74-65 3/6/16 vs. (2) Texas (Semifinals) L, 51-67
- 2017 (6) -- Oklahoma City, Okla. (Big 12 Championship) 3/4/17 vs. (3) Oklahoma (Quarterfinals) 9:30 p.m.

Big 12 Tournament Record vs. Opponents:

Baylor	0-1
Kansas State	1-0
Oklahoma	0-2
TCU	1-0
Texas	1-1
Texas Tech	1-0

Tournament Records as Seeds:

#1	0-1
#2 ^{^\$} #3 #4	5-3
#3	3-3
#4	4-5
#5*	5-3
#6 #7	2-2
#7	5-6
#8	1-2
#10	1-2
#11	1-2
#12^	3-2
#13	0-1

* - Won Atlantic 10 Championship

Reached Big EAST Championship Finals *- Reached Big 12 Championship Finals

Regular-Season Championships Tournament Championships Title Game Appearances Semifinal Appearances Overall Record Atlantic 10 Tournament Record Big East Championship Record Big 12 Championship Record Tournament Record under Carey **Consecutive Tournament Games Won** Largest Margin of Victory Closest Margin of Victory Largest Margin of Defeat Closest Margin of Defeat **Overtime Games**

WVU Big 12 Championship Records

Points:

Most Points Scored by a Player in a Tournament Game: 24, Bria Holmes vs. Baylor (3/10/14)

Most Points Scored by a Player in a Career: 112, Bria Holmes (2013-16)

Most Points Scored by a Player in a Tournament: 54, Bria Holmes (2014)

Most Scored by Team in a Tournament: 205 points (2014)

Most Points Scored by Team in a Game: 74 points vs. Kansas State (3/5/16)

Rebounds:

Most Rebounds by a Player in a Game: 13, Asya Bussie vs. TCU (3/8/14)

Most Rebounds by a Player in a Career: 29, Averee Fields (2013-15)

Most Rebounds by a Player in a Tournament: 22, Asya Bussie (2014)

Most Rebounds by a Team in a Tournament: 102 rebounds (2014)

Most Rebounds by a Team in a Game: 45 rebounds vs. Oklahoma (3/9/13)

Field Goals:

Most Field Goals made by a Player in a Game: 8, Tynice Martin vs. Kansas State (3/5/16) 8, Bria Holmes vs. Baylor (3/10/14) 8, Asya Bussie vs. TCU (3/8/14) 8, Christal Caldwell vs. Oklahoma (3/9/13)

Most Field Goals made by a Player in a Career: 37, Bria Holmes (2013-16)

Most Field Goals made by a Player in a Tournament: 16, Bria Holmes (2014)

Most Field Goals made by a Team in a Tournament: 65 FGM (2014)

Most Field Goals made by a Team in a Game: 28 FGM vs. Kansas State (3/5/16)

3-Point Field Goals Made:

Most 3-Point Field Goals made by a Player in a Game: 5, Christal Caldwell vs. Oklahoma (3/9/13)

Most 3-Point Field Goals made by a Player in a Career: 10, Bria Holmes (2013-16)

Most 3-Point Field Goals made by a Player in a Tournament: 6, Bria Holmes (2014) 6, Taylor Palmer (2014)

Most 3-Point Field Goals made by a Team in a Tournament: 13, 3FGM (2014)

Most 3-Point Field Goals made by a Team in a Game: 10, 3FGM vs. Oklahoma (3/9/13)

2 (1992 - Atlantic 10, 2014 - Big 12) 1 (1989 - Atlantic 10) 4 (89, 06, 10, 14) 16 (83, 84, 85, 86, 89, 90, 91, 93, 95, 04, 06, 07, 10, 12, 14, 16) 31-32 (.492) 12-12 (.500) 15-16 (.484) 4-4 (.500) 16-15 (.516) 10-15 (.516) 4 (1989, first game of '90) 25, 2x, last (66-41) vs. Cincinnati (3/4/11), Big EAST first round 1, (62-61) vs. Massachusetts (3/8/95), A-10 quarterfinals 43, (109-66) vs. Penn State (3/8/91), A-10 semifinals 1, 3x, last (65-64) vs. Oklahoma (3/9/13), Big 12 quarterfinals 2x, last (75-72, OT) vs. DePaul (3/7/09), Big EAST quarterfinals

Free Throws Made:

Most Free Throws made by a Player in a Game: 9, Bria Holmes vs. Texas (3/9/14)

Most Free Throws made by a Player in a Career: 28, Bria Holmes (2013-16)

Most Free Throws made by a Player in a Tournament: 16, Bria Holmes (2014)

Most Free Throws made by Team in a Tournament: 62 Free Throws (2014)

Most Free Throws made by Team in a Game: 28 Free Throws vs. Texas (3/9/14)

Assists:

Most Assists by a Player in a Game: 7, Linda Stepney vs. Texas Tech (3/6/15) 7, Bria Holmes vs. Oklahoma (3/7/15)

Most Assists by a Player in a Career: 20, Linda Stepney (2013-15)

Most Assists by a Player in a Tournament: 13, Linda Stepney (2015)

Most Assists by Team in a Tournament: 27 assists (2015)

Most Assists by Team in a Game: 15 assists vs. Oklahoma (3/9/14)

Blocks:

Most Blocks by a Player in a Game: 3, Lanay Montgomery vs. Kansas State (3/5/16)

Most Blocks by a Player in a Career 6, Lanay Montgomery (2014-present)

Most Blocks by a Player in a Tournament: 3, Lanay Montgomery (2016) 3, Lanay Montgomery (2015) 3, Averee Fields (2014)

Most Blocks by Team in a Tournament: 11 Blocks (2015)

Most Blocks by Team in a Game: 6 Blocks vs. Texas Tech (3/6/15)

Steals:

Most Steals by a Player in a Game:

- 3, Jessica Morton vs. Texas (3/6/16) 3, Kayla Montgomery vs. Texas Tech (3/6/15) 3, Linda Stepney vs. Texas Tech (3/6/15) 3, Asya Bussie vs. Baylor (3/10/14)
- 3. Asva Bussie vs. Texas (3/10/14)

Most Steals by a Player in a Career: 7, Averee Fields (2013-present)

Most Steals by a Player in a Tournament: 7, Asya Bussie (2014)

Most Steals by Team in a Tournament: 19 Steals (2014)

Most Steals by Team in a Game: 12 vs. Texas Tech (3/6/15)

19



Game #1 #22/25 West Virginia 88, Charleston Southern 38 Nov. 12, 2016 • WVU Coliseum Morgantown, W.Va.

Charleston Southern 38 • 0-1

		Total	3-Ptr		Ret	nun	ds							
	Plaver	EG-EGA	FG-FGA	FT-FTA	Off	Def	Tot	PF	TP	A	то	Blk	Sti	Min
14	Kiploks, Elyse		0-0	0-0	0	0	0	4	2	2	1	0	1	24
24	Lakes, Brianna		0-0	0-0	0	0	0	4	õ	0	Ô	Ő	1	17
03	Jackson, Ke'Asia		2-7	0-0	0	0	ŏ	2	10	1	3	1	5	32
			1-4	5-10	5	3	8	2	10	1	0	0	1	31
20			1-4	3-4	1	4	5	4	10	4	7	0	1	31
23	Mann, Alyssa	0-0	0-0	0-0		4	0	4	0	4	0	0	0	34
05	Long, Nayla					0	0					0	0	6
12	Webster, Anna	0-1	0-0	0-0	0				0	0	0			
21	Dobson, Shauntavia	0-2	0-1	3-4	0	0	0	0		0	1	0	1	7
22	Bretches, Breannah	0-4	0-2	0-0	0	1	1	1	0	0	1	0	0	6
25		1-2	1-1	0-0	2	3	5	0	3	0	1	0	0	16
42	Saunders, Breanna	1-1	0-0	0-0	1	1	2	3	2	0	1	0	1	16
44	Blackmon, Jasmine	1-1	0-0	0-0	0	3	3	2	2	0	1	0	0	8
	Team				6	1	7							
	Totals	11-62	5-25	11-18	15	16	31	24	38	8	16	1	10	200
	- FG %: 3-18 16.7% 2nd: 2-1	11.8%	3rd: 4-14		4th:	2-13		5.4%	Gam	e: 11-	62 :	17.7%		Deadbal
	3FG %: 1-7 14.3% 0-5 FT %: 2-2 100.0% 0.0	0.0%	4-9			0-4		0.0%		5-		20.0%		ebound
	FT %: 2-2 100.0% 0-0	0.0%	2-4	50.0%		7-12	: 5	8.3%		11	18 6	51.1%		2
We	est Virginia 88 • 1-0													
		Total	3-Ptr		Ret	oun	ds							
	Player	FG-FGA	FG-FGA	FT-FTA	Off	Def	Tot	PF	TP	A	то	Blk	Stl	Min
11	Muldrow, Teana	7-12	2-2	1-1	2	5	7	3	17	3	1	1	2	23
15	Montgomery, Lanay		0-0	3-4	7	11	18	1	17	1	4	1	õ	21
05	Martin, Tynice		3-7	0-0	Ó	3	3	Ô	17	2	1	Ô	1	26
12	Ray, Chania		0-3	4-6	1	3	4	2	6	11	4	ŏ	2	33
22	Pardee, Katrina		2-4	0-0	0	0	0	4	8	1	0	ő	õ	16
02	Brewer, Alexis	1-4	0-1	0-0	0	5	5	1	2	1	1	ő	1	19
13	King, Kristina	2-6	0-1	4-8	2	1	3	4	8	Ô	2	ő	2	19
14	Thomas, Bailey	1-4	1-3	0-0	1	0	1	2	3	0	0	0	1	9
20	Rhodes, Desiree	0-3	0-1	2-4	3	9	12	ő	2	ő	3	ő	1	18
		3-3	1-1	1-2	2	2	4	3	2	1	1	0	1	16
24	Martin, Anja Team	3-3	1-1	1-2	1	2	4	3	8	1	1	U	1	16
	Totals	32-63	9-23	15-25	19	41	60	20	88	20	17	2	11	200
	Totals	52=05	9-25	113-23	119	41	00	20	00	20	1/	2	11	200
	- FG %: 7-15 46.7% 2nd: 9-18		3rd: 11-1		4th:	5-12		1.7%	Gam	e: 32-		50.8%		Deadbal
	3FG %: 2-7 28.6% 0-1 FT %: 0-0 0.0% 7-10	0.0%	6-11 5-6	54.5% 83.3%		1-4	23	5.0%		9- 15-	23 3	99.1% 50.0%		ebound 6
														0
	tials: Dee Kantner, Jules Gallien, inical fouls: Charleston Southerr		et Viroloi	Nene										
Atter	ndance: 1144	Findine. we	isc virgina	s-none.										
	re by periods 1st			Total				In	0		2nd	Fa		
	rleston Southern 9	4 14		38		Point	s	Paint 2	T/ 1		hano 10		eak n	Bench 10
Wes	t Virginia 16	25 33	3 14	88		WVU		38	2		21		4	23
	FG - CSU 4th-01:09, WVU 4th-00:3 est lead - CSU None, WVU by 50 4th								core t ad ch					
	led for 00:00. WVU led for 39:37. G		ed for 00.3	23				L	rau Cr	lange	u - U	unies	•	
			00.3											

Montgomery Achieves Historic Feat in Opener Senior Lanay Montgomery's recorded a historic

performance of 17 points and 18 rebounds to pace the No. 22/25 ranked West Virginia University women's basketball team to a season-opening, 88-38, victory over Charleston Southern on Saturday.

West Virginia (1-0) sprinted out to an 11-5 lead before Charleston Southern (0-1) cut the game to 11-9 midway through the first quarter. WVU utilized a 12-2 run and held CSU scoreless for a seven minute stretch that lasted late in the second quarter and the first three minutes of the third quarter. The Mountaineers are now 13-3 all-time in season openers under Mike Carey and 29-15 all-time.

Montgomery was one of three WVU players to score 17 points in the contest and did something a Mountaineer had not accomplished in 25 years. The senior from Pittsburgh, Pennsylvania, connected a perfect 7-of-7 from the field and added 3-of-4 from the charity stripe in 21 minutes. Montgomery's impressive 17 point and 18 rebound performance was the best for a WVU women's basketball player since Donna Abbott posted 22 points and 19 rebounds against Rutgers on Feb. 28, 1991. The double-double marked the 10th in Montgomery's career and she has now pulled down double-digit boards in back-to-back games.

Overall, West Virginia connected on 50.8 percent (32of-63) from the field and 39.1 percent from behind the arc (9-of-23). The Mountaineers held CSU to just 17.7 percent (11-of-62) shooting, as the Buccaneers became the 17th opponent in WVU program history to only make 11 or less field goals.

West Virginia outmanned Charleston Southern, 60-31, on the boards and outscored CSU 38-2 in the paint. WVU capitalized with 21 second chance points and 24 points off 16 Buccaneers turnovers.

Junior Teana Muldrow scored 17 points, collected seven rebounds, dished out three assists and snatched a pair of steals. Tynice Martin also eclipsed double figures with 17 points, making 7-of-13 from the field and 3-of-7 from the 3-point line.

Chania Ray distributed a career-high 11 assists – the most for a Mountaineer point guard since Linda Stepney recorded 12 against Saint Francis in Dec. 2014. Ray also registered four rebounds and two steals.

A couple of other Mountaineers reach career highs: Anja Martin tallied a personal-best eight points and Desiree Rhodes corralled a new career-high in 12 boards. Kristina King, the Big 12 Conference Preseason Newcomer of the Year, scored eight points in her WVU debut.

Game #2 #21/25 West Virginia 95, Howard 49 Nov. 15, 2016 • WVU Coliseum Morgantown, W.Va.

			Total	3-Ptr			ooun								
	Player		FG-FGA	FG-FGA	FT-FTA	Off				TP	А		Blk		
01	BLAINE,Erin	f	1-2	0-0	2-4	0	5	5	3	4	0	3	0	1	3!
14	BRYANT,Imani	f	1-2	0-0	0-2	1	2	3	4	2	0	1	1	0	19
35	JOHNSON, Sydni	f	2-4	1-2	0-0	2	0	2	1	5	0	4	0	0	2
02	HESLIP, Te'Shya	g	8-23	0-1	9-12	3	2	5	4	25	4	4	0	2	3
05	EDMOND,Sarah	9	0-3	0-3	0-0	0	0	0	4	0	0	4	0	1	17
03	McCANTS, Asia		0-1	0-1	0-0	1	0	1	1	0	0	1	0	0	
04	WILLIAMS, Ayonna		1-3	0-1	0-0	0	0	0	0	2	2	2	0	0	
10	DOPSON, Tajzhane		0-2	0-0	0-0	1	0	1	0	0	0	1	0	0	1
12	HILL, Jasmine		2-8	2-6	0-0	1	0	1	1	6	0	3	0	2	2
13	SHUMATE, Da'Shae		1-1	0-0	1-2	0	1	1	0	3	0	0	0	0	1
21	FITZGERALD-GREER,S.		0-1	0-1	2-4	1	4	5	2	2	0	3	0	1	17
45	GRIFFIN, Danielle		0-0	0-0	0-0	0	1	1	2	0	0	0	1	0	8
	Team					0	3	3	1			1			
	Totals		16-50	3-15	14-24	10	18	28	23	49	6	27	2	7	20
	- FG %: 4-13 30.8% 2nd: 1		9.1%	3rd: 7-14	50.0%	4th:		2 33	3.3%	Game	: 16-		32.0%		Deadt
	3FG %: 0-4 0.0% 0 FT %: 3-4 75.0% 7	-11	0.0%	1-4 3-7	25.0% 42.9%		2-6	3	3.3%		3-: 14-	15	20.0%	F	ebou 6
															0
We	st Virginia 95 • 2-0														
			Total	3-Ptr			ooun								
	Player			FG-FGA	FT-FTA					TP			Blk		
**															
11	Muldrow, Teana	f	4-10	1-1	2-2	3	5	8	2	11	4	3	0	3	
11 15	Montgomery, Lanay	с	2-10	0-0	3-4	7	6	13	3	7	1	3	2	0	20
11 15 05	Montgomery, Lanay Martin, Tynice		2-10 7-14	0-0 3-9	3-4 10-10	7	6 3	13 4	3 3	7 27	1	3	2	0	2
11 15 05	Montgomery, Lanay Martin, Tynice Ray, Chania	с 9 9	2-10 7-14 7-14	0-0 3-9 3-7	3-4 10-10 0-0	7 1 0	6 3 4	13 4 4	3 3 1	7 27 17	1 2 5	3 1 3	2 2 0	03	20 29 30
11 15 05 12 22	Montgomery, Lanay Martin, Tynice Ray, Chania Pardee, Katrina	c g	2-10 7-14 7-14 1-2	0-0 3-9 3-7 0-0	3-4 10-10 0-0 2-4	7 1 0 0	6 3 4 1	13 4 4 1	3 3 1 3	7 27 17 4	1 2 5 0	3 1 3 1	2 2 0	0 3 5	2 2 3 2
11 15 05 12 22 02	Montgomery, Lanay Martin, Tynice Ray, Chania Pardee, Katrina Brewer, Alexis	с 9 9	2-10 7-14 7-14 1-2 5-9	0-0 3-9 3-7 0-0 3-5	3-4 10-10 0-0 2-4 0-0	7 1 0 0	6 3 4 1 2	13 4 4 1 2	3 3 1 3 2	7 27 17 4 13	1 2 5 0 2	3 1 3 1 1	2 2 0 0	0 3 5 1	20 29 30 20 18
11 15 05 12 22 02 13	Montgomery, Lanay Martin, Tynice Ray, Chania Pardee, Katrina Brewer, Alexis King, Kristina	с 9 9	2-10 7-14 7-14 1-2 5-9 4-5	0-0 3-9 3-7 0-0 3-5 0-0	3-4 10-10 0-0 2-4 0-0 4-7	7 1 0 0 0 4	6 3 4 1 2 2	13 4 4 1 2 6	3 1 3 2 1	7 27 17 4 13 12	1 2 5 0 2 0	3 1 3 1 1	2 2 0 0 0 1	0351	20 29 30 20 18 21
11 15 05 12 22 02 13 14	Montgomery, Lanay Martin, Tynice Ray, Chania Pardee, Katrina Brewer, Alexis King, Kristina Thomas, Bailey	с 9 9	2-10 7-14 7-14 1-2 5-9 4-5 0-0	0-0 3-9 3-7 0-0 3-5 0-0 0-0 0-0	3-4 10-10 0-0 2-4 0-0 4-7 2-2	7 1 0 0 4 0	6 3 4 1 2 2 0	13 4 1 2 6 0	3 1 3 2 1 0	7 27 17 4 13 12 2	1 2 5 0 2 0 0	3 1 3 1 1 1 0	2 2 0 0 1	0 3 5 1 1 2 0	20 29 30 20 18 21
11 15 05 12 22 02 13 14 20	Montgomery, Lanay Martin, Tynice Ray, Chania Pardee, Katrina Brewer, Alexis King, Kristina Thomas, Bailey Rhodes, Desiree	с 9 9	2-10 7-14 7-14 1-2 5-9 4-5 0-0 0-1	0-0 3-9 3-7 0-0 3-5 0-0 0-0 0-0 0-0	3-4 10-10 0-0 2-4 0-0 4-7 2-2 0-0	7 1 0 0 4 0 2	6 3 4 1 2 2 0 2	13 4 1 2 6 0 4	3 3 1 3 2 1 0 2	7 27 17 4 13 12 2 0	1 2 5 0 2 0 0 1	3 1 3 1 1 1 0 3	2 2 0 0 0 1 1 0 1	0351120000	20 29 30 20 18 21 14
11 15 05 12 22 02 13 14 20	Montgomery, Lanay Martin, Tynice Ray, Chania Pardee, Katrina Brewer, Alexis King, Kristina Thomas, Bailey Rhodes, Desiree Martin, Anja	с 9 9	2-10 7-14 7-14 1-2 5-9 4-5 0-0	0-0 3-9 3-7 0-0 3-5 0-0 0-0 0-0	3-4 10-10 0-0 2-4 0-0 4-7 2-2	7 1 0 0 4 0 2 1	6 3 4 1 2 2 0 2 0 2 0	13 4 1 2 6 0 4 1	3 1 3 2 1 0	7 27 17 4 13 12 2	1 2 5 0 2 0 0	3 1 1 1 1 0 3 0	2 2 0 0 1	0 3 5 1 1 2 0	20 29 30 20 18 21 14
11 15 05 12 22 02 13 14	Montgomery, Lanay Martin, Tynice Ray, Chania Pardee, Katrina Brewer, Alexis King, Kristina Thomas, Bailey Rhodes, Desiree Martin, Anja Team	с 9 9	2-10 7-14 7-14 1-2 5-9 4-5 0-0 0-1 1-2	0-0 3-9 3-7 0-0 3-5 0-0 0-0 0-0 0-0 0-1	3-4 10-10 0-0 2-4 0-0 4-7 2-2 0-0 0-0 0-0	7 1 0 0 4 0 2 1 2	6 3 4 1 2 2 0 2 0 3	13 4 1 2 6 0 4 1 5	3 3 1 3 2 1 0 2 2	7 27 17 4 13 12 2 0 2	1 2 5 0 2 0 0 1 0	3 1 1 1 1 0 3 0 3	2 2 0 0 1 0 1 0	0 3 5 1 2 0 0 0	20 29 30 20 18 21 14 11
11 15 05 12 22 02 13 14 20	Montgomery, Lanay Martin, Tynice Ray, Chania Pardee, Katrina Brewer, Alexis King, Kristina Thomas, Bailey Rhodes, Desiree Martin, Anja	с 9 9	2-10 7-14 7-14 1-2 5-9 4-5 0-0 0-1	0-0 3-9 3-7 0-0 3-5 0-0 0-0 0-0 0-0	3-4 10-10 0-0 2-4 0-0 4-7 2-2 0-0	7 1 0 0 4 0 2 1	6 3 4 1 2 2 0 2 0 2 0	13 4 1 2 6 0 4 1	3 3 1 3 2 1 0 2 2	7 27 17 4 13 12 2 0	1 2 5 0 2 0 0 1 0	3 1 1 1 1 0 3 0	2 2 0 0 0 1 1 0 1	0351120000	20 29 30 20 18 21 14 11
111 15 05 12 22 02 13 14 20 24	Montgomery, Lanay Martin, Tynice Ray, Chania Pardee, Katrina Brewer, Alexis King, Kristina Thomas, Bailey Rhodes, Desiree Martin, Anja Team Totals (76% : 219 368% 2011 5	c 9 9	2-10 7-14 7-14 1-2 5-9 4-5 0-0 0-1 1-2 31-67 27.8%	0-0 3-9 3-7 0-0 3-5 0-0 0-0 0-0 0-1 10-23 3rd: 11-13	3-4 10-10 0-0 2-4 0-0 4-7 2-2 0-0 0-0 0-0 23-29 7 64.7%	7 1 0 4 0 2 1 2 20	6 3 4 1 2 0 2 0 3 2 8-1	13 4 1 2 6 0 4 1 5 48 6	3 3 1 3 2 1 0 2 2 2 19	7 27 17 4 13 12 2 0 2 95	1 2 5 0 2 0 1 0 1 0 1 5 31-	3 1 1 1 1 0 3 0 3 19 67	2 2 0 0 1 0 1 0 1 0 46.3%	0 3 5 1 2 0 0 0 0 15	20 29 30 20 18 21 14 11 200 200
111 15 05 12 22 02 13 14 20 24	Montgomery, Lanay Martin, Tynice Ray, Chania Prardee, Katrina Brewer, Alexis King, Kristina Thomas, Bailey Rhodes, Desiree Martin, Anja Team Totals	с 9 9	2-10 7-14 7-14 1-2 5-9 4-5 0-0 0-1 1-2 31-67	0-0 3-9 3-7 0-0 3-5 0-0 0-0 0-0 0-1 10-23 3rd: 11-13 4-4	3-4 10-10 0-0 2-4 0-0 4-7 2-2 0-0 0-0 0-0 23-29 7 64.7%	7 1 0 4 0 2 1 2 20	6 3 4 1 2 2 0 2 0 3 28	13 4 1 2 6 0 4 1 5 48 6 5	3 1 3 2 1 0 2 2 2	7 27 17 4 13 12 2 0 2 95	1 2 5 0 2 0 1 0 1 0 1 5	3 1 1 1 1 0 3 0 3 19 67	2 2 0 0 1 0 1 0 1 0 46.3%	0351120000000000000000000000000000000000	20 29 30 20 18 21 14 11 200 Deadb
11 15 05 12 22 13 14 20 24	Montgomery, Lanay Martin, Tynice Ray, Chania Pardee, Katrina Brewer, Alexis King, Kristina Thomas, Bailey Rhodes, Desiree Martin, Anja Team Totals Collision (1997) Totals Collision (1997) Totals	c g g g g	2-10 7-14 7-14 1-2 5-9 4-5 0-0 0-1 1-2 31-67 27.8% 90.0%	0-0 3-9 3-7 0-0 3-5 0-0 0-0 0-0 0-1 10-23 3rd: 11-11 4-4 6-6	3-4 10-10 0-0 2-4 0-0 4-7 2-2 0-0 0-0 23-29 64.7%	7 1 0 4 0 2 1 2 20	6 3 4 1 2 2 0 2 0 3 28 8-11 4-7	13 4 1 2 6 0 4 1 5 48 6 5	3 3 1 3 2 1 0 2 2 2 19	7 27 17 4 13 12 2 0 2 95	1 2 5 0 2 0 1 0 1 0 1 5 	3 1 1 1 1 0 3 0 3 19 67	2 2 0 0 1 0 1 0 1 0 46.3%	0351120000000000000000000000000000000000	20 20 10 10 10 10 10 10 10 10 10 10 10 10 10
111 15 05 12 22 02 13 14 20 24 1st	Montgomery, Lanay Martin, Tynice Ray, Chania Pardee, Katrina Brewer, Alexis King, Kristina Thomas, Bailey Rhodes, Desiree Martin, Tynice Martin, Ang Team Totals Frist, 46 627 Mais: Roy Gubeyan, Doug Kini	-18 -18 -7 -10 qht,	2-10 7-14 7-14 1-2 5-9 4-5 0-0 0-1 1-2 31-67 27.8% 0.0% Billy Smit	0-0 3-9 3-7 0-0 3-5 0-0 0-0 0-0 0-1 10-23 3rd: 11-1 4-4 6-6 th	3-4 10-10 0-0 2-4 0-0 4-7 2-2 0-0 0-0 23-29 64.7%	7 1 0 4 0 2 1 2 20	6 3 4 1 2 2 0 2 0 3 28 8-11 4-7	13 4 1 2 6 0 4 1 5 48 6 5	3 3 1 3 2 1 0 2 2 2 19	7 27 17 4 13 12 2 0 2 95	1 2 5 0 2 0 1 0 1 0 1 5 	3 1 1 1 1 0 3 0 3 19 67	2 2 0 0 1 0 1 0 1 0 46.3%	0351120000000000000000000000000000000000	20 20 10 10 10 10 10 10 10 10 10 10 10 10 10
11 15 05 12 22 02 13 14 20 24 1st 0ffic rech	Montgomery, Lanay Martin, Tynice Ray, Chania Pardee, Katrina Brewer, Alexis King, Kristina Thomas, Bailey Rhodes, Desiree Martin, Anja Team Totals Collision (1997) Totals Collision (1997) Totals	-18 -18 -7 -10 qht,	2-10 7-14 7-14 1-2 5-9 4-5 0-0 0-1 1-2 31-67 27.8% 0.0% Billy Smit	0-0 3-9 3-7 0-0 3-5 0-0 0-0 0-0 0-1 10-23 3rd: 11-1 4-4 6-6 th	3-4 10-10 0-0 2-4 0-0 4-7 2-2 0-0 0-0 23-29 64.7%	7 1 0 4 0 2 1 2 20	6 3 4 1 2 2 0 2 0 3 28 8-11 4-7	13 4 1 2 6 0 4 1 5 48 6 5	3 3 1 3 2 1 0 2 2 2 19	7 27 17 4 13 12 2 0 2 95	1 2 5 0 2 0 1 0 1 0 1 5 	3 1 1 1 1 0 3 0 3 19 67	2 2 0 0 1 0 1 0 1 0 46.3%	0351120000000000000000000000000000000000	20 29 30 20 18 21 14 11 200 Deadb
11 15 05 12 22 02 13 14 20 24 1st 0ffic ech	Montgomery, Lanay Martin, Tynice Ray, Chania Pardee, Katrina Brewer, Alexis King, Kristina Thomas, Baile Martin, Anja Team Totals T% 1, 21 & 3.6.% Martin, Anja Team Totals Martin, Anja Team Thomas, 64 & 62.% Table: Roy Guileyan, Doug Knig Marter: 10924 Team	-18 9 9 9 9 9	2-10 7-14 7-14 1-2 5-9 4-5 0-0 0-1 1-2 31-67 27.8% 0.0% 80.0% Billy Smith /irginia-No	0-0 3-9 3-7 0-0 3-5 0-0 0-0 0-0 0-1 10-23 3rd: 11-1 4-4 6-6 th one.	3-4 10-10 0-0 2-4 0-0 4-7 2-2 0-0 0-0 23-29 7 64.7% 100.0%	7 1 0 4 0 2 1 2 20	6 3 4 1 2 2 0 2 0 3 28 8-11 4-7	13 4 1 2 6 0 4 1 5 48 6 5	3 3 1 3 2 1 0 2 2 2 19 19	7 27 17 4 13 12 2 0 2 95 Game	1 2 5 0 2 0 0 1 0 15 31- 23-	3 1 3 1 1 1 1 0 3 0 3 19 67 23 29	2 2 0 0 0 1 1 0 1 0 46.3% 43.5% 43.5% 79.3%	0 3 5 1 1 2 0 0 0 0 0 15	20 20 10 10 10 10 10 10 10 10 10 10 10 10 10
11 15 05 12 22 13 14 20 24 1st 0ffic ech Mte	Montgomery, Lanay Martin, Tynice Ray, Chania Pardee, Katrina Brewer, Alexis King, Kristina Thomas, Bailey Rhodes, Desiree Martin, Anja Team Totals (1975) - 2000 Martin, Anja Team Totals (1975) - 2000 Martin, Anja Team Totals (1975) - 2000 (1970) Martin Martin Martin Martin Martin Martin Martin Martin Martin Martin Martin Martin Martin Martin Martin Martin Martin Martin Martin Martin Martin Martin Martin Martin Martin Martin Martin Martin Martin Martin Martin Martin Martin Martin Martin Martin Martin Martin Martin Martin Martin Martin Martin Martin Martin Martin Martin Martin Martin Martin Martin Martin Martin Martin Martin Martin Martin Martin Martin Martin Martin Martin Martin Martin Martin Martin Martin Martin Martin Martin Martin Martin Martin Martin Martin Martin Martin Martin Martin Martin Martin Martin Martin Martin Martin Martin Martin Martin Martin Martin Martin Martin Martin Martin Martin Martin Martin Martin Martin Martin Martin Martin Martin Martin Martin Martin Martin Martin Martin Martin Martin Martin Martin Martin Martin Martin Martin Martin Martin Martin Martin Martin Martin Martin Martin Martin Martin Martin Martin Martin Martin Martin Martin Martin Martin Martin Martin Martin Martin Martin Martin Martin Martin Martin Martin Martin Martin Martin Martin Martin Martin Martin Martin Martin Martin Martin Martin Martin Martin Martin Martin Martin Martin Martin Martin Martin Martin Martin Martin Martin Martin Martin Martin Martin Martin Martin Martin Martin Martin Martin Martin Martin Martin Martin Martin Martin Martin Martin Martin Martin Martin Martin Martin Martin Martin Martin Martin Martin Martin Martin Martin Martin Martin Martin Martin Martin Martin Martin Martin Martin Martin Martin Martin Martin Martin Martin Martin Martin Martin Martin Martin Martin Martin Martin Martin Martin Martin Martin Martin Martin Martin Martin Martin Martin Martin Martin Martin Martin Martin Martin Martin Martin Martin Martin Martin Martin Martin Martin Martin Martin Martin Martin Martin Martin Martin Martin Martin M	-18 9 9 9 9 9 9 9 9 9 9 9 9 9 9 9 9 9 9 9	2-10 7-14 7-14 1-2 5-9 4-5 0-0 0-1 1-2 31-67 27.8% 0.0% 90.0% Billy Smill	0-0 3-9 3-7 0-0 3-5 0-0 0-0 0-0 0-1 10-23 3rd: 11-1 4-4 6-6 th one.	3-4 10-10 0-0 2-4 0-0 4-7 2-2 0-0 0-0 23-29 7 64.7% 100.0%	7 1 0 4 0 2 1 2 20	6 3 4 1 2 2 0 2 0 3 28 8-11 4-7	13 4 4 1 2 6 0 4 1 5 48 6 5 5	3 3 1 3 2 1 0 2 2 2 19	7 27 17 4 13 12 2 0 2 95 Game	1 2 5 0 2 0 0 1 0 15 23-	3 1 3 1 1 1 1 0 3 0 3 0 3 19 67 23 29 2nd	2 2 0 0 0 1 1 0 1 0 46.3% 43.5% 43.5% 79.3%	0 3 5 1 1 2 0 0 0 0 15	2(29 3(20 18 2: 14 1: 20(Deadt ebour 4
11 15 05 12 22 13 14 20 24 1st 0ffic ech Mttei	Montgomery, Lanay Martin, Tynice Ray, Chania Pardee, Katrina Brewer, Alexis King, Kristlina Thomas, Balley Totals Thomas, Balley The descrete Totals The descrete Thomas, Totals Thomas, Totals Team Mance: 1052 Team descrete Team descrete Tables	c 9 9 9 9 9 9 9 9 9 9 9 9 9 9 9 9 9 9 9	2-10 7-14 7-14 1-2 5-9 4-5 0-0 0-1 1-2 31-67 27.8% 90.0% Billy Smith /irginia-No 27.8% 90.0%	0-0 3-9 3-7 0-0 3-5 0-0 0-0 0-1 10-23 3rd: 11-1 44 4-4 6-6 th one.	3-4 10-10 0-0 2-4 0-0 4-7 2-2 0-0 0-0 23-29 7 64.7% 100.0%	7 1 0 4 0 2 1 2 20	6 3 4 1 2 2 0 2 0 3 2 8-11 4-7 4-7 Poln	13 4 4 1 2 6 0 4 1 5 5 5 5	3 3 1 3 2 1 0 2 2 19 3.5% 7.1% 7.1%	7 27 17 4 13 12 2 0 2 95 Game	1 2 5 0 2 0 0 1 1 0 15 23- 10- 23- 10- 23-	3 1 3 1 1 1 1 0 3 0 3 19 67 23 29 2nd 2nd 2nd	2 2 0 0 0 1 0 1 0 1 0 0 46.3% 43.5% 79.3%	0 3 5 1 1 2 0 0 0 0 0 15 5 5 1 1 2 0 0 0 0 0 0 0 0 0	Deadb ebou 4 Benc 13
11 15 05 12 22 13 14 20 24 1st 0ffic ech Mttei	Montgomery, Lanay Martin, Tynice Ray, Chania Pardee, Katrina Brewer, Alexis King, Kristlina Thomas, Bailey Modes, Desider Modes, Desider Mathematic Totals Trees 4 645% Thomas, Bailey Mathematic Mathemati	-18 9 9 9 9 9 9 9 9 9 9 9 9 9 9 9 9 9 9 9	2-10 7-14 7-14 1-2 5-9 4-5 0-0 0-1 1-2 31-67 27.8% 0.0% 90.0% Billy Smill	0-0 3-9 3-7 0-0 3-5 0-0 0-0 0-1 10-23 3rd: 11-1 44 4-4 6-6 th one.	3-4 10-10 0-0 2-4 0-0 4-7 2-2 0-0 0-0 23-29 7 64.7% 100.0%	7 1 0 4 0 2 1 2 20	6 3 4 1 2 2 0 2 0 2 0 3 2 8-1: 4-7 4-7 Poin	13 4 4 1 2 6 0 4 1 5 5 5 5	3 3 1 3 2 1 0 2 2 19 19 5% 7.1%	7 27 17 4 13 12 2 0 2 95 Game	1 2 5 0 2 0 0 1 1 0 15 23- 10- 23- 10- 23-	3 1 1 1 1 1 1 1 0 3 0 3 19 67 67 23 29 2nd	2 2 0 0 0 1 0 1 0 1 0 0 46.3% 43.5% 79.3%	0 3 5 1 1 2 0 0 0 0 0 15 5 5	20 20 10 20 10 20 20 20 20 20 20 20 20 20 20 20 20 20

Martin's Career-High 27 Paces WVU Past Howard

Sophomore Tynice Martin netted a career-high 27 points to lead the No. 21/25-ranked West Virginia University women's basketball team to a 95-49 victory over Howard on Tuesday evening at the WVU Coliseum.

Howard senior Te'Shya Heslip's layup cut the WVU lead to 16-11 with 1:41 remaining in the first quarter. However, West Virginia answered with a 21-0 run that lasted six minutes into the second quarter.

The Mountaineers (2-0) tallied 54 of their 95 points in the second half to cruise to their 26th consecutive victory against a nonconference opponent at the WVU Coliseum.

Martin bested her previous career-high of 20 points and became the ninth WVU player to finish perfect from the free throw line with 10 or more points. The sophomore from Atlanta finished the evening 7-of-14 from the field, 3-of-9 from behind the arc and 10-of-10 from the free throw line. She grabbed four rebounds, collected three steals, dished out two assists and blocked two shots in 29 minutes.

In addition to Martin, four other Mountaineers eclipsed double-figures. Junior Chania Ray netted a career-best 17 points, going 7-of-14 from the field, while dishing out five assists and snatching a career-high five steals.

Alexis Brewer connected on a career-best three triples and finished 5-of-9 with 13 points. Big 12 Preseason Newcomer of the Year Kristina King tallied 12 points and corralled six rebounds. Teana Muldrow finished with 11 points, eight rebounds four assists and three steals. Lanay Montgomery blocked a shot for a 26th straight game and registered her third consecutive double-figure rebounding game with a game-high 13 boards. The senior scored seven points, just three shy of a doubledouble.

Overall, WVU shot 46.3 percent (31-of-67) from the field and 43.5 percent (10-of-23) from behind the arc. From the charity stripe, WVU knocked down 23-of-29 free throw attempts for 79.3 percent. Howard was limited to 32.0 percent shooting (16-of-15) from the field and 3-of-15 (20.0 percent) from behind the arc. The Mountaineers won the rebound battle, 48-28 and outscored Howard 32-18 in the paint. WVU forced 27 Howard turnovers and converted those into 34 points.

Game #3 #21/25 West Virginia 69, Coppin State 39 Nov. 19, 2016 • WVU Coliseum Morgantown, W.Va.

			Total		3-Ptr			oour								
	Player		FG-FG	A F	G-FGA	FT-FTA	Off	Def	Tot	PF	TP	A	то	Blk	Stl	Min
14	GOODE, Tiara	f	1-10		0-3	2-4	4	3	7	4	4	0	1	0	0	35
20	NEAL, Vanessa	f	1-4		0-0	0-0	1	1	2	4	2	1	2	0	1	21
02	LUCAS, Genesis	q	2-16		1-6	0-2	0	5	5	4	5	3	6	0	2	29
1	SAMUELS,Keena	g	7-15		0-2	4-4	0	7	7	2	18	2	6	0	6	35
4	ADENIJI. Oluwaseun	a	0-3		0-0	0-0	3	0	3	3	0	1	1	1	1	22
1	CROOMS, Mia		0-1		0-0	0-0	0	0	0	1	0	0	3	0	0	5
2	OLOYEDE, Oluwadamilol		0-1		0-0	0-0	1	0	1	0	0	0	0	0	0	4
3	GRAHAM, Chance		1-6		0-0	2-4	3	2	5	1	4	0	1	0	0	20
24	TAYLOR, Alexis		2-6	Т	0-0	2-2	1	2	3	1	6	0	0	1	0	26
5	PICKETT, Jordan Meaur		0-0		0-0	0-0	0	0	0	0	0	0	0	0	0	3
	Team						7	4	11				3			
	Totals		14-62	2	1-11	10-16	20	24	44	20	39	7	23	2	10	200
147	- FG %: 2-11 18.2% 2nd: 2-	5	13.3%	· .	ind: 7-20	35.0%	4th:	3-1	6 1	8.8%	Gam	e: 14	62	22.6%		Deadb
•••	3FG %: 0-1 0.0% 0- FT %: 3-4 75.0% 2-	3	0.0%		0-2	0.0%	-	1.5	5 2	0.0%	Gam	1-	11	9.1%	5	tebour
	F1%: 3-4 75.0% 2-	2	100.0%		0-2	0.0%		5-2	5 6	2.5%		10	16	62.5%		4
Ne	st Virginia 69 • 3-0															
			Total		3-Ptr			Dour								
\$	Player		FG-FG.	A F	G-FGA	FT-FTA	Off	Def	Tot	PF	TP	A	TO	Blk	Stl	Mir
1	Muldrow, Teana	f	5-8	Т	0-1	1-1	2	5	7	5	11	0	3	2	3	20
5	Montgomery, Lanay	с	3-5		0-0	1-2	5	2	7	1	7	0	2	7	0	21
5	Martin, Tynice	q	6-17		1-7	6-6	1	2	3	2	19	2	2	0	3	33
2	Ray, Chania	g.	1-5		1-4	4-6	1	6	7	1	7	8	3	1	3	36
22	Pardee, Katrina	a	6-12		3-7	2-2	0	6	6	2	17	2	1	1	0	20
02	Brewer, Alexis	Ť.	0-3		0-2	0-0	0	1	1	0	0	0	1	0	0	7
3	King, Kristina		2-7	11	0-0	1-2	1	5	6	3	5	0	3	0	2	20
4	Thomas, Bailey		0-2		0-2	0-0	0	0	Ő	3	Ő	ō	1	ō	2	-
0	Rhodes, Desiree		1-1	1	0-0	0-0	1	2	3	2	2	1	1	3	0	15
24	Martin, Anja		0-0		0-0	1-2	1	õ	1	1	1	Ô	0	Ő	Ő	10
	Team		00	Т	00		3	1	4	-	-		0	0	0	
-	Totals	-	24-60	5	5-23	16-21	15	30	45	20	69	13	17	14	13	200
	- FG %- 4-16 25.0% 2nd 7:		41.2%	۲.	bel: 8-13	61.5%	·	5.1		5 7%		e 24		40.0%		Deadb
150	3FG %: 2-8 25.0% 1-		16.7%	3	1-2	50.0%	4th:	1-7	7 1	4.3%	Gam	5	23	40.0%		Deado tebour
	FT %: 4-4 100.0% 4-	4	100.0%		5-7	71.4%		3-6	5 5	0.0%		16	21	76.2%		2
ffic	ials: Jesse Dickerson, Kevin Pe	th	el Katie	• Lu	kanich											
ect	nical fouls: Coppin State-None	. v	Vest Virg	ginia	a-None.											
	ndance: 2173															
iulo	Irow (WVU) fouled out with 1:0	2	ert in th	e gi	ame.											
	re by periods 1s	t		rd		Total				In		ff .	2nd		ist	
	pin State 7			.4	12	39		Poin		Paint 18	T/		hand 12		aak 0	Bench 10
Ne:	t Virginia 14	ŧ.	19 2	22	14	69		WVL		22	2		15		в	8
	FG - COP 4th-02:47. WVU 4th-00:											ied -				

WVU Clips Eagles to Complete Homestand

Three players reached double-figures in the West Virginia University women's basketball team's 69-39 victory over Coppin State on Saturday.

No. 21/25-ranked West Virginia (3-0) opened the game on a 10-0 run, but shot just 33.3 percent (11-of-33) in the opening half. For a third consecutive game, the Mountaineers bounced back and shot over 60 percent (8-of-13) in the third quarter and took command of the contest for the team's 27th consecutive win at the WVU Coliseum against nonconference opponents. With the loss, Coppin State fell to 0-4 on the year.

Sophomore Tynice Martin led all scorers with 19 points. Martin connected on six field goals and connected on a perfect 6-of-6 from the free throw line. The Atlanta native has now made 19 consecutive free throws dating back to the Princeton game on March 18, 2016, last season.

Katrina Pardee finished with a season-high 17 points and registered a career-high six rebounds in 29 minutes. Teana Muldrow tallied 11 points and pulled down seven rebounds for fourth consecutive double-figure scoring game. The junior made 5-of-8 from the field, snatched three steals and blocked two shots.

Lanay Montgomery had her best blocking performance since April 2015, leading the way with seven of WVU's 14 blocks on the evening. Montgomery also tallied seven points and grabbed seven rebounds. Chania Ray led WVU with eight assists, while grabbing seven rebounds and collecting three steals.

Overall, West Virginia shot 40.0 percent (24-of-60) from the field and 21.7 percent (5-of-23) from behind the three-point line. Coppin State became the fourth consecutive WVU opponent to shoot below 40 percent, connecting on just 22.6 percent (14-of-62) from the field and 9.1 percent (1-of-11) from behind the arc.

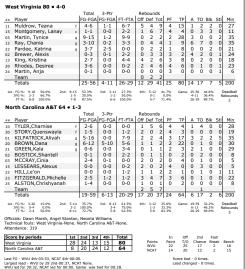
West Virginia opened the first quarter on a 10-0 run. However, Coppin State answered with a 7-4 run to close Mountaineer lead to 14-7 at the end of one.

Despite shooting just 25 percent (4-of-16) in the first quarter, the Mountaineers answered in the second quarter by connecting on of 7-of-17 for 41.2 percent. WVU used a 13-0 run over a four minute span to push its lead to 24 points with four minutes remaining in the opening half. Pardee paced WVU with 10 points followed by eight from Martin.

Muldrow connected on nine of WVU's first 11 points to open the third quarter. West Virginia outscored CSU, 22-14, and held a 55-27 advantage after three periods. The Mountaineers added 14 more points in the fourth quarter to secure their ninth win over Coppin State.



Game #4 #19/23 West Virginia 80, N.C. A&T 64 Nov. 22, 2016 • Savannah Civic Center Savannah, Ga.



Martin Nets Career-Best 28 in Return Home

Atlanta native Tynice Martin excelled in her return home to Georgia, scoring a career-high 28 points in the No. 19/23-ranked West Virginia University women's basketball team's, 80-64, win over North Carolina A&T on day one of the Savannah Invitational.

West Virginia (4-0) came out on fire with a 22-2 run in the first quarter. The Aggies (1-3) outscored WVU, 24-13, in the third quarter to trim the Mountaineer lead to 13. However, a 9-1 West Virginia run in the fourth quarter helped the Mountaineers squash the North Carolina A&T comeback attempt.

Martin made 9-of-15 from the field and finished with a career-best 28 points, while dishing out three assists and collecting two steals. She connected on 9-of-9 from the charity stripe, pushing her consecutive free throw streak to 28 makes since March 18, 2016. Teana Muldrow added 15 points and corralled a

Teana Muldrow added 15 points and corralled a season-high nine rebounds. Chania Ray added nine points and dished out six assists in the victory. Katrina Pardee and Kristina King each added eight points. Center Lanay Montgomery, largely limited due to foul trouble, finished with seven rebounds, four points and three blocks.

West Virginia shot 44.6 percent (25-of-56) from the field and 32.2 percent (19-of-59) from behind the three-point line. North Carolina A&T was the fifth straight Mountaineer opponent to shoot less than 40 percent, connecting on 19-of-59 for 32.2 percent. The Aggies made 6-of-13 from behind the arc for 46.2 percent. The Mountaineers sprinted out to a 22-2 and held

The Mountaineers sprinted out to a 22-2 and held a 28-8 advantage at the end of the first quarter. In a stretch halfway through the quarter, Martin made four consecutive free throws and hit two jumpers as Pardee netted a triple to push the Mountaineers lead to 20.

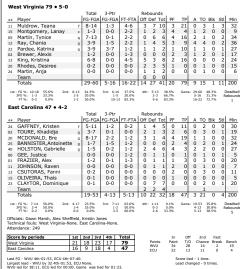
The second half was much closer as the Aggies became the first WVU opponent to reach 20 points in a quarter this season. Montgomery and Muldrow were limited in the quarter with two fouls each. The Mountaineers led 52-28 at the break. WVU shot 51.5 percent (17-of-33) from the field compared to NC A&T's 23.5 percent (8-of-34).

It was a continuation of the second half for North Carolina A&T, as the Aggies jumped out on a 14-3 run to trim the game to 55-42 with 6:30 remaining. Dana Brown's jumper with 49.5 seconds left in the quarter cut the Mountaineer advantage to 65-52.

A 9-1 fourth quarter start extended the Mountaineer lead back to 21 points with 6:44 remaining. Montgomery and Ray made back-to-back layups followed by a Martin jumper. The exclamation point to the run was a Muldrow slicing layup that drew the and-one opportunity which she connected on to put WVU up 74-53.

Game #5

#19/23 West Virginia 79, East Carolina 47 Nov. 23, 2016 • Savannah Civic Center Savannah, Ga.



Mountaineers Roll Past East Carolina

Teana Muldrow's double-double paced the No. 19/23-ranked West Virginia University women's basketball team to a 79-47 victory over East Carolina on Wednesday in the Savannah Invitational held at the Savannah Civic Center.

Three extended runs propelled the Mountaineers (5-0) to their fifth victory of the season. WVU used a 10-2 spurt in the first quarter, a 16-2 second quarter run and a 12-1 fourth quarter run to thwart the Pirates. East Carolina fell to 4-2 after being held to a season-low 47 points.

Muldrow, a junior from East Orange, New Jersey, recorded her second career double-double by scoring season-highs with 21 points and 10 rebounds. Wednesday marked a breakout performance for Kristina King. The junior made 6-of-8 from the field and added four free throws for 16 points. King finished second in rebounds with eight.

Tynice Martin etched her seventh consecutive double-figure scoring game with 16 points. She grabbed six rebounds and collected two steals in 34 minutes. Chania Ray dished out four assists to lead WVU. Lanay Montgomery was limited for a second straight game due to foul trouble, scoring four points and pulling down three boards.

West Virginia made 29-of-60 from the field for 48.3 percent shooting and connected on 5-of-16 from 3-point range for 31.3 percent. ECU was held to 35.8 percent shooting (19-of-53) from the field, becoming the fifth WVU opponent this season to shoot less than 40 percent.

In the rebounds column, WVU outmanned ECU, 41-32, and outscored the Pirates 34-22 inside the paint. For a fourth game this season, West Virginia recorded double-figure steals with 11.

West Virginia opened the first quarter on a 10-2 run. ECU would use a 7-3 run to trim the Mountaineer advantage to 13-9. Teana Muldrow added back-to-back buckets to put WVU up 21-16 at the end of the quarter.

In the second quarter, West Virginia utilized a 16-2 run and held the Pirates for nearly a five minute stretch. Martin's layup with 1:08 on the clock gave WVU a 39-25 edge to end the half.

East Carolina trimmed the game to 12 points on multiple occasions in the third period. King snapped a three-plus minute scoring drought with five consecutive points. She picked up a steal and used the fast break to score the layup and connect on the and-one. King then hit another layup to extend the Mountaineer lead to 21 points.

WVU used a 12-1 in the fourth quarter capped by a Muldrow three-pointer to push the edge to 30 points.

Game #6

#19/23 West Virginia 56, Auburn 52 Nov. 24, 2016 • Savannah Civic Center Savannah, Ga.

Auburn 52 • 5-1

Au	burn 52 • 5-1														
			Total	3-Ptr			ound								
**	Player		FG-FGA	FG-FGA	FT-FTA	Off	Def 1	Γot	PF	TP	А	то	Blk	Stl	Min
15	Jazmine Jones	f	1-1	0-0	1-2	2	3	5	3	3	1	1	0	1	22
23	Jessica Jones	f	1-2	0-0	2-4	1	3	4	1	4	1	2	4	0	38
10	Brandy Montgomery	g	2-9	0-4	0-0	1	1	2	0	4	0	1	0	0	18
13	Katie Frerking	g	6-18	5-9	1-2	2	8	10	3	18	1	1	0	3	33
33	Janiah McKay	9	5-21	0-5	5-6	0	2	2	2	15	2	3	0	2	31
01	Tyra Johnson		0-0	0-0	0-0	0	0	0	2	0	2	1	0	0	5
03	Erica Sanders		1-2	0-0	0-0	0	4	4	2	2	0	1	0	4	17
05	Emari Jones		0-0	0-0	2-2	1	1	2	2	2	0	1	0	0	7
14	Tiffany Lewis		0-3	0-2	4-4	1	3	4	3	4	0	0	0	1	22
22	Ekiya Gray		0-0	0-0	0-0	0	1	1	0	0	0	0	0	0	2
40	Khady Dieng		0-2	0-0	0-0	0	0	0	0	0	0	2	0	0	5
	Team					1	4	5				1			
	Totals		16-58	5-20	15-20	9	30	39	18	52	7	14	4	11	200
	3FG %: 2-8 25.0% FT %: 5-6 83.3%	3-12 2-3 7-10	25.0% 66.7% 70.0%	3rd: 6-15 1-4 2-2	40.0% 25.0% 100.0%	4th:	4+15 0-5 1+2	- 0	5.7% 0.0% 0.0%	Game	: 16- 5-2 15-	20 3	27.6% 25.0% 75.0%		Deadball Lebounds 3
We	est Virginia 56 • 6-0		Total	3-Ptr			nound								
										1					
\$\$	Player			FG-FGA					PF	TP	A		Blk	Stl	Min
11	Muldrow, Teana	f	3-14	0-2	2-4	1		14	2	8	3	2	1	0	34
15	Montgomery, Lanay	с	6-8 5-14	0-0	1-2	2	3	5 2	4	13	1	1	3	0	22
12	Martin, Tynice	9	0-4	0-3	2-2	0	5	5	2	2	4	4	0	0	39
22	Ray, Chania Pardee, Katrina	g	1-3	1-2	0-0	0	1	1	2	3	4	-4	0	1	14
22 02	Brewer, Alexis	9	2-5	2-3	0-0	1	2	3	2	6	2	4	0	1	27
13	King, Kristina		3-4	0-0	2-5	1	4	5	2	8	2	2	0	0	17
13 20	Rhodes, Desiree		0-0	0-0	0-0	0	1	1	3	Ő	0	1	0	0	7
20	Martin, Ania		0-0	0-0	0-0	0	0	ó	1	0	0	0	0	0	1
	Team		00		00	2	4	6		Ĭ		1		0	
-	Totals		20-52	6-16	10-17	7		42	21	56	11	22	5	4	200
1st	- FG %: 7-13 53.8% 2nd 3FG %: 2-5 40.0% FT %: 6-7 85.7%	3-12 2-5 1-2	25.0% 40.0% 50.0%	3rd: 6-15 1-3 0-3	40.0% 33.3% 0.0%	4th:	4+12 1+3 3+5	33	8.3% 8.3% 0.0%	Game	: 20- 6-: 10-	16	38.5% 37.5% 58.8%		Deadball lebounds 2
Tecl	tials: Mark McClenney, Alex Inical fouls: Auburn-None. Indance: 417	Sheffi West V	eld, Kriste irginia-No	n Jones ne.											
Sco	re by periods	1st	2nd 3rd	4th	Total				In	of		2nd		st	
Aub	urn	13	15 15		52		Points	5	Paint	T/I			e Bri		Bench
We	st Virginia	22	9 13	12	56		AU WVU		18 22	14		5 3		2	8 14
Larg	FG - AU 4th-01:19, WVU 4th- est lead - AU by 1 4th-08:04, ed for 01:35. WVU led for 35:3	WVU by								ore ti ad ch			es. times		

WVU Edges Auburn for Savannah Invite Title Lanay Montgomery's layup with 12 seconds

remaining gave the No. 19/23-ranked West Virginia University women's basketball team a 56-52 victory over Auburn to claim the Savannah Invitational Championship on Thursday evening at the Savannah Civic Center.

The Mountaineers (6-0) led by as many as 14 points in the first half before Auburn (5-1) closed the period on a 15-4 run to cut the halftime lead to 31-28. WVU pushed its advantage to 10, 38-28, with a Montgomery layup at 7:06 left in the third. The Tigers held a brief one-point lead for 1:35 in the fourth quarter, but the Mountaineers maintained a slim lead down the stretch.

Auburn's Jessica Jones made a layup with 1:19 left to tie the game at 52-52. With 12 seconds remaining, Teana Muldrow grabbed an offensive rebound and Montgomery converted the layup for the game-winning basket. Tynice Martin closed out the game with two free throws to give West Virginia its best start since the 2010-11 season.

Montgomery finished with 13 points, five rebounds and three blocks in 22 minutes. Martin led the team with 16 points, which nine of those points were from behind the arc. Muldrow matched her career-high with 14 rebounds and finished with eight points and three assists. Kristina King made 3-of-4 from the field and added two free throws to finish with eight points.

Martin, a native of Atlanta, earned Savannah Invitational MVP honors and Muldrow was named to the All-Tournament Team.

West Virginia shot 38.5 percent (20-of-52) from the field and made 37.5 percent (6-of-16) of its three point attempts. Auburn shot 27.6 percent (16-of-58) from the field and 25.0 percent (5-of-20) behind the arc. Auburn became the seventh consecutive WVU opponent to shoot less than 40 percent from the field. The Mountaineers withstood the Auburn defensive attack, turning the ball over just 22 times. The Tigers came into the game forcing an average of 30-plus turnovers

Montgomer forcing an average of 30-plus turnovers. Montgomery scored the Mountaineers first three points and WVU eventually pushed out to a 14-3 lead. A King layup make on the fast break drew the and-one to push the WVU advantage to 22-13 at the end of one WVU lead 31-28 at halftime.

West Virginia opened the third quarter on a 10-0 run, but Auburn fired back. And trimmed the game to one on multiple occasions. King's layup gave WVU a 44-43 edge at the end of three.

Auburn took its only lead in the game with Frerking layup with 8:04 left in the contest. WVU answered immediately with a King jumper. The game went backand-forth, including a Jones layup with 1:19 on the clock to tie the game at 52-52. From there, WVU used its four-point spurt to secure the sixth win of the season.

2

¥

Game #7 #19/23 West Virginia 82, High Point 59 Nov. 27, 2016 • WVU Coliseum Morgantown, W.Va.

High Point 59 • 1-4

	III FOILE 39 • 1-4		Total	3-Ptr		Deb	nun								
88	Player			FG-FGA						TP	A		Blk		
11	McGLASHAN, Taylor	f	0-3	0-0	0-0	3	2	5	4	0	2	4	0	1	22
14	MORGAN, Shea	f	2-4	0-0	3-4	2	3	5	3	7	0	1	0	1	40
01	HARRIS, Kat	9	2-4	2-4	2-2	2	0	2	3	8	0	3	0	0	15
03	KEYS, Kaylah	9	0-2	0-0	0-0	0	0	0	1	0	0	3	0	2	6
10	BOCKRATH, Emma	9	4-15	0-2	1-3	2	5	7	1	9	5	5	0	2	32
02	BROWN, Camryn		6-18	3-8	4-4	1	5	6	2	19	5	4	0	3	34
21	EDWARDS, Lindsey		7-12	0-0	2-2	1	2	3	1	16	0	2	0	1	33
33	OBUSEK, Carol-Anne		0-1	0-0	0-0	0	1	1	0	0	0	0	0	1	7
40	VANSLOOTEN, Olivia		0-0	0-0	0-0	0	2	2	1	0	0	2	0	0	11
	Team					2	1	3							
	Totals		21-59	5-14	12-15	13	21	34	16	59	12	24	0	11	200
1st	FG %: 8-15 53.3% 2nd: 3FG %: 2-3 66.7% FT %: 4-4 100.0%	4-11 0-2 1-2	36.4% 0.0% 50.0%	3rd: 4-13 1-2 3-5	30.8% 50.0% 60.0%	4th:	5-20 2-7 4-4	- 28	5.0% 8.6% 0.0%	Gam	e: 21 5- 12-	14 3	85.6% 85.7% 80.0%		Deadbal lebound 2
We	st Virginia 82 • 7-0														
			Total	3-Ptr			oun								
12	Player		FG-FGA	FG-FGA	FT-FTA	Off	Def	Tot	PF	TP	Α	то	Blk	Stl	Min
11	Muldrow, Teana	f	5-13	0-2	2-5	4	6	10	2	12	3	5	2	2	32
15	Montgomery, Lanay	с	6-9	0-0	3-4	6	8	14	1	15	3	5	5	2	31
05	Martin, Tynice	q	10-20	1-6	0-1	0	3	3	2	21	4	1	1	4	33
12	Ray, Chania	a	2-5	2-3	0-0	0	2	2	3	6	8	3	0	4	34
22	Pardee, Katrina	g	4-9	1-3	0-0	1	1	2	0	9	ō	õ	Õ	2	25
02	Brewer, Alexis		4-7	1-3	4-5	0	3	3	2	13	2	1	0	2	27
13	King, Kristina		2-3	0-0	0-2	1	1	2	1	4	0	1	Õ	0	10
20	Rhodes, Desiree		0-0	0-0	1-2	0	1	1	1	1	0	0	0	0	5
24	Martin, Anja		0-0	0-0	1-2	1	ō	1	0	1	ō	ō	Õ	Õ	3
	Team				_	3	1	4		-		1			
	Totals		33-66	5-17	11-21	16	26	42	12	82	20	17	8	16	200
	- FG %: 12-17 70.6% 2nd: 3FG %: 1-4 25.0% FT %: 3-6 50.0% ials: Cameron Inouye, Briar	7-17 3-7 0-1	41.2% 42.9% 0.0%	3rd: 9-17 0-3 0-1	52.9% 0.0% 0.0%	4th:	5-15 1-3 8-13	33	3.3% 3.3% 1.5%	Gam	e: 33- 5- 11-	17 3	50.0% 19.4% 52.4%		Deadbal Iebound 6
Tech Atte	nical fouls: High Point-None ndance: 1134	e. Wes	t Virginia	-None.											
	re by periods		2nd 3rd		Total		Point	-	In Paint	0		2nd bano	Fa		Bench
	Point	22	9 12		59 82		HPU	-	8	é		15		2	35
Wes	t Virginia	28	17 18	19	82		WVU		42	2	7	18	1	4	19
ast	FG - HPU 4th-01:16. WVU 4th-	01:24. 5 4th-1							S	ore t	ied - I	0 time	15.		

WVU Downs High Point for 7-0 Start

Four Mountaineers eclipsed double-figures with Tynice Martin's 21 points leading the way in the No. 19/23-ranked West Virginia University women's basketball team's 82-59 victory over High Point on Sunday at the WVU Coliseum.

A high-scoring first quarter saw the Mountaineers hold a slight 28-22 edge. The team built its halftime advantage to 45-31. West Virginia led the entire game and stretched its lead to 25 points in the fourth quarter. WVU improved to 7-0, the program's best start since the 2010-11 season, and extended its program-record nonconference win streak at the WVU Coliseum to 28.

Martin made 10-of-20 from the field to finish with 21 points, four assists and four steals. The performance was Martin's third 20-point game of the season and her ninth consecutive game in double-figure scoring.

Lanay Montgomery had a standout performance, registering her second double-double this season and the 11th of her career, with 15 points and 14 rebounds. Montgomery blocked five shots, dished out three assists and snatched two steals in 31 minutes. Teana Muldrow also recorded a double-double with 12 points and 10 rebounds.

Overall, West Virginia made 33-of-66 from the field for 50 percent shooting and held its eighth consecutive opponent to less than 40 percent shooting as High Point shot at a 35.6 percent (21-of-59) clip. From three-point range, WVU connected on 5-of-17 for 29.4 percent compared to HPU's 5-of-14 for 35.7 percent. The Mountaineers matched a season-high with 20 assists.

Defensively, West Virginia netted a season-high 16 steals and blocked eight shots. The Mountaineers converted 24 High Point turnovers into 27 points.

West Virginia opened the game to a 9-3 advantage, capitalizing on four early High Point miscues. The Panthers battled back to trim the game to an 11-9 WVU edge after a 6-2 spurt. A Kristina King layup pushed WVU's lead to 23-10 with 2:11 remaining in the period. HPU closed the period on a 12-5 run to narrow the gap to 28-22.

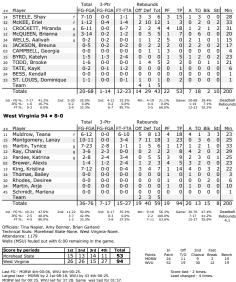
Ray's three-pointer at 6:30 extended the Mountaineer lead to 14, capping a 9-1 WVU run to open the second quarter. Just a minute later, High Point narrowed the lead to 10 points. However, West Virginia maintained a 14-point cushion with a 45-31 halftime advantage.

Martin and Muldrow combined for 12 of West Virginia's first 14 points in the third quarter. A jumper by Martin with 5:53 remaining pushed the Mountaineer lead to 23. Katrina Pardee's jumper gave WVU a 63-43 edge at the end of three. Pardee would finish with nine points.

WVU scored its first eight points from the free throw line the fourth quarter until a Martin jumper at 5:06. The Mountaineers outpaced HPU 19-16 in the frame.

Game #8 #16/17 West Virginia 94, Morehead State 53 Nov. 30, 2016 • WVU Coliseum Morgantown, W.Va.

Morehead State 53 • 5-3



Montgomery Moves WVU Past Morehead State

A stellar performance from senior center Lanay Montgomery propelled the No. 16/17-ranked West Virginia University women's basketball team to a 94-53 victory over Morehead State on Wednesday at the WVU Coliseum.

West Virginia held an early eight-point advantage, but MSU's Katelyn Byrd made a triple with 3:09 remaining in the first quarter to give Morehead State a 15-14 lead. Montgomery's layup 35 seconds later sparked a 13-0 Mountaineer run. Later in the second quarter, WVU used a Montgomery layup and a Katrina Pardee three-pointer to jump start a 17-0 spurt. West Virginia (8-0) scored its second-most points of the season and rolled to a 29th consecutive win against nonconference competition at the WVU Coliseum. Morehead State's two-game win streak was snapped, as the Eagles fell to 5-3 on the season.

Montgomery's historic performance included a careerhigh 23 points, matching a season-high 18 rebounds and blocking six shots in 25 minutes. She made 10-of-11 field goal attempts for 90.9 percent shooting from the field. The Pittsburgh native was just the second WVU player in history to score at least 20-plus points, grab at least 18-plus rebounds and block five or more shots. Only WVU Hall of Famer Georgeann Wells had a better performance against Marshall in 1984, scoring 35 points, pulling down 19 rebounds and blocking eight shots. The double-double was the third for Montgomery this year and the 12th of her career.

Teana Muldrow also netted her third double-double this season with 18 points and 13 rebounds. The junior matched a career-high four assists, blocked three shots and collected three steals. Montgomery and Muldrow are the first WVU duo to tally double-doubles in back-to-back games since Liz Repella and Takisha Granberry accomplished the feat versus FIU and NJIT in November 2008.

Tynice Martin reached double-figure scoring for a 10th consecutive game with 17 points. Also in double-figures, Kristina King posted 14 and grabbed seven rebounds.

West Virginia shot 47.4 percent (36-of-76) from the field and 41.2 percent (7-of-17) from behind the arc. The Mountaineers held their ninth consecutive opponent to less than 40 percent shooting and their fourth opponent this season to less than 30 percent shooting, as Morehead State was limited to 29.4 percent (20-of-68) from the field.

In the rebound column, WVU grabbed 59 boards compared to MSU's 43. The Mountaineers blocked a seasonbest 15 shots, the most since deflecting 15 against Kansas State on Jan. 21, 2015. WVU also matched a season-high with 20 assists.

Game #9 #16/17 West Virginia 66, Ole Miss 61 Dec. 4, 2016 • WVU Coliseum Morgantown, W.Va.

	Miss 61 • 6-2														
			Total	3-Ptr			ooun								
	Player		FG-FGA	FG-FGA	FT-FTA	Off	Def	Tot	PF	TP	A	TO	Blk	Stl	Min
11	Joseph, Shequila	f	2-8	1-3	1-2	6	5	11	2	6	1	0	0	0	32
50	Manuel, Taylor	f	4-14	0-0	5-9	2	2	4	4	13	1	3	2	2	25
05	Sisk, Erika	g	5-7	0-0	1-1	2	0	2	4	11	3	2	0	0	25
20	Muhammad, Madinah	g	1-7	0-2	2-2	1	2	3	5	4	0	2	0	3	28
23	Sessom, Shandricka	q	3-9	0-1	3-4	1	1	2	4	9	2	4	0	5	34
10	Muhate, Cecilia		0-1	0-0	0-0	0	0	0	0	0	0	0	0	0	2
24	Hart, Bretta		0-0	0-0	0-0	1	0	1	1	0	0	1	0	0	1
25	Alston, Alissa		0-5	0-0	2-2	0	1	1	2	2	0	2	0	0	17
42	Gibson, Shelby		2-5	1-2	3-4	0	3	3	2	8	0	1	0	2	19
44	Lewis, Torri		2-3	2-3	2-2	0	1	1	2	8	0	1	0	2	17
	Team					2	0	2							
	Totals		19-59	4-11	19-26	15	15	30	26	61	7	16	2	14	200
1st	3FG %: 2-7 28.6%	2-11 1-1	18.2% 100.0%	3rd: 6-18 0-1	33.3%	4th:	1-2	5	2.9%	Gam	e: 19 4-	11 3	32.2% 36.4%		Deadba
	FT %: 2-2 100.0%	7-8	87.5%	5-8	62.5%		5-8	6.	2.5%		19	26	73.1%		2,1
We	est Virginia 66 • 9-0														
			Total	3-Ptr			boun								
	Player			FG-FGA	FT-FTA	Off	Def		PF	TP	A	TO	Blk	Stl	Min
11	Muldrow, Teana	f	4-8	0-1	0-0	0	5	5	4	8	2	4	1	4	20
15	Montgomery, Lanay	с	3-3	0-0	2-4	2	3	5	5	8	1	2	2	0	14
05	Martin, Tynice	9	3-9	1-4	3-6	1	4	5	3	10	1	4	0	1	39
12	Ray, Chania	9	1-3	0-2	2-4	0	2	2	4	4	4	4	0	0	29
22	Pardee, Katrina	9	1-5	0-2	0-0	1	2	3	2	2	0	1	0	0	17
02	Brewer, Alexis		2-3	1-2	7-12	0	2	2	1	12	3	6	0	0	34
13	King, Kristina		6-7	0-0	4-6	2	7	9	1	16	1	2	4	2	28
20	Rhodes, Desiree		3-5	0-0	0-0	2	3	5	3	6	0	1	1	0	18
24	Martin, Anja		0-0	0-0	0-0	0	1	1	1	0	0	0	0	0	1
	Team					2	1	3				1			
	Totals		23-43	2-11	18-32	10	30	40	24	66	12	25	8	7	200
1st	- FG %: 5-10 50.0% 2nd: 3FG %: 2-3 66.7%	6-13	46.2%	3rd: 5-10	50.0%	4th:	7-1	7	0.0%	Gam	e: 23	43	53.5%		Deadba
	FT %: 2-2 100.0%	0-2	0.0%	7-16	43.8%		9-12		5.0%		18		56.3%	н	eboun 8
Offic	ials: Bob Trammell, Jesse D	lickers	on. Mai F	orshera											
	inical fouls: Ole Miss-None.	West	Virginia-N	lone.											
	ndance: 2634 toomery (WVU) fouled out v														
	ammad (OM) fouled out wit														
Sco	re by periods	1st	2nd 3rd	4th	Total				In	0	ff	2nd	B	st	
Ole	Miss	8	12 17		61		Poin	ts	Paint	T/		hanc		sak	Bench
Wes	t Virginia	14	12 17	23	66		OM WVL		26 30	1		4		D	18 34
arg	FG - OM 4th-00:04, WVU 4th-0 sst lead - OM by 2 3rd-05:26, V ed for 01:21. WVU led for 34:0	NVU b			L.					core t	ied -		es. times		

Bench Scoring Lifts WVU Past Ole Miss

The No. 16/17-ranked West Virginia University women's basketball team used a season-high 34 points from its bench to knock off Ole Miss, 66-61, in the SEC/Big 12 Challenge on Sunday afternoon at the WVU Coliseum.

An 8-2 run to start the third quarter gave Ole Miss (6-2) a lead for a minute and 21 seconds. However, West Virginia used two free throws from Alexis Brewer and layups from Tynice Martin and Kristina King to regain the lead, 34-30, with three minutes remaining. With 4:20 remaining in the game, the Rebels trimmed the

With 4:20 remaining in the game, the Rebels trimmed the contest to 54-52 after Erika Sisk made a layup and converted the and-one. However, WVU's Brewer and Lanay Montgomery quickly responded with back-to-back buckets to extend the lead back to four.

West Virginia (9-0) utilized a King layup and nine free throws in the final 1:13 to secure its 30th consecutive win over a nonconference opponent and 11th straight victory at the WVU Coliseum. The Mountaineers are off to their best start since opening the year 16-0 in the 2010-11 season.

King narrowly missed a double-double with a game-high 16 points, season-high nine rebounds and season-best four blocks in 28 minutes. Brewer finished with 12 points, seven of which came from the charity stripe.

Martin reached double-figure scoring for an 11th consecutive game with 10 points. Montgomery and Teana Muldrow contributed with eight points and five rebounds each in limited minutes. Desiree Rhodes filled in the post with six points and five rebounds.

The Mountaineers shot 53.5 percent (23-of-43) from the field in just 43 field goal attempts, the lowest since shooting 43 at Georgetown on Jan. 25, 2011. Ole Miss was limited to 32.2 percent (19-of-59) shooting from the field, marking the 10th consecutive game that West Virginia has held its opponents to shooting less than 40 percent. West Virginia shot well in the second quarter, but

West Virginia shot well in the second quarter, but committed nine more turnovers for a total of 18 at the half. WVU converted on 6-of-13 attempts in the second quarter. Rhodes' layup in the final seconds stretched the Mountaineer advantage to 26-20. Muldrow led WVU with eight points, while Ole Miss' Torri Lewis had eight. The Rebels only made one two-point basket in the first half, which came with 1:38 remaining in the second stanza.

Ole Miss opened the third quarter on a 10-2 run to tie the game with a Taylor Manuel layup at the 6:31 mark. Shandricka Sessom's bucket with 5:26 left in the third quarter gave the Rebels their first lead of the game at 30-28. However, West Virginia responded with a 6-0 run including layups from King and Martin. After starting the game 2-of-10 from the charity stripe, WVU concluded the quarter with four consecutive free throw makes. Manuel would finish with a team-high 13 points for Mississippi.

Despite Ole Miss' Sisk scoring the layup and converting the and-one, WVU outscored Ole Miss 13-to-10 down the final stretch to secure the Big 12 Conference's fourth victory in the SEC/Big 12 Challenge.



Game #10 #13/14 West Virginia 91, USC Upstate 33 Dec. 10, 2016 • WVU Coliseum Morgantown, W.Va.

USC Upstate 33 • 4-6	
----------------------	--

USC Opstate 33 • 4-6	Total	3-Ptr		Rebounds			
			l		PF TP	A TO BIK St	Min
## Player							
21 POPPLEWELL, Riley		0-0	0-0	0 0 0	2 4	0 2 0 1	22
24 DAVIS, A'Lexxus		0-0	0-0	1 1 2	4 0	0 2 1 0	
13 JEFFERSON, Raven		1-5	0-0	0 1 1	0 3	0 2 0 1	
20 WENSLER, Bailey		1-1	0-0	0 0 0	0 3	0 0 0 0	
23 SWAIN, DeNisha		0-2	0-0	0 1 1	1 0	2 1 0 1 1 3 0 2	
00 DELVA, Brittney	6-10	0-1	0-0	0 6 6	1 12		
01 THORPE, Tamera	2-5	0-1	0-0				
03 JEFFERSON, Breanna	0-2	0-1	0-0	0 1 1	0 0	0 2 0 1	
10 PARKHURST, Rylie	2-9	0-1	3-4	1 3 4		0 3 0 0	
14 AGRUSA, Vanessa 15 RITTER, Coco	0-2	0-1	0-1	1 3 4	2 7	0 1 0 1	22
	0-2	0-0	0-1	4 2 6	3 0	0 1 0 1	22
Team Totals	14-59	2-13	3-5		13 33	3 17 1 7	200
TOLDIS	14-39	2-13	1 2-2	0 13 23	10 00	51/1/	200
ist - FG %: 4-13 30.8% 2nd: 4-17 3FG %: 0-1 0.0% 1-5 1-5 FT %: 0-0 0.0% 2-2	23.5% 20.0% 100.0%	3rd: 3-13 0-3 1-2	0.0%	4th: 3-12 25.0 1-4 25.0 0-1 0.0	0%		Deadball Rebounds 1
West Virginia 91 • 10-0							
	Total	3-Ptr		Rebounds			
## Player	FG-FGA	FG-FGA	FT-FTA	Off Def Tot	PF TP	A TO Blk Stl	Min
11 Muldrow, Teana f	5-8	0-1	5-5	1 5 6	3 15	5 3 0 4	25
15 Montgomery, Lanay of	8-9	0-0	0-0	4 6 10	0 16	2 0 5 0	22
os Martin, Tynice g	5-12	3-6	1-4	1 4 5	0 14	3 1 0 2	31
12 Ray, Chania g		1-2	0-0	0 4 4	0 9	7 4 1 4	
22 Pardee, Katrina g	4-9	1-6	0-0	1 2 3	2 9	2 1 0 0	
02 Brewer, Alexis	1-3	0-2	2-2	0 5 5	1 4	4 4 0 2	
13 King, Kristina	7-9	0-0	2-2	3 6 9	2 16	1 1 0 1	
14 Thomas, Bailey	0-1	0-1	0-0	0 0 0	0 0	0 0 0 1	
20 Rhodes, Desiree	1-1	0-0	0-0	0 3 3	0 2	0 0 0 0	
24 Martin, Anja	2-3	2-2	0-0	0 0 0	3 6	0 0 0 0	
45 Schmidt, Marlena	0-1	0-0	0-0	0 1 1	1 0	0 0 0 0	7
Team				1 2 3			
Totals	37-62	7-20	10-13	11 38 49 3	12 91	24 14 6 14	200
1st - FG %: 12-19 63.2% 2nd: 7-11 3FG %: 3-8 37.5% 1-2 FT %: 0-0 0.0% 0-2	63.6% 50.0% 0.0%	3rd: 11-1 1-6 6-6	16.7%	4th: 7-13 53.8 2-4 50.0 4-5 80.0	0%		Deadball Rebounds 2
Officials: Lisa Mattingly, Tina Napier, Technical fouls: USC Upstate-None. 1							2
Attendance: 1435							
Score by periods 1st	2nd 3rd		Total		In Of		
USC Upstate 8	11 7	7	33	Points I UPST	Paint T/ 14 6		Bench 23
West Virginia 27	15 29	20	91	WVU	54 19		28
Last FG - UPST 4th-00:00, WVU 4th-00:3	1.				Score ti	ed - 0 times.	
Largest lead - UPST None, WVU by 60 4t UPST led for 00:00, WVU led for 39:41, 0		ad for 00-	10		Lead ch	anged - 0 times.	
	more was t		***				

WVU Women's Hoops Improve to 10-0

The No. 13/14-ranked West Virginia University women's basketball team shot a season-high 59.7 percent from the field and improved to 10-0 in a 91-33 victory over USC Upstate on Saturday.

West Virginia opened the contest on an 11-2 run and never trailed. The Mountaineers used a 21-0 scoring spurt in the third and fourth quarters to pick up their 31st consecutive win over a nonconference opponent at the WVU Coliseum. WVU's 12th straight win at the Coliseum ranks seventh all-time, while the 10-game win streak is tied for the 10th longest in program history. Saturday's win also tied the Mountaineers second-best start in program history, matching the 10-0 start in 2002-03. USC Upstate's 33 points were the lowest for a Mountaineer opponent since Georgetown was limited to 32 in 2012. The Spartans fell to 4-6 on the season.

32 in 2012. The Spartans fell to 4-6 on the season. Senior center Lanay Montgomery recorded her fourth double-double of the year with 16 points and 10 rebounds. She blocked four shots and made 8-of-9 from the field for an 88.9 shooting percentage. For a second consecutive game, Kristina King matched season-highs with 16 points and nine rebounds in 19 minutes. Teana Muldrow finished with 15 points, six rebounds and five assists. Additionally, Tynice Martin eclipsed doublefigures for a 12th consecutive game with 14 points.

Chania Ray finished with nine points and led WVU with seven assists and four steals. Sophomore Katrina Pardee also tallied nine points in the contest. West Virginia limited its 11th consecutive opponent to less than 40 percent shooting as USC Upstate made just 14-of-59 for 23.7 percent. WVU dished out 24 assists and collected 14 steals in the victory.

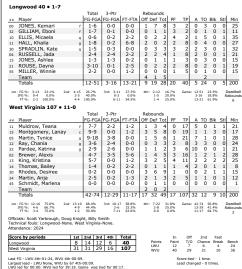
Pardee scored West Virginia's first seven points as the Mountaineers opened the contest to an 11-2 lead. Montgomery also added eight points and blocked two shots in seven minutes in the opening quarter.

Six of the first eight points were scored by the USC Upstate to start the second quarter. Montgomery, King and Pardee sparked a 10-3 Mountaineer run. West Virginia closed the half with a 42-19 lead and shot a season-best 63.3 percent from the field in the opening half.

Muldrow made four of West Virginia's first six points in the second half, all of which came from the charity stripe. The Mountaineers closed the third quarter on a 14-point run to extend the margin to 45 points.

WVU added seven more consecutive points to stretch the lead to 79-26 with 7:40 remaining. A layup from Vanessa Agrusa snapped the 21-0 run, but WVU added 13 more points in the quarter for its largest margin of victory win of the season. Brittney Delva led the Spartans with 12 points.

Game #11 #14 West Virginia 107, Longwood 40 Dec. 17, 2016 • Charleston Civic Center Charleston, W.Va.



WVU Dishes Out 32 Assists in Win over Longwood

The No. 14-ranked West Virginia University women's basketball team tied a school-record 32 assists in a 107-40 victory over Longwood on Saturday afternoon at the Charleston Civic Center.

A 16-4 run and another 16-0 spurt in the first quarter set the tone for the Mountaineers. West Virginia shot 71.4 percent (25-of-35) in the first half. Although WVU (11-0) cooled down in the second half, the Mountaineers finished the game shooting 56.8 percent (42-of-74) from the field. WVU's 32 assists on 42 field goals matched 32 assists dished out against Indiana State (Nov. 23, 1984) and Duquesne (Nov. 7, 1984). Longwood fell to 1-7 on the season.

Tynice Martin led the Mountaineers with 21 points for her sixth career 20-point performance. Martin dished out a career-high seven assists and matched a season-high six rebounds. Lanay Montgomery made 9-of-9 from the field and finished with 19 points, eight rebounds and three blocks. Junior guard Teana Muldrow also went a perfect 7-of-7 from the field to finishing the day with 17 points, while dishing out five assists and grabbing four rebounds.

Alexis Brewer eclipsed double figures with a careerhigh 16 points in 28 minutes. Kristina King rounded out WVU's double-digit scoring with 11 points, and sophomore Katrina Pardee led the team with a careerhigh 10 assists and zero turnovers in 21 minutes. Desiree Rhodes paced the team with nine rebounds.

Saturday's victory gave West Virginia its 11th straight win, tying for the seventh-longest win streak and second-best start to a season in program history. Longwood became the Mountaineers' 12th consecutive opponent to shoot less than 40 percent from the field, knocking down just 23.5 percent (12-of-51). West Virginia won the rebound battle, 49-28, and outscored the Lancers, 40-12, in the paint. WVU converted 24 Longwood turnovers into 29 points. WVU's 107-point performance was the most since tallying 109 against Delaware State on Dec. 18, 2013.

West Virginia opened the game with four different Mountaineers making three-pointers to put WVU up 16-4 with 6:31 left in the first quarter. The team capped a 16-0 run in the first quarter and led 31-8, marking the 15th time this season WVU has limited its opponents to under double-figure scoring in a quarter. Game #12

Mount St. Mary's 45 • 2-9 Player CARTER, Alexis DICKSON, Katrice HUMMELL, Caroline BELANGER-FINN, Kathl JOHNSON, Mikal WHITE, Ashlee BATES, Kayla AGENTOWICZ, Kayla Tot PF TP A 2 2 1 1 2 2 1 1 2 2 1 1 2 2 1 1 7 2 13 0 0 1 2 3 3 2 7 0 4 3 4 3 5 1 7 0 2 2 0 0 3 1 7 1 0 2 2 2 2 2 2 0 21 20 38 23 21 19 25 14 19 00000 2 0 2 0 2 0 2 0 1 0 0 LAWLESS, Juliette Team 17-59 4-26 7-12 10 21 31 18 45 10 11 3 7 200 1st - FG %: 5-14 35.7% 2nd: 2-15 13.3% 3FG %: 0-7 0.0% FT %: 1-5 20.0% 2-2 100.0% 3rd: 6-15 40.0% 1-3 33.3% 2-2 100.0% 4th: 4-15 26.7% 3-11 27.3% 2-3 66.7% Game: 17-59 28.8% Deadball 4-26 15.4% Rebounds 7.12 58.3% West Virginia 77 • 12-0 $\begin{array}{c} \mbox{Total} & 3-\mbox{Ptr} & \mbox{Rebounds} \\ \mbox{FG-FGA} (F-FGA) (F-TTA) (OT DeT Tot) PF \\ \mbox{G-FGA} (F-FGA) (F-TTA) (OT DeT Tot) PF \\ \mbox{G-FGA} (F-FGA) (F-TA) (OT DET (FA) (F-FGA) (F-F$ F TP J 14 5 16 0 16 2 8 6 5 0 3 3 14 2 1 0 0 1 0 1 0 0 0 0 A TO Blk 5 1 0 0 0 5 2 0 1 6 2 1 0 0 0 3 0 0 2 0 0 0 0 0 1 0 1 0 1 0 0 1 0 Player Muldrow, Teana Montgomery, Lanay Martin, Tynice Ray, Chania Pardee, Katrina Brewer, Alexis King, Kristina Thomas, Bailey Rhodes, Desiree Martin, Anja Schmidt, Marlena Team Min 17 22 31 34 18 18 22 10 13 9 6 05 12 22 02 13 14 1 3 1 0 1 0 1 0 0 Team Totals 77 19 7 7 200 8 2nd: 7-16 43.8% 3rd: 8-19 42.1% 4th: 6-15 40.0% 1-7 14.3% 0-4 0.0% 0-2 0.0% 2-2 100.0% 6-10 60.0% 3-6 50.0% 1st - FG %: 11-17 64.7% 3FG %: 1-5 20.0% FT %: 0-0 0.0% Game: 32-67 47.8% Deadball 2-18 11.1% Rebound 11-18 61.1% 6 Officials: Brian Hall, Amy Bonner, Kevin Pethtel Technical fouls: Mount St. Mary's-CARTER, Alexis; JOHNSON, Mikal; TEAM. West Vignina-TEAM. Attendance: 1269 1st 2nd 3rd 4th Total 11 6 15 13 45 23 17 22 15 77 Score by periods Off 2nd T/O Chance 9 8 17 12 Points Paint MOUNT 22 WVU 56 Fast Break 0 8 Bench 18 18 West Virginia 0:03. WVU 4th-03:15. Largest lead - MOUNT None, WVU by 35 4th-00:12. MOUNT led for 00:00. WVU led for 39:12. Game was tied for 00:48.

WVU Caps Nonconference Play Unbeaten

The No. 13/12 West Virginia University women's basketball team completed the nonconference slate perfect for the third time in program history with a 77-45 win over Mount St. Mary's on Wednesday evening at the WVU Coliseum.

West Virginia (12-0) sprinted out to a 19-3 run in the first quarter and never relinquished the lead in the team's 32nd straight win against nonconference opponents at the WVU Coliseum. The Mount (2-9) trimmed the WVU lead to 10 points early in the second quarter, but the Mountaineers responded with 11 consecutive points to seal the team's 14th consecutive win at the WVU Coliseum. West Virginia joins the 2010-11 squad (14-0) and the 2002-03 team (11-0) in finishing the nonconference schedule undefeated.

Lanay Montgomery paced the Mountaineers with 16 points and 10 rebounds for her fifth double-double of the season. Montgomery finished with five blocks on Wednesday pushing her career total to 273 and passing former teammate Aysa Bussie (270) for second on WVU's all-time career blocks list. The senior made her first five shots to extend her consecutive field goals made streak to 14, before it ended in the first half. She finished 7-of-9 from the field for 77.8 percent shooting.

finished 7-of-9 from the field for 77.8 percent shooting. Kristina King, the Big 12 Preseason Newcomer of the Year, registered her first double-double at West Virginia with 14 points and 10 rebounds. Tynice Martin added 16 points followed by 14 from junior Teana Muldrow. Chania Ray led the Mountaineers with six assists, while scoring eight points and grabbing six rebounds in 34 minutes.

eight points and grabbing six rebounds in 34 minutes. Offensively, West Virginia ended the evening with a 47.8 shooting percentage from the field (32-of-67) and scored a season-high 56 points inside the paint. The Mountaineers outrebounded Mount St. Mary's, 51-31. WVU limited the Mount to 28.8 percent (17-of-59) from the field, marking the 13th consecutive opponent to shoot less than 40 percent. Also, Mount St. Mary's is the seventh opponent this season to shoot less than 30 percent.

Montgomery made eight of WVU's first 15 points, as the Mountaineers opened the contest on a 19-3 run in the first five minutes. Mount St. Mary's finished the period with an 8-4 run of its own, including four points from Katrice Dickson to cut the WVU lead to 23-11.

Mount St. Mary's Caroline Hummell scored the first bucket in the second quarter. WVU answered with 11 consecutive points. Montgomery tallied six of her 14 first half points and led the team with seven rebounds at the break.

WVU outscored the Mount 22-15 in the third quarter to stretch its lead to 62-32 at the end of the period. The fourth quarter was much closer as the Mountaineers edged Mount St. Mary's, 15-13. Hummell finished with a team-high 13 points for the Mount.



Game #13 #12 West Virginia 83, TCU 61 Dec. 29, 2016 • Schollmaier Arena Fort Worth, Texas

West Virginia 83 • 13-0, 1-0

***	st virginia 65 • 15-0	, 1-	Total	3-Ptr		Pot	boun	de							
	Plaver			FG-FGA	ET.ETA		Def		PF	TP		то	DII/	Stl	Min
11	Muldrow, Teana	f	5-16	1-7	8-10	1	8	9	3	19	3	2	1	2	37
	King, Kristina	f	6-13	0-0	2-4	3	2	5	1	14	1	1	2	2	38
13	Montgomery, Lanay	f c	3-3	0-0	2-4	3	2	11	4	14	0	4	2	2	21
15	Martin, Tynice		7-17	3-10	4-6	0	4	4	2	21	5	0	1	6	40-
	Ray, Chania	9	4-10	3-10	4-b 8-8	0	4	4	2	17	9	3	0	6	40-
12	Rhodes, Desiree	9	0-0	0-0	0-0	1	1	2	4	0	1	3	1	0	14
20			1-1	0-0	2-2	2	0	2	4	4	1	3	0	1	14
24	Martin, Anja		1-1	0-0	2=2	2	1	2	1	4	1	1	U	1	11
_	Team		26-60	5-21	26-32	12	30	42	16	83	20	14	10	17	200
1st	- FG %: 9-21 42.9% 2nd: 3FG %: 1-6 16.7% FT %: 0-0 0.0%	6-13 3-7 7-9	46.2% 42.9% 77.8%	3rd: 11-11 1-5 9-11	20.0%	4th:	0-3	2 8	0.0% 0.0% 3.3%	Gam	e: 26 5- 26	21	43.3% 23.8% 81.3%		ebour 3
тс	U 61 • 8-4, 0-1														
			Total	3-Ptr			boun								
88	Player			FG-FGA		Off	Def		PF	TP		TO	Blk		Min
00	Okonkwo, Amy	f	5-8	1-2	6-8	0	8	8	2	17	1	2	2	0	32
22	Moore, Jordan	f	0-4	0-0	0-0	0	2	2	4	0	0	0	0	0	10
15	Butts, Jada	9	1-6	0-1	2-6	0	1	1	2	4	5	8	0	0	30
23	Alix, AJ	q	4-16	3-8	0-0	0	1	1	4	11	3	4	0	4	33
25	Ray, Kianna	q	4-10	2-3	4-5	1	10	11	3	14	3	2	0	1	34
01	Thompson, Toree		3-6	1-2	0-0	1	2	3	4	7	0	1	0	0	20
03	Christian, Mikayla		1-1	1-1	0-0	0	1	1	2	3	0	3	0	1	11
31	Hellessey, Ella		0-0	0-0	0-0	0	0	0	0	0	0	0	0	0	3
33	Akomolafe, Adeola		2-2	0-0	1-1	2	0	2	2	5	0	0	0	0	21
55	Willie, Carol		0-0	0-0	0-0	0	0	0	3	0	0	0	0	0	6
	Team					3	0	3							
	Totals		20-53	8-17	13-20	7	25	32	26	61	12	20	2	6	200
1st	- FG %: 3-14 21.4% 2nd: 3FG %: 0-2 0.0% FT %: 1-2 50.0%	3-9 1-2 5-7	33.3% 50.0% 71.4%	3rd: 7-14 5-9 1-4	50.0% 55.6% 25.0%	4th:	7-1 2-4 6-7	5	3.8% 0.0% 5.7%	Gam	e: 20 8- 13	17 -	37.7% 47.1% 65.0%		Deadba ebour
[ect	tials: Tina Napier, Metta Rob nnical fouls: West Virginia-M ndance: 1770				None.										,
	ere by periods		2nd 3rd		Total		Poin		In Paint	0		2nd Thanc		ast eak	Bench
	st Virginia	19	22 32		83		WVL		Paint 32	: 1/		.nanc 12		eak !0	Bench 4
TCL	J	7	12 20	22	61		TCU		24	2	D	13		3	15
larg	FG - WVU 3rd-00:39, TCU 4th- est lead - WVU by 36 3rd-01:16 I led for 36:56. TCU led for 00:3	5, TCU	by 2 1st-0		0.					icore t ead ch					

No. 12 WVU Downs TCU in Big 12 Opener

Strong defensive play and a 32-point third quarter performance propelled the No. 12-ranked West Virginia University women's basketball team to an 83-61 win over TCU on Thursday evening in the Big 12 Conference opener at the Ed and Rae Schollmaier Arena.

WVU (13-0, 1-0) used a series of runs, including a 10-3 spurt in the first quarter to maintain the lead. In the third quarter, West Virginia outscored TCU, 32-20, to stretch its lead to as much as 36. The Horned Frogs (8-4, 0-1) committed 20 turnovers, resulting in 19 Mountaineer points. West Virginia's 17 steals were the most in a Big 12 game for the Mountaineers since joining the league in 2012-13. Tynice Martin led West Virginia with 21 points, while

Tynice Martin led West Virginia with 21 points, while matching a team high with six steals. Teana Muldrow followed with 19 points and nine rebounds. Guard Chania Ray matched a career-high with 17 points, dished out nine assists, grabbed six boards and collected career-best six steals. Kristina King reached double-digit scoring for a sixth consecutive game with 14 points. Lanay Montgomery led WVU with 11 rebounds, while corralling eight rebounds.

West Virginia's 13-0 start is the second-best in program history. WVU's 13-game win streak is tied for fifth all-time.

Offensively, West Virginia made 26-of-60 from the field for 43.3 percent shooting. WVU connected on 26-of-32 from the field for an 81.3 free throw percentage. The Mountaineers won the rebound battle, 42-32.

For a 14th straight game, West Virginia held its opponent to less than 40 percent shooting. The Frogs made 37.7 percent (20-of-53) from the field and shot 47.1 percent (8-of-17) from three-point range. TCU entered the game leading the country in three-point field goal percentage. WVU's 10 blocks were the most since deflecting 15 against Morehead State on Nov. 30.

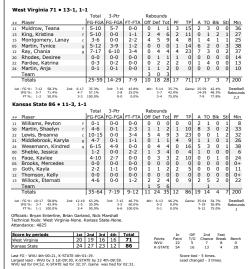
West Virginia sprinted out to a 9-4 lead in the first five minutes of the game. Montgomery scored on a putback with 11 seconds remaining and Muldrow hit a jumper to cap a 10-3 run and give the Mountaineers a 19-7.

TCU was limited to just one three-point make in the first quarter. The Frogs connected on three more, but WVU utilized an 8-0 run midway through the quarter to stretch its lead to as much as 23 points.

The Mountaineers outscored TCU 32-20 in the third quarter despite the Frogs shooting 5-of-9 from three-point range. West Virginia utilized another nine-point spurt and held a 73-39 lead at the end of the third quarter.

Toree Thompson made back-to-back buckets to spark a 12-2 run in the fourth quarter. Amy Oknonkwo's threepointer with 6:23 remaining trimmed the Mountaineer lead to 75-51. However, WVU added eight more points to seal its 13th straight win. Okonkwo led the Frogs with 17 points and eight rebounds.

Game #14 K-State 86, #12 West Virginia 71 Jan. 1, 2017 • Bramlage Coliseum Manhattan, Kan.



Ray's 23 Paces WVU in Loss at K-State

The No. 12-ranked West Virginia University women's basketball team could not overcome Kansas State's strong offensive play, as the Mountaineers fell 86-71 to the Wildcats on Sunday at Bramlage Coliseum.

Kansas State (11-3, 1-1) dominated inside during the first half, scoring 34 of its 51 first half points inside the paint to hold a 51-39 advantage at halftime. The Mountaineers (13-1, 1-1) trimmed the contest to six points with eight minutes left in the third quarter, but K-State proceeded on an 11-2 run to push the lead back to 15 points. WVU trimmed the deficit to 14 late in the fourth quarter, but Kansas State held on to snap the Mountaineers' 13-game winning streak.

Chania Ray scored a career-high 23 points, which included a personal-best six three-point makes. The junior from Alexandria, Virginia, dished out seven assists, grabbed four rebounds and collected two steals. Teana Muldrow followed with 15 points, including 5-of-7 from beyond the arc. WVU's other double-figure scorers included Tynice Martin (14) and Kristina King (11). Lanay Montgomery paced WVU with nine rebounds.

WVU's 14 three-point makes were second all-time in a single-game. The Mountaineers shot 42.4 percent (25-of-59) from the field and 48.3 percent (14-of-29) from behind the arc. Kansas State finished shooting 54.7 percent (35-of-64) from the field – snapping WVU's 14-game streak of holding opponents to less than 40 percent shooting. The Wildcats outscored WVU, 54-22, in the paint and won the rebound battle 35-28. Breanna Lewis paced K-State with 23 points.

The Mountaineers held a 9-6 lead midway through the first quarter. K-State outscored WVU 10-6 in final 3:39, which included back-to-back layups from Lewis to end the quarter.

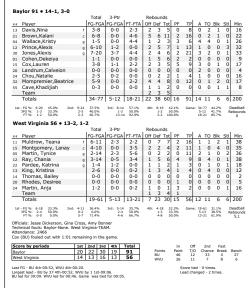
Kansas State opened the second quarter on an 8-3 run and extended its lead to 10 points with 7:25 remaining. Karyla Middlebrook's layup with 38 seconds on the clock pushed the lead to 14. Muldrow answered with a triple to trim the advantage to 11, but Willock made a free throw to push the edge to 51-39 at halftime.

The paint advantage was dominated by Kansas State as WVU was outscored 34-8, as K-State shot 61.1 percent (22-of-36) from the field. Ray led WVU with 15 points.

West Virginia opened the third period on an 8-2 run, which included back-to-back threes from Ray and Martin. However, K-State made back-to-back treys that sparked an 11-2 run to stretch its lead to 15 with 4:57 left in the quarter. With 27 seconds left in the third, K-State stretched its lead to 21 points.

In the fourth quarter, West Virginia trimmed the game to 17 points and Kansas State scoreless for four-plus minutes. Muldrow's three-pointer cut the game to 14 points with three minutes remaining, but K-State held on to collect its second win against WVU.

Game #15 #2 Baylor 91, #17/16 West Virginia 56 Jan. 4, 2017 • WVU Coliseum Morgantown, W.Va.



Muldrow Nets 16 in Baylor Setback

Junior forward Teana Muldrow led the No. 17/16-ranked West Virginia University women's basketball team with 16 points, as the Mountaineers fell, 91-56, to No. 2/2 Baylor on Wednesday at the WVU Coliseum.

The game remained near-even with an 8-7 BU lead for the first four minutes, but a 10-0 Baylor run later in the quarter stretched the Lady Bear advantage. West Virginia (13-2, 1-2) trimmed the contest to 21 points in the third quarter, but Baylor (14-1, 3-0) maintained the lead to collect its 12th consecutive win.

Muldrow made 6-of-11 from the field and paced WVU with 16 points and led the team with seven rebounds. Lanay Montgomery eclipsed double-digits with 11 points, while grabbing four rebounds and blocking four shots. Tynice Martin tallied 11 points for her 17th consecutive doublefigures scoring contest. Junior Chania Ray finished with nine points, a game-high eight assists and six rebounds.

Offensively, West Virginia was limited to 31.1 percent shooting (19-of-61) from the field and 38.5 percent (5-of-13) from behind the arc. Baylor shot at a 44.2 percent clip (34-of-77) from the field and 41.7 percent (5-of-12) from three-point range. BU won the rebound battle, 60-30, and outscored WVU, 46-26, inside the paint.

Ray's jumper with 5:49 left in the first quarter trimmed the Baylor lead to 8-7. However, the Lady Bears answered with 10 consecutive points to take an 18-7 lead. WVU finished the period with a 7-2 run of its own, trailing 20-14 at the end of one quarter.

In the second quarter, Baylor jumped out to a 10-1 run before Muldrow's layup ended the drought at the 4:11 mark. The Lady Bears held a 42-27 halftime lead.

BU opened the second half on a 13-3 run. WVU's Muldrow scored nine consecutive points, including two free throws to trim the deficit to 21 points. However, Baylor capped the quarter with an eight-point spurt to hold a 72-43 advantage. WVU held BU to its lowest point total of the game, 19, in the fourth quarter. Kalani Brown led the Lady Bears with 16 points and 11 rebounds.



Game #16 #17/16 West Virginia 83, #20/24 Oklahoma 73 Jan. 8, 2017 • WVU Coliseum Morgantown, W.Va.

UR	lahoma 73 • 12-4, 3	-1												
			Total	3-Ptr			ounds							
33	Player			FG-FGA					TP	A	TO		Stl	Min
32	Mulkey, Nancy	с	3-5	0-0	0-0	1		5 1	6	0	3	2	0	15
10	Little, Peyton	g	7-17	3-7	0-0	2	1 3		17	3	2	0	2	37
21	Ortiz, Gabbi	q	4-10	3-6	4-5	1	4 !	5 1	15	3	1	1	0	35
23	Manning, Maddie	g	0-4	0-2	3-4	0		1 0	3	1	3	0	1	35
33	Dungee, Chelsea	q	1-2	0-1	0-0	0	1 :	1 0	2	0	2	0	0	14
00	Pierre-Louis, Vionise		3-7	0-0	3-4	2		5 4	9	1	2	0	1	20
01	Williams, LaNesia		3-4	0-0	0-0	0	1 :	1 0	6	0	0	0	0	8
02	Edwards, T'ona		5-10	1-2	0-2	1	2 3	3 3	11	1	2	0	2	14
24	Odimgbe, Ijeoma		0-1	0-0	0-0	0	0 0		0	0	0	0	1	4
25	Carter, Gioya		1-7	0-2	2-2	3	0 3	3 4	4	0	2	1	4	18
	Team					2	3 !	5						
	Totals		27-67	7-20	12-17	12	21 3	3 14	73	9	17	4	11	200
1st	- FG %: 4-15 26.7% 2nd: 3FG %: 0-3 0.0%	6-17	35.3%	3rd: 7-15	46.7%	4th:	10-20	50.0%	Gam	e: 27- 7-3	67 4	0.3%		Deadball
	FT%: 2-4 50.0%	2-2	100.0%	4-5	80.0%			66.7%		12-		0.6%	к	ebounds 3
			_											2
we	st Virginia 83 • 14-	2, 2-	Z Total	3-Ptr		01	ounds							
	Plaver			IFG-FGA				t PF	TP	А	то	ou.	Stl	Min
-			4-10	0-2	3-3	1	4 !		11	3	3	1		22
11	Muldrow, Teana	f		0-2	0-0	6	8 14		16	2	5	4	1	35
15	Montgomery, Lanay	с	8-12											
05	Martin, Tynice	q	6-13	4-7	2-2	0	11 1		18	4	6	1	2	40-
12	Ray, Chania	g	1-3	1-2	3-4	0	2 2		6	10	1	0	1	27
22	Pardee, Katrina	q	4-8	2-5	0-0	0		3	10	0	3	0	2	19
02	Brewer, Alexis		6-10	3-4	0-0	0		2 3	15	0	1	0	0	31
13	King, Kristina		2-3	0-0	1-2	1	2 3		5	1	3	0	0	20
	Thomas, Bailey		0-0	0-0	0-0	0	0 0		0	0	0	0	0	0+
20	Rhodes, Desiree		0-0	0-0	0-2	0		0 0	0	0	0	0	0	1
24	Martin, Anja Team		1-2	0-1	0-1	0	0 0		2	0	0	0	0	5
	Totals		32-61	10-21	9-14	11	30 4		83	20	22	6	10	200
		11-21	52.4%	3rd: 5-10		475		25.0%		20		2 5%		200 Jeadball
*90	3FG %: 1-6 16.7%	3-6	50.0%	2-4 1-2	50.0%	Hen:	4-5	80.0%	Jam	10-	21 4	7.6%		ebound
	FT %: 2-2 100.0%	0-1	0.0%	1-2	50.0%		0-9	00.7%		9-3	.+ E	+.5%		2
Offic	ials: Mark Zentz, Laura Mo	тis, К	evin Petht	el										
	nical fouls: Oklahoma-Non ndance: 2563	e. We	it Virginia	-None.										
Sco	re by periods	1st	2nd 3rd	i 4th	Total			In	0		2nd	Fa		
Okla	ahoma	10	15 21	. 27	73		Points	Paint 32	T/		hance 6	Bro		Bench 30
Wes	t Virginia	17	25 13	28	83		WVU	32	1		6 17	1		30
								50	-	-	- /	-	-	

No. 17 Mountaineers Topple No. 20 Oklahoma The No. 17/16-ranked West Virginia University women's basketball team withstood a fourth quarter Oklahoma comeback attempt and prevailed 83-73 over the No. 20/24 Sooners on Sunday at the WVU Coliseum.

The Mountaineers (14-2, 2-2) led by 17, 42-25, at halftime. However, the Sooners (12-4, 3-1) outscored WVU, 21-13, in the third to trim the lead. With 8:32 remaining in regulation, OU trailed by five, 55-50, with the ball. Teana Muldrow collected a steal and scored a layup to draw the and-one. She followed up with another layup, thanks to a steal from Lanay Montgomery to push the Mountaineer advantage back to 10. West Virginia maintained an eight-point cushion from that point forward to collect its 43rd victory and first this season over an Associated Press Top 25 team.

Five Mountaineers reached double-figures as Tynice Martin netted her first career double-double with 18 points and a career-high 11 rebounds. Lanay Montgomery tallied 16 points, grabbed 14 rebounds, blocked four shots and collected four steals in the victory, becoming just the fourth Mountaineer to record that stat line. Muldrow added 11 points and five rebounds in limited minutes due to foul trouble.

Returning for action for the first time since Mount St. Mary's on Dec. 21, Alexis Brewer made 6-of-10 from the field for 15 points. Katrina Pardee finished in doublefigures with 10 points.

West Virginia shot 52.5 percent (32-of-61) from the field and held Oklahoma to 40.3 percent (27-of-67) shooting. The Mountaineers were 10-of-21 (47.6 percent) from three-point range. WVU won the rebound battle, 41-33, and dished out 20 assists. WVU won the battle of the paint, outscoring OU, 38-32.

West Virginia pushed its lead to 10-6 with 3:50 left in the first quarter, but a Gioya Carter layup a minute later trimmed the game to one. WVU closed the quarter on a 7-1 run to take a 17-10 advantage.

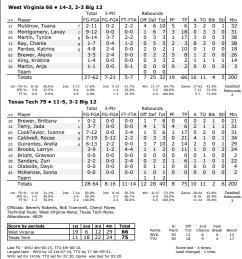
Oklahoma tied the game, 17-17, after scoring seven consecutive points including a Peyton Little threepointer. From there, WVU utilized a 22-6 run.

The Sooners started the third quarter making 4-of-7 from the field. Little's jumper with 1:11 remaining in the quarter trimmed the Mountaineer lead to 55-46. Oklahoma outscored West Virginia, 21-13, in the frame.

Buckets from Vionise Pierre-Louis and T'ona Edwards trimmed the game to 55-50 with 8:53 left. However, Muldrow converted a steal into a layup along with the and-one opportunity to push the edge back to eight. WVU stretched the lead to as many as 15 late in the game before back-to-back treys from OU. Little led the Sooners with 17 points.

Game #17

Texas Tech 75, #18/19 West Virginia 66 Jan. 11, 2017 • United Supermarkets Arena Lubbock, Texas



Comeback Effort Falls Short at Texas Tech

A valiant fourth quarter comeback effort fell short, as No. 18/19-ranked West Virginia fell, 75-66, to Texas Tech on Wednesday evening at the United Supermarkets Arena.

WVU (14-3, 2-3) trailed by 14 at the end of the third quarter. The Mountaineers utilized a 21-4 run over six minutes in the fourth quarter, eventually tying the game at 3:02 with a Lanay Montgomery jumper. Ivonne CookTaylor hit a two to put TTU up 62-60. WVU responded with two free throws from Teana Muldrow to tie the game once again. However, Recee' Caldwell responded with a three to give the Lady Raiders the go-ahead bucket. TTU (11-5, 3-2) scored eight consecutive points down the stretch to remain undefeated in Lubbock with a 10-0 record.

Montgomery paced WVU with 18 points, while collecting seven rebounds. Tynice Martin finished with 17 points after finishing the first half scoreless and Katrina Pardee added 10 points. Muldrow led the Mountaineers with 10 rebounds and Chania Ray dished out eight assists.

WVU shot 43.5 percent (27-of-62) from the field and gave up 43.8 percent shooting (28-of-64) to Texas Tech. The Lady Raiders won the rebound column, 40-32, and scored 18 points off 11 WVU turnovers.

Pardee and Montgomery combined for WVU's 10-0 run to start the contest. Pardee hit two treys and Montgomery connected on two buckets in the first two and a half minutes. WVU maintained a 19-11 lead at the end of one. Pardee had 10 of WVU's first 19 points.

A poor shooting second quarter hampered the Mountaineers. WVU made just 3-of-17 in the frame for season-low 17.6 shooting percentage in a quarter compared to 7-of-14 for 50 percent from TTU. WVU was scoreless for nearly four minutes, as Texas Tech capitalized with an 8-0 run. Muldrow's layup with 24 seconds left in the half, trimmed the deficit to 29-25.

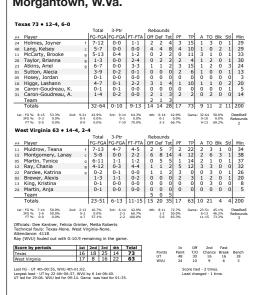
West Virginia again started the third quarter with slow shooting, making just 1-of-8 in the first five minutes. Texas Tech stretched its lead to 14 at the end of the third with a jumper from Zuri Sanders.

Martin's 3-pointer trimmed the TTU lead to 10 points with 6:41 remaining in the fourth. WVU then used a 15-2 run to trim the game to four. Montgomery and Muldrow tied the game on two occasions at 3:41 and 3:01.

However, TTU scored eight points down the stretch to win its 10th game at home this season. Caldwell led the way with 21 points.

Game #18

#16/17 Texas 73, #18/19 West Virginia 63 Jan. 14, 2017 • WVU Coliseum Morgantown, W.Va.



No. 16 WVU Falls to No. 18 Texas

Another fourth quarter comeback attempt fell short, as the No. 18/19-ranked West Virginia University women's basketball team dropped a 73-63 decision to No. 16/17 Texas on Saturday in front of 4,118 fans at the WVU Coliseum.

The Mountaineers (14-4, 2-4) were outscored 43-24 in the second and third quarters, as the Longhorns (12-4, 6-0) built up their lead to 22 points. WVU used a 15-1 run over a four-minute span in the fourth quarter to trim the deficit to eight points, 68-60, with 2:13 remaining. However, Texas scored five points in the final two minutes to secure the victory.

Teana Muldrow led West Virginia with a seasonhigh 22 points, one short of her career-best 23, while grabbing seven rebounds. Senior Lanay Montgomery registered her seventh double-double of the year with 14 points and 12 rebounds. Other double-figure scorers included 14 points from Tynice Martin and 12 from Chania Rav.

Overall, West Virginia shot 45.1 percent (23-of-51) from the field and surrendered 50 percent (32-of-64) shooting from Texas. WVU made 6-of-13 (46.2%) from behind the arc and held UT to no three-point makes. The Mountaineers won the rebound battle, but were outscored, 48-24, in the paint.

Muldrow scored eight of West Virginia's first 10 points in a five-minute span. The Longhorns stormed back on an 8-2 run to tie the game at 10 with 3:08 remaining. The contest went back-and-forth with WVU holding a 17-16 edge at the end of the period.

Texas utilized an 18-1 run at the end of the first quarter and the first in seven minutes of the second quarter. Muldrow's free throw at 3:08 snapped the scoring drought. The Mountaineers closed the half with a 7-2 run to narrow the UT halftime lead to 34-25. WVU shot just 16.7 percent (2-of-12) from the field compared to UT's 42.9 percent (9-of-21). Muldrow led WVU with 16 points.

In the third quarter, the two squads traded the first nine points before Texas went on a 9-0 spurt to extend its lead to 19 points. The Texas advantage stretched to 22 with 6:47 remaining in the contest. WVU used a 15-1 run and trimmed the deficit to eight, but Texas held on for its 10th consecutive win. Joyner Holmes and Ariel Atkins each had 15 points to lead the Longhorns.

H WVU Women's Basketball

¥

Game #19 #24/23 West Virginia 62, Kansas 51 Jan. 18, 2017 • Allen Fieldhouse Lawrence, Kan.

West Virginia 62 • 15-4, 3-4 Rebounds Off Def Tot 6 9 15 2 11 13 1 4 5 0 2 2 0 0 3 5 3 8 0 2 2 TO Blk Stl 4 1 0 5 6 0 2 0 3 7 0 2 3 0 3 2 0 0 1 2 1 0 0 0 FG-FGA Player Muldrow, Tea -G-FGA 5-12 12 15 21 7 0 5 2 0 A 0 0 3 0 1 0 0 34 36 36 34 19 24 13 4 2 4 3 1 3 2 1 Muldrow, Teana Montgomery, Lanay Martin, Tynice Ray, Chania Pardee, Katrina Brewer, Alexis King, Kristina Martin, Anja Team 11 15 05 12 22 02 13 24 0-0 2-4 1-3 0-3 1-2 0-0 0-0 3-4 9-12 6-8 5-20 2-4 0-5 2-5 1-3 0-0 9-12 2-2 0-0 0-0 0-0 0-0 Team Totals 21-57 4-12 16-20 17 35 52 20 62 10 25 9 200 9 1st - FG %: 9-15 60.0% 2nd: 4-14 28.6% 3rd: 3-13 23.1% 3FG %: 2-4 50.0% 1-3 33.3% 1-4 25.0% FT %: 0-0 0.0% 2-2 100.0% 1-2 50.0% 4th: 5-15 33.3% 0-1 0.0% 13-16 81.3% Game: 21-57 36.8% 4-12 33.3% 16-20 80.0% Dea Kansas 51 • 6-12, 0-7 Player Umeri, Sydney Washington, Jessica Christopher, Jayde Cheadle, Chayla Kopatich, Kylee Lott, Chelsea G-FGA 0-3 7-22 0-3 0-7 2-6 0-0 00 03 20 22 19 35 26 23 27 2 22 17 12 17 0-0 2-9 0-0 0-1 1-3 0-0 2-6 0-1 0-1 0-1 0-0 3 5 5 6 1 2 3 4 3 4 0 0 0-0 8-13 0-0 0-0 0-0 4-4 2-2 0-0 0-0 0 24 0 5 0 12 2 2 6 3 3 0 4 2 2 0 1 Lott, Chelsea Calvert, McKenzie Brown, Jada Robertson, Aisia ManningAllen,Cael 3-10 0-1 1-2 3-4 1 3 1 5 02 04 15 25 0 1 Team Totals 1 0 1 16-58 5-21 14-19 10 22 32 20 51 10 16 5 13 200 1st - FG %: 4-15 26.7% 2nd: 5-15 33.3% 3rd: 3-12 25.0% 3FG %: 0-3 0.0% 1-5 20.0% 1-4 25.0% FT %: 2-2 100.0% 3-3 100.0% 6-10 60.0% 4-16 25.0% 3-9 33.3% 3-4 75.0% Game: 16-58 27.6% 5-21 23.8% 14-19 73.7% Deadball Rebounds Officials: Beverly Roberts, Lisa Mattingly, Billy Smith Technical fouls: West Virginia-None. Kansas-None. Attendance: 1833 Score by periods 1st 2nd 3rd 4th Total Off 2nd Fast T/O Chance Break Bench 18 18 0 7 13 6 2 22 In Paint 28 20 Points WVU 20 11 8 23 62 10 14 13 14 51 Last FG - WVU 4th-01:42, KU 4th-00:26. Largest lead - WVU by 12 2nd-09:38, KU by 3 3rd-03:44. WVU led for 34:49. KU led for 03:18. Game was tied for 01:53 Score tied - 1 time. Lead changed - 2 times

No. 24/23 WVU Outlasts Kansas

Lanay Montgomery and Teana Muldrow each recorded a double-double in the No. 24/23-ranked West Virginia University women's basketball team's 62-51 victory over Kansas on Wednesday evening at Allen Fieldhouse. West Virginia (15-4, 3-4) led by 12 points in the second

West Virginia (15-4, 3-4) led by 12 points in the second quarter. However, Kansas (6-12, 0-7) fought back with a 13-3 run to open the third quarter and take a 35-34 lead with 4:06 left in the period. A Tynice Martin trey with 48 seconds remaining in the third, gave WVU the 39-37 go-ahead lead. The Jayhawks trimmed the game to three early in the fourth, but the Mountaineers made 12 free throws in the final 45 seconds to secure the win; giving Kansas its 25th consecutive Big 12 loss.

Montgomery etched her eighth double-double this season with 15 points and 13 rebounds, while blocking six shots. Muldrow inked her fourth double-double this season with 12 points and a career-high 15 rebounds, while dishing out out a team-leading six assists. Martin netted a team-high 21 points, including 9-of-12 from the charity stripe.

West Virginia shot 36.8 percent (21-of-57) from the field and held Kansas to 27.6 percent shooting (16-of-58). The Jayhawks were the 14th WVU opponent to shoot less than 40 percent from the field this season. The Mountaineers won the rebound battle, 52-32, and outscored the Jayhawks, 28-20, inside the paint. WVU outscored KU, 18-6, in secondchance point opportunities. Kansas forced 25 Mountaineer turnovers, but only converted 13 into points.

Montgomery and Martin combined for West Virginia's first 10 points to open the game in the first five minutes. WVU added 10 more points to finish the period and led 20-10 at the end of one.

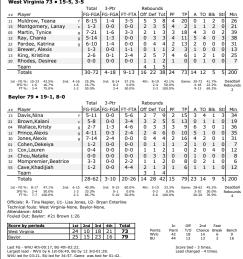
Kansas opened the second quarter on a 7-2 run. KU's Jessica Washington hit a three-pointer and made two free throws to trim the deficit to 28-24. Chania Ray drained a trey as time expired in the half, putting the Mountaineers up 31-24. WVU shot 44.8 percent (13-of-29) from the field and held KU to 30.0 percent shooting (9-of-30).

In the third quarter, the Jayhawks started a 13-3 run and took a 35-34 lead with a McKenzie Calvert 3-pointer with four minutes remaining. However, Martin responded with a trey with 39 seconds left to give WVU a 39-37 edge at the end of three.

Muldrow's back-to-back layups stretched the Mountaineer lead to 47-40 with 6:10 remaining in the contest. The Mountaineers connected on 12 free throws down the stretch to secure their third Big 12 win this season. Washington finished with a game-high 24 points for the Jayhawks.

Game #20 #2/2 Baylor 79, #24/23 West Virginia 73 Jan. 21, 2017 • Ferrell Center Waco, Texas

West Virginia 73 • 15-5, 3-5



No. 24 WVU Battles, Falls at No. 2 Baylor

No. 24/23-ranked West Virginia battled No. 2/2 Baylor, but fell, 79-73, in a hard-fought contest on Saturday afternoon in front of 6,462 fans at the Ferrell Center.

West Virginia (15-5, 3-5) held brief leads in the first and second quarters and for a total of 3:21 in the game. Baylor (19-1, 8-0) held a 40-34 advantage at the half, marking the closest halftime margin for the Lady Bears in Big 12 play.

Katrina Pardee made a layup and hit a three-pointer to trim the game to four, 65-61, with 5:51 left in the game. However, BU made six free throws in the final minute to collect the win.

BU came into Saturday's game with a +35.1 scoring margin in Big 12 games and had its closest game, a 23-point victory over TCU. WVU's 73 points were the most scored against the Lady Bears this season.

Teana Muldrow led WVU with a game-high 20 points and grabbed eight rebounds. Tynice Martin tallied 18 points, while dishing out four assists. Pardee finished with 13 points, followed by 11 points and five assists from Chania Ray.

Baylor finished shooting 45.2 percent (28-of-62) from the field compared to WVU's 41.7 percent (30-of-72). The Lady Bears won the rebound battle, 42-38, and edged WVU, 44-42, inside the paint. Baylor made 20-of-26 from the charity stripe for 76.9 percent compared to West Virginia's 9-of-13 for 69.2 percent.

Pardee, Muldrow and Ray combined for West Virginia's six-point run to take a 12-6 lead with 6:42 left in the first. However, Baylor proceeded on a 13-1 to push its lead to seven. The Mountaineers fought back and Muldrow's trey capped the period, trimming the contest to 25-24.

Martin's layup at the 8:10 mark gave West Virginia its first lead, 28-27. The two teams traded buckets throughout the game, but BU eventually stretched out to a 40-34 lead at halftime after outscoring the Mountaineers, 15-10, in the quarter.

WVU shot 35.9 percent from the field (14-of-39) compared to Baylor's 43.8 percent (14-of-32) at the half.

An Alexis Jones layup pushed Baylor's lead to 11 points at the 5:21 mark in the third. Alexis Brewer followed up with a layup plus connected on the and-one, while Martin added a jumper to trim the contest back to six. BU made six of its next eight to extend its lead to 59-47 with 1:25 left in the third. At the end of three, Baylor maintained a 63-52 advantage.

Pardee's bucket with 6:39 left in the fourth trimmed the game to 65-58. She followed up the next possession with a three to narrow the game to four. However, Baylor responded with back-to-back jumpers to extend the lead to eight.

Muldrow made a bucket and converted the and-one to trim the game to 73-68 with less than two minutes remaining. However, Baylor kept its distance down the stretch to improve to 8-0 in the Big 12.

Game #21 #22 West Virginia 89, Texas Tech 79 Jan. 25, 2017 • WVU Coliseum Morgantown, W.Va.

Te	xas Tech 79 • 11-8,	3-5													
			Total	3-Ptr			ound								
88	Player		FG-FGA	FG-FGA		Off	Def '	Tot		TP	A		Blk	Stl	Mir
20	Brewer, Brittany	f	0-1	0-0	2-2	2	6	8	3	2	1	2	1	1	23
12	Terry, Jada	с	5-9	0-0	1-2	1	8	9	2	11	0	2	1	0	24
02	CookTaylor, Ivonne	9	8-12	3-3	0-0	2	3	5	4	19	1	2	0	3	3
04	Caldwell, Recee	q	6-18	4-10	0-2	0	2	2	3	16	5	3	0	1	36
05	Brooks, Larryn	9	4-12	2-6	3-4	0	1	1	3	13	4	2	0	0	34
00	Blaire, Brielle		1-1	0-0	0-0	0	0	0	1	2	0	1	0	0	4
10	Bright, Grayson		0-0	0-0	0-0	1	0	1	0	0	0	0	0	0	
23	Guirantes, Arella		3-6	2-2	0-0	0	1	1	4	8	2	2	0	2	2
30	Sanders, Zuri		0-0	0-0	0-0	1	1	2	0	0	0	2	0	0	1
32	Olabode, Dayo		3-4	2-3	0-2	0	0	0	1	8	0	0	0	0	15
	Team					0	0	0							
	Totals		30-63	13-24	6-12	7	22	29	21	79	13	16	2	7	200
	-FG %: 3-14 21.4% 2nd: 3FG %: 2-3 66.7% FT %: 0-2 0.0%	6-14 3-8 1-4	42.9% 37.5% 25.0%	3rd: 11-1 5-6 4-4	57.9% 83.3% 100.0%	4th:	10-16 3-7 1-2	- 4	2.5% 2.9% 0.0%	Gam	e: 30 13 6-	24	47.6% 54.2% 50.0%		Deadt lebou 3
we	est virginia 89 • 16-	5, 4-:	5 Total	3-Ptr		Pot	nun	de							
	Plaver			FG-FGA	FT-FTA		Def '		PF	TP	А	то	Blk	Stl	Mi
11	Muldrow, Teana	f	8-16	0-1	6-6	3	6	9	4	22	7	3	2	1	3
15	Montgomery, Lanay	c	9-14	0-0	3-3	2	7	9	1	21	2	5	3	Ô	3
15	Martin, Tynice		4-11	1-4	2-2	1	4	5	0	11	4	Ő	0	3	3
12	Ray, Chania	a	4-6	1-2	3-4	Ô	6	6	4	12	2	2	ő	2	3
22	Pardee, Katrina		3-5	3-5	0-0	ō	1	1	2	9	2	2	ō	0	2
02	Brewer, Alexis	4	2-4	2-2	2-4	ő	2	2	2	8	3	1	ő	1	2
13	King, Kristina		3-6	0-0	0-0	1	2	3	1	6	ő	ź	ő	1	1
	Team					1	1	2	-			-		-	
-	Totals		33-62	7-14	16-19	8		37	14	89	20	15	5	8	200
1st	-FG %: 11-19 57.9% 2nd: 3FG %: 2-7 28.6% FT %: 0-0 0.0%	9-17 1-1 0-0	52.9% 100.0% 0.0%	3rd: 7-17 2-3 3-4	41.2% 66.7% 75.0%	4th:	6-9 2-3 13-19	6	6.7% 6.7% 6.7%	Gam	e: 33 7: 16	14	53.2% 50.0% 84.2%		Deadt lebou 2
Tech Atte	tials: Dee Kantner, Mark Ze inical fouls: Texas Tech-Nor ndance: 2051	ne. We	st Virginia	-None.											
	re by periods	1st 8	2nd 3rd 16 31	4th 24	Total 79		Point	~	In Paint	0		2nd band		ist Nak	Bend
	as Tech						TTU	-	22	1	6	11)	18
Wes	it Virginia	24	19 19	27	89		WVU		38	1	8	11		2	14
Larg	FG - TTU 4th-00:48, WVU 4th- est lead - TTU None, WVU by 2 led for 00:00. WVU led for 39:	2 2nd-		ed for 00:4	3.					ore t ad ch			es. times		

No. 22 West Virginia Downs Texas Tech

Lanay Montgomery and Teana Muldrow combined for 43 points, as the No. 22-ranked West Virginia University women's basketball team collected an 89-79 win over Texas Tech on Wednesday evening at the WVU Coliseum.

The Mountaineers (16-5, 4-5) opened up to a 22-point lead late in the second quarter, before the Lady Raiders (11-8, 3-5) stormed back nailing five three-pointers and outscoring WVU, 31-19, in the third quarter. Texas Tech cut the game to within seven in the final quarter, but West Virginia outscored TTU, 27-24, in the period to collect their 16th victory of the season.

Muldrow matched a season-high with 22 points, grabbed nine rebounds and dished out a career-high seven assists. Montgomery followed with 21 points, nine rebounds and three blocks. Chania Ray reached double-figure scoring with 12 points and six rebounds. Tynice Martin finished with 11 points and five rebounds. Katrina Pardee and Alexis Brewer added nine and eight points, respectively.

Statistically, the Mountaineers shot 53.2 percent from the field (33-of-62) compared to Texas Tech's 47.6 percent (30-of-63). The Lady Raiders made 13 three-pointers for 54.2 percent shooting, while WVU made 7-of-14 for 50 percent from behind the arc. The Mountaineers connected on 16-of-19 free throws for 84.2 percent. WVU dished out 20 assists, collected eight steals and blocked five shots.

West Virginia came out on fire with a 16-2 run to open the game in the first five minutes. Texas Tech made just 3-of-14 in the quarter, as the Mountaineers maintained a 24-8 lead at the end of the period.

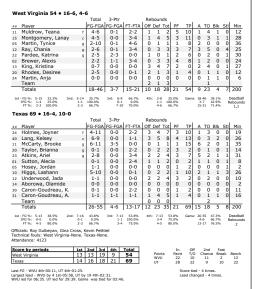
Texas Tech used three-pointers from Larryn Brooks and Recce' Caldwell to trim the deficit to 14 points. WVU stretched its lead to 22 with a Montgomery layup at the 1:45 mark, but WVU held a 43-24 advantage at break.

To open the third quarter, the Lady Raiders opened by making seven three-pointers in the first six minutes to trim the deficit to 50-43. TTU would outscore WVU, 31-19, in the third quarter and trim the deficit to five points after a pair of Brooks free throws at the 1:43 mark.

Montgomery made a layup early in the fourth quarter and converted on the and-one to extend WVU's lead back to 10. TTU would trim the game to within seven on three occasions, but WVU responded each time to collect the victory. Ivonne CookTaylor led TTU with 19 points in the contest.



Game #22 #12 Texas 69, #22 West Virginia 54 Jan. 29, 2017 • Frank Erwin Center Austin, Texas



No. 22 West Virginia Falls at No. 12 Texas

The No. 22-ranked West Virginia University women's basketball team couldn't overcome a 12-point fourth quarter run by No. 12 Texas, as the Mountaineers fell, 69-54, on Sunday afternoon in front of 4,123 fans at the Frank Erwin Center.

There were four lead changes and West Virginia (16-6, 4-6) led by as many as four in the first quarter. WVU had trimmed the deficit to three, 48-45, at the end of the third quarter. However, UT (16-4, 10-0) used a 12-point spurt to push its lead to 15 points. The victory gave Texas its 14th consecutive victory and 10th in Big 12 play.

Lanay Montgomery led the team with 11 points and five rebounds after making 4-of-5 from the field. Teana Muldrow also reached double-figures with 10 points in just 12 minutes because of foul trouble. Kristina King paced the team with seven points.

WVU shot 39.1 percent (18-of-46) from the field compared to Texas' 47.3 percent (26-of-55). The Longhorns won the rebound battle, 35-28, and outscored WVU inside the paint, 28-22. The Mountaineers dished out nine assists and collected seven steals, but UT converted 23 WVU turnovers into 22 points.

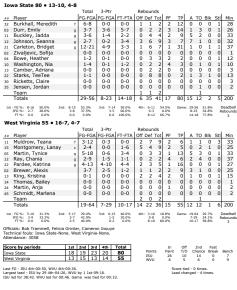
Foul trouble hampered the Mountaineers in the opening half as Chania Ray, Montgomery and Muldrow were all limited most of the half due to two fouls each. Muldrow scored six of West Virginia's first eight points, as the Mountaineers opened the first five minutes with an 8-4 advantage. Texas used its size inside to utilize a 10-2 run and took a 14-10 lead. Alexis Brewer's trey as time expired at the end of the quarter snapped a three-minute drought and made it at the 14-13 contest.

WVU used a Brewer layup and a Pardee trey to take an 18-14 lead at the 8:23 mark. UT's Kelsey Lang scored a layup and made the and-one to push the Longhorn lead to six with two minutes left in the opening half. Desiree Rhodes' layup trimmed the West Virginia deficit to 30-26 at the break.

Muldrow's basket early in the third cut the contest to within two. However a 6-0 Longhorn run pushed UT to a nine-point lead. The Mountaineers fought back with a 6-0 run and eventually closed the gap to 48-45 at the end of three.

Brooke McCarty's back-to-back three-pointers and two buckets from Joyner Holmes sparked a 12-0 fourth quarter run to give Texas a comfortable 15-point lead. McCarty finished with a team-leading 15 points for the Longhorns.

Game #23 Iowa State 80, #22/23 West Virginia 55 Feb. 4, 2017 • WVU Coliseum Morgantown, W.Va.



No. 22/23 West Virginia Falls to Iowa State

The No. 22/23 West Virginia University women's basketball team suffered an 80-55 loss to lowa State on Saturday afternoon at the WVU Coliseum.

The Mountaineers (16-7, 4-7 Big 12 Conference) suffered their first loss to the Cyclones (13-10, 4-8) in the last four games and fell to 7-3 all-time in the series. After the two teams traded the lead four times in the opening two minutes, ISU took a 7-5 lead and never looked back.

Sophomore guard Katrina Pardee led the Mountaineers with 16 points, including a career-high-tying 12 from threepoint range, and added five rebounds. Sophomore guard Tynice Martin also reached double figures, with 13 points, all in the second half, and a team-high five assists. On the glass, senior center Lanay Montgomery and junior forward Teana Muldrow each had nine rebounds.

The Mountaineers shot 29.7 percent (19-64) and 24.1 percent from three-point range (7-29). WVU's bench outscored lowa State's, 9-7.

outscored lowa State's, 9-7. The Mountaineers trailed early, as the Cyclones opened the game shooting 6-8 from the field to take a 14-8 lead. After a timeout on the floor, ISU extended the advantage to 16-8 before West Virginia chipped away at the deficit. A Muldrow jumper and a Brewer three made it a 16-13 game before lowa State scored the final points of the quarter to take an 18-13 lead after 10 minutes of play. The WVU defense held lowa State to 2-8 from the field and

The WVU defense held lowa State to 2-8 from the field an. 0-3 from beyond the arc in the final 4:22 of the first quarter. Pardee opened the second guarter with a three, her

Paradee opened the second quarter with a three, her third of the game, to cut the lowa State lead to just two at 18-16. The Cyclones responded with a 12-3 run, holding the Mountaineers scoreless for nearly three minutes. A jumper by junior guard Chania Ray halted the scoring drought, and Brewer followed with a three to make it 32-24. Ray then converted on a four-point play, where she was fouled while making a three and made the ensuing free throw.

With 1:27 left, the Cyclone lead had been cut to 32-28. The visitors responded with a 5-0 run to end the half, taking a 37-28 lead into the locker room.

West Virginia was 10-33 from the field and 6-16 from 3-point range in the first half, while Iowa State was 16-31 and 5-15 from beyond the arc. ISU held a 14-6 advantage in points in the paint and a 9-2 edge in second-chance points. The Cyclones had 23 rebounds to the Mountaineers' 16.

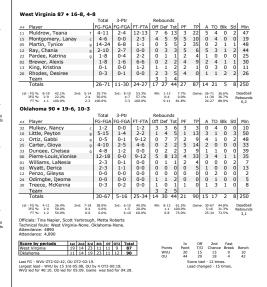
Múldrow opened the scoring in the third quarter with a jumper, but the Cyclones answered with a three to make it a 10-point game, 40-30. Iowa State extended its advantage to 13, its largest of the game, at 46-33. Out of a WVU timeout, Martin hit a jumper, but ISU

Out of a WVU timeout, Martin hit a jumper, but ISU answered right back with a three. The lowa State lead reached 17 at 54-37, the largest lead of the game, before a Martin jumper made it 54-39. Jowa State closed the quarter on a 6-2 run to take a 60-41 lead into the fourth quarter.

A pair of free throws in the opening minute of the final quarter extended lowa State's lead to 21, at 62-41. Martin quickly answered with a jumper to cut the deficit to 19 points, but that was as close as the Mountaineers could get. Iowa State outscored West Virginia 20-14 in the final 10 minutes to seal the victory.

Game #24

#19/20 Oklahoma 90, West Virginia 87 (20T) Feb. 7, 2017 • Lloyd Noble Center Norman, Okla.



Mountaineers Fall to No. 19 Sooners in Double OT The West Virginia University women's basketball team was unable to hold a 15-point lead and eventually fell, 90-87, in a double overtime loss to No. 19 Oklahoma on Tuesday, at the Lloyd Noble Center.

The Mountaineers (16-8, 4-8) opened the game with a 9-0 run and held a 15-point lead midway through the third quarter. However, Oklahoma (19-6, 10-3) used a 23-11 fourth quarter period to take force of the game to overtime. Both teams traded 11 points in the first overtime, but eventually OU scored four consecutive points late in the second OT to take the victory. Overall, there were 11 ties and 15 lead changes in the contest.

Sophomore Tynice Martin led the Mountaineers with a career-high 35 points, just one shy of tying the sophomore program record of 36 scored by Meg Bulger. Teana Muldrow contributed with her fifth double-double of the season with 22 points and 13 rebounds. Lanay Montgomery finished with 10 points and nine rebounds. Chania Ray and Muldrow each dished out five assists in the setback.

Offensively, WVU shot just 36.6 percent (26-of-71) from the field compared to Oklahoma's 44.8 percent (30-of-67). Both teams corralled 44 rebounds each. WVU's 21 turnovers resulted in 29 Oklahoma points, while 17 OU miscues resulted in 17 points for the Mountaineers. West Virginia knocked down 11 three-pointers in the loss.

West Virginia sprinted out to a nine-point lead in the first three and a half minutes, which included six points from Martin and buckets from Katrina Pardee and Montgomery. The Sooners were held scoreless for the first six minutes, but fought back to trim the game to 11-8. However, WVU used an 8-3 run to close the period and take a 19-11 advantage at the end of the period.

Montgomery's putback and Pardee's two free throws stretched the Mountaineer lead to 12, 25-13, with 5:25 remaining. The Sooners cut the game to eight on a couple of occasions and trimmed the contest to 33-25 at halftime after a Gioya Carter jumper.

Martin opened the third quarter with back-to-back three-pointers to push the WVU advantage to 39-25. Vionise Pierre-Louis' two consecutive layups sparked a 6-2 Sooner run to trim the game to 10. WVU responded with a Ray three-pointer, while Martin made a jumper and converted the and-one to push the Mountaineer lead to 15 points. West Virginia held a 12-point lead, 56-44, at the end of three.

Oklahoma used a 14-2 run in the fourth quarter and trim the West Virginia lead to 60-53 with 6:39 remaining. The Mountaineers made only one field goal in the fourth quarter and were outscored 23-11 as the game was tied 67-67 at the end of regulation.

Both teams swapped buckets in the overtime period as the Mountaineers and Sooners swapped leads and finished tied at 78-78 at the end of the first OT.

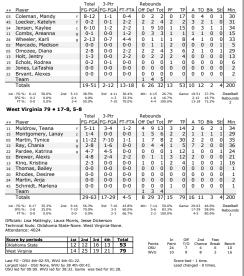
A Wyatt three-pointer and five Sooner free throw makes in the last minute sealed the Oklahoma win. Pierre-Louis led Oklahoma with 33 points and 13 rebounds.

🕐 @WVUWBB #HailWV 🔞 @WVUWBB

V

Game #25 West Virginia 79, Oklahoma State 53 Feb. 11, 2017 • WVU Coliseum Morgantown, W.Va.





WVU Nails Record 17 Treys in Rout of Cowgirls The West Virginia University women's basketball team knocked down a school-record 17 three-pointers in a 79-53 win over Oklahoma State on Saturday evening in front of

4,024 fans at the WVU Coliseum for the Play4Kay pink game. After one period of play, it remained a two-point margin as WVU held a 14-12 advantage. However, WVU responded with seven three-pointers in the second quarter and held a 39-24 halftime edge. The three-point hot streak continued in the second half, as WVU responded with eight more makes from behind the arc. The Mountaineers (17-8, 5-8) maintained a comfortable lead in the second half and never trailed the Cowgirls (13-11, 3-10).

Coming off a 35-point performance at Oklahoma, sophomore Tynice Martin once again had a stellar game by scoring a game-high 30 points and grabbing eight rebounds in 35 minutes. The sophomore became the first Mountaineer since Meg Bulger in 2005 to score 30 or more points in back-to-back games. The Atlanta native knocked down a career-best 7-of-10 from three-point range, tying for the second-most three-pointers made by a West Virginia sophomore in a game.

Teana Muldrow registered her sixth double-double of the season and second consecutive with 14 points and 13 rebounds. She also blocked two shots in 34 minutes. Katrina Pardee made 4-of-5 from three-point range and finished with 12 points.

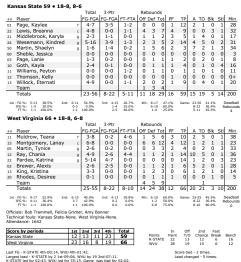
Offensively, WVU shot 46.0 percent (29-of-63) from the field and 58.6 percent (17-of-29) from behind the arc. Oklahoma State was limited to 37.3 percent shooting (19-of-51) and 16.7 percent (2-of-12) from3-point range. WVU won the rebound battle, 37-32.

A pair of Martin jumpers and a Muldrow three-pointer put the Mountaineers up 7-2 in the first three and a half minutes of Saturday's contest. However, Oklahoma State fought back to trim the game to one, 7-6. The game remained close for the rest of the period, but a Brewer driving layup gave WVU a 14-12 edge at the end of the guarter.

Strong perimeter play in the second quarter propelled the Mountaineers to a 39-24 halftime advantage. Seven of West Virginia's nine field goals were from behind the arc, setting a new school quarter record. Pardee banked three treys, while Muldrow followed with two. Martin and Brewer also knocked down triples. WVU outscore OSU, 25-12, in the period.

In the third quarter, WVU added three more treys in contest and Martin led WVU with nine points in the period. A Martin jumper and the connection on the and-one stretched WVU's lead to 23. The Mountaineers added 21 points in the fourth quarter. Martin's three-point make at the 3:08 mark tied the previous school record of 16 treys against Providence in 1998. Less than a minute later, Brewer broke the school record with her second three-pointer of the game.

Game #26 West Virginia 66, #24 K-State 59 Feb. 15, 2017 • WVU Coliseum Morgantown, W.Va.



West Virginia Knocks Off No. 24 K-State

The West Virginia University women's basketball team staved off a Kansas State fourth quarter rally to knock off the 24th-ranked Wildcats, 66-59, on Wednesday evening at the WVU Coliseum.

The Mountaineers (18-8, 6-8) had built up a 19-point lead in the first half, but K-State (18-8, 8-6) slowly chipped away in the second half. The Wildcats trimmed the game to two points on two occasions in the fourth quarter, which included a Kaylee Page triple at the 4:34 mark to make it a 52-50 contest. Teana Muldrow's layup followed by a bucket from Kristina King sparked a nine-point Mountaineer run over the next two minutes to push the West Virginia lead back to 11.

KSU could only trim the game to seven in the final 2:22, giving West Virginia its second top 25 win of the season. Earlier on Jan. 8, WVU picked up an 83-73 victory over No. 20/24 Oklahoma. The Mountaineers have won at least two games over ranked opponents in the last eight years and in 11 of the last 12 seasons.

Junior guard Chania Ray registered her first career doubledouble with 14 points and dishing out a game-high 10 assists. Katrina Pardee again had a strong performance from the perimeter, banking four three-pointers and finishing with 14 points. Despite being limited due to foul trouble, Lanay Montgomery etched her ninth double-double of the season and 18th of her career with 12 points and 12 rebounds. The Pittsburgh native made 6-of-8 from the field for a 75 shooting percentage.

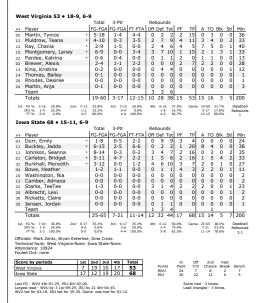
Muldrow also eclipsed double-figures with 10 points, while grabbing six rebounds. The junior is just 16 points away from becoming the 33rd Mountaineer to reach the 1,000-point plateau.

Offensively, West Virginia shot 45.5 percent (25-of-55) from the field and made 36.4 percent (8-of-22) from behind the arc. Kansas State was limited to 41.1 percent (23-of-56) from the field, but shot 36.4 percent (8-of-22) from three-point range. WVU won the rebound battle, 38-29, and outscored the Wildcats, 28-22, in the paint. The Mountaineers dished out 20 assists, collected 10 steals and blocked three shots.

It remained a near-even game in the first five minutes of Wednesday's contest. A Breanna Lewis layup, along with the and-one, put the Wildcats up 10-8 with 5:31 remaining. The Mountaineers fought back with a 15-2 run which started with a Muldrow layup, a Ray three-pointer and a Montgomery bucket to give WVU a 15-10 edge. The Mountaineers led 23-12 at the end on of the opening period.

The Mountaineers added seven more points for a 22-2 run and pushed their lead to 19 after Pardee made a layup at the 5:20 mark. KSU used a 9-3 spurt of its own to close the half and trim West Virginia's advantage to 39-25. Pardee led all scorers with 14 points, while Montgomery had 10 rebounds in the first half.

Game #27 Iowa State 68, West Virginia 53 Feb. 18, 2017 • Hilton Coliseum Ames, Iowa



West Virginia Drops Contest at Iowa State

A 13-point lowa State run in the third quarter hampered the West Virginia University women's basketball team in a 68-53 loss to the Cyclones at the Hilton Coliseum on Saturday afternoon.

lowa State (15-11, 6-9) closed out the first quarter with a 17-7 lead. However, West Virginia (18-9, 6-9) fought back and took a brief 26-25 lead with two minutes remaining in the first half. ISU used a four-point spurt to lead, 29-26, at the break. In the third quarter, the Mountaineers trimmed the game to 29-28, but lowa State used a 13-point run to stretch its lead to double-figures. In the fourth quarter, WVU trimmed the game to 10, but a 9-3 run to open the period pushed the Cyclone lead to 18 points.

Lanay Montgomery paced West Virginia with 15 points and 10 rebounds, while blocking three shots. The doubledouble was Montgomery's 10th of the season. The senior center became the first Mountaineer since Maria Tchobanova in 1999 to record 19 or more double-doubles in her career. Teana Muldrow tallied 11 points, just five shy of 1,000

Teana Muldrow tallied 11 points, just five shy of 1,000 career points, and grabbed nine rebounds in 33 minutes. Tynice Martin scored 15 points followed by seven from Alexis Brewer. Chania Ray led the way with a team-leading seven assists and grabbed six rebounds.

Offensively, WVU was limited to 31.7 percent shooting (19-of-60) from the field compared to lowa State's 38.5 percent (25-of-65). The Mountaineers made just 3-of-17 (17.6 percent) from behind the arc, while lowa State connected on 7-of-21 (33.3%). ISU scored 22 points off 16 WVU turnovers and won the rebound battle, 44-38.

Ray opened the contest with a three-pointer, but Iowa State responded with six consecutive points to take a 6-3 edge in the first five minutes. The Cyclones closed the final period on an 11-4 run to take a 17-7 lead at the end of one.

West Virginia used a five-point turnaround thanks to a Muldrow bucket plus and-one and a Martin fast break score trim the game to 21-17 with 5:13 left in the half. WVU capped a 9-2 run and tied the game, 21-21, with 3:14 left. WVU took a brief 26-25 lead after a Brewer three. However, the Cyclones closed the half on a four-point run to hold a 29-26 advantage. The Mountaineers shot 34.5 percent (10-of-29) from the filed compared to ISU's 36.1 percent (13-of-36).

A Muldrow layup trimmed the contest to one, 29-28. However, Iowa State responded with Bridget Carleton and Jadda Buckley three-pointers coupled with a Seanna Johnson layup that began the front-end of a 13-0 Cyclone run. WVU trimmed the ISU 14-point lead to 10, but the Cyclones maintained a 48-36 edge at the end of three.

The fourth quarter started off slowly for West Virginia, as the Mountaineers started 0-of-8 from the field and ISU used a 9-3 run to push its lead to 57-39 with 5:42 remaining. Iowa State held on to pick up the regular-season series sweep over WVU. Buckley led the Cyclones with 20 points in the win.



Game #28 West Virginia 77, TCU 73 Feb. 22, 2017 • WVU Coliseum Morgantown, W.Va.

TCU 73 • 12-15, 4-12

		Total	3-Ptr			bound	İs							
==	Player	FG-FGA	FG-FGA	FT-FTA	Off	Def 1	Гot	PF	TP	Α	то	Blk	Stl	Min
22	Moore, Jordan c	2-3	0-0	0-2	1	1	2	2	4	0	1	1	0	14
01	Thompson, Toree g	2-7	1-3	2-2	1	4	5	2	7	1	0	0	3	28
15	Butts, Jada g	5-12	1-3	7-7	0	0	0	1	18	1	1	1	2	30
23	Alix, AJ g	9-15	3-6	0-0	0	1	1	3	21	5	4	0	4	37
25	Ray, Kianna g	0-5	0-3	1-4	1	4	5	2	1	0	1	1	3	29
00	Okonkwo, Amy	4-8	0-1	3-4	1	8	9	1	11	0	3	0	0	18
04	Ramirez, Amber	4-11	0-6	1-1	0	1	1	2	9	1	2	0	0	20
10	Rainey, Danielle	0-1	0-1	0-0	0	0	0	0	0	0	0	0	0	1
21	Coleman, Sydney	0-0	0-0	0-0	0	0	0	0	0	0	0	0	0	2
31	Hellessey, Ella	0-0	0-0	0-0	0	0	0	0	0	0	0	0	0	1
33	Akomolafe, Adeola	1-1	0-0	0-0	1	1	2	4	2	0	1	2		14
55	Willie, Carol	0-0	0-0	0-0	0	0	0	2	0	0	0	0	0	6
	Team				1	0	1			-		-		
	Totals	27-63	5-23	14-20	6	20	26	19	73	8	13	5	14	200
1st	- FG %: 4-12 33.3% 2nd: 8-17	47.1%	3rd: 5-17	29.4%	4th	10-17		3.8%	Game	: 27		2.9%		Deadball
	3FG %: 1+6 16.7% 0+2 FT %: 7+8 87.5% 3+3	0.0%	2-6	33.3%		2-9		1.2%		5-3 14-	23 2	1.7%	R	ebounds 4
			0.0	0.0 %		4.9				14		0.0 %		4
We	est Virginia 77 • 19-9, 7-													
		Total	3-Ptr			bound								
22	Player	FG-FGA	FG-FGA	FT-FTA	Off	Def 1	Γot	PF	TP	Α	TO	Blk	Stl	Min
11	Muldrow, Teana f	7-11	2-2	9-10	3	11	14	2	25	2	7	1	1	35
15	Montgomery, Lanay c	2-2	0-0	1-2	1	2	3	3	5	1	1	0	0	17
05	Martin, Tynice g	10-21	2-6	3-4	0	8	8	3	25	1	4	0	1	36
12	Ray, Chania g	1-10	1-6	2-2	2	5	7	2	5	8	4	0	3	39
22	Pardee, Katrina g	1-6	0-3	4-4	2	1	3	3	6	4	3	1	3	25
02	Brewer, Alexis	1-4	1-2	0-0	1	0	1	2	3	3	2	0	0	19
13	King, Kristina	2-5	0-0	0-0	3	0	3	3	4	1	1	2	0	16
20	Rhodes, Desiree	0-0	0-0	0-0	0	2	2	0	0	0	0	0	0	6
24	Martin, Anja	2-3	0-0	0-0	1	1	2	0	4	1	0	0	0	7
	Team				4	2	6		_			4		
	Totals	26-62	6-19	19-22	17	32 ·	49	18	77	21	22	4	8	200
1st	- FG %: 5-16 31.3% 2nd: 10-14	71.4%	3rd: 8-22	36.4%	4th	3-10	30	0.0%	Game	: 26		1.9%		Deadball
	3FG %: 2-6 33.3% 2-5 FT %: 2-2 100.0% 7-8	40.0% 87.5%	0-4	0.0%		2-4		0.0%		6-		1.6% 6.4%	R	ebounds
				0.0 %		10-11								2
	ials: Lisa Mattingly, Cameron Inc inical fouls: TCU-Alix, AJ, West V													
	ndance: 2147	rynna-Nol	ie.											
	re by periods 1st	2nd 3rd		Total		Delete		In	0		2nd	Fa		Beech
TCU		19 12		73		Points	5	Paint 34	T/ 2		hance 7	Bre		Bench 22
Wes	it Virginia 14	29 16	18	77		WVU		32	1		13			11
	FG - TCU 4th-00:02. WVU 4th-02:12							c .	core ti					
	rst lead - TCU by 4 1st-01:51. WVU t	v 14 3rd-0	1:39.						core ti zad ch					
	led for 03:36. WVU led for 32:50. Ga			L.										

Muldrow and Martin Power WVU Past TCU

Teana Muldrow and Tynice Martin combined for 50 points, as West Virginia held on for a 77-73 win over TCU on Wednesday evening at the WVU Coliseum. West Virginia (19-9, 7-9) led by 14 points at the end of

West Virginia (19-9, 7-9) led by 14 points at the end of three quarters, but TCU (12-15, 4-12) opened the fourth quarter on an 11-1 run to trim the game to two points. Martin banked a trey on the next possession, followed by free throw makes from Muldrow and Katrina Pardee to push the Mountaineer lead back to nine. The relentless Horned Frogs fought back and trimmed the game to three, 76-73, with 26 seconds remaining after an AJ Alix three-point make. Again, Muldrow and Martin answered with three combined free throws to seal West Virginia's 14th home victory, tying for the third-most home wins in program history.

Muldrow had a banner evening, scoring a career-high 25 points and corralling 14 rebounds for her seventh doubledouble of the season. She connected on 9-of-10 from the charity stripe, while making 7-of-11 from the field. With a free throw make at the 5:10 mark in the second quarter, the junior from East Orange, New Jersey, became the 33rd Mountaineer to reach the 1,000-point milestone.

Martin netted her ninth 20-point performance of the year, scoring 25 points and grabbing eight rebounds. The Atlanta sophomore made 10 field goals and two triples. The Mountaineers shot 41.9 percent (26-0f-62) from the

The Mountaineers shot 41.9 percent (26-of-62) from the field, while the Horned Frogs connected on 42.9 percent (27-of-63). WVU made 19-of-22 for an 86.4 free throw percentage. The rebound battle was handily won by the Mountaineers, as WVU edged TCU, 49-36. West Virginia dished out 21 assists, but committed 22 turnovers in the contest.

West Virginia opened up to a 10-5 lead in the first five minutes of Wednesday's contest. However, Lanay Montgomery exited early due to foul trouble. TCU used a nine-point run to take a 16-14 lead at the end of one.

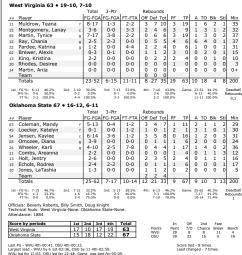
The Mountaineers came out firing in the second quarter, knocking down 10-of-14 from the field for a 71.4 shooting percentage. Muldrow and Martin combined for 18 of WVU's 29 points in the period. A Martin layup extended WVU's lead to 43-33 with 21 seconds remaining. TCU's Jada Butts made two free throws to end the half and trim the lead to 43-35. Martin led all scorers with 14 points and Muldrow added 13 in the opening two quarters.

Martin, Montgomery and Muldrow combined for all eight of West Virginia's field goals in the third quarter.

TCU opened the fourth quarter on an 11-1 spurt, which included back-to-back layups from Amy Okonkwo to trim the Mountaineer lead to 60-56 with 7:36 remaining. Moore made a jumper to cut the game to 60-58. However, on the next possession Martin answered with a three to push the lead back to 63-58. Four consecutive free throws from Teana Muldrow and Katrina Pardee pushed the lead back to nine. TCU cut the game to three with six seconds remaining. West Virginia executed the free throw attempts down the stretch to collect the team's 19th win of the season.

Game #29

Oklahoma State 67, West Virginia 63 Feb. 25, 2017 • Gallagher-Iba Arena Stillwater, Okla.



WVU Fights Back, Falls at Oklahoma State

The West Virginia Úniversity women's basketball team fought back from an 11-point fourth quarter deficit, but fell short in a 67-63 loss at Oklahoma State on Saturday evening at the Gallagher-Iba Arena.

The Mountaineers (19-10, 7-10) held a six-point lead in the first quarter, but Oklahoma State (16-12, 6-11) used an 8-0 run to open the second quarter and held a 33-27 halftime lead. WVU fought back to take a 44-42 lead with 1:19 left in the third, but OSU would answer with a three to regain the advantage and extended its advantage to seven after opening the fourth quarter on an 11-5 run.

The Cowgirls would push their lead to 11, but the Mountaineers fought back to cut the game to six, 60-54, with 2:23 left. Tynice Martin banked a three-pointer with a minuteplus left to trim the game to two. However, the Cowgirls responded with a jumper and two free throws in the final 40 seconds to secure the victory.

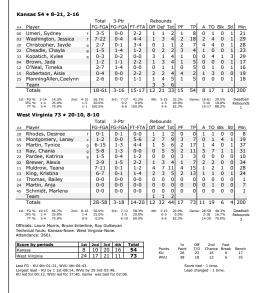
Teana Muldrow recorded her eighth double-double of the season with 19 points and 10 rebounds. Martin followed with 19 points and made a team-leading three treys. Lanay Montgomery scored nine points and grabbed six rebounds in 32 minutes. Chania Ray led the team with six assists.

West Virginia shot 44.2 percent from the field (23-of-52) and 40.0 percent (6-of-15) from three-point range. The Mountaineers converted 11-of-11 from the free throw line. Oklahoma State shot 40.3 percent (25-of-62) and banked 41.2 percent (7-of-17) from three.

West Virginia made six of its first 10 shots in the contest, including three from beyond the arc. A Martin three extended the WVU edge to 15-9 with 3:36 left in the first quarter. Field goals from OSU's Diana Omozee and LaTashia Jones trimmed the WVU lead to 17-15 at the end of one. The Cowgirls opened the second quarter on an 8-0 run in the first three minutes and took a 23-19 lead. Oklahoma State used a 14-4 run to take a 33-27 halftime lead, including an eight-point spurt to end the half. WU's 15 turnovers in the first thalf resulted in 17 OSU points. Muldrow led the Mountaineers with 11 points.

Martin, Montgomery and Muldrow combined for West Virginia's first 10 points in the third quarter, as a 10-4 Mountaineer run tied the game at 37-37 at the 6:08 mark. The game was tied three times and the lead changed twice. Kristina King's layup gave WVU a 44-42 lead at the 1:19 mark, but Oklahoma State answered with a quarter-ending threepointer from Rodrea Echols to hold a 45-44 lead.

In the fourth quarter, Oklahoma State opened on an 11-5 run and extended its lead to 11. However, WVU answered with a quick five-point run to trail by five with 2-plus minutes remaining. Montgomery's offensive rebound and score cut the game to 61-56 with 2:02 left. Martin followed with a trey 40 seconds later to trim the game to two. OSU knocked down a jumper from Omozee and made two free throws to seal the win. Kaylee Jensen led the Cowgirls with 16 points and eight rebounds in the victory.



WVU Rolls Past Kansas on Senior Night

Four Mountaineers reached double-figure scoring, as the West Virginia University women's basketball team closed out the regular season with a 73-54 win over Kansas on Senior Night at the WVU Coliseum.

A free throw early in the first quarter gave Kansas (8-21, 2-16) a lead for 12 seconds, but the Mountaineers would use a 15-3 run from there to take a double-figure lead for the remainder of the contest. WVU extended its lead to 29 in the third quarter, but KU outscored the Mountaineers, 16-11, in the final period.

Tynice Martin finished with a team-high 17 points, while grabbing six rebounds. Teana Muldrow became the first Mountaineer since Korinne Campbell in 2010 to record a double-double in three consecutive games after scoring 15 points and grabbing a game-high 11 rebounds. Junior Kristina King knocked down 6-of-7 from the field and finished with 13 points and five rebounds. Chania Ray eclipsed double-figures with 11 points, while grabbing five boards and distributing a game-best five assists.

Prior to Monday evening's game, the Mountaineers honored seniors Lanay Montgomery and Desiree Rhodes. Montgomery, a Pittsburgh native, finished with nine rebounds and seven points. Her nine rebounds moved her fourth all-time with 898 career rebounds. Rhodes, a native of Aurora, Illinois, made her first career start at WVU and completed the night with two rebounds and an assist.

Offensively, West Virginia shot 48.3 percent from the field (28-of-58) and made 70.0 percent (14-of-20) from the free throw line. WVU won the rebound battle, 44-33, and dished out 11 assists and blocked six shots. KU was limited to 29.5 percent (18-of-61) from the field and 18.8 percent (3-of-16) from three-point range. The Mountaineers opened up the contest with a 15-4

The Mountaineers opened up the contest with a 15-4 lead, which included an 11-point run over a stretch of three minutes. King added five consecutive points in a minute to push the West Virginia edge to 20-6 at the 1:37 mark. Muldrow's two layups to end the quarter gave WVU a 24-10 lead.

King added two more buckets to open the second quarter and West Virginia used an 11-2 run to take a 26 point lead. The Mountaineers held a 41-18 lead at the half, their largest in Big 12 play this season. Muldrow paced the team with 17 points and seven rebounds.

After remaining scoreless in the first half due to foul trouble, Montgomery responded with five of WVU's first 12 points. A six-point run stretched the Mountaineer lead to 27 after a three-pointer from Martin at the 5:55 mark. Kansas closed the half with 12 points in the final four minutes of the third quarter to trim the deficit to 24. In the fourth quarter, six points from KU's Jayde

In the fourth quarter, six points from KU's Jayde Christopher and Chayla Cheadle trimmed the Mountaineer lead to 22. KU would outscored WVU by five in the stanza. The Jayhawks' Jessica Washington led all scorers with 18 points.





ALEXIS BREWER

Guard • 5-9 • So. • Buffalo, Ky. • Bardstown

Major: Undergraduate Studies • Academic All-Big 12 Second Team

2016-17 Highlights: Distributed four assists, grabbed three rebounds and connected on two free throws vs. North Carolina A&T...Posted 12 points in a career-high 34 minutes against Ole Miss (Dec. 4)...Netted a career-high 16 points and grabbed five rebounds in a win over Longwood (Dec. 17)...Returned from injury against No. 20 Oklahoma (Jan. 8), scoring 15 points and making three treys in the win...Tallied 12 points and made 4-of-8 from the field in the win over Oklahoma State (Feb. 11)... Dished out a career-high five assists and finished with six points in the win over No. 24 K-State (Feb. 15)...Finished with seven points and two assists at Iowa State (Feb. 18)...Grabbed two rebounds and collected a steal in 15 minutes at Oklahoma State (Feb. 25)...Scored seven points, grabbed four rebounds and dished out two assists vs. Kansas (Feb. 27).

Alexis Brewer 2016-17 Game-By-Game

				Tota	i I	3-Poin	ters	Free th	rows		Reboui	nds								
Opponent	Date	gs	min	fg-fga	pct	3fg-fga	pct	ft-fta	pct	off	def	tot	avg	pf	а	t/o	blk	stl	pts	avg
CHARLESTON SOUTHER	11-12-16		19	1-4	.250	0-1	.000	0-0	.000	0	5	5	5.0	1	1	1	0	1	2	2.0
HOWARD	11-15-16		18	5-9	.556	3-5	.600	0-0	.000	0	2	2	3.5	2	2	1	0	1	13	7.5
COPPIN STATE	11-19-16		7	0-3	.000	0-2	.000	0-0	.000	0	1	1	2.7	0	0	1	0	0	0	5.0
vs North Carolina A&T	11-22-16		24	0-3	.000	0-1	.000	2-2	1.000	0	3	3	2.8	3	4	2	0	1	2	4.3
vs East Carolina	11-23-16		17	1-2	.500	0-0	.000	1-3	.333	0	0	0	2.2	2	1	2	0	1	3	4.0
vs Auburn	11-24-16		27	2-5	.400	2-3	.667	0-0	.000	1	2	3	2.3	2	2	4	0	1	6	4.3
HIGH POINT	11-27-16		27	4-7	.571	1-3	.333	4-5	.800	0	3	3	2.4	2	2	1	0	2	13	5.6
MOREHEAD STATE	11-30-16		23	1-4	.250	1-2	.500	2-4	.500	1	2	3	2.5	4	3	2	0	0	5	5.5
OLE MISS	12-4-16		34	2-3	.667	1-2	.500	7-12	.583	0	2	2	2.4	1	3	6	0	0	12	6.2
USC UPSTATE	12-10-16		27	1-3	.333	0-2	.000	2-2	1.000	0	5	5	2.7	1	4	4	0	2	4	6.0
LONGWOOD	12-17-16		28	4-7	.571	3-5	.600	5-6	.833	1	4	5	2.9	3	1	2	1	2	16	6.9
MOUNT ST. MARY'S	12-21-16		18	1-6	.167	1-3	.333	0-0	.000	1	1	2	2.8	1	3	0	0	0	3	6.6
OKLAHOMA	1-8-17		31	6-10	.600	3-4	.750	0-0	.000	0	2	2	2.8	3	0	1	0	0	15	7.2
at Texas Tech	1-11-17		26	3-5	.600	2-4	.500	0-0	.000	0	2	2	2.7	5	1	2	0	0	8	7.3
TEXAS	1-14-17		20	1-3	.333	1-1	1.000	0-2	.000	0	0	0	2.5	2	1	2	0	1	3	7.0
at Kansas	1-18-17		24	2-5	.400	1-2	.500	0-0	.000	0	3	3	2.6	3	1	2	0	0	5	6.9
at Baylor	1-21-17		13	1-3	.333	0-0	.000	1-1	1.000	0	1	1	2.5	2	1	0	0	0	3	6.6
TEXAS TECH	1-25-17		27	2-4	.500	2-2	1.000	2-4	.500	0	2	2	2.4	2	3	1	0	1	8	6.7
at Texas	1-29-17		24	2-2	1.000	1-1	1.000	3-4	.750	0	3	3	2.5	4	1	2	0	0	8	6.8
IOWA STATE	2-4-17		25	3-7	.429	2-5	.400	1-2	.500	1	1	2	2.5	2	3	1	0	0	9	6.9
at Oklahoma	2-7-17		30	1-8	.125	1-6	.167	6-6	1.000	0	2	2	2.4	4	2	4	1	1	9	7.0
OKLAHOMA STATE	2-11-17		21	4-8	.500	2-4	.500	2-2	1.000	0	1	1	2.4	3	2	0	0	0	12	7.2
KANSAS STATE	2-15-17		28	2-6	.333	2-5	.400	0-0	.000	1	1	2	2.3	1	5	2	0	1	6	7.2
at Iowa State	2-18-17		28	2-4	.500	1-1	1.000	2-2	1.000	0	0	0	2.3	2	2	2	0	0	7	7.2
TCU	2-22-17		19	1-4	.250	1-2	.500	0-0	.000	1	0	1	2.2	2	3	2	0	0	3	7.0
at Oklahoma State	2-25-17		15	0-3	.000	0-1	.000	0-0	.000	1	1	2	2.2	3	0	2	0	1	0	6.7
KANSAS	2-27-17		34	2-9	.222	1-5	.200	2-2	1.000	1	3	4	2.3	1	2	2	0	0	7	6.7
Totals		0	634	54-137	.394	32-72	.444	42-59	.712	9	52	61	2.3	61	53	51	2	16	182	6.7

Games played: 27 Minutes/game: 23.5 Points/game: 6.7 FG Pct: 39.4 3FG Pct: 44.4 FT Pct: 71.2 Rebounds/game: 2.3 Assists/game: 2.0 Turnovers/game: 1.9 Assist/turnover ratio: 1.0 Steals/game: 0.6 Blocks/game: 0.1

Alexis Brewer Conference Statistical Totals

			lotal		3-Point		F-Throw	S		Rebo	unds								Scorii	ng	
Season	gp-gs	min/avg	fg-fga	pct	fg-fga	pct	ft-fta	pct	off	def	tot	avg	pf	fo	ast	to	blk	stl	pts	avg	
2015-16	6 18-0	211/11.7	16-39	.410	11-29	.379	11-16	.688	4	9	13	0.7	17	0	12	11	3	6	54	3.0	
2016-17	7 15-0	365/24.3	32-81	.395	20-43	.465	19-25	.760	5	22	27	1.8	39	1	27	25	1	5	103	6.9	
TOTAL	33-0	576/17.5	48-120	.400	31-72	.431	30-41	.732	9	31	40	1.2	56	1	39	36	4	11	157	4.8	

Alexis Brewer Career Statistical Totals

			Total		3-Point		F-Throw	s		Rebo	ounds								Scori	ng
Season	gp-gs	min/avg	fg-fga	pct	fg-fga	pct	ft-fta	pct	off	def	tot	avg	pf	fo	ast	to	blk	stl	pts	avg
2015-16	34-0	376/11.1	39-91	.429	23-60	.383	31-44	.705	9	25	34	1.0	41	1	25	24	5	12	132	3.9
2016-17	27-0	634/23.5	54-137	.394	32-72	.444	42-59	.712	9	52	61	2.3	61	1	53	51	2	16	182	6.7
TOTAL	61-0	1010/16.6	93-228	.408	55-132	.417	73-103	.709	18	77	95	1.6	102	2	78	75	7	28	314	5.1

Brewer's Season Highs

	•
Points	16, Longwood (12/17/16)
Minutes	. 34, 2x, last, Kansas (2/27/17)
FGM	
FGA	
FG%	100.0%, at Texas (1/29/17)
3FGM	3, 3x, last, Oklahoma (1/8/17)
3FGA	6, last, at Oklahoma (2/7/17)
3FG% 100.0%	5, 5x, last at Iowa State (2/18/17)
FTM	7, Ole Miss (12/4/16)
FTA	12, Ole Miss (12/4/16)
FT% 100.	0%, 7x, last, Kansas (2/27/17)
Rebounds5,	3x, last, Longwood (12/17/16)
Assists	5, Kansas State (2/15/17)
Turnovers	6, Ole Miss (12/4/16)
Blocks1	, 2x, last, at Oklahoma (2/7/17)
Steals2,	3x, last, Longwood (12/17/16)

Brewer's Career Highs

Points 16, Longwood (12/17/16)
Minutes
FGM 6, 2x, last, Oklahoma (1/8/17)
FGA10, Oklahoma (1/8/17)
FG% 100.0%, 3x, last at Texas (1/29/17)
3FGM 3, 3x, last, Oklahoma (1/8/17)
3FGA 6, last, at Oklahoma (2/7/17)
3FG% 100.0%, 7x, last at Iowa State (2/18/17)
FTM7, Ole Miss (12/4/16)
FTA 12, Ole Miss (12/4/16)
FT% 100.0%, 11x, last, Kansas (2/27/17)
Rebounds5, 3x, last, Longwood (12/17/16)
Assists
Turnovers
Disalso $1 - 7 + 1 = 0 + 0 + 1 = 1 = 0 + 0 + 1 = 0 + 1 = 0 + 1 = 0 + 1 = 0 + 1 = 0 + 1 = 0 + 1 = 0 + 1 = 0 + 1 = 0 + 1 = 0 + 1 = 0 + 1 = 0 + 1 = 0 + 1 = 0 + 1 = 0 + 1 = 0 + 1 = 0 + 1 = 0 + 1 = 0 + 1 = 0 + 1 = 0 + 1 = 0 + 1 = 0 + 1 = 0 + 1 = 0 + 1 = 0 + 1 = 0 + 1 = 0 + 1 = 0 + 1 = 0 + 1 = 0 + 1 = 0 + 1 = 0 + 1 = 0 + 1 = 0 + 1 = 0 + 1 = 0 + 1 = 0 + 1 = 0 + 1 = 0 + 1 = 0 + 1 = 0 + 1 = 0 + 1 = 0 + 1 = 0 + 1 = 0 + 1 = 0 + 1 = 0 + 1 = 0 + 1 = 0 + 1 = 0 + 1 = 0 + 1 = 0 + 1 = 0 + 1 = 0 + 1 = 0 + 1 = 0 + 1 = 0 + 1 = 0 + 1 = 0 + 1 = 0 + 1 = 0 + 1 = 0 + 1 = 0 + 1 = 0 + 1 = 0 + 1 = 0 + 1 = 0 + 1 = 0 + 1 = 0 + 1 = 0 + 1 = 0 + 1 = 0 + 1 = 0 + 1 = 0 + 1 = 0 + 1 = 0 + 1 = 0 + 1 = 0 + 1 = 0 + 1 = 0 + 1 = 0 + 1 = 0 + 1 = 0 + 1 = 0 + 1 = 0 + 1 = 0 + 1 = 0 + 1 = 0 + 1 = 0 + 1 = 0 + 1 = 0 + 1 = 0 + 1 = 0 + 1 = 0 + 1 = 0 + 1 = 0 + 1 = 0 + 1 = 0 + 1 = 0 + 1 = 0 + 1 = 0 + 1 = 0 + 1 = 0 + 1 = 0 + 1 = 0 + 1 = 0 + 1 = 0 + 1 = 0 + 1 = 0 + 1 = 0 + 1 = 0 + 1 = 0 + 1 = 0 + 1 = 0 + 1 = 0 + 1 = 0 + 1 = 0 + 1 = 0 + 1 = 0 + 1 = 0 + 1 = 0 + 1 = 0 + 1 = 0 + 1 = 0 + 1 = 0 + 1 = 0 + 1 = 0 + 1 = 0 + 1 = 0 + 1 = 0 + 1 = 0 + 1 = 0 + 1 = 0 + 1 = 0 + 1 = 0 + 1 = 0 + 1 = 0 + 1 = 0 + 1 = 0 + 1 = 0 + 1 = 0 + 1 = 0 + 1 = 0 + 1 = 0 + 1 = 0 + 1 = 0 + 1 = 0 + 1 = 0 + 1 = 0 + 1 = 0 + 1 = 0 + 1 = 0 + 1 = 0 + 1 = 0 + 1 = 0 + 1 = 0 + 1 = 0 + 1 = 0 + 1 = 0 + 1 = 0 + 1 = 0 + 1 = 0 + 1 = 0 + 1 = 0 + 1 = 0 + 1 = 0 + 1 = 0 + 1 = 0 + 1 = 0 + 1 = 0 + 1 = 0 + 1 = 0 + 1 = 0 + 1 = 0 + 1 = 0 + 1 = 0 + 1 = 0 + 1 = 0 + 1 = 0 + 1 = 0 + 1 = 0 + 1 = 0 + 1 = 0 + 1 = 0 + 1 = 0 + 1 = 0 + 1 = 0 + 1 = 0 + 1 = 0 + 1 = 0 + 1 = 0 + 1 = 0 + 1 = 0 + 1 = 0 + 1 = 0 + 1 = 0 + 1 = 0 + 1 = 0 + 1 = 0 + 1 = 0 + 1 = 0 + 1 = 0 + 1 = 0 + 1 = 0 + 1 = 0 + 1 = 0 + 1 = 0 + 1 = 0 + 1 = 0 + 1 = 0 + 1 = 0 + 1 = 0 + 1 = 0 + 1 = 0 + 1 = 0 + 1 = 0 + 1 = 0 + 1 = 0 + 1 = 0 + 1 = 0 + 1 = 0 + 1 = 0 + 1 = 0 + 1 = 0 + 1 = 0 + 1 = 0 + 1 = 0 + 1 = 0 + 1 = 0 + 1 = 0 + 1 = 0 + 1 = 0 + 1 = 0 + 1 = 0 + 1 = 0 + 1 = 0 + 1 = 0 + 1 = 0 + 1 = 0 + 1 = 0 + 1 = 0 + 1 = 0 + 1 = 0 + 0 + 1 = 0 + 0 + 0 + 0 + 0 + 0 + 0 + 0 + 0 + 0$
Blocks1, 7x, last, at Oklahoma (2/7/17)



AISHA EDWARDS

Guard • 5-8• Jr. • Boca Raton, Fla.• Chipola College

Major: Multidisciplinary Studies

Prior to WVU: National Junior College Athletic Association (NJCAA) Second Team All-American...Tabbed the No. 2 junior college freshman by the Collegiate Girls Basketball Report...Averaged 14.4 points, 3.3 rebounds, 5.8 assists and 2.3 assists per contest...Her 161 assists ranked 15th in the NJCAA, while her 2.0 assist-to-turnover ratio was 35th...Tied for the team lead in points per contest...Shot 43.5 percent from the field and 30.2 percent from behind the three-point line...Reached double-figure scoring in 21 of 28 games...Tallied a game-high 32 points in Chipola's 78-64 upset win over eventual NJCAA National Champion Gulf Coast State on Feb. 6...Dished out 14 assists in a 69-55 win over Northwest Florida State on Jan. 12.

Aisha Edwards 2016-17 Game-By-Game

Edwards' Season Highs Points.....

Minutes	
FGM	
FGA	
FG%	
3FGA	
Assists	
Turnovers	
Blocks	
Steals	

Edwards' Career Highs

Points
Minutes
FGM
FGA
FG%
3FGM
3FGA
3FG%
FTM
FTA
FT%
Rebounds
Assists
Turnovers
Blocks
Steals

Aisha Edwards Conference Statistical Totals

Aisha Edwards Career Statistical Totals





KRISTINA KING

Forward • 6-3 • Jr. • Mebane, N.C. • Gulf Coast State

Major: Multidisciplinary Studies • Big 12 Commissioner's Honor Roll

2016-17 Highlights: Made her WVU debut vs. Charleston Southern (Nov. 12), scoring eight points and grabbing three rebounds in 19 minutes...Scored a season-high 16 points and grabbed eight rebounds in the win over East Carolina (Nov. 23)... Led WVU by matching a season-high with 16 points and setting new season marks in rebounds (9) and blocks (4) against Ole Miss (Dec. 4)...Registered first double-double at WVU with 14 points and 10 rebounds against Mount St. Mary's (Dec. 21)... Connected on 2-of-3 from the field and finished with four points vs. Oklahoma State (Feb. 11)...Made a critical 3-of-3 from the field (85.7%) against Kansas (Feb. 27).

Kristina King 2016-17 Game-By-Game

				Tota		3-Point	ers	Free th	rows		Rebou	nds								
Opponent	Date	gs	min	fg-fga	pct	3fg-fga	pct	ft-fta	pct	off	def	tot	avg	pf	а	t/o	blk	stl	pts	avg
CHARLESTON SOUTHER	11-12-16		19	2-6	.333	0-1	.000	4-8	.500	2	1	3	3.0	4	0	2	0	2	8	8.0
HOWARD	11-15-16		21	4-5	.800	0-0	.000	4-7	.571	4	2	6	4.5	1	0	1	1	2	12	10.0
COPPIN STATE	11-19-16		20	2-7	.286	0-0	.000	1-2	.500	1	5	6	5.0	3	0	3	0	2	5	8.3
vs North Carolina A&T	11-22-16		18	2-7	.286	0-0	.000	4-4	1.000	4	2	6	5.3	3	0	2	0	0	8	8.3
vs East Carolina	11-23-16		24	6-8	.750	0-0	.000	4-5	.800	5	3	8	5.8	2	0	0	0	2	16	9.8
vs Auburn	11-24-16		17	3-4	.750	0-0	.000	2-5	.400	1	4	5	5.7	2	0	2	0	0	8	9.5
HIGH POINT	11-27-16		10	2-3	.667	0-0	.000	0-2	.000	1	1	2	5.1	1	0	1	0	0	4	8.7
MOREHEAD STATE	11-30-16		22	7-12	.583	0-0	.000	0-4	.000	3	4	7	5.4	1	4	0	3	2	14	9.4
OLE MISS	12-4-16		28	6-7	.857	0-0	.000	4-6	.667	2	7	9	5.8	1	1	2	4	2	16	10.1
USC UPSTATE	12-10-16		19	7-9	.778	0-0	.000	2-2	1.000	3	6	9	6.1	2	1	1	0	1	16	10.7
LONGWOOD	12-17-16		25	5-7	.714	0-0	.000	1-2	.500	3	2	5	6.0	4	2	2	2	2	11	10.7
MOUNT ST. MARY'S	12-21-16		22	7-11	.636	0-1	.000	0-0	.000	6	4	10	6.3	3	2	2	0	1	14	11.0
at TCU	12-29-16	*	38	6-13	.462	0-0	.000	2-4	.500	3	2	5	6.2	1	1	1	2	2	14	11.2
at Kansas State	1-1-17	*	27	5-10	.500	0-0	.000	1-1	1.000	2	4	6	6.2	2	0	1	2	1	11	11.2
BAYLOR	1-4-17		12	2-6	.333	0-0	.000	0-2	.000	1	3	4	6.1	1	0	4	0	0	4	10.7
OKLAHOMA	1-8-17		20	2-3	.667	0-0	.000	1-2	.500	1	2	3	5.9	3	1	3	0	0	5	10.4
at Texas Tech	1-11-17		14	1-4	.250	0-0	.000	0-0	.000	0	3	3	5.7	2	1	1	1	1	2	9.9
TEXAS	1-14-17		8	0-1	.000	0-0	.000	0-0	.000	0	0	0	5.4	0	0	3	0	0	0	9.3
at Kansas	1-18-17		13	1-3	.333	0-0	.000	0-0	.000	5	3	8	5.5	2	0	1	2	1	2	8.9
at Baylor	1-21-17		25	2-6	.333	0-1	.000	2-4	.500	2	5	7	5.6	4	1	2	1	0	6	8.8
TEXAS TECH	1-25-17		15	3-6	.500	0-0	.000	0-0	.000	1	2	3	5.5	1	0	2	0	1	6	8.7
at Texas	1-29-17		27	0-7	.000	0-0	.000	0-0	.000	3	4	7	5.5	2	2	4	0	1	0	8.3
IOWA STATE	2-4-17		15	0-1	.000	0-0	.000	0-0	.000	2	2	4	5.5	2	1	0	0	1	0	7.9
at Oklahoma	2-7-17		11	0-1	.000	0-0	.000	1-2	.500	1	1	2	5.3	2	0	3	0	0	1	7.6
OKLAHOMA STATE	2-11-17		16	2-3	.667	0-0	.000	0-0	.000	1	0	1	5.2	2	1	0	0	1	4	7.5
KANSAS STATE	2-15-17		14	3-3	1.000	0-0	.000	0-0	.000	1	2	3	5.1	0	1	2	1	0	6	7.4
at Iowa State	2-18-17		12	0-2	.000	0-0	.000	0-0	.000	0	4	4	5.0	0	0	0	0	1	0	7.1
TCU	2-22-17		16	2-5	.400	0-0	.000	0-0	.000	3	0	3	5.0	3	1	1	2	0	4	7.0
at Oklahoma State	2-25-17		10	2-2	1.000	0-0	.000	0-0	.000	0	2	2	4.9	2	0	0	1	0	4	6.9
KANSAS	2-27-17		24	6-7	.857	0-1	.000	1-4	.250	2	3	5	4.9	2	1	1	0	1	13	7.1
Totals		2	562	90-169	.533	0-4	.000	34-66	.515	63	83	146	4.9	58	21	47	22	27	214	7.1

Games played: 30 Minutes/game: 18.7 Points/game: 7.1 FG Pct: 53.3 3FG Pct: 0.0 FT Pct: 51.5 Rebounds/game: 4.9 Assists/game: 0.7 Turnovers/game: 1.6 Assist/turnover ratio: 0.4 Steals/game: 0.9 Blocks/game: 0.7

Kristina King Conference Statistical Totals

			Total		3-Point		F-Throw	s		Rebo	unds								Scori	ng
Season	gp-gs	min/avg	fg-fga	pct	fg-fga	pct	ft-fta	pct	off	def	tot	avg	pf	fo	ast	to	blk	stl	pts	avg
2016-17 TOTAL		317/17.6 317/17.6		.446 .446		.000 .000		.421 .421	28 28	42 42	70 70	3.9 3.9					12 12			4.6 4.6

Kristina King Career Statistical Totals

			Total		3-Point		F-Throw	S		Rebo	unds								Scori	ng
Season	gp-gs	min/avg	fg-fga	pct	fg-fga	pct	ft-fta	pct	off	def	tot	avg	pf	fo	ast	to	blk	stl	pts	avg
2016-17 TOTAL	30-2 30-2	562/18.7 562/18.7	90-169 90-169	.533 .533		.000 .000					146 146								214 214	

King's Season Highs

Points16, 3x, last, USC Upstate (12/10/16) Minutes	
FGM 7, 3x, last, Mount St. Mary's (12/21/16) FGA	Points16, 3x, last, USC Upstate (12/10/16)
FGA	Minutes
FG% 100.0%, 2x, last, at Oklahoma St. (2/25/17) 3FGM	FGM 7, 3x, last, Mount St. Mary's (12/21/16)
3FGM	FGA13, at TCU (12/29/16)
3FGA1, 4x, last, Kansas (2/27/17) 3FG% FTM 4, 5x, last, Ole Miss (12/4/16) FTA 8, Charleston Southern (11/12/16) FT% 100.0%, 3x, last, at K-State (1/1/17) Rebounds 10, Mount St. Mary's (12/21/16) Assists 4, Morehead State (11/30/16) Turnovers 4, 2x, at Texas (1/29/17) Blocks 4, Ole Miss (12/4/16)	FG% 100.0%, 2x, last, at Oklahoma St. (2/25/17)
3FG%	3FGMN/A
FTM	3FGA1, 4x, last, Kansas (2/27/17)
FTA	3FG%N/A
FT% 100.0%, 3x, last, at K-State (1/1/17) Rebounds10, Mount St. Mary's (12/21/16) Assists	FTM 4, 5x, last, Ole Miss (12/4/16)
Rebounds10, Mount St. Mary's (12/21/16) Assists4, Morehead State (11/30/16) Turnovers4, 2x, at Texas (1/29/17) Blocks4, Ole Miss (12/4/16)	FTA
Assists4, Morehead State (11/30/16) Turnovers4, 2x, at Texas (1/29/17) Blocks4, Ole Miss (12/4/16)	FT% 100.0%, 3x, last, at K-State (1/1/17)
Turnovers	Rebounds 10, Mount St. Mary's (12/21/16)
Blocks 4, Ole Miss (12/4/16)	Assists4, Morehead State (11/30/16)
	Turnovers
Steals2, 8x, last, at TCU (12/29/16)	Blocks 4, Ole Miss (12/4/16)
	Steals2, 8x, last, at TCU (12/29/16)

King's Career Highs

Points16, 3x, last, USC Upstate (12/10/16)
Minutes
FGM 7, 3x, last, Mount St. Mary's (12/21/16)
FGA13, at TCU (12/29/16)
FG% 100.0%, 2x, last, at Oklahoma St. (2/25/17)
3FGMN/A
3FGA1, 4x, last, Kansas (2/27/17)
3FG%N/A
FTM 4, 5x, last, Ole Miss (12/4/16)
FTA
FT% 100.0%, 3x, last, at K-State (1/1/17)
Rebounds 10, Mount St. Mary's (12/21/16)
Assists4, Morehead State (11/30/16)
Turnovers
Blocks 4, Ole Miss (12/4/16)
Steals2, 8x, last, at TCU (12/29/16)

King's Double-Doubles (1)

14 pts, 10 rebs.... Mount St. Mary's (12/21/16)



ANJA MARTIN

Forward/Guard • 5-11 • So. • San Antonio, Texas • John Paul Stevens

Major: Broadcast Journalism

2016-17 Highlights: Netted a career-high eight points after making 3-of-3 from the field and 1-of-1 from behind the three-point line in a season-opening win over Charleston Southern (Nov. 12)...Scored a field goal in 11 minutes vs. Howard (Nov. 15)... Made a free throw and grabbed a rebound against Coppin State (Nov. 19)...Made a career-high two three-pointers in the span of nine minutes vs. USC Upstate (Dec. 10)...Tallied five points and grabbed three rebounds in 12 minutes against Longwood (Dec. 17)...Scored four points and corralled two rebounds at TCU (Dec. 29)...Made a field goal and grabbed a steal against Baylor (Jan. 4)...Scored a field goal in five minutes against Oklahoma (Jan. 8)...Connected on 2-of-3 from the field and finished with four points, two rebounds and an assist vs. TCU (Feb. 22)...Played seven minutes against Kansas (Feb. 27).

Anja Martin 2016-17 Game-By-Game

			Tota	al	3-Poin			Rebounds											
Opponent	Date	gs min	fg-fga	pct	3fg-fga	pct	ft-fta	pct	off	def	tot	avg	pf	а	t/o	blk	stl	pts	avg
CHARLESTON SOUTHER	11-12-16	16	3-3	1.000	1-1	1.000	1-2	.500	2	2	4	4.0	3	1	1	0	1	8	8.0
HOWARD	11-15-16	11	1-2	.500	0-1	.000	0-0	.000	1	0	1	2.5	2	0	0	0	0	2	5.0
COPPIN STATE	11-19-16	10	0-0	.000	0-0	.000	1-2	.500	1	0	1	2.0	1	0	0	0	0	1	3.7
vs North Carolina A&T	11-22-16	6	0-1	.000	0-0	.000	0-0	.000	0	0	0	1.5	3	0	0	0	1	0	2.8
vs East Carolina	11-23-16	6	0-0	.000	0-0	.000	0-0	.000	1	1	2	1.6	0	0	1	0	0	0	2.2
vs Auburn	11-24-16	1	0-0	.000	0-0	.000	0-0	.000	0	0	0	1.3	1	0	0	0	0	0	1.8
HIGH POINT	11-27-16	3	0-0	.000	0-0	.000	1-2	.500	1	0	1	1.3	0	0	0	0	0	1	1.7
MOREHEAD STATE	11-30-16	10	0-0	.000	0-0	.000	0-0	.000	0	0	0	1.1	1	1	0	0	0	0	1.5
OLE MISS	12-4-16	1	0-0	.000	0-0	.000	0-0	.000	0	1	1	1.1	1	0	0	0	0	0	1.3
USC UPSTATE	12-10-16	9	2-3	.667	2-2	1.000	0-0	.000	0	0	0	1.0	3	0	0	0	0	6	1.8
LONGWOOD	12-17-16	12	2-5	.400	0-2	.000	1-3	.333	2	1	3	1.2	2	1	1	0	1	5	2.1
MOUNT ST. MARY'S	12-21-16	9	0-0	.000	0-0	.000	0-2	.000	1	1	2	1.3	1	0	1	0	0	0	1.9
at TCU	12-29-16	11	1-1	1.000	0-0	.000	2-2	1.000	2	0	2	1.3	1	1	0	0	1	4	2.1
at Kansas State	1-1-17	10	0-1	.000	0-1	.000	0-0	.000	1	1	2	1.4	0	0	0	0	0	0	1.9
BAYLOR	1-4-17	16	1-2	.500	0-0	.000	0-2	.000	1	0	1	1.3	3	0	0	0	1	2	1.9
OKLAHOMA	1-8-17	5	1-2	.500	0-1	.000	0-1	.000	0	0	0	1.3	0	0	0	0	0	2	1.9
at Texas Tech	1-11-17	3	1-1	1.000	0-0	.000	0-1	.000	0	0	0	1.2	0	0	0	0	0	2	1.9
TEXAS	1-14-17	5	0-1	.000	0-0	.000	0-0	.000	0	0	0	1.1	0	0	0	0	0	0	1.8
at Kansas	1-18-17	4	0-0	.000	0-0	.000	0-0	.000	0	2	2	1.2	1	0	0	0	0	0	1.7
at Texas	1-29-17	6	0-0	.000	0-0	.000	0-0	.000	0	0	0	1.1	0	0	1	1	0	0	1.7
IOWA STATE	2-4-17	2	0-0	.000	0-0	.000	0-0	.000	0	0	0	1.0	1	0	0	0	0	0	1.6
OKLAHOMA STATE	2-11-17	2	0-0	.000	0-0	.000	0-0	.000	0	0	0	1.0	0	0	0	0	0	0	1.5
at Iowa State	2-18-17	3	0-1	.000	0-0	.000	0-0	.000	0	0	0	1.0	0	0	0	0	0	0	1.4
TCU	2-22-17	7	2-3	.667	0-0	.000	0-0	.000	1	1	2	1.0	0	1	0	0	0	4	1.5
at Oklahoma State	2-25-17	0	0-0	.000	0-0	.000	0-0	.000	0	0	0	1.0	0	0	0	0	0	0	1.5
KANSAS	2-27-17	7	0-0	.000	0-0	.000	0-0	.000	0	0	0	0.9	0	0	1	0	0	0	1.4
Totals		0 175	14-26	.538	3-8	.375	6-17	.353	14	10	24	0.9	24	5	6	1	5	37	1.4

Games played: 26 Minutes/game: 6.7 Points/game: 1.4 FG Pct: 53.8 3FG Pct: 37.5 FT Pct: 35.3 Rebounds/game: 0.9 Assists/game: 0.2 Turnovers/game: 0.2 Assist/turnover ratio: 0.8 Steals/game: 0.2 Blocks/game: 0.0

Anja Martin Conference Statistical Totals

			Total		3-Point		F-Throw	s		Rebo	unds								Scori	ng
Season	gp-gs	min/avg	fg-fga	pct	fg-fga	pct	ft-fta	pct	off	def	tot	avg	pf	fo	ast	to	blk	stl	pts	avg
2015-16	6-0	12/2.0	0-1	.000	0-0	.000	0-0	.000	0	0	0	0.0	3	0	0	0	0	0	0	0.0
2016-17	14-0	81/5.8	6-12	.500	0-2	.000	2-6	.333	5	4	9	0.6	6	0	2	2	1	2	14	1.0
TOTAL	20-0	93/4.7	6-13	.462	0-2	.000	2-6	.333	5	4	9	0.5	9	0	2	2	1	2	14	0.7

Anja Martin Career Statistical Totals

			Total		3-Point		F-Throw	s		Rebo	unds								Scori	ng
Season	gp-gs	min/avg	fg-fga	pct	fg-fga	pct	ft-fta	pct	off	def	tot	avg	pf	fo	ast	to	blk	stl	pts	avg
2015-16	14-0	92/6.6	2-20	.100	0-2	.000	3-4	.750	6	3	9	0.6	10	0	2	3	1	1	7	0.5
2016-17	26-0	175/6.7	14-26	.538	3-8	.375	6-17	.353	14	10	24	0.9	24	0	5	6	1	5	37	1.4
TOTAL	40-0	267/6.7	16-46	.348	3-10	.300	9-21	.429	20	13	33	0.8	34	0	7	9	2	6	44	1.1

Martin's Season Highs

v
Points 8, Charleston Southern (11/12/16)
Minutes16, 2x, last Baylor (1/4/17)
FGM3, Charleston Southern (11/12/16)
FGA 5, Longwood (12/17/16)
FG% 100.0%, 3x, last, at Texas Tech (1/11/17)
3FGM2, USC Upstate (12/10/16)
3FGA 2, Longwood (12/17/16)
3FG%100.0%, 2x, last, USC Upstate (12/10/16)
FTM 2, at TCU (12/29/16)
FTA 3, Longwood (12/17/16)
FT% 100.0%, at TCU (12/29/16)
Rebounds4, Charleston Southern (11/12/16)
Assists 1, 5x, last, at TCU (2/22/17)
Turnovers
Blocks1, at Texas (1/29/17)
Steals1, 5x, last, Baylor (1/4/17)

Martin's Career Highs

Points
Minutes16, 2x, last Baylor (1/4/17)
FGM3, Charleston Southern (11/12/16)
FGA5, 2x, last, Longwood (12/17/16)
FG%100.0%, 3x, last, at Texas Tech (1/11/17)
3FGM2, USC Upstate (12/10/16)
3FGA2, 2x, last, Longwood (12/17/16)
3FG%100.0%, 2x, last, USC Upstate (12/10/16)
FTM 3, vs. Grand Canyon (11/24/15)
FTA 4, vs. Grand Canyon (11/24/15)
FT% 100.0%, at TCU (12/29/16)
Rebounds 4, Charleston Southern (11/12/16)
Assists 2, vs. Grand Canyon (11/24/15)
Turnovers 2, vs. Grand Canyon (11/24/15)
Blocks1, 2x, last at Texas (1/29/17)
Steals1, 5x, last, Baylor (1/4/17)



TYNICE MARTIN

Guard • 5-10 • So. • Atlanta, Ga. • Southwest Atlanta Christian Academy

Major: Multidisciplinary Studies • Co-Captain • All-Big 12 First Team

2016-17 Highlights: Led West Virginia with a career-high 35 points at Oklahoma (Feb. 7), ranking as the second-best singlegame performance by a WVU sophomore ... Her 14 field goals at OU tied a school sophomore single-game record...Scored 30 points and made a career-high seven three-pointers in the win over Oklahoma State (Feb. 11)...Earned Big 12 Player of the Week Honors (Feb. 13) after becoming first Mountaineer since Meg Bulger (2005) to score 30 or more points in back-to-back games...Tallied 25 points and snatched eight rebounds in the win over TCU on Feb. 22 ... WVU is 10-1 over the last two years when she scores 20 or more points in a game...Scored 19 points, grabbed six rebounds and hit three triples at Oklahoma State (Feb. 25)...In the win over Kansas (Feb. 27), scored a team-high 17 points and grabbed six rebounds.

Tynice Martin 2016-17 Game-By-Game

CHARLESTON SOUTHER 11-12-16 * 26 7-13 538 3-7 429 0.0 0.00 0 3 3 3.0 0 2 1 0 1 17 17 HOWARD 11-15-16 * 29 7-14 .500 3-9 333 10-1 1.000 1 3 4 3.5 3 2 1 2 3 3 2 2 0 3 19 21 vs North Carolina 11-22-16 * 34 7.61 .500 9-9 1.000 0 6 6 3.6 4 2 1 0 2 16 2 2 2 0 0 2 2 3.0 0 2 2 2 0 0 2 2 3.0 0 2 2 3.0 0 2 2 3.0 0 2 2 3.0 0 2 2 3.3 2 1 1 1 1 1 1 1 1 1 1	-				Total		3-Poin	ters	Free th	rows		Rebou	inds								
HOWARD 11-15-16 * 29 7-14 .500 3-9 .333 10-10 1.000 1 3 4 3.5 3 2 1 2 3 27 22 COPPIN STATE 11-19-16 * 33 6-17 .353 1.7 .143 6-6 1.000 1 2 3 3.2 2 2 0 0 2 2 30 2 2 2 0 2 2 0 0 2 2 3 3 2 2 2 0 2 2 0 0 2 2 0 2 2 0 2 2 0 2 2 0 2 2 0 2 2 0 0 2 2 3 3 2 1 2 0 2 2 3 3 2 1 2 1 2 1 2 1 2 1 2 1 2 1 2 1 2 1 <th2< th=""> 1 <th2< th=""> 1<th>Opponent</th><th>Date</th><th>gs</th><th>min</th><th>fg-fga</th><th>pct</th><th>3fg-fga</th><th>pct</th><th>ft-fta</th><th>pct</th><th>off</th><th>def</th><th>tot</th><th>avg</th><th>pf</th><th>а</th><th>t/o</th><th>blk</th><th>stl</th><th>pts</th><th>avg</th></th2<></th2<>	Opponent	Date	gs	min	fg-fga	pct	3fg-fga	pct	ft-fta	pct	off	def	tot	avg	pf	а	t/o	blk	stl	pts	avg
COPPIN STATE 11-19-16 * 33 6-17 .143 6-6 1.000 1 2 3 .33 2 2 2 0 3 19 21 vs Noth Carolina A&T 11-22-16 * 35 9-15 .600 1-2 .500 9-9 1.000 0 2 2 3 0 0 2 28 22 vs Last Carolina 11-23-16 * 35 3-6 .500 3-4 .750 0 2 2 3 0 0 2 16 21 16 21 2 1 2 1 2 1 2 1 2 1 2 1 2 1 2 1 2 1 2 1 2 1 0 1 2 1 2 1 2 1 2 1 2 1 2 1 2 1 2 1 2 1 2 1 1 2 1 1 1 1 1 1 1 1	CHARLESTON SOUTHER	11-12-16	*	26	7-13	.538	3-7	.429	0-0	.000	0	3	3	3.0	0	2	1	0	1	17	17.0
vs North Carolina A&T 11-22-16 * 35 9-15 600 1-2 .500 9-9 1.000 0 2 2 3.0 2 3 0 0 2 2 3.0 2 3 0 0 2 2 3.0 2 3 0 0 2 2 3.0 2 3 0 0 2 2 3.0 2 3 0 0 2 2 3.0 2 2 1 0 2 1 0 2 1 0 2 1 0 2 1 0 1 1 2 1 0 1 1 1 1 1 1 1 1 1 1 1 1 1 1 1 1 1 1 1 1 1 1 1 1 1 1 1 1 1 1 1 1 1 1 1 1 1 1 1 1 1 1 1 1 1 1 <td>HOWARD</td> <td>11-15-16</td> <td>*</td> <td>29</td> <td>7-14</td> <td>.500</td> <td>3-9</td> <td>.333</td> <td>10-10</td> <td>1.000</td> <td>1</td> <td>3</td> <td>4</td> <td>3.5</td> <td>3</td> <td>2</td> <td>1</td> <td>2</td> <td>3</td> <td>27</td> <td>22.0</td>	HOWARD	11-15-16	*	29	7-14	.500	3-9	.333	10-10	1.000	1	3	4	3.5	3	2	1	2	3	27	22.0
vs East Carolina 11-23-16 * 34 7-13 .538 0.1 .000 2.2 1.000 0 6 6 3.6 4 2 1 0 2 16 21 16 21 16 21 16 21 16 21 16 21 16 21 16 21 16 21 16 21 16 21 16 21 16 21 16 21 16 21 16 21 16 21 16 21 16 21 16 21 16 21 16 21 16 21 16 21 16 21 16 21 16 21 16 21 16 21 16 21 16 21 16 21 16 21 16 21 16 21 16 21 16 21 16 21 16 21 16 21 16 21 16 21 16 21 16 21 16 21 16 21	COPPIN STATE	11-19-16	*	33	6-17	.353	1-7	.143	6-6	1.000	1	2	3	3.3	2	2	2	0	3	19	21.0
vs Auburn 11-24-16 * 39 5-14 .357 3-6 .500 3-4 .750 0 2 2 3.3 2 1 2 1 2 1 2 1 2 1 2 1 2 1 2 1 2 1 2 1 2 1 2 1 2 1 2 1 2 1 2 1 2 1 2 1 2 1 2 1 2 1 2 1 2 1 2 1 2 1 2 1 2 1 0 1 1 0 1 1 1 1 1 1 1 1 1 1 1 1 1 1 1 1 1 1 1 1 1 1 1 1 1 1 1 1 1 1 1 1 1 1 1 1 1 1 1 1 1 1 1 1 1	vs North Carolina A&T	11-22-16	*	35	9-15	.600	1-2	.500	9-9	1.000	0	2	2	3.0	2	3	0	0	2	28	22.8
HIGH POINT 11-27-16 * 33 10-20 .500 1-6 .167 0-1 .000 0 3 3 2 4 1 1 4 2 1 MOREHEAD STATE 11-30-16 * 33 7-23 .304 2-8 .250 1-1 1.000 1 5 6 3.6 1 1 2 1 0 17 22 OLE MISS 12-4-16 * 39 3-9 .33 1-4 2.6 .06 .000 1 4 5 3.8 .0 1 10 12 1 10 12 1 10 12 1 10 12 1 10 12 1 10 12 1 10 12 1 10 12 1 10 12 1 10 12 1 10 12 1 10 12 10 10 12 1 10 12 1 10 12 1 10 12 1 10 12 1	vs East Carolina	11-23-16	*	34	7-13	.538	0-1	.000	2-2	1.000	0	6	6	3.6	4	2	1	0	2	16	21.4
MOREHEAD STATE 11-30-16 * 33 7-23 .304 2-8 .250 1-1 1.000 1 5 6 3.6 1 1 2 1 0 1 7 20 OLE MISS 12-4-16 * 39 333 1.4 2.50 3.6 500 1 4 5 3.8 3 1 4 0 1 10 12 14 15 1.4 0.5 1.4 5 3.8 3 1 4 0 1 10 1 10 1 10 1 10 1 10 1 10 1 10 1 10 1 10 1 10 1 10 1 10 1 10 1 10 1 10 1 10 1 10 1 10 1 10 1 10 1 10 1 10 1 10 1 10 1 10 1 10 1 10 11 10 11 10 <t< td=""><td>vs Auburn</td><td>11-24-16</td><td>*</td><td>39</td><td>5-14</td><td>.357</td><td>3-6</td><td>.500</td><td>3-4</td><td>.750</td><td>0</td><td>2</td><td>2</td><td>3.3</td><td>2</td><td>1</td><td>2</td><td>1</td><td>2</td><td>16</td><td>20.5</td></t<>	vs Auburn	11-24-16	*	39	5-14	.357	3-6	.500	3-4	.750	0	2	2	3.3	2	1	2	1	2	16	20.5
OLE MISS 12-4-16 * 39 3.99 .333 1.4 250 3.6 .500 1 4 5 3.8 3 1 4 0 1 10 15 USC UPSTATE 12-10-16 * 31 5-12 .417 3.6 .500 1 4 5 3.8 3 1 0 2 14 15 3.8 3 1 0 1 21 14 15 3.8 3 1 4 0 1 1 0 1 1 1 0 1 1 1 0 1 1 1 0 1 1 1 1 1 1 1 0 1 1 1 1 1 1 1 1 1 1 1 1 1 1 1 1 1 1 1 1 1 1 1 1 1 1 1 1 1 1 1 1 1 1 1 1 1 1 1<	HIGH POINT	11-27-16	*	33	10-20	.500	1-6	.167	0-1	.000	0	3	3	3.3	2	4	1	1	4	21	20.6
USC UPSTATE 12-10-16 * 31 5-12 .417 3-6 .500 1-4 .250 1 4 5 3.9 0 3 1 0 2 14 12 LONGWOOD 12-17-16 * 28 9-18 .500 3.8 .375 0.0 0.00 1 5 6 4.1 1 7 1 0.1 1 21 16 MOUNT ST. MARY'S 12-21-16 * 31 7.17 .412 0.6 0.00 2.4 .500 0 4 4 1.1 2 0 1 16 16 16 16 16 16 16 16 16 16 16 14 2.3 0.67 5.6 6833 0 2 2 1.0 0 2 11 17 0KLAHOMA 1-8-17 * 36 5-12 .417 3-9 .333 1-2 2.000 0 1 11 1 0 0 2 11 17 1 1 18 37 <t< td=""><td>MOREHEAD STATE</td><td>11-30-16</td><td>*</td><td>33</td><td>7-23</td><td>.304</td><td>2-8</td><td>.250</td><td>1-1</td><td>1.000</td><td>1</td><td>5</td><td>6</td><td>3.6</td><td>1</td><td>1</td><td>2</td><td>1</td><td>0</td><td>17</td><td>20.1</td></t<>	MOREHEAD STATE	11-30-16	*	33	7-23	.304	2-8	.250	1-1	1.000	1	5	6	3.6	1	1	2	1	0	17	20.1
LONGWOOD 12-17-16 * 28 9-18 .500 3.8 .375 0.0 .000 1 5 6 4.1 1 7 1 0 1 21 16 MOUNT ST. MARY'S 12-21-16 * 31 7-17 .412 0.6 000 2.4 .500 0 4 4 1.1 2 0 1 16 16 16 16 16 16 16 16 16 16 16 16 16 16 16 16 16 16 16 16 16 16 16 16 16 16 16 16 16 16 16 16 16 16 16 16 16 16 16 16 16 16 16 16 16 16 16 16 16 16 16 16 16 16 16 16 16 16 16 16 16 16 16 16 16 16 16 16 16 16 16 <	OLE MISS	12-4-16	*	39	3-9	.333	1-4	.250	3-6	.500	1	4	5	3.8	3	1	4	0	1	10	19.0
MOUNT ST. MARY'S 12-21-16 * 31 7.17 .412 0.6 .000 2.4 .500 0 4 4 1.1 1 2 0 1 1 6 16 21 16 18 17 .412 3-10 .300 2.4 .500 0 4 4 1.1 1 2 0 1 1 6 12 17 .412 3-10 .303 1.2 .500 0 0 3.8 1 6 2 1 17 .412 3-10 .303 1.2 .500 0 0 3.8 1 6 2 1 17 .412 .40 .333 1.2 .500 0 1 1 1 0 2 0 1 1 1 2 0 1 1 1 2 0 1 1 1 2 0 1 1 2 0 1 1 1 2 0 1 1 1 2 1 1 1 2	USC UPSTATE	12-10-16	*	31	5-12	.417	3-6	.500	1-4	.250	1	4	5	3.9	0	3	1	0	2	14	18.5
at TCU 12-29-16 * 40 7.17 .412 3.10 .300 4.6 .667 0 4 4 .1 2 5 0 1 6 21 16 at Kansas State 1.1-17 * 38 5-12 .417 3.9 .333 1.2 .500 0 0 0 3.8 1 6 2 0 3 1.4 16 BAYLOR 1.4-17 * 36 2-14 .143 2.3 .667 5.6 .833 0 2 2 3.7 0 2 1 0 4 6 1.2 1.8 1.7 7 .22 1.000 0 1 1.4 1 3 0 0 3 3.4 1 1 2 1.6 1.4 1.7 7 .429 2.2 1.000 0 3 3.4 1 1.4 1.4 7 .4 3.4 3 0 2 1.8 1.1 .7 .7 .7 .7 .7 .7 .7 <td>LONGWOOD</td> <td>12-17-16</td> <td>*</td> <td>28</td> <td>9-18</td> <td>.500</td> <td>3-8</td> <td>.375</td> <td>0-0</td> <td>.000</td> <td>1</td> <td>5</td> <td>6</td> <td>4.1</td> <td>1</td> <td>7</td> <td>1</td> <td>0</td> <td>1</td> <td>21</td> <td>18.7</td>	LONGWOOD	12-17-16	*	28	9-18	.500	3-8	.375	0-0	.000	1	5	6	4.1	1	7	1	0	1	21	18.7
at Kansas State 1-1-17 * 38 5-12 .417 3-9 .333 1-2 .500 0 0 0 3.8 1 6 2 0 3 14 14 BAYLOR 1-4-17 * 36 2-14 .143 2-3 .667 5-6 .633 0 2 2 3.7 0 2 1 0 2 1 1 3 0 2 2 3.7 0 2 1 0 2 1 1 3 0 2 1 0 4 6 1 2 1 0 2 1 0 2 1 0 1 1 3 0 1 1 1 0 0 3 1 1 1 0 1 1 1 3 0 1 3 1 1 1 1 1 1 1 1 1 1 1 1 1 1 1 1 1 1 1 1 1 1 <td>MOUNT ST. MARY'S</td> <td>12-21-16</td> <td>*</td> <td>31</td> <td>7-17</td> <td>.412</td> <td>0-6</td> <td>.000</td> <td>2-4</td> <td>.500</td> <td>0</td> <td>4</td> <td>4</td> <td>4.1</td> <td>1</td> <td>2</td> <td>0</td> <td>1</td> <td>1</td> <td>16</td> <td>18.5</td>	MOUNT ST. MARY'S	12-21-16	*	31	7-17	.412	0-6	.000	2-4	.500	0	4	4	4.1	1	2	0	1	1	16	18.5
BAYLOR 1-4-17 * 36 2-14 .143 2-3 .667 5-6 .833 0 2 2 3.7 0 2 1 0 2 1 1 2.1 1 1 7 OKLAHOMA 1-8-17 * 40 6-13 .462 4-7 .571 2-2 1.000 0 11 11 4.1 0 4 6 1 2 18 17 at Texas Tech 1-11-17 * 38 6-14 .429 3-7 .429 2-2 1.000 0 5 5 4.1 1 3 0 0 1 1 1 3 0 1 1 1 3 0 1 1 1 0 1 1 1 1 1 1 1 1 1 1 1 1 1 1 1 1 1 1 1 1 1 1 1 1 1 1 1 1 1 1 1 1 1<	at TCU	12-29-16	*	40	7-17	.412	3-10	.300	4-6	.667	0	4	4	4.1	2	5	0	1	6	21	18.7
OKLAHOMA 1-8-17 * 40 6-13 .462 4-7 .571 2-2 1.000 0 11 11 4.1 0 4 6 1 2 1.8 17 at Texas Tech 1.11-17 * 38 6-14 .429 3-7 .429 2-2 1.000 0 3 3 4.1 1 3 0 0 3 17 17 TEXAS 1.14-17 * 37 6-11 .545 1.1 1.000 1-2 .500 0 5 5 4.1 1 2 1 0 1 1 4 5 4.2 4 0 2 1 1 4 5 4.1 1 4 3 0 2 18 17 3 4.11 3.4 4 3 0 2 18 17 1 4 5 4.1 0 0 3 11 1.00 <	at Kansas State	1-1-17	*	38	5-12	.417	3-9	.333	1-2	.500	0	0	0	3.8	1	6	2	0	3	14	18.4
at Texas Tech 1-11-17 * 38 6-14 .429 3.7 .429 2.2 1.000 0 3 3 .4.1 1 3 0 0 3 17 17 TEXAS 1-14-17 * 37 6-11 .545 1-1 1.000 1-2 .500 0 5 5 4.1 1 2 0 0 3 21 17 17 TEXAS 1-14-17 * 36 5-20 .250 2.4 .500 9-12 .750 1 4 5 4.2 4 0 2 0 3 21 17 1 at Raylor 1-21-17 36 5-20 2.4 .500 9-12 .750 1 4 5 4.1 0 0 2 1 8 17 7 at Baylor 1-21-17 38 4-11 .364 1-4 .250 2-2 1.000 1 4 5 4.1 0 0 3 11 17 at Ta texas 1-29-17 36 2	BAYLOR	1-4-17	*	36	2-14	.143	2-3	.667	5-6	.833	0	2	2	3.7	0	2	1	0	2	11	17.9
TEXAS 1-14-17 * 37 6-11 .545 1-1 1.000 1-2 .500 0 5 5 4.1 1 2 1 0 1 14 17 at Kansas 1.18-17 * 36 5-20 250 2.4 500 9-12 7.70 1 4 5 4.2 4 0 2 0 3 21 17 at Baylor 1.21-17 * 39 7-21 .333 1-6 .167 3.3 1.000 2 1 3 4.1 3 4 3 0 0 1 4 5 4.2 4 0 0 0 1 1 4 3 4.3 3 2 1.8 11 1 4 0 0 0 3 1 1 4.5 4.1 0 0 0 8 17 1 1 4 5 3.0 0 1 1 3 1 1 13 16 11 1 1 1	OKLAHOMA	1-8-17	*	40	6-13	.462	4-7	.571	2-2	1.000	0	11	11	4.1	0	4	6	1	2	18	17.9
at Kansas 1-18-17 * 36 5-20 2.50 2-4 .500 9-12 .750 1 4 5 4.2 4 0 2 0 3 2 18 17 at Baylor 1-21-17 * 39 7-21 .333 1-6 .167 3-3 1.000 2 1 3 4.1 3 4 3 0 2 18 17 TEXAS TECH 1-25-17 * 38 4-11 .364 1-4 4.250 2-2 1 1 4 5 4.1 0 4 0 1 1 4 0 1 2 0 0 0 3 11 1 1 1 0 4 0 0 0 0 0 1 1 1 0 1 1 4 0 1 1 0 1 1 1 0 1 1 1 1 1 1 1 1 1 1 1 1 1 1 1<	at Texas Tech	1-11-17	*	38	6-14	.429	3-7	.429	2-2	1.000	0	3	3	4.1	1	3	0	0	3	17	17.8
at Baylor 1-21-17 * 39 7-21 .333 1-6 .167 3-3 1.000 2 1 3 4.1 3 4 3 0 2 18 17 TEXAS TECH 1-25-17 * 38 4-11 .364 1-4 .250 2-2 1.000 1 4 5 4.1 0 0 3 11 17 texas 1-29-17 * 36 2-10 .200 0.1 .000 4-6 .667 0 1 4 0 0 3 11 17 IOWA STATE 2-4-17 * 33 5-18 .278 0-6 0.00 3 4 1.0 1 2 0 0 0 1 13 14 13 14 104 14 2 0 0 0 1 13 14 104 14 14 0 1 13 16 17 13 14 10 0 2 1 13 14 104 14 10	TEXAS	1-14-17	*	37	6-11	.545	1-1	1.000	1-2	.500	0	5	5	4.1	1	2	1	0	1	14	17.6
ar Labyon 12111 30 1-21 30 1-21 30 1-0 4 5 4 1 0 4 5 1 0 4 5 4 1 0 0 3 11 17 at Texas 1-29-17 * 36 2-10 200 0-1 .000 4-6 .667 0 1 1 4.0 0 0 3 1 17 at Texas 1-29-17 * 36 2-10 .200 0-1 .000 4-6 .667 0 1 1 4.0 1 2 0 0 0 8 17 13 16 at Oklahoma 2-7-17 * 48 14-24 .583 6-8 .750 1-1 1.000 1 7 8 4.2 2 2 0 0 3 3 4.1 2 2 2 0 0 3 1 17 3 3 4 1 3 1 3 1 3 1 13	at Kansas	1-18-17	*	36	5-20	.250	2-4	.500	9-12	.750	1	4	5	4.2	4	0	2	0	3	21	17.8
Incomposition 129-17 30 2+17 .500 144 .200 1 1 0 1 1 4 0 1 1 0 1 1 1 1 0 0 0 8 17 IOWA STATE 2-4-17 * 33 5-18 278 0-6 .000 3-4 .750 0 3 3 4.0 1 5 3 0 1 13 16 IOWA STATE 2-4-17 * 33 5-18 2.78 0-6 .000 3-4 .750 0 3 3 4.0 1 5 3 0 1 13 16 AtlAhoma 2.7-17 * 48 14-24 .583 6-8 .750 1.1 1.000 0 5 5 4.0 2 0 0 30 1 13 16 KANSAS STATE 2-15-17 33 2-6 .000 0-0 .000 0 3 3 4.1 2 2 2 0 3	at Baylor	1-21-17	*	39	7-21	.333	1-6	.167	3-3	1.000	2	1	3	4.1	3	4	3	0	2	18	17.8
IOWA STATE 2.4-17 * 33 5-18 .278 0.6 .000 3.4 .750 0 3 3 4.0 1 5 3 0 1 13 16 at Oklahoma 2.7-17 * 48 14-24 .583 6.8 .750 1.1 1.000 0 5 5 4.0 2 0 2 1 1 3.5 17 OKLAHOMA STATE 2.11-17 * 35 11-22 .500 7-10 .700 1.1 1.000 1 7 8 4.2 2 2 0 0 30 16 KANSAS STATE 2.15-17 * 36 5-18 .278 1.4 .250 4.4 1.000 0 2 0 3 0 0 15 17 at lowa State 2.18-17 * 36 5-18 .278 1.4 .250 4.4 1.000 0 2 2	TEXAS TECH	1-25-17	*	38	4-11	.364	1-4	.250	2-2	1.000	1	4	5	4.1	0	4	0	0	3	11	17.5
at Oklahoma 2-7-17 * 48 14-24 .583 6-8 .750 1-1 1.000 0 5 5 4.0 2 0 2 1 1 35 17 OKLAHOMA STATE 2-11-17 * 35 11-22 .500 7-10 .700 1-1 1.000 1 7 8 4.2 2 2 0 0 30 16 KANSAS STATE 2-15-17 * 33 2-6 .333 0-2 .000 0-0 .000 0 3 3 4.1 2 0 2 0 1 5 17 at lowa State 2-18-17 * 36 5-18 .278 1-4 250 4.4 1.000 0 2 2 0 0 15 17 TCU 2-22-17 * 36 10-21 .476 2-6 .333 3-4 .750 0 8 8 4.2 3 1 4 0 1 25 17 125 17 125 <td< td=""><td>at Texas</td><td>1-29-17</td><td>*</td><td>36</td><td>2-10</td><td>.200</td><td>0-1</td><td>.000</td><td>4-6</td><td>.667</td><td>0</td><td>1</td><td>1</td><td>4.0</td><td>1</td><td>2</td><td>0</td><td>0</td><td>0</td><td>8</td><td>17.0</td></td<>	at Texas	1-29-17	*	36	2-10	.200	0-1	.000	4-6	.667	0	1	1	4.0	1	2	0	0	0	8	17.0
OKLAHOMA STATE 2-11-17 * 35 11-22 .500 7-10 .700 1-1 1.000 1 7 8 4.2 2 2 2 0 0 30 1E KANSAS STATE 2-15-17 * 33 2-6 .333 0-2 .000 0-0 .000 0 3 3 4.1 2 0 2 0 3 4 17 at lowa State 2-18-17 * 36 5-18 .278 1-4 .250 4-4 1.000 0 2 4 0 0 3 0 1 5 1 1 1 1 1 0 0 0 0 1 5 1 1 1 1 1 1 1 1 1 1 1 1 1 1 1 1 1 1 1 1 1 1 1 1 1 1 1	IOWA STATE	2-4-17	*	33	5-18	.278	0-6	.000	3-4	.750	0	3	3	4.0	1	5	3	0	1	13	16.9
KANSAS STATE 2-15-17 * 33 2-6 .333 0-2 .000 0.0 .000 0 3 3 4.1 2 0 2 0 3 4 17 at lowa State 2-18-17 * 36 5-18 278 1-4 250 4.4 1.000 0 2 2 4.0 2 0 3 0 0 15 17 TCU 2-22-17 * 36 10-21 .476 2-6 .333 3-4 .750 0 8 4.2 3 1 4 0 1 25 14 125 14 125 14 1 1 1 1 1 1 1 1 1 2 1 1 0 1 25 1 1 0 1 2 1 1 0 1 1 1 1 1 1 1 1 1 1	at Oklahoma	2-7-17	*	48	14-24	.583	6-8	.750	1-1	1.000	0	5	5	4.0	2	0	2	1	1	35	17.6
at Iowa State 2-18-17 * 36 5-18 .278 1-4 .250 4.4 1.000 0 2 2 4.0 2 0 3 0 0 15 17 TCU 2-22-17 * 36 10-21 .476 2-6 .333 3.4 .750 0 8 8 4.2 3 1 4 0 1 25 17 at Oklahoma State 2-25-17 * 37 7-17 .412 3-8 .375 2-2 1.000 0 6 6 4.2 3 1 3 0 2 19 17 KANSAS 2-27-17 * 37 6-15 .400 1-3 .333 4.4 1.000 1 5 6 4.3 2 1 4 0 1 17 17 17 17 17 17 17 17 17 17 17 17 17 17 17 17 17 17 17 17 17 17 17 17 <td>OKLAHOMA STATE</td> <td>2-11-17</td> <td>*</td> <td>35</td> <td>11-22</td> <td>.500</td> <td>7-10</td> <td>.700</td> <td>1-1</td> <td>1.000</td> <td>1</td> <td>7</td> <td>8</td> <td>4.2</td> <td>2</td> <td>2</td> <td>2</td> <td>0</td> <td>0</td> <td>30</td> <td>18.1</td>	OKLAHOMA STATE	2-11-17	*	35	11-22	.500	7-10	.700	1-1	1.000	1	7	8	4.2	2	2	2	0	0	30	18.1
TCU 2-22-17 * 36 10-21 .476 2-6 .333 3-4 .750 0 8 8 4.2 3 1 4 0 1 25 17 at Oklahoma State 2-25-17 * 37 7-17 .412 3-8 .375 2-2 1.000 0 6 6 4.2 3 1 3 0 2 19 17 KANSAS 2-27-17 * 37 6-15 .400 1-3 .333 4-4 1.000 1 5 6 4.3 2 1 4 0 1 17 17	KANSAS STATE	2-15-17	*	33	2-6	.333	0-2	.000	0-0	.000	0	3	3	4.1	2	0	2	0	3	4	17.6
at Oklahoma State 2-25-17 * 37 7-17 .412 3-8 .375 2-2 1.000 0 6 6 4.2 3 1 3 0 2 19 17 KANSAS 2-27-17 * 37 6-15 .400 1-3 .333 4-4 1.000 1 5 6 4.3 2 1 4 0 1 17 17	at Iowa State	2-18-17	*	36	5-18	.278	1-4	.250	4-4	1.000	0	2	2	4.0	2	0	3	0	0	15	17.5
KANSAS 2-27-17 * 37 6-15 .400 1-3 .333 4-4 1.000 1 5 6 4.3 2 1 4 0 1 17 17	TCU	2-22-17	*	36	10-21	.476	2-6	.333	3-4	.750	0	8	8	4.2	3	1	4	0	1	25	17.8
	at Oklahoma State	2-25-17	*	37	7-17	.412	3-8	.375	2-2	1.000	0	6	6	4.2	3	1	3	0	2	19	17.8
Totals 30 1064 192-469 .409 61-169 .361 88-110 .800 12 117 129 4.3 51 72 54 9 56 533 17	KANSAS	2-27-17	*	37	6-15	.400	1-3	.333	4-4	1.000	1	5	6	4.3	2	1	4	0	1	17	17.8
	Totals		30	1064	192-469	.409	61-169	.361	88-110	.800	12	117	129	4.3	51	72	54	9	56	533	17.8

Games played: 30 Minutes/game: 35.5 Points/game: 17.8 FG Pct: 40.9 3FG Pct: 36.1 FT Pct: 80.0 Rebounds/game: 4.3 Assists/game: 2.4 Turnovers/game: 1.8 Assist/turnover ratio: 1.3 Steals/game: 1.9 Blocks/game: 0.3

Tynice Martin Conference Statistical Totals

			Total		3-Point		F-Throw	F-Throws			Rebounds								Scori	ing
Season	gp-gs	min/avg	fg-fga	pct	fg-fga	pct	ft-fta	pct	off	def	tot	avg	pf	fo	ast	to	blk	stl	pts	avg
2015-16	18-0	442/24.6	79-208	.380	21-76	.276	22-22	1.000	8	37	45	2.5	17	0	29	23	3	24	201	11.2
2016-17	18-18	673/37.4	110-284	.387	40-99	.404	51-63	.810	6	74	80	4.4	30	0	42	38	3	34	311	17.3
TOTAL	36-18	1115/31.0	189-492	.384	61-175	.349	73-85	.859	14	111	125	3.5	47	0	71	61	6	58	512	14.2

Tynice Martin Career Statistical Totals

			Total	1	3-Point		F-Throw		Rebo	ounds								Scori	ing	
Season	gp-gs	min/avg	fg-fga	pct	fg-fga	pct	ft-fta	pct	off	def	tot	avg	pf	fo	ast	to	blk	stl	pts	avg
2015-16	35-0	828/23.7	140-347	.403	28-110	.255	54-67	.806	19	93	112	3.2	46	0	54	52	7	34	362	10.3
2016-17	30-30	1064/35.5	192-469	.409	61-169	.361	88-110	.800	12	117	129	4.3	51	0	72	54	9	56	533	17.8
TOTAL	65 30	1892/29.1	332-816	.407	89-279	310	142-177	802	31	210	2/11	37	07	0	126	106	16	an	805	13.8

Martin's Double-Doubles (1)

18 pts, 11 rebs.....Oklahoma (1/8/17)

Martin's Season Highs

	•
Points	
Minutes	
FGM	
FGA	
FG%	
3FGM	
3FGA	
3FG%	
FTM	
FTA	12, at Kansas (1/18/17)
FT%	100.0%, 14x, last, Kansas (2/27/17)
Rebounds	11, Oklahoma (1/8/17)
Assists	
Turnovers	
Blocks	2, Howard (11/15/16)
Steals	

Martin's Career Highs

· · · · · · · · · · · · · · · · · · ·
Points
Minutes
FGM14, at Oklahoma (2/7/17)
FGA24, at Oklahoma (2/7/17)
FG%
3FGM 4, 2x, last, Oklahoma (1/8/17)
3FGA10, at TCU (12/29/16)
3FG%100.0%, 5x, last, Texas (1/14/17)
FTM 10, Howard (11/15/16)
FTA 12, at Kansas (1/18/17)
FT% 100.0%, 27x, last, Kansas (2/27/17)
Rebounds 11, Oklahoma (1/8/17)
Assists 7, Longwood (12/17/16)
Turnovers
Blocks2, Howard (11/15/16)
Steals6, at TCU (12/29/16)

Martin's 20-Point Games (9)

20	Oklahoma State (2/27)16	(ئ
20	Kansas State (3/5/16	5)
	Howard (11/15/16	
	vs. North Carolina A&T (11/22/16	
21	High Point (11/27/16	5)
	Longwood (12/17/16	
21	at TCU (12/29/16	5)
	at Kansas (1/18/17	
25	TCU (2/22/17	ľ)
		ć

Martin's 30-Point Games (2) 35.....at Oklahoma (2/7/17)

35	at Okianoma (2/7/17)
30	Oklahoma State (2/11/17)



KRYSTALINE McCUNE

Forward • 6-4• Fr. • Louisville, Ky.• duPont Manual

Major: Multidisciplinary Studies • Big 12 Commissioner's Honor Roll

Prior to WVU: Averaged 9.5 points and 8.9 rebounds and shot 50 percent from the field as a senior...Led the Crimsons to a 21-8 record, a Region 7 title and a Kentucky Sweet 16 appearance....Named to the Louisville Courier Journal's All-State Girls Basketball First Team...Region 7 Player of the Year...Listed as a candidate for the 2016 Miss Kentucky Basketball Award... Tabbed a 2016 Kentucky East-West All-Star...Nominee for the 2016 McDonald's All-American Game...Suffered a knee injury in the Sweet 16 game versus Murray in spring 2016...As a junior, averaged 10.0 points and 8.6 rebounds...Named second team All-State by the Lexington Herald-Leader in 2015...Garnered 2015 Louisville Courier Journal's Third Team All-State honors... Ranked as the No. 15 best player in her position by ESPN HoopGurlz.

Krystaline McCune 2016-17 Game-By-Game

McCune's Season Highs

Points
Minutes
FGM
FGA
FG%
3FGM
3FGA
3FG%
FTM
FTA
FT%
Rebounds
Assists
Turnovers
Blocks
Steals

McCune's Career Highs

Debut
Points
Minutes
FGM
FGA
FG%
3FGM
3FGA
3FG%
FTM
FTA
FT%
Rebounds
Assists
Turnovers
Blocks
Steals

Krystaline McCune Conference Statistical Totals

Krystaline McCune Career Statistical Totals

35



LANAY MONTGOMERY

Center • 6-5 • Sr. • Pittsburgh, Pa. • Academy of the Holy Cross

Bachelor's: Psychology • Graduate School: Communications Studies • Co-Captain • Academic All-Big 12 First Team • Big 12 DII-Defensive Team • All-Big 12 Honorable Mention

2016-17 Highlights: Scored the go-ahead layup with 12 seconds remaining against Auburn (Nov. 24), finishing with 13 points, five rebounds and three blocks...NCAA Weekly Starting Five (Dec. 7)...Grabbed nine rebounds and scored eight points at Kansas State (Jan. 1)...Senior CLASS Award candidate...Became first Mountaineer since Maria Tchobanova (1999) to reach 19 or more career double-doubles with 15 points and 10 rebounds, while blocking three shots at Iowa State (Feb. 18)...In limited play due to foul trouble, scored five points and grabbed three rebounds in 17 minutes against TCU (Feb. 22)...Pulled down nine rebounds, scored seven points and blocked four shots against Kansas on Senior Night (Feb. 27).

Lanay Montgomery 2016-17 Game-By-Game

				Tota	d l	3-Point	ers	Free th	rows		Rebou	nds	- 1							
Opponent	Date	gs	min	fg-fga	pct	3fg-fga	pct	ft-fta	pct	off	def	tot	avg	pf	а	t/o	blk	stl	pts	avg
CHARLESTON SOUTHER	11-12-16	*	21	7-7	1.000	0-0	.000	3-4	.750	7	11	18	18.0	1	1	4	1	0	17	17.0
HOWARD	11-15-16	*	20	2-10	.200	0-0	.000	3-4	.750	7	6	13	15.5	3	1	3	2	0	7	12.0
COPPIN STATE	11-19-16	*	21	3-5	.600	0-0	.000	1-2	.500	5	2	7	12.7	1	0	2	7	0	7	10.3
vs North Carolina A&T	11-22-16	*	11	1-1	1.000	0-0	.000	2-2	1.000	1	6	7	11.3	4	0	3	3	0	4	8.8
vs East Carolina	11-23-16	*	9	1-3	.333	0-0	.000	2-2	1.000	1	2	3	9.6	4	1	2	0	0	4	7.8
vs Auburn	11-24-16	*	22	6-8	.750	0-0	.000	1-2	.500	2	3	5	8.8	4	1	1	3	0	13	8.7
HIGH POINT	11-27-16	*	31	6-9	.667	0-0	.000	3-4	.750	6	8	14	9.6	1	3	5	5	2	15	9.6
MOREHEAD STATE	11-30-16	*	25	10-11	.909	0-0	.000	3-4	.750	7	11	18	10.6	1	0	3	6	0	23	11.3
OLE MISS	12-4-16	*	14	3-3	1.000	0-0	.000	2-4	.500	2	3	5	10.0	5	1	2	2	0	8	10.9
USC UPSTATE	12-10-16	*	22	8-9	.889	0-0	.000	0-0	.000	4	6	10	10.0	0	2	0	5	0	16	11.4
LONGWOOD	12-17-16	*	17	9-9	1.000	0-0	.000	1-2	.500	3	5	8	9.8	0	1	1	3	0	19	12.1
MOUNT ST. MARY'S	12-21-16	*	22	7-9	.778	0-0	.000	2-2	1.000	1	9	10	9.8	0	0	0	5	0	16	12.4
at TCU	12-29-16	*	21	3-3	1.000	0-0	.000	2-2	1.000	3	8	11	9.9	4	0	4	5	0	8	12.1
at Kansas State	1-1-17	*	25	3-6	.500	0-0	.000	2-2	1.000	4	5	9	9.9	4	1	4	1	1	8	11.8
BAYLOR	1-4-17	*	35	4-10	.400	0-0	.000	3-5	.600	2	2	4	9.5	2	1	0	4	0	11	11.7
OKLAHOMA	1-8-17	*	35	8-12	.667	0-0	.000	0-0	.000	6	8	14	9.8	3	2	5	4	4	16	12.0
at Texas Tech	1-11-17	*	31	9-12	.750	0-0	.000	0-0	.000	1	6	7	9.6	3	0	3	3	0	18	12.4
TEXAS	1-14-17	*	38	5-8	.625	0-0	.000	2-2	1.000	6	8	14	9.8	4	2	6	3	1	12	12.3
at Kansas	1-18-17	*	36	6-8	.750	0-0	.000	3-4	.750	2	11	13	10.0	4	0	5	6	0	15	12.5
at Baylor	1-21-17	*	21	1-3	.333	0-0	.000	0-0	.000	2	3	5	9.8	4	1	1	2	0	2	12.0
TEXAS TECH	1-25-17	*	33	9-14	.643	0-0	.000	3-3	1.000	2	7	9	9.7	1	2	5	3	0	21	12.4
at Texas	1-29-17	*	28	4-5	.800	0-0	.000	3-4	.750	1	4	5	9.5	3	0	3	1	1	11	12.3
IOWA STATE	2-4-17	*	25	2-4	.500	0-0	.000	1-6	.167	5	4	9	9.5	2	0	2	1	0	5	12.0
at Oklahoma	2-7-17	*	19	4-6	.667	0-0	.000	2-3	.667	4	5	9	9.5	5	0	4	0	0	10	11.9
OKLAHOMA STATE	2-11-17	*	29	1-4	.250	0-0	.000	0-0	.000	1	5	6	9.3	2	1	1	1	1	2	11.5
KANSAS STATE	2-15-17	*	23	6-8	.750	0-0	.000	0-0	.000	6	6	12	9.4	4	1	2	1	1	12	11.5
at Iowa State	2-18-17	*	33	6-9	.667	0-0	.000	3-4	.750	3	7	10	9.4	1	2	1	3	1	15	11.7
TCU	2-22-17	*	17	2-2	1.000	0-0	.000	1-2	.500	1	2	3	9.2	3	1	1	0	0	5	11.4
at Oklahoma State	2-25-17	*	32	3-6	.500	0-0	.000	3-3	1.000	2	4	6	9.1	3	1	3	1	2	9	11.3
KANSAS	2-27-17	*	19	1-2	.500	0-0	.000	5-6	.833	2	7	9	9.1	3	0	1	4	1	7	11.2
Totals		30	735	140-206	.680	0-0	.000	56-78	.718	99	174	273	9.1	79	26	77	85	15	336	11.2

Games played: 30 Minutes/game: 24.5 Points/game: 11.2 FG Pct: 68.0 FT Pct: 71.8

Rebounds/game: 9.1 Assists/game: 0.9 Turnovers/game: 2.6 Assist/turnover ratio: 0.3 Steals/game: 0.5 Blocks/game: 2.8

Lanay Montgomery Conference Statistical Totals

			Total		3-Point		F-Throw	/S		Rebo	ounds								Scori	ng
Season	gp-gs	min/avg	fg-fga	pct	fg-fga	pct	ft-fta	pct	off	def	tot	avg	pf	fo	ast	to	blk	stl	pts	avg
2013-14	11-0	30/2.7	2-3	.667	0-0	.000	1-7	.143	3	4	7	0.6	3	0	0	5	1	1	5	0.5
2014-15	18-17	427/23.7	26-63	.413	0-0	.000	10-29	.345	59	79	138	7.7	48	1	5	32	59	12	62	3.4
2015-16	18-18	427/23.7	54-93	.581	0-0	.000	25-34	.735	35	98	133	7.4	48	0	3	43	46	9	133	7.4
2016-17	18-18	500/27.8	77-122	.631	0-0	.000	33-46	.717	53	102	155	8.6	55	1	15	51	43	13	187	10.4
TOTAL	65-53	1384/21.3	159-281	.566	0-0	.000	69-116	.595	150	283	433	6.7	154	2	23	131	149	35	387	6.0

Lanay Montgomery Career Statistical Totals

			Total		3-Point		F-Throw	/S	Rebounds								Scori	ing		
Season	gp-gs	min/avg	fg-fga	pct	fg-fga	pct	ft-fta	pct	off	def	tot	avg	pf	fo	ast	to	blk	stl	pts	avg
2013-14	24-0	139/5.8	14-23	.609	0-0	.000	13-29	.448	16	31	47	2.0	20	0	2	18	10	2	41	1.7
2014-15	38-37	875/23.0	68-140	.486	0-0	.000	20-51	.392	111	183	294	7.7	102	4	8	70	124	28	156	4.1
2015-16	35-35	852/24.3	116-197	.589	0-0	.000	55-81	.679	85	199	284	8.1	90	1	9	78	97	22	287	8.2
2016-17	30-30	735/24.5	140-206	.680	0-0	.000	56-78	.718	99	174	273	9.1	79	2	26	77	85	15	336	11.2
TOTAL	127-102	2601/20.5	338-566	.597	0-0	.000	144-239	.603	311	587	898	7.1	291	7	45	243	316	67	820	6.5

Montgomery's Double-Doubles (19)

10 pts, 12 rebs Coppin State (12/6/14) 15 pts, 14 rebs vs. Marshall (12/20/14) 12 pts, 17 rebs No. 5 Baylor (1/10/15) 12 pts, 18 rebs Morehead State (12/2/15) 13 pts, 12 rebs vs. Marshall (12/13/15) 13 pts, 10 rebs vs. Indiana (12/21/15) 14 pts, 17 rebs Kansas (1/16/16) 17 pts, 10 rebs kansas (1/16/16) 17 pts, 10 rebs karsas (1/2/21/15)	17 pts, 18 rebs Charleston Southern (11/12/16) 15 pts, 14 rebs
--------------------------------------------------------------------------------------------------------------------------------------------------------------------------------------------------------------------------------------------------------------------------------------------------------------------------------------------------------------------------------------------------------------------------------------------------------------------------	-------------------------------------------------------------------

~~	MOUNTAINEER
36	WOMEN'S BASKETBALL
00	

Points	
Minutes	
FGM	10, Morehead State (11/30/16)
	14, Texas Tech (1/25/17)
FG%	100.0%, 6x, last, at TCU (2/22/17)
3FGM	N/A
3FGA	N/A
3FG%	N/A

Montgomery's Season Highs

FTM	5, Kansas (2/27/17)
FTA	6, Kansas (2/27/17)
FT% 100.0%, 8x, last	, at Oklahoma State (2/25/17)
Rebounds 18, 2x, last,	Morehead State (11/30/16)
Assists	.3, High Point (11/27/16)
Turnovers	6, Texas (1/14/17)
Blocks	7, Coppin St. (11/19/16)
Steals	4, Oklahoma (1/8/17)

Montgomery's Career Highs

Points23, Morehead State (11/30/1	6)
Minutes	5)
FGM10, Morehead State (11/30/1	6)
FGA14, Texas Tech (1/25/1	7)
FG%100.0, 16x, last, at TCU (2/22/1	7)
3FGMN	/A
3FGAN	/A
3FG%N	/A
FTM7, vs. Marshall (12/13/1	5)
FTA 8, 2x, vs. Marshall (12/13/1	5)
FT% 100.0%, 16x, last, at Oklahoma State (2/25/	17)
Rebounds24, Temple (4/1/1	5)
Assists	6)
Turnovers 6, Texas (1/14/1	7)
Blocks	5)
Steals4, Oklahoma (1/8/1	(7)

Montgomery's 20-Point Games (3)

23	Morehead State (11/30/16)
21	Elon (12/28/15)
21	Texas Tech (1/25/17)

15 pts, 13 rebs	at Kansas (1/18/17)
12 pts, 12 rebs	
15 pts, 10 rebs	at Iowa State (2/18/17)



TEANA MULDROW

Forward • 6-1 • Jr. • East Orange, N.J.• East Orange

Major: Criminology • Big 12 Commissioner's Honor Roll • All-Big 12 Honorable Mention

2016-17 Highlights: Registered her second career double-double with 21 points and 10 rebounds in the win over ECU (Nov. 23)...Named to the Savannah Invitational All-Tournament Team...Scored a career-high 25 points and grabbed a game-best 14 rebounds in the win over TCU (Feb. 22) ... With a free throw at the 5:10 mark of the second quarter vs. TCU (Feb. 22), she became the 33rd Mountaineer to reach the 1,000-point plateau...Collected eighth double-double of the season with 19 points and a team-leading 10 rebounds at Oklahoma State (Feb. 25)...Became the first Mountaineer since Korinne Campbell in 2010 to register three consecutive double-doubles with 15 points and 11 rebounds against Kansas (Feb. 27).

Teana Muldrow 2016-17 Game-By-Game

				Tota	i	3-Poin	ters	Free throws		Rebounds		ebounds								
Opponent	Date	gs	min	fg-fga	pct	3fg-fga	pct	ft-fta	pct	off	def	tot	avg	pf	а	t/o	blk	stl	pts	avg
CHARLESTON SOUTHER	11-12-16	*	23	7-12	.583	2-2	1.000	1-1	1.000	2	5	7	7.0	3	3	1	1	2	17	17.0
HOWARD	11-15-16	*	26	4-10	.400	1-1	1.000	2-2	1.000	3	5	8	7.5	2	4	3	0	3	11	14.0
COPPIN STATE	11-19-16	*	20	5-8	.625	0-1	.000	1-1	1.000	2	5	7	7.3	5	0	3	2	3	11	13.0
vs North Carolina A&T	11-22-16	*	27	4-6	.667	1-1	1.000	6-7	.857	5	4	9	7.8	4	1	2	2	0	15	13.5
vs East Carolina	11-23-16	*	32	8-14	.571	1-3	.333	4-6	.667	3	7	10	8.2	3	0	3	1	3	21	15.0
vs Auburn	11-24-16	*	34	3-14	.214	0-2	.000	2-4	.500	1	13	14	9.2	2	3	2	1	0	8	13.8
HIGH POINT	11-27-16	*	32	5-13	.385	0-2	.000	2-5	.400	4	6	10	9.3	2	3	5	2	2	12	13.6
MOREHEAD STATE	11-30-16	*	23	6-12	.500	0-0	.000	6-10	.600	5	8	13	9.8	4	4	1	3	3	18	14.1
OLE MISS	12-4-16	*	20	4-8	.500	0-1	.000	0-0	.000	0	5	5	9.2	4	2	4	1	4	8	13.4
USC UPSTATE	12-10-16	*	25	5-8	.625	0-1	.000	5-5	1.000	1	5	6	8.9	3	5	3	0	4	15	13.6
LONGWOOD	12-17-16	*	21	7-7	1.000	2-2	1.000	1-2	.500	1	3	4	8.5	0	5	0	1	1	17	13.9
MOUNT ST. MARY'S	12-21-16	*	17	6-9	.667	0-3	.000	2-2	1.000	1	4	5	8.2	1	5	1	0	0	14	13.9
at TCU	12-29-16	*	37	5-16	.313	1-7	.143	8-10	.800	1	8	9	8.2	3	3	2	1	2	19	14.3
at Kansas State	1-1-17	*	36	5-10	.500	5-7	.714	0-0	.000	0	1	1	7.7	3	2	3	0	0	15	14.4
BAYLOR	1-4-17	*	38	6-11	.545	2-3	.667	2-2	1.000	0	7	7	7.7	2	1	1	2	1	16	14.5
OKLAHOMA	1-8-17	*	22	4-10	.400	0-2	.000	3-3	1.000	1	4	5	7.5	4	3	3	1	1	11	14.3
at Texas Tech	1-11-17	*	32	2-11	.182	0-2	.000	2-2	1.000	4	6	10	7.6	5	3	2	0	1	6	13.8
TEXAS	1-14-17	*	34	7-13	.538	4-7	.571	4-5	.800	2	5	7	7.6	2	2	3	1	0	22	14.2
at Kansas	1-18-17	*	34	5-12	.417	0-0	.000	2-2	1.000	6	9	15	8.0	2	6	4	1	0	12	14.1
at Baylor	1-21-17	*	26	8-15	.533	1-4	.250	3-5	.600	5	3	8	8.0	4	0	1	2	0	20	14.4
TEXAS TECH	1-25-17	*	32	8-16	.500	0-1	.000	6-6	1.000	3	6	9	8.0	4	7	3	2	1	22	14.8
at Texas	1-29-17	*	12	4-6	.667	0-1	.000	2-2	1.000	1	1	2	7.8	5	1	4	1	0	10	14.5
IOWA STATE	2-4-17	*	33	3-12	.250	0-3	.000	0-0	.000	2	7	9	7.8	2	1	1	0	3	6	14.2
at Oklahoma	2-7-17	*	47	4-11	.364	2-4	.500	12-13	.923	7	6	13	8.0	3	5	4	0	2	22	14.5
OKLAHOMA STATE	2-11-17	*	34	5-11	.455	3-4	.750	1-2	.500	4	9	13	8.2	3	2	6	2	1	14	14.5
KANSAS STATE	2-15-17	*	38	3-8	.375	0-2	.000	4-6	.667	1	5	6	8.2	3	2	5	0	1	10	14.3
at Iowa State	2-18-17	*	33	4-10	.400	0-3	.000	3-5	.600	2	7	9	8.2	4	3	4	0	2	11	14.2
TCU	2-22-17	*	35	7-11	.636	2-2	1.000	9-10	.900	3	11	14	8.4	2	2	7	1	1	25	14.6
at Oklahoma State	2-25-17	*	35	8-17	.471	1-3	.333	2-2	1.000	3	7	10	8.4	3	1	6	2	1	19	14.7
KANSAS	2-27-17		28	7-11	.636	0-1	.000	1-2	.500	4	7	11	8.5	4	1	2	1	0	15	14.7
Totals		29	886	159-332	.479	28-75	.373	96-122	.787	77	179	256	8.5	91	80	89	31	42	442	14.7

Games played: 30 Minutes/game: 29.5 Points/game: 14.7 FG Pct: 47.9 3FG Pct: 37.3 FT Pct: 78.7

Rebounds/game: 8.5 Assists/game: 2.7 Turnovers/game: 3.0 Assist/turnover ratio: 0.9 Steals/game: 1.4 Blocks/game: 1.0

Teana Muldrow Conference Statistical Totals

			Total		3-Point	3-Point F-Throws		/S	Rebounds										Scori	ng
Season	gp-gs	min/avg	fg-fga	pct	fg-fga	pct	ft-fta	pct	off	def	tot	avg	pf	fo	ast	to	blk	stl	pts	avg
2014-15 2015-16 2016-17 TOTAL	18-5 16-1 18-17 52-23	221/12.3 347/21.7 586/32.6 1154/22.2	58-109 95-211	.312 .532 .450 .436	18-67 20-39 21-56 59-162	.269 .513 .375 .364	24-42 64-77	.538 .571 .831 .720	15 30 49 94	42 55 109 206	57 85 158 300	3.2 5.3 8.8 5.8	46 58	0 2 2 4	13 18 45 76	34 34 61 129	10 19 17 46	6 9 17 32	93 160 275 528	15.3

Teana Muldrow Career Statistical Totals

			Total		3-Point		F-Throws		Rebounds										Scori	ng
Season	gp-gs	min/avg	fg-fga	pct	fg-fga	pct	ft-fta	pct	off	def	tot	avg	pf	fo	ast	to	blk	stl	pts	avg
2014-15	38-17	618/16.3	96-277	.347	47-157	.299	23-45	.511	50	107	157	4.1	75	2	29	76	19	22	262	6.9
2015-16	33-1	768/23.3	127-256	.496	39-86	.453	57-88	.648	59	137	196	5.9	93	2	42	70	32	42	350	10.6
2016-17	30-29	886/29.5	159-332	.479	28-75	.373	96-122	.787	77	179	256	8.5	91	3	80	89	31	42	442	14.7
TOTAL	101-47	2272/22.5	382-865	.442	114-318	.358	176-255	.690	186	423	609	6.0	259	7	151	235	82	106	1054	10.4

Muldrow's 20-Point Games (11)

23	Saint Francis (12/29/14)	
20	Buffalo (3/19/15)	1
		1
		1
	vs. East Carolina (11/23/16)	

3 (11)		
2/29/14)	22	Texas (1/14/17)
		at Baylor (1/21/17)
1/29/15)	22	Texas Tech (1/25/17)
1/24/16)	22	Oklahoma (2/7/17)
2/24/16)	25	

	cason inghis
Points	25, TCU (2/22/17)
Minutes47	', at Oklahoma (2/7/17)
FGM8, 4x, last, at Ok	lahoma State (2/25/17)
	lahama Stata (0/05/17)

Muldrow's Season Highs

, , , , - , - ,
FGA 17, at Oklahoma State (2/25/17)
FG% 100.0%, Longwood (12/17/16)
3FGM5, at K-State (1/1/17)
3FGA7, 3x, last, Texas (1/14/17)
3FG%100.0%, 5x, last, TCU (2/22/17)
FTM 12, at Oklahoma (2/7/17)
FTA13, at Oklahoma (2/7/17)
FT% 100.0%, 12x, last, at Oklahoma State (2/25/17)
Rebounds 15, at Kansas (1/18/17)
Assists7, Texas Tech (1/25/17)
Turnovers
Blocks3, Morehead State (11/30/16)
Steals4, 2x, last, USC Upstate (12/10/16)

Muldrow's Career Highs

Muldrow's Double-Doubles (10)

21 pts, 10) rebs	at TCU (1/	/24/16)
21 pts, 10) rebs vs. Ea	ast Carolina (11/	(23/16)
12 pts, 10) rebs	.High Point (11/	(27/16)
18 pts, 13	3 rebsMore	head State (11/	(30/16)
12 pts, 15	5 rebs	at Kansas (1/	(18/17)
22 pts, 13	3 rebs	. at Oklahoma (2	2/7/17)
14 pts, 13	3 rebsOkl	ahoma State (2/	(11/17)
25 pts, 14	4 rebs	TCU (2/	(22/17)
19 pts, 10) rebs at Okl	ahoma State (2/	(25/17)
15 pts, 1 ⁻	1 rebs	Kansas (2/	(27/17)

🚹 WVU Women's Basketball





KATRINA PARDEE

Guard • 5-9 • So. • Cedar Park, Texas • Vista Ridge

Major: Exercise Physiology • Big 12 Commissioner's Honor Roll • Academic All-Big 12 First Team

2016-17 Highlights: Scored 17 points and grabbed a career-high six rebounds in the win over Coppin State (Nov. 19)... Handed out a career-high 10 assists and scored six points against Longwood (Dec. 17)...Missed the game at TCU (Dec. 29) due to injury...Shot a career-high 80 percent from 3-point range (4-of-5) and scored 12 points vs. Oklahoma State (Feb. 11)... Made four triples and finished with 14 points and matched a career-high three steals in the win over No. 24 K-State (Feb. 15)...Grabbed a rebound and dished out an assist at Iowa State (Feb. 18)...Against TCU (Feb. 22), she finished with six points including 4-of-4 from the free throw line, along with four assists...Scored six points in 31 minutes at Oklahoma State (Feb. 25) ... Finished with three points vs. Kansas (Feb. 27).

Katrina Pardee 2016-17 Game-By-Game

				Tota		3-Point	ers	Free th	rows		Rebou	nds								
Opponent	Date	gs	min	fg-fga	pct	3fg-fga	pct	ft-fta	pct	off	def	tot	avg	pf	а	t/o	blk	stl	pts	avg
CHARLESTON SOUTHER	11-12-16	*	16	3-5	.600	2-4	.500	0-0	.000	0	0	0	0.0	4	1	0	0	0	8	8.0
HOWARD	11-15-16	*	20	1-2	.500	0-0	.000	2-4	.500	0	1	1	0.5	3	0	1	0	1	4	6.0
COPPIN STATE	11-19-16	*	29	6-12	.500	3-7	.429	2-2	1.000	0	6	6	2.3	2	2	1	1	0	17	9.7
vs North Carolina A&T	11-22-16	*	21	3-7	.429	2-5	.400	0-0	.000	0	2	2	2.3	1	0	0	2	0	8	9.3
vs East Carolina	11-23-16	*	27	3-9	.333	3-7	.429	1-2	.500	1	1	2	2.2	1	1	1	0	1	10	9.4
vs Auburn	11-24-16	*	14	1-3	.333	1-2	.500	0-0	.000	0	1	1	2.0	2	0	5	0	1	3	8.3
HIGH POINT	11-27-16	*	25	4-9	.444	1-3	.333	0-0	.000	1	1	2	2.0	0	0	0	0	2	9	8.4
MOREHEAD STATE	11-30-16	*	25	2-8	.250	2-4	.500	3-4	.750	0	5	5	2.4	3	2	3	0	1	9	8.5
OLE MISS	12-4-16	*	17	1-5	.200	0-2	.000	0-0	.000	1	2	3	2.4	2	0	1	0	0	2	7.8
USC UPSTATE	12-10-16	*	18	4-9	.444	1-6	.167	0-0	.000	1	2	3	2.5	2	2	1	0	0	9	7.9
LONGWOOD	12-17-16	*	21	2-9	.222	2-6	.333	0-0	.000	1	1	2	2.5	3	10	0	0	1	6	7.7
MOUNT ST. MARY'S	12-21-16	*	18	2-5	.400	1-2	.500	0-0	.000	1	1	2	2.4	2	0	0	0	1	5	7.5
at Kansas State	1-1-17		13	0-3	.000	0-2	.000	0-0	.000	0	2	2	2.4	2	1	4	0	0	0	6.9
BAYLOR	1-4-17	*	18	1-4	.250	1-2	.500	0-0	.000	1	1	2	2.4	1	0	1	0	1	3	6.6
OKLAHOMA	1-8-17	*	19	4-8	.500	2-5	.400	0-0	.000	0	0	0	2.2	3	0	3	0	2	10	6.9
at Texas Tech	1-11-17	*	18	4-8	.500	2-4	.500	0-0	.000	2	0	2	2.2	1	0	1	0	0	10	7.1
TEXAS	1-14-17	*	26	0-2	.000	0-1	.000	0-0	.000	1	1	2	2.2	3	0	3	0	1	0	6.6
at Kansas	1-18-17	*	19	0-5	.000	0-3	.000	0-0	.000	0	0	0	2.1	1	0	3	0	3	0	6.3
at Baylor	1-21-17	*	31	6-10	.600	1-4	.250	0-0	.000	0	4	4	2.2	2	2	0	0	0	13	6.6
TEXAS TECH	1-25-17	*	25	3-5	.600	3-5	.600	0-0	.000	0	1	1	2.1	2	2	2	0	0	9	6.8
at Texas	1-29-17	*	30	2-5	.400	2-3	.667	0-0	.000	1	0	1	2.0	2	0	2	0	1	6	6.7
IOWA STATE	2-4-17	*	27	4-13	.308	4-10	.400	4-4	1.000	2	3	5	2.2	1	0	0	0	1	16	7.1
at Oklahoma	2-7-17	*	25	1-8	.125	0-4	.000	2-2	1.000	0	1	1	2.1	2	1	0	0	0	4	7.0
OKLAHOMA STATE	2-11-17	*	24	4-7	.571	4-5	.800	0-0	.000	0	0	0	2.0	1	1	0	0	1	12	7.2
KANSAS STATE	2-15-17	*	23	5-14	.357	4-7	.571	0-0	.000	0	0	0	2.0	0	1	2	0	3	14	7.5
at Iowa State	2-18-17	*	13	0-6	.000	0-4	.000	0-0	.000	0	1	1	1.9	2	1	1	0	0	0	7.2
TCU	2-22-17	*	25	1-6	.167	0-3	.000	4-4	1.000	2	1	3	2.0	3	4	3	1	3	6	7.1
at Oklahoma State	2-25-17	*	31	1-2	.500	0-0	.000	4-4	1.000	2	2	4	2.0	0	1	0	0	1	6	7.1
KANSAS	2-27-17	*	10	1-5	.200	0-4	.000	1-2	.500	0	0	0	2.0	3	0	0	0	0	3	7.0
Totals		28	628	69-194	.356	41-114	.360	23-28	.821	17	40	57	2.0	54	32	38	4	25	202	7.0

Games played: 29 Minutes/game: 21.7 Points/game: 7.0 FG Pct: 35.6 3FG Pct: 36.0 FT Pct: 82.1 Rebounds/game: 2.0 Assists/game: 1.1 Turnovers/game: 1.3 Assist/turnover ratio: 0.8 Steals/game: 0.9 Blocks/game: 0.1

Katrina Pardee Conference Statistical Totals

			Total		3-Point		F-Throv	VS		Rebo	unds								Scorir	ng
Season	gp-gs	min/avg	fg-fga	pct	fg-fga	pct	ft-fta	pct	off	def	tot	avg	pf	fo	ast	to	blk	stl	pts	avg
2015-16 2016-17 TOTAL	18-18 17-16 35-34	222/12.3 377/22.2 599/17.1	37-111	.330 .333 .332	14-49 23-66 37-115	.286 .348 .322	6-6 15-16 21-22		11 11 22	22 17 39	33 28 61	1.8 1.6 1.7		1 0 1	12 14 26	18 25 43	0 1 1	9 17 26		6.6

Katrina Pardee Career Statistical Totals

			Total		3-Point		F-Throw	s		Rebo	ounds								Scori	ng
Season	gp-gs	min/avg	fg-fga	pct	fg-fga	pct	ft-fta	pct	off	def	tot	avg	pf	fo	ast	to	blk	stl	pts	avg
2015-16 2016-17 TOTAL	35-35 29-28 64-63	498/14.2 628/21.7 1126/17.6	69-194	.333 .356 .344	41-114	.287 .360 .320	23-28	.857 .821 .837		48 40 88	68 57 125	1.9 2.0 2.0		0	32	36 38 74	0 4 4	16 25 41	202	

Pardee's Season Highs

Ŭ
Points 17, Coppin St. (11/19/16)
Minutes 31, 2x, last, at Oklahoma State (2/25/17)
FGM 6, 2x, at Baylor (1/21/17)
FGA 14, Kansas State (2/15/17)
FG%60.0%, 3x, last, Texas Tech (1/25/17)
3FGM4, 3x, last, Kansas State (2/15/17)
3FGA 10, Iowa State (2/4/17)
3FG% 80.0%, Oklahoma State (2/11/17)
FTM4, 3x, last, at Oklahoma State (2/25/17)
FTA 4, 4x, last, at Oklahoma State (2/25/17)
FT%100.0%, 5x, at Oklahoma State (2/25/17)
Rebounds 6, Coppin St. (11/19/16)
Assists 10, Longwood (12/17/16)
Turnovers5, vs. Auburn (11/24/16)
Blocks2, vs. NC A&T (11/22/16)
Steals

Pardee's Career Highs

Points
Minutes 31, 2x, last, at Oklahoma State (2/25/17)
FGM7, Fairleigh Dickinson (12/6/15)
FGA14, 3x, last, Kansas State (2/15/17)
FG%80.0%, at Kansas (1/3/16)
3FGM4, 5x, last, Kansas State (2/15/17)
3FGA9, Delaware State (11/14/15)
3FG% 80.0%, Oklahoma State (2/11/17)
FTM4, 3x, last, at Oklahoma State (2/25/17)
FTA 4, 5x, last, at Oklahoma State (2/25/17)
FT% 100.0%, 12x, last, at Oklahoma State (2/25/17)
Rebounds 6, Coppin St. (11/19/16)
Assists 10, Longwood (12/17/16)
Turnovers5, vs. Auburn (11/24/16)
Blocks2, vs. NC A&T (11/22/16)
Steals



CHANIA RAY

Guard • 5-8 • Jr. • Alexandria, Va. • Florida State Major: Criminology • Co-Captain • Academic All-Big 12 Second Team

2016-17 Highlights: Dished out a personal-best 11 assists and scored six points in the season-opening win over Charleston Southern (Nov. 12)...Made six three-pointers, which is tied for third in a single-game for a WVU junior, and finished with a career-high 23 points and seven assists at Kansas State (Jan. 1)...Named Big 12 Co-Player of the Week (Jan. 2)...Registered first career double-double with 14 points and 10 assists in the win over No. 24 Kansas State (Feb. 15)...Dished out six assists, scored six points and collected five rebounds at Oklahoma State (Feb. 25)...Scored 11 points, grabbed five rebounds and distributed five assists versus Kansas (Feb. 27).

Chania Ray 2016-17 Game-By-Game

				Total		3-Point	ers	Free th	rows		Rebou	inds	1							
Opponent	Date	gs	min	fg-fga	pct	3fg-fga	pct	ft-fta	pct	off	def	tot	avg	pf	а	t/o	blk	stl	pts	avg
CHARLESTON SOUTHER	11-12-16	*	33	1-6	.167	0-3	.000	4-6	.667	1	3	4	4.0	2	11	4	0	2	6	6.0
HOWARD	11-15-16	*	36	7-14	.500	3-7	.429	0-0	.000	0	4	4	4.0	1	5	3	0	5	17	11.5
COPPIN STATE	11-19-16	*	36	1-5	.200	1-4	.250	4-6	.667	1	6	7	5.0	1	8	3	1	3	7	10.0
vs North Carolina A&T	11-22-16	*	35	3-10	.300	0-2	.000	3-3	1.000	0	4	4	4.8	1	6	7	0	0	9	9.8
vs East Carolina	11-23-16	*	36	3-9	.333	1-5	.200	2-2	1.000	1	4	5	4.8	3	4	4	0	2	9	9.6
vs Auburn	11-24-16	*	39	0-4	.000	0-3	.000	2-2	1.000	0	5	5	4.8	3	4	4	0	0	2	8.3
HIGH POINT	11-27-16	*	34	2-5	.400	2-3	.667	0-0	.000	0	2	2	4.4	3	8	3	0	4	6	8.0
MOREHEAD STATE	11-30-16	*	29	3-6	.500	2-3	.667	0-0	.000	0	2	2	4.1	2	4	2	0	2	8	8.0
OLE MISS	12-4-16	*	29	1-3	.333	0-2	.000	2-4	.500	0	2	2	3.9	4	4	4	0	0	4	7.6
USC UPSTATE	12-10-16	*	27	4-6	.667	1-2	.500	0-0	.000	0	4	4	3.9	0	7	4	1	4	9	7.7
LONGWOOD	12-17-16	*	24	3-6	.500	2-4	.500	0-0	.000	0	3	3	3.8	2	3	3	0	0	8	7.7
MOUNT ST. MARY'S	12-21-16	*	34	2-10	.200	0-3	.000	4-4	1.000	0	6	6	4.0	1	6	2	1	3	8	7.8
at TCU	12-29-16	*	39	4-10	.400	1-4	.250	8-8	1.000	0	6	6	4.2	1	9	3	0	6	17	8.5
at Kansas State	1-1-17	*	37	7-17	.412	6-10	.600	3-4	.750	0	4	4	4.1	4	7	3	0	2	23	9.5
BAYLOR	1-4-17	*	38	3-14	.214	0-5	.000	3-4	.750	1	5	6	4.3	4	8	4	0	1	9	9.5
OKLAHOMA	1-8-17	*	27	1-3	.333	1-2	.500	3-4	.750	0	2	2	4.1	4	10	1	0	1	6	9.3
at Texas Tech	1-11-17	*	38	1-7	.143	0-4	.000	1-2	.500	0	5	5	4.2	2	8	2	0	0	3	8.9
TEXAS	1-14-17	*	32	4-12	.333	0-3	.000	4-4	1.000	1	1	2	4.1	5	3	3	0	0	12	9.1
at Kansas	1-18-17	*	34	2-4	.500	1-3	.333	2-2	1.000	0	2	2	3.9	3	3	7	0	2	7	8.9
at Baylor	1-21-17	*	38	5-14	.357	1-3	.333	0-0	.000	0	3	3	3.9	4	5	4	0	3	11	9.1
TEXAS TECH	1-25-17	*	30	4-6	.667	1-2	.500	3-4	.750	0	6	6	4.0	4	2	2	0	2	12	9.2
at Texas	1-29-17	*	25	2-6	.333	0-1	.000	3-4	.750	0	3	3	4.0	3	3	5	0	4	7	9.1
IOWA STATE	2-4-17	*	37	2-9	.222	1-5	.200	1-1	1.000	0	2	2	3.9	4	2	4	0	0	6	9.0
at Oklahoma	2-7-17	*	44	2-10	.200	2-7	.286	0-0	.000	0	3	3	3.8	5	5	3	1	2	6	8.8
OKLAHOMA STATE	2-11-17	*	36	2-8	.250	1-6	.167	0-0	.000	0	4	4	3.8	1	7	2	0	0	5	8.7
KANSAS STATE	2-15-17	*	36	4-9	.444	2-6	.333	4-4	1.000	1	1	2	3.8	1	10	5	0	1	14	8.9
at Iowa State	2-18-17	*	40	2-9	.222	1-5	.200	0-0	.000	2	4	6	3.9	4	7	5	0	1	5	8.7
TCU	2-22-17	*	39	1-10	.100	1-6	.167	2-2	1.000	2	5	7	4.0	2	8	4	0	3	5	8.6
at Oklahoma State	2-25-17	*	37	2-5	.400	2-3	.667	0-0	.000	0	5	5	4.0	4	6	4	0	1	6	8.5
KANSAS	2-27-17	*	31	5-8	.625	1-3	.333	0-0	.000	0	5	5	4.0	2	5	7	1	1	11	8.6
Totals		30	1030	83-245	.339	34-119	.286	58-70	.829	10	111	121	4.0	80	178 1	111	5	55	258	8.6

Games played: 30 Minutes/game: 34.3 Points/game: 8.6 FG Pct: 33.9 3FG Pct: 28.6 FT Pct: 82.9 Rebounds/game: 4.0 Assists/game: 5.9 Turnovers/game: 3.7 Assist/turnover ratio: 1.6 Steals/game: 1.8 Blocks/game: 0.2

Chania Ray Conference Statistical Totals

Total 3-Point F-Throws Rebounds		Scoring
Season gp-gs min/avg fg-fga pct fg-fga pct ft-fta pct off def tot avg pf fo as	st to blk s	tl pts avg
2015-16 18-17 315/17.5 24-73 329 9-36 250 16-32 500 9 27 36 2.0 39 1 4 2016-17 18-18 638/354 53-161 329 22-78 282 37-43 860 7 66 73 4.1 57 2 10		4 73 4.1
2016-17 18-18 638/35.4 53-161 .329 22-78 .282 37-43 .860 7 66 73 4.1 57 2 10 TOTAL 36-35 953/26.5 77-234 .329 31-114 .272 53-75 .707 16 93 109 3.0 96 3 14		

Chania Ray Career Statistical Totals

		Ī	Total		3-Point		F-Throw	s	Rebounds									Scori	ng	
Season	gp-gs	min/avg	fg-fga	pct	fg-fga	pct	ft-fta	pct	off	def	tot	avg	pf	fo	ast	to	blk	stl	pts	avg
2015-16	25-24	472/18.9	35-115	.304	16-59	.271	29-49	.592	10	39	49	2.0	54	1	56	63	2	22	115	4.6
2016-17	30-30	1030/34.3	83-245	.339	34-119	.286	58-70	.829	10	111	121	4.0	80	2	178	111	5	55	258	8.6
TOTAL	55-54	1502/27.3	118-360	.328	50-178	.281	87-119	.731	20	150	170	3.1	134	3	234	174	7	77	373	6.8

Ray's Double-Doubles (1)

14 pts, 10 asts Kansas State (2/15/17)

Ray's Season Highs

Points		•
FGM7, 2x, last, at K-State (1/1/17) FGA7, at K-State (1/1/17) FGA66.7%, 2x, last, Texas Tech (1/25/17) 3FGM66.7%, 2x, last, Morehead St. (11/30/16) FTM8, at TCU (12/29/16) FT%	Points	23, at K-State (1/1/17)
FGA66.7%, 2x, last, Texas Tech (1/25/17) FG%66.7%, 2x, last, Texas Tech (1/25/17) 3FGM	Minutes	
FG%66.7%, 2x, last, Texas Tech (1/25/17) 3FGM6, at K-State (1/1/17) 3FGA10, at K-State (1/1/17) 3FG%66.7%, 2x, last, Morehead St. (11/30/16) FTM8, at TCU (12/29/16) FT%100.0%, 10x, last, TCU (2/22/17) Rebounds7, Coppin St. (11/19/16) Assists11, Charleston Southern (11/12/16) Turnovers7, 3x, last, at Kansas (2/27/17) Blocks16x, last, Kansas (2/27/17)	FGM	7, 2x, last, at K-State (1/1/17)
3FGM	FGA	17, at K-State (1/1/17)
3FGA	FG%66.79	%, 2x, last, Texas Tech (1/25/17)
3FG% 66.7%, 2x, last, Morehead St. (11/30/16) FTM	3FGM	6, at K-State (1/1/17)
FTM	3FGA	10, at K-State (1/1/17)
FTA8, at TCU (12/29/16) FT%100.0%, 10x, last, TCU (2/22/17) Rebounds7, Coppin St. (11/19/16) Assists11, Charleston Southern (11/12/16) Turnovers7, 3x, last, at Kansas (2/27/17) Blocks1, 6x, last, Kansas (2/27/17)	3FG% 66.7%	5, 2x, last, Morehead St. (11/30/16)
FT%	FTM	
Rebounds7, Coppin St. (11/19/16) Assists 11, Charleston Southern (11/12/16) Turnovers7, 3x, last, at Kansas (2/27/17) Blocks1, 6x, last, Kansas (2/27/17)	FTA	
Assists 11, Charleston Southern (11/12/16) Turnovers 7, 3x, last, at Kansas (2/27/17) Blocks	FT% 1	00.0%, 10x, last, TCU (2/22/17)
Turnovers7, 3x, last, at Kansas (2/27/17) Blocks1, 6x, last, Kansas (2/27/17)	Rebounds	
Blocks1, 6x, last, Kansas (2/27/17)	Assists 11,	Charleston Southern (11/12/16)
	Turnovers	7, 3x, last, at Kansas (2/27/17)
Steals6, at TCU (12/29/16)	Blocks	1, 6x, last, Kansas (2/27/17)
	Steals	6, at TCU (12/29/16)

Ray's Career Highs

Points23, at K-State (1/1/17)
Minutes
FGM7, 2x, last, at K-State (1/1/17)
FGA 17, at K-State (1/1/17)
FG% . 100.0%, 2x, last, Kansas State (2/6/16)
3FGM6, at K-State (1/1/17)
3FGA 10, at K-State (1/1/17)
3FG% 100.0%, 2x, last vs. Texas (3/6/16)
FTM 8, at TCU (12/29/16)
FTA8, at TCU (12/29/16)
FT% 100.0%, 13x, last, TCU (2/22/17)
Rebounds
Assists 11, Charleston Southern (11/12/16)
Turnovers7, 3x, last, at Kansas (2/27/17)
Blocks1, 8x, last, Kansas (2/27/17)
Steals6, at TCU (12/29/16)
* - WVU career-highs only

Ray's 20-Point Games (1)

23...... at Kansas State (1/1/17)





DESIREE RHODES

Post • 6-1 • Sr. • Aurora, III. • Wabash Valley College

Major: Sociology and Anthropology • Academic All-Big 12 Second Team

2016-17 Highlights: Grabbed a career-high 12 rebounds and made two free throws in the season-opening win over Charleston Southern (Nov. 12)...Snatched four rebounds, dished out an assist and blocked a shot in 14 minutes vs. Howard (Nov. 15)... Made a field goal, blocked a career-best three shots and grabbed three rebounds vs. Coppin State (Nov. 19)...Registered a career-high six points and grabbed six rebounds vs. North Carolina A&T (Nov. 22)...Matched career high with three field goals and six points in WVU's victory over Ole Miss on Dec. 4...Led WVU with nine rebounds in the win over Longwood (Dec. 17)... Collected two rebounds in six minutes vs. TCU (Feb. 22)...Made her first career start vs. Kansas (Feb. 27), collecting two rebounds and dishing out an assist.

Desiree Rhodes 2016-17 Game-By-Game

				Tota	al	3-Point	ers	Free th	rows	Rebounds										
Opponent	Date	gs	min	fg-fga	pct	3fg-fga	pct	ft-fta	pct	off	def	tot	avg	pf	а	t/o	blk	stl	pts	avg
CHARLESTON SOUTHER	11-12-16		18	0-3	.000	0-1	.000	2-4	.500	3	9	12	12.0	0	0	3	0	1	2	2.0
HOWARD	11-15-16		14	0-1	.000	0-0	.000	0-0	.000	2	2	4	8.0	2	1	3	1	0	0	1.0
COPPIN STATE	11-19-16		15	1-1	1.000	0-0	.000	0-0	.000	1	2	3	6.3	2	1	1	3	0	2	1.3
vs North Carolina A&T	11-22-16		23	3-6	.500	0-0	.000	0-2	.000	2	4	6	6.3	4	0	1	0	1	6	2.5
vs East Carolina	11-23-16		15	0-2	.000	0-0	.000	0-0	.000	2	3	5	6.0	1	0	1	0	0	0	2.0
vs Auburn	11-24-16		7	0-0	.000	0-0	.000	0-0	.000	0	1	1	5.2	3	0	1	0	0	0	1.7
HIGH POINT	11-27-16		5	0-0	.000	0-0	.000	1-2	.500	0	1	1	4.6	1	0	0	0	0	1	1.6
MOREHEAD STATE	11-30-16		6	0-0	.000	0-0	.000	0-0	.000	0	0	0	4.0	1	0	0	2	0	0	1.4
OLE MISS	12-4-16		18	3-5	.600	0-0	.000	0-0	.000	2	3	5	4.1	3	0	1	1	0	6	1.9
USC UPSTATE	12-10-16		8	1-1	1.000	0-0	.000	0-0	.000	0	3	3	4.0	0	0	0	0	0	2	1.9
LONGWOOD	12-17-16		15	0-2	.000	0-0	.000	0-0	.000	3	6	9	4.5	1	0	2	1	1	0	1.7
MOUNT ST. MARY'S	12-21-16		13	0-0	.000	0-0	.000	0-2	.000	2	1	3	4.3	3	1	0	1	1	0	1.6
at TCU	12-29-16		14	0-0	.000	0-0	.000	0-0	.000	1	1	2	4.2	4	1	3	1	0	0	1.5
at Kansas State	1-1-17		14	0-0	.000	0-0	.000	0-0	.000	0	1	1	3.9	1	0	0	0	0	0	1.4
BAYLOR	1-4-17		5	0-0	.000	0-0	.000	0-0	.000	0	0	0	3.7	1	0	0	0	0	0	1.3
OKLAHOMA	1-8-17		1	0-0	.000	0-0	.000	0-2	.000	0	0	0	3.4	0	0	0	0	0	0	1.2
at Baylor	1-21-17		7	0-0	.000	0-0	.000	0-0	.000	1	1	2	3.4	1	0	1	0	0	0	1.1
at Texas	1-29-17		12	2-5	.400	0-0	.000	0-1	.000	2	1	3	3.3	1	0	1	1	0	4	1.3
at Oklahoma	2-7-17		26	0-3	.000	0-1	.000	0-0	.000	2	3	5	3.4	4	1	1	2	2	0	1.2
OKLAHOMA STATE	2-11-17		1	0-0	.000	0-0	.000	0-0	.000	0	0	0	3.3	0	0	0	0	0	0	1.2
KANSAS STATE	2-15-17		5	0-1	.000	0-0	.000	0-0	.000	0	1	1	3.1	1	0	0	1	0	0	1.1
at Iowa State	2-18-17		1	0-0	.000	0-0	.000	0-0	.000	0	0	0	3.0	0	0	0	0	0	0	1.0
TCU	2-22-17		6	0-0	.000	0-0	.000	0-0	.000	0	2	2	3.0	0	0	0	0	0	0	1.0
at Oklahoma State	2-25-17		3	0-0	.000	0-0	.000	0-0	.000	0	0	0	2.8	1	0	0	0	0	0	1.0
KANSAS	2-27-17	*	8	0-1	.000	0-1	.000	0-0	.000	1	1	2	2.8	0	1	1	0	0	0	0.9
Totals		1	260	10-31	.323	0-3	.000	3-13	.231	24	46	70	2.8	35	6	20	14	6	23	0.9

Games played: 25 Minutes/game: 10.4 Points/game: 0.9 FG Pct: 32.3 3FG Pct: 0.0 FT Pct: 23.1 Rebounds/game: 2.8 Assists/game: 0.2 Turnovers/game: 0.8 Assist/turnover ratio: 0.3 Steals/game: 0.2 Blocks/game: 0.6

Desiree Rhodes Conference Statistical Totals

			Total		3-Poin	t	F-Throw	S		Rebo	ounds								Scori	ng
Season	gp-gs	min/avg	fg-fga	pct	fg-fga	pct	ft-fta	pct	off	def	tot	avg	pf	fo	ast	to	blk	stl	pts	avg
2015-16 2016-17 TOTAL	12-0 13-1 25-1	85/7.1 103/7.9 188/7.5	2-10	.625 .200 .389	1-1 0-2 1-3	1.000 .000 .333	0-3	.500 .000 .200	7	16 11 27	23 18 41	1.9 1.4 1.6	14	0	2 3 5	7	5	2		1.0 0.3 0.6

Desiree Rhodes Career Statistical Totals

			Total		3-Poin	t	F-Throw	s	Rebounds										Scori	ng
Season	gp-gs	min/avg	fg-fga	pct	fg-fga	pct	ft-fta	pct	off	def	tot	avg	pf	fo	ast	to	blk	stl	pts	avg
2015-16	21-0	125/6.0	9-15	.600	1-1	1.000	2-6	.333	11	25	36	1.7	18	1	3	6	4	4	21	1.0
2016-17	25-1	260/10.4	10-31	.323	0-3	.000	3-13	.231	24	46	70	2.8	35	0	6	20	14	6	23	0.9
TOTAL	46-1	385/8.4	19-46	.413	1-4	.250	5-19	.263	35	71	106	2.3	53	1	9	26	18	10	44	1.0

Rhodes' Season Highs

Points6, 2x, last, Ole Miss (12/4/16)
Minutes25, at Oklahoma (2/7/17)
FGM3, 2x, last, Ole Miss (12/4/16)
FGA5, 4x, last, Iowa State (2/4/17)
FG%100.0%, 2x, last, USC Upstate (12/10/16)
3FGMN/A
3FGA1, 3x, last, Kansas (2/27/17)
3FG%N/A
FTM2, Charleston Southern (11/12/16)
FTA4, Charleston Southern (11/12/16)
FT% 50.0%, 2x, last, High Point (11/27/16)
Rebounds 12, Charleston Southern (11/12/16)
Assists1, 6x, last, Kansas (2/27/17)
Turnovers
Blocks
Steals2, at Oklahoma (2/7/17)

Rhodes' Career Highs

•
Points6, 2x, last, Ole Miss (12/4/16)
Minutes25, at Oklahoma (2/7/17)
FGM3, 2x, last, Ole Miss (12/4/16)
FGA5, 4x, last, Iowa State (2/4/17)
FG% 100.0%, 5x, last, USC Upstate (12/10/16)
3FGM 1, at Kansas (1/3/16)
3FGA1, 4x, last, Kansas (2/27/17)
3FG% 100.0%, at Kansas (1/3/16)
FTM2, Charleston Southern (11/12/16)
FTA4, Charleston Southern (11/12/16)
FT% 50.0%, 2x, last, High Point (11/27/16)
Rebounds 12, Charleston Southern (11/12/16)
Assists1, 9x, last, Kansas (2/27/17)
Turnovers
Blocks
Steals 4, at Kansas (1/3/16)



MARLENA SCHMIDT

Forward • 6-6• R-Fr. • Eighty Four, Pa.• Ringgold

Major: Undergraduate Studies • Big 12 Commissioner's Honor Roll

2016-17 Highlights: Made her collegiate debut against Morehead State (Nov. 30), logging one minute of action...Registered a rebound in seven minutes played against USC Upstate (Dec. 10)...Grabbed a rebound in the win over Longwood (Dec. 17)... Netted two rebounds in six minutes against Mount St. Mary's (Dec. 21)...Played two minutes vs. Iowa State (Feb. 4)...Saw a minute of action against Oklahoma State (Feb. 11)...Logged a minute of action vs. Kansas (Feb. 27).

Marlena Schmidt 2016-17 Game-By-Game

				Tota	d .	3-Point	ers	Free th	rows		Rebou	nds								
Opponent	Date	gs	min	fg-fga	pct	3fg-fga	pct	ft-fta	pct	off	def	tot	avg	pf	а	t/o	blk	stl	pts	avg
MOREHEAD STATE	11-30-16	i	1	0-0	.000	0-0	.000	0-0	.000	0	0	0	0.0	0	0	0	0	0	0	0.0
USC UPSTATE	12-10-16	i	7	0-1	.000	0-0	.000	0-0	.000	0	1	1	0.5	1	0	0	0	0	0	0.0
LONGWOOD	12-17-16	i	1	0-0	.000	0-0	.000	0-0	.000	0	1	1	0.7	0	0	0	0	0	0	0.0
MOUNT ST. MARY'S	12-21-16	i	6	0-0	.000	0-0	.000	0-0	.000	1	1	2	1.0	0	0	1	0	0	0	0.0
IOWA STATE	2-4-17		2	0-0	.000	0-0	.000	0-0	.000	0	0	0	0.8	0	0	0	0	0	0	0.0
OKLAHOMA STATE	2-11-17		1	0-0	.000	0-0	.000	0-0	.000	0	0	0	0.7	1	0	0	0	0	0	0.0
KANSAS	2-27-17		1	0-0	.000	0-0	.000	0-0	.000	0	0	0	0.6	0	0	0	0	0	0	0.0
Totals		0	19	0-1	.000	0-0	.000	0-0	.000	1	3	4	0.6	2	0	1	0	0	0	0.0

Games played: 7 Minutes/game: 2.7 FG Pct: 0.0 Rebounds/game: 0.6 Turnovers/game: 0.1

Marlena Schmidt Conference Statistical Totals

			Total		3-Point		F-Throw	s		Rebo	unds								Scori	ng
Season	gp-gs	min/avg	fg-fga	pct	fg-fga	pct	ft-fta	pct	off	def	tot	avg	pf	fo	ast	to	blk	stl	pts	avg
2016-17	3-0	4/1.3	0-0	.000	0-0	.000	0-0	.000	0	0	0	0.0	1	0	0	0	0	0	0	0.0
TOTAL	3-0	4/1.3	0-0	.000	0-0	.000	0-0	.000	0	0	0	0.0	1	0	0	0	0	0	0	0.0

Marlena Schmidt Career Statistical Totals

			Total		3-Point		F-Throw	/S		Rebo	unds								Scori	ng
Season	gp-gs	min/avg	fg-fga	pct	fg-fga	pct	ft-fta	pct	off	def	tot	avg	pf	fo	ast	to	blk	stl	pts	avg
2016-17	7-0	19/2.7	0-1	.000	0-0	.000	0-0	.000	1	3	4	0.6	2	0	0	1	0	0	0	0.0
TOTAL	7-0	19/2.7	0-1	.000	0-0	.000	0-0	.000	1	3	4	0.6	2	0	0	1	0	0	0	0.0

Schmidt's Season Highs

Points	N/A
Minutes7, USC Upstate (12/1	0/16)
FGM	N/A
FGA 1, USC Upstate (12/1	0/16)
FG%	N/A
3FGM	N/A
3FGA	N/A
3FG%	N/A
FTM	N/A
FTA	N/A
FT%	N/A
Rebounds2, Mount St. Mary's (12/2	:1/16)
Assists	N/A
Turnovers 1, Mount St. Mary's (12/2	1/16)
Blocks	N/A
Steals	N/A

Schmidt's Career Highs

PointsN/A
Minutes7, USC Upstate (12/10/16)
FGMN/A
FGA1, USC Upstate (12/10/16)
FG%N/A
3FGMN/A
3FGAN/A
3FG%N/A
FTMN/A
FTAN/A
FT%N/A
Rebounds2, Mount St. Mary's (12/21/16)
AssistsN/A
Turnovers1, Mount St. Mary's (12/21/16)
BlocksN/A
StealsN/A





NIA STAPLES

Guard • 5-9 • Fr. • Cincinnati, Ohio • Lakota West

Major: Sport and Exercise Psychology • Big 12 Commissioner's Honor Roll

Prior to WVU: Lettered four years at Lakota West High in Cincinnati, Ohio, under coach Andy Fishman...Rated as a the nation's No. 27 point guard by ESPN HoopGurlz...Finished her high school career with 1,270 points, 400 rebounds, 209 steals and a program-record 268 assists...Guided Lakota West to a 93-13 record during her four years; including a 38-game win streak... Averaged 16.9 points, 5.5 rebounds, 2.5 steals and 2.4 assists per game as a senior...Shot at a 51.6 percent clip from the field and 37.1 percent from behind the three-point line as a senior...Shot at e 2016 Associated Press Ohio co-Player of the Year...Tabbed the 2016 Sportswoman of the Year by the Ohio-Northern Kentucky Women's Sports Association...Selected as the Cincinnati Enquirer's 2016 Girl's Basketball Player of the Year...2016 Greater Miami Conference Player of the Year.

Nia Staples 2016-17 Game-By-Game

	Staples' Season Highs
	Points
	Minutes
	FGM
	FGA
	FG%
	3FGM
	3FGA
	3FG%
	FTM
	FTA
	FT%
	Rebounds
	Assists
	Turnovers
	Blocks
	Steals
- 1	

Staples' Career Highs

Points
Minutes
FGM
FGA
FG%
3FGM
3FGA
3FG%
FTM
FTA
FT%
Rebounds
Assists
Turnovers
Blocks
Steals

Nia Staples Conference Statistical Totals

Nia Staples Career Statistical Totals



BAILEY THOMAS

Guard • 5-9• Fr. • Rochester Hills, Mich. • Centennial (Nev.)

Major: Multidisciplinary Studies • Big 12 Commissioner's Honor Roll

2016-17 Highlights: Connected on a three-pointer and collected a steal in her collegiate debut against Charleston Southern (Nov. 12)...Made two free throws in the win vs. Howard (Nov. 15)...Had a pair of steals in nine minutes of action against Coppin State (Nov. 19)...Handed out an assist in three minutes against Morehead State (Nov. 30)...Collected a steal in seven minutes played vs. USC Upstate (Dec. 10)...Scored four points, dished out two assists, grabbed a rebound, blocked a shot and collected a steal in eight minutes vs. Longwood (Dec. 17)...Made a free throw in 10 minutes against Mount St. Mary's (Dec. 21)...Logged two minutes against Baylor (Jan. 4)...Saw less than a minute of action against Oklahoma (Jan. 8)...Played one minute vs. lows State (Feb. 4)...Played one minute against Kansas (Feb. 27).

Bailey Thomas 2016-17 Game-By-Game

•			Tota	al	3-Poin	ters	Free th	rows		Rebou	nds								
Opponent	Date	gs min	fg-fga	pct	3fg-fga	pct	ft-fta	pct	off	def	tot	avg	pf	а	t/o	blk	stl	pts	avo
CHARLESTON SOUTHER	11-12-16	9	1-4	.250	1-3	.333	0-0	.000	1	0	1	1.0	2	0	0	0	1	3	3.0
HOWARD	11-15-16	5	0-0	.000	0-0	.000	2-2	1.000	0	0	0	0.5	0	0	0	0	0	2	2.5
COPPIN STATE	11-19-16	9	0-2	.000	0-2	.000	0-0	.000	0	0	0	0.3	3	0	1	0	2	0	1.7
MOREHEAD STATE	11-30-16	3	0-0	.000	0-0	.000	0-0	.000	0	0	0	0.3	1	1	0	0	0	0	1.3
USC UPSTATE	12-10-16	7	0-1	.000	0-1	.000	0-0	.000	0	0	0	0.2	0	0	0	0	1	0	1.0
LONGWOOD	12-17-16	8	1-4	.250	0-2	.000	2-2	1.000	0	1	1	0.3	1	2	0	1	1	4	1.5
MOUNT ST. MARY'S	12-21-16	10	0-0	.000	0-0	.000	1-2	.500	0	0	0	0.3	1	0	0	0	0	1	1.4
BAYLOR	1-4-17	2	0-0	.000	0-0	.000	0-0	.000	0	0	0	0.3	0	0	0	0	0	0	1.3
OKLAHOMA	1-8-17	0	0-0	.000	0-0	.000	0-0	.000	0	0	0	0.2	0	0	0	0	0	0	1.1
IOWA STATE	2-4-17	1	0-0	.000	0-0	.000	0-0	.000	0	0	0	0.2	0	0	0	0	0	0	1.0
OKLAHOMA STATE	2-11-17	1	0-0	.000	0-0	.000	0-0	.000	0	0	0	0.2	0	0	0	0	0	0	0.9
at Iowa State	2-18-17	1	0-1	.000	0-0	.000	0-0	.000	0	0	0	0.2	0	0	0	0	0	0	0.8
KANSAS	2-27-17	1	0-0	.000	0-0	.000	0-0	.000	0	0	0	0.2	0	0	0	0	0	0	0.8
Totals		0 57	2-12	.167	1-8	.125	5-6	.833	1	1	2	0.2	8	3	1	1	5	10	0.8

Games played: 13 Minutes/game: 4.4 Points/game: 0.8 EG Pct: 16.7 3FG Pct: 12.5 FT Pct: 83.3

Rebounds/game: 0.2 Assists/game: 0.2 Turnovers/game: 0.1 Assist/turnover ratio: 3.0 Steals/game: 0.4 Blocks/game: 0.1

Bailey Thomas Conference Statistical Totals

	- - -																			
			Total		3-Point		F-Throw	s		Rebo	unds								Scori	ng
Season	gp-gs	min/avg	fg-fga	pct	fg-fga	pct	ft-fta	pct	off	def	tot	avg	pf	fo	ast	to	blk	stl	pts	avg
2016-17 TOTAL	6-0 6-0	6/1.0 6/1.0	0-1 0-1	.000. .000	0-0 0-0	.000. .000.	0-0 0-0	.000. .000	0 0	0 0	0 0	0.0 0.0	0 0	0 0	0 0	0 0	0 0	0 0		0.0 0.0

Bailey Thomas Career Statistical Totals

			Total		3-Point		F-Throw	s		Rebo	unds								Scori	ng
Season	gp-gs	min/avg	fg-fga	pct	fg-fga	pct	ft-fta	pct	off	def	tot	avg	pf	fo	ast	to	blk	stl	pts	avg
2016-17 TOTAL	13-0 13-0	57/4.4 57/4.4	2-12 2-12	.167 .167	1-8 1-8	.125 .125	5-6 5-6	.833 .833		1 1	2 2	0.2 0.2					1 1			0.8 0.8

Thomas' Season Highs

J
Points 4, Longwood (12/17/16)
Minutes 10, Mount St. Mary's (12/21/16)
FGM1, 2x, last, Longwood (12/17/16)
FGA4, 2x, last, Longwood (12/17/16)
FG% 25.0%, 2x, last, Longwood (12/17/16)
3FGM 1, Charleston Southern (11/12/16)
3FGA 3, Charleston Southern (11/12/16)
3FG%33.3%, Charleston Southern (11/12/16)
FTM2, 2x, last, Longwood (12/17/16)
FTA 2, 3x, last, Mount St. Mary's (12/21/16)
FT%100.0%, 2x, last, Longwood (12/17/16)
Rebounds1, 2x, last, Longwood (12/17/16)
Assists 2, Longwood (12/17/16)
Turnovers
Blocks 1, Longwood (12/17/16)
Steals

Thomas' Career Highs

	•
Points4, Lo	ongwood (12/17/16)
Minutes10, Mount S	St. Mary's (12/21/16)
FGM1, 2x, last, Lo	ongwood (12/17/16)
FGA4, 2x, last, Lo	ongwood (12/17/16)
FG% 25.0%, 2x, last, Lo	ongwood (12/17/16)
3FGM1, Charleston	Southern (11/12/16)
3FGA 3, Charleston	Southern (11/12/16)
3FG%33.3%, Charleston	Southern (11/12/16)
FTM2, 2x, last, Lo	ongwood (12/17/16)
FTA 2, 3x, last, Mount S	St. Mary's (12/21/16)
FT%100.0%, 2x, last, Lo	ongwood (12/17/16)
Rebounds1, 2x, last, Lo	ongwood (12/17/16)
Assists 2, Lo	ongwood (12/17/16)
Turnovers 1, C	oppin St. (11/19/16)
Blocks 1, Lo	ongwood (12/17/16)
Steals2, C	oppin St. (11/19/16)



XII

WEST

VIRGINI A

ALL-AMERICA CANDIDATE

PERSONAL

- Hometown: Atlanta, Ga.
- Height: 5-10
- Class: Sophomore
- Position: Guard
- Major: Multidisciplinary Studies

MARTIN NOTABLES

- Team Co-Captain
- 2017 All-Big 12 First Team
- Big 12 Conference Player of the Week (Feb. 13)
- NCAA Starting Five (Feb. 14)
- 2016 Savannah Invitational MVP
- 2016 Savannah Invitational All-Tournament Team
- 2016 Big 12 Freshman of the Year
- 2016 Big 12 All-Freshman Team
- 2016 USBWA National Freshman of the Year Finalist
- 2016 Waco Tribune All-Freshman Team
- Big 12 Commissioner's Honor Roll
- Garrett Ford Academic Honor Roll

STATISTICALLY SPEAKING

- Her 17.8 points per game are second in the Big 12.
- Averaging 1.9 steals per game, which is fourth in the league.
- Ranks sixth in the league with a 80.0 free throw percentage.
- Eighth in the Big 12 with 2.0 three-pointers per game.
- Has tallied 895 points and 126 assists in 65 career games.
- Fourth on WVU's sophomore list with 533 points.
- Her 61 three-pointers are sixth on WVU's sophomore list.
- Reached double-figure scoring in 28 of 30 games this season
- Scored a career-high 35 points at Oklahoma (Feb. 7), ranking as the second-best single-game performance by a West Virginia sophomore.
- Netted 30 points against Oklahoma State (Feb. 11), becoming the first Mountaineer since Meg Bulger in 2005 to score 30 or more points in back-to-back games
- Had first career double-double with 18 points and 11 rebounds in the win over No. 20 Oklahoma (Jan. 8).

WHAT THEY'RE SAYING

"She's an incredible player. She comes from a great high school program, and has really expanded her game since she's come here. She's done a great job of taking her game to a new level."
 Ole Miss Head Coach Matt Insell

MARTIN CAREER STATS

140-347

61-169



WF

PERSONAL

- Hometown: Pittsburgh, Pa.
- Height: 6-5
- Class: Senior
- Position: Center
- Major: Bachelor's in pyschology/communications (Graduate)

MONTGOMERY NOTABLES

- Team Co-Captain
- Big 12 All-Academic First Team
- 2017 & 2016 Big 12 All-Defensive Team
- 2017 All-Big 12 Honorable Mention
- Three-Time WVU Student-Athlete of the Week
- NCAA Weekly Starting Five (Dec. 7)
- 2016 All-Big 12 Second Team
- Big 12 Commissioner's Honor Roll
- Garrett Ford Academic Honor Roll

STATISTICALLY SPEAKING

- Second all-time at WVU with 316 career blocks.
- Fourth all-time in the Big 12 in career blocks.
- Leads the Big 12 with a 68.0 field goal percentage.
- Ranks 12th in the NCAA with 2.8 blocks per game.
- On track to set school record with a career 59.7 field goal percentage.
- Fourth all-time at WVU with 898 career rebounds.
- Fourth all-time at WVU with 311 career offensive boards.
- Second in rebounding in the Big 12 with 9.1 boards per game.
- Her 3.3 offensive rebounds per game are T-2nd in the Big 12.
- Currently fourth in the Big 12 with 5.8 defensive rebounds per game.
- Her 19 career double-doubles are seventh-most all-time at WVU and the most for a Mountaineer since 1999.
- Montgomery's 17/18 performance against Charleston Southern is the best for a Mountaineer since Donna Abbott inked 22 points and grabbed 19 rebounds against Rutgers Feb. 1991.
- Montgomery tallied a career-high 23 points, grabbed 18 rebounds and blocked six shots against Morehead State on Nov. 30. She joined Georgeann Wells (1984) as the only Mountaineers to score 20+, rebound 18+ and block 5+ in a game.
- Voted as the NCAA's Toughest Defender by HeroSports.com.

.392 111 183 .679 85 199 .718 99 174 .603 311 587

0-0 0-0 0-0 0-0 0-0

000

56-78 144-239

MONTGOMERY CAREER STATS

140-206 680

30-30

201	ST VIRGINIA MOUNTAINEERS 6-17 Record: 20-10, 7-10 BIG hkings: NR (AP)/NR (Coaches)	Typice MARTIN	eye-EE-shuh ANN-juh TIE-neece CHRIS-tuh-Iynn mih-CYC Luh-NAY tee-AH-nuh mull-DRO sha-NIGH-uh DEZ-uh-ray par-DEE NEE-uh	Head Coach: Mike Carey Associate Head Coach: Chester Nichols ON Assistant Coach: Diane Richardson Assistant Coach: Lester Rowe Operations/Asst. to HC: Patrick Biondo Video Coordinator: Craig Carey Coordinator of Player Development: Lauren Reda
	PPG FG% 3FG% 3P/G FT% RM APG TM 74.6 44.6 35.0 6.7 72.2 +6.8 15.9 -0.5 nents 62.0 37.1 29.8 4.9 69.2 - 10.3 - Rank 2 3 5 4 4 3 2 8 Rank T-29 33 48 97 90 29 40 197	8.4 5.8 2012-13. Oklaho 8.6 2.8 • Tynice Martin (oma has won the two (All-Big 12 First Team	ifth Big 12 Championship since joining the league in previous meetings in the Big 12 tourney (2013, 2015). n), Lanay Montgomery (Big 12 All-Defensive Team/ All-Big 12 HM) picked up Big 12 honors on Wednesday.
2	Alexis BREWER Guard, 5-9, So1L Buffalo, Ky./Bardstown	PPG RPG APG Season 6.7 2.3 2.0 Career 5.1 1.6 1.3 Season: Pts: 16 Reb: 5 Ast: Career: Pts: 16 Reb: 5 Ast:	5	 Academic All-Big 12 Second Team Leads Big 12 with 44.4% 3-PT FG percentage Made at least one 3-PTR in last 9 of last 10 games Finished with 7 PTs and 4 REBs vs. Kansas Grabbed two REBs at Oklahoma State (Feb. 25)
8 4	Nia STAPLES Guard, 5-9, FrHS Cincinnati, Ohio/Lakota West	PPG RPG APG Season Season: Pts: Reb: Ast:		 Averaged 16.9 ppg, 5.5 rpg, 2.5 spg and 2.4 apg at Lakota West '16 AP Ohio co-Player of the Year '16 Sports Woman of the Year by Ohio-Northern Kentucky Women's Sports Association
5	Tynice MARTIN Guard, 5-10, So1L Atlanta, Ga./SW Atlanta Christian Aca.	PPG RPG APG Season 17.8 4.3 2.4 Career 13.8 3.7 1.9 Season: Pts: 35 Reb: 11 Ast Career: Pts: 35 Reb: 11 Ast PPG RPG APG	40.9 36.1 80.0 40.7 31.9 80.2 7	Unanimous All-Big 12 First Team 2nd in Big 12 with 17.8 points per game 16th Mountaineer to eclipse 500 PTs in a season Made 5+ FGs and scored 15+ in last 4 GMs Lead WVU with 17 PTs & had 6 REBs vs. Kansas All-Big 12 Honorable Mention
11	Teana MULDROW Forward, 6-1, Jr2L East Orange, N.J./East Orange	PPG PPG PPG PPG Season 14.7 8.5 2.7 Career 10.4 6.0 1.5 Season: Pts: 25 Reb: 15 Ast: Career: Pts: 25 Reb: 15 Ast: PPG RPG APG	47.9 37.3 78.7 44.2 35.8 69.0 7	 All-Big 12 Horotable Method Became 33rd Mountaineer to reach 1,000-PT club Reached double-figures in last 7 games Had 15 PTs and 11 REBs in win over Kansas vs. TCU (Feb. 22), had CH 25 PTs and 14 REBs Academic All-Big 12 Second Team
12	Chania RAY Guard, 5-8, Jr1L Alexandria, Va./Florida State	Season 8.6 4.0 5.9 Career 6.8 3.1 4.3 Season: Pts: 23 Reb: 7 Ast: 1 Career: Pts: 23 Reb: 7 Ast: 1	33.9 28.6 82.9 32.8 28.1 73.1 1	 Leads Big 12 & 24th in NCAA with 5.9 APG Dished out 5+ ASTs in last seven games Tallied 11 PTs and had 5 REBS vs. Kansas 1st DBL-DBL with 14 PTs & 10 ASTs vs. K-State
13	Kristina KING Forward, 6-3, JrTR Mebane, N.C./Gulf Coast State	Season 7.1 4.9 0.7 Season: Pts: 16 Reb: 10 Ast:	53.3 0.0 51.5 4	Grabbed 2+ rebounds in last 5 games Scored 13 PTs and had 5 REBs vs. Kansas Scored 4+ PTs in each of the last three games Tallied 14 PTs and 5 REBs at TCU (Dec. 29) Matched SH 16 PTs & had SH 9 REBs vs. Ole Miss
<u>14</u>	Bailey THOMAS Guard, 5-9, FrHS Rochester Hills, Mich./Centennial (Nev.)	PPG RPG APG Season 0.8 0.2 0.2 Season: Pts: 4 Reb: 1 Ast: 2		 Logged one minute vs. Kansas (Feb. 27) Played SH 10 mins vs. Mount St. Mary's Scored SH 4 PTS and had 2 ASTs vs. Longwood Made collegiate debut vs. Charleston Southern (Nov. 12), hitting a trey and grabbing a rebound
15	Lanay MONTGOMERY Center, 6-5, Sr3L Pittsburgh, Pa./Aca. of the Holy Cross	PPG RPG APG Season 11.2 9.1 0.9 Career 6.5 7.1 0.4 Season: Pts: 23 Reb: 18 Blk: Career: Pts: 23 Reb: 24 Blk:		 Big 12 All-Defensive Team All-Big 12 Honorable Mention Leads the Big 12 with a 68.0 FG% 4th at WVU 316 career BLKs & 4th with 898 REBs Had 9 REBs and 7 PTs vs. Kansas (Feb. 27)
20	Desiree RHODES Post, 6-1, Sr1L Aurora, III./Wabash Valley College	PPG RPG APG Season 0.9 2.8 0.2 Career 1.0 2.3 0.2 Season: Pts: 6 Reb: 12 Blk: Career: Pts: 6 Reb: 12 Blk:	0.6 32.3 23.1 0.4 41.3 26.3 3 3	 Academic All-Big 12 Second Team Pulled down 2 REBs and had an AST vs. Kansas Had 5 REBs, 2 BLKs and 2 STLs at Oklahoma Led WVU with 9 REBS in the win over Longwood Grabbed CH 12 REBs in win over Charleston So.
22	Katrina PARDEE Guard, 5-9, So1L Cedar Park, Texas/Vista Ridge	PPG RPG APG Season 7.0 2.0 1.1 Career 6.4 2.0 1.0 Season: Pts: 17 Reb: 6 Ast: 1 Career: Pts: 19 Reb: 6 Ast: 1	35.6 36.0 82.1 34.4 32.0 83.7 10 10	 Academic All-Big 12 First Team Finished with three points vs. Kansas (Feb. 27) Had 6 PTs and 4 REBs at Oklahoma State (Feb. 25) Netted 12 PTs & had a CH 80% 3-PTFG% vs. OSU Netted SH 17 PTs and CH 6 REBs vs. Coppin St.
23	Aisha EDWARDS Guard, 5-8, JrTR Boca Raton, Fla./Chipola JC	PPG RPG APG Season Season: Pts: Reb: Ast:		NJCAA Second Team All-America Averaged 14.4 ppg, 5.8 apg and 3.3 rpg at Chipola Junior College Previously played with Miami (Fla.) before playing at Chipola JC in 2015-16
24	Anja MARTIN Forward/Guard, 5-11, So1L San Antonio, Texas/John Paul Stevens	PPG RPG APG Season 1.4 0.9 0.2 Career 1.1 0.8 0.2 Season: Pts: 8 Reb: 4 Blk: 1 Career: Pts: 8 Reb: 4 Blk: 1	53.8 37.5 35.3 34.8 30.0 42.9 1	Played seven minutes vs. Kansas (Feb. 27) Made 2-of-3 and finished with 4 PTs vs. TCU Tallied 4 PTs, 2 REBs and an AST at TCU (Dec. 29) Netted CH 8 PTs and 4 REBs in win over CSU (Nov. 12)
45	Marlena SCHMIDT Forward, 6-6, FrRS Eighty Four, Pa./Ringgold	PPG RPG APG Season 0.0 0.6 0.0 Season: Pts: 0 Reb: 2 Ast: 0	0.0 0.0 0.0	Logged one minute vs. Kansas (Feb. 27) Grabbed a rebound in 2 MINs vs. Iowa State Collected SH 2 REBs vs. Mount St. Mary's Grabbed a rebound in win over USC Upstate Redshirted during the 2015-16 season
55	Krystaline McCUNE Forward, 6-4, FrHS Louisville, Ky./duPont Manual	PPG RPG APG Season Season: Pts: Reb: Ast:	FG 3FG FT	 Averaged 9.5 points and 8.5 rebounds as a senior at duPont Manual Suffered a knee injury during the Kentucky State Tournament as a senior



2016-17 WVU PHOTO ROSTER

