

WOMEN'S BASKETBALL

WVU ATHLETIC COMMUNICATIONS PO Box 877 | Morgantown, WV 26507-0877 304.293.2821

WVVUSPCRT5.com

2016-17 SCHEDULE/RESULTS

OVERALL:	8-0
BIG 12:	0-0
HOME:	5-0
AWAY:	0-0
NEUTRAL:	3-0

DATE	OPPONENT	TIME/RESULT
<u>Oct. 31</u>	Concord (exh.)	W, 104-48
<u>Nov. 12</u>	Charleston Southern	W, 88-38
<u>Nov. 15</u>	Howard	W, 95-49
Nov. 19	Coppin State	W, 69-39
Nov. 22	vs. North Carolina A&T ^	W, 80-64
Nov. 23	vs. East Carolina ^	W, 79-47
Nov. 24	vs. Auburn^	W, 56-52
Nov. 27	High Point	W, 82-59
Nov. 30	Morehead State	W, 94-53
Dec. 4	Ole Miss ^{&} (Nexstar)	4:00 p.m.
Dec. 10	USC Upstate	6:30 p.m.
Dec. 17	vs. Longwood #	4:00 p.m.
Dec. 21	Mount St. Mary's	6:30 p.m.
Dec. 29	at TCU ⁺	7:30 p.m.
Jan. 1	at K-State [*] (Cox Kansas)	2:00 p.m.
Jan. 4	Baylor (FS2)	7:00 p.m.
Jan. 8	Oklahoma [*] (FS1)	4:00 p.m.
Jan. 11	at Texas Tech (FSSW+)	7:30 p.m.
Jan. 14	Texas	4:00 p.m.
Jan. 18	at Kansas [*] (ESPN3)	8:00 p.m.
<u>Jan. 21</u>	at Baylor * (FSN)	2:00 p.m.
Jan. 25	Texas Tech	7:00 p.m.
Jan. 29	at Texas [*] (FS1)	4:00 p.m.
Feb. 4	Iowa State	12:00 p.m.
Feb. 7	at Oklahoma * (SoonerSportsT	V) 8:00 p.m.
Feb. 11	Oklahoma State	6:30 p.m.
Feb. 15	K-State (ROOT SPORTS)	7:00 p.m.
Feb. 18	at Iowa State *	1:00 p.m.
Feb. 22	TCU	7:00 p.m.
Feb. 25	at Oklahoma State *	6:00 p.m.
Feb. 27	Kansas [*] (ROOT SPORTS)	7:00 p.m.
Mar. 3-6	Phillips 66 Big 12 Champ	

^ Savannah Invitational (Savannah, Ga.)

Played in Charleston, W.Va.

Big 12 Conference Game

+ Phillips 66 Big 12 Championship (Oklahoma City, Okla.) All times Eastern • Dates and times subject to change

MEDIA CONTACT:

Russell Luna/Associate Director Email: Russell.Luna@mail.wvu.edu Office: (304) 293-2821 Cell: (304) 290-6236

GAME 9 // #16/17 WEST VIRGINIA vs. OLE MISS

SUN., DEC. 4, 2016 | 4 P.M. ET | WVU COLISEUM (14,000) | MORGANTOWN, W.VA.

Ranking (AP/Coaches)NR/NR 2016-17 Record6-1, 0-0 SEC Head Coach Matt Insell 4th Season at OM47-55 (.461) 4th Season OverallSame Scoring Leader .. Muhammad, 14.7 ppg Rebounds Leader.....Joseph, 6.0 rpg Assists Leader Sisk, 5.0 apg Steals Leader Sisk, 2.3 spg Blocks Leader Hart, 0.6 bpg

OLE MISS

GAME INFORMATION

Tickets WVUGAME.com TV ... Nexstar Broadcasting/WVUsports.com Radio ... Mountaineer Sports Network from IMG Talent Dan Zangrilli and Meg Bulger Live Twitter Updates......@WVUWBB



#16/17 WEST VIRGINIA

	10/17
Ranking (AP/Coaches)	
2016-17 Record	8-0, 0-0 Big 12
Head Coach	
16th Season at WVU	
29th Season Overall	.618-273 (.694)
Scoring LeaderT. N	lartin, 20.1 ppg
Rebounding LeaderMo	ntgomery, 10.6 rpg
Assists Leader	
Steals Leader	Ray, 2.3 spg
Blocks Leader Montg	omery, 3.4 bpg

THE TREND

SEC/BIG 12 CHALLENGE

No. 16/17 West Virginia participates in the SEC/Big 12 Challenge for the first time on Sunday. On Nov. 24, the Mountaineers toppled SEC foe No. 23 Auburn, 56-52, to win the Savannah Invitational.

WEST VIRGINIA'S PROBABLE STARTERS

P #	Name	Ht.	CI.	Hometown	PPG	RPG	FG%	3FG%	Other Stat
G 12	Chania RAY	5-8	Jr.	Alexandria, Va.	8.0	4.1	33.9	30.0	6.3 APG
G 22	Katrina PARDEE	5-9	So.	Cedar Park, Texas	8.5	2.4	41.8	43.8	1.8 3PG
G 5	Tynice MARTIN	5-10	So.	Atlanta, Ga.	20.1	3.6	45.0	30.4	2.1 SPG
				East Orange, N.J.					
C 15	Lanay MONTGOMERY	6-5	Sr.	Pittsburgh, Pa.	11.3	10.6	66.7	0.0	3.4 BPG

QUICK HITTERS

- No. 16/17 West Virginia cruised to a 94-53 win over Morehead State on Wednesday to improve to 8-0 on the season. WVU has won 29 consecutive games against nonconference opponents at the WVU Coliseum and 10 straight at home.
- Lanay Montgomery notched a career-high 23 points, matched a season-high 18 rebounds and blocked six shots in the win. She joined Georgeann Wells (1984) as the only two Mountaineers to score 20+, rebound 18+ and block 6+ in a game.
- Teana Muldrow also recorded a double-double in the win with 18 points and 13 rebounds.
- West Virginia is second nationally with a 28.9 field goal percentage defense. The Mountaineers are seventh in scoring margin (+30.3), seventh in blocked shots per game (7.3 bpg) and eighth in scoring defense (50.1 ppg).
- WVU and Ole Miss meet for the fourth time. The Rebels (6-1) hold a 2-1 edge in the series. WVU won the last meeting on Nov. 15, 2013, 86-56, in Honolulu, Hawaii.



V

STATISTICAL COMPARISONS

		014
0	WVU	OM
Scoring		
Per Game		
Scoring Margin	+30.3	+24.6
Scoring Defense	50.1	48.7
Field Goals-Att	230-500	186-431
Field Goal %	460	432
Field Goal Defense	289	293
3-Pt FG-Att	. 51-146	48-135
3-Pt FG %	349	356
3-Pt FG Per Game.	6.4	6.9
3-Pt FG Defense	240	194
Free Throws	132-191	93-145
FT Percentage	691	641
FT Made Per Game		
Rebounds		
Per Game	47.2	
Margin	+11.3	+5.9
Assists		
Per Game	15.3	14.9
Turnovers		
Per Game		
Margin		
Assist/TO Ratio		
Steals		
Per Game		
Blocks		
Per Game		
Win/Loss Streak		
win/Loss Streak	٧٧٥	VV 1

SERIES HISTORY

OLE MISS LEADS SERIES, 2-1

In Morgantown: First Meeting		
In Oxford: Ole Miss leads, 1-0		
At Netural Site: Series tied, 1-1		

Last Three Meetings:

Nov. 15, 2013 - W, 86-56 - Honolulu Dec. 29, 1985 - L, 66-86 - Miami Dec. 8, 1984 - L, 72-84 - Oxford

SCOUTING OLE MISS

• Ole Miss (6-1) collected an 89-41 win over Jackson State on Thursday after suffering a 64-57 setback at UNLV last Sunday.

• The Rebels are third nationally, just behind WVU, with a 29.3 field goal percentage defense. Ole Miss is fourth nationally with a 3-point field goal defense of 19.4% and is 15th with 23.0 turnovers forced per game.

Ole Miss is averaging 73.3 points per game and limiting opponents to 48.7 ppg, which is fourth in the NCAA in scoring defense.
Madinah Muhammad leads Ole Miss with 14.7 points per game. Preseason All-SEC Second Team honoree Shandricka Sessom is second on the squad with 14.3 points per contest followed by Erika Sisk's 10.1 points per game. Shequila Joseph leads the Rebels with 6.0 rebounds per contest.

• The Rebels, under fourth-year head coach Matt Insell, were predicted to finish 14th in the SEC as voted by the league's coaches.

2016-17 NUMERICAL ROSTER & PRONUNCIATIONS



	News	Designed	D		N.	lless in a less in a less internet
NO.	Name	Pronunced	Pos.	Ht.	<u>Yr.</u>	Hometown/Previous School
2	Alexis Brewer		G	5-9	So.	Buffalo, Ky./Bardstown
4	Nia Staples	NEE-uh	G	5-9	Fr.	Cincinnati, Ohio/Lakota West
5	Tynice Martin	TIE-neece	G	5-10	So.	Atlanta, Ga./SW Atlanta Christian Aca.
11	Teana Muldrow	tee-AH-nuh MULL-di	rohF	6-1	Jr.	East Orange, N.J./East Orange
12	Chania Ray	shuh-NYE-uh	G	5-8	Jr.	Alexandria, Va./Florida State
13	Kristina King		F	6-3	Jr.	Mebane, N.C./Gulf Coast State
14	Bailey Thomas		G	5-9	Fr.	Rochester Hills, Mich./Centennial (Nev.)
15	Lanay Montgomery	luh-NAY	C	6-5	Sr.	Pittsburgh, Pa./Aca. of the Holy Cross
20	Desiree Rhodes	DEZ-uh-ray	P	6-1	Sr.	Aurora, III./Wabash Valley College
22	Katrina Pardee	par-DEE	G	5-9	So.	Cedar Park, Texas/Vista Ridge
23	Aisha Edwards	eye-EE-shuh	G	5-8	Jr.	Boca Raton, Fla./Chipola College
24	Anja Martin	ANN-juh	F/G	5-11	So.	San Antonio, Texas/John Paul Stevens
45	Marlena Schmidt		F	6-6	r-Fr.	Eighty Four, Pa./Ringgold
55	Krystaline McCune	CHRIS-tuh-lynn mih-CYOC	N.F	6-4	Fr.	Louisville, Ky./duPont Manual
1100	d Osesha Miles O		· · · · ·			

Head Coach: Mike Carey (16th season)

Associate Head Coach: Chester Nichols (9th season)

Assistant Coaches: Diane Richardson (1st season), Lester Rowe (6th season)

LAST TIME OUT

- West Virginia used a 13-0 first-quarter run and a 17-0 second-quarter run to collect a 94-53 victory over Morehead State on Wednesday.
- Lanay Montgomery joined Georgeann Wells (1984 vs. Marshall) as only the second WVU player to score 20+, rebound 18+ and block 5+ shots in a game. Montgomery finished with a career-high 23 points, matched a season-high 18 rebounds and blocked six shots in 25 minutes of action.
- Teana Muldrow also recorded a doubledouble with 18 points and 13 rebounds. Montgomery and Muldrow are the first to reach double-doubles in back-to-back games since Liz Repella and Takisha Granberry in the 2008 campaign.
- West Virginia has now won 29 consecutive games against nonconference opponents at the WVU Coliseum since the 2013-14 season and 10 consecutive games at the Coliseum since Feb. 6, 2016.

A BLAZING START

- West Virginia, 8-0, is off to its best start since the 2010-11 season, when the Mountaineers finished the nonconference slate at 13-0 and started the year 16-0.
- Other best season-opening starts under Mike Carey include 9-0 in 2004-05 and 10-0 in 2002-03.

PHYSICAL FOR 40

- West Virginia has limited its first eight opponents this season to less than 40 percent shooting and four of those less than 30 percent: Charleston Southern (17.7%), Howard (32.0%), Coppin State (22.6%), NC A&T (32.2%), ECU (35.8%), Auburn (27.6%), High Point (35.6%) and Morehead State (29.4%).
- Through eight games, opponents are shooting just 28.9 percent (136-of-471).
- WVU has converted 160 opponent turnovers (20.0 TOPG) into 188 points (23.5 ppg) this season.
- The Mountaineers have 83 steals (10.4 spg) on the season and reached doubledigit steals in 5-of-8 games: Charleston Southern (11), Howard (15), Coppin St. (10), East Carolina (11) and High Point (16).
- The 11 field goals for Charleston Southern marked the 17th time in program history that WVU has held an opponent to 11 or fewer field goals in a game since 2004.
- In the win over Coppin State, WVU's 14 blocks were the 10th-most in program history and the highest since deflecting 14 against Temple on April 1, 2015.
- The most points allowed in a quarter this season was 24 against NC A&T on Nov. 22.
- ECU was limited to four points in the fourth quarter, tying a record-low for points scored in a quarter by a WVU opponents.

2

IN THE POLLS

Associated	Press	Poll	(Nov.)	28)
710000iatea			(

AS	sociated Press		
	Team	W-L	Pts.
1.	Notre Dame (16)	6-0	803
2.		4-0	797
3.		5-0	766
4.		7-1	725
5.	Maryland	6-0	694
6.	Mississippi State	7-0	636
7.	Louisville	6-1	634
8.	Florida State	6-1	551
9.	Ohio State	5-2	546
10.	UCLA	5-1	541
11.	Stanford	6-1	479
12.	Oklahoma	5-0	445
13.	Washington	6-1	423
14.	Texas	2-2	400
15.	DePaul	5-1	318
16.	West Virginia	7-0	303
17.	Kentucky	5-1	276
18.	Miami	5-1	245
19.	Florida	4-1	192
20.	Syracuse	4-3	146
21.	Colorado	6-0	116
22.	Tennessee	3-2	99
23.	Auburn	6-1	70
24.	Oregon State	3-1	69
	Texas A&M	5-0	68

OTHERS RECEIVING VOTES: South Florida 51, Oregon 49, Arizona State 45, Michigan State 36, Virginia Tech 33, Georgia Tech 30, Marquette 26, Michigan 22, California 20, Northwestern 18, Green Bay 10, Oklahoma State 7, South Dakota State 7, Gonzaga 7, Kansas State 6, Missouri 6, Duke 5, Boise State 5.

USA Today Coaches' Poll (Nov. 29)

Team	W-L	Pts.
1. Notre Dame	6-0	779
2. Connecticut	4-0	770
3. South Carolina	5-0	751
4. Baylor	7-1	680
5. Maryland	6-0	679
6. Mississippi State	7-0	624
7. Louisville	6-1	614
8. Florida St.	6-1	570
9. UCLA	5-1	520
10. Ohio St.	5-2	517
11. Stanford	6-1	469
12. Oklahoma	5-0	452
13. Washington	6-1	412
14. DePaul	5-1	334
15. Texas	2-2	326
16. Miami (Fla.)	5-1	255
17. West Virginia	7-0	244
18. Oregon St.	3-1	191
19. Texas A&M	5-0	156
20. Kentucky	5-1	140
21. Syracuse	4-3	126
22. Michigan State	6-1	120
23. Florida	4-1	105
24. Arizona State	3-2	90
25. Tennessee	3-2	88

OTHERS RECEIVING VOTES: South Florida 77; Michigan 74; California 55; Georgia Tech 34; Virginia Tech 32; Wisconsin-Green Bay 28; South Dakota State 20; Oregon 14; Auburn 10; Oklahoma State 9; Colorado 8; Duke 6; Temple 6; Marquette 5; Missouri 3; Gonzaga 2; Pittsburgh 2; Texas-Arlington 1; Tulane 1; Virginia 1.

SEC/BIG 12 CHALLENGE

 West Virginia is participating in the SEC/Big 12 Challenge for the first time in program history.

- The Mountaineers and Ole Miss have met on three previous occasions. The Rebels won the first two meetings before WVU prevailed, 86-56, over Ole Miss on Nov. 15, 2013, at the Bank of Hawaii Rainbow Wahine Classic.
- Currently, the SEC leads the Challenge, 2-1.

SCHEDULE/RESULTS

#3 South Carolina 76, #14 Texas 67 (H)
#17 Kentucky 82 (H), #12 Oklahoma 68
Kansas State 71 (H), #23 Auburn 66
#6 Mississippi State at Iowa State - 12/3 - 3:30 ET
Texas Tech at Arkansas - 12/3 - 4 ET
Georgia at Oklahoma State - 12/3 - 8 ET
Kansas at Alabama - 12/4 - 12 ET
#4 Baylor at #22 Tennessee - 12/4 - 3 ET
TCU at LSU - 2 ET
Ole Miss at #16 West Virginia - 4 ET

ALMOST HEAVEN, WEST VIRGINIA

- West Virginia has won a school-record 29 consecutive nonconference games inside the WVU Coliseum dating back to Nov. 24, 2013.
- The Mountaineers last loss against a nonconference opponent at the WVU Coliseum came to Ohio State on Nov. 8, 2013, with WVU falling 70-61.
- The previous record of 19 lasted from Dec. 30, 2008 to Jan. 2, 2011.
- West Virginia is 101-7 (.935) at home against nonconference opponents since 2002.
- WVU has registered nine undefeated seasons at home against nonconference competition in 15 years under Mike Carey.

THE THREE MOUNTAINEERS

- West Virginia's three Ms (Tynice Martin, Lanay Montgomery and Teana Muldrow) provide the bulk of the Mountaineers' offense with an average of 45.5 points scored per game.
- Martin leads the Big 12 with 20.1 points per game. She has reached double-figures in 10 consecutive games dating back to March 18, 2016. Martin has made a field goal in 18 consecutive games.
- Muldrow is second on the squad with 14.1 points per contest and 9.8 rebounds per game. Muldrow's rebound total is fourth in the league. Muldrow has made a field goal in 17 consecutive games.
- Montgomery leads the Big 12 with 10.6 rebounds and 3.4 blocked shots per game.
- Montgomery and Muldrow have combined for six double-doubles this season, including back-to-back double-double games against High Point and Morehead State.
- The duo are the first Mountaineer tandem since Takisha Granberry and Liz Repella in November 2008 to record double-doubles in back-to-back games.



Team	Big 12	Overall
West Virginia	0-0	8-0
Kansas State	0-0	7-0
Oklahoma State	0-0	6-0
Iowa State	0-0	5-0
Baylor	0-0	8-1
Oklahoma	0-0	5-1
TCU	0-0	5-1
Texas Tech	0-0	4-2
Kansas	0-0	3-3
Texas	0-0	2-3

Sunday December 4

5-Kansas at Alabama (SECN), Noon 5-TCU at LSU (SECN), 2 p.m. 5-Baylor at Tennessee (ESPN2), 3 p.m. New Orleans at Iowa State, 3 p.m. K-State at Nebraska-Omaha, 3 p.m. Oral Roberts at Oklahoma, 3 p.m. 6-Texas vs. Connecticut (ESPN), 4 p.m. 5-Ole Miss at West Virginia (Nexstar), 4 p.m.

Tuesday, December 6

Texas State at Baylor (FSSW+), 8 p.m.

Wednesday, December 7

Houston at Texas Tech, Noon Harvard at Kansas (ESPN3), 8 p.m. UT-Arlington at K-State (FCS), 8 p.m. Iowa State at Iowa

Thursday, December 8

UT Rio Grande Valley at Oklahoma, 8 p.m. Texas A&M at TCU (FS1), 8:30 p.m.

Saturday, December 10

USC Upstate at West Virginia, 6:30 p.m.

Sunday, December 11

Connecticut at K-State (FS1), 2 p.m. UTRGV at Oklahoma State, 2 p.m. Northern Illinois at Iowa State, 3 p.m. Rhode Island at Kansas (ESPN3), 3 p.m. Tulsa at Oklahoma, 3 p.m. McNeese State at TCU, 3 p.m. Tennessee at Texas (FS1), 4:30 p.m.

Wednesday, December 14 Central Arkansas at Texas Tech, 6:30 p.m.

Thursday, December 15

Winthrop at Baylor (FSSW+), 1 p.m. UT Rio Grande Valley at Texas (LHN), 8 p.m.

Saturday, December 17

Arizona at Kansas (ESPN3), 1 p.m. WVU vs. Longwood (Charleston, W.Va.), 4 p.m. UTSA at Texas (LHN), 6 p.m.

Sunday, December 18

Princeton at K-State (ESPN3), 2 p.m. Texas Southern at TCU, 2 p.m. Delaware State at Iowa State, 3 p.m. Alcorn State at Texas Tech, 4 p.m.

5- SEC/Big 12 Women's Basketball Challenge (campus sites)6- Jimmy V Classic (Uncasville, Conn.)

QUICK FACTS

/	
Location:	Morgantown, W.Va.
Enrollment:	31,514
Founded:	1864
Nickname:	Mountaineers
Colors:	Old Gold & Blue
Conference:	Big 12
President:	E. Gordon Gee
Director of Athletics:	Shane Lyons
Arena:	WVU Coliseum (14,000)
Program Record:	721-544 (44 years)
2015-16 Record:	25-10 (12-6, 3rd in Big 12)
2015-16 Postseason:	NCAA Second Round
NCAA Appearances:	11 (Last in 2016)
WNIT Appearances:	4 (Last in 2015)
Starters R/L:	3/2
Newcomers:	5
Letterwinners R/L:	8/4
Head Coach:	Mike Carey (Salem, '80)
Record at WVU:	330-171 (16 years)
Overall Record:	618-273 (29 years)
Associate HC:	Chester Nichols
Assistant Coaches:	Diane Richardson, Lester Rowe
Dir. of Ops/Ast. to HC:	Pat Biondo
Video Coordinator:	Craig Carey
Cor. of Player Development:	Lauren Reda

MEDIA INFORMATION

WVU ATHLETIC COMMUNICATIONS

Russell Luna/Associate Director/WBB Contact	
russell.luna@mail.wvu.edu	
304-293-2821 (o)	
30/-290-6236 (c)	1

CREDENTIALS

Photographers and media members who wish to cover a game at the WVU Coliseum should contact women's basketball contact/associate director of athletic communications Russell Luna at least 24 hours in advance. Credential pickup is located at the Gold Gate and opens one hour prior to each game.

GAMEDAY

Parking is free and open to the public in the Coliseum parking lot. Parking passes will be provided for only games that coincide with WVU men's basketball games.

The working press area is located on the east side of the main floor at concourse level (22 rows from the playing floor). Press should enter through the Gold Gate with their credentials. Forty-eight seats are available for working media; four television slings are also available. West Virginia grants broadcast rights to the official radio outlet of the visiting team on reciprocal basis.

Accredited photographers may work along the playing floor at both baselines behind the restriction line established by the NCAA. Cutline writers or equipment carriers are not permitted on the playing floor.

The WVU Coliseum also supports wireless internet access. Please see women's basketball contact Russell Luna for login and password information.

Complete statistics are provided to all working media at halftime and postgame. Requested team members and coach Carey will be available for interviews following a 15-minute grace period.

DURING THE WEEK

Any member of the media wishing to interview a player or member of the coaching staff during the week should contact West Virginia women's basketball contact/associate director of athletic communications Russell Luna at least 24 hours in advance.

Cell phone numbers will not be made available and all WVU student-athletes have been instructed to not conduct interviews without prior approval of the athletic communications staff.

A TIME CRUNCH

West Virginia has led for 310 minutes and 57 seconds out of 320 minutes in the first eight games. WVU has only trailed for a total of 2:23 - :13 seconds vs. Howard; 1:35 against Auburn and :35 seconds against Morehead State.

NATION'S BEST

- West Virginia sits in the top 10 nationally in four statistical categories.
- Through games on Dec. 1, WVU is second nationally in field goal percentage defense (28.9%), seventh in scoring margin (+30.3, seventh in blocked shots (7.3 bpg) and eighth in scoring defense (50.1 ppg).
- Chania Ray is 25th nationally and second in the Big 12 with 6.3 assists per game.
- Tynice Martin paces the Big 12 and is 34th in the NCAA with 20.1 points per game.
- Lanay Montgomery's 3.4 blocked shots per game are first in the league and 10th nationally.
- Montgomery is also the league's leading rebounder with 10.6 rpg for 23rd nationally.
- Montgomery leads the Big 12 with 4.5 offensive rebounds per game.

INDIVIDUAL STREAKS OF NOTE

- Lanay Montgomery has blocked at least one shot in 43 of the last 46 contests.
- West Virginia's Tynice Martin has reached double-figure scoring in 16 of her last 18 games, including the last nine contests.
- Martin has made a field goal in 18 consecutive games, while Teana Muldrow has connected on at least one bucket in the last 17 games.

WVU CONTINUES ITS CLIMB

- West Virginia moved up three spots in the Associated Press poll to No. 16 on Monday and moved up six to No. 17 in the USA TODAY Sports Coaches Poll on Tuesday.
- The Mountaineers were in both preseason polls for the fourth time. Other years include: 2014-15 (17 AP/17 Coaches), 2010-11 (11 AP/11 Coaches) and 2007-08 (18 AP/20 Coaches).
- WVU was tabbed to finish fourth in the Big 12 coaches preseason poll.
- Other Big 12 Top 25 teams include: Baylor (4/4), Oklahoma (12/12) and Texas (14/15).

SAVANNAH INVITATIONAL CHAMPS

- Lanay Montgomery's layup with 12 seconds remaining gave the Mountaineers the go-ahead bucket in a 56-52 win over Auburn to clinch the Savannah Invitational Championship on Nov. 24.
- Tynice Martin was named the Savannah Invitational MVP and Teana Muldrow garnered all-tournament accolades.

RADIO INFORMATION

RADIO COVERAGE

The Mountaineer Sports Network from IMG will air every women's basketball game on radio stations throughout West Virginia and on WVUsports.com with announcer Dan Zangrilli on the call and Meg Bulger with the analysis. Fans can also listen to the network on WVUsports.com, the WVU Gameday app and by using the Tuneln Radio app (most broadcasts).

RADIO AFFILIATES

Beckley	W228CF-FM	93.5
Beckley	WBKW-AM	1070
Clarksburg	WPDX-AM	750
Clarksburg	WPDX-FM	104.9
Fairmont	WMMN-AM	920
Fairmont	WRLF-FM	94.3
Montgomery	WMON-AM	1340
Morgantown	WZST-FM	100.9
Parkersburg	WADC-AM	1050
South Charleston	WSCW-AM	1410
St. Albans	WJYP-AM	1300

UPCOMING TV GAMES

Date	Game	Network
Dec. 4	Ole Miss	Nexstar
Jan. 1	at K-State	Cox Kansas
Jan. 4	Baylor	FS2
Jan. 8	Oklahoma	FS1
Jan. 11	Texas Tech	FSSW+
Jan. 18	at Kansas	ESPN3
Jan. 21	at Baylor	FSN
Jan. 29	Texas	FS1
Feb. 7	at Oklahoma	SoonerSportsTV
Feb. 15	K-State	ROOT SPORTS
Feb. 27	Kansas	ROOT SPORTS
Mar. 3-6	Big 12 Tournament	FCS/FSN/FS1/FS2

MEDIA PLANNER

<u>12/2</u> 12/4	Interviews at Coliseum floor - 1 p.m. WVU vs. Ole Miss (Nexstar) - 4 p.m.
12/4	WVO VS. Ole IVIISS (Nexstar) - 4 p.m.
12/9	Interviews at Coliseum tunnel - 4 p.m.
12/10	WVU vs. USC Upstate - 6:30 p.m.
12/15	Interviews at BPF floor - 1 p.m.
12/17	WVU vs. Longwood (Charleston) - 4 p.m.
12/20	Interviews at Coliseum tunnel - 2:30 p.m.
12/21	WVU vs. Mount St. Mary's - 6:30 p.m.
12/28	Interviews at BPF HOT - 2:40 p.m.
12/29	WVU at TCU - 7:30 p.m.
12/31	Interviews by phone (if requested)
1/1	WVU at K-State (FCS) - 2 p.m.

All other media requests need to be arranged through Russell Luna.

WHEN WEST VIRGINIA...

	```
Plays a Home Game:	5-0
Plays a Road Game:	0-0
Plays at a Neutral Site:	3-0
Plays a Big 12 Game:	0-0
Plays a Non-Conference Game:	8-0
Plays on Monday:	0-0
Plays on Tuesday:	2-0
Plays on Wednesday:	2-0
Plays on Thursday:	1-0
Plays on Friday:	0-0
Plays on Saturday:	2-0
Plays on Sunday:	1-0
Maava Mikita Linifarmaa	6.0
Wears White Uniforms: Wears Navy Uniforms:	6-0 2-0
Wears Gold Uniforms:	0-0
	0-0
Wins the Tipoff:	8-0
Does Not Win the Tip:	0-0
Is Ahead at Halftime:	8-0
Is Behind at Halftime:	0-0
Is Tied at the Half:	0-0
Plays an Overtime Game:	0-0
Leads by 10 or More Points:	8-0
Trails by 10 or More Points:	0-0
Leads Entering the Final Minute:	7-0
Trails Entering the Final Minute:	0-0
Is Tied Entering the Final Minute:	1-0
50% or Better From the Field:	2-0
Less than 50% From the Field:	6-0
Allows Opp. to shoot 50%+:	0-0
Holds Opp. to less than 50%:	8-0
Shoots Higher than Opponent:	8-0
Shoots Lower than Opponent:	0-0
Shoots the same as Opponent:	0-0
Outrebounds the Opponent:	8-0
Is Outrebounded by the Opponent:	0-0
Has the Same Number of Rebs.:	0-0
Outressues the Oppenant's Repole	6.0
Outscores the Opponent's Bench: Is Outscored by Opponent's Bench:	6-0 2-0
Same Number of Bench Points:	0-0
Makes More FTs than Opponent:	6-0
Makes Less FTs than Opponent:	2-0
Makes Same Number of FTs:	0-0
Commits More Fouls Than Opp.:	3-0
Fewer Fouls Than Opponent:	4-0
Commits Same Number of Fouls:	1-0
Has More Turnovers than Opp.:	2-0
Has Fewer Turnovers than Opp.: Has the Same Number of TOs:	5-0
Has the Same Number of TOS:	1-0
Scores Less than 60 Points:	1-0
Scores 60-69 Points:	1-0
Scores 70-79 Points:	1-0
Scores 80 or more Points:	5-0
Holds Opponent Under 60 Points:	7-0
Allows Opponent 60-69 Points:	1-0
Allows Opponent 70-79 Points:	0-0
Allows Opponent 80+ points:	0-0
Win-Loss Margin	

#### Win-Loss Margin

Margin:	1	2-5	6-10	11-20	21-30	31+
Record:	0-0	1-0	0-0	1-0	1-0	5-0

#### **MARTIN ON A ROLL**

- Sophomore Tynice Martin has been on fire since Feb. 13, 2016. The sophomore has reached double-figures in 16 of the last 18 contests, including nine consecutive.
- During that stretch, Martin is averaging 17.3 points per game (294 points in 17 games).
- This season, she is averaging 20.1 points per game, which leads the Big 12.
- West Virginia is 5-0 when Martin scores 20 or more points in a game.
- She netted a career-high 28 points and matched a career-best nine field goals in the win over North Carolina A&T on Nov.
  22. Martin added another 27 points against Howard on Nov. 15. Martin tallied 21 points in the win over High Point (Nov. 27).
- Martin averaged 20.0 points, 3.3 rebounds and 2.0 assists in the Savanah Invitational to earn MVP honors - the first regular-season tournament accolade in her career.
- Martin made 30 consecutive free throws from March 18, 2016 to Nov. 24, 2016 - the second longest streak in program history.

#### MONTGOMERY MAKING HER MARK

- Center Lanay Montgomery opened her senior season with a bang, scoring 17 points and grabbing 18 rebounds in the win over Charleston Southern (Nov. 12).
- Montgomery's 17/18 performance is the best for a Mountaineer since Donna Abbott inked 22 points and grabbed 19 rebounds against Rutgers Feb. 1991.
- She joined Georgeann Wells (1984) as the only Mountaineers to score 20+, rebound 18+ and block 5+ in a game.
- Montgomery tallied a career-high 23 points, grabbed 18 rebounds and blocked six shots against Morehead State on Nov. 30.
- Montgomery is third all-time at WVU with 258 career blocked shots. She is 13 away from reaching second place currently held by Asya Bussie (270).
- Montgomery's blocked shot total is fifth alltime in the Big 12.
- She has 710 total rebounds and is seven away from reaching WVU's top 10.
- Additionally, Montgomery has corralled 248 career offensive rebounds, which is sixth. She is 17 away from reaching the top five.
- If trends continue, Montgomery can become the Mountaineers' second-best shooter in program history behind Olayinka Sanni (55.7%). Her career field goal percentage of 55.5% currently ranks second at WVU.

#### MONTGOMERY CAREER WATCH

Record	Total	Rank
Blocked Shots	258	3rd
Total Rebounds	710	11th
Offensive Rebs.	248	6th
Rebound Avg.	6.8	10th

#### ALLSTATE GOOD WORKS TEAM

 Lanay Montgomery was named a nominee to the WBCA Allstate Good Works Team on Wednesday, Nov. 30.

Category	Big 12	NCAA
Scoring Offense	3rd	27th
Scoring Defense	2nd	8th
Scoring Margin	2nd	7th
Free Throw Pct.	3rd	150th
Field Goal Pct.	5th	39th
Field Goal Pct. Defense	1st	2nd
3-Point FG Per Game	6th	124th
3-Point FG Pct.	6th	79th
3-Point FG Pct. Defense	3rd	19th
Rebounding Margin	3rd	22nd
Blocked Shots Per Game	2nd	7th
Assists Per Game	6th	98th
Steals Per Game	2nd	57th
Turnover Margin	5th	83rd
Assist/Turnover Ratio	8th	133rd

#### Individual Top 5 Rankings in Big 12 Big 12 NCAA

Scoring		
Tynice Martin (20.1)	1st	34th
Rebounding		
Lanay Montgomery (10.6)	1st	23rd
Teana Muldrow (9.8)	4th	47th
Field Goal Percentage		
Lanay Montgomery (66.7%)	T-5th	
Assists		
Chania Ray (6.3)	2nd	25th
Free Throw Percentage		
Tynice Martin (93.9%)	2nd	17th
Steals		
Chania Ray (2.3)	3rd	131st
Tynice Martin (2.1)	5th	177th
Blocked Shots		
Lanay Montgomery (3.4)	1st	10th
Offensive Rebounds		
Lanay Montgomery (4.5)	1st	25th
Defensive Rebounds		
Teana Muldrow (6.6)	4th	



#### LENDING A HELPING HAND

- The WVU women's basketball team assisted with the flood recovery efforts that devastated the state in June 2016.
- As a group, the team donated supplies and other items needed. On July 15, 2016, the Mountaineers visited Rainelle, West Virginia, to assist with the efforts. The team helped 'gut' a home by removing anything that had been touched by the flood waters including the kitchen, bathroom, walls and flooring.
- On November 1, 2016, the Mountaineers played an exhibition game against Concord at Robert C. Byrd High School in Clarksburg, West Virginia. All of the proceeds from the contest will be given to those affected by the flooding in Rainelle.

#### **SPECIALTY STATS (WVU/OPP)**

	Paint	Off TO	2nd Chance	Fast Break
CSU	38/2	24/10	21/10	14/0
HOW	32/18	34/18	14/0	14/2
COP	22/18	23/17	15/12	8/10
NCAT	22/14	25/20	17/12	2/2
ECU	34/22	28/13	14/11	2/0
AUB	22/18	8/14	3/5	0/2
HPU	42/8	27/6	18/15	14/2
MSU	52/24	19/11	30/9	12/2
MISS				
USCU				
LONG				
MTSM				
TCU				
KSU				
BU				
UT				
KU				
BU				
TTU				
UT				
ISU				
0U				
OSU				
KSU				
ISU				
TCU				
OSU				
KU				
110				

#### SCORING BREAKDOWN (WVU/OPP)

	Bench	1st half	2nd half	Largest Lead
CSU	23/10	41/13	47/25	50/0
HOW	29/13	39/20	56/29	46/1
COP	8/10	33/13	36/26	32/0
NCAT	16/15	52/28	28/36	29/0
ECU	19/4	39/25	40/22	32/0
AUB	14/8	31/28	25/24	14/1
HPU	19/35	45/31	37/28	25/0
MSU	19/10	52/28	42/25	43/2
MISS				
USCU				
LONG				
MTSM				
TCU				
KSU				
BU				
TTU				
UT				
KU BU				
TTU				
UT				
ISU				
00				
OSU				
KSU				
ISU				
TCU				
OSU				
KU				
1.0				

#### **MAGNIFICENT MULDROW**

- Junior Teana Muldrow needs 275 points to become the 33rd Mountaineer to reach the 1.000-point club.
- Muldrow ranks fourth in the Big 12 with 9.8 rebounds per game.
- Muldrow is 16th all-time at WVU with 91 made treys and needs just four more to pass
- Takisha Granberry for 15th. She is tied for 17th in career blocks (63).
- The East Orange, New Jersey, native is the
- active team leader with 34 games scored in double-figures.
- Muldrow added a second consecutive double-double with 18 points and 13 rebounds against Morehead State (Nov. 30).
- Muldrow earned her first career All-Tournament accolade at the Savannah Invitational, after averaging a double-double with 14.7 points and 11.0 rebounds in wins over North Carolina A&T, ECU and Auburn.

#### **CAREY COACHES 500TH WVU GAME**

- On Nov. 27 against High Point, program all-time wins leader Mike Carey (330-171) coached his 500th game at West Virginia.
- Carey is in his 16th season at the helm of the Mountaineer women's basketball program.
- Carey collected his 325th win at West Virginia with a 69-39 victory over Coppin State.
- He produced 288 wins at Salem and has 330 victories at West Virginia.
- His .659 winning percentage in 16 seasons at WVU is a program-best.
- Mike Carey (616) recorded his 600th career win at the collegiate level with WVU's 72-35 victory over Kansas on Jan. 16, 2016.
- With a win over Morehead State on Dec. 2, 2015. Carev surpassed Kittie Blakemore as WVU's all-time wins leader.

#### CAREY'S HOMECOURT EDGE

- WVU is 393-165 (.704) at the Coliseum. WVU is 187-46 (.803) all-time at home
- under Mike Carey, including 17-0 in 2010.
- WVU has won 29 consecutive games at the Coliseum against nonconference opponents dating back to 2014.
- WVU has finished the nonconference slate undefeated at home nine times in 15 previous seasons under Carey.
- WVU has reached 10+ home wins in 11 of 15 seasons under Mike Carey.
- WVU has won 80 percent or higher of its home games seven of the last eight years.
- WVU is 101-7 (.935) at home against nonconference teams since 2002.

#### HOME RECORDS UNDER CAREY

2016-17	5-0 (1.000)
2015-16	13-2 (.867)
2014-15	19-4* (.827)
2013-14	13-2 (.867)
2012-13	9-6 (.600)
2011-12	14-3 (.824)
2010-11	13-3 (.813)
2009-10	17-0 (1.000)
2008-09	11-6 (.647)
2007-08	11-1 (.917)
2006-07	13-1 (.929)
2005-06	7-6 (.538)
2004-05	14-3 (.824)
2003-04	10-2 (.833)
2002-03	9-4 (.692)
2001-02	9-3 (.750)

WVU played the 2015 WNIT Championship game at the Charleston Civic Center. The NCAA counted the game as a home contest for WVU

### **TEAM LEADERS**

Points			
	G	Points	P/G
Martin, T. Muldrow, T. Montgomery, L. King, K.	8 8 8 8	161 113 90 75	20.1 14.1 11.3 9.4
Rebounds			
Montgomery, L. Muldrow, T. King, K. Ray, C.	<b>G</b> 8 8 8 8	<b>Rebounds</b> 85 78 43 33	<b>R/G</b> 10.6 9.8 5.4 4.1
Assists			
Ray, C. Muldrow, T. Martin, T. Brewer, A.	<b>G</b> 8 8 8 8	Assists 50 18 17 15	A/G 6.3 2.3 2.1 1.9
Steals			
Ray, C. Martin, T. Muldrow, T. King, K.	<b>G</b> 8 8 8 8	<b>Steals</b> 18 17 16 10	<b>S/G</b> 2.3 2.1 2.0 1.3

### GAME FIRSTS

First Points... Pardee (CSU), Montgomery (HOW), Montgomery (COP), Muldrow (NCAT), Muldrow (ECU), Montgomery (AUB), T. Martin (HPU), Pardee (MSU)

First Sub... Brewer (CSU), Brewer (HOW), Rhodes (COP), Rhodes (NCAT), Rhodes (ECU), Brewer (AUB), Brewer (HPU), Brewer (MSU)

### AWARD WINNERS

Kristina King - Preseason Big 12 Newcomer of the Year

#### Tynice Martin

- Preseason All-Big 12 Honorable Mention - Savannah Invitational MVP/All-Tournament

- Lanay Montgomery Preseason All-Big 12 Honorable Mention
- WVU Student-Athlete of the Week (Nov. 14)
- WBCA Allstate Good Works Team Nominee

#### Teana Muldrow

- Savannah Invitational All-Tournament Team



6	-	
	20	
	V	

#### MIKE CAREY Head Coach

16th Season Three-Time Conference Coach of the Year (2003-04 & 2009-10 & 2013-14)

### THE MIKE CAREY FILE

Date of Birth: July 4 Hometown: Clarksburg, W.Va. Alma Mater: Salem, 1980

#### **Coaching Career:**

West Virginia University	
women's head coach	2001-present
Salem International/Teikyo	
men's head coach	1988-2001
Salem	
assistant coach	1987-88
Flemington & Clarksburg Lik	
boy's & girl's head coach Playing Career:	1980-87
boy's & girl's head coach Playing Career: Four-year letterman at Salem	1980-87 1977-80
boy's & girl's head coach Playing Career:	1980-87
boy's & girl's head coach <b>Playing Career:</b> Four-year letterman at Salem WVIAC scoring champion	1980-87 1977-80 1978

### CAREY'S RECORD

Career Record:	618-273 (.694)/29th year
NCAA D-I Career WBB Record: 330-171 (.659)/16th yea	
WVU Record:	330-171 (.659)/16th year
Salem International Record:	288-102 (.611)/13 years
Big 12 Reg. Season:	44-28 (.611) /fourth year
Big 12 Tournament:	4-4 ( .500)/fourth year
NCAA Record:	7-9 (.438)/9 appearances
WNIT Record:	10-3 (.769)/3 appearances

#### CAREY ALL-TIME VS. THE BIG 12

Baylor	1-9
Iowa State	7-2
Kansas	6-2
Kansas State	8-1
Oklahoma	5-5
Oklahoma State	5-3
TCU	9-1
Texas	5-6
Texas Tech	5-4

### WVU BESTS UNDER CAREY

- Recorded his 600th career win with a 72-35 victory over Kansas on Jan. 16, 2016
- Became the program's all-time wins leader after > recording his 302nd career victory vs. Morehead State on Dec. 2, 2015, surpassing Kittie Blakemore (301)
- Set a single-season record with 19 homes wins in 2014-15 season
- Registered a postseason record with five postseason > victories in the 2015 Postseason WNIT
- Named 2014 Big 12 Coach of the Year
- Defeated No. 6/5 Baylor, 71-69, on March 2, 2014, > snapping a 35-game Big 12 win streak on its home court en route to a share of the 2014 Big 12 Conference Regular-Season Title in only second year in the league.
- Has recorded 34 victories over top 25 opponents, > including four over top 15 opponents in the 2014 season, a program first.
- Broke WVU's record for most regular-season wins with 27 in the 2014 season.
- A school record 30 wins in 2013-14.
- Set a new women's basketball attendance record at the WVU Coliseum with 13,447 fans in attendance against No. 1 Baylor on March 2, 2013.
- Recorded its biggest upset, defeating second-ranked Notre Dame 65-63 on Feb. 21, 2012 at Purcell Pavilion in front of a sellout crowd on national television. It was the highest-ranked opponent WVU has defeated and first-ever win at Notre Dame.
- Closed out the 2011-12 season with its field-goal percentage defense ranked No. 3 and scoring defense No. 6 nationally, remaining in the top-10 for the entire season.
- Five consecutive NCAA tournament appearances for first time in program history (2010, 2011, 2012, 2013, 2014)
- > Highest preseason ranking in the 2010-11 Associated Press and USA Today/ESPN Coaches' preseason polls at No. 11.
- Ranking of No. 6 in Coaches' Poll and AP Poll in 2010-> 11 marked the highest in school history.

>	Recorded the best start to a season in school history	
	(19-0 in 2010-11); matching the longest win streak in	
	school history.	

- > The 2010-11 team set a school record for total (49,648) and average (3,103) home attendance; ranking 35th of all NCAA Division I programs and recording the fifthlargest per game increase nationally from the previous season.
- Best 28-game start in school history (25-3 in 2009-10). >
- Two Big East Championship game appearances (2006 and 2010), a WVU first.
- Went a perfect 17-0 at home in 2009-10
- Highest Big East regular-season finish (2nd) in school history with a 13-3 mark in 2009-10
- Four top four Big East finishes in six years (2006-2012)
- Preseason ranked for the first time in the AP (18) and USA Today/ESPN Coaches' (22) Polls (2007-08)
- Consecutive NCAA tournament appearances for first time in school history (2007-08)
- > Defeated then-highest ranked team in program history with 63-54 victory over No. 4 Rutgers, Jan. 29, 2008
- Defeated then-highest ranked road team in program > history with 79-70 victory over No. 5 Louisville, Feb. 7, 2009
- Ten 21-win seasons in 11 years (2004, 2005, 2007, 2008, 2010, 2011, 2012, 2014, 2015, 2016), a school record
- > WVU's 11 Big East wins marked a seven-game improvement from 2006 to 2007, the second-best turnaround in league history
- > Became first No. 12 seed in 24-year history of Big East women's basketball to win a game, let alone advance all the way to the championship (2006)
- Won more postseason Big East games than any other > coach in WVU history
- 2 Postseason WNIT title game appearances (2005, 2015) >
- > Nine NCAA tournament appearances (2004, 2007, 2008, 2010, 2011, 2012, 2013, 2014, 2016)
- 20 regular-season wins in 2006-07 were the most since 1992 (25)

Overall

14-14

15-13

21-11

21-13

15-16

21-11

25-8

18-15

29-6

24-10

24-10

17-14

30-5

23-15

25-10

8-0

Conference

4-12 (t-11th)

6-10 (10th)

10-6 (6th)*

7-9 (t-6th)#

11-5 (4th)*

12-4 (3rd)*

5-11 (11th)

13-3 (2nd)@*

8-8 (10th)*

11-5 (t-4th)*

9-9 (t-5th)*

12-6 (3rd)*

0-0

16-2 (t-1st)@ 7-11 (t-7th)#

4-12 (12th)@

### MIKE CAREY'S OVERALL COACHING RECORD

WIRE CARE I S OVERALL COACHIN					
School	Season	Overall	Conference	School	Season
Salem	1988-89	14-13	9-10 (9th)	WVU	2001-02
Salem	1989-90	19-12	11-9 (7th)	WVU	2002-03
Salem	1990-91	22-9	14-6 (4th)	WVU	2003-04
Salem	1991-92	9-17	7-13 (11th)	WVU	2004-05
Salem	1992-93	25-7	18-3 (1st)	WVU	2005-06
Salem	1993-94	24-4	17-2 (1st)	WVU	2006-07
Salem	1994-95	17-10	13-5 (2nd)	WVU	2007-08
Salem	1995-96	20-9	12-7 (4th)	WVU	2008-09
Salem	1996-97	28-3	19-0 (1st)	WVU	2009-10
Salem	1997-98	28-3	18-1 (1st)	WVU	2010-11
Salem	1998-99	28-4		WVU	2011-12
		_	18-1 (1st)	WVU	2012-13
Salem	1999-00	28-4	16-3 (3rd)	WVU	2013-14
Salem	2000-01	26-7	14-4 (3rd)	WVU	2014-15
Overall	13 seasons	288-102	(.738)	WVU	2015-16
	2 NAIA Appe 5 NCAA Divi			WVU	2016-17

5 NCAA Division II 5 WVIAC Championships

16 seasons Overall 330-171 (.659) 9 NCAA Appearances; 3 WNIT Appearances 3 Conference Championship Game Appearances

3 Conference Coach of the Year Awards

*NCAA Tournament, @Conference Championship Game, #WNIT Runner-Up





## WVU BESTS UNDER MIKE CAREY

Individual

### Team

i cuili
Points 114, at Robert Morris, 2002
Rebounds 62, 2x, last Morehead State, 2016
Offensive Rebounds
Defensive Rebounds 42, 2x, last vs. Longwood, 2016
Field Goal %71.7%, (43/60) at Robert Morris, 2002
Free Throws Made
Free Throws Attempted
Free Throw %
3-Point FGM13, vs. NJIT, 2008; at Cincinnati, 2008; vs. Oklahoma St.;
at Iowa State, 2016
3-Point FGA 30 at Iowa State, 2014
3-Point %69.2% (9/13), at Robert Morris, 2002
Assists 29, vs. Saint Francis, 2015; at Duquesne, 2007; at Robert Morris, 2002
Steals27, North Carolina Central, 2011
Blocks17, vs. Cincinnati, 2011
Largest Margin of Victory73, North Carolina Central, 2011
Fewest Points Allowed in a Game21, Marshall, 2010
Fewest Points Allowed in a Big 12 Contest

Points
Rebounds24, Lanay Montgomery vs. Temple, 2015
Offensive Rebounds 10, Chakhia Cole at Providence, 2005
FGM 15, Meg Bulger vs. Cleveland State, 2006
FGA
FG Percentage (min. 10)100.0 (13-13), Olayinka Sanni vs. Kennsaw State, 2005
3-Point FGM8, 5x, last by Taylor Palmer vs. Oklahoma, 2013
3-Point FGA16, 3x, last by Taylor Palmer vs. Youngstown State, 2011
3-Point % (min. 8)
FTM14, Britney Davis-White vs. Rutgers, 2006
FTA20, Britney Davis-White vs. Rutgers, 2006
FT % (min. 10) 100.0 (12-12) Yolanda Paige vs. St. John's, 2005
Assists
Steals9, Sarah Miles vs. Central Connecticut State, 2010
Blocks9, Lanay Montgomery vs. Kansas State, 2015

### COACHES MIKE CAREY HAS DEFEATED AT WVU

Katie Abrahamson-Hender	son UAlbany
	LINC Greensboro
Katie Abrahamson-Hender Lynn Agee Jane Albright (2)	Wichita State
	Novede
	Nevada
Fred Applin Karen Aston (4) Sharon Baldwin-Tener (2)	Charleston Southern
Karen Aston (4)	Texas
Sharon Baldwin-Tener (2)	East Carolina
LOUITINEV Bandhart	Princeton
Karen Barefoot	Flon
Karen Barefoot John Barnes Kim Barnes-Arico (12)	Voungstown State
Kim Barnes Arias (12)	
Kin barnes-Anco (12)	
Jennifer Bednarek	
Laura Beeman	Hawaii
Agnus Berenato (11) Vanessa Blair (2)	Pitt
Vanessa Blair (2)	Mount St. Mary's
Cindy Blodgett	Maine
Lisa Bluder	lowa
Lisa Bluder Bob Boldon (2)	Voungstown State
Joanne Boyle (2)	Virginio
Anthony Bozzella	Seton Hall
Lynn Bria (2)	Ohio
Kenny Brooks (2)	James Madison
Lynn Bria (2) Kenny Brooks (2) Derek Brown (7) Doug Bruno (3)	Coppin State
Doua Bruno (3)	DePaul
Todd Buchanan	Houston
Barbara Burgess	Delaware State
Dollovno Purrougho	Coppin State
DeWayne Burroughs Dan Burt (4)	
Dari Burt (4)	Elon/Duquesne
Jean Marie Burr Sal Buscaglia (2)	Brown
Sal Buscaglia (2)	
Tonva Cardoza	Temple
Kristin Caruso (2) Royce Chadwick (10)	Longwood
Rovce Chadwick (10)	Marshall
Keith Cieplicki (4) Pete Cinella (3) Cori Close	Svracuse
Pete Cinella (3)	Fairleigh Dickinson
Cori Close	
Corr Close	Oklahama
Sherri Coale (5) Tom Collen (3)	
10m Collen (3)	Louisville
Beth Combs Jim Crowley (3)	Northwestern
Jim Crowley (3)	St. Bonaventure
Joe Curl (2)	Houston
Matt Daniel (4) June Daugherty	Marshall
June Daugherty	Washington State
Ed Davis (2)	Delaware State
Mickie DeMoss	
Anne Donovan (2)	Soton Lal
Chirley Durgen	
Shirley Duncan	Longwood
Dan Durkin (6)	Duquesne
Dana Eikenberg (2)	UMKC
Jamelle Elliott (4)	Cincinnati
Oties Epps	Evansville

Edgar Farmer	Wofford
Kathy Fedoriaka (3)	Bucknell
Bill Fonnelly (7)	lowa State
Kathy Fedorjaka (3) Bill Fennelly (7) Jose Fernandez (7)	
Joe Frager	Fairfield
Beckie Francis (2)	Oakland
Joe Frager Beckie Francis (2) Marianna Freeman	Surgougo
Iom Garrick	Rhode Island
Tom Garrick Tammy George	USC Upstate
Brian Giorgis	Marist
Gail Goestenkors	Toyas
	Iexas
Kelly Greenberg (2)	Boston
Kelly Greenberg (2) Ty Grace Allison Guth	Howard
Allison Guth	Yale
J. Kelly Hall Joe Haigh Adell Harris	Cincinnati
Loo Hoigh	Saint Francia
Adell Harris	UNC Wilmington
DeUnna Hendrix	High Point
Bonnie Henrickson	Virginia Tech (3)
	Kansas (2)
$O_{\rm L}$ and $I_{\rm L}$ illement (5)	
Quentin Hillsman (5) Matt Insell	Syracuse
Matt Insell	Ole Miss
Jim Jabir	Providence
MaChelle Joseph	Georgia Tech
Kelly Kennedy	Akron
Kelly Kennedy. Patrick Knapp (2) Ferne Labati (2) Dania LaForce-Mann	
	Georgeiown
Ferne Labati (2)	Miami, Fla.
Dania LaForce-Mann	Northeastern
Felisha Legette-Jack	Buffalo
Felisha Legette-Jack Jim Lewis	Fordham
Jim Littell (5)	Oklahoma State
Joe Logan Tamika Louis	Loyola Maryland
Iamika Louis	Delaware State
Tooey Loy	High Point
Tooey Loy Phyllis Mangina (4)	Seton Hall
Joe Mathews (2) Trent May	Towson
Trent May	Crand Canyon
	Granu Canyon
Heather Macy Suzie McConnell-Serio (4)	East Carolina
Suzie McConnell-Serio (4)	Duquesne
Melissa McFerrin (2)	American
Kevin McGuff	Xavier
Muffet McGraw (3)	Notro Domo
wullet wicGraw (3)	Notre Dame
Margaret McKeon Terri Mitchell (4)	NJH
Terri Mitchell (4)	Marquette
Jeff Mittie (9)	TCU
	Kansas State
Tari Maran	Indiana
	inuiana
Jennifer Mountain (2)	Santa Clara
Teri Moren Jennifer Mountain (2) Kim Mulkey Tajama Abraham Ngognba	Baylor
Tajama Abraham Ngoonba	Radford
.,	

Cathy Parson       Howard         Deb Patterson (4)       Kansas State         Chris Paul       IPFW         Raegan Pebley (3)       TCU         Harry Perretta (7)       Villanova         Kate Peterson       Cleveland State         Mike Peterson       Wake Forest         Beryl Piper       Central Connecticut State         Laurie Pirtle       Cincinnati         Jill Poe (2)       St. Francis, Pa.         Bill Reinson       Longwood         Deanna Richard       Mercyhurst         Joli Robinson (3)       North Carolina Central         Chrissy Roberts (2)       Eastern Kentucky         Tarrell Robinson Fruchtl (2)       St. Francis, Pa.         Lynn Roman (2)       Robert Morris         Cindy Russo (2)       FIU         Debbie Ryan       Virginia         Brandon Schneider (2)       Kansas         Phil Seymore (6)       Providence         Charlotte Smith (3)       Elon         Dayna Smith       Cornell         Pechone Stepps       St. John's         Gail Striegler       Central Florida         Mary Tappmeyer       North Florida         Larry Tidwell       Lamar         Colby Tilley		
	Chris Paul Raegan Pebley (3) Harry Perretta (7) Kate Peterson Beryl Piper Jill Poe (2) Bill Reinson Deanna Richard Joli Robinson (3) Chrissy Roberts (2) Tarrell Robinson Fruchtl (2) Lynn Roman (2) Cindy Russo (2) Debie Ryan Brandon Schneider (2) Phil Seymore (6) Charlotte Smith (3) Dayna Smith Pechone Stepps Gail Striegler Mary Tappmeyer Larry Tidwell Colby Tilley Greg Todd (2) David Six Phil Stern C. Vivian Stringer (6) Sasca Vanco Sharon Versyp Darcie Vincent Traci Waites Jeff Walz (4) Candi Whitten Adrian Wiggins (2) Bridgett Williams Envinov Belour (6) Bryan Whitten Adrian Wiggins (2) Bridgett Williams Candi Whitama Candi Whitama Candi Williams Candi	IPFW TCU Villanova Cleveland State Wake Forest Connecticut State Connecticut State Cincinnati St. Francis, Pa. Longwood Mercyhurst th Carolina Central Eastern Kentucky Jorth Carolina Central Eastern Kentucky Jorth Carolina A&T Kenacis, Pa. Robert Morris FIU Virginia Kansas Providence Elon Cornell St. John's Central Florida North Florida Presbyterian Appalachian State Pitt Nount St. Mary's Fresno State Wright State La Salle Georretown
Auburn Toyelle WilsonPrairie View A&M Susan Yow (3)Providence Terry ZehCanisius	Ierri Williams-Flournoy (6)	Georgetown
	Toyelle Wilson Susan Yow (3) Terry Zeh	Auburn . Prairie View A&M Providence Canisius



## TRENDS

### **Starts/Games Played**

		7 Career GP-GS	Consecutive
Lanay Montgomery	8-8	.105-80.	52
Teana Muldrow	8-8	88-29	8
Katrina Pardee	8-8	43-43	43
Tynice Martin	8-8	43-8	8
Alexis Brewer	8-0	42-0	0
Chania Ray	8-8	33-32	
Desiree Rhodes	8-0	29-0	0
Anja Martin	8-0	22-0	0
Kristina King	8-0	8-0	0
Bailey Thomas	4-0	4-0	0
Marlena Schmidt	1-0	1-0	0

### **20-Point Games**

	2016-17	Career
Tynice Martin	3	5
Teana Muldrow	1	6
Lanay Montgomery		2

### **Double-Figure Scoring Games**

	2016-17	Career
Teana Muldrow	7	
Tynice Martin	8	27
Lanay Montgomery	4	18
Katrina Pardee	2	10
Chania Ray	1	4
Kristina King	3	
Alexis Brewer	2	3

### **Double-Figure Rebound Games**

	2016-17	Career
Lanay Montgomery	4	
Teana Muldrow	4	7
Desiree Rhodes	1	1

### **Double-Doubles**

	2016-17	Career
Lanay Montgomery		12
Teana Muldrow		4

### Games as WVU Scoring Leader

	2016-17	Career
Tynice Martin	6	13
Teana Muldrow	2	8
Lanay Montgomery	2	5
Katrina Pardee	0	3
Alexis Brewer	0	1

## Games as WVU Rebounding Leader

	2010-17	Garcer
Lanay Montgomery	5	35
Teana Muldrow		
Chania Ray	1	
Desiree Rhodes		

### **Charges Drawn**

## THE LAST TIME...

## Individual

Scored 35 or more points:	
Scored 30 or more points:	
Scored 25 or more points: 28 by	v Tynice Martin vs. North Carolina A&T, 11-23-16
Had 25 or more rebounds:	
Had 15 or more rebounds:18 by	/ Lanay Montgomery, Morehead State, 11-30-16
Had nine or more offensive rebounds:	9 by Arielle Roberson vs. Iowa State, 2-10-16
Had 18 or more assists:	18 by Yolanda Paige vs. Northwestern, 11-22-04
Had 15 or more assists:	17 by Yolanda Paige vs. Longwood, 12-1-04
Had 10 or more assists:1	1 by Chania Ray, Charleston Southern, 11-12-16
Had 10 or more steals:	11 by Maria Tchobanova vs. Pitt, 1-4-96
Had 10 or more blocks:	11 by Georgeann Wells vs. Massachusetts, 3-1-85
	/ Lanay Montgomery, Morehead State, 11-30-16
Recorded at least 30 points and 15 rebounds:	. 35-19 by Georgeann Wells vs. Marshall, 12-22-84
Recorded at least 30 points and 10 rebounds:	
Recorded at least 20 points and 15 rebounds 23-	18 by Lanay Montgomery, Morehead State, 11-30-16
•	21-10 by Teana Muldrow vs. East Carolina, 11-23-16
Recorded at least 20 points and 15 assists: 22	2-15 by Rosemary Kosiorek vs. Duquesne, 2-24-92
Recorded at least 20 points and 10 assists: 2	0-11 by Yolanda Paige at Boston College, 1-20-05
Recorded a triple double: 12 pts, 11 rebs., 10 as	st. by Dionne Morris vs. St. Bonaventure, 12-21-87
	Montgomery & T. Muldrow, 11-27-16 & 11-30-16
Recorded three consecutive double-doubles:	
Recorded back-to-back 30-point games:	Meg Bulger vs. Marshall (36), 1-11-05
	vs. Seton Hall (30), 1-15-05
	Rosemary Kosiorek, 1-22-92 to 2-4-92
1 0	Meg Bulger, 1-8-05 to 1-20-05
Had three consecutive 20-point games:	Bria Holmes, 12-29-14 to 1-7-15
	Bria Holmes, 3-18-16 to 3-20-16
	nes (27) & T. Martin (20) vs. Oklahoma St., 2-27-16
Three players scored 20 points in a game:	J. Morton (26), B. Holmes (24) & T. Muldrow (21)
	at TCU, 1-24-16
Two players recorded double-doubles in a game:	L. Montgomery (23p/18r) & T. Muldrow (18p/13r)
	Morehead State, 11-30-16

### Team

Scored 100 points:	
Gave up 100 points:	
Won by 50 or more points: 50, Charleston Souther	
Lost by 50 or more points:	
Won by 40 or more points:41, Morehead Sta	te, 11-30-16
Lost by 40 or more points:40 at Ohio Sta	ate, 12-22-14
Won by 30 or more points:	na, 11-23-16
Lost by 30 or more points:	aylor, 3-2-13
Won by 20 or more points:	nt, 11-27-16
Lost by 20 or more points:	xas, 2-21-16
Won after trailing by 10+ points:vs. TCU, won 83-72 after trailing by 13 in the third qua	arter, 2-24-16
Won 10 or more consecutive games:	29/14-3/9/14
Won 10 or more consecutive games at home:10, 2/6	ö∕16-present
Lost five or more consecutive games:	)6 to 2-28-06
Played before 5,000 or more people:	
Played before 10,000 or more people:	
West Virginia beat a Top 25 team at home: WVU 82, No. 22 Oklahoma State	
West Virginia beat a Top 10 team at home:No. 12 WVU 63, No. 4 Rutgers	
West Virginia beat a Top 25 team away from home: WVU 61, No. 21/20 Oklahoma State	
West Virginia beat a Top 10 team away from home: No. 11/10 WVU 71, No. 6/5 Baylo	
West Virginia was ranked in the AP Top 25:	
West Virginia was ranked in the AP Top 10:	
West Virginia was ranked in the Coaches' Poll Top 25:	
West Virginia was ranked in the Coaches' Poll Top 10:	
Played an overtime game:	
Played a double-overtime game:	
i layeu a uuusie-ovellille galle	a 10, 1-0-01



## WVU QUARTER RECORDS

### Team

Most Points	
Fewest Points	
Most Rebounds	20, 2nd quarter, Morehead State, 11-30-16
Highest Field Goal % 78.6%	, (11/14), 1st quarter, Fairleigh Dickinson, 12-6-15
Lowest Field Goal %	
Most Free Throws Made	
Most Free Throws Attempted	
Highest Free Throw% (min 10)100.0%	(10/10), 4th quarter, vs. Grand Canyon, 11-24-15
Most 3-Point FGM6, 2x, las	t in 3rd quarter, Charleston Southern, 11-12-16
Most 3-Point FGA 11, 2x, las	t in 3rd quarter, Charleston Southern, 11-12-16
Highest 3-Point %	80.0% (4/5), 2x, 1st quarter, at K-State, 1-6-16
Most Assists	10, 2nd quarter, Coppin State, 11-16-15
Most Blocks5, 3	3x, last, 2nd quarter, Morehead State, 11-30-16
Most Steals	

### Individual

Most Points
Rebounds10 by Teana Muldrow, 4th quarter, Morehead State, 11-30-16
Highest Field Goal % (min. 5) 100.0 %, (5/5), 3x, last, L. Montgomery, 1st quarter, Morehead State, 11-30-16
Most Free Throws Made 6, 2x, last by Teana Muldrow, 4th quarter, Morehead State, 11-30-16
Most Free Throws Attempted8 by Teana Muldrow, 4th quarter, Morehead Stae, 11-30-16
Highest Free Throw % (min. 5) 100.0% (6/6), Tynice Martin, 2nd quarter, Howard, 11-15-16
Most 3-Point FGM3, 4x, last by Katrina Pardee, 2nd quarter, at Iowa State, 3-1-16
Most 3-Point FGA 5 by Tynice Maritn, 3rd quarter, Charleston Southern, 11-12-16
Highest 3-Point % (min. 4) 50.0% (2/4), 4x, last by T. Martin, Morehead State, 11-30-16
Most Assists
Most Blocks4 by Lanay Montgomery, 3rd quarter, Coppin State, 11-19-16
Most Steals

### **OPPONENT QUARTER RECORDS**

### Team

Most Points	
Fewest Points4, 4x, last in 4th quarter, East Carolina, 11-23-16	
Most Rebounds 19, 4th quarter, at Ohio State, 3-20-16	
Highest Field Goal %	
Lowest Field Goal %9.1%, (1/11), 2x, last 4th quarter, vs. East Carolina, 11-23-16	
Most Free Throws Made 12, 2x, last 4th quarter, vs. K-State, 3-5-16	
Most Free Throws Attempted 14, 4th quarter, vs. K-State, 3-5-16	
Highest Free Throw % 100.0% (9/9), 4th quarter, at TCU, 1-24-16	
Most 3-Point FGM5, 4th quarter, at TCU, 1-24-16	
Most 3-Point FGA 10, 2nd quarter, K-State, 2-6-16	
Highest 3-Point % 100.0% (4/4), 3rd quarter, at Baylor, 1-12-16	
Most Assists	
Most Blocks 4, 3x, last 4th quarter, at TCU, 1-24-165	
Most Steals	

## Individual

Most Points
Rebounds
Highest Field Goal % (min. 5) 83.3%, (5/6), 3x, last by K. Mitchell, 2nd quarter, at Ohio State, 3-20-16
Most Free Throws Made7, by Kelsey Mitchell, 3rd quarter, at Ohio State, 3-20-16
Most Free Throws Attempted8, 2x, last by Kelsey Mitchell, 4th quarter, at Ohio State, 3-20-16
Highest Free Throw % (min. 5)100.0%, (6/6), by Megan Deines, 4th quarter, vs. K-State, 3-5-16
Most 3-Point FGM3, 3x, last by Dana Brown, 3rd quarter, vs. NC A&T, 11-22-16
Most 3-Point FGM
Most 3-Point FGA 5, 4x, last by Karli Wheeler, 4th quarter, OSU, 2-27-16
Most 3-Point FGA

### STREAKS

#### **Consecutive Games with Double-Figure Scoring**

Player	Streak	Date Started
Tynice Martin	10 (16 of last 18 gms)	March 18, 2016

#### Consecutive Games with a Made Field Goals (5+ Games)

Streak	Date Started
	Feb. 17. 2016
	March 1. 2016
	,

#### **Consecutive Games with Multiple Assists**

Player	Streak	Date Started
Chania Ray	10	March 18, 2016



## 2016-17 OVERALL STATS

		ECORE				ov	'ERA	LL		OME			WAY	,		NEU [.]		AL.	_				
		LL GAM					8-0			5-0			0-0				-0						
		ONFER			Ē		0-0 8-0			0-0 5-0			0-0 0-0				-0 -0						
	IN			ENC			8-0			5-0			0-0			5	-0						
						Total		3-Poi	nt	F-Thro	W		Rebou	inds									
##	Player	g	o-gs	min	avg	fg-fga	fg%	3fg-fga	3fg%	ft-fta	ft%	off	def	tot	avg	pf	dq	а	to	blk	stl	pts	avg
05	Martin, Tynice	8	3-8	262	32.8	58-129	.450	14-46	.304	31-33	.939	3	26	29	3.6	16	0	17	10	5	17	161	20.1
11	Muldrow, Teana	8	3-8	217	27.1	42-89	.472	5-12	.417	24-36	.667	25	53	78	9.8	25	1	18	20	12	16	113	14.1
15	Montgomery, Lar	nay 8	3-8		20.0	36-54	.667	0-0	.000	18-24	.750	36	49	85		19	0	7	23	27	2	90	11.3
13	King, Kristina		3-0		18.9		.538	0-1	.000	19-37	.514	21	22	43	5.4	17	0	4	11		10	75	9.4
22	Pardee, Katrina		3-8		22.1	23-55	.418	14-32	.438	8-12	.667	2	17	19	2.4	16	0	6	11	3	6	68	8.5
12	Ray, Chania		3-8		34.8	20-59	.339	9-30	.300	15-19	.789	3	30	33	4.1	16	0	50	30	1	18	64	8.0
02	Brewer, Alexis		3-0		20.3	14-37	.378	7-17	.412	9-14	.643	2	18	20	2.5	16	0	15	14	0	7	44	5.5
24	Martin, Anja		3-0	63		4-6	.667	1-2	.500	3-6	.500	6	3	9	1.1	11	0	2	2	0	2	12	1.5
20	Rhodes, Desiree		3-0		12.9	4-13	.308	0-1	.000	3-8	.375	10	22	32	4.0	14	0	2	10	6	2	11	1.4
14	Thomas, Bailey		4-0 1 0	26		1-6	.167	1-5	.200	2-2	1.000	1	0	1	0.3	6	0	1	1	0	3	5	1.3
45	Schmidt, Marlena Team	1	1-0	1	1.0	0-0	.000	0-0	.000	0-0	.000	0 13	0 16	0	0.0	0	0	0	0 5	0	0	0	0.0
_	Total		8	1600		230-500	460	51-146	3/10	132-191	.691	122	256	29	47.2	156	1	122	137	58	83	643	80.4
	Opponents			1600		136-471		30-125		99-158	.627	108				165	1		160			401	50.4
	Opponents		0	1000		130-471	.209	30-123	.240	33-130	.027	100	100	200	30.0	105		50	100	15	09	401	50.1
TE	AM STATISTICS			W	NU	OF	P			Date	0	opone	ent							Scor	re		Att.
SC	ORING				643	4(				11-12-16	CI	HARLI	ESTO	N SO	UTHE	RN		W		88-3	8	1	144
	oints per game				30.4	50	.1			11-15-16		OWAF						W		95-4			052
	coring margin ELD GOALS-ATT			+3	30.3 500	136-47	- 71			11-19-16 11-22-16		OPPIN			от			W		69-3 80-6			173 319
	ield goal pct				460	.28				11-22-10		North East			i a l			W		80-0 79-4			249
	POINT FG-ATT			51-	146	30-12				11-24-16		Aubu		nu				w		56-5			417
	-point FG pct				349	.24				11-27-16		GH P						W		82-5			134
	-pt FG made per g EE THROWS-AT			132-	6.4 101	3 99-15	.8			11-30-16	Μ	OREH	IEAD	STAT	E			W		94-5	3	1	179
_	ree throw pct	1			691	.62			^ _	Savanna	h Invita	tional	(Sava	nnah	Ga)								
	-Throws made per	game			6.5	12				Big 12 Co				annan	, Ga.)								
RE	BOUNDS				378	28				5		- J.											
	ebounds per game				7.2	36																	
	ebounding margin				1.3 122	r	-																
	ssists per game				5.3		.0																
ΤU	IRNOVERS				137	16	50																
	urnovers per game	9			7.1	20	.0																
	urnover margin .ssist/turnover ratic				-2.9 0.9	0	.4																
	EALS	,			0.9 83		.4 59																
-	teals per game			1	0.4		.6																
	OCKS				58		13																
	locks per game				7.3		.6																
	TENDANCE	ame		5-13	682 336	98 0	-0																
	eutral site-Avg/Ga			0 10	-	3-32																	
	Ū		o .	<u>_</u>																			
	ore by Periods est Virginia	1st 175	2nd 157	3rc 169																			
	ponents	101	85																				
•																							



## GAME-BY-GAME COMPARISON

									Reb	ound	s								
Team	Date	1st-2nd-OT	FGM-FGA	Pct.	3FGM-3FGA	Pct.	FTM-FTA	Pct.	0	D	Tot.	PF-DQ	Α	то	в	s	Backcourt	Frontcourt	Bench
West Virginia	11/12/16	41-47-0	32-63	.508	9-23	.391	15-25	.600	19	41	60	20-0	20	17	2	11	31	34	23
vs. Charleston Sout	thern	13-25-0	11-62	.177	5-25	.200	11-18	.611	15	16	31	24-0	8	16	1	10	26	2	10
West Virginia	11/15/16	39-56-0	31-67	.463	10-23	.435	23-29	.793	20	28	48	19-0	15	19	6	15	48	18	29
vs. Howard		20-29-0	16-50	.320	3-15	.200	14-24	.583	10	18	28	23-0	6	27	2	7	25	11	13
West Virginia	11/19/16	33-36-0	24-60	.400	5-23	.217	16-21	.762	15	30	45	20-1	13	17	14	13	43	18	8
vs. Coppin State		13-26-0	14-62	.226	1-11	.091	10-16	.625	20	24	44	20-0	7	23	2	10	23	6	10
West Virginia	11/22/16	52-28-0	25-56	.446	4-11	.364	26-29	.897	12	29	41	25-0	14	17	7	5	45	19	16
vs. North Carolina A	A&T	28-36-0	19-59	.322	6-13	.462	20-29	.690	17	20	37	24-0	6	17	2	6	42	7	15
West Virginia	11/23/16	39-40-0	29-60	.483	5-16	.313	16-22	.727	14	27	41	20-0	9	15	1	11	35	25	19
vs. East Carolina		25-22-0	19-53	.358	4-13	.308	5-13	.385	10	22	32	18-0	3	21	0	4	32	11	4
West Virginia	11/24/16	31-25-0	20-52	.385	6-16	.385	6-16	.375	7	35	42	21-0	11	22	5	4	21	21	14
vs. Auburn		28-24-0	16-58	.276	5-20	.250	15-20	.750	9	30	39	18-0	7	14	4	11	37	7	8
West Virginia	11/27/16	45-37-0	33-66	.500	5-17	.294	11-21	.524	16	26	42	12-0	20	17	8	16	36	27	19
vs. High Point		31-28-0	21-59	.356	5-14	.357	12-15	.800	13	21	34	16-0	12	24	0	11	17	7	35
West Virginia	11/30/16	52-42-0	36-76	.474	7-17	.412	15-27	.556	19	40	59	19-0	20	13	15	8	34	41	19
vs. Morehead State	Э	28-25-0	20-68	.294	1-14	.071	12-23	.522	14	29	43	22-1	7	18	2	10	25	18	10

WVU	Game	Hiahs
-----	------	-------

Points 95 HOW 11/15/16
FGM
FGA
Pct
3FGM 10 HOW 11/15/16
3FGA
3FG Pct 43.5% HOW 11/15/16
FTM
FTA
FT Pct 89.7%vs. NCAT11/22/16
Rebounds.60CSU11/12/16
Assists 20, 3X,MSU 11/30/16
Steals 16 HPU 11/27/16
Blocks 15 MSU 11/30/16
Turnovers 22 vs. AUB 11/24/16

/16
/16
/16
/16
/16
/16
/16
/16
/16
/16
/16
/16
/16
/16
/16

OPP Game Highs
Points 64vs. NCAT 11/22/16
FGM21HPU11/27/16
FGA
FG Pct 35.8%vs. ECU 11/23/16
3FGM6vs. NCAT11/22/16
3FGA
3FG Pct 46.2% vs. NCAT 11/22/16
FTMvs. NCAT11/22/16
FTA
FT Pct 80.0%HPU 11/27/16
Rebounds.44COP11/19/16
Assists 12 HPU 11/27/16
Steals 11, 2x, HPU 11/27/16
Blocks4vs. AUB 11/24/16
Turnovers27HOW11/15/16

#### **OPP Game Lows**

OPP Game Lows
Points 38 CSU 11/12/16
FGM11CSU11/12/16
FGA
FG Pct 17.7% CSU 11/12/16
3FGM1, 2x, MSU11/30/16
3FGA 11 COP 11/19/16
3FG Pct 7.1% MSU 11/30/16
FTM5vs. ECU 11/23/16
FTA 13 vs. ECU 11/23/16
FT Pct38.5%vs. ECU11/23/16
Rebounds . 28 HOW 11/15/16
Assists 3 vs. ECU 11/23/16
Steals4vs. ECU 11/23/16
Blocks0, 2x, HPU11/27/16
Turnovers 14 vs. AUB 11/24/16



	GAME HIGHS													
Opponent	Date	Score	Points	Rebounds	Assists	Steals	Blocked shots							
CHARLESTON SOUTHERN	11-12-16	88-38	17-Montgomery, Lana Martin, Tynice Muldrow, Teana	18-Montgomery, Lana	11-Ray, Chania	2-King, Kristina Ray, Chania Muldrow, Teana	1-Montgomery, Lanay Muldrow, Teana							
HOWARD	11-15-16	95-49	27-Martin, Tynice	13-Montgomery, Lana	5-Ray, Chania	5-Ray, Chania	2-Martin, Tynice Montgomery, Lanay							
COPPIN STATE	11-19-16	69-39	19-Martin, Tynice	7-Muldrow, Teana Ray, Chania Montgomery, Lanay	8-Ray, Chania	3-Martin, Tynice Muldrow, Teana Ray, Chania	7-Montgomery, Lanay							
vs North Carolina A&T	11-22-16	80-64	28-Martin, Tynice	9-Muldrow, Teana	6-Ray, Chania	2-Martin, Tynice	3-Montgomery, Lanay							
vs East Carolina	11-23-16	79-47	21-Muldrow, Teana	10-Muldrow, Teana	4-Ray, Chania	3-Muldrow, Teana	1-Muldrow, Teana							
vs Auburn	11-24-16	56-52	16-Martin, Tynice	14-Muldrow, Teana	4-Ray, Chania	2-Martin, Tynice	3-Montgomery, Lanay							
HIGH POINT	11-27-16	82-59	21-Martin, Tynice	14-Montgomery, Lana	8-Ray, Chania	4-Ray, Chania Martin, Tynice	5-Montgomery, Lanay							
MOREHEAD STATE	11-30-16	94-53	23-Montgomery, Lana	18-Montgomery, Lana	4-Ray, Chania King, Kristina Muldrow, Teana	3-Muldrow, Teana	6-Montgomery, Lanay							





### POINTS-REBOUNDS-ASSISTS

				02	05	11	12	13	14	15
Opponent	Date	Score		BREWER,ALE	MARTIN, TYN	MULDROW, TE	RAY,CHANIA	KING,KRIST	THOMAS, BAI	MONTGOM
CHARLESTON SOUTHERN	I 11-12-16	88-38	W	2-5-1	17-3-2	17-7-3	6-4-11	8-3-0	3-1-0	17-18-1
HOWARD	11-15-16	95-49	W	13-2-2	27-4-2	11-8-4	17-4-5	12-6-0	2-0-0	7-13-1
COPPIN STATE	11-19-16	69-39	W	0-1-0	19-3-2	11-7-0	7-7-8	5-6-0	0-0-0	7-7-0
vs North Carolina A&T	11-22-16	80-64	W	2-3-4	28-2-3	15-9-1	9-4-6	8-6-0	DNP	4-7-0
vs East Carolina	11-23-16	79-47	W	3-0-1	16-6-2	21-10-0	9-5-4	16-8-0	DNP	4-3-1
vs Auburn	11-24-16	56-52	W	6-3-2	16-2-1	8-14-3	2-5-4	8-5-0	DNP	13-5-1
HIGH POINT	11-27-16	82-59	W	13-3-2	21-3-4	12-10-3	6-2-8	4-2-0	DNP	15-14-3
MOREHEAD STATE	11-30-16	94-53	W	5-3-3	17-6-1	18-13-4	8-2-4	14-7-4	0-0-1	23-18-0

				20	22	24	45
Opponent	Date	Score		RHODES,DES	PARDEE,KAT	MARTIN, ANJ	SCHMIDT,MA
CHARLESTON SOUTHERN	11-12-16	88-38	W	2-12-0	8-0-1	8-4-1	DNP
HOWARD	11-15-16	95-49	W	0-4-1	4-1-0	2-1-0	DNP
COPPIN STATE	11-19-16	69-39	W	2-3-1	17-6-2	1-1-0	DNP
vs North Carolina A&T	11-22-16	80-64	W	6-6-0	8-2-0	0-0-0	DNP
vs East Carolina	11-23-16	79-47	W	0-5-0	10-2-1	0-2-0	DNP
vs Auburn	11-24-16	56-52	W	0-1-0	3-1-0	0-0-0	DNP
HIGH POINT	11-27-16	82-59	W	1-1-0	9-2-0	1-1-0	DNP
MOREHEAD STATE	11-30-16	94-53	W	0-0-0	9-5-2	0-0-1	0-0-0



САМЕ.	-BY-GA	тлет	IEPS
		JIANI	

Opponent	Point Guard	Guard	Guard	Guard/Forward	Center	Total*
Charleston Southern	Chania Ray	Katrina Pardee	Tynice Martin	Teana Muldrow	Lanay Montgomery	10
Howard	Chania Ray	Katrina Pardee	Tynice Martin	Teana Muldrow	Lanay Montgomery	10
Coppin State	Chania Ray	Katrina Pardee	Tynice Martin	Teana Muldrow	Lanay Montgomery	10
North Carolina A&T	Chania Ray	Katrina Pardee	Tynice Martin	Teana Muldrow	Lanay Montgomery	9
East Carolina	Chania Ray	Katrina Pardee	Tynice Martin	Teana Muldrow	Lanay Montgomery	9
Auburn	Chania Ray	Katrina Pardee	Tynice Martin	Teana Muldrow	Lanay Montgomery	9
High Point	Chania Ray	Katrina Pardee	Tynice Martin	Teana Muldrow	Lanay Montgomery	9
Morehead State	Chania Ray	Katrina Pardee	Tynice Martin	Teana Muldrow	Lanay Montgomery	10

*Total stands for the total number of Mountaineer players that saw playing time in each game

Record	Point Guard	Guard	Guard	Guard/Forward	Center
8-0	Chania Ray	Katrina Pardee	Tynice Martin	Teana Muldrow	Lanay Montgomery

PLUS/MINUS STATISTICS													
Player	Minutes	PF	PA	+/-	+-/40	G	+-/Gm						
Montgomery, Lanay	162:34	380	185	+195	+47.98	8	+24.38						
Pardee, Katrina	179:05	374	233	+141	+31.49	8	+17.62						
Martin, Tynice	262:10	544	340	+204	+31.13	8	+25.50						
Muldrow, Teana	215:14	449	287	+162	+30.11	8	+20.25						
Ray, Chania	278:49	569	361	+208	+29.84	8	+26.00						
Brewer, Alexis	163:27	315	196	+119	+29.12	8	+14.88						
King, Kristina	151:18	281	173	+108	+28.55	8	+13.50						
Thomas, Bailey	26:04	44	26	+18	+27.62	4	+4.50						
Martin, Anja	64:18	105	67	+38	+23.64	8	+4.75						
Rhodes, Desiree	101:04	152	133	+19	+7.52	8	+2.38						
Schmidt, Marlena	1:12	2	4	-2	-66.67	1	-2.00						



#### Game #1 #22/25 West Virginia 88, Charleston Southern 38 Nov. 12, 2016 • WVU Coliseum Morgantown, W.Va.

	arleston Southern 3		Total	3-Ptr		Roh	ound	1c							
	Plaver			FG-FGA	ET.ETA				DF	TP	А	то	Blk	Stl	Min
14	Kiploks, Elvse	f	1-3	0-0	0-0	0	0	0	4	2	2	10	0	1	24
24	Lakes, Brianna	f	0-2	0-0	0-0	0	0	ol	4	0	0	0	0	1	17
13	Jackson, Ke'Asia	q	4-20	2-7	0-0	0	õ	ŏ	2	10	1	3	1	5	32
20	Burns, Rachel	q	2-13	1-4	5-10	5	3	8	2	10	1	0	0	1	31
23	Mann, Alvssa	9	1-13	1-10	3-4	1	4	5	4	6	4	7	ő	Ô	34
15	Long, Navla	a	0-0	0-0	0-0	0	0	ő	2	0	0	0	0	0	3
12	Webster, Anna		0-1	0-0	0-0	ő	õ	ŏ	õ	ŏ	õ	õ	ő	ŏ	6
21	Dobson, Shauntavia		0-2	0-1	3-4	0	0	ő	0	3	0	1	0	1	7
22	Bretches, Breannah		0-4	0-2	0-0	ő	1	1	1	ő	õ	1	ő	Ô	6
25	Steede, Tierra		1-2	1-1	0-0	2	3	5	0	3	Ő	1	0	0	16
42	Saunders, Breanna		1-1	0-0	0-0	ĩ	1	2	3	2	õ	1	ő	1	16
44	Blackmon, Jasmine		1-1	0-0	0-0	Ô	3	3	2	2	ŏ	1	ŏ	Ô	8
	Team		-			6	1	7			-				
	Totals		11-62	5-25	11-18	15	16	31	24	38	8	16	1	10	200
1st	- FG %: 3-18 16.7% 2nd:	2-17	11.8%	3rd: 4-14	28.6%	4th:	2-13	15	.4%	Game	c 11-	62	17.7%	(	Deadba
	3FG %: 1-7 14.3% FT %: 2-2 100.0%	0-5	0.0%	4-9 2-4	44.4% 50.0%		0-4	0	.0%		5-2		20.0%	R	ebound
	P1 %: 2-2 100.0%	0-0	0.0%	2.4	50.0%		7-12	- 20	.376			10	01.176		2
We	est Virginia 88 • 1-0														
			Total	3-Ptr		Reb	ound	ls .							
	Player		FG-FGA	FG-FGA	FT-FTA	Off I	Def 1	Γot	PF	TP	Α	то	Blk	Stl	Min
11	Muldrow, Teana	f	7-12	2-2	1-1	2	5	7	3	17	3	1	1	2	23
15	Montgomery, Lanay	с	7-7	0-0	3-4	7	11	18	1	17	1	4	1	0	21
05	Martin, Tynice	g	7-13	3-7	0-0	0	3	3	0	17	2	1	0	1	26
12	Ray, Chania	9	1-6	0-3	4-6	1	3	4	2	6	11	4	0	2	33
22	Pardee, Katrina	q	3-5	2-4	0-0	0	0	0	4	8	1	0	0	0	16
02	Brewer, Alexis		1-4	0-1	0-0	0	5	5	1	2	1	1	0	1	19
13	King, Kristina		2-6	0-1	4-8	2	1	3	4	8	0	2	0	2	19
14	Thomas, Bailey		1-4	1-3	0-0	1	0	1	2	3	0	0	0	1	9
20	Rhodes, Desiree		0-3	0-1	2-4	3		12	0	2	0	3	0	1	18
24			3-3	1-1	1-2	2	2	4	3	8	1	1	0	1	16
	Team					1	2	3							
	Totals		32-63	9-23	15-25	19	41	60	20	88	20	17	2	11	200
															Deadbal
1st		9-18	50.0%	3rd: 11-18		4th:	5-12		.7%	Game			50.8%		
1st	360.961 2.7 28.6%	9-18 0-1 7-10	50.0% 0.0% 70.0%	3rd: 11-18 6-11 5-6	61.1% 54.5% 83.3%	4th:	5-12 1-4 3-9	25	.7%	Gam	2: 32- 9-2 15-	13	50.8% 39.1% 60.0%		ebound
	3FG %: 2-7 28.6% FT %: 0-0 0.0%	0-1 7-10	0.0%	6-11	54.5%	4th:	1-4	25	.0%	Gami	9.2	13	39.1%		ebound 6
Offic	3FG %: 2-7 28.6% FT %: 0-0 0.0% tials: Dee Kantner, Jules Ga	0-1 7-10	0.0% 70.0% Brian Hall	6-11 5-6	54.5% 83.3%	4th:	1-4	25	.0%	Gami	9.2	13	39.1%		
Offic	3FG %: 2-7 28.6% FT %: 0-0 0.0%	0-1 7-10	0.0% 70.0% Brian Hall	6-11 5-6	54.5% 83.3%	4th:	1-4	25	.0%	Game	9.2	13	39.1%		
Offic Fech Atte	3FG %: 2-7 28.6% FT %: 0-0 0.0% cials: Dee Kantner, Jules Ga nnical fouls: Charleston Sou	0-1 7-10	0.0% 70.0% Brian Hall	6-11 5-6 st Virginia	54.5% 83.3%		1-4 3-9	25 33	.0% .3%	O	9-3 15-	25 2nd	39.1% 60.0% Fz	R	6
Offic Tech Atte	3FG %: 2-7 28.6% FT %: 0-0 0.0% cials: Dee Kantner, Jules Ga nnical fouls: Charleston Sou ndance: 1144	0-1 7-10 Ilien, E	0.0% 70.0% Brian Hall None. We	6-11 5-6 st Virginia	54.5% 83.3%		1-4 3-9 Points	25 33	In Paint	OF T/	9-3 15-	25 2nd	50.0% Fz e Bri	R	6 Bench
Offic Tech Atte Sco	3FG %: 2-7 28.6% FT %: 0-0 0.0% cials: Dee Kantner, Jules Ga nnical fouls: Charleston Sou ndance: 1144	0-1 7-10 Ilien, E thern-	0.0% 70.0% Brian Hall None. We	6-11 5-6 st Virginia	54.5% 83.3% -None. Total		1-4 3-9	25 33	.0% .3%	O	9-5 15- 7 C	25 2nd	39.1% 60.0% Fz	R Ist Sak	6
Offic Tech Atte Sco Cha	3FG %: 2-7 28.6% FT %: 0-0 0.0% cials: Dee Kantner, Jules Ga inical fouls: Charleston Sou ndance: 1144 pre by periods rrleston Southern	0-1 7-10 Ilien, E thern- 1st 9 16	0.0% 70.0% Brian Hall None. We 2nd 3rd 4 14 25 33	6-11 5-6 st Virginia	54.5% 83.3% -None. Total 38		1-4 3-9 Points CSU	25 33	In Paint 2 38	0 T/	9-5 15- 0 C	2nd hanc 10 21	50.1% 60.0% Fa e Bri 1	R Ist Sak	6 Bench 10

#### Montgomery Achieves Historic Feat in Opener Senior Lanay Montgomery's recorded a historic

performance of 17 points and 18 rebounds to pace the No. 22/25 ranked West Virginia University women's basketball team to a season-opening, 88-38, victory over Charleston Southern on Saturday.

West Virginia (1-0) sprinted out to an 11-5 lead before Charleston Southern (0-1) cut the game to 11-9 midway through the first quarter. WVU utilized a 12-2 run and held CSU scoreless for a seven minute stretch that lasted late in the second quarter and the first three minutes of the third quarter. The Mountaineers are now 13-3 all-time in season openers under Mike Carey and 29-15 all-time.

Montgomery was one of three WVU players to score 17 points in the contest and did something a Mountaineer had not accomplished in 25 years. The senior from Pittsburgh, Pennsylvania, connected a perfect 7-of-7 from the field and added 3-of-4 from the charity stripe in 21 minutes. Montgomery's impressive 17 point and 18 rebound performance was the best for a WVU women's basketball player since Donna Abbott posted 22 points and 19 rebounds against Rutgers on Feb. 28, 1991. The double-double marked the 10th in Montgomery's career and she has now pulled down double-digit boards in back-to-back games.

Overall, West Virginia connected on 50.8 percent (32of-63) from the field and 39.1 percent from behind the arc (9-of-23). The Mountaineers held CSU to just 17.7 percent (11-of-62) shooting, as the Buccaneers became the 17th opponent in WVU program history to only make 11 or less field goals.

West Virginia outmanned Charleston Southern, 60-31, on the boards and outscored CSU 38-2 in the paint. WVU capitalized with 21 second chance points and 24 points off 16 Buccaneers turnovers.

Junior Teana Muldrow scored 17 points, collected seven rebounds, dished out three assists and snatched a pair of steals. Tynice Martin also eclipsed double figures with 17 points, making 7-of-13 from the field and 3-of-7 from the 3-point line.

Chania Ray distributed a career-high 11 assists – the most for a Mountaineer point guard since Linda Stepney recorded 12 against Saint Francis in Dec. 2014. Ray also registered four rebounds and two steals.

A couple of other Mountaineers reach career highs: Anja Martin tallied a personal-best eight points and Desiree Rhodes corralled a new career-high in 12 boards. Kristina King, the Big 12 Conference Preseason Newcomer of the Year, scored eight points in her WVU debut.

#### Game #2 #21/25 West Virginia 95, Howard 49 Nov. 15, 2016 • WVU Coliseum Morgantown, W.Va.

#### Howard 49 • 0-2

Howard 49 • 0-2														
		Total	3-Ptr			ound								
## Player		FG-FGA	FG-FGA	FT-FTA	Off	Def '	Tot	PF	TP	Α	то	Blk	Stl	Min
01 BLAINE,Erin	f	1-2	0-0	2-4	0	5	5	3	4	0	3	0	1	35
14 BRYANT,Imani	f	1-2	0-0	0-2	1	2	3	4	2	0	1	1	0	19
35 JOHNSON, Sydni	f	2-4	1-2	0-0	2	0	2	1	5	0	4	0	0	26
02 HESLIP, Te'Shva	9	8-23	0-1	9-12	3	2	5	4	25	4	4	0	2	34
os EDMOND, Sarah	9	0-3	0-3	0-0	0	0	0	4	0	0	4	0	1	17
03 McCANTS, Asia		0-1	0-1	0-0	1	0	1	1	0	0	1	0	0	4
04 WILLIAMS, Ayonna		1-3	0-1	0-0	0	0	0	0	2	2	2	0	0	6
10 DOPSON, Tajzhane		0-2	0-0	0-0	1	0	1	0	0	0	1	0	0	7
12 HILL, Jasmine		2-8	2-6	0-0	1	0	1	1	6	0	3	0	2	22
13 SHUMATE, Da'Shae		1-1	0-0	1-2	0	1	1	0	3	0	0	0	0	5
21 FITZGERALD-GREER	,S.	0-1	0-1	2-4	1	4	5	2	2	0	3	0	1	17
45 GRIFFIN, Danielle		0-0	0-0	0-0	0	1	1	2	0	0	0	1	0	8
Team					0	3	3	1			1			
Totals		16-50	3-15	14-24	10	18	28	23	49	6	27	2	7	200
1st - FG %: 4-13 30.8% 2n 3FG %: 0-4 0.0% FT %: 3-4 75.0%	d: 1-11 0-1 7-11	9.1% 0.0% 63.6%	3rd: 7-14 1-4 3-7	50.0% 25.0% 42.9%	4th	4-12 2-6 1-2	33	.3% .3% .0%	Gam	a: 16 3- 14	15	32.0% 20.0% 58.3%		Deadball ebound: 6
West Virginia 95 • 2-0	0	Total	3-Ptr FG-FGA			ound Def		PF	тр	А	-	Blk	Sti	Min
		4-10	1-1	2-2	3	5	8	2	11	4	3	0	3 3	26
<ol> <li>Muldrow, Teana</li> <li>Montgomery, Lanay</li> </ol>	f	2-10	0-0	3-4	7		13	3	7	4	3	2	0	20
os Martin, Tynice	c	7-14	3-9	10-10	l í	3	4	3	27	2	1	2	3	20
12 Ray, Chania	9	7-14	3-7	0-0	0	4	4	1	17	5	3	0	5	36
22 Pardee, Katrina	9	1-2	0-0	2-4	l õ	1	1	3	4	0	1	ő	1	20
02 Brewer, Alexis	a	5-9	3-5	0-0	0	2	2	2	13	2	1	0	1	18
13 King, Kristina		4-5	0-0	4-7	4	2	6	1	12	ő	1	1	2	21
14 Thomas, Bailey		0-0	0-0	2-2	0	0	0	0	2	0	0	Ô	õ	5
20 Rhodes, Desiree		0-1	0-0	0-0	2	2	4	2	õ	1	3	1	ŏ	14
24 Martin, Anja		1-2	0-1	0-0	1	0	1	2	2	Ô	0	Ô	0	11
Team		12		00	2	3	5	-	~	0	3	0		
Totals		31-67	10-23	23-29	20	28	48	19	95	15	19	6	15	200
1st - FG %: 7-19 36.8% 2n 3FG %: 2-5 40.0% FT %: 4-6 66.7%	d: 5-18 0-7 9-10	27.8% 0.0% 90.0%	3rd: 11-1 4-4 6-6	7 64.7% 100.0% 100.0%	4th	8-13 4-7 4-7	57	.5% .1%	Game	a: 31 10 23	23 .	46.3% 43.5% 79.3%		Deadbal ebound 4
Officials: Roy Gulbeyan, Doug Technical fouls: Howard-TEAM Attendance: 1052	Knight, . West \	Billy Smi Virginia-N	one.											
Score by periods	1st	2nd 3rd		Total		Point		In Paint	0 T/		2nd	Fa P Bo		Bench
Howard	11	9 18		49		HOW		18	1/		.nanc 0		аак 2	13
West Virginia	20	19 32	24	95		WVU		32	3		14	i		29
Last FG - HOW 4th-02:47, WVU 4 Largest lead - HOW by 1 1st-09:3 HOW led for 00:13, WVU led for 3	2, WVU	by 46 4th-		17.					core ti ad ch			es. times	-	

#### Martin's Career-High 27 Paces WVU Past Howard

Sophomore Tynice Martin netted a career-high 27 points to lead the No. 21/25-ranked West Virginia University women's basketball team to a 95-49 victory over Howard on Tuesday evening at the WVU Coliseum.

Howard senior Te'Shya Heslip's layup cut the WVU lead to 16-11 with 1:41 remaining in the first quarter. However, West Virginia answered with a 21-0 run that lasted six minutes into the second quarter.

The Mountaineers (2-0) tallied 54 of their 95 points in the second half to cruise to their 26th consecutive victory against a nonconference opponent at the WVU Coliseum.

Martin bested her previous career-high of 20 points and became the ninth WVU player to finish perfect from the free throw line with 10 or more points. The sophomore from Atlanta finished the evening 7-of-14 from the field, 3-of-9 from behind the arc and 10-of-10 from the free throw line. She grabbed four rebounds, collected three steals, dished out two assists and blocked two shots in 29 minutes.

In addition to Martin, four other Mountaineers eclipsed double-figures. Junior Chania Ray netted a career-best 17 points, going 7-of-14 from the field, while dishing out five assists and snatching a career-high five steals.

Alexis Brewer connected on a career-best three triples and finished 5-of-9 with 13 points. Big 12 Preseason Newcomer of the Year Kristina King tallied 12 points and corralled six rebounds. Teana Muldrow finished with 11 points, eight rebounds four assists and three steals. Lanay Montgomery blocked a shot for a 26th straight game and registered her third consecutive double-figure rebounding game with a game-high 13 boards. The senior scored seven points, just three shy of a doubledouble.

Overall, WVU shot 46.3 percent (31-of-67) from the field and 43.5 percent (10-of-23) from behind the arc. From the charity stripe, WVU knocked down 23-of-29 free throw attempts for 79.3 percent. Howard was limited to 32.0 percent shooting (16-of-15) from the field and 3-of-15 (20.0 percent) from behind the arc. The Mountaineers won the rebound battle, 48-28 and outscored Howard 32-18 in the paint. WVU forced 27 Howard turnovers and converted those into 34 points.

#### Game #3 #21/25 West Virginia 69, Coppin State 39 Nov. 19, 2016 • WVU Coliseum Morgantown, W.Va.

			Tot		3-Ptr											
	Player		LEC.E		EG-EGA	ET.ETA		Dof		PF	тр	•	то	Blk	C+I	Min
	GOODE, Tiara	f	1-1		0-3	2-4	4	3	7	4	4	0	1	0	0	34
20		f	1-1		0-3	0-0	4	1	2	4	2	1	2	0	1	21
12	NEAL, Vanessa LUCAS, Genesis		2-1		1-6	0-2	0	5	2	4	5	3	6	0	2	21
		q	7-1		0-2	4-4		7	7	2	18	2	6	0	6	3
21	SAMUELS,Keena	g	0-1				3	0	3	2	18	2	1	1	1	2
84	ADENIJI, Oluwaseun	q			0-0	0-0	0	0	0	1	0	0	3	0	0	24
01	CROOMS,Mia OLOYEDE.Oluwadamilol		0-		0-0	0-0	1	0	1	0	0	0	3	0	0	
2							3	2	5	1	4				0	
23	GRAHAM,Chance		1-		0-0	2-4						0	1	0		20
24	TAYLOR, Alexis		2-		0-0	2-2	1	2	3	1	6	0	0	1	0	26
25	PICKETT, Jordan Meaur		0-1	D	0-0	0-0	0	0	0	0	0	0	0	0	0	
	Team						7	4	11				3	_	_	
	Totals		14-	62	1-11	10-16	20	24	44	20	39	7	23	2	10	200
1st	FG %: 2-11 18.2% 2nd: 2-	15	13.39	6	3rd: 7-20	35.0%	4th:	3-1	6 1	3.8%	Game	: 14-	62	22.6%		Deadb
	3FG %: 0-1 0.0% 0 FT %: 3-4 75.0% 2	3	0.09		0-2	0.0%		1-5	2	2.5%		1-1		9.1% 62.5%	F	tebou
			100.01		0-2	0.0 %						10-	10	u		4
Ne	st Virginia 69 • 3-0															
			Tot		3-Ptr			oour	ids							
	Player		FG-F	GA	FG-FGA	FT-FTA	Off	Def	Tot	PF	TP	Α	то	Blk	Stl	Mi
1	Muldrow, Teana	f	5-	B	0-1	1-1	2	5	7	5	11	0	3	2	3	2
5	Montgomery, Lanay	c	3-	5	0-0	1-2	5	2	7	1	7	Ő	2	7	0	2
15	Martin, Tynice	a	6-1		1-7	6-6	1	2	3	2	19	2	2	Ó	3	3
12	Ray, Chania	g	1-		1-4	4-6	1	6	7	1	7	8	3	1	3	30
22	Pardee, Katrina	9	6-1	2	3-7	2-2	0	6	6	2	17	2	1	1	0	20
12	Brewer, Alexis	a	0-		0-2	0-0	0	1	1	õ	Ó	õ	1	Ô	Ő	
3	King, Kristina		2-		0-0	1-2	1	5	6	3	5	ő	3	0	2	20
	Thomas, Bailey		0-		0-2	0-0	Ô	0	0	3	0	ő	1	0	2	20
20	Rhodes, Desiree		1-		0-2	0-0	1	2	3	2	2	1	1	3	0	1
24	Martin, Anja		0-1		0-0	1-2	1	0	1	1	1	0	0	0	0	10
94			0-1	0	0-0	1-2	3	1	4	1	-	0	U	U	0	10
_	Team Totals	_	24-	50	5-23	16-21	15	30	45	20	69	12	17	14	13	200
	Totals		24"	50	5=25	10-21	112	50	45	20	pal	12	1/	14	1.2	200
1st	FG %: 4-16 25.0% 2nd: 7-		41.29		3rd: 8-13	61.5%	4th:	5-1	4 3	5.7%	Game	: 24	60	40.0%		Deadb
	3FG %: 2-8 25.0% 1 FT %: 4-4 100.0% 4	-6	16.79	2	1-2	50.0%		1-7	5	4.3%		5-2	23	21.7%	F	tebour
						/1.4%		3-0		1.0%		10-	21	/0.2%		2
	ials: Jesse Dickerson, Kevin Pe nical fouls: Coppin State-None															
	idance: 2173		i cat v		ilu nome.											
luld	row (WVU) fouled out with 1:0	)2 I	eft in	the	game.											
	- In the second s	. 1		-		T										
	re by periods 11 pin State 7		2nd 6	3rd		Total 39		Poin	ts	In Paint	01 T/		2nd banc	Fa P Ro	ist Nak	Benc
			19	22		<u>39</u> 69		COP		18	- 1	7	12	1	0	10
Ves	t Virginia 1	4	19	22	114	69		WVU	J	22	2	3	15	1	в	8
	FG - COP 4th-02:47. WVU 4th-00:									c.,	ore ti					
	st lead - COP None, WVU 4th-00:										tad ch					

#### WVU Clips Eagles to Complete Homestand

Three players reached double-figures in the West Virginia University women's basketball team's 69-39 victory over Coppin State on Saturday.

No. 21/25-ranked West Virginia (3-0) opened the game on a 10-0 run, but shot just 33.3 percent (11-of-33) in the opening half. For a third consecutive game, the Mountaineers bounced back and shot over 60 percent (8-of-13) in the third quarter and took command of the contest for the team's 27th consecutive win at the WVU Coliseum against nonconference opponents. With the loss, Coppin State fell to 0-4 on the year.

Sophomore Tynice Martin led all scorers with 19 points. Martin connected on six field goals and connected on a perfect 6-of-6 from the free throw line. The Atlanta native has now made 19 consecutive free throws dating back to the Princeton game on March 18, 2016, last season.

Katrina Pardee finished with a season-high 17 points and registered a career-high six rebounds in 29 minutes. Teana Muldrow tallied 11 points and pulled down seven rebounds for fourth consecutive double-figure scoring game. The junior made 5-of-8 from the field, snatched three steals and blocked two shots.

Lanay Montgomery had her best blocking performance since April 2015, leading the way with seven of WVU's 14 blocks on the evening. Montgomery also tallied seven points and grabbed seven rebounds. Chania Ray led WVU with eight assists, while grabbing seven rebounds and collecting three steals.

Overall, West Virginia shot  $\frac{1}{40.0}$  percent (24-of-60) from the field and 21.7 percent (5-of-23) from behind the three-point line. Coppin State became the fourth consecutive WVU opponent to shoot below 40 percent, connecting on just 22.6 percent (14-of-62) from the field and 9.1 percent (1-of-11) from behind the arc.

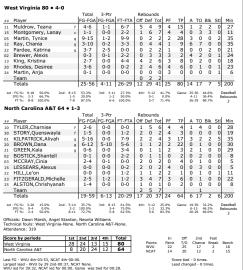
West Virginia opened the first quarter on a 10-0 run. However, Coppin State answered with a 7-4 run to close Mountaineer lead to 14-7 at the end of one.

Despite shooting just 25 percent (4-of-16) in the first quarter, the Mountaineers answered in the second quarter by connecting on of 7-of-17 for 41.2 percent. WVU used a 13-0 run over a four minute span to push its lead to 24 points with four minutes remaining in the opening half. Pardee paced WVU with 10 points followed by eight from Martin.

Muldrow connected on nine of WVU's first 11 points to open the third quarter. West Virginia outscored CSU, 22-14, and held a 55-27 advantage after three periods. The Mountaineers added 14 more points in the fourth quarter to secure their ninth win over Coppin State.



#### Game #4 #19/23 West Virginia 80, N.C. A&T 64 Nov. 22, 2016 • Savannah Civic Center Savannah, Ga.



#### Martin Nets Career-Best 28 in Return Home

Atlanta native Tynice Martin excelled in her return home to Georgia, scoring a career-high 28 points in the No. 19/23-ranked West Virginia University women's basketball team's, 80-64, win over North Carolina A&T on day one of the Savannah Invitational.

West Virginia (4-0) came out on fire with a 22-2 run in the first quarter. The Aggies (1-3) outscored WVU, 24-13, in the third quarter to trim the Mountaineer lead to 13. However, a 9-1 West Virginia run in the fourth quarter helped the Mountaineers squash the North Carolina A&T comeback attempt.

Martin made 9-of-15 from the field and finished with a career-best 28 points, while dishing out three assists and collecting two steals. She connected on 9-of-9 from the charity stripe, pushing her consecutive free throw streak to 28 makes since March 18, 2016.

to 28 makes since March 18, 2016. Teana Muldrow added 15 points and corralled a season-high nine rebounds. Chania Ray added nine points and dished out six assists in the victory. Katrina Pardee and Kristina King each added eight points. Center Lanay Montgomery, largely limited due to foul trouble, finished with seven rebounds, four points and three blocks.

West Virginia shot 44.6 percent (25-of-56) from the field and 32.2 percent (19-of-59) from behind the three-point line. North Carolina A&T was the fifth straight Mountaineer opponent to shoot less than 40 percent, connecting on 19-of-59 for 32.2 percent. The Aggies made 6-of-13 from behind the arc for 46.2 percent. The Mountaineers sprinted out to a 22-2 and held

The Mountaineers sprinted out to a 22-2 and held a 28-8 advantage at the end of the first quarter. In a stretch halfway through the quarter, Martin made four consecutive free throws and hit two jumpers as Pardee netted a triple to push the Mountaineers lead to 20.

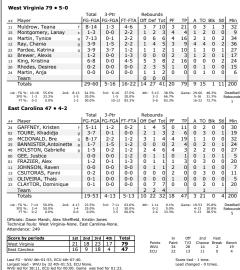
The second half was much closer as the Aggies became the first WVU opponent to reach 20 points in a quarter this season. Montgomery and Muldrow were limited in the quarter with two fouls each. The Mountaineers led 52-28 at the break. WVU shot 51.5 percent (17-of-33) from the field compared to NC A&T's 23.5 percent (8-of-34).

It was a continuation of the second half for North Carolina A&T, as the Aggies jumped out on a 14-3 run to trim the game to 55-42 with 6:30 remaining. Dana Brown's jumper with 49.5 seconds left in the quarter cut the Mountaineer advantage to 65-52.

A 9-1 fourth quarter start extended the Mountaineer lead back to 21 points with 6:44 remaining. Montgomery and Ray made back-to-back layups followed by a Martin jumper. The exclamation point to the run was a Muldrow slicing layup that drew the and-one opportunity which she connected on to put WVU up 74-53.

#### Game #5

#19/23 West Virginia 79, East Carolina 47 Nov. 23, 2016 • Savannah Civic Center Savannah, Ga.



#### Mountaineers Roll Past East Carolina

Teana Muldrow's double-double paced the No. 19/23-ranked West Virginia University women's basketball team to a 79-47 victory over East Carolina on Wednesday in the Savannah Invitational held at the Savannah Civic Center.

Three extended runs propelled the Mountaineers (5-0) to their fifth victory of the season. WVU used a 10-2 spurt in the first quarter, a 16-2 second quarter run and a 12-1 fourth quarter run to thwart the Pirates. East Carolina fell to 4-2 after being held to a season-low 47 points.

Muldrow, a junior from East Orange, New Jersey, recorded her second career double-double by scoring season-highs with 21 points and 10 rebounds. Wednesday marked a breakout performance for Kristina King. The junior made 6-of-8 from the field and added four free throws for 16 points. King finished second in rebounds with eight.

Tynice Martin etched her seventh consecutive double-figure scoring game with 16 points. She grabbed six rebounds and collected two steals in 34 minutes. Chania Ray dished out four assists to lead WVU. Lanay Montgomery was limited for a second straight game due to foul trouble, scoring four points and pulling down three boards.

West Virginia made 29-of-60 from the field for 48.3 percent shooting and connected on 5-of-16 from 3-point range for 31.3 percent. ECU was held to 35.8 percent shooting (19-of-53) from the field, becoming the fifth WVU opponent this season to shoot less than 40 percent.

In the rebounds column, WVU outmanned ECU, 41-32, and outscored the Pirates 34-22 inside the paint. For a fourth game this season, West Virginia recorded double-figure steals with 11.

West Virginia opened the first quarter on a 10-2 run. ECU would use a 7-3 run to trim the Mountaineer advantage to 13-9. Teana Muldrow added back-to-back buckets to put WVU up 21-16 at the end of the quarter.

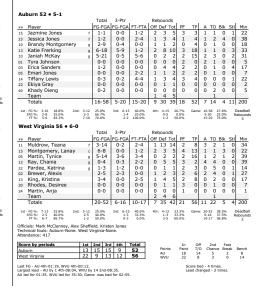
In the second quarter, West Virginia utilized a 16-2 run and held the Pirates for nearly a five minute stretch. Martin's layup with 1:08 on the clock gave WVU a 39-25 edge to end the half.

East Carolina trimmed the game to 12 points on multiple occasions in the third period. King snapped a three-plus minute scoring drought with five consecutive points. She picked up a steal and used the fast break to score the layup and connect on the and-one. King then hit another layup to extend the Mountaineer lead to 21 points.

WVU used a 12-1 in the fourth quarter capped by a Muldrow three-pointer to push the edge to 30 points.

#### Game #6 #19/23 West Virginia 56, Auburn 52

Nov. 24, 2016 • Savannah Civic Center Savannah, Ga.



WVU Edges Auburn for Savannah Invite Title Lanay Montgomery's layup with 12 seconds

remaining gave the No. 19/23-ranked West Virginia University women's basketball team a 56-52 victory over Auburn to claim the Savannah Invitational Championship on Thursday evening at the Savannah Civic Center.

The Mountaineers (6-0) led by as many as 14 points in the first half before Auburn (5-1) closed the period on a 15-4 run to cut the halftime lead to 31-28. WVU pushed its advantage to 10, 38-28, with a Montgomery layup at 7:06 left in the third. The Tigers held a brief one-point lead for 1:35 in the fourth quarter, but the Mountaineers maintained a slim lead down the stretch.

Auburn's Jessica Jones made a layup with 1:19 left to tie the game at 52-52. With 12 seconds remaining, Teana Muldrow grabbed an offensive rebound and Montgomery converted the layup for the game-winning basket. Tynice Martin closed out the game with two free throws to give West Virginia its best start since the 2010-11 season.

Montgomery finished with 13 points, five rebounds and three blocks in 22 minutes. Martin led the team with 16 points, which nine of those points were from behind the arc. Muldrow matched her career-high with 14 rebounds and finished with eight points and three assists. Kristina King made 3-of-4 from the field and added two free throws to finish with eight points.

Martin, a native of Atlanta, earned Savannah Invitational MVP honors and Muldrow was named to the All-Tournament Team.

West Virginia shot 38.5 percent (20-of-52) from the field and made 37.5 percent (6-of-16) of its three point attempts. Auburn shot 27.6 percent (16-of-58) from the field and 25.0 percent (5-of-20) behind the arc. Auburn became the seventh consecutive WVU opponent to shoot less than 40 percent from the field. The Mountaineers withstood the Auburn defensive attack, turning the ball over just 22 times. The Tigers came into the grame forcing a average of 30-plus turnovers.

Montgomer forcing an average of 30-plus turnovers. Montgomery scored the Mountaineers first three points and WVU eventually pushed out to a 14-3 lead. A King layup make on the fast break drew the and-one to push the WVU advantage to 22-13 at the end of one WVU lead 31-28 at halftime.

West Virginia opened the third quarter on a 10-0 run, but Auburn fired back. And trimmed the game to one on multiple occasions. King's layup gave WVU a 44-43 edge at the end of three.

Auburn took its only lead in the game with Frerking layup with 8:04 left in the contest. WVU answered immediately with a King jumper. The game went back-and-forth, including a Jones layup with 1:19 on the clock to tie the game at 52-52. From there, WVU used its four-point spurt to secure the sixth win of the season.



#### Game #7 #19/23 West Virginia 82, High Point 59 Nov. 27, 2016 • WVU Coliseum Morgantown, W.Va.

	gh Point 59 • 1-4	Total	3-Ptr		Ret	oun	1s							
	Plaver		FG-FGA	FT-FTA		Def '		PF	TP	А	то	Blk	Sti	Min
11	McGLASHAN, Taylor	f 0-3	0-0	0-0	3	2	5	4	0	2	4	0	1	22
14	MORGAN, Shea	f 2-4	0-0	3-4	2	3	5	3	7	0	1	Ő	1	40
01	HARRIS, Kat	g 2-4	2-4	2-2	2	õ	2	3	8	ō	3	ō	Õ	15
03	KEYS, Kaylah	g 0-2	0-0	0-0	0	0	0	1	0	0	3	0	2	6
10	BOCKRATH, Emma	g 4-15	0-2	1-3	2	5	7	1	9	5	5	0	2	32
02	BROWN, Camryn	6-18	3-8	4-4	1	5	6	2	19	5	4	0	3	34
21	EDWARDS, Lindsey	7-12	0-0	2-2	1	2	3	1	16	0	2	0	1	33
33	OBUSEK, Carol-Anne	0-1	0-0	0-0	0	1	1	0	0	0	0	0	1	7
40	VANSLOOTEN, Olivia	0-0	0-0	0-0	0	2	2	1	0	0	2	0	0	11
	Team				2	1	3							
	Totals	21-59	5-14	12-15	13	21	34	16	59	12	24	0	11	200
1st	- FG %: 8-15 53.3% 2nd: 4-		3rd: 4-13		4th:	5-20		5.0%	Gam	e: 21		35.6%		Deadbal
	3FG %: 2-3 66.7% 0- FT %: 4-4 100.0% 1-	2 0.0%	1-2 3-5	50.0% 60.0%		2-7 4-4	100	3.6%		5-	14 15	35.7% 80.0%	R	ebound 2
	st Virginia 82 • 7-0													-
vve	st virginia oz • 7=0	Total	3-Ptr		Pot	ound	1c							
	Plaver		FG-FGA	ET.ETA		Def '		PF	TP	А	то	Blk	Stl	Min
11	Muldrow, Teana	f 5-13	0-2	2-5	4		10	2	12	3	5	2	2	32
15	Montgomery, Lanay	c 6-9	0-2	3-4	6		14	1	15	3	5	5	2	31
05	Martin, Tynice	a 10-20	1-6	0-1	0	3	3	2	21	4	1	1	4	33
12	Ray, Chania	g 2-5	2-3	0-0	0	2	2	3	6	8	3	0	4	34
22	Pardee, Katrina	4-9	1-3	0-0	1	1	2	õ	9	ō	Õ	õ	2	25
02	Brewer, Alexis	4-7	1-3	4-5	0	3	3	2	13	2	1	0	2	27
13	King, Kristina	2-3	0-0	0-2	1	1	2	1	4	0	1	0	0	10
20	Rhodes, Desiree	0-0	0-0	1-2	0	1	1	1	1	0	0	0	0	5
24	Martin, Anja	0-0	0-0	1-2	1	0	1	0	1	0	0	0	0	3
	Team				3	1	4				1			
	Totals	33-66	5-17	11-21	16	26	42	12	82	20	17	8	16	200
1st	- FG %: 12-17 70.6% 2nd: 7-:	7 41.2%	3rd: 9-17		4th:	5-15		3%	Gam	e: 33-	66	50.0%		Deadbal
	3FG %: 1-4 25.0% 3- FT %: 3-6 50.0% 0.		0-3	0.0%		1-3		1.3%		5-		29.4%		ebound 6
	ials: Cameron Inouye, Brian Ha													0
Tech	nical fouls: High Point-None. W	est Virginia	-None.											
Atte	ndance: 1134													
Sco	re by periods 1s	2nd 3r	1 4th	Total				In	0	ff	2nd	E.	net .	
	n Point 22			59		Point	s	Paint	Τ/	0 0	hand	e Br	eak	Bench
	t Virginia 28			82		HPU		8 42	e 2		15 18		2	35 19
				-				42	-		*0			.,
	FG - HPU 4th-01:16, WVU 4th-01: est lead - HPU None, WVU by 25 4								core t ad ch					

#### WVU Downs High Point for 7-0 Start

Four Mountaineers eclipsed double-figures with Tynice Martin's 21 points leading the way in the No. 19/23-ranked West Virginia University women's basketball team's 82-59 victory over High Point on Sunday at the WVU Coliseum.

A high-scoring first quarter saw the Mountaineers hold a slight 28-22 edge. The team built its halftime advantage to 45-31. West Virginia led the entire game and stretched its lead to 25 points in the fourth quarter. WVU improved to 7-0, the program's best start since the 2010-11 season, and extended its program-record nonconference win streak at the WVU Coliseum to 28.

Martin made 10-of-20 from the field to finish with 21 points, four assists and four steals. The performance was Martin's third 20-point game of the season and her ninth consecutive game in double-figure scoring.

Lanay Montgomery had a standout performance, registering her second double-double this season and the 11th of her career, with 15 points and 14 rebounds. Montgomery blocked five shots, dished out three assists and snatched two steals in 31 minutes. Teana Muldrow also recorded a double-double with 12 points and 10 rebounds.

Overall, West Virginia made 33-of-66 from the field for 50 percent shooting and held its eighth consecutive opponent to less than 40 percent shooting as High Point shot at a 35.6 percent (21-of-59) clip. From three-point range, WVU connected on 5-of-17 for 29.4 percent compared to HPU's 5-of-14 for 35.7 percent. The Mountaineers matched a season-high with 20 assists.

Defensively, West Virginia netted a season-high 16 steals and blocked eight shots. The Mountaineers converted 24 High Point turnovers into 27 points.

West Virginia opened the game to a 9-3 advantage, capitalizing on four early High Point miscues. The Panthers battled back to trim the game to an 11-9 WVU edge after a 6-2 spurt. A Kristina King layup pushed WVU's lead to 23-10 with 2:11 remaining in the period. HPU closed the period on a 12-5 run to narrow the gap to 28-22.

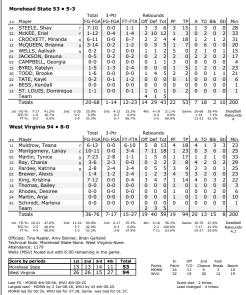
Ray's three-pointer at 6:30 extended the Mountaineer lead to 14, capping a 9-1 WVU run to open the second quarter. Just a minute later, High Point narrowed the lead to 10 points. However, West Virginia maintained a 14-point cushion with a 45-31 halftime advantage.

Martin and Muldrow combined for 12 of West Virginia's first 14 points in the third quarter. A jumper by Martin with 5:53 remaining pushed the Mountaineer lead to 23. Katrina Pardee's jumper gave WVU a 63-43 edge at the end of three. Pardee would finish with nine points.

WVU scored its first eight points from the free throw line the fourth quarter until a Martin jumper at 5:06. The Mountaineers outpaced HPU 19-16 in the frame.

#### Game #8 #16/17 West Virginia 94, Morehead State 53 Nov. 30, 2016 • WVU Coliseum

#### Morgantown, W.Va.



#### Montgomery Moves WVU Past Morehead State

A stellar performance from senior center Lanay Montgomery propelled the No. 16/17-ranked West Virginia University women's basketball team to a 94-53 victory over Morehead State on Wednesday at the WVU Coliseum.

West Virginia held an early eight-point advantage, but MSU's Katelyn Byrd made a triple with 3:09 remaining in the first quarter to give Morehead State a 15-14 lead. Montgomery's layup 35 seconds later sparked a 13-0 Mountaineer run. Later in the second quarter, WVU used a Montgomery layup and a Katrina Pardee three-pointer to jump start a 17-0 spurt. West Virginia (8-0) scored its second-most points of the season and rolled to a 29th consecutive win against nonconference competition at the WVU Coliseum. Morehead State's two-game win streak was snapped, as the Eagles fell to 5-3 on the season.

Montgomery's historic performance included a careerhigh 23 points, matching a season-high 18 rebounds and blocking six shots in 25 minutes. She made 10-of-11 field goal attempts for 90.9 percent shooting from the field. The Pittsburgh native was just the second WVU player in history to score at least 20-plus points, grab at least 18-plus rebounds and block five or more shots. Only WVU Hall of Famer Georgeann Wells had a better performance against Marshall in 1984, scoring 35 points, pulling down 19 rebounds and blocking eight shots. The double-double was the third for Montgomery this year and the 12th of her career.

Teana Muldrow also netted her third double-double this season with 18 points and 13 rebounds. The junior matched a career-high four assists, blocked three shots and collected three steals. Montgomery and Muldrow are the first WVU duo to tally double-doubles in back-to-back games since Liz Repella and Takisha Granberry accomplished the feat versus FIU and NJIT in November 2008.

Tynice Martin reached double-figure scoring for a 10th consecutive game with 17 points. Also in double-figures, Kristina King posted 14 and grabbed seven rebounds.

West Virginia shot 47.4 percent (36-of-76) from the field and 41.2 percent (7-of-17) from behind the arc. The Mountaineers held their ninth consecutive opponent to less than 40 percent shooting and their fourth opponent this season to less than 30 percent shooting, as Morehead State was limited to 29.4 percent (20-of-68) from the field.

In the rebound column, WVU grabbed 59 boards compared to MSU's 43. The Mountaineers blocked a seasonbest 15 shots, the most since deflecting 15 against Kansas State on Jan. 21, 2015. WVU also matched a season-high with 20 assists.



## **ALEXIS BREWER**

╱ᡘ┥╽┇

Guard • 5-9 • So. • Buffalo, Ky. • Bardstown

Major: Undergraduate Studies

**2016-17 Highlights:** Corralled a career-high five defensive rebounds and matched a career best with five rebounds in 19 minutes vs. Charleston Southern (Nov. 12)...Recorded career-high three triples and finished with 13 points in win over Howard (Nov. 15)...Matched a career-high with four assists, grabbed three rebounds and connected on two free throws vs. North Carolina A&T...In a career-high 27 minutes played, she tallied six points and grabbed three boards against Auburn (Nov. 24)... Matched a season-high with 13 points and grabbed three rebounds against High Point (Nov. 27)...Tallied five points, dished out three assists and grabbed three rebounds against Morehead State (Nov. 30).

### Alexis Brewer 2016-17 Game-By-Game

				Tota		3-Point	ters	Free th	rows		Rebou	nds								
Opponent	Date	gs	min	fg-fga	pct	3fg-fga	pct	ft-fta	pct	off	def	tot	avg	pf	а	t/o	blk	stl	pts	avg
CHARLESTON SOUTHER	11-12-16		19	1-4	.250	0-1	.000	0-0	.000	0	5	5	5.0	1	1	1	0	1	2	2.0
HOWARD	11-15-16		18	5-9	.556	3-5	.600	0-0	.000	0	2	2	3.5	2	2	1	0	1	13	7.5
COPPIN STATE	11-19-16		7	0-3	.000	0-2	.000	0-0	.000	0	1	1	2.7	0	0	1	0	0	0	5.0
vs North Carolina A&T	11-22-16		24	0-3	.000	0-1	.000	2-2	1.000	0	3	3	2.8	3	4	2	0	1	2	4.3
vs East Carolina	11-23-16		17	1-2	.500	0-0	.000	1-3	.333	0	0	0	2.2	2	1	2	0	1	3	4.0
vs Auburn	11-24-16		27	2-5	.400	2-3	.667	0-0	.000	1	2	3	2.3	2	2	4	0	1	6	4.3
HIGH POINT	11-27-16		27	4-7	.571	1-3	.333	4-5	.800	0	3	3	2.4	2	2	1	0	2	13	5.6
MOREHEAD STATE	11-30-16		23	1-4	.250	1-2	.500	2-4	.500	1	2	3	2.5	4	3	2	0	0	5	5.5
Totals		0	162	14-37	.378	7-17	.412	9-14	.643	2	18	20	2.5	16	15	14	0	7	44	5.5

Games played: 8 Minutes/game: 20.3 Points/game: 5.5 FG Pct: 37.8 3FG Pct: 41.2 FT Pct: 64.3 Rebounds/game: 2.5 Assists/game: 1.9 Turnovers/game: 1.8 Assist/turnover ratio: 1.1 Steals/game: 0.9

### **Alexis Brewer Conference Statistical Totals**

			Total		3-Point		F-Throws	S		Rebo	unds								Scori	ng
Season	gp-gs	min/avg	fg-fga	pct	fg-fga	pct	ft-fta	pct	off	def	tot	avg	pf	fo	ast	to	blk	stl	pts	avg
2015-16		211/11.7		.410		.379		.688			13		17				3	6		
TOTAL	18-0	211/11.7	16-39	.410	11-29	.379	11-16	.688	4	9	13	0.7	17	0	12	11	- 3	6	54	3.0

### **Alexis Brewer Career Statistical Totals**

			Total		3-Point		F-Throw	s		Rebo	ounds								Scori	ng
Season	gp-gs	min/avg	fg-fga	pct	fg-fga	pct	ft-fta	pct	off	def	tot	avg	pf	fo	ast	to	blk	stl	pts	avg
2015-16	34-0	376/11.1	39-91	.429	23-60	.383	31-44	.705	9	25	34	1.0	41	1	25	24	5	12	132	3.9
2016-17	8-0	162/20.3	14-37	.378	7-17	.412	9-14	.643	2	18	20	2.5	16	0	15	14	0	7	44	5.5
TOTAL	42-0	538/12.8	53-128	.414	30-77	.390	40-58	.690	11	43	54	1.3	57	1	40	38	5	19	176	4.2

### **Brewer's Season Highs**

Points 13, 2x, last, High Point (11/27/16)
Minutes 27, 2x, last, High Point (11/27/16)
FGM5, Howard (11/15/16)
FGA9, Howard (11/15/16)
FG% 57.1%, High Point (11/27/16)
3FGM3, Howard (11/15/16)
3FGA5, Howard (11/15/16)
3FG% 66.7%, vs. Auburn (11/24/16)
FTM4, High Point (11/27/16)
FTA5, High Point (11/27/16)
FT% 100.0%, vs. NC A&T (11/22/16)
Rebounds5, Charleston Southern (11/12/16)
Assists4, vs. NC A&T (11/22/16)
Turnovers4, vs. Auburn (11/24/16)
BlocksN/A
Steals2, High Point (11/27/16)

### **Brewer's Career Highs**

Points14, Delaware State (11/14/15)
Minutes 27, 2x, last, High Point (11/27/16)
FGM6, Delaware State (11/14/15)
FGA9, Howard (11/15/16)
FG%100.0%, 2x, last at OU (1/27/16)
3FGM3, Howard (11/15/16)
3FGA5, Howard (11/15/16)
3FG% 100.0%, 3x, last at OHST (3/20/16)
FTM5, 2x, last, Fairleigh Dickinson (12/6/15)
FTA 6, 3x, last, Baylor (1/30/16)
FT% 100.0%, 6x, last vs. NC A&T (11/22/16)
Rebounds5, 2x, last vs. Charleston Southern (11/12/16)
Assists 4, 3x, last, vs. NC A&T (11/22/16)
Turnovers
Blocks1, 5x, last, Baylor (1/30/16)
Steals2, 4x, last, High Point (11/27/16)

19





Guard • 5-8• Jr. • Boca Raton, Fla.• Chipola College

Major: Multidisciplinary Studies

**Prior to WVU:** National Junior College Athletic Association (NJCAA) Second Team All-American...Tabbed the No. 2 junior college freshman by the Collegiate Girls Basketball Report...Averaged 14.4 points, 3.3 rebounds, 5.8 assists and 2.3 assists per contest...Her 161 assists ranked 15th in the NJCAA, while her 2.0 assist-to-turnover ratio was 35th...Tied for the team lead in points per contest...Shot 43.5 percent from the field and 30.2 percent from behind the three-point line...Reached double-figure scoring in 21 of 28 games...Tallied a game-high 32 points in Chipola's 78-64 upset win over eventual NJCAA National Champion Gulf Coast State on Feb. 6...Dished out 14 assists in a 69-55 win over Northwest Florida State on Jan. 12.

Aisha Edwards 2016-17 Game-By-Game

# Edwards' Season Highs

Points
Minutes
FGM
FGA
FG%
3FGM
3FGA
3FG%
FTM
FTA
FT%
Rebounds
Assists
Turnovers
Blocks
- Steals

### **Edwards' Career Highs**

Deinte
Points
Minutes
FGM
FGA
FG%
3FGM
3FGA
3FG%
FTM
FTA
FT%
Rebounds
Assists
Turnovers
Blocks
Steals

### **Aisha Edwards Conference Statistical Totals**

**Aisha Edwards Career Statistical Totals** 



# **KRISTINA KING**

2141

Forward • 6-3 • Jr. • Mebane, N.C. • Gulf Coast State

Major: Multidisciplinary Studies

**2016-17 Highlights:** Made her WVU debut vs. Charleston Southern (Nov. 12), scoring eight points and grabbing three rebounds in 19 minutes...Netted 12 points, going 4-of-5 from the field, while grabbing six rebounds in win over Howard (Nov. 15)...Against North Carolina A&T, she scored eight points and grabbed six rebounds in 18 minutes of action...Scored a season-high 16 points and grabbed five rebounds in 17 minutes...Scored 14 points, grabbed seven rebounds and dished out a season-high four assists vs. Morehead State (Nov. 30).

### Kristina King 2016-17 Game-By-Game

				Total		3-Point	ers	Free th	rows		Rebou	nds								
Opponent	Date	gs	min	fg-fga	pct	3fg-fga	pct	ft-fta	pct	off	def	tot	avg	pf	а	t/o	blk	stl	pts	avg
CHARLESTON SOUTHER	11-12-16		19	2-6	.333	0-1	.000	4-8	.500	2	1	3	3.0	4	0	2	0	2	8	8.0
HOWARD	11-15-16		21	4-5	.800	0-0	.000	4-7	.571	4	2	6	4.5	1	0	1	1	2	12	10.0
COPPIN STATE	11-19-16		20	2-7	.286	0-0	.000	1-2	.500	1	5	6	5.0	3	0	3	0	2	5	8.3
vs North Carolina A&T	11-22-16		18	2-7	.286	0-0	.000	4-4	1.000	4	2	6	5.3	3	0	2	0	0	8	8.3
vs East Carolina	11-23-16		24	6-8	.750	0-0	.000	4-5	.800	5	3	8	5.8	2	0	0	0	2	16	9.8
vs Auburn	11-24-16		17	3-4	.750	0-0	.000	2-5	.400	1	4	5	5.7	2	0	2	0	0	8	9.5
HIGH POINT	11-27-16		10	2-3	.667	0-0	.000	0-2	.000	1	1	2	5.1	1	0	1	0	0	4	8.7
MOREHEAD STATE	11-30-16		22	7-12	.583	0-0	.000	0-4	.000	3	4	7	5.4	1	4	0	3	2	14	9.4
Totals		0	151	28-52	.538	0-1	.000	19-37	.514	21	22	43	5.4	17	4	11	4	10	75	9.4

Games played: 8 Minutes/game: 18.9 Points/game: 9.4 FG Pct: 53.8 3FG Pct: 0.0 FT Pct: 51.4 Rebounds/game: 5.4 Assists/game: 0.5 Turnovers/game: 1.4 Assist/turnover ratio: 0.4 Steals/game: 1.3 Blocks/game: 0.5

### **Kristina King Conference Statistical Totals**

### **Kristina King Career Statistical Totals**

			Total		3-Point	- 1	F-Throw	s		Rebo	unds								Scori	ng
Season	gp-gs	min/avg	fg-fga	pct	fg-fga	pct	ft-fta	pct	off	def	tot	avg	pf	fo	ast	to	blk	stl	pts	avg
2016-17 TOTAL	8-0 8-0	151/18.9 151/18.9	28-52 28-52	.538 .538		.000 .000	19-37 19-37													

### King's Season Highs

0 0
Points 16, vs. East Carolina (11/23/16)
Minutes 24, vs. East Carolina (11/23/16)
FGM7, Morehead State (11/30/16)
FGA12, Morehead State (11/30/16)
FG%80.0%, Howard (11/15/16)
3FGMN/A
3FGA1, Charleston Southern (11/12/16)
3FG%N/A
FTM4, 4x, last, vs. East Carolina (11/23/16)
FTA
FT%100.0%, vs. NC A&T (11/22/16)
Rebounds 8, vs. East Carolina (11/23/16)
Assists4, Morehead State (11/30/16)
Turnovers
Blocks3, Morehead State (11/30/16)
Steals2, 5x, last, Morehead State (11/30/16)

### King's Career Highs

Points 16, vs. East Carolina (11/23/16)
Minutes 24, vs. East Carolina (11/23/16)
FGM7, Morehead State (11/30/16)
FGA12, Morehead State (11/30/16)
FG%80.0%, Howard (11/15/16)
3FGMN/A
3FGA1, Charleston Southern (11/12/16)
3FG%N/A
FTM4, 4x, last, vs. East Carolina (11/23/16)
FTA
FTA
FT% 100.0%, vs. NC A&T (11/22/16)
FT% 100.0%, vs. NC A&T (11/22/16) Rebounds 8, vs. East Carolina (11/23/16)
FT% 100.0%, vs. NC A&T (11/22/16) Rebounds 8, vs. East Carolina (11/23/16) Assists4, Morehead State (11/30/16)

21





#### Forward/Guard • 5-11 • So. • San Antonio, Texas • John Paul Stevens

Major: Broadcast Journalism

**2016-17 Highlights:** Netted a career-high eight points after making 3-of-3 from the field and 1-of-1 from behind the three-point line in a season-opening win over Charleston Southern (Nov. 12)...Scored a field goal in 11 minutes vs. Howard (Nov. 15)... Made a free throw and grabbed a rebound against Coppin State (Nov. 19)...Recorded a steal in six minutes of action vs. North Carolina A&T (Nov. 22)...Grabbed two rebounds in six minutes against East Carolina (Nov. 23)...Made a free throw and grabbed a rebound in three minutes against High Point (Nov. 27)...Handed out an assist against Morehead State (Nov. 30).

### Anja Martin 2016-17 Game-By-Game

				Tota	al	3-Poin	ters	Free th	rows		Rebou	nds								
Opponent	Date	gs	min	fg-fga	pct	3fg-fga	pct	ft-fta	pct	off	def	tot	avg	pf	а	t/o	blk	stl	pts	avg
CHARLESTON SOUTHER	11-12-16		16	3-3	1.000	1-1	1.000	1-2	.500	2	2	4	4.0	3	1	1	0	1	8	8.0
HOWARD	11-15-16		11	1-2	.500	0-1	.000	0-0	.000	1	0	1	2.5	2	0	0	0	0	2	5.0
COPPIN STATE	11-19-16		10	0-0	.000	0-0	.000	1-2	.500	1	0	1	2.0	1	0	0	0	0	1	3.7
vs North Carolina A&T	11-22-16		6	0-1	.000	0-0	.000	0-0	.000	0	0	0	1.5	3	0	0	0	1	0	2.8
vs East Carolina	11-23-16		6	0-0	.000	0-0	.000	0-0	.000	1	1	2	1.6	0	0	1	0	0	0	2.2
vs Auburn	11-24-16		1	0-0	.000	0-0	.000	0-0	.000	0	0	0	1.3	1	0	0	0	0	0	1.8
HIGH POINT	11-27-16		3	0-0	.000	0-0	.000	1-2	.500	1	0	1	1.3	0	0	0	0	0	1	1.7
MOREHEAD STATE	11-30-16		10	0-0	.000	0-0	.000	0-0	.000	0	0	0	1.1	1	1	0	0	0	0	1.5
Totals		0	63	4-6	.667	1-2	.500	3-6	.500	6	3	9	1.1	11	2	2	0	2	12	1.5

Games played: 8 Minutes/game: 7.9 Points/game: 1.5 FG Pct: 66.7 3FG Pct: 50.0 FT Pct: 50.0 Rebounds/game: 1.1 Assists/game: 0.3 Turnovers/game: 0.3 Assist/turnover ratio: 1.0 Steals/game: 0.3

### **Anja Martin Conference Statistical Totals**

-			Total		3-Point		F-Throw	/S		Rebo	unds								Scori	ng
Season	gp-gs	min/avg	fg-fga	pct	fg-fga	pct	ft-fta	pct	off	def	tot	avg	pf	fo	ast	to	blk	stl	pts	avg
2015-16	6-0	12/2.0	0-1	.000	0-0	.000	0-0	.000	0	0	0	0.0	3	0	0	0	0	0	0	0.0
TOTAL	6-0	12/2.0	0-1	.000	0-0	.000	0-0	.000	0	0	0	0.0	3	0	0	0	0	0	0	0.0

### **Anja Martin Career Statistical Totals**

-			Total		3-Point		F-Throw	s		Rebo	unds								Scorir	ng
Season	gp-gs	min/avg	fg-fga	pct	fg-fga	pct	ft-fta	pct	off	def	tot	avg	pf	fo	ast	to	blk	stl	pts	avg
2015-16	14-0	92/6.6	2-20	.100	0-2	.000	3-4	.750	6	3	9	0.6	10	0	2	3	1	1	7	0.5
2010 17	0.0	C2/7 0	4.0	007	4.0	500		= 0.0		•	~			•	•	0	•		12	4 5
2016-17	8-0	63/7.9	4-6	.667	1-2	.500	3-6	.500	6	3	9	1.1	11	0	2	2	0	- 4	12	1.5

### Martin's Season Highs

•
Points 8, Charleston Southern (11/12/16)
Minutes 16, Charleston Southern (11/12/16)
FGM3, Charleston Southern (11/12/16)
FGA3, Charleston Southern (11/12/16)
FG%100.0%, Charleston Southern (11/12/16)
3FGM1, Charleston Southern (11/12/16)
3FGA 1, 2x, last, Howard (11/15/16)
3FG% 100.0%, Charleston Southern (11/12/16)
FTM1, 3x, last, High Point (11/27/16)
FTA2, 3x, last, High Point (11/27/16)
FT% 50.0%, 3x, last, High Point (11/27/16)
Rebounds4, Charleston Southern (11/12/16)
Assists 1, 2x, last, Morehead State (11/30/16)
Turnovers 1, Charleston Southern (11/12/16)
BlocksN/A
Steals1, vs. NC A&T (11/22/16)

### Martin's Career Highs

Points
Minutes 15, Fairleigh Dickinson (12/6/15)
FGM3, Charleston Southern (11/12/16)
FGA 5, vs. Grand Canyon (11/24/15)
FG% 100.0%, Charleston Southern (11/12/16)
3FGM1, Charleston Southern (11/12/16)
3FGA1, 4x, last, Howard (11/15/16)
3FG% 100.0%, Charleston Southern (11/12/16)
FTM 3, vs. Grand Canyon (11/24/15)
FTA 4, vs. Grand Canyon (11/24/15)
FT%75.0%, vs. Grand Canyon (11/24/15)
Rebounds4, Charleston Southern (11/12/16)
Assists 2, vs. Grand Canyon (11/24/15)
Turnovers 2, vs. Grand Canyon (11/24/15)
Blocks1, Coppin State (11/16/15)
Steals 1, 2x, last, vs. NC A&T (11/22/16)



## **TYNICE MARTIN**

#### Guard • 5-10 • So. • Atlanta, Ga. • Southwest Atlanta Christian Academy

Major: Multidisciplinary Studies • Co-Captain • Preseason All-Big 12 Honorable Mention

**2016-17 Highlights:** Tallied 27 points and set career-highs in free throws made (10) and blocks (2) in WVU's win over Howard (Nov. 15)...In her return to Georgia, she scored a career-best 28 points and went 9-of-9 from the field in the victory over North Carolina A&T...Scored 16 points and grabbed six rebounds in 34 minutes against East Carolina (Nov. 23)...Streak of 30 consecutive free throws lasted from March 18, 2016 (Ohio State) to Nov. 24, 2016 (Auburn)...Led the Mountaineers with 16 points against Auburn (Nov. 24) en route to Savannah Invitational MVP accolades...Connected on a career-high 10 field goals and led WVU with 21 points in the win over High Point (Nov. 27)...Made seven field goals, including two treys, to finish with 17 points and six rebounds against Morehead State (Nov. 30).

### Tynice Martin 2016-17 Game-By-Game

-				Total		3-Point	iers	Free th	rows		Rebou	nds								
Opponent	Date	gs	min	fg-fga	pct	3fg-fga	pct	ft-fta	pct	off	def	tot	avg	pf	а	t/o	blk	stl	pts	avg
CHARLESTON SOUTHER	11-12-16	*	26	7-13	.538	3-7	.429	0-0	.000	0	3	3	3.0	0	2	1	0	1	17	17.0
HOWARD	11-15-16	*	29	7-14	.500	3-9	.333	10-10	1.000	1	3	4	3.5	3	2	1	2	3	27	22.0
COPPIN STATE	11-19-16	*	33	6-17	.353	1-7	.143	6-6	1.000	1	2	3	3.3	2	2	2	0	3	19	21.0
vs North Carolina A&T	11-22-16	*	35	9-15	.600	1-2	.500	9-9	1.000	0	2	2	3.0	2	3	0	0	2	28	22.8
vs East Carolina	11-23-16	*	34	7-13	.538	0-1	.000	2-2	1.000	0	6	6	3.6	4	2	1	0	2	16	21.4
vs Auburn	11-24-16	*	39	5-14	.357	3-6	.500	3-4	.750	0	2	2	3.3	2	1	2	1	2	16	20.5
HIGH POINT	11-27-16	*	33	10-20	.500	1-6	.167	0-1	.000	0	3	3	3.3	2	4	1	1	4	21	20.6
MOREHEAD STATE	11-30-16	*	33	7-23	.304	2-8	.250	1-1	1.000	1	5	6	3.6	1	1	2	1	0	17	20.1
Totals		8	262	58-129	.450	14-46	.304	31-33	.939	3	26	29	3.6	16	17	10	5	17	161	20.1

Games played: 8 Minutes/game: 32.8 Points/game: 20.1 FG Pct: 45.0 3FG Pct: 30.4 FT Pct: 93.9 Rebounds/game: 3.6 Assists/game: 2.1 Turnovers/game: 1.3 Assist/turnover ratio: 1.7 Steals/game: 2.1 Blocks/game: 0.6

### Martin's Season Highs

<b>J</b>
Points28, vs. NC A&T (11/22/16)
Minutes
FGM10, High Point (11/27/16)
FGA23, Morehead State (11/30/16)
FG%60.0%, vs. NC A&T (11/22/16)
3FGM3, 3x, last, vs. Auburn (11/24/16)
3FGA9, Howard (11/15/16)
3FG%50.0%, 2x, last, vs. Auburn (11/24/16)
FTM 10, Howard (11/15/16)
FTA10, Howard (11/15/16)
FT% 100.0%, 5x, last, vs. Morehead St. (11/30/16)
Rebounds6, 2x, last, Morehead State (11/30/16)
Assists4, High Point (11/27/16)
Turnovers2, 3x, last, vs. Morehead State (11/30/16)
Blocks2, Howard (11/15/16)
Steals4, High Point (11/27/16)

### Martin's Career Highs

<b>.</b>
Points28, vs. NC A&T (11/22/16)
Minutes
FGM10, High Point (11/27/16)
FGA23, Morehead State (11/30/16)
FG%75.0%, Oklahoma State (2/27/16)
3FGM4, at Kansas State (1/6/16)
3FGA9, Howard (11/15/16)
3FG% 100.0%, 4x, last, Oklahoma (2/17/16)
FTM 10, Howard (11/15/16)
FTA10, Howard (11/15/16)
FT%100.0%, 18x, last, vs. Morehead St. (11/30/16)
Rebounds 8, 3x last at Ohio State (3/20/16
Assists5, Texas Tech (1/9/16)
Turnovers4, 2x, last at Oklahoma St (2/13/16)
Blocks2, Howard (11/15/16)
Steals

### **Tynice Martin Conference Statistical Totals**

			Total		3-Point		F-Throw	/S		Rebo	unds								Scorir	ng
Season	gp-gs	min/avg	fg-fga	pct	fg-fga	pct	ft-fta	pct	off	def	tot	avg	pf	fo	ast	to	blk	stl	pts	avg
2015-16 TOTAL	18-0 18-0	442/24.6 442/24.6	79-208 79-208	.380 .380		.276 .276				37 37	45 45	2.5 2.5					3 3	24 24		

### **Tynice Martin Career Statistical Totals**

			Total		3-Point		F-Throw	s		Rebo	ounds								Scorir	ng
Season	gp-gs	min/avg	fg-fga	pct	fg-fga	pct	ft-fta	pct	off	def	tot	avg	pf	fo	ast	to	blk	stl	pts	avg
2015-16 2016-17 TOTAL	35-0 8-8 43-8	828/23.7 262/32.8 1090/25.3	58-129	.403 .450 .416	14-46	.255 .304 .269	31-33	.806 .939 .850	3		112 29 141	3.2 3.6 3.3	16	0	54 17 71	10	5	17	362 161 523	20.1

### Martin's 20-Point Games

20......Oklahoma State (2/27/16) 20.....Kansas State (3/5/16) 27.....Howard (11/15/16) 28...vs. North Carolina A&T (11/22/16) 21 .....High Point (11/27/16)







Forward • 6-4• Fr. • Louisville, Ky.• duPont Manual

Major: Multidisciplinary Studies

**Prior to WVU:** Averaged 9.5 points and 8.9 rebounds and shot 50 percent from the field as a senior...Led the Crimsons to a 21-8 record, a Region 7 title and a Kentucky Sweet 16 appearance....Named to the Louisville Courier Journal's All-State Girls Basketball First Team...Region 7 Player of the Year...Listed as a candidate for the 2016 Miss Kentucky Basketball Award... Tabbed a 2016 Kentucky East-West All-Star..Nominee for the 2016 MCDonald's All-American Game...Suffered a knee injury in the Sweet 16 game versus Murray in spring 2016...As a junior, averaged 10.0 points and 8.6 rebounds...Named second team All-State by the Lexington Herald-Leader in 2015...Garnered 2015 Louisville Courier Journal's Third Team All-State honors... Ranked as the No. 15 best player in her position by ESPN HoopGurlz.

Krystaline McCune 2016-17 Game-By-Game

## McCune's Season Highs

F	Points
Ν	/linutes
F	GM
F	GA
F	G%
	FGM
3	FGA
3	FG%
F	ТМ
F	ТА
F	Т%
	lebounds
A	ssists
	urnovers
	Blocks
	Steals

### McCune's Career Highs

Points
Minutes
FGM
FGA
FG%
3FGM
3FGA
3FG%
FTM
FTA
FT%
Rebounds
Assists
Turnovers
Blocks
Steals

### **Krystaline McCune Conference Statistical Totals**

**Krystaline McCune Career Statistical Totals** 





Center • 6-5 • Sr. • Pittsburgh, Pa. • Academy of the Holy Cross

Bachelor's: Psychology • Graduate School: Communications Studies • Co-Captain • Preseason All-Big 12 Honorable Mention

**2016-17 Highlights:** WVU Student-Athlete of the Week (Nov. 14)...Blocked seven shots, scored seven points and collected seven rebounds vs. Coppin State (Nov. 19)...Scored the go-ahead layup with 12 seconds remaining against Auburn (Nov. 24), finishing with 13 points, five rebounds and three blocks...Inked a double-double with 15 points and 14 rebounds, while dishing out a career-high three assists and blocking five shots vs. High Point (Nov. 27)...Only second player in school history to score at least 20+ points, grab 18+ rebounds and block 5+ shots, joining WVU Hall of Famer Georgeann Wells after scoring a career-high 23 points, matching a season-high 18 rebounds and deflecting six shots against Morehead State (Nov. 30)

### Lanay Montgomery 2016-17 Game-By-Game

				Tota	al	3-Point	lers	Free th	rows		Rebou	nds								
Opponent	Date	gs	min	fg-fga	pct	3fg-fga	pct	ft-fta	pct	off	def	tot	avg	pf	а	t/o	blk	stl	pts	avg
CHARLESTON SOUTHER	11-12-16	*	21	7-7	1.000	0-0	.000	3-4	.750	7	11	18	18.0	1	1	4	1	0	17	17.0
HOWARD	11-15-16	*	20	2-10	.200	0-0	.000	3-4	.750	7	6	13	15.5	3	1	3	2	0	7	12.0
COPPIN STATE	11-19-16	*	21	3-5	.600	0-0	.000	1-2	.500	5	2	7	12.7	1	0	2	7	0	7	10.3
vs North Carolina A&T	11-22-16	*	11	1-1	1.000	0-0	.000	2-2	1.000	1	6	7	11.3	4	0	3	3	0	4	8.8
vs East Carolina	11-23-16	*	9	1-3	.333	0-0	.000	2-2	1.000	1	2	3	9.6	4	1	2	0	0	4	7.8
vs Auburn	11-24-16	*	22	6-8	.750	0-0	.000	1-2	.500	2	3	5	8.8	4	1	1	3	0	13	8.7
HIGH POINT	11-27-16	*	31	6-9	.667	0-0	.000	3-4	.750	6	8	14	9.6	1	3	5	5	2	15	9.6
MOREHEAD STATE	11-30-16	*	25	10-11	.909	0-0	.000	3-4	.750	7	11	18	10.6	1	0	3	6	0	23	11.3
Totals		8	160	36-54	.667	0-0	.000	18-24	.750	36	49	85	10.6	19	7	23	27	2	90	11.3

Games played: 8 Minutes/game: 20.0 Points/game: 11.3 FG Pct: 66.7 FT Pct: 75.0 Rebounds/game: 10.6 Assists/game: 0.9 Turnovers/game: 2.9 Assist/turnover ratio: 0.3 Steals/game: 0.3 Blocks/game: 3.4

### Lanay Montgomery Conference Statistical Totals

			Total		3-Point		F-Throw	S		Rebo	ounds								Scori	ng
Season	gp-gs	min/avg	fg-fga	pct	fg-fga	pct	ft-fta	pct	off	def	tot	avg	pf	fo	ast	to	blk	stl	pts	avg
2013-14	11-0	30/2.7	2-3	.667	0-0	.000	1-7	.143	3	4	7	0.6	3	0	0	5	1	1	5	0.5
2014-15	18-17	427/23.7	26-63	.413	0-0	.000	10-29	.345	59	79	138	7.7	48	1	5	32	59	12	62	3.4
2015-16	18-18	427/23.7	54-93	.581	0-0	.000	25-34	.735	35	98	133	7.4	48	0	3	43	46	9	133	7.4
TOTAL	47-35	884/18.8	82-159	.516	0-0	.000	36-70	.514	97	181	278	5.9	99	1	8	80	106	22	200	4.3
IUIAL	47-55	004/10.0	02-100	.510	0-0	.000	50-70	.514	51	101	210	0.0	55		0	00	100	24	200	4.5

### Lanay Montgomery Career Statistical Totals

			Total		3-Point		F-Throw	S		Rebo	ounds								Scori	ing
Season	gp-gs	min/avg	fg-fga	pct	fg-fga	pct	ft-fta	pct	off	def	tot	avg	pf	fo	ast	to	blk	stl	pts	avg
2013-14	24-0	139/5.8	14-23	.609	0-0	.000	13-29	.448	16	31	47	2.0	20	0	2	18	10	2	41	1.7
2014-15	38-37	875/23.0	68-140	.486	0-0	.000	20-51	.392	111	183	294	7.7	102	4	8	70	124	28	156	4.1
2015-16	35-35	852/24.3	116-197	.589	0-0	.000	55-81	.679	85	199	284	8.1	90	1	9	78	97	22	287	8.2
2016-17	8-8	160/20.0	36-54	.667	0-0	.000	18-24	.750	36	49	85	10.6	19	0	7	23	27	2	90	11.3
TOTAL	105-80	2026/19.3	234-414	.565	0-0	.000	106-185	.573	248	462	710	6.8	231	5	26	189	258	54	574	5.5

### **Montgomery's Double-Doubles**

		14
10 pts. 12 rebs	Coppin State (12/6/14)	
		17
15 pts, 14 reps	vs. Marshall (12/20/14)	
12 nts 17 robs	No. 5 Baylor (1/10/15)	15
		17
12 pts. 18 rebs	Morehead State (12/2/15)	
		15
13 pts, 12 rebs	vs. Marshall (12/13/15)	
		23
To pis, To reps	vs. Indiana (12/21/15)	

4	pts,	17	rebs.		Kansa	ıs (1/16/16	5)
7	pts,	10	rebs.	at	Texas Te	ch (2/2/16	5)
5	pts,	15	rebs.		lowa Stat	e (2/10/16	5)
7	pts,	18	rebs	Charlestor	1 Southerr	n (11/12/16	5)
5	pts,	14	rebs		High Poin ⁻	t (11/27/16	5)
23	pts,	18	rebs	Moreh	nead State	e (11/30/16	5)

#### WVU Women's Basketball

### 

Minutes
FGM10, Morehead State (11/30/16)
FGA11, Morehead State (11/30/16)
FG%100.0%, 2x, last, vs. NC A&T (11/22/16)
3FGMN/A
3FGAN/A
3FG%N/A
FTM 3, 3x, last, Morehead State (11/30/16)
FTA 4, 3x, last, Morehead State (11/30/16)
FT% 100.0%, 2x, last vs. ECU (11/23/16)
Rebounds 18, 2x, last, Morehead State (11/30/16)
Assists
Turnovers5, High Point (11/27/16)
Blocks
Steals2, High Point (11/27/16)

### **Montgomery's Career Highs**

, Morehead State (11/30/16)
, Morehead State (11/30/16)
x, last, vs. NC A&T (11/22/16)
N/A
N/A
N/A
7, vs. Marshall (12/13/15)
3, 2x, vs. Marshall (12/13/15)
10x, last, vs. ECU (11/23/16)
24, Temple (4/1/15)
3, High Point (11/27/16)
x, last, High Point (11/27/16)
x, last, High Point (11/27/16) 

### Montgomery's 20-Point Games

23	Morehead State (11/30/16)
21	Elon (12/28/15)





Forward • 6-1 • So. • East Orange, N.J.• East Orange

#### Major: Criminology

2016-17 Highlights: Registered her second career double-double with a season-high 21 points and 10 rebounds in the win over ECU (Nov. 23)... Paced the Mountaineers by matching a career-high 14 rebounds and registering eight points in the Savannah Invitational Championship win over Auburn (Nov. 24)...Named to the Savannah Invitational All-Tournament Team... Recorded second double-double of the season with 12 points and 10 rebounds against High Point (Nov. 27)...Netted third double-double of the year with 18 points and 13 rebounds, while recording a season-high three blocks and three steals against Morehead State (Nov. 30).

### Teana Muldrow 2016-17 Game-By-Game

				Total		3-Poin	ters	Free th	rows		Rebou	nds								
Opponent	Date	gs	min	fg-fga	pct	3fg-fga	pct	ft-fta	pct	off	def	tot	avg	pf	а	t/o	blk	stl	pts	avg
CHARLESTON SOUTHER	11-12-16	*	23	7-12	.583	2-2	1.000	1-1	1.000	2	5	7	7.0	3	3	1	1	2	17	17.0
HOWARD	11-15-16	*	26	4-10	.400	1-1	1.000	2-2	1.000	3	5	8	7.5	2	4	3	0	3	11	14.0
COPPIN STATE	11-19-16	*	20	5-8	.625	0-1	.000	1-1	1.000	2	5	7	7.3	5	0	3	2	3	11	13.0
vs North Carolina A&T	11-22-16	*	27	4-6	.667	1-1	1.000	6-7	.857	5	4	9	7.8	4	1	2	2	0	15	13.5
vs East Carolina	11-23-16	*	32	8-14	.571	1-3	.333	4-6	.667	3	7	10	8.2	3	0	3	1	3	21	15.0
vs Auburn	11-24-16	*	34	3-14	.214	0-2	.000	2-4	.500	1	13	14	9.2	2	3	2	1	0	8	13.8
HIGH POINT	11-27-16	*	32	5-13	.385	0-2	.000	2-5	.400	4	6	10	9.3	2	3	5	2	2	12	13.6
MOREHEAD STATE	11-30-16	*	23	6-12	.500	0-0	.000	6-10	.600	5	8	13	9.8	4	4	1	3	3	18	14.1
Totals		8	217	42-89	.472	5-12	.417	24-36	.667	25	53	78	9.8	25	18	20	12	16	113	14.1

Games played: 8 Minutes/game: 27.1 Points/game: 14.1 FG Pct: 47.2 3FG Pct: 41.7 FT Pct: 66.7

Rebounds/game: 9.8 Assists/game: 2.3 Turnovers/game: 2.5 Assist/turnover ratio: 0.9 Steals/game: 2.0 Blocks/game: 1.5

### **Teana Muldrow Conference Statistical Totals**

			Total		3-Point		F-Throw	s		Rebo	unds								Scori	ng
Season	gp-gs	min/avg	fg-fga	pct	fg-fga	pct	ft-fta	pct	off	def	tot	avg	pf	fo	ast	to	blk	stl	pts	avg
2014-15 2015-16 TOTAL	18-5 16-1 34-6		58-109	.312 .532 .422	18-67 20-39 38-106	.269 .513 .358	7-13 24-42 31-55	.538 .571 .564	30	55	57 85 142	5.3		2	18	34	10 19 29	6 9 15	160	5.2 10.0 7.4

### Teana Muldrow Career Statistical Totals

			Total		3-Point		F-Throw	s		Rebo	ounds								Scor	ing
Season	gp-gs	min/avg	fg-fga	pct	fg-fga	pct	ft-fta	pct	off	def	tot	avg	pf	fo	ast	to	blk	stl	pts	avg
2014-15	38-17	618/16.3	96-277	.347	47-157	.299	23-45	.511	50	107	157	4.1	75	2	29	76	19	22	262	6.9
2015-16	33-1	768/23.3	127-256	.496	39-86	.453	57-88	.648	59	137	196	5.9	93	2	42	70	32	42	350	10.6
2016-17	8-8	217/27.1	42-89	.472	5-12	.417	24-36	.667	25	53	78	9.8	25	1	18	20	12	16	113	14.1
TOTAL	79-26	1603/20.3	265-622	.426	91-255	.357	104-169	.615	134	297	431	5.5	193	5	89	166	63	80	725	9.2

21 pts, 10 rebs	at TCU (1/24/16)
21 pts, 10 rebs	vs. East Carolina (11/23/16)
12 pts, 10 rebs	High Point (11/27/16)
	Morehead State (11/30/16)

### Muldrow's Double-Doubles Muldrow's 20-Point Games

23	Saint Francis (12/29/14)
20	Buffalo (3/19/15)
20	vs. Yale (11/29/15)
21	at TCU (1/24/16)
20	TCU (2/24/16)
21	vs. Auburn (11/24/16)

### **Muldrow's Season Highs**

Points 21, vs. East Carolina (11/23/16)
Minutes
FGM 8, vs. East Carolina (11/23/16)
FGA14, 2x, last, vs. Auburn (11/24/16)
FG%66.7%, vs. NC A&T (11/22/16)
3FGM2, Charleston Southern (11/12/16)
3FGA 3, vs. East Carolina (11/23/16)
3FG% . 100.0%, 3x, last, vs. NC A&T (11/22/16)
FTM 6, 2x, last, Morehead State (11/30/16)
FTA10, Morehead State (11/30/16)
FT% 100.0%, 3x, last, Coppin St. (11/19/16)
Rebounds 14, vs. Auburn (11/24/16)
Assists 4, 2x, last, Morehead St. (11/30/16)
Turnovers5, High Point (11/27/16)
Blocks3, Morehead State (11/30/16)
Steals3, 4x, last, Morehead State (11/30/16)

### **Muldrow's Career Highs**

Points
Foints
Minutes
FGM10, 2x, last at TCU (1/24/16)
FGA15, 3x, at Gonzaga (11/22/15)
FG%85.7%, Coppin State (11/16/15)
3FGM6, Seton Hall (11/17/14)
3FGA11, Seton Hall (11/17/14)
3FG%100.0%, 9x, last, vs. NC A&T (11/22/16)
FTM7, vs. Yale (11/29/15)
FTA 11, vs. Yale (11/29/15)
FT%100.0%, 12x, last, vs. NC A&T (11/22/16)
Rebounds14, 2x, last, vs. Auburn (11/24/16)
Assists . 4, 4x, last, Morehead State (11/30/16)
Turnovers
Blocks. 3, 5x, last, Morehead State (11/30/16)
Steals4, 2x, last vs. Indiana (12/21/15)



## **KATRINA PARDEE**

Guard • 5-9 • So. • Cedar Park, Texas • Vista Ridge

Major: Exercise Physiology

**2016-17 Highlights:** Made 3-of-5 from the field and finished with eight points against Charleston Southern (Nov. 12)...Scored four points and collected a steal in the victory over Howard (Nov. 15)...Scored 17 points and grabbed a career-high six rebounds in the win over Coppin State (Nov. 19)...Netted eight points, two rebounds and a career-high two blocks against North Carolina A&T (Nov. 22)...Hit three treys and finished with 10 points in the victory over East Carolina (Nov. 23)...Connected on a three-pointer, while grabbing a rebound and a steal vs. Auburn (Nov. 24)...Netted nine points and matched a career-high with two steals in the win over High Point (Nov. 27)...Against Morehead State (Nov. 30), scored nine points and grabbed five rebounds. rebounds.

### Katrina Pardee 2016-17 Game-By-Game

				Tota		3-Point	ers	Free th	rows		Rebou	nds								
Opponent	Date	gs	min	fg-fga	pct	3fg-fga	pct	ft-fta	pct	off	def	tot	avg	pf	а	t/o	blk	stl	pts	avg
CHARLESTON SOUTHER	11-12-16	*	16	3-5	.600	2-4	.500	0-0	.000	0	0	0	0.0	4	1	0	0	0	8	8.0
HOWARD	11-15-16	*	20	1-2	.500	0-0	.000	2-4	.500	0	1	1	0.5	3	0	1	0	1	4	6.0
COPPIN STATE	11-19-16	*	29	6-12	.500	3-7	.429	2-2	1.000	0	6	6	2.3	2	2	1	1	0	17	9.7
vs North Carolina A&T	11-22-16	*	21	3-7	.429	2-5	.400	0-0	.000	0	2	2	2.3	1	0	0	2	0	8	9.3
vs East Carolina	11-23-16	*	27	3-9	.333	3-7	.429	1-2	.500	1	1	2	2.2	1	1	1	0	1	10	9.4
vs Auburn	11-24-16	*	14	1-3	.333	1-2	.500	0-0	.000	0	1	1	2.0	2	0	5	0	1	3	8.3
HIGH POINT	11-27-16	*	25	4-9	.444	1-3	.333	0-0	.000	1	1	2	2.0	0	0	0	0	2	9	8.4
MOREHEAD STATE	11-30-16	*	25	2-8	.250	2-4	.500	3-4	.750	0	5	5	2.4	3	2	3	0	1	9	8.5
Totals		8	177	23-55	.418	14-32	.438	8-12	.667	2	17	19	2.4	16	6	11	3	6	68	8.5

Games played: 8 Minutes/game: 22.1 Points/game: 8.5 FG Pct: 41.8 3EG Pct: 43.8 FT Pct: 66.7

Rebounds/game: 2.4 Assists/game: 0.8 Turnovers/game: 1.4 Assist/turnover ratio: 0.5 Steals/game: 0.8 Blocks/game: 0.4

### Katrina Pardee Conference Statistical Totals

	Total		3-Point		F-Throws		Rebo	unds								Scorir	ng
Season gp-gs	min/avg fg-fga	pct	fg-fga	pct	ft-fta pct	off	def	tot	avg	pf	fo	ast	to	blk	stl	pts	avg
2015-16 18-18 2	22/12.3 30-91	.330	14-49	.286	6-6 1.000	11	22			24					9	80	4.4
TOTAL 18-18 2	22/12.3 30-91	.330	14-49	.286	6-6 1.000	11	22	33	1.8	24	1	12	18	0	9	80	4.4

### Katrina Pardee Career Statistical Totals

Season gp-gs min/avg fg-fga pct fg-fga pct ft-fta pct off def tot avg pf fo ast to blk	t pts avg	stl	hlk										F-Throw		3-Point		Total			
			UIN	10	ast	fo	pf	avg	tot	def	off	pct	ft-fta	pct	fg-fga	pct	fg-fga	min/avg	gp-gs	Season
2015-16 35-35 498/14.2 75-225 .333 39-136 .287 18-21 .857 20 48 68 1.9 55 2 31 36 0 2016-17 8-8 177/22.1 23-55 .418 14-32 .438 8-12 .667 2 17 19 2.4 16 0 6 11 3 TOTAL 43-3 675/15.7 98-280 .350 53-168 .315 26-33 .788 22 65 87 .2.0 71 2 37 47 3 :	6 68 8.5	6	3	11	6	0	16	2.4	19	17	2	.667	8-12	.438	14-32	.418	23-55	177/22.1	8-8	2016-17

### Pardee's Season Highs

	•
Points	17, Coppin St. (11/19/16)
Minutes	
FGM	
FGA	
FG%60.0%	, Charleston Southern (11/12/16)
3FGM.3, 2x, 1	ast, vs. East Carolina (11/23/16)
3FGA7, 2x, la	ast, vs. East Carolina (11/23/16)
3FG%50.0	%, 2x, last, vs. Auburn (11/24/16)
FTM	3, Morehead State (11/30/16)
FTA 4, 2x,	last, Morehead State (11/30/16)
FT%	100.0%, Coppin St. (11/19/16)
Rebounds	
Assists 2, 2	x, last, Morehead St. (11/30/16)
Turnovers	5, vs. Auburn (11/24/16)
Blocks	
Steals	

### **Pardee's Career Highs**

<b>U</b>
Points19, Fairleigh Dickinson (12/6/15)
Minutes
FGM7, Fairleigh Dickinson (12/6/15)
FGA14, 2x, last, FDU (12/6/15)
FG%80.0%, at Kansas (1/3/16)
3FGM4, 2x, last at lowa State (12/21/15)
3FGA9, Delaware State (11/14/15)
3FG%66.7%, vs. Grand Canyon (11/24/15)
FTM 3, Morehead State (11/30/16)
FTA 4, 2x, last, Morehead State (11/30/16)
FT%100.0%, 8x, last, Coppin St. (11/19/16)
Rebounds
Assists 4, Longwood (12/16/15)
Turnovers5, vs. Auburn (11/24/16)
Blocks2, vs. NC A&T (11/22/16)
Steals2, 2x, last, High Point (11/27/16)





### Guard • 5-8 • Jr. • Alexandria, Va. • Florida State

Major: Criminology • Co-Captain

**2016-17 Highlights:** Dished out a personal-best 11 assists and scored six points in the season-opening win over Charleston Southern (Nov. 12)...Registered a career-high 17 points, seven field goals, three treys and five steals in the win over Howard (Nov. 15)...Led the team with eight assists, while grabbing a career-best seven rebounds and scoring seven points in the win over Coppin State (Nov. 19)...Distributed four assists, grabbed five rebounds and made two free throws vs. Auburn (Nov. 24)... Led WVU with eight assists, scored six points and grabbed four steals against High Point (Nov. 27)...In the win over Morehead State (Nov. 30), scored eight points and dished out four assists in 29 minutes.

### Chania Ray 2016-17 Game-By-Game

				Total		3-Point	lers	Free th	rows		Rebou	nds	1							
Opponent	Date	gs	min	fg-fga	pct	3fg-fga	pct	ft-fta	pct	off	def	tot	avg	pf	а	t/o	blk	stl	pts	avg
CHARLESTON SOUTHER	11-12-16	*	33	1-6	.167	0-3	.000	4-6	.667	1	3	4	4.0	2	11	4	0	2	6	6.0
HOWARD	11-15-16	*	36	7-14	.500	3-7	.429	0-0	.000	0	4	4	4.0	1	5	3	0	5	17	11.5
COPPIN STATE	11-19-16	*	36	1-5	.200	1-4	.250	4-6	.667	1	6	7	5.0	1	8	3	1	3	7	10.0
vs North Carolina A&T	11-22-16	*	35	3-10	.300	0-2	.000	3-3	1.000	0	4	4	4.8	1	6	7	0	0	9	9.8
vs East Carolina	11-23-16	*	36	3-9	.333	1-5	.200	2-2	1.000	1	4	5	4.8	3	4	4	0	2	9	9.6
vs Auburn	11-24-16	*	39	0-4	.000	0-3	.000	2-2	1.000	0	5	5	4.8	3	4	4	0	0	2	8.3
HIGH POINT	11-27-16	*	34	2-5	.400	2-3	.667	0-0	.000	0	2	2	4.4	3	8	3	0	4	6	8.0
MOREHEAD STATE	11-30-16	*	29	3-6	.500	2-3	.667	0-0	.000	0	2	2	4.1	2	4	2	0	2	8	8.0
Totals		8	278	20-59	.339	9-30	.300	15-19	.789	3	30	33	4.1	16	50	30	1	18	64	8.0

Games played: 8 Minutes/game: 34.8 Points/game: 8.0 FG Pct: 33.9 3FG Pct: 30.0 FT Pct: 78.9 Rebounds/game: 4.1 Assists/game: 6.3 Turnovers/game: 3.8 Assist/turnover ratio: 1.7 Steals/game: 2.3 Blocks/game: 0.1

### Chania Ray Conference Statistical Totals

		Ī	Total		3-Point		F-Throw	s		Rebo	unds								Scori	ng
Season	gp-gs	min/avg	fg-fga	pct	fg-fga	pct	ft-fta	pct	off	def	tot	avg	pf	fo	ast	to	blk	stl	pts	avg
2015-16 TOTAL		315/17.5 315/17.5		.329 .329		.250 .250	16-32 16-32	.500 .500		27 27	36 36	2.0 2.0	39 39	1 1		42 42		14 14		4.1 4.1

### **Chania Ray Career Statistical Totals**

		Ĩ	Total		3-Point		F-Throw	's		Rebo	unds								Scori	ng
Season	gp-gs	min/avg	fg-fga	pct	fg-fga	pct	ft-fta	pct	off	def	tot	avg	pf	fo	ast	to	blk	stl	pts	avg
2015-16	25-24	472/18.9	35-115	.304	16-59	.271	29-49	.592	10	39	49	2.0	54	1	56	63	2	22	115	4.6
2016-17	8-8	278/34.8	20-59	.339	9-30	.300	15-19	.789	3	30	33	4.1	16	0	50	30	1	18	64	8.0
TOTAL	33-32	750/22.7	55-174	.316	25-89	.281	44-68	.647	13	69	82	2.5	70	1	106	93	3	40	179	5.4

### **Ray's Season Highs**

Points17, Howard (11/15/16) Minutes
Minutes
FGM7, Howard (11/15/16)
FGA14, Howard (11/15/16)
FG% 50.0%, 2x, last, Morehead St. (11/30/16)
3FGM3, Howard (11/15/16)
3FGA7, Howard (11/15/16)
3FG% 66.7%, 2x, last, Morehead St. (11/30/16)
FTM4, 2x, last, Coppin St. (11/19/16)
FTA6, 2x, last, Coppin St. (11/19/16)
FT% 100.0%, 3x, last vs. Auburn (11/24/16)
Rebounds
Assists 11, Charleston Southern (11/12/16)
Turnovers
Blocks 1, Coppin St. (11/19/16)
Steals5, Howard (11/15/16)

### **Ray's Career Highs**

-	•
Points	17, Howard (11/15/16)
Minutes36	6, 2x, last, Coppin St. (11/19/16)
FGM	7, Howard (11/15/16)
FGA	14, Howard (11/15/16)
FG% .100.0%	5, 2x, last, Kansas State (2/6/16)
3FGM	3, Howard (11/15/16)
3FGA	7, Howard (11/15/16)
3FG% 10	0.0%, 2x, last vs. Texas (3/6/16)
FTM	
FTA	6, 5x, last, Coppin St. (11/19/16)
FT%100.0%	6, 6x, last, vs. Auburn (11/24/16)
Rebounds	
Assists 11,	Charleston Southern (11/12/16)
Turnovers	
Blocks1	, 2x, last vs. Princeton (3/18/16)
Steals	5, Howard (11/15/16)
* - WVU career-hig	hs only



## **DESIREE RHODES**

Post • 6-1 • Sr. • Aurora, III. • Wabash Valley College

Major: Sociology and Anthropology

**2016-17 Highlights:** Grabbed a career-high 12 rebounds and made two free throws in the season-opening win over Charleston Southern (Nov. 12)...Snatched four rebounds, dished out an assist and blocked a shot in 14 minutes vs. Howard (Nov. 15)... Made a field goal, blocked a career-best three shots and grabbed three rebounds vs. Coppin State (Nov. 19)...Registered a career-high six points and grabbed six rebounds vs. North Carolina A&T (Nov. 22)...Corralled five rebounds in the victory over East Carolina (Nov. 23)...Made a free throw and pulled down a rebound against High Point (Nov. 27)...Blocked two shots against Morehead State (Nov. 30).

### Desiree Rhodes 2016-17 Game-By-Game

				Tota	al	3-Poin	ters	Free th	rows	-	Rebou	nds								
Opponent	Date	gs	min	fg-fga	pct	3fg-fga	pct	ft-fta	pct	off	def	tot	avg	pf	а	t/o	blk	stl	pts	avg
CHARLESTON SOUTHER	11-12-16		18	0-3	.000	0-1	.000	2-4	.500	3	9	12	12.0	0	0	3	0	1	2	2.0
HOWARD	11-15-16		14	0-1	.000	0-0	.000	0-0	.000	2	2	4	8.0	2	1	3	1	0	0	1.0
COPPIN STATE	11-19-16		15	1-1	1.000	0-0	.000	0-0	.000	1	2	3	6.3	2	1	1	3	0	2	1.3
vs North Carolina A&T	11-22-16		23	3-6	.500	0-0	.000	0-2	.000	2	4	6	6.3	4	0	1	0	1	6	2.5
vs East Carolina	11-23-16		15	0-2	.000	0-0	.000	0-0	.000	2	3	5	6.0	1	0	1	0	0	0	2.0
vs Auburn	11-24-16		7	0-0	.000	0-0	.000	0-0	.000	0	1	1	5.2	3	0	1	0	0	0	1.7
HIGH POINT	11-27-16		5	0-0	.000	0-0	.000	1-2	.500	0	1	1	4.6	1	0	0	0	0	1	1.6
MOREHEAD STATE	11-30-16		6	0-0	.000	0-0	.000	0-0	.000	0	0	0	4.0	1	0	0	2	0	0	1.4
Totals		0	103	4-13	.308	0-1	.000	3-8	.375	10	22	32	4.0	14	2	10	6	2	11	1.4

Games played: 8 Minutes/game: 12.9 Points/game: 1.4 FG Pct: 30.8 3FG Pct: 0.0 FT Pct: 37.5 Rebounds/game: 4.0 Assists/game: 0.3 Turnovers/game: 1.3 Assist/turnover ratio: 0.2 Steals/game: 0.3 Blocks/game: 0.8

### **Desiree Rhodes Conference Statistical Totals**

			Total		3-Poin	t	F-Throw	/S		Rebo	unds								Scori	ng
Season	gp-gs	min/avg	fg-fga	pct	fg-fga	pct	ft-fta	pct	off	def	tot	avg	pf	fo	ast	to	blk	stl	pts	avg
2015-16 TOTAL	12-0 12-0	85/7.1 85/7.1	5-8 5-8	.625 .625		1.000		.500 .500		16 16	23 23	1.9 1.9		1 1	2 2	2 2	2 2	4	12 12	1.0 1.0

### **Desiree Rhodes Career Statistical Totals**

			Total		3-Poin	t	F-Throw	s		Rebo	unds								Scori	ng
Season	gp-gs	min/avg	fg-fga	pct	fg-fga	pct	ft-fta	pct	off	def	tot	avg	pf	fo	ast	to	blk	stl	pts	avg
2015-16	21-0	125/6.0	9-15	.600	1-1	1.000	2-6	.333	11	25	36	1.7	18	1	3	6	4	4	21	1.0
2016-17	8-0	103/12.9	4-13	.308	0-1	.000	3-8	.375	10	22	32	4.0	14	0	2	10	6	2	11	1.4
TOTAL	29-0	228/7.9	13-28	.464	1-2	.500	5-14	.357	21	47	68	2.2	32	4	E	16	10	6	32	4.4

### **Rhodes' Season Highs**

Points	
	, ,
Minutes	23, NC A&T (11/22/16)
FGM	
FGA	5, NC A&T (11/22/16)
FG%	100.0%, Coppin St. (11/19/16)
3FGM	N/A
3FGA1, C	Charleston Southern (11/12/16)
3FG%	N/A
FTM2, C	Charleston Southern (11/12/16)
FTA 4, C	Charleston Southern (11/12/16)
FT% 50.0%,	2x, last, High Point (11/27/16)
Rebounds 12,	Charleston Southern (11/12/16)
Assists1, 2>	k, last, Coppin State (11/19/16)
Turnovers	. 3, 2x, last, Howard (11/15/16)
Blocks	
Steals	. 1, 2x, last, NC A&T (11/22/16)

### **Rhodes' Career Highs**

<b>J</b>
Points6, NC A&T (11/22/16)
Minutes23, NC A&T (11/22/16)
FGM3, NC A&T (11/22/16)
FGA5, NC A&T (11/22/16)
FG% . 100.0%, 4x, last, Coppin St. (11/19/16)
3FGM 1, at Kansas (1/3/16)
3FGA 1, 2x, last Charleston Southern (11/12/16)
3FG% 100.0%, at Kansas (1/3/16)
FTM2, Charleston Southern (11/12/16)
FTA4, Charleston Southern (11/12/16)
FT% 50.0%, 2x, last, High Point (11/27/16)
Rebounds 12, Charleston Southern (11/12/16)
Assists1, 5x, last, Coppin State (11/19/16)
Turnovers 3, 2x, last, Howard (11/15/16)
Blocks
Steals 4, at Kansas (1/3/16)

<u>29</u>





Forward • 6-6• R-Fr. • Eighty Four, Pa.• Ringgold

Major: Undergraduate Studies

2016-17 Highlights: Made her collegiate debut against Morehead State (Nov. 30), logging one minute of action.

### Marlena Schmidt 2016-17 Game-By-Game

				Total		3-Point	ers	Free thr	rows		Rebour	nds								
Opponent	Date	gs	min	fg-fga	pct	3fg-fga	pct	ft-fta	pct	off	def	tot	avg	pf	а	t/o	blk	stl	pts	avg
MOREHEAD STATE	11-30-1	6	1	0-0	.000	0-0	.000	0-0	.000	0	0	0	0.0	0	0	0	0	0	0	0.0
Totals		0	1	0-0	.000	0-0	.000	0-0	.000	0	0	0	0.0	0	0	0	0	0	0	0.0

Games played: 1 Minutes/game: 1.0

### **Marlena Schmidt Conference Statistical Totals**

### **Marlena Schmidt Career Statistical Totals**

			Total		3-Point		F-Throw	s		Rebo	unds								Scori	ng
Season	gp-gs	min/avg	fg-fga	pct	fg-fga	pct	ft-fta	pct	off	def	tot	avg	pf	fo	ast	to	blk	stl	pts	avg
2016-17	1-0	1/1.0	0-0	.000	0-0	.000	0-0	.000	0	0	0	0.0	0	0	0	0	0	0	0	0.0
TOTAL	1-0	1/1.0	0-0	.000	0-0	.000	0-0	.000	0	0	0	0.0	0	0	0	0	0	0	0	0.0

### Schmidt's Season Highs

Points	N/A
Minutes1, Morehead Sta	ate (11/30/16)
FGM	N/A
FGA	N/A
FG%	N/A
3FGM	N/A
3FGA	N/A
3FG%	N/A
FTM	N/A
FTA	N/A
FT%	N/A
Rebounds	N/A
Assists	N/A
Turnovers	N/A
Blocks	N/A
Steals	N/A

### **Schmidt's Career Highs**

Points	N/A
Minutes1, Morehead State (1	1/30/16)
FGM	N/A
FGA	N/A
FG%	N/A
3FGM	N/A
3FGA	N/A
3FG%	N/A
FTM	N/A
FTA	N/A
FT%	N/A
Rebounds	N/A
Assists	N/A
Turnovers	N/A
Blocks	N/A
Steals	N/A





Major: Sport and Exercise Psychology

**Prior to WVU:** Lettered four years at Lakota West High in Cincinnati, Ohio, under coach Andy Fishman...Rated as a the nation's No. 27 point guard by ESPN HoopGurlz...Finished her high school career with 1,270 points, 400 rebounds, 209 steals and a program-record 268 assists...Guided Lakota West to a 93-13 record during her four years; including a 38-game win streak... Averaged 16.9 points, 5.5 rebounds, 2.5 steals and 2.4 assists per game as a senior...Shot at a 51.6 percent clip from the field and 37.1 percent from behind the three-point line as a senior...Sected as the 2016 Associated Press Ohio co-Player of the Year...Tabbed the 2016 Sportswoman of the Year by the Ohio-Northern Kentucky Women's Sports Association...Selected as the Cincinnati Enquirer's 2016 Girl's Basketball Player of the Year...2016 Greater Miami Conference Player of the Year.

### Nia Staples 2016-17 Game-By-Game

## Staples' Season Highs

Points
Minutes
FGM
FGA
FG%
3FGM
3FGA
3FG%
FTM
FTA
FT%
Rebounds
Assists
Turnovers
Blocks
Steals

### **Staples' Career Highs**

Points
Minutes
FGM
FGA
FG%
3FGM
3FGA
3FG%
FTM
FTA
FT%
Rebounds
Assists
Turnovers
Blocks
Steals

### **Nia Staples Conference Statistical Totals**

**Nia Staples Career Statistical Totals** 





Major: Multidisciplinary Studies

**2016-17 Highlights:** Connected on a three-pointer and collected a steal in her collegiate debut against Charleston Southern (Nov. 12)...Made two free throws in the win vs. Howard (Nov. 15)...Had a pair of steals in nine minutes of action against Coppin State (Nov. 19)...Did not play against North Carolina A&T (Nov. 22)...Handed out an assist in three minutes against Morehead State (Nov. 30).

### Bailey Thomas 2016-17 Game-By-Game

-				Total		3-Point	iers	Free th	nrows		Rebou	nds								
Opponent	Date	gs	min	fg-fga	pct	3fg-fga	pct	ft-fta	pct	off	def	tot	avg	pf	а	t/o	blk	stl	pts	avg
CHARLESTON SOUTHER	R 11-12-16		9	1-4	.250	1-3	.333	0-0	.000	1	0	1	1.0	2	0	0	0	1	3	3.0
HOWARD	11-15-16		5	0-0	.000	0-0	.000	2-2	1.000	0	0	0	0.5	0	0	0	0	0	2	2.5
COPPIN STATE	11-19-16		9	0-2	.000	0-2	.000	0-0	.000	0	0	0	0.3	3	0	1	0	2	0	1.7
MOREHEAD STATE	11-30-16		3	0-0	.000	0-0	.000	0-0	.000	0	0	0	0.3	1	1	0	0	0	0	1.3
Totals		0	26	1-6	.167	1-5	.200	2-2	1.000	1	0	1	0.3	6	1	1	0	3	5	1.3

Games played: 4 Minutes/game: 6.5 Points/game: 1.3 FG Pct: 16.7 3FG Pct: 20.0 FT Pct: 100.0

Rebounds/game: 0.3
Assists/game: 0.3
Turnovers/game: 0.3
Assist/turnover ratio: 1.0
Steals/game: 0.8

### **Bailey Thomas Conference Statistical Totals**

### **Bailey Thomas Career Statistical Totals**

			Total		3-Point		F-Throv	VS		Rebo	unds								Scorir	ng
Season	gp-gs	min/avg	fg-fga	pct	fg-fga	pct	ft-fta	pct	off	def	tot	avg	pf	fo	ast	to	blk	stl	pts	avg
2016-17	4-0	26/6.5	1-6	.167	1-5	.200	2-2	1.000	1	0	1	0.3	6	0	1	1	0	3	5	1.3
TOTAL	4-0	26/6.5	1-6	.167	1-5	.200	2-2	1.000	1	0	1	0.3	6	0	1	1	0	3	5	1.3

### Thomas' Season Highs

•
Points 3, Charleston Southern (11/12/16)
Minutes9, 2x, last, Coppin St. (11/19/16)
FGM1, Charleston Southern (11/12/16)
FGA 4, Charleston Southern (11/12/16)
FG% 25.0%, Charleston Southern (11/12/16)
3FGM 1, Charleston Southern (11/12/16)
3FGA 3, Charleston Southern (11/12/16)
3FG%33.3%, Charleston Southern (11/12/16)
FTM2, Howard (11/15/16)
FTA2, Howard (11/15/16)
FT% 100.0%. Howard (11/15/16)
Rebounds . 1, Charleston Southern (11/12/16)
Assists1, Morehead State (11/30/16)
Turnovers 1, Coppin St. (11/19/16)
BlocksN/A
Steals2, Coppin St. (11/19/16)

### **Thomas' Career Highs**

Points 3, Charleston Southern (11/12/16)
Minutes9, 2x, last, Coppin St. (11/19/16)
FGM1, Charleston Southern (11/12/16)
FGA4, Charleston Southern (11/12/16)
FG% 25.0%, Charleston Southern (11/12/16)
3FGM 1, Charleston Southern (11/12/16)
3FGA 3, Charleston Southern (11/12/16)
3FG%33.3%, Charleston Southern (11/12/16)
FTM2, Howard (11/15/16)
FTA2, Howard (11/15/16)
FT% 100.0%. Howard (11/15/16)
Rebounds . 1, Charleston Southern (11/12/16)
Rebounds . 1, Charleston Southern (11/12/16) AssistsN/A
AssistsN/A

2010	ST VIRGINIA MOUNTAINEERS 6-17 Record: 8-0, 0-0 BIG 12 kings: 16 (AP)/17 (Coaches)	AISHA Edwards ANJA Mattim Wattim KRYSTALINE McCUNE LANAY Montgomery TEANA MULDROW CHANIA Ray Katrina PARDEE NIA Staples	eye-EE-shuh ANN-Juh TIE-neece CHRIS-tuh-Jynn mih-CYO Luh-NAY tee-AH-nuh mull-DRO sha-NIGH-uh DEZ-uh-ray par-DEE NEE-uh	Head Coach: Mike Carey Associate Head Coach: Chester Nichols NAssistant Coach: Diane Richardson Assistant Coach: Lester Rowe Operations/Asst. to HC: Patrick Biondo Video Coordinator: Craig Carey Coordinator of Player Development: Lauren Reda
	PPG         FG%         3FG%         3P/G         FT%         RM         APG         TM           80.4         46.0         34.9         6.4         69.1         +11.3         15.3         +2.9           ents         50.1         28.9         24.0         3.8         62.7         -         7.0         -           Rank         3         5         6         6         3         3         6         5           Rank         27         39         79         124         150         22         98         83	10.4         7.3         opponents at the           8.6         1.6         • WVU and Ole           2         2         • WVU's field goa	WVU Coliseum dat Miss are meeting fo al percentage defens	on 29 consecutive games against nonconference ing back to the 2013-14 season. In the fourth time with the Rebels holding a 2-1 edge. Se of 28.9% ranks second nationally.
2	Alexis BREWER Guard, 5-9, So1L Buffalo, Ky./Bardstown	Season         5.5         2.5         1.9           Career         4.2         1.3         1.0           Season:         Pts:         13         Reb:         5         Ast:           Career:         Pts:         14         Reb:         5         Ast:	1	<ul> <li>Had 5 PTs, 3 ASTs and 3 REBs vs. Morehead State</li> <li>Matched SH with 13 PTs vs. High Point (Nov. 27)</li> <li>Collected a steal in 6-of-7 GMs this season</li> <li>Dished out SH 4 ASTs vs. NC A&amp;T</li> <li>Tallied 13 PTs in win over Howard (Nov. 15)</li> </ul>
<b>9</b> 4	Nia STAPLES Guard, 5-9, FrHS Cincinnati, Ohio/Lakota West	PPG RPG APG Season Season: Pts: Reb: Ast:	FG 3FG FT	Averaged 16.9 ppg, 5.5 rpg, 2.5 spg and 2.4 apg at Lakota West '16 AP Ohio co-Player of the Year '16 Sports Woman of the Year by Ohio-Northern Kentucky Women's Sports Association
5	<b>Tynice MARTIN</b> Guard, 5-10, So1L Atlanta, Ga./SW Atlanta Christian Aca.	PPG         RPG         APG           Season         20.1         3.6         2.1           Career         12.2         3.3         1.7           Season:         Pts: 28 Reb: 6         Ast: 4           Career:         Pts: 28 Reb: 8         Ast: 5	45.0 30.4 93.9 41.6 26.9 85.0 4	<ul> <li>Posted 17 PTs and 6 REBs vs. Morehead State</li> <li>Paced WVU with 21 PTs &amp; had SH 4 ASTs vs. HPU</li> <li>Scored double-figures in 16 of last 18 games</li> <li>Savannah Invitational MVP</li> <li>Netted CH 28 pts &amp; SH 6 REBs vs. NC A&amp;T</li> </ul>
<b>11</b>	<b>Teana MULDROW</b> Forward, 6-1, Jr2L East Orange, N.J./East Orange	PPG         RPG         APG           Season         14.1         9.8         2.3           Career         9.2         5.5         1.1           Season:         Pts: 21 Reb: 14 Ast:         Career:         Pts: 23 Reb: 14 Ast:		<ul> <li>Had double-doubles in 3 of last 4 games</li> <li>DBL-DBL with 18 PTs &amp; 13 REBs vs. Morehead St.</li> <li>Against HPU, had DBL-DBL of 12 PTs &amp; 10 REBs</li> <li>Tied CH 14 REBs &amp; scored 8 PTs vs. Auburn</li> <li>Savannah Invitational All-Tournament Team</li> </ul>
12	<b>Chania RAY</b> Guard, 5-8, Jr1L Alexandria, Va./Florida State	PPG         RPG         APG           Season         8.0         4.1         6.3           Career         5.4         2.5         3.2           Season:         Pts: 17 Reb: 7 Ast: 1         Career: Pts: 17 Reb: 7 Ast: 1		<ul> <li>Scored 8 PTs and dished out 4 ASTs vs. Morehead</li> <li>Paced WVU with 8 ASTs in win over High Point</li> <li>Leads Big 12 with 6.6 APG</li> <li>Inked CH 17 PTs vs. Howard (Nov. 15)</li> <li>Netted CH 11 ASTs vs. Charleston Southern</li> </ul>
13	Kristina KING Forward, 6-3, JrTR Mebane, N.C./Gulf Coast State	PPG         RPG         APG           Season         9.4         5.4         0.5           Season:         Pts: 16         Reb: 8         Ast: 4	<b>FG 3FG FT</b> 53.8 0.0 51.4	Tallied 14 PTs, 7 REBs and SH 4 ASTs vs. Morehead     Netted 8 PTs and 5 REBs against Auburn (Nov. 24)     Had SH's with 16 PTs & 8 REBs vs. ECU     '16 WBCA and NJCAA National Player of the Year     Big 12 Preseason Newcomer of the Year
<b>14</b>	<b>Bailey THOMAS</b> Guard, 5-9, FrHS Rochester Hills, Mich./Centennial (Nev.)	PPG         RPG         APG           Season         1.3         0.3         0.0           Season:         Pts: 3         Reb: 1         Ast: 1	<b>FG 3FG FT</b> 16.7 20.0 100	<ul> <li>Had an assist in win over Morehead State (Nov. 30)</li> <li>Snatched two steals against Coppin St. (Nov. 19)</li> <li>Made two FTs vs. Howard (Nov. 15)</li> <li>Made collegiate debut vs. Charleston Southern (Nov. 12), hitting a trey and grabbing a rebound</li> </ul>
<b>15</b>	Lanay MONTGOMERY Center, 6-5, Sr3L Pittsburgh, Pa./Aca. of the Holy Cross	Season 11.3 10.6 0.9		<ul> <li>2nd WVU player to score 20+, rebound 18+ and block 5+ with 23pts/18rebs/6blks vs. Morehead St.</li> <li>Has a double-double in back-to-back games</li> <li>DBL-DBL with 15 PTs &amp; 14 REBs vs. High Point</li> <li>Scored 13 PTs &amp; grabbed 5 REBs vs. Auburn</li> </ul>
20	Desiree RHODES Post, 6-1, Sr1L Aurora, III./Wabash Valley College		0.8 30.8 37.5 0.3 46.4 35.7 3	Blocked two shots vs. Morehead State (Nov. 30)     Made a FT and REB vs. High Point (Nov. 27)     Pulled down 5 REBs vs. ECU (Nov. 23)     Netted SH 6 PTs vs. North Carolina A&T     Tallied CH 12 REBs in win over Charleston So.
22	<b>Katrina PARDEE</b> Guard, 5-9, So1L Cedar Park, Texas/Vista Ridge	PPG         RPG         APG           Season         8.5         2.4         0.8           Career         6.4         2.0         0.9           Season:         Pts: 17         Reb: 6         Ast: 2           Career:         Pts: 19         Reb: 6         Ast: 4	41.8 43.8 66.7 35.0 31.5 78.8	Scored 9 PTs & had 5 REBs against Morehead St.     Netted 9 PTs, 2 REBs and 2 STLs vs. High Point     Scored 10 PTs in 27 MINs vs. ECU (Nov. 23)     Tallied 8 PTs and CH 2 BLKs vs. NC A&T (Nov. 22)     Netted SH 17 PTs and CH 6 REBs vs. Coppin St.
23	<b>Aisha EDWARDS</b> Guard, 5-8, JrTR Boca Raton, Fla./Chipola JC	PPG RPG APG Season Season: Pts: Reb: Ast:	FG 3FG FT	NJCAA Second Team All-America     Averaged 14.4 ppg, 5.8 apg and 3.3 rpg at Chipola JC     Previously played with Miami (Fla.) before playing at Chipola JC in 2015-16
<b>24</b>	<b>Anja MARTIN</b> Forward/Guard, 5-11, So1L San Antonio, Texas/John Paul Stevens	PPG         RPG         APG           Season         1.5         1.1         0.3           Career         0.9         0.8         0.2           Season:         Pts: 8         Reb: 4         Blk: 0           Career:         Pts: 8         Reb: 4         Blk: 1	66.750.050.023.125.060.0	<ul> <li>Dished out an assist against Morehead State</li> <li>Made a FT and a REB vs. High Point (Nov. 27)</li> <li>Had a FG and a REB vs. Howard (Nov. 15)</li> <li>Netted CH 8 PTs and 4 REBs in win over CSU (Nov. 12)</li> </ul>
45	Marlena SCHMIDT Forward, 6-6, FrRS Eighty Four, Pa./Ringgold	PPG RPG APG	<b>FG 3FG FT</b> 0.0 0.0 0.0	<ul> <li>Saw one minute of action against Morehead State</li> <li>Did not play in the first seven games</li> <li>Redshirted during the 2015-16 season</li> <li>Expected to see some minutes at the 5 position</li> </ul>
<b>55</b>	Krystaline McCUNE Forward, 6-4, FrHS Louisville, Ky./duPont Manual	PPG RPG APG Season Season: Pts: Reb: Ast:	FG 3FG FT	<ul> <li>Averaged 9.5 points and 8.5 rebounds as a senior at duPont Manual</li> <li>Suffered a knee injury during the Kentucky State Tournament as a senior</li> </ul>

# 2016-17 WVU PHOTO ROSTER

