

WOMEN'S BASKETBALL

WVU ATHLETIC COMMUNICATIONS PO Box 877 | Morgantown, WV 26507-0877 304.293.2821

WVVUSPCRTS.com

2016-17 SCHEDULE/RESULTS

OVERALL:	7-0
BIG 12:	0-0
HOME:	4-0
AWAY:	0-0
NEUTRAL:	3-0

DATE	OPPONENT	TIME/RESULT
Oct. 31	Concord (exh.)	W, 104-48
Nov. 12	Charleston Southern	W, 88-38
Nov. 15	Howard	W, 95-49
Nov. 19	Coppin State	W, 69-39
Nov. 22	vs. North Carolina A&T ^	W, 80-64
Nov. 23	vs. East Carolina ^	W, 79-47
Nov. 24	vs. Auburn^	W, 56-52
Nov. 27	High Point	W, 82-59
Nov. 30	Morehead State	6:30 p.m.
Dec. 4	Ole Miss ^{&} (Nexstar)	4:00 p.m.
Dec. 10	USC Upstate	6:30 p.m.
Dec. 17	vs. Longwood #	4:00 p.m.
Dec. 21	Mount St. Mary's	6:30 p.m.
Dec. 29	at TCU [*]	7:30 p.m.
Jan. 1	at K-State [*] (Cox Kansas)	2:00 p.m.
Jan. 4	Baylor (FS2)	7:00 p.m.
Jan. 8	Oklahoma [*] (FS1)	4:00 p.m.
<u>Jan. 11</u>	at Texas Tech (FSSW+)	7:30 p.m.
Jan. 14	Texas	4:00 p.m.
<u>Jan. 18</u>	at Kansas [*] (ESPN3)	8:00 p.m.
<u>Jan. 21</u>	at Baylor * (FSN)	2:00 p.m.
Jan. 25	Texas Tech	7:00 p.m.
<u>Jan. 29</u>	at Texas [*] (FS1)	4:00 p.m.
Feb. 4	Iowa State	12:00 p.m.
Feb. 7	at Oklahoma * (SoonerSportsT	V) 8:00 p.m.
Feb. 11	Oklahoma State [*]	6:30 p.m.
Feb. 15	K-State (ROOT SPORTS)	7:00 p.m.
Feb. 18	at Iowa State *	1:00 p.m.
Feb. 22	TCU	7:00 p.m.
Feb. 25	at Oklahoma State *	6:00 p.m.
Feb. 27	Kansas [*] (ROOT SPORTS)	7:00 p.m.
Mar. 3-6	Phillips 66 Big 12 Champ	ionship+

^ Savannah Invitational (Savannah, Ga.)

Played in Charleston, W.Va.

* Big 12 Conference Game

+ Phillips 66 Big 12 Championship (Oklahoma City, Okla.) All times Eastern • Dates and times subject to change

MEDIA CONTACT:

Russell Luna/Associate Director Email: Russell.Luna@mail.wvu.edu Office: (304) 293-2821 Cell: (304) 290-6236

GAME 8 // #16/17 WEST VIRGINIA vs. MOREHEAD STATE

WED., NOV 30, 2016 | 6:30 P.M. ET | WVU COLISEUM (14,000) | MORGANTOWN, W.VA.



MOREHEAD STATE

GAME INFORMATION

Tickets......WVUGAME.com Live Video/Stats.....WVUsports.com Radio...WZST 100.9 FM/WVUsports.com Talent......Dan Zangrilli and Meg Bulger Live Twitter Updates.....@WVUWBB



#16/17 WEST VIRGINIA

Ranking (AP/Coaches)	16/17
2016-17 Record7-0,	0-0 Big 12
Head Coach	Mike Carey
16th Season at WVU329	
29th Season Overall617	7-273 (.693)
Scoring LeaderT. Marti	n, 20.6 ppg
Rebounding LeaderMontgo	mery, 9.6 rpg
Assists Leader R	
Steals Leader T. Mar	tin, 2.4 spg
Blocks Leader Montgome	ery, 3.0 bpg

THE TREND

CLIMB IN THE POLLS

West Virginia moved up three spots to No. 16 in the Associated Press Poll and six spots to No. 17 in the USA TODAY Sports Coaches Poll this week.

WEST VIRGINIA'S PROBABLE STARTERS

Р#	Name	Ht.	CI.	Hometown	PPG	RPG	FG%	3FG%	Other Stat
G 12	Chania RAY	5-8	Jr.	Alexandria, Va.	8.0	4.4	32.1	25.9	6.6 APG
G 22	Katrina PARDEE	5-9	So.	Cedar Park, Texas	8.4	2.0	44.7	42.9	1.7 3PG
G 5	Tynice MARTIN	5-10	So.	Atlanta, Ga.	20.6	3.3	48.1	31.6	2.4 SPG
F 11	TEANA MULDROW	6-1	Jr.	East Orange, N.J.	13.6	9.3	46.8	41.7	1.9 SPG
C 15	Lanay MONTGOMERY	6-5	Sr.	Pittsburgh, Pa.	9.6	9.6	60.5	0.0	3.0 BPG

QUICK HITTERS

- No. 16/17 West Virginia improved to 7-0 with an 82-59 win over High Point on Sunday. Tynice Martin led the way with 21 points. Lanay Montgomery (15 pts/14 rebs) and Teana Muldrow (12 pts/10 rebs) had double-doubles in the win.
- WVU limited the Panthers to 35.6 percent shooting from the field, marking the eighth consecutive game WVU has held its opponent to less than 40 percent shooting.
- The Mountaineers are No. 3 nationally in field goal percentage defense (28.8%), No. 7 in scoring defense (49.7) and No. 8 in scoring margin (+28.7).
- Martin leads the Big 12 with 20.6 points per game. Chania Ray is the league leader with 6.6 assists per game and Lanay Montgomery leads the Big 12 with 3.0 blocks per game.
- WVU and Morehead State meet for the second time. The Mountaineers recorded a 94-56 win over the Eagles on Dec. 2, 2015 at the WVU Coliseum.
- WVU has won 28 consecutive games against nonconference opponents at the Coliseum.

🕥 @WVUWBB #HailWV 🎯 @WVUWBB

V

STATISTICAL COMPARISONS

	WVU	MSU
Scoring	549	507
Per Game	78.4	72.4
Scoring Margin	+28.7	+14.3
Scoring Defense	49.7	58.1
Field Goals-Att	194-424	200-492
Field Goal %	458	407
Field Goal Defense	286	313
3-Pt FG-Att	. 44-129	32-100
3-Pt FG %	341	320
3-Pt FG Per Game.	6.3	4.6
3-Pt FG Defense	261	192
Free Throws	117-164	75-98
FT Percentage	713	765
FT Made Per Game	16.7	10.7
Rebounds	319	326
Per Game	45.6	46.6
Margin	+10.6	+4.0
Assists	102	128
Per Game	14.6	18.3
Turnovers	124	109
Per Game	17.7	15.6
Margin	+2.6	+3.0
Assist/TO Ratio	8	1.2
Steals	75	61
Per Game	10.7	8.7
Blocks	43	53
Per Game	6.1	7.6
Win/Loss Streak	W7	W2

SERIES HISTORY

WVU LEADS SERIES, 1-0

In Morgantown: WVU leads, 1-0
In Morehead: Never Met
At Netural Site: Never Met

Last Meeting:

Dec. 2, 2015 - W, 94-56 - Morgantown

Tidbits:

• Bria Holmes scored 29 points and Lanay Montgomery had 18 rebounds in last year's win.

SCOUTING MSU

• Morehead State (5-2) has won its last two games including a 100-52 win over Kentucky Christian on Monday. MSU fell to Georgia State, 68-50, and at No. 20 Kentucky, 74-47. • The Eagles are averaging 72.4 points and shooting 40.7 percent (200-of-492) from the field. Opponents are scoring just 58.1 points per game and are shooting at a 31.3 percent (139-of-444) clip. MSU's field goal percentage defense is seventh in the NCAA. • Morehead State ranks fourth nationally with 7.6 blocked shots per game and is fifth in the NCAA with a three-point field goal percentage defense of 19.2 percent.

• Eriel McKee paces MSU with 11.5 points and 9.0 rebounds per game. Preseason All-OVC selection Brianna McQueen follows with 11.3 points per game. Aaliyah Wells rounds out the double-figure scorers with 10.0 points per contest. Brooke Todd is fifth nationally with 3.9 blocks per game.

2016-17 NUMERICAL ROSTER & PRONUNCIATIONS



No.	Name	Pronunced	Pos.	Ht.	Yr.	Hometown/Previous School
2	Alexis Brewer		G	5-9	So.	Buffalo, Ky./Bardstown
4	Nia Staples	NEE-uh	G	5-9	Fr.	Cincinnati, Ohio/Lakota West
5	Tynice Martin	TIE-neece	G	5-10	So.	Atlanta, Ga./SW Atlanta Christian Aca.
11	Teana Muldrow	tee-AH-nuh MULL-c	lrohF	6-1	Jr.	East Orange, N.J./East Orange
12	Chania Ray	shuh-NYE-uh	G	5-8	Jr.	Alexandria, Va./Florida State
13	Kristina King		F	6-3	Jr.	Mebane, N.C./Gulf Coast State
14	Bailey Thomas		G	5-9	Fr.	Rochester Hills, Mich./Centennial (Nev.)
15	Lanay Montgomery	luh-NAY	C	6-5	Sr.	Pittsburgh, Pa./Aca. of the Holy Cross
20	Desiree Rhodes	DEZ-uh-ray	P	6-1	Sr.	Aurora, III./Wabash Valley College
22	Katrina Pardee	par-DEE	G	5-9	So.	Cedar Park, Texas/Vista Ridge
23	Aisha Edwards	eye-EE-shuh	G	5-8	Jr.	Boca Raton, Fla./Chipola College
24	Anja Martin	ANN-juh	F/G	5-11	So.	San Antonio, Texas/John Paul Stevens
45	Marlena Schmidt		F	6-6	r-Fr.	Eighty Four, Pa./Ringgold
55	Krystaline McCune	CHRIS-tuh-lynn mih-CYO	DN.F	6-4	Fr.	Louisville, Ky./duPont Manual
		(10)	>			

Head Coach: Mike Carey (16th season)

Associate Head Coach: Chester Nichols (9th season)

Assistant Coaches: Diane Richardson (1st season), Lester Rowe (6th season)

LAST TIME OUT

- Four Mountaineers reached double-figures in West Virginia's 82-59 win over High Point on Sunday.
- WVU matched a season-high with 20 assists and snatched a season-best 16 steals in the victory. HPU was the eighth consecutive Mountaineer opponent to shoot less than 40 percent from the field.
- Tynice Martin led the way with 21 points. Teana Muldrow (12/pts, 10 rebs) and Lanay Montgomery (15 pts, 14 rebs) had double-doubles. Alexis Brewer matched her season-best with 13 points.

A BLAZING START

- West Virginia, 7-0, is off to its best start since the 2010-11 season, when the Mountaineers finished the nonconference slate at 13-0 and started the year 16-0.
- Other best season-opening starts under Mike Carey include 9-0 in 2004-05 and 10-0 in 2002-03.

A TIME CRUNCH

 West Virginia has led for 273 minutes and 29 seconds out of 280 minutes in the first seven games. WVU has only trailed for a total of 1:48 - :13 seconds vs. Howard and 1:35 against Auburn.

PHYSICAL FOR 40

- West Virginia has limited its first seven opponents this season to less than 40 percent shooting and three of those less than 30 percent: Charleston Southern (17.7%), Howard (32.0%), Coppin State (22.6%), NC A&T (32.2%), ECU (35.8%), Auburn (27.6%) and High Point (35.6%).
- Through seven games, opponents are shooting just 28.8 percent (116-of-403) from the field.
- WVU has converted 142 opponent turnovers (20.3 TOPG) into 169 points (24.1 ppg) this season.
- The Mountaineers have 75 steals (10.7 spg) on the season and reached doubledigit steals in 5-of-7 games: Charleston Southern (11), Howard (15), Coppin St. (10), East Carolina (11) and High Point (16).
- The 11 field goals for Charleston Southern marked the 17th time in program history that WVU has held an opponent to 11 or fewer field goals in a game since 2004.
- In the win over Coppin State, WVU's 14 blocks were the 10th-most in program history and the highest since deflecting 14 against Temple on April 1, 2015.
- The most points allowed in a quarter this season was 24 against NC A&T on Nov. 22.
- ECU was limited to four points in the fourth quarter, tying a record-low for points scored in a quarter by a WVU opponents.

2

2:11

IN THE POLLS

Associated Press Poll (Nov. 28)

Associated Fless F		
Team	W-L	
1. Notre Dame (16)	6-0	803
2. Connecticut (14)	4-0	
3. South Carolina (3)	5-0	
4. Baylor	7-1	725
5. Maryland	6-0	694
6. Mississippi State	7-0	636
7. Louisville	6-1	634
8. Florida State	6-1	551
9. Ohio State	5-2	546
10. UCLA	5-1	541
11. Stanford	6-1	479
12. Oklahoma	5-0	445
13. Washington	6-1	423
14. Texas	2-2	400
15. DePaul	5-1	318
16. West Virginia	7-0	303
17. Kentucky	5-1	276
18. Miami	5-1	245
19. Florida	4-1	192
20. Syracuse	4-3	146
21. Colorado	6-0	116
22. Tennessee	3-2	99
23. Auburn	6-1	70
24. Oregon State	3-1	69
25. Texas A&M	5-0	68

OTHERS RECEIVING VOTES: South Florida 51, Oregon 49, Arizona State 45, Michigan State 36, Virginia Tech 33, Georgia Tech 30, Marquette 26, Michigan 22, California 20, Northwestern 18, Green Bay 10, Oklahoma State 7, South Dakota State 7, Gonzaga 7, Kansas State 6, Missouri 6, Duke 5, Boise State 5.

USA Today Coaches' Poll (Nov. 29)

Team	W-L	Pts.
1. Notre Dame	6-0	779
2. Connecticut	4-0	770
3. South Carolina	5-0	751
4. Baylor	7-1	680
5. Maryland	6-0	679
6. Mississippi State	7-0	624
7. Louisville	6-1	614
8. Florida St.	6-1	570
9. UCLA	5-1	520
10. Ohio St.	5-2	517
11. Stanford	6-1	469
12. Oklahoma	5-0	452
13. Washington	6-1	412
14. DePaul	5-1	334
15. Texas	2-2	326
16. Miami (Fla.)	5-1	255
17. West Virginia	7-0	244
18. Oregon St.	3-1	191
19. Texas A&M	5-0	156
20. Kentucky	5-1	140
21. Syracuse	4-3	126
22. Michigan State	6-1	120
23. Florida	4-1	105
24. Arizona State	3-2	90
25. Tennessee	3-2	88

OTHERS RECEIVING VOTES: South Florida 77; Michigan 74; California 55; Georgia Tech 34; Virginia Tech 32; Wisconsin-Green Bay 28; South Dakota State 20; Oregon 14; Auburn 10; Oklahoma State 9; Colorado 8; Duke 6; Temple 6; Marquette 5; Missouri 3; Gonzaga 2; Pittsburgh 2; Texas-Arlington 1; Tulane 1; Virginia 1.

ALMOST HEAVEN, WEST VIRGINIA

- West Virginia has won a school-record 28 consecutive nonconference games inside the WVU Coliseum dating back to Nov. 24, 2013.
- The Mountaineers last loss against a nonconference opponent at the WVU Coliseum came to Ohio State on Nov. 8, 2013, with WVU falling 70-61.
- The previous record of 19 lasted from Dec. 30, 2008 to Jan. 2, 2011.
- West Virginia is 100-7 (.935) at home against nonconference opponents since 2002.
- WVU has registered nine undefeated seasons at home against nonconference competition in 15 years under Mike Carey.

MARTIN ON A ROLL

- Sophomore Tynice Martin has been on fire since Feb. 13, 2016. The sophomore has reached double-figures in 15 of the last 17 contests, including nine consecutive.
- During that stretch, Martin is averaging 17.3 points per game (277 points in 16 games).
- This season, she is averaging 20.6 points per game, which leads the Big 12.
- West Virginia is 5-0 when Martin scores 20 or more points in a game.
- She netted a career-high 28 points and matched a career-best nine field goals in the win over North Carolina A&T on Nov.
 22. Martin added another 27 points against Howard on Nov. 15. Martin tallied 21 points in the win over High Point (Nov. 27).
- Martin averaged 20.0 points, 3.3 rebounds and 2.0 assists in the Savanah Invitational to earn MVP honors - the first regular-season tournament accolade in her career.
- Martin made 30 consecutive free throws from March 18, 2016 to Nov. 24, 2016 - the second longest streak in program history.
- For her career, Martin is shooting 84.8 percent (84-of-99) from the free throw line.
- The Atlanta native is just the third WVU sophomore to finish perfect from the line in double figures after she went 10-of-10 from the charity stripe against Howard (Nov. 15).

NATION'S BEST

- It's still early, but West Virginia sits in the top 10 nationally in multiple statistical categories.
- Through games on Nov. 28, WVU is third nationally in field goal percentage defense (28.8%), eighth in scoring margin (+28.7) and seventh in scoring defense (49.7 ppg).
- Chania Ray is 21st nationally and leads the Big 12 with 6.6 assists per game.
- Tynice Martin paces the Big 12 and is 31st in the NCAA with 20.6 points per game.
- Lanay Montgomery's 3.0 blocked shots per game are first in the league and 16th nationally.
- Montgomery leads the Big 12 with 4.1 offensive rebounds per game.

Big 12	Overall
0-0	7-0
0-0	6-0
0-0	6-0
0-0	5-0
0-0	5-0
0-0	7-1
0-0	4-1
0-0	3-2
0-0	3-2
0-0	2-2
	0-0 0-0 0-0 0-0 0-0 0-0 0-0 0-0 0-0 0-0

Wednesday, November 30

Butler at TCU (FSSW), 1 p.m. Morehead State at West Virginia, 6:30 p.m. Kansas at Creighton, 8 p.m.

Thursday, December 1

5-Oklahoma at Kentucky (SECN), 7 p.m. 5-South Carolina at Texas (ESPN2), 8 p.m. Abilene Christian at Baylor (FCS), 8 p.m. 5-Auburn at K-State, (FCS), 8:30 p.m.

Saturday, December 3

5-Mississippi State at Iowa State (FSN), 3:30 p.m. 5-Texas Tech at Arkansas (SECN), 4 p.m. 5-Georgia at Oklahoma State, TBD

Sunday December 4

5-Kansas at Alabama (SECN), Noon 5-TCU at LSU (SECN), 2 p.m. 5-Baylor at Tennessee (ESPN2), 3 p.m. New Orleans at Iowa State, 3 p.m. K-State at Nebraska-Omaha, 3 p.m. Oral Roberts at Oklahoma, 3 p.m. 6-Texas vs. Connecticut (ESPN), 4 p.m. 5-Ole Miss at West Virginia (Nexstar), 4 p.m.

Tuesday, December 6

Texas State at Baylor (FSSW+), 8 p.m.

Wednesday, December 7

Houston at Texas Tech, Noon Harvard at Kansas (ESPN3), 8 p.m. UT-Arlington at K-State (FCS), 8 p.m. Iowa State at Iowa

Thursday, December 8

UT Rio Grande Valley at Oklahoma, 8 p.m. Texas A&M at TCU (FS1), 8:30 p.m.

Saturday, December 10 USC Upstate at West Virginia, 6:30 p.m.

Sunday, December 11

Connecticut at K-State (FS1), 2 p.m. UTRGV at Oklahoma State, 2 p.m. Northern Illinois at Iowa State, 3 p.m. Rhode Island at Kansas (ESPN3), 3 p.m. Tulsa at Oklahoma, 3 p.m. McNeese State at TCU, 3 p.m. Tennessee at Texas (FS1), 4:30 p.m.

Wednesday, December 14

Central Arkansas at Texas Tech, 6:30 p.m.

5- SEC/Big 12 Women's Basketball Challenge (campus sites)6- Jimmy V Classic (Uncasville, Conn.)

QUICK FACTS

/	
Location:	Morgantown, W.Va.
Enrollment:	31,514
Founded:	1864
Nickname:	Mountaineers
Colors:	Old Gold & Blue
Conference:	Big 12
President:	E. Gordon Gee
Director of Athletics:	Shane Lyons
Arena:	WVU Coliseum (14,000)
Program Record:	721-544 (44 years)
2015-16 Record:	25-10 (12-6, 3rd in Big 12)
2015-16 Postseason:	NCAA Second Round
NCAA Appearances:	11 (Last in 2016)
WNIT Appearances:	4 (Last in 2015)
Starters R/L:	3/2
Newcomers:	5
Letterwinners R/L:	8/4
Head Coach:	Mike Carey (Salem, '80)
Record at WVU:	329-171 (16 years)
Overall Record:	617-273 (29 years)
Associate HC:	Chester Nichols
Assistant Coaches:	Diane Richardson, Lester Rowe
Dir. of Ops/Ast. to HC:	Pat Biondo
Video Coordinator:	Craig Carey
Cor. of Player Development:	Lauren Reda

MEDIA INFORMATION

WVU ATHLETIC COMMUNICATIONS sell Luna/Associate Director/WBB Contact

Russell Luna/Associate Director/WBB Con
russell.luna@mail.wvu.edu
304-293-2821 (o)
304-290-6236 (c)

CREDENTIALS

Photographers and media members who wish to cover a game at the WVU Coliseum should contact women's basketball contact/associate director of athletic communications Russell Luna at least 24 hours in advance. Credential pickup is located at the Gold Gate and opens one hour prior to each game.

GAMEDAY

Parking is free and open to the public in the Coliseum parking lot. Parking passes will be provided for only games that coincide with WVU men's basketball games.

The working press area is located on the east side of the main floor at concourse level (22 rows from the playing floor). Press should enter through the Gold Gate with their credentials. Forty-eight seats are available for working media; four television slings are also available. West Virginia grants broadcast rights to the official radio outlet of the visiting team on reciprocal basis.

Accredited photographers may work along the playing floor at both baselines behind the restriction line established by the NCAA. Cutline writers or equipment carriers are not permitted on the playing floor.

The WVU Coliseum also supports wireless internet access. Please see women's basketball contact Russell Luna for login and password information.

Complete statistics are provided to all working media at halftime and postgame. Requested team members and coach Carey will be available for interviews following a 15-minute grace period.

DURING THE WEEK

Any member of the media wishing to interview a player or member of the coaching staff during the week should contact West Virginia women's basketball contact/associate director of athletic communications Russell Luna at least 24 hours in advance.

Cell phone numbers will not be made available and all WVU student-athletes have been instructed to not conduct interviews without prior approval of the athletic communications staff.

STREAKS OF NOTE

- Lanay Montgomery has blocked at least one shot in 42 of the last 44 contests.
- West Virginia's Tynice Martin has reached double-figure scoring in 15 of her last 17 games, including the last nine contests.
- Martin has made a field goal in 17 consecutive games, while Teana Muldrow has connected on at least one bucket in the last 16 games.
- West Virginia has held its last eight opponents below 40 percent shooting: Ohio State (37.1%), Charleston Southern (17.7%), Howard (32.0%), Coppin State (22.6%), North Carolina A&T (32.2%), East Carolina (35.8%), Auburn (27.6%) and High Point (35.6%).

WVU CONTINUES ITS CLIMB

- West Virginia moved up three spots in the Associated Press poll to No. 16 on Monday and moved up six to No. 17 in the USA TODAY Sports Coaches Poll on Tuesday.
- The Mountaineers were in both preseason polls for the fourth time. Other years include: 2014-15 (17 AP/17 Coaches), 2010-11 (11 AP/11 Coaches) and 2007-08 (18 AP/20 Coaches).
- WVU was tabbed to finish fourth in the Big 12 coaches preseason poll.
- Other Big 12 Top 25 teams include: Baylor (4/4), Oklahoma (12/12) and Texas (14/15).

CAREY COACHES 500TH WVU GAME

- On Nov. 27 against High Point, program all-time wins leader Mike Carey (329-171) coached his 500th game at West Virginia.
- Carey is in his 16th season at the helm of the Mountaineer women's basketball program.
- Carey collected his 325th win at West Virginia with a 69-39 victory over Coppin State.
- He produced 288 wins at Salem and has 329 victories at West Virginia.
- His .658 winning percentage in 16 seasons at WVU is a program-best.
- Mike Carey (616) recorded his 600th career win at the collegiate level with WVU's 72-35 victory over Kansas on Jan. 16, 2016.
- With a win over Morehead State on Dec. 2, 2015, Carey surpassed Kittie Blakemore as WVU's all-time wins leader.

WVU WBB COACHES BY WINS

Wins (Years)	Coach	Win.%
329 (16)	Mike Carey	.658
301 (19)	Kittie Blakemore	.584
33 (4)	Alexis Basil	.399
31 (2)	Susan Walvius	.534
28 (3)	Scott Harrelson	.337

RADIO INFORMATION

RADIO COVERAGE

The Mountaineer Sports Network from IMG will air every women's basketball game on radio stations throughout West Virginia and on WVUsports.com with announcer Dan Zangrilli on the call and Meg Bulger with the analysis. Fans can also listen to the network on WVUsports.com, the WVU Gameday app and by using the Tuneln Radio app (most broadcasts).

RADIO AFFILIATES

Beckley	W228CF-FM	93.5
Beckley	WBKW-AM	1070
Clarksburg	WPDX-AM	750
Clarksburg	WPDX-FM	104.9
Fairmont	WMMN-AM	920
Fairmont	WRLF-FM	94.3
Montgomery	WMON-AM	1340
Morgantown	WZST-FM	100.9
Parkersburg	WADC-AM	1050
South Charleston	WSCW-AM	1410
St. Albans	WJYP-AM	1300

UPCOMING TV GAMES

1		
Date	Game	Network
Dec. 4	Ole Miss	Nexstar
Jan. 1	at K-State	Cox Kansas
Jan. 4	Baylor	FS2
Jan. 8	Oklahoma	FS1
Jan. 11	Texas Tech	FSSW+
Jan. 18	at Kansas	ESPN3
Jan. 21	at Baylor	FSN
Jan. 29	Texas	FS1
Feb. 7	at Oklahoma	SoonerSportsTV
Feb. 15	K-State	ROOT SPORTS
Feb. 27	Kansas	ROOT SPORTS
Mar. 3-6	Big 12 Tournament	FCS/FSN/FS1/FS2

MEDIA PLANNER

11/30 WVU vs. Morehead State - 6:30pm

All other media requests need to be arranged through Russell Luna.

- ...

WHEN WEST VIRGINIA...

	`
Plays a Home Game:	4-0
Plays a Road Game:	0-0
Plays at a Neutral Site:	3-0
Plays a Big 12 Game:	0-0
Plays a Non-Conference Game:	7-0
Plays on Monday:	0-0
Plays on Tuesday:	2-0
Plays on Wednesday:	1-0
Plays on Thursday:	1-0 0-0
Plays on Friday: Plays on Saturday:	2-0
Plays on Sunday:	1-0
Thay's off Ounday.	10
Wears White Uniforms:	5-0
Wears Navy Uniforms:	2-0
Wears Gold Uniforms:	0-0
Wins the Tipoff:	7-0
Does Not Win the Tip:	0-0
Is Ahead at Halftime:	7-0
Is Behind at Halftime:	0-0
Is Tied at the Half:	0-0
Diava an Overtima Como	0.0
Plays an Overtime Game: Leads by 10 or More Points:	0-0 7-0
Trails by 10 or More Points:	0-0
Leads Entering the Final Minute:	6-0
Trails Entering the Final Minute:	0-0
Is Tied Entering the Final Minute:	1-0
50% or Better From the Field:	2-0
Less than 50% From the Field:	5-0
Allows Opp. to shoot 50%+:	0-0
Holds Opp. to less than 50%:	7-0
Shoots Higher than Opponent:	7-0
Shoots Lower than Opponent:	0-0
Shoots the same as Opponent:	0-0
Outrebounds the Opponent:	7-0
Is Outrebounded by the Opponent:	0-0
Has the Same Number of Rebs.:	0-0
Outscores the Opponent's Bench:	5-0
Is Outscored by Opponent's Bench:	2-0
Same Number of Bench Points:	0-0
Makes More FTs than Opponent:	5-0
Makes Less FTs than Opponent:	2-0
Makes Same Number of FTs:	0-0
Commits More Fouls Then Onn I	2.0
Commits More Fouls Than Opp.: Fewer Fouls Than Opponent:	<u>3-0</u> 3-0
Commits Same Number of Fouls:	1-0
Has More Turnovers than Opp.:	2-0
Has Fewer Turnovers than Opp.:	4-0
Has the Same Number of TOs:	1-0
Scores Less than 60 Points:	1-0
Scores 60-69 Points:	1-0
Scores 70-79 Points:	1-0
Scores 80 or more Points:	4-0
Holds Opponent Under 60 Points:	6-0
Allows Opponent 60-69 Points:	1-0
Allows Opponent 70-79 Points:	0-0
Allows Opponent 80+ points:	0-0
Win-Loss Margin	
Margin: 1 2-5 6-10 11-20 21-30	31+
Record: 0-0 1-0 0-0 1-0 1-0	4-0

MONTGOMERY MAKING HER MARK

- Center Lanay Montgomery opened her senior season with a bang, scoring 17 points and grabbing 18 rebounds in the win over Charleston Southern (Nov. 12).
- Montgomery's 17/18 performance is the best for a Mountaineer since Donna Abbott inked 22 points and grabbed 19 rebounds against Rutgers Feb. 1991.
- Montgomery is third all-time at WVU with 252 career blocked shots. She is 19 away from reaching second place currently held by Asya Bussie (270).
- Montgomery's blocked shot total is sixth all-time on the Big 12's career blocks list and she is six away from passing K-State's Marlies Gipson (2006-09) for fifth.
- She has 692 total rebounds and is 25 away from reaching WVU's top 10.
- Additionally, Montgomery has corralled 241 career offensive rebounds, which is seventh. She is 24 away from reaching the top five.
- If trends continue, Montgomery can become the Mountaineers' second-best shooter in program history behind Olayinka Sanni (55.7%). Her career field goal percentage of 55.6% currently ranks second at WVU.

MONTGOMERY CAREER WATCH

Record	Total	Rank	
Blocked Shots	252	3rd	
Total Rebounds	692	11th	
Offensive Rebs.	241	7th	
Rebound Avg.	6.7	T-14th	

MAGNIFICENT MULDROW

- Junior Teana Muldrow needs 293 points to become the 33rd Mountaineer to reach the 1,000-point club.
- Muldrow ranks fifth in the Big 12 with 9.3 rebounds per game.
- Muldrow is 16th all-time at WVU with 91 made treys and needs just four more to pass Takisha Granberry for 15th.
- She ranks 18th in career blocked shots (60).
- The East Orange, New Jersey, native is the active team leader with 33 games scored in double-figures.
- She tied for a team-leading 17 points vs. Charleston Southern. She added 11 points each against Howard and Coppin State.
- Against East Carolina, Muldrow recorded her second double-double with a season-high 21 points and season-best 10 rebounds.
- She added another double-double with 12 points and 10 rebounds vs. High Point.
- Muldrow earned her first career All-Tournament accolade at the Savannah Invitational, after averaging a double-double with 14.7 points and 11.0 rebounds in wins over North Carolina A&T, ECU and Auburn.

RAY COMFORTABLE AT THE POINT

- Chania Ray leads the Big 12 and is 21st in the NCAA with 6.6 assists per game.
- In the opener against Charleston Southern, Ray distributed a career-high 11 assists.
 She netted a career-high 17 points and five
- She netted a career-high 17 points and five steals, while dishing out five assists vs. Howard.



Category	Big 12	NCAA
Scoring Offense	3rd	37th
Scoring Defense	2nd	7th
Scoring Margin	2nd	8th
Free Throw Pct.	3rd	114th
Field Goal Pct.	6th	40th
Field Goal Pct. Defense	2nd	3rd
3-Point FG Per Game	6th	T-127th
3-Point FG Pct.	7th	96th
3-Point FG Pct. Defense	5th	61st
Rebounding Margin	3rd	28th
Blocked Shots Per Game	4th	20th
Assists Per Game	7th	118th
Steals Per Game	2nd	53rd
Turnover Margin	7th	94th
Assist/Turnover Ratio	9th	158th

Individual Top 5 Rankings in Big 12

	Big 12	NCAA
Scoring		
Tynice Martin (20.6)	1st	31st
Rebounding		
Lanay Montgomery (9.6)	4th	59th
Teana Muldrow (9.3)	5th	69th
Assists		
Chania Ray (6.6)	1st	21st
Free Throw Percentage		
Tynice Martin (93.8%)	2nd	T-24th
Steals		
Tynice Martin (2.4)	2nd	102nd
Chania Ray (2.3)	4th	135th
Blocked Shots		
Lanay Montgomery (3.0)	1st	16th
Offensive Rebounds		
Lanay Montgomery (4.1)	1st	
Defensive Rebounds		
Teana Muldrow (6.4)	4th	



LENDING A HELPING HAND

- The WVU women's basketball team assisted with the flood recovery efforts that devastated the state in June 2016.
- As a group, the team donated supplies and other items needed. On July 15, 2016, the Mountaineers visited Rainelle, West Virginia, to assist with the efforts. The team helped 'gut' a home by removing anything that had been touched by the flood waters including the kitchen, bathroom, walls and flooring.
- On November 1, 2016, the Mountaineers played an exhibition game against Concord at Robert C. Byrd High School in Clarksburg, West Virginia. All of the proceeds from the contest will be given to those affected by the flooding in Rainelle.

SPECIALTY STATS (WVU/OPP)

	Paint	Off TO	2nd Chance	Fast Break
CSU	38/2	24/10	21/10	14/0
HOW	32/18	34/18	14/0	14/2
COP	22/18	23/17	15/12	8/10
NCAT	22/14	25/20	17/12	2/2
ECU	34/22	28/13	14/11	2/0
AUB	22/18	8/14	3/5	0/2
HPU	42/8	27/6	18/15	14/2
MSU				
MISS				
USCU				
LONG				
MTSM				
TCU				
KSU				
BU				
TTU				
UT				
KU				
BU				
UT				
KSU				
ISU				
TCU				
OSU				
<u>030</u> KU				
NU				

SCORING BREAKDOWN (WVU/OPP)

				/
	Bench	1st half	2nd half	Largest Lead
CSU	23/10	41/13	47/25	50/0
HOW	29/13	39/20	56/29	46/1
COP	8/10	33/13	36/26	32/0
NCAT	16/15	52/28	28/36	29/0
ECU	19/4	39/25	40/22	32/0
AUB	14/8	31/28	25/24	14/1
HPU	19/35	45/31	37/28	25/0
MSU				
MISS				
USCU				
LONG				
MTSM				
TCU				
KSU				
BU OU				
UT				
KU				
BU				
TTU				
UT				
ISU				
OSU				
KSU				
ISU				
TCU				
OSU				
KU				
-				

SAVANNAH INVITATIONAL CHAMPS

- Lanay Montgomery's layup with 12 seconds remaining gave the Mountaineers the go-ahead bucket in a 56-52 win over Auburn to clinch the Savannah Invitational Championship on Nov. 24.
- Tynice Martin was named the Savannah Invitational MVP after pacing the team with 20.0 points, 3.3 rebounds and 2.0 assists in three games.
- Teana Muldrow garnered all-tournament accolades after averaging a double-double with 14.7 points and 11.0 rebounds in three games.
- WVU has now finished undefeated in nonconference tournaments 15 times.

CAREY'S HOMECOURT EDGE

- WVU is 392-165 (.704) at the Coliseum.
- WVU is 186-46 (.802) all-time at home
- under Mike Carey, including 17-0 in 2010. WVU has won 28 consecutive games at the Coliseum against nonconference opponents
- dating back to 2014. WVU has finished the nonconference slate undefeated at home nine times in 15 previous seasons under Carev.
- WVU has reached 10+ home wins in 11 of 15 seasons under Mike Carey.
- WVU has won 80 percent or higher of its home games seven of the last eight years.
- WVU is 100-7 (.935) at home against nonconference teams since 2002.

HOME RECORDS UNDER CAREY

2016-17	4-0 (1.000)
2015-16	13-2 (.867)
2014-15	19-4* (.827)
2013-14	13-2 (.867)
2012-13	9-6 (.600)
2011-12	14-3 (.824)
2010-11	13-3 (.813)
2009-10	17-0 (1.000)
2008-09	11-6 (.647)
2007-08	11-1 (.917)
2006-07	13-1 (.929)
2005-06	7-6 (.538)
2004-05	14-3 (.824)
2003-04	10-2 (.833)
2002-03	9-4 (.692)
2001-02	9-3 (.750)

- WVU played the 2015 WNIT Championship game at the Charleston Civic Center. The NCAA counted the game as a home contest for WVU.

WVU INKS THREE FOR 2017-18 CLASS

- West Virginia University women's basketball coach Mike Carey announced the signing of three student-athletes to National Letters of Intent (NLIs) for the 2017-18 season.
- Destiny Harden (Chicago, Illinois), Ashley Jones (Philadelphia, Pennsylvania) and Makayla Stanley (Glen Allen, Virginia) are the 2017 Mountaineer signing class.
- West Virginia's recruiting class was intially ranked No. 17 by ESPN HoopGurlz and No. 20 by the BlueStar Basketball Report.

TEAM LEADERS

Points			
	G	Points	P/G
Martin, T. Muldrow, T. Montgomery, L. King, K.	7 7 7 7	144 95 67 61	20.6 13.6 9.6 8.7
Rebounds			
Montgomery, L. Muldrow, T. King, K. Rhodes, D.	G 7 7 7 7	Rebounds 67 65 36 32	R/G 9.6 9.3 5.1 4.6
Assists			
Ray, C. Martin, T. Muldrow, T. Brewer, A.	G 7 7 7 7	Assists 46 16 14 12	A/G 6.6 2.3 2.0 1.7
Steals			
Martin, T. Ray, C. Muldrow, T. King, K.	G 7 7 7 7	Steals 17 16 13 8	S/G 2.4 2.3 1.9 1.1

GAME FIRSTS

First Points... Pardee (CSU), Montgomery (HOW), Montgomery (COP), Muldrow (NCAT), Muldrow (ECU), Montgomery (AUB), T. Martin (HPU)

First Sub... Brewer (CSU), Brewer (HOW), Rhodes (COP), Rhodes (NCAT), Rhodes (ECU), Brewer (AUB), Brewer (HPU)

AWARD WINNERS

Kristina King - Preseason Big 12 Newcomer of the Year

Tynice Martin

- Preseason All-Big 12 Honorable Mention - Savannah Invitational MVP/All-Tournament

Lanay Montgomery - Preseason All-Big 12 Honorable Mention - WVU Student-Athlete of the Week (Nov. 14)

Teana Muldrow

- Savannah Invitational All-Tournament Team

MOUNTAINEER MEN'S BASKETBAL

6





MIKE CAREY Head Coach

16th Season Three-Time Conference Coach of the Year (2003-04 & 2009-10 & 2013-14)

THE MIKE CAREY FILE

Date of Birth: July 4 Hometown: Clarksburg, W.Va. Alma Mater: Salem, 1980

Coaching Career:

West Virginia University	
women's head coach	2001-present
Salem International/Teikyo	
men's head coach	1988-2001
Salem	
assistant coach	1987-88
Flemington & Clarksburg Lik	
boy's & girl's head coach Playing Career:	1980-87
boy's & girl's head coach Playing Career: Four-year letterman at Salem	1980-87 1977-80
boy's & girl's head coach Playing Career:	1980-87
boy's & girl's head coach Playing Career: Four-year letterman at Salem WVIAC scoring champion	1980-87 1977-80 1978

CAREY'S RECORD

Career Record:	617-273 (.693)/29th year	
NCAA D-I Career WBB Record: 329-171 (.658)/16th year		
WVU Record:	329-171 (.658)/16th year	
Salem International Record:	288-102 (.611)/13 years	
Big 12 Reg. Season:	44-28 (.611) /fourth year	
Big 12 Tournament:	4-4 (.500)/fourth year	
NCAA Record:	7-9 (.438)/9 appearances	
WNIT Record:	10-3 (.769)/3 appearances	

CAREY ALL-TIME VS. THE BIG 12

Baylor	1-9
Iowa State	7-2
Kansas	6-2
Kansas State	8-1
Oklahoma	5-5
Oklahoma State	5-3
TCU	9-1
Texas	5-6
Texas Tech	5-4

WVU BESTS UNDER CAREY

- Recorded his 600th career win with a 72-35 victory over Kansas on Jan. 16, 2016
- Became the program's all-time wins leader after > recording his 302nd career victory vs. Morehead State on Dec. 2, 2015, surpassing Kittie Blakemore (301)
- Set a single-season record with 19 homes wins in 2014-15 season
- Registered a postseason record with five postseason > victories in the 2015 Postseason WNIT
- Named 2014 Big 12 Coach of the Year
- Defeated No. 6/5 Baylor, 71-69, on March 2, 2014, > snapping a 35-game Big 12 win streak on its home court en route to a share of the 2014 Big 12 Conference Regular-Season Title in only second year in the league.
- Has recorded 34 victories over top 25 opponents, > including four over top 15 opponents in the 2014 season, a program first.
- Broke WVU's record for most regular-season wins with 27 in the 2014 season.
- A school record 30 wins in 2013-14.
- Set a new women's basketball attendance record at the WVU Coliseum with 13,447 fans in attendance against No. 1 Baylor on March 2, 2013.
- Recorded its biggest upset, defeating second-ranked Notre Dame 65-63 on Feb. 21, 2012 at Purcell Pavilion in front of a sellout crowd on national television. It was the highest-ranked opponent WVU has defeated and first-ever win at Notre Dame.
- Closed out the 2011-12 season with its field-goal percentage defense ranked No. 3 and scoring defense No. 6 nationally, remaining in the top-10 for the entire season.
- Five consecutive NCAA tournament appearances for first time in program history (2010, 2011, 2012, 2013, 2014)
- > Highest preseason ranking in the 2010-11 Associated Press and USA Today/ESPN Coaches' preseason polls at No. 11.
- Ranking of No. 6 in Coaches' Poll and AP Poll in 2010-> 11 marked the highest in school history.

>	Recorded the best start to a season in school history
	(19-0 in 2010-11); matching the longest win streak in
	school history.

- > The 2010-11 team set a school record for total (49,648) and average (3,103) home attendance; ranking 35th of all NCAA Division I programs and recording the fifthlargest per game increase nationally from the previous season.
- Best 28-game start in school history (25-3 in 2009-10). >
- Two Big East Championship game appearances (2006 and 2010), a WVU first.
- Went a perfect 17-0 at home in 2009-10
- Highest Big East regular-season finish (2nd) in school history with a 13-3 mark in 2009-10
- Four top four Big East finishes in six years (2006-2012)
- Preseason ranked for the first time in the AP (18) and USA Today/ESPN Coaches' (22) Polls (2007-08)
- Consecutive NCAA tournament appearances for first time in school history (2007-08)
- > Defeated then-highest ranked team in program history with 63-54 victory over No. 4 Rutgers, Jan. 29, 2008
- Defeated then-highest ranked road team in program > history with 79-70 victory over No. 5 Louisville, Feb. 7, 2009
- Ten 21-win seasons in 11 years (2004, 2005, 2007, 2008, 2010, 2011, 2012, 2014, 2015, 2016), a school record
- > WVU's 11 Big East wins marked a seven-game improvement from 2006 to 2007, the second-best turnaround in league history
- > Became first No. 12 seed in 24-year history of Big East women's basketball to win a game, let alone advance all the way to the championship (2006)
- Won more postseason Big East games than any other > coach in WVU history
- 2 Postseason WNIT title game appearances (2005, 2015) >
- > Nine NCAA tournament appearances (2004, 2007, 2008, 2010, 2011, 2012, 2013, 2014, 2016)
- 20 regular-season wins in 2006-07 were the most since 1992 (25)

Overall

14-14

15-13

21-11

21-13

15-16

21-11

25-8

18-15

29-6

24-10

24-10

17-14

30-5

23-15 25-10

7-0

329-171 (.658)

Conference

4-12 (t-11th)

6-10 (10th)

10-6 (6th)*

7-9 (t-6th)#

11-5 (4th)*

12-4 (3rd)*

5-11 (11th)

13-3 (2nd)@*

8-8 (10th)*

11-5 (t-4th)*

9-9 (t-5th)*

12-6 (3rd)*

0-0

16-2 (t-1st)@ 7-11 (t-7th)#

4-12 (12th)@

MIKE CAREY'S OVERALL COACHING RECORD

Overall

			JOYLIN		JAULI
School	Season	Overall	Conference	School	Season
Salem	1988-89	14-13	9-10 (9th)	WVU	2001-02
Salem	1989-90	19-12	11-9 (7th)	WVU	2002-03
Salem	1990-91	22-9	14-6 (4th)	WVU	2003-04
Salem	1991-92	9-17	7-13 (11th)	WVU	2004-05
Salem	1992-93	25-7	18-3 (1st)	WVU	2005-06
Salem	1993-94	24-4	17-2 (1st)	WVU	2006-07
Salem	1994-95	17-10	13-5 (2nd)	WVU	2007-08
Salem	1995-96	20-9	12-7 (4th)	WVU	2008-09
Salem	1996-97	28-3	19-0 (1st)	WVU	2009-10
Salem	1997-98	28-3	18-1 (1st)	WVU	2010-11
Salem	1998-99	28-4	18-1 (1st)	WVU	2011-12
Salem	1999-00	28-4	16-3 (3rd)	WVU	2012-13
Salem	2000-01	26-7		WVU	2013-14
		-	14-4 (3rd)	WVU	2014-15
Overall	13 seasons	288-102	(.738)	WVU	2015-16
				WVU	2016-17

5 NCAA Division II 5 WVIAC Championships

16 seasons

9 NCAA Appearances; 3 WNIT Appearances 3 Conference Championship Game Appearances 3 Conference Coach of the Year Awards

*NCAA Tournament, @Conference Championship Game,



WVU BESTS UNDER MIKE CAREY

Individual

Team

lean
Points 114, at Robert Morris, 2002
Rebounds
Offensive Rebounds
Defensive Rebounds
Field Goal %
Free Throws Made
Free Throws Attempted
Free Throw %
3-Point FGM13, vs. NJIT, 2008; at Cincinnati, 2008; vs. Oklahoma St.;
at Iowa State, 2016
3-Point FGA 30 at Iowa State, 2014
3-Point %
Assists 29, vs. Saint Francis, 2015; at Duquesne, 2007; at Robert Morris, 2002
Steals27, North Carolina Central, 2011
Blocks
Largest Margin of Victory73, North Carolina Central, 2011
Fewest Points Allowed in a Game21, Marshall, 2010
Fewest Points Allowed in a Big 12 Contest

Points
Rebounds24, Lanay Montgomery vs. Temple, 2015
Offensive Rebounds 10, Chakhia Cole at Providence, 2005
FGM 15, Meg Bulger vs. Cleveland State, 2006
FGA
FG Percentage (min. 10)100.0 (13-13), Olayinka Sanni vs. Kennsaw State, 2005
3-Point FGM8, 5x, last by Taylor Palmer vs. Oklahoma, 2013
3-Point FGA 16, 3x, last by Taylor Palmer vs. Youngstown State, 2011
3-Point % (min. 8)
FTM14, Britney Davis-White vs. Rutgers, 2006
FTA20, Britney Davis-White vs. Rutgers, 2006
FT % (min. 10) 100.0 (12-12) Yolanda Paige vs. St. John's, 2005
Assists
Steals9, Sarah Miles vs. Central Connecticut State, 2010
Blocks

COACHES MIKE CAREY HAS DEFEATED AT WVU

Katie Abrahamson-Hender Lynn Agee Jane Albright (2)	son UAlbany
	LINC Groopsborg
Jane Albright (2)	Wichita State
	Nevada
Fred Applin Karen Aston (4) Sharon Baldwin-Tener (2)	Charleston Southern
Karen Aston (4)	Iexas
Sharon Baldwin-Tener (2)	East Carolina
LOUITINEV Bandhart	Princeton
Karen Barefoot John Barnes Kim Barnes-Arico (12)	Elon
	EIUIT
John Barnes	Youngstown State
Kim Barnes-Arico (12)	St. John's
Jennifer Bednarek	LIMBC
Laura Beeman	
Laura Beeman	Hawali
Agnus Berenato (11) Vanessa Blair (2)	Pitt
Vanessa Blair (2)	Mount St. Marv's
Cindy Blodgett	Maine
Lisa Bluder	Iowa
Lisa Bluder Bob Boldon (2)	Youngstown State
Joanne Boylè (2)	Virginia
Anthony Bozzella	Soton Holl
Lynn Bria (2)	Onio
Kenny Brooks (2)	James Madison
Lynn Bria (2) Kenny Brooks (2) Derek Brown (7) Doug Bruno (3)	Coppin State
Doug Prupo (2)	DeDaul
Dong Brailo (2)	DePaul
Todd Buchanan	Houston
Barbara Burgess	Delaware State
DeWayne Burroughs Dan Burt (4) Jean Marie Burr Sal Buscaglia (2)	Coppin State
Dop Burt (4)	Elen/Dugueene
Dan Burt (4)	Elon/Duquesne
Jean Marie Burr	Brown
Sal Buscaglia (2)	Robert Morris
Tonya Cardoza	Temple
Kristin Caruso (2)	
Kristin Garuso (2)	Longwood
Royce Chadwick (10)	Marshall
Royce Chadwick (10) Keith Cieplicki (4) Pete Cinella (3)	Svracuse
Poto Cinella (3)	Eairleigh Dickinson
Cori Close	
Sherri Coale (5) Tom Collen (3)	Oklahoma
Tom Collen (3)	Louisville
Beth Combs Jim Crowley (3)	Northwestern
Jim Crowley (3)	St. Bonaventure
Joe Curl (2)	Houston
Matt Daniel (4) June Daugherty	Marshall
June Daugherty	Washington State
Surie Daugherty	
Ed Davis (2)	Delaware State
Mickie DeMoss	Kentucky
Anne Donovan (2)	Seton Hall
Shirley Duncan	Longwood
Dan Dankin (0)	
Dan Durkin (6)	Duquesne
Dana Eikenberg (2)	UMKC
Jamelle Elliott (4)	Cincinnati
Oties Epps	Evonevillo

Edgar Farmer	Wofford
Kathy Fedoriaka (3)	Bucknell
Bill Fonnolly (7)	lowa State
Kathy Fedorjaka (3) Bill Fennelly (7) Jose Fernandez (7)	USF
	INEW IVIEXICO
Joe Frager	Fairfield
Joe Frager Beckie Francis (2)	Oakland
Marianna Freeman	Syraouco
	Syracuse
Tom Garrick Tammy George	Rhode Island
Tammy George	USC Upstate
Brian Giorgis	Marist
Gail Goestenkors	Toyog
Kally Organizations	
Kelly Greenberg (2)	Boston
Kelly Greenberg (2) Ty Grace Allison Guth	Howard
Allison Guth	Yale
J. Kelly Hall Joe Haigh Adell Harris	Cincinnati
	Soint Francia
Adell Harris	UNC Wilmington
DeUnna Hendrix	High Point
Bonnie Henrickson	Virginia Tech (3)
	Kansas (2)
Quentin Hillsman (5) Matt Insell	
Quentin Hillsman (5)	Syracuse
Matt Insell	Ole Miss
Jim Jabir	Providence
MaChalla Jacanh	Georgia Tooh
Kelly Kennedy	Akron
Kelly Kennedy Patrick Knapp (2) Ferne Labati (2) Dania LaForce-Mann	Coorrectours
Patrick Knapp (2)	Georgetown
Ferne Labati (2)	Miami, Fla.
Dania LaForce-Mann	Northeastern
Felisha Legette-Jack	Buffalo
lim Lowio	Eardham
Jim Lewis Jim Littell (5) Joe Logan Tamika Louis	Oklaboma Stata
Joe Logan	Loyola iviaryland
Tamika Louis	Delaware State
Tooev Lov	High Point
Tooey Loy Phyllis Mangina (4)	Seton Hall
loo Mathews (2)	Towson
Joe Mathews (2) Trent May Heather Macy Suzie McConnell-Serio (4)	Creed Conver
	Grand Canyon
Heather Macy	East Carolina
Suzie McConnell-Serio (4)	Duquesne
Melissa McFerrin (2)	American
Kevin McGuff	Vovior
Muffet McGraw (3)	Notre Dame
Margaret McKeon Terri Mitchell (4)	NJIT
Terri Mitchell (4)	Marquette
Jeff Mittie (9)	TCU
	1/ Ot - t -
Tari Manan	Nalisas Siale
ieri ivioren	indiana
Jenniter Mountain (2)	Santa Clara
Teri Moren Jennifer Mountain (2) Kim Mulkey Tajama Abraham Ngognba	Bavlor
Tajama Abraham Ngognba	Badford
ajama / ibraham rigogriba	

Cathy Parson	Howard
Cathy Parson Deb Patterson (4)	Kansas State
Chris Paul	IPFW/
Paagan Poblov (2)	
Raegan Pebley (3) Harry Perretta (7) Kate Peterson	
Harry Perretta (7)	Villanova
Kate Peterson	Cleveland State
Mike Peterson	Wake Forest
Mike Peterson Beryl Piper Centra	I Connecticut State
Laurie Pirtle	Cincinnati
Jill Poe (2)	St Francis Pa
Bill Beinson	Longwood
Bill Reinson Deanna Richard	Moroyburgt
Joli Robinson (3)No Chrissy Roberts (2) Tarrell Robinson	rth Carolina Central
Chrissy Roberts (2)	Eastern Kentucky
Tarrell Robinson	North Carolina A&T
Lynn Roman (2)	Robert Morris
Čindv Russo (2)	FIU
Debbie Byan	Virginia
Lynn Roman (2) Cindy Russo (2) Debbie Ryan Brandon Schneider (2)	Kansas
Dialidon Ochineider (2)	Brovidopoo
Phil Seymore (6) Charlotte Smith (3)	
Charlotte Smith (3)	Elon
Dayna Smith	Cornell
Dayna Smith Pechone Stepps	St. John's
Gail Striegler Mary Tappmeyer	Central Florida
Mary Tappmeyer	North Florida
Larry Tidwell	Lamar
Larry Tidwell Colby Tilley	Kennesaw State
Grea Todd	Morehead State
David Six	Hampton
Greg Todd David Six Phil Stern	
C. vivian Stringer (6)	Rutgers
C. Vivian Stringer (6) Jessica Vanco Sharon Versyp Darcie Vincent	Presbyterian
Sharon Versyp	Maine
Darcie Vincent	. Appalachian State
Iraci waites	PITT
Jeff Walz (4) Candi Whitaker (5)	Louisville
Candi Whitaker (5)	Texas Tech
Bryan Whitten Adrian Wiggins (2) Bridgett Williams (3)	Mount St. Marv's
Adrian Wiggins (2)	Erospo Stato
Pridaett Williama (2)	
Jeff Williams	La Salle
Terri Williams-Flournoy (6)	Georgetown
	Auburn
Toyelle Wilson	Prairie View A&M
Toyelle Wilson Susan Yow (3)	Providence
Terry Zeh	Canisius
(#) number of victories over	opposing coach
	oppooling oodoli



TRENDS

Starts/Games Played

		7Career GP-GS	Consecutive
Lanay Montgomery	7-7	104-79.	51
Teana Muldrow	7-7	87-28	7
Katrina Pardee	7-7	42-42	42
Tynice Martin	7-7	42-7	7
Alexis Brewer	7-0	41-0	0
Chania Ray	7-7	32-31	12
Desiree Rhodes	7-0	28-0	0
Anja Martin	7-0	21-0	0
Kristina King	7-0	7-0	0
Bailey Thomas	3-0	3-0	0

20-Point Games

	2016-17	Caree
Tynice Martin	3	5
Teana Muldrow	1	6
Lanay Montgomery	0	1

Double-Figure Scoring Games

	2016-17	Career
Teana Muldrow	6	33
Tynice Martin	7	
Lanay Montgomery		17
Katrina Pardee	2	10
Chania Ray		
Alexis Brewer		
Kristina King		

Double-Figure Rebound Games

	2016-17	Career
Lanay Montgomery		27
Teana Muldrow		6
Desiree Rhodes	1	1

Double-Doubles

	2016-17	Career
Lanay Montgomery	2	11
Teana Muldrow	2	3

Games as WVU Scoring Leader

	2016-17	Career
Tynice Martin	6	13
Teana Muldrow	2	8
Lanay Montgomery	1	
Katrina Pardee	0	
Alexis Brewer	0	1

Games as WVU Rebounding Leader

	2016-17	Caree
Lanay Montgomery	4	
Teana Muldrow	4	14
Chania Ray		1
Desiree Rhodes	0	1

Charges Drawn

Chania Ray	5
Alexis Brewer	1
Desiree Rhodes	1
Katrina Pardee	1
Team Total	8

THE LAST TIME...

Individual

Scored 35 or more points:	36 by Bria Holmes vs. Seton Hall, 11-17-14		
Scored 30 or more points:			
Scored 25 or more points: 28 by 1	fynice Martin vs. North Carolina A&T, 11-23-16		
Had 25 or more rebounds:			
Had 20 or more rebounds:	24 by Lanay Montgomery vs. Temple, 4-1-15		
Had 15 or more rebounds: 18 by Lanay M	ontgomery vs. Charleston Southern, 11-12-16		
Had nine or more offensive rebounds:	9 by Arielle Roberson vs. Iowa State, 2-10-16		
Had 18 or more assists:	18 by Yolanda Paige vs. Northwestern, 11-22-04		
Had 15 or more assists:			
Had 10 or more assists: 11 by 0	Chania Ray vs. Charleston Southern, 11-12-16		
Had 10 or more steals:	11 by Maria Tchobanova vs. Pitt, 1-4-96		
Had 10 or more blocks:1	1 by Georgeann Wells vs. Massachusetts, 3-1-85		
Had 5 or more blocks:	5 by Lanay Montgomery, High Point, 11-27-16		
Recorded at least 30 points and 15 rebounds: 3	5-19 by Georgeann Wells vs. Marshall, 12-22-84		
Recorded at least 30 points and 10 rebounds:	32-10 by Madina Ali vs. Syracuse, 1-15-11		
Recorded at least 20 points and 15 rebounds	.21-15 by Averee Fields vs. Seton Hall, 11-17-14		
Recorded at least 20 points and 10 rebounds: 21-10 by Teana Muldrow vs. East Carolina, 11-23-16			
Recorded at least 20 points and 15 assists: 22-1	15 by Rosemary Kosiorek vs. Duquesne, 2-24-92		
Recorded at least 20 points and 10 assists: 20-	-11 by Yolanda Paige at Boston College, 1-20-05		
Recorded a triple double: 12 pts, 11 rebs., 10 asst	. by Dionne Morris vs. St. Bonaventure, 12-21-87		
Recorded two consecutive double-doubles:	Averee Fields, 2-1-15 & 2-4-15		
Recorded three consecutive double-doubles:	Korinne Campbell, 2-16-10 to 2-23-10		
Recorded back-to-back 30-point games:	Meg Bulger vs. Marshall (36), 1-11-05		
	vs. Seton Hall (30), 1-15-05		
Had five consecutive 20-point games:	Rosemary Kosiorek, 1-22-92 to 2-4-92		
Had four consecutive 20-point games:	Meg Bulger, 1-8-05 to 1-20-05		
Had three consecutive 20-point games:	Bria Holmes, 12-29-14 to 1-7-15		
Had two consecutive 20-point games:	Bria Holmes, 3-18-16 to 3-20-16		
Two players scored 20 points in a game: B. Holme	es (27) & T. Martin (20) vs. Oklahoma St., 2-27-16		
Three players scored 20 points in a game:	. J. Morton (26), B. Holmes (24) & T. Muldrow (21)		
	at TCU, 1-24-16		
Two players recorded double-doubles in a game:	L. Montgomery (15p/14r) & T. Muldrow (12p/10r)		
	High Point, 11-27-16		

Team

Scored 100 points:101 vs. Saint Francis, 12-29-14
Gave up 100 points:
Won by 50 or more points:
Lost by 50 or more points:
Won by 40 or more points:
Lost by 40 or more points:
Won by 30 or more points:
Lost by 30 or more points:
Won by 20 or more points:
Lost by 20 or more points:
Won after trailing by 10+ points:vs. TCU, won 83-72 after trailing by 13 in the third quarter, 2-24-16
Won 10 or more consecutive games:
Won 10 or more consecutive games at home:
Lost five or more consecutive games:
Played before 5,000 or more people:
Played before 10,000 or more people:10,213 at Iowa State, 3-1-16
West Virginia beat a Top 25 team at home: WVU 82, No. 22 Oklahoma State 48, 2-27-16
West Virginia beat a Top 10 team at home:No. 12 WVU 63, No. 4 Rutgers 54, 1-29-08
West Virginia beat a Top 25 team away from home: WVU 61, No. 21/20 Oklahoma State 49, 1-17-15
West Virginia beat a Top 10 team away from home: No. 11/10 WVU 71, No. 6/5 Baylor 69, 3-2-14
West Virginia was ranked in the AP Top 25:16, 11-28-16
West Virginia was ranked in the AP Top 10:
West Virginia was ranked in the Coaches' Poll Top 25:17, 11-29-16
West Virginia was ranked in the Coaches' Poll Top 10:7, 3-11-14
Played an overtime game: USC 78, WVU 67, 11-23-15
Played a double-overtime game:



WVU QUARTER RECORDS

Team

Most Points	
Fewest Points	
Most Rebounds	19, 2nd quarter, Fairleigh Dickinson, 12-6-15
Highest Field Goal % 78.6%, (1	1/14), 1st quarter, Fairleigh Dickinson, 12-6-15
Lowest Field Goal %	12.5%, (1/8), overtime, vs. USC, 11-23-15
Most Free Throws Made	
Most Free Throws Attempted	
Highest Free Throw% (min 10)100.0% (1	0/10), 4th quarter, vs. Grand Canyon, 11-24-15
Most 3-Point FGM6, 2x, last in	n 3rd quarter, Charleston Southern, 11-12-16
Most 3-Point FGA 11, 2x, last ir	n 3rd quarter, Charleston Southern, 11-12-16
Highest 3-Point %	80.0% (4/5), 2x, 1st quarter, at K-State, 1-6-16
Most Assists	
Most Blocks5,	2x, last, 3rd quarter, Coppin State, 11-19-16
Most Steals	

Individual

Most Points			
Rebounds 7, 4x, last by Teana Muldrow, 4th quarter, vs. Auburn, 11-24-16			
Highest Field Goal % (min. 5) 100.0 %, (5/5), 2x, last, T. Muldrow, 2nd quarter, TCU, 1-24-16			
Most Free Throws Made6, by Tynice Martin, 2nd quarter, Howard, 11-15-16			
Most Free Throws Attempted7 by Bria Holmes, 3rd quarter, Elon, 12-28-15			
Highest Free Throw % (min. 5) 100.0% (6/6), Tynice Martin, 2nd quarter, Howard, 11-15-16			
Most 3-Point FGM			
Most 3-Point FGA 5 by Tynice Maritn, 3rd quarter, Charleston Southern, 11-12-16			
Highest 3-Point % (min. 4) 50.0% (2/4), 3x, last by K. Pardee, Coppin State, 11-19-16			
Most Assists			
Most Blocks4 by Lanay Montgomery, 3rd quarter, Coppin State, 11-19-16			
Most Steals			

OPPONENT QUARTER RECORDS

Team

Most Points	24-16	
Fewest Points	23-16	
Most Rebounds 19, 4th quarter, at Ohio State, 3-	20-16	
Highest Field Goal %	2-2-15	
Lowest Field Goal %9.1%, (1/11), 2x, last 4th quarter, vs. East Carolina, 11-	23-16	
Most Free Throws Made 12, 2x, last 4th quarter, vs. K-State, 3	-5-16	
Most Free Throws Attempted 14, 4th quarter, vs. K-State, 3	-5-16	
Highest Free Throw % 100.0% (9/9), 4th quarter, at TCU, 1-	24-16	
Most 3-Point FGM	24-16	
Most 3-Point FGA 10, 2nd quarter, K-State, 2	2-6-16	
Highest 3-Point %	12-16	
Most Assists	24-16	
Most Blocks 4, 3x, last 4th quarter, at TCU, 1-2	4-165	
Most Steals7, 4th quarter, Elon, 12-	28-15	

Individual

Most Points
Rebounds
Highest Field Goal % (min. 5) 83.3%, (5/6), 3x, last by K. Mitchell, 2nd quarter, at Ohio State, 3-20-16
Most Free Throws Made7, by Kelsey Mitchell, 3rd quarter, at Ohio State, 3-20-16
Most Free Throws Attempted8, 2x, last by Kelsey Mitchell, 4th quarter, at Ohio State, 3-20-16
Highest Free Throw % (min. 5)100.0%, (6/6), by Megan Deines, 4th quarter, vs. K-State, 3-5-16
Most 3-Point FGM3, 3x, last by Dana Brown, 3rd quarter, vs. NC A&T, 11-22-16
Most 3-Point FGM3, 3x, last by Dana Brown, 3rd quarter, vs. NC A&T, 11-22-16 Most 3-Point FGA5, 4x, last by Karli Wheeler, 4th quarter, OSU, 2-27-16
Most 3-Point FGA 5, 4x, last by Karli Wheeler, 4th quarter, OSU, 2-27-16
Most 3-Point FGA

STREAKS

Consecutive Games with Double-Figure Scoring

Player	Streak	Date Started
Tynice Martin	9 (15 of last 17 gms)	March 18, 2016

Player	Streak	Date Started
Tynice Martin		
Teana Muldrow		
Katrina Pardee		March 1, 2016
Lanay Montgomery	9	March 18, 2016
Kristina King	7	Nov. 12, 2016

Consecutive Games with Multiple Assists

Player	Streak	Date Started
Chania Ray	9	March 18, 2016

Consecutive Games with Multiple Steals

Player	Streak	Date Started
Tynice Martin	6 (7 of last 8)	Nov. 15, 2016

10 MOUNTAINEER WOMEN'S BASKETBALL



2016-17 OVERALL STATS

		ECORD				ov	ERA	LL	н	ОМЕ			WAY	,		NEUT		L	_				
		LL GAM					7-0			4-0			0-0			3-							
		ONFERE			-		0-0			0-0			0-0			0-							
	N	ION-CON	NFERE	ICE	-		7-0			4-0		(0-0			3-	-0						
						Total		3-Poi	nt	F-Thro	W	I	Rebou	inds									
##	Player	gp	-gs m	in	avg	fg-fga	fg%	3fg-fga	3fg%	ft-fta	ft%	off	def	tot	avg	pf	dq	а	to	blk	stl	pts	avg
05	Martin, Tynice	7	-7 22	29 3	32.7	51-106	.481	12-38	.316	30-32	.938	2	21	23	3.3	15	0	16	8	4	17	144	20.6
11	Muldrow, Teana	7	-7 19	94 2	27.7	36-77	.468	5-12	.417	18-26	.692	20	45	65	9.3	21	1	14	19	9	13	95	13.6
15	Montgomery, Lar	nay 7	-7 13	35 ´	19.3	26-43	.605	0-0	.000	15-20	.750	29	38	67	9.6	18	0	7	20	21	2	67	9.6
13	King, Kristina	7	-0 12	<u>29</u> ′	18.4	21-40	.525	0-1	.000	19-33	.576	18	18	36	5.1	16	0	0	11	1	8	61	8.7
22	Pardee, Katrina	7	-7 15	52 2	21.7	21-47	.447	12-28	.429	5-8	.625	2	12	14	2.0	13	0	4	8	3	5	59	8.4
12	Ray, Chania	7	-7 24	19 3	35.6	17-53	.321	7-27	.259	15-19	.789	3	28	31	4.4	14	0	46	28	1	16	56	8.0
02	Brewer, Alexis	7			19.9	13-33	.394	6-15	.400	7-10	.700	1	16	17	2.4	12	0	12	12	0	7	39	5.6
24	Martin, Anja			53	7.6	4-6	.667	1-2	.500	3-6	.500	6	3	9	1.3	10	0	1	2	0	2	12	1.7
14	Thomas, Bailey				7.7	1-6	.167	1-5	.200	2-2	1.000	1	0	1	0.3	5	0	0	1	0	3	5	1.7
20	Rhodes, Desiree				13.9	4-13	.308	0-1	.000	3-8	.375	10	22	32	4.6		0	2	10	4	2	11	1.6
	Team											11	13	24			-	_	5	-	_		
	Total	·	7 14	00		194-424	458	44-129	.341	117-164	.713	103	216	319	45.6	137	1	102		43	75	549	78.4
	Opponents		7 140			116-403		29-111		87-135	.644	94	151			143	0	49	142			348	49.7
	000000000000000000000000000000000000000		<i>i</i> 140	50		110 400	.200	25 111	.201	07 100	.044	54	101	240	00.0	140	U	75	172		00	0-0	45.7
TE	AM STATISTICS			WV	/U	OF	P			Date	Op	opone	ent							Scor	e		Att.
SC	ORING			54	49	34				11-12-16	CH	HARLE	ESTO	N SOI	UTHE	RN		W		88-3	8	1	144
	oints per game			78		49	.7			11-15-16		OWAR						W		95-4	9		052
	coring margin			+28			-			11-19-16	CC	OPPIN	I STA	TE				W		69-3	9		173
	ELD GOALS-ATT		19	4-42		116-40				11-22-16		North			&T			W		80-6			319
	ield goal pct				58	.28				11-23-16		East		na				W		79-4			249
	POINT FG-ATT		4	4-12 2	29 41	29-11 26.			٨	11-24-16		Aubu						W		56-5			417
	-pt FG made per g	ame			5.3	.20				11-27-16	HI	GH P(JINT					W		82-5	9	1	134
	EE THROWS-AT		11	7-16		87-13			۸ –	Savanna	h Invita	tional	(Sava	nnah	(C_{2})								
_	ree throw pct			.7		.64				Big 12 Co				annan,	, Ga.)								
	Throws made per	game		16		12				Dig 12 00	,,,,,,,,,,,,,,,,,,,,,,,,,,,,,,,,,,,,,,,	oo gu	110										
	BOUNDS	0		3	19	24	5																
R	ebounds per game	Э		45		35	.0																
	ebounding margin			+10			-																
	SISTS				02		19																
	ssists per game RNOVERS			14		7 14	.0																
_	urnovers per game	`		17	24	20																	
_	urnover margin			+2		20	-																
	ssist/turnover ratio	1).8	0	.3																
ST	EALS				75	5	59																
S	teals per game			10).7	8	.4																
	OCKS				43		1																
	locks per game				5.1		.6																
	TENDANCE			550		98																	
	ome games-Avg/G eutral site-Avg/Ga		4	-137	/6 -	0- 3-32	-0 28																
	-																						
	ore by Periods	1st 149		<u>3rd</u> 154	4th																		
	st Virginia ponents	149 86	131 ⁻ 72 ⁻		11: 7:																		
Obl	ponenta	00	12	110	13	5 540	,																

11



GAME-BY-GAME COMPARISON

									Reb	ound	s								
Team	Date	1st-2nd-OT	FGM-FGA	Pct.	3FGM-3FGA	Pct.	FTM-FTA	Pct.	0	D	Tot.	PF-DQ	Α	то	в	S	Backcourt	Frontcourt	Bench
West Virginia	11/12/16	41-47-0	32-63	.508	9-23	.391	15-25	.600	19	41	60	20-0	20	17	2	11	31	34	23
vs. Charleston Sou	ithern	13-25-0	11-62	.177	5-25	.200	11-18	.611	15	16	31	24-0	8	16	1	10	26	2	10
West Virginia	11/15/16	39-56-0	31-67	.463	10-23	.435	23-29	.793	20	28	48	19-0	15	19	6	15	48	18	29
vs. Howard		20-29-0	16-50	.320	3-15	.200	14-24	.583	10	18	28	23-0	6	27	2	7	25	11	13
West Virginia	11/19/16	33-36-0	24-60	.400	5-23	.217	16-21	.762	15	30	45	20-1	13	17	14	13	43	18	8
vs. Coppin State		13-26-0	14-62	.226	1-11	.091	10-16	.625	20	24	44	20-0	7	23	2	10	23	6	10
West Virginia	11/22/16	52-28-0	25-56	.446	4-11	.364	26-29	.897	12	29	41	25-0	14	17	7	5	45	19	16
vs. North Carolina		28-36-0	19-59	.322	6-13	.462	20-29	.690	17	20	37	24-0	6	17	2	6	42	7	15
West Virginia	11/23/16	39-40-0	29-60	.483	5-16	.313	16-22	.727	14	27	41	20-0	9	15	1	11	35	25	19
vs. East Carolina		25-22-0	19-53	.358	4-13	.308	5-13	.385	10	22	32	18-0	3	21	0	4	32	11	4
West Virginia	11/24/16	31-25-0	20-52	.385	6-16	.385	6-16	.375	7	35	42	21-0	11	22	5	4	21	21	14
vs. Auburn		28-24-0	16-58	.276	5-20	.250	15-20	.750	9	30	39	18-0	7	14	4	11	37	7	8
West Virginia	11/27/16	45-37-0	33-66	.500	5-17	.294	11-21	.524	16	26	42	12-0	20	17	8	16	36	27	19
vs. High Point		31-28-0	21-59	.356	5-14	.357	12-15	.800	13	21	34	16-0	12	24	0	11	17	7	35

WVU Game Highs
Points 95 HOW 11/15/16
FGM
FGA
FG Pct 50.8%CSU 11/12/16
3FGM 10 HOW 11/15/16
3FGA
3FG Pct 43.5% HOW 11/15/16
FTM
FTA
FT Pct 89.7%vs. NCAT 11/22/16
Rebounds.60CSU11/12/16
Assists 20, 2X, HPU 11/27/16
Steals 16 HPU 11/27/16
Blocks14COP11/19/16
Turnovers 22vs. AUB 11/24/16

WVU Gam	ne Lows	
Points	. 56	vs. AUB 11/24/16
FGM	. 20	vs. AUB 11/24/16
FGA	. 52	vs. AUB 11/24/16
FG Pct	.38.5% .	vs. AUB 11/24/16
3FGM	. 4	vs. NCAT 11/22/16
3FGA	. 11	vs. NCAT 11/22/16
3FG Pct	.21.7% .	COP11/19/16
FTM	. 10	vs. AUB 11/24/16
FTA	. 17	vs. AUB 11/24/16
FT Pct	.52.4% .	HPU11/27/16
Rebounds	.41, 2x, .	vs. ECU 11/23/16
Assists	.9	vs. ECU 11/23/16
Steals	. 4	vs. AUB 11/24/16
Blocks	. 1	vs. ECU 11/23/16
Turnovers.	. 15	vs. ECU 11/23/16

OPP Gam	e Highs	
Points	. 64	vs. NCAT 11/22/16
FGM	.21	HPU11/27/16
FGA	.62, 2X.	COP11/19/16
FG Pct	.35.8%	vs. ECU 11/23/16
3FGM	. 6	vs. NCAT 11/22/16
3FGA	. 25	CSU 11/12/16
3FG Pct	.46.2%	vs. NCAT 11/22/16
FTM	. 20	vs. NCAT 11/22/16
FTA	. 29	vs. NCAT 11/22/16
FT Pct	.80.0%	HPU11/27/16
Rebounds	. 44	COP11/19/16
Assists	. 12	HPU11/27/16
Steals	.11, 2x,	HPU11/27/16
Blocks	. 4	vs. AUB 11/24/16
Turnovers.	. 27	HOW11/15/16

OPP Game Lows

OPP Game	e Lows	
Points	. 38	.CSU11/12/16
FGM	. 11	.CSU11/12/16
FGA	. 50	.HOW11/15/16
FG Pct	. 17.7% .	.CSU11/12/16
3FGM	. 1	.COP11/19/16
3FGA	. 11	.COP11/19/16
3FG Pct	.9.1%	.COP11/19/16
FTM	. 5	.vs. ECU 11/23/16
FTA	. 13	.vs. ECU 11/23/16
FT Pct	. 38.5% .	.vs. ECU 11/23/16
Rebounds	.28	.HOW11/15/16
Assists	. 3	.vs. ECU 11/23/16
Steals	. 4	.vs. ECU 11/23/16
Blocks	.0, 2x,	.HPU11/27/16
Turnovers.	. 14	.vs. AUB 11/24/16



	GAME HIGHS												
Opponent	Date	Score	Points	Rebounds	Assists	Steals	Blocked shots						
CHARLESTON SOUTHERN	11-12-16	88-38	17-Montgomery, Lana Martin, Tynice Muldrow, Teana	18-Montgomery, Lana	11-Ray, Chania	2-King, Kristina Ray, Chania Muldrow, Teana	1-Montgomery, Lanay Muldrow, Teana						
HOWARD	11-15-16	95-49	27-Martin, Tynice	13-Montgomery, Lana	5-Ray, Chania	5-Ray, Chania	2-Martin, Tynice Montgomery, Lanay						
COPPIN STATE	11-19-16	69-39	19-Martin, Tynice	7-Muldrow, Teana Ray, Chania Montgomery, Lanay	8-Ray, Chania	3-Martin, Tynice Muldrow, Teana Ray, Chania	7-Montgomery, Lanay						
vs North Carolina A&T	11-22-16	80-64	28-Martin, Tynice	9-Muldrow, Teana	6-Ray, Chania	2-Martin, Tynice	3-Montgomery, Lanay						
vs East Carolina	11-23-16	79-47	21-Muldrow, Teana	10-Muldrow, Teana	4-Ray, Chania	3-Muldrow, Teana	1-Muldrow, Teana						
vs Auburn	11-24-16	56-52	16-Martin, Tynice	14-Muldrow, Teana	4-Ray, Chania	2-Martin, Tynice	3-Montgomery, Lanay						
HIGH POINT	11-27-16	82-59	21-Martin, Tynice	14-Montgomery, Lana	8-Ray, Chania	4-Ray, Chania Martin, Tynice	5-Montgomery, Lanay						

13



POINTS-REBOUNDS-ASSISTS

				02	05	11	12	13	14	15
Opponent	Date	Score		BREWER,ALE	MARTIN, TYN	MULDROW, TE	RAY,CHANIA	KING,KRIST	THOMAS, BAI	MONTGOMER
CHARLESTON SOUTHERN	11-12-16	88-38	W	2-5-1	17-3-2	17-7-3	6-4-11	8-3-0	3-1-0	17-18-1
HOWARD	11-15-16	95-49	W	13-2-2	27-4-2	11-8-4	17-4-5	12-6-0	2-0-0	7-13-1
COPPIN STATE	11-19-16	69-39	W	0-1-0	19-3-2	11-7-0	7-7-8	5-6-0	0-0-0	7-7-0
vs North Carolina A&T	11-22-16	80-64	W	2-3-4	28-2-3	15-9-1	9-4-6	8-6-0	DNP	4-7-0
vs East Carolina	11-23-16	79-47	W	3-0-1	16-6-2	21-10-0	9-5-4	16-8-0	DNP	4-3-1
vs Auburn	11-24-16	56-52	W	6-3-2	16-2-1	8-14-3	2-5-4	8-5-0	DNP	13-5-1
HIGH POINT	11-27-16	82-59	W	13-3-2	21-3-4	12-10-3	6-2-8	4-2-0	DNP	15-14-3

				20	22	24
Opponent	Date	Score		RHODES,DES	PARDEE,KAT	MARTIN, ANJ
CHARLESTON SOUTHERN	11-12-16	88-38	W	2-12-0	8-0-1	8-4-1
HOWARD	11-15-16	95-49	W	0-4-1	4-1-0	2-1-0
COPPIN STATE	11-19-16	69-39	W	2-3-1	17-6-2	1-1-0
vs North Carolina A&T	11-22-16	80-64	W	6-6-0	8-2-0	0-0-0
vs East Carolina	11-23-16	79-47	W	0-5-0	10-2-1	0-2-0
vs Auburn	11-24-16	56-52	W	0-1-0	3-1-0	0-0-0
HIGH POINT	11-27-16	82-59	W	1-1-0	9-2-0	1-1-0



CAM	E-BY-		IF ST	ЛОТ	IFIDIS
GAN		GAN		ANI	

Opponent	Point Guard	Guard	Guard	Guard/Forward	Center	Total*
Charleston Southern	Chania Ray	Katrina Pardee	Tynice Martin	Teana Muldrow	Lanay Montgomery	10
Howard	Chania Ray	Katrina Pardee	Tynice Martin	Teana Muldrow	Lanay Montgomery	10
Coppin State	Chania Ray	Katrina Pardee	Tynice Martin	Teana Muldrow	Lanay Montgomery	10
North Carolina A&T	Chania Ray	Katrina Pardee	Tynice Martin	Teana Muldrow	Lanay Montgomery	9
East Carolina	Chania Ray	Katrina Pardee	Tynice Martin	Teana Muldrow	Lanay Montgomery	9
Auburn	Chania Ray	Katrina Pardee	Tynice Martin	Teana Muldrow	Lanay Montgomery	9
High Point	Chania Ray	Katrina Pardee	Tynice Martin	Teana Muldrow	Lanay Montgomery	9

*Total stands for the total number of Mountaineer players that saw playing time in each game

	RECO	RDS BY	STARTIN	G LINEUP
--	------	---------------	---------	-----------------

Record	Point Guard	Guard	Guard	Guard/Forward	Center	
7-0	Chania Ray	Katrina Pardee	Tynice Martin	Teana Muldrow	Lanay Montgomery	

		PLU	s/minus	STATIST	ICS		
Player	Minutes	PF	PA	+/-	+-/40	G	+-/Gm
Montgomery, Lanay	136:20	319	154	+165	+48.41	7	+23.57
Pardee, Katrina	153:38	321	204	+117	+30.46	7	+16.71
Martin, Tynice	227:34	466	293	+173	+30.41	7	+24.71
Muldrow, Teana	192:14	395	254	+141	+29.34	7	+20.14
Ray, Chania	248:31	498	316	+182	+29.29	7	+26.00
King, Kristina	128:08	230	143	+87	+27.16	7	+12.43
Brewer, Alexis	140:07	259	168	+91	+25.98	7	+13.00
Thomas, Bailey	23:37	36	22	+14	+23.71	3	+4.67
Martin, Anja	55:10	82	58	+24	+17.40	7	+3.43
Rhodes, Desiree	96:03	139	128	+11	+4.58	7	+1.57



Game #1 #22/25 West Virginia 88, Charleston Southern 38 Nov. 12, 2016 • WVU Coliseum Morgantown, W.Va.

	arleston Southern 3		Total	3-Ptr		Roh	ound	1c							
	Plaver			FG-FGA	ET.ETA				DF	TP	А	то	Blk	Stl	Min
14	Kiploks, Elvse	f	1-3	0-0	0-0	0	0	0	4	2	2	10	0	1	24
24	Lakes, Brianna	f	0-2	0-0	0-0	0	0	ol	4	0	0	0	0	1	17
13	Jackson, Ke'Asia	q	4-20	2-7	0-0	0	õ	ŏ	2	10	1	3	1	5	32
20	Burns, Rachel	q	2-13	1-4	5-10	5	3	8	2	10	1	0	0	1	31
23	Mann, Alvssa	9	1-13	1-10	3-4	1	4	5	4	6	4	7	ő	Ô	34
15	Long, Navla	a	0-0	0-0	0-0	0	0	ő	2	0	0	0	0	0	3
12	Webster, Anna		0-1	0-0	0-0	ő	õ	ŏ	õ	ŏ	õ	õ	ő	ŏ	6
21	Dobson, Shauntavia		0-2	0-1	3-4	0	0	ő	0	3	0	1	0	1	7
22	Bretches, Breannah		0-4	0-2	0-0	ő	1	1	1	ő	õ	1	ő	Ô	6
25	Steede, Tierra		1-2	1-1	0-0	2	3	5	0	3	Ő	1	0	0	16
42	Saunders, Breanna		1-1	0-0	0-0	ĩ	1	2	3	2	õ	1	ő	1	16
44	Blackmon, Jasmine		1-1	0-0	0-0	Ô	3	3	2	2	ŏ	1	ŏ	Ô	8
	Team		-			6	1	7			-				
	Totals		11-62	5-25	11-18	15	16	31	24	38	8	16	1	10	200
1st	- FG %: 3-18 16.7% 2nd:	2-17	11.8%	3rd: 4-14	28.6%	4th:	2-13	15	.4%	Game	c 11-	62	17.7%	(Deadba
	3FG %: 1-7 14.3% FT %: 2-2 100.0%	0-5	0.0%	4-9 2-4	44.4% 50.0%		0-4	0	.0%		5-2		20.0%	R	ebound
	P1 %: 2-2 100.0%	0-0	0.0%	2.4	50.0%		7-12	- 20	.376			10	01.176		2
We	est Virginia 88 • 1-0														
			Total	3-Ptr		Reb	ound	ls .							
	Player		FG-FGA	FG-FGA	FT-FTA	Off I	Def 1	Γot	PF	TP	Α	то	Blk	Stl	Min
11	Muldrow, Teana	f	7-12	2-2	1-1	2	5	7	3	17	3	1	1	2	23
15	Montgomery, Lanay	с	7-7	0-0	3-4	7	11	18	1	17	1	4	1	0	21
05	Martin, Tynice	g	7-13	3-7	0-0	0	3	3	0	17	2	1	0	1	26
12	Ray, Chania	9	1-6	0-3	4-6	1	3	4	2	6	11	4	0	2	33
22	Pardee, Katrina	q	3-5	2-4	0-0	0	0	0	4	8	1	0	0	0	16
02	Brewer, Alexis		1-4	0-1	0-0	0	5	5	1	2	1	1	0	1	19
13	King, Kristina		2-6	0-1	4-8	2	1	3	4	8	0	2	0	2	19
14	Thomas, Bailey		1-4	1-3	0-0	1	0	1	2	3	0	0	0	1	9
20	Rhodes, Desiree		0-3	0-1	2-4	3		12	0	2	0	3	0	1	18
24			3-3	1-1	1-2	2	2	4	3	8	1	1	0	1	16
	Team					1	2	3							
	Totals		32-63	9-23	15-25	19	41	60	20	88	20	17	2	11	200
															Deadbal
1st		9-18	50.0%	3rd: 11-18		4th:	5-12		.7%	Game			50.8%		
1st	360.961 2.7 28.6%	9-18 0-1 7-10	50.0% 0.0% 70.0%	3rd: 11-18 6-11 5-6	61.1% 54.5% 83.3%	4th:	5-12 1-4 3-9	25	.7%	Gam	2: 32- 9-2 15-	13	50.8% 39.1% 60.0%		ebound
	3FG %: 2-7 28.6% FT %: 0-0 0.0%	0-1 7-10	0.0%	6-11	54.5%	4th:	1-4	25	.0%	Gami	9.2	13	39.1%		ebound 6
Offic	3FG %: 2-7 28.6% FT %: 0-0 0.0% tials: Dee Kantner, Jules Ga	0-1 7-10	0.0% 70.0% Brian Hall	6-11 5-6	54.5% 83.3%	4th:	1-4	25	.0%	Gami	9.2	13	39.1%		
Offic	3FG %: 2-7 28.6% FT %: 0-0 0.0%	0-1 7-10	0.0% 70.0% Brian Hall	6-11 5-6	54.5% 83.3%	4th:	1-4	25	.0%	Game	9.2	13	39.1%		
Offic Fech Atte	3FG %: 2-7 28.6% FT %: 0-0 0.0% cials: Dee Kantner, Jules Ga nnical fouls: Charleston Sou	0-1 7-10	0.0% 70.0% Brian Hall	6-11 5-6 st Virginia	54.5% 83.3%		1-4 3-9	25 33	.0% .3%	O	9-3 15-	25 2nd	39.1% 60.0% Fz	R	6
Offic Tech Atte	3FG %: 2-7 28.6% FT %: 0-0 0.0% cials: Dee Kantner, Jules Ga nnical fouls: Charleston Sou ndance: 1144	0-1 7-10 Ilien, E	0.0% 70.0% Brian Hall None. We	6-11 5-6 st Virginia	54.5% 83.3%		1-4 3-9 Points	25 33	In Paint	OF T/	9-3 15-	25 2nd	50.0% Fz e Bri	R	6 Bench
Offic Tech Atte Sco	3FG %: 2-7 28.6% FT %: 0-0 0.0% cials: Dee Kantner, Jules Ga nnical fouls: Charleston Sou ndance: 1144	0-1 7-10 Ilien, E thern-	0.0% 70.0% Brian Hall None. We	6-11 5-6 st Virginia	54.5% 83.3% -None. Total		1-4 3-9	25 33	.0% .3%	O	9-5 15- 7 C	25 2nd	39.1% 60.0% Fz	R Ist Sak	6
Offic Tech Atte Sco Cha	3FG %: 2-7 28.6% FT %: 0-0 0.0% cials: Dee Kantner, Jules Ga inical fouls: Charleston Sou ndance: 1144 pre by periods rrleston Southern	0-1 7-10 Ilien, E thern- 1st 9 16	0.0% 70.0% Brian Hall None. We 2nd 3rd 4 14 25 33	6-11 5-6 st Virginia	54.5% 83.3% -None. Total 38		1-4 3-9 Points CSU	25 33	In Paint 2 38	0 T/	9-5 15- 0 C	2nd hanc 10 21	50.1% 60.0% Fa e Bri 1	R Ist Sak	6 Bench 10

Montgomery Achieves Historic Feat in Opener Senior Lanay Montgomery's recorded a historic

performance of 17 points and 18 rebounds to pace the No. 22/25 ranked West Virginia University women's basketball team to a season-opening, 88-38, victory over Charleston Southern on Saturday.

West Virginia (1-0) sprinted out to an 11-5 lead before Charleston Southern (0-1) cut the game to 11-9 midway through the first quarter. WVU utilized a 12-2 run and held CSU scoreless for a seven minute stretch that lasted late in the second quarter and the first three minutes of the third quarter. The Mountaineers are now 13-3 all-time in season openers under Mike Carey and 29-15 all-time.

Montgomery was one of three WVU players to score 17 points in the contest and did something a Mountaineer had not accomplished in 25 years. The senior from Pittsburgh, Pennsylvania, connected a perfect 7-of-7 from the field and added 3-of-4 from the charity stripe in 21 minutes. Montgomery's impressive 17 point and 18 rebound performance was the best for a WVU women's basketball player since Donna Abbott posted 22 points and 19 rebounds against Rutgers on Feb. 28, 1991. The double-double marked the 10th in Montgomery's career and she has now pulled down double-digit boards in back-to-back games.

Overall, West Virginia connected on 50.8 percent (32of-63) from the field and 39.1 percent from behind the arc (9-of-23). The Mountaineers held CSU to just 17.7 percent (11-of-62) shooting, as the Buccaneers became the 17th opponent in WVU program history to only make 11 or less field goals.

West Virginia outmanned Charleston Southern, 60-31, on the boards and outscored CSU 38-2 in the paint. WVU capitalized with 21 second chance points and 24 points off 16 Buccaneers turnovers.

Junior Teana Muldrow scored 17 points, collected seven rebounds, dished out three assists and snatched a pair of steals. Tynice Martin also eclipsed double figures with 17 points, making 7-of-13 from the field and 3-of-7 from the 3-point line.

Chania Ray distributed a career-high 11 assists – the most for a Mountaineer point guard since Linda Stepney recorded 12 against Saint Francis in Dec. 2014. Ray also registered four rebounds and two steals.

A couple of other Mountaineers reach career highs: Anja Martin tallied a personal-best eight points and Desiree Rhodes corralled a new career-high in 12 boards. Kristina King, the Big 12 Conference Preseason Newcomer of the Year, scored eight points in her WVU debut.

Game #2 #21/25 West Virginia 95, Howard 49 Nov. 15, 2016 • WVU Coliseum Morgantown, W.Va.

Howard 49 • 0-2

Howard 49 • 0-2														
		Total	3-Ptr			ound								
## Player		FG-FGA	FG-FGA	FT-FTA	Off	Def '	Tot	PF	TP	А	то	Blk	Stl	Min
01 BLAINE,Erin	f	1-2	0-0	2-4	0	5	5	3	4	0	3	0	1	35
14 BRYANT,Imani	f	1-2	0-0	0-2	1	2	3	4	2	0	1	1	0	19
35 JOHNSON, Sydni	f	2-4	1-2	0-0	2	0	2	1	5	0	4	0	0	26
02 HESLIP, Te'Shva	9	8-23	0-1	9-12	3	2	5	4	25	4	4	0	2	34
os EDMOND, Sarah	9	0-3	0-3	0-0	0	0	0	4	0	0	4	0	1	17
03 McCANTS, Asia		0-1	0-1	0-0	1	0	1	1	0	0	1	0	0	4
04 WILLIAMS, Ayonna		1-3	0-1	0-0	0	0	0	0	2	2	2	0	0	6
10 DOPSON, Tajzhane		0-2	0-0	0-0	1	0	1	0	0	0	1	0	0	7
12 HILL, Jasmine		2-8	2-6	0-0	1	0	1	1	6	0	3	0	2	22
13 SHUMATE, Da'Shae		1-1	0-0	1-2	0	1	1	0	3	0	0	0	0	5
21 FITZGERALD-GREER	,S.	0-1	0-1	2-4	1	4	5	2	2	0	3	0	1	17
45 GRIFFIN, Danielle		0-0	0-0	0-0	0	1	1	2	0	0	0	1	0	8
Team					0	3	3	1			1			
Totals		16-50	3-15	14-24	10	18	28	23	49	6	27	2	7	200
1st - FG %: 4-13 30.8% 2n 3FG %: 0-4 0.0% FT %: 3-4 75.0%	d: 1-11 0-1 7-11	9.1% 0.0% 63.6%	3rd: 7-14 1-4 3-7	50.0% 25.0% 42.9%	4th	4-12 2-6 1-2	33	.3% .3% .0%	Gam	a: 16 3- 14	15	32.0% 20.0% 58.3%		Deadball ebound: 6
West Virginia 95 • 2-0	0	Total	3-Ptr FG-FGA			ound Def		PF	тр	А	-	Blk	Sti	Min
		4-10	1-1	2-2	3	5	8	2	11	4	3	0	3 3	26
 Muldrow, Teana Montgomery, Lanay 	f	2-10	0-0	3-4	7		13	3	7	4	3	2	0	20
os Martin, Tynice	c	7-14	3-9	10-10	l í	3	4	3	27	2	1	2	3	20
12 Ray, Chania	9	7-14	3-7	0-0	0	4	4	1	17	5	3	0	5	36
22 Pardee, Katrina	9	1-2	0-0	2-4	l õ	1	1	3	4	0	1	ő	1	20
02 Brewer, Alexis	a	5-9	3-5	0-0	0	2	2	2	13	2	1	0	1	18
13 King, Kristina		4-5	0-0	4-7	4	2	6	1	12	ő	1	1	2	21
14 Thomas, Bailey		0-0	0-0	2-2	0	0	0	0	2	0	0	Ô	õ	5
20 Rhodes, Desiree		0-1	0-0	0-0	2	2	4	2	õ	1	3	1	ŏ	14
24 Martin, Anja		1-2	0-1	0-0	1	0	1	2	2	Ô	0	Ô	0	11
Team		12		00	2	3	5	~	~	0	3	0		
Totals		31-67	10-23	23-29	20	28	48	19	95	15	19	6	15	200
1st - FG %: 7-19 36.8% 2n 3FG %: 2-5 40.0% FT %: 4-6 66.7%	d: 5-18 0-7 9-10	27.8% 0.0% 90.0%	3rd: 11-1 4-4 6-6	7 64.7% 100.0% 100.0%	4th	8-13 4-7 4-7	57	.5% .1%	Game	a: 31 10 23	23 .	46.3% 43.5% 79.3%		Deadbal ebound 4
Officials: Roy Gulbeyan, Doug Technical fouls: Howard-TEAM Attendance: 1052	Knight, . West \	Billy Smi Virginia-N	one.											
Score by periods	1st	2nd 3rd		Total		Point		In Paint	0 T/		2nd	Fa P Bo		Bench
Howard	11	9 18		49		HOW		18	1/		.nanc 0		аак 2	13
West Virginia	20	19 32	24	95		WVU		32	3		14	i		29
Last FG - HOW 4th-02:47, WVU 4 Largest lead - HOW by 1 1st-09:3 HOW led for 00:13, WVU led for 3	2, WVU	by 46 4th-		17.					core ti ad ch			es. times	-	

Martin's Career-High 27 Paces WVU Past Howard

Sophomore Tynice Martin netted a career-high 27 points to lead the No. 21/25-ranked West Virginia University women's basketball team to a 95-49 victory over Howard on Tuesday evening at the WVU Coliseum.

Howard senior Te'Shya Heslip's layup cut the WVU lead to 16-11 with 1:41 remaining in the first quarter. However, West Virginia answered with a 21-0 run that lasted six minutes into the second quarter.

The Mountaineers (2-0) tallied 54 of their 95 points in the second half to cruise to their 26th consecutive victory against a nonconference opponent at the WVU Coliseum.

Martin bested her previous career-high of 20 points and became the ninth WVU player to finish perfect from the free throw line with 10 or more points. The sophomore from Atlanta finished the evening 7-of-14 from the field, 3-of-9 from behind the arc and 10-of-10 from the free throw line. She grabbed four rebounds, collected three steals, dished out two assists and blocked two shots in 29 minutes.

In addition to Martin, four other Mountaineers eclipsed double-figures. Junior Chania Ray netted a career-best 17 points, going 7-of-14 from the field, while dishing out five assists and snatching a career-high five steals.

Alexis Brewer connected on a career-best three triples and finished 5-of-9 with 13 points. Big 12 Preseason Newcomer of the Year Kristina King tallied 12 points and corralled six rebounds. Teana Muldrow finished with 11 points, eight rebounds four assists and three steals. Lanay Montgomery blocked a shot for a 26th straight game and registered her third consecutive double-figure rebounding game with a game-high 13 boards. The senior scored seven points, just three shy of a doubledouble.

Overall, WVU shot 46.3 percent (31-of-67) from the field and 43.5 percent (10-of-23) from behind the arc. From the charity stripe, WVU knocked down 23-of-29 free throw attempts for 79.3 percent. Howard was limited to 32.0 percent shooting (16-of-15) from the field and 3-of-15 (20.0 percent) from behind the arc. The Mountaineers won the rebound battle, 48-28 and outscored Howard 32-18 in the paint. WVU forced 27 Howard turnovers and converted those into 34 points.

Game #3 #21/25 West Virginia 69, Coppin State 39 Nov. 19, 2016 • WVU Coliseum Morgantown, W.Va.

			Tot		3-Ptr											
	Player		LEC.E		EG-EGA	ET.ETA		Dof		PF	тр	•	то	Blk	C+I	Min
	GOODE, Tiara	f	1-1		0-3	2-4	4	3	7	4	4	0	1	0	0	34
20		f	1-1		0-3	0-0	4	1	2	4	2	1	2	0	1	21
12	NEAL, Vanessa LUCAS, Genesis		2-1		1-6	0-2	0	5	2	4	5	3	6	0	2	21
		q	7-1		0-2	4-4		7	7	2	18	2	6	0	6	3
21	SAMUELS,Keena	g	0-1				3	0	3	2	18	2	1	1	1	2
84	ADENIJI, Oluwaseun	q			0-0	0-0	0	0	0	1	0	0	3	0	0	24
01	CROOMS,Mia OLOYEDE.Oluwadamilol		0-		0-0	0-0	1	0	1	0	0	0	3	0	0	
2							3	2	5	1	4				0	
23	GRAHAM,Chance		1-		0-0	2-4						0	1	0		20
24	TAYLOR, Alexis		2-		0-0	2-2	1	2	3	1	6	0	0	1	0	26
25	PICKETT, Jordan Meaur		0-1	D	0-0	0-0	0	0	0	0	0	0	0	0	0	
	Team						7	4	11				3	_	_	
	Totals		14-	62	1-11	10-16	20	24	44	20	39	7	23	2	10	200
1st	FG %: 2-11 18.2% 2nd: 2-	15	13.39	6	3rd: 7-20	35.0%	4th:	3-1	6 1	3.8%	Game	: 14-	62	22.6%		Deadb
	3FG %: 0-1 0.0% 0 FT %: 3-4 75.0% 2	3	0.09		0-2	0.0%		1-5	2	2.5%		1-1		9.1% 62.5%	F	tebou
			100.01		0-2	0.0 %						10-	10	u		4
Ne	st Virginia 69 • 3-0															
			Tot		3-Ptr			oour	ids							
	Player		FG-F	GA	FG-FGA	FT-FTA	Off	Def	Tot	PF	TP	Α	то	Blk	Stl	Mi
1	Muldrow, Teana	f	5-	B	0-1	1-1	2	5	7	5	11	0	3	2	3	2
5	Montgomery, Lanay	c	3-	5	0-0	1-2	5	2	7	1	7	Ő	2	7	0	2
15	Martin, Tynice	a	6-1		1-7	6-6	1	2	3	2	19	2	2	Ó	3	3
12	Ray, Chania	g	1-		1-4	4-6	1	6	7	1	7	8	3	1	3	30
22	Pardee, Katrina	9	6-1	2	3-7	2-2	0	6	6	2	17	2	1	1	0	20
12	Brewer, Alexis	a	0-		0-2	0-0	0	1	1	õ	Ó	õ	1	Ô	Ő	
3	King, Kristina		2-		0-0	1-2	1	5	6	3	5	ő	3	0	2	20
	Thomas, Bailey		0-		0-2	0-0	Ô	0	0	3	0	ő	1	0	2	20
20	Rhodes, Desiree		1-		0-2	0-0	1	2	3	2	2	1	1	3	0	1
24	Martin, Anja		0-1		0-0	1-2	1	0	1	1	1	0	0	0	0	10
94			0.0	0	0-0	1-2	3	1	4	1	-	0	U	U	0	10
_	Team Totals	_	24-	50	5-23	16-21	15	30	45	20	69	12	17	14	13	200
	Totals		24"	50	5=25	10-21	112	50	45	20	pal	12	1/	14	1.2	200
1st	FG %: 4-16 25.0% 2nd: 7-		41.29		3rd: 8-13	61.5%	4th:	5-1	4 3	5.7%	Game	: 24	60	40.0%		Deadb
	3FG %: 2-8 25.0% 1 FT %: 4-4 100.0% 4	-6	16.79	2	1-2	50.0%		1-7	5	4.3%		5-2	23	21.7%	F	tebour
						/1.4%		3-0		1.0%		10-	21	/0.2%		2
	ials: Jesse Dickerson, Kevin Pe nical fouls: Coppin State-None															
	idance: 2173		i cat v		ilu nome.											
luld	row (WVU) fouled out with 1:0)2 I	eft in	the	game.											
	- In the second s	. 1		-		T										
	re by periods 11 pin State 7		2nd 6	3rd		Total 39		Poin	ts	In Paint	01 T/		2nd banc	Fa P Ro	ist Nak	Benc
			19	22		<u>39</u> 69		COP		18	- 1	7	12	1	0	10
Ves	t Virginia 1	4	19	22	114	69		WVU	J	22	2	3	15	1	в	8
	FG - COP 4th-02:47. WVU 4th-00:									c.,	ore ti					
	st lead - COP None, WVU 4th-00:										tad ch					

WVU Clips Eagles to Complete Homestand

Three players reached double-figures in the West Virginia University women's basketball team's 69-39 victory over Coppin State on Saturday.

No. 21/25-ranked West Virginia (3-0) opened the game on a 10-0 run, but shot just 33.3 percent (11-of-33) in the opening half. For a third consecutive game, the Mountaineers bounced back and shot over 60 percent (8-of-13) in the third quarter and took command of the contest for the team's 27th consecutive win at the WVU Coliseum against nonconference opponents. With the loss, Coppin State fell to 0-4 on the year.

Sophomore Tynice Martin led all scorers with 19 points. Martin connected on six field goals and connected on a perfect 6-of-6 from the free throw line. The Atlanta native has now made 19 consecutive free throws dating back to the Princeton game on March 18, 2016, last season.

Katrina Pardee finished with a season-high 17 points and registered a career-high six rebounds in 29 minutes. Teana Muldrow tallied 11 points and pulled down seven rebounds for fourth consecutive double-figure scoring game. The junior made 5-of-8 from the field, snatched three steals and blocked two shots.

Lanay Montgomery had her best blocking performance since April 2015, leading the way with seven of WVU's 14 blocks on the evening. Montgomery also tallied seven points and grabbed seven rebounds. Chania Ray led WVU with eight assists, while grabbing seven rebounds and collecting three steals.

Overall, West Virginia shot $\frac{1}{40.0}$ percent (24-of-60) from the field and 21.7 percent (5-of-23) from behind the three-point line. Coppin State became the fourth consecutive WVU opponent to shoot below 40 percent, connecting on just 22.6 percent (14-of-62) from the field and 9.1 percent (1-of-11) from behind the arc.

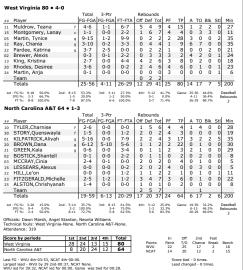
West Virginia opened the first quarter on a 10-0 run. However, Coppin State answered with a 7-4 run to close Mountaineer lead to 14-7 at the end of one.

Despite shooting just 25 percent (4-of-16) in the first quarter, the Mountaineers answered in the second quarter by connecting on of 7-of-17 for 41.2 percent. WVU used a 13-0 run over a four minute span to push its lead to 24 points with four minutes remaining in the opening half. Pardee paced WVU with 10 points followed by eight from Martin.

Muldrow connected on nine of WVU's first 11 points to open the third quarter. West Virginia outscored CSU, 22-14, and held a 55-27 advantage after three periods. The Mountaineers added 14 more points in the fourth quarter to secure their ninth win over Coppin State.



Game #4 #19/23 West Virginia 80, N.C. A&T 64 Nov. 22, 2016 • Savannah Civic Center Savannah, Ga.



Martin Nets Career-Best 28 in Return Home

Atlanta native Tynice Martin excelled in her return home to Georgia, scoring a career-high 28 points in the No. 19/23-ranked West Virginia University women's basketball team's, 80-64, win over North Carolina A&T on day one of the Savannah Invitational.

West Virginia (4-0) came out on fire with a 22-2 run in the first quarter. The Aggies (1-3) outscored WVU, 24-13, in the third quarter to trim the Mountaineer lead to 13. However, a 9-1 West Virginia run in the fourth quarter helped the Mountaineers squash the North Carolina A&T comeback attempt.

Martin made 9-of-15 from the field and finished with a career-best 28 points, while dishing out three assists and collecting two steals. She connected on 9-of-9 from the charity stripe, pushing her consecutive free throw streak to 28 makes since March 18, 2016.

to 28 makes since March 18, 2016. Teana Muldrow added 15 points and corralled a season-high nine rebounds. Chania Ray added nine points and dished out six assists in the victory. Katrina Pardee and Kristina King each added eight points. Center Lanay Montgomery, largely limited due to foul trouble, finished with seven rebounds, four points and three blocks.

West Virginia shot 44.6 percent (25-of-56) from the field and 32.2 percent (19-of-59) from behind the three-point line. North Carolina A&T was the fifth straight Mountaineer opponent to shoot less than 40 percent, connecting on 19-of-59 for 32.2 percent. The Aggies made 6-of-13 from behind the arc for 46.2 percent. The Mountaineers sprinted out to a 22-2 and held

The Mountaineers sprinted out to a 22-2 and held a 28-8 advantage at the end of the first quarter. In a stretch halfway through the quarter, Martin made four consecutive free throws and hit two jumpers as Pardee netted a triple to push the Mountaineers lead to 20.

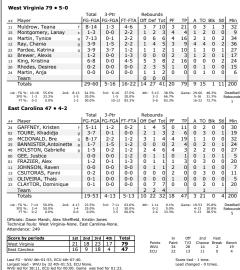
The second half was much closer as the Aggies became the first WVU opponent to reach 20 points in a quarter this season. Montgomery and Muldrow were limited in the quarter with two fouls each. The Mountaineers led 52-28 at the break. WVU shot 51.5 percent (17-of-33) from the field compared to NC A&T's 23.5 percent (8-of-34).

It was a continuation of the second half for North Carolina A&T, as the Aggies jumped out on a 14-3 run to trim the game to 55-42 with 6:30 remaining. Dana Brown's jumper with 49.5 seconds left in the quarter cut the Mountaineer advantage to 65-52.

A 9-1 fourth quarter start extended the Mountaineer lead back to 21 points with 6:44 remaining. Montgomery and Ray made back-to-back layups followed by a Martin jumper. The exclamation point to the run was a Muldrow slicing layup that drew the and-one opportunity which she connected on to put WVU up 74-53.

Game #5

#19/23 West Virginia 79, East Carolina 47 Nov. 23, 2016 • Savannah Civic Center Savannah, Ga.



Mountaineers Roll Past East Carolina

Teana Muldrow's double-double paced the No. 19/23-ranked West Virginia University women's basketball team to a 79-47 victory over East Carolina on Wednesday in the Savannah Invitational held at the Savannah Civic Center.

Three extended runs propelled the Mountaineers (5-0) to their fifth victory of the season. WVU used a 10-2 spurt in the first quarter, a 16-2 second quarter run and a 12-1 fourth quarter run to thwart the Pirates. East Carolina fell to 4-2 after being held to a season-low 47 points.

Muldrow, a junior from East Orange, New Jersey, recorded her second career double-double by scoring season-highs with 21 points and 10 rebounds. Wednesday marked a breakout performance for Kristina King. The junior made 6-of-8 from the field and added four free throws for 16 points. King finished second in rebounds with eight.

Tynice Martin etched her seventh consecutive double-figure scoring game with 16 points. She grabbed six rebounds and collected two steals in 34 minutes. Chania Ray dished out four assists to lead WVU. Lanay Montgomery was limited for a second straight game due to foul trouble, scoring four points and pulling down three boards.

West Virginia made 29-of-60 from the field for 48.3 percent shooting and connected on 5-of-16 from 3-point range for 31.3 percent. ECU was held to 35.8 percent shooting (19-of-53) from the field, becoming the fifth WVU opponent this season to shoot less than 40 percent.

In the rebounds column, WVU outmanned ECU, 41-32, and outscored the Pirates 34-22 inside the paint. For a fourth game this season, West Virginia recorded double-figure steals with 11.

West Virginia opened the first quarter on a 10-2 run. ECU would use a 7-3 run to trim the Mountaineer advantage to 13-9. Teana Muldrow added back-to-back buckets to put WVU up 21-16 at the end of the quarter.

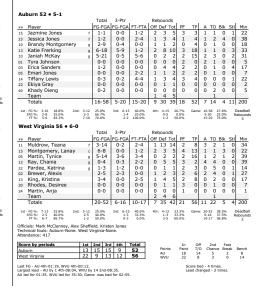
In the second quarter, West Virginia utilized a 16-2 run and held the Pirates for nearly a five minute stretch. Martin's layup with 1:08 on the clock gave WVU a 39-25 edge to end the half.

East Carolina trimmed the game to 12 points on multiple occasions in the third period. King snapped a three-plus minute scoring drought with five consecutive points. She picked up a steal and used the fast break to score the layup and connect on the and-one. King then hit another layup to extend the Mountaineer lead to 21 points.

WVU used a 12-1 in the fourth quarter capped by a Muldrow three-pointer to push the edge to 30 points.

Game #6 #19/23 West Virginia 56, Auburn 52

Nov. 24, 2016 • Savannah Civic Center Savannah, Ga.



WVU Edges Auburn for Savannah Invite Title Lanay Montgomery's layup with 12 seconds

remaining gave the No. 19/23-ranked West Virginia University women's basketball team a 56-52 victory over Auburn to claim the Savannah Invitational Championship on Thursday evening at the Savannah Civic Center.

The Mountaineers (6-0) led by as many as 14 points in the first half before Auburn (5-1) closed the period on a 15-4 run to cut the halftime lead to 31-28. WVU pushed its advantage to 10, 38-28, with a Montgomery layup at 7:06 left in the third. The Tigers held a brief one-point lead for 1:35 in the fourth quarter, but the Mountaineers maintained a slim lead down the stretch.

Auburn's Jessica Jones made a layup with 1:19 left to tie the game at 52-52. With 12 seconds remaining, Teana Muldrow grabbed an offensive rebound and Montgomery converted the layup for the game-winning basket. Tynice Martin closed out the game with two free throws to give West Virginia its best start since the 2010-11 season.

Montgomery finished with 13 points, five rebounds and three blocks in 22 minutes. Martin led the team with 16 points, which nine of those points were from behind the arc. Muldrow matched her career-high with 14 rebounds and finished with eight points and three assists. Kristina King made 3-of-4 from the field and added two free throws to finish with eight points.

Martin, a native of Atlanta, earned Savannah Invitational MVP honors and Muldrow was named to the All-Tournament Team.

West Virginia shot 38.5 percent (20-of-52) from the field and made 37.5 percent (6-of-16) of its three point attempts. Auburn shot 27.6 percent (16-of-58) from the field and 25.0 percent (5-of-20) behind the arc. Auburn became the seventh consecutive WVU opponent to shoot less than 40 percent from the field. The Mountaineers withstood the Auburn defensive attack, turning the ball over just 22 times. The Tigers came into the grame forcing a average of 30-plus turnovers.

Montgomer forcing an average of 30-plus turnovers. Montgomery scored the Mountaineers first three points and WVU eventually pushed out to a 14-3 lead. A King layup make on the fast break drew the and-one to push the WVU advantage to 22-13 at the end of one WVU lead 31-28 at halftime.

West Virginia opened the third quarter on a 10-0 run, but Auburn fired back. And trimmed the game to one on multiple occasions. King's layup gave WVU a 44-43 edge at the end of three.

Auburn took its only lead in the game with Frerking layup with 8:04 left in the contest. WVU answered immediately with a King jumper. The game went back-and-forth, including a Jones layup with 1:19 on the clock to tie the game at 52-52. From there, WVU used its four-point spurt to secure the sixth win of the season.

Game #6 #19/23 West Virginia 82, High Point 59 Nov. 27, 2016 • WVU Coliseum Morgantown, W.Va.

	-		Total	3-Ptr		Reb	oun	ds							
	Player		FG-FGA	FG-FGA	FT-FTA	Off	Def	Tot	PF	TP	A	то	Blk	Stl	Min
11	McGLASHAN, Taylor	f	0-3	0-0	0-0	3	2	5	4	0	2	4	0	1	22
14	MORGAN, Shea	f	2-4	0-0	3-4	2	3	5	3	7	0	1	0	1	40
01	HARRIS, Kat	g	2-4	2-4	2-2	2	0	2	3	8	0	3	0	0	15
03	KEYS, Kavlah	a	0-2	0-0	0-0	0	0	ol	1	0	0	3	0	2	6
10	BOCKRATH, Emma	9	4-15	0-2	1-3	2	5	7	1	9	5	5	0	2	32
02	BROWN, Camryn		6-18	3-8	4-4	1	5	6	2	19	5	4	0	3	34
21	EDWARDS, Lindsey		7-12	0-0	2-2	1	2	3	1	16	0	2	0	1	33
33	OBUSEK, Carol-Anne		0-1	0-0	0-0	0	1	1	0	0	0	0	0	1	7
40	VANSLOOTEN, Olivia		0-0	0-0	0-0	0	2	2	1	0	0	2	0	0	11
	Team					2	1	3							
	Totals		21-59	5-14	12-15	13	21	34	16	59	12	24	0	11	200
	3FG %: 2-3 66.7% FT %: 4-4 100.0%	4-11 0-2 1-2	36.4% 0.0% 50.0%	3rd: 4-13 1-2 3-5		4th:	5-2 2-7 4-4	22	5.0% 5.6% 5.0%		e: 21 5- 12-	59	35.6% 35.7% 80.0%	1	Deadb
	3FG %: 2-3 66.7%	0-2	36.4%	3rd: 4-13 1-2	30.8% 50.0%		2-7	22 22 100	5.0%		e: 21- 5-	59	35.7%	1	Deadb
We	^{3FG %:} 2·3 66.7% FT %: 4·4 100.0% est Virginia 82 ● 7-0	0-2	36.4% 0.0% 50.0%	3rd: 4-13 1-2 3-5 3-Ptr	30.8% 50.0% 60.0%	Reb	2-7 4-4	0 29 28 100 ds	5.0% 5.6% 5.0%	Gam	e: 21 5- 12-	59 14 15	35.7% 80.0%	F	Deadby lebour 2
We	^{3FG %:} 2-3 66.7% FT %: 4-4 100.0% est Virginia 82 ● 7-0 Player	0-2	36.4% 0.0% 50.0%	3rd: 4-13 1-2 3-5	30.8% 50.0% 60.0%	Reb	2-7 4-4	0 29 28 100 ds	5.0% 5.6% 5.0%		e: 21- 5-	59 14 15	35.7% 80.0% Blk	Stl	Deadba tebour 2 Min
We	346 %: 2-3 66.7% FT %: 4-4 100.0% est Virginia 82 • 7-0 Player Muldrow, Teana	0-2 1-2	36.4% 0.0% 50.0% Total FG-FGA	3rd: 4-13 1-2 3-5 3-Ptr FG-FGA	30.8% 50.0% 60.0%	Reb	2-7 4-4 boun <u>Def</u>	ds Tot	.0% .6% .0% PF 2	Gam TP 12	e: 21 5- 12-	59 14 15 <u>TO</u>	35.7% 80.0% Blk 2	Stl	Deadbur 2 Min 32
We	^{3FG %:} 2-3 66.7% FT %: 4-4 100.0% est Virginia 82 ● 7-0 Player	0-2 1-2	^{36,4%} 0.0% 50.0% Total FG-FGA 5-13	3rd: 4-13 1-2 3-5 3-Ptr FG-FGA 0-2	30.8% 50.0% 60.0% FT-FTA 2-5	Reb Off 4	2-7 4-4 ioun Def	22 28 100 ds Tot 10	0% 0.0% 0.0%	Gam TP	e: 21 5- 12- A 3	59 14 15	35.7% 80.0% Blk	Stl	Min 32
W e	396 %: 2.3 66.7% FT %: 4-4 100.0% est Virginia 82 • 7-0 Player Muldrow, Teana Montgomery, Lanay	0-2 1-2 f	36.4% 0.0% 50.0% Total FG-FGA 5-13 6-9	3rd: 4-13 1-2 3-5 3-Ptr FG-FGA 0-2 0-0	30.8% 50.0% 60.0% FT-FTA 2-5 3-4	Reb Off 4 6	2-7 4-4 boun <u>Def</u> 8	ds 10 ds 10 10 10 14 3 2	PF 2	Gam TP 12 15	e: 21 5- 12- A 3 3	59 14 15 TO 5	BIk 2 5	Stl 2	Min 32 31 33
We	3 ⁸⁶ ⁹⁶ : 2-3 66.7% FT ⁹⁶ : 4-4 100.0% est Virginia 82 ● 7-0 <u>Player</u> Muldrow, Teana Montgomery, Lanay Martin, Tynice	0-2 1-2 f c g	36.4% 0.0% 50.0% Total FG-FGA 5-13 6-9 10-20	3rd: 4-13 1-2 3-5 3-Ptr FG-FGA 0-2 0-0 1-6	30.8% 50.0% 60.0% FT-FTA 2-5 3-4 0-1	Ret Off 4 6 0	2-7 4-4 boun Def 6 8 3	ds 10 10 10 10 14 3	PF 2 1 2	Gam TP 12 15 21	e: 21- 5-: 12- A 3 3 4	59 14 15 TO 5 5 1	Blk 2 5	Stl 2 2 4	Min 32 31 33 34
We 11 15 05 12 22	396 %; 2-3 66.7% FT%: 4-4 900.0% est Virginia 82 • 7-0 Player Muldrow, Teana Montgomery, Lanay Martin, Tynice Ray, Chania Ray, Chania	0-2 1-2 f c g	^{36,4%} 0.0% 50.0% Total FG-FGA 5-13 6-9 10-20 2-5	3rd: 4-13 1-2 3-5 3-Ptr FG-FGA 0-2 0-0 1-6 2-3	30.8% 50.0% 60.0% FT-FTA 2-5 3-4 0-1 0-0	Ret Off 4 6 0	2-7 4-4 00UR Def 6 8 3 2	ds 10 ds 10 10 10 14 3 2	PF 2 1 2 3	Gam TP 12 15 21 6	A 3 4 8	59 14 15 TO 5 5 1 3	Blk 2 5 1 0	Stl 2 2 4 4	Min 32 31 33 34 25
	360 %: 2.3 66.7% FT %: 4.4 100.0% est Virginia 82 • 7-0 Player Muldrow, Teana Montgomery, Lanay Martin, Tynice Ray, Chania Pardee, Katrina Pardee, Katrina	0-2 1-2 f c g	^{36,4%} 0.0% 50.0% Total FG-FGA 5-13 6-9 10-20 2-5 4-9	3rd: 4-13 1-2 3-5 3-Ptr FG-FGA 0-2 0-0 1-6 2-3 1-3	30.8% 50.0% 60.0% FT-FTA 2-5 3-4 0-1 0-0 0-0	Ret 0ff 4 6 0 1	2-7 4-4 boun Def 6 8 3 2 1	ds Tot 10 14 3 2 10	PF 2 3 0	Gam TP 12 15 21 6 9	A 3 4 0	59 14 15 TO 5 5 1 3 0	Blk 2 5 1 0 0	Stl 2 2 4 4 2	Min 32 31 33 34 25 27
We 33 11 15 05 12 22 02 13	196 st. 23 66.76 FT st. 44 100.06 est Virginia 82 • 7-0 Player Muldrow, Teana Montgomery, Lanay Martin, Tynice Ray, Chania Pardee, Katrina Brewer, Alexis	0-2 1-2 f c g	36.4% 0.0% 50.0% Total FG-FGA 5-13 6-9 10-20 2-5 4-9 4-7	3rd: 4-13 1-2 3-5 3-Ptr FG-FGA 0-2 0-0 1-6 2-3 1-3 1-3	30.8% 50.0% 60.0% FT-FTA 2-5 3-4 0-1 0-0 0-0 4-5	Ret Off 4 6 0 1 1	2-7 4-4 00un Def 6 8 3 2 1 3	ds Tot 10 14 3 2 3	PF 2 1 2 3 0 2	Gam TP 12 15 21 6 9 13	A 3 4 8 0 2	59 14 15 TO 5 5 1 3 0 1	Blk 2 5 1 0 0	Stl 2 2 4 4 2 2	Min 32 31 33 34 25 27 10
We 11 15 05 12 22 02	196 st. 23 56.76 197 st. 44 300.06 est Virginia 82 • 7-0 Player Muldrow, Teana Montgomery, Lanay Martin, Tynice Ray, Chania Pardee, Katrina Brewer, Alexis King, Kristina	0-2 1-2 f c g	36.4% 0.0% 50.0% Total FG-FGA 5-13 6-9 10-20 2-5 4-9 4-7 2-3	3rd: 4-13 1-2 3-5 3-Ptr FG-FGA 0-2 0-0 1-6 2-3 1-3 1-3 0-0	30.8% 50.0% 60.0% FT-FTA 2-5 3-4 0-1 0-0 0-0 4-5 0-2	Ret Off 4 6 0 1 0 1 0 1 0	2-7 4-4 00un Def 6 8 3 2 1 3 1	ds Tot 10 14 3 2 2 10 10 14 3 2 2 3 2	PF 2 1 2 3 0 2 1	Gam TP 12 15 21 6 9 13 4	A 3 4 8 0 2 0	59 14 15 TO 5 5 1 3 0 1 1	Blk Blk 2 5 1 0 0 0 0	Stl 2 2 4 4 2 0	Deadba leboun 2
We 111 15 05 12 22 13 20	196 st. 23 66.76 197 st. 44 300.06 est Virginia 82 • 7-0 Player Muldrow, Teana Montgomery, Lanay Martin, Tynice Ray, Chania Pardee, Katrina Brewer, Alexis King, Kristina Rhodes, Desiree	0-2 1-2 f c g	36.4% 0.0% 50.0% FG-FGA 5-13 6-9 10-20 2-5 4-9 4-7 2-3 0-0	3rd: 4-13 1-2 3-5 3-Ptr FG-FGA 0-2 0-0 1-6 2-3 1-3 1-3 0-0 0-0	30.8% 50.0% 60.0% FT-FTA 2-5 3-4 0-1 0-0 0-0 0-0 0-0 4-5 0-2 1-2	Ret Off 4 6 0 1 1 0 1	2.7 4.4 00000 0000 0000 00000 00000 00000 00000	ds Tot 10 14 3 2 2 10 10 14 3 2 2 3 2 1	PF 2 1 2 3 0 2 1 1 2 1 1 2 1 1 1	Gam TP 12 15 21 6 9 13 4 1	A 3 4 8 0 2 0 0	59 14 15 5 5 5 1 3 0 1 1 0	Blk 2 5 1 0 0 0 0 0 0	Sti 2 2 4 4 2 2 0 0 0	Min 32 31 33 34 25 27 10

e: 1134

Score by periods 1st 2nd 3rd 4th Total Off 2nd Fast T/O Chance Break Bench 6 15 2 35 27 18 14 19 In Paint 8 42 Points HPU 22 9 12 16 59 28 17 18 19 82 Score tied - 0 times. Lead changed - 0 times Last FG - HPU 4th-01:16, WVU 4th-01:24. Largest lead - HPU None, WVU by 25 4th-02:14. HPU led for 00:00. WVU led for 39:25. Game wa

WVU Downs High Point for 7-0 Start

Four Mountaineers eclipsed double-figures with Tynice Martin's 21 points leading the way in the No. 19/23-ranked West Virginia University women's basketball team's 82-59 victory over High Point on Sunday at the WVU Coliseum.

A high-scoring first quarter saw the Mountaineers hold a slight 28-22 edge. The team built its halftime advantage to 45-31. West Virginia led the entire game and stretched its lead to 25 points in the fourth guarter. WVU improved to 7-0, the program's best start since the 2010-11 season, and extended its program-record nonconference win streak at the WVU Coliseum to 28.

Martin made 10-of-20 from the field to finish with 21 points, four assists and four steals. The performance was Martin's third 20-point game of the season and her ninth consecutive game in double-figure scoring.

Lanay Montgomery had a standout performance, registering her second double-double this season and the 11th of her career, with 15 points and 14 rebounds. Montgomery blocked five shots, dished out three assists and snatched two steals in 31 minutes. Teana Muldrow also recorded a double-double with 12 points and 10 rebounds.

Overall, West Virginia made 33-of-66 from the field for 50 percent shooting and held its eighth consecutive opponent to less than 40 percent shooting as High Point shot at a 35.6 percent (21-of-59) clip. From three-point range, WVU connected on 5-of-17 for 29.4 percent compared to HPU's 5-of-14 for 35.7 percent. The Mountaineers matched a season-high with 20 assists.

Defensively, West Virginia netted a season-high 16 steals and blocked eight shots. The Mountaineers converted 24 High Point turnovers into 27 points.

West Virginia opened the game to a 9-3 advantage, capitalizing on four early High Point miscues. The Panthers battled back to trim the game to an 11-9 WVU edge after a 6-2 spurt. A Kristina King layup pushed WVU's lead to 23-10 with 2:11 remaining in the period. HPU closed the period on a 12-5 run to narrow the gap to 28-22.

Ray's three-pointer at 6:30 extended the Mountaineer lead to 14, capping a 9-1 WVU run to open the second quarter. Just a minute later, High Point narrowed the lead to 10 points. However, West Virginia maintained a 14-point cushion with a 45-31 halftime advantage.

Martin and Muldrow combined for 12 of West Virginia's first 14 points in the third quarter. A jumper by Martin with 5:53 remaining pushed the Mountaineer lead to 23. Katrina Pardee's jumper gave WVU a 63-43 edge at the end of three. Pardee would finish with nine points.

WVU scored its first eight points from the free throw line the fourth quarter until a Martin jumper at 5:06. The Mountaineers outpaced HPU 19-16 in the frame.



ALEXIS BREWER

Guard • 5-9 • So. • Buffalo, Ky. • Bardstown

Major: Undergraduate Studies

2016-17 Highlights: Corralled a career-high five defensive rebounds and matched a career best with five rebounds in 19 minutes vs. Charleston Southern (Nov. 12)...Recorded career-high three triples and finished with 13 points in win over Howard (Nov. 15)...Grabbed a rebound in seven minutes vs. Coppin State (Nov. 19)... Matched a career-high with four assists, grabbed three rebounds and connected on two free throws vs. North Carolina A&T...Scored three points and dished out an assist vs. ECU (Nov. 23)... In a career-high 27 minutes played, she tallied six points and grabbed three boards against Auburn (Nov. 24)... Matched a season-high with 13 points and grabbed three rebounds against High Point (Nov. 27).

Alexis Brewer 2016-17 Game-By-Game

				Tota	.	3-Point	ters	Free th	rows		Rebou	nds								
Opponent	Date	gs	min	fg-fga	pct	3fg-fga	pct	ft-fta	pct	off	def	tot	avg	pf	а	t/o	blk	stl	pts	avg
CHARLESTON SOUTHER	R 11-12-16		19	1-4	.250	0-1	.000	0-0	.000	0	5	5	5.0	1	1	1	0	1	2	2.0
HOWARD	11-15-16		18	5-9	.556	3-5	.600	0-0	.000	0	2	2	3.5	2	2	1	0	1	13	7.5
COPPIN STATE	11-19-16		7	0-3	.000	0-2	.000	0-0	.000	0	1	1	2.7	0	0	1	0	0	0	5.0
vs North Carolina A&T	11-22-16		24	0-3	.000	0-1	.000	2-2	1.000	0	3	3	2.8	3	4	2	0	1	2	4.3
vs East Carolina	11-23-16		17	1-2	.500	0-0	.000	1-3	.333	0	0	0	2.2	2	1	2	0	1	3	4.0
vs Auburn	11-24-16		27	2-5	.400	2-3	.667	0-0	.000	1	2	3	2.3	2	2	4	0	1	6	4.3
HIGH POINT	11-27-16		27	4-7	.571	1-3	.333	4-5	.800	0	3	3	2.4	2	2	1	0	2	13	5.6
Totals		0	139	13-33	.394	6-15	.400	7-10	.700	1	16	17	2.4	12	12	12	0	7	39	5.6

Games played: 7 Minutes/game: 19.9 Points/game: 5.6 FG Pct: 39.4 3FG Pct: 40.0 FT Pct: 70.0 Rebounds/game: 2.4 Assists/game: 1.7 Turnovers/game: 1.7 Assist/turnover ratio: 1.0 Steals/game: 1.0

Alexis Brewer Conference Statistical Totals

			Total		3-Point		F-Throws	S		Rebo	unds								Scori	ng
Season	gp-gs	min/avg	fg-fga	pct	fg-fga	pct	ft-fta	pct	off	def	tot	avg	pf	fo	ast	to	blk	stl	pts	avg
2015-16		211/11.7		.410		.379		.688			13		17				3	6		
TOTAL	18-0	211/11.7	16-39	.410	11-29	.379	11-16	.688	4	9	13	0.7	17	0	12	11	- 3	6	54	3.0

Alexis Brewer Career Statistical Totals

			Total		3-Point		F-Throw	s		Rebo	unds								Scori	ng
Season	gp-gs	min/avg	fg-fga	pct	fg-fga	pct	ft-fta	pct	off	def	tot	avg	pf	fo	ast	to	blk	stl	pts	avg
2015-16	34-0	376/11.1	39-91	.429	23-60	.383	31-44	.705	9	25	34	1.0	41	1	25	24	5	12	132	3.9
2016-17	7-0	139/19.9		.394	6-15	.400		.700	-	16	17	2.4	12	0 0	12	12	Ő	7	39	5.6

Brewer's Season Highs

Points 13, 2x, last, High Point (11/27/16)
Minutes 27, 2x, last, High Point (11/27/16)
FGM5, Howard (11/15/16)
FGA9, Howard (11/15/16)
FG% 57.1%, High Point (11/27/16)
3FGM3, Howard (11/15/16)
3FGA5, Howard (11/15/16)
3FG% 66.7%, vs. Auburn (11/24/16)
FTM4, High Point (11/27/16)
FTA5, High Point (11/27/16)
FT% 100.0%, vs. NC A&T (11/22/16)
Rebounds5, Charleston Southern (11/12/16)
Assists4, vs. NC A&T (11/22/16)
Turnovers2, vs. NC A&T (11/22/16)
BlocksN/A
Steals2, High Point (11/27/16)

Brewer's Career Highs

Points14, Delaware State (11/14/15)
Minutes 27, 2x, last, High Point (11/27/16)
FGM6, Delaware State (11/14/15)
FGA9, Howard (11/15/16)
FG%100.0%, 2x, last at OU (1/27/16)
3FGM3, Howard (11/15/16)
3FGA5, Howard (11/15/16)
3FG% 100.0%, 3x, last at OHST (3/20/16)
FTM5, 2x, last, Fairleigh Dickinson (12/6/15)
FTA 6, 3x, last, Baylor (1/30/16)
FT%100.0%, 6x, last vs. NC A&T (11/22/16)
Rebounds5, 2x, last vs. Charleston Southern (11/12/16)
Assists 4, 3x, last, vs. NC A&T (11/22/16)
Turnovers
Blocks1, 5x, last, Baylor (1/30/16)
Steals2, 4x, last, High Point (11/27/16)

19





Guard • 5-8• Jr. • Boca Raton, Fla.• Chipola College

Major: Multidisciplinary Studies

Prior to WVU: National Junior College Athletic Association (NJCAA) Second Team All-American...Tabbed the No. 2 junior college freshman by the Collegiate Girls Basketball Report...Averaged 14.4 points, 3.3 rebounds, 5.8 assists and 2.3 assists per contest...Her 161 assists ranked 15th in the NJCAA, while her 2.0 assist-to-turnover ratio was 35th...Tied for the team lead in points per contest...Shot 43.5 percent from the field and 30.2 percent from behind the three-point line...Reached double-figure scoring in 21 of 28 games...Tallied a game-high 32 points in Chipola's 78-64 upset win over eventual NJCAA National Champion Gulf Coast State on Feb. 6...Edwards dished out 14 assists in a 69-55 win over Northwest Florida State on Jan. 12.

Aisha Edwards 2016-17 Game-By-Game

Edwards' Season Highs

Points	
Minutes	
FGM	
FGA	
FG%	
3FGM	
3FGA	
3FG%	
FTM	
FTA	
FT%	
Rebounds	
Assists	
Turnovers	
Blocks	
Steals	

Edwards' Career Highs

Points
Minutes
FGM
FGA
FG%
3FGM
3FGA
3FG%
FTM
FTA
FT%
Rebounds
Assists
Turnovers
Blocks
Steals

Aisha Edwards Conference Statistical Totals

Aisha Edwards Career Statistical Totals



KRISTINA KING

>;{|[

Forward • 6-3 • Jr. • Mebane, N.C. • Gulf Coast State

Major: Multidisciplinary Studies

2016-17 Highlights: Made her WVU debut vs. Charleston Southern (Nov. 12), scoring eight points and grabbing three rebounds in 19 minutes...Netted 12 points, going 4-of-5 from the field, while grabbing six rebounds in win over Howard (Nov. 15)...Corralled six rebounds, scored five points and snatched two steals againt Coppin State (Nov. 19)... Against North Carolina A&T, she scored eight points and grabbed six rebounds in 18 minutes of action...Scored a season-high 16 points and grabbed eight rebounds in the win over East Carolina (Nov. 23)... Against Auburn (Nov. 24), she scored eight points and grabbed five points and grabbed two rebounds against High Point (Nov. 27).

Kristina King 2016-17 Game-By-Game

			1	Tota	- I	3-Point	ers	Free th	rows		Rebou	nds								
Opponent	Date	gs	min	fg-fga	pct	3fg-fga	pct	ft-fta	pct	off	def	tot	avg	pf	а	t/o	blk	stl	pts	avg
CHARLESTON SOUTHER	11-12-16		19	2-6	.333	0-1	.000	4-8	.500	2	1	3	3.0	4	0	2	0	2	8	8.0
HOWARD	11-15-16		21	4-5	.800	0-0	.000	4-7	.571	4	2	6	4.5	1	0	1	1	2	12	10.0
COPPIN STATE	11-19-16		20	2-7	.286	0-0	.000	1-2	.500	1	5	6	5.0	3	0	3	0	2	5	8.3
vs North Carolina A&T	11-22-16		18	2-7	.286	0-0	.000	4-4	1.000	4	2	6	5.3	3	0	2	0	0	8	8.3
vs East Carolina	11-23-16		24	6-8	.750	0-0	.000	4-5	.800	5	3	8	5.8	2	0	0	0	2	16	9.8
vs Auburn	11-24-16		17	3-4	.750	0-0	.000	2-5	.400	1	4	5	5.7	2	0	2	0	0	8	9.5
HIGH POINT	11-27-16		10	2-3	.667	0-0	.000	0-2	.000	1	1	2	5.1	1	0	1	0	0	4	8.7
Totals		0	129	21-40	.525	0-1	.000	19-33	.576	18	18	36	5.1	16	0	11	1	8	61	8.7

Games played: 7 Minutes/game: 18.4 Points/game: 8.7 FG Pct: 52.5 3FG Pct: 0.0 FT Pct: 57.6 Rebounds/game: 5.1 Turnovers/game: 1.6 Steals/game: 1.1 Blocks/game: 0.1

Kristina King Conference Statistical Totals

Kristina King Career Statistical Totals

			Total	- 1	3-Point	- 1	F-Throw	/S		Rebo	unds								Scori	ng
Season	gp-gs	min/avg	fg-fga	pct	fg-fga	pct	ft-fta	pct	off	def	tot	avg	pf	fo	ast	to	blk	stl	pts	avg
2016-17 TOTAL	7-0 7-0	129/18.4 129/18.4	21-40 21-40	.525 .525		.000 .000	19-33 19-33				36 36									

King's Season Highs

Points 16, vs. East Carolina (11/23/16)
Minutes 24, vs. East Carolina (11/23/16)
FGM 6, vs. East Carolina (11/23/16)
FGA 8, vs. East Carolina (11/23/16)
FG%80.0%, Howard (11/15/16)
3FGMN/A
3FGA1, Charleston Southern (11/12/16)
3FG%N/A
FTM4, 4x, last, vs. East Carolina (11/23/16)
FTA
FT% 100.0%, vs. NC A&T (11/22/16)
Rebounds 8, vs. East Carolina (11/23/16)
AssistsN/A
Turnovers
Blocks1, Howard (11/15/16)
Steals.2, 4x, last, vs. East Carolina (11/23/16)

King's Career Highs

Points 16, vs. East Carolina (11/23/	16)
Minutes 24, vs. East Carolina (11/23/	16)
FGM 6, vs. East Carolina (11/23/-	16)
FGA 8, vs. East Carolina (11/23/-	16)
FG%80.0%, Howard (11/15/-	16)
3FGMN	I/A
3FGA 1, Charleston Southern (11/12/-	16)
3FG%N	I/A
FTM4, 4x, last, vs. East Carolina (11/23/-	16)
FTA	16)
FT% 100.0%, vs. NC A&T (11/22/-	16)
Rebounds 8, vs. East Carolina (11/23/-	16)
AssistsN	I/A
Turnovers	16)
Blocks1, Howard (11/15/-	16)
Steals.2, 4x, last, vs. East Carolina (11/23/-	16)

21





Forward/Guard • 5-11 • So. • San Antonio, Texas • John Paul Stevens

Major: Broadcast Journalism

2016-17 Highlights: Netted a career-high eight points after making 3-of-3 from the field and 1-of-1 from behind the three-point line in a season-opening win over Charleston Southern (Nov. 12)...Scored a field goal in 11 minutes vs. Howard (Nov. 15)... Made a free throw and grabbed a rebound against Coppin State (Nov. 19)...Recorded a steal in six minutes of action vs. North Carolina A&T (Nov. 22)...Grabbed two rebounds in six minutes against East Carolina (Nov. 23)...Saw a minute of action vs. Auburn (Nov. 24) ... Made a free throw and grabbed a rebound in three minutes against High Point (Nov. 27).

Anja Martin 2016-17 Game-By-Game

•				Tota	al	3-Poin	ters	Free th	rows		Rebou	nds								
Opponent	Date	gs	min	fg-fga	pct	3fg-fga	pct	ft-fta	pct	off	def	tot	avg	pf	а	t/o	blk	stl	pts	avg
CHARLESTON SOUTHER	11-12-16		16	3-3	1.000	1-1	1.000	1-2	.500	2	2	4	4.0	3	1	1	0	1	8	8.0
HOWARD	11-15-16		11	1-2	.500	0-1	.000	0-0	.000	1	0	1	2.5	2	0	0	0	0	2	5.0
COPPIN STATE	11-19-16		10	0-0	.000	0-0	.000	1-2	.500	1	0	1	2.0	1	0	0	0	0	1	3.7
vs North Carolina A&T	11-22-16		6	0-1	.000	0-0	.000	0-0	.000	0	0	0	1.5	3	0	0	0	1	0	2.8
vs East Carolina	11-23-16		6	0-0	.000	0-0	.000	0-0	.000	1	1	2	1.6	0	0	1	0	0	0	2.2
vs Auburn	11-24-16		1	0-0	.000	0-0	.000	0-0	.000	0	0	0	1.3	1	0	0	0	0	0	1.8
HIGH POINT	11-27-16		3	0-0	.000	0-0	.000	1-2	.500	1	0	1	1.3	0	0	0	0	0	1	1.7
Totals		0	53	4-6	.667	1-2	.500	3-6	.500	6	3	9	1.3	10	1	2	0	2	12	1.7

Games played: 7 Minutes/game: 7.6 Points/game: 1.7 FG Pct: 66.7 3FG Pct: 50.0 FT Pct: 50.0 Rebounds/game: 1.3 Assists/game: 0.1 Turnovers/game: 0.3 Assist/turnover ratio: 0.5 Steals/game: 0.3

Anja Martin Conference Statistical Totals

-			Total		3-Point		F-Throw	/S		Rebo	unds								Scori	ng
Season	gp-gs	min/avg	fg-fga	pct	fg-fga	pct	ft-fta	pct	off	def	tot	avg	pf	fo	ast	to	blk	stl	pts	avg
2015-16	6-0	12/2.0	0-1	.000	0-0	.000	0-0	.000	0	0	0	0.0	3	0	0	0	0	0	0	0.0
TOTAL	6-0	12/2.0	0-1	.000	0-0	.000	0-0	.000	0	0	0	0.0	3	0	0	0	0	0	0	0.0

Anja Martin Career Statistical Totals

-			Total		3-Point		F-Throw	s		Rebo	unds								Scorir	ng
Season	gp-gs	min/avg	fg-fga	pct	fg-fga	pct	ft-fta	pct	off	def	tot	avg	pf	fo	ast	to	blk	stl	pts	avg
2015-16	14-0	92/6.6	2-20	.100	0-2	.000	3-4	.750	6	3	9	0.6	10	0	2	3	1	1	7	0.5
2016-17	7.0	50/7 0		007							-		4.0	~		~	•	~	40	4 7
2010-17	7-0	53/7.6	4-6	.667	1-2	.500	3-6	.500	6	3	9	1.3	10	0	1	-2	0	- 21	12	1.7

Martin's Season Highs

0
Points 8, Charleston Southern (11/12/16)
Minutes 16, Charleston Southern (11/12/16)
FGM3, Charleston Southern (11/12/16)
FGA3, Charleston Southern (11/12/16)
FG%100.0%, Charleston Southern (11/12/16)
3FGM1, Charleston Southern (11/12/16)
3FGA1, 2x, last, Howard (11/15/16)
3FG% 100.0%, Charleston Southern (11/12/16)
FTM1, 3x, last, High Point (11/27/16)
FTA2, 3x, last, High Point (11/27/16)
FT% 50.0%, 3x, last, High Point (11/27/16)
Rebounds4, Charleston Southern (11/12/16)
Assists 1, Charleston Southern (11/12/16)
Turnovers1, Charleston Southern (11/12/16)
BlocksN/A
Steals1, vs. NC A&T (11/22/16)

Martin's Career Highs

Points 8, Charleston Southern (11/12/16)
Minutes 15, Fairleigh Dickinson (12/6/15)
FGM3, Charleston Southern (11/12/16)
FGA 5, vs. Grand Canyon (11/24/15)
FG% 100.0%, Charleston Southern (11/12/16)
3FGM1, Charleston Southern (11/12/16)
3FGA1, 4x, last, Howard (11/15/16)
3FG% 100.0%, Charleston Southern (11/12/16)
FTM 3, vs. Grand Canyon (11/24/15)
FTA 4, vs. Grand Canyon (11/24/15)
FT%75.0%, vs. Grand Canyon (11/24/15)
Rebounds4, Charleston Southern (11/12/16)
Assists 2, vs. Grand Canyon (11/24/15)
Turnovers 2, vs. Grand Canyon (11/24/15)
Blocks1, Coppin State (11/16/15)
Steals 1, 2x, last, vs. NC A&T (11/22/16)



TYNICE MARTIN

};∢∣[

Guard • 5-10 • So. • Atlanta, Ga. • Southwest Atlanta Christian Academy

Major: Multidisciplinary Studies • Co-Captain • Preseason All-Big 12 Honorable Mention

2016-17 Highlights: Tallied 17 points and led the team with three treys in season-opener vs. Charleston Southern (Nov. 12)... Tallied 27 points and set career-highs in free throws made (10) and blocks (2) in WVU's win over Howard (Nov. 15)...In her return to Georgia, she scored a career-best 28 points and went 9-of-9 from the field in the victory over North Carolina A&T...Scored 16 points and grabbed six rebounds in 34 minutes against East Carolina (Nov. 23)...Streak of 30 consecutive free throws lasted from March 18, 2016 (Ohio State) to Nov. 24, 2016 (Auburn)...Led the Mountaineers with 16 points against Auburn (Nov. 24) en route to Savannah Invitational MVP accolades...Connected on a career-high 10 field goals and led WVU with 21 points in the win over High Point (Nov. 27).

Tynice Martin 2016-17 Game-By-Game

				Total		3-Point	lers	Free th	rows		Rebou	nds								
Opponent	Date	gs	min	fg-fga	pct	3fg-fga	pct	ft-fta	pct	off	def	tot	avg	pf	а	t/o	blk	stl	pts	avg
CHARLESTON SOUTHER	11-12-16	*	26	7-13	.538	3-7	.429	0-0	.000	0	3	3	3.0	0	2	1	0	1	17	17.0
HOWARD	11-15-16	*	29	7-14	.500	3-9	.333	10-10	1.000	1	3	4	3.5	3	2	1	2	3	27	22.0
COPPIN STATE	11-19-16	*	33	6-17	.353	1-7	.143	6-6	1.000	1	2	3	3.3	2	2	2	0	3	19	21.0
vs North Carolina A&T	11-22-16	*	35	9-15	.600	1-2	.500	9-9	1.000	0	2	2	3.0	2	3	0	0	2	28	22.8
vs East Carolina	11-23-16	*	34	7-13	.538	0-1	.000	2-2	1.000	0	6	6	3.6	4	2	1	0	2	16	21.4
vs Auburn	11-24-16	*	39	5-14	.357	3-6	.500	3-4	.750	0	2	2	3.3	2	1	2	1	2	16	20.5
HIGH POINT	11-27-16	*	33	10-20	.500	1-6	.167	0-1	.000	0	3	3	3.3	2	4	1	1	4	21	20.6
Totals		7	229	51-106	.481	12-38	.316	30-32	.938	2	21	23	3.3	15	16	8	4	17	144	20.6

Games played: 7 Minutes/game: 32.7 Points/game: 20.6 FG Pct: 48.1 3FG Pct: 31.6 FT Pct: 93.8 Rebounds/game: 3.3 Assists/game: 2.3 Turnovers/game: 1.1 Assist/turnover ratio: 2.0 Steals/game: 2.4 Blocks/game: 0.6

Martin's Season Highs

Points28, vs. NC A&T (11/22/16)
Minutes
FGM10, High Point (11/27/16)
FGA20, High Point (11/27/16)
FG%60.0%, vs. NC A&T (11/22/16)
3FGM3, 3x, last, vs. Auburn (11/24/16)
3FGA9, Howard (11/15/16)
3FG%50.0%, 2x, last, vs. Auburn (11/24/16)
FTM 10, Howard (11/15/16)
FTA10, Howard (11/15/16)
FT% 100.0%, 4x, last, vs. East Carolina (11/23/16)
Rebounds 6, vs. East Carolina (11/23/16)
Assists4, High Point (11/27/16)
Turnovers2, 2x, last, vs. Auburn (11/24/16)
Blocks2, Howard (11/15/16)
Steals4, High Point (11/27/16)

Martin's Career Highs

······································	
Points28, vs. NC A&T (11/22/16	5)
Minutes	5)
FGM10, High Point (11/27/16	5)
FGA20, High Point (11/27/16	5)
FG%75.0%, Oklahoma State (2/27/16	5)
3FGM4, at Kansas State (1/6/16	5)
3FGA9, Howard (11/15/16	5)
3FG% 100.0%, 4x, last, Oklahoma (2/17/16	5)
FTM 10, Howard (11/15/16	5)
FTA10, Howard (11/15/16	5)
FT% 100.0%, 17x, last, vs. ECU (11/23/16	5)
Rebounds 8, 3x last at Ohio State (3/20/1	6
Assists5, Texas Tech (1/9/16	5)
Turnovers4, 2x, last at Oklahoma St (2/13/16	5)
Blocks2, Howard (11/15/16	5)
Steals	5)

Tynice Martin Conference Statistical Totals

			Total		3-Point		F-Throw	/S		Rebo	unds								Scorir	ng
Season	gp-gs	min/avg	fg-fga	pct	fg-fga	pct	ft-fta	pct	off	def	tot	avg	pf	fo	ast	to	blk	stl	pts	avg
2015-16 TOTAL	18-0 18-0	442/24.6 442/24.6	79-208 79-208	.380 .380		.276 .276				37 37	45 45	2.5 2.5					3 3	24 24		

Tynice Martin Career Statistical Totals

			Total		3-Point		F-Throw	s		Rebo	ounds								Scoring
Season	gp-gs	min/avg	fg-fga	pct	fg-fga	pct	ft-fta	pct	off	def	tot	avg	pf	fo	ast	to	blk	stl	pts avg
2015-16 2016-17 TOTAL	35-0 7-7 42-7	828/23.7 229/32.7 1057/25.2	51-106	.403 .481 .422	12-38	.255 .316 .270	30-32	.806 .938 .848	2	21	112 23 135	3.2 3.3 3.2	15	0	16	8	4	17	144 20.6

Martin's 20-Point Games

20......Oklahoma State (2/27/16) 20.....Kansas State (3/5/16) 27.....Howard (11/15/16) 28...vs. North Carolina A&T (11/22/16) 21High Point (11/27/16)







Forward • 6-4• Fr. • Louisville, Ky.• duPont Manual

Major: Multidisciplinary Studies

Prior to WVU: Averaged 9.5 points and 8.9 rebounds and shot 50 percent from the field as a senior...Led the Crimsons to a 21-8 record, a Region 7 title and a Kentucky Sweet 16 appearance....Named to the Louisville Courier Journal's All-State Girls Basketball First Team...Region 7 Player of the Year...Listed as a candidate for the 2016 Miss Kentucky Basketball Award... Tabbed a 2016 Kentucky East-West All-Star..Nominee for the 2016 MCDonald's All-American Game...Suffered a knee injury in the Sweet 16 game versus Murray in spring 2016...As a junior, averaged 10.0 points and 8.6 rebounds...Named second team All-State by the Lexington Herald-Leader in 2015...Garnered 2015 Louisville Courier Journal's Third Team All-State honors... Ranked as the No. 15 best player in her position by ESPN HoopGurlz.

Krystaline McCune 2016-17 Game-By-Game

McCune's Season Highs

F	Points
Ν	/linutes
F	GM
F	GA
F	G%
	FGM
3	FGA
3	FG%
F	ТМ
F	ТА
F	Т%
	lebounds
A	ssists
	urnovers
	Blocks
	Steals

McCune's Career Highs

Points
Minutes
FGM
FGA
FG%
3FGM
3FGA
3FG%
FTM
FTA
FT%
Rebounds
Assists
Turnovers
Blocks
Steals

Krystaline McCune Conference Statistical Totals

Krystaline McCune Career Statistical Totals





Center • 6-5 • Sr. • Pittsburgh, Pa. • Academy of the Holy Cross

Bachelor's: Psychology • Graduate School: Communications Studies • Co-Captain • Preseason All-Big 12 Honorable Mention

2016-17 Highlights: With her 17 points and 18 rebounds against Charleston Southern (Nov. 12), she became the first Mountaineer since Donna Abbott in 1991 to score at least 17 points and grab 18 rebounds...WVU Student-Athlete of the Week (Nov. 14)...Blocked seven shots, scored seven points and collected seven rebounds vs. Coppin State (Nov. 19)...Tallied four points and three rebounds in limited action vs. ECU...Scored the go-ahead layup with 12 seconds remaining against Auburn (Nov. 24), finishing with 13 points, five rebounds and three blocks...Inked a double-double with 15 points and 14 rebounds, while dishing out a career-high three assists and blocking five shots vs. High Point (Nov. 27).

anay Montgomery 2016-17 Game-By-Game.

				Tota	al	3-Point	ers	Free th	rows		Rebou	nds								
Opponent	Date	gs	min	fg-fga	pct	3fg-fga	pct	ft-fta	pct	off	def	tot	avg	pf	а	t/o	blk	stl	pts	avg
CHARLESTON SOUTHER	11-12-16	*	21	7-7	1.000	0-0	.000	3-4	.750	7	11	18	18.0	1	1	4	1	0	17	17.0
HOWARD	11-15-16	*	20	2-10	.200	0-0	.000	3-4	.750	7	6	13	15.5	3	1	3	2	0	7	12.0
COPPIN STATE	11-19-16	*	21	3-5	.600	0-0	.000	1-2	.500	5	2	7	12.7	1	0	2	7	0	7	10.3
vs North Carolina A&T	11-22-16	*	11	1-1	1.000	0-0	.000	2-2	1.000	1	6	7	11.3	4	0	3	3	0	4	8.8
vs East Carolina	11-23-16	*	9	1-3	.333	0-0	.000	2-2	1.000	1	2	3	9.6	4	1	2	0	0	4	7.8
vs Auburn	11-24-16	*	22	6-8	.750	0-0	.000	1-2	.500	2	3	5	8.8	4	1	1	3	0	13	8.7
HIGH POINT	11-27-16	*	31	6-9	.667	0-0	.000	3-4	.750	6	8	14	9.6	1	3	5	5	2	15	9.6
Totals		7	135	26-43	.605	0-0	.000	15-20	.750	29	38	67	9.6	18	7	20	21	2	67	9.6

Games played: 7 Minutes/game: 19.3 Points/game: 9.6 FG Pct: 60.5 FT Pct: 75.0

Rebounds/game: 9.6 Assists/game: 1.0 Turnovers/game: 2.9 Assist/turnover ratio: 0.4 Steals/game: 0.3 Blocks/game: 3.0

Lanay Montgomery Conference Statistical Totals

			Total		3-Point		F-Throw	/S		Rebo	ounds								Scorii	ng
Season	gp-gs	min/avg	fg-fga	pct	fg-fga	pct	ft-fta	pct	off	def	tot	avg	pf	fo	ast	to	blk	stl	pts	avg
2013-14	11-0	30/2.7	2-3	.667	0-0	.000	1-7	.143	3	4	7	0.6	3	0	0	5	1	1	5	0.5
2014-15	18-17	427/23.7	26-63	.413	0-0	.000	10-29	.345	59	79	138	7.7	48	1	5	32	59	12	62	3.4
2015-16	18-18	427/23.7	54-93	.581	0-0	.000	25-34	.735	35	98	133	7.4	48	0	3	43	46	9	133	7.4
TOTAL	47-35	884/18.8	82-159	.516	0-0	.000	36-70	.514	97	181	278	5.9	99	1	8	80	106	22	200	4.3

Lanay Montgomery Career Statistical Totals

			Total		3-Point		F-Throws		Rebounds										Scori	ng
Season	gp-gs	min/avg	fg-fga	pct	fg-fga	pct	ft-fta	pct	off	def	tot	avg	pf	fo	ast	to	blk	stl	pts	avg
2013-14	24-0	139/5.8	14-23	.609	0-0	.000	13-29	.448	16	31	47	2.0	20	0	2	18	10	2	41	1.7
2014-15	38-37	875/23.0	68-140	.486	0-0	.000	20-51	.392	111	183	294	7.7	102	4	8	70	124	28	156	4.1
2015-16	35-35	852/24.3	116-197	.589	0-0	.000	55-81	.679	85	199	284	8.1	90	1	9	78	97	22	287	8.2
2016-17	7-7	135/19.3	26-43	.605	0-0	.000	15-20	.750	29	38	67	9.6	18	0	7	20	21	2	67	9.6
TOTAL	104-79	2001/19.2	224-403	.556	0-0	.000	103-181	.569	241	451	692	6.7	230	5	26	186	252	54	551	5.3

Montgomery's Double-Doubles

10 pts, 12 rebs	Coppin State (12/6/14)	1
15 pts, 14 rebs	vs. Marshall (12/20/14)	1
12 pts, 17 rebs	No. 5 Baylor (1/10/15)	1
12 pts, 18 rebs	Morehead State (12/2/15)	1
13 pts, 12 rebs	vs. Marshall (12/13/15)	I
13 pts, 10 rebs	vs. Indiana (12/21/15)	

14 pts, 17 rebs	Kansas (1/16/16)
17 pts, 10 rebs	at Texas Tech (2/2/16)
15 pts, 15 rebs	Iowa State (2/10/16)
17 pts, 18 rebs Charles	ton Southern (11/12/16)
15 pts, 14 rebs	High Point (11/27/16)

Montgomery's 20-Point Games

Rebounds24, Temple (4/1/15) Turnovers 5, 3x, last, High Point (11/27/16) Steals......3, 4x, last, FDU (12/6/15)

Montgomery's Season Highs Points..... 17, Charleston Southern (11/12/16) FGM......7, Charleston Southern (11/12/16) FGA.....10, Howard (11/15/16) FG%100.0%, 2x, last, vs. NC A&T (11/22/16) 3FGM.....N/A 3FGA.....N/A

3FG%N/A

FTM3, 2x, last, Howard (11/15/16)

FTA 4, 2x, last, Howard (11/15/16)

FT% 100.0%, 2x, last vs. ECU (11/23/16) Rebounds ... 18, Charleston Southern (11/12/16) Turnovers5, High Point (11/27/16) Steals......2, High Point (11/27/16)

Montgomery's Career Highs FGA..... 12, Baylor (1/30/16) FG% ... 100.0, 12x, last, vs. NC A&T (11/22/16) 3FGM.....N/A 3FGA.....N/A 3FG%N/A FTM7, vs. Marshall (12/13/15) FTA 8, 2x, vs. Marshall (12/13/15) FT% 100.0%, 10x, last, vs. ECU (11/23/16)

21 Elon (12/28/15)

(f) WVU Women's Basketball







Forward • 6-1 • So. • East Orange, N.J.• East Orange

Major: Criminology

2016-17 Highlights: Tied for a team-high 17 points and two steals, while corralling seven rebounds in the win over Charleston Southern (Nov. 12)...Led WVU with nine rebounds and scored 15 points against North Carolina A&T (Nov. 22)...Registered her second career double-double with a season-high 21 points and 10 rebounds in the win over ECU (Nov. 23)... Paced the Mountaineers by matching a career-high 14 rebounds and registering eight points in the Savannah Invitational Championship win over Auburn (Nov. 24)...Named to the Savannah Invitational All-Tournament Team...Recorded second double-double of the season with 12 points and 10 rebounds against High Point (Nov. 27).

Teana Muldrow 2016-17 Game-By-Game

				Total		3-Poin	ters	Free th	rows		Rebou	nds								
Opponent	Date	gs	min	fg-fga	pct	3fg-fga	pct	ft-fta	pct	off	def	tot	avg	pf	а	t/o	blk	stl	pts	avg
CHARLESTON SOUTHER	11-12-16	*	23	7-12	.583	2-2	1.000	1-1	1.000	2	5	7	7.0	3	3	1	1	2	17	17.0
HOWARD	11-15-16	*	26	4-10	.400	1-1	1.000	2-2	1.000	3	5	8	7.5	2	4	3	0	3	11	14.0
COPPIN STATE	11-19-16	*	20	5-8	.625	0-1	.000	1-1	1.000	2	5	7	7.3	5	0	3	2	3	11	13.0
vs North Carolina A&T	11-22-16	*	27	4-6	.667	1-1	1.000	6-7	.857	5	4	9	7.8	4	1	2	2	0	15	13.5
vs East Carolina	11-23-16	*	32	8-14	.571	1-3	.333	4-6	.667	3	7	10	8.2	3	0	3	1	3	21	15.0
vs Auburn	11-24-16	*	34	3-14	.214	0-2	.000	2-4	.500	1	13	14	9.2	2	3	2	1	0	8	13.8
HIGH POINT	11-27-16	*	32	5-13	.385	0-2	.000	2-5	.400	4	6	10	9.3	2	3	5	2	2	12	13.6
Totals		7	194	36-77	.468	5-12	.417	18-26	.692	20	45	65	9.3	21	14	19	9	13	95	13.6

Games played: 7 Minutes/game: 27.7 Points/game: 13.6 FG Pct: 46.8 3FG Pct: 41.7 FT Pct: 69.2

Rebounds/game: 9.3 Assists/game: 2.0 Turnovers/game: 2.7 Assist/turnover ratio: 0.7 Steals/game: 1.9 Blocks/game: 1.3

Teana Muldrow Conference Statistical Totals

			Total		3-Point		F-Throw	s		Rebo	ounds								Scori	ng
Season	gp-gs	min/avg	fg-fga	pct	fg-fga	pct	ft-fta	pct	off	def	tot	avg	pf	fo	ast	to	blk	stl	pts	avg
2014-15	18-5	221/12.3	34-109	.312	18-67	.269	7-13	.538	15	42	57	3.2	26	0	13	34	10	6	93	5.2
2015-16	16-1	347/21.7	58-109	.532	20-39	.513	24-42	.571	30	55	85	5.3	46	2	18	34	19	9	160	10.0
TOTAL	34-6	568/16.7	92-218	.422	38-106	.358	31-55	.564	45	97	142	4.2	72	2	31	68	29	15	253	7.4

Teana Muldrow Career Statistical Totals

			Total		3-Point		F-Throw	s		Rebo	ounds								Scor	ing
Season	gp-gs	min/avg	fg-fga	pct	fg-fga	pct	ft-fta	pct	off	def	tot	avg	pf	fo	ast	to	blk	stl	pts	avg
2014-15	38-17	618/16.3	96-277	.347	47-157	.299	23-45	.511	50	107	157	4.1	75	2	29	76	19	22	262	6.9
2015-16	33-1	768/23.3	127-256	.496	39-86	.453	57-88	.648	59	137	196	5.9	93	2	42	70	32	42	350	10.6
2016-17	7-7	194/27.7	36-77	.468	5-12	.417	18-26	.692	20	45	65	9.3	21	1	14	19	9	13	95	13.6
TOTAL	78-25	1580/20.3	259-610	.425	91-255	.357	98-159	.616	129	289	418	5.4	189	5	85	165	60	77	707	9.1

Muldrow's Double-Doubles Muldrow's 20-Point Games

21 pts, 10 rebs.....at TCU (1/24/16) 21 pts, 10 rebs.... vs. East Carolina (11/23/16) 12 pts, 10 rebs.....High Point (11/27/16)

Saint Francis (12/29/14)
Buffalo (3/19/15)
vs. Yale (11/29/15)
at TCU (1/24/16)
TCU (2/24/16)
vs. Auburn (11/24/16)

8	13.8	FG%66.7%, vs. NC A&T (11/22/16)
95		3FGM2, Charleston Southern (11/12/16)
		2ECA 2 vo East Carolina (11/02/16)

3FGA 3, vs. East Carolina (11/23/16)
3FG%.100.0%, 3x, last, vs. NC A&T (11/22/16)
FTM6, vs. NC A&T (11/22/16)
FTA7, vs. NC A&T (11/22/16)
FT% 100.0%, 3x, last, Coppin St. (11/19/16)
Rebounds 14, vs. Auburn (11/24/16)
Assists4, Howard (11/15/16)
Turnovers5, High Point (11/27/16)
Blocks2, 3x, last, High Point (11/27/16))
Steals

Muldrow's Season Highs Points...... 21, vs. East Carolina (11/23/16) FGM...... 8, vs. East Carolina (11/23/16) FGA......14, 2x, last, vs. Auburn (11/24/16)

Muldrow's Career Highs

U
Points 23, Saint Francis (12/29/14)
Minutes
FGM10, 2x, last at TCU (1/24/16)
FGA15, 3x, at Gonzaga (11/22/15)
FG%85.7%, Coppin State (11/16/15)
3FGM6, Seton Hall (11/17/14)
3FGA11, Seton Hall (11/17/14)
3FG%100.0%, 9x, last, vs. NC A&T (11/22/16)
FTM7, vs. Yale (11/29/15)
FTA 11, vs. Yale (11/29/15)
FT% 100.0%, 12x, last, vs. NC A&T (11/22/16)
Rebounds14, 2x, last, vs. Auburn (11/24/16)
Assists4, 3x, Howard (11/15/16)
Turnovers
Blocks3, 4x, last, Kansas State (3/20/16)
Steals4, 2x, last vs. Indiana (12/21/15)



KATRINA PARDEE

Guard • 5-9 • So. • Cedar Park, Texas • Vista Ridge

Major: Exercise Physiology

2016-17 Highlights: Made 3-of-5 from the field and finished with eight points against Charleston Southern (Nov. 12)...Scored four points and collected a steal in the victory over Howard (Nov. 15)...Scored 17 points and grabbed a career-high six rebounds in the win over Coppin State (Nov. 19)...Netted eight points, two rebounds and a career-high two blocks against North Carolina A&T (Nov. 22)...Hit three treys and finished with 10 points in the victory over East Carolina (Nov. 23)...Connected on a three-pointer, while grabbing a rebound and a steal vs. Auburn (Nov. 24)...Netted nine points and matched a career-high with two steals in the win over High Point (Nov. 27).

Katrina Pardee 2016-17 Game-By-Game

				Tota		3-Point	ers	Free th	rows		Rebou	nds								
Opponent	Date	gs	min	fg-fga	pct	3fg-fga	pct	ft-fta	pct	off	def	tot	avg	pf	а	t/o	blk	stl	pts	avg
CHARLESTON SOUTHER	11-12-16	*	16	3-5	.600	2-4	.500	0-0	.000	0	0	0	0.0	4	1	0	0	0	8	8.0
HOWARD	11-15-16	*	20	1-2	.500	0-0	.000	2-4	.500	0	1	1	0.5	3	0	1	0	1	4	6.0
COPPIN STATE	11-19-16	*	29	6-12	.500	3-7	.429	2-2	1.000	0	6	6	2.3	2	2	1	1	0	17	9.7
vs North Carolina A&T	11-22-16	*	21	3-7	.429	2-5	.400	0-0	.000	0	2	2	2.3	1	0	0	2	0	8	9.3
vs East Carolina	11-23-16	*	27	3-9	.333	3-7	.429	1-2	.500	1	1	2	2.2	1	1	1	0	1	10	9.4
vs Auburn	11-24-16	*	14	1-3	.333	1-2	.500	0-0	.000	0	1	1	2.0	2	0	5	0	1	3	8.3
HIGH POINT	11-27-16	*	25	4-9	.444	1-3	.333	0-0	.000	1	1	2	2.0	0	0	0	0	2	9	8.4
Totals		7	152	21-47	.447	12-28	.429	5-8	.625	2	12	14	2.0	13	4	8	3	5	59	8.4

Games played: 7 Minutes/game: 21.7 Points/game: 8.4 FG Pct: 44.7 3FG Pct: 42.9 FT Pct: 62.5

Rebounds/game: 2.0 Assists/game: 0.6 Turnovers/game: 1.1 Assist/turnover ratio: 0.5 Steals/game: 0.7 Blocks/game: 0.4

Katrina Pardee Conference Statistical Totals

			Total		3-Point		F-Throws	s		Rebo	unds								Scori	ng
Season	gp-gs	min/avg	fg-fga	pct	fg-fga	pct	ft-fta	pct	off	def	tot	avg	pf	fo	ast	to	blk	stl	pts	avg
2015-16	18-18	222/12.3	30-91	.330	14-49	.286	6-6	1.000	11	22	33	1.8	24	1	12	18	0	9	80	4.4
TOTAL	18-18	222/12.3	30-91	.330	14-49	.286	6-6	1.000	11	22	33	1.8	24	1	12	18	0	9	80	4.4

Katrina Pardee Career Statistical Totals

			Total		3-Point	t	F-Throw	s		Rebo	unds								Scori	ng
Season	gp-gs	min/avg	fg-fga	pct	fg-fga	pct	ft-fta	pct	off	def	tot	avg	pf	fo	ast	to	blk	stl	pts	avg
2015-16 2016-17 TOTAL	35-35 7-7 42-42	498/14.2 152/21.7 650/15.5	21-47	.333 .447 .353	12-28	.287 .429 .311	5-8	.857 .625 .793	2	48 12 60	68 14 82	1.9 2.0 2.0	13	0	4		3		59	8.4

Pardee's Season Highs

•
Points 17, Coppin St. (11/19/16)
Minutes
FGM6, Coppin St. (11/19/16)
FGA 12, Coppin St. (11/19/16)
FG% 60.0%, Charleston Southern (11/12/16)
3FGM.3, 2x, last, vs. East Carolina (11/23/16)
3FGA7, 2x, last, vs. East Carolina (11/23/16)
3FG%50.0%, 2x, last, vs. Auburn (11/24/16)
FTM2, 2x, last, Coppin St. (11/19/16)
FTA4, Howard (11/15/16)
FT%100.0%, Coppin St. (11/19/16)
Rebounds 6, Coppin St. (11/19/16)
Assists 2, Coppin St. (11/19/16)
Turnovers
Blocks2, vs. NC A&T (11/22/16)
Steals2, High Point (11/27/16)

Pardee's Career Highs

Points19, Fairleigh Dickinson (12/6/15)
Minutes
FGM7, Fairleigh Dickinson (12/6/15)
FGA14, 2x, last, FDU (12/6/15)
FG%80.0%, at Kansas (1/3/16)
3FGM4, 2x, last at lowa State (12/21/15)
3FGA9, Delaware State (11/14/15)
3FG% 66.7%, vs. Grand Canyon (11/24/15)
FTM 2, 10x, last, vs. Coppin St. (11/19/16)
FTA4, Howard (11/15/16)
FT%100.0%, 8x, last, Coppin St. (11/19/16)
Rebounds 6, Coppin St. (11/19/16)
Assists 4, Longwood (12/16/15)
Turnovers5, vs. Auburn (11/24/16)
Blocks2, vs. NC A&T (11/22/16)
Steals2, 2x, last, High Point (11/27/16)





Guard • 5-8 • Jr. • Alexandria, Va. • Florida State

Major: Criminology • Co-Captain

2016-17 Highlights: Dished out a personal-best 11 assists and scored six points in the season-opening win over Charleston Southern (Nov. 12)...Registered a career-high 17 points, seven field goals, three treys and five steals in the win over Howard (Nov. 15)...Led the team with eight assists, while grabbing a career-best seven rebounds and scoring seven points in the win over Coppin State (Nov. 19)...Paced the Mountaineers with six assists, scored nine points and corralled four rebounds against North Carolina A&T (Nov. 22)...Distributed four assists, grabbed five rebounds and made two free throws vs. Auburn (Nov. 24)... Led WVU with eight assists, scored six points and grabbed four steals against High Point (Nov. 27).

Chania Ray 2016-17 Game-By-Game

				Tota		3-Point	iers	Free th	rows		Rebou	nds	1							
Opponent	Date	gs	min	fg-fga	pct	3fg-fga	pct	ft-fta	pct	off	def	tot	avg	pf	а	t/o	blk	stl	pts	avg
CHARLESTON SOUTHER	11-12-16	*	33	1-6	.167	0-3	.000	4-6	.667	1	3	4	4.0	2	11	4	0	2	6	6.0
HOWARD	11-15-16	*	36	7-14	.500	3-7	.429	0-0	.000	0	4	4	4.0	1	5	3	0	5	17	11.5
COPPIN STATE	11-19-16	*	36	1-5	.200	1-4	.250	4-6	.667	1	6	7	5.0	1	8	3	1	3	7	10.0
vs North Carolina A&T	11-22-16	*	35	3-10	.300	0-2	.000	3-3	1.000	0	4	4	4.8	1	6	7	0	0	9	9.8
vs East Carolina	11-23-16	*	36	3-9	.333	1-5	.200	2-2	1.000	1	4	5	4.8	3	4	4	0	2	9	9.6
vs Auburn	11-24-16	*	39	0-4	.000	0-3	.000	2-2	1.000	0	5	5	4.8	3	4	4	0	0	2	8.3
HIGH POINT	11-27-16	*	34	2-5	.400	2-3	.667	0-0	.000	0	2	2	4.4	3	8	3	0	4	6	8.0
Totals		7	249	17-53	.321	7-27	.259	15-19	.789	3	28	31	4.4	14	46	28	1	16	56	8.0

Games played: 7 Minutes/game: 35.6 Points/game: 8.0 FG Pct: 32.1 3FG Pct: 25.9 FT Pct: 78.9 Rebounds/game: 4.4 Assists/game: 6.6 Turnovers/game: 4.0 Assist/turnover ratio: 1.6 Steals/game: 2.3 Blocks/game: 0.1

Chania Ray Conference Statistical Totals

		1	Total		3-Point		F-Throw	s		Rebo	unds								Scori	ng
Season	gp-gs	min/avg	fg-fga	pct	fg-fga	pct	ft-fta	pct	off	def	tot	avg	pf	fo	ast	to	blk	stl	pts	avg
2015-16 TOTAL		315/17.5 315/17.5		.329 .329		.250 .250						2.0 2.0		1 1			1 1			4.1 4.1

Chania Ray Career Statistical Totals

]	Total		3-Point		F-Throw	s		Rebo	unds								Scori	ng
Season	gp-gs	min/avg	fg-fga	pct	fg-fga	pct	ft-fta	pct	off	def	tot	avg	pf	fo	ast	to	blk	stl	pts	avg
2015-16	25-24	472/18.9	35-115	.304	16-59	.271	29-49	.592	10	39	49	2.0	54	1	56	63	2	22	115	4.6
2016-17	7-7	249/35.6	17-53	.321	7-27	.259	15-19	.789	3	28	31	4.4	14	0	46	28	1	16	56	8.0
TOTAL	32-31	721/22.5	52-168	.310	23-86	.267	44-68	.647	13	67	80	2.5	68	1	102	91	3	38	171	5.3

Ray's Season Highs

1	
	Points17, Howard (11/15/16)
	Minutes
	FGM7, Howard (11/15/16)
	FGA14, Howard (11/15/16)
	FG%50.0%, Howard (11/15/16)
	3FGM3, Howard (11/15/16)
	3FGA7, Howard (11/15/16)
	3FG% 66.7%, High Point (11/27/16)
	FTM4, 2x, last, Coppin St. (11/19/16)
	FTA6, 2x, last, Coppin St. (11/19/16)
	FT% 100.0%, 3x, last vs. Auburn (11/24/16)
	Rebounds
	Assists 11, Charleston Southern (11/12/16)
	Turnovers
	Blocks 1, Coppin St. (11/19/16)
	Steals5, Howard (11/15/16)

Ray's Career Highs

	•
Points	17, Howard (11/15/16)
Minutes36	6, 2x, last, Coppin St. (11/19/16)
FGM	7, Howard (11/15/16)
FGA	14, Howard (11/15/16)
FG% .100.0%	b, 2x, last, Kansas State (2/6/16)
3FGM	3, Howard (11/15/16)
3FGA	7, Howard (11/15/16)
3FG% 10	0.0%, 2x, last vs. Texas (3/6/16)
FTM	
FTA	6, 5x, last, Coppin St. (11/19/16)
FT% 100.0%	6, 6x, last, vs. Auburn (11/24/16)
Rebounds	
Assists 11,	Charleston Southern (11/12/16)
Turnovers	
Blocks1	, 2x, last vs. Princeton (3/18/16)
Steals	5, Howard (11/15/16)
* - WVU career-hig	hs only



DESIREE RHODES

Post • 6-1 • Sr. • Aurora, III. • Wabash Valley College

Major: Sociology and Anthropology

2016-17 Highlights: Grabbed a career-high 12 rebounds and made two free throws in the season-opening win over Charleston Southern (Nov. 12)...Snatched four rebounds, dished out an assist and blocked a shot in 14 minutes vs. Howard (Nov. 15)... Made a field goal, blocked a career-best three shots and grabbed three rebounds vs. Coppin State (Nov. 19)...Registered a career-high six points and grabbed six rebounds vs. North Carolina A&T (Nov. 22)...Corralled five rebounds in the victory over East Carolina (Nov. 23)...Pulled down a rebound in seven minutes against Auburn (Nov. 24)...Made a free throw and pulled down a rebound against High Point (Nov. 27).

Desiree Rhodes 2016-17 Game-By-Game

				Tota	al	3-Point	ers	Free th	rows	-	Rebou	nds								
Opponent	Date	gs	min	fg-fga	pct	3fg-fga	pct	ft-fta	pct	off	def	tot	avg	pf	а	t/o	blk	stl	pts	avg
CHARLESTON SOUTHER	11-12-16		18	0-3	.000	0-1	.000	2-4	.500	3	9	12	12.0	0	0	3	0	1	2	2.0
HOWARD	11-15-16		14	0-1	.000	0-0	.000	0-0	.000	2	2	4	8.0	2	1	3	1	0	0	1.0
COPPIN STATE	11-19-16		15	1-1	1.000	0-0	.000	0-0	.000	1	2	3	6.3	2	1	1	3	0	2	1.3
vs North Carolina A&T	11-22-16		23	3-6	.500	0-0	.000	0-2	.000	2	4	6	6.3	4	0	1	0	1	6	2.5
vs East Carolina	11-23-16		15	0-2	.000	0-0	.000	0-0	.000	2	3	5	6.0	1	0	1	0	0	0	2.0
vs Auburn	11-24-16		7	0-0	.000	0-0	.000	0-0	.000	0	1	1	5.2	3	0	1	0	0	0	1.7
HIGH POINT	11-27-16		5	0-0	.000	0-0	.000	1-2	.500	0	1	1	4.6	1	0	0	0	0	1	1.6
Totals		0	97	4-13	.308	0-1	.000	3-8	.375	10	22	32	4.6	13	2	10	4	2	11	1.6

Games played: 7 Minutes/game: 13.9 Points/game: 1.6 FG Pct: 30.8 3FG Pct: 0.0 FT Pct: 37.5 Rebounds/game: 4.6 Assists/game: 0.3 Turnovers/game: 1.4 Assist/turnover ratio: 0.2 Steals/game: 0.3 Blocks/game: 0.6

Desiree Rhodes Conference Statistical Totals

				-		-		-	_	_	_			_	_	_				
			Total		3-Poin	t	F-Throw	/S		Rebo	unds								Scori	ng
Season	gp-gs	min/avg	fg-fga	pct	fg-fga	pct	ft-fta	pct	off	def	tot	avg	pf	fo	ast	to	blk	stl	pts	avg
2015-16	12-0	85/7.1	5-8	.625	1-1	1.000	1-2	.500	7	16	23	1.9	10	1	2	2	2	4	12	1.0
TOTAL	12-0	85/7.1	5-8	.625	1-1	1.000	1-2	.500	7	16	23	1.9	10	1	2	2	2	4	12	1.0

Desiree Rhodes Career Statistical Totals

			Total		3-Poin	t	F-Throw	s		Rebo	unds								Scori	ng
Season	gp-gs	min/avg	fg-fga	pct	fg-fga	pct	ft-fta	pct	Off	def	tot	avg	pf	fo	ast	to	blk	stl	pts	avg
2015-16	21-0	125/6.0	9-15	.600	1-1	1.000	2-6	.333	11	25	36	1.7	18	1	3	6	4	4	21	1.0
2016-17	7-0	97/13.9	4-13	.308	0-1	.000	3-8	.375	10	22	32	4.6	13	0	2	10	4	2	11	1.6
TOTAL	28-0	222/7.9	13-28	.464	1-2	.500	5-14	.357	21	47	68	2.4	31	1	5	16	8	6	32	1.1

Rhodes' Season Highs

	•
Points	6, NC A&T (11/22/16)
Minutes	23, NC A&T (11/22/16)
FGM	3, NC A&T (11/22/16)
FGA	5, NC A&T (11/22/16)
FG%100.	0%, Coppin St. (11/19/16)
3FGM	N/A
3FGA 1, Charl	eston Southern (11/12/16)
3FG%	N/A
FTM2, Charl	eston Southern (11/12/16)
FTA 4, Charl	eston Southern (11/12/16)
FT% 50.0%, 2x,	last, High Point (11/27/16)
Rebounds 12, Cha	rleston Southern (11/12/16)
Assists1, 2x, las	t, Coppin State (11/19/16)
Turnovers 3, 2	2x, last, Howard (11/15/16)
Blocks	3, Coppin St. (11/19/16)
Steals1, 2	x, last, NC A&T (11/22/16)

Rhodes' Career Highs

J
Points6, NC A&T (11/22/16)
Minutes23, NC A&T (11/22/16)
FGM3, NC A&T (11/22/16)
FGA5, NC A&T (11/22/16)
FG% . 100.0%, 4x, last, Coppin St. (11/19/16)
3FGM 1, at Kansas (1/3/16)
3FGA 1, 2x, last Charleston Southern (11/12/16)
3FG% 100.0%, at Kansas (1/3/16)
FTM2, Charleston Southern (11/12/16)
FTA4, Charleston Southern (11/12/16)
FT% 50.0%, 2x, last, High Point (11/27/16)
Rebounds 12, Charleston Southern (11/12/16)
Assists1, 5x, last, Coppin State (11/19/16)
Turnovers
Blocks
Steals 4, at Kansas (1/3/16)





Forward • 6-6• R-Fr. • Eighty Four, Pa.• Ringgold

Major: Undergraduate Studies 2015-16 Highlights: Redshirted.

Marlena Schmidt 2016-17 Game-By-Game

Marlena Schmidt Conference Statistical Totals

Marlena Schmidt Career Statistical Totals

Schmidt's Season Highs Points..... Minutes..... FGM..... FGA..... FG% 3FGM..... 3FGA..... 3FG% FTM FTA FT%..... Rebounds Assists Turnovers Blocks..... Steals.....

Schmidt's Career Highs

Points
Minutes
FGM
FGA
FG%
3FGM
3FGA
3FG%
FTM
FTA
FT%
Rebounds
Assists
Turnovers
Blocks
Steals





Major: Sport and Exercise Psychology

Prior to WVU: Lettered four years at Lakota West High in Cincinnati, Ohio, under coach Andy Fishman...Rated as a the nation's No. 27 point guard by ESPN HoopGurlz...Finished her high school career with 1,270 points, 400 rebounds, 209 steals and a program-record 268 assists...Guided Lakota West to a 93-13 record during her four years; including a 38-game win streak... Averaged 16.9 points, 5.5 rebounds, 2.5 steals and 2.4 assists per game as a senior...Shot at a 51.6 percent clip from the field and 37.1 percent from behind the three-point line as a senior...Sected as the 2016 Associated Press Ohio co-Player of the Year...Tabbed the 2016 Sportswoman of the Year by the Ohio-Northern Kentucky Women's Sports Association...Selected as the Cincinnati Enquirer's 2016 Girl's Basketball Player of the Year...2016 Greater Miami Conference Player of the Year.

Nia Staples 2016-17 Game-By-Game

Staples' Season Highs

Points
Minutes
FGM
FGA
FG%
3FGM
3FGA
3FG%
FTM
FTA
FT%
Rebounds
Assists
Turnovers
Blocks
Steals

Staples' Career Highs

Points
Minutes
FGM
FGA
FG%
3FGM
3FGA
3FG%
FTM
FTA
FT%
Rebounds
Assists
Turnovers
Blocks
Steals

Nia Staples Conference Statistical Totals

Nia Staples Career Statistical Totals





Guard • 5-9• Fr. • Rochester Hills, Mich. • Centennial (Nev.)

Major: Multidisciplinary Studies

2016-17 Highlights: Connected on a three-pointer and collected a steal in her collegiate debut against Charleston Southern (Nov. 12)...Made two free throws in the win vs. Howard (Nov. 15)...Had a pair of steals in nine minutes of action against Coppin State (Nov. 19)...Did not play against North Carolina A&T (Nov. 22).

Bailey Thomas 2016-17 Game-By-Game

•				Total		3-Point	ers	Free th	rows		Rebou	nds								
Opponent	Date	gs	min	fg-fga	pct	3fg-fga	pct	ft-fta	pct	off	def	tot	avg	pf	а	t/o	blk	stl	pts	avg
CHARLESTON SOUTH	ER 11-12-16		9	1-4	.250	1-3	.333	0-0	.000	1	0	1	1.0	2	0	0	0	1	3	3.0
HOWARD	11-15-16		5	0-0	.000	0-0	.000	2-2	1.000	0	0	0	0.5	0	0	0	0	0	2	2.5
COPPIN STATE	11-19-16		9	0-2	.000	0-2	.000	0-0	.000	0	0	0	0.3	3	0	1	0	2	0	1.7
Totals		0	23	1-6	.167	1-5	.200	2-2	1.000	1	0	1	0.3	5	0	1	0	3	5	1.7

Games played: 3 Minutes/game: 7.7 Points/game: 1.7 FG Pct: 16.7 3FG Pct: 20.0 FT Pct: 100.0

Rebounds/game: 0.3
Turnovers/game: 0.3
Steals/game: 1.0

Thomas' Season Highs

Points 3, Charleston Southern (11/12/16)
Minutes9, 2x, last, Coppin St. (11/19/16)
FGM1, Charleston Southern (11/12/16)
FGA4, Charleston Southern (11/12/16)
FG% 25.0%, Charleston Southern (11/12/16)
3FGM 1, Charleston Southern (11/12/16)
3FGA 3, Charleston Southern (11/12/16)
3FG%33.3%, Charleston Southern (11/12/16)
FTM2, Howard (11/15/16)
FTA2, Howard (11/15/16)
FT% 100.0%. Howard (11/15/16)
Rebounds . 1, Charleston Southern (11/12/16)
AssistsN/A
Turnovers 1, Coppin St. (11/19/16)
BlocksN/A
Steals2, Coppin St. (11/19/16)

Thomas' Career Highs

Points	3, Charleston Southern (11/12/16)
Minutes	9, 2x, last, Coppin St. (11/19/16)
FGM	1, Charleston Southern (11/12/16)
FGA	4, Charleston Southern (11/12/16)
FG%25.0	%, Charleston Southern (11/12/16)
3FGM	1, Charleston Southern (11/12/16)
3FGA	3, Charleston Southern (11/12/16)
3EG% 33 9	3%, Charleston Southern (11/12/16)
01 07000.0	···· (·········· (··········)
FTM	, . , , . , . , . , , . , , .
FTM FTA	
FTM FTA FT%	2, Howard (11/15/16) 2, Howard (11/15/16)
FTM FTA FT% Rebounds .	2, Howard (11/15/16) 2, Howard (11/15/16) 100.0%. Howard (11/15/16)
FTM FTA FT% Rebounds . Assists	2, Howard (11/15/16) 2, Howard (11/15/16) 100.0%. Howard (11/15/16) 1, Charleston Southern (11/12/16)
FTM FTA FT% Rebounds . Assists Turnovers	2, Howard (11/15/16) 2, Howard (11/15/16) 100.0%. Howard (11/15/16) 1, Charleston Southern (11/12/16) N/A
FTM FTA FT% Rebounds . Assists Turnovers Blocks	2, Howard (11/15/16) 2, Howard (11/15/16) 100.0%. Howard (11/15/16) 1, Charleston Southern (11/12/16) N/A N/A

Bailey Thomas Conference Statistical Totals

Bailey Thomas Career Statistical Totals

			Total		3-Point		F-Throv	VS		Rebo	unds								Scori	ng
Season	gp-gs	min/avg	fg-fga	pct	fg-fga	pct	ft-fta	pct	off	def	tot	avg	pf	fo	ast	to	blk	stl	pts	avg
2016-17	3-0	23/7.7	1-6	.167	1-5	.200	2-2	1.000	1	0	1	0.3	5	0	0	1	0	3	5	1.7
TOTAL	3-0	23/7.7	1-6	.167	1-5	.200	2-2	1.000	1	0	1	0.3	5	0	0	1	0	3	5	1.7

2016	T VIRGINIA MOUNTAINEERS -17 Record: 7-0, 0-0 BIG 12 kings: 16 (AP)/17 (Coaches)	Tyn KRY LAN TEA CHJ DES Kat	HA Edwards A Martin ice MARTIN STALINE Mc IAY Montgon NA MULDRC INIA Ray IREE Rhodes ina PARDEE Staples	nery W	eye-EE-shul ANN-juh TIE-neece CHRIS-tuh-Jy Luh-NAY tee-AH-nuh sha-NIGH-u DEZ-uh-ray par-DEE NEE-uh	nn mih-CYO	Head Coach: Mike Carey Associate Head Coach: Chester Nichols ON Assistant Coach: Diane Richardson Assistant Coach: Lester Rowe Operations/Asst. to HC: Patrick Biondo Video Coordinator: Craig Carey Coordinator of Player Development: Lauren Reda
WVU Opponer Big 12 Ra NCAA R	ank 3 6 7 6 3 3 7 8	SPG BPG 10.7 6.1 8.4 1.6 2 4 53 20	• The M • Tynice	ountaine Martin	ers have le leads the B	d for 273 ig 12 an	to its best start since the 2010-11 season. :29 and only trailed 1:48 in the first seven games. d is 31st nationally with 20.6 points per game. fense, 7th in scoring defense and 8th in scoring margin.
2	Alexis BREWER Guard, 5-9, So1L Buffalo, Ky./Bardstown	Season 5. Career 4. Season: Pt Career: Pt	2 1.2 s: 13 Reb: s: 14 Reb:	1.7 0.9 5 Ast: 4 5 Ast: 4	4	0 70.0 7 70.4	Matched SH with 13 PTs vs. High Point (Nov. 27) Collected a steal in 6-of-7 GMs this season Tallied 6 PTs in win over Auburn (Nov. 24) Dished out SH 4 ASTs vs. NC A&T Tallied 13 PTs in win over Howard (Nov. 15)
9 4	Nia STAPLES Guard, 5-9, FrHS Cincinnati, Ohio/Lakota West	Season Season: Pt		APG Ast: APG		FT	Averaged 16.9 ppg, 5.5 rpg, 2.5 spg and 2.4 apg at Lakota West '16 AP Ohio co-Player of the Year '16 Sports Woman of the Year by Ohio-Northern Kentucky Women's Sports Association
5	Tynice MARTIN Guard, 5-10, So1L Atlanta, Ga./SW Atlanta Christian Aca.	Season 20 Career 12 Season: Pt Career: Pt	0 3.2 s: 28 Reb: s: 28 Reb:	2.3 1.7 6 Ast: 4 8 Ast: 5	48.1 31.6 42.2 27.0 4 5	6 93.8) 84.8	 Paced WVU with 21 PTs & had SH 4 ASTs vs. HPU Scored double-figures in 15 of last 17 games Led WVU with 16 PTs vs. Auburn (Nov. 24) Savannah Invitational MVP Netted CH 28 pts & SH 6 REBs vs. NC A&T Against HPU, had DBL-DBL of 12 PTs & 10 REBs
<u>9</u> 11	Teana MULDROW Forward, 6-1, Jr2L East Orange, N.J./East Orange	Season 13 Career 9. Season: Pt Career: Pt	1 5.4 s: 21 Reb: s: 23 Reb:	2.0 1.1 14 Ast: 14 Ast:	4	7 69.2 7 61.6	Tied CH 14 REBs & scored 8 PTs vs. Auburn Savannah Invitational All-Tournament Team DBL-DBL of SH 21 PTs/10 REBs vs. ECU Tallied 11 points vs. Coppin State (Nov. 19)
12	Chania RAY Guard, 5-8, Jr1L Alexandria, Va./Florida State	Season 8. Career 5. Season: Pt Career: Pts	3 2.5 s: 17 Reb: :: 17 Reb:	6.6 3.2 7 Ast: 1 7 Ast: 1	1	9 78.9 7 64.7	Paced WVU with 8 ASTs in win over High Point Leads Big 12 with 6.6 APG Tallied 9 PTs against NC A&T and ECU Inked CH 17 PTs vs. Howard (Nov. 15) Netted CH 11 ASTs vs. Charleston Southern
1 3	Kristina KING Forward, 6-3, JrTR Mebane, N.C./Gulf Coast State	Season 8. Season: Pt	s: 16 Reb:	0.0 8 Blk: 1	FG 3FG 66.7 0.0	57.6	Scored 4 PTs and 2 REBs vs. High Point (Nov. 27) Netted 8 PTs and 5 REBs against Auburn (Nov. 24) Had SH's with 16 PTs & 8 REBs vs. ECU '16 WBCA and NJCAA National Player of the Year Big 12 Preseason Newcomer of the Year
14	Bailey THOMAS Guard, 5-9, FrHS Rochester Hills, Mich./Centennial (Nev.)	Season 1. Season: Pt	s: 3 Reb:	0.0 1 Ast: 0	FG 3FG 16.7 20.0	0 100	 Did not play in the last three games Snatched two steals against Coppin St. (Nov. 19) Made two FTs vs. Howard (Nov. 15) Made collegiate debut vs. Charleston Southern (Nov. 12), hitting a trey and grabbing a rebound
<u>15</u>	Lanay MONTGOMERY Center, 6-5, Sr3L Pittsburgh, Pa./Aca. of the Holy Cross	Season 9. Career 5. Season: Pt Career: Pt	3 6.7 s: 17 Reb: <u>s: 21 Reb:</u>	1.0 0.3 18 Blk: 24 Blk:	9		 DBL-DBL with 15 PTs & 14 REBs vs. High Point Scored 13 PTs & grabbed 5 REBs vs. Auburn Led WVU with SH 7 blocks vs. Coppin State First WVU player since 1991 to score 17 PTs and grab 18 REBs in season-opener vs. Charleston So.
20	Desiree RHODES Post, 6-1, Sr1L Aurora, III./Wabash Valley College	PI Season 1.1 Career 1.1 Season: Pt Career: Pt	6 4.6 1 2.4 6:6 Reb:	0.3 0.2 12 Blk:			 Made a FT and REB vs. High Point (Nov. 27) Pulled down 5 REBs vs. ECU (Nov. 23) Netted SH 6 PTs vs. North Carolina A&T Blocked three shots vs. Coppin State (Nov. 19) Tallied CH 12 REBs in win over Charleston So.
22	Katrina PARDEE Guard, 5-9, So1L Cedar Park, Texas/Vista Ridge	PI Season 8.4 Career 6.4 Season: Pt Career: Pt	3 2.0 s: 17 Reb:	0.6 0.8 6 Ast: 2	44.7 42.9 35.5 31.1 2	62.5	Netted 9 PTs, 2 REBs and 2 STLs vs. High Point Scored 10 PTs in 27 MINs vs. ECU (Nov. 23) Tallied 8 PTs and CH 2 BLKs vs. NC A&T (Nov. 22) Netted SH 17 PTs and CH 6 REBs vs. Coppin St. Posted 8 PTs in win over Charleston Southern
23	Aisha EDWARDS Guard, 5-8, JrTR Boca Raton, Fla./Chipola JC	Pi Season Season: Pt	PG RPG	APG Ast:	FG 3FG	i FT	 NJCAA Second Team All-America Averaged 14.4 ppg, 5.8 apg and 3.3 rpg at Chipola JC Previously played with Miami (Fla.) before playing at Chipola JC in 2015-16
24	Anja MARTIN Forward/Guard, 5-11, So1L San Antonio, Texas/John Paul Stevens	PI Season 1. Career 0. Season: Pt Career: Pt	9 0.9 s: 8 Reb: 4		66.7 50.0 23.1 25.0	50.0	Made a FT and a REB vs. High Point (Nov. 27) Grabbed two REBs vs. ECU (Nov. 23) Had a FG and a REB vs. Howard (Nov. 15) Netted CH 8 PTs and 4 REBs in win over CSU (Nov. 12)
45	Marlena SCHMIDT Forward, 6-6, FrRS Eighty Four, Pa./Ringgold	Pi Season Season: Pt	PG RPG	APG Ast:	FG 3FG	i FT	 Did not play in the first seven games Redshirted during the 2015-16 season Expected to see some minutes at the 5 position
55	Krystaline McCUNE Forward, 6-4, FrHS Louisville, Ky./duPont Manual	1	PG RPG	APG Ast:	FG 3FG	i FT	 Averaged 9.5 points and 8.5 rebounds as a senior at duPont Manual Suffered a knee injury during the Kentucky State Tournament as a senior

2016-17 WVU PHOTO ROSTER

