

Athletic Communications Contact: Russell Luna | Email: russell.luna@mail.wvu.edu | Phone: 304-293-2821 (o) & 304-290-6236 (c) | Twitter: @RDLuna

### 2014-15 SCHEDULE & RESULTS

LL:	23-15
	7-11
	19-4
	2-10
AL:	2-1
Wheeling lequit (avh.)	W 97 40
	W, 87-49 W, 67-42
	W, 89-87
	L, 61-74
	W, 83-39
	W, 67-53
	W, 80-52
	W, 83-43
	W, 79-60
	W, 82-48
	W, 69-56
	L, 54-96
	W, 101-46
	L, 60-71
	L, 55-61
	L, 62-66
	L, 45-55
	W, 61-49
	W, 63-51
	L, 59-65
	L, 57-73
	W, 78-69
	W, 76-71
	L, 43-61
	W, 59-56
	L, 51-79
	L, 46-52
	W, 54-52
	L, 63-73
	W, 76-69/OT
	L, 55-59
	W, 59-40
vs. <sup>#2</sup> Oklahoma <sup>\$</sup> (ROOT SPORTS)	L. 67-55
	W, 84-61
	W, 57-39
Duquesne <sup>#</sup>	W, 60-39
	W, 75-70/OT
Temple <sup>#</sup>	W, 66-58/OT
	L, 60-62
on WNIT (Campus Sites)	
	AL: Wheeling Jesuit (exh.) Eastern Kentucky^ Seton Hall^ at Mississippi State^ (SECN+) Evansville Fairfield at Fairleigh Dickinson Coppin State Duquesne (ROOT SPORTS) IPFW vs. Marshall+ at Ohio State (BTN Plus) Saint Francis (Pa.) at Oklahoma* (FS1) at #3 Texas* (LHN) #5 Baylor* (ROOT SPORTS) Texas Tech* (ROOT SPORTS) at #21/20 Oklahoma State* (FS2) Kansas State* at Kansas* (FSN) at Texas Tech* #24 Oklahoma* TCU* at Iowa State* Kansas* (ROOT SPORTS) at #3 Baylor* (ESPN2) Oklahoma State* Iowa State* (FSN) at TCU* (FSSW Plus) #24 Texas Tech <sup>5</sup> (FCS Central) vs.* <sup>2</sup> Oklahoma <sup>5</sup> (ROOT SPORTS) Buffalo* Hampton* Duquesne* Villanova* Temple* UCLA* (CBS SN)

+ Chesapeake Energy Capital Classic (Charleston, W.Va.)

\* Big 12 Conference Game

\$ Phillips 66 Big 12 Championship (Dallas, Texas)

# Postseason WNIT (Campus Sites) All times Eastern • Dates and times subject to change

#### All times Eastern • Dates and times subject

#### FOLLOW THE MOUNTAINEERS



### 2014-15 FINAL NOTES

WNIT Championship Appearance | 11th Postseason Appearance in 14 Years

#### THE MATCHUP



**MOUNTAINEERS (23-15, 7-11 BIG 12)** 



2015 POSTSEASON

Location:	Morgantown, W.Va.	Regular Season Big 12 Finish:	T-7th Big 12
Enrollment:		Big 12 Record Under Carey:	
Ranking:	NV (AP)/RV (USA TODAY)	Big 12 Championship Finish: (	Quarterfinal Rd.
Head Coach:	Mike Carey	L, 67-55 vs. No. 2 Okl	ahoma (3/7/15)
14th Season at WVU:	297-161 (.648)	Big 12 Championship Record Unde	r Carey: 3-3 (.500)
26th Season Overall:	585-263 (.690)	WVU's Postseason Appearance	s: 14
Scoring Leader:	B. Holmes/18.8	Consecutive Postseason Appea	irances: 6
Rebounding Leader:	L. Montgomery/7.7 rpg	WNIT Finish: Champ	oionship Round
Assists Leader:		L, 62-60 vs	
Steals Leader:	A. Fields/1.8 spg	Overall WNIT Record:	11-5 (.688)
Blocks Leader:	L. Montgomery/3.3 bpg	WNIT Record Under Carey:	10-3 (.769)

#### WVU STARTERS FINAL STATS

P #	Name	Ht.	Yr.	Hometown	PPG	RPG	FG%	3FG%	APG
G 22	Linda STEPNEY	5-7	Sr.	Norfolk, Va.	6.4	4.1	36.7	33.8	4.6
G 23	Bria HOLMES	6-1	Jr.	New Haven, Conn.	18.8	4.4	39.9	24.1	2.8
G 20	Bre McDONALD	6-0	r-So.	Lithonia, Ga.	6.8	3.5	34.5	26.4	1.1
F 5	Averee FIELDS	6-1	Sr.	Murray, Ky.	13.8	6.8	46.2	60.0	2.4
C 15	Lanay MONTGOMERY	6-5	r-So.	Pittsburgh, Pa.	4.1	7.7	48.6	0.0	0.2

WVU BENCH FINAL STATS									
P #	Name	Ht.	Yr.	Hometown	PPG	RPG	FG%	3FG%	APG
F 11	Teana MULDROW	6-1	r-Fr.	East Orange, N.J.	6.9	4.1	34.7	29.9	0.8
G 21	Jessica MORTON	5-10	Jr.	Augusta, Ga.	5.6	2.0	34.5	42.0	0.8
F 32	Crystal <b>LEARY</b>	6-2	Sr.	Norfolk, Va.	3.8	5.1	52.7	0.0	0.3
G 3	Tyara WARREN	5-9	Fr.	Plano, Texas	2.4	1.8	25.9	40.0	0.4
G 0	Dominique SIMPSON	5-8	Fr.	Orlando, Fla.	1.4	1.6	22.9	20.0	0.6
F 4	Kayla <b>MONTGOMERY</b>	6-4	Jr.	Powder Springs, Ga.	0.5	0.9	27.3	0.0	0.1

#### **QUICK HITTERS**

• West Virginia (23-15, 7-12 Big 12) reached the Postseason WNIT Championship game, but fell 62-60 in front of a crowd of 8,658 at the Charleston Civic Center.

• The Mountaineers reeled off five consecutive victories and played in a school-record 38 games for the team's second Postseason WNIT Championship game appearance.

• **Bria Holmes**, All-Big 12 First Team honoree and WBCA All-America Honorable Mention, paced WVU with 716 points (18.8 ppg). Holmes' point total set a new record for a WVU junior and ranked second all-time behind junior **Rosemary Kosiorek**.

Senior Averee Fields, All-Big 12 Honorable Mention, finished second on the team with 13.8 points per game. She became the program's 32nd 1,000-point scorer on March 19 versus Buffalo.
Sophomore Lanay Montgomery led the Big 12 and ranked 10th in the NCAA with 124 blocks. Montgomery's block total was the fourth highest in a single-season.

### **STATISTICAL COMPARISON**

	WVU	OPP
Scoring	2494	2264
Per Game	65.6	59.6
Scoring Margin	+6.1	
Scoring Defense	59.6	65.6
Field Goals-Att	912-2307	805-2193
Field Goal %	395	367
Field Goal Defense	e367	395
3-Pt FG-Att	174-591	192-614
3-Pt FG %	294	313
3-Pt FG Per Game	4.6	5.1
3-Pt FG Defense	313	294
Free Throws	496-744	462-707
FT Percentage	667	653
FT Made Per Game	13.1	12.2
Rebounds	1621	1438
Per Game	42.7	
Margin	+4.8	
Assists		
Per Game	13.1	11.3
Turnovers	578	602
Per Game	15.2	15.8
Margin	+0.6	
Assist/TO Ratio	0.9	0.7
Steals	321	272
Per Game	8.4	7.2
Blocks	242	119
Per Game	6.4	3.1
Win/Loss Streak	L1	W1

### 2014-15 AWARD WINNERS

#### Averee Fields

All-Big 12 Honorable Mention
Postseason WNIT All-Tournament Team
Haier Student-Athlete Achievement Award
Capital One Academic All-America 2nd Team
Capital One Academic All-District First Team
Academic All-Big 12 First Team
Dr. Lage Academic Achievement Award
Allstate Good Works Team Nominee

#### **Bria Holmes**

USA Basketball Team Trials
WBCA All-America Honorable Mention
WBCA All-Region 5
Unanimous All-Big 12 First Team
Waco Tribune-Herald All-Big 12 2nd Team
Postseason WNIT All-Tournament Team
Preseason WNIT All-Tournament Team
Academic All-Big 12 First Team
Big 12 Preseason Player of the Year
Lindy's Preseason All-America First Team
Preseason All-Big 12
John R. Wooden Award Midseason Top-20
Wade Watch List Top 25
No. 16 Player in NCAA by ESPN
WVU NAACP Image Female Athlete of the Year
NCAA Starting Five (Dec. 6, 2014)

#### **Crystal Leary**

Academic All-Big 12 Second Team

#### Lanay Montgomery

Chesapeake Energy Capital Classic MVP

#### **Bre McDonald** Academic All-Big 12 First Team

**Linda Stepney** Academic All-Big 12 Second Team



### 2014-15 NUMERICAL ROSTER AND PRONUNCIATION GUIDE

No. Name	Pronunciation	Pos.	Ht.	Yr.	Hometown	Previous School
0 Dominique Simpson		G	5-8	Fr.	Orlando, Fla.	Jones
3 Tyara Warren	Ty-AIR-uh	G	5-9	Fr.	Plano, Texas	Plano West
4 Kayla Montgomery		F	6-4	Jr.	Powder Springs, Ga.	Gulf Coast State
						Calloway County
11 Teana Muldrow	tee-ANN-uh	F	6-1	r-Fr.	East Orange, N.J.	East Orange
15 Lanay Montgomery	luh-NAY	C	6-5	r-So.	Pittsburgh, Pa.	Academy of the Holy Cross
20 Bre McDonald		G/F	6-0	r-So.	Lithonia, Ga.	Georgia Tech
						Gulf Coast State
22 Linda Stepney	step-KNEE	G	5-7	Sr.	Norfolk, Va.	Lake Taylor
23 Bria Holmes		G	6-1	Jr.	New Haven, Conn.	James Hillhouse
32 Crystal Leary		F	6-2	Sr.	Norfolk, Va.	Lake Taylor
Chania Ray*	sha-NIGH-uh	G	5-8	Fr.	Alexandria, Va.	Florida State
	* - Must sit out 20	14-15	season	due to l	NCAA transfer rules	

#### Head Coach: Mike Carey Associate Head Coach: Chester Nichols 2014-15 SEASON NOTABLES

- West Virginia reached the Postseason WNIT Championship for the second time. The Mountaineers fell to Missouri State in the 2005 title game.
- WVU set a school records in rebounds (1.621) and blocks (242) in its deepest postseason run since 2005.
- Under Mike Carey's tutelage, the Mountaineers have reached postseason play in 11 of his 14 seasons and nine consecutive years. Carey's squads have boasted 20 or more wins nine times.
- WVU reeled off seven consecutive victories from Nov. 26 to Dec. 20. The Mountaineers then would pick up five straight wins in the Postseason WNIT (March 24-April 1).
- The Mountaineers extended their home court winning streak to 16 games this season before it was snapped with a loss to nationally-ranked Baylor on Jan. 10.
- WVU collected three wins over Top 25 programs in 2014-15: No. 21/20 Oklahoma State (Jan. 17), No. 24 Oklahoma (Feb. 24) and No. 24 Texas (March 1).
- Lanay Montgomery recorded 24 rebounds versus Temple for the fourthmost in a single game in program history.
- Montgomery netted eight blocks against the Owls, becoming the first WVU player to ever post at least 24 rebounds and eight blocks in a game.

#### WNIT TIDBITS

- West Virginia made its ninth consecutive postseason appearance and the 14th overall in program history.
- The Mountaineers appeared in the Postseason Women's National Invitation

- Assistant Coaches: Sharrona Reaves, Lester Rowe Tournament (WNIT) for the fourth time and the first since the 2009 season.
- WVU went 1-1 in 2009 falling to St. Bonaventure in the second round.
- In 2005, WVU won four consecutive games to reach the WNIT Championship game, eventually falling 78-70 at Southwest Missouri State.
- WVU reached the WNIT title game for the second time, but fell short in a 62-60 loss to UCLA.
- There were 8,658 fans in attendance at the Charleston Civic Center for the WNIT Championship Game.

#### HOME COURT ADVANTAGE

- West Virginia has won 18 consecutive games inside the Coliseum against nonconference opponents.
- WVU set a school record for most home wins in a single-season at 19. WVU went a perfect 17-0 during the 2009-10 season.
- West Virginia is 90-7 at home against nonconference opponents since 2002.
- West Virginia holds an 9-1 record at home in the Postseason WNIT.

#### **HOLMES WITH MORE HONORS**

- Junior guard Bria Holmes grabbed Women's Basketball Coaches Association (WBCA) All-Region 5 and All-America Honorable Mention.
- The accolade is the first for Holmes. She joins Asya Bussie (2014), Olayinka Sanni (2008) and Meg Bulger (2005) as All-America Honorable Mention selections.
- In May 2015, Holmes was one of 51 athletes to participate in the 2015 USA Basketball Pan American and World University Games Team Trials in Colorado Springs, Colorado.

2014 Big 12 Conference Regular Season Co-Champions | 11 Postseason Appearances in 12 Seasons | 10 21-win Seasons in 13 Years

### **TOP 25 POLLS**

As	sociated Press Poll	(Final)	
	Team	W-L	Pts.
	Connecticut (35)	32-1	875
2.	Notre Dame	31-2	836
	South Carolina	30-2	798
	Maryland	30-2	777
	Baylor	30-3	721
6.	Tennessee	27-5	705
7.	Florida St	29-4	670
	Louisville	25-6	572
9.	Arizona St	27-5	
	Oregon St	26-4	549
	Kentucky	23-9	
12.	Mississippi St	26-6	475
	Princeton	30-0	
	Stanford	24-9	381
15.	North Carolina	24-8	355
16.	Duke	21-10	352
17.	Chattanooga	29-3	297
	lowa	24-7	287
	George Washington	29-3	206
20.	Florida Gulf Coast	30-2	196
21.	Texas A&M	23-9	140
22.	Northwestern	23-8	134
23.	Ohio State	23-10	116
24.	California	23-9	93
25.	South Florida	26-7	71

#### **OTHERS RECEIVING VOTES:** DePaul 46, Rutgers 44, Seton Hall 33, Green Bay 19, Western Kentucky 19, LSU 8, James Madison 7, Syracuse 6, Texas 6, Quinnipiac 4, Wichita St 4, Dayton 3

#### USA Today Coaches' Poll (Final)

	Team	W-L	Pts.
1.	Connecticut (32)	38-1	800
	Notre Dame	36-3	768
	South Carolina	34-3	726
	Maryland	34-3	
5.	Baylor	33-4	641
6.	Tennessee	30-6	637
7.	Florida St	32-5	635
8.	Arizona St	29-6	533
9.	North Carolina	26-9	516
10.	Louisville	27-7	504
11.	lowa	26-8	388
12.	Duke	23-11	382
13.	Oregon St	27-5	371
14.	Stanford	26-10	346
15.	Princeton	31-1	334
16.	Kentucky	24-10	328
17.	Dayton	28-7	318
18.	Mississippi St	27-7	256
19.	Gonzaga	26-8	190
20.	Ohio State	24-11	152
21.	Florida Gulf Coast	31-3	147
22.	Texas	24-11	133
23.	Rutgers	23-10	120
24.	South Florida	27-8	83
25.	George Washington	29-4	77

OTHERS RECEIVING VOTES: Chattanooga 61, DePaul 52, Arkansas-Little Rock 51, Texas A&M 49, Seton Hall 20, Syracuse 17, UCLA 8, Iowa State 8, Oklahoma 7, **West Virginia 7**, California 6, James Madison 4, Western Kentucky 3, Green Bay 3, St. John's 2, Miami (FL) 2, Tulane 1

#### SPORTSMANSHIP

Coach **Mike Carey** asked his players to intentionally foul Villanova senior Emily Leer so that she had an opportunity to reach her 1,000th point before her career concluded. Leer was fouled and hit the front-end of a free throw to score her 1,000th and final career point.

#### **ANOTHER 20-WIN SEASON**

- West Virginia reached its ninth 20-win season under coach Mike Carey and the 13th overall in program history.
- WVU clinched back-to-back 20-win seasons for the first time since the 2010-11/2011-12 campaigns.

### **ALL-BIG 12 HONORS**

- Junior **Bria Holmes** garnered unanimous Phillips 66 All-Big 12 First Team honors for the second consecutive year.
- She is only the third WVU player to grab consecutive First Team All-Conference honors, joining **Liz Repella** (2010-11) and **Rosemary Kosiorek** (1990-92).
- Senior **Averee Fields** was named All-Big 12 Honorable Mention for the first time in her career. Fields was second on the team in scoring (13.8 ppg).

#### HOLMES FINISHES FANATASTIC YEAR

- **Bria Holmes'** 18.8 points per game were second in the Big 12.
- She has scored double-figures in 40 of her last 41 games.
- Her 1,412 career points are 16th at WVU. She is 16 points shy of passing Yolanda Paige for 16th.
- Holmes was named to the Preseason WNIT All-Tournament team, averaging 27.5 points in three games.
- With her 30 points against TCU on Feb. 4, Holmes has reached the 30-point plateau four times in her career.
- Holmes is tied for fourth with four 30-point career games. Her three 30-point games this season are also tied for fourth on WVU's single-season ledger.
- She notched her second career 30-point game with 36 vs. Seton Hall. She recorded the first 35-point game by a WVU player since **Meg Bulger** in 2005.
- Holmes is tied for seventh all-time at WVU, notching 24 20-point games.
- Holmes added her third 30-point game by tallying 32 in the 83-39 win over Evansville.
- With her layup at the 14:50 minute mark in the second half at No. 3 Texas (Jan. 7), Holmes became the 31st West Virginia player to register 1,000-points in a career.
- Her 716 points this season is second all-time at WVU and a record by a Mountaineer junior.
- Holmes is only the fourth player to have 500+ points in two different seasons at WVU.
- Holmes' 18.8 scoring average sits eighth all-time in a single season.

### 

Team	Big 12	Overall
Baylor	16-2	33-4
Oklahoma	13-5	21-12
Texas	9-9	24-11
Oklahoma St	9-9	20-12
lowa State	9-9	18-13
TCU	9-9	18-14
West Virginia	7-11	23-15
Kansas St	7-11	19-14
Kansas	6-12	15-17
Texas Tech	5-13	15-16

### PHILLIPS 66 ALL-BIG 12 AWARDS

Coach of the Year: Kim Mulkey - Baylor Player of the Year: Nina Davis - Baylor Freshman of the Year: Gabbi Ortiz - Oklahoma Newcomer of the Year: Peyton Little - Oklahoma Defensive Player of the Year: Chelsea Prince - TCU Sixth Man Award: Khadijiah Cave - Baylor

#### All-Big 12 First Team

Nina Davis, Baylor
Niya Johnson, Baylor
Nikki Moody, Iowa State
Chelsea Garnder, Kansas
Peyton Little, Oklahoma
Brittney Martin, Oklahoma State
Zahna Medley, TCU
Imani McGee-Stafford, Texas
Amber Battle, Texas Tech
Bria Holmes, West Virginia

#### All-Big 12 Second Team

Breanna Lewis, Kansas State
Gioya Carter, Oklahoma
Kaylon Williams, Oklahoma
Veja Hamilton, TCU
Kelsey Lang, Texas

#### Big 12 All-Defensive Team

Sune Agbuke, Baylor
Breanna Lewis, Kansas State
Sharane Campbell-Olds, Oklahoma
Brittney Martin, Oklahoma State
Chelsea Prince, TCU

#### **Big 12 All-Freshman Team**

Kristy Wallce, Baylor	
Lauren Aldridge, Kansas	
Gabbi Ortiz, Oklahoma	
Ariel Atkins, Texas	
Brooke McCarty, Texas	

Honorable Mention: S. Agbuke (BU), I. Wright (BU), S. Johnson (ISU), B. Williamson (ISU), A. Boyd (KU), N. Knight (KU), A. Woods (KSU), S. Campbell-Olds (OU), L. Donohoe (OSU), L. Jones (OSU), C. Prince (TCU), N. Enemkpali (UT), B. Sanders (UT), A. Fields (WVU)

### **MEDIA INFORMATION**

#### WVU ATHLETIC COMMUNICATIONS

Russell Luna/Associate Director/WBB Contact russell.luna@mail.wvu.edu 304-293-2821 (o) 304-290-6236 (c)

#### CREDENTIALS

Photographers and media members who wish to cover a game at the WVU Coliseum should contact women's basketball contact/associate director of athletic communications Russell Luna at least 24 hours in advance. Credential pickup is located at the Red Gate and opens one hour prior to each game.

#### GAMEDAY

Parking is free and open to the public in the Coliseum parking lot. Parking passes will be provided for only games that coincide with WVU men's basketball games.

The working press area is located on the east side of the main floor at concourse level (22 rows from the playing floor). Press should enter through the Blue Gate with their credentials. Forty-eight seats are available for working media; four television slings are also available. West Virginia grants broadcast rights to the official radio outlet of the visiting team on reciprocal basis.

Accredited photographers may work along the playing floor at both baselines behind the restriction line established by the NCAA. Cutline writers or equipment carriers are not permitted on the playing floor.

The WVU Coliseum also supports wireless internet access. Please see women's basketball contact Russell Luna for login and password information.

Complete statistics are provided to all working media at halftime and postgame. Requested team members and coach Carey will be available for interviews following a 15-minute grace period.

#### **DURING THE WEEK**

Any member of the media wishing to interview a player or member of the coaching staff during the week should contact West Virginia women's basketball contact/associate director of athletic communications Russell Luna at least 24 hours in advance.

Cell phone numbers will not be made available and all WVU student-athletes have been instructed to not conduct interviews without prior approval of the sports communications staff.

#### **BIG 12 MEDIA SERVICES**

The Big 12 Conference maintains its website at Big12Sports.com. Complete information on the league and member schools is available. The site boasts original content from throughout the Conference along with several video broadcasts, including a weekly magazine show - The Big 12 Report.

In women's basketball, scores throughout the league and standings are updated as games are final. Statistics are updated no later than the following morning. Media can access PDF files of the conference release, statistics and women's basketball record book.

Big 12 Contact: Joni Lehman joni@big12sports.com 469-524-1022 (c)

#### FIELDS JOINS 1,000-POINT CLUB

- With her 12 points against Buffalo on March 19, Averee Fields became the 32nd Mountaineer to eclipse 1,000 points. Fields joins teammate **Bria Holmes**, who reached 1,000 points earlier this season.
- Asya Bussie, Christal Caldwell, and Taylor Palmer all reached 1,000 points last year.
- 14 of the 32 1,000-point club members have played under coach Mike Carey.

#### WEST VIRGINIA WINS WHEN...

- West Virginia was 19-2 this season when leading at halftime. The only blemishes were losses at Kansas and Kansas State.
- WVU was 7-1 when having four players reach double figures. The only loss came to Baylor on Jan. 10.
- West Virginia was 16-3 this season when holding opponents to less than 60 points.
- WVU was 12-0 when scoring 70+ points.
  West Virginia was 17-2 when committing
- fewer fouls than its opponents.
  When WVU blocked eight or more shots in a game, the Mountaineers are 11-3.
- West Virginia fought back from doubledigit deficits in two games this season: 17 vs. Iowa State and 14 vs. Texas.

#### **RECORD SETTERS**

- Senior Linda Stepney dished out 457 career assists, which is sixth all-time.
- Stepney's career assist/turnover ratio of 2.1 stands at third all-time in WVU history.
- **Bria Holmes'** 144 made three-pointers are ninth all-time.
- **Averee Fields'** 650 career rebounds are 11th all-time at WVU.
- Fields' 264 career offensive rebounds ranks fifth all-time at WVU, while **Crystal Leary's** 232 sits ninth.
- Lanay Montgomery's 134 blocks in her career are fifth all-time. She is three shy of fourth.

#### **UNIQUE DOUBLE-DIGIT SCORING DUO**

- Bria Holmes and Averee Fields are the only duo in WVU history to have each reached double-figures in 30+ games in a single-season.
- Holmes' 37 double-figure scoring games is a school record, while Fields' 33 was second.

### **TOP-10 PLAYER SINGLE-SEASON RECORDS**

		ILECOILDS
Player	Record	Rank
Holmes	Scoring - 716	2nd
Holmes	Scoring Avg 18.8	9th
Holmes	FGs Made - 267	3rd
Holmes	FGs Attempted - 669	1st
Holmes	3FGs Attempted - 220	6th
Holmes	FTs Made - 129	8th
Holmes	FTs Attempted - 205	8th
Holmes	10-Point Games - 37	1st
Holmes	20-Point Games - 15	T-5th
Holmes	30-Point Games - 4	T-4th
Holmes	Minutes Played - 1,389	1st
Fields	Minutes Played - 1,353	3rd
Fields	10-Point Games - 33	2nd
Montgomery	Rebounds/RPG - 294	7th
Montgomery		
Montgomery	Blocks/BPG - 124/3.26	T-2nd/4th
Stepney	Assists - 175	10th
Stepney	Assist/TO Ratio - 2.97	6th
Stepney	Minutes Played - 1,312	4th

### **MOUNTAINEER SPORTS NETWORK**

#### **RADIO COVERAGE**

The Mountaineer Sports Network from IMG will air every women's basketball game on radio stations throughout West Virginia and on WVUsports.com with announcer Jeff Culhane on the call.



#### JEFF CULHANE, PLAY-BY-PLAY

Culhane joins the Mountaineer family for his second season, following a six-year stint with the Nebraska Husker Sports Network. In his first season as the women's basketball playby-play voice, Culhane is also responsible for the Mountaineer football pre and postgame shows and play-by-play for WVU baseball.

A native of Mitchell, South Dakota, Culhane is a graduate of Dakota Wesleyan University, where he played football and baseball as a two-time NAIA All-America Scholar Athlete.

#### MEG BULGER, ANALYST

Former WVU great Meg Bulger enters her second year as color commentator for the Mountaineer Sports Network from IMG. She donned the Old Gold and Blue during the 2004-06 and 2008 seasons. Bulger ranks fifth all-time on WVU's all-time scoring list with 1,665 points.

After the conclusion of her WVU career, Bulger was drafted by the WNBA's Sacramento Monarchs. As a color analyst, Bulger has worked stints with ESPNU and ROOT SPORTS.

A native of Pittsburgh, Bulger married former professional baseball player Jim Gallagher. The couple have a daughter Nola. The family resides in Durham, North Carolina.

#### RADIO AFFILIATES

Beckley	W228CF-FM	93.5
Beckley	WBKW-AM	1070
Cumberland, Md.	WCBC-AM	1270
Fairmont	WMMN-AM	920
Fairmont	WRLF-FM	94.3
Montgomery	WMON-AM	1340
Morgantown	WZST-FM	100.9
South Charleston	WSCW-AM	1410
St. Albans	WJYP-AM	1300

= 2014 Big 12 Conference Regular Season Co-Champions | 11 Postseason Appearances in 12 Seasons | 10 21-win Seasons in 13 Years

#### WHEN WEST VIRGINIA...

Plays a Home Game:	19-4
Plays a Road Game:	2-10
Plays at a Neutral Site:	2-1
Plays a Big 12 Game:	7-11
Plays a Non-Conference Game:	15-3
Plays on Monday:	2-1
Plays on Tuesday:	2-2
Plays on Wednesday:	6-4
Plays on Thursday:	2-1
Plays on Friday:	1-0
Plays on Saturday:	7-5
Plays on Sunday:	3-2
Wears White Uniforms:	20-3
Wears Navy Uniforms:	2-11
Wears Gold Uniforms:	1-1
Wears Black Uniforms:	0-0
Wins the Tipoff:	18-7
Does Not Win the Tip:	5-8
Is Ahead at Halftime:	19-2
Is Behind at Halftime:	4-13
Is Tied at the Half:	0-0
Plays an Overtime Game:	3-0
Leads by 10 or More Points:	19-2
Trails by 10 or More Points:	2-12
Leads Entering the Final Minute:	18-0
Trails Entering the Final Minute:	4-15
Is Tied Entering the Final Minute:	1-0
Shoots 50% or Better From the Field:	4-0
Shoots Less than 50% From the Field:	19-15
Allows Opp. to shoot 50% or higher:	0-2
Holds Opp. to less than 50%:	23-13
Shoots Higher than Opponent:	20-2
Shoots Lower than Opponent:	3-13
Outrebounds the Opponent:	21-4
Is Outrebounded by the Opponent:	2-10
Has the Same Number of Rebounds:	0-1
Outscores the Opponent's Bench:	13-3
Is Outscored by Opponent's Bench:	9-12
Scored Same Number of Bench Points:	1-0
Makes Mere FTs than Oppenant	20.2
Makes More FTs than Opponent: Makes Less FTs than Opponent:	20-3
Makes Same Number of FTs:	2-0
Commits More Fouls Than Opponent:	6-12
Commits Fewer Fouls Than Opponent: Commits Same Number of Fouls:	16-2
Commits Same Number of Fouls:	1-1
Has More Turnovers than Opponent:	11-8
Has Fewer Turnovers than Opponent:	11-6
Has the Same Number of Turnovers:	1-1
Scores Less than 60 Points:	4-10
Scores 60-69 Points:	7-5
Scores 70-79 Points:	5-0
Scores 80 or more Points:	7-0
	<u> </u>
Holds Opponent to Under 60 Points:	16-3
Allows Opponent 60-69 Points:	4-5
Allows Opponent 70-79 Points:	2-6
Allows Opponent 80 or more points:	1-1
Win-Loss Margin	24
Margin:         1         2-5         6-1011-20         21-30           Record:         0-0         5-3         3-5         7-5         4-1	<u>31+</u> 4-1
<b>Necolu.</b> 0-0 3-3 3-5 7-5 4-1	-+-1

#### **TOP-10 TEAM SINGLE-SEASON RECORDS**

Record	Total	Rank
Scoring	2,494	3rd
FGs Made		4th
FGs Att	2,307	2nd
3FG Made	174	T-7th
3FG Att	591	4th
FT Made		5th
FT Att	744	2nd
REBs	1,621	1st
Off. REBs	583	2nd
Assists	496	7th
Blocks	242	1st

#### **CAREY NEARING ALL-TIME WINS**

- Coach Mike Carey is nearing closer to the school's all-time wins record, which is held by WVU legendary coach Kittie Blakemore.
- Carey (297) is just three victories away from claiming his 300th victory at WVU. He is four wins shy of tying Blakemore for the school record in career triumphs.

#### **FINDING THE BOARDS**

- WVU's 28 offensive rebounds vs. TCU (Feb. 4) were the most since inking 30 in 2011.
- Center Lanay Montgomery's 24 rebounds against Temple on Wednesday were tied for the fourth most in a single game in program history.
- Her nine o-boards vs. Baylor in January were the most since **Korinne Campbell** had nine in 2010.
- Montgomery's 7.7 rebounds and **Averee Fields'** 6.8 rebounds are fifth and seventh, respectively in the Big 12.
- Montgomery and Fields reached doublefigure rebounds in 11 and seven games, respectively.
- WVU's 583 offensive rebounds are second behind 644 set in 1977-78.

#### **BLOCKING HISTORY**

- West Virginia's 242 blocks are the most in school history. With the five deflections against Oklahoma (March 7), the team surpassed a 31-year old record of 207 blocks held by the 1984 team.
- Lanay Montgomery leads the way with 124blocks this season, her mark is third in a single-season. Georgeann Wells ('86) holds the other three records.
- Montgomery's 3.26 bpg was 10th nationally and leads the Big 12.
- WVU was sixth nationally with 6.4 bpg.
- WVU has blocked eight or more shots in 12 games this season, including back-toback-to-back 8+ blocks against Texas Tech, Oklahoma State and Kansas State.
- The 15 team blocks vs. K-State are tied for second most nationally this season.
- Montgomery's five blocks in three consecutive games (Dec. 3-10) is the first for a Mountaineer since Wells achieved that feat in 1986.
- Her nine blocks vs. K-State were the most since Wells did that in 1985 vs. Marshall.
- Montgomery became the only player in program history to record at least 24 rebounds and eight blocks in a single game when she did so against Temple Wednesday.

WVU IN STATISTIC	AL RAN	IKINGS
Category	Big 12	NCAA
Final Stats for 2014-15 S	ieason	
Scoring Offense	6th	145th
Scoring Defense	5th	68th
Scoring Margin	5th	76th
Free Throw Pct.	8th	244th
Field Goal Pct.	8th	187th
Field Goal Pct. Defense	3rd	35th
3-Point FG Made	7th	220th
3-Point FG Pct.	10th	231st
3-Point FG Pct. Defense	5th	166th
Rebounding Margin	4th	49th
Blocked Shots	1st	6th
Assists	8th	155th
Steals	4th	109th
Turnover Margin	7th	143rd
Assist/Turnover Ratio	7th	130th
Individual Top 5 Rankin Scoring Bria Holmes (18.8)	2nd	42nd
Rebounding		
Lanay Montgomery (7.7)	5th	151st
<b>Field Goal Pct.</b> Averee Fields (46.2)	5th	110th
Assists Linda Stepney (4.6)	4th	61st
Free Throw Pct. Averee Fields (77.2)	4th	158th
	401	13011
Steals		
3-Point FG Percentage		
3-Point FG Made		
<b>Blocked Shots</b> Lanay Montgomery (3.26)	) 1st	10th

#### **Assist Turnover/Ratio** Linda Stepney (3.00)

Offensive Rebounds

Lanay Montgomery (2.97) 3rd

**Defensive Rebounds** 

### WVU WBB SUPPORT STAFF

7th

2nd

<b>Director of Operations</b>	Toni Oliverio
Assistant to the HC	Pat Biondo
Graduate Assistant	Liz Repella
<b>Assistant Athletic Trainer</b>	Sam Young
Assistant Strength Coach	Brian Whiting
Sr. Associate AD/SWA	Terri Howes
Program Assistant	Shirley Milush
Office Administrator	Angela Holmes

2014-15 West Virginia Women's Basketball | WVUSports.com | @WVUWBB

#### **SPECIALTY STATS (WVU/OPP)**

	Paint	Off TO	2nd Chance	Fast
				Break
EKU	26/16	12/17	8/5	6/2
SHU	30/30	14/11	12/9	10/8
MSU	28/30	14/26	10/26	15/8
EVAN	48/14	17/7	19/4	16/0
FAIR	28/24	25/15	15/8	6/0
FDU	42/18	28/14	8/8	16/2
CSU	54/18	22/4	14/8	20/2
DUQ	38/16	31/16	15/12	12/4
IPFW	46/20	31/2	12/8	20/2
MAR	36/22	10/19	11/6	2/2
OHST	34/24	12/28	13/13	14/10
SFU	50/20	25/9	8/8	20/2
OU	36/40	16/20	10/9	20/6
TEXAS	20/34	20/14	9/11	10/2
BU	30/34	4/3	13/10	10/6
TTU	24/20	6/9	16/4	6/0
OSU	10/18	12/14	6/11	2/2
K-STAT	E 24/16	12/21	14/7	6/0
KU	26/34	15/7	8/10	4/9
TTU	24/18	17/28	10/12	2/4
OU	26/32	32/19	17/11	8/4
TCU	36/32	10/23	25/18	8/6
ISU	10/16	19/12	5/4	6/2
KU	26/24	16/7	4/6	10/4
BU	24/58	14/18	0/13	4/8
OSU	24/30	14/9	4/7	8/12
ISU	16/20		10/11	8/6
TCU	20/26	19/5	10/4	6/10
UT	32/26	20/8	8/16	10/2
	E 16/20	10/26	14/12	14/4
TTU	24/18	10/8	7/11	8/0
OU	10/26	11/9	10/22	2/0
UB	30/22	17/12	18/10	10/4
HAM	22/16	10/13	7/4	2/0
DUQ	26/14	17/4	10/6	2/2
NOVA	38/28	18/14	18/9	4/0
TU	26/18	8/10	14/7	6/4
UCLA	20/26	12/17	20/10	6/6

#### SCORING BREAKDOWN (WVU/OPP)

	Bench	1st half		Largest Lead
EKU	11/17	30/19	37/23	28/4
SHU	7/3	46/45	43/42	9/4
MSU	7/19	32/35	29/39	7/16
EVAN	26/8	41/22	42/17	44/0
FAIR	17/11	32/11	35/42	26/0
FDU	22/12	40/29	40/23	28/5
CSU	19/15	41/16	42/27	43/2
DUQ	13/17	40/32	39/28	21/2
IPFW	12/23	47/28	35/20	34/0
MAR	16/11	34/18	35/38	22/2
OHST	8/15	29/43	25/53	6/42
SFU	28/13	46/22	55/24	60/0
OU	14/18	32/34/	28/37	4/12
TEXAS	8/21	26/32	29/29	0/14
BU	5/31	26/30	36/36	4/11
TTU	4/6	21/22	24/33	9/18
OSU	8/8	27/23	34/26	15/2
K-STATI	E 24/15	22/25	41/26	18/6
KU	19/22	32/28	27/37	10/8
TTU	8/14	27/29	30/44	1/19
OU	22/18	32/23	46/46	14/1
TCU	12/16	39/27	37/44	15/0
ISU	17/11	20/25	23/36	3/23
KU	9/25	27/15	32/41	12/0
BU	22/32	28/47	23/32	0/35
OSU	15/2	13/23	33/29	1/11
ISU	12/7	26/36	28/16	3/17
TCU	18/22	27/39	36/34	0/19
UT	8/26	25/33	36/28 (15/8	) 8/14
K-STAT		36/29	19/30	14/4
TTU	14/0	27/24	32/16	20/4
OU	6/17	20/34	35/33	0/16
UB	38/18	50/28	34/33	33/0
HAM	5/6	22/15	35/24	18/2
DUQ	17/2	35/21	25/18	22/2
NOVA	12/16	30/27	32/35 (13/8	
TU	5/14	26/31	27/22 (13/5	
UCLA	13/18	28/30	32/32	6/5

#### FIELDS AN ACADEMIC ALL-AMERICAN

- Averee Fields was named to the Capital One Academic All-America Second Team. She was recognized for her strong
- academic and community service work by garnering the Haier Achievement Award.
  As a social work major, Fields held a 3.95
- GPA. She aspires to be a foster parent and help children in need.
- Fields was named a Big 12 Dr. Gerald Lage Academic Achievement Award winner.
- Fields graduated from WVU in May 2015.

#### **CAREY'S HOMECOURT EDGE**

•

- WVU is 375-163 (.696) all-time at the Coliseum.
- WVU is 169-44 (.793) all-time under **Mike Carey**, including a perfect 17-0 in 2010.
- West Virginia's 66-62 loss to No. 5 Baylor on Jan. 10 snapped a 16-game home win streak, which was third all-time at WVU.
- WVU reached double-figure wins at home for the 11th time under Carey.
- With 4,303 at the Texas game on March 1, it was the largest crowd of the season and the 16th largest at WVU.
- WVU has won 18 straight games at the Coliseum against non-conference opponents dating back to last season.
- WVU is 90-7 (.928) at home against nonconference teams since 2002.
- All 20 of West Virginia's top-20 crowds have been under coach Mike Carey.

#### HOME RECORDS UNDER CAREY

2014-15	19-4* (.827)
2013-14	13-2 (.867)
2012-13	9-6 (.600)
2011-12	14-3 (.824)
2010-11	13-3 (.813)
2009-10	17-0 (1.000)
2008-09	11-6 (.647)
2007-08	11-1 (.917)
2006-07	13-1 (.929)
2005-06	7-6 (.538)
2004-05	14-3 (.824)
2003-04	10-2 (.833)
2002-03	9-4 (.692)
2001-02	9-3 (.750)
X HARL I III COLEMNIE CI	

\* - WVU played the 2015 WNIT Championship game at the Charleston Civic Center. The NCAA counted the game as a home contest for WVU.

#### **NON-CONFERENCE TIDBITS**

- West Virginia won the Chesapeake Energy Capital Classic for the 10th consecutive year with a 69-56 win over Marshall.
- Lanay Montgomery etched personalbests with 15 points, 14 rebounds and six blocked shots en route to Most Outstanding Player honors.
- Averee Fields became the first Mountaineer to record a stat line of 21 points, 15 rebounds and five assists.
   WVU reached 100 points for the 19th time
- wvo reached 100 points for the 19th time with a 101-46 win over Saint Francis.
   WVU's 101-46 win over Saint Francis
- WV0's 101-46 win over Saint Francis secured double-digit non-conference wins for the 12th time in 14 seasons under coach Mike Carey.

# TEAM LEADERS Points G Points Holmes, B. 38 716 Fields, A. 38 524 Muldrow, T. 38 262

P/G

18.8

13.8

6.9

	50	202	0.2
Rebounds			
	G	Rebounds	R/G
Montgomery, L.	38	294	7.7
Fields, A.	38	260	6.8
Leary, C.	38	192	5.1
,,			
Assists			
	G	Assists	A/G
Stepney, L.	38	175	4.6
Holmes, B.	38	105	2.8
Fields, A.	38	92	2.4
- · · <b>,</b> ·			
Steals			
	G	Steals	S/G
Fields, A.	38	67	1.8
Holmes, B.	38	58	1.5
Stepney, L.	38	52	1.4

### **GAME FIRSTS**

First Points... Fields (EKU), Muldrow (SHU), Stepney (MSU), Muldrow (EVAN), Muldrow (FAIR), Muldrow (FDU), Holmes (CSU), Muldrow (DUQ), Stepney (IPFW), Fields (MAR), L. Montgomery (OHST), Muldrow (SFU), Holmes (OU), Holmes (Texas), Stepney (BU), Fields (TTU), L. Montgomery (OSU), L. Montgomery (KSU), McDonald (KU), Holmes (TTU), McDonald (OU), McDonald (TCU), Holmes (ISU), Holmes (KU), L. Montgomery (BU), McDonald (OSU), Holmes (ISU), Holmes (TCU), Stepney (UT), Stepney, (KSU), Muldrow (TTU), Fields (OU), Holmes (UB), L. Montgomery (HAM), Holmes (DUQ), McDonald (NOVA), L. Montgomery (TU), Holmes (UCLA).

First Sub.... Leary (EKU), Simpson (SHU), Leary (MSU), McDonald (EVAN), McDonald (FAIR), Leary (FDU), Leary (CSU), McDonald (DUQ), Leary (IPFW), Simpson (MAR), Leary (OHST), Warren (SFU), Warren (OU), McDonald (Texas), McDonald (BU), McDonald (TTU), Muldrow (OSU), Muldrow (KSU), Leary (KU), McDonald (TTU), Morton (OU), Leary (KU), McDonald (TTU), Morton (OU), Leary (TCU), Morton (ISU), Morton (BU), Morton (OSU), Muldrow (ISU), K. Montgomery (TCU), Muldrow (UT), K. Montgomery (KSU), Muldrow (TTU), Leary (OU), Muldrow (UB), Muldrow (HAM), K. Montgomery (DUQ), Muldrow (NOVA), Muldrow (TU), Muldrow (UCLA).

#### IN LOVING MEMORY...



#### **CONFERENCE TOURNAMENT HISTORY**

WVU Big 12 Championship Records

Regular-Season Championships Tournament Championships

Atlantic 10 Tournament Record

Big East Championship Record Big 12 Championship Record Tournament Record under Carey

Consecutive Tournament Games Won Largest Margin of Victory Closest Margin of Victory

Title Game Appearances

Largest Margin of Defeat Closest Margin of Defeat **Overtime Games** 

Semifinal Appearances Overall Record

Tournament History Under Mike Carey
• West Virginia is 15-14 all-time in conference tournament
action under Coach Mike Carey.
• WVU is 5-6 all-time in tournament action as a No. 7-seed.
Year-by-Year Results Since 2002
2002 Piscataway, N.J. (Big EAST Championship)
3/2/02 vs. Syracuse (First Round)L, 60-80
2003 Piscataway, N.J. (Big EAST Championship) 3/2/03 vs. Virginia Tech (First Round)
2004 Hartford, Conn. (Big EAST Championship)
3/6/04 vs. St. John's (First Round)
3/8/04 vs. Rutgers (Semifinals)L, 51-61
2005 Hartford, Conn. (Big EAST Championship)
3/5/05 vs. Pitt (First Round) W, 77-68
3/6/05 vs. Notre Dame (Quarterfinals)L, 59-70
2006 Hartford, Conn. (Big EAST Championship)
3/4/06 vs. Louisville (First Round) W, 54-45
3/5/06 vs. St. John's (Quarterfinals)W, 55-49
3/6/06 vs. Rutgers (Semifinals)W, 56-40
3/7/06 vs. Connecticut (Finals)L, 44-50
2007 Hartford, Conn. (Big EAST Championship)3/4/07vs. Louisville (Quarterfinals)
2008 Hartford, Conn. (Big EAST Championship)
3/9/08 vs. USF (Quarterfinals)W, 64-42
3/10/08 vs. Louisville (Semifinals)L, 60-67
2009 Hartford, Conn. (Big EAST Championship)
3/6/09 vs. Providence (First Round) W, 53-48
3/7/09 vs. DePaul (Quarterfinals)L, 72-75 (ot)
2010 Hartford, Conn. (Big EAST Championship)
3/7/10 vs. DePaul (Quarterfinals)
3/8/10 vs. Rutgers (Semifinals)W, 56-49
3/9/10 vs. Connecticut (Finals)L, 32-60
2011 Hartford, Conn. (Big EAST Championship)
3/4/11 vs. Cincinnati (First Round)W, 66-41
3/5/11 vs. St. John's (Second Round)L, 51-59
2012 Hartford, Conn. (Big EAST Championship)
3/3/12 vs. Syracuse (Second Round)W, 63-48
3/4/12 vs. Georgetown (Quarterfinals)
3/5/12 vs. Notre Dame (Semifinals)L, 45-73
<b>2013 Dallas, Texas (Big 12 Championship)</b> 3/9/13 vs. Oklahoma (Quarterfinals)L, 64-65
2014 Oklahoma City, Okla. (Big 12 Championship)
3/8/14 vs. TCU (Quarterfinals)W, 67-59
3/9/14 vs. Texas (Semifinals)
3/10/14 vs. Baylor (Finals)L, 71-74
2015 Dallas, Texas (Big 12 Championship)
3/6/15 vs. Texas Tech (First Round)
3/7/15 vs. Oklahoma (Quarterfinals)L, 55-67
Big 12 Tournament Record vs. Opponents: Baylor 0-1
Oklahoma 0-2
<u>TCU 1-0</u> Texas 1-0
Texas Tech 1-0
Tournament Records as Seeds:
#1 0-1 #245 5-2
#2 <sup>^s</sup> 5-3 #3 2-2
#3 2-2 #4 4-5
#5* 5-3
#6 2-2

WVO Big 12 Championship Records
Points:
Zop-Three Points Scored by a Player in a Tournament Game           1.         24, Bria Holmes vs. Baylor (3/10/14)           2.         23, Bria Holmes, vs. Texas (3/9/14)           3.         22, Christal Caldwell, vs. Oklahoma (3/9/13)
Top-Three Points Scored by a Player in a Career:1.97, Bria Holmes (2013-present)2.56, Averee Fields (2013-present)3.53, Christal Caldwell (2013-14)
Source         Points Scored by a Player in a Tournament:           1.         54, Bria Holmes (2014)           2.         38, Bria Holmes (2015)           3.         33, Asya Bussie (2014)
Top-Three Points Scored by Team in a Tournament:           1.         205 points (2014)           2.         114 points (2015)           3.         64 points (2013)
Top-Three Points Scored by Team in a Game:           1.         71 points vs. Baylor (3/10/14)           2.         67 points, vs. Texas (3/9/14)           67 points, vs. TCU (3/8/14)
Rebounds:
Top-Three Rebounds by a Player in a Game:1.13, Asya Bussie vs. TCU (3/8/14)2.11, Christal Caldwell vs. Oklahoma, (3/9/13)3.9, Lanay Montgomery vs. Oklahoma, (3/7/15)
Top-Three Rebounds by a Player in a Career:1.29, Averee Fields (2013-present)24, Christal Caldwell (20113-14)2.22, Asya Bussie (2013-14)
Top-Three Rebounds by a Player in a Tournament:1.22, Asya Bussie (2014)2.13, Averee Fields (2013)3.11, Christal Caldwell (2013)
Top-Three Rebounds by a Team in a Tournament:           1.         102 rebounds (2014)           2.         74 rebounds (2015)           3.         45 rebounds (2013)
Top-Three Rebounds by a Team in a Game:           1.         45 rebounds vs. Oklahoma (3/9/13)           2.         42 rebounds vs. Texas Tech (3/6/15)           42 rebounds vs. TCU (3/8/14)
Field Goals:
Top FGM by a Player in a Game: 1. 8, Bria Holmes vs. Baylor (3/10/14) 8, Asya Bussie vs. TCU (3/8/14) 8, Christal Caldwell vs. Oklahoma (3/9/13)
Top FGM by a Player in a Career:           1.         37, Bria Holmes (2013-present)
Top FGM by a Player in a Tournament: 1. 16, Bria Holmes (2014)

Top FGM by a Team in a Tournament: 65 FGM (2014)

Top FGM by a Team in a Game: 24 FGM vs. Baylor (3/10/14) 24 FGM vs. TCU (3/8/14) 1.

#### 3FGM:

Top 3FGM by a Player in a Game: 5, Christal Caldwell vs. Oklahoma (3/9/13)

Top 3FGM by a Player in a Career: 11, Bria Holmes (2013-present) 1

2 (1992 - Atlantic 10, 2014 - Big 12) 1 (1989 - Atlantic 10) 4 (89, 06, 10, 14) 1(83, 84, 85, 86, 89, 90, 91, 93, 95, 04, 06, 07, 10, 12, 14) 30-31 (.492) 12-12 (.500) 15-16 (.484) 3-3 (.500) 15-14 (.517) 4 (1989, first game of '90) 25, 2x, last (66-41) vs. Cincinnati (3/4/11), Big EAST first round 1, (62-61) vs. Massachusetts (3/8/95), A-10 quarterfinals 43, (109-66) vs. Penn State (3/8/91), A-10 semifinals 1, 3x, last (65-64) vs. Oklahoma (3/9/13), Big 12 quarterfinals

2x, last (75-72, OT) vs. DePaul (3/7/09), Big EAST quarterfinals

Top 3FGM by a Player in a Tournament: 6, Bria Holmes (2014) 6, Taylor Palmer (2014)

Top 3FGM by a Team in a Tournament: 13, 3FGM (2014)

Top 3FGM by a Team in a Game: 10, 3FGM vs. Oklahoma (3/9/13)

#### Free Throws Made:

Top Free Throws made by a Player in a Game: 9, Bria Holmes vs. Texas (3/9/14)

Top Free Throws made by a Player in a Career: 24, Bria Holmes (2013-present) 1

Top Free Throws made by a Player in a Tournament: 16, Bria Holmes (2014)

Top Free Throws made by Team in a Tournament: 62 Free Throws (2014)

Top Free Throws made by Team in a Game: 28 Free Throws vs. Texas (3/9/14)

#### Assists:

Top Assists by a Player in a Game:1.7, Linda Stepney vs. Texas Tech (3/6/15) 7, Bria Holmes vs. Oklahoma (3/7/15)

Top Assists by a Player in a Career: 20, Linda Stepney (2013-present)

Top Assists by a Player in a Tournament: 13, Linda Stepney (2015)

Top Assists by Team in a Tournament: 27 Assists (2015)

Top Assists by Team in a Game: 15 Assists vs. Oklahoma (3/9/14)

#### **Blocks:**

Top Blocks by a Player in a Game:1.2, Lanay Montgomery vs. Texas Tech (3/6/15) 2, Averee Fields vs. TCU (3/8/14)

Top Blocks by a Player in a Career: 5. Bria Holmes (2013-present) 4, Averee Fields (2013-present)

Top Blocks by a Player in a Tournament: 3, Averee Fields (2014) 3, Lanay Montgomery (2015)

Top Blocks by Team in a Tournament: 11 Blocks (2015)

Top Blocks by Team in a Game: 6 Blocks vs. Texas Tech (3/6/15)

#### Steals:

 
 Top Steals by a Player in a Game:

 1.
 3, Kayla Montgomery vs. Texas Tech (3/6/15)
 3, Linda Stepney vs. Texas Tech (3/6/15) 3, Asya Bussie vs. Baylor (3/10/14) 3, Asya Bussie vs. Texas (3/10/14)

Top Steals by a Player in a Career: 7, Averee Fields (2013-present)

Top Steals by a Player in a Tournament: 7, Asya Bussie (2014) 1

Top Steals by Team in a Tournament: 19 Steals (2014)

Top Steals by Team in a Game: 12 vs. Texas Tech (3/6/15)

#### 2014-15 West Virginia Women's Basketball | WVUSports.com | @WVUWBB

\* - Won Atlantic 10 Championship ^- Reached Big EAST Championship Finals

#6

#7

#8

#10

#11

#12

#13

2-2

5-6

1-2

1-2

1-2

3-2

0-1

<sup>s</sup> - Reached Big 12 Championship Finals

### WOMEN'S NATIONAL INVITATION TOURNAMENT HISTORY



#### Postseason WNIT Tournament History

• West Virginia is 11-5 overall in the WNIT and 10-3 under coach Mike Carey.

• WVU reached the WNIT finals in 2005, falling to Missouri State.

 The Mountaineers have never lost a WNIT game inside the WVU Coliseum, holding a 9-0 record.

· West Virginia has made two appearances in the WNIT Championship game (2005 and 2015).

• WVU fell 62-60 to UCLA in the 2015 WNIT Postseason Championship game in front of 8,658 fans at the Charleston Civic Center in Charleston, West Virginia.

#### Year-by-Year Results

#### 1985 -- Amarillo, Texas (1-2) 3/21/85 vs. LSU.....L, 57-69 3/22/85 vs. Cal-Fullerton.....L, 71-75 3/23/85 vs. Montana ......W, 62-60 2005 -- At Campus Sites - WNIT Runner-Up (4-1) 3/18/05 Maine (First Round) ..... W, 74-59 3/21/05 St. John's (Second Round) ..... W, 68-63 3/24/05 Wake Forest (Quarterfinals).....W, 65-52 3/28/05 at Kentucky (Semifinals)..... W, 80-75 (2OT) 3/31/05 at Missouri State (Finals).....L, 70-78 2009 -- At Campus Sites - WNIT Second Round (1-1)

3/19/09	Coppin State (First Round)W, 70-40
3/21/09	at St. Bonaventure (Second Round) L, 63-68

#### 2015 -- At Campus Sites - WNIT Runner-Up (5-0)

3/19/15	Buffalo (First Round)	W, 84-61
3/24/15	Hampton (Second Round)	W, 57-39
3/26/15	Duquesne (Third Round)	W, 60-39
3/29/15	Villanova (Quarterfinals)	W, 75-70 (OT)
4/1/15	Temple (Semifinals)	W, 66-58 (OT)
4/4/15	UCLA (Championship)*	L, 62-60

\* - Game played at Charleston Civic Center, counted as home game

#### WNIT Record vs. Opponents:

Buffalo	1-0
Cal-Fullerton	0-1
Coppin State	1-0
Duquesne	1-0
Hampton	1-0
Kentucky	1-0
LSU	0-1
Maine	1-0
Montana	1-0
Missouri State	0-1
Temple	1-0
St. Bonaventure	0-1
St. John's	1-0
Villanova	1-0
UCLA	0-1
Wake Forest	1-0

WNIT Championships Title Game Appearances Quarterfinal Appearances Semifinal Appearances WNIT Appearances Overall Record Tournament Record under Carey Consecutive Tournament Games Won

None 2 (2005, 2015) 2 (2005, 2015) 2(2005, 2015) 4 (1985, 2005, 2009, 2015) 11-5 (.688) 10-3 (.769) 5 (2015)

 Largest Margin of Victory
 2 (62-60), vs. Coppin State (3/19/09), Morgantown, W.Va., WNIT First Round

 Largest Margin of Victory
 2 (62-60), vs. Montana (3/23/85), Amarillo, Texas, WNIT Tournament

 Largest Margin of Defeat
 12 (57-69), vs. LSU (3/21/85), Amarillo, Texas, WNIT Tournament

 Closest Margin of Defeat
 2 (60-62), vs. UCLA (4/4/15), Charleston, W.Va, WNIT Championship

 Overtime Games
 3, last (66-58 - OT), vs. Temple (4/1/15), Morgantown, W.Va, WNIT Semifinals

 \* - The 1985 Postseason WNIT is not operated by the same group or format. The WNIT in present form has been in existence since 1998.

#### Points:

## Top-Three Points Scored by a Player in a Tournament Game: 1. 31, Meg Bulger vs. Kentucky (3/28/05) 2. 27, Liz Repella vs. Coppin State (3/19/09) 3. 24, Yolanda Paige vs. 5L John's (3/21/05)

Top-Three Points Scored by a Player in a Tournament: 106, Averee Fields (2015) 101, Bria Holmes (2015) 2. 3. 103, Meg Bulger (2005)

 
 Top-Three Points Scored by Team in a Tournament:

 1.
 402 points (2015)

 2.
 357 points (2005)
 3. 190 points (1985)

Top-Three Points Scored by Team in a Game:1.84 vs. Buffalo (3/19/15)

80 vs. Kentucky (3/28/05) 75 vs. Villanova (3/29/15)

#### Rebounds:

2. 3.

2.

3.

2. 3

3

2.

#### Top-Three Rebounds by a Player in a Game:

- Hebounds by a Player in a Game:
  24, Lanay Montgomery vs. Temple (4/1/15)
  13, Olivia Bradley vs. LSU (3/21/85)
  12, Averee Fields vs. Villanova (3/29/15)
  12, Chakha Cole vs. Kenucky (3/28/05)
  12, Georgeann Wells vs. Cal-Fullerton (3/22/85)
- Top-Three Rebounds by a Player in a Tournament:

- 56, Lanay Montgomery (2015) 49, Averee Fields (2015)
- 44, Chakhia Cole (2005)

## Top-Three Rebounds by a Team in a Tournament: 1. 282 rebounds (2015) 2. 192 rebounds (2005)

- 101 rebounds (1985)

### Top-Three Rebounds by a Team in a Game1.58 rebounds vs. Temple (4/1/15)

50 rebounds vs. Buffalo (3/19/15) 50 rebounds vs. Kentucky (3/28/05)

#### Field Goals:

- Top-Three FGM by a Player in a Game:
- 11, Meg Bulger vs. Kentucky (3/28/05) 10, Yolanda Paige vs. Southwest Missouri State (3/31/05) 2. 10, Liz Repella vs. Coppin State (3/19/09)

#### Top-Three FGM by a Player in a Tournament:

- 38, Averee Fields (2015) 35, Meg Bulger (2005) 2.
- 3. 34, Bria Holmes (2015)

### Top-Three FGM by a Team in a Game:1.29 FGM vs. Cal-Fullerton (3/22/85)

- 28 FGM vs. Maine (3/18/05)
- 28 FGM vs. Buffalo (3/19/15)

#### 3FGM:

2.

 
 Top-Three 3FGM by a Player in a Game:

 1.
 6, Liz Repella vs. Coppin State (3/19/09)

 5, Teana Muldrow vs. Buffalo (3/19/15)

 5, Takisha Granberry vs. St. Bonaventure (3/21/09)

 5

 5

 6

 7

 6

 6

 7

 7

 7

 7

 7

 7

 7

 7

 7

 7

 7

 7

 8

 7

 8

 7

 8

 8

 8

 9

 9

 9

 9

 9

 9

 9

 9

 9

 9

 9

 9

 9

 9

 9

 9

 9

 9

 9

 9
 5, Sherell Sowho vs. Kentucky (3/28/05) 5, Meg Bulger vs. Maine (3/18/05)

 
 Top-Three
 3FGM by a Player in a Tournament:

 1.
 15, Meg Bulger (2005)

 2.
 10, Yolanda Paige (2005)
 10, Sherell Sowho (2005)

#### Top-Three 3FGM by a Team in a Tournament:

- 36 3FGM (2005) 27 3FGM (2015)
- 2. 3. 15 3FGM (2009)

### Top-Three 3FGM by a Team in a Game: 1. 11, 3FGM vs. Kentucky (3/28/05)

- 10, 3FGM vs. Buffalo (3/19/15) 9, 3FGM vs. Maine (3/18/05) 2. 3.

#### Free Throws Made:

 
 Top-Three Free Throws made by a Player in a Game:

 1.
 12, Yolanda Paige vs. St. John's (3/21/05)
 2.
 8, Georgeann Wells vs. Cal-Fullerton (3/22/85)
 3.
 7, Bria Holmes vs. UCLA (4/4/15)
 7, Chakhia Cole vs. Southwest Missouri State (3/31/05) Top-Three Free Throws made by a Player in a Tournament: 30, Averee Fields (2015) 26, Bria Holmes (2015) 19, Yolando Paige (2005) 2. 
 Top-Three Free Throws made by Team in a Tournament:

 1.
 101 Free Throws (2015)

 2.
 71 Free Throws (2005)

 3.
 26 Free Throws (2009)
 Top-Three Free Throws made by Team in a Game:1.24 Free Throws vs. St. John's (3/21/05)2.22 Free Throws vs. Villanova (3/29/15) 3 21 Free Throws vs. Temple (4/1/15) Assists: 
 Top-Three Assists by a Player in a Game:

 1.
 12, Yolanda Paige vs. Kentucky (3/28/05)

 2.
 11, Ashley Powell vs. St. Bonaventure (3/21/09)
 3 10, Yolanda Paige vs. Southwest Missouri State (3/31/05) Top-Three Assists by a Player in a Tournament: 43, Yolanda Paige (2005) 21, Bria Holmes (2015) 19, Linda Stepney (2015) 3. Top-Three Assists by Team in a Tournament: 81 Assists (2015) 67 Assists (2005) 3. 38 Assists (1985) 
 Top-Three Assists by Team in a Game:

 1.
 23 Assists vs. Buffalo (3/19/15)

 2.
 16 Assists vs. Duquesne (3/26/15)

 16 Assists vs. St. Bonaventure (3/21/09)

 16 Assists vs. Maine (3/18/05)

 16 Assists vs. Montanta (3/23/05)
 Blocks: 
 State
 <th 3, Georgeann Wells vs. Montana (3/23/85) 3, Olivia Bradley vs. LSU (3/21/85) 
 Top-Three Blocks by a Player in a Tournament:

 1.
 17, Lanay Montgomery (2015)

 2.
 9, Bria Holmes (2015)
 2. 3. 4, Sherell Sowho (2005) 4, Chakhia Cole (2005) Top-Three Blocks by Team in a Tournament: 32 Blocks (2015) 17 Blocks (2005) 6 Blocks (2009) 
 Top-Three Blocks by Team in a Game:

 1.
 14 Blocks vs. Temple (4/1/15)

 2.
 6 Blocks vs. St. John's (3/21/05)

 5
 5
 2. 5 Blocks vs. Hampton (3/25/15)

#### Steals:

2

- Top-Three Steals by a Player in a Game:

   1.
   5, Alexis Basil vs. Montana (3/23/85)

   4, Linda Stepney vs. Villanova (3/29/15)

   4, Chakhia Cole vs. Southwest Missouri State (3/31/05)

   4, Dee Davis vs. Cal-Fullerton (3/22/85)

#### Top-Three Steals by a Player in a Tournament:

10. Chakhia Cole (2005 8, Linda Stepney (2015) 8, Meg Bulger (2005) 8, Alexis Basil (1985)

## Top-Three Steals by Team in a Tournament: 1. 42 Steals (2005) 2. 34 Steals (2015)

- 3 26 Steals (1985)
- Top Steals by Team in a Game:

   1.
   14 Steals vs. Cal-Fullerton (3/22/85)

   2.
   12 Steals vs. Montana (3/23/85)

   3.
   10 Steals vs. Southwest Missouri State (3/31/05) 10 Steals vs. Coppin St (3/19/09) 10 Steals vs. Maine (3/18/05)

Produced by CROWN SPORTS	Round 3 Round 2 Round 1 March 25-27 March 21-24 March 18-20	Middle Tenn. 69 Middle Tenn. 70 7 pm CT Thur 3/19 at Middle Tennessee Middlo Tonnessee	at Middle Tennesset Arkansas St. 60 tee	h 48 3/22	Ule Miss 53 Temple 61	Temple 80, OT 2 pm ET Sun 3/22 Temple 67 Penn 65 Penn 56 7 pm ET Thur 3/19	olina 65	NC State 79, OT 4 pm ET Sun 322 Radford 52 at East Carolina ETSU 58	NC State 69 / pm = 1 nut 3/19 NC State 73 NC State 73		Duquesne 39 / princer ree 32+ Richmond 47 at West Virginia West Virginia			Old Dominion 66 7 print of a al of Dominion Virginia 62
BRACKET		Quarterfinals Semifinals March 28-30 April 1-2	Middle Tenn. 57		Temple 58, OT 4 pm CT Sun 329 at Middle Tennessee		Temple 69		West Virginia 60		West Virg. 75, OT	2 pm ET Sun 329 at West Vira 66 OT at West Virginia	-	
<b>STSEASON WNIT BRACKET</b>			2015	WNIT CHAMPIONSHIP 3 p.m. ET Sat. April 4	Charleston Civic Center CBS Sports Network				NCLA	CHAMPIONS	Championship Game Televised on ©CBS SPORTS NETWORK			All game times are according to host school's time zone.
POSTS		Semifinals April 1-2			UCLA 69				UCLA 62			Michiaan 65	n	
2015 Women's National Invitation Tournament	Quarterfinals	March 28-30	Saint Mary's 66		2 pm PT Sun 3/29 at UCLA		UCLA 82				Michigan 69	2 pm CT Sun 3/29 at Southern Miss	Southern Miss 60	
2015 Wome Invitation	Round 3 March 25-27		Zacramento St. 7 pm PT Thur 3/26 at Sacramento State	Saint Mary's		5 pm MT Sun 3/22 Northern Colo. 60 at Northern Colo. South Dakota 58	7 pm PT Thur 3/26 at UCLA	UCLA 74			Michigan 65 7 pm ET Thur 326 at Michigan	Missouri 55	Eastern Mich. 65 7 pm CT Wed 325 at Southern Miss Southern Miss 76	
	Round 2 March 21-24	Eastern Wash. 49	at Sacramento St. Sacramento St 84	Fresno State 64 7 pm PT Mon 3/23 at Saint Mary's	Saint Mary's 83			2 pm PT Sun 3/22 at San Diego	San Diego 58	Michigan 74	╴┍┛╸┍		5 pm 5 pm 2 pm at S	1CU 73 OI
	Round 1 March 18-20	Washington St. 65 7 pm PT Wed 3/18 at Washington St. Eastern Wash. 67		Fresno State 79 7 pm PT Thur 3/19 at Fresno State San Francisco 73 St Mary's 92 OT 6 pm PT Eri 3201	Colorado State 48 Colorado State 48 7 pm MT Thur 3/19		at South Dakota Creighton 58 UCLA 70 7 pm P1 Thur 3/19		6 pm PT Thur 3/19 at San Diego Long Beach St 56	Michigan 72 7 pm ET Wed 3/18 at Michigan Cleveland St. 50	7 pm ET Fri 220 7 pm ET Fri 220 Wright State 64 Kansas State 86 7 nm CT Thur 340	at Kansas State Akron 68 Northern Iowa 61 7 pm CT Thur 3/19 at Northern Iowa Missouri 69	Drake 70 7:05 pm CT Fri 320 and 2746 Eastern Mich. 80 Missouri St. 72 7 Missouri St. 72 7 Missouri St. 72 7 Missouri Stat 8 Southern Miss 7 Pm CT Thur 3/19 7 pm CT Thur 3/19 7 cm CT Thur 3/19 7 cm CT Thur 3/19	StephenF.Aus. 80

### HEAD COACH MIKE CAREY



#### MIKE CAREY Head Coach 14th Season Three-Time Conference

(2003-04 & 2009-10 & 2013-14)

Coach of the Year

### THE MIKE CAREY FILE

Date of Birth: July 4 Hometown: Clarksburg, W.Va. Alma Mater: Salem, 1980

#### **Coaching Career:**

West Virginia University	
women's head coach	2001-present
Salem International/Teikyo	b
men's head coach	1988-2001
Salem	
assistant coach	1987-88
Flemington & Clarksburg L	iberty High.
boy's & girl's head coach	1980-87
Playing Career:	
Four-year letterman at Salen	n 1977-80
WVIAC scoring champion	1978
Salem MVP	1979
WVIAC all-tournament team	1979

-- scored more than 2,000 career points

### **CAREY'S RECORD**

Career Record:	585-263 (.690)/26th year
NCAA D-I Career WBB Record:	297-161 (.648)/14th year
WVU Record:	297-161 (.648)/14th year
Salem Int'l Record:	288-102 (.611)/13 years
Big 12 Reg. Season:	32-22 (.593) /third year
Big 12 Tournament:	3-3 ( .500)/third year
NCAA Record:	6-8 (.429)/8 appearances
WNIT Record:	10-3 (.769)/3 appearances

### CAREY ALL-TIME VS. THE BIG 12 CONFERENCE

Baylor	1-7
Iowa State	5-2
Kansas	4-2
Kansas State	5-1
Oklahoma	4-4
Oklahoma State	4-2
TCU	7-1
Texas	5-3
Texas Tech	3-4

#### WVU BESTS UNDER CAREY

- > Set a single-season record with 19 homes wins in 2014-15 season
- > Named 2014 Big 12 Coach of the Year
- > Defeated No. 6/5 Baylor, 71-69, on March 2, 2014, snapping a 35-game Big 12 win streak on its home court en route to a share of the 2014 Big 12 Conference Regular-Season Title in only second year in the league.
- Has recorded 31 victories over top 25 opponents, including four over top 15 opponents in the 2014 season, a program first.
- > Broke WVU's record for most regular-season wins with 27 in the 2014 season.
- > A school record 30 wins in 2013-14.
- > Set a new women's basketball attendance record at the WVU Coliseum with 13,447 fans in attendance against No. 1 Baylor on March 2, 2013.
- Recorded its biggest upset, defeating second-ranked Notre Dame 65-63 on Feb. 21, 2012 at Purcell Pavilion in front of a sellout crowd on national television. It was the highest-ranked opponent WVU has defeated and first-ever win at Notre Dame.
- > Closed out the 2011-12 season with its field-goal percentage defense ranked No. 3 and scoring defense No. 6 nationally, remaining in the top-10 for the entire season.
- Four consecutive NCAA tournament appearances for first time in program history (2010, 2011, 2012, 2013).
- > Highest preseason ranking in the 2010-11 Associated Press and USA Today/ESPN Coaches' preseason polls at No. 11.
- > Ranking of No. 6 in Coaches' Poll and AP Poll in 2010-11 marked the highest in school history.
- > Recorded the best start to a season in school history (19-0 in 2010-11); matching the longest win streak in school history.
- > The 2010-11 team set a school record for total (49,648) and average (3,103) home attendance; ranking 35th of all NCAA Division I programs and recording the fifthlargest per game increase nationally from the previous season.

- > Best 28-game start in school history (25-3 in 2009-10).
   > Two Big East Championship game appearances (2006 and 2010), a WVU first.
   > Went a perfect 17-0 at home in 2009-10
   > Highest Big East regular-season finish (2nd) in school history with a 13-3 mark in 2009-10
   > Four top four Big East finishes in six years (2006-2012)
  - > Preseason ranked for the first time in the AP (18) and USA Today/ESPN Coaches' (22) Polls (2007-08)
  - > Ranked in Top 20 all season long for first time in school history in 2008
  - Consecutive NCAA tournament appearances for first time in school history (2007-08)
  - > Defeated then-highest ranked team in program history with 63-54 victory over No. 4 Rutgers, Jan. 29, 2008
  - > Defeated then-highest ranked road team in program history with 79-70 victory over No. 5 Louisville, Feb. 7, 2009
  - > Eight 21-win seasons in 11 years (2004, 2005, 2007, 2008, 2010, 2011, 2012, 2014), a school record
  - > First-ever Big East tournament bye after finishing 2007 with 11-5 league mark, good for fourth place
  - > WVU's 11 Big East wins marked a seven-game improvement from 2006 to 2007, the second-best turnaround in league history
  - > Became first No. 12 seed in 24-year history of Big East women's basketball to win a game, let alone advance all the way to the championship (2006)
  - > Won more postseason Big East games than any other coach in WVU history
  - > Postseason WNIT title game appearance (2005), a WVU first
  - Longest postseason winning streak in school history (five, 2005 WNIT)
  - > Seven NCAA tournament appearances (2004, 2007, 2008, 2010, 2011, 2012, 2013)
  - 20 regular-season wins in 2006-07 were the most since 1992 (25)

### MIKE CAREY'S OVERALL COACHING RECORD

MIKE CAREY'S OVERALL COACHING RECORD								
School	Season	Overall	Conference	School	Season	Overall	Conference	
Salem	1988-89	14-13	9-10 (9th)	WVU	2001-02	14-14	6-10 (10th)	
Salem	1989-90	19-12	11-9 (7th)	WVU	2002-03	15-13	4-12 (t-11th)	
Salem	1990-91	22-9	14-6 (4th)	WVU	2003-04	21-11	10-6 (6th)*	
Salem	1991-92	9-17	7-13 (11th)	WVU	2004-05	21-13	7-9 (t-6th)#	
Salem	1992-93	25-7	18-3 (1st)	WVU	2005-06	15-16	4-12 (12th)@	
Salem	1993-94	24-4	17-2 (1st)	WVU	2006-07	21-11	11-5 (4th)*	
Salem	1994-95	17-10	13-5 (2nd)	WVU	2007-08	25-8	12-4 (3rd)*	
Salem	1995-96	20-9	12-7 (4th)	WVU	2008-09	18-15	5-11 (11th)	
Salem	1996-97	28-3	19-0 (1st)	WVU	2009-10	29-6	13-3 (2nd)@*	
Salem	1997-98	28-3	18-1 (1st)	WVU	2010-11	24-10	8-8 (10th)*	
Salem	1998-99	28-4	18-1 (1st)	WVU	2011-12	24-10	11-5 (t-4th)*	
Salem	1999-00	28-4	16-3 (3rd)	WVU	2012-13	17-14	9-9 (t-5th)*	
Salem	2000-01	26-7	14-4 (3rd)	WVU	2013-14	30-5	16-2 (t-1st)@	
Overall	13 seasons	288-102	(.738)	WVU	2014-15	23-15	7-11 (t-7th)#	
	2 NAIA App	bearances		Overall	14 seasons	297-161 (.64	18)	
	5 NCAA Div	rision II					IT Appearances	
5 WVIAC Championships				3 Conference Championship Game Appearances				
	5		55	i		Coach of the \		
				*NCAA To #WNIT Ru		onference Cha	ampionship Game,	

2014 Big 12 Conference Regular Season Co-Champions | 11 Postseason Appearances in 12 Seasons | 10 21-win Seasons in 13 Years

### WVU BESTS UNDER MIKE CAREY

### Team

### Individual

Points	
Rebounds	62, Evansville, 2015
Offensive Rebounds	
Defensive Rebounds	42, Mount St. Mary's, 2001
Field Goal %	71.7%, (43/60) at Robert Morris, 2002
Free Throws Made	
Free Throws Attempted	43 at Duquesne, 2013
Free Throw %	94.4% (17-18), vs. Notre Dame, 2004
3-Point FGM	13, vs. NJIT, 2008; at Cincinnati, 2008
3-Point FGA	
3-Point %	69.2% (9/13), at Robert Morris, 2002
Assists29, vs. Saint Francis, 2015;	at Duquesne, 2007; at Robert Morris, 2002
Steals	
Blocks	
Largest Margin of Victory	73, North Carolina Central, 2011
Fewest Points Allowed in a Game	21, Marshall, 2010
Fewest Points Allowed in a Big 12 Co	ontest

Points	006
Rebounds	)15
Offensive Rebounds 10, Chakhia Cole at Providence, 20	005
FGM 15, Meg Bulger vs. Cleveland State, 20	006
FGA31, by Bria Holmes at TCU, 20	)15
FG Percentage (min. 5) 1.000 (7-7), Madina Ali vs. Saint Francis, 20	010
3-Point FGM8, 5x, last by Taylor Palmer vs. Oklahoma, 20	013
3-Point FGA. 16, 3x, last by Taylor Palmer vs. Youngstown State, 20	011
3-Point % (min. 8)	800
FTM14, Britney Davis-White vs. Rutgers, 20	006
FTA20, Britney Davis-White vs. Rutgers, 20	006
FT %(min. 10) 1.000 (10-10) Linda Stepney vs. Oklahoma, 20	014
Assists	005
Steals9, Sarah Miles vs. Central Connecticut State, 20	010
Blocks	)15

### **COACHES MIKE CAREY HAS DEFEATED AT WVU**

Katie Abrahamson-He	nderson LIAlbany
Katie Abrahamson-He Lynn Agee Jane Albright (2)	UNC Greenshoro
Jane Albright (2)	Wichita State
	Novada
Karen Aston (4) Sharon Baldwin-Tener	Toyac
Chargen Daldwin Tanan	(2) Foot Coroling
Sharon Baldwin-Tener	(2) East Carolina
John Barnes Kim Barnes-Arico (12)	Youngstown State
Kim Barnes-Arico (12)	St. John's
Jennifer Bednarek	
Laura Beeman	Hawaii
Agnus Berenato (11) Vanessa Blair (2)	Pitt
Vanessa Blair (2)	Mount St. Mary's
Cindy Blodgett	Maine
Lisa Bluder	lowa
Bob Boldon (2)	Youngstown State
Joanne Boyle (2)	Virginia
Joanne Boyle (2) Anthony Bozzella	Seton Hall
Lynn Bria (2)	Ohio
Kenny Brooks	lamos Madison
Derek Brown (6)	Coppin State
Doug Bruno (3)	
To del Du changen	DePaul
Todd Buchanan Dan Burt (4)	Houston
Dan Burt (4)	Elon/Duquesne
Sherri Coale (4)	Oklanoma
Jean Marie Burr	Brown
Sal Buscaglia (2)	Robert Morris
Tonya Cardoza	Temple
Tonya Cardoza Kristin Caruso (2) Royce Chadwick (10) Keith Cieplicki (4) Pete Cinella (2)	Longwood
Royce Chadwick (10)	Marshall
Keith Cieplicki (4)	Syracuse
Pete Cinella (2)	Fairleigh Dickinson
Cori Close	UCLA
Tom Collen (3)	Louisville
Beth Combs	Northwestern
Jim Crowley (3)	St. Bonaventure
Joe Curl (2)	Houston
Matt Daniel (3)	Marshall
lune Daugherty	Washington State
June Daugherty Ed Davis (2)	Delaware State
Mickie DeMoss	Kontucky
Anne Donovan (2)	
Chirley Duncan	
Shirley Duncan	Longwood
Dan Durkin (6)	Duquesne
Dana Eikenberg (2)	UMKC
Jamelle Elliott (4)	Cincinnati

Oties Epps	Evansville
Edgar Farmer	Vvoπora
Kathy Fedorjaka (3)	Bucknell
Bill Fennelly (5) Jose Fernandez (7)	louvo Stato
bill rennelly (5)	IOWA State
Jose Fernandez (7)	USF
Don Flanagan	Now Movico
Don nanayan	
Joe Frager	Fairfield
Beckie Francis (2)	Oakland
	C
Marianna Freeman	Syracuse
Tom Garrick	
Tammy George	
Taining George	
Brian Giorgis	Marist
Gail Goestenkors	Texas
Kally Crassila and (2)	Destere
Kelly Greenberg (2)	Boston
J. Kelly Hall	Cincinnati
Joe Haigh	Saint Francic
	Januaria
Adell Harris	. UNC Wilmington
Bonnie Henrickson	Virginia Tech (3)
Donne Hennekson	Karasa (2)
Quentin Hillsman (5)	Kansas (2)
Quentin Hillsman (5)	Syracuse
Matt Insell	Ólo Miss
Jim Jabir	Providence
MaChelle Joseph	Georgia Tech
Kelly Kennedy	Akron
Kelly Kellnedy	AKION
Patrick Knapp (2)	Georgetown
Patrick Knapp (2) Ferne Labati (2)	Miami Fla
Dania LaForce-Mann	Northoostory
Dania LaForce-Mann	Northeastern
Felisha Legette-Jack	Buffalo
Jim Lewis	Fordham
Jim Littell (4)	Oklahoma State
Joe Logan Tamika Louis	Lovola Marvland
Tamika Louis	Dolawaro Stato
	Delaware State
Tooey Loy	High Point
Phyllis Mangina (4)	Seton Hall
Phyllis Mangina (4) Joe Mathews (2)	Towcon
JOE Mathews (2)	
Suzie McConnell-Serio (4	) Duquesne
Suzie McConnell-Serio (4 Melissa McFerrin (2)	American
Kandia MacCuff	Varia a
Kevin McGuff	Xavier
Muffet McGraw (3)	Notre Dame
Margaret McKeon	NUT
Terri Mitchell (4)	Marquette
Jeff Mittie (6)	TCU
	Kancas Stata
Jennifer Mountain (2)	Santa Clara
Kim Mulkey	Baylor
Kim Mulkey Tajama Abraham Ngogn	ba Dadfard
Tajama Abraham Ngogh	Da Kaulord
	2014-15 West Vi

Cathy Parson Howard	l I
Deb Patterson (4)Kansas State	5
Chris PaulIPFW	/
Raegan PebleyTCL	L
Harry Perretta (7)Villanova	<u> </u>
	1
Kate PetersonCleveland State	5
Mike PetersonWake Forest	t
Beryl PiperCentral Connecticut State	2
Laurie PirtleCincinnat	i
Jill Poe (2) St. Francis, Pa	
JIII FOE (2) St. FIdHCIS, Fd	:
Deanna Richard Mercyhurs	t.
Joli Robinson (3) North Carolina Ćentra	
Chrissy Roberts (2) Eastern Kentucky	/
Susan Robinson Fruchtl (2) St. Francis, Pa	
Lynn Roman (2) Robert Morris	s
Cindy Russo (2) FIL	í
Debbie Dyan	,
Debbie RyanVirginia Phil Seymore (6)Providence	t
Phil Seymore (6)Providence	5
Charlotte Smith (2) Elor	
Dayna SmithCornel	L
Pechone SteppsSt. John's	s
Gail StrieglerCentral Florida	2
Mary Tappmeyer North Florida	
	1
Larry TidwellLama	r
Colby Tilley Kennesaw State	5
David SixHamptor	۱
Phil SternUMBC	2
C Vivian Stringer (6) Rutger	s
C. Vivian Stringer (6)Rutger Jessica VancoPresbyteriar	5
Sharon VersypMaine	
Drugia Via gast	-
Darcie VincentAppalachian State	5
Traci Waites Pit	t
Jeff Walz (4) Louisville	ē
Candi Whitaker (3) Texas Tech	h
Brvan Whitten Mount St Marv's	s
Bryan WhittenMount St. Mary's Adrian Wiggins (2)Fresno State	5
Bridgett Williams (3) Wright State	-
Bridgett Williams (3) Wright State	2
Jeff WilliamsLa Salle	5
Terri Williams-Flournoy (6)Georgetowr Toyelle WilsonPrairie View A&M	۱
Toyelle Wilson Prairie View A&M	1
Susan Yow (3)Providence	2
Terry ZehCanisius	5
(#) number of victories over opposing	,
coach	

### Starts/Games Played

	2014-1	5 Career	Consecutive
	GP-GS	GP-GS	
Linda Stepney	38-38	137-131	
Averee Fields	38-38	126-103	
Crystal Leary	38-1	120-4	0
Bria Holmes	38-38	103-70	
Lanay Montgomery	38-37	62-37	9
Teana Muldrow	38-17	38-17	0
Bre McDonald	35-20	35-20	
Kayla Montgomery	27-0	27-0	0
Jessica Morton	23-1	23-1	0
Tyara Warren	18-0	18-0	0
Dominique Simpson	16-0	16-0	0

## 30-Point Games 2014-15

Bria Holmes.....

### 20-Point Games

	2014-15	Career
Bria Holmes	14	
Averee Fields	6	7
Teana Muldrow		2
Jessica Morton		1

Career

.....4

### Double-Figure Scoring Games

	2014-15	Career
Bria Holmes		68
Averee Fields		
Linda Stepney		
Teana Muldrow		11
Bre McDonald	8	8
Crystal Leary	2	5
Lanay Montgomery		
Jessica Morton		
Tyara Warren	2	2

### Double-Figure Rebound Games

	2014-15	Career
Lanay Montgomery		
Averee Fields	8	10
Crystal Leary		9
Bria Holmes		1
Teana Muldrow		1

### **Double-Doubles**

	2014-15	Career
Averee Fields	8	8
Lanay Montgomery		3
Crystal Leary	0	1
Bria Holmes		
Linda Stepney		1

### Games as WVU Scoring Leader

	2014-15	Career
Bria Holmes		41
Averee Fields	8	11
Bre McDonald		2
Jessica Morton		2
Teana Muldrow		3
Linda Stepney		2

### Games as WVU Rebounding Leader

	2014-15	Career
Averee Fields		
Crystal Leary	6	
Lanay Montgomery		
Linda Stepney		
Teana Muldrow		
Bria Holmes		
Bre McDonald		

### **Records by Starting Lineup**

### THE LAST TIME

### Individual

Scored 35 or more points:	
Scored 30 or more points:	30 by Bria Holmes vs. TCU, 2-4-15
Scored 25 or more points:	
Had 25 or more rebounds:	
Had 20 or more rebounds:	
Had 15 or more rebounds:1	
Had nine or more offensive rebounds:	9 by Lanay Montgomery vs. No. 5 Baylor, 1-10-15
Had 18 or more assists:	
Had 15 or more assists:	
Had 10 or more assists:	12 by Linda Stepney vs. Saint Francis, 12-29-14
Had 10 or more steals:	11 by Maria Tchobanova vs. Pitt, 1-4-96
Had 10 or more blocks:	11 by Georgeann Wells vs. Massachusetts, 3-1-85
Had 5 or more blocks:	
Recorded at least 30 points and 15 rebounds:	
Recorded at least 30 points and 10 rebounds:	
Recorded at least 20 points and 15 rebounds	21-15 by Averee Fields vs. Seton Hall, 11-17-14
Recorded at least 20 points and 10 rebounds:	22-12 by Averee Fields vs. Villanova, 3-29-15
Recorded at least 20 points and 15 assists:	22-15 by Rosemary Kosiorek vs. Duquesne, 2-24-92
Recorded at least 20 points and 10 assists:	20-11 by Yolanda Paige at Boston College, 1-20-05
Recorded a triple double: 12 pts, 11 rebs., 10	asst. by Dionne Morris vs. St. Bonaventure, 12-21-87
Recorded two consecutive double-doubles:	Averee Fields, 2-1-15 & 2-4-15
Recorded three consecutive double-doubles:	Korinne Campbell, 2-16-10 to 2-23-10
Recorded back-to-back 30-point games:	Meg Bulger vs. Marshall (36), 1-11-05
	vs. Seton Hall (30), 1-15-05
Had five consecutive 20-point games:	Rosemary Kosiorek, 1-22-92 to 2-4-92
Had four consecutive 20-point games:	Meg Bulger, 1-8-05 to 1-20-05
Had three consecutive 20-point games:	Bria Holmes, 12-29-14 to 1-7-15
Had two consecutive 20-point games:	Bria Holmes, 12-29-14 to 1-4-15
Two players scored 20 points in a game:Bria H	lolmes (20) & Teana Muldrow (20) vs. Buffalo, 3-19-15
Two players recorded double-doubles in a game:. Ave	ree Fields (15p/10r) & Lanay Montogmery (10p/12r)
	vs. Coppin State, 12-6-14

### Team

Scored 100 points:	101 vs. Saint Francis, 12-29-14
Gave up 100 points:	
Won by 50 or more points:	55 vs. Saint Francis, 12-29-14
Lost by 50 or more points:	63 vs. Connecticut, 2-20-01
Won by 40 or more points:	40 vs. Coppin State, 12-6-14
Lost by 40 or more points:	40 at Ohio State, 12-22-14
Won by 30 or more points:	34 vs. IPFW, 12-13-14
Lost by 30 or more points:	
Won by 20 or more points:	
Lost by 20 or more points:	28 at No. 3 Baylor, 2-15-15
Won after trailing by 10 or more points:vs. No. 24 Texas, v	won 76-69 after trailing 14 in the second half, 3-1-15
Won 10 or more consecutive games:	
Won 10 or more consecutive games at home:	
Lost five or more consecutive games:	
Played before 5,000 or more people:	658 vs. UCLA (Charleston Civic Center), 4-4-15
Played before 10,000 or more people:	
West Virginia beat a Top 25 team at home:	WVU 76, No. 24 Texas 69 (OT), 3-1-15
West Virginia beat a Top 10 team at home:	No. 12 WVU 63, No. 4 Rutgers 54, 1-29-08
West Virginia beat a Top 25 team away from home:W	/VU 61, No. 21/20 Oklahoma State 49, 1-17-15
West Virginia beat a Top 10 team away from home:	No. 11/10 WVU 71, No. 6/5 Baylor 69, 3-2-14
West Virginia was ranked in the AP Top 25:	
West Virginia was ranked in the AP Top 10:	
West Virginia was ranked in the Coaches' Poll Top 25:	25, 1-6-15
West Virginia was ranked in the Coaches' Poll Top 10:	
Played an overtime game:	WVU 66, Temple 58, 4-1-15
Played a double-overtime game:	

= 2014 Big 12 Conference Regular Season Co-Champions | 11 Postseason Appearances in 12 Seasons | 10 21-win Seasons in 13 Years

### WVU OVERALL STATS

Overall record: 23-15 Conf: 7-11 Home: 19-4 Away: 2-10 Neutral: 2-1

					Total		3-Poir		F-Thro													
##	Player	gp-gs	min	avg			3fg-fga	3fg%		<u>ft%</u>	off	def	tot	avg	pf	dq	<u>a</u>				pts	avg
23	Holmes, Bria	38-38	1389		267-669	.399	53-220		129-205	.629	57	112	169	4.4	66	0	105	121	35	58	716	18.8
05					208-450	.462	3-5		105-136	.772	91	169	260	6.8	109	2	92	77		67	524	13.8
11	Muldrow, Teana	38-17			96-277		47-157	.299	23-45	.511	50	107	157	4.1	75	2	29	76	19	22	262	6.9
20	McDonald, Bre	35-20			88-255	.345	14-53	.264	49-70	.700	41	82	123	3.5	71	0	39	57	7	27	239	6.8
22					69-188	.367	24-71		80-103	.777	27	130		4.1	87	1	175	59	10	52	242	6.4
21	Morton, Jessica	23-1			48-139	.345	21-50	.420		.632	18	27	45	2.0	34	1	18	40	4	11	129	5.6
15	Montgomery, Lanay	38-37		23.0		.486	0-0	.000	20-51	.392	111	183	294	7.7	102	4	8		124	28	156	4.1
32	Leary, Crystal	38-1		18.4		.527	0-0	.000	67-88	.761	89	103	192	5.1	82	3	11	24		37	145	3.8
03	Warren, Tyara	18-0	179	9.9		.259	10-25	.400	4-11	.364	13	20	33	1.8	24	0	8	15	1	11	44	2.4
00	Simpson, Dominique	16-0	115	7.2		.229	2-10	.200	5-12	.417	6	19	25	1.6	9	0	9	19	1	4	23	1.4
04	Montgomery, Kayla	27-0	114	4.2	6-22	.273	0-0	.000	2-4	.500	13	12	25	0.9	28	0	2	10	6	4	14	0.5
	Team	0.0				0.05	474 504	004	10/ 7/1		67	74	141	10.7	1	10	10/	10			0.40.4	(5.4
	Total	38	7675		912-2307		174-591		496-744	.667		1038		42.7	688	13	496	578				65.6
	Opponents	38	7675		805-2193	.367	192-614	.313	462-707	.653	487	951	1438	37.8	658	-	429	602	119	272	2264	59.6
TF	AM STATISTICS		w	VU	OF	PD			Date	0	ppone	ant							Scor	<b>_</b>		Att.
	ORING			494	226			~	11/15/14				ENTU	<u>vv</u>			W		67-4			707
	pints per game			5.6	59			^	11/17/14		ETON						W		89-8			078
	coring margin			6.1	0,	-		^	11/20/14				- State						61-7			502
	LD GOALS-ATT		912-2		805-219	23			11/26/14		ANS						L W		83-3			202
	eld goal pct			395	.36				11/20/14		AIRFIE		-						67-5			202 845
	OINT FG-ATT		174-		192-61				12/3/14				ickinc	n			W		80-5			640 397
	point FG pct			294	.3						OPPI		ickins	וונ			W		83-4			
	pt FG made per game			4.6	.5				12/6/14 12/10/14								W					042
	EE THROWS-ATT		496-		462-70							SIVE					W		79-6			322
	ree throw pct			667	-65				12/13/14		FW	hall					W		82-4			493
	Throws made per game			3.1	.00			+	12/20/14		Mars						W		69-5			421
	BOUNDS			621	143				12/22/14		Ohio		CIC				L		54-9			048
	ebounds per game			2.7	37				12/29/14		AINT I						W		101-4			587
	ebounding margin			4.8	57	.0		*	1/4/15		OKLA		IA				L		60-7			400
	SISTS			496	42	-		Ĵ	1/7/15		Texa						L		55-6			614
	ssists per game			3.1	42			Ĵ	1/10/15		AYLO						L		62-6			712
	RNOVERS			578	60			*	1/14/15		EXAS						L		45-5			011
	urnovers per game			5.2	15			*	1/17/15		Oklał						W		61-4			557
	urnovers per game			0.6	10	.0		Ĵ	1/21/15		ANSA		41E				W		63-5			797
	ssist/turnover ratio			0.9	٥	.7		*	1/24/15		Kans						L		59-6			802
	EALS			0.9 321	27			×	1/28/15		Texa		n				L		57-7			345
				321 8.4		.2		*	2/1/15		KLAH	OMA					W		78-6			069
	ieals per game OCKS			0.4 242	, 11			*	2/4/15		CU	Clair					W		76-7			052
	ocks per game			242 6.4	3			Ĵ	2/7/15		lowa						L		43-6			384
	TENDANCE		51		5848			*	2/10/15		ANSA						W		59-5			563
	ome games-Avg/Game		23-2		12-401			×	2/15/15		Baylo		<b>OT 1</b> T	_			L		51-7			762
			23-2.	24Z				*	2/18/15				STAT	E			L		46-5			407
IN	eutral site-Avg/Game			-	3-342	20		*	2/21/15		WA S	IAIE	-				W		54-5			076
Sec	ore by Periods 1:	ct Jn	d O	г ти	otals			*	2/24/15		TCU						L		63-7			351
		<u>st 2n</u> 32 127			2494			*	3/1/15		EXAS	~					Wo		76-6			303
		52 127						*	3/3/15		Kans						L		55-5			043
Op	ponents 105	0 119	3 2	<u>،</u> ۱	2264			\$	3/6/15		Теха						W		59-4			633
									3/7/15		OKL		lΑ				L		55-6			224
								#	3/19/15		JFFAI						W		84-6			755
								#	3/24/15		AMPT						W		57-3			873
								#	3/26/15		JQUE						W		60-3			471
								#	3/29/15		LLAN						Wo		75-7			509
								#	4/1/15		EMPL	E					Wo	ot	66-5	8		025
									1/1/1E	1.17									101	n	0	10

^ = Preseason WNIT

# 4/4/15

+ = Chesapeake Energy Capital Classic (Charleston, W.Va.)
 \* = Big 12 Conference game
 \$ = Phillips 66 Big 12 Championship (Dallas, Texas)

UCLA

# = Postseason WNIT

60-62

L

8658

### WVU CONFERENCE STATS

RECORD:	OVERALL	HOME	AWAY	NEUTRAL
ALL GAMES	7-11	6-3	1-8	0-0
CONFERENCE	7-11	6-3	1-8	0-0
NON-CONFERENCE	0-0	0-0	0-0	0-0

					Total		3-Poi	nt	F-Thro	W		Rebou	nds									
##	Player	gp-gs	min	avg	fg-fga	fg%	3fg-fga	3fg%	ft-fta	ft%	off	def	tot	avg	pf	dq	a	to	blk	stl	pts	avg
23	Holmes, Bria	18-18	660	36.7	114-300	.380	16-87	.184	64-101	.634	23	52	75	4.2	34	0	39	55	14	23	308	17.1
05	Fields, Averee	18-18	653	36.3	83-208	.399	2-4	.500	28-33	.848	39	77	116	6.4	54	2	38	39	8	38	196	10.9
20	McDonald, Bre	18-12	368	20.4	50-144	.347	8-32	.250	27-39	.692	19	40	59	3.3	32	0	17	26	6	15	135	7.5
21	Morton, Jessica	15-1	241	16.1	36-107	.336	16-39	.410	8-14	.571	12	17	29	1.9	24	1	9	29	4	5	96	6.4
22	Stepney, Linda	18-18	629	34.9	27-86	.314	13-42	.310	36-44	.818	16	54	70	3.9	39	0	66	28	4	23	103	5.7
11	Muldrow, Teana	18-5	221	12.3	34-109	.312	18-67	.269	7-13	.538	15	42	57	3.2	26	0	13	34	10	6	93	5.2
15	Montgomery, Lanay	18-17	427	23.7	26-63	.413	0-0	.000	10-29	.345	59	79	138	7.7	48	1	5	32	59	12	62	3.4
32	Leary, Crystal	18-1	305	16.9	9-18	.500	0-0	.000	27-34	.794	32	38	70	3.9	40	2	6	10	7	19	45	2.5
03	Warren, Tyara	7-0	66	9.4	4-20	.200	3-10	.300	2-5	.400	4	6	10	1.4	7	0	4	6	0	4	13	1.9
04	Montgomery, Kayla	14-0	50	3.6	5-15	.333	0-0	.000	2-4	.500	9	6	15	1.1	12	0	0	4	3	1	12	0.9
00	Simpson, Dominique	3-0	5	1.7	0-1	.000	0-1	.000	0-0	.000	0	1	1	0.3	1	0	0	1	0	0	0	0.0
	Team										28	33	61		1			6				
	Total	18	3625		388-1071	.362	76-282	.270	211-316	.668	256	445	701	38.9	318	6	197	270	115	146	1063	59.1
	Opponents	18	3625		411-1010	.407	86-271	.317	224-326	.687	208	483	691	38.4	290	-	247	274	63	130	1132	62.9

TEAM STATISTICS	WVU	OPP		Date	Opponent		Score	Att.
SCORING	1063	1132	*	1/4/15	at OKLAHOMA	L	60-71	5400
Points per game	59.1	62.9	*	1/7/15	at Texas	L	55-61	2614
Scoring margin	-3.8	-	*	1/10/15	BAYLOR	L	62-66	3712
FIELD GOALS-ATT	388-1071	411-1010	*	1/14/15	TEXAS TECH	L	45-55	1011
Field goal pct	.362	.407	*	1/17/15	at Oklahoma State	W	61-49	2557
3 POINT FG-ATT	76-282	86-271	*	1/21/15	KANSAS STATE	W	63-51	1797
3-point FG pct	.270	.317	*	1/24/15	at Kansas	L	59-65	2802
3-pt FG made per game	4.2	4.8	*	1/28/15	at Texas Tech	L	57-73	3345
FREE THROWS-ATT	211-316	224-326	*	2/1/15	OKLAHOMA	W	78-69	4069
Free throw pct	.668	.687	*	2/4/15	TCU	W	76-71	1052
F-Throws made per game	11.7	12.4	*	2/7/15	at Iowa State	L	43-61	11384
REBOUNDS	701	691	*	2/10/15	KANSAS	W	59-56	1563
Rebounds per game	38.9	38.4	*	2/15/15	at Baylor	L	51-79	6762
Rebounding margin	+0.6	-	*	2/18/15	OKLÁHOMA STATE	L	46-52	1407
ASSISTS	197	247	*	2/21/15	IOWA STATE	W	54-52	2076
Assists per game	10.9	13.7	*	2/24/15	at TCU	L	63-73	1351
TURNOVERS	270	274	*	3/1/15	TEXAS	Wot	76-69	4303
Turnovers per game	15.0	15.2	*	3/3/15	at Kansas State	L	55-59	4043
Turnover margin	+0.2	-						
Assist/turnover ratio	0.7	0.9	/	· = Preseasor	n WNIT			
STEALS	146	130	-	+ = Chesapea	ake Energy Capital Classic			

\* = Big 12 Conference game

7.2

63

3.5

0-0

40258

9-4473

8.1

115

6.4

-

1063

1132

20990

9-2332

15

8

1st 2nd OT Totals

486 562

520 604

Steals per game

Blocks per game

Score by Periods West Virginia

Opponents

Home games-Avg/Game

Neutral site-Avg/Game

ATTENDANČE

BLOCKS

### WVU WNIT TOURNAMENT STATS

RECORD:	OVERALL	HOME	AWAY	NEUTRAL
ALL GAMES	5-1	5-1	0-0	0-0
CONFERENCE	0-0	0-0	0-0	0-0
NON-CONFERENCE	5-1	5-1	0-0	0-0

					Total		3-Poi	nt	F-Thro	w		Rebou	inds									
##	Player	gp-gs	min	avg	fg-fga	fg%	3fg-fga	3fg%	ft-fta	ft%	off	def	tot	avg	pf	dq	а	to	blk	stl	pts	avg
05	Fields, Averee	6-6	222	37.0	38-72	.528	0-0	.000	30-40	.750	16	33	49	8.2	17	0	14	9	1	6	106	17.7
23	Holmes, Bria	6-6	230	38.3	34-108	.315	7-33	.212	26-44	.591	11	21	32	5.3	12	0	21	17	9	3	101	16.8
22	Stepney, Linda	6-6	210	35.0	12-32	.375	5-9	.556	15-16	.938	2	21	23	3.8	15	0	19	9	2	8	44	7.3
11	Muldrow, Teana	6-0	88	14.7	16-42	.381	9-22	.409	1-1	1.000	8	10	18	3.0	6	0	4	7	2	4	42	7.0
20	McDonald, Bre	6-6	142	23.7	10-43	.233	2-6	.333	10-14	.714	9	19	28	4.7	15	0	11	7	0	3	32	5.3
00	Simpson, Dominique	1-0	5	5.0	1-3	.333	0-1	.000	3-4	.750	1	1	2	2.0	1	0	0	3	0	0	5	5.0
15	Montgomery, Lanay	6-6	143	23.8	13-27	.481	0-0	.000	3-7	.429	20	36	56	9.3	13	1	1	8	17	2	29	4.8
21	Morton, Jessica	6-0	84	14.0	9-29	.310	4-10	.400	4-5	.800	3	10	13	2.2	8	0	9	9	0	5	26	4.3
32	Leary, Crystal	6-0	112	18.7	4-7	.571	0-0	.000	9-10	.900	21	13	34	5.7	9	0	2	2	1	3	17	2.8
04	Montgomery, Kayla	4-0	14	3.5	0-1	.000	0-0	.000	0-0	.000	1	0	1	0.3	2	0	0	0	0	0	0	0.0
	Team										9	17	26					1				
	Total	6	1250		137-364	.376	27-81	.333	101-141	.716	101	181	282	47.0	98	1	81	72	32	34	402	67.0
	Opponents	6	1250		115-356	.323	25-91	.275	74-116	.638	86	150	236	39.3	112	-	50	73	21	47	329	54.8

TEAM STATISTICS	WVU	OPP
SCORING	402	329
Points per game	67.0	54.8
Scoring margin	+12.2	-
FIELD GOALS-ATT	137-364	115-356
Field goal pct	.376	.323
3 POINT FG-ATT	27-81	25-91
3-point FG pct	.333	.275
3-pt FG made per game	4.5	4.2
FREE THROWS-ATT	101-141	74-116
Free throw pct	.716	.638
F-Throws made per game	16.8	12.3
REBOUNDS	282	236
Rebounds per game	47.0	39.3
Rebounding margin	+7.7	-
ASSISTS	81	50
Assists per game	13.5	8.3
TURNOVERS	72	73
Turnovers per game	12.0	12.2
Turnover margin	+0.2	-
Assist/turnover ratio	1.1	0.7
STEALS	34	47
Steals per game	5.7	7.8
BLOCKS	32	21
Blocks per game	5.3	3.5
ATTENDANCE	19291	0
Home games-Avg/Game	6-3215	0-0
Neutral site-Avg/Game	-	0-0
-		

Score by Periods	1st	2nd	ОТ	Totals
West Virginia	191	185	26	402
Opponents	152	164	13	329

_	Date	Opponent		Score	Att.
#	3/19/15	BUFFALO	W	84-61	1755
#	3/24/15	HAMPTON	W	57-39	1873
#	3/26/15	DUQUESNE	W	60-39	1471
#	3/29/15	VILLANOVA	Wot	75-70	2509
#	4/1/15	TEMPLE	Wot	66-58	3025
#	4/4/15	UCLA	L	60-62	8658

^ = Preseason WNIT

+ = Chesapeake Energy Capital Classic (Charleston, W.Va.)
 \* = Big 12 Conference game
 \$ = Phillips 66 Big 12 Championship (Dallas, Texas)
 # = Postseason WNIT

### GAME-BY-GAME COMPARISON

_										ound					_				
Team West Virginia	Date 11/15/14	1st-2nd-01 30-37-0	7 FGM-FGA 24-56	Pct. .429	3FGM-3FG 6-23	<u>A Pct.</u> .261	FTM-FTA 13-22	Pct. .591	0 11	<b>D</b> 33	<b>Tot.</b> 44	PF-DQ 22-0	A 8	<b>TO</b> 16	<b>B</b> 8	<b>S</b>	Backcourt 36	Frontcourt 20	Bench 11
vs. Eastern Kentuc		19-23-0	14-51	.275	5-15	.333	9-19	.474	9	29	38	24-0	3	19	1	6	16		17
West Virginia	11/17/14	46-43-0	27-64	.422	11-24	.458	24-40	.600	17	28	45	19-0	20	15	3	6	42	40	7
vs. Seton Hall West Virginia	11/20/14	45-42-0 32-29-0	29-67 23-60	.433	12-25 3-14	.480	<u>17-22</u> 12-13	.773 .923	13 20	30 24	43 44	27-0 27-3	18 14	14 24	4	9	34 22	50 32	3
at Mississippi State		35-39-0	27-75	.360	5-20	.250	15-26	.577	31	17	48	20-0	8	13	2	12	33		, 19
West Virginia	11/26/14		32-69	.464	3-17	.176	16-27	.593	21	41	62	19-0	15	18	10	6	35		26
vs. Evansville West Virginia	11/29/14	22-17-0 32-35-0	12-58 27-66	.207	1-13 6-15	.077	14-22 7-10	.636	9 23	22 19	31 42	24-2 16-0	4	17 16	1	7	18 18		8 17
vs. Fairfield	11/20/14	11-42-0	20-51	.392	7-16	.438	6-12	.500	15	16	31	11-0	8	25	1	6	17		11
West Virginia	12/3/14	40-40-0	32-59	.542	5-12	.417	11-22	.500	15	24	39	24-2	9	16	6	14	38		22
at Fairleigh Dickin West Virginia	son 12/6/14	29-23-0 41-42-0	19-52 32-64	.365	6-18 2-14	.333	8-18 17-29	.444	13 20	19 34	32 54	23-0 15-0	11 17	25 15	2	5 16	24 28		12 19
vs. Coppin State	12/0/14	16-27-0	16-61	.262	3-4	.750	8-20	.400	19	19	38	20-0	9	19	1	8	16		15
West Virginia	12/10/14	40-39-0	30-64	.469	3-12	.250	16-20	.800	14	24	38	20-0	19	15	9	12	35	31	13
vs. Duquesne	12/12/14	32-28-0 47-35-0	16-50 32-64	.320	5-12 5-12	.417	23-28 13-18	.821	13 12	21 24	34 36	15-0 17-0	9 21	26	3	7	27 30		17 12
West Virginia vs. IPFW	12/13/14	28-20-0	52-04 17-47	.362	6-20	.417 .300	8-11	.722	8	24 22	30 30	17-0 16-0	9	23	3	2	8		23
West Virginia	12/20/14	34-35-0	27-62	.435	5-21	.238	10-17	.588	16	40	56	14-0	14	18	6	7	22	31	16
vs. Marshall	10/00/14	18-38-0	22-69	.319	9-29	.310	3-8	.375	11	25	36	12-0	9	11	3	7	26		11
West Virginia at Ohio State	12/22/14	29-25-0 43-53-0	21-67 36-72	.313 .500	2-17 13-29	.118 .448	10-20 11-18	.500 .611	20 14	28 32	48 46	18-1 12-0	6 17	26 15	6 8	5 11	25 70		8 15
West Virginia	12/29/14	46-55-0	39-72	.500	8-19	.440	15-21	.714	15	41	56	16-0	29	19	8	12	26		28
vs. Saint Francis		22-24-0	17-68	.250	2-23	.087	10-14	.714	13	21	34	24-0	11	23	2	6	27	6	13
West Virginia	1/4/15	32-28-0	23-62	.371	3-19	.158	11-20	.550	17	21	38	20-0	7	818	4	13 9	27		14
at Oklahoma West Virginia	1/7/15	34-37-0 26-29-0	26-57 20-58	.456	6-17 3-19	.353	13-20 12-14	.650 .857	14 12	30 21	44 33	19-0 21-1	14 6	21 13	3	6	40 23		18 8
at #3 Texas	.,,,,	32-29-0	24-52	.462	2-9	.222	11-20	.550	13	26	39	15-0	10	17	5	4	21	19	21
West Virginia	1/10/15	26-36-0	24-68	.353	4-19	.211	10-20	.500	16	28	44	18-1	17	8	5	5	27		5
vs. #5 Baylor West Virginia	1/14/15	26-36-0 21-24-0	25-59 21-68	.424	2-9 1-16	.222	14-22 2-11	.636 .182	10 21	34 25	44 46	17-0 19-0	17 9	10 14	5	5	17 18		31 4
vs. Texas Tech	1/14/15	22-33-0	20-53	.377	4-11	.364	11-18	.611	9	31	40	18-1	7	12	4	7	38		6
West Virginia	1/17/15	27-34-0	18-54	.333	8-21	.381	17-21	.810	19	33	52	16-0	13	20	8	2	25		8
at #21 Oklahoma S		23-26-0	19-66	.288	2-14	.143	9-16	.536	17	19 28	36	17-0	13	9 16	4	11	10 10		8
West Virginia vs. Kansas State	1/21/15	22-41-0 25-26-0	23-53 17-54	.434 .315	5-16 7-21	.313 .333	12-20 10-14	.600 .714	13 10	20 21	41 31	17-0 18-0	13 11	16	15 4	6 6	26		24 15
West Virginia	1/24/15	32-27-0	24-63	.381	5-11	.455	6-12	.500	10	27	37	19-1	5	12	3	7	29	11	19
at Kansas	1/20/15	28-37-0	24-55	.436	4-17	.235	13-26	.500	11	33	44	14-1	16	16	4	7	21		22
West Virginia at Texas Tech	1/28/15	27-30-0 29-44-0	20-55 25-52	.364 .481	6-15 10-23	.400 .435	11-17 13-22	.647 .591	11 11	23 29	34 40	24-2 16-0	8 19	19 17	4	13 6	42 44		8 14
West Virginia	2/1/15	32-46-0	24-54	.444	4-16	.250	26-34	.765	17	24	41	25-0	14	22	6	13	18		22
vs. #24 Oklahoma	0/1/15	23-46-0	23-60	.363	4-17	.235	19-22	.864	15	18	33	26-1	14	21	1	8	41		18
West Virginia vs. TCU	2/4/15	39-37-0 27-44-0	27-64 26-65	.422	2-7 5-15	.286 .333	20-26 14-17	.769 .824	28 17	24 13	52 30	17-0 18-0	10 9	19 9	7 4	6 11	30 42		12 16
West Virginia	2/7/15	20-23-0	17-58	.293	4-17	.235	5-10	.500	12	26	38	17-0	9	17	6	9	18		17
at lowa Štate		25-36-0	18-46	.391	8-24	.333	17-22	.773	5	32	37	9-0	13	15	3	7	32	18	11
West Virginia	2/10/15	27-32-0	24-51	.471	1-4	.250	10-16	.625	6	25	31	12-0	11	9	6	7	30		9
vs. Kansas West Virginia	2/15/15	15-41-0 28-23-0	23-55 18-58	.418	7-21 5-15	.333	3-5 10-17	.600	8	24 15	32 21	14-0 12-0	15 14	13 13	3	4	13 17		25 22
vs. No. 3 Baylor	2/13/13	47-32-0	35-65	.538	2-4	.500	7-9	.778	14	36	50	14-0	30	19	6	9	21		32
West Virginia	2/18/15	13-33-0	17-48	.354	2-11	.182	10-18	.556	6	25	31	16-0	4	22	8	9	16		15
vs. Oklahoma Stat West Virginia	e 2/21/15	23-29-0 26-28-0	22-54 16-62	.407	0-2 5-16	.000	8-16 13-18	.500	12 16	27 26	39 42	18-1 13-0	18 11	21 12	3	9 13	24 25	26	2 12
vs. Iowa State	2/21/1J	36-16-0	19-53	.290	6-23	.261	8-14	.571	11	20	42	13-1	11	17	3	5	36		7
West Virginia	2/24/15	27-36-0	25-77	.325	6-26	.231	7-10	.700	20	19	39	13-0	15	7	5	11	37		18
at TCU West Virginia	3/1/15	39-34-0 25-36-15	24-50 25-64	.480	8-15 5-16	.533	17-18 21-24	.944 .875	8	33 24	41 36	13-0 19-1	9 14	17 11	4	5	38 43		22 8
vs. No. 24 Texas	5/1/15	33-28-8	25-64	.439	4-10	.313 .400	15-21	.875	11	24 28	30 39	21-1	14	17	2	° 5	45 29		° 26
West Virginia	3/3/15	36-19-0	20-54	.370	7-18	.389	8-8	1.000	14	31	45	20-0	17	18	9	4	22	24	9
at Kansas State	2/6/45	29-30-0	16-57	.281	5-19	.263	22-24	.917	12	20	32	10-0	10	7	3	12	38		5
West Virginia vs. Texas Tech	3/6/15	27-32-0 24-16-0	21-50 14-53	.420 .264	5-10 3-16	.500 .188	12-14 9-17	.857 .529	9 10	33 20	42 30	19-0 12-0	13 5	21 16	6 2	12 8	23 34	22 6	14 0
West Virginia	3/7/15	20-35-0	20-55	.364	7-18	.389	8-14	.529	13	19	32	26-0	14	10	5	4	34		6
vs. Oklaĥoma		34-33-0	20-53	.377	4-12	.333	23-20	.767	15	25	40	16-0	11	9	2	1	36	14	17
West Virginia vs. Buffalo	3/19/15	50-34-0 28-33-0	28-68 20-66		10-19 3-13		18-21 18-24	.857 .750	20 18	30 22	50 40	18-0 19-0	23 6	12 10	4 3	5 9	20 34		38 18
West Virginia	3/24/15	28-33-0	19-47		4-15		15-24	./50	18	30	40	19-0	12	10	5	4	25		5
vs. Hampton		15-24-0	14-52	.264	0-9	.000	11-18	.611	13	24	37	17-0	4	14	3	б	27	6	6
West Virginia	3/26/15	35-25-0	23-66		6-16		8-17	.471	18	31	49	14-0	16	7	3	5	17		17
vs. Duquesne West Virginia	3/29/15	21-18-0 30-32-13	14-51 26-61		3-14		8-14 22-33	.571 .667	9 16	29 31	38 46	16-0 15-0	7	14 14	5	5	28 28		2 12
vs. Villanova	J/ZJ/1J	27-35-8	26-61		9-28	.321	22-35 9-14	.643	10	24	40 34	21-0	16	14	0	9 10	20 16		12
West Virginia	4/1/15	26-27-13	22-64	.344	1-5	.200	21-27	.778	21	37	58	14-0	8	11	14	4	37	24	5
vs. Temple	A / A / 4 F	31-22-5	21-71		9-21		7-18	.389	21	26	47	19-1	9	9	4	6	42		14
West Virginia vs. UCLA	4/4/15	28-32-0 28-32-0	19-58 20-52	.328 .385	5-16 1-6		17-20 21-28	.850 .750	16 15	22 25	38 40	21-1 20-1	11 8	13 13	4 6	7 11	24 38		13 18
V3. UCLA		20-32-0	20-32	.202	1-0	.10/	21-20	./ 50	13	22	<del>4</del> 0	20-1	0	15	U		20	0	10

WVU Game Highs	WVU Game Lows	OPP Game Highs	OPP Game Lows
Points 101 SFU 12/29/14	Points 43at ISU	Points	Points
FGM 39 SFU 12/29/14	FGM	FGM 36 at OHST 12/22/14	FGM 12 EVAN 11/26/14
FGA	FGA	FGA 75at MSU 11/20/14	FGA 47 IPFW 12/13/14
FG Pct 54.2, 2x, SFU 12/29/14	FG Pct	FG Pct 53.8at BAY2/15/15	FG Pct 20.7 EVAN 11/26/14
3FGM 11	3FGM1, 4x,NOVA	3FGM 13at OHST 12/22/14	3FGM
3FGA26at TCU2/24/15	3FGA	3FGA 29, 2x, at OHST 12/22/14	3FGA2/18/15
3FG Pct 52.6 UB	3FG Pct 6.3TTU	3FG Pct 75.0 CSU 12/6/14	3FG Pct 0.0, 2x, HAM
FTM	FTM 5at ISU 2/7/15	FTM 23, 2x, vs. OU 3/7/15	FTM2/10/15
FTA 34 OU 2/1/15	FTA 8at K-STATE 3/3/15	FTA 30 vs. OU 3/7/15	FTA2/10/15
FT Pct 100.0 at K-STATE 3/3/15	FT Pct 18.2 TTU 1/14/15	FT Pct	FT Pct 37.5 vs. MAR 12/20/14
Rebounds 62 EVAN 11/26/14	Rebounds 21 at BAY 2/15/15	Rebounds 50at BAY2/15/15	Rebounds 30, 3x, vs. TTU
Assists	Assists 4OSU	Assists	Assists
Steals 18 IPFW 12/13/14	Steals	Steals 12,2x, at K-STATE 3/3/15	Steals
Blocks	Blocks	Blocks	Blocks 0NOVA
Turnovers 26at OHST 12/22/14	Turnovers7, 3x,DUQ	Turnovers 26DUQ 12/10/14	Turnovers 7at K-STATE 3/3/15

2014 Big 12 Conference Regular Season Co-Champions | 11 Postseason Appearances in 12 Seasons | 10 21-win Seasons in 13 Years

				GAME HIGHS			
Opponent	Date	Score	Points	Rebounds	Assists	Steals	Blocked shots
EASTERN KENTUCKY	11/15/14		23-Holmes, Bria	11-Leary, Crystal	2-Simpson, Dominiqu Stepney, Linda Holmes, Bria		4-Leary, Crystal
SETON HALL at Mississippi State	11/17/14 11/20/14	89-87 61-74	36-Holmes, Bria 23-Fields, Averee	15-Fields, Averee 9-Leary, Crystal	9-Stepney, Linda 5-Stepney, Linda	2-Montgomery, Lanay 2-Fields, Averee Leary, Crystal Holmes, Bria Muldrow, Teana	2-Montgomery, Lanay 2-Holmes, Bria Montgomery, Lanay
EVANSVILLE	11/26/14	83-39	32-Holmes, Bria	9-Muldrow, Teana	5-Stepney, Linda Holmes, Bria	2-Warren, Tyara Leary, Crystal	4-Leary, Crystal
FAIRFIELD	11/29/14	67-53	18-Fields, Averee	7-Holmes, Bria Leary, Crystal	10-Stepney, Linda	4-McDonald, Bre	3-Montgomery, Lanay
at Fairleigh Dickinson	12/3/14	80-52	25-Holmes, Bria	9-Fields, Averee	3-Fields, Averee Holmes, Bria	4-Holmes, Bria Fields, Averee	5-Montgomery, Lanay
COPPIN STATE	12/6/14	83-43	20-Holmes, Bria	12-Montgomery, Lana	7-Stepney, Linda	5-Holmes, Bria	5-Montgomery, Lanay
DUQUESNE	12/10/14	79-60	27-Holmes, Bria	6-Stepney, Linda	5-Stepney, Linda	5-Holmes, Bria	5-Montgomery, Lanay
IPFW	12/13/14	82-48	23-Fields, Averee	7-Leary, Crystal Fields, Averee	11-Stepney, Linda	4-Holmes, Bria	4-Montgomery, Lanay
vs Marshall	12/20/14	69-56	16-Holmes, Bria	14-Montgomery, Lana Muldrow, Teana	7-Stepney, Linda	3-Montgomery, Lanay	6-Montgomery, Lanay
at Ohio State	12/22/14	54-96	17-Holmes, Bria	10-Fields, Averee	2-Fields, Averee Stepney, Linda Holmes, Bria	2-Leary, Crystal	5-Montgomery, Lanay
SAINT FRANCIS	12/29/14	101-46	23-Muldrow, Teana Holmes, Bria	11-Montgomery, Lana	12-Stepney, Linda	4-Holmes, Bria	3-Montgomery, Lanay
at OKLAHOMA	1/4/15	60-71	23-Holmes, Bria	7-Holmes, Bria	3-Stepney, Linda	4-Warren, Tyara	3-Holmes, Bria
at Texas	1/7/15	55-61	22-Holmes, Bria	5-Stepney, Linda Leary, Crystal	3-Stepney, Linda	3-Stepney, Linda	4-Montgomery, Lanay
BAYLOR	1/10/15	62-66	17-Holmes, Bria	17-Montgomery, Lana	6-Stepney, Linda	2-Fields, Averee	4-Montgomery, Lanay
TEXAS TECH	1/14/15	45-55	16-Holmes, Bria	14-Montgomery, Lana	4-Stepney, Linda	2-Holmes, Bria	4-Montgomery, Lanay
at Oklahoma State	1/17/15	61-49	16-McDonald, Bre	12-Montgomery, Lana	5-Stepney, Linda	1-Fields, Averee Leary, Crystal	6-Montgomery, Lanay
KANSAS STATE at Kansas	1/21/15 1/24/15	63-51 59-65	22-Morton, Jessica 16-Holmes, Bria	12-Montgomery, Lana 9-Fields, Averee	5-Holmes, Bria 2-Fields, Averee Stepney, Linda	2-Montgomery, Lanay 4-Stepney, Linda	9-Montgomery, Lanay 1-Holmes, Bria Montgomery, Lanay Leary, Crystal
at Texas Tech	1/28/15	57-73	17-Holmes, Bria	9-Montgomery, Lanay		4-Fields, Averee	3-Montgomery, Lanay
OKLAHOMA TCU	2/1/15 2/4/15	78-69 76-71	19-McDonald, Bre 30-Holmes, Bria	12-Fields, Averee 10-Fields, Averee	4-Fields, Averee 4-Holmes, Bria	5-McDonald, Bre 3-McDonald, Bre	3-Montgomery, Lanay 2-Morton, Jessica
at Iowa State	2/7/15	43-61	14-Morton, Jessica	11-Montgomery, Lana	2-Holmes, Bria Stepney, Linda Fields, Averee	4-Fields, Averee	Montgomery, Lanay 2-Montgomery, Lanay
KANSAS	2/10/15	59-56	27-Holmes, Bria	8-Montgomery, Lanay		2-Holmes, Bria Fields, Averee	3-Montgomery, Lanay
at Baylor	2/15/15	51-79	16-Muldrow, Teana	5-Fields, Averee	5-Stepney, Linda	4-Fields, Averee	4-Montgomery, Lanay
OKLAHOMA STATE	2/18/15	46-52	12-Holmes, Bria	6-Stepney, Linda	2-Holmes, Bria	4-Fields, Averee	7-Montgomery, Lanay
IOWA STATE	2/21/15		14-Stepney, Linda	6-Muldrow, Teana	6-Stepney, Linda	4-Fields, Averee	3-Fields, Averee
at TCU	2/24/15	63-73	24-Holmes, Bria	7-Fields, Averee	5-Stepney, Linda	4-Holmes, Bria	3-Muldrow, Teana
TEXAS	3/1/15	76-69	19-Holmes, Bria Fields, Averee	8-Holmes, Bria McDonald, Bre	7-Stepney, Linda	2-Fields, Averee Stepney, Linda	1-Montgomery, Lanay Fields, Averee
at Kansas State	3/3/15		17-Holmes, Bria	13-Montgomery, Lana	6-Stepney, Linda	2-Holmes, Bria	6-Montgomery, Lanay
vs Texas Tech	3/6/15	59-40	21-Holmes, Bria	8-Muldrow, Teana	7-Stepney, Linda	3-Montgomery, Kayla	2-Montgomery, Lanay

 $\checkmark$ 

### GAME HIGHS CONTINUED

						Stepney, Linda	
vs oklahoma	3/7/15	55-67	17-Holmes, Bria	9-Montgomery, Lanay	7-Holmes, Bria	2-Stepney, Linda	1-Holmes, Bria Montgomery, Lanay Stepney, Linda Muldrow, Teana Leary, Crystal
BUFFALO	3/19/15	84-61	20-Holmes, Bria Muldrow, Teana	8-Fields, Averee	6-Holmes, Bria	2-Morton, Jessica	1-Fields, Averee Montgomery, Lanay Holmes, Bria Muldrow, Teana
HAMPTON	3/24/15	57-39	16-Fields, Averee	10-Montgomery, Lana	3-Holmes, Bria Morton, Jessica Fields, Averee	2-Muldrow, Teana	3-Montgomery, Lanay
DUQUESNE	3/26/15	60-39	19-Fields, Averee	11-Fields, Averee	7-Stepney, Linda	2-Fields, Averee	2-Montgomery, Lanay
VILLANOVA	3/29/15	75-70	22-Fields, Averee	12-Fields, Averee	5-Holmes, Bria	4-Stepney, Linda	2-Holmes, Bria
TEMPLE	4/1/15	66-58	22-Holmes, Bria	24-Montgomery, Lana	3-McDonald, Bre Fields, Averee	1-Stepney, Linda Leary, Crystal Holmes, Bria Montgomery, Lanay	8-Montgomery, Lanay
UCLA	4/4/15	60-62	17-Fields, Averee	8-Leary, Crystal	6-Holmes, Bria	3-Stepney, Linda	3-Montgomery, Lanay

			_	DOINT		DS-ASSIS	тс —			
								11	15	20
Oppoport	Date	Score		00 SIMPSON,DO	03 WARREN,TYA	04 MONTGOMER	05 FIELDS,AVE	11 MULDOW TE	15 MONTGOMER	20 MCDONALD R
Opponent EASTERN KENTUCKY	11/15/14	67-42	W	3-3-2	3-1-0	2-0-1	12-3-0	8-5-1	0-6-0	DNP
SETON HALL	11/17/14	89-87	W	2-1-1	DNP	0-0-0	21-15-5	19-9-2	0-0-0	DNP
at Mississippi State	11/20/14	61-74	L	2-1-1	0-0-0	0-0-0	23-3-4	7-5-1	2-5-0	DNP
EVANSVILLE	11/26/14	83-39	W	2-2-2	1-6-0	0-1-0	12-5-3	9-9-0	1-4-0	9-6-2
FAIRFIELD	11/20/14	67-53	W	0-0-0	0-0-0	DNP	12-5-5	10-4-0	4-5-0	8-6-2
at Fairleigh Dickinson	12/3/14	80-52	W	5-0-0	3-2-0	DNP	10-9-3	4-4-1	6-8-0	9-4-0
COPPIN STATE	12/6/14	83-43	W	0-2-0	4-2-1	DNP	15-10-3	11-4-2	10-12-0	9-3-0
DUQUESNE	12/0/14	79-60	W	2-1-1	3-3-0	DNP	20-5-2	3-2-2	8-5-0	6-2-4
IPFW	12/13/14	82-48	W	0-3-1	0-3-0	0-0-1	23-7-4	13-3-1	4-3-0	4-0-0
vs Marshall	12/20/14	69-56	W	0-1-0	10-3-2	DNP	12-6-2	4-14-1	15-14-0	0-3-1
at Ohio State	12/20/14	54-96	L	0-1-0	0-1-0	0-0-0	12-10-2	3-5-0	6-8-0	2-2-0
SAINT FRANCIS	12/22/14		W	2-3-2	7-2-1	0-0-0	18-9-5	23-8-1	6-11-1	5-1-0
at OKLAHOMA	1/4/15	60-71	L	0-1-0	10-2-1	DNP	16-2-1	0-5-1	3-6-0	0-2-0
at Texas	1/4/15	55-61	L	DNP	0-3-0	0-0-0	12-4-0	10-4-0	2-1-0	2-2-0
BAYLOR	1/10/15	62-66	L	DNP	0-3-0	0-0-0	12-4-0	4-3-1	12-17-0	0-1-1
TEXAS TECH	1/14/15	45-55	L	DNP	0-2-2	DNP	14-0-4	5-4-1	4-14-0	2-1-0
at Oklahoma State	1/17/15	61-49	W	DNP	DNP	0-4-0	6-7-3	0-1-0	6-12-1	16-3-4
KANSAS STATE	1/21/15	63-51	W	DNP	0-1-0	0-1-0	12-9-0	1-0-2	6-12-0	11-2-3
at Kansas	1/24/15	59-65	L	DNP	DNP	2-1-0	12.7.0	5-1-0	1-1-0	9-6-0
at Texas Tech	1/28/15	57-73	I	DNP	3-1-1	DNP	3-3-1	3-6-1	4-9-0	2-3-0
OKLAHOMA	2/1/15	78-69	W	DNP	DNP	5-2-0	12-12-4	6-5-0	7-6-0	19-4-3
TCU	2/4/15	76-71	W	0-0-0	DNP	DNP	13-10-2	0-1-0	2-9-1	19-4-0
at Iowa State	2/7/15	43-61	L	DNP	0-0-0	0-0-0	8-7-2	3-3-1	0-11-0	2-0-0
KANSAS	2/10/15	59-56	W	DNP	DNP	0-1-0	10-7-2	3-0-0	6-8-1	4-2-0
at Baylor	2/15/15	51-79	L	DNP	DNP	0-0-0	7-5-3	16-3-1	5-3-1	2-1-0
OKLAHOMA STATE	2/18/15	46-52	1	DNP	DNP	3-3-0	10-2-0	5-4-0	0-4-1	6-4-0
IOWA STATE	2/21/15	54-52	W	0-0-0	DNP	0-1-0	12-5-3	10-6-2	2-5-0	3-3-0
at TCU	2/24/15	63-73	1	DNP	DNP	0-0-0	8-7-3	11-6-2	0-5-0	11-6-1
TEXAS	3/1/15	76-69	W	DNP	DNP	0-0-0	19-6-2	6-3-1	2-2-0	13-8-3
at Kansas State	3/3/15	55-59	1	DNP	DNP	2-2-0	10-10-4	5-2-0	0-13-0	14-7-2
vs Texas Tech	3/6/15	59-40	W	DNP	DNP	0-2-0	13-3-3	7-8-0	1-6-1	8-5-1
vs OKLAHOMA	3/7/15	55-67	1	DNP	DNP	0-1-0	13-5-0	6-2-0	2-9-0	12-4-1
BUFFALO	3/19/15	84-61	W	5-2-0	DNP	0-1-0	12-8-3	20-4-2	8-6-1	6-2-1
HAMPTON	3/24/15	57-39	W	DNP	DNP	0-0-0	16-7-3	2-3-0	7-10-0	4-5-2
DUQUESNE	3/26/15	60-39	W	DNP	DNP	0-0-0	19-11-4	15-6-1	4-6-0	3-4-1
VILLANOVA	3/29/15	75-70	W	DNP	DNP	DNP	22-12-1	0-0-0	6-4-0	7-9-1
TEMPLE	4/1/15	66-58	W	DNP	DNP	0-0-0	20-8-3	3-4-1	4-24-0	6-5-3
UCLA	4/4/15	60-62	L	DNP	DNP	DNP	17-3-0	2-1-0	0-6-0	6-3-3
		00.02	-	2	2	2		2.0	000	

### POINTS-REBOUNDS-ASSISTS CONTINUED

				21	22	23	32
Opponent	Date	Score		MORTON, JES	STEPNEY,LI	HOLMES, BRI	LEARY,CRYS
EASTERN KENTUCKY	11/15/14	67-42	W	DNP	13-7-2	23-3-2	3-11-0
SETON HALL	11/17/14	89-87	W	DNP	6-6-9	36-1-3	5-6-0
at Mississippi State	11/20/14	61-74	L	DNP	4-3-5	18-6-2	5-9-0
EVANSVILLE	11/26/14	83-39	W	DNP	3-6-5	32-6-5	14-7-0
FAIRFIELD	11/29/14	67-53	W	DNP	3-4-10	15-7-3	9-7-0
at Fairleigh Dickinson	12/3/14	80-52	W	DNP	13-0-2	25-4-3	5-8-0
COPPIN STATE	12/6/14	83-43	W	DNP	8-6-7	20-7-4	6-5-0
DUQUESNE	12/10/14	79-60	W	DNP	8-6-5	27-3-4	2-4-1
IPFW	12/13/14	82-48	W	DNP	13-2-11	17-5-2	8-7-1
vs Marshall	12/20/14	69-56	W	DNP	6-4-7	16-5-0	6-3-1
at Ohio State	12/22/14	54-96	L	DNP	8-6-2	17-5-2	6-8-0
SAINT FRANCIS	12/29/14	101-46	W	DNP	3-6-12	23-7-7	14-6-0
at OKLAHOMA	1/4/15	60-71	L	DNP	4-5-3	23-7-1	4-3-0
at Texas	1/7/15	55-61	L	DNP	1-5-3	22-3-2	6-5-1
BAYLOR	1/10/15	62-66	L	DNP	10-2-6	17-3-3	5-8-0
TEXAS TECH	1/14/15	45-55	L	2-0-0	2-6-4	16-4-0	0-9-2
at Oklahoma State	1/17/15	61-49	W	7-1-0	15-6-5	10-10-0	1-5-0
KANSAS STATE	1/21/15	63-51	W	22-4-1	0-2-2	10-4-5	1-3-0
at Kansas	1/24/15	59-65	L	10-5-0	4-2-2	16-4-1	2-7-0
at Texas Tech	1/28/15	57-73	L	9-4-0	16-4-3	17-3-2	0-1-0
OKLAHOMA	2/1/15	78-69	W	5-0-1	9-3-2	9-3-3	6-3-1
TCU	2/4/15	76-71	W	6-7-1	0-3-1	30-6-4	6-8-1
at Iowa State	2/7/15	43-61	L	14-1-1	3-6-2	13-6-2	0-2-1
KANSAS	2/10/15	59-56	W	4-1-1	3-7-3	27-1-4	2-0-0
at Baylor	2/15/15	51-79	L	6-0-0	0-2-5	15-1-4	0-1-0
OKLAHOMA STATE	2/18/15	46-52	L	5-3-0	4-6-1	12-0-2	1-1-0
IOWA STATE	2/21/15	54-52	W	0-0-0	14-4-6	11-4-0	2-4-0
at TCU	2/24/15	63-73	L	6-1-2	2-2-5	24-4-2	1-6-0
TEXAS	3/1/15	76-69	W	0-0-0	11-2-7	19-8-1	6-3-0
at Kansas State	3/3/15	55-59	L	0-2-2	5-3-6	17-4-3	2-1-0
vs Texas Tech	3/6/15	59-40	W	7-2-0	2-7-7	21-0-1	0-4-0
vs OKLAHOMA	3/7/15	55-67	L	0-1-0	5-1-6	17-3-7	0-3-0
BUFFALO	3/19/15	84-61	W	11-5-3	0-3-5	20-7-6	2-7-2
HAMPTON	3/24/15	57-39	W	3-2-3	14-4-1	11-6-3	0-1-0
DUQUESNE	3/26/15	60-39	W	2-2-2	0-5-7	17-6-1	0-5-0
VILLANOVA	3/29/15	75-70	W	4-0-0	11-4-4	17-5-5	8-11-0
TEMPLE	4/1/15	66-58	W	0-1-0	9-4-1	22-3-0	2-2-0
UCLA	4/4/15	60-62	L	6-3-1	10-3-1	14-5-6	5-8-0

### **GAME-BY-GAME STARTERS**

Opponent	Point Guard	Guard	Guard	Guard/Forward	Center	Total*
Eastern Kentucky	Linda Stepney	Teana Muldrow	Bria Holmes	Averee Fields	Lanay Montgomery	9
Seton Hall	Linda Stepney	Teana Muldrow	Bria Holmes	Averee Fields	Lanay Montgomery	8
at Mississippi State	Linda Stepney	Teana Muldrow	Bria Holmes	Averee Fields	Lanay Montgomery	9
Evansville	Linda Stepney	Teana Muldrow	Bria Holmes	Averee Fields	Lanay Montgomery	10
Fairfield	Linda Stepney	Teana Muldrow	Bria Holmes	Averee Fields	Lanay Montgomery	9
at Fairleigh Dickinson	Linda Stepney	Teana Muldrow	Bria Holmes	Averee Fields	Lanay Montgomery	9
Coppin State	Linda Stepney	Teana Muldrow	Bria Holmes	Averee Fields	Lanay Montgomery	9
Duquesne	Linda Stepney	Teana Muldrow	Bria Holmes	Averee Fields	Lanay Montgomery	9
PFŴ	Linda Stepney	Teana Muldrow	Bria Holmes	Averee Fields	Lanay Montgomery	10
vs. Marshall	Linda Stepney	Teana Muldrow	Bria Holmes	Averee Fields	Lanay Montgomery	9
at Ohio State	Linda Stepney	Teana Muldrow	Bria Holmes	Averee Fields	Lanay Montgomery	10
Saint Francis	Linda Stepney	Teana Muldrow	Bria Holmes	Averee Fields	Lanay Montgomery	10
at Oklahoma	Linda Stepney	Teana Muldrow	Bria Holmes	Averee Fields	Lanay Montgomery	9
at No. 3 Texas	Linda Stepney	Teana Muldrow	Bria Holmes	Averee Fields	Lanay Montgomery	9
No. 5 Baylor	Linda Stepney	Teana Muldrow	Bria Holmes	Averee Fields	Lanay Montgomery	9
Texas Tech	Linda Stepney	Teana Muldrow	Bria Holmes	Averee Fields	Lanay Montgomery	9
at No. 21 Oklahoma State	Linda Stepney	Bre McDonald	Bria Holmes	Averee Fields	Lanay Montgomery	9
Kansas State	Linda Stepney	Bre McDonald	Bria Holmes	Averee Fields	Lanay Montgomery	10
at Kansas	Linda Stepney	Bre McDonald	Bria Holmes	Averee Fields	Lanay Montgomery	9
at Texas	Linda Stepney	Jessica Morton	Bria Holmes	Averee Fields	Lanay Montgomery	9
No. 24 Oklahoma	Linda Stepney	Bre McDonald	Bria Holmes	Averee Fields	Lanay Montgomery	9
TCU	Linda Stepney	Bre McDonald	Bria Holmes	Averee Fields	Lanay Montgomery	9
at Iowa State	Linda Stepney	Bre McDonald	Bria Holmes	Averee Fields	Lanay Montgomery	10
Kansas	Linda Stepney	Bre McDonald	Bria Holmes	Averee Fields	Lanay Montgomery	9
at No. 3 Baylor	Linda Stepney	Bre McDonald	Bria Holmes	Averee Fields	Lanay Montgomery	9
Oklahoma State	Linda Stepney	Teana Muldrow	Bria Holmes	Averee Fields	Lanay Montgomery	9
owa State	Linda Stepney	Bre McDonald	Bria Holmes	Averee Fields	Lanay Montgomery	10
at TCU	Linda Stepney	Bre McDonald	Bria Holmes	Averee Fields	Lanay Montgomery	9
No. 24 Texas	Linda Stepney	Bre McDonald	Bria Holmes	Averee Fields	Crystal Leary	9
at Kansas State	Linda Stepney	Bre McDonald	Bria Holmes	Averee Fields	Lanay Montgomery	9
vs. Texas Tech	Linda Stepney	Bre McDonald	Bria Holmes	Averee Fields	Lanay Montgomery	9
vs. Oklahoma	Linda Stepney	Bre McDonald	Bria Holmes	Averee Fields	Lanay Montgomery	9
Buffalo	Linda Stepney	Bre McDonald	Bria Holmes	Averee Fields	Lanay Montgomery	10
Hampton	Linda Stepney	Bre McDonald	Bria Holmes	Averee Fields	Lanay Montgomery	9
Duquesne	Linda Stepney	Bre McDonald	Bria Holmes	Averee Fields	Lanay Montgomery	9
Villanova	Linda Stepney	Bre McDonald	Bria Holmes	Averee Fields	Lanay Montgomery	8
Temple	Linda Stepney	Bre McDonald	Bria Holmes	Averee Fields	Lanay Montgomery	9
UCLA	Linda Stepney	Bre McDonald	Bria Holmes	Averee Fields	Lanay Montgomery	8

\*Total stands for the total number of Mountaineer players that saw playing time in each game

#### Game #1

#### 17/17 West Virginia 67, Eastern Kentucky 42 Nov. 15, 2014 • WVU Coliseum Morgantown, W.Va.

#### -

		Total	3-Ptr		Rel	oour	ıds							
Easern Kentucky 42 + 0-1 Total 3-Ptr Rebounds           Easern Kentucky 42 + 0-1         Total 3-Ptr Rebounds         Rebounds           2* Happer, Shelly         r         0-1         0-0         2-4         1         1         1         1         0														
20	HARPER, Shelly r	2-5	1-2	2-4	1	4	5	4	7	1	2	0	1	34
21		0-1	0-0	2-4	0	1		4	2	0	1	0	0	20
		0-3	0-1	3-5	0			3		õ	1	õ		16
04		2-5	1-3	0-0	2					0	3	1	1	11
		4-11		0-0		6				õ	1	ò	1	20
0.2		3.8	2-4	0-1	0	3	3	0	8	1	4	0	1	2
		3-14	1-2	1-3	3	1		3		1	2	õ	1	21
				0-0		0	0			0		0	0	
23		0-0	0-0	0-0	0	õ	õ	ò	0	õ	õ	õ	ō	
		0-0	0-0	0-0	0	0		0		0	0	0	0	
		0.1	00	1.2					· 1			0		~
-	Totals	14-51	5-15	9-19	9	29	38	24	42	3	19	1	6	200
3FG FT	% 1st Half: 2-9 22.2% 2nd % 1st Half: 3-5 60.0% 2nd	half: 3	-6 50.0	1% Gan	ne:	5-15	33	1.3%						lebou
		Total	3-Ptr		Rel	our	ds							
	Player			ET-ETA				DE	тр		то	BIŁ	StI	M
_														
		0.	00	54										~
-		24-56	6-23	13-22				22	67	8	16	8	5	20
3FG FT	% 1st Half: 3-12 25.0% 2nd % 1st Half: 5-10 50.0% 2nd	half: 3 half: 8	11 27.3	1% Gan 1% Gan	ne:	6-23	26	.1%						lebou
Fech Atter Sam Sco East	nical fouls: Eastern Kentucky-Nor	2nd To 23 4	evin Peth /irginia-N otal 12 57	tel one.		Poin EKU WVL		In Paint 16 26	0 T/ 1 1	0 0 7	2nd hanc 5 8	e Br	ast eak 2 6	Ben 17 11
	FG - EKU 2nd-00:06, WVU 2nd-00:48 ist lead - EKU by 4 1st-15:37, WVU bed for 10:40, WVU led for 25:44, Ga	y 28 2nd-0							core ti ad ch					

#### Recap

Junior Bria Holmes' game-leading 23 points carried the No. 17-ranked West Virginia women's basketball team past Eastern Kentucky, 67-42, on Saturday evening in the opening round of the Preseason WNIT at the WVU Coliseum.

West Virginia (1-0) used a 12-point run to close out the first half and took a commanding 30-19 halftime lead. WVU added four more points to the run in the second half before EKU came firing back.

The Colonels (0-1) cut the deficit to 11 midway through the second half, but were unable to overcome the stingy play from WVU. West Virginia is now 13-1 in season openers under head coach Mike Carey.

Holmes tied a career-high with nine field goal makes. Her 24 attempts tied five others for 10th most field goals shot by a Mountaineer junior. The Big 12 Preseason Player of the Year notched three steals, two assists and a block in 37 minutes of play.

Veteran leaders Linda Stepney and Averee Fields each reached double-digits with 13 and 12 points, respectively. The duo combined for 10-of-14 from the field. Stepney handed out three assists and committed just one turnover in 36 minutes.

Crystal Leary, a native of Norfolk, Virginia, grabbed 11 rebounds and swatted away a career-high four blocks in the win. Freshman Teana Muldrow tallied eight points and pulled in five boards during the win.

EKU's Michaela Hunter, Mariah Massengill and Shameekia Murray each had a team-leading eight points for the Colonels. Hunter corralled seven rebounds, including six off the defensive glass.

The Mountaineers made 24-of-56 from the field for 42.9 percent, holding EKU to 14-of-51 for 27.5 percent. WVU hit six treys compared to the Colonels' five. The Mountaineers held a slight rebounding edge 44-38, scoring 26 points in the paint. The Colonels won the points off turnover battle, 17-12.

Early in the contest, Eastern Kentucky capitalized on WVU's shooting woes as the Colonels took a 6-2 edge through the first five minutes. Holmes hit back-to-back triples cutting the Mountaineers deficit to 9-8 with 14-plus minutes remaining.

WVU found its first lead with a Holmes layup to take a 13-12 edge. EKU quickly responded with its second triple to regain the edge. Both teams swapped leads until Stepney hit a game-tying free throw at 19-19. The Mountaineers closed out the first half on a 12-0 run in the final five minutes to take a commanding 30-19 halftime advantage.

Holmes led all scorers at the half with 17 points, while Leary pulled in seven rebounds. EKU's Murray led the Colonels with six first-half points. WVU shot 35.5 percent (11-of-31) from the field, while EKU was limited to 7-of-28 for 25 percent.

The Mountaineers' momentum continued into the second half as WVU stretched its lead to 15. Eastern Kentucky snapped its seven-minute drought with a trey from Alexus Cooper.

WVU shot over 50 percent for the majority of the second half to take a commanding lead over the Colonels and collect their first victory of the season.

#### Game #2 17/17 West Virginia 89, Seton Hall 87 Nov. 17, 2014 • WVU Coliseum Morgantown, W.Va.

Seton Hall 87 • 1-1 
 Stl
 Min

 2
 34

 2
 34

 1
 32

 1
 35

 3
 38

 0
 4

 0
 12

 0
 3

 0
 8
 FG-FGA FG-FGA 11-17 7-12 3-9 0-1 5-8 2-3 Off Def Tot Player
 ICHARDSON-SMITH 1 7 8 4 8 12 1 6 7 1 3 4 1 2 3 0 0 0 1 2 3 0 0 0 1 2 3 0 0 0 1 2 3 0 0 1 2 3 1 4 RICHARDSON-SMITH, ALL, Bra'Shey JOHNSON, Janee SIMMONS, Daisha SIMMONS, Ka-Deidre EKEDIGWE, Chizoba MOSLEY, Jordan LUNDBERG, Claire GORDON, Lubirdia Toram 3-4 0-0 3-4 11-14 0-0 0-0 0-0 0-0 0-0 2 1 3 0 0 0 0 6 12 14 20 0 3 0 0 0-1 2-3 1-3 1-3 0-0 1-3 0-0 0-0 0-0 0 0 0 6 4 0 10 2 0 0 1 0 0 1 0 0 0 0 0 0 0 5-8 5-17 4-11 0-0 1-4 0-0 0-1 1 6 1 3 1 2 0 0 1 2 0 0 1 1 Team 29-67 12-25 17-22 18 14 200 FG % 1st Half: 14-30 46.7% 2nd half: 15-37 40.5% Game: 29-67 43.3% 3FG % 1st Half: 71-12 58.3% 2nd half: 5-13 38.5% Game: 12-25 48.0% FT % 1st Half: 10-14 71.4% 2nd half: 7-8 87.5% Game: 17-22 77.3% Deadball Rebounds West Virginia 89 • 2-0 Off Def To 5 10 1 2 7 1 3 1 5 1 0 Player Fields, Averee Muldrow, Teana Montgomery, Lanay Stepney, Linda Holmes, Bria Simpson, Dominique Montgomery, Kayla Leary, Crystal Team 7-10 6-15 0-1 2-6 10-19 1-6 0-0 1-7 0-0 6-11 0-0 1-3 4-9 0-1 0-0 0-0 15 9 4 6 1 1 0 6 7-10 1-2 0-2 1-2 12-17 0-0 0-0 3-7 6 200 27-64 11-24 24-40 45 10 80 20 15 3 FG % 1st Half: 14-36 38.9% 2nd half: 13-28 46.4% Game: 27-64 42.2% 3FG % 1st Half: 6-14 42.9% 2nd half: 5-10 50.0% Game: 11-24 45.8% FT % 1st Half: 12-22 54.5% 2nd half: 12-18 66.7% Game: 24-40 60.0% cials: Amy Bonner, Angle Enlund, Frank Steratore hnical fouls: Seton Hall-Team. West Virginia-None. Attendance: 1078 Start Time: 7:05 End Time: 9:11 Score by periods 
 1st
 2nd
 Total

 45
 42
 87

 46
 43
 89
 In Off 2nd Fast Paint T/O Chance Break Bench 30 11 9 8 3 30 14 12 10 7 Score tied - 8 times. Lead changed - 15 times. Last FG - SHU 2nd-00:13, WVU 2nd-01:11. Largest lead - SHU by 4 1st-19:07, WVU by 9 2nd-03:36. SHU led for 09:31. WVU led for 25:30. Game was tied for 04:51.

#### Recap

The No. 17 West Virginia women's basketball team outlasted Seton Hall in an offensive showcase, 89-87, on Monday evening at the WVU Coliseum to advance to the Preseason WNIT semifinals.

The Mountaineers (2-0) trailed by four with nine minutes remaining. Averee Fields' layup at 7:09 gave WVU a brief 72-70 lead that it would never relinquish down the stretch.

WVU stretched its advantage to nine under four minutes to play, but Seton Hall (1-1) continued to battle back. A pair of free throws from Pirates star Ka-Deidre Simmons cut WVU's edge to one in the final 13 seconds. Redshirt freshman Teana Muldrow hit a free throw to give WVU an 89-87 lead with six seconds. A last layup attempt from Simmons fell short, as West Virginia secured the win.

Holmes, the Big 12 Preseason Player of the Year, put together one of the most memorable performances in WVU Coliseum history with a career-best 36 points in the win. The New Haven, Connecticut native's performance tied Kate Bulger (2003) for the second-most points in a single game at the Coliseum. Her effort also tied Bulger for third-most by a WVU junior.

Fields earned her first career double-double scoring performance with 21 points, 15 rebounds and dishing out five assists. Muldrow finished out double-figure scoring for WVU with 19 points and nine boards. The freshman's six triples tied three others for third most by a Mountaineer freshman with the most recent effort from Taylor Palmer in 2010 versus High Point.

Seton Hall had four players reach double-figures as Tabatha Richardson-Smith paced the Pirates with 32 points. Simmons finished as the second leading scoring with 20.

West Virginia connected on 27-of-64 from the field for 42.2 percent, while Seton Hall hit 29-of-67 for 43.3 percent. Both teams knocked down a combined 23 triples. Seton Hall hit 12-of-25 (48.0%) compared to WVU's 11-of-24 (45.8%). The Mountaineers won the rebound edge 45-43 and slightly captured the assists battle 20-18.

Seton Hall opened the game to a 4-0 lead. West Virginia used a seven-point run midway through the period to take a 24-18 lead at 10:15. Later in the half, Seton Hall's Simmons knocked down a wide-open trey to tie the contest 29-29.

WVU stretched its lead back to four before the Pirates' Richardson-Smith connected on a triple and layup, tying the game 38-38 with 3:25 on the clock. The Mountaineers once again went up by four. However, Daisha Simmons hit a layup to cut WVU's lead to 46-45 at the break.

The junior Holmes led all scorers with 16 points. Fields already had a double-double in the first half with 11 points and 11 boards. Richardson-Smith and Johnson each had double-figures with 12 and 10 points, respectively.

In the opening half, the Mountaineers went 14-of-36 from the field for 38.9 percent, including 6-of-14 from 3-point range. Seton Hall made 14-of-30 attempts for 46.7 percent, connecting on 5-of-12 from the perimeter. WVU won the rebound column, 29-13.

#### Game #3 Mississippi State 74, 17/16 West Virginia 61 Nov. 20, 2014 • Humphrey Coliseum Starkville, Miss.

West Virginia 61 • 2-1

•••	St inginia of 2-1	Total	3-Ptr		Rel	ooun	ds							
	Player	FG-FGA	FG-FGA	FT-FTA	Off	Def	Tot	PF	TP	A	то	Blk	Sti	Min
05	Fields, Averee r	8-14	1-1	6-6	0	3	3	3	23	4	2	0	2	37
11	Muldrow Teana r	3-10	0-3	1-1	4	1	5	5	7	1	3	0	2	31
15		0-0	0-0	2-3	2	3	5	5	2	Ó	2	2	0	15
			0-1	0-0	0			2	4	5	4	1	0	26
			2-8	0-0	2	4		3	18		8	2	2	40
00		1-5	0-1	0-0	0	2		1	2		2	0	0	15
	Warren Tyara	0-0	0-0	0-0	ō	0	0	2	0	0	0	0	0	1.1
		0-0	0-0	0-0	1	Ő	1	1	0	Ő	2	1	0	é
32		1-2	0-0	3-3	4	5	9	5	5	0	1	0	2	
					7	3	10							
		23-60	3-14	12,13	20	24	44	27	61	14	24	6	8	200
FT	% 1st Half: 6-6 100.0 2n													0
$\begin{array}{c c c c c c c c c c c c c c c c c c c $														
exp engreg         FG-TGA FC-TGA FC-TGA         FG-TGA FC-TGA         FG-TGA FC-TGA         FG-TGA         FG-TGA <th< td=""></th<>														
44		0-1	0-1	0-0				0	0	0	0	0	0	
		27.75	E 20	15.24				20	74	0	12	2	12	200
3FG	6 % 1st Half: 11-37 29.7% 2n 6 % 1st Half: 0-7 0.0% 2n	d half: 16 d half: 5	-38 42.1 -13 38.5	, 1% Gar 5% Gar	ne: 1 ne:	27-75	5 36 25	.0% .0%		U	10	2		Deadt
Tech Atte	nnical fouls: West Virginia-None. ndance: 2502	Mississippi	State-No	ne.										
Miss	sissippi State 35	39	74											

#### Recap

The No. 17/16 West Virginia University women's basketball team could not overcome a 15-point second half run by Mississippi State, as the Mountaineers fell 74-61 on Thursday evening at Humphrey Coliseum in the Preseason WNIT semifinal.

The Mountaineers (2-1) held a seven-point advantage early on, but MSU (3-0) would take a 35-32 halftime lead. WVU cut it to one at the 16 minute mark in the second half. However, Mississippi State used a 15-0 run to take control of the contest.

Not giving up, WVU cut the deficit to nine with less than six minutes remaining. However a pair of back-to-back treys from MSU kept the game out of reach. MSU out-manned the Mountaineers 31-20 on the offensive glass and forced 24 turnovers in the loss.

Averee Fields tallied a team-leading and career-best 23 points in the win, going 8-of-14 from the field. She handed out four assists and collected a pair of steals in 37 minutes. Junior Bria Holmes reached double-digits for the seventh straight game with 18 points. She pulled in six rebounds, recorded two blocks and had two steals. Crystal Leary was the top rebounder, pulling down nine boards and scoring five points.

Mississippi State was led by freshman Victoria Vivians' 26 points and five rebounds. Vivians hit four of MSU's five triples. Ketara Chapel's 19 points and Breanna Richardon's 10 rounded out double-digit scoring for the Bulldogs.

The Mountaineers shot 38.3 percent (23-of-60), while Mississippi State shot 36 percent (27-of-75). The second chance opportunities proved fruitful for Mississippi State as they won that column, 26-10.

West Virginia opened the game on a 7-1 edge. The Mountaineers stretched its first half edge to seven at 12:43. Guard Linda Stepney exited early in the first half due to foul trouble, fueling Mississippi State's 10-7 run to close the half. The Bulldogs made seven free throws at the end of the first half to take a 35-32 lead.

Holmes led the Mountaineers with 13 points, while Fields followed up with nine. The Bulldog's Ketara Chapel went 4-of-4 from the field and led MSU with nine points.

WVU shot 38.7 percent (12-of-31) from the field in the first half, while MSU was held to 29.7 percent (11-of-37). The Mountaineers were outrebounded 27-23, while committing 12 turnovers compared to MSU's seven.

In the second half, the Mountaineers pulled within one (42-41) at 16:21, but would remain scoreless over the next six minutes. Mississippi State went on a 15-0 run capitalizing on turnovers and dominating inside the paint.

WVU responded with six points, including back-to-back jumpers from Fields and Muldrow. Fields' bucket off the glass trimmed the deficit to nine with under six minutes to play. However, a trey and long-range jumper by Vivians stretched the Bulldogs lead back to double-figures.

West Virginia cut it to nine under four minutes, but another Vivians free throw and a triple ended the threat.

#### Game #4 22/21 West Virginia 83, Evansville 69 Nov. 26, 2014 • WVU Coliseum Morgantown, W.Va.

#### Evansville 39 • 1-3 Rebounds T-FA Off Def Tot F 0-2 1 3 0-0 2 1 3 0-0 2 5 7 3-10 0 2 2 2 0 3 3 0-0 2 0 0 0 0-0 0 0 0 0 0-0 0 0 0 0 0-0 0 0 0 0 0-2 1 2 3 0 FG-FGA FG-FGA FG-FGA 0-4 0-0 0-0 0-2-3 0-0 2-9 1-2 1-3 0-0 4-21 0-6 0-11 0-5 0-0 0-0 3-7 0-0 0-0 3-7 0-0 ## Player 14 Langston, Peyton 22 Robinson, Sasha 54 Ladd, Mallory 10 Reese, Taloni 24 Dickey, Sara 01 Hart, Khristian 0 4 9 2 16 2 0 6 0 21 20 29 29 35 24 11 23 8 0-2 0-0 4-6 0-0 8-10 2-2 0-0 0-2 0-2 0-0 2 3 3 2 1 Hart, Khristian Friday, Laura Johnson, Kenyia Owens, Hannah 1-13 14-22 200 12-58 FG % 1st Half: 6-27 22.2% 2nd half: 6-31 19.4% Game: 12-58 20.7% 3FG % 1st Half: 1-5 20.0% 2nd half: 0-8 0.0% Game: 1-13 7.7% FT % 1st Half: 9-14 6-3% 2nd half: 5-8 62.5% Game: 14-22 63.6% Deadbal Rebound West Virginia 83 • 3-1 Player Fields, Averee Muldrow, Teana Montgomery, Lanay Stepney, Linda Holmes, Bria Simpson, Dominique Warren, Tyara Montgomery, Kayla McDonald, Bre Leary, Crystal Team Min 26 15 20 35 33 9 12 6 17 27 Team Totals FG % 1st Half: 15-34 44.1% 2nd half: 17-35 48.6% Game: 32-69 46.4% 3FG % 1st Half: 2-8 25.0% 2nd half: 1-9 11.1% Game: 3-17 17.6% FT % 1st Half: 9-17 52.9% 2nd half: 7-10 70.0% Game: 16-27 59.3% Officials: Eric Brewton, Kevin Pethtel, Kylie Galloway Technical fouls: Evansville-None. West Virginia-None. Attendance: 1202 Game Start: 7:07 Game End: 8:55 Robinson (EU) fouled out with 4:55 remain Ladd (EU) fouled out with 2:16 remaining i 1st 2nd Total 22 17 39 41 42 83 Score by periods Off T/O 7 17 Paint 14 48 2nd Chance 4 19 Fast Break 0 16 Last FG - UE 2nd-06:03, WVU 2nd-01:17. Largest lead - UE None, WVU by 44 2nd-01:17. UE led for 00:00. WVU led for 39:41. Game was tied for 00:19. Score tied - 0 times

#### Recap

The No. 22/21-ranked West Virginia University women's basketball team rolled to an 83-39 victory over Evansville at the WVU Coliseum on Wednesday evening.

The Mountaineers (3-1) used a string of runs, including an eight point game-opening barrage, to take a commanding 41-22 halftime lead. Evansville (1-3) cut the deficit to single digits late in the first stanza, but were unable to accommodate for WVU's physical pressure. The Mountaineers picked up 62 rebounds and outscored the Aces 48-14 inside.

For the second time this season, Bria Holmes eclipsed the 30-point mark with a game-high 32 points and a career-best 12 made field goals. The junior reeled in six rebounds and tied Linda Stepney for the team lead with five assists.

Wednesday evening marked a career-setting night for Crystal Leary, who tallied new personal bests with 14 points and four blocks. Averee Fields reached double-digits for the fourth straight game by adding 12 to the score column.

West Virginia's 62 rebounds were the most for a Mountaineer squad since corralling 62 against Temple on Feb. 12, 1994. WVU shot a season-high 46.4 percent (32-of-69) from the field, while limiting the Purple Aces to just 12-of-58 for 20.7 percent. Defensively, the Mountaineers blocked 10 shots and notched 17 points off turnovers in the triumph.

Sarah Dickey, who was selected to the Preseason All-Missouri Valley team, notched a team-best 16 points for Evansville.

The Mountaineers used three separate eight point runs to take a commanding 41-22 lead at the break. WVU opened the first half on an 8-0 run. Fields later added back-to-back buckets to put the WVU up comfortably, 14-3. Dickey knocked down a free throw to cut WVU's lead to nine with 9:19 remaining.

A free throw by Lanay Montgomery and a Holmes layup extended the Mountaineers advantage back to 12. Evansville made surge with six minutes remaining off six straight points from Dickey cutting the lead to seven. In the final five minutes, WVU scored 13-of-14 points to end the period.

West Virginia shot 15-of-34 for 44.1 percent from the field in the first half, holding the Aces to 6-of-27 for 22.2 percent. Holmes led WVU with 16 points and five rebounds, while Dickey had 10 for Evansville.

The second half started off red hot for the Mountaineers as they conducted a 12-6 run to take a commanding 53-28 lead and never looked back in the contest. Freshman Teana Muldrow reeled nine points and nine rebounds, while Bre McDonald completed her first night in Mountaineer uniform with nine points and six boards.

#### Game #5 22/21 West Virginia 67, Fairfield 53 Nov. 29, 2014 • WVU Coliseum Morgantown, W.Va.

Fairfield 53 • 1-5														
		Total	3-Ptr			oun								
## Player			FG-FGA					PF	TP			Blk		
11 Cooper, Saman		4-8	2-6	2-4	0	1	1	0	12	1	5	0	1	24
12 Orts, Helena	f	2-4	0-0	1-2	3	4	7	3	5	1	2	0	1	26
21 Smith, Casey	f	3-10	0-0	2-3	3	4	7	1	8	1	6	1	1	27
os DaCruz, Felicia	9	0-1	0-0	0-0	0	0	0	3	0	0	0	0	0	20
40 Schatzlein, Krist	tin g	6-18	4-8	1-1	0	3	3	1	17	2	3	0	0	33
o1 Ball, Lizzy		1-1	0-0	0-2	2	1	3	0	2	2	1	0	0	
o3 Stock, Sarah		1-2	1-2	0-0	0	0	0	0	3	0	0	0	0	12
14 Hollenshead, Ma		0-1	0-0	0-0	0	1	1	0	0	0	2	0	1	
15 McLaughlin, Kris	sten	1-1	0-0	0-0	0	0	0	0	2	1	0	0	0	8
22 Melville, Jamie		0-0	0-0	0-0	0	0	0	0	0	0	0	0	0	
23 Carey, Kelsey		1-1	0-0	0-0	0	1	1	0	2	0	2	0	1	11
24 Kristine Miller		1-4	0-0	0-0	2	0	2	3	2	0	1	0	1	
25 McCarthy, Emm		0-0	0-0	0-0	0	0	0	0	0	0	0	0	0	
30 Dupuy, Margeau	ЦХ	0-0	0-0	0-0	1	0	1	0	0	0	2	0	0	2
Team					4	1	5				1			
Totals		20-51	7-16	6-12	15	16	31	11	53	8	25	1	6	200
FT % 1st Half: 1-2	50.0% 2nd	i half: 5	10 50.0	% Gar	ne: d	5-12	43 50	.0%						3
				% Gar			50							3
West Virginia 67		Total	3-Ptr		Reb	ioun	50 ds	.0%	тр		то	Bik	511	
West Virginia 67	• 4-1	Total FG-FGA	3-Ptr FG-FGA	FT-FTA	Reb	ioun Def	50 ds Tot	.0% PF	TP			Bik		Min
West Virginia 67	• 4-1	Total FG-FGA 9-16	3-Ptr FG-FGA 0-0	FT-FTA	Reb Off	ioun Def	50 ds Tot 5	.0% PF 2	18	4	1	0	2	Min 34
West Virginia 67 Player 5 Fields, Averee 11 Muldrow, Teana	• 4-1	Total FG-FGA 9-16 3-11	3-Ptr FG-FGA 0-0 3-8	FT-FTA 0-0 1-2	Reb Off 1 2	oun Def 4	50 ds Tot 5 4	PF 2 1	18 10	4	1	0	2	Min 34 23
West Virginia 67 ** Player 05 Fields, Averee 11 Muldrow, Teana 15 Montgomery, La	• 4-1	Total FG-FGA 9-16 3-11 2-4	3-Ptr FG-FGA 0-0 3-8 0-0	FT-FTA 0-0 1-2 0-0	Reb Off 1 2 3	oun Def 4 2	50 ds Tot 5 4 5	.0% PF 2 1 2	18 10 4	4 0 0	1 1 2	013	2 2 2	Min 34 23 22
West Virginia 67 Player Fields, Averee Muldrow, Teana Montgomery, La Stepney, Linda	• 4-1	Total FG-FGA 9-16 3-11 2-4 1-3	3-Ptr FG-FGA 0-0 3-8 0-0 0-1	FT-FTA 0-0 1-2 0-0 1-2	Reb Off 1 2 3 2	oun Def 4 2 2 2	50 ds Tot 5 4 5 4	PF 2 1 2 3	18 10 4 3	4 0 0	1 1 2 2	0 1 3 1	2 2 2 2	Min 34 23 22 39
West Virginia 67 ** Player 5 Fields, Averee 11 Muldrow, Teana 15 Montgomery, La 22 Stepney, Linda 23 Holmes, Bria	• 4-1	Total FG-FGA 9-16 3-11 2-4 1-3 6-17	3-Ptr FG-FGA 0-0 3-8 0-0	FT-FTA 0-0 1-2 0-0 1-2 0-0	Reb Off 1 2 3 2 3	oun Def 4 2	50 ds Tot 5 4 5	.0% PF 2 1 2	18 10 4 3 15	4 0 0	1 1 2	0 1 3	2 2 2	Min 34 23 22 39 37
West Virginia 67 Player Fields, Averee Muldrow, Teana Moltgomery, Le Stepney, Linda Stepney, Bria Simpson, Domir	• 4-1	Total FG-FGA 9-16 3-11 2-4 1-3 6-17 0-0	3-Ptr FG-FGA 0-0 3-8 0-0 0-1 3-6 0-0	FT-FTA 0-0 1-2 0-0 1-2 0-0 0-0	Reb 0ff 1 2 3 2 3 0	oun Def 2 2 2 4 0	50 ds Tot 5 4 5 4 7 0	PF 2 1 2 3 1 0	18 10 4 3 15 0	4 0 10 3 0	1 2 2 6 1	0 1 3 1 1 0	2 2 2 1 0	Min 34 23 22 39 37 1
West Virginia 67 ** Player os Fields, Averee Muldrow, Teana 15 Montgomery, Le 22 Stepney, Linda 23 Holmes, Bria os Simpson, Domir 03 Warren, Tyara	• 4-1	Total FG-FGA 9-16 3-11 2-4 1-3 6-17	3-Ptr FG-FGA 0-0 3-8 0-0 0-1 3-6	FT-FTA 0-0 1-2 0-0 1-2 0-0	Reb Off 1 2 3 2 3	oun Def 2 2 2 4	50 ds Tot 5 4 5 4 7	PF 2 1 2 3 1	18 10 4 3 15	4 0 10 3	1 1 2 2 6	0 1 3 1	2 2 2 2 1	Min 34 23 22 39 37 1 37
West Virginia 67 Player Fields, Averee Muldrow, Teana Muldrow, Teana Stoppey, Linda Holmes, Bria Simpson, Domi Warren, Tyara McDonald, Bre	• 4-1	Total FG-FGA 9-16 3-11 2-4 1-3 6-17 0-0 0-2	3-Ptr FG-FGA 0-0 3-8 0-0 0-1 3-6 0-0 0-0 0-0	FT-FTA 0-0 1-2 0-0 1-2 0-0 0-0 0-0	Reb 0ff 1 2 3 2 3 0 0	0un Def 4 2 2 2 4 0 0	50 ds Tot 5 4 5 4 7 0 0	PF 2 1 2 3 1 0 1	18 10 4 3 15 0	4 0 10 3 0 0	1 2 2 6 1 0	0 1 3 1 1 0 0	2 2 2 1 0	Min 34 23 22 39 37 1 3 18
West Virginia 67 ** Player os Fields, Averee Muldrow, Teana 15 Montgomery, Le 22 Stepney, Linda 23 Holmes, Bria os Simpson, Domir os Warren, Tyara	• 4-1	Total FG-FGA 9-16 3-11 2-4 1-3 6-17 0-0 0-2 4-6	3-Ptr FG-FGA 0-0 3-8 0-0 0-1 3-6 0-0 0-0 0-0 0-0	FT-FTA 0-0 1-2 0-0 1-2 0-0 0-0 0-0 0-0	Reb 0ff 1 2 3 2 3 0 0 0 3	0un Def 2 2 2 4 0 0 3	50 ds Tot 5 4 5 4 7 0 0 6	PF 2 1 2 3 1 0 1 3	18 10 4 3 15 0 8	4 0 10 3 0 0 2	1 2 2 6 1 0 3	0 1 3 1 1 0 0 0	2 2 2 1 0 4	Min 34 23 22 39 37 1 37
West Virginia 67 ** Player 5 Fields, Averee 11 Muldrow, Teana 15 Montgomery, La 2 Stepney, Linda 23 Holmes, Bria 35 Simpson, Domi 30 Warren, Tyara 40Conald, Bre 2 Leary, Crystal	• 4-1	Total FG-FGA 9-16 3-11 2-4 1-3 6-17 0-0 0-2 4-6	3-Ptr FG-FGA 0-0 3-8 0-0 0-1 3-6 0-0 0-0 0-0 0-0	FT-FTA 0-0 1-2 0-0 1-2 0-0 0-0 0-0 0-0	Reb 0ff 1 2 3 2 3 0 0 0 3 6	0un Def 2 2 2 4 0 0 3 1	50 ds Tot 5 4 5 4 7 0 0 6 7	PF 2 1 2 3 1 0 1 3	18 10 4 3 15 0 0 8 9	4 0 10 3 0 0 2	1 2 2 6 1 0 3 0	0 1 3 1 0 0 0 1	2 2 2 1 0 4 3	Min 34 23 22 39 37 1 3 18
West Virginia 67 ** Player 5 Fields, Averee 11 Muldrow, Teana 22 Stepney, Linda 23 Holmes, Bria 24 Simpson, Domir 25 Warren, Tyara 26 McDonald, Bre 27 Leary, Crystal Team Totals	• 4-1	Total FG-FGA 9-16 3-11 2-4 1-3 6-17 0-0 0-2 4-6 2-7 27-66	3-Ptr FG-FGA 0-0 3-8 0-0 0-1 3-6 0-0 0-0 0-0 0-0 0-0 0-0 0-0	FT-FTA 0-0 1-2 0-0 1-2 0-0 0-0 0-0 0-0 0-0 5-6 7-10	Reb Off 1 2 3 2 3 0 0 0 3 6 3 23	0un Def 4 2 2 2 4 0 0 3 1 1 1 19	50 ds 15 4 5 4 7 0 0 6 7 4 42	PF 2 1 2 3 1 0 1 3 3 1 0	18 10 4 3 15 0 0 8 9	4 0 10 3 0 2 0	1 2 2 6 1 0 3 0	0 1 3 1 0 0 0 1	2 2 2 1 0 4 3	Min 34 22 39 37 1 3 18 23 200
West Virginia 67 ** Player 05 Fields, Averee 11 Muldrowr, Teana 22 Stepney, Linda 23 Holmes, Bria 00 Simpson, Domi 13 Warren, Tyara 20 McDonald, Bre 21 Leary, Crystal Team Totals FG % 1st Half: 12-26	• 4-1 r anay c g nique 46.2% 2nc	Total FG-FGA 9-16 3-11 1-3 6-17 0-0 0-2 4-6 2-7 27-66 half: 15	3-Ptr FG-FGA 0-0 3-8 0-0 0-1 3-6 0-0 0-0 0-0 0-0 0-0 6-15 -40 37.5	FT-FTA 0-0 1-2 0-0 1-2 0-0 0-0 0-0 0-0 0-0 0-0 5-6 7-10 % Gar	Reb Off 1 2 3 2 3 0 0 3 6 3 23 ne: 2	oun Def 4 2 2 2 4 0 3 1 1 1 9 7-66	50 ds Tot 5 4 5 4 7 0 0 6 7 4 2 40	PF 2 1 2 3 1 0 1 3 3 3 16 .9%	18 10 4 3 15 0 0 8 9	4 0 10 3 0 2 0	1 2 2 6 1 0 3 0	0 1 3 1 0 0 0 1	2 2 2 1 0 4 3 16	Min 34 23 39 37 1 3 18 23 200
West Virginia 67 ** Player 5 Fields, Averee 11 Muldrow, Teana 22 Stepney, Linda 23 Holmes, Bria 24 Simpson, Domir 25 Warren, Tyara 26 McDonald, Bre 27 Leary, Crystal Team Totals	• 4-1 r r r g g nique 46.2% 2nc 40.0% 2nc	Total FG-FGA 9-16 3-11 2-4 1-3 6-17 0-0 0-2 4-6 2-7 27-66 half: 15 half: 15	3-Ptr FG-FGA 0-0 3-8 0-0 0-1 3-6 0-0 0-0 0-0 0-0 0-0 0-0 0-0	FT-FTA 0-0 1-2 0-0 1-2 0-0 0-0 0-0 0-0 5-6 7-10 % Gar	Reb Off 1 2 3 2 3 0 0 3 6 3 23 ne: 2 ne: 6	0un Def 4 2 2 2 4 0 0 3 1 1 1 19	50 ds Tot 5 4 5 4 7 0 0 6 7 4 2 40 40 40	PF 2 1 2 3 1 0 1 3 3 1 0	18 10 4 3 15 0 0 8 9	4 0 10 3 0 2 0	1 2 2 6 1 0 3 0	0 1 3 1 0 0 0 1	2 2 2 1 0 4 3 16	Min 34 23 39 37 1 3 18 23 200
West Virginia 67           *** Player           55         Fields, Avereen           11         Montgomery, Li           25         Fields, Avereen           11         Montgomery, Li           22         Stepney, Linda           23         Holmes, Bria           03         Simpson, Domit           15         Leary, Crystal           Team         Totals           76         % 131 Heil: 12-20           876         % 131 Heil: 14-40           FG % 131 Heil: 4-6         FC	• 4-1 r r r g g g nique 46.2% 2nc 66.7% 2nc	Total FG-FGA 9-16 3-11 2-4 1-3 6-17 0-0 0-2 4-6 2-7 27-66 half: 15 half: 2 half: 3	3-Ptr FG-FGA 0-0 3-8 0-0 0-1 3-6 0-0 0-0 0-0 0-0 0-0 0-0 0-0 0-0 0-0 0	FT-FTA 0-0 1-2 0-0 1-2 0-0 0-0 0-0 0-0 5-6 7-10 % Gar	Reb Off 1 2 3 2 3 0 0 3 6 3 23 ne: 2 ne: 6	00un Def 4 2 2 4 0 3 1 1 9 7-66 5-15	50 ds Tot 5 4 5 4 7 0 0 6 7 4 2 40 40 40	PF 2 1 2 3 1 0 1 3 3 3 1 6 .9%	18 10 4 3 15 0 0 8 9	4 0 10 3 0 2 0	1 2 2 6 1 0 3 0	0 1 3 1 0 0 0 1	2 2 2 1 0 4 3 16	Min 34 23 22 39 37 1 3 18 23 200 200
West Virginia 67 ** Player os Fields, Averee 11 Muldrow, Teana 12 Stoppey, Lindy, Teana 23 Holmes, Bria 20 Simpson, Domir Warren, Tyara 20 McDonald, Bre 21 Leary, Crystal Team Totals FG % 1st Haff: 12-26 26 % 1st Haff: 4-10	• 4-1 f f anay c g g g nique 46.2% 2m 40.0% 2m 66.7% 2m x b Trammeli, l	Total FG-FGA 9-16 3-11 2-4 1-3 6-17 0-0 0-2 4-6 2-7 27-66 balf: 15 balf: 2 balf: 2 balf: 2 balf: 2 balf: 3 balf: 2 balf: 3 balf: 3 bal	3-Ptr FG-FGA 0-0 3-8 0-0 0-1 3-6 0-0 0-0 0-0 0-0 0-0 6-15 -5 40.0 -4 75.0 cconnell	FT-FTA 0-0 1-2 0-0 1-2 0-0 0-0 0-0 0-0 5-6 7-10 % Gar	Reb Off 1 2 3 2 3 0 0 3 6 3 23 ne: 2 ne: 6	00un Def 4 2 2 4 0 3 1 1 9 7-66 5-15	50 ds Tot 5 4 5 4 7 0 0 6 7 4 2 40 40 40	PF 2 1 2 3 1 0 1 3 3 3 1 6 .9%	18 10 4 3 15 0 0 8 9	4 0 10 3 0 2 0	1 2 2 6 1 0 3 0	0 1 3 1 0 0 0 1	2 2 2 1 0 4 3 16	Min 34 23 22 39 37 1 3 18 23 200 200

Attendance: 845 Game Start: 2:07 Game End: 3:47 Score by periods Fairfield West Virginia 1st 2nd 11 42 32 35 Off T/O 15 25 Chance 8 15 /est Virginia Last FG - FFD 2nd-00:37, WVU 2nd-00:52. Largest lead - FFD None, WVU by 26 2nd-08:41. FFD led for 00:00. WVU led for 38:19. Game war

#### Recap

A strong first half performance propelled the No. 22/21-ranked West Virginia University women's basketball team to a 67-53 victory over Fairfield on Saturday afternoon at the WVU Coliseum.

The staunch Mountaineer defense held the Stags to just 11 first half points. West Virginia (4-1) stretched its advantage to 26 in the second half before Fairfield (1-5) closed the game on a 25-to-13 run. Saturday's victory extended West Virginia's home court winning streak to 12, which is now the fourth longest in program history.

Three Mountaineers reached double figures with senior Averee Fields tallying a game-high 18 points. The forward notched a career-high nine field goals, grabbed five rebounds and dished out four assists in 34 minutes.

Bria Holmes, the Big 12 Preseason Player of the Year, added 15 points and a team-best seven rebounds in the win. Freshman Teana Muldrow knocked down three triples for 10 points and pulled in four boards for her second double-digit game this year.

For the contest, the Mountaineers shot 40.9 percent (27of-66) from the field. WVU was 6-of-15 (40.0%) from 3-point range. Fairfield went 20-of-51 for 39.2 percent, recording seven triples. West Virginia outmanned the Stags 42-31 in the rebounds column and controlled the offensive glass 23-15.

West Virginia's stingy defensive play in the first half disrupted the Stags early on. Three consecutive jumpers by Fields propelled the Mountaineers to a 12-2 lead with 14:40 left in the opening frame.

The perimeter started heating up for West Virginia, as the team knocked down four of its first five from three-point range. Offensively, WVU cooled off to end the half, but closed the first period with a 32-11 edge. The Mountaineers went 12-of-26 for 46.2 percent from the field, holding Fairfield to 4-of-24 for 16.7 percent. Fairfield committed 16 turnovers resulting in 19 WVU points.

Holmes led all halftime scorers with 10 points, while McDonald had a game-best six boards. Kristin Schatzlein led the Stags with six points.

Fairfield started off the second half on a better foot. Despite a stronger start, free throws from forward Crystal Leary at 8:41 would give WVU a 26-point advantage with 8:41 remaining. Leary would finish with seven points and tied for a team-best seven boards.

Fairfield began its late push thanks to the veteran Schatzlein's driving to the lane bucket, making it a 54-32 contest. She would finish the game with a team-best 17 points.

The Stags continued their hot offensive work, knocking down 9-of-10 field goals to cut WVU's edge to 17. Fairfield scored five out of the last seven points to finish the contest 67-53.

Bre McDonald in her second game as a Mountaineer added eight points, six rebounds, four steals and two assists in just 18 minutes of play. Meanwhile, senior Linda Stepney matched a career-high with 10 assists.

#### Game #6 24/21 West Virginia 80, Fairleigh Dickinson 52 Dec. 3. 2014 • Stratis Arena Hackensack, N.J.

West Virginia 80 • 5-1

west virginia 80 + 5-1													
		Total	3-Ptr			ounds	÷.,						
## Player	F	FG-FGA	FG-FGA	FT-FTA	Off	Def To	ot PF	TP	A	то	Blk	Stl	Min
os Fields, Averee r	T	5-13	0-0	0-0	5		9 2	10	3	2	0	4	40
11 Muldrow, Teana r		1-2	0-0	2-4	1	3	4 5	4	1	2	0	1	19
15 Montgomery, Lanay		3-5	0-0	0-2	1	7	8 5	6	0	3	5	3	33
22 Stepney, Linda		4-7	0-1	5-11	0	0	0 2	13	2	2	0	2	29
23 Holmes, Bria		11-20	3-9	0-0	1	3	4 1	25	3	5	1	4	38
00 Simpson, Dominique	1	2-2	1-1	0-0	0	0	0 0	5	0	0	0	0	12
03 Warren, Tyara	Т	1-3	1-1	0-0	1	1	2 2	3	0	1	0	0	11
20 McDonald, Bre		4-5	0-0	1-1	1	3	4 3	9	0	1	0	0	11
32 Leary, Crystal	Т	1-2	0-0	3-4	5	3	8 4	5	0	0	0	0	7
Team					Ö	0	o i		-				
Totals	+	32-59	5-12	11-22	15	24 3	9 24	80	9	16	6	14	200
		half: 14 half: 3	-29 48.3		ne: 3	2-59	54.2%						Deadball whounds
			17 52 9			1.22							4
11 2 3 40.075 21				oun			30.070						
Fairleigh Dickinson 52 • 1-	-5												
3		Total	3-Ptr		Ret	ounds							
## Player	h	C.EGA	FG-FGA	ET-ETA	Off	Def To	ot PF	TP	۵.	то	Blk	Stl	Min
14 THOMAS, Brianna r		2-11	1-4	2-4	4		7 3	7	1	5	0	0	25
23 LIVERMORE, Erika		4-9	0-2	1-2	3		8 2	9	o.	0	2	1	24
12 COX, Rainey		0-4	0-1	0-0	0	2	2 3	0	1	2	ő	0	22
24 CRUZ, Kelsev		6-11	3-6	0-0	1		1 3	15	0	3	0	0	27
32 ANDRADES, Amanda		3-6	0-1	3-6	0		1 4	9	8	3	0	1	31
01 MARKOVIC, Amina	1	1-3	0-0	1-4	1		2 2	3	0	0	0	1	14
10 GRANT, Tiffany	Ŧ	0-1	0-0	0-0	0		2 2	3	0	1	0	0	14
		0-1	0-0	0-0	0		0 0	0	0	2	0	0	9
	Ŧ.	1-1	0-1	1-2	1		3 4	3	0	4	0	1	18
		0-2	0-0	0-0	0		3 4	3	0	4	0	0	18
22 BROWN, Kiana	Ŧ.	2-3		0-0	0		2 0	6	1	2	0	1	15
30 OYAKHILOME, Valerie		2-3	2-3	0-0				6	1		0	- 1	15
Team	+	40.50	( 10	0.40	3		4	52		2	-	5	000
Totals	1	19-52	6-18	8-18	13	19 3	2 23	52	11	25	2	5	200
FG % 1st Half: 12-27 44.4% 2r	nd I	half: 7	25 28.0	9% Gan	ne: 1	9-52	36.5%						Deadball
			-8 25.0		ne: i		33.3%					R	ebounds
FT % 1st Half: 1-5 20.0% 2r	nd I	half: 7	13 53.8	1% Gan	ne: i	8-18	44.4%						6
Officials: Warren Harding, Michael Sc	hr	nidt len	v Burges										
Technical fouls: West Virginia-None.													
Attendance: 397													
	-												
Score by periods 1st			otal			Points	In Pair		fr (	2nd	Fi e Ro	ist	Bench
West Virginia 40			30			WVU	42			8		6	22
Fairleigh Dickinson 29		23 5	52			FDU	18	1	4	8		2	12
Last FG - WVU 2nd-00:04, FDU 2nd-02:0 Largest lead - WVU by 28 2nd-00:04, FD		w 5 1st-1	8:46					Score t Lead cl					
WVU led for 33:39. FDU led for 01:24. G				7.									

#### Recap

The No. 24/21-ranked West Virginia University women's basketball team cruised to an 80-52 victory over Fairleigh Dickinson at the Stratis Arena inside the Rothman Center on Wednesday evening.

The Mountaineers (5-1) fought off an early five point deficit to take a 40-29 halftime lead. Fairleigh Dickinson (1-5) cut the WVU lead to single digits early in the second half. However, an 11-4 run set the tone for the remainder of the game, as West Virginia collected its third straight win.

In front of many of her family members and friends, junior guard Bria Holmes posted 25 points, collected four steals and handed out three assists in the win. The New Haven, Connecticut native went 11-of-20 from the field with three triples.

Senior Linda Stepney added 13 points and dished out two assists in the win. Meanwhile, Averee Fields added 10 points, pulled in nine rebounds and had four steals.

Lanay Montgomery matched a career-high with eight rebounds and blocked a new personal-best five shots. Teana Muldrow, a native of East Orange, New Jersey, added four points and a steal in her home state.

West Virginia shot a season-best 54.2 percent (32-of-59) from the field, while holding Fairleigh Dickinson to 36.5 percent (19-of-52) from the field. The Mountaineers forced 25 Knights turnovers and collected 14 steals in the win. Fairleigh Dickinson kept the rebounding margin as WVU won that column 39-to-32.

The Knights opened the to a five-point lead with buckets from Kelsey Cruz and Erika Livermore. However, the Mountaineers proceeded on a 10-0 run to take a five-point edge with 15:34 remaining.

Cruz's jumper at 12:44 put the Knights back up by one with 12:44 left in the half. Cruz led FDU in scoring with 15 points. The Mountaineers and Knights traded buckets until back-to-back buckets put the Mountaineers on a comfortable 8-0 run.

West Virginia stretched its lead to as many as 14 before taking a 40-29 lead into the locker room. Holmes led all scorers with 15 points, while Fields reeled in six rebounds. WVU shot at a 60 percent clip (18-of-30) from the field, while FDU was 12-of-27 for 44.4 percent.

In the second half, Fairleigh Dickinson opened the second half on a 5-2 run to cut the Mountaineers edge to singledigits. The Mountaineers used an 11-4 run midway through the half to extend the lead to double figures. WVU extended its lead to 28 late in the game, collecting an 80-52 victory.

#### Game #7 24/21 West Virginia 83, Coppin State 43 Dec. 6, 2014 • WVU Coliseum Morgantown, W.Va.

#### Coppin State 43 • 1-6 Netbounds CFTA Off Def Tot 0-2 0 4 4 2-4 5 3 8 0-0 2 4 6 0-0 2 4 6 0-0 0 0 0 0-2 2 4 6 0-0 0 0 0 2-4 5 0 0 0-2 2 4 6 0-0 0 0 0 0-0 0 0 0 0-0 0 0 0 0-0 0 0 0 0-0 0 0 0 0-0 0 1 1 1 2 0 5 0 G-FGA Player LANE, Janelle FG-FG/ 0-0 0-0 0-0 0-1 0-0 3-3 0-0 0-0 0-0 0-0 2 10 8 4 4 0 13 0 2 0 LANE, Janelle HARRIS, Bria GRIFFIN, Amber SAMUELS, Keena SWAILS, Jordan LUCAS, Genesis HENDERSON, Tanaysa BEVERLY, Candice 1 0 4 0 4 0 4 0 4 0 1 0 2 0 1 0 0-2 2-4 0-0 4-8 0-2 0-0 2-4 0-0 0-0 0-0 0-0 4-12 4-14 0-9 2-4 0-3 4-8 0-0 1-2 0-0 0 4 2 0 3 0 0 35 37 22 25 16 20 1 15 2 2 0 0 3 0 200000 TAYONG,Omaah ADEJINI,Oluwaseun 0 2 1 0 0 0 Team 16-61 3-4 8-20 19 38 20 8 200 Deadball Rebounds 4 FG % 1st Half: 7-28 25.0% 2nd half: 9-33 27.3% Game: 16-61 26.2% 3FG % 1st Half: 0-1 0.0% 2nd half: 3-3 100.0 Game: 3-4 75.0% FT % 1st Half: 2-6 33.3% 2nd half: 6-14 42.9% Game: 8-20 40.0% West Virginia 83 • 6-1 Player Fields, Averee Muldrow, Teana Montgomery, Lanay Stepney, Linda Holmes, Bria Simpson, Dominique Warren, Tyara McDonald, Bre Leary, Crystal Team $\begin{array}{c} \mbox{Fig.16-rGA} \mbo$ TP A TO Bik 5 15 3 1 2 11 2 3 0 10 0 1 5 8 7 1 0 20 4 3 2 0 0 2 0 4 1 1 0 9 0 1 0 6 0 2 0 36 20 31 33 30 8 18 12 12 3 1 0 4 5 1 1 0 9 16 200 FG % 1st Half: 16-39 41:0% 2nd half: 16-25 64.0% Game: 32-64 50.0% 3FG % 1st Half: 1-10 10.0% 2nd half: 1-4 25.0% Game: 32-64 50.0% FT % 1st Half: 8-10 61.5% 2nd half: 1-6 56.3% Game: 7-29 58.6% Officials: Lisa Mattingly, Beverly Roberts, Laura Morris Technical fouls: Copplin State-TEAM. West Virginia-None Attendance: 2042 Start Time: 4:07 End Time: 6:04 Score by periods Coppin State West Virginia 1st 2nd Total 16 27 43 41 42 83 In Off 2nd Paint T/O Chance 18 4 8 54 22 14 Fast Break Bench 2 15 20 19 Points CSU WVU

Last FG - CSU 2nd-00:49, WVU 2nd-01:02. Largest lead - CSU by 2 1st-18:33, WVU by 43 2nd-09:12. CSU led for 00:53. WVU led for 37:40. Game was tied for 01:27.

#### Recap

Four Mountaineers reached double figures, as the No. 24/21-ranked West Virginia women's basketball team cruised to an 83-43 victory over Coppin State on Saturday afternoon inside the WVU Coliseum.

West Virginia (6-1) used a series of runs to take commanding lead and clinch its second 40-point win of the season. Saturday's win gave the Mountaineers their 13th straight win inside the Coliseum, which remains the fourth longest in program history.

Junior Bria Holmes led all scorers with 20 points, pulling in seven rebounds, collecting five steals and handing out four assists.

Forwards Averee Fields and Lanay Montgomery both recorded double-doubles, becoming the first duo since Christal Caldwell and Ayana Dunning to achieve that feat in 2011. Fields poured in 15 points and 10 rebounds for her second double-dip of the year. Montgomery netted her first career double-double with 12 rebounds and 10 points, while tying a career-best with five blocks.

Freshman Teana Muldrow rounded out the WVU doubledigit scorers with 10 points. Making her 100th career start on Saturday, senior Linda Stepney scored eight points, dished out seven assists and grabbed six rebounds in the win.

For the second straight game, WVU shot 50 percent or higher from the field, going an even 32-of-64 (50%). Coppin State (1-6) was held to 26.2 percent shooting (16-of-61), while committing 19 turnovers that resulted in 22 Mountaineer points. The inside game was dominated by West Virginia outrebounding CSU, 58-to-38. WVU notched a season-high 54 points in the paint.

The Mountaineers pounced on the Eagles early with an 18-6 run in the first nine minutes of action. West Virginia's tough defense kept the Eagles struggling offense, as Coppin State went 2-of-11 during one stretch.

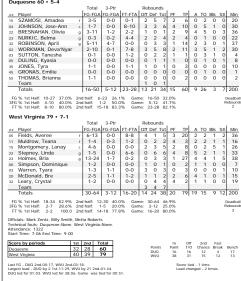
WVU held a 41-16 lead at the break – their largest halftime lead of the year. Fields and Holmes both eclipsed double figures in the first half scoring 12 and 10, respectively. CSU was led by Bria Harris with six points. In the first half, West Virginia shot 41 percent (16-of-39) from the field, while limiting Coppin State to 25 percent (7-of-28).

The second half again started strong for West Virginia the Mountaineers opened on a 12-5 run to take a 53-21 lead. At one point, WVU went 9-of-9 from the field to take command of the game.

Later in the contest, Montgomery reeled in her 10th rebound to record her first career double-double. West Virginia had a 21-3 run for an eight minute stretch as the team cruised to a fourth consecutive win. Coppin State's Harris Tanaysa Henderson (13) and Harris (10) finished as the team's scoring leaders.

#### Game #8 23/20 West Virginia 79, Duquesne 60 Dec. 10, 2014 • WVU Coliseum Morgantown, W.Va.

Duquesne 60 • 5-4



#### Recap

Strong-willed efforts from Bria Holmes and Averee Fields propelled the No. 23/20-ranked West Virginia University women's basketball team to a 79-60 win over Duquesne on Wednesday evening at the WVU Coliseum.

The first half remained close with WVU (7-1) taking a 40-32 halftime lead over the Dukes (5-4). West Virginia used a 10-0 run midway through the second half to secure its 14th consecutive win inside the Coliseum. That home win streak is tied for the fifth longest in the country. WVU is also in the midst of a five-game winning streak.

Holmes poured in 27 points, setting a career-best with 13 made field goals. She added five steals, four assists and a block in 38 minutes. The New Haven, Connecticut native has now scored 25 or more points in four contests.

Fields reached the 20-point plateau with 20 points, five rebounds, two assists and two steals.

West Virginia keyed in defensively in the second half, allowing one Duquesne three-pointer. April Robinson, who knocked down four triples in the opening half, was limited to no points primarily thanks to the play of guard Linda Stepney. The Norfolk, Virginia native concluded the night with eight points, six rebounds and five assists. Robinson finished with a team-high 14 points for the Dukes.

Overall, West Virginia shot 46.9 percent (30-of-64) from the field on the evening with 16 points from the charity stripe. Duquesne was limited to 16-of-50 (32 percent), making five triples. Defensively, WVU reeled in 12 steals and blocked nine shots in the victory.

WVU opened the contest with an 8-2 lead, four of those points coming from the hands of Holmes. Duquesne then battled back with a 9-2 run taking an 11-10 lead at the 12:25 mark.

The Mountaineers closed out the first half reaching 40 points for the second straight game and taking a 40-32 lead at the break. Holmes led all scorers with 19 points, while Montgomery followed with eight points.

WVU shot a season-best 52.9 percent (18-of-34) from the field in the first half. Duquesne was limited to 10-of-27 overall (37 percent), while knocking down four treys. West Virginia forced 12 Dukes turnovers that resulted in 16 points in the opening stanza.

Duquesne started the second half on a four-point run. A layup from Deva'Nyar Workman cut Duquesne's deficit to 46-40 with 15:38 remaining in the second half.

Just near the 12-minute mark, Bre McDonald hit her first triple as a Mountaineer to extend West Virginia's edge to 54-45. WVU used a 10-0 run to take its largest lead of the game, 61-45, at 9:33.

From that point forward, the Mountaineers never looked back, taking a 21-point lead down the stretch. The victory was the 37th for West Virginia over Duquesne.

#### Game #9 23/20 West Virginia 82, IPFW 48 Dec. 13, 2014 • WVU Coliseum Morgantown, W.Va.

IPFW 48 • 4-6

02 K 40 K 10 H 22 M 31 F 03 C	Player KeShyra McCarver r Keanna Gary r				FT-FTA		oun		PF	TP	А	то	Blk	Stl	Min
02 K 40 K 10 H 22 M 31 F 03 C	KeShyra McCarver r				FT-FTA	Off	Dof	Tot	DE	TD	•	TO	BIK	C+1	
40 K 10 H 22 M 31 F 03 C															
10 H 22 M 31 F 03 C	Keanna Gary r		0-2	0-1	5-6	0	5	5	2	5	3	- 4	1	0	29
22 M 31 F 03 C			6-12	0-0	0-2	5	3	8	4	12	1	1	1	0	29
31 F 03 C	Haley Seibert	1	0-7	0-4	2-2	0	3	3	2	2	1	- 4	0	0	28
D3 (	Mur Hagerman		1-5	1-3	0-0	0	2	2	2	3	2	0	0	0	25
	Rachel Rinehart		1-2	1-1	0-0	2	2	4	2	3	1	5	0	2	23
	Courtney Ogle	1	2-5	1-3	0-0	0	1	1	0	5	0	1	1	0	19
	Kamilah Carter		3-6	2-5	1-1	õ	2	2	õ	9	1	4	ò	õ	21
	Brett Green		4-7	1-2	0-0	0	0	0	4	9	0	4	0	0	22
33 A	Allyson Bunch		0-1	0-1	0-0	0	0	0	0	Ó	0	0	0	õ	3
	Alexis Richards		0-0	0-0	0-0	0	õ	õ	0	Ő	0	ő	Ő	Ő	1
	Team		00	00	00	1	4	5	0	Ŭ	0	0	0	0	
	Totals	+	17-47	6-20	8-11	8	22	30	16	48	9	23	3	2	200
	Totals	1	1/-4/	0-20	0-11	0	22	30	10	40	4	23	3	2	200
				23 30.4		ne: 1			.2%						Deadba
				10 10.0		ne: é			.0%					F	eboun
FT 9	% 1st Half: 3-5 60.0% 2r	۱d	half: 5	-6 83.3	3% Gan	ne: 8	3-11	72	.7%						1
wes	st Virginia 82 • 8-1														
			Total	3-Ptr			oun								
۶ø P	Player		FG-FGA	FG-FGA	FT-FTA	Off		Tot	PF	TP	Α	TO	Blk	Stl	Min
5 F	Fields, Averee r		11-19	0-0	1-1	2	5	7	2	23	4	2	0	3	40-
11 N	Muldrow, Teana r		4-6	1-3	4-4	1	2	3	2	13	1	0	0	1	24
15 N	Montgomery, Lanay	.	2-2	0-0	0-0	2	1	3	1	4	0	0	4	1	17
	Stepney, Linda		4-8	2-2	3-5	0	2	2	3	13	11	0	0	3	33
	Holmes, Bria		7-15	2-5	1-2	3	2	5	2	17	2	1	1	4	36
	Simpson, Dominique	1	0-4	0-1	0-0	Ő	3	3	2	0	1	ò	ò	0	6
	Warren. Tvara		0-1	0-0	0-0	1	2	3	3	0	0	2	1	1	13
	Montgomery, Kayla		0-1	0-0	0-0	0	0	0	0	0	1	0	0	0	3
	McDonald, Bre		1-3	0-0	2-4	0	0	0	0	4	0	1	0	2	7
			3-5	0-1	2-4	2	5	7	2	4	1	1	0	2	21
	Leary, Crystal		3-5	0-0	2-2				2	8		- 1	0	3	21
	Team	4				1	2	3							
1	Totals		32-64	5-12	13-18	12	24	36	17	82	21	7	6	18	200
EG 9	% 1st Half: 18-30 60.0% 2r	hd	half: 14	-34 41.2	96 Gan	ne: 3	2.64	50	096						) eadba
				-5 0.0		ne: 1			.7%						eboun
FT 9	% 1st Half: 6-9 66.7% 2r	۱d	half: 7	-9 77.8	3% Gan	ne: 1	3-18	72	.2%						3
	als: Dee Kantner, Gina Cross, K														
	sis: Dee Kanther, Gina Cross, K sical fouls: IPFW-None. West Vir														
Attend	dance: 1493	9	ii iid-riot it												
	Time: 4:07 End Time: 5:46														
Score	e by periods 1st			otal					In	Of	r	2nd		ist	
IPFW	28	ſ	20 4	18			Point		Paint 20	T/I 2		hanc 8	e Br	eak 2	Bench 23
West	Virginia 47	ſ	35 8	32			WVU		20	31		12		2 in	12
	G - IPFW 2nd-02:35. WVU 2nd-00:														

#### Recap

Averee Fields tied a career-high 23 points and Linda Stepney recorded her first career double-double in No. 23/20 West Virginia University women's basketball's 82-48 victory over IPFW on Saturday afternoon at the WVU Coliseum.

West Virginia (8-1) opened the contest on an 18-3 run and never looked back en route to its sixth consecutive win. IPFW (4-6) cut the margin within 12 in the second half, but couldn't handle the Mountaineers' balanced attack. Saturday's win extended WVU's home win streak to 15 games, which is tied for fifth nationally.

For the first time in her four-year career, Stepney registered a double-double handing out a career-high 11 assists and tallying 13 points. The Norfolk, Virginia native did not commit a turnover, as WVU made a season-low seven miscues.

Fields knocked down a career-best 11 field goals and scored 23 points in the win. She grabbed a team-high seven rebounds, handed out four assists and grabbed three steals in 40 minutes of play.

Bria Holmes, the Big 12 Preseason Player of the Year, added 17 points and a team-leading four steals. Freshman Teana Muldrow registered her fourth double figure game this year with 13 points.

Overall, WVU connected on 32-of-64 field goals for 50 percent, hitting five beyond the arch. The Mastodons knocked down six three-pointers and finished the evening with a 36.2 overall shooting percentage (17-of-47).

Defensively, WVU forced 23 IPFW turnovers resulting in 31 points and recorded a season-high 18 steals for its fifth consecutive double-digit steal performance.

West Virginia used its length inside to open the game on an 18-3 run. The Mastodons drained four three-pointers to cut their deficit to 27-17 with 7:44 remaining.

Down the first half stretch, WVU used an 11-0 run to extend its lead and take a 47-28 advantage at the break. WVU shot a season-high 60 percent (18-of-30) in the first half, limiting IPFW to 10-of-25 for 41.7 percent. Five of IPFW's 10 made field goals were from three-point range.

Fields led all scorers at the break with 17 points and five rebounds. Stepney added nine points and nine assists. PIPFW's Kamilah Carter had nine points to lead the Mastodons.

Starting the second half, IPFW's Keanna Gary reeled in three consecutive baskets to help the Mastodons on a 9-2 run. That run cooled off as WVU reeled off a 19-3 run to take control of the remainder of the game.

IPFW was held scoreless in the final three minutes as the Mountaineers won their sixth straight game. Gary finished as the Mastodon's only double figure scorer with 12 points.

#### Game #10 22/18 West Virginia 69, Marshall 56 Dec. 20, 2014 • Charleston Civic Center Charleston, W.Va.

#### Marshall 56 • 6-3

Marshall 56 • 6-3													
	Total	3-Ptr			boun	ds							
** Player	FG-FGA	FG-FGA	FT-FTA	Off	Def	Tot	PF	TP	A	то	Blk	Stl	Min
o1 SCOTT, Leah r	6-15	1-4	2-4	2	7	9	2	15	3	5	0	5	36
33 EZEIGBO, Chukwuka c	2-8	0-0	0-0	4	4	8	4	4	0	1	0	1	25
03 JOHNSON, AJ g	3-11	2-10	1-2	0	0	0	0	9	2	0	0	1	35
11 SORRELLS, Aja g	1-3	0-0	0-0	0	6	6	1	2	1	2	2	0	22
20 VICTRUM, Norrisha g	6-15	3-7	0-0	1	3	- 4	2	15	3	3	0	0	
os AKERS, McKenzie	3-9	3-8	0-0	1	1	2	1	9	0	0	0	0	22
21 ROMERO, Chelsey	1-7	0-0	0-2	2	1	3	2	2	0	0	1	0	14
24 LAMBERT, Ashley	0-1	0-0	0-0	0	1	1	0	0	0	0	0	0	8
Team				1	2	3							
Totals	22-69	9-29	3-8	11	25	36	12	56	9	11	3	7	200
FG % 1st Half: 7-39 17.9% 2n	d half: 15	-30 50.0	1% Gar	ne: 2	22.69	31	.9%						Deadha
3FG % 1st Half: 2-13 15.4% 2n	d half: 7	-16 43.8	3% Gar		9-29	31	.0%					R	leboun
FT % 1st Half: 2-6 33.3% 2n	d half: 1	-2 50.0	0% Gar	ne:	3-8	37	.5%						1,1
West Virginia 69 • 9-1													
west virginia 89 • 9-1	Total	3-Ptr		0.	houn								
** Plaver			FT-FTA		Def		PF	TP	ΙA	TO	Blk	Sti	l Min
	4-12	0-0	4-5	1	5			12	2			5u 0	27
os Fields, Averee r 11 Muldrow Teana r	2-11	0-0	4-5	3	11	6	4	4	2	2	0	1	27
	7-9	0-0	1-2	4	10	14	2	15		4	6	3	34
	3-6	0-0	0-0	4	3	4	2	6	7	4	0	2	34
	6-11	3-8	1-3	3	2	4	2	16	6	0	0	- 2	33
	0-0	3-8	0-0	3	1	1	0	0	0	0	0	0	33
	4-7	2-3	0-0	0	3	3	0	10	2	0	0	0	11
o3 Warren, Tyara 20 McDonald, Bre	0-2	0-2	0-0	1	2	3	1	0	1	4	0	0	
32 Leary, Crystal	1-4	0-2	4-7	1	2	3	2	6	1	4	0	0	20
32 Leary, Crystal Team	1-4	0-0	4-7	2	1	3	2	0			0	0	20
Totals	27-62	5-21	10-17	16	40	56	14	60	14	18	6	7	200
								07	1.14	10	0		
	d half: 14 d half: 3	-34 41.2		ne: 1			1.5%						Deadba Rebourn
		-10 30.0		ne: ne:			1.8%					н	ebound 0
PT 76 TSL Hall. 0-11 04.076 20	u naii.	-0 00.	r 76 Gai	ne.	10-17	ue ue	.0.70						-
Officials: Troy Winders, Royce Blevin													
Technical fouls: Marshall-None. West Attendance: 2421	Virginia-N	lone.											
Attendance: 2421													
Score by periods 1st	2nd T	otal					In	0	rr	2nd	Fi	ast	
Marshall 18	38	56			Poin		Paint	Τ/			e Br		Bench
West Virginia 34	35	59			MAR		22 36	1		6 11		2	11 16
													-
Last FG - MAR 2nd-00:58, WVU 2nd-04:0 Largest lead - MAR by 2 1st-19:20, WVU									ied - hange				
MAR led for 01:15. WVU led for 36:04. G	une was ti	ed for 02:2	25.				L	aau cr	sange	u - 1	une.		

#### Recap

The No. 22/18-ranked West Virginia University women's basketball team withstood a three-point barrage from Marshall in the second half to take a 69-56 win in the annual Chesapeake Energy Capital Classic on Saturday afternoon at the Charleston Civic Center.

WVU (9-1) held a 34-18 lead into the locker room. The Thundering Herd (6-3) came rolling back and used back-toback triples to cut the Mountaineer lead down to seven with 10 minutes to play. West Virginia went on a 10-0 run to collect their 10th consecutive win in the Capital Classic and extend their current win streak to seven games.

Sophomore Lanay Montgomery recorded career-highs in points (15), rebounds (14), blocked shots (6) and steals (3) in the win. Her six blocks were tied for fifth-most in a singlegame by a Mountaineer sophomore. The double-double was the second for Montgomery this year.

Bria Holmes etched a game-best 16 points with 12 of those coming in the second stanza. A pair of WVU freshmen had standout performances as Tyara Warren notched her first double-figure game with 10 points. Teana Muldrow grabbed a career-high 14 rebounds.

WVU finished shooting 43.5 percent (27-of-62) from the field, limiting Marshall to 22-of-69 for 31 percent. The Mountaineers grabbed 56 rebounds, outmatching the Herd by 20 in the boards column.

To open the contest, Montgomery scored five points and pulled in five rebounds as the Mountaineers held a 12-8 lead. Field and Holmes found foul trouble with two each. Despite the limited playing time from the starters and a seven-minute field goal drought, WVU closed out the half on an 11-0 run to take a 34-18 halftime lead.

Marshall was held to 17.9 percent shooting (7-of-39) from the field, while West Virginia shot at a 46.4 percent (13-of-28) clip. Montgomery had nine points and nine rebounds, while Muldrow recorded a career-high 12 rebounds in the opening frame. The Herd's Leah Scott had eight points.

In the second half, Marshall battled with a pair of triples from McKenzie Akers to put the Herd within 11 with 11:28 remaining. The Herd hit 5-of-6 to cut West Virginia's lead to 51-41 with 10 minutes to play.

The three-point game went into full effect for Marshall as Akers again found the twine, narrowing WVU's lead to singledigits. However, Holmes answered with back-to-back treys to put the Mountaineers up 59-44. Holmes' play helped catapult a 10-0 run that saw West Virginia clinch its 10th consecutive Capital Classic trophy. Scott and Norrisha Victrum each finished with a team-high 15 points for Marshall.

#### Game #11 Ohio State 96, No. 21/18 West Virginia 54 Dec. 22, 2014 • Value City Arena Columbus, Ohio

West Virginia 54 • 9-2

			Total	3-Ptr			oun								
	Player		FG-FGA	FG-FGA	FT-FTA	Off	Def	Tot	PF	TP	А	то	Blk	Stl	Min
25	Fields, Averee	f	5-13	0-0	2-5	5	5	10	2	12	2	2	1	1	37
11	Muldrow, Teana	f	1-12	1-8	0-2	2	3	5	4	3	0	4	0	1	24
15	Montgomery, Lanay	с	2-3	0-0	2-2	2	6	8	3	6	0	3	5	0	23
22	Stepney, Linda	9	2-5	0-0	4-6	1	5	6	5	8	2	3	0	0	33
23	Holmes, Bria	9	7-20	1-5	2-3	3	2	5	2	17	2	7	0	0	39
00	Simpson, Dominique		0-2	0-0	0-2	0	1	1	0	0	0	3	0	0	7
03	Warren, Tyara		0-3	0-2	0-0	1	0	1	1	0	0	1	0	1	9
0.4	Montgomery, Kayla		0-0	0-0	0-0	0	0	0	0	0	0	0	0	0	1
20	McDonald, Bre		1-5	0-2	0-0	2	0	2	0	2	0	1	0	0	6
32	Leary, Crystal		3-4	0-0	0-0	3	5	8	1	6	0	2	0	2	21
	Team					1	1	2							
	Totals		21-67	2-17	10-20	20	28	48	18	54	6	26	6	5	200
FT				-9 11.1 13 46.2		ne: 1			.8% .0%					R	ebound 4
			Total	3-Ptr		Rel	oun	ds							
	Player		FG-FGA	FG-FGA	FT-FTA	orr	Def	Tot	PF	TP	А	то	Blk	Stl	Min
22	Alexa Hart	f	5-6	0-0	1-3	5	2	7	4	11	0	1	5	1	28
03	Kelsey Mitchell	9	12-18	8-10	7-11	0	3	3	4	39	Ő	4	Ő	1	27
13	Cait Craft	a	1-9	1-6	0-0	2	6	8	1	3	7	3	0	4	31
14	Ameryst Alston	g	10-20	3-7	3-4	2	4	6	1	26	5	4	Ő	Ó	37
20	Asia Doss	a	1-8	0-2	0-0	1	6	7	1	2	4	0	0	3	30
21	Lisa Blair		1-1	0-0	0-0	1	3	4	Ó	2	0	2	3	1	17
25	Amy Scullion		0-2	0-2	0-0	0	1	1	0	0	0	1	0	0	6
32	Shavla Cooper		6-8	1-2	0-0	2	4	6	1	13	1	0	0	1	24
	Team					1	3	4							
	Totals		36-72	13-29	11-18	14	32	46	12	96	17	15	8	11	200
3FG FT	% 1st Half: 7-22 31.8% % 1st Half: 4-7 57.1%	2nc 2nc	half: 6 half: 7	-32 62.5 -7 85.1 -11 63.6	% Gan	ne: 3 ne: 1 ne: 1	3-29	44	.8%						Deadball ebound: 1
Tech Atter	ials: Dee Kanter, Beverly Robe nical fouls: West Virginia-Non ndance: 5048	e. C	hio State	-None.											
	re by periods 1:			otal					In	Of T/C		2nd	Fa		
	t Virginia 2			54			Point		Paint 34	12		hance 13		aak 4	Bench 8
Ohio	State 4	3	53 9	96			OSU		24	28		13	- 1		15
	FG - WVU 2nd-01:46. OSU 2nd-0	1.20							-	core ti		time			

#### Recap

The No. 21/18-ranked West Virginia University women's basketball team couldn't overcome the hot perimeter play of Ohio State, as the Mountaineers fell 96-54 on Monday afternoon at the Value City Arena.

West Virginia (9-2) opened Monday's contest to a six-point lead. However, the Buckeyes (8-4) roared back to take a commanding 43-29 halftime edge. In the second half, WVU cut the deficit to eight early on, but Ohio State knocked down six second half triples to finish the day with 13 and snap WVU's seven-game win streak.

Junior Bria Holmes reached double-figures for the 15th consecutive game, recording a team-high 17 points and grabbing five rebounds. Averee Fields notched her third double-double this season, scoring 12 points and puling in 10 boards.

Linda Stepney reached a career milestone with her two assists, tying Cathy Parson for 15th all-time at WVU with 347. Stepney also reached WVU's top-10 list with her 104th career start.

WVU shot just 31.3 percent (21-of-67) from the floor, as OSU finished 36-of-72 for 50 percent. West Virginia outrebounded the Buckeyes 48-46. Ohio State tallied 28 points off 26 Mountaineer turnovers.

The first half saw West Virginia open to a 7-1. However, Ohio State fought back with a jump shot from Ameryst Alston and a tip-in from Alexa Hart to tie the game 7-7.

Ohio State used back-to-back triples from Alston to extend their edge and eventually take a 22-12 lead with 12:27 to play. Kelsey Mitchell hit consecutive treys to give OSU a 35-19 edge.

WVU was held to just four points in a four minute stretch as Ohio State pushed its ledge to 20. The Mountaineers clawed back to cut their halftime deficit to 14 points, 43-29. Offensively, WVU was limited to 35.3 percent (12-of-34) shooting. Ohio State knocked down seven triples and shot 40 percent (16-of-40) from the field. The Mountaineers committed 16 turnovers, while OSU converted those into 12 points. Field and Holmes each had nine points to lead WVU at the break.

The second half started off strong for West Virginia. A pair of Holmes free throw narrowed the Bucks' lead to 10. However, Ohio State's Mitchell added a seven point stretch to put OSU up 15.

Ohio State kept rolling from there, shooting at a 62.5 percent clip and finished the game shooting 50 percent (36-of-72). OSU's 13 triples were the fourth most by a WVU opponent. Kelsey Mitchell hit an opponent record eight treys and tallied 39 points. Alston finished the contest with 26 points and Hart with 11.

#### Game #12 No. 21 West Virginia 101, Saint Francis 46 Dec. 29, 2014 • WVU Coliseum Morgantown, W.Va.

Saint Francis 46 • 1-10

Saint Francis 46 • 1-10														
		Total	3-Ptr		Rel	ooun	ds .							
** Player		FG-FGA	FG-FGA	FT-FTA	Off	Def	Tot	PF	TP	Α	то	Blk	Stl	Min
13 GATHERS, Adila	r	1-3	0-0	2-4	1	0	1	3	4	1	1	0	0	20
33 SMITH, Cydney	c	1-3	0-0	0-0	0	4	4	3	2	0	5	1	2	20
12 BROCK, Aisha	9	2-9	0-2	4-6	1	5	6	4	8	5	5	0	1	29
	4	2-10	0-5	0-0	4	3	7	1	4	1	3	0	1	31
	Ā	5-23	1-7	4-4	0	1	1	3	15	2	3	1	1	32
01 REECE, Rochelle	1	1-5	0-3	0-0	2	0	2	1	2	2	1	0	1	11
11 STOKES, Shageia	Т	1-3	0-0	0-0	0	0	0	0	2	0	0	0	0	3
14 ALLISON, Taylor		0-1	0-0	0-0	1	0	1	1	0	0	1	0	0	9
23 ARCHER, Corissa	Т	1-1	0-0	0-0	1	1	2	3	2	0	0	0	0	15
24 THOMPSON, Allison		1-5	0-2	0-0	0	0	0	2	2	0	1	0	0	10
45 PHILLIPS, Hope	Т	2-5	1-4	0-0	0	5	5	3	5	0	3	0	0	20
Team					3	2	5							
Totals		17-68	2-23	10-14	13	21	34	24	46	11	23	2	6	200
			32 21.9		ne: 1	2-23		i.0%						ebound:
			-14 71 4		ne: ne: 1									1
West Virginia 101 • 10-2														
		Total	3-Ptr		Rel	ooun	ds							
## Player		FG-FGA	FG-FGA	FT-FTA	Off	Def	Tot	PF	TP	A	то	Blk	Stl	Min
os Fields, Averee	r	7-11	0-0	4-4	4	5	9	1	18	5	3	2	2	25
	-	10-15	2-4	1-3	4	4	8	3	23	1	3	0	0	20
	e l	3-4	0-0	0-0	2	9	11	2	6	1	2	3	2	18
22 Stepney, Linda		1-4	1-2	0-0	1	5	6	0	3	12	0	0	1	30
	9	8-17	4-9	3-4	Ó	7	7	Ő	23	7	3	1	4	32
00 Simpson, Dominique	"	0-1	0-0	2-4	0	3	3	1	2	2	2	1	1	10
03 Warren, Tyara	Т	3-7	1-3	0-0	0	2	2	3	7	1	2	ò	1	17
04 Montgomery, Kayla		0-2	0-0	0-0	1	1	2	3	0	0	1	1	0	11
20 McDonald, Bre	Т	2-5	0-1	1-2	1	ò	1	3	5	ō	1	ò	0	15
32 Leary, Crystal		5-6	0-0	4-4	2	4	6	0	14	0	1	0	1	22
Team	Т				0	1	1	-		-	1		- 1	
Totals	+	39-72	8-19	15-21	15	41	56	16	101	20	19	8	12	200
												-		
			-34 64.7		ne: 3	89-72 8-19		1.2%						Deadball
		half: 11			ne: ne: 1			4%						3
11 /0 /01/10/1. 4-0 00.770 21			-10 /0.5	in our	Phen 1			.470						
Officials: Michael McConnell, Camero	n	Inouye, I	Kevin Peth	ntel										
Technical fouls: Saint Francis-None. Attendance: 1587	w	est Virgir	nia-None.											
Start Time: 7:04 End Time: 8:51														
Start Hile. 7.04 Eld Hile. 0.51														
Score by periods 1st			otal					In	0		2nd		ist	
Saint Francis 22	Ι	24 4	16			Point	s	Pain 20	t T/		hanc 8		aak 2	Bench 13
West Virginia 46	Τ	55 1	01			WVU		50	2		8		20	28
Last FG - SFU 2nd-00:22, WVU 2nd-00:3 Largest lead - SFU None, WVU by 60 2nd									Score t .ead ch					
SFU led for 00:00. WVU led for 38:47. G			d for 00:4	4.					lead cr	lange	u - U	umes		
_														

Recap

The No. 21-ranked West Virginia University women's basketball team used a dominating all-around performance to close out non-conference play with a 101-46 victory over Saint Francis on Monday evening at the WVU Coliseum.

The Mountaineers (10-2) started out the contest with 18-4 lead and used a 21-point second half spurt to snatch their 16th consecutive win inside the Coliseum. That streak is the fifth longest nationally and moves into a tie for the third longest in program history. WVU is now 5-0 all-time versus the Red Flash (1-10).

Four West Virginia players reached double figures, as Bria Holmes and Teana Muldrow paced the way with 23 points each. Holmes connected on four triples, eight field goals, grabbed seven rebounds and collected four steals. Muldrow made a career-best 10 field goals, while pulling in eight boards. Senior veterans Averee Fields (18) and Crystal Leary (14) rounded out the double-digit scoring.

Guard Linda Stepney helped distribute the strong WVU offensive attack with her career-high 12 assists. Her handouts were the most for a Mountaineer since Yolanda Paige in 2005. WVU's 29 assists were the seventh-most in a single game.

Offensively, WVU scored its 19th 100-point game in school history and matched a season-high with a 54.2 shooting percentage (42.1%). The Mountaineers dominated the paint with 50 points and scored 20 on the fast break. Defensively, WVU held Saint Francis to 25 percent (17-of-68) from the field. The aggressive effort resulted in 12 WVU steals and 23 Red Flash turnovers.

WVU started off the game with hot perimeter going 4-of-4 from three-point range to take an 18-4 edge at the first media timeout.

Saint Francis found gradual momentum with a five point swing, cutting WVU's lead to 27-14. Triples from Holmes and Tyara Warren plus a pair of layups from WVU stretched the Mountaineer lead to 37-14.

West Virginia added nine more points to close out the first half. The Mountaineers made a season-best eight triples in the first half and closed the first stanza shooting 44.7 percent (17-of-38). SFU was limited to 27.8 percent (10-of-36) shooting and did not attempt a free throw. Holmes led all scorers with 15 points, including four triples. Alexa Hayward led the Red Flash with nine. She would finish the contest with a team-high 15.

Opening the second half with the biggest offensive spurt of the year, WVU reeled off 21 consecutive points to take a commanding lead over Saint Francis.

Saint Francis was unable to match the strong second half shooting effort from WVU. The Mountaineers knocked down 22-of-34 for 64.7 percent.

#### Game #13 Oklahoma 71, RV/21 West Virginia 60 Jan. 4, 2015 • Lloyd Noble Center Norman, Okla.

		Total	3-Ptr		Rel	ooun	ds							
## Player		FG-FGA	FG-FGA	FT-FTA	Off	Def	Tot	PF	TP	A	то	Blk	Stl	Mir
os Fields, Averee	f	6-14	0-1	4-4	1	1	2	3	16	1	2	0	2	40
11 Muldrow, Teana	f	0-4	0-2	0-0	1	4	5	4	0	1	5	1	1	13
15 Montgomery, Lanay	с	1-3	0-0	1-3	4	2	6	3	3	0	0	0	0	13
22 Stepney, Linda	g	2-7	0-2	0-1	2	3	5	0	4	3	4	0	2	40
23 Holmes, Bria	9	10-23	1-10	2-4	2	5	7	4	23	1	4	3	2	39
oo Simpson, Dominique		0-0	0-0	0-0	0	1	1	1	0	0	0	0	0	1
03 Warren, Tyara		3-8	2-4	2-5	1	1	2	3	10	1	2	0	4	24
20 McDonald, Bre		0-0	0-0	0-1	2	0	2	0	0	0	0	0	0	1
32 Leary, Crystal		1-3	0-0	2-2	2	1	3	2	4	ō	1	ō	2	2
Team					2	3	5							
Totals		23-62	3-19	11-20	17	21	38	20	60	7	18	4	13	200
FG % 1st Half: 11-30 36.7% 3FG % 1st Half: 3-11 27.3% FT % 1st Half: 7-14 50.0% OKLAHOMA 71 • 7-5, 1-0	2nc 2nc	i half: 4	-32 37.5 -8 0.0 -6 66.7	1% Gan	ne: 2 ne: 1 ne: 1	3-19	15	.1% .8% .0%						Deadt Tebou 1
OREAHOMA /1 - 7-5, 1-0	, 01	Total	3-Ptr		0.1	nun								
				FT-FTA		Def		PF	TP	A		Blk	Sti	Mi
## Player														
42 Williams, Kaylon	f	6-7	0-0	1-2	4	3	7	4	13	1	2	1	2	1
10 Little, Peyton	g	0-6	0-4	3-4	0	4	4	3	3	2	2	0	1	3
21 Ortiz, Gabbi	g	1-5	1-4	0-0	1	1	2	1	3	3	6	0	0	2
24 Campbell, Sharane	g	3-7	2-3	2-2	2	5	7	2	10	1	0	0	0	2
25 Carter, Gioya	g	8-17	2-3	6-9	1	7	8	4	24	3	6	0	0	3
oo Pierre-Louis, Vionise		0-0	0-0	0-1	1	3	4	1	0	0	1	1	0	;
on Kornet, Nicole		2-4	1-2	0-0	1	3	4	2	5	0	0	0	0	
02 Edwards, T'ona		4-5	0-1	0-0	0	0	0	2	8	1	2	0	3	1
23 Manning, Maddie		0-0	0-0	1-2	0	0	0	0	1	1	1	0	1	
30 Treece, McKenna		1-3	0-0	0-0	1	2	3	0	2	1	1	1	0	1
32 Williams, LaNesia		1-3	0-0	0-0	2	0	2	0	2	1	0	0	2	;
Team					1	2	3							
Totals		26-57	6-17	13-20	14	30	44	19	71	14	21	3	9	20
FG % 1st Half: 13-31 41.9% 3FG % 1st Half: 5-13 38.5% FT % 1st Half: 3-6 50.0%	2nc	i half: 13 i half: 1 i half: 10	-4 25.0	% Gan	ne: 2 ne: 1 ne: 1	6-17	35	.6% .3% .0%						Dead® tebou 3
Officials: Mark Zentz, Brian Hall, M Technical fouls: West Virginia-Nor Attendance: 5400			A-None.											
	st		otal					In	0		2nd	Fa		
	32		0			Point		Paint 36	T/		hand 10		aak n	Benc 14
OKLAHOMA 3	34	37 7	1			OU		36 40	2		9			14
ast FG - WVU 2nd-01:19, OU 2nd-00 argest lead - WVU by 4 1st-18:18, 0	:00.								core t					

#### Recap

The No. 21-ranked West Virginia University women's basketball team battled back from a first half double-digit deficit, but were unable to sustain momentum in a 71-60 loss at Oklahoma on Sunday afternoon at the Lloyd Noble Center.

The Mountaineers (10-3, 0-1 Big 12) trailed by as many as 11 in the opening stanza, before cutting OU's lead to 34-32 at the break. West Virginia regained a lead early in the second half, but Oklahoma (7-5, 1-0 Big 12) used a nine-point run down in the final 10 minutes to secure the Big 12 opening victory.

Bria Holmes, the Big 12 Preseason Player of the Year, netted a team-high 23 points. Holmes knocked down 10 shots, pulled in seven rebounds and blocked three shots in the win. Senior Averee Fields reached double figures for the 13th straight game, adding 16 points. Freshman Tyara Warren tied a career-high with 10 points and snatched a personalrecord of four steals.

Overall, WVU's offense was limited to 37.1 percent (23-of-62) shooting from the field. Oklahoma hit at a 45.6 percent (26-of-57) clip, including six made triples. The Sooners won the rebound column, 44-to-38. The Mountaineer defense swiped 13 steals and forced 21 OU turnovers, but were unable to get into an offensive rhythm.

WVU opened the game to a four-point lead. However, Oklahoma hit three triples in the first eight-plus minutes of action to move up 15-11 at 11:43.

OU held steady with its advantage, scoring 10 points off WVU turnovers in the first 17 minutes. The Sooners held a 31-23 edge with 3:56 remaining in the frame.

Triples from Holmes and Warren coupled with a final second layup from Crystal Leary propelled a six-point WVU run to cut the deficit to 34-32 at the break. The Mountaineers upped their shooting percentage to 36.7 percent (11-of-30), while OU made 13-of-31 for 41.9 percent. Fields led WVU with 10 points, while OU's Gioya Carter had 16.

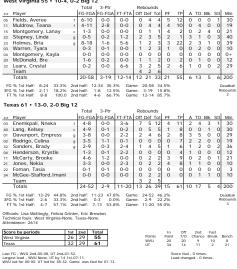
In the second half, West Virginia used another six-point spurt from Fields, Holmes and Warren to take a brief lead. WVU held a lead until Oklahoma capitalized on some quick WVU fouls, taking a 52-48 edge.

Holmes used a driving layup and drew a foul to put the score, 57-55, with less than seven minutes left. Oklahoma added used a 7-0 run started by a bucket from Kaylon Williams to regain a sizeable advantage with just under five minutes remaining.

West Virginia cut the lead to 67-60 with 1:19 remaining, but buckets from Carter and Williams sealed the OU win. Oklahoma's Carter finished with a career-high 24.

#### Game #14 3/3 Texas 61, RV/25 West Virginia 55 Jan. 7, 2015 • Frank C. Erwin, Jr., Center Austin, Texas

West Virginia 55 • 10-4, 0-2 Big 12



#### Recap

A valiant effort by the No. 25-ranked West Virginia University women's basketball team to upend unbeaten No. 3 Texas fell short in a 61-55 loss at the Erwin Center.

The Mountaineers (10-4, 0-2 Big 12) trailed by 14 points with seven minutes remaining in the half and fought back to make it just six at the half. With 7:09 remaining in the game, junior guard Bria Holmes hit a jumper to make it a fourpoint contest. However, back-to-back layups stretched the Longhorn advantage (13-0, 2-0 Big 12) back to eight - a lead that they would never relinquish.

With her bucket at the 14:50 mark in the second half, Holmes became the 31st WVU player to reach 1,000 career points. Holmes finished with a game-high 22 points.

Averee Fields found her 14th consecutive game in double figures, notching 12 points and shooting 60 percent (6-of-10) from the field. Freshman Teana Muldrow tallied 10 points to round out double-figure scorers.

WVU finished the game shooting 34.5 percent (20-of-58) from the field, as Texas finished at 46.2 percent (24-of-52). The Mountaineers cut a sizeable UT rebound advantage to 39-33 in the final box. WVU had 13 turnovers, forcing 17 Longhorn miscues. Nneka Enemkpali inked a double-double with 11 points and 12 rebounds for Texas.

Holmes' layup and two made free throws cut WVU's deficit to 5-4 midway through the first half. Texas capitalized on a four-minute Mountaineer scoring drought and used a 10-0 run to take a sizeable lead. Bre McDonald hit a deep jumper to snap the skid at 11:26.

A mid-range jumper by Holmes cut Texas' edge to seven. But the Longhorns used another seven-point run to take a 24-10 lead, their largest in the game, under eight minutes.

West Virginia used its own seven-point run to narrow UT's lead to single figures. However, Crystal Leary's free throws closed out the first half with a 32-26 Texas lead. She finished the game with six points, five rebounds and two steals.

West Virginia shot 33.3 percent (8-of-24) from the field in the first half compared to Texas' 44.8 percent (13-of-29). UT dominated the rebound column, 23-to-9, in the opening frame. Holmes led all scorers at the break with eight points, while Jones and Davenport paced UT with six each.

Despite Texas going on an early run, the Mountaineers maintained to keep the game close. At 14:50, Holmes used a layup off the glass to record her 1,000th career-point and become the 31st Mountaineer to reach that milestone.

Holmes found a triple as time expired to put the Mountaineers within five with nine minutes remaining. With under eight minutes remaining, WVU found a layup from Holmes to cut the game to four points.

However, back-to-back buckets stretched Texas' lead back to eight and kept the Longhorns ahead for good. WVU did cut the game to five with 3:35 remaining, but UT used three foul shots and a layup to seal the win.

#### Game #15 5/5 Baylor 66, RV/25 West Virginia 62 Jan. 10, 2015 • WVU Coliseum Morgantown, W.Va.

Baylor 66 • 14-1, 3-0 Big 12

$\begin{array}{c c c c c c c c c c c c c c c c c c c $	,			Total	3-Ptr		Ret	oun	ds							
$\begin{array}{c c c c c c c c c c c c c c c c c c c $		Plaver				FT-FTA				PF	TP	A	то	Blk	Stl	Min
$\begin{array}{c c c c c c c c c c c c c c c c c c c $																34
op       Johnson, Nya       0       2-7       0.0       2-4       2       6       8       2       6       1																19
car         Waltace, Kristy         a         1-8         0-2         2-2         1         4         5         1         4         5         1         4         5         1         4         5         1         4         5         1         4         5         1         4         5         1         4         5         1         4         0 <td></td> <td>38</td>																38
$\begin{array}{c c c c c c c c c c c c c c c c c c c $																33
$\begin{array}{c c c c c c c c c c c c c c c c c c c $				3-5	1-1	0-0	0	6	6	2	7	1	1	2		23
$ \begin{array}{c c c c c c c c c c c c c c c c c c c $				0-0	0-0	0-0	0	0	Ő	1	Ó	0	0		0	1
$\begin{array}{c c c c c c c c c c c c c c c c c c c $				3-10	1-6	4-4	0	1	1	2	11	0	1	0	0	24
Sol Carbon, Rchadiliah         8-11         0-0         4-5         2         6         8         4         20         1         2         0         0         2         0         0         2         0         0         2         0         0         2         0         0         2         0         0         2         0         0         2         0         0         2         0         0         2         0         0         2         0         0         2         0         0         2         0         0         2         0         0         2         0         0         0         2         0         0         0         2         0 <th< td=""><td></td><td></td><td></td><td>0-2</td><td>0-0</td><td>0-0</td><td>1</td><td>2</td><td>3</td><td>0</td><td>0</td><td>Ő</td><td>0</td><td>Ő</td><td>Ő</td><td>5</td></th<>				0-2	0-0	0-0	1	2	3	0	0	Ő	0	Ő	Ő	5
$ \begin{array}{ c c c c c c c c c c c c c c c c c c c$				8-11	0-0	4-5	2	6	8	4	20	0	2	0	0	23
Fig % 11 Hat         1.3.0         4.3.5         zet         4.4.1         2.5.4         0.4.1         2.5.4         0.5.6         2.4.6         0.5.6								4	4							
34° 0% 1144#: 0.4       0.0%       20.4%       Game: 2.9       22.2%       P         117       1141#: 0.4       0.0%       20.4%       Game: 1.4.2       23.0%       Same: 1.4.2       24.0%       Game: 1.4.2       24.0%       Game: 1.4.2       24.0%       Same: 1.4.2       24.0%       Game: 1.4.2       24.0%       Game: 1.4.2       24.0%       Same: 1.4.2       Same:		Totals		25-59	2-9	14-22	10	34	44	17	66	17	10	5	5	200
34° 0% 1144#: 0.4       0.0%       20.4%       Game: 2.9       22.2%       P         117       1141#: 0.4       0.0%       20.4%       Game: 1.4.2       23.0%       Same: 1.4.2       24.0%       Game: 1.4.2       24.0%       Game: 1.4.2       24.0%       Same: 1.4.2       24.0%       Game: 1.4.2       24.0%       Game: 1.4.2       24.0%       Same: 1.4.2       Same:	FC -	Pr 1-1 11-16 12 20 42 20	200	Linalii: 12		19/ Com				40/						Deadbai
FT % 114#:       4:8       50.0%       20.4%         West Virginia 62 - 10-5, 0-3       SBig 12       Rebounds         Total       3-Pir       Rebounds         is player       For Cafe (Gr-GA T-TA T-TA 0)       Total 0       5         11       11-2       2       4       6       5       14       2       0.2         11       Muldrow, Teana       f       2-8       0-2       0       1       2       1       1       0       0       1       0       0       1       0       0       1       0       0       1       0       0       1       0       0       1       0       0       1       0																ebound
Total         3-Ptr         Rebounds           05         FieldS, Averse         1         1-2         2         4         6         5         14         2         0         2           05         FieldS, Averse         1         1-2         2         4         6         5         14         4         2         0         2           11         Maddrow, Teama         r         2         3         2         0         1         1         2         2         1         1         0         2         2         1         1         0         2         2         1         1         0         2         2         1         1         0         2         2         1         1         0         2         2         1         1         0         2         0 </td <td>FT</td> <td>% 1st Half: 4-8 50.0%</td> <td>2nc</td> <td>half: 10</td> <td>-14 71.4</td> <td>1% Gan</td> <td>ne: 1</td> <td></td> <td>63</td> <td>.6%</td> <td></td> <td></td> <td></td> <td></td> <td></td> <td>4,1</td>	FT	% 1st Half: 4-8 50.0%	2nc	half: 10	-14 71.4	1% Gan	ne: 1		63	.6%						4,1
Pieger         Total         3-Prr         Rebounds           05         Fields, Aversee         6         6-13         1.1         1.2         2         4         6         5         14         4         2         0         2           05         Fields, Aversee         1         1.2         2         4         6         5         14         4         2         0         2         0         2         0         2         0         2         0         2         0         2         0         2         0         2         0         1         0         2         2         1         1         0         2         2         1         1         0         2         2         1         1         0         2         0 <td></td>																
exp Hayor         FG:CGA [FG:CA] [FG:CA]         FG:CA         F	Ves	st Virginia 62 • 10-5,	0-3													
$ \begin{array}{c c c c c c c c c c c c c c c c c c c $																
11         Mutdrow, Teana         r         2-8         0-2         0-0         1         3         2         4         1         1         0           15         Mortgorwer, Lanay         c         7         0-0         2         3         8         1         2         1         0         4         0         2         1         10         4         0         2         1         10         4         0         2         1         10         6         2         0         1         0         2         1         10         8         17         1         0 </td <td></td> <td>Min</td>																Min
																22
22         Stephyl, Unda         a         4-9         2-4         0-1         0         2         2         1         10         6         2         0         1           23         Mortes, Trans         0         -22         0-1         0         2         2         1         10         6         2         0         0         0           00         Warren, Tyara         0         -2         0-2         0																15
20         Holmes, Eria         0         6-25         1-10         4-8         0         3         2         17         3         0			с													32
02         0-2         0-0         1         1         2         0         1         1         0         1         1         0         1 <td></td> <td></td> <td>g</td> <td></td> <td>40</td>			g													40
osk         Montgornéry, Kayla         0-0         0-0         0-0         0-0         0-0         0-0         <			9													40
Deck Domaid, Bre         D-2         D-0         D-2         D         T         T         T         T         D         T         T         D         D         T         D <thd< th="">         D         D         D</thd<>																16
Lazy Lary, Crystal         1-2         0-0         3-4         3         5         8         3         5         0         0         1         1           Team         24-68         4-19         10-20         16         2         2.8         4.18         62         17         8         5         5         7         7         8         3         5         0         0         1         1         7         10-20         16         2.8         4.18         6.2         17         8         5         5         7         6         7         11-14         12-14 <th< td=""><td></td><td></td><td></td><td></td><td></td><td></td><td></td><td></td><td></td><td></td><td></td><td></td><td></td><td></td><td></td><td>1</td></th<>																1
Team         Image         Image <thi< td=""><td></td><td></td><td></td><td></td><td></td><td></td><td></td><td></td><td></td><td></td><td></td><td></td><td></td><td></td><td></td><td>9</td></thi<>																9
Totais         24-68         4-19         10-20         16         28         44         18         62         17         8         5         5           76 % 1a Half         9.31         260%         3rd bit Half         2.41         18         62         17         8         5         5           76 % 1a Half         9.31         260%         3rd bit Half         2.41         18         62         17         8         5         5         5         5         5         7         64         14         8         2         17         8         5         5         5         5         7         6         5         6         6         7         7         8         5         5         5         5         5         5         5         5         5         5         5         6         6         6         6         7         7         8         5         6         7         7         8         5         5         5         6         7         7         8         5         5         5         5         5         5         5         6         7         7         8         5         5				1-2	0-0	3-4				3	5	0	0	1	1	25
EC % 1144#         9.31         20.05%         20.446         15.5%         20.46         25.5%           ET % 1144#         2.60%         20.46%         21.11         12.6%         6ame         21.0%         R           FT % 1144#         6.9         67.7%         20.46%         21.11         12.4%         Game         21.0%         R           Erf % 1144#         6.9         67.7%         20.44%         13.04%         Game         10.20         50.0%           Erf Min Linke: Browph chark, Used Wights-None.         Horizon Linke: Browph chark, Used Wights-None. </td <td></td> <td></td> <td></td> <td>04.40</td> <td>4.40</td> <td>40.00</td> <td></td> <td></td> <td></td> <td>40</td> <td>(0</td> <td>47</td> <td>-</td> <td>-</td> <td>-</td> <td>000</td>				04.40	4.40	40.00				40	(0	47	-	-	-	000
32f0 % 13 Hait         2:0         25:0 % 3 And hait         2:11 18:2 % Game: 1:0         2:11 %         IF           17% 15 Hait         2:0         6:0 % 20 And hait         2:11 18:2 % Game: 1:0         2:0 50.0 %           Officials         Deverty Roberts, Jesse Dickerson, Gina Cross         Comparison         Comparison         Comparison           Start Time: 3:06         Fraid Time: 5:0         Comparison         Comparison         Comparison           Start Time: 3:06         Fraid Time: 5:0         Comparison         Comparison         Comparison           Start Time: 3:06         Fraid Time: 5:0         Comparison         Comparison         Comparison           Start Time: 3:06         Fraid Time: 5:0         Comparison         Comparison         Comparison           Start Time: 3:06         Fraid Time: 5:0         Comparison         Comparison         Comparison           Start Time: 3:06         Fraid Time: 5:0         Comparison         Comparison         Comparison           Start Time: 3:00         Fraid Time: 5:0         Comparison         Comparison         Comparison           Start Time: 3:00         Fraid Time: 5:0         Comparison         Comparison         Comparison           Start Time: 3:00         Fraid Time: 5:0         Comparison         Comparison		lotais		24-68	4-19	10-20	110	28	44	18	62	17	8	5	5	200
FT % 114 Hait:         6-9         66.7%         2nd Hait:         4-11         30.4%         Game:         10-20         50.0%           Technical Body Robert, Jussa Dekravan, Clana Crass         Technical Body         Social Stard Time:         50.0%           Stard Time:         3.06         And Time:         50.0%         Social Stard Time:         50.0%           Stard Time:         3.06         And Time:         50.0%         Social Stard Time:         50.0%           Stard Time:         3.06         And Time:         50.0%         Social Stard Time:         50.0%           Stard Time:         3.06         Add Time:         50.0%         Social Stard Time:         50.0%           Batrix         4.11         Add Time:         50.0%         Social Stard Time:         50.0%           Batrix         3.06         3.66         Add Time:         50.0%         Time:         50.0%																Deadbai
Officials: Beverly Roberts, Jesse Dickerson, Gina Cress           Technical Route: Baylor Alone. Vieta Virginas-None.           Skart Time: 2:06 Time: 5:00           Fields (WUV) Soulded out with 1:41 left in the game           Score by periods         14 2rad           Baylor         30 35           Baylor         30 35															F	ebound 3
Technical fuels: Baylor Alone, West Virgins-None. Hardmanice: 3712 Fields (WWU) foulded out with 1:41 left in the game Score by periods <u>1 tal 2nat</u> Total Baylor: <u>300</u> <u>36 <u>66</u> Bull <u>2</u> <u>41</u> <u>30</u> <u>300</u> <u>36 <u>665</u> Bull <u>2</u> <u>41</u> <u>30</u> <u>300</u> <u>36 <u>665</u></u></u></u>	FL.	% ISt Hall: 6-9 66.7%	2nc	i nair: 4	11 30.4	176 Gan	ne: I	0-20	50	.0%						
Attendance: 372 Star Time: 3:06 For Time: 5:00 Fields (WUV) founded out with 1:14 left in the game Score by periods 114 2xet Total Bistrior 30 36 56 66 BU 34 3 10 6 America Brank Bistrior 30 36 56 66 BU 34 3 10 6 America Brank	fficia	als: Beverly Roberts, Jesse D	licke	rson, Gin	a Cross											
Start Time: 2:06 End Time: 5:00           Fields (WVU) fouled out with 1:41 left in the game           Score by periods         1st 1           Score by periods         1st 1           Baylor         01           90         46           Baylor         91           93         10			st Vir	rginia-Nor	ne.											
Score by periods         1st         2nd         Total           Bayler         30         36         66         Plut as to a bayler         30         564																
Baylor 30 36 66 Points Paint T/O Chance Break BU 34 3 10 6			left	in the ga	me											
Baylor 30 36 66 Points Paint T/O Chance Break BU 34 3 10 6																
Baylol 30 30 00 BU 34 3 10 6																
West Virginia 26 36 62 WVU 30 4 13 10									s							Bench 31
	Vest	Virginia	26	36 6	52											5
Last FG - BU 2nd-02:04, WVU 2nd-00:50. Score tied - 4 times. Largest lead - BU by 11 1st-13:04, WVU by 4 2nd-08:27. Lead changed - 8 times.				v 4 2nd 06	2.77											

#### Recap

The No. 25-ranked West Virginia University women's basketball team led for nearly eight minutes in the second half over No. 5-ranked Baylor, but fell short in a 66-62 contest at the WVU Coliseum on Saturday afternoon.

West Virginia (10-5, 0-3 Big 12) climbed out of an 11-point first half deficit, as the Lady Bears (14-1, 3-0 Big 12) took a 36-32 lead at the break. In the second half, both teams battled back-and-forth swapping the lead four times until Averee Fields banked a jumper at 12:12. WVU would stretch its edge to four points with under eight minutes to go.

However, Baylor's Imani Wright connected on a trey at 5:24 to tie the game. From there, the Bears pushed their lead to six with under two minutes remaining. A Bria Holmes jumper with just 50 seconds remaining, cut the game to 64-62. But BU star Nina Davis pulled in an offensive rebound that led to two Baylor free throws from Kristy Wallace, thus ending the threat. Saturday's loss snapped a 16-game home court winning streak, which was the third longest at WVU.

Lanay Montgomery had a stellar performance, notching her third double-double of the year with 12 points and 17 rebounds. Montgomery's 17 boards, were the fifth-most in a single game by a WVU sophomore.

Holmes paced the Mountaineers with 17 points. Guard Linda Stepney added 10 points and dished out six assists in the victory. Averee Fields rounded out the WVU doublefigure scorers with 14 points, six rebounds and four assists.

Overall, WVU was held to just 24-of-68 from the field for 35.3 percent shooting. Baylor knocked down 42.4 percent (25-of-59).

A Stepney triple briefly put the Mountaineers ahead 3-2 in the first half. Then the Lady Bears sprinted out on a sevenpoint run to take a six-point edge.

Khadijiah Cave's layup pushed at 13:04 the Lady Bears lead to 11, their largest of the first stanza. West Virginia didn't give up, clawing back with a six-point run of their own. Stepney found her second triple, while Crystal Leary added a bucket, to make it a 26-23 contest. During that stretch, Baylor was held scoreless from the field.

Baylor took a 30-26 lead into the locker room. BU shot 43.3 percent (13-of-30) from the field, while WVU was limited to 29 percent (9-of-31).

Stepney's layup under 19 minutes helped the Mountaineers pull within two, 30-28, to start the second half. Montgomery scored in the paint, tying the game 34-34 at 16:25. With under 15 minutes remaining, a transition layup from Holmes propelled the Mountaineers their first lead 38-36 at 14:40.

The two squads traded leads until a triple by Fields at the 12:12 mark. WVU held steady for the next seven-plus minutes, but a Wright triple would shift the momentum to BU. A pair Cave free throws stretched Baylor's lead to six under two minutes remaining. Cave finished with a gamehigh 20 points for Baylor. Holmes' jumper with 50 seconds cut the lead to two, but Baylor pulled in an offensive rebound and connected on two free throws to seal the win.

#### Game #16 Texas Tech 55, West Virginia 45 Jan. 14, 2015 • WVU Coliseum Morgantown, W.Va.

	xas Tech 55 • 12-4, 2-2 E	Total	3-Ptr		Dol	our	de							
	Plaver		FG-FGA	FT-FTA				PF	тр	А	то	Blk	Stl	Mir
32	Olabode, Dayo r	1-4	0-1	2-4	1	3	4	4	4	1	3	1	0	23
41	Baker, Kelsi r	3-10	1-3	0-2	1	1	2	5	7	0	2	0	0	10
3	Spears, Minta g	4-6	0-1	2-2	0	3	3	1	10	1	1	1	0	20
11	Brooks, Rayven g	3-9	1-2	1-2	0	7	7	1	8	1	1	1	2	3
12	Battle, Amber g	7-14	2-3	4-6	1	2	3	0	20	2	1	1	1	3
02	CookTaylor, Ivonne	2-5	0-0	2-2	0	4	4	3	6	1	3	0	2	1
34	Bowser, Ryann	0-1	0-1	0-0	0	0	0	0	0	0	0	0	0	
13	Mousty, Jocelyn	0-0	0-0	0-0	0	1	1	0	0	0	0	0	0	
35	Roe, Jamie	0-4	0-0	0-0	1	5	6	0	0	1	0	0	2	2
42	McKenzie, Ionna	0-0	0-0	0-0	2	3	5	4	0	0	1	0	0	1
	Team				3	2	5							
	Totals	20-53	4-11	11-18	9	31	40	18	55	7	12	4	7	20
BFG FT	% 1st Half: 1-4 25.0% 2nd	half: 8	-7 42.9 12 66.7 2	% Gan	ne: 1	4-11	36 8 61	.7% .4% .1%						Dead Nebou 5,1
		Total	3-Ptr			oour	ids _							
	Player	FG-FGA	FG-FGA	FT-FTA	Off	Def	Tot	PF	TP	Α	то	Blk	Stl	Mi
05	Fields, Averee r	7-16	0-1	0-1	4	1	5	3	14	2	1	0	1	3
11	Muldrow, Teana r	2-9	1-5	0-0	3	1	4	0	5	1	3	1	1	11
15	Montgomery, Lanay c	2-5	0-0	0-5	6	8	14	2	- 4	0	2	- 4	0	2
22	Stepney, Linda g	1-8	0-4	0-0	1	5	6	3	2	-4	1	0	0	3
23	Holmes, Bria g	7-18	0-4	2-5	2	2	- 4	3	16	0	- 4	1	2	4
3	Warren, Tyara	0-4	0-1	0-0	1	0	1	0	0	0	1	0	0	
20	McDonald, Bre	1-3	0-1	0-0	0	1	1	1	2	0	0	2	0	1
21	Morton, Jessica	1-5	0-0	0-0	0	0	0	3	2	0	2	0	0	
32	Leary, Crystal	0-0	0-0	0-0	4	5	9	4	0	2	0	0	0	1.
	Team				0	2	2							
	Totals	21-68	1-16	2-11	21	25	46	19	45	9	14	8	4	20
FT	% 1st Half: 1-9 11.1% 2nd % 1st Half: 2-4 50.0% 2nd	half: 0	-7 0.0	% Gan	ne: 2 ne: ne: 3	1-16	6	.9% .3% .2%						Dead hebou 3,1
ech tte	tials: Laura Morris, Michael McCon mical fouls: Texas Tech-None. We ndance: 1011 te Start: 7:09 Game End: 9:05													
ake	er (TTU) fouled out with 3:14 left	n the gar	ne.											
	re by periods 1st		otal					In	0		2nd		ast	
	as Tech 22		55			Poin TTU	ts	Paint 20	T/		hanc 4		eak 0	Bend 6
Nes	it Virginia 21	24 4	15			WVL	1	20	6		16		6	4
aro	FG - TTU 2nd-02: 26, WVU 2nd-00: 18 est lead - TTU by 18 2nd-06: 45, WVU led for 23: 19, WVU led for 13: 06, Gar	by 9 1st-1	2:11.						core ti aad ch					

#### Recap

A tough offensive night hampered the West Virginia University women's basketball team in a 55-45 loss to Texas Tech on Wednesday evening at the WVU Coliseum.

West Virginia (10-6, 0-4 Big 12) opened up the contest to a 15-6 lead before Texas Tech (12-4, 2-2 Big 12) capitalized on 19 consecutive missed shots from the Mountaineers to take a 22-21 lead at the break. The Lady Raiders opened the second half on a 14-point run and never allowed WVU to cut the deficit to single digits en route to their second Big 12 win.

Junior guard Bria Holmes paced the Mountaineers with 16 points and two steals. Averee Fields etched her 16th consecutive game in double figures going 7-of-16 from the field for 14 points. For the second straight game, Lanay Montgomery grabbed double-digit rebounds with 14.

Offensively, WVU finished the game making just 21-of-68 field goal attempts for 30.9 percent and only 1-of-16 (6.3 percent) from three-point range. Texas Tech connected 37.7 percent (20-of-53), including four triples. The Mountaineers won the rebound battle, 46-to-40, and blocked eight shots. WVU had a tough night at the free throw line, making just 2-of-11 attempts

West Virginia kept an early 4-2 edge through the first five minutes of play. Back-to-back buckets from Jessica Morton and Holmes gave WVU a seven-point lead with 13 minutes remaining. WVU would stretch its lead to 15-6 at the 12:11 mark.

However, the Mountaineers fell into a seven minute plus scoring drought as Texas Tech fought back. The Lady Raiders cut the deficit to one after a three-pointer from Amber Battle at the 6:17 mark.

The Mountaineers missed 19 consecutive field goals in the opening half before a jumper from Fields snapped the streak at the 3:16 mark. The Lady Raiders took a 22-21 lead at the break. Texas Tech shot 9-of-28 for 32.1 percent from the field, while WVU was limited to 9-of-32 for 28.1 percent. Fields led all scorers with 10 points, while Battle had eight for the Lady Raiders

A 14-point second half start for the Lady Raiders helped TTU take a commanding 36-21 lead with 15:45 left in the contest. A layup by Holmes cut the deficit to 11 with nine minutes remaining, but WVU was unable to cut the gap to single digits.

Battle led Texas Tech with 20 points in the victory, as the Lady Raiders found their first road victory since defeating Kansas on Feb. 24, 2013.

#### Game #17 West Virginia 61, No. 21/20 Oklahoma State Jan. 17, 2015 • Gallagher-Iba Arena Stillwater, Okla.

West Virginia 61 • 11-6, 1-4 Big 12



#### Recap

For the first time this season coach Mike Carey used a different lineup and it worked, as West Virginia toppled No. 21/20 Oklahoma State 61-49 on Saturday afternoon at the Gallagher-Iba Arena.

WVU (11-6, 1-4 Big 12) came out strong in the new lineup as Bre McDonald made her first career start. The Mountaineers held a 27-23 halftime lead, their first in five games. In the second half, West Virginia used a 21-4 run late in the final stretch to capture their first Big 12 win.

Oklahoma State (12-4, 2-3 Big 12) was held to 28.8 percent shooting (19-of-66) for the game, as the Cowgirls went cold in the second half. The Mountaineers picked up their first win over a Top-25 program this year.

McDonald finished with a career-high 16 points, knocking down three of WVU's eight triples.

Senior guard Linda Stepney hit 9-of-10 free throws, most of those in the second half, finishing the game with 15 points and five assists. Bria Holmes inked a career-first with a double-double, corralling a personal-best 10 rebounds and scoring 10 points. Holmes has scored double figures in 20 consecutive games. In just her second game as a Mountaineer, Jessica Morton tallied seven points.

WVU made 18-of-54 from the field for 33.3 percent. The Mountaineers were dominant on the boards, out-manning OSU 52-36 in the rebound column. WVU blocked eight shots, six of those coming from Lanay Montgomery.

Baskets from Montgomery and McDonald gave WVU a 4-0 lead in the opening two minutes. Oklahoma State took a brief 7-6 lead, but Morton followed up with a triple at 13:07 to give WVU a two-point edge.

Consecutive triples by McDonald propelled WVU's lead to 17-13. For the first time in five games, WVU held on to a halftime lead as the Mountaineers took a 27-23 advantage in the locker room.

In the first half, McDonald led all scorers with eight points as WVU shot 34.5 percent (10-of-29) from the field. Two Cowgirls had six points each for OSU. In the first stanza, OSU shot just 25.7 percent (9-of-35) from the field.

A pair of buckets from Liz Donhoe and a transition layup from Kaylee Jensen gave Oklahoma State a 29-27 lead with 18 minutes remaining in the second half.

Trailing by two, McDonald connected on her third triple to give WVU the go-ahead 39-38 lead. Later in the stanza, consecutive triples from Stepney and Holmes gave WVU their largest lead of the game, 51-42.

WVU pushed its lead to 15 with 41 seconds left, capping a 21-4 run by the Mountaineers. The win gave West Virginia its first Big 12 win of the season. LaShawn Jones finished with a team-high 12 points for the Cowgirls, as Liz Donhoe followed with 11.

#### Game #18 West Virginia 63, Kansas State 51 Jan. 21, 2015 • WVU Coliseum Morgantown, W.Va.

Kansas State 51 • 11-6, 1-5 Big 12

ъđ	IISAS State 51 • 11-6, 1	-3	Total	3-Ptr		Rei	ooun	ds							
	Player			FG-FGA	ET ETA				PF	TP		то	Blk	Stl	Mi
_	Young, Erica	-	2-4	0-0	0-0	0	3	3	0	4	0	2	0	0	10
02	Lewis, Breanna	f f	2-4	0-0	2-4	0	4	4	4	4	0	2	2	1	2
22	Craig. Brianna		2-7	1-4	0-0	1	4	4	4	5	0	1	2	2	2
		9	2-5	4-9	1-1	0	2	2	2	19	3	1	0	1	2
24	Wesemann, Kindred	9	1-4	4-9	0-0	0	2	2	2	2	2	1	0	0	3
50	Martin, Shaelyn Sheble, Jessica	9	0-2	0-1	2-2	0	3	0	2	2	2	0	1	0	3
00			2-7	2-6	2-2		1	3	2	11	1	4	0	0	2
01	Texada, Haley	_				2	0	0	3	0	0	4	0	0	
11	Taylor, Antoinette		0-0	0-0	0-0	0	0	0	0	0	0	3	0	0	
12	Thomson, Kelly	_	0-0	0-0	0-0	2	1	3	1	0	1	0	1	1	
21	Jones, Ashley														
23	Woods, Ashia	_	1-8	0-1	0-1	4	5	9	3	2	3	0	0	1	3
	Team	_				1	2	3		_		1		_	
	Totals		17-54	7-21	10-14	10	21	31	18	51	11	16	4	6	20
3FG FT		2nc	half: 8		1% Gan	ne:	17-54 7-21 10-14	33	.3%					R	ebou 2,
			Total	3-Ptr		Rel	ooun	ds							
	Player		EG-EGA	FG-FGA	FT-FTA	Off	Def	Tot	PF	TP	A	то	Blk	Stl	м
05	Fields, Averee	f	5-7	0-0	2-2	5	4	9	3	12	0	2	1	0	3
20	McDonald, Bre	r	4-12	0-3	3-6	0	2	2	3	11	3	3	2	1	2
15	Montgomery, Lanay	c	3-4	0-0	0-1	4	8	12	3	6	0	3	9	2	3
22	Stepney, Linda	9	0-1	0-1	0-0	1	1	2	1	0	2	0	1	1	3
23	Holmes, Bria	9	3-13	1-5	3-4	Ó	4	4	2	10	5	5	2	ò	3
03	Warren, Tyara		0-0	0-0	0-0	0	1	1	0	0	0	0	0	0	
04	Montgomery, Kayla		0-1	0-0	0-0	1	0	1	2	0	0	0	0	0	
11	Muldrow, Teana		0-1	0-1	1-2	Ó	0	0	0	1	2	1	Ő	0	
21	Morton, Jessica		8-14	4-6	2-3	0	4	4	3	22	1	1	0	1	2
32	Leary, Crystal		0-0	0-0	1-2	1	2	3	0	1	Ó	1	0	1	1
	Team					1	2	3	-		-			-	
-	Totals		23-53	5-16	12-20	13	28	41	17	63	13	16	15	6	20
3FG	% 1st Half: 2-8 25.0% 2	2nc		-28 53.6 -8 37.5 16 50.0	% Gan	ne:	23-53 5-16 12-20	31	.3%						Dead tebou 3,
Tech Atte Garr Sco Kan	ials: Lisa Mattingly, Tina Naple Inical fouls: Kansas State-None dance: 1797 re Start: 7:06 Game End: 8:57 re by periods 1s sas State 21 t Vircinia 2	. W 7 5	2nd To 26 5				Point		In Paint 16	0 T/ 2	'O C 1	7	e Br	D	Ben 15
Wes	it Virginia 22	2	41 6	53			WVU		24	1	2	14		6	24
Large	FG - KS 2nd-04:29, WVU 2nd-02:2 ast lead - KS by 6 1st-04:42, WVU id for 18:24. WVU led for 19:31. G	by								core t ad ch					

Recap

A 13-1 run to start the second half propelled West Virginia University women's basketball to a 63-51 victory over Kansas State on Wednesday evening at the WVU Coliseum.

For the first time this season, WVU (12-6, 2-4 Big 12) overcame a halftime deficit to win the game. Trailing 25-22 and shooting just 32 percent (8-of-25) in the opening half, West Virginia fired back by knocking down 53.6 percent (15of-28) of their shots in the second half. Despite K-State's (11-6, 1-5 Big 12) attempt to cut the game to single digits in the final five minutes, the Mountaineers held on for their second consecutive win.

In just her third game, junior Jessica Morton registered a game-high 22 points. The guard knocked down eight field goals, four of those coming behind the arch. Bre McDonald registered 11 points and handed out three assists in her second start this season.

Center Lanay Montgomery had a remarkable performance with 12 rebounds, a career-best nine blocks and six points in 32 minutes. Montgomery's nine deflections were the most for a WVU player in a single game since the legendary Georgeann Wells blocked nine against Marshall on Dec. 10, 1985. That mark tied Wells for fourth most in program history.

Averee Fields and Bria Holmes rounded out WVU's doublefigure scoring with 12 and 10 points, respectively.

Offensively, WVU shot 43.4 percent (23-of-53) from the field and hit five triples. The Wildcats were limited to 31.5 percent shooting (17-of-54). WVU outmanned K-State 41-31 on the boards. West Virginia finished with 15 blocks, the most since deflecting 17 against Cincinnati on January 8, 2011. The team blocks were tied for second most in a single game in NCAA Division I play this season.

K-State hit over 40 percent for the majority of the first half and stretched its lead to 10-6 in the first six minutes. A three-pointer by Haley Texada at 9:17 gave the Wildcats their largest advantage of five. However, the Mountaineers roared back with a four-point run. Part of that momentum was credited due to a Montgomery block, Stepney steal and McDonald jumper, cutting the deficit to 15-14.

Again after a strong Kansas State push, back-to-back triples from Morton tied the game near the two minute mark. But a 5-2 run at the end of the half gave the Wildcats a 25-22 halftime lead. K-State scored 14 of their 25 first half points off 10 WVU turnovers

Overall, WVU made 8-of-25 field goal attempts for 32 percent. K-State shot slightly better, hitting 9-of-25 for 36 percent. Morton led all scorers for West Virginia with eight points, while Kindred Wesemann had a game-high 13. Wesemann led K-State with a total of 19 points for the contest.

#### Game #19 Kansas 65, West Virginia 59 Jan. 24, 2015 • Allen Fieldhouse Lawrence, Kan.

			Total	3-Ptr		Rel	ooun	ds .							
	Player		FG-FGA	FG-FGA	FT-FTA	Off	Def	Tot	PF	TP	A	то	Blk	Stl	Min
05	Fields, Averee	f	5-11	0-0	0-0	2	7	9	4	10	2	0	0	0	38
15	Montgomery, Lanay	f	0-2	0-0	1-2	0	1	1	4	1	0	1	1	1	13
20	McDonald, Bre	g	4-10	1-2	0-0	0	6	6	0	9	0	1	0	0	24
22	Stepney, Linda	9	1-2	0-0	2-2	0	2	2	2	4	2	2	0	- 4	33
23	Holmes, Bria	9	6-21	1-5	3-5	4	0	4	1	16	1	3	1	0	39
04	Montgomery, Kayla		1-3	0-0	0-0	0	1	1	1	2	0	0	0	0	4
11	Muldrow, Teana		2-4	1-2	0-0	0	1	1	2	5	0	0	0	0	8
21	Morton, Jessica		4-8	2-2	0-2	4	1	5	0	10	0	- 4	0	0	17
32	Leary, Crystal		1-2	0-0	0-1	0	7	7	5	2	0	1	1	2	24
	Team					0	1	1							
_	Totals		24-63	5-11	6-12	10	27	37	19	59	5	12	3	7	200
3FG	% 1st Half: 13-30 43.3% % 1st Half: 4-6 66.7% % 1st Half: 2-3 66.7%	2nc	half: 1	-33 33.3 -5 20.0 -9 44.4	1% Gan	ne: 2 ne: 1 ne: 1		45	.1% .5% .0%						Deadb Iebour 2
Ka	nsas 65 • 11-9, 2-5 E	Big 1	2 Total	3-Ptr		Pol	ooun	de							
	Player				FT-FTA		Def		PF	TP	A	то	DIL	Stl	Mir
14	Brown Jada	r	1-2	0-0	0-0	1	3	4	0	2	0	10	0	0	18
J4 15	Gardner, Chelsea		9-14	0-0	2-5	6	14	20	5	20	0	3	2	1	30
15	Aldridge, Lauren		2-6	1-5	2-5	0	2	20	2	20	8	5	2	5	40
	Cheadle, Chavla	9	0-4	0-3	0-0	0	1	1	1	0	2	0	0	0	18
22 42	Knight, Natalie	9	6-18	2-8	0-0	1	4	5	0	14	4	1	1	1	38
42 00	Boyd, Asia	a	4-9	1-1	6-8	1	3	4	2	15	2	3	0	0	28
23	Bradley, Terriell		1-1	0-0	2-6	0	1	4	4	4	2	2	0	0	18
25	Manning-Allen, C.		1-1	0-0	1-1	1	4	5	0	3	0	0	1	0	10
25	Team		1-1	0-0	1-1	1	1	2	0	3	0	1		0	10
-	Totals	_	24-55	4-17	13-26	11	33		14	65	16	16	4	7	200
3FG	6 % 1st Half: 12-33 36.4% % 1st Half: 2-12 16.7% % 1st Half: 2-5 40.0%	2nc	i half: 12 i half: 2	-22 54.5 -5 40.0 -21 52.4	i% Gan % Gan	ne: 2 ne: -	24-55 4-17 13-26	43	.6% .5%	50		.0	-		Deadb hebour 6
U 1	tials: Dee Kantner, Jesse Dic nnical fouls: West Virginia-Ne ndance: 2802 15 C. Gardner fouled out with J 32 C. Leary fouled out with	ne. K 155 s 141 si	econds re	ne. maining i maining ir											
	re by periods	1st		otal			Point		In Paint	0		2nd banc	Fa P Rri		Rench
	it Virginia	32		59			WVU		26	1	5	8		4	19
Kan	sas	28	37 6	5			ки		34	7		10		9	22
arg	FG - WVU 2nd-00:04, KU 2nd-0 est lead - WVU by 10 1st-04:49 led for 24:27, KU led for 10:38	, KU b									ied - lange				

#### Recap

West Virginia maintained a lead early in the contest, but Kansas' hot second half shooting lifted the Jayhawks to a 65-59 win on Saturday afternoon inside Allen Fieldhouse.

WVU (12-7, 2-5 Big 12) led by as many as 10 points in the first half and held a 32-28 advantage at the midway point. However, KU came firing in the second half. The Jayhawks (11-9, 2-5 Big 12) used its size inside and shot 52.4 percent (11-of-21) in the final frame. The Mountaineers cut the game to five with less than five minutes remaining, but were unable to further break into the deficit.

Three Mountaineers reached double figures as Bria Holmes paced WVU with a team-high 16 points. Jessica Morton and Averee Fields each had 10 points. Fields narrowly missed a double-double with a team-high nine rebounds.

WVU made 2 out of their last 14 field goal attempts in the game, finishing with a 38.1 field goal percentage (24-of-63). Kansas completed the contest making 24-of-55 for 43.6 percent. KU dominated the boards, 44-37, with 20 of those rebounds coming from center Chelsea Gardner.

A jumper and triple from Bre McDonald and Holmes gave WVU a 5-0 start. But, Kansas used a strong run of their own, taking a 7-5 lead with 16:06 left in the opening frame. McDonald finished with nine points and six rebounds.

Off the heels of eight straight points, KU took an 11-10 lead. However, West Virginia responded with a 7-0 run to take a 17-11 edge under 12 minutes remaining.

The Mountaineers stretched their lead to nine with 4:46 remaining, thanks to five consecutive points from redshirt freshman Teana Muldrow. However, a 10-6 run by Kansas to close the half made it a 32-28 game.

In the first half, WVU shot 43.3 percent (13-of-30) as Kansas made 36.4 percent (12-of-33). Hot from the threepoint line, WVU hit 4-of-6 in the first half. KU controlled the rebound column, 23-to-17, and scored second chance points 10-3. Gardner led all scorers with 10 points, while Holmes had nine for WVU

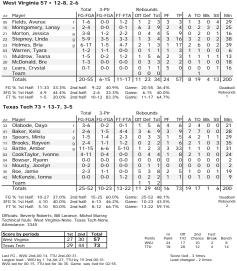
West Virginia opened the second half to a 38-32 lead. However, a six-point run by Kansas helped the Javhawks even things up.

Asia Boyd's two consecutive baskets helped KU take a 46-44 edge with 10 minutes remaining. Lanay Montgomery was limited in playing time in the second half due to collecting four quick fouls. That departure helped Kansas work inside and outscored WVU in the paint 34-26 for the contest.

Another 11-6 run by the Jayhawks, coupled by two triples, helped Kansas take their largest lead in the contest with seven minutes remaining.

#### Game #20 Texas Tech 73, West Virginia 57 Jan. 28, 2015 • United Supermarkets Arena Lubbock, Texas

West Virginia 57 • 12-8, 2-6



#### Recap

West Virginia University women's basketball encountered a tough second half start and fell 73-57 to Texas Tech on Wednesday evening at the United Supermarkets Arena.

West Virginia (12-8, 2-6 Big 12) fought back from a doubledigit deficit to make it a 29-27 Texas Tech lead at the break. The Lady Raiders (13-7, 3-5 Big 12) opened the second half on a 12-2 run. TTU connected on 10 three-pointers in the second half to take control of the game. Amber Battle paced TTU with a career-high 33 points in the victory.

Bria Holmes registered 17 points, dished out two assists and snatched two steals. Guard Linda Stepney inked a season-high 16 points, going 3-of-5 from the three-point mark. Jessica Morton added nine points and four rebounds for the Mountaineers

Overall, WVU shot just 36.4 percent (20-of-55) for the game. Texas Tech hit 60 percent (15-of-25) of their second half looks and completed the evening shooting 48.1 percent (25-of-52). The Lady Raiders won the boards 40-34 and scored 28 points off WVU turnovers.

Battle came out hot in the first half for the Lady Raiders, knocking down two triples and scoring TTU's first eight points

The Mountaineers battled back and tied the contest, 11-11, when Linda Stepney found a wide open layup at 14:22. The Lady Raiders proceeded on a 4-0 run to hold a 15-11 edge. WVU tied the game once again at with six minutes remaining. However, Texas Tech roared out to a 27-22 lead.

Buckets from Lanay Montgomery and Teana Muldrow cut WVU's deficit to 29-27 at the break. Both teams shot under 40 percent, with West Virginia knocking down 11-of-33 for 33.3 percent. The Lady Raiders hit slightly better at 37.0 percent (10-of-27). Stepney led WVU with eight points, while TTU's Battle had 17 of the 29 first half points.

Much liked the second half. Texas Tech opened the second half strong with a 12-2 run. The Lady Raiders stretched their lead to as much as 18 with a layup from Jamie Roe at 13:21.

Stepney converted a four-point play, thanks to a made triple and drawn foul, at the 4:55 mark to cut the game to within 10. However, Texas Tech rolled on a six-point run to maintain a strong lead and sweep the season series.

#### Game #21 West Virginia 78, No. 24 Oklahoma 69 Feb. 1, 2015 • WVU Coliseum Morgantown, W.Va.

OKI AHOMA 49 . 12 7/7 2

ок	LAHOMA 69 • 13-7/7-2													
		Total	3-Ptr		Rel	ooun	ds .							
**	Player	FG-FGA	FG-FGA	FT-FTA	Off	Def	Tot	PF	TP	A	TO	Blk	Stl	Min
42	Williams, Kaylon r	5-8	0-0	0-0	4	0	4	4	10	0	3	0	2	21
10	Little, Peyton g	5-11	2-5	3-3	1	1	2	2	15	1	3	0	1	32
21	Ortiz, Gabbi g	4-14	0-6	3-3	1	ò	1	4	11	5	3	ō	2	37
24	Campbell, Sharane	3-7	2-2	0-0	1	4	5	4	8	2	5	1	2	30
25	Carter, Gioya	1-8	0-2	5-6	0	2	2	5	7	3	2	0	0	23
00	Pierre-Louis, Vionise	3-3	0-0	3-5	2	2	4	3	9	Ö	1	0	Ő	11
01	Kornet, Nicole	0-0	0-0	0-0	ō	0	0	Ō	Ó	ō	Ó	ō	ō	3
02	Edwards, T'ona	0-0	0-0	0-0	0	0	0	1	0	0	0	0	0	3
11	Wyatt, Derica	0-1	0-1	0-0	0	1	1	0	ō	0	ō	õ	õ	4
23	Manning, Maddie	1-3	0-1	3-3	0	4	4	3	5	2	4	0	0	17
30	Treece, McKenna	1-2	0-0	2-2	1	1	2	0	4	1	0	0	0	8
	Williams, LaNesia	0-3	0-0	0-0	2	0	2	0	0	ò	ő	0	1	11
34	Team	00	00	00	3	3	6	0	0	0	0	0	- 1	
	Totals	23-60	4-17	19-22		18	33	26	69	14	21	1	8	200
		d half: 1			ne: 2			.3%						Deadba
			2-11 18.2 4-15 93.3		ne: 1			.5%						ebouni 1
	26 ISE Hall: 5-7 71.495 20	u naii. T	4-10 73	576 Gai	ne. i	7-22	00	. 4 70						
We	st Virginia 78 • 13-8/3-	6												
	5	Total	3-Ptr		Rel	nun	sh							
	Plaver	IFG-FG	FG-FGA	ET-ETA	Off	Def	Tot	PF	TP	A	то	Blk	Stl	Min
05	Fields, Averee r	5-10	0-0	2-2	4	8	12	4	12	4	4	0	3	36
20	McDonald, Bre r	5-10	2-5	7-8	4	3	4	4	19	3	4	2	5	32
15	Montgomery, Lanay c	3-4	0-0	1-3	3	3	6	2	7	0	2	3	1	26
22		1-3	0-1	7-8	1	2	3	3	9	2	1	0	1	35
22		3-8	0-1	3-5	1	2	3	4	9	2	2	0	1	21
23	Holmes, Bria g Montgomery, Kayla	2-3	0-0	1-2	2	0	2	4	5	0	0	0	0	4
11	Muldrow. Teana	2-3	1-4	1-2	2	4	∠ 5	2	6	0	5	0	0	4
	Morton, Jessica	2-8	1-4	0-0	0	4	0	1	5	1	3	0	0	14
21		1-1	0-0	4-4	1	2	3	4	6	1	3	1	2	14
32	Leary, Crystal Team	1-1	0-0	4-4	3	0	3	4	6				2	14
		24-54	1 4 4 /	04.04				05	70				4.0	000
	Totals	24-54	4-16	26-34	17	24	41	25	/8	14	22	6	13	200
		d half: 1			ne: 2									Deadba
			1-5 20.0		ne:			.0%					5	eboun
FT	% 1st Half: 9-13 69.2% 2n	d half: 1	7-21 81.0	0% Gar	ne: 2	26-34	76	.5%						3
Offic	ials: Felicia Grinter, Eric Brewton	Marc M	•rritt											
	nical fouls: OKLAHOMA-None. W													
	ndance: 4069													
	e start: 2:07 Game end: 4:03													
Carte	er (OU) fouled out with 0:44.8 le	ft in the s	econd half											
Sco	re by periods 1st	2nd 1	otal					In	c	rr	2nd	Ð	ist	
	AHOMA 23	46	69			Point	ts	Paint	Т		hand			Bench
Wes	t Virginia 32	46	78			OU WVU		32 26	1	9 2	11		4 R	18
	02	1.0				wvu		26	3	2			D	22
Last I	FG - OU 2nd-00:07, WVU 2nd-01:44							s	ore t	ied -	3 tim	es.		
Large	st lead - OU by 1 1st-18:33, WVU b	y 14 1st-0										times		
DU K	d for 01:25. WVU led for 35:11. Gar	me was ti	ad for 03:24	k.										

Recap

West Virginia University women's basketball utilized a balanced attack to knock off No. 24 Oklahoma, 78-69, in front of a season-best 4,069 fans at the WVU Coliseum on Sunday afternoon.

The Mountaineers (13-8, 3-6 Big 12) came out firing and stretched their lead to 14 in the opening half. Despite Oklahoma's (13-7, 7-2 Big 12) ability to cut the game to three in with eight minutes remaining, the Mountaineers used a 6-0 run to preserve their 10th win inside the Coliseum this season. WVU has now knocked off two Top 25 programs in 2015.

Nine different Mountaineers scored in Sunday's contest. Bre McDonald scored a career-high 19 points and snatched a personal-best five steals to lead West Virginia. Averee Fields inked her fourth double-double this year with 12 points and 12 rebounds. The senior handed out four assists and collected three steals. Bria Holmes and Linda Stepney each tallied nine points in the victory.

West Virginia shot 44.4 percent (24-of-54) from the field, which was the best mark in Big 12 action this season for the Mountaineers, WVU held Oklahoma to 38.3 percent (23-of-60) shooting. West Virginia handily won the rebound battle, 41-33, and also converted 21 OU turnovers into 32 points.

Both teams played a back-and-forth game for the first 10 minutes. WVU surged ahead on a 7-0 run thanks in part to five consecutive points from Teana Muldrow.

WVU extended its lead to 14 with a bucket from Kayla Montgomery. The Mountaineers took a 32-23 lead into the locker room. WVU shot 35.7 percent (10-of-28) from the field, while OU was held to 33.3 percent (8-of-24). The Mountaineers dominated the boards, 24-11. McDonald had a game-high 14 points to lead WVU in the first half. Oklahoma's Vionise Pierre-Louis had nine points to carry the Sooners.

Kaylon William's layup at 18:20 cut OU's deficit to 37-30 in the second half. A quick four-point run extended WVU's edge back to 11. However, Oklahoma came firing back with a 5-0 run to cut the game to 45-40 with 12:42 on the clock.

Oklahoma narrowed the game to three points on three different occasions with the latest coming at the 9:39 from Sharane Campbell-Olds. However, WVU reeled off a six-point run to push the lead back to nine. Five made free throws down the stretched helped West Virginia collect its 10th win at home. The Mountaineers have now reached double-figure wins at home in 11 out of 14 seasons under coach Carey.

OU's Peyton Little led the Sooners in scoring with 15 points. Gabbi Ortiz (11) and Williams (10) rounded out double-figure scorers for OU.

2014 Big 12 Conference Regular Season Co-Champions | 11 Postseason Appearances in 12 Seasons | 10 21-win Seasons in 13 Years

#### Game #22 West Virginia 76, TCU 71 Feb. 4, 2015 • WVU Coliseum Morgantown, W.Va.

#### TCU 71 • 13-8/5-5

тс	U 71 • 13-8/5-5														
			Total	3-Ptr			oun								
**	Player		FG-FGA	FG-FGA	FT-FTA	Off	Def	Tot	PF	TP	A	TO	Blk	Stl	Min
04	Prince, Chelsea	f	6-10	1-3	0-0	5	2	7	4	13	2	2	0	- 4	37
03	Hamilton, Veja	g	5-14	0-0	2-2	1	7	8	3	12	2	1	1	3	32
14	Medley, Zahna	g	5-9	2-4	2-3	1	0	1	1	14	3	2	0	0	32
24	Ventress, Natalie	g	5-8	2-4	2-2	0	1	-1	1	14	0	0	0	0	36
33	Breaux, Donielle	g	0-8	0-2	2-2	1	1	2	4	2	0	1	1	2	28
13	Bradshaw, Klara		3-8	0-0	3-4	3	0	3	1	9	0	1	2	0	14
15	Butts, Jada		2-6	0-1	3-4	2	0	2	4	7	2	1	0	2	16
23	Alix, AJ		0-1	0-1	0-0	0	0	0	0	0	0	0	0	0	2
32	Diaz, Caitlin		0-0	0-0	0-0	0	0	0	0	0	0	0	0	0	1
55	Willie, Carol		0-1	0-0	0-0	1	0	1	0	0	0	1	0	0	2
_	Team	_				3	2	5		_					
	Totals		26-65	5-15	14-17	17	13	30	18	71	9	9	- 4	11	200
3FG FT	% 1st Half: 0-5 0.0%	2nc	i half: 7	5-34 47.1 -10 50.0 1-9 77.8	0% Gan	ne: 1 ne: 1 ne: 1	5-15	33	.0% .3% .4%						Deadbal Rebound 1
			Total	3-Ptr		Rel	ooun	ds							
	Player		FG-FGA	FG-FGA	FT-FTA	orr	Def	Tot	PF	TP	A	то	Blk	Stl	Min
05	Fields, Averee	f	5-10	0-0	3-4	5	5	10	3	13	2	5	0	2	38
20	McDonald, Bre	f	8-18	0-1	3-3	3	1	4	1	19	0	0	0	3	34
15	Montgomery, Lanay	с	1-5	0-0	0-2	6	3	9	2	2	1	3	2	0	26
22	Stepney, Linda	g	0-2	0-0	0-1	0	3	3	4	0	1	2	1	1	26
23	Holmes, Bria	g	9-18	1-3	11-13	1	5	6	0	30	4	5	1	0	38
00	Simpson, Dominique		0-0	0-0	0-0	0	0	0	0	0	0	1	0	0	
11	Muldrow, Teana		0-0	0-0	0-0	0	1	1	0	0	0	0	0	0	2
21	Morton, Jessica		2-9	1-3	1-1	5	2	7	4	6	1	3	2	0	17
32	Leary, Crystal		2-2	0-0	2-2	7	1	8	3	6	1	0	1	0	17
	Team					1	3	4							
	Totals		27-64	2-7	20-26	28	24	52	17	76	10	19	7	6	200
3FG	% 1st Half: 2-6 33.3%	2nc	i half: 11 i half: 0 i half: 15	0-1 0.0	0% Gan	ne: 2 ne: ne: 2	2-7	28	.2% .6% .9%						Deadba Rebound 2
Tech Atte	ials: Lisa Mattingly, Tina Napie inical fouls: TCU-None. West Vi ndance: 1052 je start: 7:07 Game end: 8:59	rgi													
	re by periods 1s			otal					In	0		2nd		ast	
TCL				71			Point TCU	5	Paint 32	T/ 2		Thanc 18		eak 6	Bench 16
Wes	t Virginia 34	9	37 7	76			WVU		32	10		25		6 8	16
Larg	FG - TCU 2nd-00: 12, WVU 2nd-00 2st lead - TCU None, WVU by 15 2 led for 00:00. WVU led for 39:34.	nd-	09:59.	ed for 00:2	6.					core ti ad ch	ied -	0 tim			-

#### Recap

The West Virginia University women's basketball team withstood a late comeback attempt from TCU to collect a 76-71 win over the Horned Frogs at the WVU Coliseum on Wednesday evening.

The Mountaineers (14-8, 4-6 Big 12) led by as many as 15 in the second half. Foul trouble limited WVU's two point guards, Linda Stepney and Jessica Morton, down the stretch. Capitalizing on WVU's foul troubles, TCU (13-8, 5-5 Big 12) cut the deficit to four points with 4:27 remaining. WVU pushed the game back to nine with over a minute to go and held on for its third consecutive victory at home.

Bria Holmes paced the Mountaineers with 30 points. She knocked down nine field goals and went 11-of-13 from the charity stripe. The 30-point game was the fourth for Holmes in her career and the third this season.

Senior Averee Fields registered her second consecutive double-double, scoring 13 points and grabbing 10 boards. Fields also had two steals and two assists. Bre McDonald matched her career-high of 19, while grabbing four rebounds and collecting three steals.

Overall, WVU made 27-of-64 field goals for 42.2 percent. The Mountaineers connected on 20-of-26 (76.9%) at the free throw line. TCU shot 40 percent (26-of-65) from the field and hit 82.4 percent (14-of-17) of its free throw attempts. WVU pounded the boards with 52 rebounds on the night, compared to just 30 for the Horned Frogs. The 28 WVU offensive rebounds were the most for the Mountaineers since pulling in 30 against North Carolina Central on Nov. 20, 2011.

It was a strong start for the Mountaineers, as they opened the game to an eight-point advantage. WVU pushed its lead to 13, but the Horned Frogs came firing back. A bucket by Jada Butts cut it to nine with five minutes

back. A bucket by Jada Butts cut it to nine with five minutes left in the opening half. Jessica Morton's trey under the oneminute mark gave WVU its largest lead of 14. The Mountaineers' held its largest lead in a Big 12

game this season, 39-27. Offensively in the first half, WVU connected on 16 out of 37 field goals. The Mountaineers owned a 30-14 rebounding advantage. Holmes led all players with 17 points and six rebounds. At the break, center Klara Bradshaw led the Horned Frogs with nine.

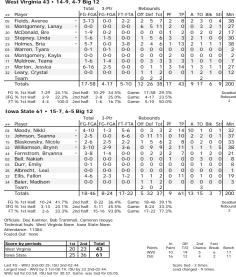
Shot possessions were in limited supply in the second half, as TCU fired up 13 attempts compared to just four from WVU in the first six minutes. Jumpers from Zahna Medley and Veja Hamilton each cut TCU's deficit to eight ones with under 14 minutes remaining. Both Medley and Ventress finished with a team-high 14 points for TCU.

Seven consecutive points from McDonald helped WVU stretch its lead to 15 at the 9:59 mark.

A triple from Natalie Ventress and a layup by Medley put the game within four, 64-60, with just 4:26 left. Back-to-back buckets from McDonald and Holmes rest the game back to eight points. Just three minutes later, McDonald connected on two free throws make it a nine-point contest. Despite strong final attempts from TCU, the Mountaineers held on for their fourth win in league play.

#### Game #23 Iowa State 61, West Virginia 43 Feb. 7, 2015 • Hilton Coliseum Ames, Iowa

#### West Virginia 43 • 14-9, 4-7 Big 12



#### Recap

The West Virginia University women's basketball team encountered a tough shooting night in a 61-43 loss to lowa State on Saturday at the Hilton Coliseum.

A back-and-forth affair saw nine lead changes in the first half as both teams vied to take the lead. West Virginia (14-9, 4-7 Big 12) held a 15-12 edge midway through the opening stanza. Iowa State (15-7, 6-5 Big 12) went on an eight-point run to take a lead the Cyclones would never relinquish. WVU came back to cut the score to one, 21-20, late in the first half. However, a strong 11-0 run that occurred in both halves helped ISU secure its sixth league victory.

Jessica Morton led West Virginia with 14 points. Bria Holmes made 5-of-7 field goals and finished the night with 13 points. Holmes grabbed six boards and handed out two assists in the loss.

West Virginia was held to a season-lows in points (43) and field goal percentage (29.3). The Mountaineers went 17-of-58 from the field (29.3 percent) and hit just four out of 15 triples for 23.5 percent. Iowa State completed the evening with a 39.3 shooting percentage (18-of-46) and made eight three-pointers in the game. WVU narrowly won the rebound column, 39-38, and outscored ISU 19-12 on turnovers. WVU sophomore Lanay Montgomery finished with a game-high 11 rebounds.

The first half saw nine lead changes, as both teams went back-and-forth. WVU held a 15-12 lead thanks to a bucket from Morton. However, Iowa State would proceed on an eight-point run to take a 20-15 lead. Morton's triple at 1:47 ended a six-minute field goal drought and cut the contest to one.

lowa State closed out the half with four points to take a 25-20 lead into the locker room. WVU shot just 24.1 percent (7-of-29), while ISU knocked down 41.7 percent (10-of-24). WVU scored 12 points off 10 ISU turnovers. Holmes led WVU with six points, while Fallon Ellis tied a career-high with 11 points.

lowa State opened the second half on an 11-0 run. The Cyclones continued to capitalize on West Virginia's poor shooting night, as the Mountaineers were held scoreless for the first six-plus minutes to open the half.

The Mountaineers gradually pulled back in the second half and cut the deficit to 14. However, Iowa State was able to push their advantage back to 20 with three minutes remaining. Guard Nikki Moody led ISU with 14 points. Seanna Johnson registered a double-double with 10 points and 11 rebounds for the Cyclones.

#### Game #24 West Virginia 59, Kansas 56 Feb. 10, 2015 • WVU Coliseum Morgantown, W.Va.

Kansas 56 • 13-12/4-8

		Total	3-Ptr			ooun								
## Player		FG-FGA	FG-FGA	FT-FTA	Off	Def	Tot	PF	TP	Α	то	Blk	Stl	Min
04 Brown, Jada	f	0-0	0-0	0-0	0	1	1	1	0	0	2	0	0	2
15 Gardner, Chelsea	f	9-14	0-0	0-0	3	9	12	1	18	1	0	3	0	40
03 Aldridge, Lauren	9	2-8	1-4	0-0	0	2	2	2	5	6	1	0	1	40
22 Cheadle, Chayla	9	0-3	0-1	0-0	0	1	1	1	0	1	0	0	0	14
42 Knight, Natalie	9	3-11	2-4	0-0	2	2	4	3	8	3	2	0	2	39
oo Boyd, Asia		6-14	3-9	3-5	0	3	3	4	18	3	5	0	0	29
23 Bradley, Terriell		2-4	1-3	0-0	0	2	2	2	5	1	3	0	1	31
25 Manning-Allen, C.		1-1	0-0	0-0	0	2	2	0	2	0	0	0	0	5
Team					3	2	5							
Totals		23-55	7-21	3-5	8	24	32	14	56	15	13	3	- 4	200
FG % 1st Half: 7:29 24 1%	200	balf: 16	-26 61 5	96 Gar	ne: 1	2.55		8%						Deadball
3FG % 1st Half: 1-10 10.0%		half: 6	11 54.5	5% Gar		7-21	33	1.3%						ebounds
FT % 1st Half: 0-0 0.0%	2nc	half: 3	-5 60.0	0% Gar	ne:	3-5	60	0.0%						1
West Virginia 59 • 15-9/														
West Virginia 59 • 15-97		Total	3-Ptr			noun								
				FT-FTA				PF			-			
## Player	_								TP		TO		Stl	Min
os Fields, Averee	f	5-11	0-0	0-0	3	4	7	1	10	2	0	0	2	38
20 McDonald, Bre	r	1-6	0-1	2-3		2	2	4	4	0	1	0	1	24
15 Montgomery, Lanay	с	3-8	0-0	0-0	1	7	8	4	6	1	1	3	1	25
22 Stepney, Linda	9	0-2	0-0	3-4	0	7	7	1	3	3	1	0	0	37
23 Holmes, Bria	q	11-14	0-1	5-8	0	1	1	2	27	4	4	0	2	38
04 Montgomery, Kayla		0-0	0-0	0-0	1	0	1	0	0	0	0	0	0	3
11 Muldrow, Teana		1-2	1-1	0-0	0	0	0	0	3	0	0	1	0	6
21 Morton, Jessica		2-7	0-1	0-0	0	1	1	0	4	1	2	1	0	15
32 Leary, Crystal		1-1	0-0	0-1				0	2	0	0		- 1	14
Team Totals	_	24-51	1-4	10-16	1	3 25	4 31	4.0	59	11	9	6	7	200
Totais		24-51	1-4	110-16	6	25	31	12	59		9	6	- 1	200
		half: 13			ne: 2									Deadball
			-0 0.0			1-4		6.0%					R	ebound:
FT % 1st Half: 4-6 66.7%	2nc	half: 6	-10 60.0	J% Gar	ne: 1	10-16	6.	2.5%						3
Officials: Beverly Roberts, Brian Ha	all. I	Mai Forsb	era											
Technical fouls: Kansas-None. Wes	st Vi	irginia₊No	ine.											
Attendance: 1563 Game Start: 7:06 Game End: 8:5														
Game Start: 7:06 Game End: 8:5	0													
Score by periods 1:	st	2nd To	otal					In	0		2nd		ist	
Kansas 1			56			Point KU	ts	Paint 24	T/		Chano 6		eak 4	Bench 25
West Virginia 2	7	32 5	59			WVU		26	- 1		4		0	9
			_											
Last FG - KU 2nd-02:34, WVU 2nd-00: Largest lead - KU None, WVU by 12 1s											1 time d - 0			
KU led for 00:00. WVU led for 37:35. 0			d for 02:14						and Cr		u - U			

#### Recap

West Virginia University women's basketball withstood a second half rally from Kansas to collect a 59-56 victory on Tuesday evening at the WVU Coliseum.

The Mountaineers (15-9, 5-7) put together a stellar first half performance, limiting Kansas (13-12, 4-8) to season-low 15 points. KU rallied back from a 12-point halftime deficit to pull within one in the final three minutes. A jumper by star Chelsea Gardner tied the game, 53-53, with 2:34 remaining. With just 57 seconds left, Bre McDonald hit a jumper to give WVU the go-ahead lead. KU's next possession was thwarted thanks to a Bria Holmes steal and two made free throws from McDonald.

The Jayhawks weren't done yet, as Asia Boyd converted three freebies after being fouled from the three-point line. Linda Stepney hit two more free throws to push WVU's edge to three with six second left. A last-second shot by Kansas didn't go off in regulation, helping the Mountaineers collect their fourth straight win inside the Coliseum.

Holmes, the Big 12 Preseason Player of the Year, netted a game-high 27 points. She made 11-of-14 from the field, handed out a team-best four assists and snatched two steals. Once again, senior Averee Fields produced a consistent night with 10 points and seven rebounds.

West Virginia made 47.1 percent (24-of-51) from the field for its best shooting percentage in league play this season. After knocking down just 24.1 percent in the opening frame, KU battled back to connect on 61.5 percent in the second half and finished shooting 41.8 percent (23-of-55) for the game. WVU converted 13 KU turnovers into 16 points.

Holmes scored six of WVU's first 10 points, as the Mountaineers jumped out to a 10-2 lead. The Jayhawks were held scoreless in the final five minutes, as WVU closed the half with eight consecutive points to take a 27-15 lead in the locker room. Kansas was held to its lowest first half point total of the season).

Much like this year's earlier meeting in Lawrence, KU came out firing in the second half. The Jayhawks sprinted out to a 10-4 run, cutting the game to 31-25.

Kansas tied the game at the 2:34 mark, thanks to a Gardner jumper. McDonald hit the go-ahead jumper with 57 seconds left. A Holmes steal and McDonald's two made free throws pushed the game to four. However, Boyd was fouled behind the three-point line and converted on all of her attempts. With six seconds left, Stepney notched both freebies. Kansas' last-second ditch effort failed, as the Mountaineers notched their 12th win at home.

#### Game #25 No. 3 Baylor 79, West Virginia 51 Feb. 15, 2015 • Ferrell Center Waco, Texas

#### West Virginia 51 • 15-10/5-8 Fields, Averee Fields, Averee Montgomery, Lanay McDonald, Bre Stepney, Linda Holmes, Bria Montgomery, Kayla Muldrow, Teana Morton Lersica 28 10 39 40-1 17 14 11 0 2 0 0 1-3 0-4 5-15 0-2 6-10 2-4 0-0 0-1 0-2 1-4 0-0 3-5 1-3 0-0 1 2 1 0 3 0 0000 0-0 0-0 4-6 0-0 1-3 1-2 0-0 0 15 0 16 6 0 0 Morton, Jessica Leary, Crystal 0 Team 18-58 5-15 10-17 0 200 FG % 1st Half: 13-34 38.2% 2nd half: 5-24 20.8% Game: 18-58 3FG % 1st Half: 1-6 16.7% 2nd half: 4-9 44.4% Game: 5-15 FT % 1st Half: 1-1 100.0 2nd half: 9-16 56.3% Game: 10-17 Baylor 79 • 24-1/13-0 #3/3 Player Davis, Nina Agbuke, Sune Johnson, Niya Prince, Alexis Wright, Imani Cohen, Dekeiya Fuqua', Chardon Wallace, Kristy G-FG 0-0 0-0 0-0 0-0 1-2 Def Tot 3 8 8 9 7 7 1 1 3 7 1 1 3 7 1 1 2 2 0 0 3 4 Min 25 16 30 18 25 18 6 27 14 3 18 2-3 1-2 3-8 3-6 5-11 1-3 4-6 1-2 1-1 3-6 0-0 2-2 2-3 2-2 0-0 0-0 0-0 0-0 0-0 0-0 1-2 4 8 9 10 2 9 2 2 2 1 0 0 4 0 2 0 0 0-0 0-0 1-2 0-0 0-0 0-0 2 0 2 2 0 0 Wallace, Kristy Small, Ieshia Higgins, Kristina Cave, Khadijiah 0 0 Team 200 35-65 2.4 FG % 1st Half: 21-35 60.0% 2nd half: 14-30 46.7% Game: 3FG % 1st Half: 2-2 100.0 2nd half: 0-2 0.0% Game: FT % 1st Half: 3-5 60.0% 2nd half: 4-4 100.0 Game: 35-65 53.8% 2-4 50.0% 7-9 77.8% Officials: Lisa Mattingly, Mark Zentz, Roy Gulbeyan Technical fouls: West Virginia-None. Baylor-None. Attendance: 6762 Score by periods 1st 2nd Total 28 23 51 47 32 79 0ff T/O 14 18 2nd Chance 0 13 Fast Break 4 8 Paint 24 58 Points WVU Bench 22 32 Last FG - WVU 2nd-00:04, BU 2nd-03:38. Largest lead - WVU None, BU by 35 2nd-03:38. WVU led for 00:00. BU led for 39:46. Game was tied for 00:14

#### Recap

West Virginia women's basketball was unable to find a rhythm in a 79-51 loss to No. 3-ranked Baylor on Sunday afternoon at the Ferrell Center.

The Lady Bears (24-1, 13-0 Big 12) opened the contest on a 15-2 run. WVU (15-10, 5-8) pulled within single digits halfway through the first half, but BU would take a 19-point lead at halftime. West Virginia's offense started off slow in the second half and Baylor capitalized to pick up its 23rd consecutive win.

Bria Holmes reached double figures for the 27th time in her last 28 games with 15 points on Sunday. Redshirt freshman Teana Muldrow tallied double-figures for the seventh time this season, scoring a team-high 16 points. Linda Stepney had a team-best five assists in the loss.

Overall, WVU shot 31.0 percent (18-of-58) from the field as Baylor connected on 53.8 percent (35-of-65). The Lady Bears dominated inside, 50-21, holding WVU to its lowest rebound total since 2011.

Baylor jumped out early, making 7-of-9 buckets and opening a 15-2 advantage. Jessica Morton's jumper at 10:37 cut the game to single digits.

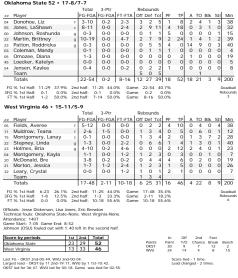
The Lady Bears continued their strong offensive performance, using a 19-6 run to take a commanding lead. Baylor held a 47-28 advantage at the break, becoming the first opponent to score 47 points on WVU in the first half this season.

WVU shot just 38.2 percent (13-of-34) from the field, while Baylor knocked down 60 percent (21-of-35). BU won the rebound margin, 28-7. Holmes paced West Virginia with eight points, while Davis and Cohen had eight for Baylor.

A slow second half helped the Lady Bears push the game to 34 in the second half. West Virginia fought back to cut the game to 20 midway through. Nina Davis lead Baylor with 22 points, while Niya Johnson had 13 of BU's 30 assists.

#### Game #26 Oklahoma State 52, West Virginia 46 Feb. 18, 2015 • WVU Coliseum Morgantown, W.Va.

Oklahoma State 52 • 17-8/7-7



#### Recap

The West Virginia University women's basketball team was unable to overcome a low-scoring first half in a 52-46 loss to Oklahoma State on Wednesday evening at the WVU Coliseum.

The Mountaineers (15-11, 5-9 Big 12) were held to just 13 points in the opening frame, as Oklahoma State (17-8, 7-7) took a 10-point lead at halftime. The 13 points were the fewest ever in a half for West Virginia inside the Coliseum.

Despite shooting a much-improved 44 percent (11-of-25) in the second half, West Virginia could pull within six. The loss snapped a four-game home win streak for West Virginia and gave the Cowgirls their fourth consecutive win.

Limited much of the first half due to foul trouble, Bria Holmes paced West Virginia with 12 points. With her 12 on Wednesday, it marked the 18th time a WVU player had reached 500 or more points in a season. Averee Fields reached double-digits with 10, while she snatched a teambest four steals. Lanay Montgomery inked seven blocks in the game, moving her season total to 97.

Offensively, WVU finished shooting 35.4 percent from the field (17-of-49) compared to OSU's 40.7 percent (22-of-54). The Mountaineers handed out a season-low four assists, as Oklahoma State distributed out 18. The Cowgirls won the rebound column, 39-31.

A slow offensive output hampered the Mountaineers in the first half, partly due to the absence of their leading scorer Holmes. The junior fouled twice in the first four minutes, sidelining her for the remainder of the half.

WVU was limited to just 13 points in the opening frame. With 10:40 on the clock, WVU held a 7-6 edge. Oklahoma State used a 17-6 run down the stretch to take a 10-point lead into the locker room. West Virginia shot just 26.1 percent (6-of-23) from the field, while OSU knocked down 37.9 percent (11-of-29). McDonald led WVU with six points, while Brittney Martin had 11 of the Cowgirls' 23 points.

In the second half, Oklahoma State maintained a safe distance keeping at least a seven-point lead most of the period. However, the Mountaineers cut it to six on four occasions, including with 46 seconds remaining. WVU shot considerably better, knocking down 44 percent (11-of-25) in the second half and outscoring the Cowgirls 33-29.

Martin paced Oklahoma State with 24 points and nine rebounds. Cowgirls' center LaShawn Jones scored 18 and pulled in 11 boards for a double-double.

#### Game #27 West Virginia 54, Iowa State 52 Feb. 21, 2015 • WVU Coliseum Morgantown, W.Va.

Iowa State 52 • 16-10/7-8

Iowa State 52 • 16-10/7	-8													
		Total	3-Ptr			ooun								
## Player		FG-FGA	FG-FGA	FT-FTA	Off	Def		PF	TP	A	то	Blk	Stl	Min
22 Williamson, Brynn	f	2-8	1-5	0-2	2	3	5	2	5	0	2	0	1	38
44 Fernstrom, Bryanna	с	2-7	0-4	0-2	0	2	2	2	4	0	2	0	0	24
04 Moody, Nikki	g	4-11	1-3	6-8	0	4	-4	0	15	5	5	1	1	38
12 Johnson, Seanna	9	5-11	2-3	2-2	0	8	8	2	14	2	4	2	1	37
15 Blaskowsky, Nicole	a	3-8	1-4	0-0	1	3	4	1	7	1	2	0	2	31
02 Bell, Nakiah		0-0	0-0	0-0	0	0	0	0	0	0	1	0	0	1
03 Durr. Emily		3-6	1-2	0-0	1	0	1	1	7	1	1	õ	õ	14
32 Ellis, Fallon		0-2	0-2	0-0	3	6	9	5	0	2	0	0	0	16
34 Baier, Madison		0-0	0-0	0-0	ő	ő	ó	0	ŏ	õ	ŏ	ő	ŏ	1
Team				00	4	3	7		0				- 1	
Totals		19-53	6-23	8-14	11	29	40	13	52	11	17	3	5	200
									52			5	5	200
			22 22.			9-53		.8%						Deadba
			-10 20.0		ne:			.1%					R	ebound
FT % 1st Hair: 4+5 80.0%	2nd	i nair: 4	-9 44.4	1% Gar	ne:	8-14	57	.1%						2
West Virginia 54 • 16-11	/6	-9												
·····		Total	3-Ptr		Do	noun	de							
## Player				FT-FTA				PF	TP		70	Blk	Stl	Min
							5				10			
os Fields, Averee	r	5-16	0-0	2-3	0	5		0	12	3		3	4	38
20 McDonald, Bre	f	0-7	0-2	3-4	1	2	3	1	3	0	1	0	1	18
15 Montgomery, Lanay	с	1-4	0-0	0-0	3	2	5	2	2	0	1	0	0	18
22 Stepney, Linda	9	4-9	3-5	3-4	2	2	4	4	14	6	0	1	2	32
23 Holmes, Bria	9	5-12	0-1	1-2	0	4	4	1	11	0	1	1	3	38
oo Simpson, Dominique		0-1	0-1	0-0	0	0	0	0	0	0	0	0	0	1
04 Montgomery, Kayla		0-0	0-0	0-0	1	0	1	1	0	0	0	1	0	6
11 Muldrow, Teana		3-10	2-7	2-3	2	- 4	6	1	10	2	3	1	0	24
21 Morton, Jessica		0-2	0-0	0-0	0	0	0	1	0	0	3	0	0	7
32 Leary, Crystal		0-1	0-0	2-2	1	3	4	2	2	0	0	1	3	18
Team					6	4	10				2			
Totals		18-62	5-16	13-18	16	26	42	13	54	11	12	8	13	200
			-33 30.3		ne: '	8-62		.0%						Deadbal
			-9 33.			5-16 13-18								4
PT 26 TSL PIdli. 8-11 72.776	2110	inan. :	-/ /1.4	+ 76 Gai	ne.	13+10		. 2 70						
Officials: Felicia Grinter, Bryan Ent	erli	ne, Billy S	mith											
Technical fouls: Iowa State-None.	We	st Virginia	+None.											
Attendance: 2076														
Game Start: 12:04 Game End: 1: Ellis (ISU) fouled out with 1:19 lef		the economic	and here life											
Ellis (130) Iodied out with 1.14 let		the secor	iu naii.											
Score by periods 1	st	2nd T	otal					In	0	rr	2nd	E	ast	
	6	16 !	52			Point	s	Paint	T/		Chanc			Bench
West Virginia 2	6		54			ISU WVU		20	1		11		6 8	7
						wvu		16	1	D	10		D	12
Last FG - ISU 2nd-01:12, WVU 2nd-00											6 tim			
Largest lead - ISU by 17 1st-02:31, W								L	ad ch	hange	d - 10	D time	25.	
ISU led for 30:07. WVU led for 02:44.	Gar	me was tio	d for 07:0	6.										

#### Recap

Redshirt freshman Teana Muldrow hit a game-winning jumper with five seconds remaining to help West Virginia women's basketball complete a 54-52 comeback victory over lowa State on Saturday afternoon in the annual Play 4Kay pink game and Alumni Day at the WVU Coliseum.

A slow offensive first half had the Mountaineers (16-11, 6-9 Big 12) down by 17 with two-plus minutes remaining. West Virginia whittled the deficit to 36-26 at the break. With just 10 minutes remaining in the game, WVU climbed back to take a brief one-point lead. However, the Cyclones (16-10, 7-8) would cling to at least a four-point advantage until Muldrow's made free throw tied the game at the 3:19 mark.

Two minutes later, senior Linda Stepney connected on another free throw to put WVU up 51-50. Cyclones star Nikki Moody hit a jumper seven seconds later giving lowa State the lead.

On WVU's final offensive possession, junior guard Bria Holmes missed a jumper. Muldrow quickly grabbed the offensive rebound and scored, drawing the and-one opportunity. After Muldrow's made freebie, Holmes snatched the third steal of the day to seal the Mountaineers' 13th win at home.

Four Mountaineers reached double figures, with Stepney posting 14 points, dishing out six assists and grabbing four rebounds. Averee Fields followed with 12 points, five rebounds, four steals, three blocks and three assists. Holmes (11) and Muldrow rounded out the double-figure scorers. Muldrow also led WVU with a team-best six rebounds.

Saturday's win marked the first time in over a year that West Virginia had climbed backed from a double-digit deficit. Iowa State was held to just 16 second half points. The Mountaineers shot 29.0 percent (18-of-62) from the field, while ISU connected on 35.8 percent (19-of-53). WVU forced 17 Cyclone turnovers, scoring 12 points. Also, the Mountaineers narrowly won the rebound column, 42-40.

West Virginia jumped out to a 6-3 edge with in the first two minutes of the game. Both teams traded baskets until lowa State utilized an 18-2 run to take a commanding 15-point edge. Free throws from Bre McDonald cut the game to single digits in the final minute. ISU took a 36-26 lead at halftime, shooting 45.2 percent (14-of-31) from the field.

WVU was limited to 27.6 percent (8-of-29) shooting from the field. Stepney and Fields each had eight points for West Virginia, while ISU's Seanna Johnson had a game-high 12.

#### Game #28 TCU 73, West Virginia 63 Feb. 24, 2015 • University Recreation Center Fort Worth, Texas

#### West Virginia 63 • 16-12, 6-10

We	st Virginia 63 • 16-12	, 6													
			Total	3-Ptr			ound								
	Player		FG-FGA	FG-FGA	FT-FTA	Off	Def 1	Tot	PF	TP		TO	Blk	Stl	Mi
05	Fields, Averee	f	4-13	0-0	0-0	1	6	7	2	8	3	1	- 1	1	3
15	Montgomery, Lanay	С	0-1	0-0	0-0	2	3	5	0	0	0	1	0	0	
20	McDonald, Bre	g	4-9	0-1	3-4	5	1	6	3	11	1	1	0	0	1
22	Stepney, Linda	g	1-3	0-2	0-0	0	2	2	4	2	5	0	- 1	1	2
23	Holmes, Bria	g	10-31	1-9	3-4	3	1	4	2	24	2	2	0	4	- 41
04	Montgomery, Kayla		0-0	0-0	0-0	0	0	0	0	0	0	0	0	0	
11	Muldrow, Teana		4-13	3-9	0-0	2	4	6	1	11	2	1	3	2	2
21	Morton, Jessica		2-6	2-5	0-0	1	0	1	1	6	2	0	0	2	18
32	Leary, Crystal		0-1	0-0	1-2	4	2	6	0	1	0	1	0	1	30
	Team					2	0	2							
	Totals		25-77	6-26	7-10	20	19	39	13	63	15	7	5	11	200
3FG FT	% 1st Half: 4-15 26.7%	2nc		-40 35.0 -11 18.2 -8 75.0	2% Gan		5-77 5-26 7-10	23	.5% .1% .0%						Deadt Iebou 2
10	573 - 10-11, 8-8		Total	3-Ptr		Dot	ound	4c							
	Player				FT-FTA				PF	тр	А	то	BIK	Sti	Mit
04	Prince. Chelsea	ſ	4-6	1-2	2-2	1	7	8	0	11	1	0	2	2	3
45	Ndao, Aiche	r	0-0	0-0	2-2	0	3	3	1	2	0	2	õ	Ô	
45 03	Hamilton, Veja	9	2-5	0-0	0-0	1	2	3	2	4	0	4	0	0	20
14	Medley, Zahna	a	6-11	3-5	4-4	1	3	4	0	19	5	4	0	0	3
24	Ventress, Natalie	9	5-8	4-4	1-2	o i	4	4	1	15	2	1	ŏ	1	30
13	Bradshaw, Klara		4-4	0-0	0-0	0	3	3	4	8	0	0	2	0	2
15	Butts, Jada		2-4	0-1	2-2	1	4	5	1	6	ő	2	õ	2	12
21	Coleman, Sydney		0-0	0-0	0-0	Ó	0	0	0	ō	Ő	0	0	0	0-
23	Alix, AJ		1-2	0-0	0-0	0	0	0	0	2	0	0	0	0	
33	Breaux, Donielle		0-9	0-3	6-6	1	5	6	2	6	1	Ő	0	Ő	2
55	Willie, Carol		0-1	0-0	0-0	0	0	0	2	0	0	2	0	0	
	Team					3	2	5	-	-		2			
-	Totals		24-50	8-15	17-18	8	33	41	13	73	9	17	4	5	200
3FG FT Offic	% 1st Half: 2-4 50.0%	2nc 2nc nell,	i half: 6 Melissa E	-11 54.9 6 100 Bartow	5% Gan	ne: 2 ne: 1 ne: 1	8-15	53	.0% .3% .4%						Deadt lebou 0
Atte	ndance: 1351														
		st		otal 53			Point	c	In Paint	0		2nd bance		ast oak	Benc
Wes TCL		9		73			WVU		20	19	÷ .	10		6	18
TUL	3	4	34 .	13			TCU		26	5		4	1	0	22
Larg	FG - WVU 2nd-00:08, TCU 2nd-0 sst lead - WVU None, TCU by 19 2 led for 00:00. TCU led for 39:12.	nd-	08:00.	ad for 00:4	8.					core ti ad ch					

#### Recap

Junior guard Bria Holmes paced West Virginia University women's basketball with 24 points in the Mountaineers' 73-63 loss at TCU on Tuesday evening inside the University Recreation Center.

The two squads remained close in the first eight minutes of the first half before TCU (16-11, 8-8 Big 12) used a 12-0 run to maintain a double-digit lead at the break. WVU (16-12, 6-10) cut the game to five points in the second half before another 12-4 Horned Frogs run helped the squad clinch their 13th victory at home.

Holmes, an All-America candidate, finished the night with 24 points and four steals. Her 31 field goal attempts broke a previous school record set by Cathy Parson in 1981. The attempts tied Jaynetta Saunders for ninth-most in Big 12 history.

Teana Muldrow and Bre McDonald also reached doublefigures with 11 points each. For the second consecutive game, Muldrow drained a team-best three triples. Averee Fields led the Mountaineers with seven rebounds.

Linda Stepney moved up in the record book with her team-leading five assists. Her 412 assists at WVU are now 10th all-time. Tuesday also marked Stepney's 121st career start, tying Ashley Powell ('09) for the third-most by a Mountaineer.

For the game, TCU shot 48 percent (24-of-50) from the field. WVU was limited to 32.5 percent shooting (25-of-77) for the contest. The Mountaineers forced 17 TCU turnovers and turned those into 19 points. The Horned Frogs narrowly won the rebound column, 41-39, but WVU outmanned TCU 20-to-8 in offensive boards.

Both teams kept it close early in the contest. Stepney exited early in the first half due to a pair of quick fouls. TCU stretched its lead to seven, 19-12, after a triple from Natalie Ventress.

The Horned Frogs stretched their run to 12-0 before Bria Holmes scored a layup to snap the Mountaineers' six-minute scoring skid. WVU cut the game to single digits late, but TCU used a 6-2 run to hold a 39-27 halftime lead.

Offensively, WVU was held to 29.7 percent (11-of-37), while TCU connected on 52 percent (13-of-25). The Horned Frogs outrebounded West Virginia 22-17. Bria Holmes had 10 of WVU's 22 points, while Natalie Ventress had nine for the Horned Frogs.

With Stepney inserted back in the lineup, West Virginia came out firing and whittled the Horned Frogs' lead to 44-38 with under 16 minutes to play. A triple by Muldrow cut the game to five with 14 minutes left.

TCU pushed their lead to double-figures for good with a 12-4 run. West Virginia pulled within 13 under five minutes to play, but couldn't crack the double-digit lead. Zahna Medley led TCU with 19 points, following by Ventress with 15.

#### Game #29 West Virginia 76, No. 24 Texas 69 - OT March 1, 2015 • WVU Coliseum Morgantown, W.Va.

Fexas 69 • 19-9/8-9

	(as 69 • 19-9/8-9													
		Total	3-Ptr		Reb	oun	ds .							
	Player	FG-FGA	FG-FGA	FT-FTA	Off I	Def		PF	TP			Blk		Min
40	Lang, Kelsey c	7-9	0-0	0-0	2	5	7	3	14	0	1	0	0	27
11	McCarty, Brooke g	4-9	1-4	2-2	0	1	1	3	11	0	1	0	2	31
20	Taylor, Brianna g	0-2	0-0	0-1	0	4	- 4	3	0	1	3	0	0	24
24	Atkins, Ariel g	4-7	1-2	6-6	0	1	1	5	15	3	6	0	2	35
32	Sanders, Brady g	1-6	1-2	0-4	0	2	2	1	3	3	0	0	0	25
01	Davenport, Empress	1-8	0-1	2-2	0	6	6	1	- 4	- 1	2	0	0	36
02	Rodrigo, Celina	1-1	1-1	0-0	0	0	0	2	3	2	1	0	0	9
04	Henderson, Krystle	0-0	0-0	0-0	0	0	0	0	0	0	1	0	0	4
22	Foman, Tasia	0-1	0-0	0-0	0	0	0	0	0	1	0	0	0	4
34	McGee-Stafford, Imani	7-14	0-0	5-6	5	7	12	3	19	0	2	3	1	30
	Team				4	2	6							
	Totals	25-57	4-10	15-21	11	28	39	21	69	11	17	3	5	225
Ne	st Virginia 76 • 17-12/7	Total	3-Ptr		Reb	oun	ds							
**	Player	FG-FGA	FG-FGA	FT-FTA	Off I	Def	Tot	PF	TP	Α	то	Blk	Stl	Min
_	Fields, Averee r	7-16	1-1	4-4	1	5	6	1	19	2	1	1	2	45
05	Fields, Averee r Leary, Crystal r	7-16 2-2		4-4 2-2	1	5 2	6 3	1	19 6	2 0	1	1	2 1	45 23
05 32	Fields, Averee r Leary, Crystal r McDonald, Bre g	7-16	1-1	4-4	1 1 3	5 2 5	6 3 8	1 4 2	19 6 13	2 0 3	1 1 1	1 0 0	2 1 1	45 23 35
05 32 20	Fields, Averee r Leary, Crystal r McDonald, Bre g Stepney, Linda g	7-16 2-2	1-1 0-0	4-4 2-2	1 1 3 0	5 2 5 2	6 3 8 2	1 4 2 1	19 6 13 11	2 0 3 7	1 1 1 2	1 0 0	2 1 1 2	45 23 35 43
05 32 20 22	Fields, Averee r Leary, Crystal r McDonald, Bre g Stepney, Linda g Holmes, Bria g	7-16 2-2 4-12 3-6 6-19	1-1 0-0 0-1 1-4 1-4	4-4 2-2 5-5 4-4 6-9	1 1 3 0 2	5 2 5 2 6	6 3 8 2 8	1 4 2 1 2	19 6 13 11 19	2 0 3 7	1 1 2 3	1 0 0 0	2 1 1 2 1	45 23 35 43 45
05 32 20 22 23	Fields, Averee r Leary, Crystal r McDonald, Bre q Stepney, Linda g Holmes, Bria q Montgomery, Kayla	7-16 2-2 4-12 3-6 6-19 0-0	1-1 0-0 0-1 1-4 1-4 0-0	4-4 2-2 5-5 4-4 6-9 0-0	1 3 0 2 0	5 2 5 2 6 0	6 3 8 2 8 0	1 4 2 1 2 1	19 6 13 11 19 0	2 0 3 7 1 0	1 1 2 3 1	1 0 0 0 0	2 1 1 2 1 0	45 23 35 43 45 2
05 32 20 22 23 04	Fields, Averee r Leary, Crystal r McDonald, Bre r Stepney, Linda g Holmes, Bria q Montgomery, Kayla Muldrow, Teana	7-16 2-2 4-12 3-6 6-19 0-0 2-6	1-1 0-0 0-1 1-4 1-4 0-0 2-6	4-4 2-2 5-5 4-4 6-9 0-0 0-0	1 3 0 2 0 1	5 2 5 2 6 0 2	6 3 8 2 8 0 3	1 4 2 1 2 1 2	19 6 13 11 19 0 6	2 0 3 7 1 0	1 1 2 3 1	1 0 0 0 0 0	2 1 1 2 1 0 0	45 23 35 43 45 2 11
05 32 20 22 23 04 11 15	Fields, Averee r Leary, Crystal r McDonald, Bre q Stepney, Linda g Holmes, Bria q Montgomery, Kayla Muldrow, Teana Montgomery, Lanay	7-16 2-2 4-12 3-6 6-19 0-0 2-6 1-1	1-1 0-0 0-1 1-4 1-4 0-0 2-6 0-0	4-4 2-2 5-5 4-4 6-9 0-0 0-0 0-0	1 3 0 2 0 1	5 2 5 2 6 0 2 1	6 3 8 2 8 0 3 2	1 4 2 1 2 1 2 5	19 6 13 11 19 0 6 2	2 0 3 7 1 0 1 0	1 1 2 3 1 1 0	1 0 0 0 0 0 0	2 1 2 1 0 0	45 23 35 43 45 2 11 17
05 32 20 22 23 04 11 15	Fields, Averee r Leary, Crystal r McDonald, Bre q Stepney, Linda g Holmes, Bria q Montgomery, Kayla Muldrow, Teana Montgomery, Lanay Morton, Jessica	7-16 2-2 4-12 3-6 6-19 0-0 2-6	1-1 0-0 0-1 1-4 1-4 0-0 2-6	4-4 2-2 5-5 4-4 6-9 0-0 0-0	1 1 3 0 2 0 1 1 0	5 2 5 2 6 0 2 1 0	6 3 2 8 0 3 2 0	1 4 2 1 2 1 2 5 0	19 6 13 11 19 0 6	2 0 3 7 1 0	1 1 2 3 1	1 0 0 0 0 0	2 1 1 2 1 0 0	45 23 35 43 45 2 11
20 22 23 24 11	Fields, Averee r Leary, Crystal r McDonald, Bre a Stepney, Linda g Holmes, Bria a Montgomery, Kayla Muldrow, Teana Montgomery, Lanay Morton, Jessica Team	7-16 2-2 4-12 3-6 6-19 0-0 2-6 1-1 0-2	1-1 0-0 0-1 1-4 1-4 0-0 2-6 0-0 0-0	4-4 2-2 5-5 4-4 6-9 0-0 0-0 0-0 0-0 0-0	1 1 3 0 2 0 1 1 0 3	5 2 5 2 6 0 2 1 0 1	6 3 8 2 8 0 3 2 0 4	1 4 2 1 2 1 2 5 0 1	19 6 13 11 19 0 6 2 0	2 0 3 7 1 0 1 0 0	1 1 2 3 1 1 0 1	1 0 0 0 0 0 1 0	2 1 2 1 0 0 1 0	45 23 35 43 45 2 11 17 4
20 22 23 24 11	Fields, Averee r Leary, Crystal r McDonald, Bre q Stepney, Linda g Holmes, Bria q Montgomery, Kayla Muldrow, Teana Montgomery, Lanay Morton, Jessica	7-16 2-2 4-12 3-6 6-19 0-0 2-6 1-1	1-1 0-0 0-1 1-4 1-4 0-0 2-6 0-0	4-4 2-2 5-5 4-4 6-9 0-0 0-0 0-0	1 1 3 0 2 0 1 1 0 3	5 2 5 2 6 0 2 1 0	6 3 2 8 0 3 2 0	1 4 2 1 2 1 2 5 0	19 6 13 11 19 0 6 2	2 0 3 7 1 0 1 0 0	1 1 2 3 1 1 0	1 0 0 0 0 0 0	2 1 2 1 0 0 1 0	45 23 35 43 45 2 11 17
05 32 20 22 23 04 11 15 21	Fields, Averee r Leary, Crystal r McDonald, Bre q Stepney, Linda g Holmes, Bria q Montgomery, Kayla Muldrow, Teana Montgomery, Lanay Morton, Jessica Team Totals % 1st Half: 8-25 32.0% 2mc	7-16 2-2 4-12 3-6 6-19 0-0 2-6 1-1 0-2	1-1 0-0 0-1 1-4 1-4 0-0 2-6 0-0 0-0 5-16	4-4 2-2 5-5 4-4 6-9 0-0 0-0 0-0 0-0 0-0 21-24 % 0T:	1 1 3 0 2 0 1 1 0 3 12 3-6	5 2 5 2 6 0 2 1 0 1 24 5	6 3 8 2 8 0 3 2 0 4 36 0.0%	1 4 2 1 2 5 0 1 19 6	19 6 13 11 19 0 6 2 0	2 0 3 7 1 0 1 0 0	1 1 2 3 1 1 0 1	1 0 0 0 0 0 1 0	2 1 2 1 0 0 1 0 8	45 23 35 43 45 2 11 17 4 225 225
05 32 20 22 23 04 11 15 21 FG 3FG	Fields, Averee r Leary, Crystal r McDonald, Bre a Stepney, Linda g Holmes, Bria a Montgomery, Kayla a Montgomery, Lanay Montgomery, Lanay Morton, Jessica Team Totals % 1st Haif: 8-25 32.0% 2nc % 1st Haif: 8-25	7-16 2-2 4-12 3-6 6-19 0-0 2-6 1-1 0-2 25-64 half: 14 half: 0	1-1 0-0 0-1 1-4 1-4 0-0 2-6 0-0 0-0 5-16 -33 42.4 -5 0.0	4-4 2-2 5-5 4-4 6-9 0-0 0-0 0-0 0-0 0-0 0-0 21-24 % 0T: % 0T:	1 1 3 0 2 0 1 1 0 3 12 3-6 2-2	5 2 5 2 6 0 2 1 0 1 24 5	6 3 8 0 3 2 0 4 36 0.0%	1 4 2 1 2 1 2 5 0 1 19 6 6	19 6 13 11 19 0 6 2 0 76 ame: ame:	2 0 3 7 1 0 1 0 0 1 4 25- 5-1	1 1 2 3 1 1 0 1 1 1 1 1 64	1 0 0 0 0 1 0 2 39.19 31.39	2 1 2 1 0 0 1 0 8 6 R	45 23 35 43 45 2 11 17 4 225 225 225
3FG	Fields, Averee r Leary, Crystal r McDonald, Bre a Stepney, Linda g Holmes, Bria a Montgomery, Kayla a Montgomery, Lanay Montgomery, Lanay Morton, Jessica Team Totals % 1st Haif: 8-25 32.0% 2nc % 1st Haif: 8-25	7-16 2-2 4-12 3-6 6-19 0-0 2-6 1-1 0-2 25-64 half: 14 half: 0	1-1 0-0 0-1 1-4 1-4 0-0 2-6 0-0 0-0 5-16	4-4 2-2 5-5 4-4 6-9 0-0 0-0 0-0 0-0 0-0 0-0 21-24 % 0T: % 0T:	1 1 3 0 2 0 1 1 0 3 12 3-6	5 2 5 2 6 0 2 1 0 1 24 5	6 3 8 2 8 0 3 2 0 4 36 0.0%	1 4 2 1 2 1 2 5 0 1 19 6 6	19 6 13 11 19 0 6 2 0 76 ame:	2 0 3 7 1 0 1 0 0 1 4 25- 5-1	1 1 2 3 1 1 0 1 1 1 1 1 64	1 0 0 0 0 1 0 2 39.19	2 1 2 1 0 0 1 0 8 6 R	45 23 35 43 45 2 11 17 4 225 225

 Score by periods
 1 st 1 2 nd
 OT
 Total

 Texas
 33
 128
 18
 69

 West Virginia
 25
 36
 15
 76

 Last RG\_UT
 017-00-03. WWU 07-01-50.
 Last RG\_UT
 01-00-08.

 Larget Iada
 UT by 14 270-0657. WU Up 8 07-00-08.
 UT led for 08-01.
 02-05.

Recap

The West Virginia University women's basketball team rallied from a 14-point hole in the second half to knock off No. 24-ranked Texas, 76-69, in overtime on Sunday afternoon at the WVU Coliseum.

Off 2nd Fast T/O Chance Break Benct 8 16 2 26 20 8 10 8

There were plenty of runs by both teams, but Texas (19-9, 8-9 Big 12) held strong most of regulation. Determined not to lose on Senior Day, veteran Averee Fields' jumper with six minutes remaining cut the Mountaineers' deficit to 10 points. WVU (17-12, 7-10) went on a 15-4 run from that point, which culminated on a Fields jumper that tied the game, 61-61, with 14 seconds remaining.

In overtime, three-pointers from Fields and Bria Holmes helped West Virginia stretch its lead to five. Texas cut the lead to three after a Brooke McCarty jumper with 1:22 remaining, but WVU connected on 7-of-8 free throws to seal its 14th win at home this season. It was the first overtime game for West Virginia since defeating Texas, 56-49, on Jan. 12, 2014 in Morgantown. Sunday's attendance of 4,303 was the largest of the season and the 16th largest at the WVU Coliseum.

Fields and Holmes both matched game-highs with 19 points. Bre McDonald (13) and Linda Stepney also contributed with double figures. McDonald and Holmes each had eight boards in the victory, while Stepney distributed a game-best seven assists.

Overall, West Virginia finished shooting 39.1 percent (25of-64) from the field. Texas connected slightly better at 43.9 percent (25-of-57). From the charity stripe, the Mountaineers made 21-of-24 for 87.5 percent. On the defensive end, WVU turned 17 Longhorn turnovers into 20 points.

Both teams traded buckets early on before Texas capitalized on a six-minute WVU scoring drought and took a 16-7 lead. In the final 10 minutes of the half, West Virginia used a 9-2 lead to cut their double-figure deficit. Crystal Leary's two free throw makes cut the game to 24-23. However a Longhorn 9-2 run gave UT a 33-25 halftime lead.

In the opening half, UT made 12-of-24 from the field for 50 percent while keeping WVU at 32 percent (8-of-25). The Longhorns held a rebound advantage by six and outscored WVU 16-8 in the paint. Imani McGee-Stafford had a gamehigh 12 points at the break, while Holmes and Muldrow each had six points.

Stepney hit a pair of layups with 12 minutes remaining to cut the game to five, but Texas again was able to push to a double-digit lead. The Longhorns held a 14-point edge, 52-38, with under nine minutes remaining in the contest.

Fields found a triple with six minutes left to cut the game to 10. From there, WVU went on a 15-4 run. Fields' jumper with 14 seconds left tied the game, 61-61, sending it to the Mountaineers' first overtime contest this season.

Triples from Holmes and Fields helped WVU jump out to a five-point edge in overtime, never relinquishing the lead. West Virginia hit 7-of-8 from the charity stripe to win the game and snapping Texas' four-game winning streak. McGee-Stafford finished with a double-double scoring 19 points and grabbing 12 boards for the Longhorns.

#### Game #30 Kansas State 59, West Virginia 55 March 3, 2015 • Bramlage Coliseum Manhattan, Kan.

West Virginia 55 • 17-13, 7-11

			Total	3-Ptr			boun								
## Player			FG-FGA	FG-FGA	FT-FTA	Off	Def	Tot	PF	TP	A	то	Blk	Stl	Min
os Fields, A	veree	ſ	4-7	0-0	2-2	5	5	10	4	10	4	6	0	1	39
20 McDona	d. Bre	f	6-13	2-3	0-0	2	5	7	3	14	2	4	0	0	30
	nery, Lanay	c	0-3	0-0	0-0	2	11	13	3	0	0	2	6	0	30
22 Stepney	, Linda	9	1-4	1-2	2-2	2	1	3	3	5	6	1	0	1	32
23 Holmes,	Bria	9	6-13	4-8	1-1	0	4	4	3	17	3	2	3	2	32
	nery, Kayla		1-4	0-0	0-0	1	1	2	1	2	0	0	0	0	10
11 Muldrow	, Teana		2-7	0-3	1-1	1	1	2	2	5	0	1	0	0	8
21 Morton,	Jessica		0-3	0-2	0-0	1	1	2	1	0	2	1	0	0	18
32 Leary, C	rystal		0-0	0-0	2-2	0	1	1	0	2	0	0	0	0	1
Team						0	1	1				1			
Totals			20-54	7-18	8-8	14	31	45	20	55	17	18	9	4	200
FG % 1st Hal	f: 13-26 50.0%	2nr	i balf: 7	28 25 0	1% Gar	ne :	20.54	1 37	096						Deadball
3FG % 1st Hal			half: 4	11 36.4	1% Gan	ne:	7-18	38	.9%					R	ebounds
FT % 1st Hal	f: 7-7 100.0	2nc	i half: 1	-1 100	0.0 Gan	ne:	8-8	1	0.00						0
	te 59 • 17-12														
Kansas Sta	te 59 • 17-12	2, 7.	Total	3-Ptr		0.1	boun								
## Player					FT-FTA 2-2				PF 3	TP 6	A 0	TO			<u>Min</u> 29
2 Lewis, B		r	2-7	0-0		4	4	8	3			1	2	4	
3 Woods,		f	4-9	0-0	2-3	2	2			10	2	1	1	2	34
1 Texada,		9	4-21	2-10	12-13		1	3	1	22	1	1	0	3	37
	nn, Kindred	g	3-8	2-5	4-4	0	1	1	1	12	0	2	0	2	34
so Martin, S		9	1-4	0-0	2-2	1	5	6	1	4	5	0	0	1	25
o Sheble,			1-1	0-0	0-0	0	1	1	2	2	0	0	0	0	4
3 Meeks, I 5 Brown, I			0-1	0-0	0-0	0	0	0	1	0	0	0	0	0	3
						1	3	4	0	3	2	1	0	0	31
20 Craig, B	ianna		1-6	1-4	0-0	2	2	4	0	3	2	1	0	0	31
Team			16-57	5-19	22-24	12	20	32	10	59	10	7	3	4.0	200
Totais			16-57	5-19	22-24	112	20	32	10	24	10		3	12	200
FG % 1st Hal				29 27.6		ne: 1									Deadball
3FG % 1st Hal			i half: 2- i half: 12	12 16.7		ne:			.3%					R	lebounds 0
FT % 1st Hal	: 10-11 40.4%	2nc	i nair: 12	-13 92.3	s% Gan	ne: 1	22=24	1 41	. / 75						0
Officials: Brian	Hall, Maj Forsberg	a, Bill	y Smith												
	West Virginia-No	ine. K	ansas Sta	ate-None.											
Attendance: 40	43														
Score by peri	ods	1st	2nd Te	otal					In	0	er	2nd	Fa	ast	
West Virginia		36		55			Poin		Paint	Τ/		hano			Bench
Kansas State		29	30 5	59			WVL KS	,	16 20	1	6	14		4	9
															-
	nd-01:42, KS 2nd-0											4 time			
WVU led for 33:4	/U by 14 1st-02:25, 2. KS led for 02:40	Gam	e was tied	/: 1.2. I for 03: 38					L	and Cr	mige	d - 6	unies		

#### Recap

The West Virginia University women's basketball team couldn't overcome a 22-6 run down the final stretch, as the Wildcats came back to knock off the Mountaineers 59-55 on Tuesday evening at Bramlage Coliseum.

The Mountaineers (17-13, 7-11 Big 12) led by as many as 14 in the game and held a 12-point advantage with less than 10 minutes remaining. From that stretch, the Wildcats (17-12, 7-11) continued to push back. Haley Texada's two free throws gave K-State the edge with 2:13 remaining. Redshirt freshman Teana Muldrow scored a layup and made an andone to put WVU back up 56-55 with 1:42 left.

However, Breanna Lewis' made jumper a few seconds later that would prove to be the game-winner for the Wildcats. West Virginia missed three shots in the final minute, as K-State won its 14th home game.

Bria Holmes scored a team-high 17 points, grabbed four rebounds, dished out three assists and blocked three shots in the loss. Bre McDonald followed with 14 points, while Averee Fields had a double-double with 10 points and 10 rebounds. Lanay Montgomery finished strong with 13 rebounds and six blocks.

Offensively, West Virginia shot slightly better at 37.0 percent (20-of-54) from the field. Kansas State was limited to 28.1 percent shooting (16-of-57). The Mountaineers dominated the boards, 45-32, and won the fast break advantage 14-4. K-State tallied 26 points off 18 West Virginia turnovers. Kansas State was the worst free throw shooting team in the league coming into the game, but connected on 22-of-24 for 91.7 percent.

West Virginia started on a 12-0 run sparked by a Holmes three-pointer. The Mountaineers pushed their lead to double figures, thanks to another Holmes triple at the 12:22 mark. K-State cut the game to seven, thanks to three

consecutive free throws for Haley Texada. However, a 7-2 run pushed the Mountaineers' edge back to double-figures.

The Wildcats shifted momentum as the first half closed, going on a 9-2 run and cutting WVU's edge to seven at the break. The Mountaineers' 50 percent shooting (13-of-26) from the field in the first half was the highest for the team in Big 12 play this season. On the boards, WVU dominated 22-12 and scored 12 points in the paint. Bria Holmes led all scorers with 14 points, while Haley Texada had 11 for the Wildcats.

Fields hit a jumper and Stepney connected on a trey to help WVU open the second half on a five-point run. K-State then proceeded to cut the game to seven with a layup and free throw from Ashia Woods at 14:34.

Kansas State continued to chip away and pulled within six, 52-46, with a Texada triple with 5:55 remaining. The Wildcats used a five-point run to pull within four.

Texada hit a pair of free throws with under two minutes remaining to put K-State up by two. Muldrow used a jumper and connected on an and-one to put WVU back up by one. However, seconds later Lewis scored a jumper to give K-State a lead it would never relinquish.

W

#### Game #31 - Big 12 Championship 1st Round #7 West Virginia 59, #10 Texas Tech 40 March 6, 2015 • American Airlines Center Dallas, Texas

## 32 41	Player		Total	3-Ptr											
32 41	Player						ooun								
41				FG-FGA						TP	Α	TO			
	Olabode, Dayo	f	2-8	0-3	0-2	3	5	8	2	- 4	0	2	0	1	3
	Baker, Kelsi	f	0-6	0-3	2-4	4	5	9	3	2	0	2	2	2	2
02	CookTaylor, Ivonne	g	8-19	3-5	1-2	0	3	3	0	20	1	1	0	2	3
11	Brooks, Rayven	g	1-2	0-1	1-2	1	1	2	4	3	0	3	0	1	2
12	Battle, Amber	g	3-12	0-1	5-7	1	2	3	1	11	1	2	0	2	3
03	Spears, Minta		0-3	0-3	0-0	0	2	2	0	0	3	1	0	0	2
34	Bowser, Ryann		0-0	0-0	0-0	0	0	0	0	0	0	2	0	0	
35	Roe, Jamie		0-3	0-0	0-0	0	0	0	0	0	0	1	0	0	10
42	McKenzie, Ionna		0-0	0-0	0-0	0	0	0	2	0	0	2	0	0	
	Team					1	2	3							
_	Totals		14-53	3-16	9-17	10	20	30	12	40	5	16	2	8	200
FO	5 % 1st Half: 10-30 33.3%	2nc	i half: 4-	23 17.4	% Gan	ne: 1	4-53	26	.4%						DeadB
				-5 0.0			3-16		.8%					R	lebou
F	T % 1st Half: 1-2 50.0%	2nc	i half: 8-	15 53.3	1% Gan	ne:	9-17	52	.9%						3,1
	est Virginia 59 • (7) 18														
~~	est virginia 54 • (7) 18		Total	3-Ptr		0.1	nun								
**	Player			FG-FGA					PF	TP	A	TO			
05	Fields, Averee	f	5-9	0-0	3-4	0	3	3	3	13	3	3	0	- 1	34
20	McDonald, Bre	f	2-7	1-2	3-3	0	5	5	3	8	1	2	1	1	20
15	Montgomery, Lanay	с	0-3	0-0	1-2	3	3	6	3	1	1	1	2	0	20
22	Stepney, Linda	g	1-4	0-1	0-0	0	7	7	2	2	7	1	0	3	3
23	Holmes, Bria	g	7-16	2-4	5-5	0	0	0	2	21	1	7	1	1	26
04	Montgomery, Kayla		0-1	0-0	0-0	0	2	2	1	0	0	2	0	3	8
11	Muldrow, Teana		3-7	1-2	0-0	2	6	8	2	7	0	2	1	2	2
21	Morton, Jessica		3-3	1-1	0-0	2	0	2	1	7	0	1	0	1	11
32	Leary, Crystal		0-0	0-0	0-0	0	4	- 4	2	0	0	0	1	0	10
	Team					2	3	5				2			
	Totals		21-50	5-10	12-14	9	33	42	19	59	13	21	6	12	200
E	G % 1st Half: 8-19 42.1%	200	i half: 13	-31 41.9	196 Gam	ne: 2	1.50	1.42	.0%						Deadt
3F0	G % 1st Half: 1-2 50.0%	2nc	i half: 4	-8 50.0	1% Gan	ne:	5-10	50	.0%						lebou
F	T % 1st Half: 10-11 90.9%	2nc	i half: 2	-3 66.7	% Gan	ne: 1	2-14	85	.7%						1,1
~~~	cials: Jesse Dickerson. Lisa Jor														
	hnical fouls: Texas Tech-None.														
	indance: 3633														
	5 Phillips 66 Big 12 Champions	hip	- First Ro	und, Garr	ne 2										
ou	led Out:														
Sco	ore by periods 1	st	2nd To	otal					In	of		2nd	Fa		
		4	16 4	10			Point	ls.	Paint	T/0		hance			Bend
		7		59			TTU		18 74	8		11	0		0
-		_							24	10		·			14
												4 time			
	FG - TTU 2nd-03:10, WVU 2nd-00 est lead - TTU by 4 1st-17:17, WV									tore to ad cha					

#### Recap

The No. 7-seed West Virginia University women's basketball used a 25-5 second half run to topple No. 10-seed Texas Tech, 59-40, in the first round of the Phillips 66 Big 12 Championship on Friday evening at the American Airlines Center.

Tied at 27 in the second half, the Mountaineers (18-13) used a 25-5 run to break away and reach the quarterfinals of the Big12 Championship for a third straight year. Texas Tech (15-16) was limited to just 16 second half points in the loss. West Virginia returns to action against No. 2-seed Oklahoma on Saturday, March 7. Tipoff is set for 7 p.m. ET at the American Airlines Center.

Bria Holmes led all scorers with 21 points, making 7-of-16 from the field. Senior Averee Fields tallied double-figures with 13 points and three assists. Freshman Teana Muldrow had eight rebound and seven points, while senior Linda Stepney dished out seven assists and grabbed seven boards.

Offensively, West Virginia knocked down 42 percent (21-of-50) from the field and limited Texas Tech to just 26.4 percent (14-of-53) from the field. That shooting percentage was the lowest for a Big 12 opponent this season. West Virginia won the rebound column handily, 42-30, and picked up 12 steals in the triumph.

The first nine minutes started off slow for both teams as the two squads combined for 11 turnovers. The game sat even, 6-6, with 11:14 left in the first half.

West Virginia went up five on a couple of occasions, including a jumper from Jessica Morton with nine minutes remaining. However, TTU fired back to cut the game to 13-12

A Holmes layup gave West Virginia its largest lead, 22-15, with 3:31 remaining. An Amber Battle layup in the final seconds made it a 27-24 game at the break.

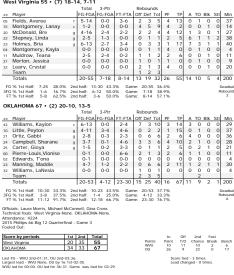
WVU shot 42.1 percent (8-of-19) in the opening half, keeping Texas Tech to 33.3 percent (10-of-30). The Mountaineers narrowly held a 17-15 edge in the rebound column. Holmes led WVU with 10 points, while TTU's lvonne CookTaylor had a game-high 14.

Battle connected on a pair of free throws to equalize the game at 27-27. That lead was short-lived with two triples and a bucket to push the Mountaineers up by eight.

WVU used a 25-5 run to take a commanding 50-33 lead with eight minutes left. Texas Tech was unable to make a comeback in the loss. CookTaylor had 20 points to lead the Lady Raiders.

#### Game #32 - Big 12 Championship Quarterfinal #2 Oklahoma 67, #7 West Virginia 55 March 7, 2015 • American Airlines Center Dallas, Texas

West Virginia 55 • (7) 18-14, 7-11



#### Recap

The No. 7-seed West Virginia University women's basketball team couldn't overcome a slow start in the first half, falling 67-55 to No. 2-seed Oklahoma in the quarterfinal round of the Phillips 66 Big 12 Championship on Saturday evening at the American Airlines Center.

Oklahoma (20-10) closed out the opening half on a 23-9 run to take a 14-point lead in the locker room. The Mountaineers (18-14) cut the game to single digits seven times in the second half, including trimming the game to seven with less than five minutes remaining. The Sooners pushed their lead back to 12, securing a berth to the Big 12 Championship semifinals.

A trio of Mountaineers tallied double-figures with junior guard Bria Holmes leading the way with 17 points and seven assists. Averee Fields followed with 12 points, while Bre McDonald posted 12. Despite playing just 14 minutes, Lanay Montgomery corralled nine rebounds and blocked a shot. Senior Linda Stepney dished out six assists, scored five and collected a pair of steals.

The two squads both shot near even with OU knocking down 37.3 percent (20-of-53) and WVU 36.4 percent (20-of-55). The Sooners outrebounded WVU 40-32. OU scored 26 points in the paint and notched 22 second chance points.

West Virginia made program history with its five blocks in the game. The Mountaineers now have 210 blocks, which broke a single-season record of 207 set by the 1984 squad. Oklahoma held an early lead and went on a seven-point run. Peyton Little had five of those seven points as OU pushed its edge to 11-4 with 13:50 left in the opening half. West Virginia proceeded on a 7-0 run, capped by a Holmes triple to tie the game 11-11 with under 12 minutes left in first half.

The Sooners once again found another quick eight-point spurt to lead 19-11 with eight minutes remaining. That run would be a 19-5 run that helped OU hold a 34-20 lead at the break.

Second chance points were dominated by Oklahoma, 18-4, in the opening half. The Mountaineers made 7-of-25 from the field for 28 percent, while OU finished 10-of-30 for 33.3 percent. The Sooners also hit 11-of-12 free throws for 91.7 percent. Holmes led West Virginia with nine points, while Little had 10 for Oklahoma.

McDonald's triple at the 15:29 mark cut the Mountaineers deficit to nine, 39-30. The Mountaineers again pulled within 10 thanks to a Holmes bucket at the 11:44 mark.

Holmes made a trey at 4:56 capped a 6-0 run for West Virginia and cut the deficit to 57-50. However, OU responded with seven straight points to push the lead back to 13. West Virginia did cut it back to nine with 1:31 remaining, but it wasn't enough to overcome the Sooners' lead. Four Sooners had double-figures, as Kaylon Williams led OU with 14 points and 10 rebounds.

#### Game #33 - WNIT First Round West Virginia 84, Buffalo 61 March 19, 2015 • WVU Coliseum Morgantown, W.Va.

Buffalo 61 • 19-13

	ffalo 61 • 19-13														
			Total	3-Ptr		Ret	oun	ds .							
	Player		FG-FGA	FG-FGA	FT-FTA	orr	Def	Tot	PF	TP	Α	то	Blk	StI	Min
25	SHARKEY, Kristen	f	3-11	1-4	2-2	4	1	5	4	9	0	0	1	1	25
44	BACCAS, Christa	c	0-5	0-0	0-0	0	1	1	3	0	0	1	2	0	23
01	REID. Stephanie	q	4-10	0-0	3-4	0	2	2	1	11	1	1	0	0	24
04		q	6-14	1-3	5-6	2	9	11	2	18	0	1	0	1	32
35		q	2-12	1-3	0-0	2	1	3	2	5	0	3	0	0	23
02	MILEY, Camera	Ĭ	2-4	0-0	2-2	0	0	0	0	6	3	1	0	1	12
03	UPS, Liisa		0-0	0-0	0-0	0	õ	0	0	0	0	Ó	0	Ó	6
05	UPS, Katherine		0-0	0-0	0-2	0	0	0	1	0	0	0	0	1	3
20	BRADLEY, Avana		2-3	0-0	0-0	3	2	5	1	4	õ	õ	0	1	13
21	SUCHAN, Mariah		1-1	0-0	1-2	1	0	1	0	3	0	0	0	1	4
24	MOSS, Karin		0-0	0-0	0-0	1	1	2	1	0	1	1	0	Ó	5
34	MALONE, Alexus		0-6	0-3	5-6	3	2	5	4	5	1	2	0	3	30
	Team					2	3	5		-		-			
	Totals	-	20-66	3-13	18-24	18	22	40	19	61	6	10	3	9	200
											-		-		
3FG	5 % 1st Half: 1-5 20.0% 2	nc	half: 2	-36 27.8 -8 25.0 -16 68.8	% Gan	ne: 2 ne: 1 ne: 1	3-13	23	.3% .1% .0%						eboun 4
We	est Virginia 84 • 19-14		Total	3-Ptr		Bol	our	de							
	Player				ET-ETA			Tot	PF	TP	А	то	Blk	Stl	Min
**		-	3-7	0-0		3	5	8	3	12	3	0			27
05		f	2-5	1-1	6-6 1-1	3	2	2	3		3	1	1	1	
20		f	2-5							6				0	23
15		с	4-7	0-0	0-0	2	4	6	1	8	1	1	1	0	23
22		9	7-15		3-5	1	- 3 - 6	3	2	20		1	1	0	32
23		9		3-6							6				
00	Simpson, Dominique		1-3	0-1	3-4	1	1	2	1	5	0	3	0	0	5
04	Montgomery, Kayla		0-1	0-0	0-0	1	0	1	2	0	0	0	0	0	7
11	Muldrow, Teana		7-11	5-7	1-1	3	1	4	1	20	2	3	1	1	26
21	Morton, Jessica		4-13	1-3	2-2	2	3	5	3	11	3	0	0	2	20
32	Leary, Crystal		0-2	0-0	2-2	4	3	7	3	2	2	1	0	1	20
	Team	_				3	2	5				1		_	
	Totals		28-68	10-19	18-21	20	30	50	18	84	23	12	4	5	200
				-6 33.3	% Gan	ne: 2 ne: 1	0-19								eboun
	F % 1st Half: 8-10 80.0% 2	nc	half: 10	-11 90.9	% Gan	ne: 1	8-21	85	.7%						
F1 Offic Tech	cials: Kevin Pethtel, Maria Gearh hnical fouls: Buffalo-SHARKEY, K	ar	t, Patrick	Terry					.7%						
F1 Offic Tech Atte	cials: Kevin Pethtel, Maria Gearh hnical fouls: Buffalo-SHARKEY, K ndance: 1755	ar	t, Patrick	Terry					.7%						
F1 Offic Tech Atte	cials: Kevin Pethtel, Maria Gearh hnical fouls: Buffalo-SHARKEY, K	ar	t, Patrick	Terry					.7%						
FI Offic Tech Atte WNI Star	cials: Kevin Pethtel, Maria Gearh nnical fouls: Buffalo-SHARKEY, K ndance: 1755 IT First Round	ar Irit	t, Patrick iten. Wes	Terry					7%	0	r	2nd	Fa	st	
FI Offic Tech Atte WNI Star Star	cials: Kevin Pethtel, Maria Gearh nnical fouls: Buffalo-SHARKEY, K ndance: 1755 17 First Round t Time: 7:05 End Time: 8:56 are by periods 1st	ar	t, Patrick iten. Wes	Terry t Virginia			Caylz	ı.	In Paint	Τ/	o c	hand	e Bre	ak	Bench
FI Offic Tech Atte WNI Star Buff	tials: Kevin Pethtel, Marla Gearh nnical fouls: Buffalo-SHARKEY, K ndance: 1755 IT First Round t Time: 7:05 End Time: 8:56 ore by periods 1st falo 28	ar	t, Patrick sten. Wes 2nd To 33 6	Terry t Virginia			Caylz Poin UB	ts	In Paint 22	T/ 1	0 C	hand 10	e Bre	ak	18
FI Offic Tech Atte WNI Star Star Buff	cials: Kevin Pethtel, Maria Gearh nnical fouls: Buffalo-SHARKEY, K Indance: 1755 17 First Round t Time: 7:05 End Time: 8:56 ore by periods 1st	ar	t, Patrick sten. Wes 2nd To 33 6	Terry t Virginia tal			Caylz	ts	In Paint	Τ/	0 C	hand	e Bre	ak	
FI Offic Tech Atte WNI Star Star Buff Wes	tials: Kevin Pethtel, Marla Gearh nnical fouls: Buffalo-SHARKEY, K ndance: 1755 IT First Round t Time: 7:05 End Time: 8:56 ore by periods 1st falo 28	ar frie	t, Patrick sten. Wes 2nd Te 33 6 34 8	Terry t Virginia tal			Caylz Poin UB	ts	In Paint 22 30 Si	T/ 1 1 20re t	 O C 2 7 ied - I	10 18 18 18	e Bro	ak I	18

Recap

West Virginia University women's basketball produced its highest offensive output since December with an 84-61 win over Buffalo in the opening round of the Women's National Invitation Tournament (WNIT) on Thursday evening at the WVU Coliseum.

The Mountaineers (19-14) jumped out to a 16-2 lead and never looked back, taking as much as a 33-point edge in the second half. West Virginia hit 10 three-pointers and grabbed 50 rebounds in the rout of the Bulls (19-13). WVU's 84 points were the most since tallying 101 against Saint Franics on December 29, 2014.

Next up, WVU will host Hampton (19-12) on Tuesday, March 24. Tipoff is set for 7 p.m. at the WVU Coliseum. The Lady Pirates held on to knock off Drexel, 45-42, in Philadelphia on Thursday evening.

Redshirt Freshman Teana Muldrow registered her second 20-point game of career, fnishing with a game-high 20 points. Muldrow blistered the three-point line with 5-of-7 makes. All-America candidate Bria Holmes also put up 20 points, grabbed seven rebounds and handed out six assists.

Senior Averee Fields became the 32nd Mountaineer in program history to register 1,000 career points with her jumper at the 8:15 mark in the second half. Fields finished with 12 points and a team-best eight rebounds.

Jessica Morton rounded out double-figure scoring for WVU with 11 points. Center Lanay Montgomery followed with eight points and six rebounds in the triumph.

For the game, WVU finished shooting 41.2 percent (21of-68) from the field. The Mountaineers were 10-of-16 (52.6 percent) from three-point land. The Mountaineers won the rebound column 50-40 and dished out 23 assists.

Buffalo was limited to 20-of-66 (30.3 percent) shooting from the field and 3-of-13 (23.1 percent) from behind the arch. Joanna Smith led the Bulls with 18 points and 11 rebounds.

West Virginia used a dominating first half to take a 50-28 lead into the locker room. The Mountaineers opened on a 16-2 run and pushed their total to a season-best 50 points in the first half. Midway through the stanza, West Virginia used another 22-6 run to take command.

Muldrow hit her first six shots of the half and went 5-of-5 from the perimeter to lead WVU with 20 points at the half. The Mountaineers shot 45.9 percent (17-of-37) from the field and connected on 8-of-13 for 61.5 percent from three-point range. Buffalo was held to 33.3 percent (10-of-30). WVU won the rebound column 24-18 and outscored UB 15-2 on points off turnovers.

Buffalo held WVU to nine points in the first nine minutes of the second half. West Virginia pushed its lead to 77-44 with six minutes remaining and collected its 15th win at home.

#### Game #34 - WNIT Second Round West Virginia 57, Hampton 39 March 24, 2015 • WVU Coliseum Morgantown, W.Va.

na	mpton 39 • 19-13		Total	3-Ptr		Pot	noun	de							
	Plaver			EG-EGA	CT CTA		Def		PF	тр	Α	то		Stl	l Min
** 31		f	3-4	0-0	0-0	1	1	2	4	6	0	3	0	0	21
		r r	0-1	0-0	0-0	2	6	2	4	0	1	3	0	1	34
34			7-22	0-0	7-10	2	3	3	4	21	1	3	0	0	34
		9	1-4	0-0	2-2	0	2	2	2	4	0	1	0	0	18
02		9	1-4	0-0	0-2	2	2	2	2	4	0	1	1	3	22
		9	0-6	0-1	0-2	2		5	1	2	1	0	0	3	14
01	COLE, Kenia		0-6	0-1	2-2	1	1	3	1	2	1	1	0	0	27
03	GILBEAUX,Georgianna							3	0	2					
05	MARSHALL, Jackie		0-1	0-1	0-0	0	0				0	0	0	0	2
20	JOHNSON, Lauren		0-0	0-0	0-0	0	0	0	0	0	0	0	0	0	1
23	HOBGOOD, Tyler		2-4	0-0	0-0	3	4	7	4	4	0	1	2	2	25
	Team	_				4	2	6				1			
	Totals		14-53	0-9	11-18	13	24	37	17	39	4	14	3	6	200
FT				-5 0.0 -14 71.4		ne: ne: 1	0-9 1-18		.0% .1%					F	3 a
	5		Total	3-Ptr		Ret	oun	ds							
	Player		FG-FGA	FG-FGA	FT-FTA	Off	Def	Tot	PF	TP	A	то	Blk	Stl	l Min
05		f	5-12	0-0	6-10	2	5	7	2	16	3	2	0	0	33
20		r	2-3	0-0	0-1	3	2	5	4	4	2	2	0	Ő	26
15		c	3-6	0-0	1-2	2	8	10	1	7	0	1	3	1	24
22		a	4-7	2-3	4-4	Ô	4	4	3	14	1	4	0	0	34
23		a	3-10	1-6	4-6	2	4	6	1	11	3	4	0	0	38
04	Montgomery, Kayla	a	0-0	0-0	0-0	Ô	0	0	0	0	Ő	0	0	Ő	2
11	Muldrow. Teana		1-6	0-3	0-0	0	3	3	1	2	0	0	1	2	17
21	Morton, Jessica		1-3	1-3	0-0	0	2	2	2	3	3	2	0	1	13
32	Leary, Crystal		0-0	0-0	0-0	1	0	1	2	0	0	0	1	0	13
32	Team		0-0	0-0	0-0	0	2	2	2	0	0	0		0	13
-	Totals	-	19-47	4-15	15-23	10	30	40	16	57	12	15	5	4	200
3FG	% 1st Half: 9-25 36.0% 2 % 1st Half: 1-8 12.5% 2	nd	half: 10 half: 3		% Gan % Gan	ne: 1 ne: 1 ne: 1	9-47 4-15	40	.4%	571	12	10	5		Deadba Reboun 2
Tech Atte Star Star Han Wes	ials: Bryan Enterline, Frank Ste inical fouls: Hampton-None. We diance: 1873 1 Time: 7:05 End Time: 8:56 re by periods 1st typton 15 t Virginia 222	t 2	Virginia-I 2nd To 24 3 35 5	ia Miles Leary, Cry otal 39 57	stal.		Poin HAM WVL		In Paint 16 22	01 T/ 1: 10	0 C 3	2nd hano 4 7			Bench 6 5
Large	FG - HAM 2nd-01:27, WVU 2nd-02 ist lead - HAM by 2 1st-10:28, WVI led for 04:25. WVU led for 31:17.	UĿ	y 18 2nd-l	00:33. ed for 04:1	8.					core ti ad ch					

#### Recap

The West Virginia University women's basketball team overcame a sluggish first half to knock off Hampton 57-39 on Tuesday evening to advance to the third round of the Women's National Invitation Tournament (WNIT).

A low-scoring first half gave WVU a 22-15 edge at the break. The Mountaineers (20-14) outscored the Lady Pirates (19-13) 15-7 in the final five minutes of the second half to reach the 20-win plateau for the ninth time under coach Mike Carev.

WVU advances to the WNIT third round for the second time in program history. The Mountaineers will face a rematch with Duquesne on Thursday, March 26 in a 7 p.m. tilt. In the previous meeting on December 10, WVU won 79-60.

Three Mountaineers tallied double-figures, as Averee Fields paced the way with 16 points and seven rebounds. Linda Stepney had 14 points, while Bria Holmes finished with 11. Lanay Montgomery, a native of Pittsburgh, snatched 10 boards for her 10th double-figure rebound game of the year.

Despite only hitting 36 percent of its shots in the first half, WVU finished shooting at a 40.4 percent clip (19-of-47). Hampton was held to 26.4 percent (14-of-53) shooting. WVU dominated inside the paint, outscoring HU 22-16. Also, West Virginia slightly edged Hampton in rebounds, 40-37.

The first half started slow as West Virginia opened out to a four-point lead. The Lady Pirates pushed back and held a 10-9 lead with 11:55 left in the first half. The Pirates jumped out to a two-point edge under the eight minute mark.

West Virginia closed out the half on an 11-2 run to take a 22-15 lead at the break. The Mountaineers made 9-of-25 for 36 percent, while Hampton was limited to 7-of-33 for 21.2 percent. Hampton won the rebound column 25-20. HU's Malia Tate-DeFreitas led all scorers with seven points, while Holmes had six for WVU.

Holmes' made a three-pointer at the 17:50 mark extended West Virginia's lead to 27-17. Tate-DeFrietas' jumper cut the game to six. WVU pushed the lead back double-figures, but Hampton continued to push the game to under doubledigits with eight minutes remaining. Defrietas finished with a game-high 21 points for Hampton.

A layup by Teana Muldrow with 5:30 remaining in the game pushed WVU's lead back to 10. From there, the Mountaineers went on a 15-7 run to pick up their 16th win inside the Coliseum this season.

#### Game #35 - WNIT Third Round West Virginia 60, Duquesne 39 March 26, 2015 • WVU Coliseum Morgantown, W.Va.

Du	quesne 39 • 23-11														
			Total	3-Ptr			oour								
**	Player	_		FG-FGA				Tot		TP	Α		Blk		Min
15		f	2-6	0-0	2-2	1	3	- 4	1	6	1	0	0	0	31
04		с	1-8	0-0	1-2	2	- 4	6	4	3	1	5	4	1	26
22		9	2-5	0-1	3-6	1	6	7	3	7	1	2	0	1	38
23		9	3-13	1-5	0-0	2	6	8	2	7	2	4	0	2	37
32		9	5-13	2-6	2-2	0	- 4	- 4	2	14	1	0	1	1	34
02	WORKMAN, Deva'Nyar		1-4	0-2	0-2	0	2	2	0	2	1	1	0	0	9
03	SUTTON, Tanesha		0-0	0-0	0-0	0	0	0	0	0	0	0	0	0	1
05	DULING, Kyasia		0-0	0-0	0-0	0	1	1	0	0	0	0	0	0	2
42	KING, Stasia	_	0-2	0-0	0-0	0	1	- 1	4	0	0	2	0	0	21
45			0-0	0-0	0-0	0	0	0	0	0	0	0	0	0	1
	Team	_				3	2	5							
	Totals		14-51	3-14	8-14	9	29	38	16	39	7	14	5	5	200
3FG FT	% 1st Half: 2-9 22.2% 2	nc	half: 1 half: 5	-24 25.0 -5 20.0 -8 62.5	1% Gar	ne:	3-14 8-14	21 57	.5% .4% .1%						beadbai ebound 3,1
			Total	3-Ptr			oour								
	Player		FG-FGA	FG-FGA	FT-FTA	Off	Def	Tot	PF	TP	Α	TO	Blk	Stl	Min
05	Fields. Averee	ſ	8-13	0-0	3-6	4	7	11	3	19	4	0	0	2	38
20	McDonald, Bre	f	1-7	1-2	0-0	1	3	4	2	3	1	1	0	1	17
15	Montgomery, Lanay	с	2-5	0-0	0-1	1	5	6	3	4	0	2	2	0	26
22	Stepney, Linda	q	0-4	0-1	0-0	0	5	5	2	0	7	1	0	0	35
23	Holmes, Bria	9	6-19	2-5	3-8	3	3	6	1	17	1	2	1	1	35
04	Montgomery, Kayla		0-0	0-0	0-0	0	0	0	0	0	0	0	0	0	- 4
11	Muldrow, Teana		6-14	3-7	0-0	4	2	6	2	15	1	1	0	1	20
21	Morton, Jessica		0-3	0-1	2-2	1	1	2	0	2	2	0	0	0	12
32	Leary, Crystal		0-1	0-0	0-0	3	2	5	1	0	0	0	0	0	13
	Team					1	3	- 4							
	Totals		23-66	6-16	8-17	18	31	49	14	60	16	7	3	5	200
3FG FT	% 1st Half: 4-10 40.0% 2 % 1st Half: 1-2 50.0% 2	nc	half: 2 half: 7	31 25.8 -6 33.3 -15 46.7	% Gar	ne: 2 ne: 1	6-16	37	.8% .5% .1%						beadbal ebound 4
Tech Atte Star	ials: Bryan Enterline, Frank Ste nical fouls: Duquesne-None. W ndance: 1471 t Time: 7:05 End Time: 8:42	es	t Virginia-	None.											
	re by periods 1st			otal			Poin	**	In Paint	Of T/I		2nd banc		ast oak	Bench
	uesne 21 t Virginia 35			39 50			DUC		14	- 4		6		2	2
Wes	it Virginia 35		25 6	50			WVL	J	26	17		10		2	17
Larg	FG - DUQ 2nd-07:54, WVU 2nd-07 sst lead - DUQ by 2 1st-18:29, WVI led for 01:37. WVU led for 36:52.	UŁ	y 22 2nd-		11.					core ti ad ch					

#### Recap

The West Virginia University women's basketball team used an all-around effort in a 60-39 victory over Duquesne Thursday evening at the WVU Coliseum to advance to the WNIT quarterfinal round.

West Virginia (21-14) jumped out early to a 10-4 advantage and held a 14-point lead at halftime. Duquesne (23-11) cut the deficit to eight early in the second half, but the Mountaineers used another extended offensive spurt to take a double-digit lead they would never relinguish. WVU tied a school record with its 17th home victory of the season, matching the 2009-10 squad that went a perfect 17-0 at the Coliseum.

West Virginia hosts Villanova in the WNIT round of eight on Sunday, March 29, at 2 p.m. inside the WVU Coliseum.

Three WVU players tallied double-figures. Senior Averee Fields led the way with her seventh double-double this season, scoring a game-high 19 points and pulling in 11 rebounds. Bria Holmes reached double-figures for the 34th time this season with 17 points. Holmes now has 663 points this season, tying Meg Bulger for the fourth-most points in a single-season at WVU.

Freshman Teana Muldrow added 15 points in the win. Linda Stepney had a game-best seven assists in the victory.

Overall, WVU shot 34.8 percent (23-of-66) from the field. Duquesne was held to 27.5 percent shooting (14-of-51). The Mountaineers out-rebounded the Dukes, 49-38. In the assists column, WVU dished out 16 compared to seven for Duquesne. WVU also won the turnover battle, converting 14 Dukes turnovers into 17 points.

The Mountaineers jumped out to a 10-4 edge in the first six minutes of the game. Holmes' three-pointer at 12:03 push WVU's edge to nine. A layup from Amadea Szamosi cut Duguesne's deficit to eight with four minutes remaining. However, a 6-0 Mountaineer run to close the half gave WVU a 35-21 halftime edge.

Offensively, WVU connected on 42.9 percent from the field (15-of-35) compared to Duquesne's 29.6 percent (8-of-27). The Mountaineers forced seven turnovers and coverted those into seven points. Holmes led WVU with 12 points, while Belma Nurkic and April Robinson each had five for the Dukes. Robinson would finish the game with 14 for Duquesne.

Duquesne's Robinson hit a triple and scored a bucket to start the second half. The Mountaineers used a 10-2 run to push their lead to 19 with 12 minutes remaining. Fields jumper at 11:20 pushed West Virginia's edge to 52-32 with 11:02 on the clock.

Duquesne used an 8-1 run to cut the lead to 15, but it wasn't enough as WVU maintained a steady double-figure lead in the second half.

#### Game #36 - WNIT Quarterfinal Round West Virginia 75, Villanova 70 - OT March 29, 2015 • WVU Coliseum Morgantown, W.Va.

Villanova 70 • 22-14

11111011 /0 · LL-14														
		Total	3-Ptr			bound								
## Player		FG-FGA	FG-FGA	FT-FTA	Off	Def T	ot	PF	TP	Α	то	Blk	Stl	Min
21 BURFORD, Lauren	f	3-6	3-6	0-1	0	3	3	3	9	5	0	0	0	40-
35 EDWARDS, Kavunaa	f	0-2	0-1	0-0	2	0	2	2	0	1	2	0	0	11
55 LEER, Emily	с	11-19	6-10	1-2	1	2	3	3	29	1	3	0	1	40
os COYER, Caroline	9	5-17	0-4	0-3	1	3	4	4	10	6	2	0	2	42
10 COYER, Katherine	9	1-2	0-1	4-4	0	0	0	2	6	2	0	0	1	25
D1 HOLEMAN, Taylor		4-8	0-0	0-0	3		10	1	8	0	1	0	- 4	26
2 LOUIN, Alex		2-8	0-5	4-4	1	8	9	4	8	1	3	0	1	26
11 DILLARD, Jordan		0-0	0-0	0-0	0	0	0	0	0	0	0	0	1	8
25 TEAGUE, Brandi		0-0	0-0	0-0	0	0	0	1	0	0	1	0	0	3
32 WILKES, Samantha		0-1	0-1	0-0	0	0	0	1	0	0	0	0	0	4
Team					2	1	3				1			
Totals		26-63	9-28	9-14	10	24 3	34	21	70	16	13	0	10	225
FG % 1st Half: 12-25 48.0% 3FG % 1st Half: 3-12 25.0% FT % 1st Half: 0-0 0.0%	2nc		-30 40.0 13 38.5 -9 66.7	5% OT:	2-8 1-3 3-5	33	.0% .3% .0%	5 G	iame: iame: iame:	9-2	28	41.39 32.19 64.39	16 F	Deadball Rebounds 1
West Virginia 75 • 22-1	4	Total	3-Ptr		Pot	ound	•							
## Player				ET-ETA		Def T		PF	TP	A	то	Blk	Sti	Min
5 Fields, Averee	r	9-17	0-0	4-6	3		12	4	22	1	3	0	2	44
20 McDonald, Bre	f	1-7	0-0	5-8	2	7	9	2	7	1	1	0	1	34
5 Montgomery, Lanay	c	3-3	0-0	0-0	3	1	4	2	6	0	1	0	0	9
22 Stepney, Linda	9	3-8	1-2	4-4	0	4	4	3	11	4	2	0	4	43
23 Holmes, Bria	9	6-22	0-7	5-11	0	5	5	3	17	5	5	2	1	43
1 Muldrow, Teana		0-0	0-0	0-0	0	Ő	ŏ	0	0	ő	1	Ô	ò	1
Morton, Jessica		2-2	0-0	0-0	ō	0	õ	õ	4	ō	Ó	ō	1	14
32 Leary, Crystal		2-2	0-0	4-4	8	3 .	11	1	8	0	1	0	0	37
Team					ō	2	2		-	-		-	-	
Totals		26-61	1-10	22-33	16	31 4	17	15	75	11	14	2	9	225
FG % 1st Half: 12-30 40.0% 3FG % 1st Half: 0-5 0.0% FT % 1st Half: 6-12 50.0%	2nc	half: 7	-5 20.0 10 70.0	0% OT:	2-4 0-0 9-1	0 0	.0% .0% .8%	G	iame: iame: iame:	1-1	10	42.69 10.09 66.79	16 F	Deadball Rebounds 6
Officials: Sue Blauch, Kevin Peth Technical fouls: Villanova-None. Attendance: 2509 Game Start: 2:04 End Time: 4:0	West	Virginia-f	lone.	_										
Score by periods		2nd OT		-		Points		In Paint			2nd		ist pak	Bench
Villanova	27	35 8	70	-		VU		Paint 28	1		nanc 9		вак D	16
West Virginia	30	32 13	75			wvu		38	1	8	18		4	12
Last FG - VU OT-00:02, WVU OT-01 Largest lead - VU by 6 2nd-02:52, V VU led for 13:22. WVU led for 29:11	WVU by	/ 7 OT-00: e was tied	07. 1 for 02:14						icore t .ead ch				s.	

#### Recap

The West Virginia University women's basketball team overcame a four-point deficit with 30 seconds remaining to force overtime and win, 75-70, over Villanova in the extra period on Sunday to advance to the Women's National Invitation Tournament (WNIT) semifinals for the first time since 2005.

West Virginia (22-14) trailed by as many as six with three minutes remaining. However, Linda Stepney and Bria Holmes converted two layups in the final 23 seconds to tie the game at 62-62 and send it to extra time. Averee Fields scored the first six points in the extra period to help the Mountaineers push a lead they would never give up in front of an announced crowd of 2,509 fans at the Coliseum.

With Sunday's victory, WVU set a school single-season record with 18 home victories and has won 17 straight at the Coliseum against non-conference opponents. West Virginia is 2-0 in overtime games this season after picking up a win over Villanova (22-14) and a 76-69 OT victory over Texas.

For the third consecutive game, Fields paced the Mountaineers with 22 points and 12 rebounds for her eighth double-double of the year. Holmes had 17 points and a team-high five assists. Stepney reached double figures with 11 points. Senior Crystal Leary had a strong game with eight points and tied a season-high 11 rebounds.

West Virginia finished the game shooting 42.6 percent (26-of-61) from the field, while Villanova knocked down 41.3 percent (26-of-63). VU, one of the top three-point shooting teams in the country, knocked down nine triples in the game. The Mountaineers out-rebounded the Wildcats 47-34 in the contest and outscored Villanova 18-9 in second chance opportunities.

The first half saw 10 lead changes, but West Virginia held on for a 30-27 lead at the break. Both teams traded buckets in the first five minutes with WVU holding a 9-8 edge. The Wildcats used a 7-0 run to push their edge to three. Again, both teams would swap buckets for the next few minutes.

However, West Virginia closed out the half on a 5-2 run for a three-point edge. The Mountaineers shot 40 percent from the field (12-of-30) compared to Villanova's 48 percent shooting (12-of-25). The Mountaineers dominated the boards 21-13 and scored eight second chance points. Bria Holmes paced WVU with eight points, while Nova's Emily Leer had nine.

In the second half, WVU held a five-point lead in the first 12 minutes. However, Villanova used an 11-3 run to hold a six-point edge with 2:52 remaining. Buckets from Stepney and Holmes in the final 23 seconds tied the contest.

In overtime, Fields scored the first six of WVU's 13 points in the period as the Mountaineers secured a berth to the WNIT semifinals. Leer finished the contest with a game-high 29 points for Villanova, and scored her 1,000th point in overtime.

#### Game #37 - WNIT Semifinal Round West Virginia 66, Temple 58 - OT April 1, 2015 • WVU Coliseum Morgantown, W.Va.

#### Temple 58 • 20-17 ## Player 35 MARTIN, Safiy 4 11 2 3 4 6 5 11 2 2 4 4 1 2 2 2 2 2 2 4 MARTIN, Safiya BUTTS, Alliya COVILE, Erica ATKINSON, Tanaya WILLIAMS, Tyonna FITZGERALD, Feyor BERGER, Khadijah ROBINSON, Taylor Toam 2 8 9 10 15 5 9 0 3-14 0-0 0-0 2-6 2-4 1-4 0-0 0-0 28 36 35 40-23 18 7 1-1 0-1 3-7 0-1 3-4 0-0 4-11 5-13 2-12 3-4 0-0 0321 0 0 0 0 0 0 Team 21-71 9-21 6 225 7-18 FG % 1st Half: 11-32 34.4% 2nd half: 9-33 27.3% OT: 1-6 16.7% Game: 21-71 29.6% 3FG % 1st Half: 5-12 41.7% 2nd half: 3-7 42.9% OT: 1-2 50.0% Game: 9-21 42.9% FT% 1st Half: 4-6 7% 2nd half: 1-7 14.3% OT: 2-5 40.0% Game: 7-11 82.9% West Virginia 66 • 23-14 Player Fields, Averee McDonald, Bre Montgomery, Lanay Stepney, Linda Holmes, Bria Montgomery, Kayla Montgomery, Kayla Morton, Jessica Leary, Crystal Team 40 32 42 41 43 13 7 6 8 5 24 4 3 0 4 1 2 7 20 6 4 9 22 0 3 0 2 0-1 0-0 0-2 0-0 1-2 0-0 0-0 0-0 2-11 1-5 2-3 9-27 0-0 1-5 0-2 0-0 2-2 2-4 5-6 4-6 0-0 0-0 0-0 2-2 1 8 2 3 0 1 0 0 0 8 2 4 0 0 0 2 1 0 0 2 0 0 1 2 2003 0 0 3 0 0 1.5 225 22-64 21-27 FG % 1st Half: 11-34 32.4% 2nd half: 8-22 36.4% OT: 3-8 3FG % 1st Half: 1-4 25.0% 2nd half: 0-0 0.0% OT: 0-1 FT % 1st Half: 1-4 60.0% 2nd half: 11-15 73.3% 0T: -7 37.5% 0.0% 100.0 Game: 22-64 34.4% Game: 1-5 20.0% Game: 21-27 77.9% Officials: Bryan Enterline, Eric Brewton, Fatou Cissoko-Stephan Fechnical fouls: Temple-None. West Virginia-None. Technical rous, remposition to the second state of the second stat Score by periods 1st 2nd OT Total 2nd Fast Chance Break 7 4 14 6 0ff T/O 10 8 Points Paint TEMPLE 18 WVU 26 31 22 5 **58** 26 27 13 **66** Last FG - TEMPLE OT-00:35, WVU OT-01:00. Largest lead - TEMPLE by 8 2nd-19:18, WVU by 8 OT-00:17. TEMPLE led for 20:32. WVU led for 18:32. Game was tied for 05

#### Recap

For the second consecutive game, the West Virginia University women's basketball team rallied from a deficit in the final minute of regulation to force overtime and prevail 66-58 over Temple at the WVU Coliseum on Wednesday to advance to the WNIT Championship for the second time in program history.

The Mountaineers (23-14) trailed by two with a little over a minute remaining in regulation. After a Crystal Leary steal, Bria Holmes connected on a pair of free throws with 12 seconds left to send the game to overtime.

Holmes once again found the net with a jumper at 4:34 in Overtime. Despite a valiant Temple effort, the Mountaineers outscored the Owls 13-5 in overtime to advance to the WNIT Championship game for the first time since 2005.

Holmes tallied a game-high 22 points in the victory. Senior Averee Fields belted out 20 points, grabbed eight rebounds and dished out three assists.

Sophomore center Lanay Montgomery put together a historic performance with 24 rebounds, eight blocks and four points. Montgomery's 24 blocks were just two shy of a WNIT record. Her 24 rebound and eight block combination had never happened before at West Virginia.

Overall, there were 16 lead changes and seven ties in Wednesday's thriller. West Virginia netted 58 rebounds and blocked 14 shots. The Mountaineers dominated the paint, outscoring the Owls 26-18. WVU also won the second chance points column, 14-7. WVU shot 37.5 percent (22-of-64) for the game and held TU to 29.6 percent shooting (21-of-71). TU was limited to just 1-of-6 shooting in the overtime period.

There were 11 lead changes in the opening half. West Virginia opened up to a four-point lead in the first three minutes, but Temple closed out the first half on a 7-0 run to take a 31-26 halftime lead.

WVU was limited to 32.4 percent (11-of-34) shooting, while TU knocked down 34.4 percent (11-of-32). The Owls made five triples compared to WVU's one. The Mountaineers won the rebound edge, 27-21, in the opening half. Holmes had 12 points, while Montgomery pulled in 14 rebounds to lead WVU. Tyonna Williams paced TU with seven points.

The Owls pushed their lead to eight in the first two minutes of the second half. However, WVU went on a 10-2 spurt to tie the game with 11:20 remaining. Fields' mid-range jumper at 7:16 put the Mountaineers up, 44-42, for the first time since 6:32 of the first half.

A three-pointer by Williams put the Owls up 51-49 with 2:08 remaining. Williams found a jumper a minute later to extend Temple's lead to three. She finished with a team-high 15 points for Temple. Linda Stepney and Holmes connected on three free throws to send the game in overtime.

#### Game #38 - WNIT Championship UCLA 62, West Virginia 60 April 4, 2015 • Charleston Civic Center Charleston, W.Va.

ICI & 62 • 19-18

UC	LA 62 • 19-18													
		Total	3-Ptr		Ret	ound	ds							
**	Player	FG-FGA	FG-FGA	FT-FTA	Off	Def '	Tot	PF	TP	Α	то	Blk	Stl	Min
34	Costa, Corinne r	3-4	0-0	0-0	0	4	4	5	6	0	0	6	0	20
13	Livulo, Luiana c	0-1	0-0	0-0	1	1	2	2	0	0	1	0	1	7
02	Korver, Kari g	2-4	1-3	0-0	3	3	6	3	5	1	1	0	0	27
03		9-19	0-0	13-15	2	0	2	0	31	2	3	0	- 4	36
21	Fields, Nirra g	0-9	0-1	2-4	1	2	3	4	2	3	4	0	- 1	27
11	Drummer, Lajahna	3-6	0-0	2-3	2	6	8	2	8	0	2	0	2	28
22	Poteet, Madeline	0-1	0-1	0-0	0	0	0	0	0	0	0	0	0	4
23	Hayes, Kelli	2-6	0-1	2-2	1	0	1	2	6	1	1	0	1	26
24	Hersler, Paulina	1-1	0-0	0-0	0	1	1	0	2	0	0	0	0	5
25	Billings, Monique	0-1	0-0	2-4	2	4	6	2	2	1	1	0	2	20
	Team				3	4	7		_					
	Totals	20-52	1-6	21-28	15	25	40	20	62	8	13	6	11	200
FG	i % 1st Half: 10-31 32.3% 2ni	i half: 10	-21 47.6	% Gar	ne: 2	0-52	38	.5%						Deadball
			-2 50.0			1-6		.7%					F	ebounds
FT	% 1st Half: 10-11 90.9% 2nd	i half: 11	-17 64.7	% Gar	ne: 2	1-28	75	.0%						2
We	st Virginia 60 • 23-15													
	50 mg ma 66 - 26 mg	Total	3-Ptr		Ret	ound	ds							
	Player	EG-EGA	EG-EGA	FT-FTA				DE	TP		то	Blk	Sti	Min
05	Fields. Averee r	6-12	0-0	5-5	1	2	3	3	17	0	3	0	1	40
20	McDonald. Bre r	2-10	0-1	2-2	2	1	3	3	6	3	1	0	1	22
15	Montgomery, Lanay c	0-1	0-0	0-0	4	2	6	5	0	0	1	3	ò	19
22	Stepney, Linda g	3-6	2-2	2-2	0	3	3	2	10	1	1	0	3	28
23	Holmes, Bria g	3-15	1-7	7-8	2	3	5	4	14	6	3	1	0	39
11	Muldrow, Teana	1-6	0-3	0-0	Ô	1	1	0	2	0	0	0	0	11
21	Morton, Jessica	2-6	2-3	0-1	Ő	3	3	2	6	1	4	ő	1	18
32		2-2	0-0	1-2	5	3	8	2	5	0	0	0	1	23
34	Team	~ ~	00		2	4	6	~		0	0	0		20
	Totals	19-58	5-16	17-20	16	22		21	60	11	13	4	7	200
50	% 1st Half: 9-28 32.1% 2nd	i balf 10	-30 33 3		ne: 1			001						Deadhall
			-30 33.3		ne: I			3%						Jeadball Sebounds
		i half: 10			ne: 1									1
Offic	ials: Roy Gulbeyan, Brian Hall, In inical fouls: UCLA-None. West Vir	Fini Robin	son											
	ndance: 8658	Jinanion	z.											
	e Start: 3:06 End Time: 5:03													
	a (UCLA) fouled out with 4:31 res													
L. M	ontgomery (WVU) fouled out with	0:48.4 le	ft in the s	econd ha	lf.									
Sco	re by periods 1st	2nd To	otal					In	0	rr	2nd	Fr	ist	
UCL	A 30	32 6	52			Point		Paint	Τ/			e Br		Bench
Wes	it Virginia 28	32 6	50			UCLA WVU		26 20	1		10 20		6 6	18 13
	•													
	FG - UCLA 2nd-00:25, WVU 2nd-00:1 est lead - UCLA by 5 2nd-00:19, WVL		5.51						core t					
	led for 13:48. WVU led for 18:23. G			35.				Le	rau cr	ange	u - 10	2 ume	a.	

#### Recap

The West Virginia University women's basketball team fell in heartbreaking fashion with a 62-60 loss to UCLA in the Women's National Invitation Tournament (WNIT) Championship on Saturday in front of 8,403 fans at the Charleston Civic Center.

WVU (23-15) led by six with seven minutes remaining. However, UCLA (19-18) fought back to tie the game with a Kari Korver three-pointer with 4:19 remaining. On the next offensive possession, Jordin Canada nailed a layup that would up the Bruins up for good.

The Mountaineers cut the game to one with a Linda Stepney layup at the 44 second mark. Nearly 25 seconds later, UCLA stretched their lead to five with two Canada free throws. Stepney connected on a triple with 12 seconds left, but the Mountaineers were out of timeouts and unable to foul as the Bruins collected their first WNIT title.

Three Mountaineers scored in double-figures as senior Averee Fields finished with a team-high 17 points. Bria Holmes scored 14, dished out six assists and collected five rebounds. Linda Stepney had 10 points, while senior Crystal of followed with eight rebounds.

Fields and Holmes were named to the WNIT All-Tournament team. Fields averaged 17.7 points and 8.2 rebounds during the six-game tournament. Holmes followed with 16.8 points and 21 assists. UCLA's Canada was tabbed tournament MVP after boasting a game-high 31 points.

Overall there were 12 ties and 10 lead changes during the contest. The Mountaineers finished shooting 32.8 percent (19-of-58) from the field, while the Bruins connected on 38.5 percent (20-of-52). UCLA won the points off turnover battle 17-13 and outscored WVU 26-20 in the paint.

West Virginia pushed its lead to six in the first half, but UCLA scored a layup in the final seconds to take a 30-28 halftime edge. Both teams shot 32 percent in the opening half with WVU making 9-of-28 and UCLA connecting on 10-of-31. The Mountaineers outscored UCLA 12-6 in second chance point opportunities. Fields had eight points and UCLA's Canada paced UCLA with 14.

Both teams tied each other seven times in the first eight minutes of the second half. WVU pushed its lead to six with a Holmes layup at 7:22. From that point, UCLA tied the game again with four minutes left. Canada's layup at 3:45 helped the Bruins keep a lead they would never give up.

West Virginia finished the year at 23-15 and reached the WNIT Championship for the second time in 10 years. WVU set school records in games played (38), offensive rebounds (583) and blocks (242). Homes, who garnered WBCA All-America Honorable Mention, finished averaging 18.8 points and 4.4 rebounds. Her 719 points is second all-time in a single-season at WVU. Fields had an average of 13.8 points and six rebounds to close out her senior season. Saturday also marked the end of remarkable careers by Stepney (242 points and 175 assists this season) and Leary (192 points and 145 rebounds).

#### 2014 Big 12 Conference Regular Season Co-Champions | 11 Postseason Appearances in 12 Seasons | 10 21-win Seasons in 13 Years



## #5 AVEREE FIELDS

Forward • 6-1 • Sr. • Murray, Ky. • Calloway County

Earned Degree in May 2015: Social Work• Haier Achievement Award • Capital One Academic All-America 2nd Team • Academic All-Big 12

**2014-15 Season Highlights:** Team Captain...All-Big 12 Honorable Mention...Postseason WNIT All-Tournament Team...Haier Student-Athlete Achievement Award...Capital One Academic All-America Second Team...Capital One Academic All-District 2 First Team... Dr. Gerald Lage Academic Achievement Award...Academic All-Big 12 First Team...Allstate Good Works Team Nominee...WVU Student Athlete of the Week for Dec. 15, 2014 and March 30, 2015...Finished the season with 524 points, 260 rebounds, 92 assists and 67 steals in a new single-season record 38 games started...Became the ninth WVU senior to reach 500 or more points in a season...Sits on WVU's senior season ledger in multiple categories: 1st in minutes played (1,353), 5th in scoring (524), 5th in rebounds (260), 5th in offensive rebounds (91), t-6th in double-doubles (8), 6th in field goals made (208), 9th in field goals attempted (450), 9th in free throws made (105), 9th in steals (67), 10th in free throws attempted (136)...Ranks in multiple career categories: offensive rebounds (264 - 5th), games played (126 - 9th), rebounds (550 - 11th), games started (103 - T-12th), field goal percentage (46.06% - 16th), steals (161 - 16th), free throws made (127 - 18th), double-doubles (eight - 20th), minutes played (3,125 - 20th), assists (193 - 23rd), blocks (48 - 21st), double-figure scoring games (54 - 28th).

### Averee Fields' 2014-15 Game-By-Game

				Total		3-Poin	ters	Free th	rows		Rebou	unds								
Opponent	Date	gs	min	fg-fga	pct	3fg-fga	pct	ft-fta	pct	off	def	tot	avg	pf	a	t/o	bik	sti	pts	avg
EASTERN KENTUCKY	11/15/14	*	31	5-7	.714	0-0	.000	2-3	.667	1	2	3	3.0	3	0	4	0	1	12	12.0
SETON HALL	11/17/14	*	38	7-10	.700	0-0	.000	7-10	.700	5	10	15	9.0	3	5	3	0	1	21	16.5
at Mississippi State	11/20/14	*	37	8-14	.571	1-1	1.000	6-6	1.000	0	3	3	7.0	3	4	2	0	2	23	18.7
EVANSVILLE	11/26/14	*	26	5-9	.556	0-0	.000	2-2	1.000	2	3	5	6.5	3	3	1	1	1	12	17.0
FAIRFIELD	11/29/14	*	34	9-16	.563	0-0	.000	0-0	.000	1	4	5	6.2	2	4	1	0	2	18	17.2
at Fairleigh Dickinson	12/3/14	*	40	5-13	.385	0-0	.000	0-0	.000	5	4	9	6.7	2	3	2	0	4	10	16.0
COPPIN STATE	12/6/14	*	36	5-10	.500	0-0	.000	5-9	.556	4	6	10	7.1	3	3	1	2	3	15	15.9
DUQUESNE	12/10/14	*	36	6-13	.462	0-0	.000	8-8	1.000	4	1	5	6.9	3	2	2	1	2	20	16.4
IPFW	12/13/14	*	40	11-19	.579	0-0	.000	1-1	1.000	2	5	7	6.9	2	4	2	0	3	23	17.1
vs Marshall	12/20/14	*	27	4-12	.333	0-0	.000	4-5	.800	1	5	6	6.8	4	2	2	0	0	12	16.6
at Ohio State	12/22/14	*	37	5-13	.385	0-0	.000	2-5	.400	5	5	10	7.1	2	2	2	1	1	12	16.2
SAINT FRANCIS	12/29/14	*	25	7-11	.636	0-0	.000	4-4	1.000	4	5	9	7.3	1	5	3	2	2	18	16.3
at OKLAHOMA	1/4/15	*	40	6-14	.429	0-1	.000	4-4	1.000	1	1	2	6.8	3	1	2	0	2	16	16.3
at Texas	1/7/15	*	30	6-10	.600	0-0	.000	0-0	.000	0	4	4	6.6	5	0	0	0	1	12	16.0
BAYLOR	1/10/15	*	22	6-13	.462	1-1	1.000	1-2	.500	2	4	6	6.6	5	4	2	0	2	14	15.9
TEXAS TECH	1/14/15	*	39	7-16	.438	0-1	.000	0-1	.000	4	1	5	6.5	3	2	1	0	1	14	15.8
at Oklahoma State	1/17/15	*	33	2-7	.286	0-0	.000	2-2	1.000	2	5	7	6.5	4	3	3	1	1	6	15.2
KANSAS STATE	1/21/15	٠	33	5-7	.714	0-0	.000	2-2	1.000	5	4	9	6.7	3	0	2	1	0	12	15.0
at Kansas	1/24/15	٠	38	5-11	.455	0-0	.000	0-0	.000	2	7	9	6.8	4	2	0	0	0	10	14.7
at Texas Tech	1/28/15	٠	29	1-6	.167	0-0	.000	1-2	.500	1	2	3	6.6	3	1	3	0	4	3	14.2
OKLAHOMA	2/1/15	٠	36	5-10	.500	0-0	.000	2-2	1.000	4	8	12	6.9	4	4	4	0	3	12	14.0
TCU	2/4/15	٠	38	5-10	.500	0-0	.000	3-4	.750	5	5	10	7.0	3	2	5	0	2	13	14.0
at Iowa State	2/7/15	٠	38	3-13	.231	0-0	.000	2-2	1.000	2	5	7	7.0	2	2	3	0	4	8	13.7
KANSAS	2/10/15	*	38	5-11	.455	0-0	.000	0-0	.000	3	4	7	7.0	1	2	0	0	2	10	13.6
at Baylor	2/15/15	٠	40	2-16	.125	0-0	.000	3-3	1.000	1	4	5	6.9	3	3	1	1	4	7	13.3
OKLAHOMA STATE	2/18/15	*	38	5-12	.417	0-0	.000	0-0	.000	0	2	2	6.7	4	0	4	0	4	10	13.2
IOWA STATE	2/21/15	٠	38	5-16	.313	0-0	.000	2-3	.667	0	5	5	6.7	0	3	1	3	4	12	13.1
at TCU	2/24/15	*	39	4-13	.308	0-0	.000	0-0	.000	1	6	7	6.7	2	3	1	1	1	8	13.0
TEXAS	3/1/15	٠	45	7-16	.438	1-1	1.000	4-4	1.000	1	5	6	6.7	1	2	1	1	2	19	13.2
at Kansas State	3/3/15	*	39	4-7	.571	0-0	.000	2-2	1.000	5	5	10	6.8	4	4	6	0	1	10	13.1
vs Texas Tech	3/6/15	٠	34	5-9	.556	0-0	.000	3-4	.750	0	3	3	6.6	3	3	3	0	1	13	13.1
vs oklahoma	3/7/15	*	37	5-14	.357	0-0	.000	3-6	.500	2	3	5	6.6	4	0	1	0	0	13	13.1
BUFFALO	3/19/15	٠	27	3-7	.429	0-0	.000	6-6	1.000	3	5	8	6.6	3	3	0	1	1	12	13.0
HAMPTON	3/24/15	*	33	5-12	.417	0-0	.000	6-10	.600	2	5	7	6.6	2	3	2	0	0	16	13.1
DUQUESNE	3/26/15	٠	38	8-13	.615	0-0	.000	3-6	.500	4	7	11	6.8	3	4	0	0	2	19	13.3
VILLANOVA	3/29/15	*	44	9-17	.529	0-0	.000	4-6	.667	3	9	12	6.9	4	1	3	0	2	22	13.5
TEMPLE	4/1/15	*	40	7-11	.636	0-0	.000	6-7	.857	3	5	8	6.9	2	3	1	0	0	20	13.7
UCLA	4/4/15	*	40	6-12	.500	0-0	.000	5-5	1.000	1	2	3	6.8	3	0	3	0	1	17	13.8
Totals		38	1353	208-450	.462	3-5	.600	105-136	.772	91	169	260	6.8	109	92	77	16	67	524	13.8
Games played: 38							R	ebounds/	ame: 6.8	3										
Minutes/game: 35.6								ssists/gar												
Points/game: 13.8								urnovers/		)										
FG Pct: 46.2								ssist/turn	·											
250 Det (0.0									- 1 0											

### **Averee Fields' Conference Statistical Totals**

3FG Pct: 60.0

FT Pct: 77.2

			Total		3-Point	:	F-Throw	s		Rebo	unds	Í							Scori	ng
Season	gp-gs	min/avg	fg-fga	pct	fg-fga	pct	ft-fta	pct	off	def	tot	avg	pf	fo	ast	to	blk	stl	pts	avg
2011-12	9-0	87/9.7	9-22	.409	0-1	.000	4-9	.444	11	16	27	3.0	8	0	4	3	0	1	22	2.4
2012-13	18-18	457/25.4	58-132	.439	1-2	.500	36-58	.621	47	46	93	5.2	39	1	20	27	7	19	153	8.5
2013-14	18-17	437/24.3	60-124	.484	0-3	.000	20-29	.690	43	59	102	5.7	40	0	26	24	11	26	140	7.8
2014-15	18-18	653/36.3	83-208	.399	2-4	.500	28-33	.848	39	77	116	6.4	54	2	38	39	8	38	196	10.9
TOTAL	63-53	1634/25.9	210-486	.432	3-10	.300	88-129	.682	140	198	338	5.4	141	3	88	93	26	84	511	8.1

Steals/game: 1.8

Blocks/game: 0.4

### **Averee Fields' Career Statistical Totals**

			Total		3-Point		F-Throw	s		Rebo	ounds								Scori	ng
Season	gp-gs	min/avg	fg-fga	pct	fg-fga	pct	ft-fta	pct	off	def	tot	avg	pf	fo	ast	to	bik	sti	pts	avg
2011-12	22-0	226/10.3	26-57	.456	1-4	.250	15-27	.556	27	30	57	2.6	19	0	13	6	2	10	68	3.1
2012-13	31-31	749/24.2	91-205	.444	1-3	.333	58-87	.667	72	79	151	4.9	70	2	29	53	12	38	241	7.8
2013-14	35-34	797/22.8	107-226	.473	0-3	.000	49-68	.721	74	108	182	5.2	79	0	59	41	18	46	263	7.5
2014-15	38-38	1353/35.6	208-450	.462	3-5	.600	105-136	.772	91	169	260	6.8	109	2	92	77	16	67	524	13.8
TOTAL	126-103	3125/24.8	432-938	.461	5-15	.333	227-318	.714	264	386	650	5.2	277	4	193	177	48	161	1096	8.7

<b>Fields</b> '	Season	Highs
-----------------	--------	-------

Points
Minutes 45, vs. Texas (3/1/15)
FGM11, vs. IPFW (12/13/14)
FGA19, vs. vs. IPFW (12/13/14)
FG%
3FGM1, 3x, last vs. Texas (3/1/15)
3FGA1, 4x, last vs. Texas (3/1/15)
3FG%100.0, 3x, last vs. Texas (3/1/15)
FTM
FTA10, 2x, last vs. Hampton (3/24/15)
FT%100.0, 12x, last at K-State (3/3/15)
Rebounds15, vs. Seton Hall (11/17/14)
Assists
Turnovers
Blocks
Steals4, 6x, last vs. Iowa State (2/21/15)

### **Fields' Career Highs**

Points
Minutes 45, vs. Texas (3/1/15)
FGM11, vs. IPFW (12/13/14)
FGA19, vs. vs. IPFW (12/13/14)
FG%1.000,7x, last vs. Elon (12/29/13)
3FGM1, 5x, last vs. Texas (3/1/15)
3FGA1, 11x, last vs. Texas (3/1/15)
3FG%1.000, 5x, last vs. Texas (3/1/15)
FTM
FTA10, 2x, last vs. Hampton (3/24/15)
FT%100.0, 23x, last at K-State (3/3/15)
Rebounds15, vs. Seton Hall (11/17/14)
Assists6 at Texas (1/25/14)
Turnovers6, at K-State (3/3/15)
Blocks 4, 5x, last vs. Texas (1/12/14)
Steals4, 12x, last vs. Iowa State (2/21/15)

### **Fields' 20-Point Games**

21	vs. Oklahoma State (2/13/13)
21	vs. Seton Hall (11/17/14)
23	at Mississippi State (11/20/14)
20	vs. Duquesne (12/10/14)
23	vs. IPFW (12/23/14)
22	vs. Villanova (3/29/15)
20	vs. Temple (4/1/15)
Fi	elds' Double-Doubles
21 15 12 12 13 10 19	ots, 15 rebsvs. Seton Hall (11/17/14) ots, 10 rebsvs. Coppin State (12/6/14) ots, 10 rebsat Ohio State (12/22/14) ots, 12 rebsvs. Oklahoma (2/1/15) ots, 10 rebsvs. TCU (2/4/15) ots, 10 rebsvs. TCU (2/4/15) ots, 11 rebsvs. Duquesne (3/26/15) ots, 11 rebsvs. Vs. Duquesne (3/26/15)

2014-15 West Virginia Women's Basketball | WVUSports.com | @WVUWBB



## #23 BRIA HOLMES

Guard • 6-1 • Jr. • New Haven, Conn. • James Hillhouse

Major: Criminology • WBCA All-Region 5 Team • Phillips 66 All-Big 12 First Team • Big 12 Commissioner's Honor Roll • Academic All-Big 12

**2014-15 Season Highlights:** Team Captain...Participated in the 2015 USA Basketball Pan American and World University Games Team Trials...Unanimous All-Big 12 First Team...WBCA All-America Honorable Mention...WBCA All-Region 5 Team...Postseason WNIT All-Tournament Team...Big 12 Conference Preseason Player of the Year...Preseason All-Big 12... Academic All-Big 12 First Team...Named to the John R. Wooden Award Midseason Top 20 List...One of 25 selected to the Wade Watch List Named to the Naismith Top 50 Watch List...Lindy's Preseason All-America First Team...Rated No. 16 best player in NCAA by ESPN... Ranked in the Big 12 in multiple categories: 1st in minutes played (36.55 mpg), 2nd in scoring (18.8 ppg), 10th in steals (1.53 spg), 1th in assists (2.76 apg), 1th in free throw percentage (62.9%), 12th in three-pointers made (1.39), 12th in blocked shots (0.92 bpg) and 15th in field goal percentage (39.9%)...Accumulated 1.412 points in her first three seasons, which sits 17th on the all-time scoring ledger...Tied for fourth with four 30-point games and tied for seventh with 24 20-point contests...Tallied 716 points, which ranks second most in a single-season two due to reach the 700-point plateau...Posted double-figures in 37-of-38 games setting a new program single-season record.

### Bria Holmes' 2014-15 Game-By-Game

				Total		3-Point	ers	Free thr	ows		Rebou	inds								
Opponent	Date	gs	min	fg-fga	pct	3fg-fga	pct	ft-fta	pct	off	def	tot	avg	pf		t/o	blk	stl	pts	avg
EASTERN KENTUCKY	11/15/14	*	37	9-24	.375	3-12	.250	2-3	.667	2	1	3	3.0	1	2	0	1	3	23	23.0
SETON HALL	11/17/14	*	40	10-19	.526	4-9	.444	12-17	.706	1	0	1	2.0	1	3	1	0	1	36	29.5
at Mississippi State	11/20/14	*	40	8-23	.348	2-8	.250	0-0	.000	2	4	6	3.3	3	2	8	2	2	18	25.7
EVANSVILLE	11/26/14	*	33	12-26	.462	0-7	.000	8-12	.667	4	2	6	4.0	1	5	1	0	0	32	27.3
FAIRFIELD	11/29/14	*	37	6-17	.353	3-6	.500	0-0	.000	3	4	7	4.6	1	3	6	1	1	15	24.8
at Fairleigh Dickinson	12/3/14	*	38	11-20	.550	3-9	.333	0-0	.000	1	3	4	4.5	1	3	5	1	4	25	24.8
COPPIN STATE	12/6/14	*	30	9-16	.563	0-4	.000	2-5	.400	1	6	7	4.9	2	4	3	2	5	20	24.1
DUQUESNE	12/10/14	*	38	13-24	.542	1-7	.143	0-2	.000	0	3	3	4.6	1	4	4	1	5	27	24.5
IPFW	12/13/14	*	36	7-15	.467	2-5	.400	1-2	.500	3	2	5	4.7	2	2	1	1	4	17	23.7
vs Marshall	12/20/14	*	33	6-11	.545	3-8	.375	1-3	.333	3	2	5	4.7	2	0	0	0	1	16	22.9
at Ohio State	12/22/14	*	39	7-20	.350	1-5	.200	2-3	.667	3	2	5	4.7	2	2	7	0	0	17	22.4
SAINT FRANCIS	12/29/14	*	32	8-17	.471	4-9	.444	3-4	.750	0	7	7	4.9	0	7	3	1	4	23	22.4
at OKLAHOMA	1/4/15	*	39	10-23	.435	1-10	.100	2-4	.500	2	5	7	5.1	4	1	4	3	2	23	22.5
at Texas	1/7/15	*	39	8-18	.444	1-6	.167	5-6	.833	1	2	3	4.9	3	2	3	1	0	22	22.4
BAYLOR	1/10/15	*	40	6-25	.240	1-10	.100	4-8	.500	0	3	3	4.8	2	3	0	0	0	17	22.1
TEXAS TECH	1/14/15	*	40	7-18	.389	0-4	.000	2-5	.400	2	2	4	4.8	3	0	4	1	2	16	21.7
at Oklahoma State	1/17/15	*	36	4-18	.222	2-9	.222	0-0	.000	3	7	10	5.1	1	0	4	0	0	10	21.0
KANSAS STATE	1/21/15	*	35	3-13	.231	1-5	.200	3-4	.750	0	4	4	5.0	2	5	5	2	0	10	20.4
at Kansas	1/24/15	*	39	6-21	.286	1-5	.200	3-5	.600	4	0	4	4.9	1	1	3	1	0	16	20.2
at Texas Tech	1/28/15	*	39	6-17	.353	1-5	.200	4-7	.571	2	1	3	4.9	1	2	6	0	2	17	20.0
OKLAHOMA	2/1/15	*	21	3-8	.375	0-1	.000	3-5	.600	1	2	3	4.8	4	3	2	0	1	9	19.5
TCU	2/4/15	*	38	9-18	.500	1-3	.333	11-13	.846	1	5	6	4.8	0	4	5	1	0	30	20.0
at Iowa State	2/7/15	*	38	5-7	.714	0-0	.000	3-8	.375	2	4	6	4.9	1	2	1	1	1	13	19.7
KANSAS	2/10/15	*	38	11-14	.786	0-1	.000	5-8	.625	0	1	1	4.7	2	4	4	0	2	27	20.0
at Baylor	2/15/15	*	40	5-15	.333	1-4	.250	4-6	.667	0	1	1	4.6	0	4	2	0	2	15	19.8
OKLAHOMA STATE	2/18/15	*	23	4-10	.400	0-2	.000	4-6	.667	0	0	0	4.4	2	2	4	0	1		19.5
IOWA STATE	2/21/15	*	38	5-12	.417	0-1	.000	1-2	.500	0	4	4	4.4	1	0	1	1	3	11	19.1
at TCU	2/24/15	*	40	10-31	.323	1-9	.111	3-4	.750	3	1	4	4.4	2	2	2	0	4	24	19.3
TEXAS	3/1/15	*	45	6-19	.316	1-4	.250	6-9	.667	2	6	8	4.5	2	1	3	0	1	19	19.3
at Kansas State	3/3/15	*	32	6-13	.462	4-8	.500	1-1	1.000	0	4	4	4.5	3	3	2	3	2		19.2
vs Texas Tech	3/6/15	*	26	7-16	.438	2-4	.500	5-5	1.000	0	0	0	4.3	2	1	7	1	1	21	19.3
vs OKLAHOMA	3/7/15	*	40	6-13	.462	2-7	.286	3-4	.750	0	3	3	4.3	1	7	3	1	1		19.2
BUFFALO	3/19/15	*	32	7-15	.467	3-6	.500	3-5	.600	1	6	7	4.4	2	6	1	1	0	20	19.2
HAMPTON	3/24/15	*	38	3-10	.300	1-6	.167	4-6	.667	2	4	6	4.4	1	3	4	0	0		19.0
DUQUESNE	3/26/15	*	35	6-19	.316	2-5	.400	3-8	.375	3	3	6	4.5	1	1	2	1	1	17	18.9
VILLANOVA	3/29/15	*	43	6-22	.273	0-7	.000	5-11	.455	0	5	5	4.5	3	5	5	2	1		18.9
TEMPLE	4/1/15	*	43	9-27	.333	0-2	.000	4-6	.667	3	0	3	4.4	1	0	2	4	1	22	19.0
UCLA	4/4/15	*	39	3-15	.200	1-7	.143	7-8	.875	2	3	5	4.4	4	6	3	1	0	14	18.8
Totals	11113	38	1389	267-669	.399	53-220	.241	129-205	.629	57	112	169	4.4		105 1		35	58	716	18.8
Games played: 38 Minutes/game: 36.6 Points/game: 18.8 FG Pct: 39.9 3FG Pct: 24.1 BPT A2.9 Holm							As Tu As St	ebounds/g ssists/gan urnovers/g ssist/turno eals/gam	ne: 2.8 jame: 3.2 iver ratio e: 1.5	2 : 0.9										

		1	Total		3-Point		F-Throw	s		Rebo	ounds								Scorl	ng
Season	gp-gs	min/avg	fg-fga	pct	fg-fga	pct	ft-fta	pct	off	def	tot	avg	pf	fo	ast	to	blk	stl	pts	avg
2012-13	18-0	215/11.9	37-114	.325	13-58	.224	13-27	.481	10	11	21	1.2	18	0	9	14	3	15	100	5.6
2013-14	18-17	518/28.8	97-206	.471	43-112	.384	39-60	.650	16	56	72	4.0	33	1	24	43	13	22	276	15.3
2014-15	18-18	660/36.7	114-300	.380	16-87	.184	64-101	.634	23	52	75	4.2	34	0	39	55	14	23	308	17.1
TOTAL	54-35	1393/25.8	248-620	.400	72-257	.280	116-188	.617	49	119	168	3.1	85	1	72	112	30	60	684	12.7
					-															

### Bria Holmes' Career Statistical Totals

			Total		3-Point	.	F-Throw	s	Rebounds									Scoring		
Season	gp-gs	min/avg	fg-fga	pct	fg-fga	pct	ft-fta	pct	off	def	tot	avg	pf	fo	ast	to	blk	sti	pts	avg
2012-13	31-0	403/13.0	65-201	.323	21-105	.200	29-51	.569	20	30	50	1.6	26	0	17	30	14	27	180	5.8
2013-14	34-32	914/26.9	184-394	.467	70-204	.343	78-120	.650	36	83	119	3.5	68	2	57	84	22	47	516	15.2
2014-15	38-38	1389/36.6	267-669	.399	53-220	.241	129-205	.629	57	112	169	4.4	66	0	105	121	35	58	716	18.8
TOTAL	103-70	2706/26.3	516-1264	.408	144-529	.272	236-376	.628	113	225	338	3.3	160	2	179	235	71	132	1412	13.7

Holmes' 30-Point Games	Holmes' 20-Point Games
31 vs. Kansas State (2/8/14)	22 .vs. Delaware St (12/18/13)
36vs. Seton Hall (11/17/14)	21at Oklahoma St (1/4/14)
22 $y_{c} = E_{v,c} p_{c,v} y_{c,v} (11/26/14)$	21 vs. Oklahoma (1/18/14)

32	vs. Evansville (11/26/14)
30	vs. TCU (2/4/15)

21	at Oklahoma St (1/4/14)	
21	vs. Oklahoma (1/18/14)	
20	. vs. Oklahoma St (2/19/14)	
28	vs. Texas Tech (2/26/14)	
23	vs. Texas (3/9/14)	
24	vs. Baylor (3/10/14)	
20	vs. Albany (3/23/14)	
23	vs. EKU (11/15/14)	

179	235 /1 132 1412 13./
25	at Fairleigh Dickinson (12/3/14
20	vs. Coppin St (12/6/14)
27	vs. Duquesne (12/10/14)
23	vs. Saint Francis (12/29/14)
23	at Oklahoma (1/4/15)
22	at Texas (1/8/15)
27	vs. Kansas (2/10/15)
24	at TCU (2/24/15)
21	vs. Texas Tech (3/6/15)
20	vs. Buffalo (3/19/15)
20	vs. Temple (4/1/15)

### **Holmes' Season Highs**

Points
Minutes 45, vs. Texas (3/1/15)
FGM 13, vs. Duquesne (12/10/14)
FGA
FG%71.4, at Iowa State (2/7/15)
3FGM4, 3x, last at K-State (3/3/15)
3FGA12, vs. EKU (11/15/14)
3FG% 55.0, vs. Fairfield (11/29/14)
FTM12, vs. Seton Hall (11/17/14)
FTA17, vs. Seton Hall (11/17/14)
FT%100.0%, 2x, last vs. TTU (3/6/15)
Rebounds10 at Oklahoma State (1/17/15)
Assists
Turnovers8, at Mississippi State (11/20/14)
Blocks
Steals

### **Holmes' Career Highs**

<b>J</b>
Points
Minutes 45, vs. Texas (3/1/15)
FGM13, vs. Duquesne (12/10/14)
FGA
FG%71.4, at Iowa State (2/7/15)
3FGM5, 2x, last vs. Kansas State (2/8/14)
3FGA 12, 2x, last vs. EKU (11/15/14)
3FG%1.000 vs. Texas (1/12/14)
FTM12, vs. Seton Hall (11/17/14)
FTA17, vs. Seton Hall (11/17/14)
FT% 100.0%, 11x, last vs. TTU (3/6/15)
Rebounds10 at Oklahoma State (1/17/15)
Assists
Turnovers8, at Mississippi State (11/20/14)
Blocks
Steals5, 3x, last vs. Duquesne (12/10/14)

### <sup>4)</sup> Holmes' Double-Doubles

10 pts/12 rebs...... at Oklahoma St (1/17/15)

2014 Big 12 Conference Regular Season Co-Champions | 11 Postseason Appearances in 12 Seasons | 10 21-win Seasons in 13 Years



## #32 CRYSTAL LEARY

Forward • 6-2 • Sr. • Norfolk, Va. • Lake Taylor

Earned Degree in May 2015: Child Development and Family Studies • Big 12 Commissioner's Honor Roll• Academic All-Big 12

**2014-15 Season Highlights:** Team Captain...Academic All-Big 12 Second Team...Completed the year with 1435 points, 192 rebounds, 37 steals and 11 assists in 38 games and 701 minutes played...Tied the school record with 38 games played...Her field goal percentage of 52.7% (39-of-74) ranks sixth highest by a West Virginia senior in a season...Grabbed 89 offensive rebounds on the year, ranking sixth most by a Mountaineer senior in a single-season...Pulled in a team-leading nine rebounds and scored five points at Mississippi State (Nov. 20)...Netted career-highs with 14 points, six made field goals, seven field goal stempts and four blocks vs. Evansville (Nov. 26)...Tallied in six rebounds and connected on five field goals Fairfield...Matched her career-high with 14 points at los of pulled in six rebounds in win over Saint Francis (Dec. 29)...Went a perfect 6-of-6 from the charity stripe and reeled in five rebounds at No. 3 Texas (Jan. 7)...Matched a season-high with 11 rebounds, eight offensive boards and scored eight points vs. Villanova (March 29).

### Crystal Leary's 2014-15 Game-By-Game

			Tot	al	3-Point	ers	Free th	rows		Rebou	inds								
Opponent	Date gs	min	fg-fga	pct	3fg-fga	pct	ft-fta	pct	off	def	tot	avg	pf	a	t/o	blk	sti	pts	avg
EASTERN KENTUCKY	11/15/14	25	0-1	.000	0-0	.000	3-4	.750	1	10	11	11.0	4	0	1	4	0	3	3.0
SETON HALL	11/17/14	23	1-7	.143	0-0	.000	3-7	.429	4	2	6	8.5	2	0	1	0	1	5	4.0
at Mississippi State	11/20/14	27	1-2	.500	0-0	.000	3-3	1.000	4	5	9	8.7	5	0	1	0	2	5	4.3
EVANSVILLE	11/26/14	27	6-7	.857	0-0	.000	2-3	.667	4	3	7	8.3	0	0	1	4	2	14	6.8
FAIRFIELD	11/29/14	23	2-7	.286	0-0	.000	5-6	.833	6	1	7	8.0	3	0	0	1	3	9	7.2
at Fairleigh Dickinson	12/3/14	7	1-2	.500	0-0	.000	3-4	.750	5	3	8	8.0	4	0	0	0	0	5	6.8
COPPIN STATE	12/6/14	12	2-2	1.000	0-0	.000	2-4	.500	2	3	5	7.6	0	0	2	0	1	6	6.7
DUQUESNE	12/10/14	19	1-2	.500	0-0	.000	0-0	.000	0	4	4	7.1	4	1	1	0	0	2	6.1
IPFW	12/13/14	21	3-5	.600	0-0	.000	2-2	1.000	2	5	7	7.1	2	1	1	0	3	8	6.3
vs Marshall	12/20/14	20	1-4	.250	0-0	.000	4-7	.571	1	2	3	6.7	2	1	1	0	0	6	6.3
at Ohio State	12/22/14	21	3-4	.750	0-0	.000	0-0	.000	3	5	8	6.8	1	0	2	0	2	6	6.3
SAINT FRANCIS	12/29/14	22	5-6	.833	0-0	.000	4-4	1.000	2	4	6	6.8	0	0	1	0	1	14	6.9
at OKLAHOMA	1/4/15	27	1-3	.333	0-0	.000	2-2	1.000	2	1	3	6.5	2	0	1	0	2	4	6.7
at Texas	1/7/15	29	0-2	.000	0-0	.000	6-6	1.000	3	2	5	6.4	2	1	0	0	2	6	6.6
BAYLOR	1/10/15	25	1-2	.500	0-0	.000	3-4	.750	3	5	8	6.5	3	0	0	1	1	5	6.5
TEXAS TECH	1/14/15	14	0-0	.000	0-0	.000	0-0	.000	4	5	9	6.6	4	2	0	0	0	0	6.1
at Oklahoma State	1/17/15	11	0-0	.000	0-0	.000	1-2	.500	3	2	5	6.5	3	0	2	0	1	1	5.8
KANSAS STATE	1/21/15	12	0-0	.000	0-0	.000	1-2	.500	1	2	3	6.3	0	0	1	0	1	1	5.6
at Kansas	1/24/15	24	1-2	.500	0-0	.000	0-1	.000	0	7	7	6.4	5	0	1	1	2	2	5.4
at Texas Tech	1/28/15	16	0-1	.000	0-0	.000	0-0	.000	0	1	1	6.1	5	0	0	0	1	0	5.1
OKLAHOMA	2/1/15	14	1-1	1.000	0-0	.000	4-4	1.000	1	2	3	6.0	4	1	1	1	2	6	5.1
TCU	2/4/15	17	2-2	1.000	0-0	.000	2-2	1.000	7	1	8	6.0	3	1	0	1	0	6	5.2
at Iowa State	2/7/15	12	0-0	.000	0-0	.000	0-0	.000	1	1	2	5.9	0	1	2	1	0	0	5.0
KANSAS	2/10/15	14	1-1	1.000	0-0	.000	0-1	.000	0	0	0	5.6	0	0	0	1	1	2	4.8
at Baylor	2/15/15	11	0-0	.000	0-0	.000	0-0	.000	0	1	1	5.4	1	0	0	0	1	0	4.6
OKLAHOMA STATE	2/18/15	7	0-0	.000	0-0	.000	1-2	.500	1	0	1	5.3	2	0	0	0	0	1	4.5
IOWA STATE	2/21/15	18	0-1	.000	0-0	.000	2-2	1.000	1	3	4	5.2	2	0	0	1	3	2	4.4
at TCU	2/24/15	30	0-1	.000	0-0	.000	1-2	.500	4	2	6	5.3	0	0	1	0	1	1	4.3
TEXAS	3/1/15 *	23	2-2	1.000	0-0	.000	2-2	1.000	1	2	3	5.2	4	0	1	0	1	6	4.3
at Kansas State	3/3/15	1	0-0	.000	0-0	.000	2-2	1.000	0	1	1	5.0	0	0	0	0	0	2	4.3
vs Texas Tech	3/6/15	17	0-0	.000	0-0	.000	0-0	.000	0	4	4	5.0	2	0	0	1	0	0	4.1
vs oklahoma	3/7/15	20	0-0	.000	0-0	.000	0-0	.000	2	1	3	4.9	4	0	0	1	0	0	4.0
BUFFALO	3/19/15	20	0-2	.000	0-0	.000	2-2	1.000	4	3	7	5.0	3	2	1	0	1	2	3.9
HAMPTON	3/24/15	13	0-0	.000	0-0	.000	0-0	.000	1	0	1	4.9	2	0	0	1	0	0	3.8
DUQUESNE	3/26/15	13	0-1	.000	0-0	.000	0-0	.000	3	2	5	4.9	1	0	0	0	0	0	3.7
VILLANOVA	3/29/15	37	2-2	1.000	0-0	.000	4-4	1.000	8	3	11	5.1	1	0	1	0	0	8	3.8
TEMPLE	4/1/15	6	0-0	.000	0-0	.000	2-2	1.000	0	2	2	5.0	0	0	0	0	1	2	3.8
UCLA	4/4/15	23	2-2	1.000	0-0	.000	1-2	.500	5	3	8	5.1	2	0	0	0	1	5	3.8
Totals	1	701	39-74	.527	0-0	.000	67-88	.761	89	103	192	5.1	82	11	24	19	37	145	3.8
Games played: 38						Re	ebounds/	game: 5.	1										
Minutes/game: 18.4							ssists/gai	•											
							gui gui												

Minutes/game: 18 Points/game: 3.8 FG Pct: 52.7 FT Pct: 76.1 Rebounds/game: 5.1 Assists/game: 0.3 Turnovers/game: 0.6 Assist/turnover ratio: 0.5 Steals/game: 1.0

### **Crystal Leary's Conference Statistical Totals**

			Total		3-Point	- 1	F-Throw	s		Rebo	ounds								Scorl	ng
Season	gp-gs	min/avg	fg-fga	pct	fg-fga	pct	ft-fta	pct	off	def	tot	avg	pf	fo	ast	to	blk	stl	pts	avg
2011-12	4-1	24/6.0	1-1	1.000	0-0	.000	4-6	.667	1	2	3	0.8	9	0	0	1	0	2	6	1.5
2012-13	18-0	309/17.2	13-33	.394	0-0	.000	16-29	.552	34	42	76	4.2	34	1	10	14	5	15	42	2.3
2013-14	18-0	232/12.9	11-19	.579	0-0	.000	9-14	.643	22	29	51	2.8	34	1	7	16	4	10	31	1.7
2014-15	18-1	305/16.9	9-18	.500	0-0	.000	27-34	.794	32	38	70	3.9	40	2	6	10	7	19	45	2.5
TOTAL	58-2	870/15.0	34-71	.479	0-0	.000	56-83	.675	89	111	200	3.4	117	4	23	41	16	46	124	2.1

### **Crystal Leary's Career Statistical Totals**

-			-																	
			Total		3-Point	:	F-Throw	s		Rebo	ounds								Scori	ng
Season	gp-gs	min/avg	fg-fga	pct	fg-fga	pct	ft-fta	pct	off	def	tot	avg	pf	fo	ast	to	blk	sti	pts	avg
2011-12	16-3	177/11.1	12-31	.387	0-0	.000	18-25	.720	21	24	45	2.8	30	1	0	11	1	11	42	2.6
2012-13	31-0	571/18.4	35-71	.493	0-0	.000	44-67	.657	70	79	149	4.8	63	1	16	26	7	33	114	3.7
2013-14	35-0	479/13.7	33-54	.611	0-0	.000	36-48	.750	52	79	131	3.7	71	2	16	26	9	21	102	2.9
2014-15	38-1	701/18.4	39-74	.527	0-0	.000	67-88	.761	89	103	192	5.1	82	3	11	24	19	37	145	3.8
TOTAL	120-4	1928/16.1	119-230	.517	0-0	.000	165-228	.724	232	285	517	4.3	246	7	43	87	36	102	403	3.4

### Leary's Season Highs

Points 14, 2x, last vs. SFU (12/29/14)
Minutes
FGM6, vs. Evansville (11/26/14)
FGA7, 3x, last vs. Fairfield (11/29/14)
FG% 100.0%, 6x, last vs. UCLA(4/4/15)
3FGMN/A
3FGA N/A
3FG%N/A
FTM6, at Texas (1/7/15)
FTA7, 2x, last vs. Marshall (12/20/14)
FT% 100.0%, 10x, last vs. Villanova (3/29/15)
Rebounds.11, 2x, last vs. Villanova (3/29/15)
Assists
Turnovers 2, 3x, last at Iowa State (2/7/15)
Blocks4, 2x, last vs. Evansville (11/26/14)
Steals

### **Leary's Career Highs**

· · · · · · · · · · · · · · · · · · ·
Points 14, 2x, last vs. SFU (12/29/14)
Minutes
FGM6, vs. Evansville (11/26/14)
FGA7, 2x, last vs. Evansville (11/26/14)
FG% 100.0%, 24x, last vs. UCLA (4/4/15)
3FGMN/A
3FGA N/A
3FG%N/A
FTM6, at Texas (1/7/15)
FTA9 vs. USC Upstate (11/17/12)
FT%. 100.0%, 24x, last vs. Villanova (3/29/15)
Rebounds12 vs. Virginia (11/24/13)
Assists 3, 3x, last at Oklahoma St. (1/4/14)
Turnovers 3, 3x, last vs. Texas Tech (1/22/13)
Blocks4, 2x, last vs. Evansville (11/26/14)
Steals

### **Leary's Double-Doubles**

12 pts., 11 reb. .....vs. Marshall (12/4/12)



## #20 BRE MCDONALD

Guard/Forward • 6-0 • So. • Lithonia, Ga. • Georgia Tech

Major: Communication Studies • Big 12 Commissioner's Honor Roll • Academic All-Big 12

**2014-15 Season Highlights:** Academic All-Big 12 First Team...Finished season with 239 points, 123 rebounds, 88 field goals, 49 free throws, 39 assists and 27 steals in 35 games and 674 minutes played...Made her Mountaineer debut versus Evansville (Nov. 26), scoring nine points, grabbing six rebounds and dishing out a pair of assists...Scored eight points, pulled in six rebounds and swiped four steals in the win over Fairfield (Nov. 29)...Made her first start for WVU at Oklahoma State on Jan. 18...Had a breakout game at No. 21/20 Oklahoma State scoring 16 points, making six field goals and connecting on three triples...Had a career-high 19 points, going 7-of-8 from the charity stripe and collecting five steals in the win over No. 24 Oklahoma (Feb. 1)...Matched career-hest 19 points, knocking down eight field goals vs. TCU (Feb. 4)...Went 5-for-5 at the free throw line, scored 13 points and had a career-high eight rebounds in the win over No. 24 Texas (March 1).....Had 12 points and four rebounds with the win over Oklahoma (March 7)...Notched a career-high nine rebounds and scored scored scored scored scored score of April 1).

### Bre McDonald's 2014-15 Game-By-Game

				Total		3-Poln	ters	Free th	rows		Rebou	nds								
Opponent	Date	gs	min	fg-fga	pct	3fg-fga	pct	ft-fta	pct	off	def	tot	avg	pf	a	t/o	blk	stl	pts	av
EVANSVILLE	11/26/14		17	4-7	.571	0-0	.000	1-1	1.000	1	5	6	6.0	4	2	6	0	0	9	9.
FAIRFIELD	11/29/14		18	4-6	.667	0-0	.000	0-0	.000	3	3	6	6.0	3	2	3	0	4	8	8.
at Fairleigh Dickinson	12/3/14		11	4-5	.800	0-0	.000	1-1	1.000	1	3	4	5.3	3	0	1	0	0	9	8.
COPPIN STATE	12/6/14		12	4-7	.571	0-2	.000	1-2	.500	1	2	3	4.8	1	0	1	0	0	9	8.
DUQUESNE	12/10/14		15	2-5	.400	1-1	1.000	1-2	.500	1	1	2	4.2	2	4	1	0	1	6	8.
IPFW	12/13/14		7	1-3	.333	0-1	.000	2-4	.500	0	0	0	3.5	0	0	1	0	2	4	7.
vs Marshall	12/20/14		10	0-2	.000	0-2	.000	0-0	.000	1	2	3	3.4	1	1	4	0	0	0	6.
at Ohio State	12/22/14		6	1-5	.200	0-2	.000	0-0	.000	2	0	2	3.3	0	0	1	0	0	2	5.
SAINT FRANCIS	12/29/14		15	2-5	.400	0-1	.000	1-2	.500	1	0	1	3.0	3	0	1	0	0	5	5.
at OKLAHOMA	1/4/15		2	0-0	.000	0-0	.000	0-1	.000	2	0	2	2.9	0	0	0	0	0	0	5.
at Texas	1/7/15		12	1-6	.167	0-2	.000	0-0	.000	1	1	2	2.8	0	0	1	0	0	2	4.
BAYLOR	1/10/15		9	0-2	.000	0-0	.000	0-2	.000	0	1	1	2.7	1	1	1	0	0	0	4.
TEXAS TECH	1/14/15		11	1-3	.333	0-1	.000	0-0	.000	0	1	1	2.5	1	0	0	2	0	2	4.
at Oklahoma State	1/17/15	*	32	6-12	.500	3-5	.600	1-1	1.000	1	2	3	2.6	0	4	2	0	0	16	5.
KANSAS STATE	1/21/15	*	22	4-12	.333	0-3	.000	3-6	.500	0	2	2	2.5	3	3	3	2	1	11	5.
at Kansas	1/24/15	*	24	4-10	.400	1-2	.500	0-0	.000	0	6	6	2.8	0	0	1	0	0	9	5.
at Texas Tech	1/28/15		18	1-3	.333	0-0	.000	0-0	.000	0	3	3	2.8	2	0	1	0	0	2	5.
OKLAHOMA	2/1/15	*	32	5-11	.455	2-5	.400	7-8	.875	1	3	4	2.8	4	3	4	2	5	19	6.
TCU	2/4/15	٠	34	8-18	.444	0-1	.000	3-3	1.000	3	1	4	2.9	1	0	0	0	3	19	6.
at Iowa State	2/7/15	*	17	1-9	.111	0-2	.000	0-0	.000	0	0	0	2.8	1	0	2	0	2	2	6.
KANSAS	2/10/15	*	24	1-6	.167	0-1	.000	2-3	.667	0	2	2	2.7	4	0	1	0	1	4	6.
at Baylor	2/15/15	*	10	1-3	.333	0-1	.000	0-0	.000	0	1	1	2.6	2	0	1	0	1	2	6.
OKLAHOMA STATE	2/18/15		19	3-8	.375	0-2	.000	0-2	.000	0	4	4	2.7	4	0	2	0	0	6	6.
IOWA STATE	2/21/15	*	18	0-7	.000	0-2	.000	3-4	.750	1	2	3	2.7	1	0	1	0	1	3	6.
at TCU	2/24/15	٠	19	4-9	.444	0-1	.000	3-4	.750	5	1	6	2.8	3	1	1	0	0	11	6.
TEXAS	3/1/15	*	35	4-12	.333	0-1	.000	5-5	1.000	3	5	8	3.0	2	3	1	0	1	13	6.
at Kansas State	3/3/15	*	30	6-13	.462	2-3	.667	0-0	.000	2	5	7	3.2	3	2	4	0	0	14	6.
vs Texas Tech	3/6/15	*	26	2-7	.286	1-2	.500	3-3	1.000	0	5	5	3.3	3	1	2	1	1	8	7.
vs OKLAHOMA	3/7/15	٠	27	4-16	.250	2-4	.500	2-2	1.000	2	2	4	3.3	4	1	3	0	1	12	7.
BUFFALO	3/19/15	*	11	2-5	.400	1-1	1.000	1-1	1.000	0	2	2	3.2	1	1	1	0	0	6	7.
HAMPTON	3/24/15	٠	26	2-3	.667	0-0	.000	0-1	.000	3	2	5	3.3	4	2	2	0	0	4	7.
DUQUESNE	3/26/15	*	17	1-7	.143	1-2	.500	0-0	.000	1	3	4	3.3	2	1	1	0	1	3	6.
VILLANOVA	3/29/15	٠	34	1-7	.143	0-1	.000	5-8	.625	2	7	9	3.5	2	1	1	0	1	7	6.
TEMPLE	4/1/15	٠	32	2-11	.182	0-1	.000	2-2	1.000	1	4	5	3.5	3	3	1	0	0	6	6.
UCLA	4/4/15	٠	22	2-10	.200	0-1	.000	2-2	1.000	2	1	3	3.5	3	3	1	0	1	6	6.
Totals		20	674	88-255	.345	14-53	.264	49-70	.700	41	82	123	3.5	71	39	57	7	27	239	6.

Games played: 35 Minutes/game: 19.3 Points/game: 6.8 FG Pct: 34.5 3FG Pct: 26.4 FT Pct: 70.0 Rebounds/game: 3.5 Assists/game: 1.1 Turnovers/game: 1.6 Assist/turnover ratio: 0.7 Steals/game: 0.8 Blocks/game: 0.2

### **Bre McDonald's Conference Statistical Totals**

			Total		3-Point	- 1	F-Throw	s		Rebo	unds								Scori	ng
Season	gp-gs	min/avg	fg-fga	pct	fg-fga	pct	ft-fta	pct	off	def	tot	avg	pf	fo	ast	to	blk	stl	pts	avg
2014-15 TOTAL	18-12 18-12	368/20.4 368/20.4	50-144 50-144	.347 .347	8-32 8-32	.250 .250	27-39 27-39	.692 .692		40 40	59 59	3.3 3.3	32 32	0 0	17 17	26 26	6 6	15 15	135 135	7.5 7.5

### **Bre McDonald's Career Statistical Totals**

			Total		3-Point		F-Throws	s		Rebo	ounds							- 1	Scorli	ng
Season	gp-gs	min/avg	fg-fga	pct	fg-fga	pct	ft-fta	pct	off	def	tot	avg	pf	fo	ast	to	blk	sti	pts	avg
2014-15	35-20	674/19.3	88-255	.345	14-53	.264	49-70	.700	41	82	123	3.5	71	0	39	57	7	27	239	6.8
TOTAL	35-20	674/19.3	88-255	.345	14-53	.264	49-70	.700	41	82	123	3.5	71	0	39	57	7	27	239	6.8

### **McDonald's Season Highs**

### **McDonald's Career Highs**

Points 19, 2x, last vs. TCU (2/4/15)
Minutes
FGM8, vs. TCU (2/4/15)
FGA18, vs. TCU (2/4/15)
FG%80.0%, at FDU (12/3/14)
3FGM 3, at Oklahoma St (1/17/15)
3FGA5, 2x, last vs. Oklahoma (2/1/15)
3FG%100.0%, 3x, last vs. Buffalo (3/19/15)
FTM7, vs. Oklahoma (2/1/15)
FTA
FT% 100.0%, 9x, last vs. UCLA (4/4/15)
Rebounds9, vs. Villanova (3/29/15)
Assists4, 2x, last at Oklahoma St (1/17/15)
Turnovers6, vs. Evansville (11/26/14)
Blocks2, 3x, last vs. Oklahoma (2/1/15)
Steals5, vs. Oklahoma (2/1/15)



## #4 KAYLA MONTGOMERY

Forward • 6-4 • Jr. • Powder Springs, Ga. • Gulf Coast State

Major: Broadcast Journalism

**2014-15 Season Highlights:** Finished her first season at WVU with 25 rebounds, 14 points, six field goals, six blocks and four steals in 27 games and 114 minutes played...Notched her first career bucket in debut against Eastern Kentucky (Nov. 15)...Grabbed a rebound and a block in six minutes vs. Mississippi State...Collected a season-best three rebounds and blocked a shot vs. Evansville (Nov. 26)...Snatched a steal vs. Baylor (Jan. 10)...Grabbed a personal-best four rebounds and blocked a shot in the win at Oklahoma State (Jan. 17)...Made a field goal at Kansas in four minutes of action...Netted a career-high five points, making two field goals, in the win over No. 24 Oklahoma (Feb. 1)...Connected on a bucket and finished with three points vs. Oklahoma State (Feb. 18)...Scored a bucket and grabbed two rebounds at Kansas State (March 3)...Snatched a career-high three steals in the win over Texas Tech (March 6).

### Kayla Montgomery's 2014-15 Game-By-Game

				Tot	al	3-Poin	ters	Free th	rows		Rebou	nds								
Opponent	Date	gs	min	fg-fga	pct	3fg-fga	pct	ft-fta	pct	off	def	tot	avg	pf	a	t/o	blk	sti	pts	avg
EASTERN KENTUCKY	11/15/14		7	1-1	1.000	0-0	.000	0-0	.000	0	0	0	0.0	2	1	0	0	0	2	2.0
SETON HALL	11/17/14		4	0-0	.000	0-0	.000	0-0	.000	0	0	0	0.0	1	0	0	0	0	0	1.0
at Mississippi State	11/20/14		6	0-0	.000	0-0	.000	0-0	.000	1	0	1	0.3	1	0	2	1	0	0	0.7
EVANSVILLE	11/26/14		6	0-1	.000	0-0	.000	0-0	.000	1	2	3	1.0	2	0	0	1	0	0	0.5
IPFW	12/13/14		3	0-1	.000	0-0	.000	0-0	.000	0	0	0	0.8	0	1	0	0	0	0	0.4
at Ohio State	12/22/14		1	0-0	.000	0-0	.000	0-0	.000	0	0	0	0.7	0	0	0	0	0	0	0.3
SAINT FRANCIS	12/29/14		11	0-2	.000	0-0	.000	0-0	.000	1	1	2	0.9	3	0	1	1	0	0	0.3
at Texas	1/7/15		0	0-0	.000	0-0	.000	0-0	.000	0	0	0	0.8	0	0	0	0	0	0	0.3
BAYLOR	1/10/15		1	0-0	.000	0-0	.000	0-0	.000	0	0	0	0.7	0	0	0	0	1	0	0.2
at Oklahoma State	1/17/15		4	0-1	.000	0-0	.000	0-0	.000	2	2	4	1.0	2	0	2	1	0	0	0.2
KANSAS STATE	1/21/15		2	0-1	.000	0-0	.000	0-0	.000	1	0	1	1.0	2	0	0	0	0	0	0.2
at Kansas	1/24/15		4	1-3	.333	0-0	.000	0-0	.000	0	1	1	1.0	1	0	0	0	0	2	0.3
OKLAHOMA	2/1/15		4	2-3	.667	0-0	.000	1-2	.500	2	0	2	1.1	1	0	0	0	0	5	0.7
at Iowa State	2/7/15		2	0-0	.000	0-0	.000	0-0	.000	0	0	0	1.0	2	0	0	0	0	0	0.6
KANSAS	2/10/15		3	0-0	.000	0-0	.000	0-0	.000	1	0	1	1.0	0	0	0	0	0	0	0.6
at Baylor	2/15/15		1	0-2	.000	0-0	.000	0-0	.000	0	0	0	0.9	1	0	1	0	0	0	0.6
OKLAHOMA STATE	2/18/15		7	1-1	1.000	0-0	.000	1-2	.500	1	2	3	1.1	0	0	0	1	0	3	0.7
IOWA STATE	2/21/15		6	0-0	.000	0-0	.000	0-0	.000	1	0	1	1.1	1	0	0	1	0	0	0.7
at TCU	2/24/15		4	0-0	.000	0-0	.000	0-0	.000	0	0	0	1.0	0	0	0	0	0	0	0.6
TEXAS	3/1/15		2	0-0	.000	0-0	.000	0-0	.000	0	0	0	1.0	1	0	1	0	0	0	0.6
at Kansas State	3/3/15		10	1-4	.250	0-0	.000	0-0	.000	1	1	2	1.0	1	0	0	0	0	2	0.7
vs Texas Tech	3/6/15		8	0-1	.000	0-0	.000	0-0	.000	0	2	2	1.0	1	0	2	0	3	0	0.6
vs OKLAHOMA	3/7/15		4	0-0	.000	0-0	.000	0-0	.000	0	1	1	1.0	4	0	1	0	0	0	0.6
BUFFALO	3/19/15		7	0-1	.000	0-0	.000	0-0	.000	1	0	1	1.0	2	0	0	0	0	0	0.6
HAMPTON	3/24/15		2	0-0	.000	0-0	.000	0-0	.000	0	0	0	1.0	0	0	0	0	0	0	0.6
DUQUESNE	3/26/15		4	0-0	.000	0-0	.000	0-0	.000	0	0	0	1.0	0	0	0	0	0	0	0.5
TEMPLE	4/1/15		1	0-0	.000	0-0	.000	0-0	.000	0	0	0	0.9	0	0	0	0	0	0	0.5
Totals		0	114	6-22	.273	0-0	.000	2-4	.500	13	12	25	0.9	28	2	10	6	4	14	0.5

Games played: 27 Minutes/game: 4.2 Points/game: 0.5 FG Pct: 27.3 FT Pct: 50.0 Rebounds/game: 0.9 Assists/game: 0.1 Turnovers/game: 0.4 Assist/turnover ratio: 0.2 Steals/game: 0.1 Blocks/game: 0.2

### Kayla Montgomery's Conference Statistical Totals

		1	Total		3-Point		F-Throw	s		Rebo	unds								Scori	ng
Season	gp-gs	min/avg	fg-fga	pct	fg-fga	pct	ft-fta	pct	off	def	tot	avg	pf	fo	ast	to	blk	sti	pts	avg
2014-15	14-0	50/3.6	5-15	.333	0-0	.000	2-4	.500	9	6	15	1.1	12	0	0	4	3	1	12	0.9
TOTAL	14-0	50/3.6	5-15	.333	0-0	.000	2-4	.500	9	6	15	1.1	12	0	0	4	3	1	12	0.9

### Kayla Montgomery's Career Statistical Totals

			Total		3-Point		F-Throw	s		Rebo	unds								Scori	ng
Season	gp-gs	min/avg	fg-fga	pct	fg-fga	pct	ft-fta	pct	off	def	tot	avg	pf	fo	ast	to	bik	sti	pts	avg
2014-15	27-0	114/4.2	6-22	.273	0-0	.000	2-4	.500	13	12	25	0.9	28	0	2	10	6	4	14	0.5
TOTAL	27-0	114/4.2	6-22	.273	0-0	.000	2-4	.500	13	12	25	0.9	28	0	2	10	6	4	14	0.5

Montgomery's	Season Highs
Points5, vs	s. Oklahoma (2/1/15)
Minutes 1	1, vs. SFU (12/29/14)
FGM2, vs	s. Oklahoma (2/1/15)
FGA	4, at K-State (3/3/15)
FG%100.0%, 2x, last vs.	Oklahoma St. (2/18/15)
3FGM	N/A
3FGA	N/A
3FG%	N/A
FTM 1, 2x, last vs. Ok	lahoma St. (2/18/15)
FTA 2, 2x, last vs. Ok	lahoma St. (2/18/15)
FT%50.0%, vs	s. Oklahoma (2/1/15)
Rebounds 4, at Ol	klahoma St (1/17/15)
Assists1, 2x, las	t vs. IPFW (12/13/14)
Turnovers2, 2x, last at	Oklahoma St. (1/17/15)
Blocks 1, 6x, last vs.	lowa State (2/21/15)
Steals3, vs	5. Texas Tech (3/6/15)

### **Montgomery's Career Highs**

Points5, vs. Oklahoma (2/1/15)
Minutes 11, vs. SFU (12/29/14)
FGM2, vs. Oklahoma (2/1/15)
FGA 4, at K-State (3/3/15)
FG%100.0%, 2x, last vs. Oklahoma St. (2/18/15)
3FGMN/A
3FGA N/A
3FG%N/A
FTM 1, 2x, last vs. Oklahoma St. (2/18/15)
FTA 2, 2x, last vs. Oklahoma St. (2/18/15)
FT%50.0%, vs. Oklahoma (2/1/15)
Rebounds
Assists1, 2x, last vs. IPFW (12/13/14)
Turnovers2, 2x, last at Oklahoma St. (1/17/15)
Blocks 1, 6x, last vs. Iowa State (2/21/15)
Steals 1, vs. Baylor (1/10/15)



## #15 LANAY MONTGOMERY

Center • 6-5 • So. • Pittsburgh, Pa. • Academy of the Holy Cross

Major: General Studies

**2014-15 Season Highlights:** Finished the year with 294 rebounds, 156 points and 124 blocks in 38 games and 875 minutes played...Netted 11 double-figure rebounding games, three double-doubles and three double-digit scoring efforts as a sophomore...Blocked two or more shots in 30 games, which included a streak of 12 consecutive games from Nov. 17 to Dec. 29...Led the Big 12 and ranked 10th nationally with 3.26 blocks per contest...Ranked 5th in the Big 12 and 151st in the NCAA with 7.7 rebounds per game...Sat third in the Big 12 with an average of 2.92 offensive rebounds per game and fourth with 4.82 defensive rebounds per contest...Blocked 124 shots on the season, tied for second most in a single-season...Tied for first with five others with most games played in a season (38)...Snatched 111 offensive rebounds for fifth most in a single-season...Her 294 rebounds are seventh most in a single-season...Ranks fifth all-time at WVU with 134 blocks in her career...Sits on WVU's sophomore single-season leaders chart in multiple categories: 1st in blocked shots (124), 1st in games played (38), 1st in games started (37), 2nd in rebounds (294), 2nd in offensive rebounds (111), 9th in rebounding average (7.7 rpg).

### Lanay Montgomery's 2014-15 Game-By-Game

				Tota	l l	3-Point	ers	Free th	rows		Rebou	inds								
Opponent	Date	gs	min	fg-fga	pct	3fg-fga	pct	ft-fta	pct	off	def	tot	avg	pf	a	t/o	blk	stl	pts	avg
EASTERN KENTUCKY	11/15/14	*	17	0-2	.000	0-0	.000	0-0	.000	0	6	6	6.0	4	0	4	2	0	0	0.0
SETON HALL	11/17/14	٠	15	0-1	.000	0-0	.000	0-2	.000	1	3	4	5.0	4	0	4	2	2	0	0.0
at Mississippi State	11/20/14	٠	15	0-0	.000	0-0	.000	2-3	.667	2	3	5	5.0	5	0	2	2	0	2	0.7
EVANSVILLE	11/26/14	٠	20	0-2	.000	0-0	.000	1-2	.500	1	3	4	4.8	2	0	2	3	0	1	0.8
FAIRFIELD	11/29/14	٠	22	2-4	.500	0-0	.000	0-0	.000	3	2	5	4.8	2	0	2	3	2	4	1.4
at Fairleigh Dickinson	12/3/14	٠	33	3-5	.600	0-0	.000	0-2	.000	1	7	8	5.3	5	0	3	5	3	6	2.2
COPPIN STATE	12/6/14	*	31	5-7	.714	0-0	.000	0-0	.000	5	7	12	6.3	2	0	1	5	0	10	3.3
DUQUESNE	12/10/14	*	26	4-6	.667	0-0	.000	0-0	.000	2	3	5	6.1	2	0	2	5	1	8	3.9
IPFW	12/13/14	٠	17	2-2	1.000	0-0	.000	0-0	.000	2	1	3	5.8	1	0	0	4	1	4	3.9
vs Marshall	12/20/14	*	34	7-9	.778	0-0	.000	1-2	.500	4	10	14	6.6	2	0	4	6	3	15	5.0
at Ohio State	12/22/14	*	23	2-3	.667	0-0	.000	2-2	1.000	2	6	8	6.7	3	0	3	5	0	6	5.1
SAINT FRANCIS	12/29/14	٠	18	3-4	.750	0-0	.000	0-0	.000	2	9	11	7.1	2	1	2	3	2	6	5.2
at OKLAHOMA	1/4/15	٠	13	1-3	.333	0-0	.000	1-3	.333	4	2	6	7.0	3	0	0	0	0	3	5.0
at Texas	1/7/15	*	21	1-3	.333	0-0	.000	0-0	.000	0	1	1	6.6	4	0	2	4	0	2	4.8
BAYLOR	1/10/15	٠	32	5-7	.714	0-0	.000	2-3	.667	9	8	17	7.3	2	0	2	4	0	12	5.3
TEXAS TECH	1/14/15	٠	27	2-5	.400	0-0	.000	0-5	.000	6	8	14	7.7	2	0	2	4	0	4	5.2
at Oklahoma State	1/17/15	٠	32	1-4	.250	0-0	.000	4-6	.667	5	7	12	7.9	3	1	1	6	0	6	5.2
KANSAS STATE	1/21/15	*	32	3-4	.750	0-0	.000	0-1	.000	4	8	12	8.2	3	0	3	9	2	6	5.3
at Kansas	1/24/15		13	0-2	.000	0-0	.000	1-2	.500	0	1	1	7.8	4	0	1	1	1	1	5.1
at Texas Tech	1/28/15	*	25	2-4	.500	0-0	.000	0-1	.000	6	3	9	7.9	2	0	2	3	2	4	5.0
OKLAHOMA	2/1/15		26	3-4	.750	0-0	.000	1-3	.333	3	3	6	7.8	2	0	2	3	1	7	5.1
TCU	2/4/15	٠	26	1-5	.200	0-0	.000	0-2	.000	6	3	9	7.8	2	1	3	2	0	2	5.0
at Iowa State	2/7/15	٠	27	0-0	.000	0-0	.000	0-0	.000	6	5	11	8.0	2	0	3	2	1	0	4.7
KANSAS	2/10/15	*	25	3-8	.375	0-0	.000	0-0	.000	1	7	8	8.0	4	1	1	3	1	6	4.8
at Baylor	2/15/15	٠	28	2-4	.500	0-0	.000	1-3	.333	0	3	3	7.8	3	1	3	4	1	5	4.8
OKLAHOMA STATE	2/18/15	*	28	0-1	.000	0-0	.000	0-0	.000	1	3	4	7.6	2	1	3	7	2	0	4.6
IOWA STATE	2/21/15		18	1-4	.250	0-0	.000	0-0	.000	3	2	5	7.5	2	0	1	0	0	2	4.5
at TCU	2/24/15	*	7	0-1	.000	0-0	.000	0-0	.000	2	3	5	7.4	0	0	1	0	0	0	4.4
TEXAS	3/1/15		17	1-1	1.000	0-0	.000	0-0	.000	1	1	2	7.2	5	0	0	1	1	2	4.3
at Kansas State	3/3/15	*	30	0-3	.000	0-0	.000	0-0	.000	2	11	13	7.4	3	0	2	6	0	0	4.1
vs Texas Tech	3/6/15	٠	20	0-3	.000	0-0	.000	1-2	.500	3	3	6	7.4	3	1	1	2	0	1	4.0
vs OKLAHOMA	3/7/15	*	14	1-2	.500	0-0	.000	0-0	.000	4	5	9	7.4	4	0	0	1	0	2	4.0
BUFFALO	3/19/15	*	23	4-7	.571	0-0	.000	0-0	.000	2	4	6	7.4	1	1	1	1	0	8	4.1
HAMPTON	3/24/15	٠	24	3-6	.500	0-0	.000	1-2	.500	2	8	10	7.5	1	0	1	3	1	7	4.2
DUQUESNE	3/26/15	٠	26	2-5	.400	0-0	.000	0-1	.000	1	5	6	7.4	3	0	2	2	0	4	4.2
VILLANOVA	3/29/15	٠	9	3-3	1.000	0-0	.000	0-0	.000	3	1	4	7.3	2	0	1	0	0	6	4.2
TEMPLE	4/1/15	•	42	1-5	.200	0-0	.000	2-4	.500	8	16	24	7.8	1	0	2	8	1	4	4.2
UCLA	4/4/15	٠	19	0-1	.000	0-0	.000	0-0	.000	4	2	6	7.7	5	0	1	3	0	0	4.1
Totals		37	875	68-140	.486	0-0	.000	20-51	.392	111	183	294	7.7		8		124	28	156	4.1
Games played: 38							D/	hounde	game: 7.	7										

Games played: 38 Minutes/game: 23.0 Points/game: 4.1 FG Pct: 48.6 FT Pct: 39.2 Rebounds/game: 7.7 Assists/game: 0.2 Turnovers/game: 1.8 Assist/turnover ratio: 0.1 Steals/game: 0.7 Blocks/game: 3.3

### Lanay Montgomery's Conference Statistical Totals

			Total		3-Point		F-Throw	s	Rebounds							Scoring				
Season	gp-gs	min/avg	fg-fga	pct	fg-fga	pct	ft-fta	pct	off	def	tot	avg	pf	fo	ast	to	blk	stl	pts	avg
2013-14	11-0	30/2.7	2-3	.667	0-0	.000	1-7	.143	3	4	7	0.6	3	0	0	5	1	1	5	0.5
2014-15	18-17	427/23.7	26-63	.413	0-0	.000	10-29	.345	59	79	138	7.7	48	1	5	32	59	12	62	3.4
TOTAL	29-17	457/15.8	28-66	.424	0-0	.000	11-36	.306	62	83	145	5.0	51	1	5	37	60	13	67	2.3

### Lanay Montgomery's Career Statistical Totals

			Total		3-Point		F-Throw:	s	Rebounds						Scori	ng				
Season	gp-gs	min/avg	fg-fga	pct	fg-fga	pct	ft-fta	pct	off	def	tot	avg	pf	fo	ast	to	blk	sti	pts	avg
2013-14	24-0	139/5.8	14-23	.609	0-0	.000	13-29	.448	16	31	47	2.0	20	0	2	18	10	2	41	1.7
2014-15	38-37	875/23.0	68-140	.486	0-0	.000	20-51	.392	111	183	294	7.7	102	4	8	70	124	28	156	4.1
TOTAL	62-37	1014/16.4	82-163	.503	0-0	.000	33-80	.413	127	214	341	5.5	122	4	10	88	134	30	197	3.2

<i>J i J</i>	
Points 15, vs. Marshall (12/20/1	4)
Minutes	4)
FGM7, vs. Marshall (12/20/1	4)
FGA9, vs. Marshall (12/20/1	4)
FG% 100.0, 3x, last vs. Villanova (3/29/1	5)
3FGMN	/A
3FGA N	/A
3FG%N	/A
FTM 4, at Oklahoma St (1/17/1	5)
FTA 6, at Oklahoma St (1/17/1	5)
FT% 100.0, at Ohio State (12/22/1	4)
Rebounds 24, vs. Temple (4/1/1	5)
Assists1, 6x, last vs. UCLA (4/4/1	5)
Turnovers4, 3x, last vs. vs. Marshall (12/20/1	4)
Blocks9, vs. K-State (1/21/1	5)
Steals3, 3x, last vs. UCLA (4/4/1	5)

Montgomery's Season Highs

### **Montgomery's Career Highs**

Points 15, vs. Marshall (12/20/14)
Minutes
FGM7, vs. Marshall (12/20/14)
FGA9, vs. Marshall (12/20/14)
FG%100.0, 3x, last vs. Villanova (3/29/15)
3FGMN/A
3FGA N/A
3FG%N/A
FTM 4, at Oklahoma St (1/17/15)
FTA 6, at Oklahoma St (1/17/15)
FT% 100.0, at Ohio State (12/22/14)
Rebounds
Assists1, 6x, last vs. UCLA (4/4/15)
Turnovers4, 3x, last vs. vs. Marshall (12/20/14)
Blocks9, vs. K-State (1/21/15)
Steals

### **Montgomery's Double-Doubles**

	vs. Coppin State (12/6/14)
15 pts, 14 reb	vs. Marshall (12/20/14)
12 pts, 17 reb	vs. No. 5 Baylor (1/10/15)



## #20 JESSICA MORTON

Guard • 5-10 • Jr. • Augusta, Ga. • Gulf Coast State

Major: Multidisciplinary Studies • Big 12 Commissioner's Honor Roll

**2014-15 Season Highlights:** Finished her first campaign as a Mountaineer with 129 points, 48 field goals, 45 rebounds, 21 three-pointers and 11 steals in 23 games and 345 minutes played...Reached double-figures in four games (Kansas State, Iowa State and Buffalo)...Sat out half the season due to NCAA regulations...Her three-point field goal percentage of 42.0% (21-of-50), ranks fourth in a single-season for a WVU junior and ninth overall...Set new personal bests in most categories: including hitting eight field goals, four triples and scoring 22 points in win over Kansas State (Jan. 21)...Tallied 10 points, grabbed five rebounds and went a perfect 2-of-2 from the three-point line at Kansas (Jan. 24)...Registered her first career start at Texas Tech (Jan. 28), scoring nine points and grabbing four rebounds.....Pulled in a career-high seven rebounds and blocked two shots vs. TCU (Feb. 4)...Scored six points and set season-highs with two assists and two steals at TCU (Feb. 24)...Matched a season-high three assists against Hampton (March 24).

### Jessica Morton's 2014-15 Game-By-Game

				Tota	al	3-Pointers		Free throws		Rebounds										
Opponent	Date	gs	min	fg-fga	pct	3fg-fga	pct	ft-fta	pct	off	def	tot	avg	pf	a	t/o	blk	sti	pts	avg
TEXAS TECH	1/14/15		8	1-5	.200	0-0	.000	0-0	.000	0	0	0	0.0	3	0	2	0	0	2	2.0
at Oklahoma State	1/17/15		12	3-8	.375	1-3	.333	0-0	.000	0	1	1	0.5	1	0	2	0	0	7	4.5
KANSAS STATE	1/21/15		24	8-14	.571	4-6	.667	2-3	.667	0	4	4	1.7	3	1	1	0	1	22	10.3
at Kansas	1/24/15		17	4-8	.500	2-2	1.000	0-2	.000	4	1	5	2.5	0	0	4	0	0	10	10.3
at Texas Tech	1/28/15	*	16	3-8	.375	1-2	.500	2-2	1.000	0	4	4	2.8	5	0	2	0	1	9	10.0
OKLAHOMA	2/1/15		18	2-8	.250	1-5	.200	0-0	.000	0	0	0	2.3	1	1	3	0	0	5	9.2
TCU	2/4/15		17	2-9	.222	1-3	.333	1-1	1.000	5	2	7	3.0	4	1	3	2	0	6	8.7
at Iowa State	2/7/15		27	6-16	.375	2-5	.400	0-0	.000	0	1	1	2.8	3	1	3	1	1	14	9.4
KANSAS	2/10/15		15	2-7	.286	0-1	.000	0-0	.000	0	1	1	2.6	0	1	2	1	0	4	8.8
at Baylor	2/15/15		14	2-4	.500	1-3	.333	1-2	.500	0	0	0	2.3	0	0	2	0	0	6	8.5
OKLAHOMA STATE	2/18/15		26	1-7	.143	1-2	.500	2-4	.500	1	2	3	2.4	1	0	0	0	0	5	8.2
IOWA STATE	2/21/15		7	0-2	.000	0-0	.000	0-0	.000	0	0	0	2.2	1	0	3	0	0	0	7.5
at TCU	2/24/15		18	2-6	.333	2-5	.400	0-0	.000	1	0	1	2.1	1	2	0	0	2	6	7.4
TEXAS	3/1/15		4	0-2	.000	0-0	.000	0-0	.000	0	0	0	1.9	0	0	1	0	0	0	6.9
at Kansas State	3/3/15		18	0-3	.000	0-2	.000	0-0	.000	1	1	2	1.9	1	2	1	0	0	0	6.4
vs Texas Tech	3/6/15		11	3-3	1.000	1-1	1.000	0-0	.000	2	0	2	1.9	1	0	1	0	1	7	6.4
vs OKLAHOMA	3/7/15		9	0-0	.000	0-0	.000	0-0	.000	1	0	1	1.9	1	0	1	0	0	0	6.1
BUFFALO	3/19/15		20	4-13	.308	1-3	.333	2-2	1.000	2	3	5	2.1	3	3	0	0	2	11	6.3
HAMPTON	3/24/15		13	1-3	.333	1-3	.333	0-0	.000	0	2	2	2.1	2	3	2	0	1	3	6.2
DUQUESNE	3/26/15		12	0-3	.000	0-1	.000	2-2	1.000	1	1	2	2.1	0	2	0	0	0	2	6.0
VILLANOVA	3/29/15		14	2-2	1.000	0-0	.000	0-0	.000	0	0	0	2.0	0	0	0	0	1	4	5.9
TEMPLE	4/1/15		7	0-2	.000	0-0	.000	0-0	.000	0	1	1	1.9	1	0	3	0	0	0	5.6
UCLA	4/4/15		18	2-6	.333	2-3	.667	0-1	.000	0	3	3	2.0	2	1	4	0	1	6	5.6
Totals		1	345	48-139	.345	21-50	.420	12-19	.632	18	27	45	2.0	34	18	40	4	11	129	5.6

Games played: 23 Minutes/game: 15.0 Points/game: 5.6 FG Pct: 34.5 3FG Pct: 42.0 FT Pct: 63.2 Rebounds/game: 2.0 Assists/game: 0.8 Turnovers/game: 1.7 Assist/turnover ratio: 0.5 Steals/game: 0.5 Blocks/game: 0.2

### Morton's Season Highs

Points 22, vs. K-State (1/21/15)
Minutes
FGM8, vs. K-State (1/21/15)
FGA 16, at Iowa State (2/7/15)
FG%100.0%, 2x, last vs. Villanova (3/29/15)
3FGM4, vs. K-State (1/21/15)
3FGA6, vs. K-State (1/21/15)
3FG%100.0%, 2x, last vs. TTU (3/6/15)
FTM 2, 2x, last vs. Oklahoma St. (2/18/15)
FTA
FT% 100.0%, 3x, last vs. Duquesne (3/26/15)
Rebounds7, vs. TCU (2/4/15)
Assists
Turnovers
Blocks2, vs. TCU (2/4/15)
Steals2, 2x, last vs. Buffalo (3/19/15)

### **Morton's Career Highs**

Points
Minutes
FGM
FGA 16, at Iowa State (2/7/15)
FG%100.0%, 2x, last vs. Villanova (3/29/15)
3FGM4, vs. K-State (1/21/15)
3FGA6, vs. K-State (1/21/15)
3FG%100.0%, 2x, last vs. TTU (3/6/15)
FTM 2, 2x, last vs. Oklahoma St. (2/18/15)
FTA 4, vs. Oklahoma St. (2/18/15)
FT% 100.0%, 3x, last vs. Duquesne (3/26/15)
Rebounds7, vs. TCU (2/4/15)
Assists
Turnovers 4, at Kansas (1/24/15)
Blocks2, vs. TCU (2/4/15)
Steals2, 2x, last vs. Buffalo (3/19/15)

### Jessica Morton's Conference Statistical Totals

		1	Total		3-Point		F-Throw:	s	Rebounds							Scoring				
Season	gp-gs	min/avg	fg-fga	pct	fg-fga	pct	ft-fta	pct	off	def	tot	avg	pf	fo	ast	to	bik	sti	pts	avg
2014-15	15-1	241/16.1	36-107	.336	16-39	.410	8-14	.571	12	17	29	1.9	24	1	9	29	4	5	96	6.4
TOTAL	15-1	241/16.1	36-107	.336	16-39	.410	8-14	.571	12	17	29	1.9	24	1	9	29	4	5	96	6.4

### Jessica Morton's Career Statistical Totals

			Total		3-Point	:	F-Throw	s		Rebo	unds	- [							Scori	ng
Season	gp-gs	min/avg	fg-fga	pct	fg-fga	pct	ft-fta	pct	off	def	tot	avg	pf	fo	ast	to	blk	sti	pts	avg
2014-15	23-1	345/15.0	48-139	.345	21-50	.420	12-19	.632	18	27	45	2.0	34	1	18	40	4	11	129	5.6
TOTAL	23-1	345/15.0	48-139	.345	21-50	.420	12-19	.632	18	27	45	2.0	34	1	18	40	4	11	129	5.6

### **Morton's 20-Point Games**

22 .....vs. K-State (1/21/14)



#### 話釣り

Forward • 6-1 • Fr. • East Orange, N.J. • East Orange

#### Major: General Studies

2014-15 Season Highlights: Completed the year with 262 points, 157 rebounds, 96 field goals, 29 assists, 47 three-pointers, 22 steals and 19 blocks in 38 games and 618 minutes...Was second on the team with 47 three-pointers and third in scoring with 6.9 points per game... Her 47 triples were third most by a WVU freshman and 157 three-point attempts were second most...Set the WVU freshman record with 38 games played and tied with five others for the single-season overall record...Reached double-figures 11 times during her rookie season and netted two 20-point affairs...Scored eight points and pulled in five rebounds in her collegiate debut versus Eastern Kentucky (Nov. 15)...Connected on six treys vs. Seton Hall, tying third most in a game by a freshman, finishing the game with 19 points and nine rebounds... Recorded her second 20-point game, notching 20 points and hitting five triples vs. Buffalo (March 19)...Went 5-of-7 behind the arch for 71.4 percent, tying for fourth-most as a freshman and 10th on the school's single-game chart.

### Teana Muldrow's 2014-15 Game-By-Game

				Total		3-Poin		Free th	rows		Rebou	nds								
Opponent	Date	gs	min	fg-fga	pct	3fg-fga	pct	ft-fta	pct	off	def	tot	avg	pf	a		bik	sti	pts	avg
EASTERN KENTUCKY	11/15/14	*	28	2-8	.250	1-6	.167	3-6	.500	2	3	5	5.0	4	1	5	1	0	8	8.0
SETON HALL	11/17/14	*	32	6-15	.400	6-11	.545	1-2	.500	2	7	9	7.0	4	2	5	1	0		13.5
at Mississippi State	11/20/14	*	31	3-10	.300	0-3	.000	1-1	1.000	4	1	5	6.3	5	1	3	0	2		11.3
EVANSVILLE	11/26/14	*	15	3-8	.375	2-6	.333	1-2	.500	2	7	9	7.0	3	0	1	1	0	9	10.8
FAIRFIELD	11/29/14	*	23	3-11	.273	3-8	.375	1-2	.500	2	2	4	6.4	1	0	1	1	2	10	10.6
at Fairleigh Dickinson	12/3/14	*	19	1-2	.500	0-0	.000	2-4	.500	1	3	4	6.0	5	1	2	0	1	4	9.5
COPPIN STATE	12/6/14	*	20	5-12	.417	1-4	.250	0-1	.000	1	3	4	5.7	3	2	3	0	1	11	9.7
DUQUESNE	12/10/14	*	16	1-4	.250	0-3	.000	1-2	.500	0	2	2	5.3	4	2	2	1	1	3	8.9
IPFW	12/13/14	*	24	4-6	.667	1-3	.333	4-4	1.000	1	2	3	5.0	2	1	0	0	1	13	9.3
vs Marshall	12/20/14	*	25	2-11	.182	0-6	.000	0-0	.000	3	11	14	5.9	1	1	4	0	1	4	8.8
at Ohio State	12/22/14	*	24	1-12	.083	1-8	.125	0-2	.000	2	3	5	5.8	4	0	4	0	1	3	8.3
SAINT FRANCIS	12/29/14	*	20	10-15	.667	2-4	.500	1-3	.333	4	4	8	6.0	3	1	3	0	0	23	9.5
at OKLAHOMA	1/4/15	*	13	0-4	.000	0-2	.000	0-0	.000	1	4	5	5.9	4	1	5	1	1	0	8.8
at Texas	1/7/15	*	19	4-11	.364	2-8	.250	0-0	.000	0	4	4	5.8	4	0	4	0	0	10	8.9
BAYLOR	1/10/15	*	15	2-8	.250	0-2	.000	0-0	.000	1	2	3	5.6	2	1	1	0	0	4	8.5
TEXAS TECH	1/14/15	*	15	2-9	.222	1-5	.200	0-0	.000	3	1	4	5.5	0	1	3	1	1	5	8.3
at Oklahoma State	1/17/15		6	0-1	.000	0-1	.000	0-0	.000	0	1	1	5.2	0	0	2	0	0	0	7.8
KANSAS STATE	1/21/15		9	0-1	.000	0-1	.000	1-2	.500	0	0	0	4.9	0	2	1	0	0	1	7.4
at Kansas	1/24/15		8	2-4	.500	1-2	.500	0-0	.000	0	1	1	4.7	2	0	0	0	0	5	7.3
at Texas Tech	1/28/15		13	1-5	.200	0-2	.000	1-2	.500	1	5	6	4.8	2	1	1	1	1	3	7.1
OKLAHOMA	2/1/15		14	2-6	.333	1-4	.250	1-2	.500	1	4	5	4.8	2	0	5	0	0	6	7.0
TCU	2/4/15		2	0-0	.000	0-0	.000	0-0	.000	0	1	1	4.6	0	0	0	0	0	0	6.7
at Iowa State	2/7/15		7	1-6	.167	1-4	.250	0-0	.000	0	3	3	4.6	3	1	0	1	0	3	6.6
KANSAS	2/10/15		6	1-2	.500	1-1	1.000	0-0	.000	0	0	0	4.4	0	0	0	1	0	3	6.4
at Baylor	2/15/15		17	6-10	.600	3-5	.600	1-3	.333	1	2	3	4.3	1	1	0	1	0	16	6.8
OKLAHOMA STATE	2/18/15	*	12	2-6	.333	1-5	.200	0-0	.000	1	3	4	4.3	0	0	6	0	1	5	6.7
IOWA STATE	2/21/15		24	3-10	.300	2-7	.286	2-3	.667	2	4	6	4.4	1	2	3	1	0	10	6.9
at TCU	2/24/15		22	4-13	.308	3-9	.333	0-0	.000	2	4	6	4.4	1	2	1	3	2	11	7.0
TEXAS	3/1/15		11	2-6	.333	2-6	.333	0-0	.000	1	2	3	4.4	2	1	1	0	0	6	7.0
at Kansas State	3/3/15		8	2-7	.286	0-3	.000	1-1	1.000	1	1	2	4.3	2	0	1	0	0	5	6.9
vs Texas Tech	3/6/15		21	3-7	.429	1-2	.500	0-0	.000	2	6	8	4.4	2	0	2	1	2	7	6.9
vs oklahoma	3/7/15		11	2-5	.400	2-4	.500	0-2	.000	1	1	2	4.3	2	0	0	1	0	6	6.9
BUFFALO	3/19/15		26	7-11	.636	5-7	.714	1-1	1.000	3	1	4	4.3	1	2	3	1	1	20	7.3
HAMPTON	3/24/15		17	1-6	.167	0-3	.000	0-0	.000	0	3	3	4.3	1	0	0	1	2	2	7.1
DUQUESNE	3/26/15		20	6-14	.429	3-7	.429	0-0	.000	4	2	6	4.3	2	1	1	0	1	15	7.3
VILLANOVA	3/29/15		1	0-0	.000	0-0	.000	0-0	.000	0	0	0	4.2	0	0	1	0	0	0	7.1
TEMPLE	4/1/15		13	1-5	.200	1-2	.500	0-0	.000	1	3	4	4.2	2	1	2	0	0	3	7.0
UCLA	4/4/15		11	1-6	.167	0-3	.000	0-0	.000	0	1	1	4.1	0	0	0	0	0	2	6.9
Totals		17	618	96-277	.347	47-157	.299	23-45	.511	50	107	157	4.1	75	29	76	19	22	262	6.9
Games played: 38							Re	bounds/	game: 4.	1										
Minutes/game: 16.3								sists/gar	~											
Points/game: 6.9								~	game: 2.0	5										
FG Pct: 34 7									over ratio											

FG Pct: 34.7 3FG Pct: 29.9 FT Pct: 51.1

Assist/turnover ratio: 0.4 Steals/game: 0.6 Blocks/game: 0.5

### **Teana Muldrow's Conference Statistical Totals**

			Total		3-Point		F-Throw	s	Rebounds										Scori	ng
Season	gp-gs	min/avg	fg-fga	pct	fg-fga	pct	ft-fta	pct	off	def	tot	avg	pf	fo	ast	to	blk	sti	pts	avg
2014-15	18-5	221/12.3	34-109	.312	18-67	.269	7-13	.538	15	42	57	3.2	26	0	13	34	10	6	93	5.2
TOTAL	18-5	221/12.3	34-109	.312	18-67	.269	7-13	.538	15	42	57	3.2	26	0	13	34	10	6	93	5.2

### **Teana Muldrow's Career Statistical Totals**

		1	Total		3-Point		F-Throw	s		Rebo	ounds								Scori	ng
Season	gp-gs	min/avg	fg-fga	pct	fg-fga	pct	ft-fta	pct	off	def	tot	avg	pf	fo	ast	to	blk	stl	pts	avg
2014-15	38-17	618/16.3	96-277	.347	47-157	.299	23-45	.511	50	107	157	4.1	75	2	29	76	19	22	262	6.9
TOTAL	38-17	618/16.3	96-277	.347	47-157	.299	23-45	.511	50	107	157	4.1	75	2	29	76	19	22	262	6.9

### **Muldrow's Season Highs**

g
Points
Minutes
FGM 10, vs. SFU (12/29/14)
FGA 15, 2x, vs. SFU (12/29/14)
FG%66.7, 2x, vs. SFU (12/29/14)
3FGM6, vs. Seton Hall (11/17/14)
3FGA11, vs. Seton Hall (11/17/14)
3FG%100.0, vs. Kansas (2/10/15)
FTM
FTA 6, vs. EKU (11/15/14)
FT%100.0, 3x, last vs. Buffalo (3/19/15)
Rebounds14, vs. Marshall (12/20/14)
Assists
Turnovers
Blocks
Steals2, 5x, last vs. Hampton (3/24/15)

### Muldrow's Career Highs

Points
Minutes
FGM 10, vs. SFU (12/29/14)
FGA 15, 2x, vs. SFU (12/29/14)
FG%66.7, 2x, vs. SFU (12/29/14)
3FGM6, vs. Seton Hall (11/17/14)
3FGA11, vs. Seton Hall (11/17/14)
3FG%100.0, vs. Kansas (2/10/15)
FTM
FTA 6, vs. EKU (11/15/14)
FT%100.0, 3x, last vs. Buffalo (3/19/15)
Rebounds14, vs. Marshall (12/20/14)
Assists
Turnovers 6, vs. Oklahoma (2/1/15)
Blocks
Steals

#### Muldrow's 20-Point Games

23	vs. Saint Francis (12/29/14)
20	vs. Buffalo (3/19/15)



## #0 DOMINIQUE SIMPSON

Guard • 5-8 • Fr. • Orlando, Fla. • Jones

Major: Engineering • Big 12 Commissioner's Honor Roll

**2014-15 Season Highlights:** Finished freshman campaign with 25 rebounds, 23 points, nine assists and four steals in 16 games and 115 minutes played...Hit a trey and pulled in three rebounds during her collegiate debut versus Eastern Kentucky (Nov. 15)...Dished out two assists and pulled in two rebounds at Mississippi State (Nov. 20)...Collected a season-high five rebounds and scored a bucket against Evansville (Nov. 26)...Scored a personal-best five points, going 2-for-2 from the field at Fairleigh Dickinson (Dec. 3)...Hit a pair of free throws and blocked a shot against Saint Francis...Matched a career-high with 5 points in the win over Buffalo (March 19)...Missed the remainder of the Postseason WNIT Tournament due to injury.

### Dominique Simpson's 2014-15 Game-By-Game

				Tot	al	3-Poin	ters	Free th	rows		Rebou	nds								
Opponent	Date	gs	min	fg-fga	pct	3fg-fga	pct	ft-fta	pct	off	def	tot	avg	pf	a	t/o	blk	sti	pts	avg
EASTERN KENTUCKY	11/15/14		13	1-3	.333	1-2	.500	0-1	.000	2	1	3	3.0	1	2	0	0	1	3	3.0
SETON HALL	11/17/14		14	1-6	.167	0-1	.000	0-0	.000	0	1	1	2.0	0	1	1	0	1	2	2.5
at Mississippi State	11/20/14		15	1-5	.200	0-1	.000	0-0	.000	0	2	2	2.0	1	2	2	0	0	2	2.3
EVANSVILLE	11/26/14		9	1-4	.250	0-1	.000	0-1	.000	1	4	5	2.8	0	0	3	0	0	2	2.3
FAIRFIELD	11/29/14		1	0-0	.000	0-0	.000	0-0	.000	0	0	0	2.2	0	0	1	0	0	0	1.8
at Fairleigh Dickinson	12/3/14		12	2-2	1.000	1-1	1.000	0-0	.000	0	0	0	1.8	0	0	0	0	0	5	2.3
COPPIN STATE	12/6/14		8	0-2	.000	0-1	.000	0-0	.000	1	1	2	1.9	2	0	2	0	1	0	2.0
DUQUESNE	12/10/14		7	1-2	.500	0-0	.000	0-0	.000	1	0	1	1.8	0	1	1	0	0	2	2.0
IPFW	12/13/14		6	0-4	.000	0-1	.000	0-0	.000	0	3	3	1.9	2	1	0	0	0	0	1.8
vs Marshall	12/20/14		3	0-0	.000	0-0	.000	0-0	.000	0	1	1	1.8	0	0	0	0	0	0	1.6
at Ohio State	12/22/14		7	0-2	.000	0-0	.000	0-2	.000	0	1	1	1.7	0	0	3	0	0	0	1.5
SAINT FRANCIS	12/29/14		10	0-1	.000	0-0	.000	2-4	.500	0	3	3	1.8	1	2	2	1	1	2	1.5
at OKLAHOMA	1/4/15		2	0-0	.000	0-0	.000	0-0	.000	0	1	1	1.8	1	0	0	0	0	0	1.4
TCU	2/4/15		2	0-0	.000	0-0	.000	0-0	.000	0	0	0	1.6	0	0	1	0	0	0	1.3
IOWA STATE	2/21/15		1	0-1	.000	0-1	.000	0-0	.000	0	0	0	1.5	0	0	0	0	0	0	1.2
BUFFALO	3/19/15		5	1-3	.333	0-1	.000	3-4	.750	1	1	2	1.6	1	0	3	0	0	5	1.4
Totals		0	115	8-35	.229	2-10	.200	5-12	.417	6	19	25	1.6	9	9	19	1	4	23	1.4

Games played: 16 Minutes/game: 7.2 Points/game: 1.4 FG Pct: 22.9 3FG Pct: 20.0 FT Pct: 41.7 Rebounds/game: 1.6 Assists/game: 0.6 Turnovers/game: 1.2 Assist/turnover ratio: 0.5 Steals/game: 0.3 Blocks/game: 0.1

### **Simpson's Season Highs**

Points
Minutes 15, at Mississippi State (11/20/14)
FGM2, at FDU (12/3/14)
FGA5, at Mississippi State (11/20/14)
FG%100.0, at FDU (12/3/14)
3FGM1, 2x, last vs. FDU (12/3/14)
3FGA
3FG%100.0, at FDU (12/3/14)
FTM3, vs. Buffalo (3/19/15)
FTA4, vs. SFU (12/29/14)
FT%75.0%, vs. Buffalo (3/19/15)
Rebounds5, vs. Evansville (11/26/14)
Assists
Turnovers
Blocks1, vs. SFU (12/29/14)
Steals1, 4x, last vs.vs. SFU (12/29/14)
, , , , , , , , , , , , , , , , , , , ,

### Simpson's Career Highs

Points5, 2x, last vs. Buffalo (3/19/15)
Minutes 15, at Mississippi State (11/20/14)
FGM2, at FDU (12/3/14)
FGA5, at Mississippi State (11/20/14)
FG% 100.0, at FDU (12/3/14)
3FGM1, 2x, last vs. FDU (12/3/14)
3FGA 2, vs. EKU (11/15/14)
3FG% 100.0, at FDU (12/3/14)
FTM3, vs. Buffalo (3/19/15)
FTA4, vs. SFU (12/29/14)
FT%75.0%, vs. Buffalo (3/19/15)
Rebounds5, vs. Evansville (11/26/14)
Assists2, 3x, last vs. SFU (12/29/14)
Turnovers
Blocks1, vs. SFU (12/29/14)
Steals1, 4x, last vs.vs. SFU (12/29/14)

### **Dominique Simpson's Conference Statistical Totals**

			Total		3-Point	:	F-Throw	s		Rebo	unds								Scori	ng
Season	gp-gs	min/avg	fg-fga	pct	fg-fga	pct	ft-fta	pct	off	def	tot	avg	pf	fo	ast	to	blk	stl	pts	avg
2014-15	3-0	5/1.7	0-1	.000	0-1	.000	0-0	.000	0	1	1	0.3	1	0	0	1	0	0	0	0.0
TOTAL	3-0	5/1.7	0-1	.000	0-1	.000	0-0	.000	0	1	1	0.3	1	0	0	1	0	0	0	0.0

### **Dominique Simpson's Career Statistical Totals**

			Total		3-Point		F-Throw:	s		Rebo	unds								Scori	ng
Season	gp-gs	min/avg	fg-fga	pct	fg-fga	pct	ft-fta	pct	off	def	tot	avg	pf	fo	ast	to	blk	sti	pts	avg
2014-15	16-0	115/7.2	8-35	.229	2-10	.200	5-12	.417	6	19	25	1.6	9	0	9	19	1	4	23	1.4
TOTAL	16-0	115/7.2	8-35	.229	2-10	.200	5-12	.417	6	19	25	1.6	9	0	9	19	1	4	23	1.4



## #22 LINDA STEPNEY

Guard • 5-7 • Sr. • Norfolk, Va. • Lake Taylor

Earned Degree in May 2015: Criminology • Big 12 Commissioner's Honor Roll • Academic All-Big 12

**2014-15 Season Highlights:** Academic All-Big 12 Second Team...Paced West Virginia with 175 assists and finished the year with 242 points, 157 rebounds, 69 made field goals, 24 made three-pointers, 52 steals and 10 blocks in 38 games and 1,312 minutes played... Ranked second in the Big 12 with a 2.97 assist/turnover ratio, third with 35.1 minutes played per game, fourth with 4.6 assists per game and 15th with 1.4 steals per game...Finished the year seventh nationally with a 2.97 assist/turnover ratio and 61st with 4.6 assists per game...Boasted 11 double-figure scoring affairs in her final season...Our of six players to have played in a school-record 38 games in a season...Joins Averee Fields and Bria Holmes as the all-time single-season record holder with 38 starts...Logged 1,312 minutes for fourth-most in a season at West Virginia...Her 175 assists sit 10th in a single-season...Completed her career 661 points, 457 assists, 346 rebounds, 197 field goals, 123 steals, 57 three-pointers and 26 blocks in 137 games and 3,530 minutes played

### Linda Stepney's 2014-15 Game-By-Game

				Tota	al	3-Poin	ters	Free th	rows		Rebou	inds								
Opponent	Date	gs	min	fg-fga	pct	3fg-fga	pct	ft-fta	pct	off	def	tot	avg	pf	a	t/o	blk	stl	pts	avg
EASTERN KENTUCKY	11/15/14	•	36	5-7	.714	0-2	.000	3-5	.600	1	6	7	7.0	3	2	1	0	0	13	13.0
SETON HALL	11/17/14		34	2-6	.333	1-3	.333	1-2	.500	1	5	6	6.5	4	9	0	0	0	6	9.5
at Mississippi State	11/20/14		26	2-6	.333	0-1	.000	0-0	.000	0	3	3	5.3	2	5	4	1	0	4	7.7
EVANSVILLE	11/26/14		35	1-1	1.000	1-1	1.000	0-0	.000	0	6	6	5.5	1	5	2	0	1	3	6.5
FAIRFIELD	11/29/14	•	39	1-3	.333	0-1	.000	1-2	.500	2	2	4	5.2	3	10	2	1	2	3	5.8
at Fairleigh Dickinson	12/3/14	*	29	4-7	.571	0-1	.000	5-11	.455	0	0	0	4.3	2	2	2	0	2	13	7.0
COPPIN STATE	12/6/14	•	33	1-3	.333	0-1	.000	6-6	1.000	2	4	6	4.6	0	7	1	0	4	8	7.1
DUQUESNE	12/10/14	*	33	1-5	.200	0-0	.000	6-6	1.000	0	6	6	4.8	4	5	2	1	1	8	7.3
IPFW	12/13/14		33	4-8	.500	2-2	1.000	3-5	.600	0	2	2	4.4	3	11	0	0	3	13	7.9
vs Marshall	12/20/14	*	37	3-6	.500	0-2	.000	0-0	.000	1	3	4	4.4	2	7	3	0	2	6	7.7
at Ohio State	12/22/14		33	2-5	.400	0-0	.000	4-6	.667	1	5	6	4.5	5	2	3	0	0	8	7.7
SAINT FRANCIS	12/29/14	*	30	1-4	.250	1-2	.500	0-0	.000	1	5	6	4.7	0	12	0	0	1	3	7.3
at OKLAHOMA	1/4/15	*	40	2-7	.286	0-2	.000	0-1	.000	2	3	5	4.7	0	3	4	0	2	4	7.1
at Texas	1/7/15	*	40	0-5	.000	0-2	.000	1-2	.500	2	3	5	4.7	2	3	1	0	3	1	6.6
BAYLOR	1/10/15	*	40	4-9	.444	2-4	.500	0-1	.000	0	2	2	4.5	1	6	2	0	1	10	6.9
TEXAS TECH	1/14/15	*	39	1-8	.125	0-4	.000	0-0	.000	1	5	6	4.6	3	4	1	0	0	2	6.6
at Oklahoma State	1/17/15	*	34	2-3	.667	2-3	.667	9-10	.900	1	5	6	4.7	2	5	2	0	0	15	7.1
KANSAS STATE	1/21/15	*	30	0-1	.000	0-1	.000	0-0	.000	1	1	2	4.6	1	2	0	1	1	0	6.7
at Kansas	1/24/15	*	33	1-2	.500	0-0	.000	2-2	1.000	0	2	2	4.4	2	2	2	0	4	4	6.5
at Texas Tech	1/28/15	*	38	5-9	.556	3-5	.600	3-3	1.000	1	3	4	4.4	3	3	2	0	2	16	7.0
OKLAHOMA	2/1/15	*	35	1-3	.333	0-1	.000	7-8	.875	1	2	3	4.3	3	2	1	0	1	9	7.1
TCU	2/4/15	*	26	0-2	.000	0-0	.000	0-1	.000	0	3	3	4.3	4	1	2	1	1	0	6.8
at Iowa State	2/7/15	*	30	1-6	.167	1-5	.200	0-0	.000	1	5	6	4.3	3	2	1	0	0	3	6.6
KANSAS	2/10/15	*	37	0-2	.000	0-0	.000	3-4	.750	0	7	7	4.5	1	3	1	0	0	3	6.5
at Baylor	2/15/15	*	39	0-4	.000	0-2	.000	0-0	.000	2	0	2	4.4	1	5	3	0	1	0	6.2
OKLAHOMA STATE	2/18/15	*	40	1-3	.333	0-0	.000	2-2	1.000	0	6	6	4.4	1	1	3	0	1	4	6.1
IOWA STATE	2/21/15	٠	32	4-9	.444	3-5	.600	3-4	.750	2	2	4	4.4	4	6	0	1	2	14	6.4
at TCU	2/24/15	٠	21	1-3	.333	0-2	.000	0-0	.000	0	2	2	4.3	4	5	0	1	1	2	6.3
TEXAS	3/1/15	٠	43	3-6	.500	1-4	.250	4-4	1.000	0	2	2	4.2	1	7	2	0	2	11	6.4
at Kansas State	3/3/15	٠	32	1-4	.250	1-2	.500	2-2	1.000	2	1	3	4.2	3	6	1	0	1	5	6.4
vs Texas Tech	3/6/15	٠	37	1-4	.250	0-1	.000	0-0	.000	0	7	7	4.3	2	7	1	0	3	2	6.2
vs oklahoma	3/7/15	٠	38	2-5	.400	1-3	.333	0-0	.000	0	1	1	4.2	2	6	1	1	2	5	6.2
BUFFALO	3/19/15	٠	29	0-4	.000	0-1	.000	0-0	.000	0	3	3	4.2	1	5	1	0	0	0	6.0
HAMPTON	3/24/15	*	34	4-7	.571	2-3	.667	4-4	1.000	0	4	4	4.1	3	1	4	0	0	14	6.2
DUQUESNE	3/26/15	٠	35	0-4	.000	0-1	.000	0-0	.000	0	5	5	4.2	2	7	1	0	0	0	6.1
VILLANOVA	3/29/15	*	43	3-8	.375	1-2	.500	4-4	1.000	0	4	4	4.2	3	4	2	0	4	11	6.2
TEMPLE	4/1/15	٠	41	2-3	.667	0-0	.000	5-6	.833	2	2	4	4.2	4	1	0	2	1	9	6.3
UCLA	4/4/15	*	28	3-6	.500	2-2	1.000	2-2	1.000	0	3	3	4.1	2	1	1	0	3	10	6.4
Totals		38	1312	69-188	.367	24-71	.338	80-103	.777	27	130	157	4.1	87	175	59	10	52	242	6.4
Games played: 38							R	ebounds/	game: 4.	1										
Minutes/game: 34.5								ssists/gar	~											
Points/game: 6.4									game: 1.0	5										
FG Pct: 36.7									over ratio											
250 Det 22.0							7.													

### Linda Stepney's Conference Statistical Totals

3FG Pct: 33.8

FT Pct: 77.7

		1	Total		3-Point		F-Throw	s	Rebounds									Scori	ng	
Season	gp-gs	min/avg	fg-fga	pct	fg-fga	pct	ft-fta	pct	off	def	tot	avg	pf	fo	ast	to	bik	sti	pts	avg
2011-12	16-16	334/20.9	19-55	.345	10-15	.667	24-32	.750	4	25	29	1.8	39	0	43	39	0	12	72	4.5
2012-13	18-18	433/24.1	18-72	.250	3-18	.167	13-18	.722	7	42	49	2.7	49	3	42	30	9	9	52	2.9
2013-14	18-17	458/25.4	28-80	.350	7-23	.304	28-39	.718	7	54	61	3.4	47	0	55	20	3	10	91	5.1
2014-15	18-18	629/34.9	27-86	.314	13-42	.310	36-44	.818	16	54	70	3.9	39	0	66	28	4	23	103	5.7
TOTAL	70-69	1854/26.5	92-293	.314	33-98	.337	101-133	.759	34	175	209	3.0	174	3	206	117	16	54	318	4.5

Steals/game: 1.4

Blocks/game: 0.3

### Linda Stepney's Career Statistical Totals

			Total		3-Point		F-Throw	Rebounds										Scori	ng	
Season	gp-gs	min/avg	fg-fga	pct	fg-fga	pct	ft-fta	pct	off	def	tot	avg	pf	fo	ast	to	blk	stl	pts	avg
2011-12	33-28	662/20.1	42-122	.344	13-27	.481	49-66	.742	15	57	72	2.2	71	0	89	64	2	28	146	4.4
2012-13	31-31	718/23.2	33-112	.295	7-29	.241	21-32	.656	10	63	73	2.4	80	4	86	54	9	20	94	3.0
2013-14	35-34	838/23.9	53-128	.414	13-39	.333	60-79	.759	20	96	116	3.3	93	2	107	41	5	23	179	5.1
2014-15	38-38	1312/34.5	69-188	.367	24-71	.338	80-103	.777	27	130	157	4.1	87	1	175	59	10	52	242	6.4
TOTAL	137-131	3530/25.8	197-550	.358	57-166	.343	210-280	.750	72	346	418	3.1	331	7	457	218	26	123	661	4.8

### **Stepney's Season Highs**

Points
Minutes43, 2x, last vs. Villanova (3/29/15)
FGM5, 2x, last at Texas Tech (1/28/15)
FGA
FG% 100.0, vs. Evansville (11/26/14)
3FGM
3FGA 4, 2x, last vs. Texas Tech (1/14/15)
3FG% 100.0, 3x, last vs. UCLA (4/4/14)
FTM9, at Oklahoma State (1/17/15)
FTA 11, at FDU (12/3/14)
FT%100.0, 10x, last vs. UCLA (4/4/15)
Rebounds 7, 3x, last vs. Texas Tech (3/6/15)
Assists 12, vs. SFU (12/29/14)
Turnovers 4, 3x, last vs. Hampton (3/24/15)
Blocks2 vs. Temple (4/1/15)
Steals

### **Stepney's Career Highs**

Points17 vs. Oklahoma (1/18/14)
Minutes43, 2x, last vs. Villanova (3/29/15)
FGM5, 3x, last at Texas Tech (1/28/15)
FGA
FG% 100.0%, 10x, last vs. Evansville (11/26/14)
3FGM 3, 5x, last vs. Iowa State (2/21/15)
3FGA 4, 3x, last vs. Texas Tech (1/14/15)
3FG%100.0, 18x, last vs. UCLA (4/4/15)
FTM10 vs. Oklahoma (1/18/14)
FTA 11, at FDU (12/3/14)
FT%100.0, 24x, last vs. UCLA (4/4/15)
Rebounds8 vs. TCU (2/16/14)
Assists 12, vs. SFU (12/29/14)
Turnovers 5, 4x, last at Texas Tech (2/6/13)
Blocks
Steals

### **Stepney's Double-Doubles**

13 pts, 11 asts .....vs. IPFW (12/13/14)



## #B TYARA WARREN

Guard • 5-9 • Fr. • Plano, Texas • Plano

Major: Social Work • Big 12 Commissioner's Honor Roll

**2014-15 Season Highlights:** Finished her freshman year with 44 points, 33 rebounds, 15 field goals, 10 three-pointers, 11 steals and eight assists in 18 games and 179 minutes played...Hit a triple and pulled in a rebound in her collegiate debut vs. Eastern Kentucky (Nov. 15) Posted four points in 18 minutes vs. Coppin State (Dec. 6)...Blocked a shot, recorded a steal and grabbed three boards vs. IPFW (Dec. 13) Tallied a career-best four field goals, including two triples, for 10 points against Marshall (Dec. 20)...Netted seven points vs. Saint Francis (Dec. 29)...Matched career-highs with 10 points and two triples, while setting a new personal-best four steals at Oklahoma (Jan. 4)...Tied a season-high with two assists vs. Baylor (Jan. 10)...Last saw action at Iowa State on Feb. 7.

### Tyara Warren's 2014-15 Game-By-Game

				Tota	i I	3-Poin	tore	Free th	rows		Rebou	nde	1							
Opponent	Date	as	min	fg-fga	pct	3fg-fga	pct	ft-fta	DCt	off	def	tot	avo	pf	a	t/o	bik	sti	pts	avg
EASTERN KENTUCKY	11/15/14		6	1-3	.333	1-1	1.000	0-0	.000	0	1	1	1.0	0	0	1	0	0	3	3.0
at Mississippi State	11/20/14		3	0-0	.000	0-0	.000	0-0	.000	0	0	0	0.5	2	0	0	0	0	0	1.5
EVANSVILLE	11/26/14		12	0-4	.000	0-2	.000	1-4	.250	3	3	6	2.3	3	0	1	0	2	1	1.3
FAIRFIELD	11/29/14		3	0-2	.000	0-0	.000	0-0	.000	0	0	0	1.8	1	0	0	0	0	0	1.0
at Fairleigh Dickinson	12/3/14		11	1-3	.333	1-1	1.000	0-0	.000	1	1	2	1.8	2	0	1	0	0	3	1.4
COPPIN STATE	12/6/14		18	1-5	.200	1-2	.500	1-2	.500	0	2	2	1.8	2	1	1	0	1	4	1.8
DUQUESNE	12/10/14		10	1-3	.333	1-1	1.000	0-0	.000	3	0	3	2.0	0	0	0	0	1	3	2.0
IPFW	12/13/14		13	0-1	.000	0-0	.000	0-0	.000	1	2	3	2.1	3	0	2	1	1	0	1.8
vs Marshall	12/20/14		11	4-7	.571	2-3	.667	0-0	.000	0	3	3	2.2	0	2	0	0	0	10	2.7
at Ohio State	12/22/14		9	0-3	.000	0-2	.000	0-0	.000	1	0	1	2.1	1	0	1	0	1	0	2.4
SAINT FRANCIS	12/29/14		17	3-7	.429	1-3	.333	0-0	.000	0	2	2	2.1	3	1	2	0	1	7	2.8
at OKLAHOMA	1/4/15		24	3-8	.375	2-4	.500	2-5	.400	1	1	2	2.1	3	1	2	0	4	10	3.4
at Texas	1/7/15		10	0-3	.000	0-1	.000	0-0	.000	1	2	3	2.2	1	0	2	0	0	0	3.2
BAYLOR	1/10/15		16	0-2	.000	0-2	.000	0-0	.000	1	1	2	2.1	2	2	0	0	0	0	2.9
TEXAS TECH	1/14/15		7	0-4	.000	0-1	.000	0-0	.000	1	0	1	2.1	0	0	1	0	0	0	2.7
KANSAS STATE	1/21/15		1	0-0	.000	0-0	.000	0-0	.000	0	1	1	2.0	0	0	0	0	0	0	2.6
at Texas Tech	1/28/15		6	1-2	.500	1-1	1.000	0-0	.000	0	1	1	1.9	1	1	1	0	0	3	2.6
at Iowa State	2/7/15		2	0-1	.000	0-1	.000	0-0	.000	0	0	0	1.8	0	0	0	0	0	0	2.4
Totals		0	179	15-58	.259	10-25	.400	4-11	.364	13	20	33	1.8	24	8	15	1	11	44	2.4

Games played: 18 Minutes/game: 9.9 Points/game: 2.4 FG Pct: 25.9 3FG Pct: 40.0 FT Pct: 36.4 Rebounds/game: 1.8 Assists/game: 0.4 Turnovers/game: 0.8 Assist/turnover ratio: 0.5 Steals/game: 0.6 Blocks/game: 0.1

### Warren's Season Highs

Points10, 2x, last at Oklahoma (1/4/15)
Minutes
FGM4, vs. Marshall (12/20/14)
FGA7, 2x, last vs. SFU (12/29/14)
FG%57.1, vs. Marshall (12/20/14)
3FGM2, 2x, at Oklahoma (1/4/15)
3FGA4, at Oklahoma (1/4/15)
3FG% 100.0%, 4x, last at Texas Tech (1/28/15)
FTM2, at Oklahoma (1/4/15)
FTA
FT% 50.0%, vs. Coppin State (12/6/14)
Rebounds6, vs. Evansville (11/26/14)
Assists 2, 2x, last vs. Baylor (1/0/15)
Turnovers
Blocks1, vs . IPFW (12/13/14)
Steals

### Warren's Career Highs

Points10, 2x, last at Oklahoma (1/4/15)
Minutes 24, at Oklahoma (1/4/15)
FGM4, vs. Marshall (12/20/14)
FGA7, 2x, last vs. SFU (12/29/14)
FG%57.1, vs. Marshall (12/20/14)
3FGM2, 2x, at Oklahoma (1/4/15)
3FGA4, at Oklahoma (1/4/15)
3FG% 100.0%, 4x, last at Texas Tech (1/28/15)
FTM2, at Oklahoma (1/4/15)
FTA5, at Oklahoma (1/4/15)
FT% 50.0%, vs. Coppin State (12/6/14)
Rebounds6, vs. Evansville (11/26/14)
Assists 2, 2x, last vs. Baylor (1/0/15)
Turnovers 2, 4x, last at Texas (1/7/15)
Blocks 1, vs . IPFW (12/13/14)
Steals4, at Oklahoma (1/4/15)

### Tyara Warren's Conference Statistical Totals

			Total		3-Point		F-Throw:	s	Rebounds		Rebounds			Rebounds									Scori	ng
Season	gp-gs	min/avg	fg-fga	pct	fg-fga	pct	ft-fta	pct	off	def	tot	avg	pf	fo	ast	to	blk	stl	pts	avg				
2014-15	7-0	66/9.4	4-20	.200	3-10	.300	2-5	.400	4	6	10	1.4	7	0	4	6	0	4	13	1.9				
TOTAL	7-0	66/9.4	4-20	.200	3-10	.300	2-5	.400	4	6	10	1.4	7	0	4	6	0	4	13	1.9				

### **Tyara Warren's Career Statistical Totals**

			Total	[	3-Point		F-Throws			Rebounds						Scoring				
Season	gp-gs	min/avg	fg-fga	pct	fg-fga	pct	ft-fta	pct	off	def	tot	avg	pf	fo	ast	to	blk	stl	pts	avg
2014-15	18-0	179/9.9		.259		.400	4-11	.364	13	20	33	1.8	24	0	8	15	1	11		2.4
TOTAL	18-0	179/9.9	15-58	.259	10-25	.400	4-11	.364	13	20	33	1.8	24	0	8	15	1	11	44	2.4

## 2014-15 WWU PHOTO ROSTER



























