

BASKETBALL

WVU ATHLETIC COMMUNICATIONS PO Box 877 | Morgantown, WV 26507-0877 304.293.2821

WWWSPORTS.com

2016-17 Schedule/Results

		-	
Date	Opponent	Television	Time/Results
N11	Mount St. Mary's	ROOT SPORTS	W/87-59
N14	Mississippi Valley State	ROOT SPORTS	W/107-66
N20	New Hampshire &	ROOT SPORTS	W/100-41
N24	vs. Illinois ^	ESPNU	W/89-57
N25	vs. Temple ^	ESPN2	L/77-81
N28	Manhattan &	ROOT SPORTS	W/108-61
D3	at Virginia	ESPNU	W/66-57
D7	vs. Western Carolina #	ROOT SPORTS	7:00 p.m.
D10	VMI	ROOT SPORTS	2:00 p.m.
D17	UMKC	ROOT SPORTS	2:00 p.m.
D20	Radford	Nextar	7:00 p.m.
D23	Northern Kentucky	ROOT SPORTS	4:00 p.m.
D30	at Oklahoma State *	ESPN2	4:00 p.m.
J3	at Texas Tech *	ESPNEWS	9:15 p.m.
J7	TCU *	ESPNU	1:00 p.m.
J10	Baylor *	ESPN2	7:00 p.m.
J14	at Texas *	ESPN or ESPN2	4:00 p.m.
J18	Oklahoma *	ESPN2	7:00 p.m.
J21	at Kansas State *	ESPN2	6:00 p.m.
J24	Kansas *	ESPN2	7:00 p.m.
J28	Texas A&M \$	ESPN	Noon
J31	at Iowa State *	ESPN2	9:00 p.m.
F4	Oklahoma State *	ESPNU	5:00 p.m.
F8	at Oklahoma *	ESPN2	9:00 p.m.
F11	Kansas State *	ESPN or ESPN2	Noon
F13	at Kansas *	ESPN	9:00 p.m.
F18	Texas Tech *	ESPN or ESPN2	2:00 p.m.
F20	Texas *	ESPN	9:00 p.m.
F25	at TCU *	ESPN or ESPN2	Noon/2:00 p.m.
F27	at Baylor *	ESPNU	7:00 p.m.
M3	lowa State *	ESPN2	7:00 p.m.
M8-11	Phillips 66 Big 12 Champ.	ESPN/ESPN2/ESPN	IU TBA

& NIT Season Tip Off, Morgantown, W.Va. NIT Season Tip Off, Barclays Center, Brooklyn, N.Y.

Charleston W Va

s SEC/Big Challenge

- Big 12 Conference game
- All Times Fastern

窗 @WVUHoops

WVU Athletic Communications

Asst. Athletic Director/	CommunicationsBryan Messerly
Email	bryan.messerly@mail.wvu.edu
Phone	
Twitter	@wvusidmess/@wvuhoops
Web	WVUsports.com



big12sports.com



Game 8 - Western Carolina

DATE: Wednesday, December 7, 2016 LOCATION: Charleston Civic Center (12,500) in Charleston, W.Va. TIPOFF: 7:00 p.m. ET SERIES: West Virginia leads 1-0

TV: ROOT SPORTS (Rob King, Warren Baker & Robby Incmikoski)



RADIO: Mountaineer Sports Network from IMG (Tony Caridi & Jay Jacobs) Sirius 134, XM 201 No. 15/16 West Virginia Western Carolina **OFFICIALS:** Announced on game day Catamounts (3-5)

Mountaineers (6-1)

No. 15/16 WVU Travels to Charleston to Face Western Carolina

- West Virginia is 65-20 all-time at the Charleston Civic Center. WVU is 73-22 all-time in Charleston.
- ٠ Bob Huggins is in ninth place all-time on the NCAA Division I winningest coaches list. His record now stands at 797-322
- in his 35th season as a head coach. Huggins needs nine wins to tie Eddie Sutton for eighth place all-time. •
- Huggins is the third-winningest active Division I coach behind Mike Krzyzewski and Jim Boeheim.
- Bob Huggins has 27 20-win seasons and 16 25-win seasons in 34 seasons as a head coach.
- Bob Huggins has wins over 35 ranked teams at WVU, including 12 wins over Top 10 teams.
- WVU's win at No. 6 Virginia was its first over a Top 10 team in a true non-conference road game since winning at No. 5 Kentucky on Dec. 20, 1957.
- WVU leads the country in turnover margin (14.7), turnovers forced (25.43) and steals (13.1).
- Jevon Carter leads the Big 12 Conference in steals, while Nathan Adrian ranks second in offensive rebounds. •
- The Mountaineers forced a school record 40 turnovers against Manhattan on Nov. 28.
- All but one Mountaineer opponent has had at least 19 miscues this year, including two with more than 30. WVU has had 15 or more steals four times in 2016-17.
- This season, WVU has forced 178 turnovers and has grabbed 113 offensive rebounds in five games.
- WVU has taken 115 more shots than its opponents this season 482 to 367.
- WVU's bench has scored 30 or more in 26 of the last 34 games. This year's team is averaging 43.0 points from the bench.
- The Mountaineers' bench scored 62 points against Manhattan on Nov. 28.
- WVU led the country last year with its bench averaging 33.3 ppg.
- WVU scored 60 points in the first half against Manhattan. WVU scored 64 points in the first half against Mississippi Valley ٠ State, marking the first time in school history WVU scored 60 or more points in the first half in two games in a season.
- Esa Ahmad finished with 19 points for the second consecutive game against Manhattan. He has shot 50 percent or better • in four of the last five outings, including 75 percent in two of the last three contests.
- WVU has shot 43 percent or higher in every game this season. WVU shot 40 percent or better in 25 games last season, including eight games of 50 percent or higher.
- West Virginia is 96-26 in non-conference regular season games under Bob Huggins, including a 52-4 mark at home.
- West Virginia is 86-6 at home against non-conference teams in the last 14 years, including 67 of its last 71.
- West Virginia is 123-32 against non-conference teams in regular season games in the last 13 seasons.
- WVU has won 112 of its last 141 non-conference games and 117 of its last 147 non-league contests (includes postseason).
- West Virginia made its 27th appearance in the NCAA Championship last season, dating back to 1955.
- WVU finished in second place in the Big 12 Conference regular season and postseason tournament.
- Last season, WVU made its seventh NCAA apperance in the last nine years and ninth appearance in the last 12 seasons.
- WVU has made 12 postseason appearances in the last 13 years, including the NCAA Final Four in 2010.
- The Mountaineers have been ranked 65 weeks in the AP poll under Bob Huggins, induding 25 weeks in the AP Top 10. Huggins has had WVU ranked more weeks than any other coach in school history. Fred Schaus (1954-60) had WVU ranked for 60 weeks during his career.
- Dating back to last year, WVU has been ranked for 21 consecutive weeks in the AP poll and 38 of the last 41 weeks in the AP rankings.
- West Virginia has been ranked 85 weeks since Jan. 3, 2005 in the AP poll, and 198 weeks total in school history. •
- The Mountaineers have won 47 of their last 48 games when holding opponents to 69 points or less. .
- West Virginia has made at least one 3-point field goal in 565 consecutive games. •
 - West Virginia has allowed its opponent to shoot 50 percent or better only 54 times under Bob Huggins (318 games).
- WVU is 168-30 under Huggins when holding opponents to 69 points or less. WVU has won 57 of its last 59 and 113 of its last 124 games when holding opponents under 69 points.
- West Virginia is 56-3 under Bob Huggins when shooting 50 percent or better from the field.
- West Virginia is 160-27 under Bob Huggins when leading at halftime.
- West Virginia is 168-16 under Bob Huggins when leading by 10 or more points in a game. •
- ٠ West Virginia is 142-10 under Bob Huggins when posting a higher shooting percentage than its opponent.
 - The Mountaineers are 151-27 under Bob Huggins when scoring 70 or more points in a game.
 - West Virginia is 153-36 under Bob Huggins when outrebounding its opponent.
- WVU is 16-5 all-time on Dec. 7 and 382-159 all-time in the month of December.

Bob Huggins

- Huggins is WVU's 21st head basketball coach. .
- Huggins is a Morgantown native and a 1977 graduate of • West Virginia University.
- Huggins has won 797 games in 35 seasons as a head . coach.
- Huggins ranks third in total victories among active . Division I head coaches.
- Huggins ranks ninth among the NCAA's all time winningest coaches.
- Huggins' teams have participated in postseason play in 30 of 34 seasons, including 22 NCAA Tournaments.
- His squads have won 20 or more games in all but seven of his 34 campaigns, including 30 or more twice.
- Huggins averages 23.3 victories a season. .
- Huggins has made two NCAA Final Fours and four NCAA Elite Eight appearances.
- Huggins has been named national coach of the year six times
- Huggins' teams have finished in the Top 10 final rankings . nine times.
- Huggins has coached 12 All-Americans and 64 allconference selections.
- Huggins has coached 18 NBA draft picks, including six first . round selections and four lottery picks.
- Huggins has won 13 conference regular season titles.
- Huggins has won 10 conference tournament titles.
- Huggins has led West Virginia to seven NCAA Tournament appearances.

Year-Bv-Year

	I'uli D	<i>ioui</i>	
Year	School	Position	Record
1977-78	West Virginia	Grad. Assistant	12-16
1978-79	Ohio State (NIT)	Assistant Coach	19-12
1979-80	Ohio State (NCAA)	Assistant Coach	21-8
1980-81	Walsh College	Head Coach	14-16
1981-82	Walsh College (NAIA)	Head Coach	23-9
1982-83	Walsh College (NAIA)	Head Coach	34-1
1983-84	UCF	Assistant Coach	15-13
1984-85	Akron	Head Coach	12-14
1985-86	Akron (NCAA)	Head Coach	22-8
1986-87	Akron (NIT)	Head Coach	21-9
1987-88	Akron	Head Coach	21-7
1988-89	Akron (NIT)	Head Coach	21-8
1989-90	Cincinnati (NIT)	Head Coach	20-14
1990-91	Cincinnati (NIT)	Head Coach	18-12
1991-92	Cincinnati (NCAA)	Head Coach	29-5
1992-93	Cincinnati (NCAA)	Head Coach	27-5
1993-94	Cincinnati (NCAA)	Head Coach	22-10
1994-95	Cincinnati (NCAA)	Head Coach	23-11
1995-96	Cincinnati (NCAA)	Head Coach	28-5
1996-97	Cincinnati (NCAA)	Head Coach	26-8
1997-98	Cincinnati (NCAA)	Head Coach	27-6
1998-99	Cincinnati (NCAA)	Head Coach	27-6
1999-00	Cincinnati (NCAA)	Head Coach	29-4
2000-01	Cincinnati (NCAA)	Head Coach	25-10
2001-02	Cincinnati (NCAA)	Head Coach	31-4
2002-03	Cincinnati (NCAA)	Head Coach	17-12
2003-04	Cincinnati (NCAA)	Head Coach	25-7
2004-05	Cincinnati (NCAA)	Head Coach	25-8
2006-07	Kansas State (NIT)	Head Coach	23-12
2007-08	West Virginia (NCAA)	Head Coach	26-11
2008-09	West Virginia (NCAA)	Head Coach	23-12
2009-10	West Virginia (NCAA)	Head Coach	31-7
2010-11	West Virginia (NCAA)	Head Coach	21-12
2011-12	West Virginia (NCAA)	Head Coach	19-14
2012-13	West Virginia	Head Coach	13-19
2013-14	West Virginia (NIT)	Head Coach	17-16
2014-15	West Virginia (NCAA)	Head Coach	25-10
2015-16	West Virginia (NCAA)	Head Coach	26-9
2016-17	West Virginia	Head Coach	6-1
Overall	35th Season		797-322

Bv The Numbers

2 - Appearances in the NCAA Final Four (1992, 2010)

3 - Times earning the Ray Meyer Award as the Conference USA Coach of the Year (1997-98, 1998-99, 1999-00); also named the Conference USA Coach of the Decade

4 - Appearances in the NCAA Elite Eight (1992, 1993, 1996, 2010)

5 - Conference Players of the Year (Danny Fortson - 1996 and 1997; Kenyon Martin - 2000; Steve Logan 2001 and 2002)

6 - Times named National Coach of the Year (1991-92 - Hoop Scoop, 1992-93 - Playboy, 1997-98 - Basketball Times, 1999-2000 - The Sporting News, 2001-02 - ESPN.com, 2014-15 - Jim Phelan Award)

7 - Number of NCAA appearances at West Virginia (2008, 2009, 2010, 2011, 2012, 2015, 2016)

9 - Top-10 final poll rankings

10 - Conference tournament titles

12 - Number of All-Americans in coaching tenure (Bobby Brannan - 1998, Da'Sean Butler - 2010, Danny Fortson 1995-1997, DerMarr Johnson - 2000, Kevin Jones - 2012, Steve Logan - 2001-2002, Kenyon Martin - 1999-2000, Pete Mickeal - 2000, Ruben Patterson - 1998, Juwan Staten - 2015, Nick Van Exel - 1993, Dontonio Wingfield · 1994)

13 - Conference regular season titles

14 - Consecutive NCAA Tournament appearances at Cincinnati (1992-2005

18 - NBA Draft picks, including six first round selections and four lottery picks (Marcel Boyce - 1987; Corie Blount and Nick Van Exel - 1993; Dontonio Wingfield - 1994; Danny Fortson - 1997; Ruben Patterson - 1998; Melyin Levett - 1999; Kenyon Martin, DerMarr Johnson and Pete Mickeal - 2000; Kenny Satterfield - 2001; Steve Logan - 2002; Jason Maxiell - 2005; James White - 2006; Joe Alexander - 2008; Bill Walker - 2008; Da Sean Butler and Devin Ebanks - 2010)

22 - NCAA Tournament appearances

27 - Number of 20-win seasons in his 34 years as a head coach, including 16 seasons of 25 wins or more

30 - Postseason appearances; 22 NCAA appearances, six NIT appearances (two at Akron; two at Cincinnati; one at Kansas State; one at West Virginia) and two NAIA

64 - All-Conference selections in Division I (43 at Cincinnati; three at Akron; two at Kansas State; 16 at West Virginia)

WINNINGEST ALL-TIME DIVISION I Men's basketball coaches						
Coach Wins						
1. Mike Krzyzewski 1,051						
2. Bob Knight 902						
3. Jim Boeheim 893						
4. Dean Smith 879						
5. Adolph Rupp 876						
6. Jim Calhoun 873						
7. Jim Phelan 830						
8. Eddie Sutton 806						
9. Bob Huggins 797						
10. Roy Williams 791						
11. Lefty Driesell 786						
12. Lute Olson 780						
13. Lou Henson 779						
14. Rollie Massimino 763						
15. Ed Diddle 759						
16. Henry Iba 755						
17. Rick Pitino 752						
18. Bo Ryan 747						
19. Phog Allen 746						
20. John Chaney 741						

Milestone Wins

1 - at Oberlin (11/22/80) 50 - vs. Mercyhurst (1/6/83) 100 - vs. Tennessee Tech (2/10/86) 150 - vs. Stephen F. Austin (12/3/88) 200 - vs. Stephen F. Austin (12/3/88) 200 - vs. Aavier (1/30/91) 250 - vs. DePaul (1/30/93) 300 - at Dayton (1/26/95) 350 - vs. DePaul (2/1/97) 400 - vs. UNC Wilmington (12/30/98) 450 - vs. Youngstown State (12/20/00) 500 - vs. Jackson State (12/20/04) 600 - at Canisius (12/22/07) 650 - vs. Marquette (12/29/09) 700 - vs. Miscouri State (12/22/10)	
650 - vs. Marquette (12/29/09) 700 - vs. Missouri State (12/22/11) 750 - vs. NC State (12/20/14)	

R	School

School	Tenure	Won	Lost	Pct.	
Walsh	3 years	71	26	.732	
Akron	5 years	97	46	.678	
Cincinnati	16 years	399	127	.759	
Kansas State	1 year	23	12	.657	
West Virginia	10 years	207	111	.650	

Coaching Honors

2014-15 Season Big 12 Coach of the Year National Coach of the Year (Jim Phelan Award) West Virginia State Sportswriters Coach of the Year NABC District 8 Coach of the Year 2009-10 Season West Virginia State Sportswriters Coach of the Year Big East Tournament Champions 2008-09 Season West Virginia State Sportswriters Coach of the Year 2007-08 Season West Virginia State Sportswriters Coach of the Year 2006-07 Season USBWA District VI Coach of the Year Big 12 Coach of the Year by the Kansas City Star 2004-05 Season Conference USA Coach of the Decade 2003-04 Season Conference USA Regular Season Champions Conference USA Tournament Champions 2001-02 Season Conference USA Regular Season Champions Conference USA Tournament Champions National Coach of the Year (ESPN.com) 2000-01 Season Conference USA Regular Season Champions 1999-00 Season Conference USA Regular Season Champions Conference USA Coach of the Year Ohio College Coach of the Year National Coach of the Year (The Sporting News) 1998-99 Season Conference USA Regular Season Champions Conference USA Coach of the Year 1997-98 Season Conference USA Regular Season Champions Conference USA Tournament Champions Conference USA Coach of the Year National Coach of the Year (Basketball Times) 1996-97 Season Conference USA Regular Season Champions 1995-96 Season Conference USA Regular Season Champions Conference USA Tournament Champions Mideast Coach of the Year (Basketball Times) Ohio College Coach of the Year 1994-95 Season Great Midwest Tournament Champions 1993-94 Season Great Midwest Tournament Champions 1992-93 Season Great Midwest Conference Season Champions Great Midwest Tournament Champions Great Midwest Conference Coach of the Year National Coach of the Year (Playboy) 1991-92 Season Great Midwest Conference Season Champions Great Midwest Tournament Champions Great Midwest Conference Coach of the Year District 4 Coach of the Year (USBWA) Ohio College Coach of the Year Midwest Coach of the Year (Basketball Times) National Co-Coach of the Year (Hoop Scoop) 1989-90 Season Metro Conference Coach of the Year 1985-86 Season Ohio Valley Conference Champions Ohio Valley Coach of the Year 1984-85 Season Ohio Valley Coach of the Year 1982-83 Season Mid-Ohio Conference Champions NAIA District Champions Mid-Ohio Conference Coach of the Year NAIA District 22, NAIA Area 6 Coach of the Year

1981-82 Season

Mid-Ohio Conference Champions

Mid-Ohio Conference Coach of the Year NAIA District 22 Coach of the Year



91-59

65-56

79-69 102-77

69-56

80-54 81-60

90-53

81-52 74-65

90-52

95-43

77-54

63-62

70-68

83-69

Leads the team in scoring and rebounding

Leads the Big 12 Conference in steals (3.0 pg) Preseason All-Big 12 Honorable Mention

Had 98 assists and 53 steals off bench last year

Scored eight second half points at Virginia

Pennsylvania Class A State Player of the Year

Played for Poland in U20 European Champ.

Two-time W.Va. State Player of the Year

Career best 10 points against Manhattan

Shooting 61.3 percent from the field

Returning from ACL injury

Redshirted last season

Has started every game he has played in

Shooting 62.5 percent from the field

Career high 15 points vs. Temple

Notes

Notes

Probable Mountaineer Starters

No.	Name	Pos.	Ht.	Wt.	CI.	Statistics
11	Nathan Adrian	F	6-9	235	Sr.	13.0 ppg, 7.3 rpg
23	Esa Ahmad	F	6-8	225	So.	12.6 rpg, 4.9 rpg
45	Elijah Macon	F	6-9	240	Jr.	4.8 ppg, 2.3 rpg
2	Jevon Carter	G	6-2	200	Jr.	9.3 ppg, 3.1 rpg
4	Daxter Miles Jr.	G	6-3	200	Jr.	7.3 ppg, 1.5 rpg

Mountaineers Off The Bench						
No.	Name	Pos.	Ht.	Wt.	CI.	Statistics
0	Teyvon Myers	G	6-2	185	Sr.	9.4 ppg, 2.0 rpg
12	Tarik Phillip	G	6-3	195	Sr.	8.3 ppg, 3.1 rpg
15	Lamont West	F	6-8	215	r-Fr.	7.6 ppg, 2.4 rpg
20	Brandon Watkins	F	6-9	225	Sr.	6.7 ppg, 4.3 rpg
3	James Bolden	G	6-0	160	r-Fr.	5.0 ppg, 2.0 rpg
50	Sagaba Konate	F	6-8	250	Fr.	4.7 ppg, 3.1 rpg
25	Maciej Bender	F	6-10	240	Fr.	4.0 ppg, 1.6 rpg
14	Chase Harler	G	6-3	200	Fr.	3.2 ppg, 1.0 rpg
13	James Long	G	5-11	180	Sr.	3.2 ppg, 0.0 rpg
21	Logan Routt	F	6-11	250	r-Fr.	1.3 ppg, 1.3 rpg

Probable Western Carolina Starters

No.	Name	Pos.	Ht.	Wt.	CI.	Statistics
12	Marc Gosselin	F	6-7	205	So.	8.1 ppg, 6.1 rpg
41	Charlendez Brooks	F	6-9	240	Jr.	1.5 ppg, 2.1 rpg
1	Elijah Pughsley	G	6-1	170	So.	6.9 ppg, 2.6 rpg
5	Devin Peterson	G	6-1	175	Jr.	8.8 ppg, 2.9 rpg
11	Haboubacar Mutombo	o G	6-5	190	Jr.	12.0 ppg, 7.1 rpg

Scouting Western Carolina

- Western Carolina is 3-5 overall following a 58-53 win at Appalachian State on Saturday.
- The Catamounts also own wins over Hiwassee (87-47) and at Jackson State (58-47).
- Larry Hunter is in his 12th season at West Carolina, where his record stands at 174-192. He is 683-416 in 36 years as a head coach.

Series Record Against Western Carolina

- This will be the second meeting between West Virginia and Western Carolina.
- The only other meeting took place on Dec. 18, 2002, an 82-55 WVU win in Morgantown.
- Larry Hunter is 4-4 against West Virginia. All eight of those meetings came when Hunter was at Ohio University.
- Bob Huggins is 1-0 against Western Carolina. His Cincinnati team defeated the Catamounts, 99-72, in the season opener on Nov. 23, 1996.
- West Virginia, a member of the Southern Conference from 1950-68, is 86-11 against current members of the Southern Conference: The Citadel (8-2), East Tennessee State (2-0), Furman (24-4), UNC Greensboro (3-0), VMI (44-5), Western Carolina (1-0) and Wofford (4-0).

WVU Basketball Tradition

- This is the 108th season and 114th year overall for West Virginia basketball, which began in 1903.
- The Mountaineers own a 1,708-1,060 all-time record in intercollegiate basketball competition, ranking the Mountaineers 23rd in wins among all Division I schools.
- WVU has earned 27 NCAA berths and 16 NIT trips since 1941, and has finished in the Top 25 19 times, including an amazing nine straight years from 1955-63.
- In the past 12 years, WVU has reached the NCAA Sweet 16 in 2015, NIT First Round in 2014, NCAA Second Round in 2012, NCAA Third Round in 2011, the NCAA Final Four in 2010, made the NCAA Tournament in 2009, reached the NCAA Sweet 16 in 2008, won the NIT in 2007, reached the NCAA Sweet 16 in 2006 and made it to the NCAA Elite Eight in 2005.
- In 1958, the Mountaineers finished the regular season ranked No. 1 in both polls and in 1959, West Virginia, led by All-America guard Jerry West, lost in the NCAA finals to California.
- West Virginia has had 11 first team All-Americans, headlined by West, who went on to become one of basketball's all-time greats with the NBA's Los Angeles Lakers.
- Most recently, Juwan Staten was named to the Lute Olson All-America team in 2015, Da'Sean Butler earned All-America first team honors in 2010 by John Wooden and *Basketball Times* and Kevin Jones earned All-America first team honors in 2012 by John Wooden.
- Besides West, some of basketball's biggest names have been affiliated with the Old Gold & Blue, including former Lakers coach and general manager Fred Schaus, former NBA President of Basketball Operations Rod Thorn and former Utah Jazz broadcaster and NBA Hall of Famer "Hot Rod" Hundley.
- West Virginia has played in four different home venues: the ROTC Armory (1903-15). The Ark (1916-27). Stansbury Hall (1928-69) and the WVU Coliseum (1970-present). When the WVU Coliseum was dosed due to asbestos removal during the 1999-2000 season, WVU played home games in Charleston, Wheeling and Fairmont.

When West Virginia ...

Plays a home game: 4-0 Plays a road game: 1-0 Plays a game at a neutral site: 1-1 Plays a Big 12 game: 0-0 Plays a non-conference game: 6-1

Plays on Sunday: 1-0 Plays on Monday: 2-0 Plays on Tuesday: 0-0 Plays on Wednesday: 0-0 Plays on Thursday: 1-0 Plays on Friday: 1-1 Plays on Saturday: 1-0

Wears white uniforms: 5-1 Wears blue uniforms: 1-0 Wears gold uniforms: 0-0 Wears black uniforms: 0-0

Wins the tipoff: 3-1 Is ahead at halftime: 5-0 Is behind at halftime: 1-1 Is tied at halftime: 0-0 Plays an overtime game: 0-0 Leads by 10 or more points: 5-0 Trails by 10 or more points: 1-1 Leads entering the final minute: 0-1 Is behind entering the final minute: 0-1

Shoots 50% or better from the field: 1-0 Shoots less than 50% from the field: 5-1 Allows the opponent to shoot 50% or better: 0-0 Holds the opponent to less than 50%: 6-1 Outshoots the opponent: 5-0

Outrebounds the opponent: 3-1 Is outrebounded by the opponent: 1-0 Has the same number of rebounds as the opponent: 2-0 Outscores the opponent in bench scoring: 6-1 Is outscored by the opponent's bench: 0-0 Scores the same as the opponent's bench: 0-0

Shoots more free throws than the opponent: 5-0 Shoots fewer free throws than the opponent: 1-1 Shoots the same number of free throws as the opponent: 0-0 Commits more fouls than the opponent: 1-1 Commits fewer fouls than the opponent: 5-0 Commits the same number of fouls as the opponent: 0-0 Has more turnovers than the opponent: 0-0 Has fewer furnovers than the opponent: 6-1 Has the same number of turnovers as the opponent: 0-0

Scores less than 60 points: 0-0 Scores 60-69 points: 1-0 Scores 70-79 points: 0-1 Scores 80 or more points: 5-0 Allows the opponent less than 60 points: 4-0 Allows the opponent 60-69 points: 2-0 Allows the opponent 70-79 points: 0-0 Allows the opponent more than 80 points: 0-1

West Virginia In Its 6 Wins/1 Loss

WVU's field goal percentage: 48.4/43.3 WVU's free throw percentage: 65.6/61. WVU's 3-point field goal percentage: 37.8/40.0 WVU's rebounds/game: 27.1/18.0 WVU's rebounds/game: 40.3/38.0 WVU's rebound margin/game: +4.8/+5.0 WVU's rebound margin/game: -4.8/+5.0 WVU's unnovers/game: 9.8/16.0 WVU's points/game: 92.8/77.0 Opponent's field goal percentage: 38.4/48.1 Opponent's turnovers/game: 26.8/81.0 Opponent's turnovers/game: 26.8/81.0 Opponent's turnovers/game: 26.5/19.0

Wins are first, followed by losses



Double-Figure Scoring Games/2016-17

athan Adrian7	
evon Carter	
sa Ahmad4	
eyvon Myers3	
amont West2	
arik Phillip2	
agaba Konate1	
axter Miles Jr	
ames Long1	

Career Double-Figure Scoring Games

Daxter Miles Jr	
Jevon Carter	
Tarik Phillip	20
Nathan Adrian	
Esa Ahmad	6
Brandon Watkins	4
Elijah Macon	4
Teyvon Myers	4
Lamont West	2
Sagaba Konate	1
James Long	1

20-Point Games/2016-17

None

Nathan Adı

Career 20-Point Games

Jevon Carter	. 5
Daxter Miles Jr	
Tarik Phillip	

Double-Figure Rebounding Games/2016-17

Career Double-Figure Rebounding Games
Brandon Watkins
Elijah Macon

Double-Doubles/2016-17

Nathan Adrian

Career Double-Doubles

Brandon Watkins
Elijah Macon
Nathan Adrian

Record Book

Career WVU Wins

Player	Years	Wi
Gale Catlett	1979-2002	439
Bob Huggins	2008-	20
Francis Stadsvold	1920-33	149
Fred Schaus	1955-60	146
John Beilein	2003-07	104
George King	1961-65	102
Lee Patton	1946-50	91
Red Brown	1951-54	72
Bucky Waters	1966-69	69
Career Steals		

Player	Years	Ste
Greg Jones	1980-83	251
Damian Owens	1995-98	244
Darryl Prue	1986-89	230
Steve Berger	1987-90	214
Mike Boyd	1991-94	205
Alex Ruoff	2006-09	189
Marsalis Basey	1991-94	182
Tracy Shelton	1989-93	159
Johannes Herber	2003-06	158
J.D. Collins	2003-06	156
Da'Sean Butler	2007-10	154
Seldon Jefferson	1995-97	151
Chris Brooks	1998-91	150
Jarrod West	1995-98	148
Jevon Carter	2015-	147

Speciality Stats (per game)

	WVU	Opponent
Points off Turnovers	32.0	9.3
Second Chance Points	16.0	11.0
Points in the Paint	37.7	23.4
Fast Break Points	7.1	6.6
Bench Points	43.0	24.6

For Openers

- WVU owns a 93-15 all-time record in season openers, including a 99-9 record in home openers.
- The last time WVU dropped a season opening home game was against Robert Morris to start the 1989-90 season.

Winning Non-Conference Mark

- West Virginia has posted a winning non-conference mark for 24 consecutive seasons.
- West Virginia is 127-32 against non-conference teams in regular season games in the last 13 seasons.
- The last time WVU did not post a winning non-league record was 1990-91, when WVU went 4-4 outside of conference play.
- WVU is 96-26 in non-conference games under Bob Huggins.
- WVU has finished with one loss during non-conference play in seven different seasons. They were: 1981-82 when West Virginia went 11-1 out of the Atlantic 10, 1957-58 when WVU lost only to Duke in going 11-1, 1996-97 when the Mountainers were 7-1, losing the season opener at Minnesota, 2004-05 when WVU went 10-1 outside the Big East, 2006-07 when the Mountaineers went 12-1 with their only loss to Arkansas, 2009-10 when WVU was 11-1 with its only loss at Purdue and 2014-15 when the Mountaineers had a one point home loss to LSU, finishing 12-1.
- WVU has had one perfect non-conference regular season, 10-0, in 1997-98.

Year	n-Conference Records Since 1990 (Regular season Conference	Record
1990-91	Atlantic 10	
1991-92	Atlantic 10	
1992-93	Atlantic 10	
1993-94	Atlantic 10	
1995-96	Big East	
1996-97	Big East	
1997-98	Big East	
1998-99	Big East	6-4
1999-00	Big East	
2000-01	Big East	
2001-02	Big East	
2002-03	Big East	
2003-04	Big East	
2004-05	Big East	
2005-06	Big East	
2006-07	Big East	
2007-08	Big East	
2008-09	Big East	
2009-10	Big East	
2010-11	Big East	
2011-12	Big East	
2012-13	Big 12	
2013-14	Big 12	
2014-15	Big 12	
2015-16	Big 12	
2016-17	Big 12	

In The Rankings

- West Virginia is ranked No. 15 in the Associated Press poll and No. 16 in the latest USA Today Coaches poll.
- The Mountaineers began the season No. 20 in the AP poll and No. 18 in the USA Today Coaches poll.
- The Mountaineers were ranked as high as No. 6 in the AP poll and No. 7 in the USA Today poll on Jan. 18 last season and finished No. 8 in the Associated Press poll.
- The Mountaineers have been ranked 65 weeks in the AP poll under Bob Huggins, including 25 weeks in the AP Top 10.
- West Virginia has been ranked 85 weeks since Jan. 3, 2005 in the AP poll, and 198 weeks total in school history.
- WVU has been ranked in 41 consecutive USA Today polls and for 21 straight weeks in the AP poll.
- WVU was No. 6 in the final AP poll in 2010, its highest final ranking since a No. 5 ranking in 1959-60.
- In 2010, WVU was ranked in the Top 10 for nine straight weeks the most consecutive weeks in the Top 10 since 1960.

Against Ranked Teams

- The Virginia game marked the 292nd time in school history WVU played a team ranked in the AP Top 25.
- Bob Huggins has 35 wins over ranked teams at WVU: No. 6 Virginia (2016-17), No. 1 Kansas, No. 6 Oklahoma, No. 13 Iowa State, No. 15 Baylor, No. 17 Iowa State and No. 19 Baylor (2015-16), No. 8 Kansas, No. 12 Maryland, No. 17 UConn, No. 18 Oklahoma and No. 22 Oklahoma State (2014-15), No. 8 Kansas, No. 21 Oklahoma and No. 17 UConn, No. 18 Oklahoma and No. 22 Oklahoma State (2014-15), No. 8 Kansas, No. 21 Oklahoma and No. 11 Iowa State (2013-14), No. 9 Georgetown (2011-12), No. 8 Notre Dame, No. 8 Purdue, No. 11 Louisville, No. 13 Georgetown and No. 16 UConn (2010-11), No. 2 Kentucky, No. 9 Villanova, No. 15 Ole Miss, No. 19 Georgetown, No. 21 Ohio St., No. 22 Georgetown and No. 22 Pitt (2009-10), No. 2 Pitt, No. 12 Georgetown, No. 13 Villanova and No. 15 Ohio St. (2008-09) and No. 9 Duke, No. 10 Marquette and No. 15 UConn (2007-08).
- WVU's win at No. 6 Virginia this season was its first non-conference road win over a Top 10 team since winning at No. 5 Kentucky on Dec. 20, 1957.
- WVU owns 91 wins over AP-ranked teams.
- Since 1995, the Mountaineers have played 179 nationally ranked teams. The school has played 292 total games
 against nationally-ranked competition. That means more than 60 percent of the games against the best teams
 in the country have come during the last 23 seasons.
- WVU has played 130 ranked teams since the start of the 2004-05 season, winning 49 of those games.
- Bob Huggins has faced 83 ranked teams during the regular season in nine years, the most in school history. Gale
 Catlett faced 66 ranked teams during the regular season in 24 years, while John Beilein faced 34 ranked teams during
 regular season play in five years.



als





Preseason Bits

- West Virginia was predicted to finish second in the Big 12 Conference preseason coaches' poll.
- Last year, the Mountaineers were predicted to finish sixth and finished second in the Big 12 regular season and conference tournament.
- In 11 of the last 14 seasons, the Mountaineers have finished higher than or equal to their preseason prediction.
- Junior guards Daxter Miles Jr. and Jevon Carter were named to the Preseason All Big 12 Honorable Mention Team.

Academic Success

- Thirty-four of the last 35 seniors on the WVU men's basketball team have graduated on time or early since 2004.
- This year, Jevon Carter is a nominee for the Allstate NABC Good Works Team.
- In 2016, Carter and Daxter Miles Jr. were named to the Academic All-Big 12 Men's Basketball First Team. Nathan Adrian was named to the second team. Adrian earned first-team honors in 2015. Elijah Macon and Brandon Watkins were second-team honorees in 2015.
- Three members of the 2010-11 team earned their bachelor's and master's degrees while playing at WVU under Huggins: Joe Mazzulla, Cam Thoroughman and Jonnie West.
- Nathan Adrian and James Long are currently pursuing master's degrees at WVU.
- Last year, WVU had 13 players on the Garrett Ford Academic Honor Roll with a 3.0 GPA or better.
- In 2010, 2011 and 2016, WVU men's basketball was also recognized nationally for ranking in the top 10 percent nationally among men's basketball programs for the Academic Progress Rate (APR).
- In May 2016, WVU was recognized by the NCAA for a perfect four year APR score of 1,000.

Player Assists

- Nathan Adrian: Has appeared in 110 career games with 45 starts ... first career double-double with 15 points and 14
 rebounds vs. Miss. Valley St. ... second in the Big 12 in offensive rebounds ... leads WVU in scoring and rebounding ...
 pursuing a master's degree in sport management.
- Esa Ahmad: Has started every game he has played in (41 starts) ... named Player of the Year for Division I in Ohio for two consecutive years ... career bests of 19 points against Temple or Manhattan ... has shot 50 percent or better in four of the last five games.
- Maciej Bender: Signed with WVU during the November 2015 signing period ... played for Poland at the U20 European Championships in 2016 .. was invited to the Poland Senior National Team training camp and was the youngest player invited to the camp ... had nine points against Miss. Valley State.
- James Bolden: Three-time selection to the Kentucky All-State Basketball Team ... suffered a torn ACL in September 2015 and missed entire freshman season ... scored six points against Mount St. Mary's in his first collegiate game.
- Jevon Carter: Big 12 All-Defensive Team (15 & '16) ... 2016 Preseason All-Big 12 Honorable Mention ... Academic All-Big 12 Men's Basketball First Team ... started all 35 games at point guard as a sophomore ... led the team with 114 assists and 59 steals ... finished fourth in the Big 12 in steals per game ... leads the Big 12 in steals this season.
- Chase Harler: Signed with West Virginia during the 2015 November signing period ... two-time West Virginia Gatorade Boys Basketball Player of the Year ... three-time West Virginia First Team All-State selection ... nine points vs. New Hamp.
- Sagaba Konate: Signed with West Virginia during the 2015 November signing period ... Pennsylvania Class A State Player of the Year ... came to the United States prior to his junior year of high school ... scored 11 points and had six rebounds against Mount St. Mary's in his first collegiate game ... made first collegiate start against New Hampshire.
- James Long: Transfer from Wofford ... West Virginia native ... career high 10 points against Manhattan.
- Elijah Macon: Career-high 18 points against Stetson ... first career double-double with 13 points and 10 rebounds against Bethune-Cookman ... shot 52.6 percent from the field last year ... has made eight career starts.
- Daxter Miles Jr.: 32 games in double figures, including a career-high 23 points at Kansas as a freshman ... has started 66 of 71 games ... 2016 Preseason All-Big 12 Honorable Mention ... Academic All-Big 12 Men's Basketball First Team ... ranked 11th in the Big 12 in steals per game last season.
- **Teyvon Myers:** Leading scorer in junior college at 25.0 points per game on 45.4 percent shooting in 2014-15 ... started four games last season ... scored a career-high 15 points against Temple.
- Tarik Phillip: Had a career-high 10 assists against Stetson last year ... has 98 assists and 53 steals off the bench ... had 20 points at Texas Tech, including scoring eight points in the final 58 seconds ... career-high 22 points vs. Iowa State (6-of-8 from 3) ... made first career start against Mount St. Mary's ... started the first six games of the season.
- Logan Routt: Tallied 1,089 career points at Cameron High ... All-State Class A First Team ... was a three-year starter at QB ... redshirted last season ... played in his first collegiate game against Mississippi Valley State ... two points vs. UNH.
- Brandon Watkins: Has appeared in 84 career games, making one start ... has battled injuries during his WVU career ... career-high 14 points vs. K-State (2015) ... missed first six games last season recovering from ACL surgery ... scored nine points and had eight rebounds against Mount St. Mary's in season opener.
- Lamont West: Averaged 17.8 pts and 7.7 rbs as a HS senior ... Class AAAAA Georgia All-State Honorable Mention honors ... redshirted last season ... scored seven points and had eight rebounds in his first collegiate game against Mount St. Mary's ... had 12 points against Mississippi Valley State and 13 points against New Hampshire ... scored eight points, all in the second half, at Virginia.

WVU's 1,000 Point Scorers

www.si,uuu	Γυπι	3601613
Player	Years	Points
Jerry West	1958-60	2,309
Rod Hundley	1955-57	2,180
Da'Sean Butler	2007-10	2,095
Wil Robinson	1970-72	1,850
Kevin Jones	2009-12	1,822
Greg Jones	1980-83	1,797
Rod Thorn	1961-63	1,785
Kevin Pittsnogle	2003-06	1,708
Lowes Moore	1976-80	1,696
Ron Williams	1966-68	1,687
Chris Brooks	1988-91	1,661
Pervires Greene	1991-94	1,655
Damian Owens	1995-98	1,616
Darryl Bryant	2009-12	1,590
Warren Baker	1973-76	1,556
Mark Workman	1950-52	1,553
Lester Rowe	1982-85	1,524
Dale Blaney	1982-86	1,520
Darryl Prue	1986-89	1,426
Alex Ruoff	2006-09	1,420
Ricky Robinson	1991-94	1,373
Russel Todd	1980-83	1,350
Tracy Shelton	1989-93	1,316
Maurice Robinson	1975-78	1,307
Steve Berger	1987-90	1,262
Juwan Staten	2013-15	1,260
Chris Leonard	1989-92	1,235
Marcus Goree	1997-00	1,183
Marsalis Basey	1991-94	1,168
Seldon Jefferson	1995-97	1,168
Chris Moss	1999-02	1,167
Jim McCormick	1961-63	1,156
Mike Boyd	1991-94	1,136
Devin Williams	2014-16	1,134
Eddie Becker	1952-54	1,127
Bob Smith	1957-59	1,127
Bob Hummell	1968-70	1,117
Herbie Brooks	1986-89	1,105
Tom Lowry	1962-64	1,104
Lloyd Sharrar	1956-58	1,101
Tyrone Sally	2002-05	1,092
Lionel Armstead	1999-02	1,083
Dave Reaser	1966-68	1,071
Johannes Herber	2003-06	1,069
Drew Schifino	2002-04	1,048
Lee Patrone	1959-61	1,028
Tony Robertson	1976-77	1,026
Fred Schaus	1947-49	1,009
Patrick Beilein	2003-06	1,001
Leland Byrd	1944-48	1,000

Latest NCAA Statistics

Scoring Offense	6th
Scoring Defense	19th
Assists	12th
Field Goal Percentage	63rd
Field Goal Percentage Defense	74th
3-Point Field Goals Per Game	128th
3 Point Field Goal Percentage	72nd
3-Point Field Goal Percentage Defense	
Blocked Shots	119th
Blocked Shots Steals	1st
Turnovers Per Game	15th
Turnover Margin	1st
Assist Turnover Ratio	6th
Free Throw Attempts	106th
Free Thows Made	134th
Free Throw Percentage	274th
Total Steals	4th
Offensive Rebounds	3rd
Turnovers Forced	1st

Steals

Jevon Carter	5th
Rebounds Per Game	
Nathan Adrian	
Assist Turnover Ratio	
Nathan Adrian	4th
Offensive Rebounds Per Game	
Nathan Adrian	
Blocked Shots Per Game	
Sagaba Konate	165th
Assists Per Game	
Nathan Adrian	
Jevon Carter	159th



Associated Press Poll

Rank	Team	Points	Previous
1	Villanova	1,613	2
2	UCLA	1,478	11
3	Kansas	1,458	4
4	Baylor	1,437	9
5	Duke	1,389	5
6	Kentucky	1,274	1
7	North Carolina	1,234	3
8	Gonzaga	1,198	8
9	Indiana	1,103	13
10	Creighton	1,003	10
11	Louisville	901	14
12	Saint Mary's	899	12
13	Xavier	784	7
14	Virginia	758	6
15	West Virginia	729	25
16	Butler	691	18
17	Wisconsin	655	17
18	Purdue	485	15
19	South Carolina	476	20
20	Arizona	320	16
21	Florida	285	24
22	Cincinnati	258	NR
23	Notre Dame	197	NR
24	Oregon	175	23
25	Iowa State	95	19

USA Today Coaches Poll

Rank	Team	Points	Previous
1	Villanova	796	2
2	UCLA	715	9
3	Kansas	709	5
4	Duke	700	4
5	North Carolina	636	3
6	Baylor	629	11
7	Kentucky	620	1
8	Gonzaga	607	8
9	Indiana	528	10
10	Creighton	494	12
11	Saint Mary's	434	13
12	Virginia	421	6
13	Louisville	396	14
14	Xavier	392	7
15	Butler	349	18
16	West Virginia	315	19
17	Wisconsin	270	17
18	South Carolina	261	23
19	Purdue	245	16
20	Arizona	178	15
21	Florida	121	NR
22	Notre Dame	111	NR
23	Cincinnati	107	NR
24	Oregon	91	20
25	Iowa State	64	21

Tracking The Mountaineers

Date	Associated Press	USA Today Loache
Preseason	20	18
November 14	19	19
November 21	19	17
November 28	25	19
December 5	15	16

Pronunciation Guide	;
First Names	
Elijah	uh-LIE-juh
Esa	É-sa
Jevon	Je-vohn
Lamont	luh-MAANT
Maciej	MAH-chai
Sagaba	SAG-uh-buh
Tarik	TUH-reek
Last Names	
Ahmad	AAh-muhd
Konate	Kuh-NUH-teh
Routt	Route

More Team Assists

- West Virginia is 107-30 in the WVU Coliseum under Bob Huggins, induding a 55-26 mark in league games. .
- WVU is 516-150 (.777) all-time at the WVU Coliseum and 148-36 at the WVU Coliseum in the last 13 seasons.
- WVU's average margin of victory at home last year was +22.4. WVU averaged 83.3 points per game at home last year.
- Under Bob Huggins in the WVU Coliseum, WVU is averaging 79.7 ppg while holding its opponents to 61.9 ppg. .
- West Virginia has won 141 of its last 173 games against unranked teams, including 73 of its last 82 at the Coliseum.
- Bob Huggins has posted 38 conference road victories in nine seasons at WVU, including six Big 12 road wins last season • and four Big 12 road wins two years ago.
- West Virginia is 93-69 under Bob Huggins in conference regular season games. .
- Bob Huggins is 48-39 in Big 12 Conference games. He is 38-33 at WVU, and was 10-6 at Kansas State in 2006-07.
- Bob Huggins has made 22 Division I NCAA Tournament appearances.
- West Virginia made its 27th appearance in the NCAA Championship in 2015-16. •
- WVU has reached the Sweet 16 in six of its last 11 NCAA appearances: (2015, 2010, 2008, 2006, 2005 and 1998).
- West Virginia's basketball staff has 65 years of Division I head coaching experience. •

Carter, Miles Jr. Earn All-Big 12 Honors

- Junior guards Jevon Carter and Daxter Miles Jr. were named to the Preseason All-Big 12 Honorable Mention team. The two Mountaineers were two of the 10 Big 12 Conference players earning preseason recognition.
- Carter started all 35 games a year ago and finished fourth in the Big 12 in steals and 11th in assists.
- Carter earned a spot on the All-Big 12 Defensive Team as a freshman and as a sophomore. .
- Miles Jr. averaged 9.4 points per game, with 40 made 3-point field goals.
- He finished 11th in the Big 12 in steals per game a year ago.

Press Virginia

- Press Virginia is back in full swing for the Mountaineers for the third season in a row.
- The Mountaineers currently lead the country in steals, forced turnovers and ranks second in offensive rebounds.
- West Virginia forced a school record 40 turnovers against Manhattan.
- All but one Mountaineer opponent has had at least 19 miscues this year, including two with more than 30. .
- WVU has 15 or more steals four times this season. .
- The Mountaineers are forcing their opponents to turn it over on 32.9 percent of their possessions, tops in the country.
- In 2014-15, the Mountaineers led the country in forced turnovers, steals and offensive rebounds. Last season, West • Virginia led the country in forced turnovers.
- WVU outrebounded its opponents on the offensive glass 575 to 312 in 2014-15 and 558 to 306 last season.
- WVU forced 30 or more turnovers in three games last season. WVU had at least seven steals in all but six games and forced 14 or more turnovers in all but five games.

WVU To Open 2017-18 Season in Germany

- West Virginia will open its 2017-18 basketball season in Germany against Texas A&M at Ramstein Air Base.
- . The event is part of the Armed Forces Classic - a series of Division I men's basketball college games that are televised from United States military bases around Veteran's Day as a morale event for service members.
- WVU and Texas A&M will meet on Nov. 10, 2017, and it will be televised by ESPN.

WVU Coliseum Renovations

- The 46-year-old WVU Coliseum received a \$23-million facelift in 2016.
- The concession stands doubled from 21 points of sale in the past to 40 points of sale.
- The concourse level is adorned with new graphics, more color and easily recognizable signage to help fans to get to • their seating locations more rapidly.
- Twelve new Daktronics LED boards have been added inside the inner bowl to add more color to the arena.
- Forty-three high definition television monitors have been added throughout the concourse. .
- There have been 140 more toilets and three restrooms added in the concouse.
- As part of a private gift of 1.3 million, WVU's locker room and hallway received a signifant makover. .
- . Phase two of the Coliseum project will involve seating improvements to the arena's interior and will start at the conclusion of the 2016-17 basketball season.

Huggins Announces Recruiting Class

- Coach Bob Huggins inked five student-athletes to letters of intent during the November signing period. •
- Teddy Allen, a 6-foot-5 wing from Mesa, Arizona, currently attends Boys Town High in Omaha, Nebraska.
- Derek Culver, a 6-foot-10 forward from Boardman, Ohio, currenty attends Warren G. Harding High.
- . Wesley Harris, a 6-foot-8 forward from Jackson, Mississippi, currently attends Lawson State Community College in Birmingham, Alabama. He attended high school at Callaway High.
- D'Angelo Hunter, a 6-foot-7 wing from Louisville, Kentucky, currently attends Navarro College in Corsicana, Texas. He attended high school at Pleasure Ridge Park High.
- Brandon Knapper, a 6-foot-1 guard from South Charleston, West Virginia, currently attends Hargrave Military Academy in Chatham, Virginia. He attended high school at South Charleston High.





The Last Time ...

Team Scoring

West Virginia scored 100 or more points: 108 vs. Manhattan (11/28/16) West Virginia scored 90 or more points: 108 vs. Manhattan (11/28/16) West Virginia scored 50 or less points: 49 vs. Texas (1/20/16) West Virginia scored 40 or less points: 39 vs. Kentucky (3/26/15) West Virginia shot 60 percent or better from the floor: 61.0 (36-of-59) vs. Auburn (12/5/07) West Virginia shot 50 percent or better from the floor: 54.4 (37-of-68) vs. New Hampshire (11/20/16) West Virginia shot 70 percent or better from 3-point range: 70.0 (7-of-10) at TCU (2/9/13) West Virginia made 40 or more field goals: 41 vs. Mississippi Valley State (11/14/16) West Virginia made 45 or more field goals: 45 vs. Maryland Eastern Shore (11/27/07) West Virginia made 10 or more 3-pointers: 15 vs. New Hampshire (11/20/16) West Virginia made 15 or more 3-pointers: 15 vs. New Hampshire (11/20/16) West Virginia made 30 or more free throws: 30 vs. Manhattan (11/28/16) Opponent scored 90 or more points: 91 by Kansas (3/2/13) Opponent scored 100 or more points: 105 by Wake Forest (3/19/05) Opponent scored less than 50 points: 41 by New Hampshire (11/20/16) Opponent scored less than 40 points: 39 by Duquesne (12/9/09) Opponent shot 60 percent or better from the floor: 62.8 (27-of-43) by Virginia (12/8/15) Opponent shot 50 percent or better from the floor: 52.1 (25-of-48) by Kansas (3/12/16) Opponent shot under 25 percent from the floor: 25.0 (13-of-52) by Bethune-Cookman (11/23/15) Opponent shot 60 percent or better from 3-point range: 60.0 (9-of-15) by Kansas (3/12/16) Opponent made 40 or more field goals: 40 by Massachusetts (1/27/95) Oppponent made 45 or more field goals: 46 by Notre Dame (1/25/78) Opponent made 10 or more 3-pointers: 10 by Temple (11/25/16) Opponent made 15 or more 3-pointers: 15 by Villanova (1/8/06) Opponent made 30 or more free throws: 32 by Texas Tech (1/23/16)

Team Rebounding

West Virginia had 50 or more rebounds: 50 vs. TCU (2/13/16) West Virginia had 60 or more rebounds 62 vs. Loyola (12/2/13) Opponent had 50 or more rebounds: 51 by Kentucky (3/27/10)

Other Statistics West Virginia had 20 or more assists: 24 vs. Manhattan (11/28/16) West Virginia had 25 or more assists: 29 vs. Mississippi Valley State (11/14/16) Virginia had 10 or more steals: West 10 at Virginia (12/3/16) West Virginia had 15 or more steals: 18 vs. Manhattan (11/28/16) West Virginia had five or more blocked shots: 5 vs. Manhattan (11/28/16) West Virginia had 10 or more blocked shots: 10 vs. Oakland (12/19/12) West Virginia had 20 or more turnovers: 20 vs. Kansas (3/12/16) Opponent had 20 or more assists: 22 by Iowa State (2/26/14) Opponent had 25 or more assists: 29 by Kansas (3/2/13) Opponent had 10 or more steals: 16 by Stephen F. Austin (3/18/16) Opponent had 15 or more steals: 16 by Georgetown (1/12/03) Opponent had five or more blocked shots: 6 by Manhattan (11/28/16) Opponent had 10 or more blocked shots: 10 by Temple (11/25/16) Opponent had 25 or more turnovers: 40 by Manhattan (11/28/16)

National Rankings West Virginia beat a Top 25 team at home: West Virginia 97, No. 17 Iowa State 87 (2/22/16) West Virginia beat a Top 10 team at home: West Virginia 74, No. 1 Kansas 63 (1/12/16) West Virginia beat a Top 5 team at home: West Virginia 74, No. 1 Kansas 63 (1/12/16) West Virginia beat a No. 1 team at home: West Virginia 74, No. 1 Kansas 63 (1/12/16) West Virginia beat a Top 25 team away from home: West Virginia 66, No. 6 Virginia 57 (12/3/16) West Virginia beat a Top 10 team away from home: West Virginia 66, No. 6 Virginia 57 (12/3/16) West Virginia beat a No. 1 team away from home: West Virginia 94, No. 1 Duke 90 (2/27/66), Charleston, W.Va. West Virginia was ranked in the AP Top 25: No. 15 on Dec. 5. 2016 West Virginia was ranked in the AP Top 15: No. 15 on Dec. 5, 2016 West Virginia was ranked in the AP Top 5: No. 5 on Feb. 8, 2010 West Virginia was ranked No. 1 by AP: March 11, 1958 Played An Overtime Game:

West Virginia 87, Kansas State 83 (1/2/16) Played A Double-Overtime Game: West Virginia 87, Kansas State 83 (1/2/16)

Played A Triple-Overtime Game: Pitt 98, West Virginia 95 (2/12/10)

The Last Time ...

Individual Scoring West Virginia player scored 30 or more points: 31 by Devin Williams vs. Kansas (3/12/16) West Virginia player scored 35 or more points: 35 by Juwan Staten vs. Kansas State (2/1/14) West Virginia player scored 40 or more points: 43 by Da'Sean Butler vs. Villanova (2/13/09) Virginia player made 15 or more field goals: 15 by Damian Owens vs. Dayton (11/30/97) West Virginia player made five or more 3-pointers: 6 by Jevon Carter vs. Oklahoma (3/11/16) West Virginia player made 10 or more free throws: 14 by Jaysean Paige vs. Kansas (1/12/16) Opponent player scored 30 or more points: 33 by Thomas Walkup of Stephen F. Austin (3/18/16) Opponent player scored 35 or more points; 41 by Andrew Wiggins of Kansas (3/8/14) Opponent player scored 40 or more points: 41 by Andrew Wiggins of Kansas (3/8/14) Opponent player scored 50 or more points: 55 by Austin Carr of Notre Dame (2/21/70) Opponent player made 10 or more field goals: 10 by Kendrick Ray of Kennesaw State (12/5/15) Opponent player made five or more 3-pointers: 5 by Obi Enechionyia of Temple (11/25/16) Opponent player made 10 or more free throws: 19 by Thomas Walkup of Stephen F. Austin (3/18/16)

Individual Reboundina

West Virginia player had 10 or more rebounds: 14 by Nathan Adrian vs. Mississippi Valley State (11/14/16) West Virginia player had 15 or more rebounds: 17 by Devin Williams vs. Stephen F. Austin (3/18/16) West Virginia player had 20 or more rebounds: 20 by Maurice Robinson vs. City College of NY (12/7/77) Opponent player had 10 or more rebounds: 12 by Obi Enechionyia of Temple (11/25/16) Opponent player had 15 or more rebounds: 16 by Landen Lucas of Kansas (2/9/16) Opponent player had 20 or more rebounds: 20 by Gerald Jordan of Pitt (1/6/96) **Other Statistics** West Virginia player had 10 or more assists: 10 by Tarik Phillip vs. Stetson (11/20/15) West Virginia player had five or more steals: 5 by Esa Ahmad vs. Manhattan (11/28/16) West Virginia player had five or more blocked shots: 5 by Brandon Watkins vs. Texas (1/13/14) Opponent player had 10 or more assists: 10 by Monte Morris of Iowa State (2/2/16) Opponent player had five or more steals: 5 by Andrew Wiggins of Kansas (3/8/14) Opponent player had five or more blocks: 5 by Obi Enechionyia of Temple (11/25/16) Three WVU players scored 20 points in the same game: Eron Harris (28), Juwan Staten (24) and Devin Williams (22) vs. Kansas (3/8/14) Two WVU players grabbed 10 rebounds in the same game: Devin Williams (15) and Jonathan Holton (11) at Oklahoma State (2/27/16) Seven WVU players scored double figures in the same game: Daxter Miles Jr. (14), Jaysean Paige (14), Elijah Macon (13), Devin Williams (12), Jonathan Holton (11), Jevon Carter (11) and Teyvon Myers (10) vs. Bethune-Cookman (11/23/15) Six WVU players scored double figures in the same game: Esa Ahmad (14), Lamont West (13), Nathan Adrian (12), Jevon Carter (12), Teyvon Myers (11) and Tarik Phillip (10) vs. New

Hampshire (11/20/16) **Five WVU players scored double figures in the same game:** Nathan Adrian (15), Teyvon Myers (12), Lamont West (12), Esa Ahmad (10 and Jevon Carter (10) vs. Mississippi Valley State



(11/14/16)

uency

94.1

145

0.9

)4.9

270

4.3

490 01.7 02.3

02.3

67

290 01.9

340

0.9

050

03.1

83

100

04.7 530

15 5

97.1

430

100

Media Information

Mountaineer Sports Network from IMG

The Mountaineer Sports Network from IMG will provide live radio coverage via satellite on more than 30 stations statewide and throughout the East. The broadcasts can also be heard live on the Internet at WVUsports.com. Tony Caridi will handle the play-by-play, joined by analyst Jay Jacobs. Also, WVUsports.com will archive sound from Coach Huggins' weekly press conferences. features and other information about Mountaineer basketball.

Media Services

Updated game notes and statistics will be available on the Internet at WVUsports.com. Game notes will be posted on the web no later than 5 p.m. the day before the game.

Interview Schedule

Contact the WVU Athletic Communications Office for the monthly interview schedule.

Big 12 Teleconference

The first installment of the Big 12 teleconference begins on Dec. 12. Other dates remaining are Jan. 5, Jan. 12, Jan. 19, Jan. 26, Feb. 2, Feb. 9, Feb. 16, Feb. 23, March 6 and March 13. Coach Huggins' time is 11:32 a.m. Contact the Big 12 Conference to access the call.

Postgame Procedures

The WVU locker room is closed to the media. Per Big 12 regulations, following a 10-minute cooling off period, the visiting coach will address the media in the interview room. Coach Huggins will address the media in the interview room, following his postgame radio show.

Mountaineer players are available in the interview area during Coach Huggins' radio show.

Big12Sports.com

The Big 12 Conference maintains its website at Big12Sports.com. It also maintains a presence on Facebook (facebook.com/Big 12), Twitter (@Big12Conference) and YouTube (youtube.com/Big12Conference).

2016-17 Kaalo Affilia	nes	
Market	Station	Freq
Beckley	WAXS-FM	ç
Bluefield	WHAJ-FM	10
Charleston	WMXE-FM	10
Iarksburg	WPDX-FM	10
Cumberland, Md.	WCBC-AM	12
Fairmont	WRLF-FM	9
Fairmont	WTCS-AM	14
Fisher	WELD-FM	10
Hinton	WMTD-FM	10
luntington	WWQB-FM	10
<eyser< td=""><td>WCBC-FM</td><td>10</td></eyser<>	WCBC-FM	10
Kingwood	WKMM-FM	9
logan	WVOW-AM	12
logan	WVOW-FM	10
Martinsburg	WEPM-AM	13
Morgantown	WZST-FM	10
Mullens	WKQR-FM	ç
New Martinsville	WETZ-AM	l. I
New Martinsville	WYMJ-FM	9
Parkersburg	WADC-AM	10
Petersburg	WQWV-FM	10
Ripley	WCEF-FM	g
Ronceverte	WRON-FM	10
Spencer	WVRC-AM]4
Spencer	WVRC-FM	10
st. Mary's	WJAW-AM	6
Summersville	WKQV-FM	10
Sutton	WDBS-FM	ç
Weirton	WEIR-AM	14
Wheeling	WBBD-AM	14



sports · entertainment · media

Tale of the Tape

		WV		wcu
GAMES PLAYED		wv 7	U	8
OAMES FLATED		'		0
SCORING		63	4	450
points per game		90.	6	56.2
scoring margin		+30	.3	-13.7
FIELD GOALS-ATT		230-4	182	157-469
field goal pct		.47	7	.335
3 POINT FG-ATT		56-1	47	57-211
3-point FG pct		.38	1	.270
3-point FG made per g	game	8.0	כ	7.1
FIELD GOALS-ATT (OPPONE		146-3	867	186-452
field goal pct	'	.39	8	.412
3 POINT FG-ATT (OPPONEN	T)	42-1	35	52-152
3-point FG pct	,	.31	1	.342
3-point FG made per g	game	6.0	כ	6.5
FREE THROWS-ATT		118-1	81	79-126
free throw pct		.65	2	.627
REBOUNDS		28	0	311
rebounds per game		40.	0	38.9
rebounding margin		+4.9	9	-0.9
ASSISTS		13	1	90
assists per game		18.	7	11.3
TURNOVERS		75	j	126
turnovers per game		10.	7	15.8
turnover margin		+14.	7	-3.6
assist/turnover ratio		1.7	,	0.7
STEALS		92	2	42
steals per game		13.	1	5.3
BLOCKS		27	,	21
blocks per game		3.9	9	2.6
STREAK		Wa	2	W1
SCORE BY PERIODS	lst	2nd	Total	
West Virginia	310	324	634	
Western Carolina	218	232	450	

WVU In The Big 12 (Through December 4)

Scoring Offense (2nd)	
Scoring Defense (3rd)	
Scoring Margin (1st)	+30.3
Free Throw Percentage (6th)	
Field Goal Percentage (6th)	
Field Goal Percentage Defense (7th)	
3-Point Field Goal Percentage (5th)	
3-Point Field Goal Percentage Defense (3rd)	
Rebounding (2nd)	
Rebounding Defense (6th)	
Rebounding Margin (6th)	+4.9
Blocked Shots (9th)	
Assists (1st)	
Steals (1st)	
Turnover Margin (1st)	
Assist/Turnover Ratio (1st)	
Offensive Rebounds (1st)	
3-Point Field Goals Made (3rd)	8.0
Scoring	
Nathan Adrian (15th)	
Rebounding	
Nathan Adrian (6th)	7.3
Field Goal Percentage	
Esa Ahmad (10th)	
Assists	
Jevon Carter (9th)	
Nathan Adrian (9th)	4.1
Free Throw Percentage	
Nathan Adrian (7th)	
Steals	
Jevon Carter (Ist)	
Blocked Shots Sagaba Konate (10th)	12
Assist-to-Turnover Ratio	
Nathan Adrian (Ist)	5.0
Offensive Rebounds	

West Virginia 2016-17 Roster

Num	erical					
No.	Player	Pos	. Ht.	Wt.	CI.	Hometown (High School/Last School)
0	Teyvon Myers	G	6-2	185	Sr.	Brooklyn, N.Y. (Grover Cleveland HS [Calif.]/Williston State College)
2	Jevon Carter	G	6-2	200	Jr.	Maywood, III. (Proviso East HS)
3	James Bolden	G	6-0	160	r-Fr.	Covington, Ky. (Holmes HS)
4	Daxter Miles Jr.	G	6-3	200	Jr.	Baltimore, Md. (Dunbar HS/Notre Dame Prep [Mass.])
11	Nathan Adrian	F	6-9	235	Sr.	Morgantown, W.Va. (Morgantown HS)
12	Tarik Phillip	G	6-3	195	Sr.	Brooklyn, N.Y. (Queen City Prep [N.C.]/Independence CC)
13	James Long	G	5-11	180	Sr.	Charleston, W.Va. (Woodberry Forest School/Wofford)
14	Chase Harler	G	6-3	200	Fr.	Moundsville, W.Va. (Wheeling Central HS)
15	Lamont West	F	6-8	215	r-Fr.	Cincinnati, Ohio (Miller Grove HS [Ga.])
20	Brandon Watkins	F	6-9	225	Sr.	Decatur, Ga. (Grady HS)
21	Logan Routt	F	6-11	250	r-Fr.	Cameron, W.Va. (Cameron HS)
23	Esa Ahmad	F	6-8	225	So.	Cleveland, Ohio (Shaker Heights HS)
25	Maciej Bender	F	6-10	240	Fr.	Warsaw, Poland (Mountain Mission School)
45	Elijah Macon	F	6-9	240	Jr.	Columbus, Ohio (Huntington Prep/Brewster Academy)
50	Sagaba Konate	F	6-8	250	Fr.	Bamako, Mali (Kennedy Catholic HS)

Head Coach: Bob Huggins (West Virginia, '77), 10th Season at WVU, 35th Overall Associate Head Coach: Larry Harrison (Pitt, '78), 10th Season at WVU Assistant Coach: Ron Everhart (Virginia Tech, '85), Fifth Season at WVU Assistant Coach: Erik Martin (Cincinnati, '93), 10th Season at WVU Assistant to the Head Coach: Billy Hahn (Maryland, '75), 10th Season at WVU Coordinator of Basketball Operations: Josh Eilert (Kansas State, '04), 10th Season at WVU Coordinator of Player Development: Jay Kuntz (West Virginia, '12), Second Season at WVU

Graduate Assistant: Richard Romeo III (West Virginia, '16), First Season at WVU



Nathan Adrian (2nd)

36





Nathan Adrian Highs

Sea	son	Care	er
Minutes 33	Virginia/12-3	34	TCU/3-1-14
Points 15	two times	16	William & Mary/12-29-13
Rebounds 14	Miss. Valley St./11-14	14	Miss. Valley St./11-14-16
Assists 6	Miss. Valley St./11-14	6	Miss. Valley St./11-14-16
Turnovers 3	Temple/11-25	4	LSU/12-4-14
Blocks 0		3	Georgia Southern/11-21-13
Steals 2	four times	3	seven times
FGM 5	three times	6	two times
FGA 13	two times	13	two times
FG% .667 (4-6)	Mount St. Mary's/11-111.0	00 (4-4)	Mount St. Mary's/11-8-13
3FGM 2	two times	4	two times
3FGA 5	two times	9	Texas/2-15-14
3FG% .500 (1-2)	Mount St. Mary's/11-111.0	00 (3-3)	Mount St. Mary's/11-8-13
FTM 5	two times	5	two times
FTA 8	Illinois/11-24	8	Illinois/11-24-16
FT% 1.000 (5-5)	Manhattan/11-28 1.000) (5-5)	Manhattan/11-28-16

• Has appeared in 110 career games, with 45 starts

West Virginia (2016-17)

- Finished with 10 points, five rebounds, four assists and two steals at Virginia
- Had 15 points, seven rebounds (five offensive) and five assists against Manhattan
- Posted 13 points with seven rebounds and four assists against Temple
- \bullet Team-high 13 points to go with eight rebounds in the win over Illinois in the NIT Season Tip-Off
- Scored 12 points with seven rebounds (five offensive) and four assists against New Hampshire
- First career double double with 15 points, 14 rebounds, six assists against Mississippi Valley State
- Team-high 13 points in the opener against Mount St. Mary's

West Virginia (2015-16)

- Named to the Academic All-Big 12 Men's Basketball Second Team
- Appeared in all 35 games, starting 16 contests
- Averaged 4.5 points and 3.1 rebounds per game
- Averaged 18.1 minutes per contest
- Shot 48.8 percent from the field and 40.7 percent from 3-point range
- Had 32 assists, seven blocks and 28 steals
- Had four games in double figures
- Had a season high 13 points on 6-of-8 shooting with three assists and two steals vs. Texas Tech
- Scored eight points, including 3-of-3 from the field and 2-of-2 from 3-point range, at Kansas
- Had 11 points and nine rebounds in the win over Baylor
- Finished with 10 points on 4-of-5 shooting from the field against Florida
- Made his first start of the season vs. Kansas State, finishing with a season high 10 points

West Virginia (2014-15)

- Named to the Academic All Big 12 Men's Basketball First Team
- Appeared in all 35 games, starting four contests
- Averaged 2.8 points and 2.5 steals per contest
- Averaged 15.4 minutes per game
- Recorded 34 assists, 14 blocks and 28 steals
- Had a career best five assists against Baylor in the Big 12 Championship

West Virginia (2013-14)

- Named to Academic All-Big 12 Rookie Team
- Appeared in all 33 contests, starting 18 contests
- Averaged 5.4 points and 2.9 rebounds per game
- Averaged 18.9 minutes per game
- Shot 41.6 percent from the field and 35.8 percent from 3 point range
- Finished with 39 3 point field goals, tied for the sixth most by a WVU freshman in school history
- Had 20 blocks, 30 steals and 24 assists
- Posted six games in double figures, including his first collegiate game when he finished with 11 points
- Scored 11 points in his first collegiate start against Mount St. Mary's. Shot 4-of-4 from the field, including 3-of-3 from 3-point range

							Adrian, N	athan												
			Total		3-Point		F-Throw:	s		Rebo	unds								Scori	ng
Season	gp-gs	min/avg	fg-fga	pct	fg-fga	pct	ft-fta	pct	off	def	tot	avg	pf	fo	ast	to	blk	stl	pts	avg
2013-14	33-18	625/18.9	64-154	.416	39-109	.358	12-18	.667	47	50	97	2.9	93	5	24	15	20	30	179	5.4
2014-15	35-4	539/15.4	35-114	.307	11-62	.177	17-26	.654	51	37	88	2.5	83	2	34	26	14	28	98	2.8
2015-16	35-16	635/18.1	60-123	.488	22-54	.407	17-30	.567	53	56	109	3.1	103	3	32	28	7	28	159	4.5
2016-17	7-7	187/26.7	30-68	.441	6-23	.261	25-32	.781	25	26	51	7.3	12	0	29	5	0	9	91	13.0
TOTAL	110-45	1986/18.1	189-459	.412	78-248	.315	71-106	.670	176	169	345	3.1	291	10	119	74	41	95	527	4.8



ESA AHMAD

6-8 | 225 | F | So.

Shaker Heights HS Shaker Heights, Ohio



Esa Ahmad Highs

	Sea	ason	Care	eer
Minutes	34	Virginia/12-3	34	Virginia/12-3-16
Points	19	two times	19	two times
Rebounds	8	New Hampshire/11-	20 8	two times
Assists	3	two times	4	four times
Turnovers	3	two times	5	two times
Blocks	1	two times	2	five times
Steals	5	Manhattan/11-28	5	Manhattan/11-28-16
FGM	8	Temple/11-25	8	Temple/11-25-16
FGA	13	Temple/11-25	13	Temple/11-25-16
FG% 1.000	(7.0)	Manhattan/11-28	1.000 (7-7)	Manhattan/11-28-16
3FGM	1	four times	2	Stephen F. Austin/3-18-16
3FGA	4	New Hampshire/11-	20 4	New Hampshire/11-20-16
3FG% 1.000) (1·1)	Manhattan/11-28	1.000 (2-2)	Stephen F. Austin/3-18-16
FTM	5	New Hampshire/11-	20 6	two times
FTA	7	two times	8	Richmond/11-26-15
FT% 1.000	(4-4)	Virginia/12-3	1.000 (6-6)	TCU/2-13-16

• Has appeared in 41 career games, starting all 41 of those contests

West Virginia (2016-17)

- Scored nine points and seven rebounds at Virginia, including a late 3-pointer to put WVU ahead
- Matched his career best with 19 points and a career-high five steals against Manhattan
- Posted 19 points on 8 of 13 shooting with six rebounds against Temple
- Scored nine points against Illinois in the NIT Season Tip Off
- Had 14 points and eight rebounds against New Hampshire
- Had 10 points and five rebounds against Mississippi Valley State
- Scored eight points in the season opener against Mount St. Mary's

West Virginia (2015-16)

- Started all 34 games he played in
- Averaged 4.9 points and 2.7 rebounds per contest
- Averaged 18.1 minutes per contest
- Shot 44.6 percent from the field
- Had 50 assists, 19 blocks and 28 steals
- Scored 10 points against Stephen F. Austin in the NCAA Tournament
- Had six points against Kansas in the Big 12 Championship
- Scored five points against TCU in the Big 12 Championship
- Finished with eight points and two blocks at Baylor
- Had six points, four rebounds, two assists and two blocks against Texas Tech
- Scored six points and grabbed six rebounds at Texas
- Posted a season-high 14 points with five rebounds against TCU
- Scored nine points on 4-of-5 shooting at Iowa State
- Missed the home game against Kansas State with a knee sprain
- Scored four points at Texas Tech
- Had five points, four rebounds and two blocks against Oklahoma
- Scored five points with four assists against Oklahoma State
- Finished with seven points against Eastern Kentucky
- Scored eight points with five rebounds and four assists against Bethune Cookman
- Scored 11 points with eight rebounds and four assists against Stetson
- Started his first collegiate game against Northern Kentucky, finished with seven points

High School

- Led his team to the Northeast Ohio Conference Valley Division and a regional final appearance
- Averaged 26.5 points, 11.5 rebounds, 3.5 assists, 2.0 blocks and 2.0 steals as a junior
- Hit the 30-point mark four times, including a 37-point performance in his final game

Named Player of the Year for the Northeast Lakes District and by the Associated Press for Division I
in Ohio for two consecutive years

- Named Player of the Year by Cleveland.com two years in a row
- Named to the Associated Press Division I All-Ohio Boys Basketball First Team for two consecutive years
- Named to the Associated Press Division I All-Ohio Boys Basketball Second Team as a sophomore
 Has participated in the Nike Global Challenge, the LeBron James Skills Academy, the Kevin Durant Skills Academy and the NBA Too 100 camp

 Scored 32 points against Bedford and 37 points against Euclid to lead the Raiders to the district title as a junior

• Ranked in the Top 45 in the Class of 2015 by ESPN.com

							Ahmad,	Esa												
			Total		3-Point		F-Throw	s		Rebo	unds								Scori	ng
Season	gp-gs	min/avg	fg-fga	pct	fg-fga	pct	ft-fta	pct	off	def	tot	avg	pf	fo	ast	to	blk	stl	pts	avg
2015-16	34-34	617/18.1	54-121	.446	4-18	.222	53-85	.624	37	54	91	2.7	61	0	50	48	19	28	165	4.9
2016-17	7-7	167/23.9	32-62	.516	4-11	.364	20-30	.667	15	19	34	4.9	12	0	14	12	2	10	88	12.6
TOTAL	41-41	784/19.1	86-183	.470	8-29	.276	73-115	.635	52	73	125	3.0	73	0	64	60	21	38	253	6.2





MACIEJ BENDER 6-10 | 240 | F | Fr.

Mountain Mission School Warsaw, Poland



Maciej Bender Highs Season

Minute	is 11	Manhattan/11-28
Points	9	Miss. Valley St./11-14
Rebou	nds 4	Illinois/11-24
Assists	2	Manhattan/11-28
Turnov	ers 1	two times
Blocks	1	two times
Steals	1	Mount St. Mary's/11-11
FGM	3	Miss. Valley St./11-14
FGA	5	Manhattan/11-28
FG%	1.000 (1-1)	New Hampshire/11-20
3FGM	1	Miss. Valley St./11-14
3FGA	1	two times
3FG%	1.000 (1-1)	Miss. Valley St./11-14
FTM	2	Miss. Valley St./11-14
FTA	4	Miss. Valley St./11-14
FT%	.500 (2-4)	Miss. Valley St./11-14

• Has appeared in five career games

West Virginia (2016-17)

- Had four points and two assists against Manhattan
- Scored four points and grabbed four rebounds against Illinois in the NIT Season Tip Off
- Scored nine points in 10 minutes against Mississippi Valley State
- Saw nine minutes of action in his first collegiate game against Mount St. Mary's

High School

- Signed with WVU during the November signing period
- Played for Poland at the U20 European Championships Division B group in Chalkida, Greece in the summer of 2016
- Was invited to the Poland Senior National Team training camp and was the youngest player from Poland invited to the camp
- Had nine points and 10 rebounds against Russia
- Double double with 11 points and 10 rebounds against Iceland
- Had seven points and nine rebounds against Belarus
- Averaged 8.3 points and 7.7 rebounds during the U20 European Championships
- Attended Mountain Mission School in Grundy, Virginia
- Averaged 10.8 points and 7.0 rebounds per game as a senior
- Scored 390 points while shooting 51 percent from the field
- Played for coach Pawel Mrozik at Mountain Mission
- Averaged 12.5 points, 7.5 rebounds and 1.1 blocks per game as a junior
- Played on Poland's U18/19 team at the 2015 European Championships
- Averaged 7.4 points and 3.7 rebounds per game, shooting 51.2 percent from the field
- Played AAU basketball for the West Virginia Wildcats Select

							Bender, I	Maciej												
			Total		3-Point		F-Throw	s		Rebo	unds								Scori	ng
Season	gp-gs	min/avg	fg-fga	pct	fg-fga	pct	ft-fta	pct	off	def	tot	avg	pf	fo	ast	to	blk	stl	pts	avg
2016-17	5-0	48/9.6	8-15	.533	1-2	.500	3-6	.500	6	2	8	1.6	7	0	3	2	2	1	20	4.0
TOTAL	5-0	48/9.6	8-15	.533	1-2	.500	3-6	.500	6	2	8	1.6	7	0	3	2	2	1	20	4.0





JAMES BOLDEN 6-0 | 160 | G | r-Fr.

Holmes HS Covington, Ky.



James Bolden Highs

		45011
Minute	s 14	Mount St. Mary's/11-11
Points	6	two times
Rebour	nds 4	Manhattan/11-28
Assists	2	New Hampshire/11-20
Turnov	ers 3	Manhattan/11-28
Blocks	0	
Steals	2	Manhattan/11-28
FGM	2	four times
FGA	5	Mount St. Mary's/11-11
FG%	.667 (2-3)	two times
3FGM	2	two times
3FGA	4	Mount St. Mary's/11-11
3FG%	.667 (2-3)	New Hampshire/11-20
FTM	1	Manhattan/11-28
FTA	2	Manhattan/11-28
FT%	.500 (1-2)	Manhattan/11-28

• Has appeared in five career games

West Virginia (2016-17)

- Had five points, four rebounds and two steals against Manhattan
- Scored six points on 2-of-3 shooting from 3 against New Hampshire
- Had five points against Mississippi Valley State
- Scored six points in his first collegiate game on 2-of-4 from 3-point range vs. Mount St. Mary's

West Virginia (2015-16)

• Sat out in 2015-16 after tearing the ACL in his right knee in September 2015

High School

- Averaged 19.2 points, 4.8 rebounds and 3.9 assists per game and led Holmes High to a third straight
 Ninth Region finals appearance
- Shot 46.3 percent from the floor, including 33.8 percent on 3-pointers (69 of 204)
- Finished career with 2,024 points, 464 rebounds, 402 assists and 227 steals
- Averaged 20.8 points, 3.9 rebounds, 3.4 assists and 1.8 steals as a junior
- Led his team to the finals of the Ninth Region tournament, falling to eventual state champion
 Covington Catholic
- Shot 35.2 percent from 3 point range and 82 percent at the free throw line
- One of three juniors to make the Louisville Courier-Journal's All-State First Team and one of two sophomores to make the first team in 2013. Made All-State First Team as a senior
- Named to the Lexington Herald-Leader's Boys All-State Basketball First Team as a senior, junior and sophomore
- Two-time Player of the Year by the Northern Kentucky Boys' Basketball Coaches Association and the Cincinnati Enquirer
- Three-time selection to the Kentucky All-State Basketball Team
- Averaged 18.5 points, 4.0 assists, 4.6 rebounds and 2.6 steals as a sophomore
- Shot 42 percent from 3-point line and 80 percent from the foul line as a sophomore
- Holmes High finished the 2012-13 season with a 32-3 record and a spot in Kentucky's Sweet 16 round

(V) @WVUHoops #HailWV

- Played for coach Mark Listerman
- Played AAU basketball for the Kentucky Travelers

							Bolden, J	ames												
			Total		3-Point		F-Throw:	s		Rebo	unds								Scori	ng
Season	gp-gs	min/avg	fg-fga	pct	fg-fga	pct	ft-fta	pct	off	def	tot	avg	pf	fo	ast	to	blk	stl	pts	avg
2016-17	5-0	46/9.2	9-18	.500	6-14	.429	1-2	.500	3	7	10	2.0	4	0	3	5	0	2	25	5.0
TOTAL	5-0	46/9.2	9-18	.500	6-14	.429	1-2	.500	3	7	10	2.0	4	0	3	5	0	2	25	5.0



JEVON CARTER

6-2 | 200 | G | Jr.

Proviso East HS Maywood, III.



Jevon Carter Highs

	Sea	ason	•	Ca	reer
Minute	s 29	two times		38	Baylor/2-28-15
Points	12	New Hampshire	2/11-20	28	VMI/11-26-14
Rebou	nds 6	Illinois/11-24		7	Oklahoma/1-13-15
Assists	8	Miss. Valley St./1	1-14	8	three times
Turnov	vers 3	New Hampshire	2/11-20	5	four times
Blocks	1	three times		3	Stephen F. Austin/3-18-16
Steals	6	Illinois/11-24		6	three times
FGM	5	New Hampshire	2/11-20	12	VMI/11-26-14
FGA	11	Miss. Valley St./	1-14	16	Baylor/2-28-15
FG%	.600 (3-5)	Mount St. Mary	s/11-11.857	(12-14)	VMI/11-26-14
3FGM	2	four times		7	Baylor/2-28-15
3FGA	6	two times		13	Baylor/2-28-15
3FG%	.400 (2-4)	Temple/11-25	1.000	(2-2)	Kansas/1-12-16
FTM	5	Virginia/12-3		7	N. Kentucky/11-13-15
FTA	5	Virginia/12-3		7	two times
FT%	1.000 (5-5)	Virginia/12-3	1.000	(7-7)	N. Kentucky/11-13-15

• Has appeared in 77 games, starting 46 contests

West Virginia (2016-17)

- Finished with a team high 11 points to go with five assists and three steals at Virginia
- Scored 10 points, had six rebounds and posted six steals in the NIT Season Tip-Off against Illinois
- Scored 12 points to go with five steals against New Hampshire
- Had 10 points, eight assists and four steals against Mississippi Valley State
- Scored 10 points in the season opener against Mount St. Mary's

West Virginia (2015-16)


- Named to the All-Big 12 Defensive Team
- Named to the Academic All-Big 12 Men's Basketball First Team
- Started all 35 contests at point guard
- Averaged 9.5 points and 2.9 rebounds per game
- Led the team with 114 assists and 59 steals
- Was 11th in the Big 12 in assists per game
- Finished fourth in the Big 12 in steals per game (1.69)
 Was eighth in the Big 12 in assist-to-turnover ratio
- Led the team with a 27.7 minutes per game average
- Hit a team-high 44 3-point field goals
- Posted a season-high 26 points on 6-of-9 shooting from 3 in the Big 12 Championship win over OU
- Scored 15 points against TCU in the Big 12 Championship
- Finished with a career high eight assists and seven points in the home win vs. Baylor
- Named Most Outstanding Player of the Chesapeake Energy Capital Classic
- Scored 21 points with three assists and five steals against UL Monroe
- Named to the all tournament team at the Las Vegas Invitational
- Scored 13 points against Richmond and 12 points vs. San Diego St. in the Las Vegas Invitational
- Started the season opener vs. N. Kentucky, finishing with 24 points, six assists and five steals

West Virginia (2014-15)

- Named to the All-Big 12 Defensive Team
- Named to the Academic All-Big 12 Rookie Team
- Appeared in all 35 games, starting four contests
- Averaged 8.1 points and 2.3 rebounds per game
- Was second on the team with 62 assists
- Led the Mountaineers in steals with 67
 Set the WVU freshman record for steals (67)
- 67 steals tied for the eighth most in a season in school history
- Led WVU with 48 3-point field goals
- 11 games in double figures
- Had six steals in the NCAA Tournament against Maryland
- Made his first career start at Baylor and finished with a game high 25 points
- Was 7-of-13 from 3-point range at Baylor, marking the 15th time a WVU player had 7 or more 3s in a game
- Had eight points vs. TCU, including the two game winning free throws with 0.9 seconds left in OT
- Became the 11th different player in school history to have six assists and six steals in a game
- Named the Eddie Barrett Most Outstanding Player of the Chesapeake Energy Capital Classic
- Scored 28 points on 12-of-14 shooting in 17 minutes against VMI
- With 28 points, he was three points shy of tying the school record for points in a game by a WVU freshman

						Carter, J	evon												
		Total		3-Point		F-Throw	s		Rebo	ounds								Scori	ng
gp-gs	min/avg	fg-fga	pct	fg-fga	pct	ft-fta	pct	off	def	tot	avg	pf	fo	ast	to	blk	stl	pts	avg
35-4	832/23.8	95-264	.360	48-153	.314	47-61	.770	39	43	82	2.3	67	0	62	41	3	67	285	8.1
35-35	970/27.7	111-290	.383	44-144	.306	67-90	.744	25	75	100	2.9	85	0	114	58	10	59	333	9.5
7-7	192/27.4	23-60	.383	10-34	.294	9-11	.818	2	20	22	3.1	13	0	29	10	4	21	65	9.3
77-46	1994/25.9	229-614	.373	102-331	.308	123-162	.759	66	138	204	2.6	165	0	205	109	17	147	683	8.9
	35-4 35-35 7-7	35-4 832/23.8 35-35 970/27.7	gp-gs min/avg fg-fga 35-4 832/23.8 95-264 35-35 970/27.7 111-290 7-7 192/27.4 23-60	gp-gs mln/avg fg-fga pct 35-4 832/23.8 95-264 .360 35-35 970/27.7 111-290 .383 7-7 192/27.4 23-60 .383	gp-gs min/avg fg-fga pct fg-fga 35-4 832/23.8 95-264 .360 48-153 35-35 970/27.7 111-290 .383 44-144 7-7 192/27.4 23-60 .383 10-34	gp-gs min/avg fg-fga pct fg-fga pct 35-4 832/23.8 95-264 .360 48-153 .314 35-35 970/27.7 111-290 .383 44-144 .306 7-7 192/27.4 23-60 .383 10-34 .294	Total 3-Point F-Throw gp-gs min/avg fg-fga pct fg-fga pct ft-fta 35-4 832/23.8 95-264 .360 48-153 .314 47-61 35-35 970/27.7 111-290 .383 44-144 .306 67-90 7-7 192/27.4 23-60 .383 10-34 .294 9-11	Total 3-Point F-Throws gp-gs mln/avg fg-fga pct fg-fga pct ff-fta pct 35-4 832/23.8 95-264 .360 48-153 .314 47-61 .770 35-35 970/27.7 111-290 .383 44-144 .306 67-90 .744 7-7 192/27.4 23-60 .383 10-34 .294 9-11 .818	gp-gs min/avg fg-fga pct fg-fga pct ff-fta pct off 35-4 832/23.8 95-264 .360 48-153 .314 47-61 .770 39 35-35 970/27.7 111-290 .383 44-144 .306 67-90 .744 25 7-7 192/27.4 23-60 .383 10-34 .294 9-11 .818 2	Total 3-Point F-Throws Rebo gp-gs min/avg fg-fga pct fg-fga pct ft-fta pct off def 35-4 832/23.8 95-264 .360 48-153 .314 47-61 .770 39 43 35-35 970/27.7 111-290 .383 44-144 .306 67-90 .744 25 75 7-7 192/27.4 23-60 .383 10-34 .294 9-11 .818 2 20	Total 3-Point F-Throws Rebounds gp-gs min/avg fg-fga pct fg-fga pct fi-fta pct off def tot 35-4 832/23.8 95-264 .360 48-153 .314 47-61 .770 39 43 82 35-35 970/27.7 111-290 .383 44-144 .306 67-90 .744 25 75 100 7-7 192/27.4 23-60 .383 10-34 .294 9-11 .818 2 20 22	Total 3-Point F-Throws Rebounds gp-gs min/avg fg-fga pct fg-fga pct ft-fta pct off def tot avg 35-4 832/23.8 95-264 .360 48-153 .314 47-61 .770 39 43 82 2.3 35-35 970/27.7 111-290 .383 44-144 .306 67-90 .744 25 75 100 2.9 7-7 192/27.4 23-60 .383 10-34 .294 9-11 .818 2 20 22 3.1	gp-gs min/avg fg-fga pct F-Throws Rebounds 35-4 832/23.8 95-264 .360 48-153 .314 47-61 .770 39 43 82 2.3 67 35-35 970/27.7 111-290 .383 44-144 .306 67-90 .744 25 75 100 2.9 85 7-7 192/27.4 23-60 .383 10-34 .294 9-11 .818 2 20 22 3.1 13	gp-gs min/avg fg-fga pct fg-fga pct ft-fta pct off def tot avg pf fo 35-4 832/23.8 95-264 .360 48-153 .314 47-61 .770 39 43 82 2.3 67 0 35-35 970/27.7 111-290 .383 44-144 .306 67-90 .744 25 75 100 2.9 85 0 7-7 192/27.4 23-60 .383 10-34 .294 9-11 .818 2 20 22 .3.1 13 0	gp-gs min/avg fg-fga pct F-Throws Rebounds 35-4 832/23.8 95-264 .360 48-153 .314 47-61 .770 39 43 82 2.3 67 0 62 35-35 970/27.7 111-290 .383 44-144 .306 67-90 .744 25 75 100 2.9 85 0 114 7-7 192/27.4 23-60 .383 10-34 .294 9-11 .818 2 20 22 3.1 13 0 29	gp-gs mln/avg fg-fga pct ff-fta pct off def to avg pf fo ast to 35-4 832/23.8 95-264 .360 48-153 .314 47-61 .770 39 43 82 2.3 67 0 62 41 35-35 970/27.7 111-290 .383 44-144 .306 67-90 .744 25 75 100 2.9 85 0 114 58 7-7 192/27.4 23-60 .383 10-34 .294 9-11 .818 2 20 22 3.1 13 0 29 10	gp-gs min/avg fg-fga pct fg-fga pct ft-fta pct off def tot avg pf fo ast to blk 35-4 832/23.8 95-264 .360 48-153 .314 47-61 .770 39 43 82 2.3 67 0 62 41 3 35-35 970/27.7 111-290 .383 44-144 .306 67-90 .744 25 75 100 2.9 85 0 114 58 10 7-7 192/27.4 23-60 .383 10-34 .294 9-11 .818 2 20 22 3.1 13 0 29 10 4	gp-gs min/avg fg-fga pct F-Throws Rebounds 35-4 832/23.8 95-264 .360 48-153 .314 47-61 .770 39 43 82 2.3 67 0 62 41 3 67 35-35 970/27.7 111-290 .383 44-144 .306 67-90 .744 25 75 100 2.9 85 0 114 58 10 59 7-7 192/27.4 23-60 .383 10-34 .294 9-11 .818 2 20 22 3.1 13 0 29 10 4 21	gp-gs min/avg fg-fga pct F-Throws Rebounds state to blk still pts 35-4 832/23.8 95-264 .360 48-153 .314 47-61 .770 39 43 82 2.3 67 0 62 41 3 67 285 35-35 970/27.7 111-290 .383 44-144 .306 67-90 .744 25 75 100 2.9 85 0 114 58 10 59 333 7-7 192/27.4 23-60 .383 10-34 .294 9-11 .818 2 20 22 3.1 13 0 29 10 4 21 65





CHASE HARLER

6-3 | 200 | G | Fr. Wheeling Central Catholic HS Moundsville, W.Va.



Chase Harler Highs

Season

Minute	s 14	two times
Points	9	New Hampshire/11-20
Reboui	nds 2	Mount St. Mary's/11-11
Assists	2	two times
Turnov	ers 1	three times
Blocks	0	
Steals	2	New Hampshire/11-20
FGM	3	New Hampshire/11-20
FGA	5	New Hampshire/11-20
FG%	1.000 (1-1)	Miss. Valley St./11-14
3FGM	3	New Hampshire/11-20
3FGA	5	New Hampshire/11-20
3FG%	.600 (3-5)	New Hampshire/11-20
FTM	1	two times
FTA	2	two times
FT%	.500 (1-2)	two times

• Has appeared in five career games

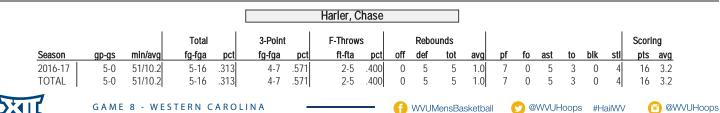
West Virginia (2016-17)

- Scored three points and had two assists against Manhattan
- Had nine points on 3-of-5 shooting from 3-point range against New Hampshire
- Scored first career basket against Mississippi Valley State and finished with three points
- Scored one free throw against Mount St. Mary's in his collegiate debut

High School

- Came to West Virginia from Wheeling Central HS
- Signed with the Mountaineers during the November signing period
- Two-time West Virginia Gatorade Boys Basketball Player of the Year
- Averaged 24.4 points, 6.7 rebounds, 2.4 assists and 1.4 blocks per game as a senior
- USA Today American Family Insurance All-USA West Virginia Player of the Year
- Three-time West Virginia First Team All-State selection
- Led Wheeling Central to the Class A W.Va. state championship finals
- Helped the Maroon Knights to the 2014 championship and a runner-up finish in 2015
- Appeared in the North South Boys Basketball game
- Captain of the Class A All-State Team
- Three-time selection to the All-OVAC First Team
- Played for coach Mel Stephens
- Set the school record for career points in his junior year
- Averaged 24.5 points, 6.0 rebounds, 4.0 assists and 1.7 blocks per game as a junior
- Played AAU basketball with the West Virginia Wildcats Select

• Averaged 22 points, seven rebounds and four assists on Wheeling Central's Class A state championship winning team as a sophomore



SAGABA KONATE

6-8 | 250 | F | Fr. Kennedy Catholic HS

Bamako, Mali



Sagaba Konate Highs

Season

Minute	is 19	Miss. Valley St./11-14
Points	11	Mount St. Mary's/11-11
Rebou	nds 6	Mount St. Mary's/11-11
Assists	2	Miss. Valley St./11-14
Turnov	ers 3	Miss. Valley St./11-14
Blocks	3	Miss. Valley St./11-14
Steals	3	New Hampshire/11-20
FGM	4	Miss. Valley St./11-14
FGA	8	two times
FG%	.600 (3-5)	Mount St. Mary's/11-11
3FGM	0	
3FGA	0	
3FG%	.000	
FTM	5	Mount St. Mary's/11-11
FTA	6	Mount St. Mary's/11-11
FT%	.833 (5-6)	Mount St. Mary's/11-11

• Has appeared in six career games

West Virginia (2016-17)

- Had seven points, four rebounds and two blocks against Manhattan
- Scored five points and grabbed four steals against Illinois in the NIT Season Tip Off
- Made his first collegiate start and had three steals against New Hampshire
- Finished with eight points, five rebounds and three blocks against Mississippi Valley State
- Scored 11 points and grabbed six rebounds in his first collegiate game against Mount St. Mary's

High School

- Signed with West Virginia during the November signing period
- Came to West Virginia from Kennedy Catholic HS in Hermitage, Pennsylvania
- Led Kennedy Catholic to its first Pennsylvania state championship in 15 years in 2016
- Scored 17 points, grabbed 22 rebounds and blocked two shots in the finals against MC&S
- Averaged 15.5 points, 11.1 rebounds and 2.2 blocks per game as a senior
- Pennsylvania Class A State Player of the Year
- Scored 27 points and grabbed 27 rebounds against Lincoln Park Charter
- Had 14 points and 15 rebounds against Constitution
- Averaged 16.3 points, 10.5 rebounds and 2.9 blocks per game as a junior
- Played for coach Rick Mancino
- Helped lead Kennedy Catholic to a 24-5 record as a junior
- \bullet Came to the United States prior to his junior year
- Played AAU Basketball for the Penn Ohio Athletic Club

							Konate, S	agaba	1											
			Total		3-Point		F-Throw	s		Rebo	unds								Scori	ng
Season	gp-gs	min/avg	fg-fga	pct	fg-fga	pct	ft-fta	pct	off	def	tot	avg	pf	fo	ast	to	blk	stl	pts	avg
2016-17	7-1	73/10.4	13-29	.448	0-0	.000	7-14	.500	10	12	22	3.1	12	0	2	7	9	4	33	4.7
TOTAL	7-1	73/10.4	13-29	.448	0-0	.000	7-14	.500	10	12	22	3.1	12	0	2	7	9	4	33	4.7







James Long Highs

	Sea	son	Ca	reer
Minutes	8	two times	8	two times
Points	10	Manhattan/11-28	10	Manhattan/11-28-16
Rebounds	0		1	Coll. of Charleston/11-29-14
Assists	2	New Hampshire/11-2	20 2	New Hampshire/11-20-16
Turnovers	1	two times	1	two times
Blocks	0		0	
Steals	3	New Hampshire/11-2	20 3	New Hampshire/11-20-16
FGM	3	Manhattan/11-28	3	Manhattan/11-28-16
FGA	4	Manhattan/11-28	4	Manhattan/11-28-16
FG% .750	(3-4)	Manhattan/11-28	1.000 (1-1)	three times
3FGM	2	two times	2	two times
3FGA	3	Manhattan/11-28	3	Manhattan/11-28-16
3FG% 1.000	(2-2)	New Hamsphire/11-2	201.000 (2-2	New Hampshire/11-20-16
FTM	2	Manhattan/11-28	2	Manhattan/11-28-16
FTA	3	Manhattan/11-28	3	Manhattan/11-28-16
FT% .667	(2-3)	Manhattan/11-28	.667 (2-3)	Manhattan/11-28-16

• Has appeared in 15 games at WVU

West Virginia (2016-17)

- Had a career best 10 points in eight minutes against Manhattan
- Scored six points on 2-of-2 from 3 to go with three steals against New Hampshire
- Had two steals in seven minutes against Mississippi Valley State
- Played three minutes in the opener against Mount St. Mary's

West Virginia (2015-16)

Did not see game action

West Virginia (2014-15)

- Saw action in 10 games
 Scored three points on 1-of-1 from 3-point range against Virginia Tech
- Scored three points on Point form s-point range against virg
 Saw three minutes of action against Wofford
- Played one minute at Northern Kentucky
- Had two points with a rebound against College of Charleston
- Scored two points against VMI in five minutes of action
- Played two minutes vs. George Mason
- Played two minutes against Lafayette

West Virginia (2013-14)

• Sat out due to NCAA transfer rules


Wofford

- Played in seven games at Wofford during the 2012-13 season
- Went 1 of 2 from the free throw line against Elon

High School

- Played three seasons at Woodberry Forest School in Virginia
- Scored 1,300 points in his career
- Named All Conference as a senior, averaging 18.0 points and four assists per game
- Averaged 16.0 points per game as a junior, earning All Conference honors
- As a sophomore, averaged 15.0 points per game and was named All Conference
- Also ran cross country during his sophomore year as his team captured the state championship
- Spent freshman year at Hargrave Military Academy, where he played football and basketball

							Long, Ja	ames												
			Total		3-Point		F-Throw	s		Rebo	unds								Scori	ng
Season	gp-gs	min/avg	fg-fga	pct	fg-fga	pct	ft-fta	pct	off	def	tot	avg	pf	fo	ast	to	blk	stl	pts	avg
2014-15	10-0	21/2.1	3-6	.500	1-3	.333	0-0	.000	1	1	2	0.2	2	0	0	0	0	0	7	0.7
2016-17	5-0	31/6.2	5-10	.500	4-7	.571	2-3	.667	0	0	0	0.0	4	0	3	2	0	6	16	3.2
TOTAL	15-0	52/3.5	8-16	.500	5-10	.500	2-3	.667	1	1	2	0.1	6	0	3	2	0	6	23	1.5



Elijah Macon Highs

-	Sea	ason	Ca	reer
Minutes	17	Mount St. Mary's/11-	11 24	two times
Points	9	Illinois/11-24	18	Stetson/11-20-15
Rebounds	6	Illinois/11-24	10	Bethune-Cookman/11-23-15
Assists	1	four times	3	Baylor/2-28-15
Turnovers	1	three times	4	Virginia/12-8-15
Blocks	3	Mount St. Mary's/11-	11 3	three times
Steals	1	three times	2	three times
FGM	3	Illinois/11-24	8	Stetson/11-20-15
FGA	4	Illinois/11-24	8	five times
FG% 1.0	00 (1-1)	Manhattan/11-28	(8-8) 000.	Stetson/11-20-15
3FGM	0		0	
3FGA	0		0	
3FG%	.000		.000	
FTM	3	Illinois/11-24	5	Wofford/12-22-14
FTA	4	Mount St. Mary's/11-	11 8	Baylor/2-7-15
FT% 1.00	00 (3-3)	Illinois/11-24	1.000 (5-5)	Wofford/12-22-14

Has played in 74 games, starting eight contests

West Virginia (2016-17)

- Had nine points and six rebounds in 12 minutes in the NIT Season Tip-Off against Illinois
- Scored six points against Mississippi Valley State
- Started and scored five points in the opener against Mount St. Mary's

West Virginia (2015-16)

- Played in all 35 games, starting one contest
- Averaged 4.5 points and 3.0 rebounds per game
- Shot 52.6 percent from the field
- Had 16 blocks and 12 steals
- Averaged 13.2 minutes per contest
- Scored six points against Kansas in the Big 12 Championship
- Made his first start of the season against Texas Tech and finished with eight points
- Scored four points at Kansas
- Grabbed seven rebounds against Kansas State
- Scored eight points against Texas
- Had nine points and grabbed four rebounds at Oklahoma
- Scored nine points with five rebounds in the win at Kansas State
- Scored nine points at Virginia Tech
- Scored 12 points against Marshall
- Had eight points and five rebounds against UL Monroe
- Scored five points with two blocks against Richmond
- First career double-double with 13 points and 10 rebounds against Bethune-Cookman
- Scored a career-high 18 points (8-of-8 from the field) with seven rebounds against Stetson

West Virginia (2014-15)

- Named to the Academic All-Big 12 Men's Basketball Second Team
- Played in 34 games, starting one contest
- Averaged 4.3 points and 2.7 rebounds per game
- Averaged 13.1 minutes per contest
- Shot 45.8 percent from the field
- Had 25 assists, 16 blocks and 10 steals
- Team wore RMP patch on their uniforms in memory of his mother, Renai Payne, who passed away
- on Nov. 16 after a courageous battle with cancer
- Had four points and five rebounds against Baylor in the Big 12 Championship
- Scored eight points with four rebounds against Oklahoma State
- Scored nine points and had five rebounds at Baylor
- Scored seven points with two assists and two steals against Baylor
- Made his first career start at Oklahoma, finished with eight points
- Scored nine points in nine minutes against Oklahoma

- Scored five points against Monmouth in his first game as a Mountaineer

West Virginia (2013-14)

Sat out from competition

							Macon, E	Elijah												
			Total		3-Point		F-Throw:	s		Rebo	ounds								Scori	ng
Season	gp-gs	min/avg	fg-fga	pct	fg-fga	pct	ft-fta	pct	off	def	tot	avg	pf	fo	ast	to	blk	stl	pts	avg
2014-15	33-1	433/13.1	55-120	.458	0-0	.000	31-60	.517	42	46	88	2.7	63	1	25	41	16	10	141	4.3
2015-16	35-1	462/13.2	60-114	.526	0-0	.000	37-80	.463	43	62	105	3.0	68	3	18	33	16	12	157	4.5
2016-17	6-6	73/12.2	10-16	.625	0-0	.000	9-13	.692	7	7	14	2.3	8	0	4	3	3	3	29	4.8
TOTAL	74-8	968/13.1	125-250	.500	0-0	.000	77-153	.503	92	115	207	2.8	139	4	47	77	35	25	327	4.4





- First game in double figures (11 points) against Wofford • Had six points with seven rebounds and two blocks against UConn in Puerto Rico Tip Off Champ.
- Scored nine points against George Mason

DAXTER MILES JR. 6-3 | 200 | G | Jr.

Notre Dame Prep Dunbar HS Baltimore, Md.



Daxter Miles Jr. Highs

Sea	ason	Ca	reer
Minutes 20	Temple/11-25	42	Kansas/3-3-15
Points 11	Manhattan/11-28	23	Kansas/3-3-15
Rebounds 3	Manhattan/11-28	6	two times
Assists 3	Temple/11-25	5	Baylor/2-28-15
Turnovers 1	two times	4	Kansas/3-3-15
Blocks 0		1	four times
Steals 3	Illinois/11-24	6	San Diego St./11-27-15
FGM 4	Manhattan/11-28	8	two times
FGA 6	two times	15	Kansas/3-3-15
FG% 1.000 (3-3)	Virginia/12-3	1.000 (3-3)	Virginia/12-3-16
3FGM 2	Illinois/11-24	5	two times
3FGA 5	Illinois/11-24	10	Texas Tech/3-2-16
3FG% 1.000 (1-1)	two times	1.000 (2-2)	Oklahoma State/2-21-15
FTM 2	Manhattan/11-28	4	two times
FTA 2	Manhattan/11-28	8	two times
FT% 1.000 (2-2)	Manhattan/11-28	1.000 (3-3)	two times

• Has played in 71 games, starting 66 of those contests

West Virginia (2016-17)

- Finished with seven points on 3-of-3 shooting at Virginia
- Scored 11 points against Manhattan
- Had eight points, two assists and three steals in his first game of the season against Illinois

West Virginia (2015-16)

- Named to the Academic All Big 12 Men's Basketball First Team
- Averaged 9.4 points and 2.1 rebounds per game
- Averaged 24.9 minutes per contest
- Shot 42.7 percent from the field
- Made 40 3 point field goals
- Had 43 assists and 46 steals
- Ranked 11th in the Big 12 in steals per game (1.44)
- Scored 15 points on 5-of-10 shooting from 3-point range against Texas Tech
- Missed the Texas and Oklahoma games with a strained right hamstring
- Had a season-high 20 points, including 4-of-5 from 3-point range, in the home win vs. Baylor
- Scored 11 points at Texas Tech and at Iowa State
- Missed the first game of his career against Oklahoma State with a sore ankle
- Scored 14 points, including 3-of-5 from 3-point range, at TCU
- Finished with 10 points at Kansas State
- Scored 12 points against Eastern Kentucky
- Had 14 points and five steals against Marshall
- Scored 18 points on 4 of 7 shooting from 3 against UL Monroe
- Scored 18 points with four steals against Kennesaw State
- Named to the all-tournament team at the Las Vegas Invitational
- Scored 14 points and had six steals in the win over San Diego State
- Had 14 points against Bethune-Cookman
- Scored 13 points against Stetson
- Had 11 points and five rebounds against James Madison in Charleston
- Scored 19 points with three assists and four steals in the opener against Northern Kentucky

West Virginia (2014-15)

- Started all 35 games as a true freshman
- Named to the Academic All Big 12 Rookie Team
- Averaged 7.3 points and 2.3 rebounds per game
- Averaged 20.5 minutes per contest
- Hit 41 3 point field goals
- Had 34 assists and 38 steals
- Recorded double figures in 15 games
- Scored 12 points against Maryland in the NCAA Tournament
- Had 10 points against Buffalo in the NCAA Tournament
- Had 11 points against Baylor in the Big 12 Championship
- Scored 15 points against Oklahoma State
- Had a career-high 23 points at Kansas
- Had 12 points to go with five steals and three assists in the win over Texas
- Scored 12 points with three steals against Texas Tech
- Scored 10 points, including the game-tying basket at the end of regulation against TCU
- Scored 10 points in the win over UConn in the Puerto Rico Tip-Off championship

							Miles Jr.,	Daxte												
			Total		3-Point		F-Throw	s		Rebo	unds								Scori	ng
Season	gp-gs	min/avg	fg-fga	pct	fg-fga	pct	ft-fta	pct	off	def	tot	avg	pf	fo	ast	to	blk	stl	pts	avg
2014-15	35-35	718/20.5	93-228	.408	41-115	.357	28-53	.528	40	40	80	2.3	89	1	34	25	2	38	255	7.3
2015-16	32-30	797/24.9	106-248	.427	40-132	.303	50-83	.602	24	44	68	2.1	85	1	43	43	2	46	302	9.4
2016-17	4-1	64/16.0	11-19	.579	5-10	.500	2-3	.667	2	4	6	1.5	8	0	7	3	0	6	29	7.3
TOTAL	71-66	1579/22.2	210-495	.424	86-257	.335	80-139	.576	66	88	154	2.2	182	2	84	71	4	90	586	8.3





TEYVON MYERS

6-2 | 185 | G | Sr. Williston State College Grover Cleveland HS Brooklyn, N.Y.



Teyvon Myers Highs

	Se	ason	Car	eer
Minut	es 22	Temple/11-25	22	Temple/11-25-16
Point	s 15	Temple/11-25	15	Temple/11-25-16
Rebo	unds 4	Miss. Valley St./11-1	4 4	Miss. Valley St./11-14-16
Assist	s 2	three times	3	Texas Tech/1-23-16
Turno	vers 3	Temple/11-25	3	Temple/11-25-16
Blocks	. 0		0	
Steal	5 1	five times	2	UL Monroe/12-13-15
FGM	7	Temple/11-25	7	Temple/11-25-16
FGA	11	Temple/11-25	11	Temple/11-25-16
FG%	.636 (7-11)	Temple/11-25	1.000 (2-2)	two times
3FGM	2	Miss. Valley St./11-1	4 2	two times
3FGA	3	Miss. Valley St./11-1	4 5	Bethune-Cookman/11-23-15
3FG%	1.000 (1-1)	two times	1.000 (1-1)	four times
FTM	3	Manhattan/11-28	4	two times
FTA	4	two times	4	three times
FT%	1.000 (2-2)	two times	1.000 (4-4)	two times

• Has played in 36 games, starting four contests

West Virginia (2016-17)

- Scored six points with two assists at Virginia
- Posted a career-high 15 points on 7-of-11 shooting against Temple in the NIT Season Tip-Off
- Scored eight points against Illinois in the NIT Season Tip-Off
- Had 11 points of 5 of 8 shooting in 16 minutes against New Hampshire
- Scored a career-best 12 points against Mississippi Valley State
- Scored eight points in the season opener against Mount St. Mary's

West Virginia (2015-16)

- Averaged 2.4 points and 0.8 rebounds per game
- Averaged 8.6 minutes per game
- Had 15 assists and seven steals
- Hit nine 3-point field goals
- Finished with seven points in the win at Oklahoma State
- Started and finished with two points against lowa State
- Started and scored two points against Oklahoma
- Made his first collegiate start at Texas and finished with six points
- Scored two points at Kansas and against TCU
- Was 2-of-2 from the field for five points in the win at lowa State
- Scored seven points with three rebounds in eight minutes against Kansas State
- Finished with three assists in five minutes at Texas Tech
- Had four points playing a season high 18 minutes against Oklahoma State
- Scored four points at Kansas State
- Had five points against Eastern Kentucky
- Scored five points against UL Monroe
- Had 10 points against Bethune Cookman
- Scored three points against Stetson

Prior to West Virginia

- Previously attended Williston State College in Williston, North Dakota
- Leading scorer in junior college at 25.0 points per game on 45.4 percent shooting in 2014-15
- Shot 36.7 percent (77-of-210) from 3-point range and 85.2 percent (195-of-229) from the free throw line
- Averaged 4.0 rebounds and 3.4 assists per game, and recorded 46 steals in 30 games
- Reached double figures in every game and had a season-high 55 points against North Dakota State
 College of Science
- Had 22 games of 20 points or more and seven games with 30 or more points
- Played for coach Cory Fehringer at Williston
- Started 28 of 38 contests and led Williston to a school-record 25 regular season wins and a national ranking of No. 14
- Region 13 Division I NJCAA All-Region Team
- Honorable Mention All-American by NJCAA
- Previously attended Allan Hancock College in Santa Maria, California
- Averaged 26.5 points per game

 \bullet Shot 44.1 percent from the field, 37.0 percent from 3-point range and 84.0 percent from the free throw line

• Attended Grover Cleveland High in Reseda, California and Boys & Girls High School in New York City

(V) @WVUHoops #HailWV

							Myers, Te	eyvon												
			Total		3-Point		F-Throw	s		Rebo	unds								Scori	ng
Season	gp-gs	min/avg	fg-fga	pct	fg-fga	pct	ft-fta	pct	off	def	tot	avg	pf	fo	ast	to	blk	stl	pts	avg
2015-16	29-4	249/8.6	21-59	.356	9-29	.310	18-23	.783	4	18	22	0.8	23	0	15	16	0	7	69	2.4
2016-17	7-0	126/18.0	25-52	.481	5-8	.625	11-16	.688	5	9	14	2.0	8	0	9	7	0	5	66	9.4
TOTAL	36-4	375/10.4	46-111	.414	14-37	.378	29-39	.744	9	27	36	1.0	31	0	24	23	0	12	135	3.8



TARIK PHILLIP

6-3 | 195 | G | Sr.

Independence CC Queen City Prep (N.C.) Brooklyn, N.Y.



Tarik Phillip Highs

	Sea	son	Ca	reer
Minutes	29	Temple/11-25	34	Oklahoma/2-20-16
Points	13	Temple/11-25	22	lowa State/2-22-16
Rebounds	5	two times	5	six times
Assists	4	New Hampshire/11-20	10	Stetson/11-20-15
Turnovers	3	Mount St. Mary's/11-11	6	Stephen F. Austin/3-18-16
Blocks	0		3	TCU/3-10-16
Steals	2	three times	5	Kansas State/2-11-15
FGM	4	two times	6	three times
FGA	9	two times	11	Texas/2-16-16
FG% 1.000	0 (4-4)	Miss. Valley St./11-141.000) (2-2)	four times
3FGM	2	Temple/11-25	6	lowa State/2-22-16
3FGA	3	two times	8	lowa State/2-22-16
3FG% 1.00	DO (1-1)	Miss. Valley St./11-141.000) (2-2)	Marshall/12-17-15
FTM	4	New Hampshire/11-20	8	two times
FTA	6	New Hampshire/11-20	9	three times
FT% 1.00	0 (2-2)	Mount St. Mary's/11-111.00	00 (8-8)	LSU/12-4-14

Has appeared in 76 games, making six career starts

West Virginia (2016-17)

- Had seven points and two assists at Virginia
- Scored 13 points against Temple in the NIT Season Tip-Off
- Had seven points and two steals against Illinois in the NIT Season Tip-Off
- Had 10 points, five rebounds, four assists and two steals against New Hampshire
- Scored nine points with five rebounds against Mississippi Valley State
- Made first career start against Mount St. Mary's and finished with nine points

West Virginia (2015-16)

- Appeared in all 35 contests
- Averaged 9.3 points and 2.5 rebounds per game
- Shot 41.7 percent from the field and 40.9 percent from 3 point range
- Shot 70.5 percent from the free throw line with a team-leading 103 made free throws
- Had 98 assists and 53 steals
- Averaged 22.3 minutes per game off the bench
- Was eighth in the Big 12 in steals per game (1.51)
- Finished 14th in the Big 12 in free throw percentage
- Finished with 13 points and three blocks against TCU in the Big 12 Championship
- Scored 11 points at Baylor
- Had 13 points against Texas Tech
- Scored a career high 22 points, including 6 of 8 from 3 point range, against Iowa State
- Posted a team high 17 points against Oklahoma
- Had 19 points and four assists at Texas
- Scored 11 points at Kansas
- Had nine points and seven assists in the win at Iowa State
- Had 15 points at Florida, including three 3-point field goals
- Scored 20 points, including eight points in the final 58 seconds, in the win at Texas Tech
- Had seven points, five rebounds, two assists, one block and three steals at Oklahoma
- Scored a career-high 18 points with three assists in the win at TCU
- Posted 14 points, including the go-ahead basket, in the double-overtime win at Kansas State
- Scored 12 points at Virginia Tech
- Had nine points and five assists against Eastern Kentucky
- Scored 11 points with four assists against Marshall
- Had 10 points and four assists against UL Monroe
- Registered a career high 10 assists against Stetson

West Virginia (2014-15)

- Appeared in 34 games as a sophomore
- Averaged 4.1 points per contest
- Shot 46.9 percent from the field
- Averaged 12.9 minutes per game
- Had 28 assists and 38 steals
- Had six points and four rebounds against Maryland in the NCAA Tournament
- Scored nine points against Buffalo in the NCAA Tournament, including a late 3 to help seal the win
- Had eight points with three assists against Oklahoma State
- Scored a season-high 13 points at Kansas

							Phillip,	Tarik												
			Total		3-Point		F-Throw	s		Rebo	unds								Scorii	ng
Season	gp-gs	min/avg	fg-fga	pct	fg-fga	pct	ft-fta	pct	off	def	tot	avg	pf	fo	ast	to	blk	stl	pts	avg
2014-15	34-0	439/12.9	45-96	.469	6-28	.214	42-61	.689	21	30	51	1.5	49	0	28	33	2	38	138	4.1
2015-16	35-0	782/22.3	93-223	.417	36-88	.409	103-146	.705	24	63	87	2.5	87	3	98	71	9	53	325	9.3
2016-17	7-6	153/21.9	21-44	.477	5-14	.357	11-20	.550	4	18	22	3.1	13	0	14	6	0	9	58	8.3
TOTAL	76-6	1374/18.1	159-363	.438	47-130	.362	156-227	.687	49	111	160	2.1	149	3	140	110	11	100	521	6.9





Logan Routt Highs

	-	•
	Sea	ison
Minute	s 5	Manhattan/11-28
Points	3	Manhattan/11-28
Reboui	nds 3	Manhattan/11-28
Assists	0	
Turnov	ers 1	two times
Blocks	1	New Hampshire/11-20
Steals	0	
FGM	1	two times
FGA	2	Manhattan/11-28
FG%	1.000 (1-1)	New Hampshire/11-20
3FGM	0	
3FGA	0	
3FG%	.000	
FTM	1	Manhattan/11-28
FTA	2	Manhattan/11-28
FT%	.500 (1-2)	Manhattan/11-28

• Has appeared in four career games

West Virginia (2016-17)

- Scored three points and grabbed three rebounds in five minutes of action vs. Manhattan
- Played three minutes against Illinois in the NIT Season Tip-Off
- Scored his first collegiate basket against New Hampshire
- Played three minutes in his first collegiate game vs. Mississippi Valley State

West Virginia (2015-16)

• Sat out his freshman season from competition

In High School

- Tallied 1,089 career points at Cameron High
- Scored 493 points as a senior
- Averaged 20 points, four assists, 14 rebounds and six blocks per game
- Set school records for blocks in a season (146) and career (325)
- Shot 66 percent from the field
- Had 22 double-doubles and three triple-doubles
- Mason-Dixon Co-Player of the Year
- Named an OVAC All-Star and North-South All-Star
- All-State Class A First Team
- All-USA Today Team Second Team selection
 Played for coach Chad Clutter
- Played AAU basketball for the West Virginia Reign
- Was a three-year starter at quarterback
- Captain who was named honorable mention all-state
- Recorded 13 wins as a starter
- Played baseball for three years in high school
- Earned OVAC First-Team honors
- Was OVAC Player of the Year Runner-Up
- Had eight career home runs and hit .380 as a junior
- Earned third team all-state honors

							Routt, L	ogan												
			Total		3-Point		F-Throw	s		Rebo	unds								Scori	ng
Season	gp-gs	min/avg	fg-fga	pct	fg-fga	pct	ft-fta	pct	off	def	tot	avg	pf	fo	ast	to	blk	stl	pts	avg
2016-17	4-0	15/3.8	2-3	.667	0-0	.000	1-2	.500	3	2	5	1.3	6	0	0	2	1	0	5	1.3
TOTAL	4-0	15/3.8	2-3	.667	0-0	.000	1-2	.500	3	2	5	1.3	6	0	0	2	1	0	5	1.3






BRANDON WATKINS

6-9 | 225 | F | Sr.

Grady HS Decatur, Ga.



Brandon Watkins Highs

ison	Car	eer
Temple/11-25	25	Marshall/12-14-13
Mount St. Mary's/11-11	14	Kansas State/2-11-15
Mount St. Mary's/11-11	11	Marshall/12-14-13
three times	2	two times
three times	4	Marshall/12-14-14
Miss. Valley St./11-14	5	Texas/1-13-14
three times	2	six times
two times	6	two times
Miss. Valley St./11-14	11	Texas/3-13-14
Illinois/11-24 1.000 (3-3)	Kansas/2-8-14
	0	
	0	
.0	00	
two times	2	five times
Mount St. Mary's/11-11	5	Mount St. Mary's/11-11-16
Manhattan/11-28 2-2 (1.0	00)	three times
	Mount St. Mary's/II-II Mount St. Mary's/II-II three times Miss. Valley St./II-I4 three times two times Miss. Valley St./II-I4 Illinois/II-24 1.000 (.0 two times Mount St. Mary's/II-II	Temple/II-25 25 Mount St. Mary's/II-11 14 Mount St. Mary's/II-11 11 three times 2 Mos. Valley St./II-14 5 three times 2 two times 6 Miss. Valley St./II-14 11 Illinois/II-24 1.000 (3:3) 0 0 0 00 00 000 000 000

• Has played in 84 career games, making one start

West Virginia (2016-17)

- Scored six points with three rebounds and two steals at Virginia
- Posted seven points with two steals against Manhattan
- Scored six points on 3-of-3 shooting from the field against Illinois in the NIT Season Tip-Off
- Had eight points, seven rebounds and two blocks against Mississippi Valley State
- Scored nine points and grabbed eight rebounds in 12 minutes against Mount St. Mary's

West Virginia (2015-16)

- Played in 23 contests
- Scored 14 points and grabbed 24 rebounds
- Blocked six shots
- Missed the first six games recovering from off-season knee surgery
- Scored two points at Florida
- Had two points and two rebounds against Oklahoma State
- Grabbed five rebounds and had two blocks in the win at TCU
- Scored six points with six rebounds in his first game back against Kennesaw State

West Virginia (2014-15)

- Named to the Academic All Big 12 Men's Basketball Second Team
- Played in 23 games before a knee injury sidelined him for the remainder of the season
- Averaged 1.9 points and 1.4 rebounds per game
- Blocked 14 shots
- Finished with a career-high 14 points and nine rebounds in 17 minutes in the win over Kansas State
- Had two blocks at Oklahoma
- Scored two points against Texas Tech
- Had four points and four rebounds at Texas Tech
- Finished with six points and eight rebounds in seven minutes at TCU
- Had five points against Marshall
- Scored two points at Northern Kentucky
- Missed the first seven games due to illness
- Returned for the LSU game and finished with two points and two blocks

West Virginia (2013-14)

- Played in 32 games, making one start
- Averaged 11.3 minutes per game
- Averaged 2.7 points and 2.8 rebounds per contest
- Shot 45.2 percent from the field
- Led West Virginia in blocks with 24
- Team highs of 10 points and seven rebounds against Texas in Big 12 Championship
- Scored four points against TCU
- Grabbed five rebounds against lowa State
- Had six rebounds, five blocks and four points against Texas
- Finished with five points and eight rebounds at Texas Tech
- Made his first career start vs. William & Mary, finished with two points and four rebounds
- Had eight rebounds, three blocks and two steals in 16 minutes against Purdue
- Named Most Outstanding Player of the Chesapeake Energy Capital Classic
- First career double double with 12 points and 11 rebounds against Marshall

						۷	Vatkins, B	rando	n											
			Total		3-Point		F-Throw	s		Rebo	unds								Scori	ng
Season	gp-gs	min/avg	fg-fga	pct	fg-fga	pct	ft-fta	pct	off	def	tot	avg	pf	fo	ast	to	blk	stl	pts	avg
2013-14	32-1	361/11.3	38-84	.452	0-0	.000	9-25	.360	38	51	89	2.8	78	3	10	10	24	11	85	2.7
2014-15	23-0	154/6.7	19-41	.463	0-0	.000	6-14	.429	21	12	33	1.4	27	0	4	15	14	5	44	1.9
2015-16	23-0	125/5.4	6-18	.333	0-0	.000	2-6	.333	10	14	24	1.0	30	0	4	10	6	1	14	0.6
2016-17	6-0	92/15.3	19-31	.613	0-0	.000	2-8	.250	10	16	26	4.3	7	0	3	3	4	9	40	6.7
TOTAL	84-1	732/8.7	82-174	.471	0-0	.000	19-53	.358	79	93	172	2.0	142	3	21	38	48	26	183	2.2





Lamont West Highs

Minut	es 18	New Hampshire/11-20
Points	s 13	New Hampshire/11-20
Rebou	unds 8	Mount St. Mary's/11-11
Assist	s 3	New Hampshire/11-20
Turno	vers 1	two times
Blocks	1	two times
Steals	1	three times
FGM	5	New Hampshire/11-20
FGA	8	two times
FG%	.750 (3-4)	Virginia/12-3
3FGM	2	two times
3FGA	4	Illinois/11-24
3FG%	.667 (2-3)	two times
FTM	6	Manhattan/11-28
FTA	8	Manhattan/11-28
FT%	1.000 (4-4)	Miss. Valley St./11-14
	()	· · · · · · · · · · · · · · · · · · ·

• Has played in seven career games

West Virginia (2016-17)

- Scored eight points, including two 3-pointers, in nine minutes at Virginia
- Had six points on 6-of-8 shooting from the free throw line against Manhattan
 - Scored seven points in nine minutes against Illinois in the NIT Season Tip-Off
- Had 13 points on 5 of 8 shooting and three assists in 18 minutes against New Hampshire
- Scored 12 points in nine minutes against Mississippi Valley State
- Scored seven points and grabbed eight rebounds vs. Mount St. Mary's in his first collegiate game

West Virginia (2015-16)

• Sat out his first season from competition

In High School

- Averaged 17.8 points, 7.7 rebounds, 1.4 assists and 2.6 blocks per game at Miller Grove High in Lithonia, Georgia
- Shot 59 percent from the field and 73 percent from the free throw line
- Led Miller Grove to a 27-4 record and a 14-0 mark in Region 6-AAAAA, falling shy of the Class AAAAA state championship
- Had double-doubles with 11 points and 12 rebounds against Druid Hills and 14 points and 10 rebounds against Southwest DeKalb
- Played for coach Sharman White
- Earned a spot on the 2015 DeKalb County Boys' All-Star team
- Earned Class AAAAA Georgia All-State Honorable Mention honors

Previously attended Withrow High in Cincinnati, the same school as current Mountaineer Devin
Williams

								West, La	mont												
				Total		3-Point		F-Throws	s		Rebo	unds								Scorir	ng
S	Season	gp-gs	min/avg	fg-fga	pct	fg-fga	pct	ft-fta	pct	off	def	tot	avg	pf	fo	ast	to	blk	stl	pts	avg
	016-17 OTAL	7-0 7-0	82/11.7 82/11.7	17-39 17-39	.436 .436	6-17 6-17	.353 .353	13-16 13-16	.813 .813		10 10	17 17	2.4 2.4		0 0	6 6	2 2	2 2	3 3	53 53	7.6 7.6



Game #1

No. 20/18 West Virginia 87, Mount St. Mary's 59 Nov. 11, 2016 • WVU Coliseum

Morgantown, W.Va.

			Total	3-Ptr		Rel	ound	İs							
	Player		FG-FGA	FG-FGA	FT-FTA	Off	Def	Tot	PF	TP	Α	то	Blk	Stl	Min
05	Wray, Chris	f	2-3	0-0	1-2	2	1	3	3	5	1	3	0	1	19
01	Sallah, Mawdo	с	0-2	0-0	1-2	1	1	2	4	1	0	0	0	0	14
00	Robinson, Junior	g	1-10	1-6	2-2	1	2	3	2	5	3	1	1	2	32
23	Alexander, Greg	g	5-11	4-9	1-2	0	1	1	0	15	0	0	2	2	30
55	Long, Elijah	g	5-10	0-2	4-4	0	5	5	3	14	- 4	8	0	0	28
04	Nwandu, Khalid		0-2	0-0	3-6	0	2	2	3	3	0	3	1	0	14
10	Wilson, Miles		4-8	1-2	2-2	2	2	- 4	4	11	0	3	1	0	21
11	Miller, Will		1-4	1-4	0-0	0	1	1	1	3	1	2	0	1	18
12	Glover, Charles		0-1	0-1	0-0	0	0	0	0	0	1	1	0	0	7
20	Gurdon, Sean		0-0	0-0	0-0	0	1	1	0	0	0	0	0	0	2
25	Thurston, Bryce		1-1	0-0	0-0	0	1	1	0	2	0	0	0	0	- 4
54	Gomes, Ryan		0-2	0-0	0-0	1	3	4	5	0	0	0	0	0	11
	Team					- 4	1	5							
	Totals		19-54	7-24	14-20	11	21	32	25	59	10	21	5	6	200
3	FG % 1st Half: 7-28 25.09 FG % 1st Half: 4-15 26.79 FT % 1st Half: 6-8 75.09	6 2n	d half: 3	-26 46. -9 33. -12 66.	3% Gai		9-54 7-24 4-20	2	5.2% 9.2% 0.0%						Deadba teboun 3
We	st Virginia 87 • 1-0		Total	3-Ptr		Rel	ounc	ds .							
22	Player		FG-FGA	FG-FGA	FT-FTA	Off	Def	Tot	PF	TP	А	то	Blk	Stl	Min
11	Adrian, Nathan	f	4-6	1-2	4-5	1	2	3	3	13	3	2	0	0	22
23	Ahmad, Esa	f	4-10	0-0	0-0	1	2	3	1	8	2	1	0	0	21
45	Macon, Elijah	c	2-3	0-0	1-4	1	2	3	1	5	1	1	3	1	17
02	Carter, Jevon	g	4-8	1-5	1-2	0	2	2	1	10	2	1	0	0	27
12	Phillip, Tarik	g	3-5	1-2	2-2	Ő	3	3	2	9	2	3	Ő	1	15
00	Myers, Teyyon		3-7	0-1	2-3	0	1	1	1	8	1	0	0	1	20
03	Bolden, James		2-5	2-4	0-0	1	1	2	2	6	0	0	0	0	14
13	Long, James		0-0	0-0	0-0	0	0	0	1	0	0	0	0	0	3
14	Harler, Chase		0-4	0-0	1-2	0	2	2	2	1	0	1	0	0	14
15	West, Lamont		3-8	1-3	0-0	5	3	8	4	7	0	1	1	1	14
20	Watkins, Brandon		4-5	0-0	1-5	- 4	4	8	1	9	1	1	0	1	12
						1						1	1	1	9
	Bender, Maciej		0-1	0-1	0-0	1	0	1	0	0	0				
25	Bender, Maciej Konate, Sagaba		0-1 3-5	0-1	5-6	1	4	1	0	0	0	1	2	0	
25	Konate, Sagaba Team		3-5	0-0	5-6	2 3	4	6 3	2	11	0	1	2		12
25	Konate, Sagaba					2	4	6						0	12
25 50 I 31 Offic Tech Atter	Konate, Sagaba Team Totals FG % 1st Half: 17-31 54.89 FG % 1st Half: 1-7 14.39 FT % 1st Half: 8-14 57.19 ials: Rey Natili, Genry Pollard, T inical fouls: Mount St. Marys-N dance: 10510	6 2r 6 2r ommy one. W	3-5 32-67 d half: 15 d half: 5 d half: 9 Short est Virginia	0-0 6-18 5-36 41.3 -11 45.9 -15 60.0	5-6 17-29 7% Gai 5% Gai	2 3 19 ne: 3 ne: 3	4 0 26	6 3 45 4 3	2	11	0	1	2	6	12 200 Deadb
25 50 31 Offic Tech Atter Gom	Konate, Sagaba Team Totals EG % 1st Halt: 17-31 54.89 EG % 1st Halt: 17-7 14.39 FT % 1st Halt: 8-14 57-131 ials: Ray Natili, Gerry Pollard, T nincial fouls: Mount St. Mary's-N dance: 10510 ese (MSM) fouled out with 2-24	6 2n 6 2n ommy one. W remaini	3-5 32-67 id half: 15 id half: 5 id half: 9 Short est Virginia ng in the g	0-0 6-18 5-36 41.3 -11 45.5 -15 60.0 I-None. ame.	5-6 17-29 7% Gai 5% Gai	2 3 19 ne: 3 ne: 3	4 0 26 26 2-67 6-18	6 3 45 4 3	2 21 7.8% 3.3% 8.6%	11 87	0	1	7	6	12 200 Deadb Rebour
25 50 1 31 Offic Tech Atter Gom	Konate, Sagaba Team Totals FG % 1st Half: 17-31 54.89 FG % 1st Half: 1-7 14.39 FT % 1st Half: 8-14 57.19 ials: Rey Natili, Genry Pollard, T inical fouls: Mount St. Marys-N dance: 10510	6 2r 6 2r ommy one. W	3-5 32-67 id half: 15 id half: 9 Short est Virginia ng in the g 2nd Tr	0-0 6-18 5-36 41.3 -11 45.9 -15 60.0	5-6 17-29 7% Gai 5% Gai	2 3 19 ne: 3 ne: 3	4 0 26 26 2-67 6-18	6 3 45 4 3 5	2 21 7.8% 3.3%	11	0 12	1	2 7	6 F	12 200 Deadba

Recap

Last FG - MOUNT 2nd-04:10, WVU 2nd-01:30. Largest lead - MOUNT None, WVU by 30 2nd-00:33. MOUNT led for 00:00 WVU led for 37:45. Game was:

West Virginia forced 21 turnovers that turned into 26 points and that powered the 20th-ranked Mountaineers to a season-opening 87-59 victory over Mount St. Mary's at the WVU Coliseum.

A curious crowd of 10,510 got their first look at the newly renovated concourse area to the 46-year-old arena, and then watched the same old Bob Huggins' Mountaineers run away with another non-conference home victory.

"Generally when you miss free throws the way we missed free throws, and you are as careless with the ball the way we were today, you're not really ready to play," said Huggins. "We just weren't very good.'

Nathan Adrian led a balanced stat sheet with 13 points on fourof six shooting, freshman Sagaba Knonate came off the bench to contribute 11 points and six rebounds and Jevon Carter added 10.

"I was really encouraged with Sags. I thought Sags played really well; protects the basket, he rebounds the ball, he catches the ball so I was happy with him," said Huggins.

Eleven different players had double-digit minutes, no starter played more than Carter's 27 and eight different guys scored seven points or more

West Virginia (1-0) shot 47.8 percent from the floor, hit 17 of 29 from the free throw line, made six of 18 from 3 and never trailed in the game, leading by 19 at halftime and reaching its biggest margin of 29 at the end of the game.

The Mountaineers grabbed 19 offensive rebounds, blocked seven shots - three coming from junior forward Elijah Macon - and made six steals

Mount St. Mary's (0-1) got 15 points from Greg Alexander, 14 from Elijah Long and 11 from Miles Wilson.

West Virginia had a 45-32 edge on the glass in a game that featured a foul a minute - a combined 46 in 40 minutes of action.

"I was extremely disappointed in the second half with the pressure when they just kept driving down and shooting layups," said Huggins. "That hasn't happened in two years and now all of a sudden with this group it's happening."

Notebook

The Mountaineers now own a 93-15 all-time record in season openers, including a 99-9 record in home openers.

The crowd of 10,510 was the fifth time in Coliseum history that WVU had a crowd of 10,000 or more in the month of November.

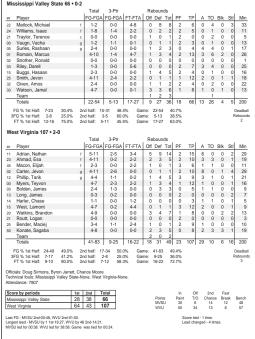
Tarik Phillip made his first career start as a Mountaineer.

Game #2

No. 19/19 West Virginia 107, Mississippi Valley State 66 Nov. 14, 2016 • WVU Coliseum

Morgantown, W.Va.

Mississippi Valley State 66 • 0-2



Recap

Score tied - 0 times. Lead changed - 0 times

Nathan Adrian scored 15 points and grabbed 14 rebounds to lead 19th-ranked West Virginia to a 107-66 victory over Mississippi Valley State at the WVU Coliseum.

The Delta Devils led briefly 3-2 on an Isaac Williams 3 but the Mountaineers had this one in hand by the 15-minute mark of the first half, leading 21-7.

"I thought we came out and played with a lot of energy and played pretty well early and in the second half we decided we were done for the day." said West Virginia coach Bob Huggins.

At halftime, the margin swelled to 64-28 and for a while it looked like West Virginia might challenge the Coliseum record for points scored, that coming against Alaska Fairbanks on November 25, 1994 when the Mountaineers put 132 on the Nanocks, but WVU hit a lull at the six-minute mark and remained stuck on 96 points for more than three minutes.

"I understand it's hard to play when you're up by 40 at halftime or whatever it was, but all we talked about at halftime was get better," said Huggins. "And we talked about was where they were entering the ball, how they were entering the ball, how we can do a better job, can we work on this in the second half? But we didn't."

Tevvon Mvers eventually scored the team's 100th point with 2:22 left

Huggins once again substituted liberally, particularly in the second half and usually following mistakes, with all 13 players dressed getting significant minutes.

In the season opening blowout win against Mount St. Mary's, 11 different players got into the scoring column. This time, it was 12, with WVU also getting double digit efforts from Myers and Lamont West (12 each) and 10 from Esa Ahmad and Jevon Carter.

"I know I'm playing a lot of people and I'm playing a lot of combinations and our deal was we are going to play more people than anybody else and be fresher than everybody else and we gave up nine layups and a tip in in the second half," noted Huggins. 'That's uncalled for and it didn't happen in the first half when we were chasing them down.

Mississippi Valley State committed 26 turnovers which translated into 34 points for the Mountaineers

An announced crowd of 7.807 attended the game.

Notebook

The Mountaineers had 64 points at halftime, five points shy of the school record for first half points set against Alaska-Fairbanks in 1994

Game #3

No. 19/19 West Virginia 100, New Hampshire 41 Nov. 20. 2016 • WVU Coliseum

Morgantown, W.Va. • NIT Season Tip-Off

				Total	3-Ptr			boun								
n#	Player			FG-FGA	FG-FGA	FT-FTA	Off	Def	Tot	PF	TP		TO	Blk	Sti	Min
12	Iba Camara		f	5-12	0-0	0-1	1	11	12	2	10	1	7	2	- 1	31
21	Tanner Leissner		f	2-8	0-2	4-4	2	9	11	3	8	1	1	0	2	39
10	Jaleen Smith		g	0-3	0-1	0-0	0	2	2	5	0	4	5	0	0	27
15	Daniel Dion		g	3-8	2-7	2-3	0	1	1	3	10	1	5	0	1	40
1	Jordan Reed		g	1-2	1-2	0-0	0	0	0	1	3	0	2	0	0	12
14	Keon Burns			0-3	0-3	0-0	0	0	0	1	0	1	4	0	0	15
0	John Ogwuche			1-1	0-0	2-2	2	2	4	0	4	0	0	0	0	14
4	Kijana Love			2-5	1-3	0-0	0	0	0	3	5	0	8	0	0	13
2	David Watkins			0-4	0-3	1-2	0	2	2	0	1	0	2	0	0	9
	Team						3	1	4							
	Totals			14-46	4-21	9-12	8	28	36	18	41	8	34	2	4	200
	FG % 1st Half: 7-22	31.8%	2	id half: 7	-24 29	28/ 0~	me	14-46	2	0.4%						Deadhal
	FG % 1st Half: 2-10	20.0%			-24 29. -11 18		me: me:	4-21		9.0%						Deadoar Rebound
		100.0%			5-8 62.		me:	9-12		5.0%						1
Ve	st Virginia 100 • 3-0															
				Total	3-Ptr			boun								
8	Player			FG-FGA	FG-FGA	FT-FTA	Off	Def	Tot	PF	TP	A	TO	Blk	Sti	Min
1	Adrian, Nathan		f	5-13	2-5	0-0	5	2	7	0	12	4	0	0	0	26
3	Ahmad, Esa		f	4-8	1-4	5-7	3	5	8	1	14	2	1	0	2	25
i0	Konate, Sagaba		f	1-2	0-0	0-2	1	1	2	2	2	0	0	1	3	16
12	Carter, Jevon		g	5-10	2-6	0-0	0	3	3	1	12	3	3	1	5	29
2	Phillip, Tarik		g	3-6	0-2	4-6	0	5	5	1	10	4	1	0	2	27
0	Myers, Teyyon			5-8	1-2	0-1	0	3	3	1	11	2	1	0	1	16
13	Bolden, James			2-3	2-3	0-0	0	0	0	0	6	2	1	0	0	7
3	Long, James			2-3	2-2	0-0	0	0	0	0	6	2	1	0	3	8
4	Harler, Chase			3-5	3-5	0-0	0	1	1	3	9	2	1	0	2	14
5	West, Lamont			5-8	2-3	1-2	0	2	2	1	13	3	0	0	1	18
1	Routt, Logan			1-1	0-0	0-0	1	1	2	2	2	0	0	1	0	4
15	Bender, Maciej			1-1	0-0	1-2	0	1	1	4	3	0	1	1	0	10
	Team						0	2	2				1			
	Totals			37-68	15-32	11-20	10	26	36	16	100	24	11	4	19	200
	FG % 1st Half: 18-32	56.3%														
	FG % 1st Half: 18-32 FG % 1st Half: 5-13	38.5%		id half: 1! id half: 1!				37-68 15-32		4.4% 6.9%						Deadbal Rehound
	FT % 1st Half: 5-8	62.5%		id half: 6				11-20		5.0%						2
									-							
	ials: Bert Smith, Gary Ma															
	nnical fouls: New Hampsh ndance: 8842	iire-Nor	He. VVe	est Virginia	-inone.											
	h (UNH) fouled out with 7	:39 ren	nainin	in the car	ne.											
	re by periods		1st		otal					In	0		2nd		ist	
	r Hampshire		20		41			Point		Pain 10	t T/		Chance 6		eak 2	Bench 10
No	st Virginia	1	46	54 1	00			WVU		32	4		9		6	50

Recap

Bob Huggins said after the first two games that he wanted a full 40 minutes from his 19th-ranked WVU men's basketball team.

He got it against New Hampshire.

West Virginia smothered the Wildcats with a suffocating full-court press and some accurate 3-point shooting to roll to a 100-41 victory at the WVU Coliseum in the opening game of the NIT Season Tip Off in front of 8.842.

"I thought our rotations were really good, it's a hard matchup for them - they're a half-court team that likes to run a lot of sets and Bill (Herrion) does a great job of coaching them," said West Virginia coach Bob Huggins, now six wins shy of becoming just the ninth coach in NCAA Division I history to achieve 800 career victories. "That pressure keeps mounting and mounting and mounting and I like what we did today.

West Virginia (3-0) used a 24-4 run early in the first half to build an insurmountable 46-20 halftime lead. In the second half, the Mountaineers kept their foot on the pedal as Huggins used every player he had available

Six different players reached double figures, led by sophomore forward Esa Ahmad's career-high-tying 14 points.

"We've been on him pretty good kind of revving the motor up a little more and I thought he played a lot harder today," said Huggins. "When he's running the floor and getting a full head of steam he's probably going to finish it over most people."

Freshman forward Lamont West contributed 13, Jevon Carter and Nathan Adrian 12 each, 11 by Teyvon Myers and 10 from Tarik Phillip.

The backups even got into the act, freshman guard Chase Harler scoring nine, backup guards James Long and Beetle Bolden contributing six each and freshman center Logan Routt recording a late tip-in basket for his first career points as a Mountaineer

Overall, WVU's bench outscored UNH's 50-10.

The only unresolved matter was if West Virginia was going to set a school record for forced turnovers established in 2014 with 36 against VMI.

New Hampshire finished two shy of that with 34. West Virginia shot 54.4 percent overall, and 46.8 percent from 3, making 15 of 32.

Notebook

West Virginia scored 100 or more points in back-to-back games for the first time since the second and third games of the 1997-98 season.



Game #4

No. 19/17 West Virginia 89, Illinois 57 Nov. 24, 2016 • Barclays Center

Brooklyn, N.Y. • NIT Season Tip-Off

IIIii	nois 57 • 4-2														
			Total	3-Ptr		Re	boun	ds .							
	Player		FG-FGA	FG-FGA	FT-FTA	Off	Def	Tot	PF	TP	A	то	Blk	Stl	Mir
43	Finke, Michael	f	5-10	2-4	1-2	3	1	4	2	13	1	3	0	1	27
22	Morgan, Maverick	с	1-3	0-0	0-0	1	1	2	2	2	0	1	0	0	14
01	Tate, Javlon	g	1-5	0-0	1-2	2	4	6	2	3	4	3	0	0	23
13	Abrams, Tracy	g	2-6	0-2	0-0	0	1	1	3	4	1	1	0	0	23
21	Hill, Malcolm	g	2-8	1-5	2-4	2	2	- 4	2	7	0	3	0	0	28
00	Williams, D.J.		0-6	0-1	0-0	1	1	2	2	0	1	1	0	0	14
03	Lucas, Te'Jon		1-1	0-0	2-3	0	1	1	2	- 4	1	3	0	1	16
05	Coleman-Lands, Jalen		1-5	0-3	0-1	0	2	2	4	2	2	2	1	0	18
12	Black, Leron		2-4	0-0	2-2	2	7	9	4	6	0	3	0	0	16
23	Jordan, Aaron		1-2	1-2	1-2	0	0	ō	0	4	Ő	Ő	0	Ö	5
33	Thorne Jr., Mike		6-6	0-0	0-1	3	4	7	1	12	0	0	0	0	16
	Team					2	0	2				4			
	Totals		22-56	4-17	9-17	16	24	40	24	57	10	24	1	2	200
	FG % 1st Half: 11-25 44.0%		d half 11		5% Ga	mer :	22-56		9.3%						Dearth
	FG % 1st Half: 11-25 44.0% FG % 1st Half: 3-10 30.0%				5% Ga 3% Ga		4-17		3.5%						Deadba
3	FT % 1st Half: 4-8 50.0%				.5% Ga		9-17		2.9%						1
		-													
We	st Virginia 89 • 4-0														
	5		Total	3-Ptr		Rei	houn	de							
	-				FT-FTA					тр					
52	Player	_	FG-FGA	FG-FGA				Tot	PF			TO	Blk	Stl	Min
11	Adrian, Nathan	f	4-7	0-0	5-8	2	6	8	2	13	3	0	0	1	22
23	Ahmad, Esa	f	3-6	0-0	3-7	3	2	5	1	9	2	0	0	0	20
45	Macon, Elijah	f	3-4	0-0	3-3	4	2	6	0	9	0	0	0	0	12
02		g	4-8	2-5	0-0	0	6	6	1	10	5	2	0	6	28
12	Phillip, Tarik	g	3-9	0-2	1-2	0	2	2	2	7	0	0	0	2	23
00	Myers, Teyvon		3-9	0-0	2-4	2	0	2	2	8	1	0	0	1	20
03	Bolden, James		1-3	1-3	0-0	0	1	1	1	3	0	0	0	0	5
04	Miles Jr., Daxter		3-6	2-5	0-0	0	0	0	4	8	2	0	0	3	17
13	Long, James		0-0	0-0	0-0	0	0	0	0	0	0	1	0	0	5
14	Harler, Chase		0-2	0-0	0-0	0	1	1	2	0	0	0	0	1	6
15	West, Lamont		2-5	1-4	2-2	1	1	2	3	7	1	1	1	0	9
20	Watkins, Brandon		3-3	0-0	0-0	0	2	2	0	6	1	0	1	1	13
21	Routt, Logan		0-0	0-0	0-0	0	0	0	0	0	0	1	0	0	3
25	Bender, Maciej		2-4	0-0	0-0	3	1	- 4	0	- 4	0	0	0	0	8
50	Konate, Sagaba		2-6	0-0	1-4	4	0	- 4	1	5	0	1	1	0	9
	Team					0	1	1							
	Totals		33-72	6-19	17-30	19	25	44	19	89	15	6	3	15	200
	FG % 1st Half: 18-39 46.2%	20	d half 15	5-33 45	5% Ga	me: :	22 72	4	5.8%						Deadha
	FG % 1st Half: 3-11 27.3%				5% Ga		6-19		1.6%						Reboun
	FT % 1st Half: 9-14 64.3%					me:			5.7%						9
	ials: Pat Driscoll, Brian O'Connell, L														
	nnical fouls: Illinois-Abrams, Tracy. V	Ne	st Virginia-	None.											
	ndance: 2451														
201	5 NIT Season Tip-Off - Game 2														
Sco	re by periods 1st	:	2nd T	otal					In	0	H	2nd	E	ist	
Illin		3		57			Point	5	Paint	T/		Chano		sak	Bench
	st Virginia 48			89			ILL		30	1		14	1		28
115	s viigilia 40	,	71	03			WVU		52	34	1	21	1	8	41

Last FG - ILL 2nd-00:20, WVU 2nd-01:10. Largest lead - ILL by 3 1st-18:34, WVU by 39 2nd-04:42. ILL led for 00:54. WVU led for 37:29. Game was tied for 01:37.

Recap

It was a "Press Virginia" infomercial for West Virginia during the NIT Season Tip-Off at the Barclays Center in Brooklyn, New York.

The 19th-ranked Mountaineers smothered Illinois with their suffocating full-court pressure defense to run away with an 89-57 victorv

"It feels good to win any time," said West Virginia coach Bob Huggins of the victory, WVU's first at Barclays Center following two losses here.

Nathan Adrian hit his season average with 13 points and Jevon Carter contributed 10 in a well-balanced WVU attack that saw nine different players score at least six points.

All 11 players who got into the game for West Virginia in the first half scored as it built a 19-point halftime lead. After a Maverick Morgan follow-up basket gave Illinois a 9-7 lead, West Virginia scored the next eight points and the used an 18-2 run to build a 25-11 lead.

Daxter Miles Jr., making his first appearance of the season, knocked down back-to-back 3s, and Brandon Watkins came off the bench to score a couple of close ones to key the run.

Miles played 17 minutes coming off the bench and finished with 8 points and two assists.

West Virginia's lead swelled to 18 on two Lamont West free throws, but a six-minute dry spell allowed the Illini to make it a single-digit game with 4:50 left in the half when Michael Finke got his 3 to go down

Miles ended the drought with a driving layup, and then WVU turned up its defensive pressure to get another quick basket on a breakaway dunk by freshman Maciej Bender.

Watkins hit a short jumper, Ahmad got another basket on a follow and West finished a strong first half by following Myers' miss just ahead of the buzzer.

It took Illinois four minutes to score to begin the second half and by that time West Virginia's lead was 31.

West Virginia's biggest lead was 39 points following a Bender follow-up basket with 4:42.

The Mountaineers finished the game shooting 45.8 percent and if not for missed free throws, the margin could have been far worse. WVU was just 17 of 30 from the charity stripe.

Illinois committed 24 turnovers and handled the basketball today like it was on fire, the Mountaineers scoring 34 points off those turnovers

Notebook

West Virginia and Illinois met for the first time in 50 years.

WVU picked up its first victory in the Bardays Center.

Game #5

Temple 81, No. 19/17 West Virginia 77 Nov. 25, 2016 • Barclays Center

Brooklun. N.Y. • NIT Season Tip-Off

Temple 81 • 4-2 Nebounds PF P A TO Bik Sti 1 11 12 3 22 2 5 1 2 1 3 4 6 0 0 0 1 2 3 0 18 3 3 1 2 2 1 3 4 6 0 0 0 1 1 3 1 2 2 2 2 3 1 3 1 2 2 3 1 4 6 2 2 3 1 4 5 2 3 1 4 5 2 3 1 4 5 3 15 3 8 1 1 0 1 0 1 0 3 3 3 1 2 1 1 0 1 0 3 3 3 1 1 0 1 Player Enechionyia, Obi Williams, Mark Moore II, Alani FG-FG 8-13 2-6 4-10 G-FGA 5-7 0-0 2-5 0-1 Min 38 18 37 31 37 26 13 1-2 2-2 8-8 4-4 2-4 4-4 0-0 Alston Jr., Shizz Dingle, Daniel Rose, Quinton Aflakpui, Ernest 2-6 5-9 4-8 0-0 3-5 0-1 0-0 Team Totals 25-52 10-19 21-24 16 200 FG % 1st Half: 16-29 55.2% 3FG % 1st Half: 6-9 66.7% FT % 1st Half: 7-8 87.5% 2nd half: 9-23 39.1% 2nd half: 4-10 40.0% 2nd half: 14-16 87.5% Game: 25-52 48.1% Game: 10-19 52.6% Game: 21-24 87.5% Deadball Rebounds West Virginia 77 • 4-1 Player Adrian, Nathan Ahmad, Esa Macon, Elijah Cartler, Jevon Phillip, Tarik Myers, Teyvon Miles Jr., Daxter West, Lamont Watkins, Brando Konate Sagaba Min 32 30 12 24 29 22 20 6 22 3 02 12 00 04 15 Konate, Sagaba Team Totals 200 3 % 1st Half: 10-31 32.3% 2nd half: 19-36 52.8% Game: 29-67 43.3% 3 % 1st Half: 3-11 27.3% 2nd half: 5-9 55.6% Game: 8-20 40.0% 1 % 1st Half: 2-3 66.7% 2nd half: 9-15 60.0% Game: 11-18 61.1% Deadball Rebounds Officials: Ed Cotext, Pat Dricot, Lann Singson Technical Kusi: Tengle-kiner, West Virginia-TEAM. Attendince: 3713 2016 NIT Season Tip-Off Marci Ostanonia Plagne 2016 NIT Season Tip-Off Marci Ostanonia Plagne: Ob Exectionya (TU) Ad and Danar Matchin HII (UI), Dwyne Bacon (PSU), Esa Alm Baniel Dinge (TU) Score b. Temple West Virginia TU 2nd TU 2nd re by periods Off T/O 25 19 Fast Break Benct 6 12 6 22 Chance 11 13

Last FG - TU 2nd-03:40, WVU 2nd-01:09. Largest lead - TU by 20 1st-01:09, WVU by 7 1st-18:33. TU led for 33:27. WVU led for 05:00. Game was ied for 01:09

Recap

Score tied - 3 times.

West Virginia nearly overcame a 20-point first half deficit, but the Mountaineers couldn't make the critical plays down the stretch to pull out the victory.

Score tied - 3 times. Lead changed - 3 time

Temple got late free throws free throws from Alani Moore III and Obi Enechionya to hold off 19th-ranked WVU 81-77 to win the NIT Season Tip-Off played at Bardays Center in Brooklyn, New York.

It looked like the Owls might run away and hide with this one, Enechionya scoring 18 of his game high 22 points in the first half as Temple built a 45-25 halftime lead. But West Virginia (4-1) came out with much more energy at the start of the second half, trimmed Temple's lead to eight, 60-52 with 11:51 to go, and then to three, 60-57, on an Esa Ahmad 3

Another 3, this one by Daxter Miles Jr. from NBA range, pulled WVU to within two, 62-60, and Teyvon Myers tied the game at 62 on a driving lavup

Tarik Phillip gave West Virginia its first lead of the second half, 65-64, hitting the first of two free throws and Ahmad gave West Virginia a brief three-point advantage with a basket in close.

After Enechionya answered with a 3 - his first field goal of the second half - the Mountaineers turned the ball over on back-to-back possessions leading to four straight Temple free throws.

Quinton Rose and Myers traded field goals and then Daniel Dingle's layup gave Temple a four-point lead with 3:09 to go. Ahmad scored inside and was fouled on the play but he couldn't complete the traditional three-point play.

After Dingle got one of two to go down, Myers scored again to make it a one-point game. Here, Temple called timeout and Enenchionya got a good look from the left elbow, but his shot came up short

Ahmad was unable to grab the rebound. Miles Jr. fouled Moore near midcourt and he knocked down both free throws with 14.1 seconds left.

Huggins used his final timeout between Moore's free throw attempts to draw up a last-second play, but the best West Virginia could get to try and tie the game was a heavily contested step-in shot by Myers that was blocked from the wing.

Enenchionya was fouled on the rebound and made the game's final point with 0.7 seconds remaining.

Temple won the game at the free throw line (21 of 24) and from behind the 3-point arc (10 of 19).

Notebook

WVU and Temple, former members of the Atlantic 10 Conference. met for the first time since the 1998 NCAA Tournament.

Game #6

No. 25/19 West Virginia 108, Manhattan 61 Nov. 28, 2016 • WVU Coliseum

Morgantown, W.Va. • NIT Season Tip-Off

			Total	3-Ptr			boun							I	
22	Player			FG-FGA				Tot		TP	Α		Blk	Sti	Min
04	Waterman, Zane	f	2-4	2-3	2-2	0	5	5	2	8	1	11	0	1	19
15	Ismail, Ahmed	с	2-2	0-0	0-0	1	2	3	- 4	4	1	1	0	0	12
03	Turner, Zavier	9	1-3	1-1	2-2	0	2	2	2	5	3	8	1	0	16
11	Walker Jr., Aaron	9	1-3	0-1	0-0	0	1	1	5	2	0	- 4	0	0	16
22	Capuano, Thomas	9	2-10	1-6	2-2	0	1	1	1	7	3	2	0	0	25
00	Council, Na'Quan		3-10	0-5	3-4	1	1	2	1	9	0	1	0	- 4	16
01	Ojo, Ak		0-1	0-0	0-0	1	1	2	2	0	0	0	2	0	7
05	Wilson, Tyler		0-3	0-1	1-2	0	2	2	3	1	2	- 4	0	0	23
12	Peart, Zavier		5-6	0-0	1-3	5	2	7	4	- 11	0	1	2	0	19
14	Crawford, Calvin		1-2	0-1	0-0	0	1	1	3	2	0	3	0	0	14
35	Ehrnvall, Oliver		1-3	1-3	0-0	3	0	3	1	3	0	2	0	0	11
52	Usilo, Samson		4-10	1-1	0-4	3	4	7	2	9	0	2	1	0	22
	Team					4	1	5				1		_	
	Totals		22-57	6-22	11-19	18	23	41	30	61	10	40	6	5	200
	FG % 1st Half: 9-21 4	2.9% 2	nd half: 13	3-36 36.1	1% Ga	me: :	22-57	3	3.6%					E	leadba
		0.0% 21	nd half: 4	-17 23.5	5% Ga	me:	6-22	2	7.3%					R	eboun
	FT % 1st Half: 7-9 7	7.8% 21	nd half: 4	-10 40.0	0% Ga	me: '	11-19	5	7.9%						4
we	st Virginia 108 • 5-1														
			Total	3-Ptr			boun								
12	Player		FG-FGA	FG-FGA	FT-FTA	Off	Def	Tot	PF	TP	Α	то	Blk	Stl	Min
11	Adrian Nathan	f	5-11	0-1	5-5	5	2	7	0	15	5	0	0	2	23
23	Ahmad, Esa	f	7-7	1-1	4-6	Ō	0	0	0	19	2	2	1	5	18
45	Macon, Elijah	f	1-1	0-0	1-2	0	0	0	3	3	1	0	0	1	6
02	Carter, Jevon	9	1-7	1-4	3-4	1	3	4	1	6	4	0	1	1	20
12	Phillip, Tarik	9	1-4	1-3	0-0	0	2	2	0	3	2	1	0	2	15
00	Myers, Teyyon		1-2	1-1	3-4	1	2	3	0	6	2	1	0	0	12
03	Bolden, James		2-3	0-1	1-2	2	2	- 4	1	5	0	3	0	2	11
04	Miles Jr., Daxter		4-6	1-1	2-2	1	2	3	0	11	2	1	0	2	16
13	Long, James		3-4	2-3	2-3	0	0	0	1	10	1	0	0	1	8
14	Harler, Chase		1-4	1-2	0-1	0	1	1	0	3	2	0	0	0	12
15	West, Lamont		0-4	0-1	6-8	0	1	1	1	6	0	0	0	0	17
20	Watkins, Brandon		3-6	0-0	1-2	2	1	3	3	7	1	1	1	2	13
21	Routt, Logan		1-2	0-0	1-2	2	1	3	2	3	0	1	0	0	5
25	Bender, Maciej		2-5	0-0	0-0	1	0	1	1	- 4	2	0	0	0	11
50	Konate, Sagaba		3-8	0-0	1-2	1	3	- 4	4	7	0	1	2	0	13
	Team					3	1	- 4							
	Totals		35-74	8-18	30-43	19	21	40	17	108	24	11	5	18	200
	FG % 1st Half: 21-43 4	8.8% 2	nd half: 14	-31 45 3	2% Ga	me: :	35.74	4	7 3%						wadha
				3-9 33.3		me:			1 4%						eboun
			nd half: 17			me: :			9.8%						10
	ials: Gary Maxwell, Roger /														
	nnical fouls: Manhattan-Wal	ker Jr., Aai	ron. west \	rirginia-Non	ie.										
	hdance: 8190 ker (MAN) fouled out with 12	2:45 remain	ing in the	ame											
redit	ver (impire) rouled out with 12	c.40 remain	ing in the i	gaine.											
_	re by periods	1st	2nd T	otal					In	0	IF	2nd	Fi	est .	
Sco															
	hattan	27	34	61			Point		Paint 32	T/		Chanc 17	e Bre		Bench 35

Recap

Last FG - MAN 2nd-00:15, WVU 2nd-01:22. Largest lead - MAN None, WVU by 49 2nd-02:14. MAN led for 00:00. WVU led for 38:42. Game was tied for 01:01.

Esa Ahmad made all seven of his field goal attempts to lead 25th-ranked West Virginia with 19 points as the Mountaineers cruised to a 108-61 victory over Manhattan at the WVU Coliseum.

Score tied - 0 times. Lead changed - 0 times

An announced crowd of 8,190 got to see coach Bob Huggins' entire roster for a good portion of the second half after West Virginia built a 60-27 halftime lead.

"I thought we played pretty hard and we took better care of the ball for the most part," said Huggins.

The Mountaineer defense forced Manhattan into committing a record 40 turnovers, the Jaspers spreading their miscues across the board

Nathan Adrian scored 15 points, Daxter Miles Jr. contributed 11 and James Long came off the bench to score 10 in just eight minutes of action

"James Long he's given so much to our program," said Huggins. "He gets other guys in the gym and he's got such a great work ethic so it was great to be able to get him in a little bit in the first half and play as much as he did in the second half"

All 15 players who got into the game scored and 62 of the team's 108 points came from the bench.

Ahmad, coming off a 19-point performance to Temple, continued his strong play. He has made 15 of his last 20 field goal attempts in career-high-duplicating performances.

"He gets better all the time, we've just got pushing up those expectations and try to keep that motor running that way all the time," said Huggins. "We all know he's a talented guy and I really think he's got a great advantage in this league being a 6-foot-7 three-man because there aren't very many of them."

WVU shot 47.3 percent for the game and also hit 30 of 43 from the free throw line for 69.8 percent, an improvement over the 60.5 percent the team was shooting coming into tonight's game Manhattan got 11 points from Xavier Peart.

Notebook

- WVU's 40 forced turnovers were the most by any Division I team since 2007.
- The previous school record for turnovers in a game was set by VMI with 36 in 2014.
- WVU had 60 or more points in the first half for the 12th time in school history. It is the first time WVU has scored 60 or more points in the first half in two games in the same season.
- Manhattan is now 0-3 in the WVU Coliseum.







Game #7

No. 25/19 West Virginia 66, No. 6/6 Virginia 59 Dec. 3, 2016 • John Paul Jones Arena

Charlottesville. Va.

1-8 12	.5% 2	3-7 2-7 1-2 3-9 3-3 2-8 3-7 3-4 0-0 23-51 nd half: nd half: nd half: nd half: nd half:	0-4 1-2 0-0 0-4 1-1 1 0-0 0-1 2-3 0-0 0-0 1 4-15 12-21 5 3-7 4 15-18 8	2.9% G	2 3 1 0 0 0 0 1 0 0 0 1 8 sme: sme: sme: sme: sme: sme: sme: sme:	3 4 0 2 1 0 1 2 3 1 3 20 23-51 4-15	21 84 15	PF 1 3 1 3 2 0 3 0 2 1 16 5.1% 3.7% 4.2%	TP 10 9 2 11 7 6 7 8 6 0 0 66	A 4 0 5 0 2 2 0 0 0 0 13	TO 0 3 0 2 1 2 0 0 0 0 0 0 8	Blk 0 0 1 0 0 0 0 0 0 0 0	R	Min 33 34 15 35 11 20 23 9 19 1 200 0eadba 2,1
sa jah yon Jaxter yvon ik oont krandon agaba : 11-30 36 : 1-8 12 : 1-1 100 -1	1.7% 21 1.5% 21 1.0% 21	2-7 1-2 3-9 3-3 2-8 3-7 3-4 0-0 23-51 nd half: nd half: nd half: Total FG-FG	1-2 0-0 0-4 1-1 0-0 0-1 2-3 0-0 0-0 1 2-3 0-0 0-0 1 12-21 5 3-7 4 15-18 8 3-Ptr A FG-FG	4.4 0-0 5-5 0-0 2-2 1.4 0-0 0-0 0-0 0-0 16-19 7.1% Gi 3.3% Gi	3 1 0 0 0 1 0 0 1 0 0 1 0 0 1 0 0 1 0 0 1 0 0 1 0 0 1 0 1	4 0 2 1 0 1 2 3 1 20 23-51 4-15 16-19 bounc	7 1 2 1 0 2 2 3 1 4 28 4 28 4 28 4 3 28 4 3 28 4 3 5 3	3 1 3 2 0 3 0 2 1 1 6 5.1% 3.7% 4.2%	9 2 11 7 6 7 8 6 0	0 0 5 0 2 2 0 0 0 0 13	3 0 2 1 2 0 0 0 0 0	0 0 1 0 0 0 0 0 0 0	1 0 3 0 1 1 0 2 0 0	34 15 35 11 20 23 9 19 19 1 200 200
jah von Daxter vyvon ik krandon agaba : 11-30 36 : 1-8 12 : 1-1 100 -1	f g g g 7% 2 5% 2 1.0% 2	1-2 3-9 3-3 2-8 3-7 3-4 3-4 0-0 23-51 nd half: nd half: nd half: Total FG-FG	0-0 0-4 1-1 0-0 0-1 2-3 0-0 0-0 1 4-15 12-21 5 3-7 4 15-18 8 3-Ptr iA FG-FG	0-0 5-5 0-0 2-2 1-4 0-0 0-0 0-0 0-0 16-19 7.1% Gi 3.3% Gi	1 0 0 0 1 0 0 0 1 0 0 0 1 8 me: : : : : : : : : : : : : : : : : : :	0 2 1 0 1 2 3 1 3 20 23-51 4-15 16-19 bound	1 2 1 0 2 2 3 1 4 28 4 28 4 28 4 3 28 4 3 28 4 3 28 4 3 2 3 1 4 2 8 4 3 2 3 1 4 2 8 4 3 1 3 1 5 4 5 4 5 1 5 1 5 1 5 1 5 1 5 1 5 1 5	1 3 2 0 3 0 2 1 1 6 5.1% 5.7% 4.2%	2 11 7 6 7 8 6 0 0 66	0 5 0 2 2 0 0 0 0 13	0 2 1 2 0 0 0 0 0 0	0 1 0 0 0 0 0 0	0 3 0 1 1 0 2 0 10	15 35 11 20 23 9 19 19 1 200 200
von Daxter vvon ik oont krandon agaba : 11-30 36 : 1-30 36 : 1-8 12 : 1-1 100 -1	9 9 9 1.7% 21 1.5% 21 1.0% 21	3-9 3-3 2-8 3-7 3-4 3-4 0-0 23-51 nd half: nd half: Total FG-FG	0-4 1-1 0-0 0-1 2-3 0-0 0-0 1 4-15 12-21 § 3-7 4 15-18 § 3-Ptr A FG-FG	5-5 0-0 2-2 1-4 0-0 0-0 16-19 7.1% Gr 3.3% Gr A FT-FTA	0 0 1 0 0 1 0 0 0 1 8 ame: ame: ame: ame: ame: ame: ame: ame:	2 1 0 1 2 3 1 3 20 23-51 4-15 16-19	2 1 0 2 2 3 1 4 28 4 4 28 4 4 28 4 3 1 4 28 4 3 1 5	3 2 0 3 0 2 1 16 5.1% 5.7% 4.2%	11 7 6 7 8 6 0 0	5 0 2 2 0 0 0 0 13	2 1 2 0 0 0 0	1 0 0 0 0 0 0	3 0 1 1 0 2 0 10	35 11 20 23 9 19 1 1 200 200
Daxter /von ik mont ikrandon agaba 	9 1.7% 21 1.5% 21 1.0% 21	3-3 2-8 3-7 3-4 0-0 23-51 nd half: nd half: nd half: Total FG-FG	1-1 0-0 0-1 2-3 0-0 0-0 1 4-15 12-21 5 3-7 15-18 8 3-Ptr A FG-FG	0-0 2-2 1-4 0-0 0-0 0-0 16-19 7.1% Gi 2.9% Gi 3.3% Gi	0 0 1 0 0 1 0 0 1 8 ame: ame: ame: ame: ame: ame: ame: ame:	1 0 1 2 3 1 3 20 23-51 4-15 16-19	1 0 2 2 3 1 4 28 4 20 8 4 20 8	2 0 3 0 2 1 16 5.1% 5.7% 4.2%	7 6 7 8 6 0	0 2 2 0 0 0 0	1 2 0 0 0 0	0 0 0 0 0 0 0 0 0	0 1 1 0 2 0	11 20 23 9 19 1 200 200
rvon ik irandon agaba : 11-30 36 : 1-8 12 : 1-1 100 -1	1.7% 21 1.5% 21 1.0% 21	2-8 3-7 3-4 3-4 0-0 23-51 nd half: nd half: nd half: Total FG-FG	0-0 0-1 2-3 0-0 0-0 1 4-15 12-21 5 3-7 4 15-18 8 3-Ptr iA FG-FG	2-2 1-4 0-0 0-0 16-19 7.1% Gi 2.9% Gi 3.3% Gi A FT-FTA	0 1 0 0 0 1 8 ame: ame: ame: ame: Re Off	0 1 2 3 1 3 20 23-51 4-15 16-19 bound	0 2 2 3 1 4 28 43 20 8 43 20 8	0 3 0 2 1 16 5.1% 5.7% 4.2%	6 7 8 6 0 66	2 2 0 0 0	2 0 0 0 0	0 0 0 0 0 0	1 1 0 2 0	20 23 9 19 1 200 200
ik frandon agaba : 11-30 36 : 1-8 12 : 1-1 100 -1	1.5% 21 1.0% 21	3-4 3-4 0-0 23-51 nd half: nd half: nd half: Total FG-FG	2-3 0-0 0-0 1 4-15 12-21 5 3-7 4 15-18 8 3-Ptr A FG-FG	0-0 0-0 0-0 16-19 7.1% Gi 2.9% Gi 3.3% Gi A FT-FTA	0 0 1 8 ame: ame: ame: ame: ame: ame:	1 2 3 1 3 20 23-51 4-15 16-19 bound	2 2 3 1 4 28 4 20 8 4 20 8	0 2 1 16 5.1% 5.7% 4.2%	7 8 0 66	000	0 0 0	0 0 0	0 2 0	9 19 1 200 Deadba
agaba 11-30 36 1-8 12 1-1 100 -1	1.5% 21 1.0% 21	3-4 3-4 0-0 23-51 nd half: nd half: nd half: Total FG-FG	2-3 0-0 0-0 1 4-15 12-21 5 3-7 4 15-18 8 3-Ptr A FG-FG	0-0 0-0 0-0 16-19 7.1% Gi 2.9% Gi 3.3% Gi A FT-FTA	0 0 1 8 ame: ame: ame: ame: ame: ame:	2 3 1 20 23-51 4-15 16-19 bound	2 3 1 4 28 4 20 8 3	0 2 1 16 5.1% 5.7% 4.2%	8 6 0 66	000	0 0 0	0 0 0	0 2 0	9 19 1 200 Deadba
agaba 11-30 36 1-8 12 1-1 100 -1	1.5% 21 1.0% 21	0-0 23-51 nd half: nd half: nd half: Total FG-FG	0-0 1 4-15 12-21 5 3-7 4 15-18 8 3-Ptr A FG-FG	0-0 16-19 7.1% Gi 2.9% Gi 3.3% Gi	0 1 8 ame: : ame: : ame: : ame: : Re Off	1 3 20 23-51 4-15 16-19 bound	3 1 28 4 21 8 3	1 16 5.1% 3.7% 4.2%	66	0	0	0	0 10	200 Deadba
agaba 11-30 36 1-8 12 1-1 100 -1	1.5% 21 1.0% 21	23-51 nd half: nd half: nd half: Total FG-FG	1 4-15 3-7 4 15-18 8 3-Ptr A FG-FG	16-19 7.1% Gi 2.9% Gi 3.3% Gi	1 8 ame: 3 ame: 3 ame: 4 8 ame: 4 3 ame: 4 3 a 3 ame: 4 3 a ame: 4 3 a 3 ame: 4 3 a 3 ame: 4 3 a 3 3 a 3 a 3 3 a 3 3 3 3 3 3 3 3 3	3 20 23-51 4-15 16-19 bound	1 4 28 4 20 8 3	16 5.1% 5.7% 4.2%	66	13			0 10	200 Deadba
11-30 36 1-8 12 1-1 100	1.5% 21 1.0% 21	nd half: nd half: nd half: Total	12-21 5 3-7 4 15-18 8 3-Ptr iA FG-FG	7.1% Gi 2.9% Gi 3.3% Gi A FT-FTA	8 ame: : ame: me: Re	20 23-51 4-15 16-19 bound	28 4: 21 8: 15	5.1% 5.7% 4.2%	,		8	1	R	Deadba
1-8 12 1-1 100 - 1	1.5% 21 1.0% 21	nd half: nd half: nd half: Total	12-21 5 3-7 4 15-18 8 3-Ptr iA FG-FG	7.1% Gi 2.9% Gi 3.3% Gi A FT-FTA	ime: : ime: ime: Re	23-51 4-15 16-19 bound	4: 21 84	5.1% 5.7% 4.2%	,		8	1	R	Deadba
1-8 12 1-1 100 - 1	1.5% 21 1.0% 21	nd half: nd half: Total	3-7 4 15-18 8 3-Ptr	2.9% Gi 3.3% Gi A FT-FTA	ime: ime: Re	4-15 16-19 bound	21 84 15	3.7% 4.2%					R	eboun
aiah	f	FG-FG	A FG-FG		Off			05						
aiah	f					Def	Tot	DC						
aiah	f	3-5	1-1	0.2				PF	TP		TO	Blk	Stl	Min
					2	6	8	0	7	1	2	1	0	26
	с		0-0	2-3	1	2	3	2	6	1	0	1	0	19
n	g	2-3	0-0	0-0	0	1	1	5	4	2	2	0	0	21
London	g	2-10		1-1	1	3	4	2	6	7	3	1	0	37
, Darius	g	5-10		1-2	0	1	1	2	14	1	3	0	2	32
arial		3-8	0-1	3-4	2	2	4	1	9	0	2	0	1	18
		3-4	1-2	0-0	0	2	2	2	7	0	1	0	0	9
y		1-3	0-2	0-0	0	0	0	1	2	0	0	0	0	10
amadi		1-2	0-0	0-1	1	2	3	1	2	1	0	0	1	17
rred		0-1	0-0	0-0	0	0	0	1	0	0	1	0	0	11
		00.44	3 6-19	7-13	0	2	2	17	6.73	10		3	4	
2-6 33 5-10 50	1.3% 21 1.0% 21	nd half: nd half:	13-27 4 4-13 3 2-3 6	8.1% Gi 0.8% Gi	ime: :	21 22-48 6-19 7-13	45	5.8% 1.6% 3.8%	57	13	14	3	1	200 Deadba tebound 4
	one. Virgir 2:42 (I) F I:14.3 (II)	nia-None. Ragrant 2	Foul											
						Doint								Bench
						WVU	2	Paint 26			8			27
	25	32	5/			VA		14	5		7	4		20
6	ouled out at 00	ouled out at 00:14.3 (II) 1 st 24 25 00:31, VA 2nd-00:08.	a 1 st 2nd 24 42 25 32 00:31, VA 2nd-00:08. 25 32 32	a 1st 2nd Total 24 42 66 25 32 57 00.31, VA 2nd-00.08. 20.08.	ouled out at 00:14.3 (II) s 1st 2nd Total 24 42 66 25 32 57 00:31, VA 2nd-00:08.	a 1st 2nd Total 24 42 66 66 25 32 57	ouled out at 00:14.3 (iii) a <u>14</u> 27 Total 24 42 66 WUU 25 32 57 VA 00:31, VA 2nd-0008.	ouled out at 00:14.3 (II) s 1st 2ad Total 24 42 66 UVU 25 32 57 VA 00:31, VA 2a-600.08.	ouled out at 00:14.3 (II) <u>1 tst 2rad Total</u> <u>24 42 66</u> <u>25 32 57</u> VA 14 00:31, VA 2n-600.08.	11 2rd Total 24 42 66 WUU 28 1 25 32 57 VA 26 Score He	total 2001 Total in Off total in Off 1 2.5 3.2 5.7 WU 2.6 5.7 00.11, V& 2nd 00.06. Score fed - 5.1 Score fed - 5.1 Score fed - 5.1 Score fed - 5.1	tai tai <thtai< th=""> <thtai< th=""> <thtai< th=""></thtai<></thtai<></thtai<>	i i	Image: Second at at 00:14.3 (ii) Image: Second at at 00:14.3 (iii) Image: Second at at 00:14.3 (iii) Image: Second at at 00:14.3 (iii) Image: Second at at 00:14.3 (iiii) Image: Second at at 00:14.3 (iiii) Image: Second at at 00:14.3 (iiii) Image: Second at at 00:14.3 (iiii) Image: Second at 00:14.3 (iiiii) Image: Second at 00:14.3 (iiiii) Image: Second at 00:14.3 (iiiiiii) Image: Second at 00:14.3 (iiiiii) Image: Second at 00:14.3 (iiiiiii) Image: Second at 00:14.3 (iiiiiiii) Image: Second at 00:14.3 (iiiiiiiiiiiiiiiiiii) Image: Second at 00:14.3 (iiiiiiiiiiiiiiiiiiiiiiiiiiiiiiiiiiii

Recap

West Virginia used a 7-0 run late in the game to upset sixth-ranked Virginia, 66-57, at John Paul Jones Arena in Charlottesville, Virginia.

The win snapped Virginia's 24-game home winning streak, the sixth-longest home winning streak in the country.

WVU turned the ball over just eight times to Virginia's 14. WVU used the 3-ball to beat Virginia - a big one coming from Esa

Ahmad with 1:30 remaining to give West Virginia a 58-55 lead. Prior to that, freshman forward Lamont West hit two big 3s, the second coming with 4:36 left to give the Mountaineers a 52-49 lead.

Following Ahmad's 3 from the corner, Tarik Phillip made a driving layup to put West Virginia ahead by five, 60-55.

Jevon Carter then blocked London Perrantes' 3-point try at the other end, Nathan Adrian grabbed the rebound and he was fouled by Devon Hall with 27 seconds left and Adrian made both free throws. On the next trip down the floor, Perrantes couldn't get another 3 to go down, Ahmad grabbed the rebound, was fouled by Hall, and hit two more free throws to make it a three-possession game with 15 seconds left.

Virginia (7-1) had an 11-point lead midway through the first half, 17-6, before West Virginia began finding some openings in Virginia's Pack Line defense.

A traditional three-point play from Carter reduced Virginia's lead to six, and then three straight baskets from Brandon Watkins, Daxter Miles Jr. and Ahmad pulled WVU to within one, 23-22.

A flagrant foul 2 called on Miles, causing him to be ejected from the game with 2:42 left in the first half, momentarily slowed the Mountaineers' momentum, but Teyvon Myers came in and responded with a short jumper to give WVU its first lead of the game, 24-23, with 27 seconds left in the half.

West Virginia shot 45.1 percent from the floor and made 16 of 19 from the free throw line in the victory. Virginia came into the game ranked No. 1 in the country in scoring defense giving up an average of just 44.1 points per game.

Notebook

- It was West Virginia's first victory over a ranked non-conference opponent since beating No. 8 Maryland, 69-59, in a 2015 NCAA Tournament game played in Columbus, Ohio, and the first regular-season non-conference road victory against a ranked team since beating 15th-ranked Ohio State, 76-48, in Columbus on December 27, 2008.
- It was also the first true non-conference road win over a top 10-ranked team since the Mountaineers defeated fifth-ranked Kentucky, 77-70, on December 20, 1957 - 59 years ago.
- WVU played in Charlottesvile for the first time since 1975.





2016-17 Mountaineer Basketball West Virginia Combined Team Statistics (as of Dec 05, 2016) All games



RECORD: OVERALL HOME AWAY NEUTRAL ALL GAMES 6-1 4-0 1-0 1-1 CONFERENCE 0-0 0-0 0-0 0-0 NON-CONFERENCE 6-1 4-0 1-0 1-1

					Total		3-Poii	nt	F-Thro	w		Rebou	inds									
##	Player	gp-gs	min	avg	fg-fga	fg%	3fg-fga	3fg%	ft-fta	ft%	off	def	tot	avg	pf	dq	а	to	blk	stl	pts	avg
11	Adrian, Nathan	7-7	187	26.7	30-68	.441	6-23	.261	25-32	.781	25	26	51	7.3	12	0	29	5	0	9	91	13.0
23	Ahmad, Esa	7-7	167	23.9	32-62	.516	4-11	.364	20-30	.667	15	19	34	4.9	12	0	14	12	2	10	88	12.6
00	Myers, Teyvon	7-0	126	18.0	25-52	.481	5-8	.625	11-16	.688	5	9	14	2.0	8	0	9	7	0	5	66	9.4
02	Carter, Jevon	7-7	192	27.4	23-60	.383	10-34	.294	9-11	.818	2	20	22	3.1	13	0	29	10	4	21	65	9.3
12	Phillip, Tarik	7-6	153	21.9	21-44	.477	5-14	.357	11-20	.550	4	18	22	3.1	13	0	14	6	0	9	58	8.3
15	West, Lamont	7-0	82	11.7	17-39	.436	6-17	.353	13-16	.813	7	10	17	2.4	13	0	6	2	2	3	53	7.6
04	Miles Jr., Daxter	4-1	64	16.0	11-19	.579	5-10	.500	2-3	.667	2	4	6	1.5	8	0	7	3	0	6	29	7.3
20	Watkins, Brandon	6-0	92	15.3	19-31	.613	0-0	.000	2-8	.250	10	16	26	4.3	7	0	3	3	4	9	40	6.7
03	Bolden, James	5-0	46	9.2	9-18	.500	6-14	.429	1-2	.500	3	7	10	2.0	4	0	3	5	0	2	25	5.0
45	Macon, Elijah	6-6	73	12.2	10-16	.625	0-0	.000	9-13	.692	7	7	14	2.3	8	0	4	3	3	3	29	4.8
50	Konate, Sagaba	7-1	73	10.4	13-29	.448	0-0	.000	7-14	.500	10	12	22	3.1	12	0	2	7	9	4	33	4.7
25	Bender, Maciej	5-0	48	9.6	8-15	.533	1-2	.500	3-6	.500	6	2	8	1.6	7	0	3	2	2	1	20	4.0
13	Long, James	5-0	31	6.2	5-10	.500	4-7	.571	2-3	.667	0	0	0	0.0	4	0	3	2	0	6	16	3.2
14	Harler, Chase	5-0	51	10.2	5-16	.313	4-7	.571	2-5	.400	0	5	5	1.0	7	0	5	3	0	4	16	3.2
21	Routt, Logan	4-0	15	3.8	2-3	.667	0-0	.000	1-2	.500	3	2	5	1.3	6	0	0	2	1	0	5	1.3
	Team										14	10	24		1			3				
	Total	7	1400		230-482	.477	56-147	.381	118-181	.652	113	167	280	40.0	135	0	131	75	27	92	634	90.6
	Opponents	7	1400		146-367	.398	42-135	.311	88-132	.667	79	167	246	35.1	148	4	80	178	31	33	422	60.3

TEAM STATISTICS		WVU	OPP		Date	Opponent		Score	Att.
SCORING		634	422	_	11/11/16	MOUNT ST. MARY'S	W	87-59	10510
Points per game		90.6	60.3		11/14/16	MISSISSIPPI VALLEY STATE	W	107-66	7807
Scoring margin		+30.3	-		11/20/16	NEW HAMPSHIRE	W	100-41	8842
FIELD GOALS-ATT	2	230-482	146-367	/	11/24/16	vs Illinois	W	89-57	2451
Field goal pct		.477	.398	/	11/25/16	vs Temple	L	77-81	3713
3 POINT FG-ATT		56-147	42-135		11/28/16	MANHATTAN	W	108-61	8190
3-point FG pct		.381	.311		12/03/16	at Virginia	W	66-57	14623
3-pt FG made per game		8.0	6.0			3			
FREE THROWS-ATT	1	18-181	88-132		NIT Season	Tip-Off, Morgantown, W.Va.			
Free throw pct		.652	.667			Fip-Off, Brooklyn, N.Y.			
F-Throws made per game		16.9	12.6		= Conference				
REBOUNDS		280	246			3			
Rebounds per game		40.0	35.1						
Rebounding margin		+4.9	-						
ASSISTS		131	80						
Assists per game		18.7	11.4						
TURNOVERS		75	178						
Turnovers per game		10.7	25.4						
Turnover margin		+14.7	-						
Assist/turnover ratio		1.7	0.4						
STEALS		92	33						
Steals per game		13.1	4.7						
BLOCKS		27	31						
Blocks per game		3.9	4.4						
ATTENDANČE		35349	20787						
Home games-Avg/Game		4-8837	1-14623						
Neutral site-Avg/Game		-	2-3082						
Score by Periods 1s	t 2nd	Totals							
West Virginia 310		634							
Opponents 198	8 224	422							



2016-17 Mountaineer Basketball West Virginia Team Game-by-Game (as of Dec 05, 2016) All games



TEAM STATISTICS

				Total		3-Point	ers	Free thr	ows		Rebou	nds								
Opponent	Date	Score		fg-fga	pct	3fg-fga	pct	ft-fta	pct	off	def	tot	avg	pf	а	t/o	blk	stl	pts	avg
MOUNT ST. MARY'S	11/11/16	87-59	W	32-67	.478	6-18	.333	17-29	.586	19	26	45	45.0	21	12	13	7	6	87	87.0
MISSISSIPPI VALLEY STA	11/14/16	107-66	W	41-83	.494	9-25	.360	16-22	.727	18	31	49	47.0	23	29	10	6	16	107	97.0
NEW HAMPSHIRE	11/20/16	100-41	W	37-68	.544	15-32	.469	11-20	.550	10	26	36	43.3	16	24	11	4	19	100	98.0
vs Illinois	11/24/16	89-57	W	33-72	.458	6-19	.316	17-30	.567	19	25	44	43.5	19	15	6	3	15	89	95.8
vs Temple	11/25/16	77-81	L	29-67	.433	8-20	.400	11-18	.611	20	18	38	42.4	23	14	16	1	8	77	92.0
MANHATTAN	11/28/16	108-61	W	35-74	.473	8-18	.444	30-43	.698	19	21	40	42.0	17	24	11	5	18	108	94.7
at Virginia	12/03/16	66-57	W	23-51	.451	4-15	.267	16-19	.842	8	20	28	40.0	16	13	8	1	10	66	90.6
West Virginia		634		230-482	.477	56-147	.381	118-181	.652	113	167	280	40.0	135	131	75	27	92	634	90.6
Opponents		422		146-367	.398	42-135	.311	88-132	.667	79	167	246	35.1	148	80	178	31	33	422	60.3

Games played: 7 Points/game: 90.6 FG Pct: 47.7 3FG Pct: 38.1 FT Pct: 65.2 Rebounds/game: 40.0 Assists/game: 18.7 Turnovers/game: 10.7 Assist/turnover ratio: 1.7 Steals/game: 13.1 Blocks/game: 3.9



2016-17 Mountaineer Basketball West Virginia Opponent Game-by-Game (as of Dec 05, 2016) All games



OPPONENT STATISTICS

				Total		3-Point	ers	Free thr	ows		Rebou	nds								
Opponent	Date	Score		fg-fga	pct	3fg-fga	pct	ft-fta	pct	off	def	tot	avg	pf	а	t/o	blk	stl	pts	avg
MOUNT ST. MARY'S	11/11/16	87-59	W	19-54	.352	7-24	.292	14-20	.700	11	21	32	32.0	25	10	21	5	6	59	59.0
MISSISSIPPI VALLEY STA	11/14/16	107-66	W	22-54	.407	5-13	.385	17-27	.630	9	27	36	34.0	18	13	26	4	5	66	62.5
NEW HAMPSHIRE	11/20/16	100-41	W	14-46	.304	4-21	.190	9-12	.750	8	28	36	34.7	18	8	34	2	4	41	55.3
vs Illinois	11/24/16	89-57	W	22-56	.393	4-17	.235	9-17	.529	16	24	40	36.0	24	10	24	1	2	57	55.8
vs Temple	11/25/16	77-81	L	25-52	.481	10-19	.526	21-24	.875	10	23	33	35.4	16	16	19	10	7	81	60.8
MANHATTAN	11/28/16	108-61	W	22-57	.386	6-22	.273	11-19	.579	18	23	41	36.3	30	10	40	6	5	61	60.8
at Virginia	12/03/16	66-57	W	22-48	.458	6-19	.316	7-13	.538	7	21	28	35.1	17	13	14	3	4	57	60.3
Opponents		422		146-367	.398	42-135	.311	88-132	.667	79	167	246	35.1	148	80	178	31	33	422	60.3
West Virginia		634		230-482	.477	56-147	.381	118-181	.652	113	167	280	40.0	135	131	75	27	92	634	90.6

Games played: 7 Points/game: 60.3 FG Pct: 39.8 3FG Pct: 31.1 FT Pct: 66.7 Rebounds/game: 35.1 Assists/game: 11.4 Turnovers/game: 25.4 Assist/turnover ratio: 0.4 Steals/game: 4.7 Blocks/game: 4.4



2016-17 Mountaineer Basketball West Virginia Points-Rebounds-Assists (as of Dec 05, 2016) All games



				00	02	03	04	11	12	13
Opponent	Date	Score		MYERS, TEYV	CARTER, JEV	BOLDEN, JAM	MILES JR.,	ADRIAN,NAT	PHILLIP,TA	LONG, JAMES
MOUNT ST. MARY'S	11/11/16	87-59	W	8-1-1	10-2-2	6-2-0	DNP	13-3-3	9-3-2	0-0-0
MISSISSIPPI VALLEY STAT	11/14/16	107-66	W	12-4-1	10-1-8	5-3-1	DNP	15-14-6	9-5-3	0-0-0
NEW HAMPSHIRE	11/20/16	100-41	W	11-3-2	12-3-3	6-0-2	DNP	12-7-4	10-5-4	6-0-2
vs Illinois	11/24/16	89-57	W	8-2-1	10-6-5	3-1-0	8-0-2	13-8-3	7-2-0	0-0-0
vs Temple	11/25/16	77-81	L	15-1-0	6-4-2	DNP	3-2-3	13-7-4	13-3-1	DNP
MANHATTAN	11/28/16	108-61	W	6-3-2	6-4-4	5-4-0	11-3-2	15-7-5	3-2-2	10-0-1
at Virginia	12/03/16	66-57	W	6-0-2	11-2-5	DNP	7-1-0	10-5-4	7-2-2	DNP
-										
				14	15	20	21	23	25	45
Opponent	Date	Score		14 HARLER,CHA	15 WEST,LAMON	20 WATKINS,BR	21 ROUTT,LOGA	23 AHMAD,ESA	25 Bender,mac	45 MACON,ELIJ
Opponent MOUNT ST. MARY'S	Date 11/11/16	Score 87-59	W							
	11/11/16		W	HARLER,CHA	WEST,LAMON	WATKINS,BR	ROUTT,LOGA	AHMAD,ESA	BENDER,MAC	MACON, ELIJ
MOUNT ST. MARY'S	11/11/16	87-59		HARLER,CHA 1-2-0	WEST,LAMON 7-8-0	WATKINS,BR 9-8-1	ROUTT,LOGA DNP	AHMAD,ESA 8-3-2	BENDER,MAC 0-1-0	MACON,ELIJ 5-3-1
MOUNT ST. MARY'S MISSISSIPPI VALLEY STAT	11/11/16 11/14/16	87-59 107-66	W	HARLER,CHA 1-2-0 3-0-1	WEST,LAMON 7-8-0 12-1-2	WATKINS,BR 9-8-1 8-7-0	ROUTT,LOGA DNP 0-0-0	AHMAD,ESA 8-3-2 10-5-3	BENDER,MAC 0-1-0 9-1-1	MACON,ELIJ 5-3-1 6-1-1
MOUNT ST. MARY'S MISSISSIPPI VALLEY STAT NEW HAMPSHIRE	11/11/16 11/14/16 11/20/16	87-59 107-66 100-41	W	HARLER,CHA 1-2-0 3-0-1 9-1-2	WEST,LAMON 7-8-0 12-1-2 13-2-3	WATKINS,BR 9-8-1 8-7-0 DNP	ROUTT,LOGA DNP 0-0-0 2-2-0	AHMAD,ESA 8-3-2 10-5-3 14-8-2	BENDER,MAC 0-1-0 9-1-1 3-1-0	MACON,ELIJ 5-3-1 6-1-1 DNP
MOUNT ST. MARY'S MISSISSIPPI VALLEY STAT NEW HAMPSHIRE vs Illinois	11/11/16 11/14/16 11/20/16 11/24/16	87-59 107-66 100-41 89-57	W	HARLER,CHA 1-2-0 3-0-1 9-1-2 0-1-0	WEST,LAMON 7-8-0 12-1-2 13-2-3 7-2-1	WATKINS,BR 9-8-1 8-7-0 DNP 6-2-1	ROUTT,LOGA DNP 0-0-0 2-2-0 0-0-0	AHMAD,ESA 8-3-2 10-5-3 14-8-2 9-5-2	BENDER,MAC 0-1-0 9-1-1 3-1-0 4-4-0	MACON,ELIJ 5-3-1 6-1-1 DNP 9-6-0

				50
Opponent	Date	Score		KONATE,SAG
MOUNT ST. MARY'S	11/11/16	87-59	W	11-6-0
MISSISSIPPI VALLEY STAT	11/14/16	107-66	W	8-5-2
NEW HAMPSHIRE	11/20/16	100-41	W	2-2-0
vs Illinois	11/24/16	89-57	W	5-4-0
vs Temple	11/25/16	77-81	L	0-0-0
MANHATTAN	11/28/16	108-61	W	7-4-0
at Virginia	12/03/16	66-57	W	0-1-0