

BASKETBALL

WVU ATHLETIC COMMUNICATIONS PO Box 877 | Morgantown, WV 26507-0877 304.293.2821

No. 6/6 Virginia

Cavaliers (7-0)

VVVUSPORTS.com

2016-17 Schedule/Results

Date N11 N14 N20	Opponent Mount St. Mary's Mississippi Valley State New Hampshire &	Television ROOT SPORTS ROOT SPORTS ROOT SPORTS	Time/Results W/87-59 W/107-66 W/100-41
N24	vs. Illinois ^	ESPNU	W/89-57
N25	vs. Temple ^	ESPN2	L/77-81
N28	Manhattan &	ROOT SPORTS	W/108-61
D3	at Virginia	ESPNU	2:00 p.m.
D7	vs. Western Carolina #	ROOT SPORTS	7:00 p.m.
D10	VMI	ROOT SPORTS	2:00 p.m.
D17	UMKC	ROOT SPORTS	2:00 p.m.
D20	Radford	Nextar	7:00 p.m.
D23	Northern Kentucky	ROOT SPORTS	4:00 p.m.
D30	at Oklahoma State *	ESPN2	4:00 p.m.
J3	at Texas Tech *	ESPNEWS	9:15 p.m.
J7	TCU *	ESPNU	1:00 p.m.
J10	Baylor *	ESPN2	7:00 p.m.
J14	at Texas *	ESPN or ESPN2	4:00 p.m.
J18	Oklahoma *	ESPN2	7:00 p.m.
J21	at Kansas State *	ESPN2	6:00 p.m.
J24	Kansas *	ESPN2	7:00 p.m.
J28	Texas A&M \$	ESPN	Noon
J31	at Iowa State *	ESPN2	9:00 p.m.
F4	Oklahoma State *	ESPNU	5:00 p.m.
F8	at Oklahoma *	ESPN2	9:00 p.m.
FII	Kansas State *	ESPN or ESPN2	Noon
F13	at Kansas *	ESPN	9:00 p.m.
F18	Texas Tech *	ESPN or ESPN2	2:00 p.m.
F20	Texas *	ESPN	9:00 p.m.
F25	at TCU *	ESPN or ESPN2	Noon/2:00 p.m.
F27	at Baylor *	ESPNU	7:00 p.m.
M3	lowa State *	ESPN2	7:00 p.m.
M8-11	Phillips 66 Big 12 Champ.	ESPN/ESPN2/ESPN	IU TBA

- & NIT Season Tip-Off, Morgantown, W.Va.
- NIT Season Tip-Off, Bardays Center, Brooklyn, N.Y.
- # Charleston W.Va.
- s SEC/Big Challenge
- All Times Fastern
- **WVU Athletic Communications**

Asst. Athletic Director/Com	municationsBryan Messerly
Email	bryan.messerly@mail.wvu.edu
Phone	304-293-2821
Twitter	@wvusidmess/@wvuhoops
Web	WVUsports.com

Follow the Mountaineers on ... VVVVSPCRTS CO









@WVUHoops



Game 7 - Virginia

DATE: Saturday, December 3, 2016

LOCATION: John Paul Jones Arena (14,593) in Charlottesville, Va.

TIPOFF: 2:00 p.m. ET SERIES: Virginia leads 9-8

TV: ESPNU (Doug Sherman and Seth Greenberg) RADIO: Mountaineer Sports Network from IMG (Tony Caridi & Jay Jacobs)

OFFICIALS: Announced on game day



No. 25/19 West Virginia Mountaineers (5-1)

No. 25/19 West Virginia Makes First Trip to Charlottesville in 41 Years

- West Virginia has won seven of its last nine and 14 of its last 18 against Atlantic Coast Conference teams.
- This will be the I32nd game WVU has played in the Commonwealth of Virginia. WVU holds a 79-52 record in Virginia.
- Bob Huggins is in ninth place all-time on the NCAA Division I winningest coaches list. His record now stands at 796-322 in his 35th season as a head coach. Huggins needs 10 wins to tie Eddie Sutton for eighth place all-time.
- Huggins is the third-winningest active Division I coach behind Mike Krzyzewski and Jim Boeheim.
- Bob Huggins has 27 20-win seasons and 16 25-win seasons in 34 seasons as a head coach.
- Bob Huggins has wins over 34 ranked teams at WVU, including 12 wins over Top 10 teams.
- WVU leads the country in turnover margin (16.2), turnovers forced (27.33) and steals (13.7).
- Jevon Carter leads the Big 12 Conference in steals, while Nathan Adrian leads the league in offensive rebounds.
- The Mountaineers forced a school record 40 turnovers against Manhattan on Nov. 28.
- Every Mountaineer opponent has had at least 19 miscues this year, including two with more than 30. WVU has had 15 or more steals four times in 2016-17.
- This season, WVU has forced 164 turnovers and has grabbed 105 offensive rebounds in five games.
- WVU has taken 112 more shots than its opponents this season -- 431 to 319.
- WVU's bench has scored 30 or more in 26 of the last 33 games. This year's team is averaging 45.7 points from the bench.
- The Mountaineers' bench scored 62 points against Manhattan on Nov. 28.
- WVU led the country last year with its bench averaging 33.3 ppg.
- WVU scored 60 points in the first half against Manhattan. WVU scored 64 points in the first half against Mississippi Valley State, marking the first time in school history WVU scored 60 or more points in the first half in two games in a season.
- Esa Ahmad finished with 19 points for the second consecutive game against Manhattan. He has shot 50 percent or better in four straight outings, including 75 percent over the past two contests.
- WVU has shot 43 percent or higher in every game this season. WVU shot 40 percent or better in 25 games last season, including eight games of 50 percent or higher.
- West Virginia is 95-26 in non-conference regular season games under Bob Huggins, including a 52-4 mark at home.
- West Virginia is 86-6 at home against non-conference teams in the last 14 years, including 67 of its last 71.
- West Virginia is 126-32 against non-conference teams in regular season games in the last 13 seasons.
- WVU has won 111 of its last 140 non-conference games and 116 of its last 146 non-league contests (includes postseason).
- West Virginia made its 27th appearance in the NCAA Championship last season, dating back to 1955.
- WVU finished in second place in the Big 12 Conference regular season and postseason tournament.
- Last season, WVU made its seventh NCAA apperance in the last nine years and ninth appearance in the last 12 seasons. WVU has made 12 postseason appearances in the last 13 years, including the NCAA Final Four in 2010.
- The Mountaineers have been ranked 64 weeks in the AP poll under Bob Huggins, including 25 weeks in the AP Top
- 10. Huggins has had WVU ranked more weeks than any other coach in school history. Fred Schaus (1954-60) had WVU ranked for 60 weeks during his career.
- Dating back to last year, WVU has been ranked for 20 consecutive weeks in the AP poll and 37 of the last 40 weeks in the AP rankings.
- West Virginia has been ranked 84 weeks since Jan. 3, 2005 in the AP poll, and 197 weeks total in school history.
- The Mountaineers have won 46 of their last 47 games when holding opponents to 69 points or less.
- West Virginia has made at least one 3-point field goal in 564 consecutive games.
- West Virginia has allowed its opponent to shoot 50 percent or better only 54 times under Bob Huggins (317 games).
- WVU is 167-30 under Huggins when holding opponents to 69 points or less. WVU has won 56 of its last 58 and 112 of its last 123 games when holding opponents under 69 points.
- West Virginia is 56-3 under Bob Huggins when shooting 50 percent or better from the field.
- West Virginia is 160-27 under Bob Huggins when leading at halftime.
- West Virginia is 168-16 under Bob Huggins when leading by 10 or more points in a game.
- West Virginia is 142-10 under Bob Huggins when posting a higher shooting percentage than its opponent.
- The Mountaineers are 151-27 under Bob Huggins when scoring 70 or more points in a game.
- West Virginia is 153-36 under Bob Huggins when outrebounding its opponent.
- WVU is 15-7 all-time on Dec. 3 and 381-159 all-time in the month of December.

Bob Huggins

- Huggins is WVU's 21st head basketball coach.
- Huggins is a Morgantown native and a 1977 graduate of West Virginia University.
- Huggins has won 796 games in 35 seasons as a head coach.
- Huggins ranks third in total victories among active Division I head coaches.
- Huggins ranks ninth among the NCAA's all-time winningest coaches.
- Huggins' teams have participated in postseason play in 30 of 34 seasons, including 22 NCAA Tournaments.
- His squads have won 20 or more games in all but seven of his 34 campaigns, including 30 or more twice.
- Huggins averages 23.3 victories a season.
- Huggins has made two NCAA Final Fours and four NCAA Elite Eight appearances.
- Huggins has been named national coach of the year six
- Huggins' teams have finished in the Top 10 final rankings nine times.
- Huggins has coached 12 All-Americans and 64 allconference selections.
- Huggins has coached 18 NBA draft picks, including six first round selections and four lottery picks.
- Huggins has won 13 conference regular season titles.
- Huggins has won 10 conference tournament titles.

Year

1977-78

1978-79

1979-80

1980-81

1981-82

1982-83

1983-84

1984-85

1985-86

1986-87

1987-88

1988-89

1989-90

1990-91

1991-92

1992-93

1993-94

1994-95

1995-96

1996-97

1997-98

1998-99

1999-00

2000-01

2001-02

2002-03

2003-04

2004-05

2006-07

2007-08

2008-09

2009-10

2010-11

2011-12

2012-13

2013-14

2014-15

2015-16

2016-17

Overall

School

UCF

Akron

Akron

West Virginia

Walsh College

Akron (NCAA)

Akron (NIT)

Akron (NIT)

Cincinnati (NIT)

Cincinnati (NIT)

Cincinnati (NCAA)

Kansas State (NIT)

West Virginia (NCAA)

West Virginia (NIT)

West Virginia (NCAA)

West Virginia (NCAA)

West Virginia

West Virginia

35th Season

Ohio State (NIT)

Ohio State (NCAA)

Walsh College (NAIA)

Walsh College (NAIA)

Huggins has led West Virginia to seven NCAA Tournament

Year-Bv-Year

Position

Grad. Assistant

Assistant Coach

Assistant Coach

Head Coach

Assistant Coach

Record

12-16

19-12

21-8

14-16

23-9

34-1

15-13

12-14

22-8

21-9

21-7

21-8

20-14

18-12

29-5

27-5

22-10

23-11

28-5

26-8

27-6

27-6

29-4

25-10

31-4

17-12

25-7

25-8

23-12

26-11

23-12

31-7

21-12

19-14

13-19

17-16

25-10

26-9

796-322

5-1

By The Numbers

- 2 Appearances in the NCAA Final Four (1992, 2010)
- 3 Times earning the Ray Meyer Award as the Conference USA Coach of the Year (1997-98, 1998-99, 1999-00); also named the Conference USA Coach of the Decade
- 4 Appearances in the NCAA Elite Eight (1992, 1993, 1996, 2010)
- **5** Conference Players of the Year (Danny Fortson 1996 and 1997; Kenyon Martin 2000; Steve Logan 2001 and 2002)
- **6** Times named National Coach of the Year (1991-92 Hoop Scoop, 1992-93 Playboy, 1997-98 Basketball Times, 1999-2000 The Sporting News, 2001-02 ESPN.com, 2014-15 Jim Phelan Award)
- **7** Number of NCAA appearances at West Virginia (2008, 2009, 2010, 2011, 2012, 2015, 2016)
- 9 Top-10 final poll rankings
- 10 Conference tournament titles
- 12 Number of All-Americans in coaching tenure (Bobby Brannan 1998, Da'Sean Butler 2010, Danny Fortson 1995-1997, DerMarr Johnson 2000, Kevin Jones 2012, Steve Logan 2001-2002, Kenyon Martin 1999-2000, Pete Mickeal 2010, Ruben Patterson 1998, Juwan Staten 2015, Nick Van Exel 1993, Dontonio Wingfield - 1994)
- 13 Conference regular season titles
- 14 Consecutive NCAA Tournament appearances at Cincinnati (1992-2005
- 18 NBA Draft picks, including six first round selections and four lottery picks (Marcel Boyce 1987; Corie Blount and Nick Van Exel 1993; Dontonio Wingfield 1994; Danny Fortson 1997; Ruben Patterson 1998; Melvin Levett 1999; Kenyon Martin, Dermarr Johnson and Pete Mickeal 2000; Kenny Satterfield 2001; Steve Logan 2002; Jason Maxiell 2005; James White 2006; Joe Alexander 2008; Bill Walker 2008; Da Sean Butler and Devin Ebanks 2010)
- 22 NCAA Tournament appearances
- 27 Number of 20-win seasons in his 34 years as a head coach, including 16 seasons of 25 wins or more
- 30 Postseason appearances; 22 NCAA appearances, six NIT appearances (two at Akron; two at Cincinnati; one at Kansas State; one at West Virginia) and two NAIA
- 64 All-Conference selections in Division I (43 at Cincinnati; three at Akron; two at Kansas State; 16 at West Virginia)

WINNINGEST ALL-TIME DIVISION I MEN'S BASKETBALL COACHES

 ם כ	SILLI DALL COACHES	
	Coach	Wins
1.	Mike Krzyzewski	1,050
2.	Bob Knight	902
3.	Jim Boeheim	892
4.	Dean Smith	879
5.	Adolph Rupp	876
6.	Jim Calhoun	873
7.	Jim Phelan	830
8.	Eddie Sutton	806
9.	Bob Huggins	796
10.	Roy Williams	790
11.	Lefty Driesell	786
12.	Lute Olson	780
13.	Lou Henson	779
14.	Rollie Massimino	763
15.	Ed Diddle	759
16.	Henry Iba	755
17.	Rick Pitino	751
18.	Bo Ryan	747
19.	Phog Allen	746
20.	John Chaney	741

Milestone Wins

1 -+ 0	01.50
1 - at Oberlin (11/22/80)	91-59
50 - vs. Mercyhurst (1/6/83)	65-56
100 - vs. Tennessee Tech (2/10/86)	79-69
150 - vs. Stephen F. Austin (12/3/88)	102-77
200 - vs. Xavier (1/30/91)	69-56
250 - vs. DePaul (1/30/93)	80-54
300 - at Dayton (1/26/95)	81-60
350 - vs. DePaul (2/1/97)	90-53
400 - vs. UNC Wilmington (12/30/98)	81-52
450 - vs. Youngstown State (12/20/00)	74-65
500 - vs. Boston University (3/15/02)	90-52
550 - vs. Jackson State (12/20/04)	95-43
600 - at Canisius (12/22/07)	77-54
650 - vs. Marquette (12/29/09)	63-62
700 - vs. Missouri State (12/22/11)	70-68
750 - vs. NC State (12/20/14)	83-69

Bv School Tenure Lost Pct. 71 .732 3 years 26 5 years 97 46 678

Walsh Akron Cincinnati 16 years 399 127 .759 Kansas State 1 year 23 12 .657 West Virginia 10 years 206 111 .649

Coaching Honors

2014-15 Season

School

Big 12 Coach of the Year

National Coach of the Year (Jim Phelan Award) West Virginia State Sportswriters Coach of the Year NABC District 8 Coach of the Year

2009-10 Season

West Virginia State Sportswriters Coach of the Year Big East Tournament Champions

2008-09 Season

West Virginia State Sportswriters Coach of the Year 2007-08 Season

West Virginia State Sportswriters Coach of the Year **2006-07 Season**

USBWA District VI Coach of the Year

Big 12 Coach of the Year by the Kansas City Star

2004-05 Season

Conference USA Coach of the Decade

2003-04 Season

Conference USA Regular Season Champions Conference USA Tournament Champions

2001-02 Season

Conference USA Regular Season Champions Conference USA Tournament Champions

National Coach of the Year (ESPN.com)

2000-01 Season Conference USA Regular Season Champions

1999-00 Season

Conference USA Regular Season Champions Conference USA Coach of the Year

Ohio College Coach of the Year National Coach of the Year (The Sporting News)

1998-99 Season

Conference USA Regular Season Champions Conference USA Coach of the Year

1997-98 Season

Conference USA Regular Season Champions Conference USA Tournament Champions Conference USA Coach of the Year

National Coach of the Year (Basketball Times) 1996-97 Season

Conference USA Regular Season Champions

1995-96 Season

Conference USA Regular Season Champions Conference USA Tournament Champions Mideast Coach of the Year (Basketball Times) Ohio College Coach of the Year

1994-95 Season

Great Midwest Tournament Champions

1993-94 Season

Great Midwest Tournament Champions

1992-93 Season

Great Midwest Conference Season Champions **Great Midwest Tournament Champions** Great Midwest Conference Coach of the Year National Coach of the Year (Playboy)

1991-92 Season

Great Midwest Conference Season Champions Great Midwest Tournament Champions Great Midwest Conference Coach of the Year District 4 Coach of the Year (USBWA) Ohio College Coach of the Year

Midwest Coach of the Year (Basketball Times) National Co-Coach of the Year (Hoop Scoop)

1989-90 Season

Metro Conference Coach of the Year

1985-86 Season

Ohio Valley Conference Champions Ohio Valley Coach of the Year

1984-85 Śeason

Ohio Valley Coach of the Year 1982-83 Season

Mid-Ohio Conference Champions

NAIA District Champions

Mid-Ohio Conference Coach of the Year NAIA District 22, NAIA Area 6 Coach of the Year

1981-82 Season

Mid-Ohio Conference Champions Mid-Ohio Conference Coach of the Year NAIA District 22 Coach of the Year













Probable Mountaineer Starters

No.	Name	Pos.	Ht.	Wt.	CI.	Statistics	Notes
11	Nathan Adrian	F	6-9	235	Sr.	13.5 ppg, 7.7 rpg	Leads the Big 12 in offensive rebounds (3.8)
23	Esa Ahmad	F	6-8	225	So.	13.2 rpg, 4.5 rpg	Has shot 75% from the field in the last 2 games
45	Elijah Macon	F	6-9	240	Jr.	5.4 ppg, 2.6 rpg	Shooting 64.3 percent from the field
2	Jevon Carter	G	6-2	200	Jr.	9.0 ppg, 3.0 rpg	Leads the Big 12 Conference in steals (3.2 pg)
12	Tarik Phillip	G	6-3	195	Sr.	8.5 ppg, 3.3 rpg	Had 98 assists and 53 steals off bench last year

Mountaineers Off The Bench

MOL	intaineers vjj ine b	sencn					
No.	Name	Pos.	Ht.	Wt.	CI.	Statistics	Notes
0	Teyvon Myers	G	6-2	185	Sr.	10.0 ppg, 2.3 rpg	Career-high 15 points vs. Temple
15	Lamont West	F	6-8	215	r-Fr.	7.5 ppg, 2.5 rpg	Redshirted last season
4	Daxter Miles Jr.	G	6-3	200	Jr.	7.3 ppg, 1.7 rpg	Preseason All-Big 12 Honorable Mention
20	Brandon Watkins	F	6-9	225	Sr.	6.8 ppg, 4.6 rpg	Had nine points, eight boards in the opener
50	Sagaba Konate	F	6-8	250	Fr.	5.5 ppg, 3.5 rpg	Pennsylvania Class A State Player of the Year
3	James Bolden	G	6-0	160	r-Fr.	5.0 ppg, 2.0 rpg	Returning from ACL injury
25	Maciej Bender	F	6-10	240	Fr.	4.0 ppg, 1.6 rpg	Played for Poland in U20 European Champ.
14	Chase Harler	G	6-3	200	Fr.	3.2 ppg, 1.0 rpg	Two-time W.Va. State Player of the Year
13	James Long	G	5-11	180	Sr.	3.2 ppg, 0.0 rpg	Career best 10 points against Manhattan
21	Logan Routt	F	6-11	250	r-Fr.	1.3 ppg, 1.3 rpg	Redshirted last season

Probable Virginia Starters

No.	Name	Pos.	Ht.	Wt.	CI.	Statistics
21	Isaiah Wilkins	F	6-7	225	Jr.	6.7 ppg, 4.7 rpg
33	Jack Salt	C	6-11	247	So.	4.7 ppg, 3.9 rpg
0	Devon Hall	G	6-5	207	Jr.	5.1 ppg, 3.0 rpg
32	London Perrantes	G	6-2	197	Sr.	10.6 ppg, 3.4 rpg
51	Darius Thompson	G	6-4	196	Jr.	9.1 ppg, 2.7 rpg

Scouting Virginia

- No. 6 Virginia is 7-0 following a 63-61 win at home against Ohio State on Wednesday.
- The Cavaliers also own wins over UNCG (76-51), St. Francis Brooklyn (72-32), Yale (62-38), Grambling State (90-34), Iowa (74-41) and Providence (63-52).
- Tony Bennett is in his eighth season at UVa, where he record stands at 172-72. He is 241-105 in 11 years overall.

Series Record Against Virginia

- This will be the 18th meeting between WVU and Virginia. UVa leads the series 9-8 following a 70-54 win over WVU in the Jimmy V Classic on Dec. 8, 2015 at Madison Square Garden.
- This will be WVU's first trip to Charlottesville since Jan. 29, 1975. UVa won that game, 87-79. Bob Huggins had three
 points and three rebounds in that game for the Mountaineers.
- The series began on Jan. 17, 1916, a 38-21 WVU loss at Virginia.
- West Virginia is 3-4 all-time in Charlottesville.
- Bob Huggins is 1-1 vs. UVa. Huggins' Cincinnati team defeated UVa, 71-54, in the first round of the 1992 NCAA Tournament.
- West Virginia is 239-244 against current members of the Atlantic Coast Conference.

WVU Basketball Tradition

- This is the 108th season and 114th year overall for West Virginia basketball, which began in 1903.
- The Mountaineers own a 1,707-1,060 all-time record in intercollegiate basketball competition, ranking the Mountaineers 23rd in wins among all Division I schools.
- WVU has earned 27 NCAA berths and 16 NIT trips since 1941, and has finished in the Top 25 19 times, including an amazing nine straight years from 1955-63.
- In the past 12 years, WVU has reached the NCAA Sweet 16 in 2015, NIT First Round in 2014, NCAA Second Round in 2012, NCAA Third Round in 2011, the NCAA Final Four in 2010, made the NCAA Tournament in 2009, reached the NCAA Sweet 16 in 2008, won the NIT in 2007, reached the NCAA Sweet 16 in 2006 and made it to the NCAA Elite Eight in 2005.
- In 1958, the Mountaineers finished the regular season ranked No. 1 in both polls and in 1959, West Virginia, led by All-America guard Jerry West, lost in the NCAA finals to California.
- West Virginia has had 11 first team All-Americans, headlined by West, who went on to become one of basketball's all-time greats with the NBA's Los Angeles Lakers.
- Most recently, Juwan Staten was named to the Lute Olson All-America team in 2015, Da'Sean Butler earned All-America
 first team honors in 2010 by John Wooden and Basketball Times and Kevin Jones earned All-America first team honors in
 2012 by John Wooden.
- Besides West, some of basketball's biggest names have been affiliated with the Old Gold & Blue, including former
 Lakers coach and general manager Fred Schaus, former NBA President of Basketball Operations Rod Thorn and former
 Utah Jazz broadcaster and NBA Hall of Famer "Hot Rod" Hundley.
- West Virginia has played in four different home venues: the ROTC Armory (1903-15). The Ark (1916-27). Stansbury Hall (1928-69) and the WVU Coliseum (1970-present). When the WVU Coliseum was dosed due to asbestos removal during the 1999-2000 season, WVU played home games in Charleston, Wheeling and Fairmont.

When West Virginia ...

Plays a home game: 4·0 Plays a road game: 0·0 Plays a game at a neutral site: 1·1 Plays a Big 12 game: 0·0 Plays a non·conference game: 5·1

Plays on Sunday: I-O Plays on Monday: 2-O Plays on Tuesday: O-O Plays on Wednesday: O-O Plays on Thursday: I-O Plays on Friday: I-I Plays on Saturday: O-O

Wears white uniforms: 5-1 Wears blue uniforms: 0-0 Wears gold uniforms: 0-0 Wears black uniforms: 0-0

Wins the tipoff: 3-1 Is ahead at halftime: 5-0 Is behind at halftime: 0-1 Is tied at halftime: 0-0 Plays an overtime game: 0-0 Leads by 10 or more points: 5-0 Trails by 10 or more points: 0-1 Leads entering the final minute: 5-0 Is behind entering the final minute: 0-1 Is tied entering the final minute: 0-1

Shoots 50% or better from the field: 1-0 Shoots less than 50% from the field: 4-1 Allows the opponent to shoot 50% or better: 0-0 Holds the opponent to less than 50%: 5-1 Outshoots the opponent: 5-0

Outrebounds the opponent: 3-1 Is outrebounded by the opponent: 1-0 Has the same number of rebounds as the opponent: 1-0 Outscores the opponent in bench scoring: 5-1 Is outscored by the opponent's bench: 0-0 Scores the same as the opponent's bench: 0-0

Shoots more free throws than the opponent: 4-0 Shoots fewer free throws than the opponent: 1-1 Shoots the same number of free throws as the opponent: 0-0 Commits more fouls than the opponent: 1-1 Commits fewer fouls than the opponent: 4-0 Commits the same number of fouls as the opponent: 0-0 Has more turnovers than the opponent: 0-0 Has fewer turnovers than the opponent: 5-1 Has the same number of turnovers as the opponent: 0-0

Scores less than 60 points: 0·0 Scores 60·69 points: 0·0 Scores 70·79 points: 0·1 Scores 80 or more points: 5·0 Allows the opponent less than 60 points: 3·0 Allows the opponent 70·79 points: 0·0 Allows the opponent 70·79 points: 0·0

West Virginia In Its 5 Wins/1 Loss

WVU's field goal percentage: 49.1/43.3
WVU's free throw percentage: 63.2/61.1
WVU's 3-point field goal percentage: 39.3/40.0
WVU's free throw attempts/game: 28.8/18.0
WVU's offensive rebounds/game: 17.0/20.0
WVU's rebound margin/game: +5.8/+5.0
WVU's rebound margin/game: +5.8/+5.0
WVU's assists/game: 20.8/14.0
WVU's assists/game: 98.2/77.0
US points/game: 98.2/77.0
US points/game: 98.2/77.0
US points/game: 98.2/77.0
US points/game: 99.0/19.0
US points/game: 56.8/81.0

Wins are first, followed by losses









Double-Figure Scoring Ga	
Nathan Adrian	
Jevon Carter	
Esa Ahmad	
Teyvon Myers	
Lamont West	
Tarik Phillip	
Sagaba Konate	
Daxter Miles Jr	
James Long	
Career Double-Figure Sco	ring Games
Daxter Miles Jr	
Jevon Carter	
Tarik Phillip	
Nathan Adrian	
Esa Ahmad	
Brandon Watkins	
Elijah Macon	
Téyvon Myers	
Lamont West	
Sagaba Konate	
James Long	
20-Point Games/2016-17	
20-Point Games/2016-17 None Career 20-Point Games	
20-Point Games/2016-17 None Career 20-Point Games Jevon Carter	
20-Point Games/2016-17 None Career 20-Point Games Jevon Carter Daxter Miles Jr	
20-Point Games/2016-17 None Career 20-Point Games Jevon Carter Daxter Miles Jr. Tarik Phillip	
20-Point Games/2016-17 None Career 20-Point Games Jevon Carter Daxter Miles Jr. Tarik Phillip Double-Figure Reboundin	g Games/2016-17
20-Point Games/2016-17 None Career 20-Point Games Jevon Carter Daxter Miles Jr Tarik Phillip Double-Figure Reboundin Nathan Adrian	g Games/2016-17
20-Point Games/2016-17 None Career 20-Point Games Jevon Carter Daxter Miles Jr Tarik Phillip Double-Figure Reboundin Nathan Adrian Career Double-Figure Reb	g Games/2016-17
20-Point Games/2016-17 None Career 20-Point Games Jevon Carter Daxter Miles Jr Tarik Phillip Double-Figure Reboundin Nathan Adrian Career Double-Figure Reb	g Games/2016-17 ounding Games
20-Point Games/2016-17 None Career 20-Point Games Jevon Carter Daxter Miles Jr Tarik Phillip Double-Figure Reboundin Nathan Adrian Career Double-Figure Reb Nathan Adrian Brandon Watkins	g Games/2016-17 ounding Games
20-Point Games/2016-17 None Career 20-Point Games Jevon Carter Daxter Miles Jr Tarik Phillip Double-Figure Reboundin Nathan Adrian Career Double-Figure Reb Nathan Adrian Brandon Watkins	g Games/2016-17 ounding Games
20-Point Games/2016-17 None Career 20-Point Games Jevon Carter Daxter Miles Jr Tarik Phillip Double-Figure Reboundin Nathan Adrian Career Double-Figure Reb Nathan Adrian Brandon Watkins Elijah Macon	g Games/2016-17 ounding Games
20-Point Games/2016-17 None Career 20-Point Games Jevon Carter Daxter Miles Jr Tarik Phillip Double-Figure Reboundin Nathan Adrian Career Double-Figure Reb Nathan Adrian Brandon Watkins Elijah Macon Double-Doubles/2016-17	g Games/2016-17 counding Games
20-Point Games/2016-17 None Career 20-Point Games Jevon Carter Daxter Miles Jr. Tarik Phillip Double-Figure Reboundin Nathan Adrian Career Double-Figure Reb Nathan Adrian Brandon Watkins Elijah Macon Double-Doubles/2016-17 Nathan Adrian	g Games/2016-17 counding Games
20-Point Games/2016-17 None Career 20-Point Games Jevon Carter	og Games/2016-17
20-Point Games/2016-17 None Career 20-Point Games Jevon Carter Daxter Miles Jr Tarik Phillip Double-Figure Reboundin Nathan Adrian Career Double-Figure Reb Nathan Adrian Brandon Watkins Elijah Macon Double-Doubles/2016-17 Nathan Adrian Career Double-Doubles Brandon Watkins Elijah Macon Career Double-Doubles Brandon Watkins Elijah Macon	g Games/2016-17 counding Games

Record Book					
Career WVU Wins					
Player	Years	Wins			
Gale Catlett	1979-2002	439			
Bob Huggins	2008-	206			
Francis Stadsvold	1920-33	149			
Fred Schaus	1955-60	146			
John Beilein	2003-07	104			
George King	1961-65	102			
Lee Patton	1946-50	91			
Red Brown	1951-54	72			
Bucky Waters	1966-69	69			
Career Steals					
Player	Years	Steals			
Greg Jones	1980-83	251			
Damian Owens	1995-98	244			
Darryl Prue	1986-89	230			
	כס טסכו				
Steve Berger	1987-90	214			
Steve Berger	1987-90	214			
Steve Berger Mike Boyd Alex Ruoff Marsalis Basey	1987-90 1991-94 2006-09 1991-94	214 205 189 182			
Steve Berger Mike Boyd Alex Ruoff Marsalis Basey Tracy Shelton	1987-90 1991-94 2006-09	214 205 189 182 159			
Steve Berger Mike Boyd Alex Ruoff Marsalis Basey Tracy Shelton Johannes Herber	1987-90 1991-94 2006-09 1991-94 1989-93 2003-06	214 205 189 182 159			
Steve Berger Mike Boyd Alex Ruoff Marsalis Basey Tracy Shelton Johannes Herber J.D. Collins	1987-90 1991-94 2006-09 1991-94 1989-93 2003-06 2003-06	214 205 189 182 159 158 156			
Steve Berger Mike Boyd Alex Ruoff Marsalis Basey Tracy Shelton Johannes Herber J.D. Collins Da'Sean Butler	1987-90 1991-94 2006-09 1991-94 1989-93 2003-06 2003-06 2007-10	214 205 189 182 159 158 156			
Steve Berger Mike Boyd Alex Ruoff Marsalis Basey Tracy Shelton Johannes Herber J.D. Collins Da'Sean Butler Seldon Jefferson	1987-90 1991-94 2006-09 1991-94 1989-93 2003-06 2003-06 2007-10 1995-97	214 205 189 182 159 158 156 154			
Stevé Berger Mike Boyd Alex Ruoff Marsalis Basey Tracy Shelton Johannes Herber J.D. Collins Da'Sean Butler Seldon Jefferson Chris Brooks	1987-90 1991-94 2006-09 1991-94 1989-93 2003-06 2003-06 2007-10 1995-97 1998-91	214 205 189 182 159 158 156 154 151			
Steve Berger Mike Boyd Alex Ruoff Marsalis Basey Tracy Shelton Johannes Herber J.D. Collins Da'Sean Butler Seldon Jefferson	1987-90 1991-94 2006-09 1991-94 1989-93 2003-06 2003-06 2007-10 1995-97	214 205 189 182 159 158 156 154			

For Openers

- WVU owns a 93-15 all-time record in season openers, including a 99-9 record in home openers.
- The last time WVU dropped a season-opening home game was against Robert Morris to start the 1989-90 season.

Winning Non-Conference Mark

- West Virginia has posted a winning non-conference mark for 24 consecutive seasons.
- West Virginia is 126-32 against non-conference teams in regular season games in the last 13 seasons.
- The last time WVU did not post a winning non-league record was 1990-91, when WVU went 4-4 outside of
- WVU is 95-26 in non-conference games under Bob Huggins.
- WVU has finished with one loss during non-conference play in seven different seasons. They were: 1981-82 when West Virginia went 11-1 out of the Atlantic 10, 1957-58 when WVU lost only to Duke in going 11-1, 1996-97 when the Mountaineers were 7-1, losing the season opener at Minnesota, 2004-05 when WVU went 10-1 outside the Big East, 2006-07 when the Mountaineers went 12-1 with their only loss to Arkansas, 2009-10 when WVU was 11-1 with its only loss at Purdue and 2014-15 when the Mountaineers had a one point home loss to LSU, finishing 12-1.
- WVU has had one perfect non-conference regular season, 10-0, in 1997-98.

Non-Conference Records Since 1990 (Regular season games only)				
Year	Conference	Record		
1990-91	Atlantic 10	4-4		
1991-92	Atlantic 10	7-4		
1992-93	Atlantic 10	8-3		
	Atlantic 10			
1995-96	Big East	5-3		
1996-97	Big East	7-1		
	Big East			
1998-99	Big East	6-4		
1999-00	Big East	8-3		
2000-01	Big East	9-2		
2001-02	Big East	7-5		
	Big East			
2003-04	Big East	8-3		
2004-05	Big East	10-1		
2005-06	Big East	9-4		
2006-07	Big East	12-1		
2007-08	Big East	11-2		
2008-09	Big East	11-2		
2009-10	Big East	11-1		
2010-11	Big East	9-3		
2011-12	Big East	10-3		
2012-13	Big 12	7-6		
2013-14	Big 12	8-5		
	Big 12			
2015-16	Big 12	11-2		
	Big 12			

In The Rankings

- West Virginia is ranked No. 25 in the Associated Press poll and No. 19 in the latest USA Today Coaches poll.
- The Mountaineers began the season No. 20 in the AP poll and No. 18 in the USA Today Coaches poll.
- The Mountaineers were ranked as high as No. 6 in the AP poll and No. 7 in the USA Today poll on Jan. 18 last season and finished No. 8 in the Associated Press poll.
- The Mountaineers have been ranked 64 weeks in the AP poll under Bob Huggins, including 25 weeks in the AP Top 10.
- West Virginia has been ranked 84 weeks since Jan. 3, 2005 in the AP poll, and 197 weeks total in school history.
- WVU has been ranked in 40 consecutive USA Today polls and 20 straight weeks in the AP poll.
- WVU was No. 6 in the final AP poll in 2010, its highest final ranking since a No. 5 ranking in 1959-60.
- In 2010, WVU was ranked in the Top 10 for nine straight weeks the most consecutive weeks in the Top 10 since 1960.

Against Ranked Teams

- The Virginia game will mark the 292nd time in school history WVU will play a team ranked in the AP Top 25.
- Bob Huggins has 34 wins over ranked teams at WVU: No. 1 Kansas, No. 6 Oklahoma, No. 13 Iowa State, No. 15 Baylor, No. 17 Iowa State and No. 19 Baylor (2015-16), No. 8 Kansas, No. 12 Maryland, No. 17 UConn, No. 18 Oklahoma and No. 22 Oklahoma State (2014-15), No. 8 Kansas, No. 21 Oklahoma and No. 11 Iowa State (2013-14), No. 9 Georgetown (2011-12), No. 8 Notre Dame, No. 8 Purdue, No. 11 Louisville, No. 13 Georgetown and No. 16 UConn (2010-11), No. 2 Kentucky, No. 9 Villanova, No. 15 Ole Miss, No. 19 Georgetown, No. 21 Ohio St., No. 22 Georgetown and No. 22 Pitt (2009-10), No. 2 Pitt, No. 12 Georgetown, No. 13 Villanova and No. 15 Ohio St. (2008-09) and No. 9 Duke, No. 10 Marquette and No. 15 UConn (2007-(RO
- WVIJ owns 90 wins over AP-ranked teams
- Since 1995, the Mountaineers have played 178 nationally ranked teams. The school has played 291 total games against nationally-ranked competition. That means more than 60 percent of the games against the best teams in the country have come during the last 22 seasons.
- WVU has played 129 ranked teams since the start of the 2004-05 season, winning 48 of those games.
- Bob Huggins has faced 82 ranked teams during the regular season in nine years, the most in school history. Gale Catlett faced 66 ranked teams during the regular season in 24 years, while John Beilein faced 34 ranked teams during regular season play in five years.











Preseason Bits

- West Virginia was predicted to finish second in the Big 12 Conference preseason coaches' poll.
- Last year, the Mountaineers were predicted to finish sixth and finished second in the Big 12 regular season and conference tournament.
- In 11 of the last 14 seasons, the Mountaineers have finished higher than or equal to their preseason prediction.
- Junior guards Daxter Miles Jr. and Jevon Carter were named to the Preseason All-Big 12 Honorable Mention Team.

Academic Success

- Thirty-four of the last 35 seniors on the WVU men's basketball team have graduated on time or early since 2004.
- This year, Jevon Carter is a nominee for the Allstate NABC Good Works Team.
- In 2016, Carter and Daxter Miles Jr. were named to the Academic All-Big 12 Men's Basketball First Team. Nathan
 Adrian was named to the second team. Adrian earned first-team honors in 2015. Elijah Macon and Brandon Watkins were
 second-team honorees in 2015.
- Three members of the 2010-11 team earned their bachelor's and master's degrees while playing at WVU under Huggins:
 Joe Mazzulla, Cam Thoroughman and Jonnie West.
- Nathan Adrian and James Long are currently pursuing master's degrees at WVU.
- Last year, WVU had 13 players on the Garrett Ford Academic Honor Roll with a 3.0 GPA or better.
- In 2010, 2011 and 2016, WVU men's basketball was also recognized nationally for ranking in the top 10 percent nationally among men's basketball programs for the Academic Progress Rate (APR).
- In May 2016, WVU was recognized by the NCAA for a perfect four-year APR score of 1,000.

Player Assists

- Nathan Adrian: Has appeared in 109 career games with 44 starts ... first career double-double with 15 points and 14 rebounds vs. Miss. Valley St. ... leads the Big 12 in offensive rebounds ... leads WVU in scoring and rebounding ... pursuing a master's degree in sport management.
- Esa Ahmad: Has started every game he has played in (40 starts) ... named Player of the Year for Division I in Ohio for
 two consecutive years ... career bests of 19 points in each of last two games ... has shot 50 percent or better in four
 straight games.
- Maciej Bender: Signed with WVU during the November 2015 signing period ... played for Poland at the U20 European
 Championships in 2016 .. was invited to the Poland Senior National Team training camp and was the youngest player
 invited to the camp ... had nine points against Miss. Valley State.
- James Bolden: Three-time selection to the Kentucky All-State Basketball Team ... suffered a torn ACL in September 2015
 and missed entire freshman season ... scored six points against Mount St. Mary's in his first collegiate game.
- Jevon Carter: Big 12 All-Defensive Team (15 & '16) ... 2016 Preseason All-Big 12 Honorable Mention ... Academic All-Big 12 Men's Basketball First Team ... started all 35 games at point guard as a sophomore ... led the team with 114 assists and 59 steals ... finished fourth in the Big 12 in steals per game ... leads the Big 12 in steals this season.
- Chase Harler: Signed with West Virginia during the 2015 November signing period ... two-time West Virginia Gatorade
 Boys Basketball Player of the Year ... three-time West Virginia First Team All-State selection ... nine points vs. New Hamp.
- Sagaba Konate: Signed with West Virginia during the 2015 November signing period ... Pennsylvania Class A State
 Player of the Year ... came to the United States prior to his junior year of high school ... scored 11 points and had six
 rebounds against Mount St. Mary's in his first collegiate game ... made first collegiate start against New Hampshire.
- James Long: Transfer from Wofford ... West Virginia native ... career-high 10 points against Manhattan.
- Elijah Macon: Career-high 18 points against Stetson ... first career double-double with 13 points and 10 rebounds against Bethune-Cookman ... shot 52.6 percent from the field last year ... has made seven career starts.
- Daxter Miles Jr.: 32 games in double figures, including a career-high 23 points at Kansas as a freshman ... has started 65 of 70 games ... 2016 Preseason All-Big 12 Honorable Mention ... Academic All-Big 12 Men's Basketball First Team ... ranked lith in the Big 12 in steals per game last season.
- **Teyvon Myers:** Leading scorer in junior college at 25.0 points per game on 45.4 percent shooting in 2014-15 ... started four games last season ... scored a career-high 15 points against Temple.
- Tarik Phillip: Had a career-high 10 assists against Stetson last year ... has 98 assists and 53 steals off the bench ... had 20 points at Texas Tech, including scoring eight points in the final 58 seconds ... career-high 22 points vs. lowa State (6-of-8 from 3) ... made first career start against Mount St. Mary's ... has started every game this season.
- Logan Routt: Tallied 1,089 career points at Cameron High ... All-State Class A First Team ... was a three-year starter at QB ... redshirted last season ... played in his first collegiate game against Mississippi Valley State ... two points vs. UNH.
- Brandon Watkins: Has appeared in 83 career games, making one start ... has battled injuries during his WVU career ...
 career-high 14 points vs. K-State (2015) ... missed first six games last season recovering from ACL surgery ... scored nine
 points and had eight rebounds against Mount St. Mary's in season opener.
- Lamont West: Averaged 17.8 pts and 7.7 rbs as a HS senior ... Class AAAAA Georgia All-State Honorable Mention honors ...
 redshirted last season ... scored seven points and had eight rebounds in his first collegiate game against Mount St.
 Mary's ... had 12 points against Mississippi Valley State and 13 points against New Hampshire.

WVU's 1,000 Point Scorers

Player	years	Points
Jerry West	1958-60	2,309
Rod Hundley	1955-57	2,180
Da'Sean Butler	2007-10	2,095
Wil Robinson	1970-72	1,850
Kevin Jones	2009-12	1,822
Greg Jones	1980-83	1,797
Rod Thorn	1961-63	1,785
Kevin Pittsnogle	2003-06	1,708
Lowes Moore	1976-80	1,696
Ron Williams	1966-68	1,687
Chris Brooks	1988-91	1,661
Pervires Greene	1991-94	1,655
Damian Owens	1995-98	1,616
Darryl Bryant	2009-12	1,590
Warren Baker	1973-76	1,556
Mark Workman	1950-52	1,553
Lester Rowe	1982-85	1,524
Dale Blanev	1982-86	1.520
Darryl Prue	1986-89	1,426
Alex Ruoff	2006-09	1,420
Ricky Robinson	1991-94	1,373
Russel Todd	1980-83	1,350
Tracy Shelton	1989-93	1,316
Maurice Robinson	1975-78	1.307
Steve Berger	1987-90	1,262
Juwan Staten	2013-15	1,260
Chris Leonard	1989-92	1,235
Marcus Goree	1997-00	1,183
Marsalis Basey	1991-94	1,168
Seldon Jefferson	1995-97	1,168
Chris Moss	1999-02	1,167
Jim McCormick	1961-63	1,156
Mike Boyd	1991-94	1,136
Devin Williams	2014-16	1,134
Eddie Becker	1952-54	1,127
Bob Smith	1957-59	1,127
Bob Hummell	1968-70	1,117
Herbie Brooks	1986-89	1,105
Tom Lowry	1962-64	1,104
Lloyd Sharrar	1956-58	1.101
Tyrone Sally	2002-05	1,092
Lionel Armstead	1999-02	1.083
Dave Reaser	1966-68	1,071
Johannes Herber	2003-06	1,069
Drew Schifino	2002-04	1,048
Lee Patrone	1959-61	1,028
Tony Robertson	1976-77	1,026
Fred Schaus	1947-49	1,009
Patrick Beilein	2003-06	1,001
Leland Byrd	1944-48	1,000
		.,555

Latest NCAA Statistics

zconing onenze	
Scoring Defense	23rd
Assists	8th
Field Goal Percentage	61st
Field Goal Percentage Defense	55th
3-Point Field Goals Per Game	82nd
3-Point Field Goal Percentage	46th
3-Point Field Goal Percentage Defense	94th
Blocked Shots	
Steals	1st
Turnovers Per Game	40th
Turnover Margin	1st
Assist Turnover Ratio	7th
Free Throw Attempts	68th
Free Thows Made	110th
Free Throw Percentage	
Total Steals	3rd
Offensive Rebounds	2nd
Turnovers Forced	1st
Steals	
Jevon Carter	7th
Rebounds Per Game	
Nathan Adrian	143rd
Assist Turnover Ratio	
Nathan Adrian	12th
Offensive Rebounds Per Game	
Nathan Adrian	26th
Blocked Shots Per Game	
Sagaba Konate	125th
Assists Per Game	
Nathan Adrian	
Jevon Carter	175th









Associated Press Poll

Rank	Team	Points	Previous
1	Kentucky	1,590	1
2	Villanova	1,567	2
3	North Carolina	1,497	4
4	Kansas	1,414	5
5	Duke	1,365	6
6	Virginia	1,286	7
7	Xavier	1,181	9
8	Gonzaga	1,112	11
9	Baylor	1,068	20
10	Creighton	965	12
11	UCLA	955	14
12	Saint Mary's	866	15
13	Indiana	857	3
14	Louisville	808	10
15	Purdue	687	17
16	Arizona	655	8
17	Wisconsin	555	16
18	Butler	506	-
19	Iowa State	389	21
20	South Carolina	379	-
21	Rhode Island	354	23
22	Syracuse	229	18
23	Oregon	189	13
24	Florida	154	
25	West Virginia	132	19

USA Today Coaches Poll

U	on Iouay	ovaviivs	I UII
Rank	Team	Points	Previous
1	Kentucky	784	1
2	Villanova	756	2
3	North Carolina	727	4
4	Duke	668	3
5	Kansas	662	6
6	Virginia	659	6
7	Xavier	625	8
8	Gonzaga	534	11
9	UCLA	507	13
10	Indiana	457	5
11	Baylor	407	
12	Creighton	400	18
13	St. Mary's	388	15
14	Louisville	381	10
15	Arizona	364	9
16	Purdue	307	19
17	Wisconsin	250	14
18	Butler	200	
19	West Virginia	157	17
20	Oregon	151	12
21	Iowa State	149	22
22	Maryland	144	23
23	South Carolina	141	
24	Syracuse	133	16
25	Rhode Island	116	25

Tracking The Mountaineers

HUUILI		<i>411 (41110010</i>
Date	Associated Press	USA Today Coache
Preseason	20	18
November 14	19	19
November 21	19	17
November 28	25	19

Speciality Stats (per game)

	WVU	Opponent
Points off Turnovers	34.3	10.0
Second Chance Points	17.3	11.7
Points in the Paint	39.7	25.0
Fast Break Points	7.7	7.0
Bench Points	45.7	25.3

More Team Assists

- West Virginia is 107-30 in the WVU Coliseum under Bob Huggins, including a 55-26 mark in league games.
- WVU is 516-150 (.777) all-time at the WVU Coliseum and 148-36 at the WVU Coliseum in the last 13 seasons.
- WVU's average margin of victory at home last year was +22.4. WVU averaged 83.3 points per game at home last year.
- Under Bob Huggins in the WVU Coliseum, WVU is averaging 79.7 ppg while holding its opponents to 61.9 ppg.
- West Virginia has won 141 of its last 173 games against unranked teams, including 73 of its last 82 at the Coliseum.
- Bob Huggins has posted 38 conference road victories in nine seasons at WVU, including six Big 12 road wins last season
 and four Big 12 road wins two years ago.
- West Virginia is 93-69 under Bob Huggins in conference regular season games.
- Bob Huggins is 48-39 in Big 12 Conference games. He is 38-33 at WVU, and was 10-6 at Kansas State in 2006-07.
- Bob Huggins has made 22 Division I NCAA Tournament appearances.
- West Virginia made its 27th appearance in the NCAA Championship in 2015-16.
- WVU has reached the Sweet 16 in six of its last 11 NCAA appearances: (2015, 2010, 2008, 2006, 2005 and 1998).
- West Virginia's basketball staff has 65 years of Division I head coaching experience.

Carter, Miles Jr. Earn All-Big 12 Honors

- Junior guards Jevon Carter and Daxter Miles Jr. were named to the Preseason All-Big 12 Honorable Mention team. The
 two Mountaineers were two of the 10 Big 12 Conference players earning preseason recognition.
- Carter started all 35 games a year ago and finished fourth in the Big 12 in steals and 11th in assists.
- Carter earned a spot on the All-Big 12 Defensive Team as a freshman and as a sophomore.
- Miles Jr. averaged 9.4 points per game, with 40 made 3-point field goals.
- He finished 11th in the Big 12 in steals per game a year ago.

Press Virginia

- Press Virginia is back in full swing for the Mountaineers for the third season in a row.
- The Mountaineers currently lead the country in steals, forced turnovers and ranks second in offensive rebounds.
- West Virginia forced a school record 40 turnovers against Manhattan.
- Every Mountaineer opponent has had at least 19 miscues this year, including two with more than 30.
- WVU has 15 or more steals four times this season.
- The Mountaineers are forcing their opponents to turn it over on 33.9 percent of their possessions, tops in the country.
- In 2014-15, the Mountaineers led the country in forced turnovers, steals and offensive rebounds. Last season, West Virginia led the country in forced turnovers.
- WVU outrebounded its opponents on the offensive glass 575 to 312 in 2014-15 and 558 to 306 last season.
- WVU forced 30 or more turnovers in three games last season. WVU had at least seven steals in all but six games and forced 14 or more turnovers in all but five games.

WVU To Open 2017-18 Season in Germany

- West Virginia will open its 2017-18 basketball season in Germany against Texas A&M at Ramstein Air Base.
- The event is part of the Armed Forces Classic a series of Division I men's basketball college games that are televised from United States military bases around Veteran's Day as a morale event for service members.
- WVU and Texas A&M will meet on Nov. 10, 2017, and it will be televised by ESPN.

WVU Coliseum Renovations

- The 46-year-old WVU Coliseum received a \$23-million facelift in 2016.
- The concession stands doubled from 21 points of sale in the past to 40 points of sale.
- The concourse level is adorned with new graphics, more color and easily recognizable signage to help fans to get to their seating locations more rapidly.
- Twelve new Daktronics LED boards have been added inside the inner bowl to add more color to the arena.
- Forty-three high definition television monitors have been added throughout the concourse.
- There have been 140 more toilets and three restrooms added in the concouse.
- As part of a private gift of 1.3 million, WVU's locker room and hallway received a signifant makover.
- Phase two of the Coliseum project will involve seating improvements to the arena's interior and will start at the
 condusion of the 2016-17 basketball season.

Huggins Announces Recruiting Class

- Coach Bob Huggins inked five student-athletes to letters of intent during the November signing period.
- Teddy Allen, a 6-foot-5 wing from Mesa, Arizona, currently attends Boys Town High in Omaha, Nebraska.
- Derek Culver, a 6-foot-10 forward from Boardman, Ohio, currenty attends Warren G. Harding High.
- Wesley Harris, a 6-foot-8 forward from Jackson, Mississippi, currently attends Lawson State Community College in Birmingham, Alabama. He attended high school at Callaway High.
- D'Angelo Hunter, a 6-foot-7 wing from Louisville, Kentucky, currently attends Navarro College in Corsicana, Texas. He attended high school at Pleasure Ridge Park High.
- Brandon Knapper, a 6-foot-I guard from South Charleston, West Virginia, currently attends Hargrave Military Academy in Chatham, Virginia. He attended high school at South Charleston High.











Last Year's Meeting

No. 10/10 Virginia 70, No. 14/14 West Virginia 54

Dec. 8, 2015 • Madison Square Garden New York, N.Y. ● Jimmy V Classic

 10.	ginia	- 4	. 74

			Total	3-Ptr		Rel	boun	ds							
22	Player		FG-FGA	FG-FGA	FT-FTA	Off	Def	Tot	PF	TP	Α	ТО	Blk	Stl	Min
01	Holton, Jonathan	f	3-6	1-3	1-2	2	2	4	2	8	4	1	0	1	27
23	Ahmad, Esa	f	2-4	0-0	0-1	2	2	4	1	4	- 1	2	0	0	21
41	Williams, Devin	c	3-6	0-0	4-4	- 1	2	3	5	10	2	5	0	- 1	25
02	Carter, Jevon	g	1-9	0-2	2-3	2	3	5	2	4	- 1	- 1	0	2	23
04	Miles Jr., Daxter	g	1-8	0-5	2-4	- 1	-1	2	4	4	0	1	0	1	31
05	Paige, Jaysean		7-11	1-4	1-2	3	0	3	4	16	0	3	1	2	18
11	Adrian, Nathan		1-1	0-0	0-0	- 1	0	- 1	1	2	- 1	0	0	0	13
12	Phillip, Tarik		2-4	0-0	1-1	0	0	0	4	5	- 1	- 1	0	3	27
20	Watkins, Brandon		0-0	0-0	0-0	0	0	0	- 1	0	0	0	0	0	3
45	Macon, Elijah		0-1	0-0	1-4	- 1	1	2	0	- 1	0	4	0	0	12
_	Team					0	0	0							
	Totals		20-50	2-14	12-21	13	11	24	24	54	10	18	1	10	200
	FG % 1st Half: 2-7	28.6% 2	nd half: 0	-20 30. I-7 0.	0% Gar	me:	20-50 2-14	1	0.0% 4.3% 7.1%						Deadball tebounds

22	Player		FG-FGA	FG-FGA	FT-FTA	Off	Def	Tot	PF	TP	Α	то	Blk	Stl	Min
13	Gill, Anthony	f	9-11	0-0	2-4	3	9	12	2	20	- 1	2	0	- 1	36
33	Salt, Jack	С	1-2	0-0	0-0	- 1	0	- 1	1	2	0	- 1	0	0	7
15	Brogdon, Malcolm	g	5-10	0-3	4-4	0	3	3	4	14	2	2	0	0	32
32	Perrantes, London	9	5-6	3-3	0-0	0	3	3	3	13	4	5	0	1	30
51	Thompson, Darius	g	4-7	0-1	2-2	- 1	- 1	2	3	10	2	4	0	0	28
00	Hall, Devon		1-2	0-0	2-4	0	0	0	1	4	2	- 1	0	0	22
04	Shayok, Marial		0-1	0-1	0-0	- 1	0	- 1	- 1	0	0	3	0	0	5
10	Tobey, Mike		0-0	0-0	0-0	0	0	0	4	0	0	0	- 1	0	6
11	Nolte, Evan		0-1	0-0	1-2	0	- 1	- 1	2	- 1	- 1	0	0	0	8
21	Wilkins, Isaiah		2-3	0-0	2-4	0	3	3	0	6	- 1	0	0	4	21
31	Reuter, Jarred		0-0	0-0	0-0	0	0	0	- 1	0	0	0	0	0	5
	Team					0	3	3				- 1			
	Totals		27-43	3-8	13-20	6	23	29	22	70	13	19	1	6	200
3	FG % 1st Half: 13-24 54.2% FG % 1st Half: 0-3 0.0% FT % 1st Half: 4-6 66.7%	2r	d half: 3	-19 73.7 -5 60.0 14 64.1	0% Gar	me:	27-43 3-8 13-20	3	2.8% 7.5% 5.0%						Deadball tebounds 6

ael Stephens, Ron Groover, Jeff Anderson s: West Virginia-None. Virginia-None.

Score by periods	1st	2nd	Total
West Virginia	36	18	54
Virginia	30	40	70



Recap

No. 10 Virginia used a suffocating second-half defensive performance to defeat 14th-ranked West Virginia, 70-54, in the first game of the Jimmy V Classic at Madison Square Garden.

The second half was a complete reversal for the 8-1 Cavaliers, who turned the ball over a season-high 19 times and trailed by as many as 12 points through the first 16 minutes of play.

But the Cavs were able to cut their deficit in half by halftime, 36-30, and then totally took West Virginia out of anything it tried to do offensively in the second half.

The Mountaineers (7-1) made just six second-half baskets, WVU's bigs consistently had trouble handling double teams along the baseline, the guards couldn't knock down shots when they did get open and the Cavaliers finally capitalized offensively on their end of the floor.

The result was a 28-point swing and a valuable learning experience for the young Mountaineers.

Virginia shot a sizzling 74 percent in the second half (14 of 19). "We didn't guard and when you get spread the way they are going to spread you, you've got to guard the ball," West Virginia coach Bob Huggins said. "We did just a horrific job of guarding the ball."

Forward Anthony Gill led Virginia with 20 points on 9 of 11 shooting - many of those coming around the basket on stick-backs and dunks, Malcolm Brogdon contributed 14 and London Perrantes returned to the court after missing the last two games while recovering from an appendectomy to add 13.

The critical moment in the game happened with 13:11 left and West Virginia leading by one, 40-39. Guard Jevon Carter made a steal and had a direct path to the basket for a layup, but he chose instead to make a risky behind-the-back pass that Perrantes ended up with and turned into a 3-point basket at the other end.

It was a five-point swing that Virginia turned into a seven-point swing and a four-point lead when Gill followed up Perrante's triple with

From there, Virginia's half-court defense took over.

All nine points West Virginia managed to score for the rest of the game came from Jaysean Paige, who finished with a team-high 16 points coming off the bench.

West Virginia shot 40 percent from the floor (20 of 50), 14.3 percent from 3 (2 of 14) and just 57.1 percent (12 of 21) from the free throw line.

Notebook

The two teams met for just the 17th time in series play. It was the first meeting since a 1985 game in Morgantown.







The Last Time ...

Team Scoring

West Virginia scored 100 or more points:

108 vs. Manhattan (11/28/16)

West Virginia scored 90 or more points:

108 vs. Manhattan (11/28/16)

West Virginia scored 50 or less points:

49 vs. Texas (1/20/16)

West Virginia scored 40 or less points:

39 vs. Kentucky (3/26/15)

West Virginia shot 60 percent or better from the floor:

61.0 (36-of-59) vs. Auburn (12/5/07)

West Virginia shot 50 percent or better from the floor:

54.4 (37-of-68) vs. New Hampshire (11/20/16)

West Virginia shot 70 percent or better from 3-point range:

70.0 (7-of-10) at TCU (2/9/13)

West Virginia made 40 or more field goals: 41 vs. Mississippi Valley State (11/14/16)

West Virginia made 45 or more field goals:

45 vs. Maryland Eastern Shore (11/27/07)

West Virginia made 10 or more 3-pointers:

15 vs. New Hampshire (11/20/16)

West Virginia made 15 or more 3-pointers:

15 vs. New Hampshire (11/20/16)

West Virginia made 30 or more free throws:

30 vs. Manhattan (11/28/16)

Opponent scored 90 or more points:

91 by Kansas (3/2/13)

Opponent scored 100 or more points:

105 by Wake Forest (3/19/05)

Opponent scored less than 50 points:

41 by New Hampshire (11/20/16)

Opponent scored less than 40 points:

39 by Duquesne (12/9/09)

Opponent shot 60 percent or better from the floor:

62.8 (27-of-43) by Virginia (12/8/15)

Opponent shot 50 percent or better from the floor:

52.1 (25-of-48) by Kansas (3/12/16)

Opponent shot under 25 percent from the floor:

25.0 (13-of-52) by Bethune-Cookman (11/23/15)

Opponent shot 60 percent or better from 3-point range:

60.0 (9-of-15) by Kansas (3/12/16)

Opponent made 40 or more field goals:

40 by Massachusetts (1/27/95)

Oppponent made 45 or more field goals:

46 by Notre Dame (1/25/78)

Opponent made 10 or more 3-pointers:

10 by Temple (11/25/16)

Opponent made 15 or more 3-pointers:

15 by Villanova (1/8/06)

Opponent made 30 or more free throws:

32 by Texas Tech (1/23/16)

Team Rebounding

West Virginia had 50 or more rebounds:

50 vs. TCU (2/13/16)

West Virginia had 60 or more rebounds

62 vs. Loyola (12/2/13)

Opponent had 50 or more rebounds:

51 by Kentucky (3/27/10)

Other Statistics

West Virginia had 20 or more assists:

24 vs. Manhattan (11/28/16)

West Virginia had 25 or more assists:

29 vs. Mississippi Valley State (11/14/16)

Virginia had 10 or more steals:

18 vs. Manhattan (11/28/16)

West Virginia had 15 or more steals:

18 vs. Manhattan (11/28/16)

West Virginia had five or more blocked shots:

5 vs. Manhattan (11/28/16)

Virginia had 10 or more blocked shots:

10 vs. Oakland (12/19/12)

West Virginia had 20 or more turnovers:

20 vs. Kansas (3/12/16)

Opponent had 20 or more assists:

22 by Iowa State (2/26/14)

Opponent had 25 or more assists:

29 by Kansas (3/2/13)

Opponent had 10 or more steals:

16 by Stephen F. Austin (3/18/16)

Opponent had 15 or more steals:

16 by Georgetown (1/12/03)

Opponent had five or more blocked shots:

6 by Manhattan (11/28/16)

Opponent had 10 or more blocked shots:

10 by Temple (11/25/16)

Opponent had 25 or more turnovers:

40 by Manhattan (11/28/16)

National Rankings

West Virginia beat a Top 25 team at home:

West Virginia 97, No. 17 Iowa State 87 (2/22/16)

West Virginia beat a Top 10 team at home:

West Virginia 74, No. 1 Kansas 63 (1/12/16)

West Virginia beat a Top 5 team at home:

West Virginia 74, No. 1 Kansas 63 (1/12/16) West Virginia beat a No. 1 team at home:

West Virginia 74, No. 1 Kansas 63 (1/12/16)

West Virginia beat a Top 25 team away from home:

West Virginia 69, No. 6 Oklahoma 67 (3/11/16)

West Virginia beat a Top 10 team away from home:

West Virginia 69, No. 6 Oklahoma 67 (3/11/16)

West Virginia beat a No. 1 team away from home:

West Virginia 94, No. 1 Duke 90 (2/27/66), Charleston, W.Va.

West Virginia was ranked in the AP Top 25:

No. 25 on November 28, 2016

West Virginia was ranked in the AP Top 15:

No. 8 on March 14, 2016

West Virginia was ranked in the AP Top 5:

No. 5 on Feb. 8, 2010

West Virginia was ranked No. 1 by AP:

March 11, 1958

Played An Overtime Game:

West Virginia 87, Kansas State 83 (1/2/16)

Played A Double-Overtime Game:

West Virginia 87, Kansas State 83 (1/2/16)

Played A Triple-Overtime Game:

Pitt 98, West Virginia 95 (2/12/10)

The Last Time ...

Individual Scoring

West Virginia player scored 30 or more points:

31 by Devin Williams vs. Kansas (3/12/16)

West Virginia player scored 35 or more points:

35 by Juwan Staten vs. Kansas State (2/1/14)

West Virginia player scored 40 or more points: 43 by Da'Sean Butler vs. Villanova (2/13/09)

Virginia player made 15 or more field goals:

15 by Damian Owens vs. Dayton (11/30/97)

West Virginia player made five or more 3-pointers:

6 by Jevon Carter vs. Oklahoma (3/11/16)

West Virginia player made 10 or more free throws: 14 by Jaysean Paige vs. Kansas (1/12/16)

Opponent player scored 30 or more points:

33 by Thomas Walkup of Stephen F. Austin (3/18/16)

Opponent player scored 35 or more points;

41 by Andrew Wiggins of Kansas (3/8/14)

Opponent player scored 40 or more points:

41 by Andrew Wiggins of Kansas (3/8/14)

Opponent player scored 50 or more points:

55 by Austin Carr of Notre Dame (2/21/70)

Opponent player made 10 or more field goals:

10 by Kendrick Ray of Kennesaw State (12/5/15)

Opponent player made five or more 3-pointers:

5 by Obi Enechionyia of Temple (11/25/16) Opponent player made 10 or more free throws:

19 by Thomas Walkup of Stephen F. Austin (3/18/16)

Individual Reboundina

West Virginia player had 10 or more rebounds:

14 by Nathan Adrian vs. Mississippi Valley State (11/14/16)

West Virginia player had 15 or more rebounds:

17 by Devin Williams vs. Stephen F. Austin (3/18/16)

West Virginia player had 20 or more rebounds: 20 by Maurice Robinson vs. City College of NY (12/7/77)

Opponent player had 10 or more rebounds: 12 by Obi Enechionyia of Temple (11/25/16)

Opponent player had 15 or more rebounds:

16 by Landen Lucas of Kansas (2/9/16) Opponent player had 20 or more rebounds:

20 by Gerald Jordan of Pitt (1/6/96)

Other Statistics

West Virginia player had 10 or more assists:

10 by Tarik Phillip vs. Stetson (11/20/15)

West Virginia player had five or more steals:

5 by Esa Ahmad vs. Manhattan (11/28/16) West Virginia player had five or more blocked shots:

5 by Brandon Watkins vs. Texas (1/13/14) Opponent player had 10 or more assists:

10 by Monte Morris of Iowa State (2/2/16)

Opponent player had five or more steals:

5 by Andrew Wiggins of Kansas (3/8/14)

Opponent player had five or more blocks:

5 by Obi Enechionyia of Temple (11/25/16) Three WVU players scored 20 points in the same game:

Eron Harris (28), Juwan Staten (24) and Devin Williams (22) vs. Kansas (3/8/14) Two WVU players grabbed 10 rebounds in the same game:

Devin Williams (15) and Jonathan Holton (11) at Oklahoma

Seven WVU players scored double figures in the same game: Daxter Miles Jr. (14), Jaysean Paige (14), Elijah Macon (13), Devin Williams (12), Jonathan Holton (11), Jevon Carter (11) and

Teyvon Myers (10) vs. Bethune-Cookman (11/23/15)

Six WVU players scored double figures in the same game: Esa Ahmad (14), Lamont West (13), Nathan Adrian (12), Jevon Carter (12), Teyvon Myers (11) and Tarik Phillip (10) vs. New

Hampshire (11/20/16) Five WVU players scored double figures in the same game:

Nathan Adrian (15), Teyvon Myers (12), Lamont West (12), Esa Ahmad (10 and Jevon Carter (10) vs. Mississippi Valley State







Media Information

Mountaineer Sports Network from IMG

The Mountaineer Sports Network from IMG will provide live radio coverage via satellite on more than 30 stations statewide and throughout the East. The broadcasts can also be heard live on the Internet at WVUsports.com. Tony Caridi will handle the play-by-play, joined by analyst Jay Jacobs. Also, WVUsports.com will archive sound from Coach Huggins' weekly press conferences, features and other information about Mountaineer basketball

Media Services

Updated game notes and statistics will be available on the Internet at WVUsports.com. Game notes will be posted on the web no later than 5 p.m. the day before the game.

Interview Schedule

Contact the WVU Athletic Communications Office for the monthly interview schedule.

Big 12 Teleconference

The first installment of the Big 12 teleconference begins on Dec. 12. Other dates remaining are Jan. 5, Jan. 12, Jan. 19, Jan. 26, Feb. 2, Feb. 9, Feb. 16, Feb. 23, March 6 and March 13. Coach Huggins' time is 11:32 a.m. Contact the Big 12 Conference to access the call.

Postgame Procedures

The WVU locker room is closed to the media. Per Big 12 regulations, following a 10-minute cooling off period, the visiting coach will address the media in the interview room. Coach Huggins will address the media in the interview room, following his postgame radio show.

Mountaineer players are available in the interview area during Coach Huggins' radio show.

Big12Sports.com

The Big 12 Conference maintains its website at Big12Sports.com. It also maintains a presence on Facebook (facebook.com/Big 12), Twitter (@Big12Conference) and YouTube (youtube.com/Big12Conference).

2016-17 Radio Affiliates

market	Station	Frequency
Beckley	WAXS-FM	94.1
Bluefield	WHAJ-FM	104.5
Charleston	WMXE-FM	100.9
Clarksburg	WPDX-FM	104.9
Cumberland, Md.	WCBC-AM	1270
Fairmont	WRLF-FM	94.3
Fairmont	WTCS-AM	1490
Fisher	WELD-FM	101.7
Hinton	WMTD-FM	102.3
Huntington	WWQB-FM	102.3
Keyser	WCBC-FM	107.1
Kingwood	WKMM-FM	96.7
Logan	WVOW-AM	1290
Logan	WVOW-FM	101.9
Martinsburg	WEPM-AM	1340
Morgantown	WZST-FM	100.9
Mullens	WKQR-FM	92.7
New Martinsville	WETZ-AM	1330
New Martinsville	WYMJ-FM	99.5
Parkersburg	WADC-AM	1050
Petersburg	WQWV-FM	103.1
Ripley	WCEF-FM	98.3
Ronceverte	WRON-FM	103.1
Spencer	WVRC-AM	1400
Spencer	WVRC-FM	104.7
St. Mary's	WJAW-AM	630
Summersville	WKQV-FM	105.5
Sutton	WDBS-FM	97.1
Weirton	WEIR-AM	1430
Wheeling	WBBD-AM	1400



sports · entertainment · media

West Virginia 2016-17 Roster

Numerical

No.	Player	Pos.	Ht.	Wt.	CI.	Hometown (High School/Last School)
0	Teyvon Myers	G	6-2	185	Sr.	Brooklyn, N.Y. (Grover Cleveland HS [Calif.]/Williston State College)
2	Jevon Carter	G	6-2	200	Jr.	Maywood, III. (Proviso East HS)
3	James Bolden	G	6-0	160	r-Fr.	Covington, Ky. (Holmes HS)
4	Daxter Miles Jr.	G	6-3	200	Jr.	Baltimore, Md. (Dunbar HS/Notre Dame Prep [Mass.])
11	Nathan Adrian	F	6-9	235	Sr.	Morgantown, W.Va. (Morgantown HS)
12	Tarik Phillip	G	6-3	195	Sr.	Brooklyn, N.Y. (Queen City Prep [N.C.]/Independence CC)
13	James Long	G	5-11	180	Sr.	Charleston, W.Va. (Woodberry Forest School/Wofford)
14	Chase Harler	G	6-3	200	Fr.	Moundsville, W.Va. (Wheeling Central HS)
15	Lamont West	F	6-8	215	r-Fr.	Cincinnati, Ohio (Miller Grove HS [Ga.])
20	Brandon Watkins	F	6-9	225	Sr.	Decatur, Ga. (Grady HS)
21	Logan Routt	F	6-11	250	r-Fr.	Cameron, W.Va. (Cameron HS)
23	Esa Ahmad	F	6-8	225	So.	Cleveland, Ohio (Shaker Heights HS)
25	Maciej Bender	F	6-10	240	Fr.	Warsaw, Poland (Mountain Mission School)
45	Elijah Macon	F	6-9	240	Jr.	Columbus, Ohio (Huntington Prep/Brewster Academy)
50	Sagaba Konate	F	6-8	250	Fr.	Bamako, Mali (Kennedy Catholic HS)

Head Coach: Bob Huggins (West Virginia, '77), 10th Season at WVU, 35th Overall Associate Head Coach: Larry Harrison (Pitt, '78), 10th Season at WVU Assistant Coach: Ron Everhart (Virginia Tech, '85), Fifth Season at WVU Assistant Coach: Erik Martin (Cincinnati, '93), 10th Season at WVU Assistant to the Head Coach: Billy Hahn (Maryland, '75), 10th Season at WVU Coordinator of Basketball Operations: Josh Eilert (Kansas State, '04), 10th Season at WVU Coordinator of Player Development: Jay Kuntz (West Virginia, 12), Second Season at WVU Graduate Assistant: Richard Romeo III (West Virginia, 16), First Season at WVU

Tale of the Tape

	WVU	Virginia
GAMES PLAYED	6	7
CCODING	560	500
SCORING	568	500
points per game	94.7	71.4
scoring margin	+33.8	+27.3
FIELD GOALS-ATT	207-431	189-380
field goal pct	.480	.497
3 POINT FG-ATT	52-132	48-123
3-point FG pct	.394	.390
3-point FG made per game	8.7	6.9
FIELD GOALS-ATT (OPPONENT)	124-319	108-326
field goal pct	.389	.331
3 POINT FG-ATT (OPPONENT)	36-116	40-135
3-point FG pct	.310	.296
3-point FG made per game	6.0	5.7
FREE THROWS-ATT	102-162	74-106
free throw pct	.630	.698
REBOUNDS	252	255
rebounds per game	42.0	36.4
rebounding margin	+5.7	+9.6
ASSISTS	118	113
assists per game	19.7	16.1
TURNOVERS	67	61
turnovers per game	11.2	8.7
turnover margin	+16.2	+6.9
assist/turnover ratio	1.8	1.9
STEALS	82	55
steals per game	13.7	7.9
BLOCKS	26	36
blocks per game	4.3	5.1
STREAK	W1	W7
CCORE BY REDIONS	3-4 T-4-1	

SCORE BY PERIODS 2nd Total 282 568 West Virginia 286 Virginia 251 249 500

WVU In The Big 12 (Through November 28)

Scoring Offense (2nd)	
Scoring Margin (1st)	
Free Throw Percentage (8th)	
Field Goal Percentage (6th)	
Field Goal Percentage Defense (7th)	38.9
3-Point Field Goal Percentage (3rd)	39.4
3-Point Field Goal Percentage Defense (3rd)	31.0
Rebounding (2nd)	42.0
Rebounding Defense (7th)	
Rebounding Margin (4th)	+5.7
Blocked Shots (5th)	
Assists (1st)	19.7
Steals (lst)	13.7
Turnover Margin (1st)	+16.7
Assist/Turnover Ratio (1st)	1.8
Offensive Rebounds (1st)	17.5
3-Point Field Goals Made (2nd)	8.7
Scoring	
Nathan Adrian (12th)	13.5
Nathan Adrian (12th)	
Nathan Adrian (12th)	7.7
Nathan Adrian (12th)	7.7
Nathan Adrian (12th)	7.7
Nathan Adrian (12th)	54.5
Nathan Adrian (12th)	54.5
Nathan Adrian (12th)	54.5
Nathan Adrian (12th) Rebounding Nathan Adrian (2nd) Field Goal Percentage Esa Ahmad (7th) Assists Jevon Carter (10th) Free Throw Percentage Nathan Adrian (11th) Steals	54.5 4.2 75.0
Nathan Adrian (12th)	54.5 4.2 75.0
Nathan Adrian (12th) Rebounding Nathan Adrian (2nd) Field Goal Percentage Esa Ahmad (7th) Assists Jevon Carter (10th) Free Throw Percentage Nathan Adrian (11th) Steals Jevon Carter (1st) 3-Point FG Percentage	7.7 54.5 4.2 75.0
Nathan Adrian (12th) Rebounding Nathan Adrian (2nd) Field Goal Percentage Esa Ahmad (7th) Assists Jevon Carter (10th) Free Throw Percentage Nathan Adrian (11th) Steals Jevon Carter (1st) 3-Point FG Percentage James Bolden (7th)	7.7 54.5 4.2 75.0
Nathan Adrian (12th) Rebounding Nathan Adrian (2nd) Field Goal Percentage Esa Ahmad (7th) Assists Jevon Carter (10th) Free Throw Percentage Nathan Adrian (11th) Steals Jevon Carter (1st) 3-Point FG Percentage James Bolden (7th) Blocked Shots	7.7 54.5 4.2 75.0 3.0 46.2
Nathan Adrian (12th) Rebounding Nathan Adrian (2nd) Field Goal Percentage Esa Ahmad (7th) Assists Jevon Carter (10th) Free Throw Percentage Nathan Adrian (11th) Steals Jevon Carter (1st) 3-Point FG Percentage James Bolden (7th) Blocked Shots Sagaba Konate (9th)	7.7 54.5 4.2 75.0 3.0 46.2
Nathan Adrian (12th) Rebounding Nathan Adrian (2nd) Field Goal Percentage Esa Ahmad (7th) Assists Jevon Carter (10th) Free Throw Percentage Nathan Adrian (11th) Steals Jevon Carter (Ist) 3-Point FG Percentage James Bolden (7th) Blocked Shots Sagaba Konate (9th) Assist-to-Turnover Ratio	
Nathan Adrian (12th) Rebounding Nathan Adrian (2nd) Field Goal Percentage Esa Ahmad (7th) Assists Jevon Carter (10th) Free Throw Percentage Nathan Adrian (11th) Steals Jevon Carter (1st) 3-Point FG Percentage James Bolden (7th) Blocked Shots Sagaba Konate (9th)	
Nathan Adrian (12th) Rebounding Nathan Adrian (2nd) Field Goal Percentage Esa Ahmad (7th) Assists Jevon Carter (10th) Free Throw Percentage Nathan Adrian (11th) Steals Jevon Carter (1st) 3-Point FG Percentage James Bolden (7th) Blocked Shots Sagaba Konate (9th) Assist-to-Turnover Ratio Nathan Adrian (3rd)	7.7 54.5 4.2 75.0 3.0 46.2 1.5











Nathan Adrian Highs

	269	SON	care	er
Minutes	32	Temple/11-25	34	TCU/3-1-14
Points	15	two times	16	William & Mary/12-29-13
Rebounds	s 14	Miss. Valley St./11-14	1 14	Miss. Valley St./11-14-16
Assists	6	Miss. Valley St./11-14	4 6	Miss. Valley St./11-14-16
Turnovers	3	Temple/11-25	4	LSU/12-4-14
Blocks	0		3	Georgia Southern/11-21-13
Steals	2	three times	3	seven times
FGM	5	three times	6	two times
FGA	13	two times	13	two times
FG% .6	67 (4-6)	Mount St. Mary's/T	1-111.000 (4-4)	Mount St. Mary's/11-8-13
3FGM	2	two times	4	two times
3FGA	5	two times	9	Texas/2-15-14
3FG% .5	500 (1-2)	Mount St. Mary's/T	1-111.000 (3-3)	Mount St. Mary's/11-8-13
FTM	5	two times	5	two times
FTA	8	Illinois/11-24	8	Illinois/11-24-16
FT% 1.0	00 (5-5)	Manhattan/11-28	1.000 (5-5)	Manhattan/11-28-16

• Has appeared in 109 career games, with 44 starts

West Virginia (2016-17)

- Had 15 points, seven rebounds (five offensive) and five assists against Manhattan
- Posted 13 points with seven rebounds and four assists against Temple
- Team-high 13 points to go with eight rebounds in the win over Illinois in the NIT Season Tip-Off
- Scored 12 points with seven rebounds (five offensive) and four assists against New Hampshire
- First career double-double with 15 points, 14 rebounds, six assists against Mississippi Valley State
- Team-high 13 points in the opener against Mount St. Mary's

West Virginia (2015-16)

- Named to the Academic All-Big 12 Men's Basketball Second Team
- Appeared in all 35 games, starting 16 contests
- Averaged 4.5 points and 3.1 rebounds per game
- Averaged 18.1 minutes per contest
- Shot 48.8 percent from the field and 40.7 percent from 3-point range
- Had 32 assists, seven blocks and 28 steals
- Had four games in double figures
- Had a season-high 13 points on 6-of-8 shooting with three assists and two steals vs. Texas Tech
- Scored eight points, including 3-of-3 from the field and 2-of-2 from 3-point range, at Kansas
- Had II points and nine rebounds in the win over Baylor
- Finished with 10 points on 4-of-5 shooting from the field against Florida
- Made his first start of the season vs. Kansas State, finishing with a season-high 10 points

West Virginia (2014-15)

- Named to the Academic All-Big 12 Men's Basketball First Team
- Appeared in all 35 games, starting four contests
- Averaged 2.8 points and 2.5 steals per contest
- Averaged 15.4 minutes per game
- Recorded 34 assists, 14 blocks and 28 steals
- \bullet Had a career-best five assists against Baylor in the Big 12 Championship

West Virginia (2013-14)

- Named to Academic All-Big 12 Rookie Team
- Appeared in all 33 contests, starting 18 contests
- Averaged 5.4 points and 2.9 rebounds per game
- Averaged 18.9 minutes per game
- Shot 41.6 percent from the field and 35.8 percent from 3-point range
- Finished with 39 3-point field goals, tied for the sixth most by a WVU freshman in school history
- Had 20 blocks, 30 steals and 24 assists
- Posted six games in double figures, including his first collegiate game when he finished with 11 points
- Scored II points in his first collegiate start against Mount St. Mary's. Shot 4-of-4 from the field, including 3-of-3 from 3-point range

							Adrian, N	lathar)											
			Total		3-Point		F-Throw	s		Rebo	unds								Scori	ing
Season	gp-gs	min/avg	fg-fga	pct	fg-fga	pct	ft-fta	pct	off	def	tot	avg	pf	fo	ast	to	blk	stl	pts	avg
2013-14	33-18	625/18.9	64-154	.416	39-109	.358	12-18	.667	47	50	97	2.9	93	5	24	15	20	30	179	5.4
2014-15	35-4	539/15.4	35-114	.307	11-62	.177	17-26	.654	51	37	88	2.5	83	2	34	26	14	28	98	2.8
2015-16	35-16	635/18.1	60-123	.488	22-54	.407	17-30	.567	53	56	109	3.1	103	3	32	28	7	28	159	4.5
2016-17	6-6	154/25.7	27-61	.443	6-19	.316	21-28	.750	23	23	46	7.7	11	0	25	5	0	7	81	13.5
TOTAL	109-44	1953/17.9	186-452	.412	78-244	.320	67-102	.657	174	166	340	3.1	290	10	115	74	41	93	517	4.7











Esa Ahmad Highs

	250	23011	cai	CCI
Minut	es 25	New Hampshire/11-20	31	San Diego St./11-27-15
Points	19	two times	19	two times
Rebou	ınds 8	New Hampshire/11-20	8	two times
Assist	s 3	two times	4	four times
Turno	vers 3	Miss. Valley St./11-14	5	two times
Blocks	. 1	two times	2	five times
Steals	5	Manhattan/11-28	5	Manhattan/11-28-16
FGM	8	Temple/11-25	8	Temple/11-25-16
FGA	13	Temple/11-25	13	Temple/11-25-16
FG%	1.000 (7-0)	Manhattan/11-28 1.000 (7	7-7)	Manhattan/11-28-16
3FGM	1	three times	2	Stephen F. Austin/3-18-16
3FGA	4	New Hampshire/11-20	4	New Hampshire/11-20-16
3FG%	1.000 (1-1)	Manhattan/11-28 1.000 (2	2-2)	Stephen F. Austin/3-18-16
FTM	5	New Hampshire/11-20	6	two times
FTA	7	two times	8	Richmond/11-26-15
FT%	.714 (5-7)	New Hampshire/11-201.000	(6-6	5) TCU/2-13-16

• Has appeared in 40 career games, starting all 40 of those contests

West Virginia (2016-17)

- Matched his career best with 19 points and a career-high five steals against Manhattan
- Posted 19 points on 8 of 13 shooting with six rebounds against Temple
- Scored nine points against Illinois in the NIT Season Tip-Off
- Had 14 points and eight rebounds against New Hampshire
- Had 10 points and five rebounds against Mississippi Valley State
- Scored eight points in the season opener against Mount St. Mary's

West Virginia (2015-16)

- Started all 34 games he played in
- Averaged 4.9 points and 2.7 rebounds per contest
- Averaged 18.1 minutes per contest
- Shot 44.6 percent from the field
- Had 50 assists, 19 blocks and 28 steals
- Scored 10 points against Stephen F. Austin in the NCAA Tournament
- Had six points against Kansas in the Big 12 Championship
- \bullet Scored five points against TCU in the Big 12 Championship
- Finished with eight points and two blocks at Baylor
- \bullet Had six points, four rebounds, two assists and two blocks against Texas Tech
- Scored six points and grabbed six rebounds at Texas
- Posted a season-high 14 points with five rebounds against TCU
- \bullet Scored nine points on 4-of-5 shooting at lowa State
- Missed the home game against Kansas State with a knee sprain
 Scored four points at Texas Tech
- Scored four points at Texas Tech
- · Had five points, four rebounds and two blocks against Oklahoma
- Scored five points with four assists against Oklahoma State
- Finished with seven points against Eastern Kentucky
- Scored eight points with five rebounds and four assists against Bethune-Cookman
- Scored II points with eight rebounds and four assists against Stetson
- \bullet Started his first collegiate game against Northern Kentucky, finished with seven points

High School

- Led his team to the Northeast Ohio Conference Valley Division and a regional final appearance
- Averaged 26.5 points, 11.5 rebounds, 3.5 assists, 2.0 blocks and 2.0 steals as a junior
- Hit the 30-point mark four times, including a 37-point performance in his final game
- Named Player of the Year for the Northeast Lakes District and by the Associated Press for Division I in Ohio for two consecutive years
- Named Player of the Year by Cleveland.com two years in a row
- Named to the Associated Press Division I All-Ohio Boys Basketball First Team for two consecutive years
- Named to the Associated Press Division I All-Ohio Boys Basketball Second Team as a sophomore
- Has participated in the Nike Global Challenge, the LeBron James Skills Academy, the Kevin Durant Skills Academy and the NBA Top 100 camp
- Scored 32 points against Bedford and 37 points against Euclid to lead the Raiders to the district title as a junior
- Ranked in the Top 45 in the Class of 2015 by ESPN.com
- Played AAU basketball for the All-Ohio Red

							Ahmad,	Esa												
			Total		3-Point	:	F-Throw	s		Rebo	unds								Scori	ng
Season	gp-gs	min/avg	fg-fga	pct	fg-fga	pct	ft-fta	pct	off	def	tot	avg	pf	fo	ast	to	blk	stl	pts	avg
2015-16	34-34	617/18.1	54-121	.446	4-18	.222	53-85	.624	37	54	91	2.7	61	0	50	48	19	28	165	4.9
2016-17	6-6	133/22.2	30-55	.545	3-9	.333	16-26	.615	12	15	27	4.5	9	0	14	9	2	9	79	13.2
TOTAL	40-40	750/18.8	84-176	.477	7-27	.259	69-111	.622	49	69	118	3.0	70	0	64	57	21	37	244	6.1









Minutes

MACIEJ BENDER 6-10 | 240 | F | Fr.

Mountain Mission School Warsaw, Poland



Maciej Bender Highs

Season 11 Manhattan/11-28

Miss. Valley St./11-14 Points Illinois/11-24 Assists Manhattan/11-28 two times Turnovers Blocks two times Mount St. Marv's/11-11 Steals FGM 3 Miss. Valley St./11-14 Manhattan/11-28 1.000 (1-1) New Hampshire/11-20 3FGM Miss. Valley St./11-14 3FG_A two times 3FG% 1.000 (1-1) Miss. Valley St./11-14 FTM 2 Miss. Valley St./11-14 4 Miss. Valley St./11-14 .500 (2-4) Miss. Valley St./11-14

• Has appeared in five career games

West Virginia (2016-17)

- Had four points and two assists against Manhattan
- \bullet Scored four points and grabbed four rebounds against Illinois in the NIT Season Tip-Off
- Scored nine points in 10 minutes against Mississippi Valley State
- Saw nine minutes of action in his first collegiate game against Mount St. Mary's

High Schoo

- Signed with WVU during the November signing period
- Played for Poland at the U20 European Championships Division B group in Chalkida, Greece in the summer of 2016
- Was invited to the Poland Senior National Team training camp and was the youngest player from Poland invited to the camp
- Had nine points and 10 rebounds against Russia
- Double-double with 11 points and 10 rebounds against Iceland
- Had seven points and nine rebounds against Belarus
- Averaged 8.3 points and 7.7 rebounds during the U20 European Championships
- Attended Mountain Mission School in Grundy, Virginia
- Averaged 10.8 points and 7.0 rebounds per game as a senior
- Scored 390 points while shooting 51 percent from the field
- Played for coach Pawel Mrozik at Mountain Mission
- Averaged 12.5 points, 7.5 rebounds and 1.1 blocks per game as a junior
- Played on Poland's U18/19 team at the 2015 European Championships
- Averaged 7.4 points and 3.7 rebounds per game, shooting 51.2 percent from the field
- Played AAU basketball for the West Virginia Wildcats Select

							Bender, I	Maciej												
			Total		3-Point		F-Throw	s		Rebo	unds								Scori	ng
Season	gp-gs	min/avg	fg-fga	pct	fg-fga	pct	ft-fta	pct	off	def	tot	avg	pf	fo	ast	to	blk	stl	pts	avg
2016-17	5-0	48/9.6	8-15	.533	1-2	.500	3-6	.500	6	2	8	1.6	7	0	3	2	2	1	20	4.0
TOTAL	5-0	48/9.6	8-15	.533	1-2	.500	3-6	.500	6	2	8	1.6	7	0	3	2	2	1	20	4.0










Minutes



James Bolden HighsSeason

Mount St. Marv's/11-11

Points two times Manhattan/11-28 Rebounds Assists New Hampshire/11-20 Turnovers Manhattan/11-28 Blocks Manhattan/11-28 Steals FGM four times Mount St. Mary's/11-11 FGA .667 (2-3) two times 3FGM two times 3FGA Mount St. Marv's/11-11 3FG% .667 (2-3) New Hampshire/11-20 Manhattan/11-28 FTM Manhattan/11-28 .500 (1-2) Manhattan/11-28

• Has appeared in five career games

West Virginia (2016-17)

- Had five points, four rebounds and two steals against Manhattan
- Scored six points on 2-of-3 shooting from 3 against New Hampshire
- Had five points against Mississippi Valley State
- Scored six points in his first collegiate game on 2-of-4 from 3-point range vs. Mount St. Mary's

West Virginia (2015-16)

• Sat out in 2015-16 after tearing the ACL in his right knee in September 2015

High School

- Averaged 19.2 points, 4.8 rebounds and 3.9 assists per game and led Holmes High to a third straight Ninth Region finals appearance
- Shot 46.3 percent from the floor, including 33.8 percent on 3-pointers (69 of 204)
- Finished career with 2,024 points, 464 rebounds, 402 assists and 227 steals
- Averaged 20.8 points, 3.9 rebounds, 3.4 assists and 1.8 steals as a junior
- Led his team to the finals of the Ninth Region tournament, falling to eventual state champion Covington Catholic
- Shot 35.2 percent from 3-point range and 82 percent at the free throw line
- One of three juniors to make the Louisville Courier-Journal's All-State First Team and one of two sophomores to make the first team in 2013. Made All-State First Team as a senior
- Named to the Lexington Herald-Leader's Boys All-State Basketball First Team as a senior, junior and sophomore
- Two-time Player of the Year by the Northern Kentucky Boys' Basketball Coaches Association and the Cincinnati Enquirer
- Three-time selection to the Kentucky All-State Basketball Team
- Averaged 18.5 points, 4.0 assists, 4.6 rebounds and 2.6 steals as a sophomore
- Shot 42 percent from 3-point line and 80 percent from the foul line as a sophomore
- Holmes High finished the 2012-13 season with a 32-3 record and a spot in Kentucky's Sweet 16 round
- Played for coach Mark Listerman
- Played AAU basketball for the Kentucky Travelers

							Boiden, J	ames												
			Total		3-Point		F-Throw	s		Rebo	unds								Scorin	ng
Season	gp-gs	min/avg	fg-fga	pct	fg-fga	pct	ft-fta	pct	off	def	tot	avg	pf	fo	ast	to	blk	stl	pts	avg
2016-17	5-0	46/9.2	9-18	.500	6-14	.429	1-2	.500	3	7	10	2.0	4	0	3	5	0	2	25	5.0
TOTAL	5-0	46/9.2	9-18	.500	6-14	.429	1-2	.500	3	7	10	2.0	4	0	3	5	0	2	25	5.0









JEVON CARTER

6-2 | 200 | G | Jr.

Proviso East HS Maywood, III.



Jevon Carter Highs

	2	sea:	1100		Ld	reer
Minutes	s 2	9	two times		38	Baylor/2-28-15
Points	1	12	New Hampshire/11	-20	28	VMI/11-26-14
Rebour	nds	6	Illinois/11-24		7	Oklahoma/1-13-15
Assists		8	Miss. Valley St./11-14	4	8	three times
Turnov	ers	3	New Hampshire/11	-20	5	four times
Blocks		1	two times		3	Stephen F. Austin/3-18-16
Steals		6	Illinois/11-24		6	three times
FGM		5	New Hampshire/11	-20	12	VMI/11-26-14
FGA		11	Miss. Valley St./11-14	4	16	Baylor/2-28-15
FG%	.600 (3-	5)	Mount St. Mary's/1	1-11.857	(12-14)	VMI/11-26-14
3FGM		2	four times		7	Baylor/2-28-15
3FGA		6	two times		13	Baylor/2-28-15
3FG%	.400 (2-	4)	Temple/11-25	1.000	(2-2)	Kansas/1-12-16
FTM		3	Manhattan/11-28		7	N. Kentucky/11-13-15
FTA		4	Manhattan/11-28		7	two times
FT%	.750 (3-	4)	Manhattan/11-28	1.000	(7-7)	N. Kentucky/11-13-15

• Has appeared in 76 games, starting 45 contests

West Virginia (2016-17)

- Scored 10 points, had six rebounds and posted six steals in the NIT Season Tip-Off against Illinois
- Scored 12 points to go with five steals against New Hampshire
- Had 10 points, eight assists and four steals against Mississippi Valley State
- Scored 10 points in the season opener against Mount St. Mary's

West Virginia (2015-16)

- Named to the All-Big 12 Defensive Team
- Named to the Academic All-Big 12 Men's Basketball First Team
- Started all 35 contests at point guard
- Averaged 9.5 points and 2.9 rebounds per game
- Led the team with 114 assists and 59 steals
- Was 11th in the Big 12 in assists per game
- Finished fourth in the Big 12 in steals per game (1.69)
- Was eighth in the Big 12 in assist-to-turnover ratio
- Led the team with a 27.7 minutes per game average
- Hit a team-high 44 3-point field goals
- Posted a season-high 26 points on 6-of-9 shooting from 3 in the Big 12 Championship win over OU
- Scored 15 points against TCU in the Big 12 Championship
- Finished with a career-high eight assists and seven points in the home win vs. Baylor
- Scored 13 points with five assists and four rebounds at TCU
- Named Most Outstanding Player of the Chesapeake Energy Capital Classic
- Scored 21 points with three assists and five steals against UL Monroe
- Named to the all-tournament team at the Las Vegas Invitational
- Scored 13 points against Richmond and 12 points vs. San Diego St. in the Las Vegas Invitational
- Started the season opener vs. N. Kentucky, finishing with 24 points, six assists and five steals

West Virginia (2014-15)

- Named to the All-Big 12 Defensive Team
- Named to the Academic All-Big 12 Rookie Team
- Appeared in all 35 games, starting four contests
- Averaged 8.1 points and 2.3 rebounds per game
- Was second on the team with 62 assists
- Led the Mountaineers in steals with 67
- Set the WVU freshman record for steals (67)
- 67 steals tied for the eighth most in a season in school history
- Led WVU with 48 3-point field goals
- 11 games in double figures
- Had six steals in the NCAA Tournament against Maryland
- Made his first career start at Baylor and finished with a game-high 25 points
- Was 7-of-13 from 3-point range at Baylor, marking the 15th time a WVU player had 7 or more 3s in
- Had eight points vs. TCU, including the two game winning free throws with 0.9 seconds left in OT
- Became the 11th different player in school history to have six assists and six steals in a game
- Named the Eddie Barrett Most Outstanding Player of the Chesapeake Energy Capital Classic
- Scored 28 points on 12-of-14 shooting in 17 minutes against VMI
- With 28 points, he was three points shy of tying the school record for points in a game by a WVU freshman

			Total		3-Point		F-Throw	s		Rebo	unds								Scori	ng
Season	gp-gs	min/avg	fg-fga	pct	fg-fga	pct	ft-fta	pct	off	def	tot	avg	pf	fo	ast	to	blk	stl	pts	avg
2014-15	35-4	832/23.8	95-264	.360	48-153	.314	47-61	.770	39	43	82	2.3	67	0	62	41	3	67	285	8.1
2015-16	35-35	970/27.7	111-290	.383	44-144	.306	67-90	.744	25	75	100	2.9	85	0	114	58	10	59	333	9.5
2016-17	6-6	157/26.2	20-51	.392	10-30	.333	4-6	.667	2	18	20	3.3	10	0	24	8	3	18	54	9.0
TOTAL	76-45	1959/25 8	226-605	374	102-327	312	118-157	752	66	136	202	2.7	162	0	200	107	16	144	672	88

Carter, Jevon









CHASE HARLER 6-3 | 200 | G | Fr.

Wheeling Central Catholic HS Moundsville, W.Va.



Chase Harler Highs

Season

two times Minutes New Hampshire/11-20 Points Mount St. Mary's/11-11 Rebounds Assists two times Turnovers three times Blocks New Hampshire/11-20 Steals FGM New Hampshire/11-20 FGA New Hampshire/11-20 Miss. Valley St./11-14 FG% 3FGM New Hampshire/11-20 3FGA New Hampshire/11-20 3FG% .600 (3-5) New Hampshire/11-20 FTM two times FTA two times .500 (1-2) two times

• Has appeared in five career games

West Virginia (2016-17)

- Scored three points and had two assists against Manhattan
- Had nine points on 3-of-5 shooting from 3-point range against New Hampshire
- Scored first career basket against Mississippi Valley State and finished with three points
- Scored one free throw against Mount St. Mary's in his collegiate debut

High School

- Came to West Virginia from Wheeling Central HS
- Signed with the Mountaineers during the November signing period
- Two-time West Virginia Gatorade Boys Basketball Player of the Year
- Averaged 24.4 points, 6.7 rebounds, 2.4 assists and 1.4 blocks per game as a senior
- USA Today American Family Insurance All-USA West Virginia Player of the Year
- Three-time West Virginia First Team All-State selection
- Led Wheeling Central to the Class A W.Va. state championship finals
- Helped the Maroon Knights to the 2014 championship and a runner-up finish in 2015
- Appeared in the North-South Boys Basketball game
- Captain of the Class A All-State Team
- Three-time selection to the All-OVAC First Team
- Played for coach Mel Stephens
- Set the school record for career points in his junior year
- Averaged 24.5 points, 6.0 rebounds, 4.0 assists and 1.7 blocks per game as a junior
- Played AAU basketball with the West Virginia Wildcats Select
- Averaged 22 points, seven rebounds and four assists on Wheeling Central's Class A state championship winning team as a sophomore

	Harler	r, Chase	
1	 1	ı	

			Total		3-Point		F-Throw	rs		Rebo	unds								Scori	ng
Season	gp-gs	min/avg	fg-fga	pct	fg-fga	pct	ft-fta	pct	off	def	tot	avg	pf	fo	ast	to	blk	stl	pts	avg
2016-17	5-0	51/10.2	5-16	.313	4-7	.571	2-5	.400	0	5	5	1.0	7	0	5	3	0	4	16	3.2
TOTAL	5-0	51/10.2	5-16	.313	4-7	.571	2-5	.400	0	5	5	1.0	7	0	5	3	0	4	16	3.2









SAGABA KONATE

6-8 | 250 | F | Fr.

Kennedy Catholic HS Bamako, Mali



Sagaba Konate Highs Season

19 Miss. Valley St./11-14 Minutes Mount St. Mary's/11-11 Points Mount St. Mary's/11-11 Assists Miss. Valley St./11-14 Turnovers Miss. Valley St./11-14 Miss. Valley St./11-14 Blocks New Hampshire/11-20 Steals FGM Miss. Valley St./11-14 two times FG% .600 (3-5) Mount St. Mary's/11-11 3FGM 3FGA 3FG% .000 FTM 5 Mount St. Mary's/11-11 Mount St. Mary's/11-11 .833 (5-6) Mount St. Mary's/11-11

• Has appeared in six career games

West Virginia (2016-17)

- Had seven points, four rebounds and two blocks against Manhattan
- Scored five points and grabbed four steals against Illinois in the NIT Season Tip-Off
- Made his first collegiate start and had three steals against New Hampshire
- Finished with eight points, five rebounds and three blocks against Mississippi Valley State
- Scored II points and grabbed six rebounds in his first collegiate game against Mount St. Mary's

High Schoo

- Signed with West Virginia during the November signing period
- Came to West Virginia from Kennedy Catholic HS in Hermitage, Pennsylvania
- Led Kennedy Catholic to its first Pennsylvania state championship in 15 years in 2016
- Scored 17 points, grabbed 22 rebounds and blocked two shots in the finals against MC&S
- Averaged 15.5 points, 11.1 rebounds and 2.2 blocks per game as a senior
- Pennsylvania Class A State Player of the Year
- Scored 27 points and grabbed 27 rebounds against Lincoln Park Charter
- Had 14 points and 15 rebounds against Constitution
- Averaged 16.3 points, 10.5 rebounds and 2.9 blocks per game as a junior
- Played for coach Rick Mancino
- Helped lead Kennedy Catholic to a 24-5 record as a junior
- Came to the United States prior to his junior year
- Played AAU Basketball for the Penn Ohio Athletic Club

							Konate, S	agaba	1											
			Total		3-Point		F-Throw	s		Rebo	unds							- 1	Scori	ng
Season	gp-gs	min/avg	fg-fga	pct	fg-fga	pct	ft-fta	pct	off	def	tot	avg	pf	fo	ast	to	blk	stl	pts	avg
2016-17	6-1	72/12.0	13-29	.448	0-0	.000	7-14	.500	10	11	21	3.5	11	0	2	7	9	4	33	5.5
TOTAL	6-1	72/12.0	13-29	.448	0-0	.000	7-14	.500	10	11	21	3.5	11	0	2	7	9	4	33	5.5











James Long Highs

	269	ISON	La	reer
Minutes	8 8	two times	8	two times
Points	10	Manhattan/11-28	10	Manhattan/11-28-16
Rebour	nds 0		1	Coll. of Charleston/11-29-14
Assists	2	New Hampshire/11-	20 2	New Hampshire/11-20-16
Turnove	ers 1	two times	1	two times
Blocks	0		0	
Steals	3	New Hampshire/11-	20 3	New Hampshire/11-20-16
FGM	3	Manhattan/11-28	3	Manhattan/11-28-16
FGA	4	Manhattan/11-28	4	Manhattan/11-28-16
FG%	.750 (3-4)	Manhattan/11-28	1.000 (1-1)	three times
3FGM	2	two times	2	two times
3FGA	3	Manhattan/11-28	3	Manhattan/11-28-16
3FG% 1	1.000 (2-2)	New Hamsphire/11-	201.000 (2-2	New Hampshire/11-20-16
FTM	2	Manhattan/11-28	2	Manhattan/11-28-16
FTA	3	Manhattan/11-28	3	Manhattan/11-28-16
FT%	.667 (2-3)	Manhattan/11-28	.667 (2-3)	Manhattan/11-28-16

• Has appeared in 15 games at WVU

West Virginia (2016-17)

- Had a career-best 10 points in eight minutes against Manhattan
- Scored six points on 2-of-2 from 3 to go with three steals against New Hampshire
- Had two steals in seven minutes against Mississippi Valley State
- Played three minutes in the opener against Mount St. Mary's

West Virginia (2015-16)

• Did not see game action

West Virginia (2014-15)

- Saw action in 10 games
- Scored three points on 1-of-1 from 3-point range against Virginia Tech
- Saw three minutes of action against Wofford
- Played one minute at Northern Kentucky
- Had two points with a rebound against College of Charleston
- Scored two points against VMI in five minutes of action
- Played two minutes vs. George Mason
- Played two minutes against Lafayette

West Virginia (2013-14)

• Sat out due to NCAA transfer rules

Wofford

- Played in seven games at Wofford during the 2012-13 season
- Went 1-of-2 from the free throw line against Elon

High School

- Played three seasons at Woodberry Forest School in Virginia
- Scored 1,300 points in his career
- Named All-Conference as a senior, averaging 18.0 points and four assists per game
- Averaged 16.0 points per game as a junior, earning All-Conference honors
- As a sophomore, averaged 15.0 points per game and was named All-Conference
- Also ran cross country during his sophomore year as his team captured the state championship
- Spent freshman year at Hargrave Military Academy, where he played football and basketball

						Long, James														
			Total	- 1	3-Point		F-Throw	s		Rebo	unds	- [Scori	ng
Season	gp-gs	min/avg	fg-fga	pct	fg-fga	pct	ft-fta	pct	off	def	tot	avg	pf	fo	ast	to	blk	stl	pts	avg
2014-15	10-0	21/2.1	3-6	.500	1-3	.333	0-0	.000	1	1	2	0.2	2	0	0	0	0	0	7	0.7
2016-17	5-0	31/6.2	5-10	.500	4-7	.571	2-3	.667	0	0	0	0.0	4	0	3	2	0	6	16	3.2
TOTAL	15-0	52/3.5	8-16	.500	5-10	.500	2-3	.667	1	1	2	0.1	6	0	3	2	0	6	23	1.5











Elijah Macon Highs

	2	ea	son	La	reer
Minute	25	17	Mount St. Mary's/	11-11 24	two times
Points		9	Illinois/11-24	18	Stetson/11-20-15
Rebou	nds	6	Illinois/11-24	10	Bethune-Cookman/11-23-15
Assists		1	four times	3	Baylor/2-28-15
Turnov	ers/	1	three times	4	Virginia/12-8-15
Blocks		3	Mount St. Mary's/	11-11 3	three times
Steals		1	three times	2	three times
FGM		3	Illinois/11-24	8	Stetson/11-20-15
FGA		4	Illinois/11-24	8	five times
FG%	1.000 (1	-1)	Manhattan/11-28	1.000 (8-8)	Stetson/11-20-15
3FGM		0		0	
3FGA		0		0	
3FG%	.00	0		.000	
FTM		3	Illinois/11-24	5	Wofford/12-22-14
FTA		4	Mount St. Mary's/	11-11 8	Baylor/2-7-15
FT%	1.000 (3-	3)	Illinois/11-24	1.000 (5-5)	Wofford/12-22-14

• Has played in 73 games, starting seven contests

West Virginia (2016-17)

- Had nine points and six rebounds in 12 minutes in the NIT Season Tip-Off against Illinois
- Scored six points against Mississippi Valley State
- Started and scored five points in the opener against Mount St. Mary's

West Virginia (2015-16)

- Played in all 35 games, starting one contest
- Averaged 4.5 points and 3.0 rebounds per game
- Shot 52.6 percent from the field
- Had 16 blocks and 12 steals
- · Averaged 13.2 minutes per contest
- Scored six points against Kansas in the Big 12 Championship
- Made his first start of the season against Texas Tech and finished with eight points
- Scored four points at Kansas
- Grabbed seven rebounds against Kansas State
- · Scored eight points against Texas
- Had nine points and grabbed four rebounds at Oklahoma
- Scored nine points with five rebounds in the win at Kansas State
- Scored nine points at Virginia Tech
- Scored 12 points against Marshall
- \bullet Had eight points and five rebounds against UL Monroe
- Scored five points with two blocks against Richmond
- \bullet First career double-double with 13 points and 10 rebounds against Bethune-Cookman
- Scored a career-high 18 points (8-of-8 from the field) with seven rebounds against Stetson

West Virginia (2014-15)

- Named to the Academic All-Big 12 Men's Basketball Second Team
- Played in 34 games, starting one contest
- Averaged 4.3 points and 2.7 rebounds per game
- Averaged 13.1 minutes per contest
- Shot 45.8 percent from the field
- Had 25 assists, 16 blocks and 10 steals
- Team wore RMP patch on their uniforms in memory of his mother, Renai Payne, who passed away on Nov. 16 after a courageous battle with cancer
- \bullet Had four points and five rebounds against Baylor in the Big 12 Championship
- Scored eight points with four rebounds against Oklahoma State
- Scored nine points and had five rebounds at Baylor
- Scored seven points with two assists and two steals against Baylor
- Made his first career start at Oklahoma, finished with eight points
- Scored nine points in nine minutes against Oklahoma
- First game in double figures (II points) against Wofford
- Had six points with seven rebounds and two blocks against UConn in Puerto Rico Tip-Off Champ.
- Scored nine points against George Mason
- Scored five points against Monmouth in his first game as a Mountaineer

West Virginia (2013-14)

Sat out from competition

						Macon, Elijah														
			Total		3-Point		F-Throw	s		Rebo	unds								Scori	ng
Season	gp-gs	min/avg	fg-fga	pct	fg-fga	pct	ft-fta	pct	off	def	tot	avg	pf	fo	ast	to	blk	stl	pts	avg
2014-15	33-1	433/13.1	55-120	.458	0-0	.000	31-60	.517	42	46	88	2.7	63	1	25	41	16	10	141	4.3
2015-16	35-1	462/13.2	60-114	.526	0-0	.000	37-80	.463	43	62	105	3.0	68	3	18	33	16	12	157	4.5
2016-17	5-5	58/11.6	9-14	.643	0-0	.000	9-13	.692	6	7	13	2.6	7	0	4	3	3	3	27	5.4
TOTAL	73-7	953/13.1	124-248	.500	0-0	.000	77-153	.503	91	115	206	2.8	138	4	47	77	35	25	325	4.5











6-3 | 200 | G | Jr.Notre Dame Prep

Dunbar HS
Baltimore, Md.



Daxter Miles Jr. Highs

	269	ason	La	reer
Minutes	20	Temple/11-25	42	Kansas/3-3-15
Points	11	Manhattan/11-28	23	Kansas/3-3-15
Rebounds	3	Manhattan/11-28	6	two times
Assists	3	Temple/11-25	5	Baylor/2-28-15
Turnovers	1	two times	4	Kansas/3-3-15
Blocks	0		1	four times
Steals	3	Illinois/11-24	6	San Diego St./11-27-15
FGM	4	Manhattan/11-28	8	two times
FGA	6	two times	15	Kansas/3-3-15
FG% .667	(4-6)	Manhattan/11-28	1.000 (2-2)	Oklahoma State/2-21-15
3FGM	2	Illinois/11-24	5	two times
3FGA	5	Illinois/11-24	10	Texas Tech/3-2-16
3FG% 1.00	O (1-1)	Manhattan/11-28	1.000 (2-2)	Oklahoma State/2-21-15
FTM	2	Manhattan/11-28	4	two times
FTA	2	Manhattan/11-28	8	two times
FT% 1.000	(2-2)	Manhattan/11-28	1.000 (3-3)	two times

• Has played in 70 games, starting 65 of those contests

West Virginia (2016-17)

- Scored 11 points against Manhattan
- Had eight points, two assists and three steals in his first game of the season against Illinois

West Virginia (2015-16)

- Named to the Academic All-Big 12 Men's Basketball First Team
- Averaged 9.4 points and 2.1 rebounds per game
- Averaged 24.9 minutes per contest
- Shot 42.7 percent from the field
- Made 40 3-point field goals
- Had 43 assists and 46 steals
- Ranked 11th in the Big 12 in steals per game (1.44)
- Scored 15 points on 5-of-10 shooting from 3-point range against Texas Tech
- Missed the Texas and Oklahoma games with a strained right hamstring
- Had a season-high 20 points, including 4-of-5 from 3-point range, in the home win vs. Baylor
- Scored 11 points at Texas Tech and at Iowa State
- Missed the first game of his career against Oklahoma State with a sore ankle
- Scored 14 points, including 3-of-5 from 3-point range, at TCU
- Finished with 10 points at Kansas State
- Scored 12 points against Eastern Kentucky
- Had 14 points and five steals against Marshall
- Scored 18 points on 4-of-7 shooting from 3 against UL Monroe
- Scored 18 points with four steals against Kennesaw State
- Named to the all-tournament team at the Las Vegas Invitational
- \bullet Scored 14 points and had six steals in the win over San Diego State
- Had 14 points against Bethune-Cookman
- Scored 13 points against Stetson
- Had 11 points and five rebounds against James Madison in Charleston
- Scored 19 points with three assists and four steals in the opener against Northern Kentucky

West Virginia (2014-15)

- Started all 35 games as a true freshman
- Named to the Academic All-Big 12 Rookie Team
- Averaged 7.3 points and 2.3 rebounds per game
- Averaged 20.5 minutes per contest
- Hit 41 3-point field goals
- Had 34 assists and 38 steals
- Recorded double figures in 15 games
- Scored 12 points against Maryland in the NCAA Tournament
- Had 10 points against Buffalo in the NCAA Tournament
- Had 11 points against Baylor in the Big 12 Championship
- Scored 15 points against Oklahoma State
- Had a career-high 23 points at Kansas
- Had 12 points to go with five steals and three assists in the win over Texas
- Scored 12 points with three steals against Texas Tech
- Scored 10 points, including the game-tying basket at the end of regulation against TCU
- Scored 10 points in the win over UConn in the Puerto Rico Tip-Off championship
- Started his first collegiate game vs. Monmouth, finished with three points

			Total		3-Point		F-Throw	s		Rebo	unds								Scori	ng
Season	gp-gs	min/avg	fg-fga	pct	fg-fga	pct	ft-fta	pct	off	def	tot	avg	pf	fo	ast	to	blk	stl	pts	avg
2014-15	35-35	718/20.5	93-228	.408	41-115	.357	28-53	.528	40	40	80	2.3	89	1	34	25	2	38	255	7.3
2015-16	32-30	797/24.9	106-248	.427	40-132	.303	50-83	.602	24	44	68	2.1	85	1	43	43	2	46	302	9.4
2016-17	3-0	53/17.7	8-16	.500	4-9	.444	2-3	.667	2	3	5	1.7	6	0	7	2	0	6	22	7.3
TOTAL	70-65	1568/22.4	207-492	.421	85-256	.332	80-139	.576	66	87	153	2.2	180	2	84	70	4	90	579	8.3

Miles Jr., Daxter










TEYVON MYERS

6-2 | 185 | G | Sr.

Williston State College Grover Cleveland HS Brooklyn, N.Y.



Teyvon Myers Highs

	Sea	ason	Car	eer
Minutes	s 22	Temple/11-25	22	Temple/11-25-16
Points	15	Temple/11-25	15	Temple/11-25-16
Rebour	nds 4	Miss. Valley St./11-14	4	Miss. Valley St./11-14-16
Assists	2	two times	3	Texas Tech/1-23-16
Turnov	ers 3	Temple/11-25	3	Temple/11-25-16
Blocks	0		0	
Steals	1	four times	2	UL Monroe/12-13-15
FGM	7	Temple/11-25	7	Temple/11-25-16
FGA	11	Temple/11-25	11	Temple/11-25-16
FG%	.636 (7-11)	Temple/11-25	1.000 (2-2)	two times
3FGM	2	Miss. Valley St./11-14	2	two times
3FGA	3	Miss. Valley St./11-14	5	Bethune-Cookman/11-23-15
3FG%	1.000 (1-1)	two times	1.000 (1-1)	four times
FTM	3	Manhattan/11-28	4	two times
FTA	4	two times	4	three times
FT%	1.000 (2-2)	Miss. Valley St./11-141	.000 (4-4)	two times

• Has played in 35 games, starting four contests

West Virginia (2016-17)

- Posted a career-high 15 points on 7-of-11 shooting against Temple in the NIT Season Tip-Off
- Scored eight points against Illinois in the NIT Season Tip-Off
- Had 11 points of 5-of-8 shooting in 16 minutes against New Hampshire
- Scored a career-best 12 points against Mississippi Valley State
- Scored eight points in the season opener against Mount St. Mary's

West Virginia (2015-16)

- Averaged 2.4 points and 0.8 rebounds per game
- Averaged 8.6 minutes per game
- Had 15 assists and seven steals
- Hit nine 3-point field goals
- \bullet Finished with seven points in the win at Oklahoma State
- Started and finished with two points against lowa State
- Started and scored two points against Oklahoma
- Made his first collegiate start at Texas and finished with six points
 Scored two points at Kansas and against TCU
- Was 2-of-2 from the field for five points in the win at lowa State
- Scored seven points with three rebounds in eight minutes against Kansas State
- Finished with three assists in five minutes at Texas Tech
- Had four points playing a season-high 18 minutes against Oklahoma State
- Scored four points at Kansas State
- Had five points against Eastern Kentucky
- Scored five points against UL Monroe
- Had 10 points against Bethune-Cookman
- Scored three points against Stetson

Prior to West Virginia

- Previously attended Williston State College in Williston, North Dakota
- Leading scorer in junior college at 25.0 points per game on 45.4 percent shooting in 2014-15
- \bullet Shot 36.7 percent (77-of-210) from 3-point range and 85.2 percent (195-of-229) from the free throw line
- Averaged 4.0 rebounds and 3.4 assists per game, and recorded 46 steals in 30 games
- Reached double figures in every game and had a season-high 55 points against North Dakota State College of Science
- \bullet Had 22 games of 20 points or more and seven games with 30 or more points
- Played for coach Cory Fehringer at Williston
- Started 28 of 38 contests and led Williston to a school-record 25 regular season wins and a national ranking of No. 14
- Region 13 Division I NJCAA All-Region Team
- Honorable Mention All-American by NJCAA
- Previously attended Allan Hancock College in Santa Maria, California
- Averaged 26.5 points per game
- Shot 44.1 percent from the field, 37.0 percent from 3-point range and 84.0 percent from the free throw line
- Attended Grover Cleveland High in Reseda, California and Boys & Girls High School in New York City
- Shot 87.5 percent from the field

							Myers, To	eyvon												
			Total		3-Point	:	F-Throw	s		Rebo	unds								Scori	ng
Season	gp-gs	min/avg	fg-fga	pct	fg-fga	pct	ft-fta	pct	off	def	tot	avg	pf	fo	ast	to	blk	stl	pts	avg
2015-16	29-4	249/8.6	21-59	.356	9-29	.310	18-23	.783	4	18	22	0.8	23	0	15	16	0	7	69	2.4
2016-17	6-0	106/17.7	23-44	.523	5-8	.625	9-14	.643	5	9	14	2.3	8	0	7	5	0	4	60	10.0
TOTAL	35-4	355/10.1	44-103	.427	14-37	.378	27-37	.730	9	27	36	1.0	31	0	22	21	0	11	129	3.7











Tarik Phillip Highs Season

36	u3011	cu	ICCI
es 29	Temple/11-25	34	Oklahoma/2-20-16
13	Temple/11-25	22	Iowa State/2-22-16
unds 5	two times	5	six times
s 4	New Hampshire/11-20	10	Stetson/11-20-15
vers 3	Mount St. Mary's/11-11	6	Stephen F. Austin/3-18-16
0		3	TCU/3-10-16
2	three times	5	Kansas State/2-11-15
4	two times	6	three times
9	two times	11	Texas/2-16-16
1.000 (4-4)	Miss. Valley St./11-141.00	0 (2-2)	four times
2	Temple/11-25	6	Iowa State/2-22-16
3	two times	8	Iowa State/2-22-16
1.000 (1-1)	Miss. Valley St./11-141.00	0 (2-2)	Marshall/12-17-15
4	New Hampshire/11-20	8	two times
6			three times
1.000 (2-2)	Mount St. Mary's/11-111.0	00 (8-8)	LSU/12-4-14
	es 29 ; 13 inds 5 s 4 vers 3 0 : 2 4 9 1.000 (4-4) 2 3 1.000 (1-1) 4 6	3 Temple/II-25	es 29 Temple/II-25 34 31 Temple/II-25 22 31ds 5 two times 5 4 New Hampshire/II-20 10 4 New Hampshire/II-20 10 5 4 New Hampshire/II-20 10 5 4 New Hampshire/II-20 10 6 10 3 7 2 three times 6 7 4 two times 6 7 4 two times 6 8 1.000 (4-4) Miss. Valley St./II-141.000 (2-2) 8 Temple/II-25 6 9 two times 8 1.000 (1-1) Miss. Valley St./II-141.000 (2-2) 9 New Hampshire/II-20 9

• Has appeared in 75 games, making six career starts

West Virginia (2016-17)

- Scored 13 points against Temple in the NIT Season Tip-Off
- Had seven points and two steals against Illinois in the NIT Season Tip-Off
- Had 10 points, five rebounds, four assists and two steals against New Hampshire
- · Scored nine points with five rebounds against Mississippi Valley State
- Made first career start against Mount St. Mary's and finished with nine points

West Virginia (2015-16)

- · Appeared in all 35 contests
- Averaged 9.3 points and 2.5 rebounds per game
- Shot 41.7 percent from the field and 40.9 percent from 3-point range
- Shot 70.5 percent from the free throw line with a team-leading 103 made free throws
- Had 98 assists and 53 steals
- Averaged 22.3 minutes per game off the bench
- Was eighth in the Big 12 in steals per game (1.51)
- Finished 14th in the Big 12 in free throw percentage
- Finished with 13 points and three blocks against TCU in the Big 12 Championship
- Scored 11 points at Baylor
- Had 13 points against Texas Tech
- Scored a career-high 22 points, including 6-of-8 from 3-point range, against lowa State
- Posted a team-high 17 points against Oklahoma
- Had 19 points and four assists at Texas
- Scored 11 points at Kansas
- Had nine points and seven assists in the win at lowa State
- Had 15 points at Florida, including three 3-point field goals
- Scored 20 points, including eight points in the final 58 seconds, in the win at Texas Tech
- Had seven points, five rebounds, two assists, one block and three steals at Oklahoma
- Scored a career-high 18 points with three assists in the win at TCU
- Posted 14 points, including the go-ahead basket, in the double-overtime win at Kansas State
- Scored 12 points at Virginia Tech
- Had nine points and five assists against Eastern Kentucky
- · Scored II points with four assists against Marshall
- Had 10 points and four assists against UL Monroe
- Registered a career-high 10 assists against Stetson

West Virginia (2014-15)

- Appeared in 34 games as a sophomore
- Averaged 4.1 points per contest
- Shot 46.9 percent from the field • Averaged 12.9 minutes per game
- Had 28 assists and 38 steals
- Had six points and four rebounds against Maryland in the NCAA Tournament
- Scored nine points against Buffalo in the NCAA Tournament, including a late 3 to help seal the win
- Had eight points with three assists against Oklahoma State
- · Scored a season-high 13 points at Kansas

						Phillip, Tarik														
		- 1	Total		3-Point		F-Throw	s		Rebo	unds								Scorii	ng
Season	gp-gs	min/avg	fg-fga	pct	fg-fga	pct	ft-fta	pct	off	def	tot	avg	pf	fo	ast	to	blk	stl	pts	avg
2014-15	34-0	439/12.9	45-96	.469	6-28	.214	42-61	.689	21	30	51	1.5	49	0	28	33	2	38	138	4.1
2015-16	35-0	782/22.3	93-223	.417	36-88	.409	103-146	.705	24	63	87	2.5	87	3	98	71	9	53	325	9.3
2016-17	6-6	130/21.7	18-37	.486	5-13	.385	10-16	.625	3	17	20	3.3	10	0	12	6	0	8	51	8.5
TOTAL	75-6	1351/18.0	156-356	.438	47-129	.364	155-223	.695	48	110	158	2.1	146	3	138	110	11	99	514	6.9











Logan Routt Highs

ς	ρ	a	c	O	n

Minute	s 5	Manhattan/11-28
Points	3	Manhattan/11-28
Rebou	nds 3	Manhattan/11-28
Assists	0	
Turnov	ers 1	two times
Blocks	1	New Hampshire/11-20
Steals	0	
FGM	1	two times
FGA	2	Manhattan/11-28
FG%	1.000 (1-1)	New Hampshire/11-20
3FGM	0	
3FGA	0	
3FG%	.000	
FTM	1	Manhattan/11-28
FTA	2	Manhattan/11-28
FT%	.500 (1-2)	Manhattan/11-28

• Has appeared in four career games

West Virginia (2016-17)

- Scored three points and grabbed three rebounds in five minutes of action vs. Manhattan
- Played three minutes against Illinois in the NIT Season Tip-Off
- Scored his first collegiate basket against New Hampshire
- Played three minutes in his first collegiate game vs. Mississippi Valley State

West Virginia (2015-16)

• Sat out his freshman season from competition

In High School

- Tallied 1,089 career points at Cameron High
- Scored 493 points as a senior
- Averaged 20 points, four assists, 14 rebounds and six blocks per game
- Set school records for blocks in a season (146) and career (325)
- Shot 66 percent from the field
- Had 22 double-doubles and three triple-doubles
- Mason-Dixon Co-Player of the Year
- Named an OVAC All-Star and North-South All-Star
- All-State Class A First Team
- All-USA Today Team Second Team selection
- Played for coach Chad Clutter
- Played AAU basketball for the West Virginia Reign
- Was a three-year starter at quarterback
- \bullet Captain who was named honorable mention all-state
- Recorded 13 wins as a starter
- Played baseball for three years in high school
- Earned OVAC First-Team honors
- Was OVAC Player of the Year Runner-Up
- Had eight career home runs and hit .380 as a junior
- Earned third team all-state honors

							Routt, L	ogan												
			Total		3-Point		F-Throw	s		Rebo	unds	-						- [Scori	ng
Season	gp-gs	min/avg	fg-fga	pct	fg-fga	pct	ft-fta	pct	off	def	tot	avg	pf	fo	ast	to	blk	stl	pts	avg
2016-17	4-0	15/3.8	2-3	.667	0-0	.000	1-2	.500	3	2	5	1.3	6	0	0	2	1	0	5	1.3
TOTAL	4-0	15/3.8	2-3	.667	0-0	.000	1-2	.500	3	2	5	1.3	6	0	0	2	1	0	5	1.3














Brandon Watkins Highs

	Sea	ason	Car	eer
Minute	es 22	Temple/11-25	25	Marshall/12-14-13
Points	9	Mount St. Mary's/11-11	14	Kansas State/2-11-15
Rebou	nds 8	Mount St. Mary's/11-11	11	Marshall/12-14-13
Assists	1	three times	2	two times
Turnov	ers 1	three times	4	Marshall/12-14-14
Blocks	2	Miss. Valley St./11-14	5	Texas/1-13-14
Steals	2	two times	2	five times
FGM	4	two times	6	two times
FGA	9	Miss. Valley St./11-14	11	Texas/3-13-14
FG%	1.000 (3-3)	Illinois/11-24 1.0	000 (3-3)	Kansas/2-8-14
3FGM	0		0	
3FGA	0		0	
3FG%	.000		.000	
FTM	1	two times	2	five times
FTA	5	Mount St. Mary's/11-11	5	Mount St. Mary's/11-11-16
FT%	.500 (1-2)	Manhattan/11-28 2-	2 (1.000)	three times

• Has played in 83 career games, making one start

West Virginia (2016-17)

- Posted seven points with two steals against Manhattan
- Scored six points on 3-of-3 shooting from the field against Illinois in the NIT Season Tip-Off
- Had eight points, seven rebounds and two blocks against Mississippi Valley State
- Scored nine points and grabbed eight rebounds in 12 minutes against Mount St. Mary's

West Virginia (2015-16)

- Played in 23 contests
- Scored 14 points and grabbed 24 rebounds
- Blocked six shots
- Missed the first six games recovering from off-season knee surgery
- · Scored two points at Florida
- Had two points and two rebounds against Oklahoma State
- \bullet Grabbed five rebounds and had two blocks in the win at TCU
- Scored six points with six rebounds in his first game back against Kennesaw State

West Virginia (2014-15)

- Named to the Academic All-Big 12 Men's Basketball Second Team
- Played in 23 games before a knee injury sidelined him for the remainder of the season
- Averaged 1.9 points and 1.4 rebounds per game
- Blocked 14 shots
- Finished with a career-high 14 points and nine rebounds in 17 minutes in the win over Kansas State
- Had two blocks at Oklahoma
- Scored two points against Texas Tech
- Had four points and four rebounds at Texas Tech
- Finished with six points and eight rebounds in seven minutes at TCU
- Had five points against Marshall
- Scored two points at Northern Kentucky
- Missed the first seven games due to illness
- Returned for the LSU game and finished with two points and two blocks

West Virginia (2013-14)

- Played in 32 games, making one start
- Averaged 11.3 minutes per game
- Averaged 2.7 points and 2.8 rebounds per contest
- Shot 45.2 percent from the field
- Led West Virginia in blocks with 24
- Team-highs of 10 points and seven rebounds against Texas in Big 12 Championship
- Scored four points against TCU
- Grabbed five rebounds against lowa State
- \bullet Had six rebounds, five blocks and four points against Texas
- \bullet Finished with five points and eight rebounds at Texas Tech
- \bullet Made his first career start vs. William & Mary, finished with two points and four rebounds
- \bullet Had eight rebounds, three blocks and two steals in 16 minutes against Purdue
- Named Most Outstanding Player of the Chesapeake Energy Capital Classic
- First career double-double with 12 points and 11 rebounds against Marshall

							Watkins, B	rando	n											
			Total		3-Point		F-Throw	s		Rebo	unds								Scorin	ng
Season	gp-gs	min/avg	fg-fga	pct	fg-fga	pct	ft-fta	pct	off	def	tot	avg	pf	fo	ast	to	blk	stl	pts	avg
2013-14	32-1	361/11.3	38-84	.452	0-0	.000	9-25	.360	38	51	89	2.8	78	3	10	10	24	11	85	2.7
2014-15	23-0	154/6.7	19-41	.463	0-0	.000	6-14	.429	21	12	33	1.4	27	0	4	15	14	5	44	1.9
2015-16	23-0	125/5.4	6-18	.333	0-0	.000	2-6	.333	10	14	24	1.0	30	0	4	10	6	1	14	0.6
2016-17	5-0	73/14.6	16-27	.593	0-0	.000	2-8	.250	10	13	23	4.6	5	0	3	3	4	7	34	6.8
TOTAL	83-1	713/8.6	79-170	.465	0-0	.000	19-53	.358	79	90	169	2.0	140	3	21	38	48	24	177	2.1









Minutes



Lamont West Highs

Season 18 New Hampshire/11-20

Points 13 New Hampshire/11-20 Rebounds Mount St. Mary's/11-11 New Hampshire/11-20 Assists Turnovers two times Blocks two times Steals three times FGM New Hampshire/11-20 FGA two times New Hampshire/11-20 FG% .625 (5-8) New Hampshire/11-20 3FGM 3FGA Illinois/11-24 .667 (2-3) New Hampshire/11-20 FTM Manhattan/11-28 FΤΔ 8 Manhattan/11-28 FT% 1.000 (4-4) Miss. Valley St./11-14

• Has played in six career games

West Virginia (2016-17)

- Had six points on 6-of-8 shooting from the free throw line against Manhattan
- \bullet Scored seven points in nine minutes against Illinois in the NIT Season Tip-Off
- Had 13 points on 5-of-8 shooting and three assists in 18 minutes against New Hampshire
- Scored 12 points in nine minutes against Mississippi Valley State
- Scored seven points and grabbed eight rebounds vs. Mount St. Mary's in his first collegiate game

West Virginia (2015-16)

• Sat out his first season from competition

In High School

- Averaged 17.8 points, 7.7 rebounds, 1.4 assists and 2.6 blocks per game at Miller Grove High in Lithonia, Georgia
- Shot 59 percent from the field and 73 percent from the free throw line
- Led Miller Grove to a 27-4 record and a 14-0 mark in Region 6-AAAAA, falling shy of the Class AAAAA state championship
- Had double-doubles with 11 points and 12 rebounds against Druid Hills and 14 points and 10 rebounds against Southwest DeKalb
- Played for coach Sharman White
- Earned a spot on the 2015 DeKalb County Boys' All-Star team
- Earned Class AAAAA Georgia All-State Honorable Mention honors
- Previously attended Withrow High in Cincinnati, the same school as current Mountaineer Devin Williams

							West, La	mont												
			Total		3-Point		F-Throw	s		Rebo	unds								Scori	ng
Season	gp-gs	min/avg	fg-fga	pct	fg-fga	pct	ft-fta	pct	off	def	tot	avg	pf	fo	ast	to	blk	stl	pts	avg
2016-17	6-0	73/12.2	14-35	.400	4-14	.286	13-16	.813	7	8	15	2.5	13	0	6	2	2	3	45	7.5
TOTAL	6-0	73/12.2	14-35	.400	4-14	.286	13-16	.813	7	8	15	2.5	13	0	6	2	2	3	45	7.5









Game #1

No. 20/18 West Virginia 87, Mount St. Mary's 59 Nov. 11, 2016 • WVU Coliseum

Morgantown, W.Va.
Mount St. Mary's 59 • 0-1

			Total	3-Ptr		Re	boun	ds							
22	Player		FG-FGA	FG-FGA	FT-FTA	Off	Def	Tot	PF	TP	Α	TO	Blk	Stl	Min
05	Wray, Chris	f	2-3	0-0	1-2	2	- 1	3	3	5	-1	3	0	1	19
01	Sallah, Mawdo	۰	0-2	0-0	1-2	- 1	- 1	2	4	- 1	0	0	0	0	14
00	Robinson, Junior	9	1-10	1-6	2-2	- 1	2	3	2	5	3	- 1	- 1	2	32
23	Alexander, Greg	ı١	5-11	4-9	1-2	0	- 1	- 1	0	15	0	0	2	2	30
55	Long, Elijah	1	5-10	0-2	4-4	0	5	5	3	14	4	8	0	0	28
04	Nwandu, Khalid	1	0-2	0-0	3-6	0	2	2	3	3	0	3	- 1	0	14
10	Wilson, Miles	П	4-8	1-2	2-2	2	2	4	4	11	0	3	- 1	0	21
11	Miller, Will	П	1-4	1-4	0-0	0	- 1	- 1	1	3	- 1	2	0	1	18
12	Glover, Charles	Т	0-1	0-1	0-0	0	0	0	0	0	- 1	- 1	0	0	7
20	Gurdon, Sean	П	0-0	0-0	0-0	0	- 1	1	0	0	0	0	0	0	2

West Virginia 87 • 1-0

			I otal	3-Ptr		. Re	boun	as .							
22	Player		FG-FGA	FG-FGA	FT-FTA	Off	Def	Tot	PF	TP	Α	TO	Blk	Stl	Min
11	Adrian, Nathan	f	4-6	1-2	4-5	- 1	2	3	3	13	3	2	0	0	22
23	Ahmad, Esa	f	4-10	0-0	0-0	- 1	2	3	- 1	8	2	1	0	0	21
45	Macon, Elijah	c	2-3	0-0	1-4	- 1	2	3	1	5	- 1	1	3	1	17
02	Carter, Jevon	g	4-8	1-5	1-2	0	2	2	- 1	10	2	1	0	0	27
12	Phillip, Tarik	9	3-5	1-2	2-2	0	3	3	2	9	2	3	0	1	15
00	Myers, Teyvon		3-7	0-1	2-3	0	- 1	1	1	8	- 1	0	0	1	20
03	Bolden, James		2-5	2-4	0-0	- 1	- 1	2	2	6	0	0	0	0	14
13	Long, James		0-0	0-0	0-0	0	0	0	1	0	0	0	0	0	3
14	Harler, Chase		0-4	0-0	1-2	0	2	2	2	- 1	0	1	0	0	14
15	West, Lamont		3-8	1-3	0-0	5	3	8	4	7	0	- 1	- 1	1	14
20	Watkins, Brandon		4-5	0-0	1-5	4	4	8	- 1	9	- 1	- 1	0	1	12
25	Bender, Maciej		0-1	0-1	0-0	- 1	0	1	0	0	0	1	- 1	1	9
50	Konate, Sagaba		3-5	0-0	5-6	2	4	6	2	11	0	1	2	0	12
	Team					3	0	3							
	Totals		32-67	6-18	17-29	19	26	45	21	87	12	13	7	6	200
FG % 1st Half: 17-31 54.8% 2nd half: 15-36 41.7% Game: 32-67 47.8%												Deadball Rebounds			

Officials: Ray Natili, Gerry Pollard, Tommy Short Technical fouts: Mount St. Mary's-None. West Virginia-None. Attendance: 10510 Gomes (MSM) fouled out with 2:24 remaining in the game.

Score by periods	1st	2nd	Total
Mount St. Mary's	24	35	59
West Virginia	43	44	87

Last FG - MOUNT 2nd-04:10, WVU 2nd-01:30. Largest lead - MOUNT None, WVU by 30 2nd-00:33. MOUNT led for 00:00 WVU led for 37:45. Game was tied for 01:44.

Points	Paint	T/O	Chance	Break	Bench	
MOUNT	22	11	8	8	19	
WVU	34	26	20	8	42	
	Soc	re tied -	0 times.			

Recap

West Virginia forced 21 turnovers that turned into 26 points and that powered the 20th-ranked Mountaineers to a season-opening 87-59 victory over Mount St. Mary's at the WVU Coliseum.

A curious crowd of 10.510 got their first look at the newly renovated concourse area to the 46-year-old arena, and then watched the same old Bob Huggins' Mountaineers run away with another non-conference home victory.

"Generally when you miss free throws the way we missed free throws, and you are as careless with the ball the way we were today, you're not really ready to play," said Huggins. "We just weren't very good."

Nathan Adrian led a balanced stat sheet with 13 points on fourof-six shooting, freshman Sagaba Knonate came off the bench to contribute 11 points and six rebounds and Jevon Carter added 10.

"I was really encouraged with Sags. I thought Sags played really well; protects the basket, he rebounds the ball, he catches the ball so I was happy with him," said Huggins.

Eleven different players had double-digit minutes, no starter played more than Carter's 27 and eight different guys scored seven points or

West Virginia (1-0) shot 47.8 percent from the floor, hit 17 of 29 from the free throw line, made six of 18 from 3 and never trailed in the game, leading by 19 at halftime and reaching its biggest margin of 29 at the end of the game.

The Mountaineers grabbed 19 offensive rebounds, blocked seven shots \cdot three coming from junior forward Elijah Macon \cdot and made six steals.

Mount St. Mary's (0-1) got 15 points from Greg Alexander, 14 from Elijah Long and 11 from Miles Wilson.

West Virginia had a 45-32 edge on the glass in a game that featured a foul a minute - a combined 46 in 40 minutes of action.

"I was extremely disappointed in the second half with the pressure when they just kept driving down and shooting layups," said Huggins.
"That hasn't happened in two years and now all of a sudden with this group it's happening."

Notebook

- The Mountaineers now own a 93-15 all-time record in season openers, including a 99-9 record in home openers.
- The crowd of 10,510 was the fifth time in Coliseum history that WVU had a crowd of 10,000 or more in the month of November.
- Tarik Phillip made his first career start as a Mountaineer.

Game #2

No. 19/19 West Virginia 107, Mississippi Valley State 66 Nov. 14, 2016 • WVU Coliseum

Morgantown, W.Va.

Mississippi Valley State 66 • 0-2

			TOtal	3-Fu		L/A	DUUII	us							
zu.	Player		FG-FGA	FG-FGA	FT-FTA	Off	Def	Tot	PF	TP	Α	TO	Blk	Stl	Min
22	Matlock, Michael	f	1-2	0-0	4-8	0	8	8	2	6	0	4	0	3	33
24	Williams, Isaac	f	1-8	1-4	2-2	0	2	2	2	5	0	- 1	0	0	11
21	Traylor, Terence	С	0-0	0-0	0-0	1	0	- 1	2	0	0	2	0	0	5
00	Vaugn, Vacha	g	1-2	1-1	0-1	0	- 1	- 1	2	3	0	- 1	0	0	13
05	Surles, Rashaan	g	2-4	0-0	0-0	1	2	3	0	4	4	4	0	- 1	17
01	Romain, Marcus		4-10	1-4	4-7	1	3	4	2	13	3	6	2	0	26
02	Strother, Ronald		0-0	0-0	0-0	0	0	0	0	0	0	0	0	0	- 1
03	Riley, Darell		1-3	0-0	5-6	0	0	0	2	7	3	4	0	0	25
15	Buggs, Hasaan		2-3	0-0	0-0	1	4	5	2	4	0	- 1	0	0	16
25	Smith, Jevon		4-11	2-4	2-2	0	1	- 1	1	12	2	0	1	- 1	18
32	Given, Amos		2-4	0-0	0-0	1	- 1	2	2	4	0	2	0	0	22
33	Watson, Jamal		4-7	0-0	0-1	3	3	6	1	8	- 1	0	1	0	13
	Team					1	2	3				_ 1			
	Totals		22-54	5-13	17-27	9	27	36	18	66	13	26	4	5	200
	FG % 1st Half: 7-23 30.4%	21	nd half: 15	5-31 48.	4% Gar	me:	22-54	- 4	0.7%					-	Deadba
3	FG % 1st Half: 2-8 25.0%			3-5 60.			5-13		8.5%					F	leboun
	FT % 1st Half: 12-16 75.0%	20	d half: 5	-11 45	5% Gar	me'	17-27	6	3.0%						2

West Virginia 107 • 2-0

			lotai	3-Ptr			boun	as .							
ze	Player		FG-FGA	FG-FGA	FT-FTA	Off	Def	Tot	PF	TP	Α	TO	Blk	Stl	Min
11	Adrian, Nathan	f	5-11	2-5	3-4	5	9	14	2	15	6	0	0	2	29
23	Ahmad, Esa	f	4-11	0-2	2-2	2	3	5	2	10	3	3	0	- 1	19
45	Macon, Elijah	f	2-3	0-0	2-2	1	0	- 1	3	6	- 1	- 1	0	0	11
02	Carter, Jevon	9	4-11	2-6	0-0	0	- 1	- 1	2	10	8	0	- 1	4	29
12	Phillip, Tarik	9	4-4	1-1	0-2	1	4	5	3	9	3	- 1	0	- 1	21
00	Myers, Teyvon		4-7	2-3	2-2	1	3	4		12	- 1	0	0	- 1	16
03	Bolden, James		2-4	1-3	0-0	0	3	3	0	5	- 1	- 1	0	0	9
13	Long, James		0-3	0-2	0-0	0	0	0	2	0	0	0	0	2	7
14	Harler, Chase		1-1	0-0	1-2	0	0	0	0	3	- 1	- 1	0	- 1	5
15	West, Lamont		4-7	0-2	4-4	0	- 1	- 1	3	12	2	0	0	- 1	9
20	Watkins, Brandon		4-9	0-0	0-0	3	4	7	1	8	0	0	2	2	13
21	Routt, Logan		0-0	0-0	0-0	0	0	0	2	0	0	0	0	0	3
25	Bender, Maciej		3-4	1-1	2-4	1	0	- 1	2	9	- 1	0	0	0	10
50	Konate, Sagaba		4-8	0-0	0-0	2	3	5	0	8	2	3	3	- 1	19
	Team					2	0	2							
	Totals		41-83	9-25	16-22	18	31	49	23	107	29	10	6	16	200
	FG % 1st Half: 24-49	49.0% 2	nd half: 17	r-34 50.	0% Ga	me:	41-83	4	9.4%						Deadbal
3	FG % 1st Half: 7-17			2-8 25.			9-25		6.0%					F	ebound
	FT % 1st Half: 9-10	90.0% 2	nd half: 7	-12 58	3% Ga	me:	16-22	7	2.7%						3

Officials: Doug Sirmons, Byron Jarrett, Chance Moore Technical fouls: Mississippi Valley State-None. West Virginia-None

Score by periods	1st	2nd	Total
Mississippi Valley State	28	38	66
West Virginia	64	43	107

Last FG - MVSU 2nd-00:48, WVU 2nd-01:00. Largest lead - MVSU by 1 1st-19:27, WVU by 46 2nd-14:21. MVSU led for 00:38. WVU led for 38:58. Game was tied for 00:

Recan

Nathan Adrian scored 15 points and grabbed 14 rebounds to lead 19th-ranked West Virginia to a 107-66 victory over Mississippi Valley State at the WVU Coliseum.

The Delta Devils led briefly, 3-2, on an Isaac Williams 3, but the Mountaineers had this one in hand by the 15-minute mark of the first half, leading 21-7.

"I thought we came out and played with a lot of energy and played pretty well early and in the second half we decided we were done for the day," said West Virginia coach Bob Huggins.

At halftime, the margin swelled to 64-28 and for a while it looked like West Virginia might challenge the Coliseum record for points scored, that coming against Alaska-Fairbanks on November 25, 1994 when the Mountaineers put 132 on the Nanocks, but WVU hit a lull at the six-minute mark and remained stuck on 96 points for more than three minutes.

"I understand it's hard to play when you're up by 40 at halftime or whatever it was, but all we talked about at halftime was get better," said Huggins. "And we talked about was where they were entering the ball, how they were entering the ball, how we can do a better job, can we work on this in the second half? But we didn't."

Teyvon Myers eventually scored the team's 100th point with 2:22 eft.

Huggins once again substituted liberally, particularly in the second half and usually following mistakes, with all 13 players dressed getting significant minutes

In the season-opening blowout win against Mount St. Mary's, 11 different players got into the scoring column. This time, it was 12, with WVU also getting double-digit efforts from Myers and Lamont West (12 each) and 10 from Esa Ahmad and Jevon Carter.

"I know I'm playing a lot of people and I'm playing a lot of combinations and our deal was we are going to play more people than anybody else and be fresher than everybody else and we gave up nine layups and a tip-in in the second half," noted Huggins. 'That's uncalled for and it didn't happen in the first half when we were chasing them

Mississippi Valley State committed 26 turnovers which translated into 34 points for the Mountaineers.

An announced crowd of 7,807 attended the game.

Notebook

 The Mountaineers had 64 points at halftime, five points shy of the school record for first half points set against Alaska-Fairbanks in

Game #3

No. 19/19 West Virginia 100, New Hampshire 41 Nov. 20, 2016 • WVU Coliseum Moraantown. W.Va. • NIT Season Tip-Off

New Hampshire 41 • 2-2

1				Total	3-Ptr		Re	boun	ds							
١	20	Player		FG-FGA	FG-FGA	FT-FTA	Off	Def	Tot	PF	TP	Α	TO	Blk	Sti	Mi
١	12	Iba Camara	f	5-12	0-0	0-1	1	11	12	2	10	1	7	2	1	3
١	21	Tanner Leissner	f	2-8	0-2	4-4	2	9	11	3	8	1	- 1	0	2	3
١	00	Jaleen Smith	g	0-3	0-1	0-0	0	2	2	5	0	4	5	0	0	2
١	05	Daniel Dion	g	3-8	2-7	2-3	0	- 1	- 1	3	10	- 1	5	0	-1	4
١	11	Jordan Reed	g	1-2	1-2	0-0	0	0	0	1	3	0	2	0	0	1.
١	04	Keon Burns		0-3	0-3	0-0	0	0	0	1	0	- 1	4	0	0	- 1
١	10	John Ogwuche		1-1	0-0	2-2	2	2	4	0	4	0	0	0	0	1
١	14	Kijana Love		2-5	1-3	0-0	0	0	0	3	5	0	8	0	0	- 1
١	22	David Watkins		0-4	0-3	1-2	0	2	2	0	- 1	0	2	0	0	
١		Team					3	- 1	4							
١		Totals		14-46	4-21	9-12	8	28	36	18	41	8	34	2	4	20
		FG % 1st Half: 7-22 3FG % 1st Half: 2-10	20.0% 2r	id half: 2	-24 29.1 -11 18.1	2% Ga	me:	14-46 4-21	1	0.4% 9.0%						Deadi

West Virginia 100 • 3-0

			Total	3-Ptr		Re	boun	ds							
	Player		FG-FGA	FG-FGA	FT-FTA	Off	Def	Tot	PF	TP	Α	TO	Blk	StI	Min
11	Adrian, Nathan	f	5-13	2-5	0-0	5	2	7	0	12	4	0	0	0	26
23	3 Ahmad, Esa	f	4-8	1-4	5-7	3	5	8	1	14	2	- 1	0	2	25
50	Konate, Sagaba	f	1-2	0-0	0-2	-1	- 1	2	2	2	0	0	- 1	3	16
02	2 Carter, Jevon	g	5-10	2-6	0-0	0	3	3	1	12	3	3	- 1	5	29
12		g	3-6	0-2	4-6	0	5	5	-1	10	4	- 1	0	2	27
00	Myers, Teyvon		5-8	1-2	0-1	0	3	3	1	11	2	- 1	0	- 1	16
00			2-3	2-3	0-0	0	0	0	0	6	2	- 1	0	0	7
10			2-3	2-2	0-0	0	0	0	0	6	2	- 1	0	3	8
14	4 Harler, Chase		3-5	3-5	0-0	0	- 1	1	3	9	2	- 1	0	2	14
15			5-8	2-3	1-2	0	2	2	1	13	3	0	0	- 1	18
2	 Routt, Logan 		1-1	0-0	0-0	-1	- 1	2	2	2	0	0	- 1	0	4
25	s Bender, Maciej		1-1	0-0	1-2	0	- 1	- 1	4	3	0	- 1	- 1	0	10
_	Team					0	2	2				_ 1			
	Totals		37-68	15-32	11-20	10	26	36	16	100	24	11	4	19	200
	FG % 1st Half: 18-32 56.39	6 2n	id half: 19	9-36 52.1	8% Ga	me:	37-68	5	4.4%					-	Deadba
	3FG % 1st Half: 5-13 38.59)-19 52.6			15-32		6.9%					F	tebound
	FT % 1st Half: 5-8 62.59	6 2n	d half: 6	-12 50.I	0% Ga	me:	11-20	5	5.0%						2

Officials: Bert Smith, Gary Maxwell, Kevin Mathis Technical fouls: New Hampshire-None. West Virginia-None.

ttendance: 8842 mith (UNH) fouled out with 7:39 remaining in the game.

Score by periods	1st	2nd	Total
New Hampshire	20	21	41
West Virginia	46	54	100

Last FG - UNH 2nd-00:00, WVU 2nd-00:49. Largest lead - UNH by 3 1st-18:08, WVU by 63 2nd-00:49. UNH led for 01:09. WVU led for 36:54. Game was tied for 01:42

Recap

Bob Huggins said after the first two games that he wanted a full 40 minutes from his 19th-ranked WVU men's basketball team.

He got it against New Hampshire.

West Virginia smothered the Wildcats with a suffocating full-court press and some accurate 3-point shooting to roll to a 100-41 victory at the WVU Coliseum in the opening game of the NIT Season Tip-Off in front of 8.842.

"I thought our rotations were really good, it's a hard matchup for them - they're a half-court team that likes to run a lot of sets and Bill (Herrion) does a great job of coaching them." said West Virginia coach Bob Huggins, now six wins shy of becoming just the ninth coach in NCAA Division I history to achieve 800 career victories. "That pressure keeps mounting and mounting and mounting and I like what we did today."

West Virginia (3-0) used a 24-4 run early in the first half to build an insurmountable 46-20 halftime lead. In the second half, the Mountaineers kept their foot on the pedal as Huggins used every player he had available.

Six different players reached double figures, led by sophomore forward Esa Ahmad's career-high-tying 14 points.

"We've been on him pretty good kind of revving the motor up a little more and I thought he played a lot harder today," said Huggins. "When he's running the floor and getting a full head of steam he's probably going to finish it over most people."

Freshman forward Lamont West contributed 13, Jevon Carter and Nathan Adrian 12 each, 11 by Teyvon Myers and 10 from Tarik Phillip.

The backups even got into the act, freshman guard Chase Harler scoring nine, backup guards James Long and Beetle Bolden contributing six each and freshman center Logan Routt recording a late tip-in basket for his first career points as a Mountaineer.

Overall, WVU's bench outscored UNH's 50-10.

The only unresolved matter was if West Virginia was going to set a school record for forced turnovers established in 2014 with 36 against VMI.

New Hampshire finished two shy of that with 34. West Virginia shot 54.4 percent overall, and 46.8 percent from 3, making 15 of 32.

Notebook

 West Virginia scored 100 or more points in back-to-back games for the first time since the second and third games of the 1997-98

space.









Game #4

No. 19/17 West Virginia 89, Illinois 57 Nov. 24, 2016 • Barclays Center Brooklyn, N.Y. • NIT Season Tip-Off

Illinois 57 • 4-2

			Total	3-Ptr		Re	boun	ds							
20	Player		FG-FGA	FG-FGA	FT-FTA	Off	Def	Tot	PF	TP	Α	TO	Blk	StI	Min
43	Finke, Michael	f	5-10	2-4	1-2	3	- 1	4	2	13	1	3	0	1	27
22	Morgan, Maverick	С	1-3	0-0	0-0	1	- 1	2	2	2	0	- 1	0	0	14
01	Tate, Jaylon	g	1-5	0-0	1-2	2	4	6	2	3	4	3	0	0	23
13	Abrams, Tracy	g	2-6	0-2	0-0	0	- 1	- 1	3	4	- 1	- 1	0	0	23
21	Hill, Malcolm	g	2-8	1-5	2-4	2	2	4	2	7	0	3	0	0	28
00	Williams, D.J.		0-6	0-1	0-0	1	- 1	2	2	0	- 1	- 1	0	0	14
03	Lucas, Te'Jon		1-1	0-0	2-3	0	- 1	- 1	2	4	- 1	3	0	- 1	16
05	Coleman-Lands, Jalen		1-5	0-3	0-1	0	2	2	4	2	2	2	- 1	0	18
12	Black, Leron		2-4	0-0	2-2	2	7	9	4	6	0	3	0	0	16
23	Jordan, Aaron		1-2	1-2	1-2	0	0	0	0	4	0	0	0	0	5
33	Thorne Jr., Mike		6-6	0-0	0-1	3	4	7	1	12	0	0	0	0	16
	Team					2	0	2				4			
	Totals		22-56	4-17	9-17	16	24	40	24	57	10	24	1	2	200
	FG % 1st Half: 11-25 44.0% FG % 1st Half: 3-10 30.0%			-31 35.1 -7 14.1			22-56 4-17		9.3% 3.5%						Deadball ebounds
	FT % 1et Helf: 4-8 50.0%			.0 551			0.17		2 9%						1

West Virginia 89 • 4-0

			Total												
20	Player		FG-FGA FG-FG		FT-FTA	Off	Def	Tot	PF	TP	Α	TO	Blk	Stl	Min
11	Adrian, Nathan	f	4-7	0-0	5-8	2	6	8	2	13	3	0	0	- 1	22
23	Ahmad, Esa	f	3-6	0-0	3-7	3	2	5	1	9	2	0	0	0	20
45	Macon, Elijah	f	3-4	0-0	3-3	4	2	6	0	9	0	0	0	0	12
02	Carter, Jevon	g	4-8	2-5	0-0	0	6	6	1	10	5	2	0	6	28
12	Phillip, Tarik	g	3-9	0-2	1-2	0	2	2	2	7	0	0	0	2	23
00	Myers, Teyvon		3-9	0-0	2-4	2	0	2	2	8	- 1	0	0	- 1	20
03	Bolden, James		1-3	1-3	0-0	0	- 1	- 1	1	3	0	0	0	0	5
04	Miles Jr., Daxter		3-6	2-5	0-0	0	0	0	4	8	2	0	0	3	17
13	Long, James		0-0	0-0	0-0	0	0	0	0	0	0	- 1	0	0	5
14	Harler, Chase		0-2	0-0	0-0	0	- 1	- 1	2	0	0	0	0	- 1	6
15	West, Lamont		2-5	1-4	2-2	1	- 1	2	3	7	- 1	- 1	- 1	0	9
20	Watkins, Brandon		3-3	0-0	0-0	0	2	2	0	6	- 1	0	- 1	- 1	13
21	Routt, Logan		0-0	0-0	0-0	0	0	0	0	0	0	- 1	0	0	3
25	Bender, Maciej		2-4	0-0	0-0	3	- 1	4	0	4	0	0	0	0	8
50	Konate, Sagaba		2-6	0-0	1-4	4	0	4	1	5	0	- 1	- 1	0	9
	Team					0	- 1	- 1							
	Totals	33-72	6-19	17-30	19	25	44	19	89	15	6	3	15	200	
3	FG % 1st Half: 18-39														

als: Pat Driscoll, Brian O'Connell, Lamar Simpson nical fouls: Illinois-Abrams, Tracy, West Virginia-None

endance: 2451 16 NIT Season Tip-Off - Game 2

Score by periods	1st	2nd	Total	1	In
Illinois	29	28	57	Points	Pai
West Virginia	48	41	89	ILL WVU	30 50

Recap

It was a "Press Virginia" infomercial for West Virginia during the NIT Season Tip-Off at the Bardays Center in Brooklyn, New York.

The 19th-ranked Mountaineers smothered Illinois with their suffocating full-court pressure defense to run away with an 89-57 victory.

"It feels good to win any time," said West Virginia coach Bob Huggins of the victory, WVU's first at Barclays Center following two losses here.

Nathan Adrian hit his season average with 13 points and Jevon Carter contributed 10 in a well-balanced WVU attack that saw nine different players score at least six points.

All 11 players who got into the game for West Virginia in the first half scored as it built a 19-point halftime lead. After a Mayerick Morgan follow-up basket gave Illinois a 9-7 lead, West Virginia scored the next eight points and the used an 18-2 run to build a 25-11 lead.

Daxter Miles Jr., making his first appearance of the season, knocked down back-to-back 3s, and Brandon Watkins came off the bench to score a couple of close ones to key the run.

Miles played 17 minutes coming off the bench and finished with 8 points and two assists.

West Virginia's lead swelled to 18 on two Lamont West free throws, but a six-minute dry spell allowed the Illini to make it a single-digit game with 4:50 left in the half when Michael Finke got his 3 to go down

Miles ended the drought with a driving layup, and then WVU turned up its defensive pressure to get another quick basket on a breakaway dunk by freshman Maciej Bender.

Watkins hit a short jumper, Ahmad got another basket on a follow and West finished a strong first half by following Myers' miss just ahead of the buzzer.

It took Illinois four minutes to score to begin the second half and by that time West Virginia's lead was 31.

West Virginia's biggest lead was 39 points following a Bender follow-up basket with 4:42.

The Mountaineers finished the game shooting 45.8 percent and if not for missed free throws, the margin could have been far worse. WVU was just 17 of 30 from the charity stripe.

Illinois committed 24 turnovers and handled the basketball today like it was on fire, the Mountaineers scoring 34 points off those turnovers

Notebook

- West Virginia and Illinois met for the first time in 50 years.
- WVU picked up its first victory in the Bardays Center.

Game #5

Temple 81, No. 19/17 West Virginia 77 Nov. 25, 2016 • Barclays Center Brooklun, N.Y. • NIT Season Tip-Off

Temple 81 • 4-2


			Total	3-Ptr		Reb	ounds							
22	Player		FG-FGA	FG-FGA	FT-FTA	Off [Def Tot	PF	TP	A	TO	Blk	Stl	Min
00	Enechionyia, Obi	f	8-13	5-7	1-2	1	11 12	3	22	2	2	5	1	38
10	Williams, Mark	f	2-6	0-0	2-2	2	1 3	4	6	0	0	0	0	18
02	Moore II, Alani	g	4-10	2-5	8-8	1	2 3	0	18	3	3	- 1	2	37
03	Alston Jr., Shizz	g	2-6	0-1	4-4	0	3 3	4	8	6	2	2	3	31
04	Dingle, Daniel	9	5-9	3-5	2-4	1	4 5	3	15	3	8	- 1	-1	37
13	Rose, Quinton		4-8	0-1	4-4	0	0 0	2	12	2	4	- 1	0	26
24	Aflakpui, Ernest		0-0	0-0	0-0	2	2 4	0	0	0	0	0	0	13
	Team					3	0 3							
	Totals		25-52	10-19	21-24	10	23 33	16	81	16	19	10	7	200
	FG % 1st Half: 16-29			-23 39.				8.1%						Deadball
	FG % 1st Half: 6-9			-10 40.0				2.6%					F	tebounds
	FT % 1st Half: 7-8	87.5% 2	nd half: 14	1-16 87.	5% Ga	me: 2	1-24 8	7.5%						2

			Total	3-Ptr		Rei	boun	ds							
22	Player		FG-FGA	FG-FGA	FT-FTA	Off	Def	Tot	PF	TP	Α	ТО	Blk	Stl	Min
11	Adrian, Nathan	f	4-13	1-6	4-6	5	2	7	4	13	4	3	0	2	32
23	Ahmad, Esa	f	8-13	1-2	2-4	3	3	6	4	19	3	2	1	- 1	30
45	Macon, Elijah	f	1-3	0-0	2-2	0	3	3	0	4	- 1	- 1	0	- 1	12
02	Carter, Jevon	g	2-7	2-4	0-0	-1	3	4	4	6	2	2	0	2	24
12	Phillip, Tarik	g	4-9	2-3	3-4	2	1	3	2	13	1	0	0	0	29
00	Myers, Teyvon		7-11	1-1	0-0	- 1	0	- 1	3	15	0	3	0	0	22
04	Miles Jr., Daxter		1-4	1-3	0-1	- 1	1	2	2	3	3	- 1	0	- 1	20
15	West, Lamont		0-3	0-1	0-0	- 1	0	- 1	1	0	0	0	0	0	6
20	Watkins, Brandon		2-4	0-0	0-1	- 1	2	3	0	4	0	- 1	0	- 1	22
50	Konate, Sagaba		0-0	0-0	0-0	0	0	0	2	0	0	1	0	0	3
	Team					5	3	8	1			2			
	Totals		29-67	8-20	11-18	20	18	38	23	77	14	16	1	8	200
	FG % 1st Half: 3-11 2	27.3% 2r	nd half: 5	1-36 52.i i-9 55.i -15 60.i	6% Gar	ne:	29-67 8-20 11-18	4	3.3% 0.0% 1.1%						Deadball tebounds 2

Officials: Ed Corbett, Pat Driscoll, Lamar Simpson Fechnical fouls: Temple-None. West Virginia-TEAM.

utlendance: 3713 016 NIT Season Tip-Off Championship Game 016 NIT Season Tip-Off Most Outstanding Pla ull-Tournament Team: Malcolm Hill (UI), Dwayn

ı	Score by periods	1st	2nd	Total
ı	Temple	45	36	81
ı	West Virginia	25	52	77



Recap

West Virginia nearly overcame a 20-point first half deficit, but the Mountaineers couldn't make the critical plays down the stretch to pull out the victory.

Temple got late free throws free throws from Alani Moore III and Obi Enechionya to hold off 19th-ranked WVU 81-77 to win the NIT Season Tip-Off played at Bardays Center in Brooklyn, New York.

It looked like the Owls might run away and hide with this one, Enechionya scoring 18 of his game-high 22 points in the first half as Temple built a 45-25 halftime lead. But West Virginia (4-1) came out with much more energy at the start of the second half, trimmed Temple's lead to eight, 60-52 with 11:51 to go, and then to three, 60-57, on an Esa

Another 3, this one by Daxter Miles Jr. from NBA range, pulled WVU to within two, 62-60, and Teyvon Myers tied the game at 62 on a driving layup

Tarik Phillip gave West Virginia its first lead of the second half, 65-64, hitting the first of two free throws and Ahmad gave West Virginia a brief three-point advantage with a basket in close.

After Enechionya answered with a 3 - his first field goal of the second half - the Mountaineers turned the ball over on back-to-back possessions leading to four straight Temple free throws.

Quinton Rose and Myers traded field goals and then Daniel Dingle's layup gave Temple a four-point lead with 3:09 to go. Ahmad scored inside and was fouled on the play but he couldn't complete the traditional three-point play.

After Dingle got one of two to go down, Myers scored again to make it a one-point game. Here, Temple called timeout and Enenchionya got a good look from the left elbow, but his shot came up

Ahmad was unable to grab the rebound, Miles Jr. fouled Moore near midcourt and he knocked down both free throws with 14.1 seconds left.

Huggins used his final timeout between Moore's free throw attempts to draw up a last-second play, but the best West Virginia could get to try and tie the game was a heavily contested step-in shot by Myers that was blocked from the wing.

Enenchionya was fouled on the rebound and made the game's final point with 0.7 seconds remaining.

Temple won the game at the free throw line (21 of 24) and from behind the 3-point arc (10 of 19).

Notebook

WVU and Temple, former members of the Atlantic 10 Conference. met for the first time since the 1998 NCAA Tournament.

Game #6

No. 25/19 West Virginia 108, Manhattan 61 Nov. 28, 2016 • WVU Coliseum

Morgantown, W.Va. • NIT Season Tip-Off

Manhattan 61 + 2-4

			IUtai	3-FU		KAI	Julii	15							
22	Player		FG-FGA	FG-FGA	FT-FTA	Off	Def	Tot	PF	TP	Α	TO	Blk	Stl	Mir
04	Waterman, Zane	f	2-4	2-3	2-2	0	5	5	2	8	1	11	0	1	19
15	Ismail, Ahmed	c	2-2	0-0	0-0	1	2	3	4	4	1	- 1	0	0	12
03	Turner, Zavier	g	1-3	1-1	2-2	0	2	2	2	5	3	8	1	0	16
11	Walker Jr., Aaron	g	1-3	0-1	0-0	0	1	- 1	5	2	0	4	0	0	16
22	Capuano, Thomas	9	2-10	1-6	2-2	0	- 1	- 1	- 1	7	3	2	0	0	25
00	Council, Na'Quan		3-10	0-5	3-4	1	1	2	1	9	0	- 1	0	4	16
01	Ojo, Ak		0-1	0-0	0-0	1	1	2	2	0	0	0	2	0	7
05	Wilson, Tyler		0-3	0-1	1-2	0	2	2	3	1	2	4	0	0	23
12	Peart, Zavier		5-6	0-0	1-3	5	2	7	4	11	0	- 1	2	0	19
14	Crawford, Calvin		1-2	0-1	0-0	0	1	1	3	2	0	3	0	0	14
35	Ehrnvall, Oliver		1-3	1-3	0-0	3	0	3	1	3	0	2	0	0	11
52	Usilo, Samson		4-10	1-1	0-4	3	4	7	2	9	0	2	1	0	22
	Team					4	1	5				- 1			
	Totals		22-57	6-22	11-19	18	23	41	30	61	10	40	6	5	200
	FG % 1st Half: 9-21	42.9% 2r	nd half: 13	-36 36.	1% Ga	me: 2	22-57	3	8.6%						Deadb
	3FG % 1st Half: 2-5			17 23.			6-22		7.3%					R	ebour
	FT % 1st Half: 7-9	77.8% 2r	nd half: 4-	10 40.0	0% Ga	me: 1	11-19	5	7.9%						4

West Virginia 108 • 5-1

			Total												
22	Player		FG-FGA	FG-FGA	FT-FTA	Off	Def	Tot	PF	TP	Α	ТО	Blk	Stl	Min
11	Adrian, Nathan	f	5-11	0-1	5-5	5	2	7	0	15	5	0	0	2	23
23	Ahmad, Esa	f	7-7	1-1	4-6	0	0	0	0	19	2	2	- 1	5	18
45	Macon, Elijah	f	1-1	0-0	1-2	0	0	0	3	3	- 1	0	0	- 1	6
02	Carter, Jevon	g	1-7	1-4	3-4	- 1	3	4	- 1	6	4	0	- 1	- 1	20
12	Phillip, Tarik	g	1-4	1-3	0-0	0	2	2	0	3	2	- 1	0	2	15
00	Myers, Teyvon		1-2	1-1	3-4	- 1	2	3	0	6	2	- 1	0	0	12
03	Bolden, James		2-3	0-1	1-2	2	2	- 4	1	5	0	3	0	2	11
04	Miles Jr., Daxter		4-6	1-1	2-2	- 1	2	3	0	11	2	- 1	0	2	16
13	Long, James		3-4	2-3	2-3	0	0	0	1	10	- 1	0	0	- 1	8
14	Harler, Chase		1-4	1-2	0-1	0	- 1	- 1	0	3	2	0	0	0	12
15	West, Lamont		0-4	0-1	6-8	0	1	- 1	1	6	0	0	0	0	17
20	Watkins, Brandon		3-6	0-0	1-2	2	1	3	3	7	1	- 1	- 1	2	13
21	Routt, Logan		1-2	0-0	1-2	2	- 1	3	2	3	0	- 1	0	0	5
25	Bender, Maciej		2-5	0-0	0-0	- 1	0	- 1	- 1	4	2	0	0	0	11
50	Konate, Sagaba		3-8	0-0	1-2	- 1	3	4	4	7	0	- 1	2	0	13
	Team					3	1	4							
	Totals		35-74	8-18	30-43	19	21	40	17	108	24	11	5	18	200

FG % 1st Half: 21-43 48.8% 2nd half: 14-31 45.2% Game: 35-74 47.3% 3FG % 1st Half: 5-9 55.6% 2nd half: 3-9 33.3% Game: 8-18 44.4% FT % 1st Half: 13-20 65.0% 2nd half: 17-23 73.9% Game: 30-43 69.8%

Manhattan 27 34 61 Points Paint TA West Virginia 60 48 108 MAN 32 11 ast FG - MAN 2nd-00-15. WVU 2nd-01-22. Score lie Score lie Score lie	Score by periods	1st	2nd	Total
West Virginia 60 48 108 WVU 38 4	Manhattan	27	34	61
111 11 11 11 11 11 11 11 11 11 11 11 11	West Virginia	60	48	108
set EG - MAN 2nd-00-15 WA/I 2nd-01-22 Score for	vest virgilia	00	40	100
	ast FG - MAN 2nd-00-15 WVI I 2n	nd-01-22		

Recap

Esa Ahmad made all seven of his field goal attempts to lead 25th-ranked West Virginia with 19 points as the Mountaineers cruised to a 108-61 victory over Manhattan at the WVU Coliseum.

An announced crowd of 8,190 got to see coach Bob Huggins' entire roster for a good portion of the second half after West Virginia built a 60-27 halftime lead

"I thought we played pretty hard and we took better care of the ball for the most part," said Huggins.

The Mountaineer defense forced Manhattan into committing a record 40 turnovers, the Jaspers spreading their miscues across the

Nathan Adrian scored 15 points, Daxter Miles Jr. contributed 11 and James Long came off the bench to score 10 in just eight minutes of

"James Long he's given so much to our program," said Huggins. "He gets other guys in the gym and he's got such a great work ethic so it was great to be able to get him in a little bit in the first half and play as much as he did in the second half"

All 15 players who got into the game scored and 62 of the team's 108 points came from the bench.

Ahmad, coming off a 19-point performance to Temple, continued his strong play. He has made 15 of his last 20 field goal attempts in career-high-duplicating performances.

"He gets better all the time, we've just got pushing up those expectations and try to keep that motor running that way all the time," said Huggins. "We all know he's a talented guy and I really think he's got a great advantage in this league being a 6-foot-7 three-man because there aren't very many of them."

WVU shot 47.3 percent for the game and also hit 30 of 43 from the free throw line for 69.8 percent, an improvement over the 60.5 percent the team was shooting coming into tonight's game.

Manhattan got 11 points from Xavier Peart.

- WVU's 40 forced turnovers were the most by any Division I team since 2007.
- The previous school record for turnovers in a game was set by VMI with 36 in 2014.
- WVU had 60 or more points in the first half for the 12th time in school history. It is the first time WVU has scored 60 or more points in the first half in two games in the same season.
- Manhattan is now 0-3 in the WVU Coliseum.









2016-17 Mountaineer Basketball West Virginia Combined Team Statistics (as of Dec 01, 2016) All games



RECORD:	OVERALL	HOME	AWAY	NEUTRAL
ALL GAMES	5-1	4-0	0-0	1-1
CONFERENCE	0-0	0-0	0-0	0-0
NON-CONFERENCE	5-1	4-0	0-0	1-1

					Total		3-Poii	nt	F-Thro	W		Rebou	nds									
##	Player	gp-gs	min	avg	fg-fga	fg%	3fg-fga	3fg%	ft-fta	ft%	off	def	tot	avg	pf	dq	a	to	blk	stl	pts	avg
11	Adrian, Nathan	6-6	154	25.7	27-61	.443	6-19	.316	21-28	.750	23	23	46	7.7	11	0	25	5	0	7	81	13.5
23	Ahmad, Esa	6-6	133	22.2	30-55	.545	3-9	.333	16-26	.615	12	15	27	4.5	9	0	14	9	2	9	79	13.2
00	Myers, Teyvon	6-0	106	17.7	23-44	.523	5-8	.625	9-14	.643	5	9	14	2.3	8	0	7	5	0	4	60	10.0
02	Carter, Jevon	6-6	157	26.2	20-51	.392	10-30	.333	4-6	.667	2	18	20	3.3	10	0	24	8	3	18	54	9.0
12	Phillip, Tarik	6-6	130	21.7	18-37	.486	5-13	.385	10-16	.625	3	17	20	3.3	10	0	12	6	0	8	51	8.5
15	West, Lamont	6-0	73	12.2	14-35	.400	4-14	.286	13-16	.813	7	8	15	2.5	13	0	6	2	2	3	45	7.5
04	Miles Jr., Daxter	3-0	53	17.7	8-16	.500	4-9	.444	2-3	.667	2	3	5	1.7	6	0	7	2	0	6	22	7.3
20	Watkins, Brandon	5-0	73	14.6	16-27	.593	0-0	.000	2-8	.250	10	13	23	4.6	5	0	3	3	4	7	34	6.8
50	Konate, Sagaba	6-1	72	12.0	13-29	.448	0-0	.000	7-14	.500	10	11	21	3.5	11	0	2	7	9	4	33	5.5
45	Macon, Elijah	5-5	58	11.6	9-14	.643	0-0	.000	9-13	.692	6	7	13	2.6	7	0	4	3	3	3	27	5.4
03	Bolden, James	5-0	46	9.2	9-18	.500	6-14	.429	1-2	.500	3	7	10	2.0	4	0	3	5	0	2	25	5.0
25	Bender, Maciej	5-0	48	9.6	8-15	.533	1-2	.500	3-6	.500	6	2	8	1.6	7	0	3	2	2	1	20	4.0
13	Long, James	5-0	31	6.2	5-10	.500	4-7	.571	2-3	.667	0	0	0	0.0	4	0	3	2	0	6	16	3.2
14	Harler, Chase	5-0	51	10.2	5-16	.313	4-7	.571	2-5	.400	0	5	5	1.0	7	0	5	3	0	4	16	3.2
21	Routt, Logan	4-0	15	3.8	2-3	.667	0-0	.000	1-2	.500	3	2	5	1.3	6	0	0	2	1	0	5	1.3
	Team										13	7	20		1			3				
	Total	6	1200		207-431	.480	52-132	.394	102-162	.630	105	147	252	42.0	119	0	118	67	26	82	568	94.7
	Opponents	6	1200		124-319	.389	36-116	.310	81-119	.681	72	146	218	36.3	131	3	67	164	28	29	365	60.8

TEAM STATISTICS	WVU	OPP
SCORING	568	365
Points per game	94.7	60.8
Scoring margin	+33.8	-
FIELD ĞOALŠ-ATT	207-431	124-319
Field goal pct	.480	.389
3 POINT FG-ATT	52-132	36-116
3-point FG pct	.394	.310
3-pt FG made per game	8.7	6.0
FREE THROWS-ATT	102-162	81-119
Free throw pct	.630	.681
F-Throws made per game	17.0	13.5
REBOUNDS	252	218
Rebounds per game	42.0	36.3
Rebounding margin	+5.7	-
ASSISTS	118	67
Assists per game	19.7	11.2
TURNOVERS	67	164
Turnovers per game	11.2	27.3
Turnover margin	+16.2	-
Assist/turnover ratio	1.8	0.4
STEALS	82	29
Steals per game	13.7	4.8
BLOCKS	26	28
Blocks per game	4.3	4.7
ATTENDANCE	35349	6164
Home games-Avg/Game	4-8837	0-0
Neutral site-Avg/Game	-	2-3082

Score by Periods	1st	2nd	Totals
West Virginia	286	282	568
Opponents	173	192	365

	Date	Opponent		Score	Att.
	11/11/16	MOUNT ST. MARY'S	W	87-59	10510
	11/14/16	MISSISSIPPI VALLEY STATE	W	107-66	7807
+	11/20/16	NEW HAMPSHIRE	W	100-41	8842
^	11/24/16	vs Illinois	W	89-57	2451
^	11/25/16	vs Temple	L	77-81	3713
+	11/28/16	MANHATTAN	W	108-61	8190

⁺ NIT Season Tip-Off, Morgantown, W.Va. ^ NIT Season Tip-Off, Brooklyn, N.Y. * = Conference game



2016-17 Mountaineer Basketball West Virginia Team Game-by-Game (as of Dec 01, 2016) All games



TEAM STATISTICS

				Total		3-Point	ers	Free thr	ows		Rebou	nds								
Opponent	Date	Score		fg-fga	pct	3fg-fga	pct	ft-fta	pct	off	def	tot	avg	pf	a	t/o	blk	stl	pts	avg
MOUNT ST. MARY'S	11/11/16	87-59	W	32-67	.478	6-18	.333	17-29	.586	19	26	45	45.0	21	12	13	7	6	87	87.0
MISSISSIPPI VALLEY STA	11/14/16	107-66	W	41-83	.494	9-25	.360	16-22	.727	18	31	49	47.0	23	29	10	6	16	107	97.0
NEW HAMPSHIRE	11/20/16	100-41	W	37-68	.544	15-32	.469	11-20	.550	10	26	36	43.3	16	24	11	4	19	100	98.0
vs Illinois	11/24/16	89-57	W	33-72	.458	6-19	.316	17-30	.567	19	25	44	43.5	19	15	6	3	15	89	95.8
vs Temple	11/25/16	77-81	L	29-67	.433	8-20	.400	11-18	.611	20	18	38	42.4	23	14	16	1	8	77	92.0
MANHATTAN	11/28/16	108-61	W	35-74	.473	8-18	.444	30-43	.698	19	21	40	42.0	17	24	11	5	18	108	94.7
West Virginia		568		207-431	.480	52-132	.394	102-162	.630	105	147	252	42.0	119	118	67	26	82	568	94.7
Opponents		365		124-319	.389	36-116	.310	81-119	.681	72	146	218	36.3	131	67	164	28	29	365	60.8

Games played: 6 Points/game: 94.7 FG Pct: 48.0 3FG Pct: 39.4 FT Pct: 63.0 Rebounds/game: 42.0 Assists/game: 19.7 Turnovers/game: 11.2 Assist/turnover ratio: 1.8 Steals/game: 13.7

Blocks/game: 4.3



2016-17 Mountaineer Basketball West Virginia Opponent Game-by-Game (as of Dec 01, 2016) All games



OPPONENT STATISTICS

				Tota	ı	3-Point	ers	Free thr	ows		Rebou	ınds								
Opponent	Date	Score		fg-fga	pct	3fg-fga	pct	ft-fta	pct	off	def	tot	avg	pf	a	t/o	blk	stl	pts	avg
MOUNT ST. MARY'S	11/11/16	87-59	W	19-54	.352	7-24	.292	14-20	.700	11	21	32	32.0	25	10	21	5	6	59	59.0
MISSISSIPPI VALLEY STA	11/14/16	107-66	W	22-54	.407	5-13	.385	17-27	.630	9	27	36	34.0	18	13	26	4	5	66	62.5
NEW HAMPSHIRE	11/20/16	100-41	W	14-46	.304	4-21	.190	9-12	.750	8	28	36	34.7	18	8	34	2	4	41	55.3
vs Illinois	11/24/16	89-57	W	22-56	.393	4-17	.235	9-17	.529	16	24	40	36.0	24	10	24	1	2	57	55.8
vs Temple	11/25/16	77-81	L	25-52	.481	10-19	.526	21-24	.875	10	23	33	35.4	16	16	19	10	7	81	60.8
MANHATTAN	11/28/16	108-61	W	22-57	.386	6-22	.273	11-19	.579	18	23	41	36.3	30	10	40	6	5	61	60.8
Opponents		365		124-319	.389	36-116	.310	81-119	.681	72	146	218	36.3	131	67	164	28	29	365	60.8
West Virginia		568		207-431	.480	52-132	.394	102-162	.630	105	147	252	42.0	119	118	67	26	82	568	94.7

Games played: 6 Points/game: 60.8 FG Pct: 38.9 3FG Pct: 31.0 FT Pct: 68.1 Rebounds/game: 36.3 Assists/game: 11.2 Turnovers/game: 27.3 Assist/turnover ratio: 0.4 Steals/game: 4.8

Steals/game: 4.8 Blocks/game: 4.7



2016-17 Mountaineer Basketball West Virginia Points-Rebounds-Assists (as of Dec 01, 2016) All games



			00	02	03	04	11	12	13
Opponent	Date	Score	MYERS,TEYV	CARTER,JEV	BOLDEN,JAM	MILES JR.,	ADRIAN,NAT	PHILLIP,TA	LONG, JAMES
MOUNT ST. MARY'S	11/11/16	87-59 w	ı 8-1-1	10-2-2	6-2-0	DNP	13-3-3	9-3-2	0-0-0
MISSISSIPPI VALLEY ST	ΓΑΤ 11/14/16	107-66 w	12-4-1	10-1-8	5-3-1	DNP	15-14-6	9-5-3	0-0-0
NEW HAMPSHIRE	11/20/16	100-41 w	11-3-2	12-3-3	6-0-2	DNP	12-7-4	10-5-4	6-0-2
vs Illinois	11/24/16	89-57 w	8-2-1	10-6-5	3-1-0	8-0-2	13-8-3	7-2-0	0-0-0
vs Temple	11/25/16	77-81 เ	15-1-0	6-4-2	DNP	3-2-3	13-7-4	13-3-1	DNP
MANHATTAN	11/28/16	108-61 w	6-3-2	6-4-4	5-4-0	11-3-2	15-7-5	3-2-2	10-0-1

			14	15	20	21	23	25	45
Opponent	Date	Score	HARLER,CHA	WEST,LAMON	WATKINS,BR	ROUTT,LOGA	AHMAD,ESA	BENDER,MAC	MACON,ELIJ
MOUNT ST. MARY'S	11/11/16	87-59 v	v 1-2-0	7-8-0	9-8-1	DNP	8-3-2	0-1-0	5-3-1
MISSISSIPPI VALLEY STAT	Γ 11/14/16	107-66 v	v 3-0-1	12-1-2	8-7-0	0-0-0	10-5-3	9-1-1	6-1-1
NEW HAMPSHIRE	11/20/16	100-41 v	v 9-1-2	13-2-3	DNP	2-2-0	14-8-2	3-1-0	DNP
vs Illinois	11/24/16	89-57 v	v 0-1-0	7-2-1	6-2-1	0-0-0	9-5-2	4-4-0	9-6-0
vs Temple	11/25/16	77-81	L DNP	0-1-0	4-3-0	DNP	19-6-3	DNP	4-3-1
MANHATTAN	11/28/16	108-61 v	v 3-1-2	6-1-0	7-3-1	3-3-0	19-0-2	4-1-2	3-0-1

50

Opponent	Date	Score		KONATE,SAG
MOUNT ST. MARY'S	11/11/16	87-59	W	11-6-0
MISSISSIPPI VALLEY STAT	11/14/16	107-66	W	8-5-2
NEW HAMPSHIRE	11/20/16	100-41	W	2-2-0
vs Illinois	11/24/16	89-57	W	5-4-0
vs Temple	11/25/16	77-81	L	0-0-0
MANHATTAN	11/28/16	108-61	W	7-4-0