

BASKETBALL

WVU ATHLETIC COMMUNICATIONS
PO Box 877 | Morgantown, WV 26507-0877
304.293.2821

Texas Tech

Red Raiders (11-2, 0-1)

WWWUSPCRTS.com

2016-17 Schedule/Results

		04410,11	
Date	Opponent	Television	Time/Results
NII	Mount St. Mary's	ROOT SPORTS	W/87-59
N14	Mississippi Valley State	ROOT SPORTS	W/107-66
N20	New Hampshire &	ROOT SPORTS	W/100-41
N24	vs. Illinois ^	ESPNU	W/89-57
N25	vs. Temple ^	ESPN2	L/77-81
N28	Manhattan &	ROOT SPORTS	W/108-61
D3	at Virginia	ESPNU	W/66-57
D7	vs. Western Carolina #	ROOT SPORTS	W/90-37
D10	VMI	ROOT SPORTS	W/90-55
D17	UMKC	ROOT SPORTS	W/112-67
D20	Radford	Nextar	W/84-57
D23	Northern Kentucky	ROOT SPORTS	W/92-61
D30	at Oklahoma State *	ESPN2	W/92-75
J3	at Texas Tech *	ESPNEWS	9:15 p.m.
J7	TCU *	ESPNU	1:00 p.m.
J10	Baylor *	ESPN2	7:00 p.m.
J14	at Texas *	ESPN2	4:00 p.m.
J18	Oklahoma *	ESPN2	7:00 p.m.
J21	at Kansas State *	ESPN2	6:00 p.m.
J24	Kansas *	ESPN2	7:00 p.m.
J28	Texas A&M \$	ESPN	Noon
J31	at Iowa State *	ESPN2	9:00 p.m.
F4	Oklahoma State *	ESPNU	5:00 p.m.
F8	at Oklahoma *	ESPN2	9:00 p.m.
FII	Kansas State *	ESPN or ESPN2	Noon
F13	at Kansas *	ESPN	9:00 p.m.
F18	Texas Tech *	ESPN or ESPN2	2:00 p.m.
F20	Texas *	ESPN	9:00 p.m.
F25	at TCU *	ESPN or ESPN2	Noon/2:00 p.m.
F27	at Baylor *	ESPNU	7:00 p.m.
М3	lowa State *	ESPN2	7:00 p.m.
M8-11	Phillips 66 Big 12 Champ.	ESPN/ESPN2/ESPN	IU TBA

- & NIT Season Tip-Off, Morgantown, W.Va.
- NIT Season Tip-Off, Bardays Center, Brooklyn, N.Y.
- # Charleston, W.Va.
- s SEC/Big Challenge
- * Big 12 Conference game
- All Times Eastern

WVU Athletic Communications

Asst. Athletic Director/Cor	mmunicationsBryan Messerly
Email	bryan.messerly@mail.wvu.edu
Phone	304-293-2821
Twitter	@wvusidmess/@wvuhoops
Web	WVUsports.com

Follow the Mountaineers on ... ****Com













Game 14 - Texas Tech

DATE: Tuesday, January 3, 2017

LOCATION: United Supermarkets Arena (15,098) in Lubbock, Texas TIPOFF: 9:15 p.m. ET

SERIES: West Virginia leads 9-1

TV: ESPNEWS (David Saltzman and Stephen Howard)
RADIO: Mountaineer Sports Network from IMG (Tony Caridi & Jay Jacobs)

OFFICIALS: Announced on game day



No. 7/7 West Virginia Mountaineers (12-1, 1-0)

No. 7 West Virginia Continues Road Swing at Texas Tech

- This is the fourth year in a row WVU has opened league play with two straight road games. WVU has started with at
 least a 2-0 league record the last three years, including a 4-0 start to league play last season.
- WVU has started 12-1 for the third consecutive year. Last year's team started 15-1 and the 2015 team started 14-1.
- Last season, WVU won 13 Big 12 games and 11 two years ago. WVU is 25-12 in the Big 12 in the last two-plus seasons.
- WVU is 11-5 all-time in games played in Texas. All 16 of those games have been since WVU joined the Big 12 in 2012.
- Bob Huggins became the 10th NCAA Division I head coach to win 800 games on Dec. 17 against UMKC.
- Bob Huggins is in 10th place all-time on the NCAA Division I winningest coaches list. His record now stands at 803-322 in his 35th season as a head coach. Huggins trails Rollie Massimino and Eddie Sutton by three wins.
- Huggins is the third-winningest active Division I coach behind Mike Krzyzewski and Jim Boeheim.
- West Virginia is 147-32 in its last 179 games against unranked teams, including 77 of its last 86 at the Coliseum.
- Bob Huggins has posted 39 conference road victories in 10 seasons at WVU, including a win at Oklahoma State on Dec.
 30, six Big 12 road wins last season and four Big 12 road wins two years ago.
- West Virginia is 94-69 under Bob Huggins in conference regular season games.
- Bob Huggins is 50-39 in Big 12 Conference games. He is 40-33 at WVU, and was 10-6 at Kansas State in 2006-07.
- Bob Huggins has won 102 out of his 213 games at WVU away from home.
- WVU's win at No. 6 Virginia was its first over a Top 10 team in a true non-conference road game since winning at No. 5 Kentucky on Dec. 20, 1957.
- WVU leads the country in scoring margin (32.3), turnover margin (15.2), turnovers forced (25.6) and steals (13.5). WVU ranks
 fourth in offensive rebounds (16.0), fifth in scoring offense (91.8), fifth in assists (18.9) and 11th in scoring defense (59.5).
- Jevon Carter leads the Big 12 Conference in steals, while Nathan Adrian ranks second in offensive rebounds.
- The Mountaineers forced a school record 40 turnovers against Manhattan on Nov. 28.
- All but one Mountaineer opponent has had at least 19 miscues this year, including three with more than 30. WVU has
 had 15 or more steals seven times in 2016-17.
- The Mountaineers are forcing their opponents to turn it over on 33.3 percent of their possessions, tops in the country.
- WVU is holding its opponents to 0.77 points per possession, tops in the country.
- WVU has forced more turnovers (334) than its opponents have made field goals (263).
- WVU has taken 196 more shots than its opponents this season 868 to 672.
- WVU's bench has scored 30 or more in 31 of the last 40 games. This year's team is averaging 42.4 points from the bench.
- The Mountaineers' bench scored 62 points against Manhattan on Nov. 28.
- WVU has shot 43 percent or higher in every game this season, including four games of 50 percent or higher.
- West Virginia made its 27th appearance in the NCAA Championship last season, dating back to 1955.
- WVU finished in second place in the Big 12 Conference regular season and postseason tournament.
- Last season, WVU made its seventh NCAA apperance in the last nine years and ninth appearance in the last 12 seasons.
- WVU has made 12 postseason appearances in the last 13 years, including the NCAA Final Four in 2010.
- The Mountaineers have been ranked 69 weeks in the AP poll under Bob Huggins, including 26 weeks in the AP Top 10. Huggins has had WVU ranked more weeks than any other coach in school history. Fred Schaus (1954-60) had WVU ranked for 60 weeks during his career.
- Dating back to last year, WVU has been ranked for 25 consecutive weeks in the AP poll and 42 of the last 45 weeks in
 the AP rankings. WVU has been ranked 45 consecutive weeks in the USA Today Coaches poll.
- The Mountaineers have won 52 of their last 53 games when holding opponents to 69 points or less.
- West Virginia has made at least one 3-point field goal in 571 consecutive games.
- West Virginia has allowed its opponent to shoot 50 percent or better only 54 times under Bob Huggins (324 games).
- WVU is 173-30 under Huggins when holding opponents to 69 points or less. WVU has won 62 of its last 64 and 118 of
 its last 129 games when holding opponents under 69 points.
- West Virginia is 59-3 under Bob Huggins when shooting 50 percent or better from the field.
- West Virginia is 166-27 under Bob Huggins when leading at halftime.
- West Virginia is 174-16 under Bob Huggins when leading by 10 or more points in a game.
- West Virginia is 148-10 under Bob Huggins when posting a higher shooting percentage than its opponent.
- The Mountaineers are 157-27 under Bob Huggins when scoring 70 or more points in a game.
- West Virginia is 156-36 under Bob Huggins when outrebounding its opponent.
 WVU is 20-11 all-time on Jan. 3 and 498-319 all-time in the month of January.

By The Numbers

Bob Huggins

- Huggins is WVU's 21st head basketball coach.
- Huggins is a Morgantown native and a 1977 graduate of West Virginia University.
- Huggins has won 803 games in 35 seasons as a head coach.
- Huggins ranks third in total victories among active Division I head coaches.
- Huggins ranks 10th among the NCAA's all-time winningest coaches.
- Huggins' teams have participated in postseason play in 30 of 34 seasons, including 22 NCAA Tournaments.
- His squads have won 20 or more games in all but seven of his 34 campaigns, including 30 or more twice.
- Huggins averages 23.3 victories a season.
- Huggins has made two NCAA Final Fours and four NCAA Elite Eight appearances.
- Huggins has been named national coach of the year six
- Huggins' teams have finished in the Top 10 final rankings nine times.
- Huggins has coached 12 All-Americans and 64 allconference selections.
- Huggins has coached 18 NBA draft picks, including six first round selections and four lottery picks.
- Huggins has won 13 conference regular season titles.
- Huggins has won 10 conference tournament titles.

Year

1977-78

1978-79

1979-80

1980-81

1981-82

1982-83

1983-84

1984-85

1985-86

1986-87

1987-88

1988-89

1989-90

1990-91

1991-92

1992-93

1993-94

1994-95

1995-96

1996-97

1997-98

1998-99

1999-00

2000-01

2001-02

2002-03

2003-04

2004-05

2006-07

2007-08

2008-09

2009-10

2010-11

2011-12

2012-13

2013-14

2014-15

2015-16

2016-17

Overall

School

UCF

West Virginia

Ohio State (NIT)

Walsh College

Akron (NCAA)

Akron (NIT)

Akron (NIT)

Cincinnati (NIT)

Cincinnati (NIT)

Cincinnati (NCAA)

Kansas State (NIT)

West Virginia (NCAA)

West Virginia (NIT)

West Virginia (NCAA)

West Virginia (NCAA)

West Virginia

West Virginia

35th Season

Akron

Ohio State (NCAA)

Walsh College (NAIA)

Walsh College (NAIA)

Huggins has led West Virginia to seven NCAA Tournament

Year-Bv-Year

Grad. Assistant

Assistant Coach

Assistant Coach

Head Coach

Assistant Coach

Record

12-16

19-12

21-8

14-16

23-9

34-1

15-13

12-14

22-8

21-9

21-7

21-8

20-14

18-12

29-5

27-5

22-10

23-11

28-5

26-8

27-6

27-6

29-4

25-10

31-4

17-12

25-7

25-8

23-12

26-11

23-12

31-7

21-12

19-14

13-19

17-16

25-10

26-9

12-1

803-322

- 2 Appearances in the NCAA Final Four (1992, 2010)
- 3 Times earning the Ray Meyer Award as the Conference USA Coach of the Year (1997-98, 1998-99, 1999-00); also named the Conference USA Coach of the Decade
- 4 Appearances in the NCAA Elite Eight (1992, 1993, 1996, 2010)
- **5** Conference Players of the Year (Danny Fortson 1996 and 1997; Kenyon Martin 2000; Steve Logan 2001 and 2002)
- **6** Times named National Coach of the Year (1991-92 Hoop Scoop, 1992-93 Playboy, 1997-98 Basketball Times, 1999-2000 The Sporting News, 2001-02 ESPN.com, 2014-15 Jim Phelan Award)
- **7** Number of NCAA appearances at West Virginia (2008, 2009, 2010, 2011, 2012, 2015, 2016)
- 9 Top-10 final poll rankings
- 10 Conference tournament titles
- 12 Number of All-Americans in coaching tenure (Bobby Brannan 1998, Da'Sean Butler 2010, Danny Fortson 1995-1997, DerMarr Johnson 2000, Kevin Jones 2012, Steve Logan 2001-2002, Kenyon Martin 1999-2000, Pete Mickeal 2010, Ruben Patterson 1998, Juwan Staten 2015, Nick Van Exel 1993, Dontonio Wingfield - 1994)
- 13 Conference regular season titles
- 14 Consecutive NCAA Tournament appearances at Cincinnati
- 18 NBA Draft picks, including six first round selections and four lottery picks (Marcel Boyce 1987; Corie Blount and Nick Van Exel 1993; Dontonio Wingfield 1994; Danny Fortson 1997; Ruben Patterson 1998; Melvin Levett 1999; Kenyon Martin, Dermarr Johnson and Pete Mickeal 2000; Kenny Satterfield 2001; Steve Logan 2002; Jason Maxiell 2005; James White 2006; Joe Alexander 2008; Bill Walker 2008; Da Sean Butler and Devin Ebanks 2010)
- 22 NCAA Tournament appearances
- 27 Number of 20-win seasons in his 34 years as a head coach, including 16 seasons of 25 wins or more
- 30 Postseason appearances; 22 NCAA appearances, six NIT appearances (two at Akron; two at Cincinnati; one at Kansas State; one at West Virginia) and two NAIA
- 64 All-Conference selections in Division I (43 at Cincinnati; three at Akron; two at Kansas State; 16 at West Virginia)

WINNINGEST ALL-TIME DIVISION I MEN'S BASKETBALL COACHES

 , ,,	SILLI DALL COACHES	
	Coach	Wins
1.	Mike Krzyzewski	1,055
2.	Bob Knight	902
3.	Jim Boeheim	891
4.	Dean Smith	879
5.	Adolph Rupp	876
6.	Jim Calhoun	873
7.	Jim Phelan	830
8.	Eddie Sutton	806
8.	Rollie Massimino	806
10.	Bob Huggins	803
11.	Roy Williams	793
12.	Lefty Driesell	786
13.	Lute Olson	780
14.	Lou Henson	779
15.	Ed Diddle	759
16.	Rick Pitino	757
17.	Henry Iba	755
18.	Bo Ryan	747
19.	Phog Allen	746
20.	John Chaney	741

Milestone Wins

1 - at Obarlin (11/22/90)	91-59
1 - at Oberlin (11/22/80)	65-56
50 - vs. Mercyhurst (1/6/83)	79-69
100 - vs. Tennessee Tech (2/10/86)	
150 - vs. Stephen F. Austin (12/3/88)	102-77
200 - vs. Xavier (1/30/91)	69-56
250 - vs. DePaul (1/30/93)	80-54
300 - at Dayton (1/26/95)	81-60
350 - vs. DePaul (2/1/97)	90-53
400 - vs. UNC Wilmington (12/30/98)	81-52
450 - vs. Youngstown State (12/20/00)	74-65
500 - vs. Boston University (3/15/02)	90-52
550 - vs. Jackson State (12/20/04)	95-43
600 - at Canisius (12/22/07)	77-54
650 - vs. Marguette (12/29/09)	63-62
700 - vs. Missouri State (12/22/11)	70-68
750 - vs. NC State (12/20/14)	83-69
800 - vs. UMKC (12/17/16)	112-67

By School

School	Tenure	Won	Lost	Pct.
Walsh	3 years	71	26	.732
Akron	5 years	97	46	.678
Cincinnati	16 years	399	127	.759
Kansas State	1 year	23	12	.657
West Virginia	10 years	213	111	.657

Coaching Honors

2014-15 Season

Big 12 Coach of the Year

National Coach of the Year (Jim Phelan Award) West Virginia State Sportswriters Coach of the Year NABC District 8 Coach of the Year

2009-10 Season

West Virginia State Sportswriters Coach of the Year Big East Tournament Champions

2008-09 Season

West Virginia State Sportswriters Coach of the Year 2007-08 Season

West Virginia State Sportswriters Coach of the Year **2006-07 Season**

USBWA District VI Coach of the Year

Big 12 Coach of the Year by the Kansas City Star

2004-05 Season

Conference USA Coach of the Decade

2003-04 Season

Conference USA Regular Season Champions Conference USA Tournament Champions

2001-02 Season

Conference USA Regular Season Champions Conference USA Tournament Champions

National Coach of the Year (ESPN.com) 2000-01 Season

Conference USA Regular Season Champions

1999-00 Season

Conference USA Regular Season Champions Conference USA Coach of the Year Ohio College Coach of the Year

National Coach of the Year (The Sporting News) 1998-99 Season

Conference USA Regular Season Champions Conference USA Coach of the Year

1997-98 Season

Conference USA Regular Season Champions Conference USA Tournament Champions Conference USA Coach of the Year

National Coach of the Year (Basketball Times) 1996-97 Season

Conference USA Regular Season Champions

1995-96 Season

Conference USA Regular Season Champions Conference USA Tournament Champions Mideast Coach of the Year (Basketball Times) Ohio College Coach of the Year

1994-95 Season

Great Midwest Tournament Champions

1993-94 Season

Great Midwest Tournament Champions

1992-93 Season

Great Midwest Conference Season Champions **Great Midwest Tournament Champions** Great Midwest Conference Coach of the Year National Coach of the Year (Playboy)

1991-92 Season

Great Midwest Conference Season Champions Great Midwest Tournament Champions Great Midwest Conference Coach of the Year District 4 Coach of the Year (USBWA) Ohio College Coach of the Year

Midwest Coach of the Year (Basketball Times) National Co-Coach of the Year (Hoop Scoop)

1989-90 Season

Metro Conference Coach of the Year

1985-86 Season

Ohio Valley Conference Champions Ohio Valley Coach of the Year

1984-85 Śeason

Ohio Valley Coach of the Year 1982-83 Season

Mid-Ohio Conference Champions

NAIA District Champions Mid-Ohio Conference Coach of the Year NAIA District 22, NAIA Area 6 Coach of the Year

1981-82 Season

Mid-Ohio Conference Champions Mid-Ohio Conference Coach of the Year NAIA District 22 Coach of the Year











Probable Mountaineer Starters

No.	Name	Pos.	Ht.	Wt.	CI.	Statistics	Notes
11	Nathan Adrian	F	6-9	235	Sr.	10.4 ppg, 6.4 rpg	Ranks 21st in NCAA in assist-to-turnover ratio
23	Esa Ahmad	F	6-8	225	So.	12.6 rpg, 4.8 rpg	Has started every game he has played in
20	Brandon Watkins	F	6-9	225	Sr.	7.6 ppg, 4.7 rpg	Shooting 64.4 percent from the field
2	Jevon Carter	G	6-2	200	Jr.	10.2 ppg, 3.4 rpg	Ranks third in the country in steals per game (3.1)
4	Daxter Miles Jr.	G	6-3	200	Jr.	10.7 ppg, 1.6 rpg	Season-high 22 points at Oklahoma State

Mountainears Off The Reach

mountaineers off the benth											
	No.	Name	Pos.	Ht.	Wt.	CI.	Statistics	Notes			
	0	Teyvon Myers	G	6-2	185	Sr.	8.7 ppg, 1.5 rpg	Caree			
	12	Tarik Phillip	G	6-3	195	Sr.	8.4 ppg, 3.0 rpg	Had 9			
	15	Lamont West	F	6-8	215	r-Fr.	6.9 ppg, 2.2 rpg	Shot 3			
	45	Elijah Macon	F	6-9	240	Jr.	5.4 ppg, 3.2 rpg	Day-to			
	50	Sagaba Konate	F	6-8	250	Fr.	5.0 ppg, 2.6 rpg	Penns			
	3	James Bolden	G	6-0	160	r-Fr.	4.3 ppg, 1.4 rpg	Retur			
	25	Maciej Bender	F	6-10	240	Fr.	3.0 ppg, 1.9 rpg	Playe			
	14	Chase Harler	G	6-3	200	Fr.	2.3 ppg, 0.6 rpg	Two-t			
	13	James Long	G	5-11	180	Sr.	2.2 ppg, 0.3 rpg	Caree			
	21	Logan Routt	F	6-11	250	r-Fr.	1.1 ppg, 1.2 rpg	Had f			

er-high 15 points vs. Temple 98 assists and 53 steals off bench last year 3-of-3 from 3 at Oklahoma State to-day with a right knee injury nsylvania Class A State Player of the Year rning from ACL injury ed for Poland in U20 European Champ. time W.Va. State Player of the Year er best 10 points against Manhattan four points against UMKC

Probable Texas Tech Starters

No.	Name	Pos.	Ht.	Wt.	CI.	Statistics
11	Zach Smith	F	6-8	220	Jr.	11.8 ppg, 8.0 rpg
21	Anthony Livingston	ı F	6-8	220	Sr.	13.0 ppg, 5.0 rpg
2	Devon Thomas	G	6-0	175	Sr.	5.1 ppg, 3.3 rpg
5	Justin Gray	G	6-6	210	Jr.	9.7 ppg, 6.3 rpg
12	Keenan Evans	G	6-3	185	Jr.	13.5 ppg, 2.9 rpg

Scouting Texas Tech

- Texas Tech is 11-2 overall and 0-1 in the Big 12 Conference following a 63-56 loss at lowa State on Friday.
- The Red Raiders had won eight in a row prior to the game at lowa State.
- Texas Tech is 9-0 at United Supermarkets Arena this season.
- Chris Beard is in his first season at Texas Tech. He is 182-52 in his eighth season as a head coach.

Series Record Against Texas Tech

- This will be the 11th meeting between West Virginia and Texas Tech with WVU leading 9-1.
- The Mountaineers have won the last six meetings, including an 80-76 win at Tech and 90-68 in Morgantown last year.
- The first meeting took place in the NCAA Sweet 16 on March 24, 2005 in Albuquerque, N.M. The Mountaineers defeated the Red Raiders, 65-60. WVU then narrowly lost in overtime to Louisville two days later for a spot in the Final Four.
- WVU is 8-O against Texas Tech in Big 12 regular season games. WVU is 4-O against Tech in Lubbock.
- Texas Tech's lone win in the series was a 71-69 decision in the 2013 Phillips 66 Big 12 Championship opening round.
- Bob Huggins is 9-2 against Texas Tech: 8-1 at West Virginia and 1-1 while he was at Kansas State.

WVU Basketball Tradition

- This is the 108th season and 114th year overall for West Virginia basketball, which began in 1903.
- The Mountaineers own a 1,714-1,060 all-time record in intercollegiate basketball competition, ranking the Mountaineers 23rd in wins among all Division I schools.
- WVU has earned 27 NCAA berths and 16 NIT trips since 1941, and has finished in the Top 25 19 times, including an amazing nine straight years from 1955-63.
- In the past 12 years, WVU has reached the NCAA Sweet 16 in 2015, NIT First Round in 2014, NCAA Second Round in 2012, NCAA Third Round in 2011, the NCAA Final Four in 2010, made the NCAA Tournament in 2009, reached the NCAA Sweet 16 in 2008, won the NIT in 2007, reached the NCAA Sweet 16 in 2006 and made it to the NCAA Elite Eight in 2005.
- In 1958, the Mountaineers finished the regular season ranked No. 1 in both polls and in 1959, West Virginia, led by All-America guard Jerry West, lost in the NCAA finals to California.
- West Virginia has had 11 first team All-Americans, headlined by West, who went on to become one of basketball's all-time greats with the NBA's Los Angeles Lakers.
- Most recently, Juwan Staten was named to the Lute Olson All-America team in 2015, Da'Sean Butler earned All-America first team honors in 2010 by John Wooden and Basketball Times and Kevin Jones earned All-America first team honors in 2012 by John Wooden.
- · Besides West, some of basketball's biggest names have been affiliated with the Old Gold & Blue, including former Lakers coach and general manager Fred Schaus, former NBA President of Basketball Operations Rod Thorn and former Utah Jazz broadcaster and NBA Hall of Famer "Hot Rod" Hundley.
- West Virginia has played in four different home venues: the ROTC Armory (1903-15), The Ark (1916-27), Stansbury Hall (1928-69) and the WVU Coliseum (1970-present). When the WVU Coliseum was closed due to asbestos removal during the 1999-2000 season, WVU played home games in Charleston, Wheeling and Fairmont.

When West Virginia ...

Plays a home game: 8-0 Plays a road game: 2-0 Plays a game at a neutral site: 2-1 Plays a Big 12 game: 1-0 Plays a non-conference game: 11-1

Plays on Sunday: 1-0 Plays on Monday: 2-0 Plays on Tuesday: 1-0 Plays on Wednesday: 1-0 Plays on Thursday: 1-0 Plays on Friday: 3-1 Plays on Saturday: 3-0

Wears white uniforms: 8-1 Wears blue uniforms: 2-0 Wears gold uniforms: 2-0 Wears black uniforms: 0-0

Wins the tipoff: 8-1 Is ahead at halftime: 11-0 Is behind at halftime: 1-1 Is tied at halftime: 0-0 Plays an overtime game: 0-0 Leads by 10 or more points: 11-0 Trails by 10 or more points: 1-1 Leads entering the final minute: 12-0 Is behind entering the final minute: 0-1 Is tied entering the final minute: 0-0

Shoots 50% or better from the field: 4-0 Shoots less than 50% from the field: 8-1 Allows the opponent to shoot 50% or better: 0-0 Holds the opponent to less than 50%: 12-1 Outshoots the opponent: 11-0

Outrebounds the opponent: 6-1 Is outrebounded by the opponent: 3-0 Has the same number of rebounds as the opponent: 3-0 Outscores the opponent in bench scoring: 12-1 Is outscored by the opponent's bench: 0-0 Scores the same as the opponent's bench: 0-0

Shoots more free throws than the opponent: 10-0 Shoots fewer free throws than the opponent: 2-1 Shoots the same number of free throws as the opponent: 0-0 Commits more fouls than the opponent: 2-1 Commits fewer fouls than the opponent: 10-0 Commits the same number of fouls as the opponent: 0-0 Has more turnovers than the opponent: 0-0 Has fewer turnovers than the opponent: 12-1 Has the same number of turnovers as the opponent: 0-0

Scores less than 60 points: 0-0 Scores 60-69 points: 1-0 Scores 70-79 points: 0-1 Scores 80 or more points: 11-0 Allows the opponent less than 60 points: 7-0 Allows the opponent 60-69 points: 4-0 Allows the opponent 70-79 points: 1-0 Allows the opponent more than 80 points: 0-1

West Virginia In Its 12 Wins/1 Loss

WVU's field goal percentage: 49.4/43.3 WVU's free throw percentage: 65.4/61.1 WVU's 3-point field goal percentage: 36.7/40.0 WVU's free throw attempts/game: 29.6/18.0 WVU's offensive rebounds/game: 15.7/20.0 WVU's rebounds/game: 39.2/38.0 WVU's rebound margin/game: +3.9/+5.0 WVU's assists/game: 19.3/14.0 WVU's turnovers/game: 10.1/16.0 WVU's points/game: 93.1/77.0 Opponent's field goal percentage: 38.4/48.1 Opponent's points/game: 57.8/81.0 Opponent's turnovers/game: 26.3/19.0 Opponent's free throw attempts/game: 19.8/24.0

Wins are first, followed by losses









Last Year at Home

Na. 10/9 West Virginia 90, Texas Tech 68 March 2, 2016 • WVU Coliseum Morgantown, W.Va.

Texas Tech 68 • 18-11/8-9

			Total	3-Ptr		Re	boun	ds							
20	Player		FG-FGA	FG-FGA	FT-FTA	Off	Def	Tot	PF	TP	Α	TO	Blk	StI	Min
05	Gray, Justin	f	6-8	2-3	1-2	0	1	- 1	2	15	0	4	- 1	2	27
11	Smith, Zach	f	3-6	0-0	0-1	1	2	3	2	6	2	3	0	0	30
34	Temple, Matthew	f	2-2	0-0	2-4	0	2	2	4	6	0	- 1	- 1	- 1	23
12	Evans, Keenan	g	1-3	0-0	3-4	0	- 1	- 1	3	5	1	4	0	0	17
20	Gotcher, Toddrick	g	2-6	1-5	4-4	0	3	3	4	9	2	- 1	- 1	- 1	29
00	Williams, Devaugntah		2-3	0-0	2-2	1	1	2	0	6	0	3	0	0	20
02	Thomas, Devon		0-3	0-1	0-0	0	2	2	0	0	2	- 1	0	0	13
03	Williamson, C.J.		2-4	0-0	1-2	0	3	3	3	5	2	0	0	0	11
15	Ross, Aaron		4-5	1-1	5-5	1	4	5	2	14	2	0	0	0	24
21	Ulvydas, Rokas		0-0	0-0	0-2	0	0	0	0	0	0	0	0	0	3
22	Jackson, Jordan		1-1	0-0	0-0	0	1	- 1	0	2	0	- 1	0	0	3
	Team					0	0	0				_ 1			
	Totals		23-41	4-10	18-26	3	20	23	20	68	11	19	3	4	200
	FG % 1st Half: 11-20 55.0%			-21 57.			23-41		5.1%						Deadball
	FG % 1st Half: 2-6 33.3% FT % 1st Half: 2-2 100.0%			-4 50.i			4-10 18-26		0.0%					н	tebounds 2,1

W	est Virginia 90 • 23-7/12-5	5													
			Total	3-Ptr		Rei	boun	ds							
20	Player		FG-FGA	FG-FGA	FT-FTA	Off	Def	Tot	PF	TP	Α	TO	Blk	Stl	Min
11	Adrian, Nathan	f	6-8	1-3	0-2	3	2	5	2	13	3	0	0	2	23
23	Ahmad, Esa	f	1-2	0-0	4-4	2	2	4	3	6	2	3	2	- 1	16
45	Macon, Elijah	с	3-4	0-0	2-4	1	- 1	2	3	8	- 1	0	2	0	17
02	Carter, Jevon	g	3-6	1-2	2-2	0	- 1	- 1	1	9	5	3	0	4	27
04	Miles Jr., Daxter	g	5-10	5-10	0-0	1	2	3	3	15	- 1	0	0	- 1	22
01	Holton, Jonathan		3-6	0-0	1-3	3	8	11	2	7	2	- 1	0	0	17
05	Paige, Jaysean		7-15	1-4	0-0	3	2	5	4	15	5	0	0	- 1	27
12	Phillip, Tarik		4-10	0-3	5-6	1	0	- 1	2	13	2	0	0	2	25
30	Romeo, Richard		1-1	0-0	0-0	0	0	0	0	2	0	0	0	0	3
41	Williams, Devin		1-6	0-0	0-2	4	3	7	4	2	-1	2	0	0	23
	Team					1	0	- 1							
	Totals		34-68	8-22	14-23	19	21	40	24	90	22	9	4	11	200
	FG % 1st Half: 18-37 48.69 3FG % 1st Half: 4-13 30.89 FT % 1st Half: 1-3 33.39	% 21	nd half: 4	3-31 51.0 1-9 44.0 3-20 65.0	4% Ga	me:	34-68 8-22 14-23	3	0.0% 6.4% 0.9%						Deadball tebounds 3

Officials: John Higgins, Kelly Self, Keith Kimble Technical fouls: Texas Tech-Williamson, C.J.. West Virginia-None. Attendance: 12680 Start Time: 7:02 End Time: 9:03

Score by periods	1st	2nd	Total
Texas Tech	26	42	68
West Virginia	41	49	90

Last FG - TTU 2nd-01:21, WVU 2nd-00:47. Largest lead - TTU by 2 1st-19:48, WVU by 27 2nd-07:18. TTU led for 00:40. WVU led for 39:08. Game was tied for 00:12.

ints U VU	In Paint 34 34	Off T/O 7 34	2nd Chance 5 15	Fast Break 8 4	Bench 27 39
			0 times.		

TU led for 00:40. WVU led for 39:08. Game was tied for 00:1

Recap

Tenth-ranked West Virginia shot 50 percent from the floor for the first time since defeating Texas Tech back on January 23 in Lubbock, and 10 different players got into the scoring column as the Mountaineers rolled to a 90-68 victory over the Red Raiders on Senior Night at the WVU Coliseum for Jonathon Holton, Jaysean Paige and Richard Romeo III.

Paige scored 15 points in his final Coliseum appearance, Holton had seven points and 11 rebounds, and Romeo III played the final 3:19 and scored a basket.

With the exception of Texas Tech's early 2-0 lead, the Mountaineers led for all but 52 seconds and used a 17-4 run over the remaining 5:55 of the first half to build a 41-26 advantage at the break.

West Virginia's biggest lead was 27 points late in the second half.
"I thought we played extremely hard and for a stretch in the first
half and a stretch in the second half we ran pretty good offense," said
West Virginia coach Bob Huggins. "We have our spells when we don't,
but I guess everybody does."

All of the Mountaineers' strengths as a basketball team showed up during the game. West Virginia outrebounded the Red Raiders, 40-23, including 19 on the offensive glass, forced Texas Tech into 19 turnovers and took 27 more shots than the Red Raiders.

"I thought our pressure was pretty good," said Huggins. "That crew (Texas Tech) has played really well (of late) and I thought we really took them out of what they wanted to do."

Daxter Miles Jr. scored 15 points, including five-of-10 from 3, Nathan Adrian contributed 13 points on six-of-eight shooting, and Tarik Phillip came off the bench to contribute 13.

WVU played so efficiently that it didn't need second-leading scorer Devin Williams' 13 points per game. The junior did not start for the first time this season, and he didn't score until 47 seconds remained in the game.

Justin Gray led Texas Tech with 15 points.

Notebook

- West Virginia's 12 regular season league victories are its most since joining the Big 12 four years ago in 2012.
- West Virginia is 8-0 against Texas Tech in Big 12 regular season games, including a 4-0 mark in Morgantown.
- Elijah Macon made his first start of the season and scored eight points.

Last Year at Tech

Na. 6/7 West Virginia 80, Texas Tech 76 Jan. 23, 2016 • United Supermarkets Arena Lubbock. Texas

West Virginia 80 • 16-3, (5-2 B12)

1			Total	3-Ptr		Re	boun	ds							
22	Player		FG-FGA	FG-FGA	FT-FTA	Off	Def	Tot	PF	TP	Α	TO	Blk	Stl	Min
01	Holton, Jonathan	f	6-8	1-2	0-0	2	4	6	3	13	0	1	0	2	34
23	Ahmad, Esa	f	2-3	0-0	0-0	0	- 1	- 1	-1	4	0	0	0	0	15
41	Williams, Devin	f	2-4	0-0	1-2	- 1	3	4	5	5	2	4	- 1	- 1	16
02	Carter, Jevon	g	1-3	0-0	2-2	0	0	0	4	4	4	0	0	2	12
04	Miles Jr., Daxter	g	3-9	3-7	2-2	0	2	2	3	11	- 1	2	0	- 1	34
00	Myers, Teyvon		0-0	0-0	0-0	0	- 1	- 1	2	0	3	0	0	0	5
05	Paige, Jaysean		6-11	2-6	8-9	0	- 1	- 1	2	22	2	4	0	- 1	27
11	Adrian, Nathan		0-0	0-0	0-0	- 1	0	- 1	0	0	0	- 1	0	0	11
12	Phillip, Tarik		5-10	2-4	8-9	- 1	- 1	2	3	20	0	3	0	3	28
20	Watkins, Brandon		0-0	0-0	0-0	0	0	0	2	0	0	0	0	0	4
45	Macon, Elijah		0-1	0-0	1-4	- 1	2	3	3	- 1	0	1	0	0	14
	Team					2	2	4							
	Totals		25-49	8-19	22-28	8	17	25	28	80	12	16	1	10	200
	FG % 1st Half: 12-25 48.0% 3FG % 1st Half: 5-11 45.5% FT % 1st Half: 11-16 68.8%	2r	nd half: 3	1-24 54. 1-8 37. -12 91.	5% Gar	ne:	25-49 8-19 22-28	4	1.0% 2.1% 8.6%						Deadball tebounds 7

			Total	3-Ptr		Re	boun	ds							
22	Player		FG-FGA	FG-FGA	FT-FTA	Off	Def	Tot	PF	TP	Α	TO	Blk	Stl	Min
11	Smith, Zach	f	5-7	0-1	8-9	2	2	4	1	18	- 1	5	2	2	36
34	Temple, Matthew	f	0-1	0-0	2-2	0	- 1	- 1	4	2	0	- 1	0	0	9
00	Williams, Devaugntah	g	0-1	0-1	0-0	0	- 1	- 1	4	0	- 1	3	0	0	10
12	Evans, Keenan	g	0-2	0-1	4-4	0	2	2	2	4	- 1	- 1	- 1	0	23
20	Gotcher, Toddrick	g	2-7	2-4	6-6	2	- 1	3	3	12	- 1	0	0	4	23
02	Thomas, Devon		3-3	0-0	0-0	0	- 1	- 1	1	6	3	1	0	0	14
03	Williamson, C.J.		1-4	0-1	4-5	0	0	0	0	6	0	0	0	2	12
05	Gray, Justin		4-7	1-2	2-2	3	3	6	2	11	0	2	0	- 1	29
15	Ross, Aaron		3-7	1-4	4-4	0	2	2	3	11	0	4	- 1	0	24
21	Ulvydas, Rokas		0-0	0-0	2-2	0	0	0	0	2	0	0	2	0	6
22	Jackson, Jordan		2-4	0-1	0-0	0	0	0	1	4	3	0	- 1	- 1	14
	Team					0	2	2							
	Totals		20-43	4-15	32-34	7	15	22	21	76	10	17	7	10	200
	FG % 1st Half: 10-19 52.6% FG % 1st Half: 4-6 66.7% FT % 1st Half: 19-20 95.0%	2r	nd half: 0	I-24 41. I-9 0. I-14 92.	0% Gar	ne:	20-43 4-15 32-34	2	6.5% 6.7% 4.1%						Deadball tebounds 1

Officials: Paul Janssen, David Hall, Rodrick Dixon Technical fouls: West Virginia-Macon, Elijah. Texas Tech-Ross, Aaron. Attendance: 10732

Score by periods	1st	2nd	Total
West Virginia	40	40	80
Texas Tech	43	33	76

Last FG - WVU 2nd-00:01, TTU 2nd-02:21. Largest lead - WVU by 10 1st-04:38, TTU by 5 2nd-02:21. WVU led for 18:32. TTU led for 18:00. Game was tied for 03:27.

led for 18:32. TTU led for 18:00. Game was tied for 03:2

Recap

Sixth-ranked West Virginia stole a basketball game at United Supermarkets Arena in Lubbock, Texas, against Texas Tech.

And West Virginia's chief thief was Tarik Phillip.

The junior guard came up with two critical steals and baskets late in the game to power the Mountaineers to an 80-76 come-from-behind victory over the fired-up Red Raiders.

Phillip's biggest steal happened with 30 seconds left in the game when Aaron Ross was driving in for a layup to put Texas Tech back in the lead. Phillip stripped the ball out of Ross' hands and turned Ross' turnover into a twisting layup at the other end for a traditional three-point play when he was fouled by Zach Smith.

That made the score, 78-76, West Virginia with 24 seconds remaining.

Following a Texas Tech timeout, Toddrick Gotcher got a good look at a three to put Texas Tech back into the lead; he missed, and Philip eventually managed to come up with the basketball at midcourt where he drove in for a dunk to punctuate an unlikely victory for West Virginia

With 2:26 remaining in the game that did not seem likely.

The Red Raiders were celebrating Gray's short jumper in the lane to put them ahead, 72-67, forcing West Virginia coach Bob Huggins to call timeout 14 seconds later to get his team organized for a critical offensive possession.

What came out of that was a Daxter Miles Jr. three to make it a two-point game.

After two Keenan Evans free throws for Texas Tech - two of the 32 the Red Raiders made this afternoon on 34 attempts - Jaysean Paige matched those with a pair of free throws at the other end with 1:14 to 90.

Four seconds later, Devin Williams was called for his fifth foul, this one on Zach Smith, who sank two more free throws to make it 76-72, Texas Tech.

That's when Phillip took over.

He banged home a three from the wing with 56 seconds left to make it a one-point game, 76-75, and then he alertly stripped the ball out of Ross hands as he was going in to score the go-ahead basket.

Phillip took the ball the length of the court and got his layup to go down with Smith all over him. Smith was called for a foul and Phillip hit the free throw. Phillip also scored on a breakaway dunk to tally the final eight points of the game.

Notebook

 West Virginia's bench made a big difference once again, Paige scoring a game-high 22 points with Phillip contributing 20.

Two Years Ago at Tech

No. 14/14 West Virginia 78, Texas Tech 67

Jan. 5, 2015 • United Supermarkets Arena Lubbock. Texas

West Virginia 78 • 14-1, 2-0

ı				lotal	3-Ptr		. Re	boun	ds .							
ı	22	Player		FG-FGA	FG-FGA	FT-FTA	Off	Def	Tot	PF	TP	Α	TO	Blk	Stl	Min
ı	01	Holton, Jonathan		2-5	0-2	0-0	0	5	5	3	4	2	2	0	2	18
ı	03	Staten, Juwan		6-15	1-3	3-8	0	4	4	3	16	1	2	0	0	37
ı	04	Miles Jr., Daxter		4-7	1-3	3-5	2	1	3	5	12	0	0	0	0	18
ı	05	Williams, Devin		6-8	0-0	2-4	3	3	6	3	14	1	1	0	0	21
ı	14	Browne, Gary		5-11	1-4	1-2	1	2	3	3	12	3	2	0	0	31
ı	00	Paige, Jaysean		0-3	0-1	3-4	1	0	- 1	0	3	0	0	1	0	8
ı	02	Carter, Jevon		4-6	1-2	2-2	0	3	3	3	11	2	0	0	4	21
ı	11	Adrian, Nathan		0-4	0-2	0-0	1	1	2	2	0	1	0	0	2	17
ı	12	Phillip, Tarik		1-1	0-0	0-0	0	0	0	2	2	1	0	0	0	9
ı	20	Watkins, Brandon		2-3	0-0	0-0	1	3	4	1	4	1	0	0	-1	18
ı	21	Williams, BillyDee		0-0	0-0	0-0	0	0	0	1	0	0	0	0	0	2
ı		Team					4	0	4				1			
ı		Totals		30-63	4-17	14-25	13	22	35	26	78	12	8	1	9	200
	;	FG % 1st Half: 12-34 FG % 1st Half: 3-12 FT % 1st Half: 5-8	25.0% 2r	d half: 1	1-29 62. 1-5 20. 17 52.	0% Ga	me:	30-63 4-17 14-25	2	7.6% 3.5% 6.0%						Deadball ebounds 8

Texas Tech 67 • 10-5, 0-2

		Total	3-Ptr		Re	boun	ds							
22	Player	FG-FGA	FG-FGA	FT-FTA	Off	Def	Tot	PF	TP	Α	TO	Blk	Stl	Min
00	Williams, Devaugntah	8-11	3-4	2-3	0	6	6	4	21	3	4	0	2	31
05	Gray, Justin	1-3	0-0	0-0	1	0	- 1	1	2	0	0	0	0	6
11	Smith, Zach	0-3	0-0	3-4	1	2	3	4	3	0	4	3	0	36
14	Turner, Robert	3-9	1-3	0-2	1	0	- 1	2	7	0	2	1	0	16
32	Odiase, Norense	3-5	0-0	3-4	3	2	5	2	9	3	0	0	-1	25
01	Manderson, Isaiah	1-4	0-0	0-0	1	1	2	1	2	0	2	0	0	11
03	Onwuasor, Randy	1-2	1-1	0-4	2	2	4	0	3	0	2	0	0	13
12	Evans, Keenan	0-2	0-0	6-10	0	3	3	1	6	3	1	1	1	24
15	Ross, Aaron	0-0	0-0	0-0	0	1	- 1	0	0	0	1	0	0	3
20	Gotcher, Toddrick	2-7	2-4	8-10	1	4	5	3	14	2	2	0	1	34
35	Lammert, Clark	0-0	0-0	0-0	0	0	0	0	0	0	1	0	0	1
	Team				2	2	4				3			
	Totals	19-46	7-12	22-37	12	23	35	18	67	11	22	5	5	200
	EC 9/ 4nt Holfs 0 24 27 E9/ 2nd holfs 40 22 45 E9/ Comps 40 46 44 29/													

FG % 1st Hall: 9-24 37.5% 2nd half: 10-22 49.5% Game: 19-46 41.3% 3FG % 1st Half: 4-7 57.1% 2nd half: 3-5 60.0% Game: 7-12 58.3% FT % 1st Half: 7-11 63.6% 2nd half: 15-26 57.7% Game: 22-37 59.5%

Officials: Doug Sirmons, Gary Maxwell, David Hall Technical fouls: West Virginia-None. Texas Tech-None

Score by periods	1st	2nd	Total
West Virginia	32	46	78
Texas Tech	29	38	67

ast FG - WVU 2nd-00:41, TT 2nd-00:18. argest lead - WVU by 15 2nd-10:36, TT by 4 1st-18:55.

Points	In Paint	Off T/O	2nd Chance	Fast Break	Bench
WVU	36	18	13	16	20
TT	18	10	6	10	25

Score tied - 6 times. Lead changed - 5 times.

Recap

A balanced offensive attack featuring five double-figure scorers powered 14th-ranked West Virginia to a 78-67 victory over Texas Tech at United Supermarkets Arena in Lubbock, Texas.

Juwan Staten, back in the lineup after missing the game at TCU because of a flu-like virus, scored 16 points, although he was just 6-of-15 from the floor and 3-of-8 from the free throw line.

"The best thing about tonight is we won and we don't have to come back here this year," said West Virginia coach Bob Huggins.

Sophomore forward Devin Williams played another strong game, scoring 14 points and grabbing six rebounds. It was Williams who Huggins chose to go to early in the second half when the Mountaineer offense was stagnant and the game was tied.

Williams scored the first five points after intermission before the rest of the team warmed up, Staten, Daxter Miles Jr., Gary Browne and Staten hitting field goals in succession to help the Mountaineers build an eight-point lead.

"We wanted to throw the ball to (Williams) and kind of get him going," said Huggins. "He played a really good second half. In the second half he let the game come to him."

West Virginia's biggest lead was 15 with 10 minutes remaining. The margin never dipped below eight the rest of the way.

The Mountaineers nearly shot as well from the floor (48.6 percent) as they did from the free throw line (56.0 percent), but fortunately, Texas Tech was also shooting bricks. The Red Raiders missed 15 free throws and finished the game shooting 59.5 percent from the line.

Freshman guard Jevon Carter had a nice stat line for the Mountaineers: 11 points, three rebounds, two assists and four steals in 21 minutes of action

West Virginia forced Tech into 22 turnovers and had a 63-46 advantage in field goal attempts.

The two teams were even on the glass, 35-35.

Devaugntah Williams led everyone with 21 points, going 8-of-11 from the floor and 3-of-4 from 3. Toddrick Gotcher added 14 for the Red Raiders, now 10-5, 0-2.

Votebook

- West Virginia's streak of producing at least 10 steals in each game ended at Texas Tech. The Mountaineers finished with nine.
- WVU has won in all three of its trips to Lubbock.











Bouble Figure Coping Comes /2016 17	
Double-Figure Scoring Games/2016-17	10
Jevon Carter	
Esa Ahmad	
Nathan Adrian	
Teyvon Myers	
Tarik Phillip	
Daxter Miles Jr	
Lamont West	
Brandon Watkins	
Sagaba Konate	
James Long	
Elijah Macon	1
Career Double-Figure Scoring Games	
Daxter Miles Jr	25
Jevon Carter	
Tarik Phillip	
Nathan Adrian	
Esa Ahmad	
Teyvon Myers	
Brandon Watkins	
Elijah Macon	
Lamont West	
Sagaba Konate	
James Long	
20-Point Games/2016-17	
Daxter Miles Jr	
	2
Daxter Miles 31	2
	2
Career 20-Point Games	
Career 20-Point Games Jevon Carter	5
Career 20-Point Games Jevon Carter Daxter Miles Jr	5 4
Career 20-Point Games Jevon Carter Daxter Miles Jr Tarik Phillip	5 4
Career 20-Point Games Jevon Carter Daxter Miles Jr Tarik Phillip	5 4
Career 20-Point Games Jevon Carter Daxter Miles Jr Tarik Phillip Double-Figure Rebounding Games/2016-17	5 4 2
Career 20-Point Games Jevon Carter Daxter Miles Jr Tarik Phillip	5 4 2
Career 20-Point Games Jevon Carter Daxter Miles Jr Tarik Phillip. Double-Figure Rebounding Games/2016-17 Nathan Adrian Brandon Watkins	5 4 2
Career 20-Point Games Jevon Carter. Daxter Miles Jr Tarik Phillip. Double-Figure Rebounding Games/2016-17 Nathan Adrian Brandon Watkins. Career Double-Figure Rebounding Games	5 4 2
Career 20-Point Games Jevon Carter Daxter Miles Jr Tarik Phillip. Double-Figure Rebounding Games/2016-17 Nathan Adrian Brandon Watkins	5 4 2
Career 20-Point Games Jevon Carter. Daxter Miles Jr Tarik Phillip. Double-Figure Rebounding Games/2016-17 Nathan Adrian Brandon Watkins. Career Double-Figure Rebounding Games	5 2 1
Career 20-Point Games Jevon Carter. Daxter Miles Jr Tarik Phillip Double-Figure Rebounding Games/2016-17 Nathan Adrian Brandon Watkins. Career Double-Figure Rebounding Games Brandon Watkins.	5 1 1
Career 20-Point Games Jevon Carter. Daxter Miles Jr Tarik Phillip. Double-Figure Rebounding Games/2016-17 Nathan Adrian Brandon Watkins. Career Double-Figure Rebounding Games Brandon Watkins. Nathan Adrian. Elijah Macon	5 1 1
Career 20-Point Games Jevon Carter Daxter Miles Jr Tarik Phillip. Double-Figure Rebounding Games/2016-17 Nathan Adrian Brandon Watkins. Career Double-Figure Rebounding Games Brandon Watkins Nathan Adrian Elijah Macon. Double-Doubles/2016-17	5 2 1 1
Career 20-Point Games Jevon Carter Daxter Miles Jr Tarik Phillip Double-Figure Rebounding Games/2016-17 Nathan Adrian Brandon Watkins Career Double-Figure Rebounding Games Brandon Watkins Nathan Adrian Elijah Macon Double-Doubles/2016-17 Nathan Adrian	5 4 2 2 1
Career 20-Point Games Jevon Carter Daxter Miles Jr Tarik Phillip. Double-Figure Rebounding Games/2016-17 Nathan Adrian Brandon Watkins. Career Double-Figure Rebounding Games Brandon Watkins Nathan Adrian Elijah Macon. Double-Doubles/2016-17	5 4 2 2 1
Career 20-Point Games Jevon Carter Daxter Miles Jr Tarik Phillip Double-Figure Rebounding Games/2016-17 Nathan Adrian Brandon Watkins Career Double-Figure Rebounding Games Brandon Watkins. Nathan Adrian Elijah Macon Double-Doubles/2016-17 Nathan Adrian Brandon Watkins	5 4 2 2 1
Career 20-Point Games Jevon Carter. Daxter Miles Jr Tarik Phillip. Double-Figure Rebounding Games/2016-17 Nathan Adrian. Brandon Watkins. Career Double-Figure Rebounding Games Brandon Watkins. Nathan Adrian. Elijah Macon Double-Doubles/2016-17 Nathan Adrian. Brandon Watkins. Career Double-Doubles Career Double-Doubles	5 2 1 1
Career 20-Point Games Jevon Carter. Daxter Miles Jr Tarik Phillip. Double-Figure Rebounding Games/2016-17 Nathan Adrian Brandon Watkins. Career Double-Figure Rebounding Games Brandon Watkins. Nathan Adrian Elijah Macon. Double-Doubles/2016-17 Nathan Adrian Brandon Watkins. Career Double-Doubles Brandon Watkins.	5 2 1 1 1
Career 20-Point Games Jevon Carter	
Career 20-Point Games Jevon Carter. Daxter Miles Jr Tarik Phillip. Double-Figure Rebounding Games/2016-17 Nathan Adrian Brandon Watkins. Career Double-Figure Rebounding Games Brandon Watkins. Nathan Adrian Elijah Macon. Double-Doubles/2016-17 Nathan Adrian Brandon Watkins. Career Double-Doubles Brandon Watkins.	

R	ecord Book	(
Career WVU Wins		
Player	Years	Wins
Gale Catlett	1979-2002	439
Bob Huggins	2008-	213
Francis Stadsvold	1920-33	149
Fred Schaus	1955-60	146
John Beilein	2003-07	104
George King	1961-65	102
Lee Patton	1946-50	91
Red Brown	1951-54	72
Bucky Waters	1966-69	69
Career Steals		
Player	Years	Steals
Greg Jones	1980-83	251
Damian Owens	1995-98	244
Darryl Prue	1986-89	230
Steve Berger	1987-90	214
Mike Boyd	1991-94	205
Alex Ruoff	2006-09	189
Marsalis Basey	1991-94	182
Jevon Carter	2015-	169
Tracy Shelton	1989-93	159
Johannes Herber	2003-06	158
J.D. Collins	2003-06	156
Da'Sean Butler	2007-10	154

Speciality Stats (per game)

	WVU	Opponent
Points off Turnovers	32.6	8.8
Second Chance Points	17.2	10.8
Points in the Paint	40.0	22.5
Fast Break Points	7.1	5.6
Bench Points	42.4	24.2

For Openers

- WVU owns a 93-15 all-time record in season openers, including a 99-9 record in home openers.
- The last time WVU dropped a season-opening home game was against Robert Morris to start the 1989-90 season.

Winning Non-Conference Mark

- West Virginia is guaranteed a winning non-conference mark for the 25th consecutive season.
- West Virginia is 132-32 against non-conference teams in regular season games in the last 13 seasons.
- The last time WVU did not post a winning non-league record was 1990-91, when WVU went 4-4 outside of
- WVU is 101-26 in non-conference games under Bob Huggins.
- WVU has finished with one loss during non-conference play in seven different seasons. They were: 1981-82 when West Virginia went 11-1 out of the Atlantic 10, 1957-58 when WVU lost only to Duke in going 11-1, 1996-97 when the Mountaineers were 7-1, losing the season opener at Minnesota, 2004-05 when WVU went 10-1 outside the Big East, 2006-07 when the Mountaineers went 12-1 with their only loss to Arkansas, 2009-10 when WVU was 11-1 with its only loss at Purdue and 2014-15 when the Mountaineers had a one point home loss to LSU, finishing 12-1.
- WVU has had one perfect non-conference regular season, 10-0, in 1997-98.

	Non-Conference Records Since 1990 (Regular season	games only)
Year	Conference	Recor
1990-91	Atlantic 10	4-4
1991-92	Atlantic 10	7-4
1992-93	Atlantic 10	8-3
1993-94	Atlantic 10	8-2
1995-96	Big East	5-3
1996-97	Big East	7-1
1997-98	Big East	10-0
1998-99	Big East	6-4
1999-00	Big East	8-3
2000-01	Big East	9-2
2001-02	Big East	7-5
2002-03	Big East	9-3
2003-04	Big East	8-3
2004-05	Big East	10-1
2005-06	Big East	9-4
2006-07	Big East	12-1
2007-08	Big East	11-2
2008-09	Big East	11-2
2009-10	Big East	
2010-11	Big East	9-3
2011-12	Big East	10-3
2012-13	Big 12	7·6
	Big 12	
2014-15	Big 12	12-1
	Big 12	
2016-17	Big 12	11-1

In The Rankings

- West Virginia is ranked $\bar{\text{No}}$. 7 in the Associated Press poll and No. 7 in the latest USA Today Coaches poll.
- The Mountaineers began the season No. 20 in the AP poll and No. 18 in the USA Today Coaches poll.
- The Mountaineers were ranked as high as No. 6 in the AP poll and No. 7 in the USA Today poll on Jan. 18 last season and finished No. 8 in the Associated Press poll.
- The Mountaineers have been ranked 69 weeks in the AP poll under Bob Huggins, including 26 weeks in the AP Top 10.
- West Virginia has been ranked 89 weeks since Jan. 3, 2005 in the AP poll, and 202 weeks total in school history.
- WVU has been ranked in 45 consecutive USA Today polls and for 25 straight weeks in the AP poll.
- WVU was No. 6 in the final AP poll in 2010, its highest final ranking since a No. 5 ranking in 1959-60.
- In 2010, WVU was ranked in the Top 10 for nine straight weeks the most consecutive weeks in the Top 10 since 1960.

Against Ranked Teams

- The Virginia game marked the 292nd time in school history WVU played a team ranked in the AP Top 25.
- Bob Huggins has 35 wins over ranked teams at WVU: No. 6 Virginia (2016-17), No. 1 Kansas, No. 6 Oklahoma, No. 13 Iowa State, No. 15 Baylor, No. 17 Iowa State and No. 19 Baylor (2015-16), No. 8 Kansas, No. 12 Maryland, No. 17 UConn, No. 18 Oklahoma and No. 22 Oklahoma State (2014-15), No. 8 Kansas, No. 21 Oklahoma and No. 11 Iowa State (2013-14), No. 9 Georgetown (2011-12), No. 8 Notre Dame, No. 8 Purdue, No. 11 Louisville, No. 13 Georgetown and No. 16 UConn (2010-11), No. 2 Kentucky, No. 9 Villanova, No. 15 Ole Miss, No. 19 Georgetown, No. 21 Ohio St., No. 22 Georgetown and No. 22 Pitt (2009-10), No. 2 Pitt, No. 12 Georgetown, No. 13 Villanova and No. 15 Ohio St. (2008-09) and No. 9 Duke, No. 10 Marquette and No. 15 UConn (2007-08).
- WVU's win at No. 6 Virginia this season was its first non-conference road win over a Top 10 team since winning at No. 5 Kentucky on Dec. 20, 1957.
- WVU owns 91 wins over AP-ranked teams.
- Since 1995, the Mountaineers have played 179 nationally ranked teams. The school has played 292 total games against nationally-ranked competition. That means more than 60 percent of the games against the best teams in the country have come during the last 23 seasons.
- WVU has played 130 ranked teams since the start of the 2004-05 season, winning 49 of those games.
- Bob Huggins has faced 83 ranked teams during the regular season in 10 years, the most in school history. Gale Catlett faced 66 ranked teams during the regular season in 24 years, while John Beilein faced 34 ranked teams during regular season play in five years.











Preseason Bits

- West Virginia was predicted to finish second in the Big 12 Conference preseason coaches' poll.
- Last year, the Mountaineers were predicted to finish sixth and finished second in the Big 12 regular season and
- In 11 of the last 14 seasons, the Mountaineers have finished higher than or equal to their preseason prediction.
- Junior guards Daxter Miles Jr. and Jevon Carter were named to the Preseason All-Big 12 Honorable Mention Team.

Academic Success

- Thirty-four of the last 35 seniors on the WVU men's basketball team have graduated on time or early since 2004.
- This year, Jevon Carter is a nominee for the Allstate NABC Good Works Team.
- In 2016, Carter and Daxter Miles Jr. were named to the Academic All-Big 12 Men's Basketball First Team. Nathan Adrian was named to the second team. Adrian earned first-team honors in 2015. Elijah Macon and Brandon Watkins were second-team honorees in 2015
- Three members of the 2010-11 team earned their bachelor's and master's degrees while playing at WVU under Huggins: Joe Mazzulla, Cam Thoroughman and Jonnie West.
- Nathan Adrian and James Long are currently pursuing master's degrees at WVU.
- Last year, WVU had 13 players on the Garrett Ford Academic Honor Roll with a 3.0 GPA or better.
- In 2010, 2011 and 2016, WVU men's basketball was also recognized nationally for ranking in the top 10 percent nationally among men's basketball programs for the Academic Progress Rate (APR).
- In May 2016, WVU was recognized by the NCAA for a perfect four-year APR score of 1,000.

Player Assists

- Nathan Adrian: Has appeared in 116 career games with 51 starts ... first career double-double with 15 points and 14 rebounds vs. Miss. Valley St. ... second in the Big 12 in offensive rebounds ... leads WVU in rebounding ... pursuing a master's degree in sport management ... has played in the most career games on the team.
- Esa Ahmad: Has started every game he has played in (47 starts) ... named Player of the Year for Division I in Ohio for two consecutive years ... career bests of 19 points against Temple and Manhattan ... leads WVU in scoring at 12.6 points
- Maciej Bender: Signed with WVU during the November 2015 signing period ... played for Poland at the U20 European Championships in 2016 .. was invited to the Poland Senior National Team training camp and was the youngest player invited to the camp ... had nine points against Miss. Valley State.
- James Bolden: Three-time selection to the Kentucky All-State Basketball Team ... suffered a torn ACL in September 2015 and missed entire freshman season ... scored six points against Mount St. Mary's in his first collegiate game ... had nine points on three 3's against VMI
- Jevon Carter: Big 12 All-Defensive Team (15 & 16) ... 2016 Preseason All-Big 12 Honorable Mention ... Academic All-Big 12 Men's Basketball First Team ... started all 35 games at point guard as a sophomore ... led the team with 114 assists and 59 steals ... finished fourth in the Big 12 in steals per game ... leads the Big 12 in steals this season ... eighth all-time in school history with 169 steals.
- Chase Harler: Signed with West Virginia during the 2015 November signing period ... two-time West Virginia Gatorad Boys Basketball Player of the Year ... three-time West Virginia First Team All-State selection ... nine points vs. New Hamphire
- Sagaba Konate: Pennsylvania Class A State Player of the Year ... came to the United States prior to his junior year of high school ... scored 11 points and had six rebounds against Mount St. Mary's in his first collegiate game ... made first collegiate start against New Hampshire ... had 12 points in 13 minutes of action at Oklahoma State.
- James Long: Transfer from Wofford ... West Virginia native ... career-high 10 points against Manhattan.
- Elijah Macon: Career-high 18 points against Stetson ... first career double-double with 13 points and 10 rebounds against Bethune-Cookman ... shot 52.6 percent from the field last year ... has made 12 career starts.
- Daxter Miles Jr.: 35 games in double figures, including a career-high 23 points at Kansas as a freshman ... has started 71 of 76 games ... 2016 Preseason All-Big 12 Honorable Mention ... Academic All-Big 12 Men's Basketball First Team ... ranked 11th in the Big 12 in steals per game last season ... game-high 22 points at Oklahoma State.
- Teyvon Myers: Leading scorer in junior college at 25.0 points per game on 45.4 percent shooting in 2014-15 ... started four games last season ... scored a career-high 15 points against Temple ... averaging 8.7 points per game this season.
- Tarik Phillip: Had a career-high 10 assists against Stetson last year ... has 98 assists and 53 steals off the bench ... had 20 points at Texas Tech, including scoring eight points in the final 58 seconds ... career-high 22 points vs. lowa State (6of-8 from 3) ... made first career start against Mount St. Mary's ... started the first six games of the season.
- Logan Routt: Tallied 1,089 career points at Cameron High ... All-State Class A First Team ... was a three-year starter at QB ... redshirted last season ... played in his first collegiate game against Mississippi Valley State ... four points vs. UMKC.
- Brandon Watkins: Has appeared in 90 career games, making three starts ... has battled injuries during his WVU career ... career-high 14 points vs. K-State (2015) ... missed first six games last season recovering from ACL surgery ... scored nine points and had eight rebounds against Mount St. Mary's in season opener ... second career double-double with 11 points and 10 rebounds against VMI ... season-high 12 points vs. UMKC.
- Lamont West: Averaged 17.8 pts and 7.7 rbs as a HS senior ... Class AAAAA Georgia All-State Honorable Mention honors ... redshirted last season ... scored seven points and had eight rebounds in his first collegiate game against Mount St. Mary's ... had 12 points against Mississippi Valley State and 13 points against New Hampshire ... scored eight points, all in the second half, at Virginia ... scored nine points on 3-of-3 from 3-point range at Oklahoma State.

WVU's 1,000 Point Scorers

Player	Years	Points
Jerry West	1958-60	2,309
Rod Hundley	1955-57	2,180
Da'Sean Butler	2007-10	2,095
Wil Robinson	1970-72	1,850
Kevin Jones	2009-12	1,822
Greg Jones	1980-83	1,797
Rod Thorn	1961-63	1,785
Kevin Pittsnogle	2003-06	1,708
Lowes Moore	1976-80	1,696
Ron Williams	1966-68	1,687
Chris Brooks	1988-91	1,661
Pervires Greene	1991-94	1,655
Damian Owens	1995-98	1,616
Darryl Bryant	2009-12	1,590
Warren Baker	1973-76	1,556
Mark Workman	1950-52	1,553
Lester Rowe	1982-85	1,524
Dale Blaney	1982-86	1,520
Darryl Prue	1986-89	1,426
Alex Ruoff	2006-09	1,420
Ricky Robinson	1991-94	1,373
Russel Todd	1980-83	1,350
Tracy Shelton	1989-93	1,316
Maurice Robinson	1975-78	1,307
Steve Berger	1987-90	1,262
Juwan Staten	2013-15	1,260
Chris Leonard	1989-92	1,235
Marcus Goree	1997-00	1,183
Marsalis Basey	1991-94	1,168
Seldon Jefferson	1995-97	1,168
Chris Moss	1999-02	1,167
Jim McCormick	1961-63	1,156
Mike Boyd	1991-94	1,136
Devin Williams	2014-16	1,134
Eddie Becker	1952-54	1,127
Bob Smith	1957-59	1,127
Bob Hummell	1968-70	1,117
Herbie Brooks	1986-89	1,105
Tom Lowry	1962-64	1,104
Lloyd Sharrar	1956-58	1,101
Tyrone Sally	2002-05	1,092
Lionel Armstead	1999-02	1,083
Dave Reaser	1966-68	1,071
Johannes Herber	2003-06	1,069
Drew Schifino	2002-04	1,048
Lee Patrone	1959-61	1,028
Tony Robertson	1976-77	1,026
Fred Schaus	1947-49	1,009
Patrick Beilein	2003-06	1,001
Leland Byrd	1944-48	1,000

Latest NCAA Statistics

Scoring Offense

Scoring Defense	11th
Assists	
Field Goal Percentage	26th
Field Goal Percentage Defense	
3-Point Field Goals Per Game	
3-Point Field Goal Percentage	109th
3-Point Field Goal Percentage Defense	65th
Blocked Shots	
Steals	lst
Turnovers Per Game	11th
Turnover Margin	lst
Assist Turnover Ratio	3rd
Free Throw Attempts	13th
Free Thows Made	36th
Free Throw Percentage	274th
Total Steals	lst
Offensive Rebounds	4th
Turnovers Forced	lst
Steals	
Jevon Carter	3rd
Tarik Phillip	76th
Assist Turnover Ratio	
Nathan Adrian	21st
Jevon Carter	32nd
Offensive Rebounds Per Game	
Nathan Adrian	27th
Blocked Shots Per Game	
Sagaba Konate	88th
Assists Per Game	
Jevon Carter	106th
Nathan Adrian	246th









5th

Associated Press Poll

Rank	Team	Points	Previous
1	Villanova	1,619	1
2	Baylor	1,532	4
3	Kansas	1,503	3
4	UCLA	1,406	2
5	Gonzaga	1,357	7
6	Kentucky	1,280	8
7	West Virginia	1,179	11
8	Duke	1,090	5
9	Louisville	1,063	6
10	Creighton	1,015	10
11	Virginia	954	12
12	Florida State	902	20
13	Wisconsin	865	14
14	North Carolina	785	9
15	Oregon	771	21
16	Xavier	634	17
17	Arizona	613	18
18	Butler	477	13
19	Saint Mary's	416	19
20	Purdue	405	15
21	Virginia Tech	293	NR
22	Cincinnati	258	23
23	Notre Dame	250	24
24	Florida	193	25
25	Indiana	74	25
25	USC	74	22

USA Today Coaches Poll

	,		
Rank	Team	Points	Previous
1	Villanova	774	1
2	Kansas	723	3
3	Baylor	718	4
4	Gonzaga	666	6
5	UCLA	655	2
6	Kentucky	600	8
7	West Virginia	555	12
8	Duke	510	5
9	Louisville	493	7
10	Creighton	453	9
11	Wisconsin	439	14
12	Virginia	397	11
13	Florida State	383	20
14	Oregon	348	21
15	Xavier	347	17
16	North Carolina	342	10
17	Arizona	321	18
18	Butler	250	13
19	Saint Mary's	241	19
20	Purdue	190	15
21	Notre Dame	150	24
22	Cincinnati	144	23
23	Virginia Tech	88	NR
24	Florida	80	NR
25	Indiana	77	16

Tracking The Mountaineers

Date	Associated Press	USA Today Coache
Preseason	20	18
November 14	19	19
November 21	19	17
November 28	25	19
December 5	15	16
December 12	12	13
December 19	11	12
December 26	11	12
January 2	7	7

Pronunciation Guide First Names Elijah uh-LlE juh Esa Esa Jevon Jevohn Lamont luh-MAANT Maciej MAH-chai Sagaba SAG-uh-buh Tarik TUH-reek Last Names Ahmad AAh-muhd Konate Kuh-NUH-teh Route Route

More Team Assists

- West Virginia is 111-30 in the WVU Coliseum under Bob Huggins, including a 55-26 mark in league games.
- WVU is 520-150 (.780) all-time at the WVU Coliseum and 152-36 at the WVU Coliseum in the last 13 seasons.
- WVU's average margin of victory at home last year was +22.4. WVU averaged 83.3 points per game at home last year.
- Under Bob Huggins in the WVU Coliseum, WVU is averaging 80.7 ppg while holding its opponents to 61.4 ppg.
- Bob Huggins has wins over 35 ranked teams at WVU, including 12 wins over Top 10 teams.
- West Virginia is 101-26 in non-conference regular season games under Bob Huggins, including a 56-4 mark at home.
- West Virginia is 90-6 at home against non-conference teams in the last 14 years, including 71 of its last 75.
- West Virginia is 132-32 against non-conference teams in regular season games in the last 14 seasons.
- WVU has won 117 of its last 146 non-conference games and 122 of its last 152 non-league contests (includes postseason).
- Bob Huggins has made 22 Division I NCAA Tournament appearances.
- West Virginia made its 27th appearance in the NCAA Championship in 2015-16.
- WVU has reached the Sweet 16 in six of its last 11 NCAA appearances: (2015, 2010, 2008, 2006, 2005 and 1998).
- West Virginia's basketball staff has 65 years of Division I head coaching experience.

Carter, Miles Jr. Earn All-Big 12 Honors

- Junior guards Jevon Carter and Daxter Miles Jr. were named to the Preseason All-Big 12 Honorable Mention team. The
 two Mountaineers were two of the 10 Big 12 Conference players earning preseason recognition.
- Carter started all 35 games a year ago and finished fourth in the Big 12 in steals and 11th in assists.
- Carter earned a spot on the All-Big 12 Defensive Team as a freshman and as a sophomore.
- Miles Jr. averaged 9.4 points per game, with 40 made 3-point field goals.
- He finished 11th in the Big 12 in steals per game a year ago.

Press Virginia

- Press Virginia is back in full swing for the Mountaineers for the third season in a row.
- The Mountaineers currently lead the country in scoring margin, steals and forced turnover,s and ranks fourth in
 offensive rehounds
- West Virginia forced a school record 40 turnovers against Manhattan.
- All but one Mountaineer opponent has had at least 19 miscues this year, including three with more than 30.
- WVU has 15 or more steals seven times this season.
- The Mountaineers are forcing their opponents to turn it over on 33.3 percent of their possessions, tops in the country.
- In 2014-15, the Mountaineers led the country in forced turnovers, steals and offensive rebounds. Last season, West Virginia led the country in forced turnovers.
- WVU outrebounded its opponents on the offensive glass 575 to 312 in 2014-15 and 558 to 306 last season.
- WVU forced 30 or more turnovers in three games last season. WVU had at least seven steals in all but six games and forced 14 or more turnovers in all but five games.

WVU To Open 2017-18 Season in Germany

- West Virginia will open its 2017-18 basketball season in Germany against Texas A&M at Ramstein Air Base.
- The event is part of the Armed Forces Classic a series of Division I men's basketball college games that are televised from United States military bases around Veteran's Day as a morale event for service members.
- WVU and Texas A&M will meet on Nov. 10, 2017, and it will be televised by ESPN.

WVU Coliseum Renovations

- The 46-year-old WVU Coliseum received a \$23-million facelift in 2016.
- The concession stands doubled from 21 points of sale in the past to 40 points of sale.
- The concourse level is adorned with new graphics, more color and easily recognizable signage to help fans to get to their seating locations more rapidly.
- Twelve new Daktronics LED boards have been added inside the inner bowl to add more color to the arena.
- Forty-three high definition television monitors have been added throughout the concourse.
- There have been 140 more toilets and three restrooms added in the concouse.
- As part of a private gift of 1.3 million, WVU's locker room and hallway received a signifant makover.
- Phase two of the Coliseum project will involve seating improvements to the arena's interior and will start at the
 conclusion of the 2016-17 basketball season.

Huggins Announces Recruiting Class

- Coach Bob Huggins inked five student-athletes to letters of intent during the November signing period.
- Teddy Allen, a 6-foot-5 wing from Mesa, Arizona, currently attends Boys Town High in Omaha, Nebraska.
- Derek Culver, a 6-foot-10 forward from Boardman, Ohio, currenty attends Warren G. Harding High.
- Wesley Harris, a 6-foot-8 forward from Jackson, Mississippi, currently attends Lawson State Community College in Birmingham, Alabama. He attended high school at Callaway High.
- D'Angelo Hunter, a 6-foot-7 wing from Louisville, Kentucky, currently attends Navarro College in Corsicana, Texas. He
 attended high school at Pleasure Ridge Park High.
- Brandon Knapper, a 6-foot-1 guard from South Charleston, West Virginia, currently attends Hargrave Military Academy in Chatham, Virginia. He attended high school at South Charleston High.













The Last Time ...

Team Scoring

West Virginia scored 100 or more points:

112 vs. UMKC (12/17/16)

West Virginia scored 90 or more points:

92 at Oklahoma State (12/30/16)

West Virginia scored 50 or less points:

49 vs. Texas (1/20/16)

West Virginia scored 40 or less points:

39 vs. Kentucky (3/26/15)

West Virginia shot 60 percent or better from the floor:

61.0 (36-of-59) vs. Auburn (12/5/07)

West Virginia shot 50 percent or better from the floor:

55.0 (33-of-60) at Oklahoma State (12/30/16)

West Virginia shot 70 percent or better from 3-point range:

70.0 (7-of-10) at TCU (2/9/13)

West Virginia made 40 or more field goals:

41 vs. UMKC (12/17/16)

West Virginia made 45 or more field goals:

45 vs. Maryland Eastern Shore (11/27/07)

West Virginia made 10 or more 3-pointers:

11 vs. UMKC (12/17/16)

West Virginia made 15 or more 3-pointers:

15 vs. New Hampshire (11/20/16)

West Virginia made 30 or more free throws:

30 vs. Manhattan (11/28/16)

Opponent scored 90 or more points:

91 by Kansas (3/2/13)

Opponent scored 100 or more points:

105 by Wake Forest (3/19/05)

Opponent scored less than 50 points:

37 by Western Carolina (12/7/16)

Opponent scored less than 40 points:

37 by Western Carolina (12/7/16)

Opponent shot 60 percent or better from the floor:

62.8 (27-of-43) by Virginia (12/8/15)

Opponent shot 50 percent or better from the floor:

52.1 (25-of-48) by Kansas (3/12/16)

Opponent shot under 25 percent from the floor:

25.0 (13-of-52) by Bethune-Cookman (11/23/15)

Opponent shot 60 percent or better from 3-point range:

60.0 (9-of-15) by Kansas (3/12/16)

Opponent made 40 or more field goals:

40 by Massachusetts (1/27/95)

Oppponent made 45 or more field goals:

46 by Notre Dame (1/25/78)

Opponent made 10 or more 3-pointers:

10 by Temple (11/25/16)

Opponent made 15 or more 3-pointers:

15 by Villanova (1/8/06)

Opponent made 30 or more free throws:

32 by Texas Tech (1/23/16)

Team Rebounding

West Virginia had 50 or more rebounds:

50 vs. TCU (2/13/16)

West Virginia had 60 or more rebounds

62 vs. Loyola (12/2/13)

Opponent had 50 or more rebounds:

51 by Kentucky (3/27/10)

Other Statistics

West Virginia had 20 or more assists:

24 at Oklahoma State (12/30/16)

West Virginia had 25 or more assists:

29 vs. Mississippi Valley State (11/14/16)

est Virginia had 10 or more steals:

17 vs. Northern Kentucky (12/23/16)
West Virginia had 15 or more steals:

17 vs. Northern Kentucky (12/23/16)

t Virginia had five or more blocked shots:

6 at Oklahoma State (12/30/16)

Virginia had 10 or more blocked shots:

10 vs. Oakland (12/19/12)

West Virginia had 20 or more turnovers:

20 vs. Kansas (3/12/16)

Opponent had 20 or more assists:

22 by Iowa State (2/26/14)

Opponent had 25 or more assists:

29 by Kansas (3/2/13)

Opponent had 10 or more steals:

16 by Stephen F. Austin (3/18/16)

Opponent had 15 or more steals:

16 by Georgetown (1/12/03)

Opponent had five or more blocked shots:

6 by VMI (12/10/16)

Opponent had 10 or more blocked shots:

10 by Temple (11/25/16)

Opponent had 25 or more turnovers:

25 by Northern Kentucky (12/23/16)

National Rankings

West Virginia beat a Top 25 team at home:

West Virginia 97, No. 17 Iowa State 87 (2/22/16)

West Virginia beat a Top 10 team at home:

West Virginia 74, No. 1 Kansas 63 (1/12/16)

West Virginia beat a Top 5 team at home:

West Virginia 74, No. 1 Kansas 63 (1/12/16)

West Virginia beat a No. 1 team at home:

West Virginia 74, No. 1 Kansas 63 (1/12/16)

West Virginia beat a Top 25 team away from home:

West Virginia 66, No. 6 Virginia 57 (12/3/16)

West Virginia beat a Top 10 team away from home:

West Virginia 66, No. 6 Virginia 57 (12/3/16)

West Virginia beat a No. 1 team away from home:

West Virginia 94, No. 1 Duke 90 (2/27/66), Charleston, W.Va.

West Virginia was ranked in the AP Top 25:

No. 7 on Jan. 2, 2017

West Virginia was ranked in the AP Top 15:

No. 7 on Jan. 2, 2017

West Virginia was ranked in the AP Top 5:

No. 5 on Feb. 8, 2010

West Virginia was ranked No. 1 by AP:

March 11, 1958

Played An Overtime Game:

West Virginia 87, Kansas State 83 (1/2/16)

Played A Double-Overtime Game:

West Virginia 87, Kansas State 83 (1/2/16)

Played A Triple-Overtime Game:

Pitt 98, West Virginia 95 (2/12/10)

The Last Time ...

Individual Scoring

West Virginia player scored 30 or more points:

31 by Devin Williams vs. Kansas (3/12/16)

West Virginia player scored 35 or more points:

35 by Juwan Staten vs. Kansas State (2/1/14)

West Virginia player scored 40 or more points:

43 by Da'Sean Butler vs. Villanova (2/13/09)

West Virginia player made 15 or more field goals: 15 by Damian Owens vs. Dayton (11/30/97)

West Virginia player made five or more 3-pointers:

5 by Daxter Miles Jr. vs. VMI (12/16/16)

West Virginia player made 10 or more free throws:

14 by Jaysean Paige vs. Kansas (1/12/16)

Opponent player scored 30 or more points:

33 by Thomas Walkup of Stephen F. Austin (3/18/16)

Opponent player scored 35 or more points;

41 by Andrew Wiggins of Kansas (3/8/14)

Opponent player scored 40 or more points:

41 by Andrew Wiggins of Kansas (3/8/14)

Opponent player scored 50 or more points:

55 by Austin Carr of Notre Dame (2/21/70)

Opponent player made 10 or more field goals: 10 by Kendrick Ray of Kennesaw State (12/5/15)

Opponent player made five or more 3-pointers:

5 by Obi Enechionyia of Temple (11/25/16)

Opponent player made 10 or more free throws: 19 by Thomas Walkup of Stephen F. Austin (3/18/16)

Individual Reboundina

West Virginia player had 10 or more rebounds:

10 by Brandon Watkins vs. VMI (12/10/16)

West Virginia player had 15 or more rebounds:

17 by Devin Williams vs. Stephen F. Austin (3/18/16)

West Virginia player had 20 or more rebounds:

20 by Maurice Robinson vs. City College of NY (12/7/77)

Opponent player had 10 or more rebounds:

10 by Sterling Christy of Radford (12/20/16)

Opponent player had 15 or more rebounds:

16 by Landen Lucas of Kansas (2/9/16)

Opponent player had 20 or more rebounds:

20 by Gerald Jordan of Pitt (1/6/96)

...

Other Statistics

West Virginia player had 10 or more assists:

10 by Tarik Phillip vs. Stetson (11/20/15)

West Virginia player had five or more steals: 6 by Jevon Carter vs. Western Carolina (12/7/16)

West Virginia player had five or more blocked shots:

5 by Brandon Watkins vs. Texas (1/13/14)

Opponent player had 10 or more assists:

11 by Juwan Evans of Oklahoma State (12/30/16)

Opponent player had five or more steals:

vs. Kansas (3/8/14)

5 by Andrew Wiggins of Kansas (3/8/14)

Opponent player had five or more blocks:

5 by Obi Enechionyia of Temple (11/25/16)

Three WVU players scored 20 points in the same game: Eron Harris (28), Juwan Staten (24) and Devin Williams (22)

Two WVU players grabbed 10 rebounds in the same game: Devin Williams (15) and Jonathan Holton (11) at Oklahoma

Seven WVU players scored double figures in the same game: Nathan Adrian (13), Esa Ahmad (12), Daxter Miles Jr. (12),

and Lamont West (10) vs. UMKC (12/17/16)

Six WVU players scored double figures in the same game: Esa Ahmad (14), Lamont West (13), Nathan Adrian (12), Jevon Carter (12), Teyvon Myers (11) and Tarik Phillip (10) vs. New

Brandon Watkins (12), Jevon Carter (10), Teyvon Myers (10)

Hampshire (11/20/16)

Five WVU players scored double figures in the same game:

Nathan Adrian (15), Teyvon Myers (12), Lamont West (12), Esa Ahmad (10 and Jevon Carter (10) vs. Mississippi Valley State

>:1[

Media Information

Mountaineer Sports Network from IMG

The Mountaineer Sports Network from IMG will provide live radio coverage via satellite on more than 30 stations statewide and throughout the East. The broadcasts can also be heard live on the Internet at WVUsports.com. Tony Caridi will handle the play-by-play, joined by analyst Jay Jacobs. Also, WVUsports.com will archive sound from Coach Huggins' weekly press conferences, features and other information about Mountaineer basketball.

Media Services

Updated game notes and statistics will be available on the Internet at WVUsports.com. Game notes will be posted on the web no later than 5 p.m. the day before the game.

Interview Schedule

Contact the WVU Athletic Communications Office for the monthly interview schedule.

Big 12 Teleconference

The first installment of the Big 12 teleconference began on Dec. 12. Other dates remaining are Jan. 5, Jan. 12, Jan. 19, Jan. 26, Feb. 2, Feb. 9, Feb. 16, Feb. 23, March 6 and March 13. Coach Huggins' time is 11:32 a.m. Contact the Big 12 Conference to access the call.

Postgame Procedures

The WVU locker room is closed to the media. Per Big 12 regulations, following a 10-minute cooling off period, the visiting coach will address the media in the interview room. Coach Huggins will address the media in the interview room, following his postgame radio show.

Mountaineer players are available in the interview area during Coach Huggins' radio show.

Big12Sports.com

The Big 12 Conference maintains its website at Big12Sports.com. It also maintains a presence on Facebook (facebook.com/Big 12), Twitter (@Big12Conference) and YouTube (youtube.com/Big12Conference).

2016-17 Radio Affiliates

Market	Station	Frequency
Beckley	WAXS-FM	94.1
Bluefield	WHAJ-FM	104.5
Charleston	WMXE-FM	100.9
Clarksburg	WPDX-FM	104.9
Cumberland, Md.	WCBC-AM	1270
Fairmont	WRLF-FM	94.3
Fairmont	WTCS-AM	1490
Fisher	WELD-FM	101.7
Hinton	WMTD-FM	102.3
Huntington	WWQB-FM	102.3
Keyser	WCBC-FM	107.1
Kingwood	WKMM-FM	96.7
Logan	WVOW-AM	1290
Logan	WVOW-FM	101.9
Martinsburg	WEPM-AM	1340
Morgantown	WZST-FM	100.9
Mullens	WKQR-FM	92.7
New Martinsville	WETZ-AM	1330
New Martinsville	WYMJ-FM	99.5
Parkersburg	WADC-AM	1050
Petersburg	WQWV-FM	103.1
Ripley	WCEF-FM	98.3
Ronceverte	WRON-FM	103.1
Spencer	WVRC-AM	1400
Spencer	WVRC-FM	104.7
St. Mary's	WJAW-AM	630
Summersville	WKQV-FM	105.5
Sutton	WDBS-FM	97.1
Weirton	WEIR-AM	1430
Wheeling	WBBD-AM	1400



sports · entertainment · media

West Virginia 2016-17 Roster

Numerical

No.	Player	Pos.	Ht. W	/t. Cl.	Hometown (High School/Last School)
0	Teyvon Myers	G	6-2 18	35 Sr.	Brooklyn, N.Y. (Grover Cleveland HS [Calif.]/Williston State College)
2	Jevon Carter	G	6-2 20	00 Jr.	Maywood, III. (Proviso East HS)
3	James Bolden	G	6-0 16	60 r-Fr.	Covington, Ky. (Holmes HS)
4	Daxter Miles Jr.	G	6-3 20	00 Jr.	Baltimore, Md. (Dunbar HS/Notre Dame Prep [Mass.])
11	Nathan Adrian	F	6-9 2	35 Sr.	Morgantown, W.Va. (Morgantown HS)
12	Tarik Phillip	G	6-3 19	95 Sr.	Brooklyn, N.Y. (Queen City Prep [N.C.]/Independence CC)
13	James Long	G	5-11 18	30 Sr.	Charleston, W.Va. (Woodberry Forest School/Wofford)
14	Chase Harler	G	6-3 20	00 Fr.	Moundsville, W.Va. (Wheeling Central HS)
15	Lamont West	F	6-8 2	15 r-Fr.	Cincinnati, Ohio (Miller Grove HS [Ga.])
20	Brandon Watkins	F	6-9 2	25 Sr.	Decatur, Ga. (Grady HS)
21	Logan Routt	F	6-11 2	50 r-Fr.	Cameron, W.Va. (Cameron HS)
23	Esa Ahmad	F	6-8 2	25 So.	Cleveland, Ohio (Shaker Heights HS)
25	Maciej Bender	F	6-10 2	40 Fr.	Warsaw, Poland (Mountain Mission School)
45	Elijah Macon	F	6-9 2	40 Jr.	Columbus, Ohio (Huntington Prep/Brewster Academy)
50	Sagaba Konate	F	6-8 2	50 Fr.	Bamako, Mali (Kennedy Catholic HS)

Head Coach: Bob Huggins (West Virginia, '77), 10th Season at WVU, 35th Overall Associate Head Coach: Larry Harrison (Pitt, '78), 10th Season at WVU Assistant Coach: Ron Everhart (Virginia Tech, '85), Fifth Season at WVU Assistant Coach: Erik Martin (Cirninati, '93), 10th Season at WVU Assistant to the Head Coach: Billy Hahn (Maryland, '75), 10th Season at WVU Coordinator of Basketball Operations: Josh Eilert (Kansas State, '04), 10th Season at WVU Coordinator of Player Development: Jay Kuntz (West Virginia, '12), Second Season at WVU Graduate Assistant: Richard Romeo III (West Virginia, '16), First Season at WVU

Tale of the Tape

iaie vi lile lape												
		WV	ľ	Texas Tech								
GAMES PLAYED		13		13								
SCORING		119	4	1040								
		91.8		80.0								
points per game			-									
scoring margin FIELD GOALS-ATT		+32 425-8		+20.0 385-748								
field goal pct		.49		.515								
3 POINT FG-ATT		100-		85-218								
3-point FG pct		.36	-	.390								
3-point FG made per g		7.7		6.5								
FIELD GOALS-ATT (OPPONE	NI)	263-0		271-687								
field goal pct	_\	.39		.394								
3 POINT FG-ATT (OPPONEN	1)	80-2		108-313								
3-point FG pct		.30	-	.345								
3-point FG made per g	ame	6.2	_	8.3								
FREE THROWS-ATT		244-		185-248								
free throw pct		.65		.746								
REBOUNDS		50	-	485								
rebounds per game		39.	_	37.3								
rebounding margin		+4.		+11.6								
ASSISTS		24	6	219								
assists per game		18.9		16.8								
TURNOVERS		137	7	144								
turnovers per game		10.	5	11.1								
turnover margin		+15.	.2	+3.2								
assist/turnover ratio		1.8	}	1.5								
STEALS		175	5	89								
steals per game		13.5	5	6.8								
BLOCKS		66	5	52								
blocks per game		5.1	1	4.0								
STREAK		W	В	LI								
SCORE BY PERIODS	lst	2nd	Total									
West Virginia	580	614	1194									
Texas Tech	494	546	1040									

WVU In The Big 12 (Through January 2)

Scoring Offense (2nd)	91.8
Scoring Defense (3rd)	59.5
Scoring Margin (1st)	+32.3
Free Throw Percentage (8th)	65.2
Field Goal Percentage (4th)	49.0
Field Goal Percentage Defense (4th)	39.1
3-Point Field Goal Percentage (7th)	36.9
3-Point Field Goal Percentage Defense (3rd)	30.8
Rebounding (4th)	39.2
Rebounding Defense (6th)	35.2
Rebounding Margin (7th)	+4.0
Blocked Shots (3rd)	5.1
Assists (1st)	18.9
Steals (1st)	13.5
Turnover Margin (1st)	+15.2
Assist/Turnover Ratio (1st)	
Offensive Rebounds (1st)	16.0
3-Point Field Goals Made (5th)	7.7
Scoring	
Esa Ahmad (13th)	6.4
Rebounding Nathan Adrian (10th)	6.4
Rebounding Nathan Adrian (l0th)	6.4
Rebounding Nathan Adrian (lOth) Field Goal Percentage Esa Ahmad (9th) Assists	6.4
Rebounding Nathan Adrian (10th) Field Goal Percentage Esa Ahmad (9th) Assists Jevon Carter (7th)	53.2
Rebounding Nathan Adrian (10th) Field Goal Percentage Esa Ahmad (9th) Assists Jevon Carter (7th) Nathan Adrian (12th)	53.2
Rebounding Nathan Adrian (10th) Field Goal Percentage Esa Ahmad (9th) Assists Jevon Carter (7th) Nathan Adrian (12th) Free Throw Percentage	6.4 53.2 4.5 3.5
Rebounding Nathan Adrian (10th) Field Goal Percentage Esa Ahmad (9th) Assists Jevon Carter (7th) Nathan Adrian (12th) Free Throw Tercentage Nathan Adrian (7th)	6.4 53.2 4.5 3.5
Rebounding Nathan Adrian (loth) Field Goal Percentage Esa Ahmad (9th) Assists Jevon Carter (7th) Nathan Adrian (l2th) Free Throw Percentage Nathan Adrian (7th) 3-Point Field Goal Percentage	6.4 53.2 4.5 3.5 76.1
Rebounding Nathan Adrian (10th) Field Goal Percentage Esa Ahmad (9th) Assists Jevon Carter (7th) Nathan Adrian (12th) Free Throw Tercentage Nathan Adrian (7th)	6.4 53.2 4.5 3.5 76.1
Rebounding Nathan Adrian (10th)	6.4 53.2 4.5 3.5 76.1 50.0
Rebounding Nathan Adrian (loth) Field Goal Percentage Esa Ahmad (9th) Assists Jevon Carter (7th) Nathan Adrian (lcth) Free Throw Percentage Nathan Adrian (7th) 3-Point Field Goal Percentage Daxter Miles Jr. (3rd) Steals Jevon Carter (ist) Tarik Phillip (6th)	6.4 53.2 4.5 3.5 76.1 50.0
Rebounding Nathan Adrian (10th)	
Rebounding Nathan Adrian (10th)	
Rebounding Nathan Adrian (loth)	
Rebounding Nathan Adrian (10th)	
Rebounding Nathan Adrian (loth)	6.4 53.2 4.5 76.1 50.0 3.3 1.8 1.5













Nathan Adrian Highs

	26g	son	care	career						
Minutes	36	Oklahoma State/12	:-30 36	Oklahoma State/12-30-16						
Points	15	two times	16	William & Mary/12-29-13						
Rebounds	14	Miss. Valley St./11-14	14	Miss. Valley St./11-14-16						
Assists	6	Miss. Valley St./11-14	6	Miss. Valley St./11-14-16						
Turnovers	3	two times	4	LSU/12-4-14						
Blocks	2	Oklahoma State/12	:-30 3	Georgia Southern/11-21-13						
Steals	3	N. Kentucky/12-23	3	eight times						
FGM	5	four times	6	two times						
FGA	13	two times	13	two times						
FG% .667 (4	1-6)	Mount St. Mary's/11	-111.000 (4-4)	Mount St. Mary's/11-8-13						
3FGM	2	two times	4	two times						
3FGA	5	three times	9	Texas/2-15-14						
3FG% .500	[1-2]	two times	1.000 (3-3)	Mount St. Mary's/11-8-13						
FTM	5	three times	5	three times						
FTA	8	Illinois/11-24	8	Illinois/11-24-16						
FT% 1.000 (5-5)	Manhattan/11-28	1.000 (5-5)	Manhattan/11-28-16						

• Has appeared in 116 career games, with 51 starts

West Virginia (2016-17)

- Had nine points and seven rebounds in a career-high 36 minutes at Oklahoma State
- Finished with nine points, eight rebounds, three assists and three steals against Northern Kentucky
- Posted a team-high 13 points in the win over UMKC
- Finished with 10 points, five rebounds, four assists and two steals at Virginia
- Had 15 points, seven rebounds (five offensive) and five assists against Manhattan
- Posted 13 points with seven rebounds and four assists against Temple
- \bullet Team-high 13 points to go with eight rebounds in the win over Illinois in the NIT Season Tip-Off
- Scored 12 points with seven rebounds (five offensive) and four assists against New Hampshire
- First career double-double with 15 points, 14 rebounds, six assists against Mississippi Valley State
- Team-high 13 points in the opener against Mount St. Mary's

West Virginia (2015-16)

- Named to the Academic All-Big 12 Men's Basketball Second Team
- Appeared in all 35 games, starting 16 contests
- Averaged 4.5 points and 3.1 rebounds per game
- Averaged 18.1 minutes per contest
- Shot 48.8 percent from the field and 40.7 percent from 3-point range
- Had 32 assists, seven blocks and 28 steals
- Had four games in double figures
- Had a season-high 13 points on 6-of-8 shooting with three assists and two steals vs. Texas Tech
- Scored eight points, including 3-of-3 from the field and 2-of-2 from 3-point range, at Kansas
- Had 11 points and nine rebounds in the win over Baylor
- Finished with 10 points on 4-of-5 shooting from the field against Florida
- Made his first start of the season vs. Kansas State, finishing with a season-high 10 points

West Virginia (2014-15)

- Named to the Academic All-Big 12 Men's Basketball First Team
- Appeared in all 35 games, starting four contests
- Averaged 2.8 points and 2.5 steals per contest
- Averaged 15.4 minutes per game
- Recorded 34 assists, 14 blocks and 28 steals
- Had a career-best five assists against Baylor in the Big 12 Championship

West Virginia (2013-14)

- Named to Academic All-Big 12 Rookie Team
- Appeared in all 33 contests, starting 18 contests
- Averaged 5.4 points and 2.9 rebounds per game
- Averaged 18.9 minutes per game
- Shot 41.6 percent from the field and 35.8 percent from 3-point range
- ullet Finished with 39 3-point field goals, tied for the sixth most by a WVU freshman in school history
- Had 20 blocks, 30 steals and 24 assists
- Posted six games in double figures, including his first collegiate game when he finished with 11 points
- Scored 11 points in his first collegiate start against Mount St. Mary's. Shot 4-of-4 from the field, including 3-of-3 from 3-point range

						Adrian, Nathan														
			Total	- 1	3-Point	3-Point F-Throws		Rebounds		Rebounds								Scori	ng	
Season	gp-gs	min/avg	fg-fga	pct	fg-fga	pct	ft-fta	pct	off	def	tot	avg	pf	fo	ast	to	blk	stl	pts	avg
2013-14	33-18	625/18.9	64-154	.416	39-109	.358	12-18	.667	47	50	97	2.9	93	5	24	15	20	30	179	5.4
2014-15	35-4	539/15.4	35-114	.307	11-62	.177	17-26	.654	51	37	88	2.5	83	2	34	26	14	28	98	2.8
2015-16	35-16	635/18.1	60-123	.488	22-54	.407	17-30	.567	53	56	109	3.1	103	3	32	28	7	28	159	4.5
2016-17	13-13	347/26.7	46-111	.414	8-38	.211	35-46	.761	46	37	83	6.4	22	0	46	14	3	16	135	10.4
TOTAL	116-51	2146/18.5	205-502	.408	80-263	.304	81-120	.675	197	180	377	3.3	301	10	136	83	44	102	571	4.9
_																				











Esa Ahmad Highs

	260	13011	cui	Career							
Minutes	34	Virginia/12-3	34	Virginia/12-3-16							
Points	19	two times	19	two times							
Rebounds	8	two times	8	three times							
Assists	3	three times	4	four times							
Turnovers	3	two times	5	two times							
Blocks	2	Oklahoma State/1	2-30 2	six times							
Steals	5	Manhattan/11-28	5	Manhattan/11-28-16							
FGM	8	Temple/11-25	8	Temple/11-25-16							
FGA	13	Temple/11-25	13	Temple/11-25-16							
FG% 1.000	7-7)	Manhattan/11-28	1.000 (7-7)	Manhattan/11-28-16							
3FGM	1	six times	2	Stephen F. Austin/3-18-16							
3FGA	4	New Hampshire/1	1-20 4	New Hampshire/11-20-16							
3FG% 1.000	(1-1)	Manhattan/11-28	1.000 (2-2)	Stephen F. Austin/3-18-16							
FTM	6	Western Carolina/	12-7 6	three times							
FTA	8	three times	8	four times							
FT% 1.000 (4-4)	Virginia/12-3	1.000 (6-6)	TCU/2-13-16							

• Has appeared in 47 career games, starting all 47 of those contests

West Virginia (2016-17)

- Had nine points at Oklahoma State
- Scored 12 points on 5-of-8 shooting against Northern Kentucky
- Finished with a game-high 17 points against Radford
- Scored 12 points with two steals against UMKC
- Finished with 12 points and grabbed seven rebounds against VMI
- Had 14 points and eight rebounds (six offensive) against Western Carolina
- Scored nine points and seven rebounds at Virginia, including a late 3-pointer to put WVU ahead
- Matched his career best with 19 points and a career high five steals against Manhattan
- Posted 19 points on 8-of-13 shooting with six rebounds against Temple
- Scored nine points against Illinois in the NIT Season Tip-Off
- Had 14 points and eight rebounds against New Hampshire
- Had 10 points and five rebounds against Mississippi Valley State
- Scored eight points in the season opener against Mount St. Mary's

West Virginia (2015-16)

- Started all 34 games he played in
- Averaged 4.9 points and 2.7 rebounds per contest
- Averaged 18.1 minutes per contest
- Shot 44.6 percent from the field
- Had 50 assists, 19 blocks and 28 steals
- \bullet Scored 10 points against Stephen F. Austin in the NCAA Tournament
- \bullet Had six points against Kansas in the Big 12 Championship
- Scored five points against TCU in the Big 12 Championship
- Finished with eight points and two blocks at Baylor
- Had six points, four rebounds, two assists and two blocks against Texas Tech
- Posted a season-high 14 points with five rebounds against TCU
- Scored nine points on 4-of-5 shooting at lowa State
- Missed the home game against Kansas State with a knee sprain
- \bullet Had five points, four rebounds and two blocks against Oklahoma
- Scored five points with four assists against Oklahoma State
- Finished with seven points against Eastern Kentucky
- Scored eight points with five rebounds and four assists against Bethune-Cookman
- Scored II points with eight rebounds and four assists against Stetson
- Started his first collegiate game against Northern Kentucky, finished with seven points

High School

- Led his team to the Northeast Ohio Conference Valley Division and a regional final appearance
- Averaged 26.5 points, 11.5 rebounds, 3.5 assists, 2.0 blocks and 2.0 steals as a junior
- Named Player of the Year for the Northeast Lakes District and by the Associated Press for Division I in Ohio for two consecutive years
- Named Player of the Year by Cleveland.com two years in a row
- \bullet Named to the Associated Press Division I All-Ohio Boys Basketball First Team for two years
- Named to the Associated Press Division I All-Ohio Boys Basketball Second Team as a sophomore
- Has participated in the Nike Global Challenge, the LeBron James Skills Academy, the Kevin Durant Skills Academy and the NBA Top 100 camp
- Ranked in the Top 45 in the Class of 2015 by ESPN.com

						Ahmad, Esa														
			Total		3-Point	3-Point F-Throws		Rebounds										Scori	ng	
Season	gp-gs	min/avg	fg-fga	pct	fg-fga	pct	ft-fta	pct	off	def	tot	avg	pf	fo	ast	to	blk	stl	pts	avg
2015-16	34-34	617/18.1	54-121	.446	4-18	.222	53-85	.624	37	54	91	2.7	61	0	50	48	19	28	165	4.9
2016-17	13-13	294/22.6	58-109	.532	6-17	.353	42-64	.656	27	35	62	4.8	23	0	20	17	7	17	164	12.6
TOTAL	47-47	911/19.4	112-230	.487	10-35	.286	95-149	.638	64	89	153	3.3	84	0	70	65	26	45	329	7.0









MACIEJ BENDER 6-10 | 240 | F | Fr.

Mountain Mission School Warsaw, Poland



Maciej Bender Highs

Season

12 Radford/12-20 Minutes Miss. Valley St./11-14 Points three times Assists Manhattan/11-28 Turnovers three times 2 Radford/12-20 Blocks Mount St. Marv's/11-11 Steals FGM Miss. Valley St./11-14 Manhattan/11-28 1.000 (1-1) two times 3FGM Miss. Valley St./11-14 3FG_A four times 3FG% 1.000 (1-1) Miss. Valley St./11-14 FTM Western Carolina/12-7 two times .750 (3-4) Western Carolina/12-7

• Has appeared in 10 career games

West Virginia (2016-17)

- Scored three points with four rebounds and two blocks against Radford
- Had four rebounds in five minutes against UMKC
- Scored five points in nine minutes of action against Western Carolina
- Had four points and two assists against Manhattan
- Scored four points and grabbed four rebounds against Illinois in the NIT Season Tip-Off
- Scored nine points in 10 minutes against Mississippi Valley State
- Saw nine minutes of action in his first collegiate game against Mount St. Mary's

ligh School

- Signed with WVU during the November signing period
- Played for Poland at the U20 European Championships Division B group in Chalkida, Greece in the summer of 2016
- Was invited to the Poland Senior National Team training camp and was the youngest player from Poland invited to the camp
- Had nine points and 10 rebounds against Russia
- Double double with 11 points and 10 rebounds against Iceland
- Had seven points and nine rebounds against Belarus
- Averaged 8.3 points and 7.7 rebounds during the U20 European Championships
- Attended Mountain Mission School in Grundy, Virginia
- Averaged 10.8 points and 7.0 rebounds per game as a senior
- Scored 390 points while shooting 51 percent from the field
- Played for coach Pawel Mrozik at Mountain Mission
- Averaged 12.5 points, 7.5 rebounds and 1.1 blocks per game as a junior
- Played on Poland's U18/19 team at the 2015 European Championships
- \bullet Averaged 7.4 points and 3.7 rebounds per game, shooting 51.2 percent from the field
- Played AAU basketball for the West Virginia Wildcats Select


							Bender, I	Maciej												
			Total		3-Point		F-Throw	s		Rebo	unds								Scori	ng
Season	gp-gs	min/avg	fg-fga	pct	fg-fga	pct	ft-fta	pct	off	def	tot	avg	pf	fo	ast	to	blk	stl	pts	avg
2016-17 TOTAL	10-0 10-0	81/8.1 81/8.1	10-22 10-22	.455 .455	1-4 1-4	.250 .250	9-16 9-16	.563	8	11 11	19 19	1.9 1.9	9	0	4	3	4	1	30 30	3.0











James Bolden HighsSeason

14 Mount St. Marv's/11-11 Minutes Points VMI/12-10 Manhattan/11-28 Rebounds Assists New Hampshire/11-20 Turnovers Manhattan/11-28 Blocks Radford/12-20 Manhattan/11-28 Steals VMI/12-10 FGM three times .667 (2-3) two times 3FGM VMI/12-10 3FGA VMI/12-10 .667 (2-3) New Hampshire/11-20 3FG% Northern Kentucky/12-23 FTM three times

1.000 (2-2) Northern Kentucky/12-23

• Has appeared in 10 career games

West Virginia (2016-17)

- Finished with nine points on 3-of-5 shooting from 3-point range against VMI
- Scored five points against Western Carolina
- Had five points, four rebounds and two steals against Manhattan
- Scored six points on 2-of-3 shooting from 3 against New Hampshire
- Had five points against Mississippi Valley State
- Scored six points in his first collegiate game on 2-of-4 from 3-point range vs. Mount St. Mary's

West Virginia (2015-16)

• Sat out in 2015-16 after tearing the ACL in his right knee in September 2015

- Averaged 19.2 points, 4.8 rebounds and 3.9 assists per game and led Holmes High to a third straight Ninth Region finals appearance
- Shot 46.3 percent from the floor, including 33.8 percent on 3-pointers (69 of 204)
- Finished career with 2,024 points, 464 rebounds, 402 assists and 227 steals
- Averaged 20.8 points, 3.9 rebounds, 3.4 assists and 1.8 steals as a junior
- Led his team to the finals of the Ninth Region tournament, falling to eventual state champion
- Shot 35.2 percent from 3-point range and 82 percent at the free throw line
- One of three juniors to make the Louisville Courier-Journal's All-State First Team and one of two sophomores to make the first team in 2013. Made All-State First Team as a senior
- Named to the Lexington Herald-Leader's Boys All-State Basketball First Team as a senior, junior and sonhomore
- Two-time Player of the Year by the Northern Kentucky Boys' Basketball Coaches Association and the Cincinnati Enquirer
- Three-time selection to the Kentucky All-State Basketball Team
- Averaged 18.5 points, 4.0 assists, 4.6 rebounds and 2.6 steals as a sophomore
- Shot 42 percent from 3-point line and 80 percent from the foul line as a sophomore
- Holmes High finished the 2012-13 season with a 32-3 record and a spot in Kentucky's Sweet 16 round
- Played for coach Mark Listerman
- Played AAU basketball for the Kentucky Travelers

							bolueli, J	ames												
			Total		3-Point		F-Throw	s		Rebou	unds								Scorii	ng
Season	gp-gs	min/avg	fg-fga	pct	fg-fga	pct	ft-fta	pct	off	def	tot	avg	pf	fo	ast	to	blk	stl	pts	avg
2016-17	10-0	95/9.5	15-34	.441	10-25	.400	3-6	.500	5	9	14	1.4	11	0	4	5	1	5	43	4.3
TOTAL	10-0	95/9.5	15-34	.441	10-25	.400	3-6	.500	5	9	14	1.4	11	0	4	5	1	5	43	4.3









JEVON CARTER

6-2 | 200 | G | Jr.

Proviso East HS Maywood, III.



Jevon Carter Highs

		43011		
Minutes	32	N. Kentucky/12-23	38	Baylor/2-28-15
Points	15	two times	28	VMI/11-26-14
Rebounds	7	N. Kentucky/12-23	7	two times
Assists	8	Miss. Valley St./11-14	4 8	three times
Turnovers	3	New Hampshire/11	-20 5	four times
Blocks	1	four times	3	Stephen F. Austin/3-18-16
Steals	6	two times	6	four times
FGM	5	four times	12	VMI/11-26-14
FGA	11	Miss. Valley St./11-14	1 16	Baylor/2-28-15
FG% 1.000 (5-5)	Radford/12-20	1.000 (5-5)	Radford/12-20-16
3FGM	2	six times	7	Baylor/2-28-15
3FGA	6	two times	13	Baylor/2-28-15
3FG% 1.000	(1-1)	Radford/12-20	1.000 (2-2)	Kansas/1-12-16
FTM	5	Virginia/12-3	7	N. Kentucky/11-13-15
FTA	7	N. Kentucky/12-23	7	three times
FT% 1.000 (5-5)	Virginia/12-3	1.000 (7-7)	N. Kentucky/11-13-15

• Has appeared in 83 games, starting 52 contests

West Virginia (2016-17)

- Preseason All-Big 12 Honorable Mention
- Finished with 15 points, six assists and four steals at Oklahoma State
- Had 11 points, seven rebounds, four assists and four steals against Northern Kentucky
- Scored 15 points on 5-of-5 shooting with five assists and three steals against Radford
- Had 10 points, six assists and three steals against UMKC
- Season-high 13 points and match his career best with six steals against Western Carolina
- Finished with a team-high 11 points to go with five assists and three steals at Virginia
- Scored 10 points, had six rebounds and posted six steals in the NIT Season Tip-Off against Illinois
- Scored 12 points to go with five steals against New Hampshire
- Had 10 points, eight assists and four steals against Mississippi Valley State
- Scored 10 points in the season opener against Mount St. Mary's

West Virginia (2015-16)

- Named to the All-Big 12 Defensive Team
- Named to the Academic All-Big 12 Men's Basketball First Team
- Started all 35 contests at point guard
- Averaged 9.5 points and 2.9 rebounds per game
- Led the team with 114 assists and 59 steals
- \bullet Was 11th in the Big 12 in assists per game
- Finished fourth in the Big 12 in steals per game (1.69)
- \bullet Was eighth in the Big 12 in assist-to-turnover ratio
- Led the team with a 27.7 minutes per game averageHit a team-high 44 3-point field goals
- Posted a season-high 26 points on 6-of-9 shooting from 3 in the Big 12 Championship win over OU
- Finished with a career-high eight assists and seven points in the home win vs. Baylor
- Named Most Outstanding Player of the Chesapeake Energy Capital Classic
- Named to the all-tournament team at the Las Vegas Invitational
- Started the season opener vs. N. Kentucky, finishing with 24 points, six assists and five steals

West Virginia (2014-15)

- Named to the All-Big 12 Defensive Team
- \bullet Named to the Academic All-Big 12 Rookie Team
- Appeared in all 35 games, starting four contests
- Averaged 8.1 points and 2.3 rebounds per game
- Was second on the team with 62 assists
 Led the Mountaineers in steals with 67
- Set the WVU freshman record for steals (67)
- 67 steals tied for the eighth most in a season in school history
- Led WVU with 48 3-point field goals
- 11 games in double figures
- Made his first career start at Baylor and finished with a game-high 25 points
- Was 7-of-13 from 3 at Baylor, marking the 15th time a WVU player had 7 or more 3s in a game
- Had eight points vs. TCU, including the two game winning free throws with 0.9 seconds left in OT
- Named the Eddie Barrett Most Outstanding Player of the Chesapeake Energy Capital Classic
- Scored 28 points on 12-of-14 shooting in 17 minutes against VMI
- With 28 points, he was three points shy of tying the school record for points in a game by a WVU freshman

			Total		3-Point	t	F-Throw	s		Rebo	ounds								Scori	ing
Season	gp-gs	min/avg	fg-fga	pct	fg-fga	pct	ft-fta	pct	off	def	tot	avg	pf	fo	ast	to	blk	stl	pts	avg
2014-15	35-4	832/23.8	95-264	.360	48-153	.314	47-61	.770	39	43	82	2.3	67	0	62	41	3	67	285	8.1
2015-16	35-35	970/27.7	111-290	.383	44-144	.306	67-90	.744	25	75	100	2.9	85	0	114	58	10	59	333	9.5
2016-17	13-13	346/26.6	45-99	.455	17-51	.333	26-33	.788	6	38	44	3.4	25	0	59	20	5	43	133	10.2
TOTAL	83-52	2148/25.9	251-653	.384	109-348	.313	140-184	.761	70	156	226	2.7	177	0	235	119	18	169	751	9.0

Carter, Jevon









Minutes

CHASE HARLER 6-3 | 200 | G | Fr.

Wheeling Central Catholic HS Moundsville, W.Va.



Chase Harler Highs

Season

two times New Hampshire/11-20 Points Mount St. Mary's/11-11 Rebounds Assists three times Turnovers three times Blocks New Hampshire/11-20 Steals FGM New Hampshire/11-20 FGA New Hampshire/11-20 Miss. Valley St./11-14 FG% 3FGM New Hampshire/11-20 3FGA New Hampshire/11-20 3FG% .600 (3-5) New Hampshire/11-20 FTM three times FTA three times .500 (1-2) three times

• Has appeared in 10 career games

West Virginia (2016-17)

- Scored two points against Radford
- \bullet Had four points in five minutes against UMKC
- Scored three points and had two assists against Manhattan
- Had nine points on 3-of-5 shooting from 3-point range against New Hampshire
- Scored first career basket against Mississippi Valley State and finished with three points
- Scored one free throw against Mount St. Mary's in his collegiate debut

High School

- Came to West Virginia from Wheeling Central HS
- Signed with the Mountaineers during the November signing period
- Two-time West Virginia Gatorade Boys Basketball Player of the Year
- Averaged 24.4 points, 6.7 rebounds, 2.4 assists and 1.4 blocks per game as a senior
- USA Today American Family Insurance All-USA West Virginia Player of the Year
- Three-time West Virginia First Team All-State selection
- Led Wheeling Central to the Class A W.Va. state championship finals
- Helped the Maroon Knights to the 2014 championship and a runner-up finish in 2015
- Appeared in the North-South Boys Basketball game
- Captain of the Class A All-State Team
- Three-time selection to the All-OVAC First Team
- Played for coach Mel Stephens
- Set the school record for career points in his junior year
- Averaged 24.5 points, 6.0 rebounds, 4.0 assists and 1.7 blocks per game as a junior
- Played AAU basketball with the West Virginia Wildcats Select
- Averaged 22 points, seven rebounds and four assists on Wheeling Central's Class A state championship winning team as a sophomore

	Harler, Chase
1	

			Total		3-Point		F-Throw	s		Rebo	unds								Scori	ng
Season	gp-gs	min/avg	fg-fga	pct	fg-fga	pct	ft-fta	pct	off	def	tot	avg	pf	fo	ast	to	blk	stl	pts	avg
2016-17	10-0	81/8.1	8-25	.320	4-10	.400	3-7	.429	1	5	6	0.6	9	0	7	3	0	6	23	2.3
TOTAL	10-0	81/8.1	8-25	.320	4-10	.400	3-7	.429	1	5	6	0.6	9	0	7	3	0	6	23	2.3









SAGABA KONATE

6-8 | 250 | F | Fr.

Kennedy Catholic HS Bamako, Mali



Sagaba Konate Highs

Season

19 Miss. Valley St./11-14 Minutes Oklahoma State/12-30 Points Mount St. Mary's/11-11 Assists two times Miss. Valley St./11-14 Turnovers Blocks 4 two times New Hampshire/11-20 Steals FGM Oklahoma State/12-30 two times FG% 1.000 (3-3) N. Kentucky/12-23 3FGM

3FGA 0 3FG% .000

FTM 5 Mount St. Mary's/11-11 FTA 6 Mount St. Mary's/11-11

FT% 1.000 (2-2) two times

• Has appeared in 12 career games

West Virginia (2016-17)

- Scored 12 points in 13 minutes of action at Oklahoma State
- Finished with six points (3-3 from field) and four blocks in eight minutes vs. Northern Kentucky
- Had three points and a block against Radford
- Finished with four points and two steals against UMKC
- Had five points, four rebounds, four blocks and two steals in 13 minutes vs. Western Carolina
- Had seven points, four rebounds and two blocks against Manhattan
- Scored five points and grabbed four steals against Illinois in the NIT Season Tip-Off
- · Made his first collegiate start and had three steals against New Hampshire
- Finished with eight points, five rebounds and three blocks against Mississippi Valley State
- Scored II points and grabbed six rebounds in his first collegiate game against Mount St. Mary's

High Schoo

- Signed with West Virginia during the November signing period
- Came to West Virginia from Kennedy Catholic HS in Hermitage, Pennsylvania
- Led Kennedy Catholic to its first Pennsylvania state championship in 15 years in 2016
- Scored 17 points, grabbed 22 rebounds and blocked two shots in the finals against MC&S
- Averaged 15.5 points, 11.1 rebounds and 2.2 blocks per game as a senior
- Pennsylvania Class A State Player of the Year
- Scored 27 points and grabbed 27 rebounds against Lincoln Park Charter
- Had 14 points and 15 rebounds against Constitution
- Averaged 16.3 points, 10.5 rebounds and 2.9 blocks per game as a junior
- Played for coach Rick Mancino
- Helped lead Kennedy Catholic to a 24-5 record as a junior
- Came to the United States prior to his junior year
- Played AAU Basketball for the Penn Ohio Athletic Club

							Konate, S	agaba	1											
			Total		3-Point		F-Throw	s		Rebo	unds								Scori	ng
Season	gp-gs	min/avg	fg-fga	pct	fg-fga	pct	ft-fta	pct	off	def	tot	avg	pf	fo	ast	to	blk	stl	pts	avg
2016-17	13-1	127/9.8	26-48	.542	0-0	.000	13-23	.565	14	20	34	2.6	21	0	4	12	20	7	65	5.0
TOTAL	13-1	127/9.8	26-48	.542	0-0	.000	13-23	.565	14	20	34	2.6	21	0	4	12	20	7	65	5.0











James Long Highs

	Sea	ason	Ca	reer
Minute	is 12	Western Carolina/	12-7 12	Western Carolina/12-7-16
Points	10	Manhattan/11-28	10	Manhattan/11-28-16
Rebou	nds 1	three times	1	four times
Assists	2	New Hampshire/1	1-20 2	New Hampshire/11-20-16
Turnov	ers 1	two times	1	two times
Blocks	0		0	
Steals	3	New Hampshire/1	1-20 3	New Hampshire/11-20-16
FGM	3	Manhattan/11-28	3	Manhattan/11-28-16
FGA	4	Manhattan/11-28	4	Manhattan/11-28-16
FG%	.750 (3-4)	Manhattan/11-28	1.000 (1-1)	three times
3FGM	2	three times	2	three times
3FGA	3	two times	3	two times
3FG%	1.000 (2-2)	two times	1.000 (2-2)	two times
FTM	2	Manhattan/11-28	2	Manhattan/11-28-16
FTA	3	Manhattan/11-28	3	Manhattan/11-28-16
FT%	.667 (2-3)	Manhattan/11-28	.667 (2-3)	Manhattan/11-28-16

• Has appeared in 20 games at WVU

West Virginia (2016-17)

- Scored six points on 2-of-2 shooting from 3 against UMKC
- Had a career-best 10 points in eight minutes against Manhattan
- Scored six points on 2-of-2 from 3 to go with three steals against New Hampshire
- Had two steals in seven minutes against Mississippi Valley State
- Played three minutes in the opener against Mount St. Mary's

West Virginia (2015-16)

• Did not see game action

West Virginia (2014-15)

- Saw action in 10 games
- Scored three points on 1-of-1 from 3-point range against Virginia Tech
- Saw three minutes of action against Wofford
- Played one minute at Northern Kentucky
- Had two points with a rebound against College of Charleston
- Scored two points against VMI in five minutes of action
- Played two minutes vs. George Mason
- Played two minutes against Lafayette

West Virginia (2013-14)

• Sat out due to NCAA transfer rules

Wofford

- Played in seven games at Wofford during the 2012-13 season
- Went 1-of-2 from the free throw line against Elon

High School

- Played three seasons at Woodberry Forest School in Virginia
- Scored 1,300 points in his career
- Named All-Conference as a senior, averaging 18.0 points and four assists per game
- Averaged 16.0 points per game as a junior, earning All-Conference honors
- As a sophomore, averaged 15.0 points per game and was named All-Conference
- Also ran cross country during his sophomore year as his team captured the state championship

 Spent freshman year at Hargrave Military Academy, where he played f 	football and basketball
---	-------------------------

							Long, Ja	ames												
			Total		3-Point	- 1	F-Throw	s		Rebo	unds	- 1							Scori	ng
Season	gp-gs	min/avg	fg-fga	pct	fg-fga	pct	ft-fta	pct	off	def	tot	avg	pf	fo	ast	to	blk	stl	pts	avg
2014-15	10-0	21/2.1	3-6	.500	1-3	.333	0-0	.000	1	1	2	0.2	2	0	0	0	0	0	7	0.7
2016-17	10-0	67/6.7	7-18	.389	6-14	.429	2-3	.667	1	2	3	0.3	7	0	3	2	0	8	22	2.2
TOTAL	20-0	88/4.4	10-24	.417	7-17	.412	2-3	.667	2	3	5	0.3	9	0	3	2	0	8	29	1.5











Elijah Macon Highs

	260	12011	Ld	reer
Minute	ıs 17	two times	24	two times
Points	11	Western Carolina/12-7	7 18	Stetson/11-20-15
Rebou	nds 7	UMKC/12-17	10	Bethune-Cookman/11-23-15
Assists	1	five times	3	Baylor/2-28-15
Turnov	ers 2	N. Kentucky/12/23	4	Virginia/12-8-15
Blocks	3	Mount St. Mary's/11-11	3	three times
Steals	1	four times	2	three times
FGM	3	four times	8	Stetson/11-20-15
FGA	7	Radford/12-20	8	five times
FG%	1.000 (1-1)	Manhattan/11-28 1.0	000 (8-8)	Stetson/11-20-15
3FGM	0		0	
3FGA	0		0	
3FG%	.000		.000	
FTM	5	Western Carolina/12-7	7 5	two times
FTA	7	Western Carolina/12-7	7 8	Baylor/2-7-15
FT%	1.000 (3-3)	Illinois/11-24 1.0	000 (5-5)	Wofford/12-22-14

• Has played in 79 games, starting 12 contests

West Virginia (2016-17)

- Had eight points and seven rebounds in 15 minutes against UMKC
- Scored eight points and had six rebounds against VMI
- Posted a season-high 11 points against Western Carolina
- Had nine points and six rebounds in 12 minutes in the NIT Season Tip-Off against Illinois
- Scored six points against Mississippi Valley State
- Started and scored five points in the opener against Mount St. Mary's

West Virginia (2015-16)

- Played in all 35 games, starting one contest
- Averaged 4.5 points and 3.0 rebounds per game
- Shot 52.6 percent from the field
- Had 16 blocks and 12 steals
- Averaged 13.2 minutes per contest
- Scored six points against Kansas in the Big 12 Championship
- Made his first start of the season against Texas Tech and finished with eight points
- Scored four points at Kansas
- Grabbed seven rebounds against Kansas State
- Scored eight points against Texas
- Had nine points and grabbed four rebounds at Oklahoma
- \bullet Scored nine points with five rebounds in the win at Kansas State
- Scored nine points at Virginia Tech
- Scored 12 points against Marshall
- Had eight points and five rebounds against UL Monroe
- Scored five points with two blocks against Richmond
- First career double-double with 13 points and 10 rebounds against Bethune-Cookman
- Scored a career-high 18 points (8-of-8 from the field) with seven rebounds against Stetson

West Virginia (2014-15)

- Named to the Academic All-Big 12 Men's Basketball Second Team
- Played in 34 games, starting one contest
- Averaged 4.3 points and 2.7 rebounds per game
- Averaged 13.1 minutes per contest
- Shot 45.8 percent from the field
- Had 25 assists, 16 blocks and 10 steals
- Team wore RMP patch on their uniforms in memory of his mother, Renai Payne, who passed away on Nov. 16 after a courageous battle with cancer
- Scored eight points with four rebounds against Oklahoma State
- Scored nine points and had five rebounds at Baylor
- Made his first career start at Oklahoma, finished with eight points
- Scored nine points in nine minutes against Oklahoma
- First game in double figures (11 points) against Wofford
- \bullet Had six points with seven rebounds and two blocks against UConn in Puerto Rico Tip-Off Champ.
- Scored nine points against George Mason
- Scored five points against Monmouth in his first game as a Mountaineer

West Virginia (2013-14)

Sat out from competition

							Macon, I	<u>-IIJah</u>												
			Total		3-Point		F-Throw	s		Rebo	ounds								Scori	ng
Season	gp-gs	min/avg	fg-fga	pct	fg-fga	pct	ft-fta	pct	off	def	tot	avg	pf	fo	ast	to	blk	stl	pts	avg
2014-15	33-1	433/13.1	55-120	.458	0-0	.000	31-60	.517	42	46	88	2.7	63	1	25	41	16	10	141	4.3
2015-16	35-1	462/13.2	60-114	.526	0-0	.000	37-80	.463	43	62	105	3.0	68	3	18	33	16	12	157	4.5
2016-17	11-10	140/12.7	21-41	.512	0-0	.000	17-29	.586	16	19	35	3.2	17	0	5	7	3	4	59	5.4
TOTAL	79-12	1035/13.1	136-275	.495	0-0	.000	85-169	.503	101	127	228	2.9	148	4	48	81	35	26	357	4.5









6-3 | 200 | G | Jr.

Notre Dame Prep **Dunbar HS**

Baltimore, Md.



Daxter Miles Jr. Highs

	260	12011	,	Lai	eei
Minutes	24	Oklahoma State	/12-30 42	2	Kansas/3-3-15
Points	22	Oklahoma State	/12-30 2	3	Kansas/3-3-15
Rebounds	3	Manhattan/11-28	3 6	5	two times
Assists	3	five times		5	Baylor/2-28-15
Turnovers	2	VMI/12-10	4	4	Kansas/3-3-15
Blocks	1	two times		1	six times
Steals	4	UMKC/12-17	6	5	San Diego St./11-27-15
FGM	9	Oklahoma State	/12-30	9	Oklahoma State/12-30-16
FGA	14	Oklahoma State	/12-30 15	5	Kansas/3-3-15
FG% 1.000	(3-3)	Virginia/12-3	1.000 (3-3	3)	Virginia/12-3-16
3FGM	5	VMI/12-10		5	three times
3FGA	6	two times	10)	Texas Tech/3-2-16
3FG% 1.000	(1-1)	two times	1.000 (2-2	2)	Oklahoma State/2-21-15
FTM	3	two times	4	4	two times
FTA	6	VMI/12-10	8	3	two times
FT% 1.000	(2-2)	two times	1.000 (3-3	3)	two times

• Has played in 77 games, starting 72 of those contests

West Virginia (2016-17)

- Preseason All-Big 12 Honorable Mention
- Scored a season-high 22 points on 9-of-14 shooting at Oklahoma State
- Had nine points and three steals against Northern Kentucky
- Had 12 points, three assists and four steals against UMKC
- Scored 20 points on 5-of-6 shooting from 3-point range against VMI
- Finished with seven points on 3-of-3 shooting at Virginia
- Scored 11 points against Manhattan
- Had eight points, two assists and three steals in his first game of the season against Illinois

West Virginia (2015-16)

- Named to the Academic All-Big 12 Men's Basketball First Team
- Averaged 9.4 points and 2.1 rebounds per game
- Averaged 24.9 minutes per contest
- Shot 42.7 percent from the field
- Made 40 3-point field goals • Had 43 assists and 46 steals
- Ranked 11th in the Big 12 in steals per game (1.44)
- Scored 15 points on 5-of-10 shooting from 3-point range against Texas Tech
- Missed the Texas and Oklahoma games with a strained right hamstring
- Had a season-high 20 points, including 4-of-5 from 3-point range, in the home win vs. Baylor
- Scored 11 points at Texas Tech and at Iowa State
- Missed the first game of his career against Oklahoma State with a sore ankle
- Scored 14 points, including 3-of-5 from 3-point range, at TCU
- Scored 12 points against Eastern Kentucky
- Had 14 points and five steals against Marshall
- Scored 18 points on 4-of-7 shooting from 3 against UL Monroe
- Scored 18 points with four steals against Kennesaw State
- Named to the all-tournament team at the Las Vegas Invitational
- Scored 14 points and had six steals in the win over San Diego State
- Had 14 points against Bethune Cookman
- Scored 13 points against Stetson
- Scored 19 points with three assists and four steals in the opener against Northern Kentucky

West Virginia (2014-15)

- Started all 35 games as a true freshman
- Named to the Academic All-Big 12 Rookie Team
- Averaged 7.3 points and 2.3 rebounds per game
- Averaged 20.5 minutes per contest
- Hit 41 3-point field goals
- Had 34 assists and 38 steals
- Recorded double figures in 15 games
- Scored 12 points against Maryland in the NCAA Tournament
- Scored 15 points against Oklahoma State
- Had a career-high 23 points at Kansas
- Had 12 points to go with five steals and three assists in the win over Texas
- Scored 10 points, including the game-tying basket at the end of regulation against TCU
- Scored 10 points in the win over UConn in the Puerto Rico Tip-Off Championship

							Miles Jr.,	Daxte	r											
		- 1	Total		3-Point		F-Throw	s		Rebo	unds								Scori	ng
Season	gp-gs	min/avg	fg-fga	pct	fg-fga	pct	ft-fta	pct	off	def	tot	avg	pf	fo	ast	to	blk	stl	pts	avg
2014-15	35-35	718/20.5	93-228	.408	41-115	.357	28-53	.528	40	40	80	2.3	89	1	34	25	2	38	255	7.3
2015-16	32-30	797/24.9	106-248	.427	40-132	.303	50-83	.602	24	44	68	2.1	85	1	43	43	2	46	302	9.4
2016-17	10-7	177/17.7	39-69	.565	16-32	.500	13-23	.565	8	8	16	1.6	22	0	19	6	2	17	107	10.7
TOTAL	77-72	1692/22.0	238-545	.437	97-279	.348	91-159	.572	72	92	164	2.1	196	2	96	74	6	101	664	8.6

Miles Ir Dayter










TEYVON MYERS

6-2 | 185 | G | Sr.

Williston State College Grover Cleveland HS Brooklyn, N.Y.



Teyvon Myers Highs

	Sea	ison	Car	eer
Minutes	22	Temple/11-25	22	Temple/11-25-16
Points	15	Temple/11-25	15	Temple/11-25-16
Reboun	ids 4	Miss. Valley St./11-14	1 4	Miss. Valley St./11-14-16
Assists	4	Oklahoma State/12	2-30 4	Oklahoma State/12-30-16
Turnove	ers 3	two times	3	two times
Blocks	1	VMI/12-10	1	VMI/12-10-16
Steals	3	Western Carolina/1	2-7 3	Western Carolina/12-7-16
FGM	7	Temple/11-25	7	Temple/11-25-16
FGA	11	Temple/11-25	11	Temple/11-25-16
FG%	.750 (3-4)	West. Carolina/12-7	1.000 (2-2)	two times
3FGM	2	two times	2	three times
3FGA	3	two times	5	Bethune-Cookman/11-23-15
3FG%	1.000 (1-1)	three times	1.000 (1-1)	five times
FTM	5	two times	5	two times
FTA	6	VMI/12-10	6	VMI/12-10-16
FT% 1.	.000 (5-5)	N. Kentucky/12-23	1.000 (5-5)	N. Kentucky/12-23-16

• Has played in 42 games, starting four contests

West Virginia (2016-17)

- Finished with 13 points in 14 minutes of action against Northern Kentucky
- Had 10 points against UMKC
- Scored nine points against VMI
- Finished with 10 points and three steals against Western Carolina
- Scored six points with two assists at Virginia
- Posted a career-high 15 points on 7-of-11 shooting against Temple in the NIT Season Tip-Off
- Scored eight points against Illinois in the NIT Season Tip-Off
- Had 11 points of 5-of-8 shooting in 16 minutes against New Hampshire
- Scored a career-best 12 points against Mississippi Valley State
- Scored eight points in the season opener against Mount St. Mary's

West Virginia (2015-16)

- Averaged 2.4 points and 0.8 rebounds per game
- Averaged 8.6 minutes per game
- Had 15 assists and seven steals
- Hit nine 3-point field goals
- \bullet Finished with seven points in the win at Oklahoma State
- \bullet Started and finished with two points against lowa State
- Started and scored two points against Oklahoma
- Made his first collegiate start at Texas and finished with six points
- Scored two points at Kansas and against TCU
- Was 2-of-2 from the field for five points in the win at lowa State
- Scored seven points with three rebounds in eight minutes against Kansas State
- Finished with three assists in five minutes at Texas Tech
- Had four points playing a season-high 18 minutes against Oklahoma State
- Scored four points at Kansas State
- Had five points against Eastern Kentucky
- Scored five points against UL Monroe
- Had 10 points against Bethune-Cookman
- Scored three points against Stetson

Prior to West Virginia

- Previously attended Williston State College in Williston, North Dakota
- Leading scorer in junior college at 25.0 points per game on 45.4 percent shooting in 2014-15
- Shot 36.7 percent (77-of-210) from 3-point range and 85.2 percent (195-of-229) from the free throw line
- Averaged 4.0 rebounds and 3.4 assists per game, and recorded 46 steals in 30 games
- Reached double figures in every game and had a season-high 55 points against North Dakota State College of Science
- Had 22 games of 20 points or more and seven games with 30 or more points
- Started 28 of 38 contests and led Williston to a school-record 25 regular season wins and a national ranking of No. 14
- Region 13 Division I NJCAA All-Region Team
- Honorable Mention All-American by NJCAA
- Previously attended Allan Hancock College in Santa Maria, California
- Averaged 26.5 points per game

							Myers, I	eyvon												
		1	Total		3-Point	:	F-Throw	s		Rebo	unds								Scorii	ng
Season	gp-gs	min/avg	fg-fga	pct	fg-fga	pct	ft-fta	pct	off	def	tot	avg	pf	fo	ast	to	blk	stl	pts	avg
2015-16	29-4	249/8.6	21-59	.356	9-29	.310	18-23	.783	4	18	22	0.8	23	0	15	16	0	7	69	2.4
2016-17	13-0	215/16.5	40-85	.471	8-16	.500	25-32	.781	7	12	19	1.5	21	0	18	15	1	11	113	8.7
TOTAL	42-4	464/11.0	61-144	.424	17-45	.378	43-55	.782	11	30	41	1.0	44	0	33	31	1	18	182	4.3









TARIK PHILLIP 6-3 | 195 | G | Sr. Independence CC Queen City Prep (N.C.) Brooklyn, N.Y.

Tarik Phillip Highs Season Careel

	250	13011	Ca	ileei
Minutes	31	Oklahoma State/12-30	34	Oklahoma/2-20-16
Points	16	N. Kentucky/12-23	22	Iowa State/2-22-16
Rebound	ls 5	two times	5	six times
Assists	8	Oklahoma State/12-30	10	Stetson/11-20-15
Turnover	s 3	two times	6	Stephen F. Austin/3-18-1
Blocks	1	Oklahoma State/12-30	3	TCU/3-10-16
Steals	5	Western Carolina/12-7	5	two times
FGM	7	N. Kentucky/12-23	7	N. Kentucky/12-23-16
FGA	11	N. Kentucky/12-23	11	two times
FG% 1.0	000 (4-4)	Miss. Valley St./11-141.00	O (2-2)	four times
3FGM	2	four times	6	Iowa State/2-22-16
3FGA	4	two times	8	Iowa State/2-22-16
3FG% 1	.000 (1-1)	Miss. Valley St./11-141.00) (2-2)	Marshall/12-17-15
FTM	4	New Hampshire/11-20	8	two times
FTA	6	New Hampshire/11-20	9	three times
FT% 1.0	000 (2-2)	two times 1.000	(8-8)	LSU/12-4-14

• Has appeared in 82 games, making six career starts

West Virginia (2016-17)

- Dished out a season-high eight assists at Oklahoma State
- Posted a game-high 16 points on 7-of-11 shooting against Northern Kentucky
- Scored 13 points with five assists, four rebounds and two steals against Radford
- Finished with eight points, five assists and five steals against Western Carolina
- Had seven points and two assists at Virginia
- Scored 13 points against Temple in the NIT Season Tip-Off
- Had seven points and two steals against Illinois in the NIT Season Tip-Off
- Had 10 points, five rebounds, four assists and two steals against New Hampshire
- Scored nine points with five rebounds against Mississippi Valley State
- Made first career start against Mount St. Mary's and finished with nine points

West Virginia (2015-16)

- Appeared in all 35 contests
- Averaged 9.3 points and 2.5 rebounds per game
- Shot 41.7 percent from the field and 40.9 percent from 3-point range
- Shot 70.5 percent from the free throw line with a team-leading 103 made free throws
- Had 98 assists and 53 steals
- Averaged 22.3 minutes per game off the bench
- Was eighth in the Big 12 in steals per game (1.51)
- Finished 14th in the Big 12 in free throw percentage
- Finished with 13 points and three blocks against TCU in the Big 12 Championship
- Scored 11 points at Baylor
- Had 13 points against Texas Tech
- Scored a career-high 22 points, including 6-of-8 from 3-point range, against lowa State
- Posted a team-high 17 points against Oklahoma
- Had 19 points and four assists at Texas
- Scored 11 points at Kansas
- Had nine points and seven assists in the win at lowa State
- Had 15 points at Florida, including three 3-point field goals
- \bullet Scored 20 points, including eight points in the final 58 seconds, in the win at Texas Tech
- Had seven points, five rebounds, two assists, one block and three steals at Oklahoma
- \bullet Scored a career-high 18 points with three assists in the win at TCU
- Posted 14 points, including the go-ahead basket, in the double-overtime win at Kansas State
- Scored 12 points at Virginia Tech
- Had nine points and five assists against Eastern Kentucky
- Scored 11 points with four assists against Marshall
- Had 10 points and four assists against UL Monroe
- Registered a career-high 10 assists against Stetson

West Virginia (2014-15)

- Appeared in 34 games as a sophomore
- Averaged 4.1 points per contest
- Shot 46.9 percent from the field
- Averaged 12.9 minutes per game
- Had 28 assists and 38 steals
- Had six points and four rebounds against Maryland in the NCAA Tournament
- Scored nine points against Buffalo in the NCAA Tournament, including a late 3 to help seal the win

							Phillip,	<u> </u>												
		1	Total		3-Point		F-Throw	s		Rebo	unds								Scorii	ng
Season	gp-gs	min/avg	fg-fga	pct	fg-fga	pct	ft-fta	pct	off	def	tot	avg	pf	fo	ast	to	blk	stl	pts	avg
2014-15	34-0	439/12.9	45-96	.469	6-28	.214	42-61	.689	21	30	51	1.5	49	0	28	33	2	38	138	4.1
2015-16	35-0	782/22.3	93-223	.417	36-88	.409	103-146	.705	24	63	87	2.5	87	3	98	71	9	53	325	9.3
2016-17	13-6	278/21.4	41-83	.494	12-32	.375	15-27	.556	6	33	39	3.0	20	0	42	16	1	24	109	8.4
TOTAL	82-6	1499/18.3	179-402	.445	54-148	.365	160-234	.684	51	126	177	2.2	156	3	168	120	12	115	572	7.0











Logan Routt Highs Season

Minutes 5 two times UMKC/12-17 Points Rebounds two times Assists Western Carolina/12-7 Turnovers two times Blocks New Hampshire/11-20 Steals FGM three times Manhattan/11-28 FG% 1.000 (1-1) two times 3FGM 3FGA Ω 3FG% .000 FTM UMKC/12-17 2 three times FT% 1.000 (2-2) UMKC/12-17

• Has appeared in nine career games

West Virginia (2016-17)

- Saw two minutes of action against Northern Kentucky
- Had one points in two minutes of action against Radford
- Scored four points with three rebounds and two blocks in three minutes vs. UMKC
- Played five minutes against Western Carolina
- Scored three points and grabbed three rebounds in five minutes of action vs. Manhattan
- Played three minutes against Illinois in the NIT Season Tip-Off
- Scored his first collegiate basket against New Hampshire
- Played three minutes in his first collegiate game vs. Mississippi Valley State

West Virginia (2015-16)

• Sat out his freshman season from competition

In High School

- Tallied 1,089 career points at Cameron High
- Scored 493 points as a senior
- Averaged 20 points, four assists, 14 rebounds and six blocks per game
- Set school records for blocks in a season (146) and career (325)
- Shot 66 percent from the field
- Had 22 double-doubles and three triple-doubles
- Mason-Dixon Co-Player of the Year
- Named an OVAC All-Star and North-South All-Star
- All-State Class A First Team
- All-USA Today Team Second Team selection
- Played for coach Chad Clutter
- Played AAU basketball for the West Virginia Reign
- Was a three-year starter at guarterback
- Captain who was named honorable mention all-state
- Recorded 13 wins as a starter
- Played baseball for three years in high school
- Earned OVAC First-Team honors
- Was OVAC Player of the Year Runner-Up
- Had eight career home runs and hit .380 as a junior
- Earned third team all-state honors

							Routt, L	ogan												
			Total		3-Point		F-Throw	s		Rebo	unds							- [Scori	ng
Season	gp-gs	min/avg	fg-fga	pct	fg-fga	pct	ft-fta	pct	off	def	tot	avg	pf	fo	ast	to	blk	stl	pts	avg
2016-17	9-0	28/3.1	3-4	.750	0-0	.000	4-6	.667	7	4	11	1.2	6	0	1	2	3	0	10	1.1
TOTAL	9-0	28/3.1	3-4	.750	0-0	.000	4-6	.667	7	4	11	1.2	6	0	1	2	3	0	10	1.1












Grady HS Decatur, Ga.



Brandon Watkins Highs

	269	ison		car	eer
Minutes	25	Oklahoma Sta	ite/12-30	25	two times
Points	12	UMKC/12-17		14	Kansas State/2-11-15
Rebounds	10	VMI/12-10		11	Marshall/12-14-13
Assists	1	four times		2	two times
Turnovers	2	Oklahoma Sta	ite/12-30	4	Marshall/12-14-14
Blocks	3	N. Kentucky/12	2-23	5	Texas/1-13-14
Steals	2	three times		2	six times
FGM	4	four times		6	two times
FGA	9	Miss. Valley St	./11-14	11	Texas/3-13-14
FG% 1.00	0 (4-4)	UMKC/12-17	1.000 (4	-4)	UMKC/12-17-16
3FGM	0			0	
3FGA	0			0	
3FG%	.000		.0	00	
FTM	5	VMI/12-10		5	VMI/12-10-16
FTA	7	VMI/12-10		7	VMI/12-10-16
FT% .80	0 (4-5)	UMKC/12-17	2-2 (1.00	00)	three times

• Has played in 90 career games, making three starts

West Virginia (2016-17)

- Started at Oklahoma State and finished with nine points and six rebounds
- Made his first start of the year, finishing with eight points, five rebounds and three blocks vs. NKU
- Had seven points and five rebounds in 11 minutes of action vs. Radford
- Posted a season-high 12 points on 4-of-4 shooting in 10 minutes against UMKC
- Registered his first double-double of the season with 11 points and 10 rebounds against VMI
- · Scored six points with three rebounds and two steals at Virginia
- Posted seven points with two steals against Manhattan
- Scored six points on 3-of-3 shooting from the field against Illinois in the NIT Season Tip-Off
- Had eight points, seven rebounds and two blocks against Mississippi Valley State
- Scored nine points and grabbed eight rebounds in 12 minutes against Mount St. Mary's

West Virginia (2015-16)

- Played in 23 contests
- Scored 14 points and grabbed 24 rebounds
- Blocked six shots
- Missed the first six games recovering from off-season knee surgery
- Scored two points at Florida
- Had two points and two rebounds against Oklahoma State
- Grabbed five rebounds and had two blocks in the win at TCU
- Scored six points with six rebounds in his first game back against Kennesaw State

West Virginia (2014-15)

- Named to the Academic All-Big 12 Men's Basketball Second Team
- Played in 23 games before a knee injury sidelined him for the remainder of the season
- Averaged 1.9 points and 1.4 rebounds per game
- Finished with a career-high 14 points and nine rebounds in 17 minutes in the win over Kansas State
- Had two blocks at Oklahoma
- Scored two points against Texas Tech
- Had four points and four rebounds at Texas Tech
- Finished with six points and eight rebounds in seven minutes at TCU
- Missed the first seven games due to illness
- · Returned for the LSU game and finished with two points and two blocks

West Virginia (2013-14)

- Played in 32 games, making one start
- Averaged 11.3 minutes per game
- Averaged 2.7 points and 2.8 rebounds per contest
- Shot 45.2 percent from the field
- Led West Virginia in blocks with 24
- Team-highs of 10 points and seven rebounds against Texas in Big 12 Championship
- Grabbed five rebounds against lowa State
- Had six rebounds, five blocks and four points against Texas
- Made his first career start vs. William & Mary, finished with two points and four rebounds
- Had eight rebounds, three blocks and two steals in 16 minutes against Purdue
- Named Most Outstanding Player of the Chesapeake Energy Capital Classic
- First career double-double with 12 points and 11 rebounds against Marshall

							Watkins, B	rando	n											
			Total		3-Point		F-Throw	s		Rebo	unds								Scorii	ng
Season	gp-gs	min/avg	fg-fga	pct	fg-fga	pct	ft-fta	pct	off	def	tot	avg	pf	fo	ast	to	blk	stl	pts	avg
2013-14	32-1	361/11.3	38-84	.452	0-0	.000	9-25	.360	38	51	89	2.8	78	3	10	10	24	11	85	2.7
2014-15	23-0	154/6.7	19-41	.463	0-0	.000	6-14	.429	21	12	33	1.4	27	0	4	15	14	5	44	1.9
2015-16	23-0	125/5.4	6-18	.333	0-0	.000	2-6	.333	10	14	24	1.0	30	0	4	10	6	1	14	0.6
2016-17	12-2	183/15.3	38-59	.644	0-0	.000	15-30	.500	20	36	56	4.7	19	0	4	8	11	10	91	7.6
TOTAL	90-3	823/9.1	101-202	.500	0-0	.000	32-75	.427	89	113	202	2.2	154	3	22	43	55	27	234	2.6











Lamont West Highs

Season

Minutes 18 New Hampshire/11-20 Points 13 New Hampshire/11-20 Rebounds Mount St. Mary's/11-11 New Hampshire/11-20 Assists UMKC/12-17 Turnovers five times Steals six times FGM New Hampshire/11-20 FGA two times Oklahoma State/12-30 FG% 1.000 (3-3) Oklahoma State/12-30 3FGM UMKC/12-17 3FG% 1.000 (3-3) Oklahoma State/12-30 FTM Manhattan/11-28 FΤΔ Manhattan/11-28 FT% 1.000 (4-4) Miss. Valley St./11-14

• Has played in 13 career games

West Virginia (2016-17)

- Had nine points on 3-of-3 shooting from 3-point range at Oklahoma State
- Finished with 10 points in 12 minutes against UMKC
- Had seven points in nine minutes against VMI
- Scored eight points, including two 3-pointers, in nine minutes at Virginia
- Had six points on 6-of-8 shooting from the free throw line against Manhattan
- Scored seven points in nine minutes against Illinois in the NIT Season Tip-Off
- Had 13 points on 5-of-8 shooting and three assists in 18 minutes against New Hampshire
- Scored 12 points in nine minutes against Mississippi Valley State
- Scored seven points and grabbed eight rebounds vs. Mount St. Mary's in his first collegiate game

West Virginia (2015-16)

• Sat out his first season from competition

In High School

- Averaged 17.8 points, 7.7 rebounds, 1.4 assists and 2.6 blocks per game at Miller Grove High in Lithonia, Georgia
- Shot 59 percent from the field and 73 percent from the free throw line
- Led Miller Grove to a 27-4 record and a 14-0 mark in Region 6-AAAAA, falling shy of the Class AAAAA state championship
- Had double-doubles with 11 points and 12 rebounds against Druid Hills and 14 points and 10 rebounds against Southwest DeKalb
- Played for coach Sharman White
- Earned a spot on the 2015 DeKalb County Boys' All-Star team
- Earned Class AAAAA Georgia All-State Honorable Mention honors
- Previously attended Withrow High in Cincinnati, the same school as current Mountaineer Devin Williams

							West, La	mont												
		1	Total	1	3-Point		F-Throw	s		Rebo	unds								Scori	ng
Season	gp-gs	min/avg	fg-fga	pct	fg-fga	pct	ft-fta	pct	off	def	tot	avg	pf	fo	ast	to	blk	stl	pts	avg
2016-17	13-0	141/10.8	28-61	.459	12-32	.375	22-29	.759	12	17	29	2.2	22	0	10	4	5	6	90	6.9
TOTAL	13-0	141/10.8	28-61	.459	12-32	.375	22-29	.759	12	17	29	2.2	22	0	10	4	5	6	90	6.9









No. 20/18 West Virginia 87, Mount St. Mary's 59 Nov. 11, 2016 • WVU Coliseum Moraantown. W.Va.

Mount St. Marv's 59 • 0-1

			Total	3-Ptr		Re	boun	ds							
22	Player		FG-FGA	FG-FGA	FT-FTA	Off	Def	Tot	PF	TP	Α	то	Blk	Stl	Min
05	Wray, Chris	f	2-3	0-0	1-2	2	- 1	3	3	5	- 1	3	0	1	19
01	Sallah, Mawdo	c	0-2	0-0	1-2	- 1	- 1	2	4	- 1	0	0	0	0	14
00	Robinson, Junior	9	1-10	1-6	2-2	- 1	2	3	2	5	3	- 1	- 1	2	32
23	Alexander, Greg	g	5-11	4-9	1-2	0	- 1	1	0	15	0	0	2	2	30
55	Long, Elijah	g	5-10	0-2	4-4	0	5	5	3	14	4	8	0	0	28
04	Nwandu, Khalid		0-2	0-0	3-6	0	2	2	3	3	0	3	- 1	0	14
10	Wilson, Miles		4-8	1-2	2-2	2	2	4	4	11	0	3	- 1	0	21
11	Miller, Will		1-4	1-4	0-0	0	- 1	1	- 1	3	- 1	2	0	1	18
12	Glover, Charles		0-1	0-1	0-0	0	0	0	0	0	- 1	- 1	0	0	7
20	Gurdon, Sean		0-0	0-0	0-0	0	- 1	1	0	0	0	0	0	0	2
25	Thurston, Bryce		1-1	0-0	0-0	0	- 1	1	0	2	0	0	0	0	4
54	Gomes, Ryan		0-2	0-0	0-0	- 1	3	4	5	0	0	0	0	0	11
	Team					- 4	- 1	5							
	Totals		19-54	7-24	14-20	11	21	32	25	59	10	21	5	6	200
3	FG % 1st Half: 7-28 FG % 1st Half: 4-15 FT % 1st Half: 6-8	26.7% 2	nd half: 3	2-26 46. 3-9 33. -12 66.	3% Gar	me:	19-54 7-24 14-20	2	5.2% 9.2% 0.0%						Deadball debounds 3

West Virginia 87 • 1-0

			lotal	3-Ptr		. Re	boun	ds .							
22	Player		FG-FGA	FG-FGA	FT-FTA	Off	Def	Tot	PF	TP	Α	TO	Blk	Stl	Min
11	Adrian, Nathan	f	4-6	1-2	4-5	- 1	2	3	3	13	3	2	0	0	22
23	Ahmad, Esa	f	4-10	0-0	0-0	- 1	2	3	1	8	2	1	0	0	21
45	Macon, Elijah	С	2-3	0-0	1-4	- 1	2	3	- 1	5	- 1	1	3	1	17
02	Carter, Jevon	g	4-8	1-5	1-2	0	2	2	1	10	2	1	0	0	27
12	Phillip, Tarik	9	3-5	1-2	2-2	0	3	3	2	9	2	3	0	1	15
00	Myers, Teyvon		3-7	0-1	2-3	0	- 1	1	1	8	- 1	0	0	1	20
03	Bolden, James		2-5	2-4	0-0	- 1	- 1	2	2	6	0	0	0	0	14
13	Long, James		0-0	0-0	0-0	0	0	0	1	0	0	0	0	0	3
14	Harler, Chase		0-4	0-0	1-2	0	2	2	2	- 1	0	1	0	0	14
15	West, Lamont		3-8	1-3	0-0	5	3	8	4	7	0	- 1	- 1	1	14
20	Watkins, Brandon		4-5	0-0	1-5	4	4	8	- 1	9	- 1	- 1	0	1	12
25	Bender, Maciej		0-1	0-1	0-0	- 1	0	1	0	0	0	- 1	- 1	1	9
50	Konate, Sagaba		3-5	0-0	5-6	2	4	6	2	11	0	- 1	2	0	12
	Team					3	0	3							
	Totals		32-67	6-18	17-29	19	26	45	21	87	12	13	7	6	200
3	FG % 1st Half: 17-31 54.8 FG % 1st Half: 1-7 14.3 FT % 1st Half: 8-14 57.1	% 2n	d half: 5	-36 41. -11 45. -15 60.	5% Ga	me:	32-67 6-18 17-29	3	7.8% 3.3% 8.6%						Deadball debounds 7,1

Officials: Ray Natili, Gerry Pollard, Tommy Short Technical fouls: Mount St. Mary's-None. West Virginia-None. Attendance: 10510 Gomes (MSM) fouled out with 2:24 remaining in the game.

Score by periods	1st	2nd	Total
Mount St. Mary's	24	35	59
West Virginia	43	44	87

ast FG - MOUNT 2nd-04:10, WVU 2nd-01:30.
argest lead - MOUNT None, WVU by 30 2nd-00:33.
AN INT led for 00:00 WVI Lied for 37:45. Game was tied for 01:44.

Po	ints	In Paint	Off T/O	2nd Chance	Fast Break	Bench
M	DUNT	22	11	8	8	19
w	VII	34	26	20	8	42

Recap

West Virginia forced 21 turnovers that turned into 26 points and that powered the 20th-ranked Mountaineers to a season-opening 87-59 victory over Mount St. Mary's at the WVU Coliseum.

A curious crowd of 10,510 got their first look at the newly renovated concourse area to the 46-year-old arena, and then watched the same old Bob Huggins' Mountaineers run away with another non-conference home victory.

"Generally when you miss free throws the way we missed free throws, and you are as careless with the ball the way we were today, you're not really ready to play," said Huggins. "We just weren't very good."

Nathan Adrian led a balanced stat sheet with 13 points on fourof-six shooting, freshman Sagaba Knonate came off the bench to contribute 11 points and six rebounds and Jevon Carter added 10.

"I was really encouraged with Sags. I thought Sags played really well; protects the basket, he rebounds the ball, he catches the ball so I was happy with him," said Huggins.

Eleven different players had double-digit minutes, no starter played more than Carter's 27 and eight different guys scored seven points or

West Virginia (1-0) shot 47.8 percent from the floor, hit 17 of 29 from the free throw line, made six of 18 from 3 and never trailed in the game, leading by 19 at halftime and reaching its biggest margin of 29 at the end of the game.

The Mountaineers grabbed 19 offensive rebounds, blocked seven shots - three coming from junior forward Elijah Macon - and made six

Mount St. Mary's (0-1) got 15 points from Greg Alexander, 14 from Elijah Long and 11 from Miles Wilson.

West Virginia had a 45-32 edge on the glass in a game that featured a foul a minute - a combined 46 in 40 minutes of action.

"I was extremely disappointed in the second half with the pressure when they just kept driving down and shooting layups," said Huggins.
"That hasn't happened in two years and now all of a sudden with this group it's happening."

Notebook

- The Mountaineers now own a 93-15 all-time record in season openers, including a 99-9 record in home openers.
- The crowd of 10,510 was the fifth time in Coliseum history that WVU had a crowd of 10,000 or more in the month of November.
- Tarik Phillip made his first career start as a Mountaineer.

Game #2

No. 19/19 West Virginia 107, Mississippi Valley State 66 Nov. 14, 2016 • WVU Coliseum

Morgantown, W.Va.

Mississippi Valley State 66 • 0-2

20	Player		FG-FGA	FG-FGA	FT-FTA	Off	Def	Tot	PF	TP	Α	TO	Blk	StI	Min
22	Matlock, Michael	f	1-2	0-0	4-8	0	8	8	2	6	0	4	0	3	33
24	Williams, Isaac	f	1-8	1-4	2-2	0	2	2	2	5	0	- 1	0	0	11
21	Traylor, Terence	c	0-0	0-0	0-0	1	0	- 1	2	0	0	2	0	0	5
00	Vaugn, Vacha	g	1-2	1-1	0-1	0	- 1	- 1	2	3	0	- 1	0	0	13
05	Surles, Rashaan	9	2-4	0-0	0-0	1	2	3	0	4	4	4	0	- 1	17
01	Romain, Marcus		4-10	1-4	4-7	1	3	4	2	13	3	6	2	0	26
02	Strother, Ronald		0-0	0-0	0-0	0	0	0	0	0	0	0	0	0	- 1
03	Riley, Darell		1-3	0-0	5-6	0	0	0	2	7	3	4	0	0	25
15	Buggs, Hasaan		2-3	0-0	0-0	1	4	5	2	4	0	- 1	0	0	16
25	Smith, Jevon		4-11	2-4	2-2	0	- 1	- 1	1	12	2	0	1	- 1	18
32	Given, Amos		2-4	0-0	0-0	- 1	- 1	2	2	4	0	2	0	0	22
33	Watson, Jamal		4-7	0-0	0-1	3	3	6	1	8	- 1	0	- 1	0	13
	Team					1	2	3				_ 1			
	Totals		22-54	5-13	17-27	9	27	36	18	66	13	26	4	5	200
	FG % 1st Half: 7-23	30.4% 20	nd half: 15	-31 48.	4% Ga	me: 2	22-54	40	0.7%						Deadball
3	FG % 1st Half: 2-8			-5 60.			5-13		3.5%					F	ebound
	FT % 1st Half: 12-16	75.0% 21	d half: 5-	-11 45.5	5% Ga	me: 1	7-27	63	3.0%						2

West Virginia 107 • 2-0

		3-Ptr		Re	boun	ds									
20	Player		FG-FGA	FG-FGA	FT-FTA	Off	Def	Tot	PF	TP	Α	TO	Blk	Stl	Min
11	Adrian, Nathan	f	5-11	2-5	3-4	5	9	14	2	15	6	0	0	2	29
23	Ahmad, Esa	f	4-11	0-2	2-2	2	3	5	2	10	3	3	0	- 1	19
45	Macon, Elijah	f	2-3	0-0	2-2	1	0	- 1	3	6	- 1	- 1	0	0	11
02	Carter, Jevon	g	4-11	2-6	0-0	0	- 1	- 1	2	10	8	0	- 1	4	29
12	Phillip, Tarik	g	4-4	1-1	0-2	1	4	5	3	9	3	- 1	0	- 1	21
00	Myers, Teyvon		4-7	2-3	2-2	1	3	4	1	12	- 1	0	0	- 1	16
03	Bolden, James		2-4	1-3	0-0	0	3	3	0	5	- 1	- 1	0	0	9
13	Long, James		0-3	0-2	0-0	0	0	0	2	0	0	0	0	2	7
14	Harler, Chase		1-1	0-0	1-2	0	0	0	0	3	- 1	- 1	0	- 1	5
15	West, Lamont		4-7	0-2	4-4	0	- 1	- 1	3	12	2	0	0	- 1	9
20	Watkins, Brandon		4-9	0-0	0-0	3	4	7	1	8	0	0	2	2	13
21	Routt, Logan		0-0	0-0	0-0	0	0	0	2	0	0	0	0	0	3
25	Bender, Maciej		3-4	1-1	2-4	1	0	- 1	2	9	- 1	0	0	0	10
50	Konate, Sagaba		4-8	0-0	0-0	2	3	5	0	8	2	3	3	- 1	19
	Team					2	0	2							
	Totals		41-83	9-25	16-22	18	31	49	23	107	29	10	6	16	200
	FG % 1st Half: 24-49 FG % 1st Half: 7-17 FT % 1st Half: 9-10	41.2% 21	nd half: 2	7-34 50. 2-8 25. -12 58.	0% Ga	me:	41-83 9-25 16-22	3	9.4% 6.0% 2.7%						Deadball Rebounds 3

Officials: Doug Sirmons, Byron Jarrett, Chance Moore Technical fouls: Mississippi Valley State-None: West Virginia-Non

Score by periods	1st	2nd	Total
Mississippi Valley State	28	38	66
West Virginia	64	43	107

Largest lead - MVSU by 1 1st-19:27, WVU by 46 2nd-14:21. MVSU led for 00:38. WVU led for 38:58. Game was tied for 00:2 Points Paint T/O Chance Break Ber MVSU 30 6 14 12 4 WVU 50 34 13 6 5 Score tied - 1 time. Lead chanced - 4 times.

Recan

Nathan Adrian scored 15 points and grabbed 14 rebounds to lead 19th-ranked West Virginia to a 107-66 victory over Mississippi Valley State at the WVU Coliseum.

The Delta Devils led briefly, 3-2, on an Isaac Williams 3, but the Mountaineers had this one in hand by the 15-minute mark of the first half, leading 21-7.

"I thought we came out and played with a lot of energy and played pretty well early and in the second half we decided we were done for the day," said West Virginia coach Bob Huggins.

At halftime, the margin swelled to 64:28 and for a while it looked like West Virginia might challenge the Coliseum record for points scored, that coming against Alaska-Fairbanks on November 25, 1994 when the Mountaineers put 132 on the Nanocks, but WVU hit a lull at the six-minute mark and remained stuck on 96 points for more than three

"I understand it's hard to play when you're up by 40 at halftime or whatever it was, but all we talked about at halftime was get better," said Huggins. "And we talked about was where they were entering the ball, how they were entering the ball, how we can do a better job, can we work on this in the second half? But we didn't."

Teyvon Myers eventually scored the team's 100th point with 2:22 left.

Huggins once again substituted liberally, particularly in the second half and usually following mistakes, with all 13 players dressed getting significant minutes

In the season-opening blowout win against Mount St. Mary's, 11 different players got into the scoring column. This time, it was 12, with WVU also getting double-digit efforts from Myers and Lamont West (12 each) and 10 from Esa Ahmad and Jevon Carter.

"I know I'm playing a lot of people and I'm playing a lot of combinations and our deal was we are going to play more people than anybody else and be fresher than everybody else and we gave up nine layups and a tip-in in the second half," noted Huggins. That's uncalled for and it didn't happen in the first half when we were chasing them

Mississippi Valley State committed 26 turnovers which translated into 34 points for the Mountaineers.

An announced crowd of 7,807 attended the game.

Notebook

 The Mountaineers had 64 points at halftime, five points shy of the school record for first half points set against Alaska-Fairbanks in

Game #3

No. 19/19 West Virginia 100, New Hampshire 41 Nov. 20, 2016 • WVU Coliseum Morgantown, W.Va. • NIT Season Tip-Off

New Hampshire 41 • 2-2

1				Total	3-Ptr		Re	boun	ds							
١	20	Player		FG-FGA	FG-FGA	FT-FTA	Off	Def	Tot	PF	TP	Α	TO	Blk	Sti	Mi
١	12	Iba Camara	f	5-12	0-0	0-1	1	11	12	2	10	1	7	2	1	3
١	21	Tanner Leissner	f	2-8	0-2	4-4	2	9	11	3	8	1	- 1	0	2	3
١	00	Jaleen Smith	g	0-3	0-1	0-0	0	2	2	5	0	4	5	0	0	2
١	05	Daniel Dion	g	3-8	2-7	2-3	0	- 1	- 1	3	10	- 1	5	0	-1	4
١	11	Jordan Reed	g	1-2	1-2	0-0	0	0	0	1	3	0	2	0	0	1.
١	04	Keon Burns		0-3	0-3	0-0	0	0	0	1	0	- 1	4	0	0	- 1
١	10	John Ogwuche		1-1	0-0	2-2	2	2	4	0	4	0	0	0	0	1-
١	14	Kijana Love		2-5	1-3	0-0	0	0	0	3	5	0	8	0	0	- 1
١	22	David Watkins		0-4	0-3	1-2	0	2	2	0	- 1	0	2	0	0	
١		Team					3	- 1	4							
١		Totals		14-46	4-21	9-12	8	28	36	18	41	8	34	2	4	20
		FG % 1st Half: 7-22 3FG % 1st Half: 2-10	20.0% 2r	id half: 2	-24 29.1 -11 18.1	2% Ga	me:	14-46 4-21	1	0.4% 9.0%						Deadi

West Virginia 100 • 3-0

			Total	3-Ptr		Reb	ounc	ds .							
210	Player		FG-FGA	FG-FGA	FT-FTA	Off	Def	Tot	PF	TP	Α	TO	Blk	Stl	Min
11	Adrian, Nathan	f	5-13	2-5	0-0	5	2	7	0	12	4	0	0	0	26
23	3 Ahmad, Esa	f	4-8	1-4	5-7	3	5	8	1	14	2	- 1	0	2	25
50	Konate, Sagaba	f	1-2	0-0	0-2	1	1	2	2	2	0	0	- 1	3	16
02	2 Carter, Jevon	g	5-10	2-6	0-0	0	3	3	1	12	3	3	- 1	5	29
12	2 Phillip, Tarik	g	3-6	0-2	4-6	0	5	5	1	10	4	- 1	0	2	27
00	Myers, Teyvon		5-8	1-2	0-1	0	3	3	1	11	2	- 1	0	- 1	16
00	Bolden, James		2-3	2-3	0-0	0	0	0	0	6	2	1	0	0	7
10			2-3	2-2	0-0	0	0	0	0	6	2	- 1	0	3	8
14	4 Harler, Chase		3-5	3-5	0-0	0	1	1	3	9	2	1	0	2	14
15	5 West, Lamont		5-8	2-3	1-2	0	2	2	1	13	3	0	0	- 1	18
2	Routt, Logan		1-1	0-0	0-0	1	1	2	2	2	0	0	- 1	0	4
25	s Bender, Maciej		1-1	0-0	1-2	0	1	1	4	3	0	- 1	- 1	0	10
	Team					0	2	2				- 1			
	Totals		37-68	15-32	11-20	10	26	36	16	100	24	11	4	19	200
	FG % 1st Half: 18-32	56.3% 2r	id half: 19	9-36 52.1	8% Ga	me: 3	7-68	54	.4%					-	Deadbo
	3FG % 1st Half: 5-13)-19 52.6			5-32		.9%					F	eboun
	FT % 1st Half: 5-8	62.5% 2r	id half: 6	-12 50.0	0% Ga	me: 1	1-20	55	.0%						2

Officials: Bert Smith, Gary Maxwell, Kevin Mathis Technical fouls: New Hampshire-None. West Virginia-None.

ttendance: 8842 mith (UNH) fouled out with 7:39 remaining in the game.

Score by periods	1st	2nd	Total
New Hampshire	20	21	41
West Virginia	46	54	100

Last FG - UNH 2nd-00:00, WVU 2nd-00:49. Largest lead - UNH by 3 1st-18:08, WVU by 63 2nd-00:49. UNH led for 01:09. WVU led for 36:54. Game was tied for 01:42



Recar

Bob Huggins said after the first two games that he wanted a full 40 minutes from his 19th-ranked WVU men's basketball team.

He got it against New Hampshire.

West Virginia smothered the Wildcats with a suffocating full-court press and some accurate 3-point shooting to roll to a 100-41 victory at the WVU Coliseum in the opening game of the NIT Season Tip-Off in front of 8.842.

"I thought our rotations were really good, it's a hard matchup for them - they're a half-court team that likes to run a lot of sets and Bill (Herrion) does a great job of coaching them." said West Virginia coach Bob Huggins, now six wins shy of becoming just the ninth coach in NCAA Division I history to achieve 800 career victories. "That pressure keeps mounting and mounting and mounting and I like what we did today."

West Virginia (3-0) used a 24-4 run early in the first half to build an insurmountable 46-20 halftime lead. In the second half, the Mountaineers kept their foot on the pedal as Huggins used every player he had available.

Six different players reached double figures, led by sophomore forward Esa Ahmad's career-high-tying 14 points.

"We've been on him pretty good kind of revving the motor up a little more and I thought he played a lot harder today," said Huggins. "When he's running the floor and getting a full head of steam he's probably going to finish it over most people."

Freshman forward Lamont West contributed 13, Jevon Carter and Nathan Adrian 12 each, 11 by Teyvon Myers and 10 from Tarik Phillip.

The backups even got into the act, freshman guard Chase Harler scoring nine, backup guards James Long and Beetle Bolden contributing six each and freshman center Logan Routt recording a late tip-in basket for his first career points as a Mountaineer.

Overall, WVU's bench outscored UNH's 50-10.

The only unresolved matter was if West Virginia was going to set a school record for forced turnovers established in 2014 with 36 against VMI.

New Hampshire finished two shy of that with 34. West Virginia shot 54.4 percent overall, and 46.8 percent from 3, making 15 of 32.

Notebook

 West Virginia scored 100 or more points in back-to-back games for the first time since the second and third games of the 1997-98

space.









No. 19/17 West Virginia 89, Illinois 57 Nov. 24, 2016 • Barclays Center Brooklyn, N.Y. • NIT Season Tip-Off

Illinois 57 • 4-2

			Total	3-Ptr		Re	boun	ds							
20	Player		FG-FGA	FG-FGA	FT-FTA	Off	Def	Tot	PF	TP	Α	TO	Blk	StI	Min
43	Finke, Michael	f	5-10	2-4	1-2	3	- 1	4	2	13	1	3	0	1	27
22	Morgan, Maverick	С	1-3	0-0	0-0	- 1	- 1	2	2	2	0	- 1	0	0	14
01	Tate, Jaylon	g	1-5	0-0	1-2	2	4	6	2	3	4	3	0	0	23
13	Abrams, Tracy	g	2-6	0-2	0-0	0	- 1	- 1	3	4	- 1	- 1	0	0	23
21	Hill, Malcolm	g	2-8	1-5	2-4	2	2	4	2	7	0	3	0	0	28
00	Williams, D.J.		0-6	0-1	0-0	- 1	- 1	2	2	0	- 1	- 1	0	0	14
03	Lucas, Te'Jon		1-1	0-0	2-3	0	- 1	- 1	2	4	- 1	3	0	- 1	16
05	Coleman-Lands, Jalen		1-5	0-3	0-1	0	2	2	4	2	2	2	- 1	0	18
12	Black, Leron		2-4	0-0	2-2	2	7	9	4	6	0	3	0	0	16
23	Jordan, Aaron		1-2	1-2	1-2	0	0	0	0	4	0	0	0	0	5
33	Thorne Jr., Mike		6-6	0-0	0-1	3	4	7	1	12	0	0	0	0	16
	Team					2	0	2				4			
	Totals		22-56	4-17	9-17	16	24	40	24	57	10	24	1	2	200
	FG % 1st Half: 11-25 44.0% FG % 1st Half: 3-10 30.0%			I-31 35.1 I-7 14.1			22-56 4-17		9.3% 3.5%						Deadball tebounds
	FT % 1st Half: 4-8 50.0%	20	nd half: 5	5-9 55 (8% Ga	ne'	9-17	5	2 9%						1

West Virginia 89 • 4-0

		Total 3-Ptr Rebounds													
20	Player		FG-FGA	FG-FGA	FT-FTA	Off	Def	Tot	PF	TP	Α	TO	Blk	Stl	Min
11	Adrian, Nathan	f	4-7	0-0	5-8	2	6	8	2	13	3	0	0	- 1	22
23	Ahmad, Esa	f	3-6	0-0	3-7	3	2	5	1	9	2	0	0	0	20
45	Macon, Elijah	f	3-4	0-0	3-3	4	2	6	0	9	0	0	0	0	12
02	Carter, Jevon	g	4-8	2-5	0-0	0	6	6	1	10	5	2	0	6	28
12	Phillip, Tarik	g	3-9	0-2	1-2	0	2	2	2	7	0	0	0	2	23
00	Myers, Teyvon		3-9	0-0	2-4	2	0	2	2	8	- 1	0	0	- 1	20
03	Bolden, James		1-3	1-3	0-0	0	- 1	- 1	1	3	0	0	0	0	5
04	Miles Jr., Daxter		3-6	2-5	0-0	0	0	0	4	8	2	0	0	3	17
13	Long, James		0-0	0-0	0-0	0	0	0	0	0	0	- 1	0	0	5
14	Harler, Chase		0-2	0-0	0-0	0	- 1	- 1	2	0	0	0	0	- 1	6
15	West, Lamont		2-5	1-4	2-2	1	- 1	2	3	7	- 1	- 1	- 1	0	9
20	Watkins, Brandon		3-3	0-0	0-0	0	2	2	0	6	- 1	0	- 1	- 1	13
21	Routt, Logan		0-0	0-0	0-0	0	0	0	0	0	0	- 1	0	0	3
25	Bender, Maciej		2-4	0-0	0-0	3	- 1	4	0	4	0	0	0	0	8
50	Konate, Sagaba		2-6	0-0	1-4	4	0	4	1	5	0	- 1	- 1	0	9
	Team					0	- 1	- 1							
	Totals		33-72	6-19	17-30	19	25	44	19	89	15	6	3	15	200
3	FG % 1st Half: 18-39 46.2% FG % 1st Half: 3-11 27.3% FT % 1st Half: 9-14 64.3%	21	d half: 3	5-33 45.5 3-8 37.5 -16 50.0	5% Ga	me:	33-72 6-19 17-30	3	5.8% 1.6% 6.7%						Deadball Rebounds 9

Officials: Pat Driscoll, Brian O'Connell, Lamar Simpson Technical fouls: Illinois-Abrams, Tracy. West Virginia-None.

Attendance: 2451 2016 NIT Season Tip-Off - Game 2

Score by periods	1st	2nd	Total	1
Illinois	29	28	57	Poi
West Virginia	48	41	89	ILL WV

.ast FG - ILL 2nd-00:20, WVU 2nd-01:10. .argest lead - ILL by 3 1st-18:34, WVU by 39 2nd-04:42. I I led for 00:54, WVI lied for 37:29. Game, was tied for 01:37. | In Off 2nd Fast | Paint T/O Chance Break Bench | 30 1 14 10 28 | U 52 34 21 18 41 |

Recap

It was a "Press Virginia" infomercial for West Virginia during the NIT Season Tip-Off at the Barclays Center in Brooklyn, New York.

The 19th-ranked Mountaineers smothered Illinois with their suffocating full-court pressure defense to run away with an 89-57 victory.

"It feels good to win any time," said West Virginia coach Bob Huggins of the victory, WVU's first at Bardays Center following two losses here.

Nathan Adrian hit his season average with 13 points and Jevon Carter contributed 10 in a well-balanced WVU attack that saw nine different players score at least six points.

All 11 players who got into the game for West Virginia in the first half scored as it built a 19-point halftime lead. After a Maverick Morgan follow-up basket gave Illinois a 9-7 lead, West Virginia scored the next eight points and the used an 18-2 run to build a 25-11 lead.

Daxter Miles Jr., making his first appearance of the season, knocked down back-to-back 3s, and Brandon Watkins came off the bench to score a couple of close ones to key the run.

Miles played 17 minutes coming off the bench and finished with 8 points and two assists.

West Virginia's lead swelled to 18 on two Lamont West free throws, but a six-minute dry spell allowed the Illini to make it a single-digit game with 4:50 left in the half when Michael Finke got his 3 to go down.

Miles ended the drought with a driving layup, and then WVU turned up its defensive pressure to get another quick basket on a breakaway dunk by freshman Maciej Bender.

Watkins hit a short jumper, Ahmad got another basket on a follow and West finished a strong first half by following Myers' miss just ahead of the buzzer.

It took Illinois four minutes to score to begin the second half and by that time West Virginia's lead was 31.

West Virginia's biggest lead was 39 points following a Bender follow-up basket with 4:42.

The Mountaineers finished the game shooting 45.8 percent and if not for missed free throws, the margin could have been far worse. WVU was just 17 of 30 from the charity stripe.

Illinois committed 24 turnovers and handled the basketball today like it was on fire, the Mountaineers scoring 34 points off those turnovers.

Notebook

- West Virginia and Illinois met for the first time in 50 years.
- WVU picked up its first victory in the Bardays Center.

Game #5

Temple 81, No. 19/17 West Virginia 77Nov. 25, 2016 ● Barclays Center
Brooklun. N.Y. ● NIT Season Tip-Off

Temple 81 • 4-2

- 1				Total	3-Ptr		Reb	oound	ds							
-	22	Player		FG-FGA	FG-FGA	FT-FTA	Off	Def	Tot	PF	TP	A	TO	Blk	Stl	Min
- 1	00	Enechionyia, Obi	f	8-13	5-7	1-2	1	11	12	3	22	2	2	5	1	38
-	10	Williams, Mark	f	2-6	0-0	2-2	2	1	3	4	6	0	0	0	0	18
- 1	02	Moore II, Alani	g	4-10	2-5	8-8	1	2	3	0	18	3	3	- 1	2	37
- 1	03	Alston Jr., Shizz	g	2-6	0-1	4-4	0	3	3	4	8	6	2	2	3	31
-	04	Dingle, Daniel	9	5-9	3-5	2-4	1	4	5	3	15	3	8	- 1	- 1	37
-	13	Rose, Quinton		4-8	0-1	4-4	0	0	0	2	12	2	4	1	0	26
- 1	24	Aflakpui, Ernest		0-0	0-0	0-0	2	2	4	0	0	0	0	0	0	13
- 1		Team					3	0	3							
- 1		Totals		25-52	10-19	21-24	10	23	33	16	81	16	19	10	7	200
	3	FG % 1st Half: 16-29 FG % 1st Half: 6-9 FT % 1st Half: 7-8	66.7% 2r	d half: 4	-23 39. -10 40. I-16 87.	0% Gar	me: 1	25-52 10-19 21-24	5	8.1% 2.6% 7.5%						Deadball tebounds 2

West Virginia 77 • 4-1

l			Total	3-Ptr		Re	boun	ds							
22	Player		FG-FGA	FG-FGA	FT-FTA	Off	Def	Tot	PF	TP	A	ТО	Blk	Stl	Min
11	Adrian, Nathan	f	4-13	1-6	4-6	5	2	7	4	13	4	3	0	2	32
23	Ahmad, Esa	f	8-13	1-2	2-4	3	3	6	4	19	3	2	- 1	- 1	30
45	Macon, Elijah	f	1-3	0-0	2-2	0	3	3	0	4	1	- 1	0	- 1	12
02	Carter, Jevon	g	2-7	2-4	0-0	1	3	4	4	6	2	2	0	2	24
12	Phillip, Tarik	g	4-9	2-3	3-4	2	- 1	3	2	13	1	0	0	0	29
00	Myers, Teyvon		7-11	1-1	0-0	1	0	- 1	3	15	0	3	0	0	22
04	Miles Jr., Daxter		1-4	1-3	0-1	1	- 1	2	2	3	3	- 1	0	- 1	20
15	West, Lamont		0-3	0-1	0-0	1	0	- 1	1	0	0	0	0	0	6
20	Watkins, Brandon		2-4	0-0	0-1	-1	2	3	0	4	0	- 1	0	- 1	22
50	Konate, Sagaba		0-0	0-0	0-0	0	0	0	2	0	0	- 1	0	0	3
	Team					5	3	8	1			2			
	Totals		29-67	8-20	11-18	20	18	38	23	77	14	16	1	8	200
3	FG % 1st Half: 10-31 FG % 1st Half: 3-11 FT % 1st Half: 2-3	27.3% 21	nd half: 5	9-36 52.6 5-9 55.6 -15 60.0	6% Ga	me:	29-67 8-20 11-18	4	3.3% 0.0% 1.1%						Deadball Rebounds 2

Officials: Ed Corbett, Pat Driscoll, Lamar Simpson

Attendance: 3713 2016 NIT Season Tip-Off Championship Game

016 NIT Season Tip-Off Most Outstanding Player: Obi Enechionya (TU)

Score by periods	1st	2nd	Total
Temple	45	36	81
West Virginia	25	52	77

Last FG - TU 2nd-03:40, WVU 2nd-01:09.
Largest lead - TU by 20 1st-01:09, WVU by 7 1st-18:33.
TU led for 33:27, WVU lied for 05:00. Game, was find for 01:0



Recap

West Virginia nearly overcame a 20-point first half deficit, but the Mountaineers couldn't make the critical plays down the stretch to pull out the victory.

Temple got late free throws free throws from Alani Moore III and Obi Enechionya to hold off 19th-ranked WVU 81-77 to win the NIT Season Tip-Off played at Bardays Center in Brooklyn, New York.

It looked like the Owls might run away and hide with this one, Enechionya scoring 18 of his game-high 22 points in the first half as Temple built a 45-25 halftime lead. But West Virginia (4-1) came out with much more energy at the start of the second half, trimmed Temple's lead to eight, 60-52 with 11:51 to go, and then to three, 60-57, on an Esa Ahmad 3

Another 3, this one by Daxter Miles Jr. from NBA range, pulled WVU to within two, 62-60, and Teyvon Myers tied the game at 62 on a driving lavup.

Tarik Phillip gave West Virginia its first lead of the second half, 65-64, hitting the first of two free throws and Ahmad gave West Virginia a brief three-point advantage with a basket in dose.

After Enechionya answered with a 3 · his first field goal of the second half · the Mountaineers turned the ball over on back-to-back possessions leading to four straight Temple free throws.

Quinton Rose and Myers traded field goals and then Daniel Dingle's layup gave Temple a four-point lead with 3:09 to go. Ahmad scored inside and was fouled on the play but he couldn't complete the traditional three-point play.

After Dingle got one of two to go down, Myers scored again to make it a one-point game. Here, Temple called timeout and Enenchionya got a good look from the left elbow, but his shot came up short.

Ahmad was unable to grab the rebound, Miles Jr. fouled Moore near midcourt and he knocked down both free throws with 14.1 seconds left.

Huggins used his final timeout between Moore's free throw attempts to draw up a last-second play, but the best West Virginia could get to try and tie the game was a heavily contested step in shot by Myers that was blocked from the wing.

Enenchionya was fouled on the rebound and made the game's final point with 0.7 seconds remaining.

Temple won the game at the free throw line (21 of 24) and from behind the 3-point arc (10 of 19).

Notebook

 WVU and Temple, former members of the Atlantic 10 Conference, met for the first time since the 1998 NCAA Tournament.

Game #6

No. 25/19 West Virginia 108, Manhattan 61 Nov. 28, 2016 • WVU Coliseum

Morgantown, W.Va. • NIT Season Tip-Off

Manhattan 61 • 2-4

22	Player		FG-FGA	FG-FGA	FT-FTA	Off	Def	Tot	PF	TP	Α	TO	Blk	Stl	Min
04	Waterman, Zane	f	2-4	2-3	2-2	0	5	5	2	8	1	11	0	1	19
15	Ismail, Ahmed	c	2-2	0-0	0-0	-1	2	3	4	4	- 1	- 1	0	0	12
03	Turner, Zavier	g	1-3	1-1	2-2	0	2	2	2	5	3	8	1	0	16
11	Walker Jr., Aaron	g	1-3	0-1	0-0	0	- 1	- 1	5	2	0	4	0	0	16
22	Capuano, Thomas	g	2-10	1-6	2-2	0	1	- 1	1	7	3	2	0	0	25
00	Council, Na'Quan		3-10	0-5	3-4	- 1	- 1	2	1	9	0	- 1	0	4	16
01	Ojo, Ak		0-1	0-0	0-0	- 1	- 1	2	2	0	0	0	2	0	7
05	Wilson, Tyler		0-3	0-1	1-2	0	2	2	3	- 1	2	4	0	0	23
12	Peart, Zavier		5-6	0-0	1-3	5	2	7	4	11	0	- 1	2	0	19
14	Crawford, Calvin		1-2	0-1	0-0	0	- 1	- 1	3	2	0	3	0	0	14
35	Ehrnvall, Oliver		1-3	1-3	0-0	3	0	3	1	3	0	2	0	0	11
52	Usilo, Samson		4-10	1-1	0-4	3	4	7	2	9	0	2	- 1	0	22
	Team					4	_ 1	5				- 1			
	Totals		22-57	6-22	11-19	18	23	41	30	61	10	40	6	5	200
31	FG % 1st Half: 9-21 FG % 1st Half: 2-5 FT % 1st Half: 7-9	40.0% 2r	nd half: 4	1-36 36. -17 23. -10 40.	5% Ga	ne:	22-57 6-22 11-19	2	8.6% 7.3% 7.9%						Deadba eboun 4

West Virginia 108 • 5-1

		Total	3-Ptr		Re	boun	ds							
22	Player	FG-FGA	FG-FGA	FT-FTA	Off	Def	Tot	PF	TP	Α	TO	Blk	Stl	Min
11	Adrian, Nathan f	5-11	0-1	5-5	5	2	7	0	15	5	0	0	2	23
23	Ahmad, Esa f	7-7	1-1	4-6	0	0	0	0	19	2	2	- 1	5	18
45	Macon, Elijah f	1-1	0-0	1-2	0	0	0	3	3	1	0	0	- 1	6
02	Carter, Jevon g	1-7	1-4	3-4	1	3	4	- 1	6	4	0	- 1	- 1	20
12	Phillip, Tarik g	1-4	1-3	0-0	0	2	2	0	3	2	- 1	0	2	15
00	Myers, Teyvon	1-2	1-1	3-4	1	2	3	0	6	2	- 1	0	0	12
03	Bolden, James	2-3	0-1	1-2	2	2	4	1	5	0	3	0	2	11
04	Miles Jr., Daxter	4-6	1-1	2-2	1	2	3	0	11	2	- 1	0	2	16
13	Long, James	3-4	2-3	2-3	0	0	0	1	10	1	0	0	- 1	8
14	Harler, Chase	1-4	1-2	0-1	0	- 1	- 1	0	3	2	0	0	0	12
15	West, Lamont	0-4	0-1	6-8	0	1	- 1	1	6	0	0	0	0	17
20	Watkins, Brandon	3-6	0-0	1-2	2	- 1	3	3	7	1	- 1	- 1	2	13
21	Routt, Logan	1-2	0-0	1-2	2	- 1	3	2	3	0	- 1	0	0	5
25	Bender, Maciej	2-5	0-0	0-0	1	0	- 1	- 1	4	2	0	0	0	11
50	Konate, Sagaba	3-8	0-0	1-2	1	3	4	4	7	0	- 1	2	0	13
	Team				3	- 1	4							
	Totals	35-74	8-18	30-43	19	21	40	17	108	24	11	5	18	200
	lotais	35-74	8-18	30-43	19	21	40	17	108	24	11	5		18

ombais. Galy Maxwell, Roger Ayers, Andrew Wallon Fechnical fouls: Manhattan-Walker Jr., Aaron. West Virginia-None. Attendance: 8190 Valker (MAN) fouled out with 12:45 remaining in the game.

Walker (MAN) fouled out with 12:45 remaining in the game.

			In Off 2nd
Points MAN	Points Paint		
	32 38	32 10	

Recap

Esa Ahmad made all seven of his field goal attempts to lead 25th-ranked West Virginia with 19 points as the Mountaineers cruised to a 108-61 victory over Manhattan at the WVU Coliseum.

An announced crowd of 8,190 got to see coach Bob Huggins' entire roster for a good portion of the second half after West Virginia built a $60\cdot27$ halftime lead.

"I thought we played pretty hard and we took better care of the ball for the most part," said Huggins.

The Mountaineer defense forced Manhattan into committing a record 40 turnovers, the Jaspers spreading their miscues across the board.

Nathan Adrian scored 15 points, Daxter Miles Jr. contributed 11 and James Long came off the bench to score 10 in just eight minutes of action.

"James Long he's given so much to our program," said Huggins. "He gets other guys in the gym and he's got such a great work ethic so it was great to be able to get him in a little bit in the first half and play as much as he did in the serond half"

All 15 players who got into the game scored and 62 of the team's 108 points came from the bench.

Ahmad, coming off a 19-point performance to Temple, continued his strong play. He has made 15 of his last 20 field goal attempts in career-high-duplicating performances.

"He gets better all the time, we've just got pushing up those expectations and try to keep that motor running that way all the time," said Huggins. "We all know he's a talented guy and I really think he's got a great advantage in this league being a 6-foot-7 three-man because there aren't very many of them."

WVU shot 47.3 percent for the game and also hit 30 of 43 from the free throw line for 69.8 percent, an improvement over the 60.5 percent the team was shooting coming into tonight's game.

Manhattan got 11 points from Xavier Peart.

Notebool

- WVU's 40 forced turnovers were the most by any Division I team since 2007.
- The previous school record for turnovers in a game was set by VMI with 36 in 2014.
- WVU had 60 or more points in the first half for the 12th time in school history. It is the first time WVU has scored 60 or more points in the first half in two games in the same season.
- Manhattan is now 0-3 in the WVU Coliseum.







No. 25/19 West Virginia 66, No. 6/6 Virginia 57 Dec. 3, 2016 ◆ John Paul Jones Arena

Charlottesville, Va.

West	Virginia	66 • 6-1	
------	----------	----------	--

			Total	3-Ptr		Re	boun	ds							
22	Player		FG-FGA	FG-FGA	FT-FTA	Off	Def	Tot	PF	TP	Α	TO	Blk	Sti	Min
11	Adrian, Nathan	f	3-7	0-4	4-4	2	3	5	1	10	4	0	0	2	33
23	Ahmad, Esa	f	2-7	1-2	4-4	3	4	7	3	9	0	3	0	1	34
45	Macon, Elijah	f	1-2	0-0	0-0	1	0	1	-1	2	0	0	0	0	15
02	Carter, Jevon	g	3-9	0-4	5-5	0	2	2	3	11	5	2	1	3	35
04	Miles Jr., Daxter	g	3-3	1-1	0-0	0	- 1	- 1	2	7	0	- 1	0	0	11
00	Myers, Teyvon		2-8	0-0	2-2	0	0	0	0	6	2	2	0	- 1	20
12	Phillip, Tarik		3-7	0-1	1-4	1	- 1	2	3	7	2	0	0	1	23
15	West, Lamont		3-4	2-3	0-0	0	2	2	0	8	0	0	0	0	9
20	Watkins, Brandon		3-4	0-0	0-0	0	3	3	2	6	0	0	0	2	19
50	Konate, Sagaba		0-0	0-0	0-0	0	- 1	1	1	0	0	0	0	0	1
	Team					1	3	4							
	Totals		23-51	4-15	16-19	8	20	28	16	66	13	8	1	10	200
3	FG % 1st Half: 11-30 36.7% FG % 1st Half: 1-8 12.5% FT % 1st Half: 1-1 100.0%	2r	d half: 3	2-21 57. 3-7 42.1 3-18 83.1	9% Gar	me:	23-51 4-15 16-19	2	5.1% 6.7% 4.2%						Deadball debounds 2,1

Virginia 57 • 7-1

			Total	3-Ptr		Rel	boun	ds							
22	Player		FG-FGA	FG-FGA	FT-FTA	Off	Def	Tot	PF	TP	Α	то	Blk	Stl	Min
21	Wilkins, Isaiah	f	3-5	1-1	0-2	2	6	8	0	7	- 1	2	1	0	26
33	Salt, Jack	С	2-2	0-0	2-3	1	2	3	2	6	- 1	0	1	0	19
00	Hall, Devon	g	2-3	0-0	0-0	0	- 1	- 1	5	4	2	2	0	0	21
32	Perrantes, London	g	2-10	1-7	1-1	1	3	4	2	6	7	3	- 1	0	37
51	Thompson, Darius	g	5-10	3-6	1-2	0	- 1	- 1	2	14	- 1	3	0	2	32
04	Shayok, Marial		3-8	0-1	3-4	2	2	4	1	9	0	2	0	1	18
05	Guy, Kyle		3-4	1-2	0-0	0	2	2	2	7	0	- 1	0	0	9
11	Jerome, Ty		1-3	0-2	0-0	0	0	0	1	2	0	0	0	0	10
25	Diakite, Mamadi		1-2	0-0	0-1	1	2	3	- 1	2	- 1	0	0	- 1	17
31	Reuter, Jarred		0-1	0-0	0-0	0	0	0	1	0	0	- 1	0	0	11
	Team					0	2	2							
	Totals		22-48	6-19	7-13	7	21	28	17	57	13	14	3	4	200
3	FG % 1st Half: 2-6 33	.3% 2r	d half: 4-	13 30.1	8% Gai	me:	22-48 6-19	3	5.8%						Deadball Rebounds 4

Officials: Roger Ayers, James Breeding, Doug Sirmons Technical fouls: West Virginia-None. Virginia-None. Attendance: 14623 WVU: Daxter Miles Jr. ejected at 2:42 (I) Flagrant 2 Foul

Score by periods	1st	2nd	Total
West Virginia	24	42	66

Last FG - WVU 2nd-00:31, VA 2nd-00:08. Largest lead - WVU by 9 2nd-00:15, VA by 11 1st-12:07. WVU led for 08:04, VA led for 27:56. Game was tied for 04:00

Points WVU	In Paint 26	Off T/O 18	2nd Chance 8	Fast Break 4	Bench 27
VA	14	5	7	4	20

Recap

West Virginia used a 7-0 run late in the game to upset sixth-ranked Virginia, 66-57, at John Paul Jones Arena in Charlottesville, Virginia.

The win snapped Virginia's 24-game home winning streak, the sixth-longest home winning streak in the country.

WVU turned the ball over just eight times to Virginia's 14.

WVU used the 3-ball to beat Virginia - a big one coming from Esa Ahmad with 1:30 remaining to give West Virginia a 58-55 lead. Prior to that, freshman forward Lamont West hit two big 3s, the second coming with 4:36 left to give the Mountaineers a 52-49 lead.

Following Ahmad's 3 from the corner, Tarik Phillip made a driving layup to put West Virginia ahead by five, 60-55.

Jevon Carter then blocked London Perrantes' 3-point try at the other end, Nathan Adrian grabbed the rebound and he was fouled by Devon Hall with 27 seconds left and Adrian made both free throws. On the next trip down the floor, Perrantes couldn't get another 3 to go down, Ahmad grabbed the rebound, was fouled by Hall, and hit two more free throws to make it a three-possession game with 15 seconds left.

Virginia (7-1) had an 11-point lead midway through the first half, 17-6, before West Virginia began finding some openings in Virginia's Pack Line defense.

A traditional three-point play from Carter reduced Virginia's lead to six, and then three straight baskets from Brandon Watkins, Daxter Miles Jr. and Ahmad pulled WVU to within one, 23-22.

A flagrant foul 2 called on Miles, causing him to be ejected from the game with 2:42 left in the first half, momentarily slowed the Mountaineers' momentum, but Teyvon Myers came in and responded with a short jumper to give WVU its first lead of the game, 24-23, with 27 seconds left in the half.

West Virginia shot 45.1 percent from the floor and made 16 of 19 from the free throw line in the victory. Virginia came into the game ranked No. 1 in the country in scoring defense giving up an average of just 44.1 points per game.

Notebook

- It was West Virginia's first victory over a ranked non-conference opponent since beating No. 8 Maryland, 69-59, in a 2015 NCAA Tournament game played in Columbus, Ohio, and the first regular-season non-conference road victory against a ranked team since beating 15th-ranked Ohio State, 76-48, in Columbus on December 27, 2008.
- It was also the first true non-conference road win over a top 10-ranked team since the Mountaineers defeated fifth-ranked Kentucky, 77-70, on December 20, 1957 - 59 years ago.
- WVU played in Charlottesvile for the first time since 1975.

Game #8

No. 15/16 West Virginia 90, Western Carolina 37

FG % 1st Half: 5-25 20.0% 2nd half: 8-25 32.0% Game: 13-50 26.0% 3FG % 1st Half: 2-12 16.7% 2nd half: 2-6 33.3% Game: 4-18 22.2% FT % 1st Half: 0-0 0.0% 2nd half: 7-10 70.0% Game: 7-10 70.0% Game: 7-10 70.0%

Dec. 7, 2016 • Charleston Civic Center Charleston. W.Va.

We	stern Carolina 37 • 3-6														
			Total	3-Ptr			boun								
ar	Player		FG-FGA	FG-FGA	FT-FTA	Off	Def	Tot	PF	TP	Α	TO	Blk	StI	Min
12	Gosselin, Marc	f	2-6	0-1	0-0	6	- 4	10	5	4	- 1	4	- 1	0	24
41	Brooks, Chrlendez	f	1-1	0-0	0-0	0	0	0	3	2	0	3	- 1	- 1	16
01	Pughsley, Elijah	g	0-5	0-4	0-0	0	- 1	1	3	0	2	5	0	0	22
11	Mutombo, Haboubacar	9	2-9	0-2	2-2	- 1	- 1	2	3	6	0	2	0	2	22
13	Parks, Deriece	9	1-6	1-5	0-0	0	2	2	2	3	- 1	7	0	1	23
00	Smith, Maurice		0-2	0-0	0-0	0	0	0	- 1	0	0	- 1	0	0	6
03	McMillan, Jason		0-1	0-1	0-0	0		0	0	0	0	2	0	0	9
21	Rhoades, Kyle		1-1	0-0	2-2	0	2	2	0	4	0	0	0	0	5
22	Deloach, Jesse		0-0	0-0	0-0	0	- 1	- 1	2	0	2	- 1	0	0	5
24	Williams, Ashley		0-3	0-0	1-2	- 1	0	- 1	0	- 1	- 1	- 1	0	0	7
32	Fuller, Devonte		1-2	1-1	2-2	0	0	0	- 1	5	2	2	0	0	13
33	Steger, Onno		2-8	2-4	0-2	- 1	2	3	2	6	- 1	2	0	1	18
35	Olcay, Yalim		0-2	0-0	0-0	- 1	5	6	2	0	0	2	0	0	14
44	Sledd, Adam		3-4	0-0	0-0	- 1	- 1	2	- 1	6	0	2	0	0	16
	Team					3	3	6							
	Totals		13-50	4-18	7-10	14	22	36	25	37	10	34	2	5	200

West Virginia 90 + 7-

			Total	, 3-Ptr		Rel	boun								
aş.	Player		FG-FGA	FG-FGA	FT-FTA	Off	Def	Tot	PF	TP	A	TO	Blk	Stl	Mir
11	Adrian, Nathan	f	1-3	0-1	0-0	1	0	1	2	2	- 4	1	0	1	17
23	Ahmad, Esa	f	4-9	0-0	6-8	6	2	8	1	14	3	- 1	- 1	- 1	19
45	Macon, Elijah	f	3-4	0-0	3-5	- 1	2	3	- 1	9	0	- 1	0	0	13
02	Carter, Jevon	g	5-9	1-4	2-2	0	1	1	- 1	13	2	5	0	6	- 15
34	Miles Jr., Daxter	9	2-4	2-4	1-2	0	2	2	- 1	7	3	0	- 1	- 1	- 1
00	Myers, Teyvon		3-4	2-3	2-2	0	- 1	1	- 1	10	- 1	2	0	3	1
03	Bolden, James		2-5	1-4	0-0	0	0	0	0	5	- 1	0	0	0	- 1
12	Phillip, Tarik		3-5	2-3	0-0	0	3	3	0	8	5	- 1	0	5	- 1
13	Long, James		0-3	0-3	0-0	0	0	0	2	0	0	0	0	1	1.
14	Harler, Chase		0-1	0-1	1-2	- 1	0	- 1	2	- 1	0	0	0	0	- 1
15	West, Lamont		2-5	0-3	3-4	- 1	2	3	- 1	7	2	0	- 1	1	1
20	Watkins, Brandon		2-3	0-0	0-0	0	3	3	- 1	4	- 1	0	- 1	0	
21	Routt, Logan		0-0	0-0	0-0	- 1	- 1	2	0	0	- 1	0	0	0	1
25	Bender, Maciej		1-1	0-0	3-4	0	1	1	0	5	- 1	- 1	0	0	
50	Konate, Sagaba		2-5	0-0	1-2	0	4	4	0	5	0	- 1	4	2	13
	Team					2	1	3							
	Totals		30-61	8-26	22-31	13	23	36	13	90	24	13	8	21	20
	FG % 1st Half: 17-33	51.5% 2r	nd half: 13	-28 46.	1% Gar	me: 3	30-61	4	9.2%						Deadb
3	FG % 1st Half: 7-14	50.0% 2r	nd half: 1-	-12 8.	3% Gar	me:	8-26	3	0.8%					F	ebour
	FT % 1st Half: 5-7	71.4% 2r	nd half: 17	-24 70	3% Gar	mer :	22-31	7	1.0%						4.1

Officials: Tom O'Neill, Antinio Petty, Jeb Hartness
Technical fouls: Western Carolina-Parks, Deriece. West Virginia-None.

Attendance: 8384
Flagrant 1 foul called on Deriece Parks (WCU)
Gosselin (WCU) fouled out with 11:45 remaining in the game.

ore by periods	1st	2nd	Total
tern Carolina	12	25	37
st Virginia	46	44	90
FG - WCU 2nd-01:39, WVU 2	≥nd-02:08.		
est lead - WCU None, WVU b	y 60 2nd-08:2	23.	

Recap

Western Carolina, without starting point guard Devin Peterson, was swarmed by 15th-ranked West Virginia in Charleston, the Mountaineers cruising to a 90-37 victory.

Esa Ahmad led four double-figure scorers with 14 points. Jevon Carter contributed 13, Elijah Macon had a season-high 11 and Teyvon Myers scored 10 for the Mountaineers.

A crowd of 8,384 watched West Virginia score the first seven points and limit the Catamounts to only two field goals during the game's first 10 minutes to build a 25-point lead.

The margin swelled to 28, then 31, and finally 34 at halftime on two 3s by Teyvon Myers and another 3 by Daxter Miles Jr. ahead of the horn.

Eleven different players got into the game and the Mountaineers made half their 3-point field goal attempts (7 of 14) in the first half. Thirteen different players scored.

The West Virginia reserves played a good portion of the second half.

"I think the biggest thing that came out of the second half is we played a lot of guys a lot of minutes," said Huggins. "You get a guy like Magic (Maciej Bender). He plays nine minutes and we needed to play him some minutes. Sags (Sagaba Knonate) gets 13. We have six freshmen so if we're planning on playing those guys then we need to try and get them ready and that's the only way we can get them ready.

"It's just hard when you have five of them out there because you can't run anything," added Huggins.

Western Carolina shot just 26 percent from the field, turned the ball over 34 times and didn't have a player score more than six points.

"It's hard for them just because we don't let people run offense," said Huggins. "We make people play. (Western Carolina coach) Larry Hunter is a good coach and he runs really good sets, we just let people get into it. I think everybody gets to the point where they see other people turn it and you want to take care of the ball. The best thing to do is throw it backwards and it's hard to run offense when you're constantly throwing the ball backwards."

Notebook

- The last time the leading scorer from an opposing team had six points or less was by Maryland on Dec. 14, 1946.
- The last WVU opponent to score 37 or less points in a game was The Citadel on Dec. 20, 2006. WVU won that game 63-36.
- WVU finished with a 37-0 advantage on points off turnovers.
 The Mountaineers are now 66-20 in the Charleston Civic Center
- The Mountaineers are now 66-20 in the Charleston Civic Center and 74-22 all-time in games played in Charleston.

Game #9

No. 15/16 West Virginia 90, VMI 55

Dec. 10, 2016 • WVU Coliseum Moraantown, W.Va.

VMI 55 • 1-7

20	Player		FG-FGA	FG-FGA	FT-FTA	Off	Def	Tot	PF	TP	Α	TO	Blk	Stl	Min
05	Fred Iruafemi	f	2-3	0-0	0-0	2	0	2	5	4	2	2	2	0	19
15	Trey Chapman	f	3-11	0-2	1-3	2	1	3	3	7	0	2	- 1	0	29
01	Keith Smith	g	1-4	1-2	2-2	0	2	2	5	5	5	3	0	- 1	30
03	Adrian Rich	g	1-7	0-2	0-0	0	1	- 1	3	2	2	3	0	0	24
35	Julian Eleby	9	3-7	3-7	0-2	2	3	5	1	9	0	- 1	0	2	20
00	Austin Vereen		1-3	1-3	0-0	0	3	3	1	3	0	0	- 1	0	10
02	Garrett Gilkeson		0-3	0-2	0-0	0	2	2	3	0	- 1	4	- 1	- 1	16
04	Chuchu Enechionyia		0-0	0-0	1-2	1	1	2	3	- 1	- 1	- 1	0	0	5
21	Armani Branch		0-1	0-1	0-0	0	- 1	- 1	0	0	0	2	0	0	5
22	QJ Peterson		5-10	3-6	4-6	2	1	3	4	17	- 1	3	0	- 1	24
24	Will Miller		2-3	0-0	1-1	2	0	2	3	5	2	- 1	- 1	- 1	14
25	Tyler Creammer		1-2	0-0	0-0	0	0	0	1	2	0	0	0	0	4
	Team					2	1	3							
	Totals		19-54	8-25	9-16	13	16	29	32	55	14	22	6	6	200
	FG % 1st Half: 10-28	35.7% 2r	nd half: 9	-26 34.	6% Ga	me:	19-54	3	5.2%						Deadball
3	3FG % 1st Half: 4-15			-10 40.			8-25		2.0%					F	tebounds
	FT % 1st Half: 1-5	20.0% 2r	nd half: 8	-11 72.	7% Ga	me:	9-16	5	6.3%						3

est Virginia 90 • 8-1

			Total	3-Ptr		Rei	boun	ds							
ne	Player		FG-FGA	FG-FGA	FT-FTA	Off	Def	Tot	PF	TP	Α	TO	Blk	StI	Min
11	Adrian, Nathan	f	1-6	0-2	0-0	3	3	6	1	2	3	- 1	0	- 1	26
23	Ahmad, Esa	f	3-11	1-2	5-8	3	4	7	2	12	- 1	- 1	0	- 1	19
15	Macon, Elijah	f	3-6	0-0	2-4	3	3	6	2	8	- 1	- 1	0	0	17
12	Carter, Jevon	g	1-2	0-0	2-2	2	2	4	2	4	7	0	1	2	27
04	Miles Jr., Daxter	g	6-9	5-6	3-6	- 1	- 1	2	2	20	3	2	0	0	19
00	Myers, Teyvon		2-6	0-1	5-6	0	0	0	3	9	- 1	2	- 1	- 1	16
3	Bolden, James		3-5	3-5	0-2	- 1	- 1	2	1	9	0	0	0	- 1	13
12	Phillip, Tarik		2-4	0-1	1-2	1	2	3	2	5	3	3	0	3	20
13	Long, James		0-0	0-0	0-0	0	- 1	- 1	0	0	0	0	0	0	3
14	Harler, Chase		0-1	0-0	0-0	0	0	0	0	0	0	0	0	0	3
15	West, Lamont		2-4	1-2	2-2	1	0	- 1	1	7	0	0	0	- 1	9
20	Watkins, Brandon		3-5	0-0	5-7	5	5	10	1	11	0	0	2	0	17
21	Routt, Logan		0-0	0-0	0-0	0	0	0	0	0	0	0	0	0	- 1
25	Bender, Maciej		0-0	0-0	1-2	0	1	- 1	1	1	0	0	0	0	4
50	Konate, Sagaba		1-2	0-0	0-1	1	- 1	2	1	2	0	2	2	0	6
	Team					2	2	4	1						
	Totals		27-61	10-19	26-42	23	26	49	20	90	19	12	6	10	200
	FG % 1st Half: 14-31 FG % 1st Half: 6-9	66.7% 2	nd half: 4	3-30 43.: -10 40.	0% Ga	me:	27-61	5	4.3%						Deadbai tebound

Officials: Tom Eades, Andrew Walton, Kerby Sittor

Attendance: 9023

Attendance: 9023

Iruafemi (VMI) fouled out with 6:34 remaining in the game.

Smith (VMI) fouled out with 3:34 remaining in the game.

periods	1st	2nd	Total		In	Off	2nd	Fast	
	25	30	55	Points VMI	Paint	T/O	Chance	Break	Bench
nia	38	52	90	WVU	18 26	27	34	0	28 44
# 2-4 00-4E MAIL 2-4 04-0					· ·	on tind	0 times		

Last FG - VMI 2nd-00:45, WVU 2nd-01:08. Largest lead - VMI None, WVU by 38 2nd-03:16. VMI led for 00:00. WVU led for 39:15. Game was tied for 00:32

Recap

West Virginia's full-court pressure defense eventually wore down VMI and the I5th-ranked Mountaineers cruised to their eighth victory of the season, 90-55, at the WVU Coliseum.

The win against 1-7 VMI was never in doubt, but the Keydets did hang around longer than most people expected.

VMI trailed by just five, 22-17 with 7:36 remaining in the first half and then by six with 4:34 left. Then, early in the second half the Keydets got a conventional three-point play from Will Miller to pull within 12.

The Mountaineers (8-1) were slow dosing out on defense, allowing VMI to convert eight 3s, permitted the much smaller Keydets to grab 13 offensive rebounds, missed several layups and was just 26 of 42 from the free throw line.

But eventually, the constant pressure got to VMI as West Virginia's lead swelled to 20 at the 10-minute mark, and then to 30 with 6:34 to 90.

WVU's biggest lead was 38 with 3:16 remaining.

Guard Daxter Miles Jr. made 5 of 6 from 3 and finished with a game-high 20 points. The junior became the first Mountaineer player to edipse the 20-point barrier in 2016-17.

Esa Ahmad recovered from a poor first half to finish with 12, and senior forward Brandon Watkins came off the bench to give the Mountaineers a big boost with 11 points and 10 rebounds in just 17 minutes of action. That was his second career double-double.

Those three players combined to score 21 points, grab 18 rebounds and block four shots.

Freshman guard James "Beetle" Bolden finished with 9 points on three 3s, getting some extended work with the ones, including a second half start

West Virginia once again dominated all of the specialty statistics, including a 27-3 advantage in points off of turnovers, a 34-9 edge in second-chance points and a 44-28 advantage in points off the bench.

Twelve different Mountaineer players got into the scoring column. Q.J. Peterson led VMI with 17 points.

The Keydets turned the ball over 22 times.

Notebook

- WVU and VMI met for the 50th time in school history. WVU leads the all-time series 45-5.
- West Virginia improved to 21-1 all-time against VMI in games played in Morgantown.









No. 12/13 West Virginia 112, UMKC 67 Dec. 17, 2016 • WVU Coliseum

Morgantown, W.Va.

UMKC 67 • 7-6

			Total	3-Ptr		Re	boun	ds							
nx	Player		FG-FGA	FG-FGA	FT-FTA	Off	Def	Tot	PF	TP	Α	TO	Blk	Stl	Min
33	Steward, Kyle	f	4-5	1-2	0-0	0	2	2	0	9	1	1	0	0	18
54	Tillman, Darnell	c	3-3	0-0	0-0	3	5	8	2	6	0	0	0	0	19
12	Ross, Isaiah	g	4-12	4-11	0-0	0	0	0	2	12	2	3	0	2	22
14	Boyd, LaVell	g	5-11	3-8	1-2	1	3	4	3	14	3	7	0	1	29
0	Robinson, Broderick	g	1-4	1-2	1-3	0	2	2	1	4	3	2	0	0	23
0	Bishop, Xavier		3-4	0-0	6-7	0	3	3	1	12	4	5	0	1	26
1	King, Dashawn		0-0	0-0	0-0	0	2	2	5	0	0	4	0	0	5
6	Giles, Jordan		0-1	0-0	0-0	1	1	2	1	0	0	- 1	0	0	10
1	Leach, Grant		1-2	0-1	0-0	0	0	0	2	2	0	0	0	0	8
2	Clark, Duane		0-2	0-0	0-2	1	0	- 1	3	0	2	- 1	0	0	18
5	Newbill, Broderick		3-5	0-1	0-0	- 1	- 1	2	4	6	0	2	- 1	- 1	11
10	Leek, Aleer		1-2	0-1	0-0	1	2	3	0	2	0	- 1	0	0	9
12	Ross, Broderick		0-3	0-2	0-0	0	0	0	0	0	0	0	0	0	2
	Team					2	4	6							
	Totals		25-54	9-28	8-14	10	25	35	24	67	15	27	1	5	200
3		36.4% 2n	d half: 5	-33 45.1 -17 29.1	1% Gar	me:	25-54 9-28	3	6.3% 2.1%						Deadba teboun

			Total	3-Ptr		Rei	boun	ds							
пп	Player		FG-FGA	FG-FGA	FT-FTA	Off	Def	Tot	PF	TP	Α	то	Blk	Stl	Min
11	Adrian, Nathan	f	5-10	1-5	2-3	2	1	3	1	13	2	1	1	- 1	25
23	Ahmad, Esa	f	5-8	0-1	2-2	- 1	2	3	0	12	0	- 1	- 1	2	20
45	Macon, Elijah	f	3-6	0-0	2-5	4	3	7	0	8	0	0	0	0	15
02	Carter, Jevon	g	3-7	2-5	2-2	0	3	3	1	10	6	2	0	3	22
04	Miles Jr., Daxter	g	5-11	2-6	0-1	- 1	0	- 1	2	12	3	0	0	4	18
00	Myers, Teyvon		4-6	1-1	1-1	0	2	2	3	10	1	0	0	0	19
03	Bolden, James		1-2	0-1	0-0	0	0	0	4	2	0	0	0	- 1	13
12	Phillip, Tarik		2-6	1-4	0-0	- 1	2	3	0	5	5	0	0	3	19
13	Long, James		2-3	2-2	0-0	0	0	0	0	6	0	0	0	0	8
14	Harler, Chase		2-4	0-1	0-0	0	0	0	0	4	2	0	0	1	5
15	West, Lamont		3-6	2-5	2-4	2	3	5	3	10	0	2	- 1	- 1	12
20	Watkins, Brandon		4-4	0-0	4-5	2	0	2	- 1	12	0	- 1	0	0	10
21	Routt, Logan		1-1	0-0	2-2	3	0	3	0	4	0	0	2	0	3
25	Bender, Maciej		0-2	0-1	0-0	0	4	4	0	0	0	0	0	0	5
50	Konate, Sagaba		1-1	0-0	2-2	0	- 1	- 1	2	4	2	0	0	0	6
	Team					2	- 1	3							
	Totals		41-77	11-32	19-27	18	22	40	17	112	21	7	5	16	200
	FG % 1st Half: 7-18	38.9% 2	d half: 4	1-37 51. -14 28. I-19 73.	6% Gar	ne:	41-77 11-32 19-27	3	3.2% 4.4% 0.4%						Deadball tebound 1

Officials: Duke Edsall, Jeff Malham, Jon Stigliano Technical fouls: UMKC-None. West Virginia-None

tendance: 8800 ng (UMKC) fouled out with 16:03 remaining in the game

Score by periods	1st	2nd	Total		In	Off	2nd	Fast	
UMKC	24	43	67	Points	Paint	T/O	Chance	Break	Ben
West Virginia	56	56	112	UMKC	20 54	15 38	10 22	6	22 57
Land EC LIMING and DE-03 MAILL and	00/21					ere tied	26000		

Largest lead - UMKC by 1 1st-17:39, WVU by 45 2nd-01:18. UMKC led for 00:25. WVU led for 37:37. Game was tied for 01:58

West Virginia's Bob Huggins became just the 10th coach in NCAA Division I history to win his 800th career win against UMKC, 112-67.

Huggins now joins a college basketball who's who of coaches that includes Mike Krzyzewski, Bob Knight, Jim Boeheim, Dean Smith, Adolph Rupp, Jim Calhoun, Jim Phelan, Eddie Sutton and Rollie Massimino,

Now he is one of them and he got there by winning at places such as Walsh College, Akron, Cincinnati, Kansas State and now West Virginia - not exactly the blue bloods of college basketball.

Afterward, West Virginia University conducted an on-court celebration of Huggins' 35-year coaching career involving WVU director of athletics Shane Lyons, Huggins' family and his current and former players

Also, special video messages from former players, assistant coaches. rival coaches, celebrities, national media members and his family played on the video board during the ceremony.

As for the game, the Mountaineers used a 24-0 run early in the first half to take control of the contest. The lead was 32 at halftime and eventually swelled to 43 points at the conclusion of the game with mostly third-stringers on the floor.

The way the players Huggins had in the game then consisting mostly of freshmen demonstrates why he has won so many games in what will one day lead to his induction into the Naismith Hall of Fame.

With the Mountaineers leading by 40 points, freshman guard Beetle Bolden hustled for a loose basketball that was rolling toward midcourt, dove for it and deflected the ball in Chase Harler's direction.

Harler grabbed the basketball and set sail to the rim for a breakaway dunk. Those among the 8,800 that were left in the arena stood up and applauded the fantastic hustle play.

Seven different players reached double figures, led by Nathan Adrian's 13 points.

The Mountaineers shot 53.2 percent from the floor (41 of 77) and forced UMKC into committing 27 turnovers.

UMKC guard LaVell Boyd led all scorers with 14 points.

Notebook

- UMKC was the 171st different team to play a game against WVU in the Coliseum (non-exhibition).
- WVU is now 135-36 against teams making their first appearance in
- WVU is now 2-0 against teams from the Western Athletic Conference (WAC). The other WAC team WVU faced was New Mexico State in 2007 in Newark, New Jersey.

Game #11

No. 11/12 West Virginia 84, Radford 57 Dec. 20, 2016 • WVU Coliseum Morgantown, W.Va.

Radford 57 • 4-7

				Total	3-Ptr		Re	boun	ds							
	20	Player		FG-FGA	FG-FGA	FT-FTA	Off	Def	Tot	PF	TP	Α	TO	Blk	StI	Min
Ι.	24	Polite Jr., Ed	f	2-5	0-1	1-3	3	2	5	3	5	4	6	0	2	26
П	32	Phillips, Randy	c	2-2	0-0	0-2	- 1	5	6	3	4	0	5	0	2	24
-10	03	Bradford, Christian	g	0-3	0-1	5-5	- 1	2	3	3	5	4	3	0	- 1	30
Ш	05	Hicks, Donald	g	2-5	0-1	2-5	- 1	0	- 1	3	6	0	5	0	- 1	24
- [14	Cousin, Justin	g	4-7	4-6	0-0	0	0	0	0	12	0	4	0	0	23
Ш	10	Tanner, Caleb		3-9	2-5	2-2	0	2	2	2	10	0	- 1	0	0	20
- [15	Holland, Devonnte		0-3	0-0	1-4	0	- 1	- 1	2	1	0	- 1	0	0	10
Ш	20	Rodriguez, Brian		0-1	0-1	0-0	0	0	0	0	0	0	0	0	0	1
- [22	Christy, Sterling		1-3	1-2	0-0	3	7	10	1	3	2	- 1	0	0	17
Ш	25	Lutete, Christian		3-5	1-2	0-0	- 1	- 1	2	2	7	0	3	0	0	18
- [45	Bolstad, Darius		0-3	0-0	4-4	- 1	2	3	4	4	0	0	- 1	0	7
П.		Team					4	3	7							
- []		Totals		17-46	8-19	15-25	15	25	40	23	57	10	29	1	6	200
	31	FG % 1st Half: 8-22 FG % 1st Half: 4-10 FT % 1st Half: 2-5	40.0% 2n	d half: 4	24 37. 1-9 44. 1-20 65.	4% Gar	ne:	17-46 8-19 15-25	43	7.0% 2.1% 0.0%						Deadball tebounds 4

			Total	3-Ptr		Re	boun	ds .							
20	Player		FG-FGA	FG-FGA	FT-FTA	Off	Def	Tot	PF	TP	A	TO	Blk	Stl	Min
11	Adrian, Nathan	f	4-8	1-2	0-1	4	2	6	1	9	2	3	0	1	24
23	Ahmad, Esa	f	6-8	1-2	4-8	2	2	4	3	17	- 1	0	0	0	24
45	Macon, Elijah	f	1-7	0-0	0-0	1	0	- 1	3	2	0	0	0	- 1	11
02	Carter, Jevon	g	5-5	1-1	4-6	0	4	4	1	15	5	- 1	0	3	30
04	Miles Jr., Daxter	g	3-7	0-2	2-4	2	0	2	1	8	0	- 1	0	2	18
00	Myers, Teyvon		1-4	0-0	0-0	1	0	- 1	1	2	0	- 1	0	- 1	7
03	Bolden, James		0-3	0-1	0-0	1	1	2	2	0	0	0	- 1	0	11
12	Phillip, Tarik		5-7	2-3	1-2	0	4	4	0	13	5	2	0	2	19
13	Long, James		0-1	0-1	0-0	- 1	0	- 1	0	0	0	0	0	0	9
14	Harler, Chase		1-3	0-1	0-0	0	0	0	0	2	0	0	0	0	9
15	West, Lamont		1-2	0-0	0-1	1	0	- 1	1	2	- 1	0	- 1	0	5
20	Watkins, Brandon		3-4	0-0	1-3	2	3	5	3	7	0	- 1	1	- 1	11
21	Routt, Logan		0-0	0-0	1-2	0	- 1	- 1	0	1	0	0	0	0	2
25	Bender, Maciej		1-4	0-1	1-2	2	2	4	1	3	0	0	2	0	12
50	Konate, Sagaba		1-2	0-0	1-2	0	0	0	1	3	0	- 1	- 1	0	8
	Team					0	- 1	1							
	Totals		32-65	5-14	15-31	17	20	37	18	84	14	10	6	11	200
	FG % 1st Half: 20-34 58	.8% 2r	d half: 12	-31 38.	7% Gar	me:	32-65	4	9.2%						Deadbo
3	FG % 1st Half: 3-5 60	.0% 2r	d half: 2	-9 22.	2% Gar	me:	5-14	3	5.7%					F	eboun
	FT % 1st Half: 10-17 58	.8% 2r	d half: 5-	14 35.	7% Gar	me:	15-31	4	8.4%						7

Score by periods	1st	2nd	Total		In	Off	2nd	Fast	
Radford	22	35	57	Points RAD	Paint	T/O	Chance	Break	Be
West Virginia	53	31	84	WVU	40	10	15 13	0	3

Esa Ahmad scored 17 points in 24 minutes of action to power 11th-ranked West Virginia to an 84-57 victory over Radford at the WVU

West Virginia (10-1) used a 23-0 run to build a 32 point first-half lead the Highlanders nearly having more turnovers than points scored (22 points to 21 turnovers) at the break.

WVU shot 58.8 percent from the floor, including 60 percent from 3 in the first half, but those numbers fell off considerably in the second half as Huggins continued to use different players.

"The guys that we started, I thought they went out and were walking around so I took them out and put some other guys in and they weren't a whole lot better," said Huggins. "The game has a way of getting even with you when you approach it the wrong way. We went on that big run and we thought the game was over and kind of quit playing.

Radford (4-7) actually outscored West Virginia in the second half, 35-31, grabbed two more rebounds than the much taller Mountaineers, led by Sterling Christy's game-high 10 boards, and overall the Highlanders had a 40-37 edge on the glass for the game.

"I don't know if it was effort or a lack of focus," said Huggins. "We boxed out and stood and then went and got it. We made an effort to block out sometimes."

West Virginia's big advantages were in points in the paint (46-8) and points off of turnovers (41-10). Bench scoring, which has been a staple all season for the Mountaineers, was just plus-eight (33-25).

Jevon Carter contributed 15 and Tarik Phillip led the reserves with

Overall, West Virginia shot 49.2 percent from the floor but just 48.4 percent from the free throw line.

"When you miss free throws, when you fumble the ball - which we fumbled countless balls, when you miss layups you're not ready to play,'

Radford was worse, hitting just 42.1 percent of its free throw tries. Justin Cousin scored 12 and Caleb Tanner scored 10 for Radford, which is coached by Mike Jones, who spent one year on John Beilein's WVU coaching staff in 2003.

An announced crowd of 8,311 watched the game.

West Virginia improved to 6-0 all-time against Radford. Five of those meetings have come in Morgantown.

Game #12

No. 11/12 West Virginia 92, Northern Kentucky 61 Dec. 23, 2016 • WVU Coliseum

Morgantown, W.Va.

Northern Kentucky 61 • 9-4 ss Player Garnett, Jordan Williams, Carsor McDonald, Drew Murray, Cole Holland II, Lavon 4-8 4-8 0-4 2-5 3-8 0-1 0-0 3-6 0-1 0-1 3-5 0-1 Holland II, Lavone Maxwell, Brandon Spellman, Blake Garrett, Jeff Cobbs, Tre 19-48 2-16 21-32 13 26

2nd half: 8-23 34.8% Game: 19-48 2nd half: 0-6 0.0% Game: 2-16 2nd half: 16-23 69.6% Game: 21-32

West Virginia 92 • 11-1

			Total	3-Ptr		Re	boun	ıds							
na	Player		FG-FGA	FG-FGA	FT-FTA	Off	Def	Tot	PF	TP	Α	TO	Blk	Stl	Min
11	Adrian, Nathan	f	3-9	0-3	3-4	5	3	8	-1	9	3	- 1	0	3	32
20	Watkins, Brandon	f	3-6	0-0	2-5	0	5	5	3	8	0	- 1	3	0	19
23	Ahmad, Esa	f	5-8	0-1	2-4	0	2	2	2	12	1	- 1	- 1	- 1	25
02	Carter, Jevon	g	3-6	1-3	4-7	2	5	7	3	11	4	- 1	0	4	32
04	Miles Jr., Daxter	g	3-5	1-2	2-2	1	0	- 1	4	9	0	0	0	3	18
00	Myers, Teyvon		4-8	0-1	5-5	1	0	- 1	2	13	2	0	0	- 1	14
03	Bolden, James		0-1	0-0	2-2	0	0	0	0	2	0	0	0	- 1	2
12	Phillip, Tarik		7-11	2-4	0-1	0	- 1	- 1	2	16	2	2	0	2	19
13	Long, James		0-1	0-1	0-0	0	- 1	- 1	- 1	0	0	0	0	- 1	4
14	Harler, Chase		0-0	0-0	0-0	0	0	0	0	0	0	0	0	- 1	3
15	West, Lamont		0-2	0-2	2-2	0	0	0	1	2	1	0	0	0	8
21	Routt, Logan		0-0	0-0	0-0	0	0	0	0	0	0	0	0	0	2
25	Bender, Maciej		0-0	0-0	1-2	0	- 1	- 1	0	1	0	0	0	0	3
45	Macon, Elijah		1-2	0-0	1-2	0	4	4	3	3	0	2	0	0	11
50	Konate, Sagaba		3-3	0-0	0-0	1	1	2	2	6	0	0	4	0	8
	Team					1	0	- 1							
	Totals		32-62	4-17	24-36	11	23	34	24	92	13	8	8	17	200
	FG % 1st Half: 14-33	42.4% 2n	d half: 18	-29 62.	1% Ga	me:	32-62	. 5	1.6%						Deadball
3				l-8 37.			4-17		3.5%					F	Rebounds
	FT % 1st Half: 7-12	58.3% 2n	d half: 17	-24 703	8% Ga	me:	24-36	6	6.7%						5

wilginar-voile: Attendance: 10197 Murray (NKU) fouled out with 7:03 remaining in the gam Faulkner (NKU) fouled out with 6:02 remaining in the ga

Score by periods West Virginia

Recap

Tarik Phillip came off the bench to score a team-high 16 points to lead 11th-ranked West Virginia to 92-61 victory over Northern Kentucky at the WVU Coliseum.

West Virginia trailed by eight early in the game but was able to flip that around by halftime, leading by seven at the break.

"They did a good job of throwing the ball out of traps," said West Virginia coach Bob Huggins. "They probably did a best job distributing the ball out of traps than anybody's done all year. When you've got two against one you're supposed to really bother that guy but we didn't bother him much."

WVU used a 14-4 run to begin the second half to build its lead to 17, 48-31, at the first media stoppage and then got its margin to 20 points at the 10-minute mark.

Northern Kentucky (9-4) made a mini run to reduce West Virginia's lead to 15, 67-52, but senior Brandon Watkins answered with a pair of free throws to begin another 9-1 spurt to make it a 23-point contest.

Teyvon Myers added 13 off the bench and WVU got 12 from starting forward Esa Ahmad and 11 from starting guard Jevon Carter to improve

West Virginia shot 51.6 percent from the field for the game and forced 25 turnovers.

Northern Kentucky got 12 points from Carson Williams and 10 each from Layone Holland II and Brennan Gillis.

Center Drew McDonald, the team's leading scorer averaging better than 17 points per game, failed to score.

"A hard-earned win," said Huggins. "They do a good job. They've done a great job going into places and winning. They've got nine wins."

An announced crowd of 10,197 watched the game.

Notebook

- The 31-point win was the eighth time the Mountaineers have won by 27 points or more at the WVU Coliseum so far in 2016-17.
- WVU improved to 3-0 all-time against Northern Kentucky with a 2-0 record in Morgantown.
- West Virginia is now 17-3 against current members of the Horizon









No. 11/12 West Virginia 92, Oklahoma State 75

Dec. 30, 2016 ● Gallagher-Iba Arena Stillwater. Okla.

West Virginia 92 • 12-1, 1-0 Big 12

			Total	3-Ptr		Re	boun	ds							
22	Player		FG-FGA	FG-FGA	FT-FTA	Off	Def	Tot	PF	TP	Α	ТО	Blk	Stl	Min
11	Adrian, Nathan	f	2-7	0-2	5-6	6	2	8	4	9	3	2	2	0	36
20	Watkins, Brandon	f	4-6	0-0	1-2	- 1	4	5	3	9	0	2	0	0	25
23	Ahmad, Esa	f	3-3	0-0	3-4	0	4	4	3	9	0	- 1	2	2	20
02	Carter, Jevon	g	5-10	2-4	3-3	0	3	3	4	15	6	- 1	0	4	24
04	Miles Jr., Daxter	g	9-14	1-2	3-5	- 1	- 1	2	4	22	3	0	- 1	1	24
00	Myers, Teyvon		1-5	0-2	1-2	0	0	0	3	3	4	3	0	0	19
12	Phillip, Tarik		1-6	0-3	2-2	0	3	3	3	4	8	2	- 1	0	31
15	West, Lamont		3-3	3-3	0-0	0	2	2	2	9	0	0	0	0	8
50	Konate, Sagaba		5-6	0-0	2-2	2	- 1	3	3	12	0	- 1	0	1	13
	Team					3	0	3							
Т	Totals		33-60	6-16	20-26	13	20	33	29	92	24	12	6	8	200
	FG % 1st Half: 16-31 3FG % 1st Half: 3-8 FT % 1st Half: 6-9	37.5% 2	nd half:	7-29 58. 3-8 37. 1-17 82	5% Gar	ne:	33-60 6-16 20-26	3	5.0% 7.5% 6.9%						Deadball tebounds 2,1

OI	Oklahoma State 75 • 10-3, 0-1 Big 12														
			Total	3-Ptr		Re	boun	ds							
::	Player		FG-FGA	FG-FGA	FT-FTA	Off	Def	Tot	PF	TP	Α	TO	Blk	Stl	Min
21	Waters, Lindy	f	0-2	0-0	3-4	1	0	- 1	1	3	2	1	0	1	19
23	Hammonds, Leyton	f	7-12	3-7	0-0	3	4	7	2	17	0	0	0	0	32
14	N'Guessan, Lucas	c	1-1	0-0	0-0	0	- 1	- 1	3	2	0	0	0	0	5
01	Evans, Jawun	9	3-9	0-2	9-14	- 1	- 1	2	3	15	11	5	0	0	32
13	Forte, Phil	9	7-12	4-7	0-0	- 1	2	3	2	18	0	- 1	0	1	32
00	Averette, Brandon		0-2	0-0	0-0	0	- 1	- 1	2	0	- 1	2	0	0	13
04	Dziagwa, Thomas		0-2	0-1	0-0	0	0	0	0	0	0	- 1	0	0	3
12	McGriff, Cameron		1-1	0-0	2-3	2	- 1	3	0	4	0	2	0	0	11
24	Dillard, Davon		0-1	0-1	0-2	0	- 1	- 1	0	0	0	- 1	0	1	4
30	Carroll, Jeffrey		3-7	0-1	3-6	3	3	6	3	9	1	5	1	0	28
41	Solomon, Mitchell		2-4	0-0	3-4	- 1	2	3	4	7	0	0	2	0	21
	Team					2	2	4				- 1			
_	Totals		24-53	7-19	20-33	14	18	32	20	75	15	19	3	3	200
	FG % 1st Half: 11-27 40.79 3FG % 1st Half: 2-8 25.09 FT % 1st Half: 4-7 57.19	% 2r	nd half: 5	1-26 50. -11 45. i-26 61.	5% Gai	ne:	24-53 7-19 20-33	3	5.3% 6.8% 0.6%						Deadball ebounds 7

Officials: Joe DeRosa, Don Daily, Darron George Technical fouls: West Virginia-None. Oklahoma State-None.

Score by periods	1st	2nd	Total
West Virginia	41	51	92
Oklahoma State	28	47	75

Last FG - WVU 2nd-00:18, OSU 2nd-00:15. Largest lead - WVU by 22 2nd-02:45, OSU by 2 1st-18:42. WVI lied for 37:32, OSI led for 00:17. Game, was fied for 01:47.

Recap

Eleventh-ranked West Virginia nearly led wire to wire in depositing Oklahoma State, 92-75, at sold-out Gallagher-lba Arena in Stillwater, Oklahoma

It was the Big 12 opener for both teams.

With the exception Lucas N'Guessan's dunk to begin the game, Oklahoma State spent the rest of the day simply trying to get the ball in bounds and across the midcourt line against "Press Virginia," which made eight steals and forced 19 turnovers that translated into 26 points.

This game's outcome was more a matter of some stellar outside shooting from guards Daxter Miles Jr. and Jevon Carter against Oklahoma State's more highly touted backcourt of Jawun Evans and Phil Forte.

Miles' game-high 22 came on nine of 14 shooting, while Carter's 15 was the result of converting five out of 10 from the floor.

Forte led Oklahoma State with 18.

Freshman forward Sagaba Konate came off the bench to contribute a season-high 12 points after taking junior Elijah Macon's spot in the rotation. Macon was a late scratch after suffering a knee injury in the win against Northern Kentucky.

Brandon Watkins earned his second straight start and contributed nine points and five rebounds.

Three other players - Nathan Adrian, Esa Ahmad and Lamont West - added nine points each as West Virginia shot a sizzling 55 percent from the floor.

The Mountaineers were also fairly accurate from the free throw line, converting a better-than-usual 76.9 percent from the charity stripe.

Following a Leyton Hammonds basket that reduced West Virginia's lead to 10-7, the Miles took control of the game with three straight layups to make it 16-7. Jevon Carter was fouled by Evans attempting a 3, and his three free throws expanded West Virginia's lead to 12, 19-7.

The margin mushroomed to 16 on a Konate stuff with 2:14 remaining before the Mountaineers settled for a 13-point advantage at the break.

On three occasions, Oklahoma State reduced its deficit to eight but each time West Virginia had answers.

The big response came following two Evans free throws when West Virginia scored seven straight points to push the margin back to 15. Another 3 from West with 12:03 remaining got the margin to 18, 61-43, which is about where it remained until Miles' driving layup with 4:21 left in the game made it 82-61, West Virginia.

Some late 3s from Forte kept the margin under 20.

Notebook

- The Mountaineers have now won five straight against the Cowboys dating back to the 2014-15 season.
- WVU has won its last four Big 12 openers, all on the road.









2016-17 Mountaineer Basketball West Virginia Combined Team Statistics (as of Jan 01, 2017) All games



RECORD:	OVERALL	HOME	AWAY	NEUTRAL
ALL GAMES	12-1	8-0	2-0	2-1
CONFERENCE	1-0	0-0	1-0	0-0
NON-CONFERENCE	11-1	8-0	1-0	2-1

					Total		3-Poir	nt	F-Thro	w		Rebou	nds									
##	Player	gp-gs	min	avg	fg-fga	fg%	3fg-fga	3fg%	ft-fta	ft%	off	def	tot	avg	pf	dq	a	to	blk	stl	pts	avg
23	Ahmad, Esa	13-13	294	22.6	58-109	.532	6-17	.353	42-64	.656	27	35	62	4.8	23	0	20	17	7	17	164	12.6
04	Miles Jr., Daxter	10-7	177	17.7	39-69	.565	16-32	.500	13-23	.565	8	8	16	1.6	22	0	19	6	2	17	107	10.7
11	Adrian, Nathan	13-13	347	26.7	46-111	.414	8-38	.211	35-46	.761	46	37	83	6.4	22	0	46	14	3	16	135	10.4
02	Carter, Jevon	13-13	346	26.6	45-99	.455	17-51	.333	26-33	.788	6	38	44	3.4	25	0	59	20	5	43	133	10.2
00	Myers, Teyvon	13-0	215	16.5	40-85	.471	8-16	.500	25-32	.781	7	12	19	1.5	21	0	18	15	1	11	113	8.7
12	Phillip, Tarik	13-6	278	21.4	41-83	.494	12-32	.375	15-27	.556	6	33	39	3.0	20	0	42	16	1	24	109	8.4
20	Watkins, Brandon	12-2	183	15.3	38-59	.644	0-0	.000	15-30	.500	20	36	56	4.7	19	0	4	8	11	10	91	7.6
15	West, Lamont	13-0	141	10.8	28-61	.459	12-32	.375	22-29	.759	12	17	29	2.2	22	0	10	4	5	6	90	6.9
45	Macon, Elijah	11-10	140	12.7	21-41	.512	0-0	.000	17-29	.586	16	19	35	3.2	17	0	5	7	3	4	59	5.4
50	Konate, Sagaba	13-1	127	9.8	26-48	.542	0-0	.000	13-23	.565	14	20	34	2.6	21	0	4	12	20	7	65	5.0
03	Bolden, James	10-0	95	9.5	15-34	.441	10-25	.400	3-6	.500	5	9	14	1.4	11	0	4	5	1	5	43	4.3
25	Bender, Maciej	10-0	81	8.1	10-22	.455	1-4	.250	9-16	.563	8	11	19	1.9	9	0	4	3	4	1	30	3.0
14	Harler, Chase	10-0	81	8.1	8-25	.320	4-10	.400	3-7	.429	1	5	6	0.6	9	0	7	3	0	6	23	2.3
13	Long, James	10-0	67	6.7	7-18	.389	6-14	.429	2-3	.667	1	2	3	0.3	7	0	3	2	0	8	22	2.2
21	Routt, Logan	9-0	28	3.1	3-4	.750	0-0	.000	4-6	.667	7	4	11	1.2	6	0	1	2	3	0	10	1.1
	Team										24	15	39		2			3				
	Total	13	2600		425-868	.490	100-271	.369	244-374	.652	208	301	509	39.2	256	0	246	137	66	175	1194	91.8
	Opponents	13	2600		263-672	.391	80-260	.308	168-262	.641	158	299	457	35.2	300	10	148	334	45	61	774	59.5

TEAM STATISTICS	WVU	OPP
SCORING	1194	774
Points per game	91.8	59.5
Scoring margin	+32.3	-
FIELD GOALS-ATT	425-868	263-672
Field goal pct	.490	.391
3 POINT FG-ATT	100-271	80-260
3-point FG pct	.369	.308
3-pt FG made per game	7.7	6.2
FREE THROWS-ATT	244-374	168-262
Free throw pct	.652	.641
F-Throws made per game	18.8	12.9
REBOUNDS	509	457
Rebounds per game	39.2	35.2
Rebounding margin	+4.0	-
ASSISTS	246	148
Assists per game	18.9	11.4
TURNOVERS	137	334
Turnovers per game	10.5	25.7
Turnover margin	+15.2	-
Assist/turnover ratio	1.8	0.4
STEALS	175	61
Steals per game	13.5	4.7
BLOCKS	66	45
Blocks per game	5.1	3.5
ATTENDANCE	71680	42782
Home games-Avg/Game	8-8960	2-14117
Neutral site-Avg/Game	-	3-4849

Score by Periods	1st	2nd	<u>Totals</u>
West Virginia	580	614	1194
Opponents	338	436	774

	Date	Opponent		Score	Att.
	11/11/16	MOUNT ST. MARY'S	W	87-59	10510
	11/14/16	MISSISSIPPI VALLEY STATE	W	107-66	7807
+	11/20/16	NEW HAMPSHIRE	W	100-41	8842
٨	11/24/16	vs Illinois	W	89-57	2451
٨	11/25/16	vs Temple	L	77-81	3713
+	11/28/16	MANHATTAN	W	108-61	8190
	12/03/16	at Virginia	W	66-57	14623
#	12/07/16	vs Western Carolina	W	90-37	8384
	12/10/16	VMI	W	90-55	9023
	12/17/16	UMKC	W	112-67	8800
	12/20/16	RADFORD	W	84-57	8311
	12/23/16	NORTHERN KENTUCKY	W	92-61	10197
*	12/30/16	at Oklahoma State	W	92-75	13611

⁺ NIT Season Tip-Off, Morgantown, W.Va. ^ NIT Season Tip-Off, Brooklyn, N.Y. # Charleston, W.Va. * = Conference game



2016-17 Mountaineer Basketball West Virginia Team Game-by-Game (as of Jan 01, 2017) All games



TEAM STATISTICS

				Total		3-Point	ers	Free thr	ows		Rebou	nds	- [
Opponent	Date	Score		fg-fga	pct	3fg-fga	pct	ft-fta	pct	off	def	tot	avg	pf	a	t/o	blk	stl	pts	avg
MOUNT ST. MARY'S	11/11/16	87-59	W	32-67	.478	6-18	.333	17-29	.586	19	26	45	45.0	21	12	13	7	6	87	87.0
MISSISSIPPI VALLEY STA	11/14/16	107-66	W	41-83	.494	9-25	.360	16-22	.727	18	31	49	47.0	23	29	10	6	16	107	97.0
NEW HAMPSHIRE	11/20/16	100-41	W	37-68	.544	15-32	.469	11-20	.550	10	26	36	43.3	16	24	11	4	19	100	98.0
vs Illinois	11/24/16	89-57	W	33-72	.458	6-19	.316	17-30	.567	19	25	44	43.5	19	15	6	3	15	89	95.8
vs Temple	11/25/16	77-81	L	29-67	.433	8-20	.400	11-18	.611	20	18	38	42.4	23	14	16	1	8	77	92.0
MANHATTAN	11/28/16	108-61	W	35-74	.473	8-18	.444	30-43	.698	19	21	40	42.0	17	24	11	5	18	108	94.7
at Virginia	12/03/16	66-57	W	23-51	.451	4-15	.267	16-19	.842	8	20	28	40.0	16	13	8	1	10	66	90.6
vs Western Carolina	12/07/16	90-37	W	30-61	.492	8-26	.308	22-31	.710	13	23	36	39.5	13	24	13	8	21	90	90.5
VMI	12/10/16	90-55	W	27-61	.443	10-19	.526	26-42	.619	23	26	49	40.6	20	19	12	6	10	90	90.4
UMKC	12/17/16	112-67	W	41-77	.532	11-32	.344	19-27	.704	18	22	40	40.5	17	21	7	5	16	112	92.6
RADFORD	12/20/16	84-57	W	32-65	.492	5-14	.357	15-31	.484	17	20	37	40.2	18	14	10	6	11	84	91.8
NORTHERN KENTUCKY	12/23/16	92-61	W	32-62	.516	4-17	.235	24-36	.667	11	23	34	39.7	24	13	8	8	17	92	91.8
at Oklahoma State	12/30/16	92-75	W	33-60	.550	6-16	.375	20-26	.769	13	20	33	39.2	29	24	12	6	8	92	91.8
West Virginia		1194		425-868	.490	100-271	.369	244-374	.652	208	301	509	39.2	256	246	137	66	175	1194	91.8
Opponents		774		263-672	.391	80-260	.308	168-262	.641	158	299	457	35.2	300	148	334	45	61	774	59.5

Games played: 13 Points/game: 91.8 FG Pct: 49.0 3FG Pct: 36.9 FT Pct: 65.2 Rebounds/game: 39.2 Assists/game: 18.9 Turnovers/game: 10.5 Assist/turnover ratio: 1.8 Steals/game: 13.5 Blocks/game: 5.1



2016-17 Mountaineer Basketball West Virginia Opponent Game-by-Game (as of Jan 01, 2017) All games



OPPONENT STATISTICS

				Total		3-Point	ers	Free thr	ows		Rebou	nds								
Opponent	Date	Score		fg-fga	pct	3fg-fga	pct	ft-fta	pct	off	def	tot	avg	pf	a	t/o	blk	stl	pts	avg
MOUNT ST. MARY'S	11/11/16	87-59	W	19-54	.352	7-24	.292	14-20	.700	11	21	32	32.0	25	10	21	5	6	59	59.0
MISSISSIPPI VALLEY STA	11/14/16	107-66	W	22-54	.407	5-13	.385	17-27	.630	9	27	36	34.0	18	13	26	4	5	66	62.5
NEW HAMPSHIRE	11/20/16	100-41	W	14-46	.304	4-21	.190	9-12	.750	8	28	36	34.7	18	8	34	2	4	41	55.3
vs Illinois	11/24/16	89-57	W	22-56	.393	4-17	.235	9-17	.529	16	24	40	36.0	24	10	24	1	2	57	55.8
vs Temple	11/25/16	77-81	L	25-52	.481	10-19	.526	21-24	.875	10	23	33	35.4	16	16	19	10	7	81	8.06
MANHATTAN	11/28/16	108-61	W	22-57	.386	6-22	.273	11-19	.579	18	23	41	36.3	30	10	40	6	5	61	60.8
at Virginia	12/03/16	66-57	W	22-48	.458	6-19	.316	7-13	.538	7	21	28	35.1	17	13	14	3	4	57	60.3
vs Western Carolina	12/07/16	90-37	W	13-50	.260	4-18	.222	7-10	.700	14	22	36	35.2	25	10	34	2	5	37	57.4
VMI	12/10/16	90-55	W	19-54	.352	8-25	.320	9-16	.563	13	16	29	34.6	32	14	22	6	6	55	57.1
UMKC	12/17/16	112-67	W	25-54	.463	9-28	.321	8-14	.571	10	25	35	34.6	24	15	27	1	5	67	58.1
RADFORD	12/20/16	84-57	W	17-46	.370	8-19	.421	15-25	.600	15	25	40	35.1	23	10	29	1	6	57	58.0
NORTHERN KENTUCKY	12/23/16	92-61	W	19-48	.396	2-16	.125	21-32	.656	13	26	39	35.4	28	4	25	1	3	61	58.2
at Oklahoma State	12/30/16	92-75	W	24-53	.453	7-19	.368	20-33	.606	14	18	32	35.2	20	15	19	3	3	75	59.5
Opponents		774		263-672	.391	80-260	.308	168-262	.641	158	299	457	35.2	300	148	334	45	61	774	59.5
West Virginia		1194		425-868	.490	100-271	.369	244-374	.652	208	301	509	39.2	256	246	137	66	175	1194	91.8

Games played: 13 Points/game: 59.5 FG Pct: 39.1 3FG Pct: 30.8 FT Pct: 64.1 Rebounds/game: 35.2 Assists/game: 11.4 Turnovers/game: 25.7 Assist/turnover ratio: 0.4 Steals/game: 4.7 Blocks/game: 3.5



2016-17 Mountaineer Basketball West Virginia Points-Rebounds-Assists (as of Jan 01, 2017) All games



				00	02	03	04	11	12	13
Opponent	Date	Score		MYERS,TEYV	CARTER,JEV	BOLDEN,JAM	MILES JR.,	ADRIAN,NAT	PHILLIP,TA	LONG, JAMES
MOUNT ST. MARY'S	11/11/16	87-59	W	8-1-1	10-2-2	6-2-0	DNP	13-3-3	9-3-2	0-0-0
MISSISSIPPI VALLEY STAT	11/14/16	107-66	W	12-4-1	10-1-8	5-3-1	DNP	15-14-6	9-5-3	0-0-0
NEW HAMPSHIRE	11/20/16	100-41	W	11-3-2	12-3-3	6-0-2	DNP	12-7-4	10-5-4	6-0-2
vs Illinois	11/24/16	89-57	W	8-2-1	10-6-5	3-1-0	8-0-2	13-8-3	7-2-0	0-0-0
vs Temple	11/25/16	77-81	L	15-1-0	6-4-2	DNP	3-2-3	13-7-4	13-3-1	DNP
MANHATTAN	11/28/16	108-61	W	6-3-2	6-4-4	5-4-0	11-3-2	15-7-5	3-2-2	10-0-1
at Virginia	12/03/16	66-57	W	6-0-2	11-2-5	DNP	7-1-0	10-5-4	7-2-2	DNP
vs Western Carolina	12/07/16	90-37	W	10-1-1	13-1-2	5-0-1	7-2-3	2-1-4	8-3-5	0-0-0
VMI	12/10/16	90-55	W	9-0-1	4-4-7	9-2-0	20-2-3	2-6-3	5-3-3	0-1-0
UMKC	12/17/16	112-67	W	10-2-1	10-3-6	2-0-0	12-1-3	13-3-2	5-3-5	6-0-0
RADFORD	12/20/16	84-57	W	2-1-0	15-4-5	0-2-0	8-2-0	9-6-2	13-4-5	0-1-0
NORTHERN KENTUCKY	12/23/16	92-61	W	13-1-2	11-7-4	2-0-0	9-1-0	9-8-3	16-1-2	0-1-0
at Oklahoma State	12/30/16	92-75	W	3-0-4	15-3-6	DNP	22-2-3	9-8-3	4-3-8	DNP
				14	15	20	21	23	25	45
Opponent	Date	Score		14 HARLER,CHA	15 WEST,LAMON	20 WATKINS,BR	21 ROUTT,LOGA	23 AHMAD,ESA	25 BENDER,MAC	45 MACON,ELIJ
Opponent MOUNT ST. MARY'S	Date 11/11/16	Score 87-59	W							
	11/11/16		W W	HARLER,CHA	WEST,LAMON	WATKINS,BR	ROUTT,LOGA	AHMAD,ESA	BENDER,MAC	MACON,ELIJ
MOUNT ST. MARY'S	11/11/16	87-59		HARLER,CHA 1-2-0	WEST,LAMON 7-8-0	WATKINS,BR 9-8-1	ROUTT,LOGA DNP	AHMAD,ESA 8-3-2	0-1-0 9-1-1 3-1-0	MACON,ELIJ 5-3-1
MOUNT ST. MARY'S MISSISSIPPI VALLEY STAT	11/11/16 11/14/16	87-59 107-66	W	1-2-0 3-0-1	7-8-0 12-1-2	9-8-1 8-7-0	DNP 0-0-0	8-3-2 10-5-3	0-1-0 9-1-1	5-3-1 6-1-1
MOUNT ST. MARY'S MISSISSIPPI VALLEY STAT NEW HAMPSHIRE	11/11/16 11/14/16 11/20/16	87-59 107-66 100-41	W	1-2-0 3-0-1 9-1-2	7-8-0 12-1-2 13-2-3	9-8-1 8-7-0 DNP	DNP 0-0-0 2-2-0	8-3-2 10-5-3 14-8-2	0-1-0 9-1-1 3-1-0	MACON,ELIJ 5-3-1 6-1-1 DNP
MOUNT ST. MARY'S MISSISSIPPI VALLEY STAT NEW HAMPSHIRE vs Illinois	11/11/16 11/14/16 11/20/16 11/24/16	87-59 107-66 100-41 89-57	W W	1-2-0 3-0-1 9-1-2 0-1-0	7-8-0 12-1-2 13-2-3 7-2-1	9-8-1 8-7-0 DNP 6-2-1	DNP 0-0-0 2-2-0 0-0-0	8-3-2 10-5-3 14-8-2 9-5-2	0-1-0 9-1-1 3-1-0 4-4-0	5-3-1 6-1-1 DNP 9-6-0
MOUNT ST. MARY'S MISSISSIPPI VALLEY STAT NEW HAMPSHIRE vs Illinois vs Temple	11/11/16 11/14/16 11/20/16 11/24/16 11/25/16	87-59 107-66 100-41 89-57 77-81	W W W	1-2-0 3-0-1 9-1-2 0-1-0 DNP	7-8-0 12-1-2 13-2-3 7-2-1 0-1-0	9-8-1 8-7-0 DNP 6-2-1 4-3-0	DNP 0-0-0 2-2-0 0-0-0 DNP	8-3-2 10-5-3 14-8-2 9-5-2 19-6-3	0-1-0 9-1-1 3-1-0 4-4-0 DNP	5-3-1 6-1-1 DNP 9-6-0 4-3-1
MOUNT ST. MARY'S MISSISSIPPI VALLEY STAT NEW HAMPSHIRE vs Illinois vs Temple MANHATTAN	11/11/16 11/14/16 11/20/16 11/24/16 11/25/16 11/28/16 12/03/16 12/07/16	87-59 107-66 100-41 89-57 77-81 108-61	W W W L	1-2-0 3-0-1 9-1-2 0-1-0 DNP 3-1-2	7-8-0 12-1-2 13-2-3 7-2-1 0-1-0 6-1-0	9-8-1 8-7-0 DNP 6-2-1 4-3-0 7-3-1	ROUTT,LOGA DNP 0-0-0 2-2-0 0-0-0 DNP 3-3-0	8-3-2 10-5-3 14-8-2 9-5-2 19-6-3 19-0-2 9-7-0 14-8-3	0-1-0 9-1-1 3-1-0 4-4-0 DNP 4-1-2 DNP 5-1-1	5-3-1 6-1-1 DNP 9-6-0 4-3-1 3-0-1
MOUNT ST. MARY'S MISSISSIPPI VALLEY STAT NEW HAMPSHIRE vs Illinois vs Temple MANHATTAN at Virginia	11/11/16 11/14/16 11/20/16 11/24/16 11/25/16 11/28/16 12/03/16	87-59 107-66 100-41 89-57 77-81 108-61 66-57	W W W L W	1-2-0 3-0-1 9-1-2 0-1-0 DNP 3-1-2 DNP	7-8-0 12-1-2 13-2-3 7-2-1 0-1-0 6-1-0 8-2-0	9-8-1 8-7-0 DNP 6-2-1 4-3-0 7-3-1 6-3-0	DNP 0-0-0 2-2-0 0-0-0 DNP 3-3-0 DNP	8-3-2 10-5-3 14-8-2 9-5-2 19-6-3 19-0-2 9-7-0	0-1-0 9-1-1 3-1-0 4-4-0 DNP 4-1-2 DNP	5-3-1 6-1-1 DNP 9-6-0 4-3-1 3-0-1 2-1-0
MOUNT ST. MARY'S MISSISSIPPI VALLEY STAT NEW HAMPSHIRE vs Illinois vs Temple MANHATTAN at Virginia vs Western Carolina	11/11/16 11/14/16 11/20/16 11/24/16 11/25/16 11/28/16 12/03/16 12/07/16	87-59 107-66 100-41 89-57 77-81 108-61 66-57 90-37	W W W L W	1-2-0 3-0-1 9-1-2 0-1-0 DNP 3-1-2 DNP 1-1-0	7-8-0 12-1-2 13-2-3 7-2-1 0-1-0 6-1-0 8-2-0 7-3-2	9-8-1 8-7-0 DNP 6-2-1 4-3-0 7-3-1 6-3-0 4-3-1	DNP 0-0-0 2-2-0 0-0-0 DNP 3-3-0 DNP 0-2-1	8-3-2 10-5-3 14-8-2 9-5-2 19-6-3 19-0-2 9-7-0 14-8-3	0-1-0 9-1-1 3-1-0 4-4-0 DNP 4-1-2 DNP 5-1-1	5-3-1 6-1-1 DNP 9-6-0 4-3-1 3-0-1 2-1-0 9-3-0
MOUNT ST. MARY'S MISSISSIPPI VALLEY STAT NEW HAMPSHIRE vs Illinois vs Temple MANHATTAN at Virginia vs Western Carolina VMI	11/11/16 11/14/16 11/20/16 11/24/16 11/25/16 11/28/16 12/03/16 12/07/16 12/10/16	87-59 107-66 100-41 89-57 77-81 108-61 66-57 90-37 90-55	W W W L W W	1-2-0 3-0-1 9-1-2 0-1-0 DNP 3-1-2 DNP 1-1-0 0-0-0	7-8-0 12-1-2 13-2-3 7-2-1 0-1-0 6-1-0 8-2-0 7-3-2 7-1-0	9-8-1 8-7-0 DNP 6-2-1 4-3-0 7-3-1 6-3-0 4-3-1 11-10-0	ROUTT,LOGA DNP 0-0-0 2-2-0 0-0-0 DNP 3-3-0 DNP 0-2-1 0-0-0	8-3-2 10-5-3 14-8-2 9-5-2 19-6-3 19-0-2 9-7-0 14-8-3 12-7-1	0-1-0 9-1-1 3-1-0 4-4-0 DNP 4-1-2 DNP 5-1-1 1-1-0	5-3-1 6-1-1 DNP 9-6-0 4-3-1 3-0-1 2-1-0 9-3-0 8-6-1
MOUNT ST. MARY'S MISSISSIPPI VALLEY STAT NEW HAMPSHIRE vs Illinois vs Temple MANHATTAN at Virginia vs Western Carolina VMI UMKC	11/11/16 11/14/16 11/20/16 11/24/16 11/25/16 11/28/16 12/03/16 12/07/16 12/10/16 12/17/16	87-59 107-66 100-41 89-57 77-81 108-61 66-57 90-37 90-55 112-67	W W W L W W	HARLER,CHA 1-2-0 3-0-1 9-1-2 0-1-0 DNP 3-1-2 DNP 1-1-0 0-0-0 4-0-2	7-8-0 12-1-2 13-2-3 7-2-1 0-1-0 6-1-0 8-2-0 7-3-2 7-1-0 10-5-0	9-8-1 8-7-0 DNP 6-2-1 4-3-0 7-3-1 6-3-0 4-3-1 11-10-0 12-2-0	ROUTT,LOGA DNP 0-0-0 2-2-0 0-0-0 DNP 3-3-0 DNP 0-2-1 0-0-0 4-3-0	8-3-2 10-5-3 14-8-2 9-5-2 19-6-3 19-0-2 9-7-0 14-8-3 12-7-1 12-3-0	0-1-0 9-1-1 3-1-0 4-4-0 DNP 4-1-2 DNP 5-1-1 1-1-0 0-4-0	5-3-1 6-1-1 DNP 9-6-0 4-3-1 3-0-1 2-1-0 9-3-0 8-6-1 8-7-0



2016-17 Mountaineer Basketball West Virginia Points-Rebounds-Assists (as of Jan 01, 2017) All games



50

Opponent	Date	Score		KONATE,SAG
MOUNT ST. MARY'S	11/11/16	87-59	W	11-6-0
MISSISSIPPI VALLEY STAT	11/14/16	107-66	W	8-5-2
NEW HAMPSHIRE	11/20/16	100-41	W	2-2-0
vs Illinois	11/24/16	89-57	W	5-4-0
vs Temple	11/25/16	77-81	L	0-0-0
MANHATTAN	11/28/16	108-61	W	7-4-0
at Virginia	12/03/16	66-57	W	0-1-0
vs Western Carolina	12/07/16	90-37	W	5-4-0
VMI	12/10/16	90-55	W	2-2-0
UMKC	12/17/16	112-67	W	4-1-2
RADFORD	12/20/16	84-57	W	3-0-0
NORTHERN KENTUCKY	12/23/16	92-61	W	6-2-0
at Oklahoma State	12/30/16	92-75	W	12-3-0