

## BASKETBALL

WVU ATHLETIC COMMUNICATIONS PO Box 877 | Morgantown, WV 26507-0877 304.293.2821

VVVVUSPORTS.com

### 2016-17 Schedule/Results

	, , , , , , , , , , , , , , , , , , ,	ouulojii	ooureo
Date	Opponent	Television	Time/Results
NII	Mount St. Mary's	ROOT SPORTS	W/87-59
N14	Mississippi Valley State	ROOT SPORTS	W/107-66
N20	New Hampshire &	ROOT SPORTS	W/100-41
N24	vs. Illinois ^	ESPNU	W/89-57
N25	vs. Temple ^	ESPN2	L/77-81
N28	Manhattan &	ROOT SPORTS	W/108-61
D3	at Virginia	ESPNU	W/66-57
D7	vs. Western Carolina #	ROOT SPORTS	W/90-37
D10	VMI	ROOT SPORTS	W/90-55
D17	UMKC	ROOT SPORTS	W/112-67
D20	Radford	Nextar	W/84-57
D23	Northern Kentucky	ROOT SPORTS	W/92-61
D30	at Oklahoma State *	ESPN2	W/92-75
J3	at Texas Tech *	ESPNEWS	L/76-77 OT
J7	TCU *	ESPNU	W/82-70
J10	Baylor *	ESPN2	W/89-68
J14	at Texas *	ESPN2	W/74-72
J18	Oklahoma *	ESPN2	L/87-89 OT
J21	at Kansas State *	ESPN2	L/75-79
J24	Kansas *	ESPN	W/85-69
J28	Texas A&M \$	ESPN	Noon
J31	at Iowa State *	ESPN2	9:00 p.m.
F4	Oklahoma State *	ESPNU	5:00 p.m.
F8	at Oklahoma *	ESPN2	9:00 p.m.
FII	Kansas State *	ESPN or ESPN2	Noon
F13	at Kansas *	ESPN	9:00 p.m.
F18	Texas Tech *	ESPN or ESPN2	2:00 p.m.
F20	Texas *	ESPN	9:00 p.m.
F25	at TCU *	ESPN or ESPN2	Noon/2:00 p.m.
F27	at Baylor *	ESPNU	7:00 p.m.
М3	lowa State *	ESPN2	7:00 p.m.
M8-11	Phillips 66 Big 12 Champ.	ESPN/ESPN2/ESPN	NU TBA

- & NIT Season Tip-Off, Morgantown, W.Va.
- NIT Season Tip-Off, Bardays Center, Brooklyn, N.Y.
- # Charleston W.Va.
- s SEC/Big Challenge
- All Times Fastern
- **WVU Athletic Communications**

Asst. Athletic Director/Comr	municationsBryan Messerly
Email	bryan.messerly@mail.wvu.edu
Phone	304-293-2821
Twitter	@wvusidmess/@wvuhoops
Web	WVUsports.com

## Follow the Mountaineers on ... VVVVSPCRTS CO



@WVUHoops







### Game 21 - Texas A&M

DATE: Saturday, January 28, 2017 LOCATION: WVU Coliseum (14,000) in Morgantown, W.Va.

> TIPOFF: Noon ET SERIES: West Virginia leads 1-0

TV: ESPN (Bob Wischusen and Fran Fraschilla)

RADIO: Mountaineer Sports Network from IMG (Tony Caridi & Jay Jacobs) Sirius 84, XM 84 No. 18/18 West Virginia Texas A&M OFFICIALS: Announced on game day Aggies (11-8, 3-5 SEC)



Mountaineers (16-4, 5-3)

### No. 18 West Virginia and Texas A&M Meet in SEC/Big 12 Challenge

- WVU is looking for its first win in the SEC/BIg 12 Challenge. WVU lost at Florida last year, LSU at home two years ago and at Missouri three years ago.
- WVU was 1-1 in the Big East/SEC Challenge. WVU defeated Auburn in Birmingham (2007) and lost at Miss. State (2011).
- Bob Huggins became the 10th NCAA Division I head coach to win 800 games on Dec. 17 against UMKC.
- Bob Huggins is in ninth place all-time on the NCAA Division I winningest coaches list. His record now stands at 807-325 in his 35th season as a head coach. Huggins trails Rollie Massimino by two wins and Jim Phelan by 23 wins.
- Huggins is the third-winningest active Division I coach behind Mike Krzyzewski and Jim Boeheim.
- West Virginia is 149-35 in its last 183 games against unranked teams, including 78 of its last 88 at the WVU Coliseum.
- West Virginia is 101-26 in non-conference regular season games under Bob Huggins, including a 56-4 mark at home.
- West Virginia is 90-6 at home against non-conference teams in the last 14 years, including 71 of its last 75.
- West Virginia is 132-32 against non-conference teams in regular season games in the last 14 seasons.
- WVU has won 117 of its last 146 non-conference games and 122 of its last 152 non-league contests (includes postseason).
- West Virginia is 114-31 at the WVU Coliseum under Bob Huggins, including a 58-27 mark in league games.
- WVU is 523-151 (.781) all-time at the WVU Coliseum and 155-37 at the WVU Coliseum in the last 13 seasons.
- Under Bob Huggins at the WVU Coliseum, WVU is averaging 81.0 ppg while holding its opponents to 62.2 ppg.
- Bob Huggins has wins over 37 ranked teams at WVU, including 14 wins over Top 10 teams and three over No. 1.
- WVU became the first team since Indiana in 2011-12 to beat No. 1 and No. 2 in the same season.
- WVU is the fourth team in AP history to beat an AP No. 1 and AP No. 2 by least 15 points each in a single season.
- WVU's 21-point win over No. 1 Baylor was the eighth-largest margin victory ever against a No. 1-ranked AP team.
- WVU is 6-1 in its last seven games vs. AP Top 25 teams, with two wins over No. 1, one vs. No. 2 and two wins over No. 6.
- WVU leads the country in scoring margin (23.2), turnover margin (11.2), turnovers forced (22.7) and steals (11.9). WVU ranks third in offensive rebounds (15.5), sixth in assists (18.0) and sixth in scoring offense (88.1).
- Jevon Carter leads the Big 12 in steals (fourth nationally), while Nathan Adrian ranks third in offensive rebounds.
- WVU's plus/minus leaders are Tarik Phillip (+345), Jevon Carter (+315) and Nathan Adrian (+302).
- WVU is averaging 42.6 deflections per game, while averaging 36.9 deflections in Big 12 Conference games.
- The Mountaineers forced a school record 40 turnovers against Manhattan on Nov. 28.
- All but five Mountaineer opponents have had at least 18 miscues this year, including three with more than 30. WVU has had 15 or more steals eight times in 2016-17.
- Baylor's 29 turnovers were the most forced by WVU in a league game in 24 years (30 vs. St. Bonaventure in 1992).
- The Mountaineers are forcing their opponents to turn it over on 29.8 percent of their possessions, tops in the country.
- WVU is holding its opponents to 0.85 points per possession, second in the country behind Virginia (0.84).
- WVU has forced more turnovers (454) than its opponents have made field goals (448).
- WVU has attempted 243 more shots than its opponents this season -- 1,306 to 1,063.
- WVU's bench has scored 30 or more in 35 of the last 47 games. This year's team is averaging 37.6 points from the bench.
- WVU has shot 43 percent or higher in every game this season, including four games of 50 percent or higher.
- WVU finished in second place in the Big 12 Conference regular season and postseason tournament last season.
- The Mountaineers have been ranked 72 weeks in the AP poll under Bob Huggins, including 28 weeks in the AP Top 10. Huggins has had WVU ranked more weeks than any other coach in school history.
- Dating back to last year, WVU has been ranked for 28 consecutive weeks in the AP poll and 45 of the last 48 weeks in the AP rankings. WVU has been ranked 48 consecutive weeks in the USA Today Coaches poll.
- The Mountaineers have won 54 of their last 55 games when holding opponents to 69 points or less.
- WVU is 175-30 under Huggins when holding opponents to 69 points or less. WVU has won 64 of its last 66 and 120 of its last 131 games when holding opponents under 69 points.
- West Virginia has made at least one 3-point field goal in 578 consecutive games.
- West Virginia has allowed its opponent to shoot 50 percent or better only 56 times under Bob Huggins (331 games).
- West Virginia is 59-3 under Bob Huggins when shooting 50 percent or better from the field.
- West Virginia is 170-29 under Bob Huggins when leading at halftime.
- West Virginia is 177-18 under Bob Huggins when leading by 10 or more points in a game.
- West Virginia is 150-10 under Bob Huggins when posting a higher shooting percentage than its opponent.
- The Mountaineers are 161-30 under Bob Huggins when scoring 70 or more points in a game. West Virginia is 159-39 under Bob Huggins when outrebounding its opponent.

## **Bob Huggins**

- Huggins is WVU's 21st head basketball coach.
- Huggins is a Morgantown native and a 1977 graduate of West Virginia University.
- Huggins has won 807 games in 35 seasons as a head coach.
- Huggins ranks third in total victories among active Division I head coaches.
- Huggins ranks ninth among the NCAA's all-time winningest coaches.
- Huggins' teams have participated in postseason play in 30 of 34 seasons, including 22 NCAA Tournaments.
- His squads have won 20 or more games in all but seven of his 34 campaigns, including 30 or more twice.
- Huggins averages 23.3 victories a season.
- Huggins has made two NCAA Final Fours and four NCAA Elite Eight appearances.
- Huggins has been named national coach of the year six
- Huggins' teams have finished in the Top 10 final rankings nine times.
- Huggins has coached 12 All-Americans and 64 allconference selections.
- Huggins has coached 18 NBA draft picks, including six first round selections and four lottery picks.
- Huggins has won 13 conference regular season titles.
- Huggins has won 10 conference tournament titles.
- Huggins has led West Virginia to seven NCAA Tournament

Year-B	v-Year
--------	--------

	Ioui D	, ioui	
Year	School	Position	Record
1977-78	West Virginia	Grad. Assistant	12-16
1978-79	Ohio State (NIT)	Assistant Coach	19-12
1979-80	Ohio State (NCAA)	Assistant Coach	21-8
1980-81	Walsh College	Head Coach	14-16
1981-82	Walsh College (NAIA)	Head Coach	23-9
1982-83	Walsh College (NAIA)	Head Coach	34-1
1983-84	UCF	Assistant Coach	15-13
1984-85	Akron	Head Coach	12-14
1985-86	Akron (NCAA)	Head Coach	22-8
1986-87	Akron (NIT)	Head Coach	21-9
1987-88	Akron	Head Coach	21-7
1988-89	Akron (NIT)	Head Coach	21-8
1989-90	Cincinnati (NIT)	Head Coach	20-14
1990-91	Cincinnati (NIT)	Head Coach	18-12
1991-92	Cincinnati (NCAA)	Head Coach	29-5
1992-93	Cincinnati (NCAA)	Head Coach	27-5
1993-94	Cincinnati (NCAA)	Head Coach	22-10
1994-95	Cincinnati (NCAA)	Head Coach	23-11
1995-96	Cincinnati (NCAA)	Head Coach	28-5
1996-97	Cincinnati (NCAA)	Head Coach	26-8
1997-98	Cincinnati (NCAA)	Head Coach	27-6
1998-99	Cincinnati (NCAA)	Head Coach	27-6
1999-00	Cincinnati (NCAA)	Head Coach	29-4
2000-01	Cincinnati (NCAA)	Head Coach	25-10
2001-02	Cincinnati (NCAA)	Head Coach	31-4
2002-03	Cincinnati (NCAA)	Head Coach	17-12
2003-04	Cincinnati (NCAA)	Head Coach	25-7
2004-05	Cincinnati (NCAA)	Head Coach	25-8
2006-07	Kansas State (NIT)	Head Coach	23-12
2007-08	West Virginia (NCAA)	Head Coach	26-11
2008-09	West Virginia (NCAA)	Head Coach	23-12
2009-10	West Virginia (NCAA)	Head Coach	31-7
2010-11	West Virginia (NCAA)	Head Coach	21-12
2011-12	West Virginia (NCAA)	Head Coach	19-14
2012-13	West Virginia	Head Coach	13-19
2013-14	West Virginia (NIT)	Head Coach	17-16
2014-15	West Virginia (NCAA)	Head Coach	25-10
2015-16	West Virginia (NCAA)	Head Coach	26-9
2016-17	West Virginia	Head Coach	16-4
Overall	35th Season		807-325

## **Bv The Numbers**

- 2 Appearances in the NCAA Final Four (1992, 2010)
- 3 Times earning the Ray Meyer Award as the Conference USA Coach of the Year (1997-98, 1998-99, 1999-00); also named the Conference USA Coach of the Decade
- 4 Appearances in the NCAA Elite Eight (1992, 1993, 1996, 2010)
- **5** Conference Players of the Year (Danny Fortson 1996 and 1997; Kenyon Martin 2000; Steve Logan 2001 and 2002)
- **6** Times named National Coach of the Year (1991-92 Hoop Scoop, 1992-93 Playboy, 1997-98 Basketball Times, 1999-2000 The Sporting News, 2001-02 ESPN.com, 2014-15 Jim Phelan Award)
- **7** Number of NCAA appearances at West Virginia (2008, 2009, 2010, 2011, 2012, 2015, 2016)
- 9 Top-10 final poll rankings
- 10 Conference tournament titles
- 12 Number of All-Americans in coaching tenure (Bobby Brannan 1998, Da'Sean Butler 2010, Danny Fortson 1995-1997, DerMarr Johnson 2000, Kevin Jones 2012, Steve Logan 2001-2002, Kenyon Martin 1999-2000, Pete Mickeal 2010, Ruben Patterson 1998, Juwan Staten 2015, Nick Van Exel 1993, Dontonio Wingfield - 1994)
- 13 Conference regular season titles
- 14 Consecutive NCAA Tournament appearances at Cincinnati
- 18 NBA Draft picks, including six first round selections and four lottery picks (Marcel Boyce 1987; Corie Blount and Nick Van Exel 1993; Dontonio Wingfield 1994; Danny Fortson 1997; Ruben Patterson 1998; Melvin Levett 1999; Kenyon Martin, Dermarr Johnson and Pete Mickeal 2000; Kenny Satterfield 2001; Steve Logan 2002; Jason Maxiell 2005; James White 2006; Joe Alexander 2008; Bill Walker 2008; Da Sean Butler and Devin Ebanks 2010)
- 22 NCAA Tournament appearances
- 27 Number of 20-win seasons in his 34 years as a head coach, including 16 seasons of 25 wins or more
- 30 Postseason appearances; 22 NCAA appearances, six NIT appearances (two at Akron; two at Cincinnati; one at Kansas State; one at West Virginia) and two NAIA
- **64** All-Conference selections in Division I (43 at Cincinnati; three at Akron; two at Kansas State; 16 at West Virginia)

### WINNINGEST ALL-TIME DIVISION I MEN'S BASKETBALL COACHES

11 3 5	MONE I DALL CONCILLO	
	Coach	Wins
1.	Mike Krzyzewski	1,059
2.	Bob Knight	902
3.	Jim Boeheim	896
4.		879
5.	Adolph Rupp	876
6.	Jim Calhoun	873
7.	Jim Phelan	830
8.	Rollie Massimino	809
9.	Bob Huggins	807
10.	Eddie Sutton	806
11.	Roy Williams	801
12.	Lefty Driesell	786
13.	Lute Olson	780
14.	Lou Henson	779
15.	Rick Pitino	762
16.	. Ed Diddle	759
17.	Henry Iba	755
18.	Bo Ryan	747
19.	Phog Allen	746
20	. John Chaney	741

## Milestone Wins

650 - vs. Marquette (12/29/09) 63-6 700 - vs. Missouri State (12/22/11) 70-6	1 - at Oberlin (11/22/80) 50 - vs. Mercyhurst (1/6/83) 100 - vs. Tennessee Tech (2/10/86) 150 - vs. Stephen F. Austin (12/3/88) 200 - vs. Savier (1/30/91) 250 - vs. DePaul (1/30/93) 300 - at Dayton (1/26/95) 350 - vs. DePaul (2/1/97) 400 - vs. UNC Wilmington (12/30/98) 450 - vs. Youngstown State (12/20/00) 500 - vs. Boston University (3/15/02) 550 - vs. Jackson State (12/20/04)	91-59 65-56 79-69 102-77 69-56 80-54 81-60 90-53 81-52 74-65 90-52 95-43
550 - vs. Jackson State (12/20/04) 95-4 600 - at Canisius (12/22/07) 77-5- 650 - vs. Marquette (12/29/09) 63-6 700 - vs. Missouri State (12/22/11) 70-6	450 - vs. Youngstown State (12/20/00)	
	550 - vs. Jackson State (12/20/04) 600 - at Canisius (12/22/07) 650 - vs. Marquette (12/29/09) 700 - vs. Missouri State (12/22/11) 750 - vs. NC State (12/20/14)	

## **Bv School**

School	Tenure	Won	Lost	Pct.
Walsh	3 years	71	26	.732
Akron	5 years	97	46	.678
Cincinnati	16 years	399	127	.759
Kansas State	1 year	23	12	.657
West Virginia	10 years	217	114	.657

## **Coaching Honors**

### 2014-15 Season

Big 12 Coach of the Year

National Coach of the Year (Jim Phelan Award) West Virginia State Sportswriters Coach of the Year NABC District 8 Coach of the Year

### 2009-10 Season

West Virginia State Sportswriters Coach of the Year Big East Tournament Champions

### 2008-09 Season

West Virginia State Sportswriters Coach of the Year 2007-08 Season

West Virginia State Sportswriters Coach of the Year **2006-07 Season** 

### USBWA District VI Coach of the Year

Big 12 Coach of the Year by the Kansas City Star

### 2004-05 Season

Conference USA Coach of the Decade

### 2003-04 Season

Conference USA Regular Season Champions Conference USA Tournament Champions

### 2001-02 Season

Conference USA Regular Season Champions Conference USA Tournament Champions National Coach of the Year (ESPN.com)

### 2000-01 Season

Conference USA Regular Season Champions

### 1999-00 Season

Conference USA Regular Season Champions Conference USA Coach of the Year Ohio College Coach of the Year

### National Coach of the Year (The Sporting News) 1998-99 Season

Conference USA Regular Season Champions Conference USA Coach of the Year

### 1997-98 Season

Conference USA Regular Season Champions Conference USA Tournament Champions Conference USA Coach of the Year

### National Coach of the Year (Basketball Times) 1996-97 Season

Conference USA Regular Season Champions

### 1995-96 Season

Conference USA Regular Season Champions Conference USA Tournament Champions Mideast Coach of the Year (Basketball Times) Ohio College Coach of the Year

### 1994-95 Season

Great Midwest Tournament Champions

### 1993-94 Season

Great Midwest Tournament Champions 1992-93 Season

### Great Midwest Conference Season Champions

Great Midwest Tournament Champions Great Midwest Conference Coach of the Year National Coach of the Year (Playboy)

### 1991-92 Season

Great Midwest Conference Season Champions Great Midwest Tournament Champions Great Midwest Conference Coach of the Year District 4 Coach of the Year (USBWA) Ohio College Coach of the Year Midwest Coach of the Year (Basketball Times)

### National Co-Coach of the Year (Hoop Scoop) 1989-90 Season

### Metro Conference Coach of the Year 1985-86 Season

Ohio Valley Conference Champions

## Ohio Valley Coach of the Year 1984-85 Season

Ohio Valley Coach of the Year 1982-83 Season

Mid-Ohio Conference Champions

NAIA District Champions Mid-Ohio Conference Coach of the Year

### NAIA District 22, NAIA Area 6 Coach of the Year 1981-82 Season

Mid-Ohio Conference Champions Mid-Ohio Conference Coach of the Year NAIA District 22 Coach of the Year













### Probable Mountaineer Starters

No.	Name	Pos.	Ht.	Wt.	CI.	Statistics	Notes
11	Nathan Adrian	F	6-9	235	Sr.	10.7 ppg, 6.4 rpg	Career-high 22 points in win over No. 1 Baylor
23	Esa Ahmad	F	6-8	225	So.	12.1 rpg, 4.5 rpg	Career-high 27 points in win over No. 2 Kansa
45	Elijah Macon	F	6-9	240	Jr.	4.8 ppg, 2.9 rpg	Scored 13 points against Oklahoma
2	Jevon Carter	G	6-2	200	Jr.	11.9 ppg, 4.3 rpg	Nearly had a triple-double against Kansas
4	Daxter Miles Jr.	G	6-3	200	Jr.	10.2 ppg, 2.2 rpg	Has 33 assists to 10 turnovers this season

### Mountaineers Off The Bench

No.	Name	Pos.	Ht.	Wt.	CI.	Statistics
12	Tarik Phillip	G	6-3	195	Sr.	9.2 ppg, 3.0 rpg
0	Teyvon Myers	G	6-2	185	Sr.	7.5 ppg, 1.3 rpg
20	Brandon Watkins	F	6-9	225	Sr.	6.8 ppg, 4.1 rpg
15	Lamont West	F	6-8	215	r-Fr.	6.0 ppg, 2.0 rpg
50	Sagaba Konate	F	6-8	250	Fr.	5.0 ppg, 2.9 rpg
3	James Bolden	G	6-0	160	r-Fr.	3.8 ppg, 1.2 rpg
25	Maciej Bender	F	6-10	240	Fr.	2.4 ppg, 1.4 rpg
14	Chase Harler	G	6-3	200	Fr.	2.1 ppg, 0.5 rpg
13	James Long	G	5-11	180	Sr.	2.0 ppg, 0.3 rpg
21	Logan Routt	F	6-11	250	r-Fr.	1.0 ppg, 1.1 rpg

### Notes

Posted a season-high 20 points at K-State Career-high 16 points at Texas Shooting 62.1 percent from the field Had 10 points at Texas Tech Season-high 13 points against TCU Returning from ACL injury Played for Poland in U20 European Champ. Two-time W.Va. State Player of the Year Career best 10 points against Manhattan Had four points against UMKC

## Probable Texas A&M Starters

No.	Name	Pos.	Ht.	Wt.	CI.	Statistics
10	Trocha-Morelos Tonny	F	6-10	224	Jr.	8.0 ppg, 5.0 rpg
44	Robert Williams	F	6-9	237	Fr.	11.2 ppg, 6.7 rpg
34	Tyler Davis	C	6-10	270	So.	13.7 ppg, 6.8 rpg
3	Admon Gilder	G	6-4	198	So.	12.5 ppg, 4.0 rpg
12	Chris Collins	G	6-3	183	So.	2.3 ppg, 1.3 rpg

## Scouting Texas A&M

- Texas A&M is 11-8 overall and 3-5 in the SEC following an 80-76 win at Ole Miss on Wednesday.
- The Aggies have won two in a row after having dropped five of their last six contests.
- Texas A&M is 1-3 on the road this season and has a 2-2 record on neutral courts.
- Billy Kennedy is 110-77 in his sixth season at Texas A&M. He is 321-257 in 19 years overall.

## Series Record Against Texas A&M

- This will be just the second meeting between West Virginia and Texas A&M.
- The two teams met in the semifinals of the 76 Classic in Anaheim, California, on Nov. 27, 2009. The No. 8-ranked Mountaineers came away with a 73-66 win and went on to win the 76 Classic with a championship win over Portland.
- West Virginia is 27-33 all-time against current members of the SEC.
- Bob Huggins is 1-1 all-time against Texas A&M. He is 1-0 at WVU and his Kansas State team was 0-1 against the Aggies.
- Texas A&M will be the 172nd different team to play a game against WVU in the Coliseum (non-exhibition). WVU is 135-36 against teams making their first appearance in the Coliseum.

## WVU Basketball Tradition

- This is the 108th season and 114th year overall for West Virginia basketball, which began in 1903.
- The Mountaineers own a 1,718-1,063 all-time record in intercollegiate basketball competition, ranking the Mountaineers 23rd in wins among all Division I schools.
- WVU has earned 27 NCAA berths and 16 NIT trips since 1941, and has finished in the Top 25 19 times, including an amazing nine straight years from 1955-63.
- In the past 12 years, WVU has reached the NCAA Sweet 16 in 2015, NIT First Round in 2014, NCAA Second Round in 2012, NCAA Third Round in 2011, the NCAA Final Four in 2010, made the NCAA Tournament in 2009, reached the NCAA Sweet 16 in 2008, won the NIT in 2007, reached the NCAA Sweet 16 in 2006 and made it to the NCAA Elite Eight in 2005.
- In 1958, the Mountaineers finished the regular season ranked No. 1 in both polls and in 1959, West Virginia, led by All-America guard Jerry West, lost in the NCAA finals to California.
- West Virginia has had 11 first team All-Americans, headlined by West, who went on to become one of basketball's all-time greats with the NBA's Los Angeles Lakers.
- Most recently, Juwan Staten was named to the Lute Olson All-America team in 2015, Da'Sean Butler earned All-America first team honors in 2010 by John Wooden and Basketball Times and Kevin Jones earned All-America first team honors in 2012 by John Wooden.
- · Besides West, some of basketball's biggest names have been affiliated with the Old Gold & Blue, including former Lakers coach and general manager Fred Schaus, former NBA President of Basketball Operations Rod Thorn and former Utah Jazz broadcaster and NBA Hall of Famer "Hot Rod" Hundley.
- West Virginia has played in four different home venues: the ROTC Armory (1903-15), The Ark (1916-27), Stansbury Hall (1928-69) and the WVU Coliseum (1970-present). When the WVU Coliseum was closed due to asbestos removal during the 1999-2000 season, WVU played home games in Charleston, Wheeling and Fairmont.

## When West Virginia ...

Plays a home game: 11-1 Plays a road game: 3-2 Plays a game at a neutral site: 2-1 Plays a Big 12 game: 5-3 Plays a non-conference game: 11-1

Plays on Sunday: 1-0 Plays on Monday: 2-0 Plays on Tuesday: 3-1 Plays on Wednesday: 1-1 Plays on Thursday: 1-0 Plays on Friday: 3-1 Plays on Saturday: 5-1

Wears white uniforms: 10-3 Wears blue uniforms: 3-1 Wears gold uniforms: 3-0 Wears black uniforms: 0-0

Wins the tipoff: 8-3 Is ahead at halftime: 15-2 Is behind at halftime: 1-2 Is tied at halftime: 0-0 Plays an overtime game: 0-2 Leads by 10 or more points: 14-2 Trails by 10 or more points: 1-2 Leads entering the final minute: 16-1 Is behind entering the final minute: 0-3 Is tied entering the final minute: 0-0

Shoots 50% or better from the field: 4-0 Shoots less than 50% from the field: 12-4 Allows the opponent to shoot 50% or better: 0-2 Holds the opponent to less than 50%: 16-2 Outshoots the opponent: 13-0

Outrebounds the opponent: 9-4 Is outrebounded by the opponent: 4-0 Has the same number of rebounds as the opponent: 3-0 Outscores the opponent in bench scoring: 14-4 Is outscored by the opponent's bench: 2-0 Scores the same as the opponent's bench: 0-0

Shoots more free throws than the opponent: 12-1 Shoots fewer free throws than the opponent: 3-3 Shoots the same number of free throws as the opponent: 1-0 Commits more fouls than the opponent: 3-3 Commits fewer fouls than the opponent: 13-1 Commits the same number of fouls as the opponent: 0-0 Has more turnovers than the opponent: 0-3 Has fewer turnovers than the opponent: 16-1 Has the same number of turnovers as the opponent: 0-0

Scores less than 60 points: 0-0 Scores 60-69 points: 1-0 Scores 70-79 points: 1-3 Scores 80 or more points: 14-1 Allows the opponent less than 60 points: 7-0 Allows the opponent 60-69 points: 6-0 Allows the opponent 70-79 points: 3-2 Allows the opponent more than 80 points: 0-2

## West Virginia In Its 16 Wins/4 Losses

WVU's field goal percentage: 48.9/44.0 WVU's free throw percentage: 66.3/66.3 WVU's 3-point field goal percentage: 36.1/34.5 WVU's free throw attempts/game: 28.0/23.8 WVU's offensive rebounds/game: 15.3/16.0 WVU's rebounds/game: 38.1/37.8 WVU's rebound margin/game: +3.2/+4.3 WVU's assists/game: 18.9/14.3 WVU's turnovers/game: 10.3/16.5 WVU's points/game: 90.4/78.8 Opponent's field goal percentage: 40.1/49.6 Opponent's points/game: 60.8/81.5 Opponent's turnovers/game: 24.6/15.0

Opponent's free throw attempts/game: 20.0/26.5

Wins are first, followed by losses









### Double-Figure Scoring Games/2016-17 16 Esa Ahmad. Nathan Adrian Tarik Phillip. Tevvon Myers Daxter Miles J Lamont West Sagaba Konate Brandon Watkins Elijah Macon. James Long. **Career Double-Figure Scoring Games** Jevon Carter Daxter Miles J 38 Tarik Phillip. 26 23 Nathan Adrian Fsa Ahmad **Tevvon Myers Brandon Watkins** Eliiah Macon Lamont West Sagaba Konate James Long... 20-Point Games/2016-17 Daxter Miles Ir Nathan Adrian Jevon Carter Tarik Phillip. Esa Ahmad. Career 20-Point Games Jevon Carter Daxter Miles J Tarik Phillip. Nathan Adrian Double-Figure Rebounding Games/2016-17 Brandon Watkins **Career Double-Figure Rebounding Games Brandon Watkins** Jevon Carter Nathan Adrian Elijah Macon. Double-Doubles/2016-17 Jevon Carter. Nathan Adrian **Brandon Watkins** Career Double-Doubles Brandon Watkins Jevon Carter Elijah Macon Nathan Adrian

	<b>Record Book</b>	•
Career Steals		
Player	Years	Steals
Greg Jones	1980-83	251
Damian Owens	1995-98	244
Darryl Prue	1986-89	230
Steve Berger	1987-90	214
Mike Boyd	1991-94	205
Alex Ruoff	2006-09	189
Jevon Carter	2015-	188
Marsalis Basey	1991-94	182
Tracy Shelton	1989-93	159
Johannes Herber	2003-06	158

## Speciality Stats (per game)

	WVU	Opponent
Points off Turnovers	28.4	10.5
Second Chance Points	16.6	11.8
Points in the Paint	37.7	26.2
Fast Break Points	6.8	5.8
Bench Points	37.6	22.6

## Winning Non-Conference Mark

- West Virginia is guaranteed a winning non-conference mark for the 25th consecutive season.
- West Virginia is 132-32 against non-conference teams in regular season games in the last 13 seasons.
- The last time WVU did not post a winning non-league record was 1990-91, when WVU went 4-4 outside of conference.
- WVU is 101-26 in non-conference games under Bob Huggins.
- WVU has finished with one loss during non-conference play in seven different seasons. They were: 1981-82 when West Virginia went 11-1 out of the Atlantic 10, 1957-58 when WVU lost only to Duke in going 11-1, 1996-97 when the Mountaineers were 7-1, losing the season opener at Minnesota, 2004-05 when WVU went 10-1 outside the Big East, 2006-07 when the Mountaineers went 12-1 with their only loss to Arkansas, 2009-10 when WVU was 11-1 with its only loss at Purdue and 2014-15 when the Mountaineers had a one point home loss to LSU, finishing 12-1.

Non-Conference Records Since 1990 (Regular season games only)

WVU has had one perfect non-conference regular season, 10-0, in 1997-98.

1990-9	
1992-93	7-4
1993-94     Atlantic 10       1995-96     Big East       1996-97     Big East       1997-98     Big East       1998-99     Big East       1999-00     Big East	
1995-96     Big East       1996-97     Big East       1997-98     Big East       1998-99     Big East       1999-00     Big East	8-3
1996-97.         Big East           1997-98.         Big East           1998-99.         Big East           1999-00.         Big East	
1997-98     Big East       1998-99     Big East       1999-00     Big East	5-3
1998-99         Big East           1999-00         Big East	7-1
1999-00Big East	10-0
	6-4
	8-3
2000-01Big East	9-2
2001-02Big East	7-5
2002-03Big East	9-3
2003-04Big East	8-3
2004-05Big East	10-1
2005-06Big East	9-4
2006-07Big East	12-1
2007-08Big East	11-2
2008-09Big East	11-2
2009-10Big East	
2010-11Big East	9-3
2011-12Big East	10-3
2012-13Big 12	7-6
2013-14Big 12	8-5
2014-15Big 12	
2015-16Big 12	11-2
2016-17Big 12	

## In The Rankings

- West Virginia is ranked No. 18 in the Associated Press poll and No. 18 in the latest USA Today Coaches poll.
- The Mountaineers began the season No. 20 in the AP poll and No. 18 in the USA Today Coaches poll.
- West Virginia has been ranked as high as No. 7 (twice in the AP poll) in both polls this season.
- The Mountaineers were ranked as high as No. 6 in the AP poll and No. 7 in the USA Today poll on Jan. 18 last season and finished No. 8 in the Associated Press poll.
- The Mountaineers have been ranked 72 weeks in the AP poll under Bob Huggins, including 28 weeks in the AP Top 10.
- West Virginia has been ranked 92 weeks since Jan. 3, 2005 in the AP poll, and 205 weeks total in school history.
- WVU has been ranked in 48 consecutive USA Today polls and for 28 straight weeks in the AP poll.
- WVU was No. 6 in the final AP poll in 2010, its highest final ranking since a No. 5 ranking in 1959-60.
- In 2010, WVU was ranked in the Top 10 for nine straight weeks the most consecutive weeks in the Top 10 since 1960.

### Against Ranked Teams

- The Kansas game marked the 294th time in school history WVU played a team ranked in the AP Top 25.
- Bob Huggins has 37 wins over ranked teams at WVU: No. 1 Baylor, No. 2 Kansas (No. 1 in USA Today Coaches Poll), No. 6 Virginia (2016-17), No. 1 Kansas, No. 6 Oklahoma, No. 13 Iowa State, No. 15 Baylor, No. 17 Iowa State and No. 19 Baylor (2015-16), No. 8 Kansas, No. 12 Maryland, No. 17 UConn, No. 18 Oklahoma and No. 22 Oklahoma State (2014-15), No. 8 Kansas, No. 21 Oklahoma and No. 11 Iowa State (2013-14), No. 9 Georgetown (2011-12), No. 8 Notre Dame, No. 8 Purdue, No. 11 Louisville, No. 13 Georgetown and No. 16 UConn (2010-11), No. 2 Kentucky, No. 9 Villanova, No. 15 Ole Miss, No. 19 Georgetown, No. 21 Ohio St., No. 22 Georgetown and No. 22 Pitt (2009-10), No. 2 Pitt, No. 12 Georgetown, No. 13 Villanova and No. 15 Ohio St. (2008-09) and No. 9 Duke, No. 10 Marquette and No. 15 UConn (2007-08).
- WVU's 21-point win over No. 1 Baylor was the largest loss in AP poll history by a team in its first-ever game as No. 1.
- WVU's win at No. 6 Virginia this season was its first non-conference road win over a Top 10 team since winning at No. 5 Kentucky on Dec. 20, 1957.
- WVU became the fourth team in the AP poll to beat an AP No. 1 and AP No. 2 team by at least 15 points each in a single
- This season, West Virginia becamse the first team since Indiana in 2011-12 to beat No. 1 and No. 2 in the same season.
- This season marks the first time WVU has defeated three AP Top 10 teams in the same season, and the first time WVU has ever beaten three AP Top 6 teams in the same year.
- WVU owns 93 wins over AP-ranked teams.
- Since 1995, the Mountaineers have played 181 nationally ranked teams. The school has played 294 total games against nationally-ranked competition. That means more than 61 percent of the games against the best teams in the country have come during the last 23 seasons.
- WVU has played 132 ranked teams since the start of the 2004-05 season, winning 51 of those games.
- Bob Huggins has faced 85 ranked teams during the regular season in 10 years, the most in school history. Gale Catlett faced 66 ranked teams during the regular season in 24 years, while John Beilein faced 34 ranked teams during regular season play in five years.











### Preseason Bits

- West Virginia was predicted to finish second in the Big 12 Conference preseason coaches' poll.
- Last year, the Mountaineers were predicted to finish sixth and finished second in the Big 12 regular season and
- In 11 of the last 14 seasons, the Mountaineers have finished higher than or equal to their preseason prediction.
- Junior guards Daxter Miles Jr. and Jevon Carter were named to the Preseason All-Big 12 Honorable Mention Team.

### Academic Success

- Thirty-four of the last 35 seniors on the WVU men's basketball team have graduated on time or early since 2004.
- This year, Jevon Carter is a nominee for the Allstate NABC Good Works Team.
- In 2016, Carter and Daxter Miles Jr. were named to the Academic All-Big 12 Men's Basketball First Team. Nathan Adrian was named to the second team. Adrian earned first-team honors in 2015. Elijah Macon and Brandon Watkins were second-team honorees in 2015.
- Three members of the 2010-11 team earned their bachelor's and master's degrees while playing at WVU under Huggins: Joe Mazzulla, Cam Thoroughman and Jonnie West.
- Nathan Adrian and James Long are currently pursuing master's degrees at WVU.
- Last year, WVU had 13 players on the Garrett Ford Academic Honor Roll with a 3.0 GPA or better.
- In 2010, 2011 and 2016, WVU men's basketball was also recognized nationally for ranking in the top 10 percent nationally among men's basketball programs for the Academic Progress Rate (APR).
- In May 2016, WVU was recognized by the NCAA for a perfect four-year APR score of 1,000.

### Player Assists

- Nathan Adrian: Has appeared in 123 career games with 58 starts ... career-high 22 points in win over No. 1 Baylor ... first career double-double with 15 points and 14 rebounds vs. Miss. Valley St. ... third in the Big 12 in offensive rebounds ... pursuing a master's degree in sport management ... has played in the most career games on the team.
- Esa Ahmad: Has started every game he has played (54 starts) ... named Player of the Year for Division I in Ohio for two consecutive years ... posted a career-high 27 points in the win over Kansas ... shooting 52.4 percent from the field.
- Maciej Bender: Signed with WVU during the November 2015 signing period ... played for Poland at the U20 European Championships in 2016 .. was invited to the Poland Senior National Team training camp and was the youngest player invited to the camp ... had nine points against Miss. Valley State.
- James Bolden: Three-time selection to the Kentucky All-State Basketball Team ... suffered a torn ACL in September 2015 and missed entire freshman season ... scored six points against Mount St. Mary's in his first collegiate game ... had nine points on three 3s against VMI.
- Jevon Carter: Big 12 All-Defensive Team (15 & 16) ... 2016 Preseason All-Big 12 Honorable Mention ... Academic All-Big 12 Men's Basketball First Team ... first-career double-double with 23 points and 11 rebounds against Oklahoma ... double-double at Kansas State ... leads the Big 12 in steals this season ... seventh all-time in school history with 188 steals ... ranks fourth nationally in steals per game ... Naismith Player of the Week on Jan. 16.
- Chase Harler: Signed with West Virginia during the 2015 November signing period ... two-time West Virginia Gatorade Boys Basketball Player of the Year ... three-time West Virginia First Team All-State selection ... nine points vs. New
- Sagaba Konate: Pennsylvania Class A State Player of the Year ... came to the United States prior to his junior year of high school ... scored 11 points and had six rebounds against Mount St. Mary's in his first collegiate game ... made first collegiate start against New Hampshire ... had 12 points in 13 minutes of action at Oklahoma State ... season-best 13 points
- James Long: Transfer from Wofford ... West Virginia native ... career-high 10 points against Manhattan.
- Elijah Macon: Career-high 18 points against Stetson ... first career double-double with 13 points and 10 rebounds against Bethune-Cookman ... shot 52.6 percent from the field last year ... has made 13 career starts.
- Daxter Miles Jr.: 38 games in double figures, including a career-high 23 points at Kansas as a freshman ... has started 77 of 82 games ... 2016 Preseason All-Big 12 Honorable Mention ... Academic All-Big 12 Men's Basketball First Team ... ranked 11th in the Big 12 in steals per game last season ... game-high 22 points at Oklahoma State ... has three games of 20 points or more this season.
- Teyvon Myers: Leading scorer in junior college at 25.0 points per game on 45.4 percent shooting in 2014-15 ... started four games last season ... scored a career-high 16 points at Texas ... averaging 7.5 points per game this season.
- Tarik Phillip: Had a career-high 10 assists against Stetson last year ... has 98 assists and 53 steals off the bench ... career-high 22 points vs. lowa State (6-of-8 from 3) ... made first career start against Mount St. Mary's ... started the first six games of the season ... scored a season-high 20 points at Kansas State.
- Logan Routt: Tallied 1,089 career points at Cameron High ... All-State Class A First Team ... was a three-year starter at QB ... redshirted last season ... played in his first collegiate game against Mississippi Valley State ... four points vs. UMKC.
- Brandon Watkins: Has appeared in 97 career games, making nine starts ... has battled injuries during his WVU career ... career-high 14 points vs. K-State (2015) ... missed first six games last season recovering from ACL surgery ... scored nine points and had eight rebounds against Mount St. Mary's in season opener ... second career double-double with 11 points and 10 rebounds against VMI ... season-high 12 points vs. UMKC ... shooting 62.1 percent from the field.
- Lamont West: Redshirted last season ... scored seven points and had eight rebounds in his first collegiate game against Mount St. Mary's ... had 12 points against Mississippi Valley State and 13 points against New Hampshire ... scored eight points, all in the second half, at Virginia ... scored nine points on 3-of-3 from 3-point range at Oklahoma State ... had 10 points at Texas Tech ... shooting 80.6 percent from the free throw line.

## WVU's 1,000 Point Scorers

Player	Years	Points
Jerry West	1958-60	2,309
Rod Hundley	1955-57	2,180
Da'Sean Butler	2007-10	2,095
Wil Robinson	1970-72	1,850
Kevin Jones	2009-12	1,822
Greg Jones	1980-83	1,797
Rod Thorn	1961-63	1,785
Kevin Pittsnogle	2003-06	1,708
Lowes Moore	1976-80	1,696
Ron Williams	1966-68	1,687
Chris Brooks	1988-91	1,661
Pervires Greene	1991-94	1,655
Damian Owens	1995-98	1,616
Darryl Bryant	2009-12	1,590
Warren Baker	1973-76	1,556
Mark Workman	1950-52	1,553
Lester Rowe	1982-85	1,524
Dale Blaney	1982-86	1,520
Darryl Prue	1986-89	1,426
Alex Ruoff	2006-09	1,420
Ricky Robinson	1991-94	1,373
Russel Todd	1980-83	1,350
Tracy Shelton	1989-93	1,316
Maurice Robinson	1975-78	1,307
Steve Berger	1987-90	1,262
Juwan Staten	2013-15	1,260
Chris Leonard	1989-92	1,235
Marcus Goree	1997-00	1,183
Marsalis Basey	1991-94	1,168
Seldon Jefferson	1995-97	1,168
Chris Moss	1999-02	1,167
Jim McCormick	1961-63	1,156
Mike Boyd	1991-94	1,136
Devin Williams	2014-16	1,134
Eddie Becker	1952-54	1,127
Bob Smith	1957-59	1,127
Bob Hummell	1968-70	1,117
Herbie Brooks	1986-89	1,105
Tom Lowry	1962-64	1,104
Lloyd Sharrar	1956-58	1,101
Tyrone Sally	2002-05	1,092
Lionel Armstead	1999-02	1,083
Dave Reaser	1966-68	1,071
Johannes Herber	2003-06	1,069
Drew Schifino	2002-04	1,048
Lee Patrone	1959-61	1,028
Tony Robertson	1976-77	1,026
Fred Schaus	1947-49	1,009
Patrick Beilein	2003-06	1,001
Leland Byrd	1944-48	1,000

## Latest NCAA Statistics

Scoring Offense	6th
Scoring Defense	38th
Scoring Offense Scoring Defense Sasists	8th
Field Goal Percentage	
Field Goal Percentage Defense	
3-Point Field Goals Per Game	
3-Point Field Goal Percentage	158th
3-Point Field Goal Percentage Defense	69th
Blocked Shots	46th
Steals	
Turnovers Per Game	46th
Turnover Margin	lst
Assist Turnover Ratio	10th
Free Throw Attempts	12th
Free Thows Made	45th
Free Throw Percentage	287th
Total Steals	lst
Offensive Rebounds	3rd
Turnovers Forced	
Steals	

Steals	
Jevon Carter	4th
Tarik Phillip	138th
Assist Turnover Ratio	
Jevon Carter	39th
Nathan Adrian	83rd
Offensive Rebounds Per Game	
Nathan Adrian	35th
Blocked Shots Per Game	
Sagaba Konate	108th
Assists Per Game	
Jevon Carter	97th









### Associated Press Poll

Rank	Team	Points	Previous
1	Villanova	1,591	1
2	Kansas	1,572	2
3	Gonzaga	1,471	4
4	Kentucky	1,414	5
5	Baylor	1,379	6
6	Florida State	1,215	10
7	Arizona	1,190	14
8	UCLA	1,177	3
9	North Carolina	1,171	9
10	Oregon	1,035	11
11	Butler	914	13
12	Virginia	803	16
13	Louisville	796	12
14	Notre Dame	767	15
15	Wisconsin	746	17
16	Creighton	731	7
17	Duke	628	18
18	West Virginia	569	7
19	Cincinnati	478	20
20	Purdue	412	21
21	Saint Mary's	290	23
22	Maryland	261	25
23	South Carolina	171	24
24	Xavier	146	22
25	Florida	47	19

## **USA Today Coaches Poll**

Rank	Team	Points	Previous
1	Kansas	785	1
2	Villanova	773	2
3	Gonzaga	734	4
4	Kentucky	696	5
5	Baylor	666	6
6	North Carolina	577	9
7	UCLA	552	3
8	Florida State	550	12
9	Arizona	549	13
10	Oregon	513	10
11	Butler	410	14
12	Notre Dame	407	15
13	Virginia	405	16
14	Louisville	374	11
15	Wisconsin	366	17
16	Creighton	358	7
17	Duke	298	18
18	West Virginia	290	8
19	Cincinnati	264	20
20	Purdue	187	22
21	Saint Mary's	143	23
22	Xavier	138	19
23	Maryland	106	25
24	South Carolina	100	24
25	Florida	37	21

## Tracking The Mountaineers

	. <u></u>	<i></i>
Date	Associated Press	USA Today Coaches
Preseason	20	18
November 14	19	19
November 21	19	17
November 28	25	19
December 5	15	16
December 12	12	13
December 19	11	12
December 26	11	12
January 2	7	7
January 9	10	9
January 16	7	8
January 23	18	18

<b>Pronunciation Guide</b> First Names	?
	uh-LIE-iuh
Elijah	E-sa
Jevon	Je-vohn
Lamont	luh-MAANT
Maciej	MAH-chai
Sagaba	SAG-uh-buh
Tarik	TUH-reek
Last Names	
Ahmad	AAh-muhd
Konate	Kuh-NUH-teh
Routt	Route

### More Team Assists

- The Mountaineers have won 72 of their last 102 conference games at the WVU Coliseum.
- Last season, WVU won 13 Big 12 games and 11 two years ago. WVU is 29-15 in the Big 12 in the last two-plus seasons.
- West Virginia is 98-72 under Bob Huggins in conference regular season games.
- Bob Huggins is 54-42 in Big 12 Conference games. He is 44-36 at WVU, and was 10-6 at Kansas State in 2006-07.
- Bob Huggins has posted 40 conference road victories in 10 seasons at WVU, including a wins at Oklahoma State and Texas this season, six Big 12 road wins last season and four Big 12 road wins two years ago.
- Bob Huggins has won 103 out of his 217 games at WVU away from home.
- Bob Huggins has made 22 Division I NCAA Tournament appearances
- West Virginia made its 27th appearance in the NCAA Championship in 2015-16.
- Last season, WVU made its seventh NCAA apperance in the last nine years and ninth appearance in the last 12 years.
- WVU has made 12 postseason appearances in the last 13 years, including the NCAA Final Four in 2010.
- WVU has reached the Sweet 16 in six of its last 11 NCAA appearances: (2015, 2010, 2008, 2006, 2005 and 1998).
- West Virginia's basketball staff has 65 years of Division I head coaching experience.

## Carter, Miles Jr. Earn All-Big 12 Honors

- Junior guards Jevon Carter and Daxter Miles Jr. were named to the Preseason All-Big 12 Honorable Mention team. The two Mountaineers were two of the 10 Big 12 Conference players earning preseason recognition.
- Carter started all 35 games a year ago and finished fourth in the Big 12 in steals and 11th in assists.
- Carter earned a spot on the All-Big 12 Defensive Team as a freshman and as a sophomore.
- Miles Jr. averaged 9.4 points per game, with 40 made 3-point field goals.
- He finished 11th in the Big 12 in steals per game a year ago.

## Press Virginia

- Press Virginia is back in full swing for the Mountaineers for the third season in a row.
- West Virginia forced a school record 40 turnovers against Manhattan.
- All but five Mountaineer opponents have had at least 18 miscues this year, including three with more than 30.
- WVU has 15 or more steals eight times this season.
- The Mountaineers are forcing their opponents to turn it over on 30.3 percent of their possessions, tops in the country.
- In 2014-15, the Mountaineers led the country in forced turnovers, steals and offensive rebounds. Last season, West Virginia led the country in forced turnovers.
- WVU outrebounded its opponents on the offensive glass 575 to 312 in 2014-15 and 558 to 306 last season.
- WVU forced 30 or more turnovers in three games last season. WVU had at least seven steals in all but six games and forced 14 or more turnovers in all but five games.

## **WVU To Open 2017-18 Season in Germany**

- West Virginia will open its 2017-18 basketball season in Germany against Texas A&M at Ramstein Air Base.
- The event is part of the Armed Forces Classic a series of Division I men's basketball college games that are televised from United States military bases around Veteran's Day as a morale event for service members.
- WVU and Texas A&M will meet on Nov. 10, 2017, and it will be televised by ESPN.

### WVU Coliseum Renovations

- The 46-year-old WVU Coliseum received a \$23-million facelift in 2016.
- The concession stands doubled from 21 points of sale in the past to 40 points of sale.
- The concourse level is adorned with new graphics, more color and easily recognizable signage to help fans to get to their seating locations more rapidly.
- Twelve new Daktronics LED boards have been added inside the inner bowl to add more color to the arena.
- Forty-three high definition television monitors have been added throughout the concourse.
- There have been 140 more toilets and three restrooms added in the concouse.
- As part of a private gift of \$1.3 million, WVU's locker room and hallway received a signifant makover.
- Phase two of the Coliseum project will involve seating improvements to the arena's interior and will start at the conclusion of the 2016-17 basketball season.

## Huggins Announces Recruiting Class

- Coach Bob Huggins inked five student-athletes to letters of intent during the November signing period.
- Teddy Allen, a 6-foot-5 wing from Mesa, Arizona, currently attends Boys Town High in Omaha, Nebraska.
- Derek Culver, a 6-foot-10 forward from Boardman, Ohio, currenty attends Warren G. Harding High.
- Wesley Harris, a 6-foot-8 forward from Jackson, Mississippi, currently attends Lawson State Community College in Birmingham, Alabama. He attended high school at Callaway High.
- D'Angelo Hunter, a 6-foot-7 wing from Louisville, Kentucky, currently attends Navarro College in Corsicana, Texas. He attended high school at Pleasure Ridge Park High.
- Brandon Knapper, a 6-foot-I guard from South Charleston, West Virginia, currently attends Hargrave Military Academy in Chatham, Virginia. He attended high school at South Charleston High.













### The Last Time ...

### Team Scoring

West Virginia scored 100 or more points:

112 vs. UMKC (12/17/16)

West Virginia scored 90 or more points:

92 at Oklahoma State (12/30/16)

West Virginia scored 50 or less points:

49 vs. Texas (1/20/16)

West Virginia scored 40 or less points:

39 vs. Kentucky (3/26/15)

West Virginia shot 60 percent or better from the floor:

61.0 (36-of-59) vs. Auburn (12/5/07)

West Virginia shot 50 percent or better from the floor:

55.0 (33-of-60) at Oklahoma State (12/30/16)

West Virginia shot 70 percent or better from 3-point range:

70.0 (7-of-10) at TCU (2/9/13)

West Virginia made 40 or more field goals:

41 vs. UMKC (12/17/16)

West Virginia made 45 or more field goals:

45 vs. Maryland Eastern Shore (11/27/07)

West Virginia made 10 or more 3-pointers:

11 vs. UMKC (12/17/16)

West Virginia made 15 or more 3-pointers:

15 vs. New Hampshire (11/20/16)

West Virginia made 30 or more free throws:

30 vs. Manhattan (11/28/16)

Opponent scored 90 or more points:

91 by Kansas (3/2/13)

Opponent scored 100 or more points:

105 by Wake Forest (3/19/05)

Opponent scored less than 50 points:

37 by Western Carolina (12/7/16)

Opponent scored less than 40 points:

37 by Western Carolina (12/7/16)

Opponent shot 60 percent or better from the floor:

62.8 (27-of-43) by Virginia (12/8/15)

Opponent shot 50 percent or better from the floor:

50.0 (28-of-56) by Kansas State (1/21/17)

Opponent shot under 25 percent from the floor:

25.0 (13-of-52) by Bethune-Cookman (11/23/15)

Opponent shot 60 percent or better from 3-point range:

60.0 (9-of-15) by Kansas (3/12/16)

Opponent made 40 or more field goals:

40 by Massachusetts (1/27/95)

Oppponent made 45 or more field goals:

46 by Notre Dame (1/25/78)

Opponent made 10 or more 3-pointers:

13 by Kansas (1/24/17)

Opponent made 15 or more 3-pointers:

15 by Villanova (1/8/06)

Opponent made 30 or more free throws:

32 by Texas Tech (1/23/16)

### **Team Rebounding**

West Virginia had 50 or more rebounds:

50 vs. TCU (2/13/16)

West Virginia had 60 or more rebounds

62 vs. Loyola (12/2/13)

Opponent had 50 or more rebounds:

51 by Kentucky (3/27/10)

### Other Statistics

West Virginia had 20 or more assists:

22 vs. Kansas (1/24/17)

West Virginia had 25 or more assists:

29 vs. Mississippi Valley State (11/14/16)

Virginia had 10 or more steals: 15 vs. Baylor (1/10/17)

West Virginia had 15 or more steals:

15 vs. Baylor (1/10/17)

Virginia had five or more blocked shots:

9 vs. Oklahoma (1/18/17)

Virginia had 10 or more blocked shots:

10 vs. Oakland (12/19/12)

West Virginia had 20 or more turnovers:

20 vs. Kansas (3/12/16)

Opponent had 20 or more assists:

22 by Iowa State (2/26/14)

Opponent had 25 or more assists:

29 by Kansas (3/2/13)

Opponent had 10 or more steals:

12 by Kansas State (1/21/17)

Opponent had 15 or more steals:

16 by Stephen F. Austin (3/18/16)

Opponent had five or more blocked shots:

5 by Oklahoma (1/18/17)

Opponent had 10 or more blocked shots:

10 by Temple (11/25/16)

Opponent had 25 or more turnovers:

29 by Baylor (1/10/17)

### National Rankings

West Virginia beat a Top 25 team at home:

West Virginia 85, No. 2 Kansas 69 (1/24/17)

West Virginia beat a Top 10 team at home:

West Virginia 85, No. 2 Kansas 69 (1/24/17)

West Virginia beat a Top 5 team at home:

West Virginia 85, No. 2 Kansas 69 (1/24/17)

West Virginia beat a No. 1 team at home:

West Virginia 89, No. 1 Baylor 68 (1/10/17) West Virginia beat a Top 25 team away from home:

West Virginia 66, No. 6 Virginia 57 (12/3/16)

West Virginia beat a Top 10 team away from home:

West Virginia 66, No. 6 Virginia 57 (12/3/16)

West Virginia beat a No. 1 team away from home:

West Virginia 94, No. 1 Duke 90 (2/27/66), Charleston, W.Va.

West Virginia was ranked in the AP Top 25:

No. 18 on Jan. 23, 2017

West Virginia was ranked in the AP Top 15:

No 7 on Jan 6 2017

West Virginia was ranked in the AP Top 5:

No. 5 on Feb. 8, 2010

West Virginia was ranked No. 1 by AP:

March 11, 1958

Played An Overtime Game:

Oklahoma 89, West Virginia 87 (1/18/17)

Played A Double-Overtime Game:

West Virginia 87, Kansas State 83 (1/2/16) Played A Triple-Overtime Game: Pitt 98, West Virginia 95 (2/12/10)

### Individual Scoring

West Virginia player scored 30 or more points:

31 by Devin Williams vs. Kansas (3/12/16)

West Virginia player scored 35 or more points:

35 by Juwan Staten vs. Kansas State (2/1/14)

The Last Time ...

West Virginia player scored 40 or more points:

43 by Da'Sean Butler vs. Villanova (2/13/09)

Virginia player made 15 or more field goals: 15 by Damian Owens vs. Dayton (11/30/97)

West Virginia player made five or more 3-pointers:

5 by Daxter Miles Jr. vs. VMI (12/16/16)

West Virginia player made 10 or more free throws:

14 by Jaysean Paige vs. Kansas (1/12/16)

Opponent player scored 30 or more points:

33 by Thomas Walkup of Stephen F. Austin (3/18/16)

Opponent player scored 35 or more points;

41 by Andrew Wiggins of Kansas (3/8/14)

Opponent player scored 40 or more points:

41 by Andrew Wiggins of Kansas (3/8/14)

Opponent player scored 50 or more points:

55 by Austin Carr of Notre Dame (2/21/70)

Opponent player made 10 or more field goals:

10 by Kendrick Ray of Kennesaw State (12/5/15) Opponent player made five or more 3-pointers:

5 by Obi Enechionyia of Temple (11/25/16)

Opponent player made 10 or more free throws: 19 by Thomas Walkup of Stephen F. Austin (3/18/16)

### Individual Reboundina

West Virginia player had 10 or more rebounds:

10 by Jevon Carter vs. Kansas State (1/21/17)

West Virginia player had 15 or more rebounds:

17 by Devin Williams vs. Stephen F. Austin (3/18/16)

West Virginia player had 20 or more rebounds: 20 by Maurice Robinson vs. City College of NY (12/7/77)

Opponent player had 10 or more rebounds:

10 by Landen Lucas of Kansas (1/24/17) Opponent player had 15 or more rebounds:

16 by Landen Lucas of Kansas (2/9/16)

Opponent player had 20 or more rebounds: 20 by Gerald Jordan of Pitt (1/6/96)

Other Statistics

West Virginia player had 10 or more assists:

10 by Tarik Phillip vs. Stetson (11/20/15) West Virginia player had five or more steals:

5 by Jevon Carter at Kansas State (1/21/17)

West Virginia player had five or more blocked shots: 5 by Brandon Watkins vs. Texas (1/13/14)

Opponent player had 10 or more assists:

11 by Juwan Evans of Oklahoma State (12/30/16)

Opponent player had five or more steals:

5 by Andrew Wiggins of Kansas (3/8/14) Opponent player had five or more blocks:

5 by Obi Enechionyia of Temple (11/25/16)

Three WVU players scored 20 points in the same game: Eron Harris (28), Juwan Staten (24) and Devin Williams (22)

vs. Kansas (3/8/14) Two WVU players grabbed 10 rebounds in the same game: Devin Williams (15) and Jonathan Holton (11) at Oklahoma

Seven WVU players scored double figures in the same game: Nathan Adrian (13), Esa Ahmad (12), Daxter Miles Jr. (12), Brandon Watkins (12), Jevon Carter (10), Teyvon Myers (10)

and Lamont West (10) vs. UMKC (12/17/16)

Six WVU players scored double figures in the same game: Esa Ahmad (14), Lamont West (13), Nathan Adrian (12), Jevon Carter (12), Teyvon Myers (11) and Tarik Phillip (10) vs. New

Hampshire (11/20/16) Five WVU players scored double figures in the same game:

Nathan Adrian (15), Teyvon Myers (12), Lamont West (12), Esa Ahmad (10 and Jevon Carter (10) vs. Mississippi Valley State

### **Media Information**

### Mountaineer Sports Network from IMG

The Mountaineer Sports Network from IMG will provide live radio coverage via satellite on more than 30 stations statewide and throughout the East. The broadcasts can also be heard live on the Internet at WVUsports.com. Tony Caridi will handle the play-by-play, joined by analyst Jay Jacobs. Also, WVUsports.com will archive sound from Coach Huggins' weekly press conferences, features and other information about Mountaineer basketball

### **Media Services**

Updated game notes and statistics will be available on the Internet at WVUsports.com. Game notes will be posted on the web no later than 5 p.m. the day before the game.

### Interview Schedule

Contact the WVU Athletic Communications Office for the monthly interview schedule.

### Big 12 Teleconference

The first installment of the Big 12 teleconference began on Dec. 12. Other dates remaining are Feb. 2, Feb. 9, Feb. 16, Feb. 23, March 6 and March 13. Coach Huggins' time is 11:32 a.m. Contact the Big 12 Conference to access the call.

### **Postgame Procedures**

The WVU locker room is closed to the media. Per Big 12 regulations, following a 10-minute cooling off period, the visiting coach will address the media in the interview room. Coach Huggins will address the media in the interview room, following his postgame radio show

Mountaineer players are available in the interview area during Coach Huggins' radio show.

### Big12Sports.com

The Big 12 Conference maintains its website at Big12Sports.com. It also maintains a presence on Facebook (facebook.com/Big 12), Twitter (@Big12Conference) and YouTube (youtube.com/Big12Conference).

### 2016-17 Radio Affiliates

Market	Station	Frequency
Beckley	WAXS-FM	94.1
Bluefield	WHAJ-FM	104.5
Charleston	WMXE-FM	100.9
Clarksburg	WPDX-FM	104.9
Cumberland, Md.	WCBC-AM	1270
Fairmont	WRLF-FM	94.3
Fairmont	WTCS-AM	1490
Fisher	WELD-FM	101.7
Hinton	WMTD-FM	102.3
Huntington	WWQB-FM	102.3
Keyser	WCBC-FM	107.1
Kingwood	WKMM-FM	96.7
Logan	WVOW-AM	1290
Logan	WVOW-FM	101.9
Martinsburg	WEPM-AM	1340
Morgantown	WZST-FM	100.9
Mullens	WKQR-FM	92.7
New Martinsville	WETZ-AM	1330
New Martinsville	WYMJ-FM	99.5
Parkersburg	WADC-AM	1050
Petersburg	WQWV-FM	103.1
Ripley	WCEF-FM	98.3
Ronceverte	WRON-FM	103.1
Spencer	WVRC-AM	1400
Spencer	WVRC-FM	104.7
St. Mary's	WJAW-AM	630
Summersville	WKQV-FM	105.5
Sutton	WDBS-FM	97.1
Weirton	WEIR-AM	1430
Wheeling	WBBD-AM	1400



sports · entertainment · media

## West Virginia 2016-17 Roster

### Numerical

No.	Player	Pos.	Ht.	Wt.	CI.	Hometown (High School/Last School)
0	Teyvon Myers	G	6-2	185	Sr.	Brooklyn, N.Y. (Grover Cleveland HS [Calif.]/Williston State College)
2	Jevon Carter	G	6-2	200	Jr.	Maywood, III. (Proviso East HS)
3	James Bolden	G	6-0	160	r-Fr.	Covington, Ky. (Holmes HS)
4	Daxter Miles Jr.	G	6-3	200	Jr.	Baltimore, Md. (Dunbar HS/Notre Dame Prep [Mass.])
11	Nathan Adrian	F	6-9	235	Sr.	Morgantown, W.Va. (Morgantown HS)
12	Tarik Phillip	G	6-3	195	Sr.	Brooklyn, N.Y. (Queen City Prep [N.C.]/Independence CC)
13	James Long	G	5-11	180	Sr.	Charleston, W.Va. (Woodberry Forest School/Wofford)
14	Chase Harler	G	6-3	200	Fr.	Moundsville, W.Va. (Wheeling Central HS)
15	Lamont West	F	6-8	215	r-Fr.	Cincinnati, Ohio (Miller Grove HS [Ga.])
20	Brandon Watkins	F	6-9	225	Sr.	Decatur, Ga. (Grady HS)
21	Logan Routt	F	6-11	250	r-Fr.	Cameron, W.Va. (Cameron HS)
23	Esa Ahmad	F	6-8	225	So.	Cleveland, Ohio (Shaker Heights HS)
25	Maciej Bender	F	6-10	240	Fr.	Warsaw, Poland (Mountain Mission School)
45	Elijah Macon	F	6-9	240	Jr.	Columbus, Ohio (Huntington Prep/Brewster Academy)
50	Sagaba Konate	F	6-8	250	Fr.	Bamako, Mali (Kennedy Catholic HS)

Head Coach: Bob Huggins (West Virginia, '77), 10th Season at WVU, 35th Overall Associate Head Coach: Larry Harrison (Pitt, '78), 10th Season at WVU Assistant Coach: Ron Everhart (Virginia Tech, '85), Fifth Season at WVU Assistant Coach: Erik Martin (Cincinnati, '93), 10th Season at WVU Assistant to the Head Coach: Billy Hahn (Maryland, '75), 10th Season at WVU Coordinator of Basketball Operations: Josh Eilert (Kansas State, '04), 10th Season at WVU Coordinator of Player Development: Jay Kuntz (West Virginia, 12), Second Season at WVU Graduate Assistant: Richard Romeo III (West Virginia, 16), First Season at WVU

## Tale of the Tane

iaie u	I UI	e ia	IPt	;
		WV	IJ_	Texas A&M
GAMES PLAYED		20		19
SCORING		176	2	1377
points per game		88.	1	72.5
scoring margin		+23.	2	+4.9
FIELD GOALS-ATT		626-13	306	508-1087
field goal pct		.479	9	.467
3 POINT FG-ATT		150-4	19	118-357
3-point FG pct		.358	3	.331
3-point FG made per g	game	7.5		6.2
FIELD GOALS-ATT (OPPONE	NT)	448-10	063	447-1111
field goal pct	•	.42	l	.402
3 POINT FG-ATT (OPPONEN	T)	127-3	85	149-408
3-point FG pct	,	.330	)	.365
3-point FG made per g	game	6.4		7.8
FREE THROWS-ATT	,	360-5	643	243-381
free throw pct		.66	3	.638
REBOUNDS		760	)	743
rebounds per game		38.0	)	39.1
rebounding margin		+3.4	1	+6.2
ASSISTS		360	)	320
assists per game		18.0	)	16.8
TURNOVERS		231		267
turnovers per game		11.6		14.1
turnover margin		+11.7	,	-1.9
assist/turnover ratio		1.6		1.2
STEALS		237		116
steals per game		11.9		6.1
BLOCKS		98		107
blocks per game		4.9		5.6
STREAK		WI		W2
JINEAR		***		**-
SCORE BY PERIODS	lst	2nd	OT	Total
West Virginia	844	899	19	1762
Texas A&M	685	692	-	1377

## WVU In The Big 12 (Through January 24)

Scoring Offense (1st)	88.1
Scoring Defense (3rd)	64.9
Scoring Margin (1st)	+23.2
Free Throw Percentage (8th)	66.3
Field Goal Percentage (5th)	47.9
Field Goal Percentage Defense (6th)	
3-Point Field Goal Percentage (8th)	35.8
3-Point Field Goal Percentage Defense (3rd)	33.0
Rebounding (5th)	
Rebounding Defense (7th)	34.6
Rebounding Margin (5th)	+3.4
Blocked Shots (4th)	4.9
Assists (1st)	
Steals (lst)	12.0
Turnover Margin (1st)	+11.9
Assist/Turnover Ratio (lst)	1.6
Offensive Rebounds (lst)	15.5
3-Point Field Goals Made (5th)	7.5
, ,	
C!	
Scoring	
None	
None Rebounding	
None Rebounding Nathan Adrian (10th)	
None Rebounding Nathan Adrian (10th)	
None  Rebounding  Nathan Adrian (l0th)	
None Rebounding Nathan Adrian (loth)	52.4
None Rebounding Nathan Adrian (10th) Field Goal Percentage Esa Ahmad (7th)	52.4
None Rebounding Nathan Adrian (10th) Field Goal Percentage Esa Ahmad (7th)	52.4
None  Rebounding  Nathan Adrian (10th)  Field Goal Percentage  Esa Ahmad (7th)  Assists  Jevon Carter (5th)  Free Throw Percentage  Nathan Adrian (10th)	52.4
None  Rebounding  Nathan Adrian (lOth)	52.4 4.8 74.3
None Rebounding Nathan Adrian (10th) Field Goal Percentage Esa Ahmad (7th) Assists Jevon Carter (5th) Free Throw Percentage Nathan Adrian (10th) Steals Jevon Carter (st)	52.4 4.8 74.3 3.1
None  Rebounding Nathan Adrian (10th)	
None  Rebounding  Nathan Adrian (10th)	
None Rebounding Nathan Adrian (10th)	52.4 4.8 74.3 3.1 1.7
None Rebounding Nathan Adrian (10th)	52.4
None  Rebounding  Nathan Adrian (10th) Frield Goal Percentage  Esa Ahmad (7th)  Assists  Jevon Carter (5th)  Free Throw Percentage  Nathan Adrian (10th)  Steals  Jevon Carter (Ist)  Tarik Phillip (6th)  Blocked Shots  Sagaba Konate (7th)  Assist-to-Tumover Ratio  Jevon Carter (4th)  Nathan Adrian (6th)	52.4
None Rebounding Nathan Adrian (10th)	52.4 4.8 74.3 3.1 1.7 1.5 2.8 2.2













## **Nathan Adrian Highs**

	2ea	ison	Car	eer
Minutes	40	Texas Tech/1-3	40	Texas Tech/1-3-17
Points	22	Baylor/1-10	22	Baylor/1-10-17
Rebounds	14	Miss. Valley St./11-14	1 14	Miss. Valley St./11-14-16
Assists	6	Miss. Valley St./11-14	4 6	Miss. Valley St./11-14-16
Turnovers	4	Kansas State/1-21	4	two times
Blocks	2	two times	3	Georgia Southern/11-21-13
Steals	3	two times	3	nine times
FGM	7	Baylor/1-10	7	Baylor/1-10-17
FGA	13	two times	13	two times
FG% .700	(7-10)	Baylor/1-10	1.000 (4-4)	Mount St. Mary's/11-8-13
3FGM	3	two times	4	two times
3FGA	6	Oklahoma/1-18	9	Texas/2-15-14
3FG% 1.00	0 (3-3)	Kansas/1-24	1.000 (3-3)	two times
FTM	6	Baylor/1-10	6	Baylor/1-10
FTA	9	Baylor/1-10	9	Baylor/1-10-16
FT% 1.000	(5-5)	Manhattan/11-28	1.000 (5-5)	Manhattan/11-28-16

• Has appeared in 123 career games, with 58 starts

### West Virginia (2016-17)

- Had 11 points, including 3-of-3 shooting from 3, in the win over Kansas
- Scored 14 points to go with seven rebounds against Oklahoma
- Posted a career-high 22 points with six rebounds and three steals in win against No. 1 Baylor
- Scored 10 points and had six rebounds in a career-high 40 minutes at Texas Tech
- Had nine points and seven rebounds in a career-high 36 minutes at Oklahoma State
- Finished with nine points, eight rebounds, three assists and three steals against Northern Kentucky
- Posted a team-high 13 points in the win over UMKC
- Finished with 10 points, five rebounds, four assists and two steals at Virginia
- Had 15 points, seven rebounds (five offensive) and five assists against Manhattan
- Posted 13 points with seven rebounds and four assists against Temple
- Team-high 13 points to go with eight rebounds in the win over Illinois in the NIT Season Tip-Off
- Scored 12 points with seven rebounds (five offensive) and four assists against New Hampshire
- First career double double with 15 points, 14 rebounds, six assists against Mississippi Valley State
- Team-high 13 points in the opener against Mount St. Mary's

### West Virginia (2015-16)

- Named to the Academic All-Big 12 Men's Basketball Second Team
- Appeared in all 35 games, starting 16 contests
- Averaged 4.5 points and 3.1 rebounds per game
- Averaged 18.1 minutes per contest
- Shot 48.8 percent from the field and 40.7 percent from 3-point range
- Had 32 assists, seven blocks and 28 steals
- Had four games in double figures
- Had a season-high 13 points on 6-of-8 shooting with three assists and two steals vs. Texas Tech
- Had Il points and nine rebounds in the win over Baylor

### West Virginia (2014-15)

- Named to the Academic All-Big 12 Men's Basketball First Team
- $\bullet$  Appeared in all 35 games, starting four contests
- Averaged 2.8 points and 2.5 steals per contest
- Averaged 15.4 minutes per game
- Recorded 34 assists, 14 blocks and 28 steals
- Had a career-best five assists against Baylor in the Big 12 Championship

### West Virginia (2013-14)

- Named to Academic All-Big 12 Rookie Team
- Appeared in all 33 contests, starting 18 contests
- Averaged 5.4 points and 2.9 rebounds per game
- Averaged 18.9 minutes per game
- Shot 41.6 percent from the field and 35.8 percent from 3-point range
- Finished with 39 3-point field goals, tied for the sixth most by a WVU freshman in school history
- Had 20 blocks, 30 steals and 24 assists
- Posted six games in double figures, including his first collegiate game when he finished with 11 points

							Aurian, IV	iaiiiaii												
			Total	- 1	3-Point		F-Throw	s		Rebo	ounds							- 1	Scori	ing
Season	gp-gs	min/avg	fg-fga	pct	fg-fga	pct	ft-fta	pct	off	def	tot	avg	pf	fo	ast	to	blk	stl	pts	avg
2013-14	33-18	625/18.9	64-154	.416	39-109	.358	12-18	.667	47	50	97	2.9	93	5	24	15	20	30	179	5.4
2014-15	35-4	539/15.4	35-114	.307	11-62	.177	17-26	.654	51	37	88	2.5	83	2	34	26	14	28	98	2.8
2015-16	35-16	635/18.1	60-123	.488	22-54	.407	17-30	.567	53	56	109	3.1	103	3	32	28	7	28	159	4.5
2016-17	20-20	567/28.4	71-160	.444	19-62	.306	52-70	.743	63	64	127	6.4	40	0	63	29	6	25	213	10.7
TOTAL	123-58	2366/19.2	230-551	.417	91-287	.317	98-144	.681	214	207	421	3.4	319	10	153	98	47	111	649	5.3

Adrian Nathan











## Esa Ahmad Highs

26	92011	Ldi	eei
es 34	Virginia/12-3	34	Virginia/12-3-16
s 27	Kansas/1-24	27	Kansas/1-24-17
unds 8	two times	8	three times
s 3	four times	4	four times
vers 5	Texas/1-14	5	three times
5 2	two times	2	seven times
5 5	Manhattan/11-28	5	Manhattan/11-28-16
10	Kansas/1-24	10	Kansas/1-24-17
17	Kansas/1-24	17	Kansas/1-24-17
1.000 (7-7)	Manhattan/11-28	1.000 (7-7)	Manhattan/11-28-16
1	seven times	2	Stephen F. Austin/3-18-16
4	New Hampshire/1	1-20 4	New Hampshire/11-20-16
1.000 (1-1)	two times	1.000 (2-2)	Stephen F. Austin/3-18-16
7	Kansas/1-24	7	Kansas/1-24-17
9	Kansas/1-24	9	Kansas/1-24-17
1.000 (4-4)	Virginia/12-3	1.000 (6-6)	TCU/2-13-16
	ses 34 s 27 unds 8 s 37 sovers 5 s 2 s 5 lo 10 17 looo (7-7) 1 looo (1-1) 7 9	s 27 Kansas/l-24 unds 8 two times s 3 four times svers 5 Texas/l-14 s 2 two times s 5 Manhattan/ll-28 l 10 Kansas/l-24 l.000 (7-7) Manhattan/ll-28 l seven times 4 New Hampshire/l l.000 [1-1] two times 7 Kansas/l-24 9 Kansas/l-24	les 34 Virginia/l2-3 34 s 27 Kansas/l-24 27 unds 8 two times 8 s 3 four times 4 overs 5 Texas/l-14 5 s 2 two times 2 s 5 Manhattan/ll-28 5 s 10 Kansas/l-24 10 17 Kansas/l-24 17 1.000 (7-7) Manhattan/ll-28 1.000 (7-7) 1 seven times 2 4 New Hampshire/ll-20 4 1.000 (I-1) two times 1.000 (2-2) 7 Kansas/l-24 7 9 Kansas/l-24 9

• Has appeared in 54 career games, starting all 54

### West Virginia (2016-17)

- Had his best game as a Mountaineer with a career-high 27 points and five rebounds vs. Kansas
- Scored 16 points on 7-of-11 shooting with five rebounds and two steals against TCU
- Posted a team-high 13 points at Texas Tech
- Had nine points at Oklahoma State
- Scored 12 points on 5-of-8 shooting against Northern Kentucky
- Finished with a game-high 17 points against Radford
- Scored 12 points with two steals against UMKC
- Finished with 12 points and grabbed seven rebounds against VMI
- Had 14 points and eight rebounds (six offensive) against Western Carolina
- Scored nine points and seven rebounds at Virginia, including a late 3-pointer to put WVU ahead
- Scored 19 points and a career-high five steals against Manhattan
- Posted 19 points on 8-of-13 shooting with six rebounds against Temple
- · Scored nine points against Illinois in the NIT Season Tip-Off
- Had 14 points and eight rebounds against New Hampshire
- Had 10 points and five rebounds against Mississippi Valley State
- Scored eight points in the season opener against Mount St. Mary's

### West Virginia (2015-16)

- Started all 34 games in which he played
- Averaged 4.9 points and 2.7 rebounds per contest
- Averaged 18.1 minutes per contest
- Shot 44.6 percent from the field
- Had 50 assists, 19 blocks and 28 steals
- Scored 10 points against Stephen F. Austin in the NCAA Tournament
- Had six points against Kansas in the Big 12 Championship
- Scored five points against TCU in the Big 12 Championship
- Finished with eight points and two blocks at Baylor
- $\bullet$  Had six points, four rebounds, two assists and two blocks against Texas Tech
- Posted a season-high 14 points with five rebounds against TCU
- Scored nine points on 4-of-5 shooting at lowa State
- $\bullet$  Missed the home game against Kansas State with a knee sprain
- Finished with seven points against Eastern Kentucky
- $\bullet$  Scored eight points with five rebounds and four assists against Bethune-Cookman
- Scored II points with eight rebounds and four assists against Stetson
- Started his first collegiate game against Northern Kentucky, finished with seven points

### High Schoo

- Led his team to the Northeast Ohio Conference Valley Division and a regional final appearance
- Averaged 26.5 points, 11.5 rebounds, 3.5 assists, 2.0 blocks and 2.0 steals as a junior
- Named Player of the Year for the Northeast Lakes District and by the Associated Press for Division I in Ohio for two consecutive years
- Named Player of the Year by Cleveland.com two years in a row
- Named to the Associated Press Division I All-Ohio Boys Basketball First Team for two years
- Named to the Associated Press Division I All-Ohio Boys Basketball Second Team as a sophomore
- Ranked in the Top 45 in the Class of 2015 by ESPN.com

							Ahmad,	Esa												
			Total		3-Point		F-Throw	s		Rebo	unds								Scori	ing
Season	gp-gs	min/avg	fg-fga	pct	fg-fga	pct	ft-fta	pct	off	def	tot	avg	pf	fo	ast	to	blk	stl	pts	avg
2015-16	34-34	617/18.1	54-121	.446	4-18	.222	53-85	.624	37	54	91	2.7	61	0	50	48	19	28	165	4.9
2016-17	20-20	476/23.8	88-168	.524	7-21	.333	58-89	.652	42	48	90	4.5	41	0	31	31	12	26	241	12.1
TOTAL	54-54	1093/20.2	142-289	.491	11-39	.282	111-174	.638	79	102	181	3.4	102	0	81	79	31	54	406	7.5









# **MACIEJ BENDER** 6-10 | 240 | F | Fr.

Mountain Mission School Warsaw, Poland



## Maciej Bender Highs

### Season

12 Radford/12-20 Minutes Miss. Valley St./11-14 Points three times Assists Manhattan/11-28 Turnovers four times Radford/12-20 Blocks Steals two times Miss. Valley St./11-14 FGM Manhattan/11-28 1.000 (1-1) two times 3FGM Miss. Valley St./11-14 3FG<sub>A</sub> four times 3FG% 1.000 (1-1) Miss. Valley St./11-14 FTM Western Carolina/12-7 two times .750 (3-4) Western Carolina/12-7

• Has appeared in 14 career games

### West Virginia (2016-17)

- Scored two points with a block and a steal against Oklahoma
- Finished with two points at Texas
- Scored three points with four rebounds and two blocks against Radford
- Had four rebounds in five minutes against UMKC
- Scored five points in nine minutes of action against Western Carolina
- Had four points and two assists against Manhattan
- Scored four points and grabbed four rebounds against Illinois in the NIT Season Tip-Off
- Scored nine points in 10 minutes against Mississippi Valley State
- Saw nine minutes of action in his first collegiate game against Mount St. Mary's

### High Schoo

- Signed with WVU during the November signing period
- Played for Poland at the U20 European Championships Division B group in Chalkida, Greece in the summer of 2016
- Was invited to the Poland Senior National Team training camp and was the youngest player from Poland invited to the camp
- Had nine points and 10 rebounds against Russia
- Double double with 11 points and 10 rebounds against Iceland
- Had seven points and nine rebounds against Belarus
- Averaged 8.3 points and 7.7 rebounds during the U2O European Championships
- Attended Mountain Mission School in Grundy, Virginia
- Averaged 10.8 points and 7.0 rebounds per game as a senior
- Scored 390 points while shooting 51 percent from the field
- $\bullet$  Played for coach Pawel Mrozik at Mountain Mission
- Averaged 12.5 points, 7.5 rebounds and 1.1 blocks per game as a junior
- Played on Poland's U18/19 team at the 2015 European Championships
- $\bullet$  Averaged 7.4 points and 3.7 rebounds per game, shooting 51.2 percent from the field
- Played AAU basketball for the West Virginia Wildcats Select


							Bender, I	Maciej												
			Total		3-Point		F-Throw	s		Rebo	unds	- 1							Scori	ng
Season	gp-gs	min/avg	fg-fga	pct	fg-fga	pct	ft-fta	pct	off	def	tot	avg	pf	fo	ast	to	blk	stl	pts	avg
2016-17	14-0	95/6.8	12-28	.429	1-5	.200	9-16	.563	8	11	19	1.4	10	0	4	4	5	2	34	2.4
TOTAL	14-0	95/6.8	12-28	.429	1-5	.200	9-16	.563	8	11	19	1.4	10	0	4	4	5	2	34	2.4











# James Bolden Highs Season Minutes 14 Mount St. Mary's/II-II

Points VMI/12-10 Manhattan/11-28 Rebounds Assists New Hampshire/11-20 Turnovers Manhattan/11-28 Blocks Radford/12-20 Manhattan/11-28 Steals VMI/12-10 FGM three times 1.000 (1-1) Baylor/1-10 3FGM VMI/12-10 3FGA VMI/12-10 3FG% 1,000 (1-1) Baylor/1-10 Northern Kentucky/12-23 FTM three times 1.000 (2-2) Northern Kentucky/12-23

• Has appeared in 12 career games

### West Virginia (2016-17)

- Scored three points in the win over No. 1 Baylor
- Finished with nine points on 3-of-5 shooting from 3-point range against VMI
- Scored five points against Western Carolina
- Had five points, four rebounds and two steals against Manhattan
- Scored six points on 2-of-3 shooting from 3 against New Hampshire
- Had five points against Mississippi Valley State
- Scored six points in his first collegiate game on 2-of-4 from 3-point range vs. Mount St. Mary's

### West Virginia (2015-16)

• Sat out in 2015-16 after tearing the ACL in his right knee in September 2015

### **High School**

- Averaged 19.2 points, 4.8 rebounds and 3.9 assists per game and led Holmes High to a third straight Ninth Region finals appearance
- Shot 46.3 percent from the floor, including 33.8 percent on 3-pointers (69 of 204)
- Finished career with 2,024 points, 464 rebounds, 402 assists and 227 steals
- Averaged 20.8 points, 3.9 rebounds, 3.4 assists and 1.8 steals as a junior
- Led his team to the finals of the Ninth Region tournament, falling to eventual state champion Covington Catholic
- Shot 35.2 percent from 3-point range and 82 percent at the free throw line
- One of three juniors to make the Louisville Courier-Journal's All-State First Team and one of two sophomores to make the first team in 2013. Made All-State First Team as a senior
- Named to the Lexington Herald-Leader's Boys All-State Basketball First Team as a senior, junior and sophomore
- Two-time Player of the Year by the Northern Kentucky Boys' Basketball Coaches Association and the Cincinnati Enquirer
- Three-time selection to the Kentucky All-State Basketball Team
- Averaged 18.5 points, 4.0 assists, 4.6 rebounds and 2.6 steals as a sophomore
- Shot 42 percent from 3-point line and 80 percent from the foul line as a sophomore
- Holmes High finished the 2012-13 season with a 32-3 record and a spot in Kentucky's Sweet 16 round
- Played for coach Mark Listerman
- Played AAU basketball for the Kentucky Travelers

							Bolden, J	lames												
			Total		3-Point	- 1	F-Throw	s		Rebo	unds								Scori	ng
Season	gp-gs	min/avg	fg-fga	pct	fg-fga	pct	ft-fta	pct	off	def	tot	avg	pf	fo	ast	to	blk	stl	pts	avg
2016-17	12-0	98/8.2	16-35	.457	11-26	.423	3-6	.500	5	9	14	1.2	13	0	4	5	1	5	46	3.8
TOTAL	12-0	98/8.2	16-35	.457	11-26	.423	3-6	.500	5	9	14	1.2	13	0	4	5	1	5	46	3.8









## **JEVON CARTER**

6-2 | 200 | G | Jr.

Proviso East HS Maywood, III.



## **Jevon Carter Highs**

	269	ison	La	reer
Minutes	40	Texas Tech/1-3	40	Texas Tech/1-3-17
Points	23	Oklahoma/1-18	28	VMI/11-26-14
Rebounds	11	Oklahoma/1-18	11	Oklahoma/1-18-17
Assists	9	Kansas/1-24	9	Kansas/1-24-17
Turnovers	4	Oklahoma/1-18	5	four times
Blocks	1	four times	3	Stephen F. Austin/3-18-1
Steals	6	two times	6	four times
FGM	9	Oklahoma/1-18	12	VMI/11-26-14
FGA	18	Oklahoma/1-18	18	Oklahoma/1-18-17
FG% 1.000	(5-5)	Radford/12-20	1.000 (5-5)	Radford/12-20-16
3FGM	3	three times	7	Baylor/2-28-15
3FGA	9	Oklahoma/1-18	13	Baylor/2-28-15
3FG% 1.000	(1-1)	Radford/12-20	1.000 (2-2)	Kansas/1-12-16
FTM	6	Kansas State/1-21	7	N. Kentucky/11-13-15
FTA	8	Kansas State/1-21	8	Kansas State/1-21-17
FT% 1.000	(5-5)	Virginia/12-3	1.000 (7-7)	N. Kentucky/11-13-15

• Has appeared in 90 games, starting 59

### West Virginia (2016-17)

- Preseason All-Big 12 Honorable Mention
- Nearly had a triple-double with nine points, eight rebounds and nine assists vs. Kansas
- Second double-double in as many games with 14 points and 10 rebounds at Kansas State
- First career double-double with 23 points, 11 rebounds and six assists against Oklahoma
- Naismith Men's Basketball Player of the Week on Jan. 16
- Posted 17 points for the second consecutive game at Texas
- Had 17 points, seven assists and five steals in the win over No. 1 Baylor
- Scored 13 points, including three 3-point field goals in the second half, against TCU
- Scored II points, with six assists and four steals in a career-high 40 minutes at Texas Tech
- Finished with 15 points, six assists and four steals at Oklahoma State
- Had 11 points, seven rebounds, four assists and four steals against Northern Kentucky
- Scored 15 points on 5-of-5 shooting with five assists and three steals against Radford
- Had 10 points, six assists and three steals against UMKC
- Season-high 13 points and match his career best with six steals against Western Carolina
- Finished with a team-high 11 points to go with five assists and three steals at Virginia
- Scored 10 points, had six rebounds and posted six steals in the NIT Season Tip-Off against Illinois
- Scored 12 points to go with five steals against New Hampshire
- Had 10 points, eight assists and four steals against Mississippi Valley State
- Scored 10 points in the season opener against Mount St. Mary's

### West Virginia (2015-16)

- Named to the All-Big 12 Defensive Team
- Named to the Academic All-Big 12 Men's Basketball First Team
- Started all 35 contests at point guard
- Averaged 9.5 points and 2.9 rebounds per game
- Led the team with 114 assists and 59 steals
- Was 11th in the Big 12 in assists per game
- Finished fourth in the Big 12 in steals per game (1.69)
- $\bullet$  Was eighth in the Big 12 in assist-to-turnover ratio
- Led the team with a 27.7 minutes per game average
- Hit a team-high 44 3-point field goals
- Posted a season-high 26 points on 6-of-9 shooting from 3 in the Big 12 Championship win over OU
- Named to the all-tournament team at the Las Vegas Invitational

### West Virginia (2014-15)

- Named to the All-Big 12 Defensive Team
- Named to the Academic All-Big 12 Rookie Team
- Appeared in all 35 games, starting four contests
- Averaged 8.1 points and 2.3 rebounds per game
- Was second on the team with 62 assists
- Led the Mountaineers in steals with 67
- Set the WVU freshman record for steals (67)
- 67 steals tied for the eighth most in a season in school history
- $\bullet$  Led WVU with 48 3-point field goals
- 11 games in double figures
- Had eight points vs. TCU, including the two game winning free throws with 0.9 seconds left in OT

			Total		3-Point		F-Throw	s		Rebo	unds								Scori	ing
Season	gp-gs	min/avg	fg-fga	pct	fg-fga	pct	ft-fta	pct	off	def	tot	avg	pf	fo	ast	to	blk	stl	pts	avg
2014-15	35-4	832/23.8	95-264	.360	48-153	.314	47-61	.770	39	43	82	2.3	67	0	62	41	3	67	285	8.1
2015-16	35-35	970/27.7	111-290	.383	44-144	.306	67-90	.744	25	75	100	2.9	85	0	114	58	10	59	333	9.5
2016-17	20-20	588/29.4	81-184	.440	30-96	.313	45-60	.750	16	70	86	4.3	46	0	96	34	5	62	237	11.9
TOTAL	90-59	2390/26.6	287-738	.389	122-393	.310	159-211	.754	80	188	268	3.0	198	0	272	133	18	188	855	9.5

Carter, Jevon







# **CHASE HARLER** 6-3 | 200 | G | Fr.

Wheeling Central Catholic HS Moundsville, W.Va.



## **Chase Harler Highs**

### Season

two times Minutes New Hampshire/11-20 Points Mount St. Mary's/11-11 Rebounds Assists three times three times Turnovers Blocks New Hampshire/11-20 Steals FGM New Hampshire/11-20 FGA New Hampshire/11-20 Miss. Valley St./11-14 FG% 3FGM New Hampshire/11-20 3FGA New Hampshire/11-20 3FG% .600 (3-5) New Hampshire/11-20 FTM three times FTA three times .500 (1-2) three times

• Has appeared in 11 career games

### West Virginia (2016-17)

- Scored two points against Radford
- Had four points in five minutes against UMKC
- Scored three points and had two assists against Manhattan
- Had nine points on 3-of-5 shooting from 3-point range against New Hampshire
- Scored first career basket against Mississippi Valley State and finished with three points
- Scored one free throw against Mount St. Mary's in his collegiate debut

### **High School**

- Came to West Virginia from Wheeling Central HS
- Signed with the Mountaineers during the November signing period
- Two-time West Virginia Gatorade Boys Basketball Player of the Year
- Averaged 24.4 points, 6.7 rebounds, 2.4 assists and 1.4 blocks per game as a senior
- USA Today American Family Insurance All-USA West Virginia Player of the Year
- Three-time West Virginia First Team All-State selection
- Led Wheeling Central to the Class A W.Va. state championship finals
- Helped the Maroon Knights to the 2014 championship and a runner-up finish in 2015
- Appeared in the North-South Boys Basketball game
- Captain of the Class A All-State Team
- Three-time selection to the All-OVAC First Team
- Played for coach Mel Stephens
- Set the school record for career points in his junior year
- Averaged 24.5 points, 6.0 rebounds, 4.0 assists and 1.7 blocks per game as a junior
- Played AAU basketball with the West Virginia Wildcats Select
- Averaged 22 points, seven rebounds and four assists on Wheeling Central's Class A state championship winning team as a sophomore

		Harler, Chase	9
Total	2 Point	E-Throws	Pohounde

			Total		3-Poin	t	F-Throw	s		Rebo	unds								Scori	ng
Season	gp-gs	min/avg	fg-fga	pct	fg-fga	pct	ft-fta	pct	off	def	tot	avg	pf	fo	ast	to	blk	stl	pts	avg
2016-17	11-0	82/7.5	8-25	.320	4-10	.400	3-7	.429	1	5	6	0.5	9	0	7	3	0	6	23	2.1
TOTAL	11-0	82/7.5	8-25	.320	4-10	.400	3-7	.429	1	5	6	0.5	9	0	7	3	0	6	23	2.1









## SAGABA KONATE

6-8 | 250 | F | Fr.

Kennedy Catholic HS Bamako, Mali



### Sagaba Konate Highs Season

20 Kansas/1-24 Minutes TCU/1-7 Points TCU/1-7 Assists two times Kansas State/1-21 Turnovers Blocks 4 two times New Hampshire/11-20 Steals two times two times FG% 1.000 (3-3) N. Kentucky/12-23 3FGM

3FGA 3FG% .000

FTM 5 Mount St. Mary's/11-11 Mount St. Mary's/11-11 FT% 1.000 (2-2) three times

• Has appeared in 20 career games

### West Virginia (2016-17)

- Had eight points and four rebounds against Kansas
- Had four points and four rebounds at Kansas State
- Scored 13 points and grabbed eight rebounds (six offensive) with three blocks against TCU
- Had six points and four rebounds at Texas Tech
- Scored 12 points in 13 minutes at Oklahoma State
- Finished with six points (3-3 from field) and four blocks in eight minutes vs. Northern Kentucky
- Had three points and a block against Radford
- · Finished with four points and two steals against UMKC
- Had five points, four rebounds, four blocks and two steals in 13 minutes vs. Western Carolina
- Had seven points, four rebounds and two blocks against Manhattan
- · Scored five points and grabbed four steals against Illinois in the NIT Season Tip-Off
- Made his first collegiate start and had three steals against New Hampshire
- Finished with eight points, five rebounds and three blocks against Mississippi Valley State
- Scored II points and grabbed six rebounds in his first collegiate game against Mount St. Mary's

- Signed with West Virginia during the November signing period
- Came to West Virginia from Kennedy Catholic HS in Hermitage, Pennsylvania
- Led Kennedy Catholic to its first Pennsylvania state championship in 15 years in 2016
- Scored 17 points, grabbed 22 rebounds and blocked two shots in the finals against MC&S
- Averaged 15.5 points, 11.1 rebounds and 2.2 blocks per game as a senior
- Pennsylvania Class A State Player of the Year
- Scored 27 points and grabbed 27 rebounds against Lincoln Park Charter
- Had 14 points and 15 rebounds against Constitution
- Averaged 16.3 points, 10.5 rebounds and 2.9 blocks per game as a junior
- Played for coach Rick Mancino
- Helped lead Kennedy Catholic to a 24-5 record as a junior
- Came to the United States prior to his junior year
- Played AAU Basketball for the Penn Ohio Athletic Club

							Konate, S	agaba												
			Total		3-Point		F-Throws	s		Rebo	unds								Scori	ng
Season	gp-gs	min/avg	fg-fga	pct	fg-fga	pct	ft-fta	pct	off	def	tot	avg	pf	fo	ast	to	blk	stl	pts	avg
2016-17	20-1	222/11.1	40-73	.548	0-0	.000	19-32	.594	24	33	57	2.9	38	0	6	21	29	8	99	5.0
TOTAL	20-1	222/11.1	40-73	.548	0-0	.000	19-32	.594	24	33	57	2.9	38	0	6	21	29	8	99	5.0











## **James Long Highs**

Sea	ison	Ca	reer
Minutes 12	Western Carolina/12	:-7 12	Western Carolina/12-7-16
Points 10	Manhattan/11-28	10	Manhattan/11-28-16
Rebounds 1	three times	1	four times
Assists 2	New Hampshire/11-7	20 2	New Hampshire/11-20-16
Turnovers 1	two times	1	two times
Blocks 0		0	
Steals 3	New Hampshire/11-7	20 3	New Hampshire/11-20-16
FGM 3	Manhattan/11-28	3	Manhattan/11-28-16
FGA 4	Manhattan/11-28	4	Manhattan/11-28-16
FG% .750 (3-4)	Manhattan/11-28	1.000 (1-1)	three times
3FGM 2	three times	2	three times
3FGA 3	two times	3	two times
3FG% 1.000 (2-2)	two times	1.000 (2-2)	two times
FTM 2	Manhattan/11-28	2	Manhattan/11-28-16
FTA 3	Manhattan/11-28	3	Manhattan/11-28-16
FT% .667 (2-3)	Manhattan/11-28	.667 (2-3)	Manhattan/11-28-16

• Has appeared in 21 games at WVU

### West Virginia (2016-17)

- Scored six points on 2-of-2 shooting from 3 against UMKC
- Had a career-best 10 points in eight minutes against Manhattan
- Scored six points on 2-of-2 from 3 to go with three steals against New Hampshire
- Had two steals in seven minutes against Mississippi Valley State
- Played three minutes in the opener against Mount St. Mary's

### West Virginia (2015-16)

• Did not see game action

### West Virginia (2014-15)

- Saw action in 10 games
- Scored three points on 1-of-1 from 3-point range against Virginia Tech
- Saw three minutes of action against Wofford
- Played one minute at Northern Kentucky
- Had two points with a rebound against College of Charleston
- Scored two points against VMI in five minutes of action
- Played two minutes vs. George Mason
- Played two minutes against Lafayette

### West Virginia (2013-14)

• Sat out due to NCAA transfer rules

### Wofford

- Played in seven games at Wofford during the 2012-13 season
- Went 1-of-2 from the free throw line against Elon

### **High School**

- Played three seasons at Woodberry Forest School in Virginia
- Scored 1,300 points in his career
- Named All-Conference as a senior, averaging 18.0 points and four assists per game
- Averaged 16.0 points per game as a junior, earning All-Conference honors
- As a sophomore, averaged 15.0 points per game and was named All-Conference
- Also ran cross country during his sophomore year as his team captured the state championship

<ul> <li>Spent freshman ve</li> </ul>	ar at I	Hargrave	Military	Academy.	where he played	I football and	basketball


							Long, Ja	ames												
			Total		3-Point	:	F-Throw	s		Rebo	unds								Scori	ng
Season	gp-gs	min/avg	fg-fga	pct	fg-fga	pct	ft-fta	pct	off	def	tot	avg	pf	fo	ast	to	blk	stl	pts	avg
2014-15	10-0	21/2.1	3-6	.500	1-3	.333	0-0	.000	1	1	2	0.2	2	0	0	0	0	0	7	0.7
2016-17	11-0	68/6.2	7-18	.389	6-14	.429	2-3	.667	1	2	3	0.3	7	0	3	2	0	8	22	2.0
TOTAL	21-0	89/4.2	10-24	.417	7-17	.412	2-3	.667	2	3	5	0.2	9	0	3	2	0	8	29	1.4











## Elijah Macon Highs

	269	ason	La	reer
Minute	es 19	Oklahoma/1-18	24	two times
Points	13	Oklahoma/1-18	18	Stetson/11-20-15
Rebou	nds 7	UMKC/12-17	10	Bethune-Cookman/11-23-15
Assists	1	seven times	3	Baylor/2-28-15
Turnov	vers 3	Texas Tech/1-3	4	Virginia/12-8-15
Blocks	3	Mount St. Mary's/	11-11 3	three times
Steals	1	four times	2	three times
FGM	5	Oklahoma/1-18	8	Stetson/11-20-15
FGA	7	two times	8	five times
FG%	1.000 (2-2)	Kansas/1-24	1.000 (8-8)	Stetson/11-20-15
3FGM	0		0	
3FGA	0		0	
3FG%	.000		.000	
FTM	5	Western Carolina/	12-7 5	two times
FTA	7	Western Carolina/	12-7 8	Baylor/2-7-15
FT%	1.000 (3-3)	Illinois/11-24	1.000 (5-5)	Wofford/12-22-14

• Has played in 86 games, starting 13

### West Virginia (2016-17)

- Scored seven points and had five rebounds against Kansas
- Recorded a season-high 13 points in 19 minutes against Oklahoma
- $\bullet$  Scored six points with four rebounds in the win over No. 1 Baylor
- Had eight points and seven rebounds in 15 minutes against UMKC
- Scored eight points and had six rebounds against VMI
- Posted 11 points against Western Carolina
- Had nine points and six rebounds in 12 minutes in the NIT Season Tip-Off against Illinois
- Scored six points against Mississippi Valley State
- Started and scored five points in the opener against Mount St. Mary's

### West Virginia (2015-16)

- Played in all 35 games, starting one contest
- Averaged 4.5 points and 3.0 rebounds per game
- Shot 52.6 percent from the field
- Had 16 blocks and 12 steals
- Averaged 13.2 minutes per contest
- Scored six points against Kansas in the Big 12 Championship
- Made his first start of the season against Texas Tech and finished with eight points
- Scored four points at Kansas
- Grabbed seven rebounds against Kansas State
- Scored eight points against Texas
- Had nine points and grabbed four rebounds at Oklahoma
- Scored nine points with five rebounds in the win at Kansas State
- Scored nine points at Virginia Tech
- Scored 12 points against Marshall
- First career double-double with 13 points and 10 rebounds against Bethune-Cookman
- Scored a career-high 18 points (8-of-8 from the field) with seven rebounds against Stetson

### West Virginia (2014-15)

- Named to the Academic All-Big 12 Men's Basketball Second Team
- Played in 34 games, starting one contest
- Averaged 4.3 points and 2.7 rebounds per game
- Averaged 13.1 minutes per contest
- Shot 45.8 percent from the field
- Had 25 assists, 16 blocks and 10 steals
- Team wore RMP patch on their uniforms in memory of his mother. Renai Payne, who passed away on Nov. 16 after a courageous battle with cancer
- Scored eight points with four rebounds against Oklahoma State
- Scored nine points and had five rebounds at Baylor
- Made his first career start at Oklahoma, finished with eight points
- First game in double figures (11 points) against Wofford
- Had six points with seven rebounds and two blocks against UConn in Puerto Rico Tip-Off Champ.
- Scored nine points against George Mason
- Scored five points against Monmouth in his first game as a Mountaineer

### West Virginia (2013-14)

Sat out from competition

							Macon, I	Elijan												
		1	Total		3-Point		F-Throw	s		Rebo	ounds								Scori	ng
Season	gp-gs	min/avg	fg-fga	pct	fg-fga	pct	ft-fta	pct	off	def	tot	avg	pf	fo	ast	to	blk	stl	pts	avg
2014-15	33-1	433/13.1	55-120	.458	0-0	.000	31-60	.517	42	46	88	2.7	63	1	25	41	16	10	141	4.3
2015-16	35-1	462/13.2	60-114	.526	0-0	.000	37-80	.463	43	62	105	3.0	68	3	18	33	16	12	157	4.5
2016-17	18-11	217/12.1	31-56	.554	0-0	.000	25-40	.625	23	29	52	2.9	33	1	8	16	8	5	87	4.8
TOTAL	86-13	1112/12.9	146-290	.503	0-0	.000	93-180	.517	108	137	245	2.8	164	5	51	90	40	27	385	4.5









Notre Dame Prep **Dunbar HS** 

Baltimore, Md.



## Daxter Miles Jr. Highs

	269	ISON	La	reer
Minutes	30	Kansas State/1-21	42	Kansas/3-3-15
Points	22	two times	23	Kansas/3-3-15
Rebounds	7	TCU/1-7	7	TCU/1-7-17
Assists	3	seven times	5	Baylor/2-28-15
Turnovers	2	VMI/12-10	4	Kansas/3-3-15
Blocks	1	two times	1	six times
Steals	4	UMKC/12-17	6	San Diego St./11-27-15
FGM	9	two times	9	two times
FGA	19	TCU/1-7	19	TCU/1-7-17
FG% 1.00	0 (3-3)	Virginia/12-3	1.000 (3-3)	Virginia/12-3-16
3FGM	5	VMI/12-10	5	three times
3FGA	8	TCU/1-7	10	Texas Tech/3-2-16
3FG% 1.00	00 (1-1)	two times	1.000 (2-2)	Oklahoma State/2-21-15
FTM	3	four times	4	two times
FTA	6	VMI/12-10	8	two times
FT% 1.00	D (2-2)	three times	1.000 (3-3)	two times

• Has played in 84 games, starting 79

### West Virginia (2016-17)

- Preseason All-Big 12 Honorable Mention
- Had 10 points against Kansas
- Scored 11 points with six rebounds at Kansas State
- Matched a season best with 22 points to go with a career-high seven rebounds vs. TCU
- Scored 22 points on 9-of-14 shooting at Oklahoma State
- · Had nine points and three steals against Northern Kentucky
- Had 12 points, three assists and four steals against UMKC
- Scored 20 points on 5-of-6 shooting from 3-point range against VMI
- Finished with seven points on 3-of-3 shooting at Virginia
- Scored 11 points against Manhattan
- Had eight points, two assists and three steals in his first game of the season against Illinois

### West Virginia (2015-16)

- Named to the Academic All-Big 12 Men's Basketball First Team
- Averaged 9.4 points and 2.1 rebounds per game
- Averaged 24.9 minutes per contest
- Shot 42.7 percent from the field
- Made 40 3-point field goals
- Had 43 assists and 46 steals
- Ranked 11th in the Big 12 in steals per game (1.44)
- Scored 15 points on 5-of-10 shooting from 3-point range against Texas Tech
- Missed the Texas and Oklahoma games with a strained right hamstring
- Had a season-high 20 points, including 4-of-5 from 3-point range, in the home win vs. Baylor • Scored II points at Texas Tech and at Iowa State
- Missed the first game of his career against Oklahoma State with a sore ankle
- Scored 14 points, including 3-of-5 from 3-point range, at TCU
- Scored 12 points against Eastern Kentucky
- Had 14 points and five steals against Marshall
- Scored 18 points on 4-of-7 shooting from 3 against UL Monroe
- Scored 18 points with four steals against Kennesaw State
- Named to the all-tournament team at the Las Vegas Invitational
- Scored 19 points with three assists and four steals in the opener against Northern Kentucky

### West Virginia (2014-15)

- Started all 35 games as a true freshman
- Named to the Academic All-Big 12 Rookie Team
- Averaged 7.3 points and 2.3 rebounds per game
- Averaged 20.5 minutes per contest
- Hit 41 3-point field goals
- Had 34 assists and 38 steals
- Recorded double figures in 15 games
- Scored 12 points against Maryland in the NCAA Tournament
- Scored 15 points against Oklahoma State
- Had a career-high 23 points at Kansas
- Had 12 points to go with five steals and three assists in the win over Texas
- Scored 10 points, including the game-tying basket at the end of regulation against TCU

							Miles Jr.,	Daxte	ſ											
			Total	- 1	3-Point		F-Throw	s		Rebo	unds								Scori	ng
Season	gp-gs	min/avg	fg-fga	pct	fg-fga	pct	ft-fta	pct	off	def	tot	avg	pf	fo	ast	to	blk	stl	pts	avg
2014-15	35-35	718/20.5	93-228	.408	41-115	.357	28-53	.528	40	40	80	2.3	89	1	34	25	2	38	255	7.3
2015-16	32-30	797/24.9	106-248	.427	40-132	.303	50-83	.602	24	44	68	2.1	85	1	43	43	2	46	302	9.4
2016-17	17-14	354/20.8	64-130	.492	23-62	.371	23-38	.605	19	19	38	2.2	36	0	33	10	2	24	174	10.2
TOTAL	84-79	1869/22.3	263-606	.434	104-309	.337	101-174	.580	83	103	186	2.2	210	2	110	78	6	108	731	8.7










## **TEYVON MYERS**

6-2 | 185 | G | Sr.

Williston State College Grover Cleveland HS Brooklyn, N.Y.



## **Teyvon Myers Highs**

	Sea	ison	Car	eer
Minutes	24	Texas/1-14	24	Texas/1-14-17
Points	16	Texas/1-14	16	Texas/1-14-17
Rebound	s 4	Miss. Valley St./11-14	4 4	Miss. Valley St./11-14-16
Assists	4	Oklahoma State/12	2-30 4	Oklahoma State/12-30-16
Turnover	s 4	Kansas State/1-21	4	Kansas State/1-21-17
Blocks	1	VMI/12-10	1	VMI/12-10-16
Steals	3	Western Carolina/1	2-7 3	Western Carolina/12-7-16
FGM	7	Temple/11-25	7	Temple/11-25-16
FGA	11	Temple/11-25	11	Temple/11-25-16
FG%	750 (3-4)	West. Carolina/12-7	7 1.000 (2-2)	two times
3FGM	2	two times	2	three times
3FGA	3	three times	5	Bethune-Cookman/11-23-15
3FG% 1	.000 (1-1)	three times	1.000 (1-1)	five times
FTM	7	Texas/1-14	7	Texas/1-14-17
FTA	10	Texas/1-14	10	Texas/1-14-17
FT% 1.C	000 (5-5)	N. Kentucky/12-23	1.000 (5-5)	N. Kentucky/12-23-16

• Has played in 49 games, starting four

### West Virginia (2016-17)

- Had five points against Oklahoma
- Scored a career-high 16 points in 24 minutes in the win at Texas
- Scored five points with three assists at Texas Tech
- Finished with 13 points in 14 minutes of action against Northern Kentucky
- Had 10 points against UMKC
- Scored nine points against VMI
- Finished with 10 points and three steals against Western Carolina
- Scored six points with two assists at Virginia
- Posted 15 points on 7-of-11 shooting against Temple in the NIT Season Tip-Off
- Scored eight points against Illinois in the NIT Season Tip-Off
- Had 11 points of 5-of-8 shooting in 16 minutes against New Hampshire
- Scored 112 points against Mississippi Valley State
- · Scored eight points in the season opener against Mount St. Mary's

### West Virginia (2015-16)

- Averaged 2.4 points and 0.8 rebounds per game
- Averaged 8.6 minutes per game
- Had 15 assists and seven steals
- Hit nine 3-point field goals
- Finished with seven points in the win at Oklahoma State
- Started and finished with two points against lowa State
- Started and scored two points against Oklahoma
- Made his first collegiate start at Texas and finished with six points
- $\bullet$  Scored two points at Kansas and against TCU
- Was 2-of-2 from the field for five points in the win at lowa State
- $\bullet$  Scored seven points with three rebounds in eight minutes against Kansas State
- $\bullet$  Finished with three assists in five minutes at Texas Tech
- Had four points playing a season-high 18 minutes against Oklahoma State
- Scored four points at Kansas State
- Had five points against Eastern Kentucky
- Scored five points against UL Monroe
- Had 10 points against Bethune-Cookman
- Scored three points against Stetson

### Prior to West Virginia

- Previously attended Williston State College in Williston, North Dakota
- Leading scorer in junior college at 25.0 points per game on 45.4 percent shooting in 2014-15
- Shot 36.7 percent (77-of-210) from 3-point range and 85.2 percent (195-of-229) from the free throw line
- Averaged 4.0 rebounds and 3.4 assists per game, and recorded 46 steals in 30 games
- Reached double figures in every game and had a season-high 55 points against North Dakota State College of Science
- Had 22 games of 20 points or more and seven games with 30 or more points
- Started 28 of 38 contests and led Williston to a school-record 25 regular season wins and a national ranking of No. 14
- Region 13 Division I NJCAA All-Region Team


							Myers, T	eyvon	1											
			Total		3-Point	:	F-Throw	s		Rebo	unds								Scori	ng
Season	gp-gs	min/avg	fg-fga	pct	fg-fga	pct	ft-fta	pct	off	def	tot	avg	pf	fo	ast	to	blk	stl	pts	avg
2015-16	29-4	249/8.6	21-59	.356	9-29	.310	18-23	.783	4	18	22	0.8	23	0	15	16	0	7	69	2.4
2016-17	20-0	298/14.9	51-117	.436	11-23	.478	36-49	.735	10	15	25	1.3	25	0	28	24	1	14	149	7.5
TOTAL	49-4	547/11.2	72-176	.409	20-52	.385	54-72	.750	14	33	47	1.0	48	0	43	40	1	21	218	4.4











## Tarik Phillip Highs Season Careel

	26	35011	Lo	lieei
Minute	es 31	Oklahoma State/12	30 34	Oklahoma/2-20-16
Points	20	Kansas State/1-21	22	Iowa State/2-22-16
Rebou	nds 7	Oklahoma/1-18	7	Oklahoma/1-18-17
Assists	8	Oklahoma State/12	30 10	Stetson/11-20-15
Turnov	ers 3	three times	6	Stephen F. Austin/3-18-16
Blocks	2	two times	3	TCU/3-10-16
Steals	5	Western Carolina/12	-7 5	two times
FGM	7	two times	7	two times
FGA	11	two times	11	three times
FG%	1.000 (4-4)	Miss. Valley St./11-14	1.000 (2-2)	four times
3FGM	3	Kansas State/1-21	6	Iowa State/2-22-16
3FGA	4	three times	8	Iowa State/2-22-16
3FG%	1.000 (1-1)	Miss. Valley St./11-14	1.000 (2-2)	Marshall/12-17-15
FTM	4	four times	8	two times
FTA	6	three times	9	three times
FT%	1.000 (4-4)	two times 1	.000 (8-8)	LSU/12-4-14

• Has appeared in 89 games, making six career starts

### West Virginia (2016-17)

- Had 10 points against Kansas
- Scored a season-high 20 points in 24 minutes at Kansas State
- Had nine points and a career-high seven rebounds against Oklahoma
- Scored 12 points at Texas
- Had 11 points with two blocks in the win over No. 1 Baylor
- Scored nine points with two blocks at Texas Tech
- Dished out a season-high eight assists at Oklahoma State
- Posted a game-high 16 points on 7-of-11 shooting against Northern Kentucky
- Scored 13 points with five assists, four rebounds and two steals against Radford
- Finished with eight points, five assists and five steals against Western Carolina
- Had seven points and two assists at Virginia
- Scored 13 points against Temple in the NIT Season Tip-Off
- Had seven points and two steals against Illinois in the NIT Season Tip-Off
- Had 10 points, five rebounds, four assists and two steals against New Hampshire
- Scored nine points with five rebounds against Mississippi Valley State
- Made first career start against Mount St. Mary's and finished with nine points

### West Virginia (2015-16)

- Appeared in all 35 contests
- Averaged 9.3 points and 2.5 rebounds per game
- Shot 41.7 percent from the field and 40.9 percent from 3-point range
- Shot 70.5 percent from the free throw line with a team-leading 103 made free throws
- Had 98 assists and 53 steals
- Averaged 22.3 minutes per game off the bench
- Was eighth in the Big 12 in steals per game (1.51)
- Finished 14th in the Big 12 in free throw percentage
- $\bullet$  Finished with 13 points and three blocks against TCU in the Big 12 Championship
- Scored 11 points at Baylor
- Had 13 points against Texas Tech
- Scored a career-high 22 points, including 6-of-8 from 3-point range, against lowa State
- Posted a team-high 17 points against Oklahoma
- Had 19 points and four assists at Texas
- Had 15 points at Florida, including three 3-point field goals
- $\bullet$  Scored 20 points, including eight points in the final 58 seconds, in the win at Texas Tech
- Scored 18 points with three assists in the win at TCU
- Posted 14 points, including the go-ahead basket, in the double-overtime win at Kansas State
- Scored 11 points with four assists against Marshall
- Registered a career-high 10 assists against Stetson

### West Virginia (2014-15)

- Appeared in 34 games as a sophomore
- Averaged 4.1 points per contest
- Shot 46.9 percent from the field
- Averaged 12.9 minutes per game
- Had 28 assists and 38 steals
- Had six points and four rebounds against Maryland in the NCAA Tournament
- Scored nine points against Buffalo in the NCAA Tournament, including a late 3 to help seal the win

							Phillip,	Tarik												
		1	Total		3-Point		F-Throw	s		Rebo	unds								Scori	ng
Season	gp-gs	min/avg	fg-fga	pct	fg-fga	pct	ft-fta	pct	off	def	tot	avg	pf	fo	ast	to	blk	stl	pts	avg
2014-15	34-0	439/12.9	45-96	.469	6-28	.214	42-61	.689	21	30	51	1.5	49	0	28	33	2	38	138	4.1
2015-16	35-0	782/22.3	93-223	.417	36-88	.409	103-146	.705	24	63	87	2.5	87	3	98	71	9	53	325	9.3
2016-17	20-6	452/22.6	64-136	.471	20-51	.392	35-56	.625	13	47	60	3.0	36	0	56	26	6	33	183	9.2
TOTAL	89-6	1673/18.8	202-455	.444	62-167	.371	180-263	.684	58	140	198	2.2	172	3	182	130	17	124	646	7.3











# Logan Routt Highs Season Minutes 5 two times

WIIITUU	5 2	two miles
Points	4	UMKC/12-17
Rebou	inds 3	two times
Assists	1	Western Carolina/12-
Turno	vers 1	two times
Blocks	1	New Hampshire/11-2
Steals	0	
FGM	1	three times
FGA	2	Manhattan/11-28
FG%	1.000 (1-1)	two times
3FGM	0	
3FGA	0	
3FG%	.000	
FTM	2	UMKC/12-17
FTA	2	three times
FT%	1.000 (2-2)	UMKC/12-17

• Has appeared in 10 career games

### West Virginia (2016-17)

- Saw two minutes of action against Northern Kentucky
- Had one points in two minutes against Radford
- $\bullet$  Scored four points with three rebounds and two blocks in three minutes vs. UMKC
- Played five minutes against Western Carolina
- Scored three points and grabbed three rebounds in five minutes vs. Manhattan
- Played three minutes against Illinois in the NIT Season Tip-Off
- Scored his first collegiate basket against New Hampshire
- Played three minutes in his first collegiate game vs. Mississippi Valley State

### West Virginia (2015-16)

• Sat out his freshman season from competition

### In High School

- Tallied 1,089 career points at Cameron High
- Scored 493 points as a senior
- Averaged 20 points, four assists, 14 rebounds and six blocks per game
- Set school records for blocks in a season (146) and career (325)
- Shot 66 percent from the field
- Had 22 double-doubles and three triple-doubles
- Mason-Dixon Co-Player of the Year
- Named an OVAC All-Star and North-South All-Star
- All-State Class A First Team
- All-USA Today Team Second Team selection
- Played for coach Chad Clutter
- Played AAU basketball for the West Virginia Reign
- Was a three-year starter at guarterback
- Captain who was named honorable mention all-state
- Recorded 13 wins as a starter
- Played baseball for three years in high school
- Earned OVAC First-Team honors
- Was OVAC Player of the Year Runner-Up
- Had eight career home runs and hit .380 as a junior
- Earned third team all-state honors


							Routt, L	ogan												
		1	Total		3-Point		F-Throw	s		Rebo	unds							-	Scori	ng
Season	gp-gs	min/avg	fg-fga	pct	fg-fga	pct	ft-fta	pct	off	def	tot	avg	pf	fo	ast	to	blk	stl	pts	avg
2016-17	10-0	29/2.9	3-4	.750	0-0	.000	4-6	.667	7	4	11	1.1	6	0	1	2	3	0	10	1.0
TOTAL	10-0	29/2.9	3-4	.750	0-0	.000	4-6	.667	7	4	11	1.1	6	0	1	2	3	0	10	1.0











## **Brandon Watkins Highs**

	Sea	ison	Ci	are	er
Minutes	s 25	Oklahoma Stat	e/12-30 25	5	two times
Points	12	UMKC/12-17	14	4	Kansas State/2-11-15
Rebour	nds 10	VMI/12-10	1	11	Marshall/12-14-13
Assists	2	Oklahoma/1-18	i	2	three times
Turnov	ers 2	three times	4	4	Marshall/12-14-14
Blocks	3	N. Kentucky/12-	23 5	5	Texas/1-13-14
Steals	2	three times	i	2	six times
FGM	5	Baylor/1-10	6	5	two times
FGA	9	Miss. Valley St./	11-14 1	11	Texas/3-13-14
FG%	1.000 (4-4)	two times	1.000 (4-4	l)	two times
3FGM	0		(	כ	
3FGA	0		(	כ	
3FG%	.000		.000	כ	
FTM	5	VMI/12-10	-	5	VMI/12-10-16
FTA	7	VMI/12-10	1	7	VMI/12-10-16
FT%	.800 (4-5)	UMKC/12-17	2-2 (1.000	))	three times

• Has played in 97 career games, making nine starts

### West Virginia (2016-17)

- Scored 11 points in 12 minutes in the win over No. 1 Baylor
- Had eight points on 4-of-5 shooting from the field against TCU
- Scored eight points on 4-of-4 shooting at Texas Tech
- Started at Oklahoma State and finished with nine points and six rebounds
- Made his first start of the year, finishing with eight points, five rebounds and three blocks vs. NKU
- Had seven points and five rebounds in 11 minutes of action vs. Radford
- Posted a season-high 12 points on 4-of-4 shooting in 10 minutes against UMKC
- Registered his first double-double of the season with 11 points and 10 rebounds against VMI
- Scored six points with three rebounds and two steals at Virginia
- Posted seven points with two steals against Manhattan
- Scored six points on 3-of-3 shooting from the field against Illinois in the NIT Season Tip-Off
- Had eight points, seven rebounds and two blocks against Mississippi Valley State
- Scored nine points and grabbed eight rebounds in 12 minutes against Mount St. Mary's

### West Virginia (2015-16)

- Played in 23 contests
- Scored 14 points and grabbed 24 rebounds
- Blocked six shots
- Missed the first six games recovering from off-season knee surgery
- Grabbed five rebounds and had two blocks in the win at TCU
- Scored six points with six rebounds in his first game back against Kennesaw State

### West Virginia (2014-15)

- Named to the Academic All-Big 12 Men's Basketball Second Team
- Played in 23 games before a knee injury sidelined him for the remainder of the season
- Averaged 1.9 points and 1.4 rebounds per game
- Blocked 14 shots
- Finished with a career-high 14 points and nine rebounds in 17 minutes in the win over Kansas State
- Finished with six points and eight rebounds in seven minutes at TCU
- Missed the first seven games due to illness
- Returned for the LSU game and finished with two points and two blocks

### West Virginia (2013-14)

- Played in 32 games, making one start
- Averaged 11.3 minutes per game
- Averaged 2.7 points and 2.8 rebounds per contest
- Shot 45.2 percent from the field
- Led West Virginia in blocks with 24
- Team-highs of 10 points and seven rebounds against Texas in Big 12 Championship
- $\bullet$  Grabbed five rebounds against lowa State
- Had six rebounds, five blocks and four points against Texas
- $\bullet$  Made his first career start vs. William & Mary, finished with two points and four rebounds
- Had eight rebounds, three blocks and two steals in 16 minutes against Purdue
- Named Most Outstanding Player of the Chesapeake Energy Capital Classic
- First career double-double with 12 points and 11 rebounds against Marshall

						Watkins, Brandon														
			Total		3-Point		F-Throw	s		Rebo	unds								Scori	ng
Season	gp-gs	min/avg	fg-fga	pct	fg-fga	pct	ft-fta	pct	off	def	tot	avg	pf	fo	ast	to	blk	stl	pts	avg
2013-14	32-1	361/11.3	38-84	.452	0-0	.000	9-25	.360	38	51	89	2.8	78	3	10	10	24	11	85	2.7
2014-15	23-0	154/6.7	19-41	.463	0-0	.000	6-14	.429	21	12	33	1.4	27	0	4	15	14	5	44	1.9
2015-16	23-0	125/5.4	6-18	.333	0-0	.000	2-6	.333	10	14	24	1.0	30	0	4	10	6	1	14	0.6
2016-17	19-8	288/15.2	54-87	.621	0-0	.000	17-35	.486	29	48	77	4.1	37	1	8	13	14	11	125	6.6
TOTAL	97-9	928/9.6	117-230	.509	0-0	.000	34-80	.425	98	125	223	2.3	172	4	26	48	58	28	268	2.8











## **Lamont West Highs**

### Season

Minutes 18 New Hampshire/11-20 Points 13 New Hampshire/11-20 Rebounds Mount St. Mary's/11-11 New Hampshire/11-20 Assists UMKC/12-17 Turnovers Blocks six times Steals eight times FGM New Hampshire/11-20 FGA two times Oklahoma State/12-30 FG% 1.000 (3-3) Oklahoma State/12-30 3FGM 3FGA UMKC/12-17 Oklahoma State/12-30 FTM Manhattan/11-28 FΤΔ Manhattan/11-28 FT% 1.000 (4-4) Miss. Valley St./11-14

Has played in 20 career games

### West Virginia (2016-17)

- Had three points against Kansas
- Scored eight points at Kansas State
- Had three points at Texas
- Scored 10 points at Texas Tech
- Had nine points on 3-of-3 shooting from 3-point range at Oklahoma State
- Finished with 10 points in 12 minutes against UMKC
- Had seven points in nine minutes against VMI
- Scored eight points, including two 3-pointers, in nine minutes at Virginia
- Had six points on 6-of-8 shooting from the free throw line against Manhattan
- Scored seven points in nine minutes against Illinois in the NIT Season Tip-Off
- Had 13 points on 5-of-8 shooting and three assists in 18 minutes against New Hampshire
- Scored 12 points in nine minutes against Mississippi Valley State
- Scored seven points and grabbed eight rebounds vs. Mount St. Mary's in his first collegiate game

### West Virginia (2015-16)

• Sat out his first season from competition

### In High School

- Averaged 17.8 points, 7.7 rebounds, 1.4 assists and 2.6 blocks per game at Miller Grove High in Lithonia, Georgia
- Shot 59 percent from the field and 73 percent from the free throw line
- Led Miller Grove to a 27-4 record and a 14-0 mark in Region 6-AAAAA, falling shy of the Class AAAAA state championship
- Had double-doubles with 11 points and 12 rebounds against Druid Hills and 14 points and 10 rebounds against Southwest DeKalb
- Played for coach Sharman White
- Earned a spot on the 2015 DeKalb County Boys' All-Star team
- Earned Class AAAAA Georgia All-State Honorable Mention honors
- Previously attended Withrow High in Cincinnati, the same school as current Mountaineer Devin Williams

							West, La	mont												
			Total		3-Point		F-Throw	s		Rebo	unds								Scori	ng
Season	gp-gs	min/avg	fg-fga	pct	fg-fga	pct	ft-fta	pct	off	def	tot	avg	pf	fo	ast	to	blk	stl	pts	avg
2016-17	20-0	216/10.8	36-85	.424	18-49	.367	29-36	.806	16	23	39	2.0	31	0	12	7	6	8	119	6.0
TOTAL	20-0	216/10.8	36-85	.424	18-49	.367	29-36	.806	16	23	39	2.0	31	0	12	7	6	8	119	6.0









### No. 20/18 West Virginia 87, Mount St. Mary's 59 Nov. 11, 2016 • WVU Coliseum

FG % 1st Half: 7-28 25.0% 2nd half: 12-26 46.2% Game: 19-54 35.2% FG % 1st Half: 4-15 26.7% 2nd half: 3-9 33.3% Game: 7-24 29.2% FT % 1st Half: 6-8 75.0% 2nd half: 8-12 66.7% Game: 14-20 70.0%

Morgantown, W.Va.
Mount St. Mary's 59 • 0-1

			Total	3-Ptr		Re	boun	ds							
22	Player		FG-FGA	FG-FGA	FT-FTA	Off	Def	Tot	PF	TP	Α	ТО	Blk	Stl	Min
05	Wray, Chris	f	2-3	0-0	1-2	2	- 1	3	3	5	- 1	3	0	1	19
01	Sallah, Mawdo	С	0-2	0-0	1-2	- 1	- 1	2	4	- 1	0	0	0	0	14
00	Robinson, Junior	g	1-10	1-6	2-2	- 1	2	3	2	5	3	1	- 1	2	32
23	Alexander, Greg	g	5-11	4-9	1-2	0	- 1	- 1	0	15	0	0	2	2	30
55	Long, Elijah	g	5-10	0-2	4-4	0	5	5	3	14	4	8	0	0	28
04	Nwandu, Khalid		0-2	0-0	3-6	0	2	2	3	3	0	3	- 1	0	14
10	Wilson, Miles		4-8	1-2	2-2	2	2	4	4	11	0	3	- 1	0	21
11	Miller, Will		1-4	1-4	0-0	0	- 1	- 1	1	3	- 1	2	0	1	18
12	Glover, Charles		0-1	0-1	0-0	0	0	0	0	0	- 1	1	0	0	7
20	Gurdon, Sean		0-0	0-0	0-0	0	- 1	1	0	0	0	0	0	0	2
25	Thurston, Bryce		1-1	0-0	0-0	0	- 1	- 1	0	2	0	0	0	0	4
54	Gomes, Ryan		0-2	0-0	0-0	- 1	3	- 4	5	0	0	0	0	0	11
	Team					- 4	- 1	5							
	Totals		19-54	7-24	14-20	11	21	32	25	59	10	21	5	6	200

### West Virginia 87 • 1-0

	•		Total	3-Ptr		Re	boun	ds							
22	Player		FG-FGA	FG-FGA	FT-FTA	Off	Def	Tot	PF	TP	Α	ТО	Blk	Stl	Min
11	Adrian, Nathan	f	4-6	1-2	4-5	- 1	2	3	3	13	3	2	0	0	22
23	Ahmad, Esa	f	4-10	0-0	0-0	- 1	2	3	- 1	8	2	- 1	0	0	21
45	Macon, Elijah	С	2-3	0-0	1-4	- 1	2	3	1	5	- 1	1	3	1	17
02	Carter, Jevon	g	4-8	1-5	1-2	0	2	2	1	10	2	1	0	0	27
12	Phillip, Tarik	9	3-5	1-2	2-2	0	3	3	2	9	2	3	0	1	15
00	Myers, Teyvon		3-7	0-1	2-3	0	- 1	- 1	1	8	- 1	0	0	1	20
03	Bolden, James		2-5	2-4	0-0	- 1	- 1	2	2	6	0	0	0	0	14
13	Long, James		0-0	0-0	0-0	0	0	0	1	0	0	0	0	0	3
14	Harler, Chase		0-4	0-0	1-2	0	2	2	2	- 1	0	1	0	0	14
15	West, Lamont		3-8	1-3	0-0	5	3	8	4	7	0	1	- 1	1	14
20	Watkins, Brandon		4-5	0-0	1-5	4	- 4	8	- 1	9	1	1	0	1	12
25	Bender, Maciej		0-1	0-1	0-0	- 1	0	1	0	0	0	1	- 1	1	9
50	Konate, Sagaba		3-5	0-0	5-6	2	4	6	2	11	0	1	2	0	12
	Team					3	0	3							
	Totals		32-67	6-18	17-29	19	26	45	21	87	12	13	7	6	200
	FG % 1st Half: 17-31 54.8% FG % 1st Half: 1-7 14.3%	2r	nd half: 5	5-36 41. -11 45.	5% Gar	me:	32-67 6-18	3	7.8%						Deadba Rebound

Officials: Ray Natili, Gerry Pollard, Tommy Short Technical fouls: Mount St. Mary's-None. West Virginia-None. Attendance: 10510 Gomes (MSM) fouled out with 2:24 remaining in the game.

Score by periods	1st	2nd	Total
Mount St. Mary's	24	35	59
West Virginia	43	44	87

Last FG - MOUNT 2nd-04:10, WVU 2nd-01:30. Largest lead - MOUNT None, WVU by 30 2nd-00:33. MOUNT led for 00:00. WVU led for 37:45. Game, was field for 01:44 Points Paint T/O Chance Break Bench MOUNT 22 11 8 8 19 WVU 34 26 20 8 42 Score tied - 0 times.

### Recap

West Virginia forced 21 turnovers that turned into 26 points and that powered the 20th-ranked Mountaineers to a season-opening 87-59 victory over Mount St. Mary's at the WVU Coliseum.

A curious crowd of 10,510 got their first look at the newly renovated concourse area to the 46-year-old arena, and then watched the same old Bob Huggins' Mountaineers run away with another non-conference home victory.

"Generally when you miss free throws the way we missed free throws, and you are as careless with the ball the way we were today, you're not really ready to play," said Huggins. "We just weren't very good."

Nathan Adrian led a balanced stat sheet with 13 points on fourof-six shooting, freshman Sagaba Knonate came off the bench to contribute 11 points and six rebounds and Jevon Carter added 10.

"I was really encouraged with Sags. I thought Sags played really well; protects the basket, he rebounds the ball, he catches the ball so I was happy with him," said Huggins.

Eleven different players had double-digit minutes, no starter played more than Carter's 27 and eight different guys scored seven points or

West Virginia (1-0) shot 47.8 percent from the floor, hit 17 of 29 from the free throw line, made six of 18 from 3 and never trailed in the game, leading by 19 at halftime and reaching its biggest margin of 29 at the end of the game.

The Mountaineers grabbed 19 offensive rebounds, blocked seven shots - three coming from junior forward Elijah Macon - and made six

Mount St. Mary's (0-1) got 15 points from Greg Alexander, 14 from Elijah Long and 11 from Miles Wilson.

West Virginia had a 45-32 edge on the glass in a game that featured a foul a minute - a combined 46 in 40 minutes of action.

"I was extremely disappointed in the second half with the pressure when they just kept driving down and shooting layups," said Huggins.
"That hasn't happened in two years and now all of a sudden with this group it's happening."

### Notebook

- The Mountaineers now own a 93-15 all-time record in season openers, including a 99-9 record in home openers.
- The crowd of 10,510 was the fifth time in Coliseum history that WVU had a crowd of 10,000 or more in the month of November.
- Tarik Phillip made his first career start as a Mountaineer.

### Game #2

No. 19/19 West Virginia 107, Mississippi Valley State 66 Nov. 14, 2016 • WVU Coliseum

Morgantown, W.Va.

Mississippi Valley State 66 • 0-2

ze.	Player		FG-FGA	FG-FGA	FT-FTA	Off	Def	Tot	PF	TP	Α	TO	Blk	Stl	Min
22	Matlock, Michael	f	1-2	0-0	4-8	0	8	8	2	6	0	4	0	3	33
24	Williams, Isaac	f	1-8	1-4	2-2	0	2	2	2	5	0	- 1	0	0	11
21	Traylor, Terence	с	0-0	0-0	0-0	1	0	- 1	2	0	0	2	0	0	5
00	Vaugn, Vacha	g	1-2	1-1	0-1	0	- 1	- 1	2	3	0	- 1	0	0	13
05	Surles, Rashaan	g	2-4	0-0	0-0	1	2	3	0	4	4	4	0	- 1	17
01	Romain, Marcus		4-10	1-4	4-7	- 1	3	4	2	13	3	6	2	0	26
02	Strother, Ronald		0-0	0-0	0-0	0	0	0	0	0	0	0	0	0	1
03	Riley, Darell		1-3	0-0	5-6	0	0	0	2	7	3	4	0	0	25
15	Buggs, Hasaan		2-3	0-0	0-0	1	4	5	2	4	0	- 1	0	0	16
25	Smith, Jevon		4-11	2-4	2-2	0	1	- 1	1	12	2	0	- 1	- 1	18
32	Given, Amos		2-4	0-0	0-0	- 1	- 1	2	2	4	0	2	0	0	22
33	Watson, Jamal		4-7	0-0	0-1	3	3	6	1	8	- 1	0	- 1	0	13
	Team					1	2	3				1_			
	Totals		22-54	5-13	17-27	9	27	36	18	66	13	26	4	5	200
	FG % 1st Half: 7-23 30.4%			-31 48.			22-54		0.7%						Deadba
	FG % 1st Half: 2-8 25.0%			-5 60.			5-13		8.5%					F	leboun
	FT % 1et Holf: 12-16 75.0%		d half: 5.	.11 45	594 Gar		17-27		3 094						

### West Virginia 107 • 2-0

			Total	3-Ptr		Re	boun	ds .							
zu	Player		FG-FGA	FG-FGA	FT-FTA	Off	Def	Tot	PF	TP	Α	TO	Blk	Stl	Min
11	Adrian, Nathan	f	5-11	2-5	3-4	5	9	14	2	15	6	0	0	2	29
23	Ahmad, Esa	f	4-11	0-2	2-2	2	3	5	2	10	3	3	0	1	19
45	Macon, Elijah	f	2-3	0-0	2-2	1	0	- 1	3	6	- 1	- 1	0	0	11
02	Carter, Jevon	9	4-11	2-6	0-0	0	- 1	- 1	2	10	8	0	- 1	4	29
12	Phillip, Tarik	9	4-4	1-1	0-2	1	4	5	3	9	3	- 1	0	- 1	21
00	Myers, Teyvon		4-7	2-3	2-2	1	3	4		12	- 1	0	0	- 1	16
03	Bolden, James		2-4	1-3	0-0	0	3	3	0	5	- 1	- 1	0	0	9
13	Long, James		0-3	0-2	0-0	0	0	0		0	0	0	0	2	7
14	Harler, Chase		1-1	0-0	1-2	0	0	0	0	3	- 1	- 1	0	- 1	5
15	West, Lamont		4-7	0-2	4-4	0	- 1	- 1	3	12	2	0	0	- 1	9
20	Watkins, Brandon		4-9	0-0	0-0	3	4	7	1	8	0	0	2	2	13
21	Routt, Logan		0-0	0-0	0-0	0	0	0		0	0	0	0	0	3
25	Bender, Maciej		3-4	1-1	2-4	1	0	- 1	2	9	- 1	0	0	0	10
50	Konate, Sagaba		4-8	0-0	0-0	2	3	5	0	8	2	3	3	- 1	19
_	Team					2	0	2						_	
	Totals		41-83	9-25	16-22	18	31	49	23	107	29	10	6	16	200
	FG % 1st Half: 24-49	49.0% 2	nd half: 17	r-34 50.	0% Ga	me:	41-83	4	9.4%						Deadbal
3	FG % 1st Half: 7-17			2-8 25.			9-25		6.0%					R	ebound
	FT % 1st Half: 9-10	90.0% 2	nd half: 7	-12 58	3% Ga	me'	16-22	7	2.7%						3

Officials: Doug Sirmons, Byron Jarrett, Chance Moore Technical fouls: Mississippi Valley State-None. West Virginia-Non

Score by periods	1st	2nd	Total
Mississippi Valley State	28	38	66
West Virginia	64	43	107

Largest lead - MVSU by 1 1st-19:27, WVU by 46 2nd-14:21. MVSU led for 00:38. WVU led for 38:58. Game was tied for 00:

### Recan

Nathan Adrian scored 15 points and grabbed 14 rebounds to lead 19th-ranked West Virginia to a 107-66 victory over Mississippi Valley State at the WVU Coliseum.

The Delta Devils led briefly, 3-2, on an Isaac Williams 3, but the Mountaineers had this one in hand by the 15-minute mark of the first half, leading 21-7.

"I thought we came out and played with a lot of energy and played pretty well early and in the second half we decided we were done for the day," said West Virginia coach Bob Huggins.

At halftime, the margin swelled to 64:28 and for a while it looked like West Virginia might challenge the Coliseum record for points scored, that coming against Alaska-Fairbanks on November 25, 1994 when the Mountaineers put 132 on the Nanocks, but WVU hit a lull at the six-minute mark and remained stuck on 96 points for more than three

"I understand it's hard to play when you're up by 40 at halftime or whatever it was, but all we talked about at halftime was get better," said Huggins. "And we talked about was where they were entering the ball, how they were entering the ball, how we can do a better job, can we work on this in the second half? But we didn't."

Teyvon Myers eventually scored the team's 100th point with 2:22 left.

Huggins once again substituted liberally, particularly in the second half and usually following mistakes, with all 13 players dressed getting significant minutes

In the season-opening blowout win against Mount St. Mary's, 11 different players got into the scoring column. This time, it was 12, with WVU also getting double-digit efforts from Myers and Lamont West (12 each) and 10 from Esa Ahmad and Jevon Carter.

"I know I'm playing a lot of people and I'm playing a lot of combinations and our deal was we are going to play more people than anybody else and be fresher than everybody else and we gave up nine layups and a tip-in in the second half," noted Huggins. 'That's uncalled for and it didn't happen in the first half when we were chasing them down."

Mississippi Valley State committed 26 turnovers which translated into 34 points for the Mountaineers.

An announced crowd of 7,807 attended the game.

### Notebook

 The Mountaineers had 64 points at halftime, five points shy of the school record for first half points set against Alaska-Fairbanks in

### Game #3

No. 19/19 West Virginia 100, New Hampshire 41 Nov. 20, 2016 • WVU Coliseum Morgantown, W.Va. • NIT Season Tip-Off

New Hampshire 41 • 2-2

1				Total	3-Ptr		Re	boun	ds							
L	su.	Player		FG-FGA	FG-FGA	FT-FTA	Off	Def	Tot	PF	TP	Α	TO	Blk	Sti	Mi
П	12	Iba Camara	f	5-12	0-0	0-1	1	11	12	2	10	- 1	7	2	1	3
	21	Tanner Leissner	f	2-8	0-2	4-4	2	9	11	3	8	- 1	- 1	0	2	39
	00	Jaleen Smith	g	0-3	0-1	0-0	0	2	2	5	0	4	5	0	0	2
ш	05	Daniel Dion	g	3-8	2-7	2-3	0	- 1	- 1	3	10	- 1	5	0	- 1	41
1	11	Jordan Reed	g	1-2	1-2	0-0	0	0	0	1	3	0	2	0	0	13
ш	04	Keon Burns		0-3	0-3	0-0	0	0	0	1	0	- 1	4	0	0	15
1	10	John Ogwuche		1-1	0-0	2-2	2	2	4	0	4	0	0	0	0	14
ш	14	Kijana Love		2-5	1-3	0-0	0	0	0	3	5	0	8	0	0	13
	22	David Watkins		0-4	0-3	1-2	0	2	2	0	1	0	2	0	0	9
П		Team					3	- 1	4							
-		Totals		14-46	4-21	9-12	8	28	36	18	41	8	34	2	4	20
ı		FG % 1st Half: 7-22			-24 29.		me:	14-46		0.4%						Deadb
ı		FG % 1st Half: 2-10			-11 18.			4-21		9.0%					R	lebour
1		FT % 1st Half: 4-4	100.0% 2	nd half: 5	5-8 62.	5% Ga	me:	9-12	7	5.0%						- 1

West Virginia 100 • 3-0

		Total	3-Ptr		Re	boun	ds							
	Player	FG-FGA	FG-FGA	FT-FTA	Off	Def	Tot	PF	TP	Α	TO	Blk	StI	Min
1	Adrian, Nathan f	5-13	2-5	0-0	5	2	7	0	12	4	0	0	0	26
2	3 Ahmad, Esa f	4-8	1-4	5-7	3	5	8	1	14	2	- 1	0	2	25
5	<ul> <li>Konate, Sagaba</li> </ul>	1-2	0-0	0-2	1	- 1	2	2	2	0	0	- 1	3	16
0	2 Carter, Jevon g	5-10	2-6	0-0	0	3	3	1	12	3	3	- 1	5	29
- 1	2 Phillip, Tarik g	3-6	0-2	4-6	0	5	5	1	10	4	- 1	0	2	27
0	o Myers, Teyvon	5-8	1-2	0-1	0	3	3	1	11	2	- 1	0	- 1	16
0	Bolden, James	2-3	2-3	0-0	0	0	0	0	6	2	- 1	0	0	7
1	3 Long, James	2-3	2-2	0-0	0	0	0	0	6	2	- 1	0	3	8
- 1	4 Harler, Chase	3-5	3-5	0-0	0	- 1	- 1	3	9	2	- 1	0	2	14
1	5 West, Lamont	5-8	2-3	1-2	0	2	2	1	13	3	0	0	- 1	18
2	Routt, Logan	1-1	0-0	0-0	1	- 1	2	2	2	0	0	- 1	0	4
2	5 Bender, Maciej	1-1	0-0	1-2	0	- 1	- 1	4	3	0	- 1	- 1	0	10
	Team				0	2	2				- 1			
	Totals	37-68	15-32	11-20	10	26	36	16	100	24	11	4	19	200
	3FG % 1st Half: 5-13 38.5% 2r	d half: 10	9-36 52.i 9-19 52.i -12 50.i	5% Ga	me:	37-68 15-32 11-20	4	4.4% 6.9% 5.0%						Deadba tebound 2

Officials: Bert Smith, Gary Maxwell, Kevin Mathis Technical fouls: New Hampshire-None. West Virginia-None

uttendance: 8842 Smith (UNH) fouled out with 7:39 remaining in the game.

	Score by periods	1st	2nd	Total
ı	New Hampshire	20	21	41
L	West Virginia	46	54	100

ast FG - UNH 2nd-00:00, WVU 2nd-00:49. argest lead - UNH by 3 1st-18:08, WVU by 63 2nd-00:49. NH led for 01:09. WVU led for 36:54. Game was tied for 01:42.



### Recap

Bob Huggins said after the first two games that he wanted a full 40 minutes from his 19th-ranked WVU men's basketball team.

He got it against New Hampshire.

West Virginia smothered the Wildcats with a suffocating full-court press and some accurate 3-point shooting to roll to a 100-41 victory at the WVU Coliseum in the opening game of the NIT Season Tip-Off in front of 8.842.

"I thought our rotations were really good, it's a hard matchup for them - they're a half-court team that likes to run a lot of sets and Bill (Herrion) does a great job of coaching them," said West Virginia coach Bob Huggins, now six wins shy of becoming just the ninth coach in NCAA Division I history to achieve 800 career victories. "That pressure keeps mounting and mounting and mounting and I like what we did today."

West Virginia (3-0) used a 24-4 run early in the first half to build an insurmountable 46-20 halftime lead. In the second half, the Mountaineers kept their foot on the pedal as Huggins used every player he had available.

Six different players reached double figures, led by sophomore forward Esa Ahmad's career-high-tying 14 points.

"We've been on him pretty good kind of revving the motor up a little more and I thought he played a lot harder today," said Huggins. "When he's running the floor and getting a full head of steam he's probably going to finish it over most people."

Freshman forward Lamont West contributed 13, Jevon Carter and Nathan Adrian 12 each, 11 by Teyvon Myers and 10 from Tarik Phillip.

The backups even got into the act, freshman guard Chase Harler scoring nine, backup guards James Long and Beetle Bolden contributing six each and freshman center Logan Routt recording a late tip-in basket for his first career points as a Mountaineer.

Overall, WVU's bench outscored UNH's 50-10.

The only unresolved matter was if West Virginia was going to set a school record for forced turnovers established in 2014 with 36 against VMI.

New Hampshire finished two shy of that with 34. West Virginia shot 54.4 percent overall, and 46.8 percent from 3, making 15 of 32.

### Notebook

 West Virginia scored 100 or more points in back-to-back games for the first time since the second and third games of the 1997-98

space.







No. 19/17 West Virginia 89, Illinois 57 Nov. 24, 2016 ● Barclays Center Brooklyn, N.Y. • NIT Season Tip-Off

Illinois 57 • 4-2

			Total	3-Ptr		Re	boun	ds							
20	Player		FG-FGA	FG-FGA	FT-FTA	Off	Def	Tot	PF	TP	Α	TO	Blk	StI	Min
43	Finke, Michael	f	5-10	2-4	1-2	3	- 1	4	2	13	1	3	0	1	27
22	Morgan, Maverick	С	1-3	0-0	0-0	- 1	- 1	2	2	2	0	- 1	0	0	14
01	Tate, Jaylon	g	1-5	0-0	1-2	2	4	6	2	3	4	3	0	0	23
13	Abrams, Tracy	g	2-6	0-2	0-0	0	- 1	- 1	3	4	- 1	- 1	0	0	23
21	Hill, Malcolm	g	2-8	1-5	2-4	2	2	4	2	7	0	3	0	0	28
00	Williams, D.J.		0-6	0-1	0-0	- 1	- 1	2	2	0	- 1	- 1	0	0	14
03	Lucas, Te'Jon		1-1	0-0	2-3	0	- 1	- 1	2	4	- 1	3	0	- 1	16
05	Coleman-Lands, Jalen		1-5	0-3	0-1	0	2	2	4	2	2	2	- 1	0	18
12	Black, Leron		2-4	0-0	2-2	2	7	9	4	6	0	3	0	0	16
23	Jordan, Aaron		1-2	1-2	1-2	0	0	0	0	4	0	0	0	0	5
33	Thorne Jr., Mike		6-6	0-0	0-1	3	4	7	1	12	0	0	0	0	16
	Team					2	0	2				4			
	Totals		22-56	4-17	9-17	16	24	40	24	57	10	24	1	2	200
	FG % 1st Half: 11-25 44.0% FG % 1st Half: 3-10 30.0%			I-31 35.1 I-7 14.1			22-56 4-17		9.3% 3.5%						Deadball tebounds
	FT % 1st Half: 4-8 50.0%	20	nd half: 5	5-9 55 (	8% Ga	ne'	9-17	5	2 9%						1

### West Virginia 89 • 4-0

			TOTAL	3-FU		_ rte	DUUII	us .							
20	Player		FG-FGA	FG-FGA	FT-FTA	Off	Def	Tot	PF	TP	Α	TO	Blk	Stl	Min
11	Adrian, Nathan	f	4-7	0-0	5-8	2	6	8	2	13	3	0	0	- 1	22
23	Ahmad, Esa	f	3-6	0-0	3-7	3	2	5	1	9	2	0	0	0	20
45	Macon, Elijah	f	3-4	0-0	3-3	4	2	6	0	9	0	0	0	0	12
02	Carter, Jevon	g	4-8	2-5	0-0	0	6	6	1	10	5	2	0	6	28
12	Phillip, Tarik	g	3-9	0-2	1-2	0	2	2	2	7	0	0	0	2	23
00	Myers, Teyvon		3-9	0-0	2-4	2	0	2	2	8	- 1	0	0	- 1	20
03	Bolden, James		1-3	1-3	0-0	0	1	- 1	1	3	0	0	0	0	5
04	Miles Jr., Daxter		3-6	2-5	0-0	0	0	0	4	8	2	0	0	3	17
13	Long, James		0-0	0-0	0-0	0	0	0	0	0	0	- 1	0	0	5
14	Harler, Chase		0-2	0-0	0-0	0	- 1	- 1	2	0	0	0	0	- 1	6
15	West, Lamont		2-5	1-4	2-2	1	1	2	3	7	- 1	- 1	- 1	0	9
20	Watkins, Brandon		3-3	0-0	0-0	0	2	2	0	6	- 1	0	- 1	- 1	13
21	Routt, Logan		0-0	0-0	0-0	0	0	0	0	0	0	- 1	0	0	3
25	Bender, Maciej		2-4	0-0	0-0	3	- 1	4	0	4	0	0	0	0	8
50	Konate, Sagaba		2-6	0-0	1-4	4	0	4	1	5	0	- 1	- 1	0	9
	Team					0	- 1	- 1							
	Totals		33-72	6-19	17-30	19	25	44	19	89	15	6	3	15	200
	FG % 1st Half: 18-39 FG % 1st Half: 3-11			-33 45.1 -8 37.1			33-72 6-19		5.8% 1.6%						Deadball tebounds
	FT % 1st Half: 9-14			-16 50.			17-30		6.7%						9

ials: Pat Driscoll, Brian O'Connell, Lamar Simpson nnical fouls: Illinois-Abrams, Tracy, West Virginia-None.

Attendance: 2451 2016 NIT Season Tip-Off - Game 2

Illinois 29 28		
	Points Paint T/O	Chan
West Virginia 48 41 8	39 ILL 30 1 WVU 52 34	14 21

### Recap

It was a "Press Virginia" infomercial for West Virginia during the NIT Season Tip-Off at the Barclays Center in Brooklyn, New York.

The 19th-ranked Mountaineers smothered Illinois with their suffocating full-court pressure defense to run away with an 89-57 victory.

"It feels good to win any time," said West Virginia coach Bob Huggins of the victory, WVU's first at Barclays Center following two losses here.

Nathan Adrian hit his season average with 13 points and Jevon Carter contributed 10 in a well-balanced WVU attack that saw nine different players score at least six points.

All 11 players who got into the game for West Virginia in the first half scored as it built a 19-point halftime lead. After a Mayerick Morgan follow-up basket gave Illinois a 9-7 lead, West Virginia scored the next eight points and the used an 18-2 run to build a 25-11 lead.

Daxter Miles Jr., making his first appearance of the season, knocked down back-to-back 3s, and Brandon Watkins came off the bench to score a couple of close ones to key the run.

Miles played 17 minutes coming off the bench and finished with 8 points and two assists.

West Virginia's lead swelled to 18 on two Lamont West free throws, but a six-minute dry spell allowed the Illini to make it a single-digit game with 4:50 left in the half when Michael Finke got his 3 to go down

Miles ended the drought with a driving layup, and then WVU turned up its defensive pressure to get another quick basket on a breakaway dunk by freshman Maciej Bender.

Watkins hit a short jumper, Ahmad got another basket on a follow and West finished a strong first half by following Myers' miss just ahead of the buzzer.

It took Illinois four minutes to score to begin the second half and by that time West Virginia's lead was 31.

West Virginia's biggest lead was 39 points following a Bender follow-up basket with 4:42.

The Mountaineers finished the game shooting 45.8 percent and if not for missed free throws, the margin could have been far worse. WVU was just 17 of 30 from the charity stripe.

Illinois committed 24 turnovers and handled the basketball today like it was on fire, the Mountaineers scoring 34 points off those turnovers

### Notebook

- West Virginia and Illinois met for the first time in 50 years.
- WVU picked up its first victory in the Bardays Center.

### Game #5

Temple 81, No. 19/17 West Virginia 77 Nov. 25, 2016 • Barclays Center Brooklyn, N.Y. • NIT Season Tip-Off

### Temple 81 • 4-2

			Total	3-Ptr		Re	boun	ds							
22	Player		FG-FGA	FG-FGA	FT-FTA	Off	Def	Tot	PF	TP	A	TO	Blk	Stl	Min
00	Enechionyia, Obi	f	8-13	5-7	1-2	1	11	12	3	22	2	2	5	1	38
10	Williams, Mark	f	2-6	0-0	2-2	2	- 1	3	4	6	0	0	0	0	18
02	Moore II, Alani	9	4-10	2-5	8-8	1	2	3	0	18	3	3	- 1	2	37
03	Alston Jr., Shizz	g	2-6	0-1	4-4	0	3	3	4	8	6	2	2	3	31
04	Dingle, Daniel	9	5-9	3-5	2-4	1	4	5	3	15	3	8	- 1	- 1	37
13	Rose, Quinton		4-8	0-1	4-4	0	0	0	2	12	2	4	- 1	0	26
24	Aflakpui, Ernest		0-0	0-0	0-0	2	2	4	0	0	0	0	0	0	13
	Team					3	0	3							
	Totals		25-52	10-19	21-24	10	23	33	16	81	16	19	10	7	200
	FG % 1st Half: 16-29			-23 39.			25-52		8.1%						Deadball
	FG % 1st Half: 6-9			-10 40.			10-19		2.6%					F	tebounds
	FT % 1st Half: 7-8	87.5% 2	nd half: 14	4-16 87.	5% Ga	me:	21-24	8	7.5%						2

			Total	3-Ptr		Re	boun	ds							
22	Player		FG-FGA	FG-FGA	FT-FTA	Off	Def	Tot	PF	TP	A	TO	Blk	Stl	Min
11	Adrian, Nathan	f	4-13	1-6	4-6	5	2	7	4	13	4	3	0	2	32
23	Ahmad, Esa	f	8-13	1-2	2-4	3	3	6	4	19	3	2	1	- 1	30
45	Macon, Elijah	f	1-3	0-0	2-2	0	3	3	0	4	1	- 1	0	- 1	12
02	Carter, Jevon	g	2-7	2-4	0-0	1	3	4	4	6	2	2	0	2	24
12	Phillip, Tarik	g	4-9	2-3	3-4	2	- 1	3	2	13	1	0	0	0	29
00	Myers, Teyvon		7-11	1-1	0-0	1	0	- 1	3	15	0	3	0	0	22
04	Miles Jr., Daxter		1-4	1-3	0-1	-1	- 1	2	2	3	3	- 1	0	-1	20
15	West, Lamont		0-3	0-1	0-0	1	0	- 1	1	0	0	0	0	0	6
20	Watkins, Brandon		2-4	0-0	0-1	-1	2	3	0	4	0	- 1	0	- 1	22
50	Konate, Sagaba		0-0	0-0	0-0	0	0	0	2	0	0	- 1	0	0	3
	Team					5	3	8	1			2			
	Totals		29-67	8-20	11-18	20	18	38	23	77	14	16	1	8	200
31	FG % 1st Half: 3-11	27.3% 21	nd half: 5	i-36 52.i i-9 55.i -15 60.i	6% Ga	me:	29-67 8-20 11-18	4	3.3% 0.0% 1.1%						Neadball ebounds 2

Officials: Ed Corbett, Pat Driscoll, Lamar Simpson Fechnical fouls: Temple-None. West Virginia-TEAM.

Fechnical Issues. Source stitlendance: 3713 1916 NIT Season Tip-Off Championship Game 1916 NIT Season Tip-Off Most Outstanding Pla All-Tournament Team: Malcolm Hill (UI), Dwayn

Score by periods	1st	2nd	Tota
Temple	45	36	81
Mars Mariala	25	E2	77



West Virginia nearly overcame a 20-point first half deficit, but the Mountaineers couldn't make the critical plays down the stretch to pull out the victory.

Temple got late free throws free throws from Alani Moore III and Obi Enechionya to hold off 19th-ranked WVU 81-77 to win the NIT Season Tip-Off played at Bardays Center in Brooklyn, New York.

It looked like the Owls might run away and hide with this one, Enechionya scoring 18 of his game-high 22 points in the first half as Temple built a 45-25 halftime lead. But West Virginia (4-1) came out with much more energy at the start of the second half, trimmed Temple's lead to eight, 60-52 with 11:51 to go, and then to three, 60-57, on an Esa

Another 3, this one by Daxter Miles Jr. from NBA range, pulled WVU to within two, 62-60, and Teyvon Myers tied the game at 62 on a driving layup

Tarik Phillip gave West Virginia its first lead of the second half, 65-64, hitting the first of two free throws and Ahmad gave West Virginia a brief three-point advantage with a basket in close.

After Enechionya answered with a 3 - his first field goal of the second half - the Mountaineers turned the ball over on back-to-back possessions leading to four straight Temple free throws.

Quinton Rose and Myers traded field goals and then Daniel Dingle's layup gave Temple a four-point lead with 3:09 to go. Ahmad scored inside and was fouled on the play but he couldn't complete the traditional three-point play.

After Dingle got one of two to go down, Myers scored again to make it a one-point game. Here, Temple called timeout and Enenchionya got a good look from the left elbow, but his shot came up

Ahmad was unable to grab the rebound, Miles Jr. fouled Moore near midcourt and he knocked down both free throws with 14.1 seconds left.

Huggins used his final timeout between Moore's free throw attempts to draw up a last-second play, but the best West Virginia could get to try and tie the game was a heavily contested step-in shot by Myers that was blocked from the wing.

Enenchionya was fouled on the rebound and made the game's final point with 0.7 seconds remaining.

Temple won the game at the free throw line (21 of 24) and from behind the 3-point arc (10 of 19).

### Notebook

WVU and Temple, former members of the Atlantic 10 Conference. met for the first time since the 1998 NCAA Tournament.

### Game #6

No. 25/19 West Virginia 108, Manhattan 61 Nov. 28, 2016 • WVU Coliseum

Morgantown, W.Va. • NIT Season Tip-Off

### Manhattan 61 • 2-4

			IUtai	3-FU		KAI	DUUIII	15							
22	Player		FG-FGA	FG-FGA	FT-FTA	Off	Def	Tot	PF	TP	Α	TO	Blk	Stl	Mir
04	Waterman, Zane	f	2-4	2-3	2-2	0	5	5	2	8	1	11	0	1	19
15	Ismail, Ahmed	c	2-2	0-0	0-0	1	2	3	4	4	1	- 1	0	0	12
03	Turner, Zavier	g	1-3	1-1	2-2	0	2	2	2	5	3	8	- 1	0	16
11	Walker Jr., Aaron	g	1-3	0-1	0-0	0	1	- 1	5	2	0	4	0	0	16
22	Capuano, Thomas	9	2-10	1-6	2-2	0	1	- 1	- 1	7	3	2	0	0	25
00	Council, Na'Quan		3-10	0-5	3-4	1	1	2	1	9	0	- 1	0	4	16
01	Ojo, Ak		0-1	0-0	0-0	1	1	2	2	0	0	0	2	0	7
05	Wilson, Tyler		0-3	0-1	1-2	0	2	2	3	1	2	4	0	0	23
12	Peart, Zavier		5-6	0-0	1-3	5	2	7	4	11	0	- 1	2	0	19
14	Crawford, Calvin		1-2	0-1	0-0	0	1	- 1	3	2	0	3	0	0	14
35	Ehrnvall, Oliver		1-3	1-3	0-0	3	0	3	1	3	0	2	0	0	11
52	Usilo, Samson		4-10	1-1	0-4	3	4	7	2	9	0	2	- 1	0	22
	Team					4	1	5				- 1			
	Totals		22-57	6-22	11-19	18	23	41	30	61	10	40	6	5	200
	FG % 1st Half: 9-21	42.9% 2r	nd half: 13	-36 36.	1% Ga	me: 2	22-57	3	8.6%						Deadb
	3FG % 1st Half: 2-5			17 23.			6-22		7.3%					R	ebour
	FT % 1st Half: 7-9	77.8% 2r	nd half: 4-	10 40.0	0% Ga	me: 1	11-19	5	7.9%						4

### West Virginia 108 • 5-1

		Total	3-Ptr		Rei	ooun	ds							
22	Player	FG-FGA	FG-FGA	FT-FTA	Off	Def	Tot	PF	TP	Α	TO	Blk	Stl	Min
11	Adrian, Nathan	5-11	0-1	5-5	5	2	7	0	15	5	0	0	2	23
23	Ahmad, Esa	7-7	1-1	4-6	0	0	0	0	19	2	2	- 1	5	18
45	Macon, Elijah	1-1	0-0	1-2	0	0	0	3	3	1	0	0	- 1	6
02	Carter, Jevon	1-7	1-4	3-4	1	3	4	1	6	4	0	- 1	- 1	20
12	Phillip, Tarik	1-4	1-3	0-0	0	2	2	0	3	2	- 1	0	2	15
00	Myers, Teyvon	1-2	1-1	3-4	1	2	3	0	6	2	- 1	0	0	12
03	Bolden, James	2-3	0-1	1-2	2	2	4	1	5	0	3	0	2	11
04	Miles Jr., Daxter	4-6	1-1	2-2	1	2	3	0	11	2	- 1	0	2	16
13	Long, James	3-4	2-3	2-3	0	0	0	1	10	1	0	0	- 1	8
14	Harler, Chase	1-4	1-2	0-1	0	1	- 1	0	3	2	0	0	0	12
15	West, Lamont	0-4	0-1	6-8	0	1	- 1	1	6	0	0	0	0	17
20	Watkins, Brandon	3-6	0-0	1-2	2	1	3	3	7	1	- 1	- 1	2	13
21	Routt, Logan	1-2	0-0	1-2	2	1	3	2	3	0	- 1	0	0	5
25	Bender, Maciej	2-5	0-0	0-0	1	0	- 1	1	4	2	0	0	0	11
50	Konate, Sagaba	3-8	0-0	1-2	1	3	4	4	7	0	- 1	2	0	13
	Team				3	1	4							
	Totals	35-74	8-18	30-43	19	21	40	17	108	24	11	5	18	200

FG % 1st Half: 21-43 48.8% 2nd half: 14-31 45.2% Game: 35-74 47.3% 3FG % 1st Half: 5-9 55.6% 2nd half: 3-9 33.3% Game: 8-18 44.4% FT % 1st Half: 13-20 65.0% 2nd half: 17-23 73.9% Game: 30-43 69.8%

d out with 12:45 remaining in the game

### Recap

Esa Ahmad made all seven of his field goal attempts to lead 25th-ranked West Virginia with 19 points as the Mountaineers cruised to a 108-61 victory over Manhattan at the WVU Coliseum.

An announced crowd of 8,190 got to see coach Bob Huggins' entire roster for a good portion of the second half after West Virginia built a 60-27 halftime lead.

"I thought we played pretty hard and we took better care of the ball for the most part," said Huggins.

The Mountaineer defense forced Manhattan into committing a record 40 turnovers, the Jaspers spreading their miscues across the

Nathan Adrian scored 15 points, Daxter Miles Jr. contributed 11 and James Long came off the bench to score 10 in just eight minutes of

"James Long he's given so much to our program," said Huggins. "He gets other guys in the gym and he's got such a great work ethic so it was great to be able to get him in a little bit in the first half and play as much as he did in the second half"

All 15 players who got into the game scored and 62 of the team's 108 points came from the bench.

Ahmad, coming off a 19-point performance to Temple, continued his strong play. He has made 15 of his last 20 field goal attempts in career-high-duplicating performances.

"He gets better all the time, we've just got pushing up those expectations and try to keep that motor running that way all the time," said Huggins. "We all know he's a talented guy and I really think he's got a great advantage in this league being a 6-foot-7 three-man because there aren't very many of them."

WVU shot 47.3 percent for the game and also hit 30 of 43 from the free throw line for 69.8 percent, an improvement over the 60.5 percent the team was shooting coming into tonight's game.

Manhattan got 11 points from Xavier Peart.

- WVU's 40 forced turnovers were the most by any Division I team since 2007.
- The previous school record for turnovers in a game was set by VMI with 36 in 2014.
- WVU had 60 or more points in the first half for the 12th time in school history. It is the first time WVU has scored 60 or more points in the first half in two games in the same season.
- Manhattan is now 0-3 in the WVU Coliseum.







### No. 25/19 West Virginia 66, No. 6/6 Virginia 57 Dec. 3, 2016 ● John Paul Jones Arena

Charlottesville, Va.

### West Virginia 66 • 6-1

			Total	3-Ptr		Ret	ooun	ds							
22	Player		FG-FGA	FG-FGA	FT-FTA	Off	Def	Tot	PF	TP	Α	то	Blk	Sti	Min
11	Adrian, Nathan	f	3-7	0-4	4-4	2	3	5	1	10	4	0	0	2	33
23	Ahmad, Esa	f	2-7	1-2	4-4	3	4	7	3	9	0	3	0	- 1	34
45	Macon, Elijah	f	1-2	0-0	0-0	1	0	- 1	- 1	2	0	0	0	0	15
02	Carter, Jevon	g	3-9	0-4	5-5	0	2	2	3	11	5	2	- 1	3	35
04	Miles Jr., Daxter	g	3-3	1-1	0-0	0	1	- 1	2	7	0	- 1	0	0	11
00	Myers, Teyvon		2-8	0-0	2-2	0	0	0	0	6	2	2	0	- 1	20
12	Phillip, Tarik		3-7	0-1	1-4	1	1	2	3	7	2	0	0	1	23
15	West, Lamont		3-4	2-3	0-0	0	2	2	0	8	0	0	0	0	9
20	Watkins, Brandon		3-4	0-0	0-0	0	3	3	2	6	0	0	0	2	19
50	Konate, Sagaba		0-0	0-0	0-0	0	1	1	1	0	0	0	0	0	1
	Team					1	3	4							
	Totals		23-51	4-15	16-19	8	20	28	16	66	13	8	1	10	200
3	FG % 1st Half: 1-8 1	2.5% 2r	d half: 3	-21 57. -7 42. -18 83.	9% Gar	me:	3-51 4-15 6-19	2	5.1% 6.7% 4.2%						Deadball debounds 2.1

Vir	ginia 57 • 7-1															
				Total	3-Ptr		Re	boun	ds							
22	Player			FG-FGA	FG-FGA	FT-FTA	Off	Def	Tot	PF	TP	A	TO	Blk	Sti	Min
21	Wilkins, Isaiah		f	3-5	1-1	0-2	2	6	8	0	7	- 1	2	1	0	26
33	Salt, Jack		С	2-2	0-0	2-3	- 1	2	3	2	6	- 1	0	- 1	0	19
00	Hall, Devon		g	2-3	0-0	0-0	0	- 1	- 1	5	4	2	2	0	0	21
32	Perrantes, London		g	2-10	1-7	1-1	- 1	3	4	2	6	7	3	- 1	0	37
51	Thompson, Darius		g	5-10	3-6	1-2	0	- 1	- 1	2	14	- 1	3	0	2	32
04	Shayok, Marial			3-8	0-1	3-4	2	2	4	1	9	0	2	0	1	18
05	Guy, Kyle			3-4	1-2	0-0	0	2	2	2	7	0	- 1	0	0	9
11	Jerome, Ty			1-3	0-2	0-0	0	0	0	1	2	0	0	0	0	10
25	Diakite, Mamadi			1-2	0-0	0-1	- 1	2	3	- 1	2	- 1	0	0	- 1	17
31	Reuter, Jarred			0-1	0-0	0-0	0	0	0	1	0	0	- 1	0	0	11
	Team						0	2	2							
	Totals			22-48	6-19	7-13	7	21	28	17	57	13	14	3	4	200
3	FG % 1st Half: 9-21 FG % 1st Half: 2-6 FT % 1st Half: 5-10	42.9% 33.3% 50.0%	2r	d half: 4	3-27 48. -13 30. 3-3 66	8% Gai	me:	22-48 6-19 7-13	3	5.8% 1.6% 3.8%						Deadball Rebounds 4

icials: Roger Ayers, James Breeding, Doug Sirmons chnical fouls: West Virginia-None. Virginia-None.

iles Jr. ejected at 2:42 (I) Flagrant 2 Foul

Score by periods	1st	2nd	Total
West Virginia	24	42	66
Virginia	25	32	57

Last FG - WVU 2nd-00:31, VA 2nd-00:08. Largest lead - WVU by 9 2nd-00:15, VA by 11 1st-12:07. WVU led for 08:04. VA led for 27:56. Game was tied for 04:00

Points W/U	In Paint 26	Off T/O 18	2nd Chance 8	Fast Break 4	Bench 27
VA	14	5	7	4	20
	Ser	re fied -	5 times		

### Recap

West Virginia used a 7-0 run late in the game to upset sixth-ranked Virginia, 66-57, at John Paul Jones Arena in Charlottesville, Virginia.

The win snapped Virginia's 24-game home winning streak, the sixth-longest home winning streak in the country.

WVU turned the ball over just eight times to Virginia's 14.

WVU used the 3-ball to beat Virginia - a big one coming from Esa Ahmad with 1:30 remaining to give West Virginia a 58-55 lead. Prior to that, freshman forward Lamont West hit two big 3s, the second coming with 4:36 left to give the Mountaineers a 52-49 lead.

Following Ahmad's 3 from the corner, Tarik Phillip made a driving layup to put West Virginia ahead by five, 60-55.

Jevon Carter then blocked London Perrantes' 3-point try at the other end, Nathan Adrian grabbed the rebound and he was fouled by Devon Hall with 27 seconds left and Adrian made both free throws. On the next trip down the floor, Perrantes couldn't get another 3 to go down, Ahmad grabbed the rebound, was fouled by Hall, and hit two more free throws to make it a three-possession game with 15 seconds left.

Virginia (7-1) had an 11-point lead midway through the first half, 17-6, before West Virginia began finding some openings in Virginia's Pack Line defense.

A traditional three-point play from Carter reduced Virginia's lead to six, and then three straight baskets from Brandon Watkins, Daxter Miles Jr. and Ahmad pulled WVU to within one, 23-22.

A flagrant foul 2 called on Miles, causing him to be ejected from the game with 2:42 left in the first half, momentarily slowed the Mountaineers' momentum, but Teyvon Myers came in and responded with a short jumper to give WVU its first lead of the game, 24-23, with 27 seconds left in the half.

West Virginia shot 45.1 percent from the floor and made 16 of 19 from the free throw line in the victory. Virginia came into the game ranked No. 1 in the country in scoring defense giving up an average of just 44.1 points per game.

### Notebook

- It was West Virginia's first victory over a ranked non-conference opponent since beating No. 8 Maryland, 69-59, in a 2015 NCAA Tournament game played in Columbus, Ohio, and the first regular-season non-conference road victory against a ranked team since beating 15th-ranked Ohio State, 76-48, in Columbus on December 27, 2008
- It was also the first true non-conference road win over a top 10-ranked team since the Mountaineers defeated fifth-ranked Kentucky, 77-70, on December 20, 1957 - 59 years ago.
- WVU played in Charlottesvile for the first time since 1975.

### Game #8

No. 15/16 West Virginia 90, Western Carolina 37

Dec. 7, 2016 • Charleston Civic Center

### Charleston, W.Va. Western Carolina 37 • 3-6

			Total	3-Ptr		Re	boun	ds							
au	Player	F	G-FGA	FG-FGA	FT-FTA	Off	Def	Tot	PF	TP	Α	TO	Blk	Stl	Min
12		Т	2-6	0-1	0-0	6	4	10	5	4	1	- 4	- 1	0	24
41	Brooks, Chrlendez		1-1	0-0	0-0	0	0	0	3	2	0	3	- 1	- 1	16
01	Pughsley, Elijah	1	0-5	0-4	0-0	0	- 1	1	3	0	2	5	0	0	22
11	Mutombo, Haboubacar	1	2-9	0-2	2-2	1	- 1	2	3	6	0	2	0	2	22
13	Parks, Deriece		1-6	1-5	0-0	0	2		2		- 1	7	0	1	23
00	Smith, Maurice	ш	0-2	0-0	0-0	0	0	0	- 1	0	0	- 1	0	0	6
03	McMillan, Jason		0-1	0-1	0-0	0	0	0	0	0	0	2	0	0	9
21	Rhoades, Kyle	ш	1-1	0-0	2-2	0	2	2	0	4	0	0	0	0	5
22	Deloach, Jesse		0-0	0-0	0-0	0	- 1	- 1	2	0	2	- 1	0	0	5
24	Williams, Ashley	ш	0-3	0-0	1-2	- 1	0	- 1	0	- 1	- 1	- 1	0	0	7
32	Fuller, Devonte		1-2	1-1	2-2	0	0	0	- 1	5	2	2	0	0	13
33	Steger, Onno	ш	2-8	2-4	0-2	1	5	3 6	2	6	- 1	2	0	- 1	18
35	Olcay, Yalim		0-2	0-0	0-0	1	5	6	2		0	2	0	0	14
44	Sledd, Adam	ш	3-4	0-0	0-0	1	- 1	2	- 1	6	0	2	0	0	16
	Team					3	3	6							
	Totals	Т	13-50	4-18	7-10	14	22	36	25	37	10	34	2	5	200
	3FG % 1st Half: 2-12 16.7% 2	nd	half: 2	25 32 -6 33 10 70	3% Ga	me: me: me:	13-50 4-18 7-10	2	6.0% 2.2% 0.0%						Deadball debounds 2,1

			Total	. 3-Ptr		Reb	ound								
as .	Player		FG-FGA	FG-FGA	FT-FTA	Off	Def	Tot	PF	TP	Α	TO	Blk	StI	Min
11	Adrian, Nathan	f	1-3	0-1	0-0	1	0	1	2	2	4	1	0	1	17
23	Ahmad, Esa	f	4-9	0-0	6-8	6	2	8	1	14	3	- 1	- 1	- 1	19
45	Macon, Elijah	f	3-4	0-0	3-5	1	2	3	- 1	9	0	- 1	0	0	13
02	Carter, Jevon	g	5-9	1-4	2-2	0	1	1	- 1	13	2	5	0	6	19
34	Miles Jr., Daxter	g	2-4	2-4	1-2	0	2	2	- 1	7	3	0	- 1	1	16
00	Myers, Teyvon		3-4	2-3	2-2	0	1	1	- 1	10	- 1	2	0	3	14
33	Bolden, James		2-5	1-4	0-0	0	0	0	0	5	- 1	0	0	0	10
12	Phillip, Tarik		3-5	2-3	0-0	0	3	3	0	8	5	- 1	0	5	17
13	Long, James		0-3	0-3	0-0	0	0	0	2	0	0	0	0	1	12
14	Harler, Chase		0-1	0-1	1-2	1	0	1	2	- 1	0	0	0	0	10
15	West, Lamont		2-5	0-3	3-4	1	2	3	- 1	7	2	0	- 1	1	17
20	Watkins, Brandon		2-3	0-0	0-0	0	3	3	- 1	4	- 1	0	- 1	0	9
21	Routt, Logan		0-0	0-0	0-0	- 1	- 1	2	0	0	- 1	0	0	0	
25	Bender, Maciej		1-1	0-0	3-4	0	1	1	0	5	- 1	- 1	0	0	9
50	Konate, Sagaba		2-5	0-0	1-2	0	4	4	0	5	0	- 1	4	2	13
	Team					2	1	3							
	Totals		30-61	8-26	22-31	13	23	36	13	90	24	13	8	21	200
	FG % 1st Half: 17-33 51.5%	2n	d half: 13	-28 46.4	1% Gar	me: 3	0-61	4	9.2%						eadba
3	FG % 1st Half: 7-14 50.0%	2n	d half: 1-	-12 8.3	3% Gar	me: 8	3-26	3	0.8%					R	ebound
	FT % 1st Half: 5-7 71.4%	2n	d half: 17	-24 70.1	3% Gar	mer 2	2-31	7	1.0%						4.1

als: Tom O'Neill, Antinio Petty, Jeb Hartness nical fouls: Western Carolina-Parks, Deriece. West Virginia-None dance: 8384

Attendance: 8384 Flagrant 1 foul called on Deriece Parks (WCU) Gosselin (WCU) fouled out with 11:45 remaining in the game.

e by periods	1st	2nd	Total		In	Off	21
tern Carolina	12	25	37	Points	Paint	T/O	Cha
t Virginia	46	44	90	WCU	18	0	- 1
				WVU	30	37	- 1
G - WCU 2nd-01:39, WVL	U 2nd-02:08.				Sco	ore tied -	0 tim
et lead - WCLI None WVI	I by 60 2nd-08:2	23			Les	ed chanc	sed - C

### Recap

Western Carolina, without starting point guard Devin Peterson, was swarmed by 15th-ranked West Virginia in Charleston, the Mountaineers cruising to a 90-37 victory.

Esa Ahmad led four double-figure scorers with 14 points. Jevon Carter contributed 13, Elijah Macon had a season-high 11 and Teyvon Myers scored 10 for the Mountaineers

A crowd of 8,384 watched West Virginia score the first seven points and limit the Catamounts to only two field goals during the game's first 10 minutes to build a 25-point lead.

The margin swelled to 28, then 31, and finally 34 at halftime on two 3s by Teyvon Myers and another 3 by Daxter Miles Jr. ahead of the horn.

Eleven different players got into the game and the Mountaineers made half their 3-point field goal attempts (7 of 14) in the first half. Thirteen different players scored.

The West Virginia reserves played a good portion of the second half.

"I think the biggest thing that came out of the second half is we played a lot of guys a lot of minutes," said Huggins. "You get a guy like Magic (Maciej Bender). He plays nine minutes and we needed to play him some minutes. Sags (Sagaba Knonate) gets 13. We have six freshmen so if we're planning on playing those guys then we need to try and get them ready and that's the only way we can get them ready.

"It's just hard when you have five of them out there because you can't run anything," added Huggins.

Western Carolina shot just 26 percent from the field, turned the ball over 34 times and didn't have a player score more than six points.

"It's hard for them just because we don't let people run offense," said Huggins. "We make people play. (Western Carolina coach) Larry Hunter is a good coach and he runs really good sets, we just let people get into it. I think everybody gets to the point where they see other people turn it and you want to take care of the ball. The best thing to do is throw it backwards and it's hard to run offense when you're constantly throwing the ball backwards."

### Notebook

- The last time the leading scorer from an opposing team had six points or less was by Maryland on Dec. 14, 1946.
- The last WVU opponent to score 37 or less points in a game was The Citadel on Dec. 20, 2006. WVU won that game 63:36.
- WVU finished with a 37-0 advantage on points off turnovers.
- The Mountaineers are now 66-20 in the Charleston Civic Center and 74-22 all-time in games played in Charleston.

### Game #9

No. 15/16 West Virginia 90, VMI 55

Dec. 10, 2016 • WVU Coliseum Morgantown, W.Va.

### VMI 55 • 1-7

20	Player		FG-FGA	FG-FGA	FT-FTA	Off	Def	Tot	PF	TP	Α	TO	Blk	StI	Min
05	Fred Iruafemi	f	2-3	0-0	0-0	2	0	2	5	4	2	2	2	0	19
15	Trey Chapman	f	3-11	0-2	1-3	2	- 1	3	3	7	0	2	- 1	0	29
01	Keith Smith	g	1-4	1-2	2-2	0	2	2	5	5	5	3	0	- 1	30
03	Adrian Rich	g	1-7	0-2	0-0	0	1	- 1	3	2	2	3	0	0	24
35	Julian Eleby	9	3-7	3-7	0-2	2	3	5	1	9	0	- 1	0	2	20
00	Austin Vereen		1-3	1-3	0-0	0	3	3	1	3	0	0	- 1	0	10
02	Garrett Gilkeson		0-3	0-2	0-0	0	2	2	3	0	- 1	4	1	- 1	16
04	Chuchu Enechionyia		0-0	0-0	1-2	1	- 1	2	3	1	- 1	- 1	0	0	5
21	Armani Branch		0-1	0-1	0-0	0	- 1	- 1	0	0	0	2	0	0	5
22	QJ Peterson		5-10	3-6	4-6	2	- 1	3	4	17	- 1	3	0	- 1	24
24	Will Miller		2-3	0-0	1-1	2	0	2	3	5	2	- 1	- 1	- 1	14
25	Tyler Creammer		1-2	0-0	0-0	0	0	0	1	2	0	0	0	0	4
	Team					2	- 1	3							
	Totals		19-54	8-25	9-16	13	16	29	32	55	14	22	6	6	200
	FG % 1st Half: 10-28 3	5.7% 2r	nd half: 9	-26 34.	6% Ga	me:	19-54	3	5.2%						Deadbal
				-10 40.			8-25		2.0%					R	ebound
	FT % 1st Half: 1-5 2	0.0% 2r	nd half: 8	-11 72.	7% Ga	me:	9-16	5	6.3%						3

We	est Virginia 90 • 8-1														
			Total	3-Ptr		Reb	oun	ds							
20	Player		FG-FGA	FG-FGA	FT-FTA	Off	Def	Tot	PF	TP	Α	TO	Blk	StI	Min
11	Adrian, Nathan	f	1-6	0-2	0-0	3	3	6	1	2	3	- 1	0	1	26
23	Ahmad, Esa	f	3-11	1-2	5-8	3	4	7	2	12	1	- 1	0	- 1	19
45	Macon, Elijah	f	3-6	0-0	2-4	3	3	6	2	8	- 1	- 1	0	0	17
02	Carter, Jevon	g	1-2	0-0	2-2	2	2	4	2	4	7	0	- 1	2	27
04	Miles Jr., Daxter	g	6-9	5-6	3-6	1	- 1	2	2	20	3	2	0	0	19
00	Myers, Teyvon		2-6	0-1	5-6	0	0	0	3	9	- 1	2	- 1	- 1	16
03	Bolden, James		3-5	3-5	0-2	1	- 1	2	1	9	0	0	0	- 1	13
12	Phillip, Tarik		2-4	0-1	1-2	1	2	3	2	5	3	3	0	3	20
13	Long, James		0-0	0-0	0-0	0	- 1	- 1	0	0	0	0	0	0	3
14	Harler, Chase		0-1	0-0	0-0	0	0	0	0	0	0	0	0	0	3
15	West, Lamont		2-4	1-2	2-2	1	0	- 1	1	7	0	0	0	- 1	9
20	Watkins, Brandon		3-5	0-0	5-7	5	5	10	1	11	0	0	2	0	17
21	Routt, Logan		0-0	0-0	0-0	0	0	0	0	0	0	0	0	0	- 1
25	Bender, Maciej		0-0	0-0	1-2	0	1	- 1	1	1	0	0	0	0	4
50	Konate, Sagaba		1-2	0-0	0-1	1	- 1	2	1	2	0	2	2	0	6
	Team					2	2	4	1						
	Totals		27-61	10-19	26-42	23	26	49	20	90	19	12	6	10	200
3	FG % 1st Half: 14-31 FG % 1st Half: 6-9 FT % 1st Half: 4-10	66.7% 21	nd half: 4	3-30 43. -10 40.	0% Ga	me: 1	7-61 0-19	5	4.3% 2.6%						Deadball tebounds

Attendance: 9023 Iruafemi (VMI) fouled out with 6:34 remaining in the gam Smith (VMI) fouled out with 3:34 remaining in the game.

Score by VMI West Vir

riods	1st	2nd	Total		In	Off	2nd	Fast	
	25	30	55	Points VMI	Paint	T/O	Chance	Break	-
ginia	38	52	90	WVU	18 26	27	9 34	0	

Last FG - VMI 2nd-00:45, WVU 2nd-01:06. Largest lead - VMI None, WVU by 38 2nd-03:16. VMI led for 00:00. WVU led for 39:15. Game was

### Recap

West Virginia's full-court pressure defense eventually wore down VMI and the 15th-ranked Mountaineers cruised to their eighth victory of the season, 90-55, at the WVU Coliseum.

The win against 1-7 VMI was never in doubt, but the Keydets did hang around longer than most people expected.

VMI trailed by just five, 22-17 with 7:36 remaining in the first half and then by six with 4:34 left. Then, early in the second half the Keydets got a conventional three-point play from Will Miller to pull within 12.

The Mountaineers (8-1) were slow dosing out on defense, allowing VMI to convert eight 3s, permitted the much smaller Keydets to grab 13 offensive rebounds, missed several layups and was just 26 of 42 from the free throw line.

But eventually, the constant pressure got to VMI as West Virginia's lead swelled to 20 at the 10-minute mark, and then to 30 with 6:34 to

WVU's biggest lead was 38 with 3:16 remaining.

Guard Daxter Miles Jr. made 5 of 6 from 3 and finished with a game-high 20 points. The junior became the first Mountaineer player to edipse the 20-point barrier in 2016-17.

Esa Ahmad recovered from a poor first half to finish with12, and senior forward Brandon Watkins came off the bench to give the Mountaineers a big boost with 11 points and 10 rebounds in just 17 minutes of action. That was his second career double-double.

Those three players combined to score 21 points, grab 18 rebounds and block four shots.

Freshman guard James "Beetle" Bolden finished with 9 points on three 3s, getting some extended work with the ones, including a second

West Virginia once again dominated all of the specialty statistics, including a 27-3 advantage in points off of turnovers, a 34-9 edge in second-chance points and a 44-28 advantage in points off the bench.

Twelve different Mountaineer players got into the scoring column. Q.J. Peterson led VMI with 17 points.

The Keydets turned the ball over 22 times.

### Notebook

- WVU and VMI met for the 50th time in school history. WVU leads the all-time series 45-5.
- West Virginia improved to 21-1 all-time against VMI in games played in Morgantown.









No. 12/13 West Virginia 112, UMKC 67 Dec. 17, 2016 • WVU Coliseum Morgantown, W.Va.

UMKC 67 • 7-6

			Total	3-Ptr		Reh	oun	ds							
nn	Player			FG-FGA	FT-FTA	Off			PF	TP	Α	то	Blk	StI	Min
03	Steward, Kyle	f	4-5	1-2	0-0	0	2	2	0	9	1	- 1	0	0	18
54	Tillman, Darnell	С	3-3	0-0	0-0	3	5	8	2	6	0	0	0	0	19
02	Ross, Isaiah	g	4-12	4-11	0-0	0	0	0	2	12	2	3	0	2	22
04	Boyd, LaVell	g	5-11	3-8	1-2	1	3	4	3	14	3	7	0	1	29
10	Robinson, Broderick	g	1-4	1-2	1-3	0	2	2	1	4	3	2	0	0	23
00	Bishop, Xavier		3-4	0-0	6-7	0	3	3	- 1	12	4	5	0	1	26
01	King, Dashawn		0-0	0-0	0-0	0	2	2	5	0	0	4	0	0	5
06	Giles, Jordan		0-1	0-0	0-0	- 1	1	2	1	0	0	- 1	0	0	10
11	Leach, Grant		1-2	0-1	0-0	0	0	0	2	2	0	0	0	0	8
22	Clark, Duane		0-2	0-0	0-2	- 1	0	- 1	3	0	2	- 1	0	0	18
25	Newbill, Broderick		3-5	0-1	0-0	- 1	1	2	4	6	0	2	- 1	- 1	11
30	Leek, Aleer		1-2	0-1	0-0	- 1	2	3	0	2	0	- 1	0	0	9
32	Ross, Broderick		0-3	0-2	0-0	0	0	0	0	0	0	0	0	0	2
	Team					2	4	6							
	Totals		25-54	9-28	8-14	10	25	35	24	67	15	27	1	5	200
													Deadball tebounds		

### West Virginia 112 • 9-1

pp	Player		FG-FGA	FG-FGA	FT-FTA	Off	Def	Tot	PF	TP	Α	TO	Blk	Stl	Min
11	Adrian, Nathan	f	5-10	1-5	2-3	2	1	3	- 1	13	2	- 1	- 1	- 1	25
23	Ahmad, Esa	f	5-8	0-1	2-2	1	2	3	0	12	0	- 1	- 1	2	20
45	Macon, Elijah	f	3-6	0-0	2-5	4	3	7	0	8	0	0	0	0	15
02	Carter, Jevon	g	3-7	2-5	2-2	0	3	3	1	10	6	2	0	3	22
04	Miles Jr., Daxter	g	5-11	2-6	0-1	1	0	- 1	2	12	3	0	0	4	18
00	Myers, Teyvon		4-6	1-1	1-1	0	2	2	3	10	1	0	0	0	19
03	Bolden, James		1-2	0-1	0-0	0	0	0	4	2	0	0	0	- 1	13
12	Phillip, Tarik		2-6	1-4	0-0	1	2	3	0	5	5	0	0	3	19
13	Long, James		2-3	2-2	0-0	0	0	0	0	6	0	0	0	0	8
14	Harler, Chase		2-4	0-1	0-0	0	0	0	0	4	2	0	0	1	5
15	West, Lamont		3-6	2-5	2-4	2	3	5	3	10	0	2	- 1	- 1	12
20	Watkins, Brandon		4-4	0-0	4-5	2	0	2	- 1	12	0	- 1	0	0	10
21	Routt, Logan		1-1	0-0	2-2	3	0	3	0	4	0	0	2	0	3
25	Bender, Maciej		0-2	0-1	0-0	0	4	4	0	0	0	0	0	0	5
50	Konate, Sagaba		1-1	0-0	2-2	0	- 1	- 1	2	4	2	0	0	0	6
	Team					2	_ 1	3							
	Totals		41-77	11-32	19-27	18	22	40	17	112	21	7	5	16	200
3	FG % 1st Half: 22-40 FG % 1st Half: 7-18 FT % 1st Half: 5-8	38.9% 21	nd half: 4	1-37 51. -14 28. 1-19 73.	6% Ga	me:	41-77 11-32 19-27	3	3.2% 4.4% 0.4%						Deadball Rebounds 1

Officials: Duke Edsall, Jeff Malham, Jon Stigliano echnical fouls: UMKC-None. West Virginia-None attendance: 8800

rang (omito) routed out with	10.00 101110111	y	no game.
Score by periods			Total
10.000	0.4	40	67

Points	In Paint	Off T/O	2nd Chance	Fast Break	Bench
UMKC	20	15	10	4	22
WVU	54	38	22	6	57
	e	ve tied -	26000		

West Virginia's Bob Huggins became just the 10th coach in NCAA Division I history to win his 800th career win against UMKC, 112-67.

Huggins now joins a college basketball who's who of coaches that includes Mike Krzyzewski, Bob Knight, Jim Boeheim, Dean Smith, Adolph Rupp, Jim Calhoun, Jim Phelan, Eddie Sutton and Rollie Massimino,

Now he is one of them and he got there by winning at places such as Walsh College, Akron, Cincinnati, Kansas State and now West Virginia not exactly the blue bloods of college basketball.

Afterward, West Virginia University conducted an on-court celebration of Huggins' 35-year coaching career involving WVU director of athletics Shane Lyons, Huggins' family and his current and former players

Also, special video messages from former players, assistant coaches. rival coaches, celebrities, national media members and his family played on the video board during the ceremony.

As for the game, the Mountaineers used a 24-0 run early in the first half to take control of the contest. The lead was 32 at halftime and eventually swelled to 43 points at the conclusion of the game with mostly third-stringers on the floor.

The way the players Huggins had in the game then consisting mostly of freshmen demonstrates why he has won so many games in what will one day lead to his induction into the Naismith Hall of Fame.

With the Mountaineers leading by 40 points, freshman guard Beetle Bolden hustled for a loose basketball that was rolling toward midcourt, dove for it and deflected the ball in Chase Harler's direction.

Harler grabbed the basketball and set sail to the rim for a breakaway dunk. Those among the 8,800 that were left in the arena stood up and applauded the fantastic hustle play.

Seven different players reached double figures, led by Nathan Adrian's 13 points.

The Mountaineers shot 53.2 percent from the floor (41 of 77) and forced UMKC into committing 27 turnovers.

UMKC guard LaVell Boyd led all scorers with 14 points.

### Notebook

- UMKC was the 171st different team to play a game against WVU in the Coliseum (non-exhibition).
- WVU is now 135-36 against teams making their first appearance in
- WVU is now 2-0 against teams from the Western Athletic Conference (WAC). The other WAC team WVU faced was New Mexico State in 2007 in Newark, New Jersey.

### Game #11

No. 11/12 West Virginia 84, Radford 57 Dec. 20, 2016 • WVU Coliseum Morgantown, W.Va.

### Radford 57 • 4-7

			Total 3-Ptr Rebounds													
	20	Player		FG-FGA	FG-FGA	FT-FTA	Off	Def	Tot	PF	TP	Α	TO	Blk	StI	Min
Ι.	24	Polite Jr., Ed	f	2-5	0-1	1-3	3	2	5	3	5	4	6	0	2	26
П	32	Phillips, Randy	c	2-2	0-0	0-2	- 1	5	6	3	4	0	5	0	2	24
-11	03	Bradford, Christian	g	0-3	0-1	5-5	- 1	2	3	3	5	4	3	0	- 1	30
Ш	05	Hicks, Donald	g	2-5	0-1	2-5	- 1	0	- 1	3	6	0	5	0	- 1	24
- [	14	Cousin, Justin	g	4-7	4-6	0-0	0	0	0	0	12	0	4	0	0	23
Ш	10	Tanner, Caleb		3-9	2-5	2-2	0	2	2	2	10	0	- 1	0	0	20
- [	15	Holland, Devonnte		0-3	0-0	1-4	0	- 1	- 1	2	1	0	- 1	0	0	10
Ш	20	Rodriguez, Brian		0-1	0-1	0-0	0	0	0	0	0	0	0	0	0	1
- [	22	Christy, Sterling		1-3	1-2	0-0	3	7	10	1	3	2	- 1	0	0	17
Ш	25	Lutete, Christian		3-5	1-2	0-0	- 1	- 1	2	2	7	0	3	0	0	18
- [	45	Bolstad, Darius		0-3	0-0	4-4	- 1	2	3	4	4	0	0	- 1	0	7
П.		Team					4	3	7							
- [ ]		Totals		17-46	8-19	15-25	15	25	40	23	57	10	29	1	6	200
	31	FG % 1st Half: 8-22 FG % 1st Half: 4-10 FT % 1st Half: 2-5	40.0% 2n	d half: 4	24 37. 1-9 44. 1-20 65.	4% Gar	ne:	17-46 8-19 15-25	43	7.0% 2.1% 0.0%						Deadball tebounds 4

### West Virginia 84 • 10-1

			Total	3-Ptr		Rei	boun	ds .							
20	Player		FG-FGA	FG-FGA	FT-FTA	Off	Def	Tot	PF	TP	A	TO	Blk	StI	Min
11	Adrian, Nathan	f	4-8	1-2	0-1	4	2	6	1	9	2	3	0	- 1	24
23	Ahmad, Esa	f	6-8	1-2	4-8	2	2	4	3	17	- 1	0	0	0	24
45	Macon, Elijah	f	1-7	0-0	0-0	1	0	- 1	3	2	0	0	0	- 1	11
02	Carter, Jevon	g	5-5	1-1	4-6	0	4	4	1	15	5	- 1	0	3	30
04	Miles Jr., Daxter	g	3-7	0-2	2-4	2	0	2	1	8	0	- 1	0	2	18
00	Myers, Teyvon		1-4	0-0	0-0	1	0	- 1	1	2	0	- 1	0	- 1	7
03	Bolden, James		0-3	0-1	0-0	1	- 1	2	2	0	0	0	- 1	0	11
12	Phillip, Tarik		5-7	2-3	1-2	0	4	4	0	13	5	2	0	2	19
13	Long, James		0-1	0-1	0-0	1	0	- 1	0	0	0	0	0	0	9
14	Harler, Chase		1-3	0-1	0-0	0	0	0	0	2	0	0	0	0	9
15	West, Lamont		1-2	0-0	0-1	1	0	- 1	1	2	- 1	0	- 1	0	5
20	Watkins, Brandon		3-4	0-0	1-3	2	3	5	3	7	0	- 1	- 1	- 1	11
21	Routt, Logan		0-0	0-0	1-2	0	- 1	- 1	0	1	0	0	0	0	2
25	Bender, Maciej		1-4	0-1	1-2	2	2	4	1	3	0	0	2	0	12
50	Konate, Sagaba		1-2	0-0	1-2	0	0	0	1	3	0	- 1	- 1	0	8
	Team					0	- 1	- 1							
	Totals		32-65	5-14	15-31	17	20	37	18	84	14	10	6	11	200
3	FG % 1st Half: 3-5 6	0.0% 2n	nd half: 2	2-31 38. 2-9 22. -14 35.	2% Ga	me:	32-65 5-14 15-31	3	9.2% 5.7% 8.4%						Deadball tebounds 7

Officials: Kelly Self, Michael Stephens, Roger Ayers

Score by periods	1st	2nd	Total		In	Off	2nd	Fast	
Radford	22	35	57	Points RAD	Paint	T/O 10	Chance 15	Break	Ben 25
West Virginia	53	31	84	WVU	40	41	13	6	33

Esa Ahmad scored 17 points in 24 minutes of action to power 11th-ranked West Virginia to an 84-57 victory over Radford at the WVU

West Virginia (10-1) used a 23-0 run to build a 32 point first-half lead, the Highlanders nearly having more turnovers than points scored (22 points to 21 turnovers) at the break.

WVU shot 58.8 percent from the floor, including 60 percent from 3 in the first half, but those numbers fell off considerably in the second half as Huggins continued to use different players.

"The guys that we started, I thought they went out and were walking around so I took them out and put some other guys in and they weren't a whole lot better," said Huggins. "The game has a way of getting even with you when you approach it the wrong way. We went on that big run and we thought the game was over and kind of quit playing.

Radford (4-7) actually outscored West Virginia in the second half, 35-31, grabbed two more rebounds than the much taller Mountaineers, led by Sterling Christy's game-high 10 boards, and overall the Highlanders had a 40-37 edge on the glass for the game.

"I don't know if it was effort or a lack of focus," said Huggins. "We boxed out and stood and then went and got it. We made an effort to block out sometimes."

West Virginia's big advantages were in points in the paint (46-8) and points off of turnovers (41-10). Bench scoring, which has been a staple all season for the Mountaineers, was just plus-eight (33-25).

Jevon Carter contributed 15 and Tarik Phillip led the reserves with

Overall, West Virginia shot 49.2 percent from the floor but just 48.4 percent from the free throw line.

"When you miss free throws, when you fumble the ball - which we fumbled countless balls, when you miss layups you're not ready to play,"

Radford was worse, hitting just 42.1 percent of its free throw tries. Justin Cousin scored 12 and Caleb Tanner scored 10 for Radford, which is coached by Mike Jones, who spent one year on John Beilein's WVU coaching staff in 2003.

An announced crowd of 8,311 watched the game.

West Virginia improved to 6-0 all-time against Radford. Five of those meetings have come in Morgantown.

### **Game #12**

No. 11/12 West Virginia 92, Northern Kentucky 61 Dec. 23, 2016 • WVU Coliseum Morgantown, W.Va.

## Northern Kentucky 61 • 9-4

			Total	3-Ptr		Rei	boun	ds							
pp	Player		FG-FGA	FG-FGA	FT-FTA	Off	Def	Tot	PF	TP	A	TO	Blk	Stl	Mir
01	Garnett, Jordan	f	4-8	0-1	1-2	4	3	7	3	9	1	4	0	0	26
23	Williams, Carson	f	4-8	0-0	4-6	2	4	6	1	12	1	2	0	0	31
34	McDonald, Drew	c	0-4	0-2	0-0	3	2	5	2	0	0	7	1	0	20
25	Murray, Cole	g	2-5	1-4	0-0	0	0	0	5	5	1	0	0	1	19
30	Holland II, Lavone	g	3-8	1-5	3-3	0	2	2	- 1	10	0	3	0	- 1	31
02	Maxwell, Brandon		0-1	0-1	0-0	0	0	0	0	0	0	- 1	0	0	6
03	Spellman, Blake		0-0	0-0	0-0	0	- 1	- 1	0	0	0	- 1	0	- 1	6
04	Garrett, Jeff		3-6	0-0	1-5	0	6	6	3	7	0	2	0	0	18
10	Cobbs, Tre		0-1	0-0	3-4	0	0	0	2	3	0	- 1	0	0	1
11	Faulkner, Mason		0-1	0-1	5-6	0	5	5	5	5	1	- 1	0	0	16
13	Gillis, Brennan		3-5	0-1	4-6	2	2	- 4	3	10	0	3	0	0	22
32	Walton, Dantez		0-1	0-1	0-0	0	0	0	2	0	0	0	0	0	4
	Team					2	- 1	3	1						
	Totals		19-48	2-16	21-32	13	26	39	28	61	4	25	1	3	20
	FG % 1st Half: 11-25	44.0% 21	nd half: 8	-23 343	8% Ga	me:	19-48	3	9.6%						Deadb
	FG % 1st Half: 2-10				0% Ga		2-16		2.5%					R	ebour
	FT % 1st Half: 5-9	55.6% 21	nd half: 16	3-23 69.	6% Ga	me:	21-32	6	5.6%						4

### West Virginia 92 • 11-1

			Total	3-Ptr		Re	boun	ds							
22	Player		FG-FGA	FG-FGA	FT-FTA	Off	Def	Tot	PF	TP	Α	TO	Blk	Stl	Min
11	Adrian, Nathan	f	3-9	0-3	3-4	5	3	8	1	9	3	- 1	0	3	32
20	Watkins, Brandon	f	3-6	0-0	2-5	0	5	5	3	8	0	- 1	3	0	19
23	Ahmad, Esa	f	5-8	0-1	2-4	0	2	2	2	12	1	- 1	- 1	- 1	25
02	Carter, Jevon	9	3-6	1-3	4-7	2	5	7	3	11	4	- 1	0	4	32
04	Miles Jr., Daxter	9	3-5	1-2	2-2	1	0	- 1	4	9	0	0	0	3	18
00	Myers, Teyvon		4-8	0-1	5-5	1	0	- 1	2	13	2	0	0	1	14
03	Bolden, James		0-1	0-0	2-2	0	0	0	0	2	0	0	0	- 1	2
12	Phillip, Tarik		7-11	2-4	0-1	0	1	- 1	2	16	2	2	0	2	19
13	Long, James		0-1	0-1	0-0	0	- 1	- 1	- 1	0	0	0	0	- 1	4
14	Harler, Chase		0-0	0-0	0-0	0	0	0	0	0	0	0	0	1	3
15	West, Lamont		0-2	0-2	2-2	0	0	0	1	2	1	0	0	0	8
21	Routt, Logan		0-0	0-0	0-0	0	0	0	0	0	0	0	0	0	2
25	Bender, Maciej		0-0	0-0	1-2	0	- 1	- 1	0	1	0	0	0	0	3
45	Macon, Elijah		1-2	0-0	1-2	0	4	4	3	3	0	2	0	0	11
50	Konate, Sagaba		3-3	0-0	0-0	1	- 1	2	2	6	0	0	4	0	8
	Team					1	0	- 1							
	Totals		32-62	4-17	24-36	11	23	34	24	92	13	8	8	17	200
	FG % 1st Half: 14-33			-29 62.			32-62		1.6%						Deadball
	FG % 1st Half: 1-9 FT % 1st Half: 7-12			-8 37. -24 70.			4-17 24-36		3.5% 6.7%					F	tebounds 5

Virginia-None. Attendance: 10197 Murray (NKU) fouled out with 7:03 remaining in the game. Faulkner (NKU) fouled out with 6:02 remaining in the game. Nort Wes

ore by periods	1st	2nd	Total		In	Off	2nd	Fast	
orthern Kentucky	29	32	61	Points NKU	Paint 34	T/O	Chance	Break	Bend 25
est Virginia	36	56	92	WVU	50	31	14	10	43
rt FG - NKI I 2nd-03-11 WVI I 2nd-03	-00						4 times		

Last FG - NKU 2nd-03:11, WVU 2nd-03:00. Largest lead - NKU by 8 1st-16:37, WVU by 31 2nd-01:45.

### Recap

Tarik Phillip came off the bench to score a team-high 16 points to lead 11th-ranked West Virginia to 92-61 victory over Northern Kentucky at the WVU Coliseum.

West Virginia trailed by eight early in the game but was able to flip that around by halftime, leading by seven at the break.

"They did a good job of throwing the ball out of traps," said West Virginia coach Bob Huggins. "They probably did a best job distributing the ball out of traps than anybody's done all year. When you've got two against one you're supposed to really bother that guy but we didn't bother him much."

WVU used a 14-4 run to begin the second half to build its lead to 17, 48-31, at the first media stoppage and then got its margin to 20 points at the 10-minute mark.

Northern Kentucky (9-4) made a mini run to reduce West Virginia's lead to 15, 67-52, but senior Brandon Watkins answered with a pair of free throws to begin another 9-1 spurt to make it a 23-point contest.

Teyvon Myers added 13 off the bench and WVU got 12 from starting forward Esa Ahmad and 11 from starting guard Jevon Carter to improve

West Virginia shot 51.6 percent from the field for the game and forced 25 turnovers.

Northern Kentucky got 12 points from Carson Williams and 10 each from Lavone Holland II and Brennan Gillis.

Center Drew McDonald, the team's leading scorer averaging better than 17 points per game, failed to score.

"A hard-earned win," said Huggins. "They do a good job. They've done a great job going into places and winning. They've got nine wins." An announced crowd of 10,197 watched the game.

### Notebook

- The 31-point win was the eighth time the Mountaineers have won by 27 points or more at the WVU Coliseum so far in 2016-17.
- WVU improved to 3-0 all-time against Northern Kentucky with a 2-0 record in Morgantown.
- West Virginia is now 17-3 against current members of the Horizon









### No. 11/12 West Virginia 92, Oklahoma State 75

Dec. 30, 2016 • Gallagher-Iba Arena Stillwater. Okla.

West Virginia 92 • 12-1, 1-0 Big 12

			Total	3-Ptr		Re	boun	ds							
22	Player		FG-FGA	FG-FGA	FT-FTA	Off	Def	Tot	PF	TP	Α	TO	Blk	Stl	Min
11	Adrian, Nathan	f	2-7	0-2	5-6	6	2	8	4	9	3	2	2	0	36
20	Watkins, Brandon	f	4-6	0-0	1-2	- 1	4	5	3	9	0	2	0	0	25
23	Ahmad, Esa	f	3-3	0-0	3-4	0	4	4	3	9	0	- 1	2	2	20
02	Carter, Jevon	g	5-10	2-4	3-3	0	3	3	4	15	6	- 1	0	4	24
04	Miles Jr., Daxter	g	9-14	1-2	3-5	- 1	- 1	2	4	22	3	0	- 1	1	24
00	Myers, Teyvon		1-5	0-2	1-2	0	0	0	3	3	4	3	0	0	19
12	Phillip, Tarik		1-6	0-3	2-2	0	3	3	3	4	8	2	1	0	31
15	West, Lamont		3-3	3-3	0-0	0	2	2	2	9	0	0	0	0	8
50	Konate, Sagaba		5-6	0-0	2-2	2	- 1	3	3	12	0	- 1	0	1	13
	Team					3	0	3							
	Totals		33-60	6-16	20-26	13	20	33	29	92	24	12	6	8	200
3	FG % 1st Half: 16-31 FG % 1st Half: 3-8 FT % 1st Half: 6-9	37.5% 2	nd half: 3	7-29 58. 3-8 37. 1-17 82.	5% Gar	me:	33-60 6-16 20-26	3	5.0% 7.5% 6.9%						Deadball tebounds 2,1

0.0	anoma otato ro roo, o		,												
			Total	3-Ptr		Re	boun	ds							
22	Player		FG-FGA	FG-FGA	FT-FTA	Off	Def	Tot	PF	TP	A	TO	Blk	Stl	Min
21	Waters, Lindy	f	0-2	0-0	3-4	- 1	0	- 1	1	3	2	1	0	1	19
23	Hammonds, Leyton	f	7-12	3-7	0-0	3	4	7	2	17	0	0	0	0	32
14	N'Guessan, Lucas	С	1-1	0-0	0-0	0	- 1	- 1	3	2	0	0	0	0	5
01	Evans, Jawun	g	3-9	0-2	9-14	- 1	- 1	2	3	15	11	5	0	0	32
13	Forte, Phil	g	7-12	4-7	0-0	- 1	2	3	2	18	0	- 1	0	- 1	32
00	Averette, Brandon		0-2	0-0	0-0	0	- 1	- 1	2	0	- 1	2	0	0	13
04	Dziagwa, Thomas		0-2	0-1	0-0	0	0	0	0	0	0	- 1	0	0	3
12	McGriff, Cameron		1-1	0-0	2-3	2	- 1	3	0	4	0	2	0	0	11
24	Dillard, Davon		0-1	0-1	0-2	0	- 1	- 1	0	0	0	- 1	0	- 1	4
30	Carroll, Jeffrey		3-7	0-1	3-6	3	3	6	3	9	1	5	- 1	0	28
41	Solomon, Mitchell		2-4	0-0	3-4	- 1	2	3	4	7	0	0	2	0	21
	Team					2	2	4				- 1			
	Totals		24-53	7-19	20-33	14	18	32	20	75	15	19	3	3	200
3	FG % 1st Half: 11-27 40.7% FG % 1st Half: 2-8 25.0% FT % 1st Half: 4-7 57.1%	21	d half: 5	1-26 50. -11 45. 1-26 61.	5% Ga	me:	24-53 7-19 20-33	3	5.3% 6.8% 0.6%						Deadball tebounds 7

cials: Joe DeRosa, Don Daily, Darron George hnical fouls: West Virginia-None. Oklahoma State-None.

ore by periods	1st	2nd	Total		In	Off	2nd	Fast	
/est Virginia	41	51	92	Points WVU	Paint	T/O	Chance	Break	E
Mahoma State	28	47	75	OSU	50 30	26 13	10	14 17	ak E

### Recap

Eleventh-ranked West Virginia nearly led wire to wire in depositing Oklahoma State, 92-75, at sold-out Gallagher-Iba Arena in Stillwater, Oklahoma

It was the Big 12 opener for both teams.

With the exception Lucas N'Guessan's dunk to begin the game. Oklahoma State spent the rest of the day simply trying to get the ball in bounds and across the midcourt line against "Press Virginia," which made eight steals and forced 19 turnovers that translated into 26 points.

This game's outcome was more a matter of some stellar outside shooting from guards Daxter Miles Jr. and Jevon Carter against Oklahoma State's more highly touted backcourt of Jawun Evans and Phil

Miles' game-high 22 came on nine of 14 shooting, while Carter's 15 was the result of converting five out of 10 from the floor.

Forte led Oklahoma State with 18

Freshman forward Sagaba Konate came off the bench to contribute a season-high 12 points after taking junior Elijah Macon's spot in the rotation. Macon was a late scratch after suffering a knee injury in the win against Northern Kentucky.

Brandon Watkins earned his second straight start and contributed nine points and five rebounds.

Three other players - Nathan Adrian, Esa Ahmad and Lamont West - added nine points each as West Virginia shot a sizzling 55 percent

The Mountaineers were also fairly accurate from the free throw line, converting a better-than-usual 76.9 percent from the charity stripe.

Following a Leyton Hammonds basket that reduced West Virginia's lead to 10-7, the Miles took control of the game with three straight layups to make it 16-7. Jevon Carter was fouled by Evans attempting a 3, and his three free throws expanded West Virginia's lead to 12, 19-7.

The margin mushroomed to 16 on a Konate stuff with 2:14 remaining before the Mountaineers settled for a 13-point advantage at the break.

On three occasions, Oklahoma State reduced its deficit to eight but each time West Virginia had answers.

The big response came following two Evans free throws when West Virginia scored seven straight points to push the margin back to 15. Another 3 from West with 12:03 remaining got the margin to 18, 61-43, which is about where it remained until Miles' driving layup with 4:21 left in the game made it 82-61. West Virginia.

Some late 3s from Forte kept the margin under 20.

### Notebook

- The Mountaineers have now won five straight against the Cowboys dating back to the 2014-15 season.
- WVU has won its last four Big 12 openers, all on the road.

### **Game #14**

Texas Tech 77. No. 7/7 West Virginia 76 OT Jan. 3, 2017 ● United Supermarkets Arena Lubbock. Texas

West Virginia 76 • 12-2 (1-1 B12)

Total \_ 3-Ptr

			l otal	3-Ptr		Re	boun	ds							
pa	Player		FG-FGA	FG-FGA	FT-FTA	Off	Def	Tot	PF	TP	Α	TO	Blk	Stl	Min
11	Adrian, Nathan	f	3-8	1-4	3-4	3	3	6	3	10	3	- 1	0	1	40
20	Watkins, Brandon	f	4-4	0-0	0-0	- 1	2	3	3	8	0	2	0	0	15
23	Ahmad, Esa	f	5-7	1-1	2-5	3	3	6	4	13	- 1	- 1	- 1	2	30
02	Carter, Jevon	g	4-12	0-5	3-4	2	2	4	3	11	6	- 1	0	4	40
04	Miles Jr., Daxter	g	2-5	0-2	0-2	- 1	2	3	4	4	- 1	- 1	0	-1	31
00	Myers, Teyvon		2-8	1-2	0-0	0	0	0	0	5	3	0	0	-1	14
12	Phillip, Tarik		2-5	2-3	3-6	0	- 1	- 1	4	9	0	3	2	0	24
15	West, Lamont		3-6	2-4	2-2	-1	2	3	2	10	0	- 1	0	0	16
45	Macon, Elijah		0-0	0-0	0-0	0	- 1	- 1	- 1	0	- 1	3	0	0	4
50	Konate, Sagaba		3-4	0-0	0-1	- 1	3	4	2	6	0	0	0	0	11
	Team					0	- 1	- 1				- 1			
	Totals		28-59	7-21	13-24	12	20	32	26	76	15	14	3	9	225
	FG % 1st Half: 16-34			-21 52		1-4		25.09		Game:	28-		47.59		Deadba
	FG % 1st Half: 3-13			l-6 50.		1-2		50.09		Game:	7-2		33.39		Reboun
	FT % 1st Half: 2-4	50.0% 2r	nd half: 5	i-8 62	5% OT:	6-1:	2	50.09	6	Game:	13-	24	54.29	6	10

101	40 1601111 - 12-2 (1-1 1012	,													
			Total	3-Ptr		Re	boun	ds							
nz	Player		FG-FGA	FG-FGA	FT-FTA	Off	Def	Tot	PF	TP	Α	TO	Blk	Stl	Min
11	Smith, Zach	f	5-7	0-2	5-10	4	3	7	3	15	4	4	2	0	42
21	Livingston, Anthony	f	5-11	2-5	0-0	0	2	2	4	12	- 1	- 1	0	0	36
12	Thomas, Devon	g	2-6	0-0	1-2	0	3	3	- 1	5	3	- 1	- 1	0	40
16	Gray, Justin	g	4-4	0-0	1-2	0	- 1	- 1	5	9	0	- 1	0	0	18
12	Evans, Keenan	g	3-6	1-1	5-6	0	2	2	5	12	2	3	0	-1	20
04	Millinghaus, Shadell		2-6	1-2	1-2	0	2	2	- 1	6	- 1	- 1	0	0	19
10	Stevenson, Niem		3-8	2-2	5-6	2	6	8	1	13	4	0	- 1	0	27
15	Ross, Aaron		1-1	1-1	2-2	0	0	0	3	5	-1	0	0	0	- 11
22	Brandsma, Thomas		0-0	0-0	0-0	0	0	0	0	0	0	0	0	0	2
34	Temple, Matthew		0-0	0-0	0-0	1	0	- 1	2	0	0	- 1	0	0	10
	Team					1	2	3				_ 1			
	Totals		25-49	7-13	20-30	8	21	29	25	77	16	13	4	1	225
38	FG % 1st Half: 11-21 52.4% FG % 1st Half: 3-6 50.0% FT % 1st Half: 9-12 75.0%	2r	nd half: 2	-22 50. 9-5 40. -16 56.	0% OT:	3-6 2-2 2-2	2 1	50.09 00.09	6	Game: Game: Game:	25-4 7-1 20-1	3	51.09 53.89 66.79	6 F	Deadbal tebound 5

Officials: John Higgins, Kipp Kissinger, Jeb Hartness Technical fouls: West Virginia-None. Texas Tech-None.

Score by periods	1st	2nd	OT	Total
West Virginia	37	30	9	76
Texas Tech	34	33	10	77

### Recap

Anthony Livingston's 3-point field goal with six seconds left lifted Texas Tech to a 77-76 overtime victory over seventh-ranked West Virginia at United Supermarkets Arena in Lubbock, Texas.

West Virginia (12-2, 1-1) had trouble stopping Tech's dribble penetration and was also victimized by fouls, the Mountaineers sending the Red Raiders to the free throw line 30 times where they made 20.

Meanwhile, WVU didn't help itself when it got to the foul line, West Virginia converting just 13 out of 24 for 54.2 percent.

West Virginia's full-court pressure defense turned Tech over just 13 times - one fewer than the Mountaineers' 14 for the game.

The Red Raiders shot 51 percent from the field, including 53.8 percent from 3-point distance.

There were 21 lead changes with the game's biggest lead being seven points - that by West Virginia with 17:13 to go when Daxter Miles Jr. converted a driving layup off a feed from Nathan Adrian. But Texas Tech erased that within a span of five minutes when the Mountaineers went ice cold from the floor.

Texas Tech's scoreless spell came near the end of regulation after Justin Gray's layup with 2:20 left put the Red Raiders ahead by five.

Lamont West's two free throws reduced Tech's lead to three, and then Adrian banged in a 3 with seven seconds left to tie the game at

Shadell Millinghaus tried to win it for Tech in regulation but his 3 was off the mark just ahead of the horn.

In overtime, missed free throws by Tarik Phillip, Miles Jr., Esa Ahmad and Adrian - six in all - kept Tech in position to get the upset.

Two Jevon Carter free throws pushed West Virginia's lead to three, 70-67, but two at the other end by Aaron Ross and then a turnaround jumper by Smith gave the lead back to Texas Tech, 71-70.

Ahmad followed with his two misses at the line before Phillip was able to get two to go down with 2:15 left, putting WVU back ahead, 72-71.

Stevenson answered with a 3 - his second - to make it 74-72. Then, Adrian could only get one of two to go down from the line before Phillip followed a Devon Thomas miss with a 3 to put West Virginia ahead, 76-74, with 33 seconds remaining

The Red Raiders came down and worked to get into position for a late shot, with Livingston taking it off a feed from Stevenson.

Carter had a chance to win the game for West Virginia at the other end but he couldn't get his 3 to go down with one second left.

### Notebook

It is the first regular season win for the Red Raiders over the Mountaineers since they joined the Big 12 in 2012. Tech's only victory against West Virginia since then came in the first round of the 2013 Big 12 tournament when WVU finished 13-19.

### **Game #15**

No. 7/7 West Virginia 82. TCU 70

Jan. 7, 2017 • WVU Coliseum Moraantown, W.Va.

TCU 70 • 12-3/1-2

			Total	3-Ptr		. Re	boun	ds .							
	22	Player	FG-FGA	FG-FGA	FT-FTA	Off	Def	Tot	PF	TP	Α	TO	Blk	Stl	M
	10	Brodziansky, Vlad	5-6	0-0	4-4	4	2	6	2	14	1	0	0	0	2
ı	15	Miller, JD	0-1	0-0	0-0	0	- 1	- 1	0	0	0	- 1	0	0	
ı	00	Fisher, Jaylen	3-5	2-2	0-0	- 1	3	4	1	8	4	6	0	- 1	3
ı	25	Robinson, Alex	3-9	2-4	9-11	0	2	2	3	17	2	5	0	2	3
ı	34	Williams, Kenrich	3-14	0-4	0-1	3	4	7	2	6	- 1	- 1	0	- 1	3
ı	01	Bane, Desmond	3-7	0-2	2-3	0	4	4	2	8	- 1	0	0	0	2
ı	02	Williams, Michael	2-3	1-1	2-2	0	0	0	0	7	- 1	3	0	1	_ 1
ı	11	Parrish, Brandon	3-5	0-1	0-0	- 1	3	4	0	6	3	0	0	0	- 1
ı	32	Shepherd, Karviar	2-2	0-0	0-0	0	0	0	2	4	- 1	2	0	0	- 1
ı	33	Washburn, Chris	0-0	0-0	0-0	0	0	0	2	0	0	0	0	0	
ı		Team				2	3	5	1						
		Totals	24-52	5-14	17-21	11	22	33	15	70	14	18	0	5	20
	3	FG % 1st Half: 1-6 16.7% :	2nd half:	4-28 50. 4-8 50. 0-12 83.	0% Ga	me:	24-52 5-14 17-21	38	6.2% 5.7% 1.0%						Dead tebou

		Total	3-Ptr		Re	boun	ds .							
Player		FG-FGA	FG-FGA	FT-FTA	Off	Def	Tot	PF	TP	Α	TO	Blk	Stl	Min
Adrian, Nathan	f	1-6	0-2	2-3	3	6	9	2	4	5	1	0	2	34
Watkins, Brandon	f	4-5	0-0	0-1	- 1	0	- 1	3	8	- 1	0	2	- 1	18
Ahmad, Esa	f	7-11	0-0	2-2	2	3	5	3	16	2	2	0	2	29
Carter, Jevon	g	5-12	3-7	0-0	0	2	2	2	13	5	2	0	0	29
Miles Jr., Daxter	g	9-19	3-8	1-2	5	2	7	1	22	2	0	0	- 1	28
Myers, Teyvon		0-2	0-0	0-0	- 1	- 1	2	1	0	- 1	- 1	0	0	8
Phillip, Tarik		1-6	0-3	1-2	0	0	0	2	3	6	0	0	2	27
West, Lamont		1-4	1-3	0-0	- 1	0	- 1	2	3	0	- 1	0	0	5
Macon, Elijah		0-0	0-0	0-0	0	0	0	2	0	0	- 1	0	0	7
Konate, Sagaba		5-7	0-0	3-4	6	2	8	0	13	- 1	- 1	3	0	15
Team					- 1	2	3							
Totals		33-72	7-23	9-14	20	18	38	18	82	23	9	5	8	200
FG % 1st Half: 3-10	30.0% 2n	d half: 4	-13 30	3% Gar	ne:	7-23	3	0.4%						Deadball tebound
	Adrian, Nathan Watkins, Brandon Ahmad, Esa Carter, Jevon Miles Jr., Daxter Myers, Teyvon Phillip, Tarik West, Lamont Macon, Elijah Konate, Sagaba Team Totals FG % 1st Half: 15-34 FG % 1st Half: 3-10	Adrian, Nathan r Watkins, Brandon r Ahmad, Esa r Ahmad, Esa r Carter, Jevon g Miles Jr., Daxter Myers, Teyvon Phillip. Tarik West, Lamont Macon, Elijah Konate, Sagaba Team Totals FG % ts Hatt : 15-34 441% 2F FG % ts Hatt : 13-10 300% 27 10 300% 27	Adrian, Nathan  Watkins, Brandon I 4-6 Watkins, Brandon I 4-6 Ahmad, Esa I 7-11 Carter, Jevon g 5-12 Miles Jr., Daxter g 9-19 Myers, Teyvon 9-19 Phillip, Tarik 1-6 Wast, Lamont 1-4 Macon, Elijah 0-0 Konate, Sagaba 5-7 Team 3-7 Totals 3-3-7	Adrian, Nathan I 1-6 0-2 Walkins, Brandon I 4-6 0-0 Ahmad, Esa I 7-711 0-0 Carter, Jevon 9 5-12 3-7 Miles Jr., Daxter 9 9-19 3-2 3-7 Miles Jr., Daxter 9 0-19 0-2 0-0 Philip, Tarik 1-6 0-3 Macon, Elijah 0-0 0-2 Macon Elijah 0-0 0-7 0-7 0-7 0-7 0-7 0-7 0-7 0-7 0-7	Adrian, Nathan  Watkins, Brandon  1 4-5 0-0 0-2 2-3  Watkins, Brandon  1 4-5 0-0 0-2  Ahmad, Esa  1 7-11 0-0 2-2  Carter, Jevon  9 5-12 3-7 0-2  Omlies Jr., Daxter  9 9-19 3-8 10-2  Phillip, Tarik  1-6 0-3 1-2  West, Lamont  1-4 1-3 0-0  Macon, Elijah  0-0 0-0 0-0  Macon, Elijah  Crost Sagaba  5-7 0-0 3-4  Team  Totals  13-72 7-23 9-14  FG % tst Hait 15-34 441% 22d hait 16-38 30% 60 80	Adrian, Nathan I 1-16 0-2 2-3 3 3 Walkins, Brandon I 4-5 0-0 0-1 3 1 Ahmad, Esa I 7-111 0-0 2-2 2 2 Carter, Jevon 9 5-12 3-7 0-0 0-1 9 1 9-14	Adrian, Nathan I 1-66 0-2 2-3 3 6 6 Washins, Brandon I 4-5 0-0 0-1 1 0 Ahmad, Esa I 7-111 0-0 2-2 2-3 3 6 6 Grafer, Jevon 9 5-12 3-7 0-0 0-2 2-2 2-3 3 6 Wiles J., Daxter 9 9-19 3-8 1-2 5-2 2-7 0-0 1 1 Phillip, Tarik 1-6 0-3 1-2 0-0 0-1 1 Phillip, Tarik 1-6 0-3 1-2 0-0 0-1 1 Phillip, Tarik 1-6 0-3 1-2 0-0 0-1 0-1 0-1 0 Macon, Elijah 0-0 0-0 0-0 0-0 0-0 0-1 0-1 0-0 0-0 0-0	Adrian, Nathan    1.66   0.2   2.3   3   6   9     Watkins, Brandon   1   4.5   0.0   0.1   1   0     Ahmad, Esa   1   7.11   0.0   2.2   2   3   5     Ahmad, Esa   1   7.11   0.0   2.2   2   3   5     Carter, Jevon   9   5.12   3.7   0.0   0.2   2     Miles Jr., Daxter   9   919   3.8   1.2   5   2   7     Myers, Teyon   0.2   0.0   0.0   1   1   2     Phillip, Tarik   1.6   0.3   1.2   0.0   0     West, Lamont   1.4   1.3   0.0   1.0   1     Macon, Elijah   0.0   0.0   0.0   0.0   0     Todals   0.3   0.3   0.3   0.3     Todals   3.3-72   7.23   914   20   18   38     FG % tra Half   15-34   44   18   274   half   18-38   47.4%   Game: 7.23   3.72     Game: 7.23   3.0   2.72   1.41   4.13   3.0   3.72   4.14   3.0   3.72     Company   0.3   0.3   0.3   0.3   0.3   0.3   0.3     Company   0.3   0.3   0.3   0.3   0.3   0.3     Company   0.3   0.3   0.3   0.3   0.3     Company   0.3   0.3     C	Adrian, Nathan  Valkins, Brandon  1	Adrian, Nathan  vi 1-69  Adrian, Nathan  vi 1-71  Adrian, Nathan  vi 1-89  Adrian, Nathan  vi 1-	Adrian, Nathan I 1-66 0-2 2-3 3 6 9 2 4 5 6 Washins, Brandon I 4-6 0-0 0-1 1 0 1 3 8 1 Ahmad, Esa I 7-11 0-0 2-2 2 3 5 3 16 2 2 13 5 6 Miles Jr., Daxter 9 9-19 3-8 1-2 5 2 7 1 2 2 2 13 5 6 Miles Jr., Daxter 9 9-19 3-8 1-2 5 2 7 1 2 2 2 13 5 6 Miles Jr., Daxter 9 9-19 3-8 1-2 5 2 7 1 2 2 2 13 5 6 Miles Jr., Daxter 9 9-19 3-8 1-2 5 2 7 1 2 2 2 13 5 6 Miles Jr., Daxter 9 9-19 3-8 1-2 5 2 7 1 2 2 2 2 3 6 Miles Jr., Daxter 9 9-19 3-8 1-2 2 5 2 7 1 2 2 2 2 3 6 Miles Jr., Daxter 9 9-19 3-8 1-2 2 5 2 7 1 2 2 2 2 3 6 Miles Jr., Daxter 9 9-19 3-8 1-2 2 5 7 1 2 2 2 2 3 6 Miles Jr., Daxter 9 9-19 3-8 1-2 2 5 7 1 2 2 2 3 6 Miles Jr., Daxter 9 9-19 3-8 1-2 2 5 7 1 2 2 2 3 6 Miles Jr., Daxter 9 9-19 3-8 1-2 3 6 Miles Jr., Daxter 9 9-19 3-8 1-2 3 6 Miles Jr., Daxter 9 9-19 3-1 2 3 6 Miles Jr., Daxter 9 9-19 3-1 2 3 6 Miles Jr., Daxter 9 9-19 3-1 2 3 6 Miles Jr., Daxter 9 9-19 3-1 2 3 6 Miles Jr., Daxter 9 9-19 3-1 2 3 6 Miles Jr., Daxter 9 9-19 3-1 2 3 6 Miles Jr., Daxter 9 9-19 3-1 2 3 6 Miles Jr., Daxter 9 9-19 3-1 2 3 6 Miles Jr., Daxter 9 9-19 3-1 2 3 6 Miles Jr., Daxter 9 9-19 3-1 2 3 6 Miles Jr., Daxter 9 9-19 3-1 2 3 6 Miles Jr., Daxter 9 9-19 3-1 2 3 6 Miles Jr., Daxter 9 9-19	Adrian, Nathan	Adrian, Nathan	Adrian, Nathan I 1-16

Officials: Ray Natili, Rick Crawford, Marques Pettigrew Technical fouls: TCU-TEAM. West Virginia-None. Attendance: 12568

Score by periods	1st	2nd	Total		In	Off	2nd	Fast	
TCU	28	42	70	Points	Paint	T/O	Chance	Break	Be
West Virginia	39	43	82	TCU WVU	40 44	28	18 19	6	- 3

Last FG - TCU OT-00:01, WVU OT-00:07. Largest lead - TCU None, WVU by 15 2nd-02:15.

### Recap

Daxter Miles Jr. scored 22 points and Jevon Carter banged in three critical 3s during a key stretch late in the second half to lead seventhranked West Virginia to an 82-70 victory over TCU inside the WVU

In a battle of two 12-2 teams both looking to go 2-1 in Big 12 play. the game boiled down to the final 9:47 when West Virginia outscored the Horned Frogs 25-13.

TCU, which trailed by as many as 13 points in the first half, and then again by 11 with 13:12 remaining, used a 15-4 run to tie the game at 57 following a Desmond Bane layup with 9:47 to go. But Miles answered with a layup and Sagaba Konate followed with

a traditional three-point play when he was fouled by Vlad Brodziansky while scoring near the basket. Konate's free throw pushed West Virginia's advantage to 62-57.

Then three minutes later, Carter took control of the game with the Mountaineers leading by just four.

Following a missed jumper by TCU's Alex Robinson, Carter came down on the other end and drilled a 3 from the top of the key. The next time down the floor, following a basket by Bane, Carter drained another. This one put WVU ahead by eight, 71-63.

His third came with 2:52 left to put the Mountaineers ahead by nine, 74-65. Konate followed with another lay in and then a steal by Nathan Adrian led to Miles' 3 from the corner to make it a 15-point game with two minutes to go.

West Virginia (13-2, 2-1) used an 18-9 run over the remaining six minutes by holding the Horned Frogs to just three field goals during that stretch of time.

Overall, TCU committed 18 miscues leading to 28 West Virginia points - a deciding factor in the game.

Esa Ahmad added 16 points on seven-of-11 shooting, while Carter and Konate contributed 13 points each. For Konate, who also grabbed eight rebounds coming off the bench, it was a season high in scoring for him.

Adrian, despite scoring just four points, was also a big contributor in the victory by grabbing a game-high nine rebounds, handing out five assists and making two steals. He played a team-high 34 minutes.

Robinson led TCU with 17 points on three-of-nine shooting. Brodziansky added 14 on five-of-six shooting.

Overall, the Horned Frogs made 46.2 percent from the floor and were 17-of-21 from the free throw line - attempting seven more free throws and making eight more than the Mountaineers (nine-of-14).

An announced crowd of 12,568 watched the game.

### Notebook

WVU improved to 10-0 all-time against TCU, including a 5-0 record against the Horned Frogs in Morgantown.







### No. 10/9 West Virginia 89, No. 1/1 Baylor 68

Jan. 10, 2017 • WVU Coliseum Morgantown, W.Va.

Baylor 68 • 15-1/3-1

	,		Total	3-Ptr		D.	boun	de							
22	Player		FG-FGA	FG-FGA	FT-FTA	Off	Def	Tot	PF	TP	A	TO	Blk	Stl	Min
00	Lual-Acuil Jr., Jo	f	4-5	0-0	2-5	4	8	12	1	10	0	4	0	0	28
06	Motley, Johnathan	f	3-10	0-0	2-4	3	2	5	3	8	2	3	3	0	26
20	Lecomte, Manu	9	2-6	1-4	2-2	0	4	4	3	7	2	5	- 1	1	29
24	Wainright, Ishmail	g	3-5	0-2	0-1	2	3	5	4	6	3	6	0	2	27
25	Freeman, Al	g	3-9	1-4	3-3	0	0	0	2	10	- 1	2	0	0	19
01	Mitchell, Wendell		3-7	1-3	0-0	0	- 1	- 1	2	7	- 1	3	0	1	18
03	Lindsey, Jake		2-5	0-0	0-0	- 1	- 1	2	3	4	3	3	0	2	27
21	Omot, Nuni		1-3	1-1	0-0	0	0	0	0	3	0	0	0	0	10
22	McClure, King		0-1	0-0	1-2	0	0	0	- 1	- 1	0	0	0	0	2
30	Davis, Jonathan		1-1	0-0	0-0	- 1	0	1	0	2	0	0	0	0	1
31	Maston, Terry		3-4	0-0	4-6	2	- 1	3	2	10	0	3	0	0	13
	Team					4	4	8							
	Totals		25-56	4-14	14-23	17	24	41	21	68	12	29	4	6	200
3FG % 1st Half: 2-7 28.6% 2nd half: 2-7 28.6% Game: 4-14 28.6% Rebou									Deadball Rebounds						
	ET 9/ 1ot Holf: C 11	E4 E9/ 2	ad half: 0	12 66	79/ Co	mo:	14 22		0.007						4.2

			Total	3-Ptr		Rel	boun	ds .							
22	Player		FG-FGA	FG-FGA	FT-FTA	Off	Def	Tot	PF	TP	Α	TO	Blk	Stl	Min
11	Adrian, Nathan	f	7-10	2-4	6-9	- 1	5	6	3	22	2	3	0	3	30
20	Watkins, Brandon	f	5-6	0-0	1-2	2	2	4	4	11	0	0	0	0	12
23	Ahmad, Esa	f	4-10	0-1	0-0	2	- 1	3	2	8	- 1	1	2	3	29
02	Carter, Jevon	g	6-13	3-7	2-4	- 1	2	3	2	17	7	2	0	5	33
04	Miles Jr., Daxter	g	2-7	1-3	0-0	- 1	0	1	3	5	3	0	0	1	19
00	Myers, Teyvon		2-4	1-2	1-3	0	0	0	1	6	2	1	0	0	10
03	Bolden, James		1-1	1-1	0-0	0	0	0	1	3	0	0	0	0	2
12	Phillip, Tarik		3-8	1-2	4-4	- 1	- 1	2	1	11	2	2	2	2	22
13	Long, James		0-0	0-0	0-0	0	0	0	0	0	0	0	0	0	1
14	Harler, Chase		0-0	0-0	0-0	0	0	0	0	0	0	0	0	0	1
15	West, Lamont		0-2	0-0	0-0	0	0	0	0	0	- 1	1	0	0	9
21	Routt, Logan		0-0	0-0	0-0	0	0	0	0	0	0	0	0	0	1
25	Bender, Maciej		0-1	0-0	0-0	0	0	0	0	0	0	- 1	0	0	4
45	Macon, Elijah		3-5	0-0	0-1	- 1	3	4	1	6	- 1	0	0	0	16
50	Konate, Sagaba		0-2	0-0	0-0	0	2	2	2	0	- 1	- 1	2	1	11
	Team					5	2	7							
	Totals		33-69	9-20	14-23	14	18	32	20	89	20	12	6	15	200
3	FG % 1st Half: 15-36 41.3 FG % 1st Half: 4-11 36.4 FT % 1st Half: 5-11 45.5	1% 2n	d half: 5	1-33 54. i-9 55. -12 75.	6% Gar	me:	33-69 9-20 14-23	4	7.8% 5.0% 0.9%						Deadball Rebounds 5,1

als: Doug Sirmons, Kelly Self, Keith Kimble nical fouls: Baylor-None, West Virginia-Miles Jr., Daxter: Konate

Score by periods	1st	2nd	Total
Baylor	32	36	68
West Virginia	39	50	89



Baylor, which reached No. 1 in both major polls a day earlier for the first time in school history, ran into "Press" Virginia in Morgantown and the 10th-ranked Mountaineers ran away with a surprisingly easy 89-68 victory over the Bears.

It was the second consecutive year West Virginia has knocked off No. 1 at home in January. In 2015-16, it was top-ranked Kansas which succumbed to the Mountaineers, 74-63.

Nathan Adrian scored a career-high 22 points, grabbed six rebounds, made three steals and handed out two assists in a terrific allaround performance. The Morgantown High graduate made seven-of-10 from the field, knocked down a pair of 3s and also hit six-of-nine from the free throw line in one of the best all-around efforts.

Carter, too, stepped up and played wonderfully by scoring 17, handing out seven assists and producing a game-high five steals. Carter hounded Baylor's guards the entire night and was a major reason why the Bears turned the ball over a staggering 29 times.

Eight of the 11 players who got into the game for Baylor had multiple turnovers, including six by forward Ishmail Wainright.

West Virginia (14-2, 3-1) led Baylor (15-1, 3-1) throughout, and the Mountaineers had plenty of chances to extend their lead in the first half. but the Bears stuck around by beating West Virginia on the glass. The rebounding disparity was 12 in the Baylor's favor, and that minimized to some extent the 16 turnovers they committed in the first 20 minutes of

The Mountaineers began the game strong and took an early 11-point lead before Baylor began chipping away, gradually reducing its deficit to four with 2:31 remaining.

In the second half, Baylor scored first on a Wainright layup but Watkins answered with a jumper. Another Watkins jumper pushed the lead to nine and soon it was 13 on a quick 7-0 spurt, capped by a pair of Esa Ahmad layups.

A Watkins dunk made it 57-43, and then a Tarik Phillip jumper with 9:36 remaining gave West Virginia a 15 point advantage. A Miles Jr. follow-up dunk pushed the margin to 21, but he was called for a technical foul for hanging on the rim, giving Baylor free throws at the other end.

West Virginia's biggest lead was 26 points, twice, before Huggins began emptying his bench.

A sellout crowd of 14,632 watched the game.

### Notebook

The victory over Baylor is the fifth time in school history West Virginia has defeated No. 1. The other instances were against North Carolina (1957), Duke (1966), UNLV (1983) and Kansas (2016).

### **Game #17**

No. 10/9 West Virginia 74, Texas 72

Jan. 14, 2017 • Erwin Center

Austin, Texas

West Virginia 74 • 15-2, 4-1

				TUTAL	3-PII		. rte	DUUII	us .							
ı	22	Player		FG-FGA	FG-FGA	FT-FTA	Off	Def	Tot	PF	TP	Α	TO	Blk	Stl	Min
l	11	Adrian, Nathan	f	2-3	1-1	3-4	4	2	6	3	8	0	1	0	0	20
ı	20	Watkins, Brandon	f	1-2	0-0	0-0	1	3	4	1	2	- 1	0	0	0	18
ı	23	Ahmad, Esa	f	0-2	0-0	4-6	4	- 1	5	2	4	0	5	0	1	15
l	02	Carter, Jevon	g	6-10	0-3	5-6	0	4	4	3	17	3	2	0	1	35
ı	04	Miles Jr., Daxter	g	3-11	0-6	1-1	0	- 1	- 1	3	7	- 1	- 1	0	2	21
ı	00	Myers, Teyvon		4-9	1-3	7-10	- 1	0	- 1	-1	16	0	2	0	2	24
l	12	Phillip, Tarik		5-9	1-3	1-3	0	4	4	2	12	-1	1	0	1	30
ı	15	West, Lamont		1-2	1-2	0-0	0	2	2	1	3	0	0	0	0	9
ı	25	Bender, Maciej		1-2	0-0	0-0	0	0	0	0	2	0	0	0	0	3
ı	45	Macon, Elijah		0-0	0-0	0-0	0	0	0	1	0	0	- 1	2	- 1	11
ı	50	Konate, Sagaba		1-2	0-0	1-2	0	- 1	- 1	4	3	0	2	1	0	14
ı		Team					0	- 1	- 1							
		Totals		24-52	4-18	22-32	10	19	29	21	74	6	15	3	8	200
		FG % 1st Half: 14-29 FG % 1st Half: 4-13 FT % 1st Half: 7-9	30.8% 2r	nd half: 0	I-23 43. I-5 0. I-23 65.	0% Gar	me:	24-52 4-18 22-32	2	6.2% 2.2% 8.8%						Deadball ebounds 6,1

ı e	xas 72 • 7-10, 1-4			Total	3-Ptr		D.	boun	4							
	Player		1			FT-FTA			Tot	PF	TP	А	TΩ	Blk	StI	Min
22			-						100			М	10			
31	Allen, Jarrett		f	6-7	0-0	7-8	2	5	7	3	19	- 1	- 1	2	0	36
32	Cleare, Shaquille		f	6-9	0-0	0-0	2	2	4	0	12	- 1	2	- 1	- 1	33
03	Young, Jacob		۹	2-6	2-4	2-2	0	2	2	4	8	0	2	0	0	22
10	Davis Jr., Eric		9 l	1-4	1-4	2-2	0	- 1	- 1	4	5	4	5	0	0	35
12	Roach Jr., Kerwin		9 l	3-8	1-4	4-7	0	6	6	4	11	5	4	0	- 1	38
01	Jones, Andrew		- 1	5-13	4-9	3-4	0	3	3	5	17	- 1	3	0	2	28
04	Banks, James			0-0	0-0	0-0	- 1	- 1	2	3	0	0	2	- 1	0	5
14	Isom, Mareik		- 1	0-1	0-1	0-0	0	0	0	0	0	0	0	0	0	3
	Team						- 1	2	3							
	Totals		П	23-48	8-22	18-23	6	22	28	23	72	12	19	4	4	200
	FG % 1st Half: 10-22	45.5%	2no	d half: 13	-26 50.	0% Gai	ne:	23-48	4	7.9%						Deadball
3	FG % 1st Half: 4-13		2no		-9 44.			8-22		6.4%					F	tebounds

Score by periods	1st	2nd	Total
West Virginia	39	35	74
Texas	34	38	72

Teyvon Myers scored a career-high 16 points and Jevon Carter added 17 to lead 10th-ranked West Virginia to a 74-72 victory at the Erwin Center in Austin. Texas.

Texas, with leading scorer Tevin Mack, had a six-point lead with 10:40 remaining in the game when Andrew Jones made one of his four 3-point baskets.

Two Myers free throws, and a Tarik Phillip traditional three-point play sliced the Texas lead to one in a matter 35 seconds. Another Phillip basket after he stole the ball from Kerwin Roach Jr. gave West Virginia a 54-53 lead.

Another Jones 3 tied the game at 60 with 6:55 to go but that's when Carter took over. A Carter free throw and then a steal in the open court led to a short jumper and a three-point lead.

Two more Carter free throws, coming after a terrific Sagaba Konate block on Shaquille Cleare's turnaround jumper put West Virginia up by five, 65-60, with 3:52 left.

Another Carter jumper with 2:28 remaining answered Allen's jumper to make it 68-65. Carter scored again with 1:42 left after two Roach Jr. free throws.

A key play came with 43 seconds left when Nathan Adrian, battling a virus, managed to grab Phillip's missed 3 and was fouled by Allen. Adrian hit both free throws to put West Virginia ahead by four.

Two Carter free throws with 22 seconds left gave West Virginia enough room to hold on for a two-point road win.

After trailing for most of the first half, WVU used a 22-13 run over the remaining 7:09 of the half to take a five-point lead at halftime. Phillip contributed 14, giving West Virginia 30 points from its two

guards coming off the bench. That made up for Daxter Miles Jr.'s struggles from the floor. The

junior missed all six of his 3-point field goal tries and finished with

Adrian finished with eight points and six rebounds, but spent a good portion of the first half on the bench with foul trouble Allen led everyone with 19 points on six of seven shooting. Jones

finished with 17 before fouling out with 3:23 remaining. Texas (7-10, 1-4) made eight 3s and shot 47.9 percent from the floor. The Longhorns committed 19 turnovers, but West Virginia was only

able to score 21 points off those turnovers. The Mountaineers were a frigid four of 18 from 3 against primarily a zone defense.

West Virginia won for the second time in five tries in Austin. The first victory came in 2013, an overtime victory in WVU's first season in the Big 12.

### **Game #18**

Oklahoma 89, No. 7/8 West Virginia 87 OT Jan. 18, 2017 • WVU Coliseum Morgantown, W.Va.

### Oklahoma 89 • 8-9/2-4

		I otal	3-Ptr		Re	boun	ds							
22	Player	FG-FGA	FG-FGA	FT-FTA	Off	Def	Tot	PF	TP	A	TO	Blk	Stl	Mir
13	Lattin, Khadeem f	4-5	0-0	0-0	2	2	4	5	8	0	0	4	0	26
2	Buford, Dante f	1-2	0-1	1-2	0	1	- 1	2	3	0	- 1	0	0	9
0	Odomes, Rashard g	4-10	0-0	5-5	2	2	4	-1	13	2	0	- 1	0	34
10	Woodard, Jordan g	8-17	1-5	3-5	1	3	4	2	20	5	5	0	4	39
21	McGusty, Kameron g	7-16	3-6	0-0	0	5	5	3	17	- 1	- 1	0	0	39
01	Strong-Moore, Darrion	0-2	0-2	0-0	0	- 1	- 1	0	0	0	- 1	0	0	
0:	James, Christian	1-4	0-2	0-0	0	3	3	2	2	2	- 1	0	0	17
0	McNeace, Jamuni	6-6	0-0	2-4	3	2	5	3	14	0	0	0	-1	19
0	Freeman, Matt	0-0	0-0	0-0	0	- 1	- 1	1	0	0	0	0	-1	
11	Doolittle, Kristian	4-9	0-0	4-5	3	4	7	4	12	- 1	3	0	-1	32
	Team				3	3	6							
	Totals	35-71	4-16	15-21	14	27	41	23	89	11	12	5	7	225
			1-31 45.		5-7		71.49		Game:			49.39		Deadb
			2-8 25.0		0-1		0.09		Game:			25.09		tebour
	FT % 1st Half: 3-4 75.0% 2	nd half: 10	)-15 66.	7% OT:	2-2	. 1	00.09	6	Game:	15-	21	71.49	6	2,1

		Total	3-Ptr		Re	boun	ds							
22	Player	FG-FGA	FG-FGA	FT-FTA	Off	Def	Tot	PF	TP	Α	TO	Blk	Stl	Mi
11	Adrian, Nathan f	5-10	3-6	1-2	3	4	7	1	14	2	3	2	0	3
20	Watkins, Brandon f	2-6	0-0	1-2	2	4	6	1	5	2	0	- 1	0	2
23	Ahmad, Esa f	3-6	0-1	0-2	1	- 1	2	3	6	3	3	- 1	0	2
02	Carter, Jevon g	9-18	2-9	3-5	3	8	11	4	23	6	4	0	2	3
04	Miles Jr., Daxter g	2-4	1-3	3-4	-1	- 1	2	2	8	2	- 1	0	- 1	2
00	Myers, Teyvon	2-5	0-0	1-2	1	0	- 1	1	5	2	0	0	0	- 1
12	Phillip, Tarik	2-8	1-3	4-6	3	4	7	1	9	0	2	- 1	- 1	2
15	West, Lamont	0-3	0-2	2-2	1	1	2	3	2	0	0	- 1	1	- 1
25	Bender, Maciej	1-3	0-1	0-0	0	0	0	0	2	0	0	- 1	- 1	
45	Macon, Elijah	5-7	0-0	3-4	2	2	4	2	13	0	0	- 1	0	- 1
50	Konate, Sagaba	0-1	0-0	0-0	0	0	0	3	0	0	0	- 1	0	
	Team				1	- 1	2							
	Totals	31-71	7-25	18-29	18	26	44	21	87	17	13	9	6	22

FG % 1st Half: 12-37 32.4% 2nd half: 16-27 59.3% OT: 3-7 42.9% Game: 31-71 43.7% Deadbal \$450 \text{GW stat Half: 5-18} 27.8% 2nd half: 2-5 40.0% OT: 0-2 0.0% Game: 7-25 28.0% Reboard FT % 1st Half: 5-5 100.0% 2nd half: 9-15 0.00% OT: 0-4 44.4% Game: 18-78 67.4% 5

Score by periods	1st	2nd	OT	Total
Oklahoma	37	40	12	89
West Virginia	34	43	10	87

### Recap

Jordan Woodard's driving layup with 2.5 seconds left in overtime gave Oklahoma an 89-87 come-from-behind victory over seventh-ranked West Virginia at the WVU Coliseum.

Woodard, who led the Sooners with 20 points, missed a free throw with three seconds left that could have won it in regulation. But he sure made up for it in overtime.

With nine minutes remaining it looked like WVU was well on its way to a double-digit victory when Jevon Carter's driving layup gave it a

But then Oklahoma scored nine straight before Carter's basket ended the dry spell with seven minutes to go. A Woodard traditional three-point play a minute later got the OU deficit to three, and eventually Rashard Odomes tied it at 69 with 4:25 left.

But West Virginia rebuilt it to four twice, 73-69 and 75-71, before Woodard took over the game by going right at and then past the Mountaineer defense. His driving basket with 2:10 to go pulled the Sooners to within two, and he tied it with 45 seconds remaining on another dribble-drive to the hoop.

Carter answered at the other end with 21 seconds left to give WVU a 77-75 lead, but once more, Oklahoma got the ball into Woodard's hands and he got close enough to the rim to get his short baseline jumper to go down. He was fouled by Esa Ahmad while doing so.

Woodard's free throw to win the game bounced off the rim and Adrian's desperation heave sailed out of bounds at the end regulation after Huggins had called timeout to draw up a play in case Woodard made his foul shot.

In overtime, West Virginia got the lead to four, 85-81, but couldn't hold onto it at the free throw line and also couldn't stop Woodard whenever had the hall

West Virginia simply couldn't convert free throws at crunch time, missing five of seven at one point and finished the overtime period just four out of nine. Overall, West Virginia missed 11 out of 29 for 62.1 percent.

With 2:02 left, Daxter Miles Jr. missed one of two; with 1:14 on the clock and West Virginia leading 86-85, Ahmad missed both attempts and then trailing 87-86. Carter rimmed out the first of two. His second one tied the game eight seconds left, but Woodard easily got to the basket to score the game's deciding bucket.

Oklahoma had little difficulty handling West Virginia's pressure, OU turning the ball over just 12 times - one less than WVU's 13.

### Notebook

The loss spoiled an outstanding offensive night for Carter, who led West Virginia with a season-high 23 points. Adrian contributed 14 and Elijah Macon came off the bench to score a season-high 13.









### Kansas State 79, No. 7/8 West Virginia 75

Jan. 21, 2017 ● Bramlage Coliseum Manhattan. Kansas

West Virginia 75 • 15-4 (4-3)

			. I Utai	J-1 II		. 1/0	Douil	uo .							
22	Player		FG-FGA	FG-FGA	FT-FTA	Off	Def	Tot	PF	TP	A	TO	Blk	Stl	Min
11	Adrian, Nathan	f	3-6	1-4	2-2	1	4	5	4	9	3	4	0	2	29
20	Watkins, Brandon	f	0-2	0-0	0-0	0	0	0	5	0	0	2	0	0	11
23	Ahmad, Esa	f	1-6	0-0	1-1	-1	- 1	2	3	3	2	2	- 1	0	21
02	Carter, Jevon	g	3-12	2-7	6-8	2	8	10	4	14	- 1	2	0	5	35
04	Miles Jr., Daxter	g	4-8	1-4	2-2	3	3	6	1	11	2	- 1	0	0	30
00	Myers, Teyvon		1-2	0-0	2-2	0	- 1	- 1	0	4	- 1	4	0	0	9
03	Bolden, James		0-0	0-0	0-0	0	0	0	1	0	0	0	0	0	- 1
12	Phillip, Tarik		7-11	3-4	3-4	2	- 1	3	3	20	- 1	2	0	0	24
15	West, Lamont		2-3	1-2	3-3	1	0	- 1	0	8	- 1	0	0	0	12
45	Macon, Elijah		0-1	0-0	2-2	2	- 1	3	5	2	0	2	- 1	0	9
50	Konate, Sagaba		2-4	0-0	0-0	-1	3	4	4	4	0	4	0	0	19
	Team					-1	- 1	2							
	Totals		23-55	8-21	21-24	14	23	37	30	75	11	23	2	7	200
31	FG % 1st Half: 5-10	50.0% 2r	id half: 3	1-29 37.1 -11 27.1 2-14 85.1	3% Gar	me:	23-55 8-21 21-24	3	1.8% 8.1% 7.5%						Deadball Rebounds 1,2

### Kansas State 79 • 15-4 (4-3)

			lotai	3-Ptr		. Ke	boun	as .							
ze.	Player		FG-FGA	FG-FGA	FT-FTA	Off	Def	Tot	PF	TP	Α	TO	Blk	Stl	Min
04	Johnson, D.J.	f	5-7	0-0	4-10	4	4	8	4	14	- 1	0	0	2	31
32	Wade, Dean	f	5-10	2-5	1-1	2	3	5	0	13	3	0	0	2	36
03	Stokes, Kamau	g	4-12	1-4	6-8	0	2	2	3	15	3	3	0	3	36
05	Brown, Barry	g	5-10	2-3	3-4	0	2	2	3	15	2	- 1	0	2	29
25	Iwundu, Wesley	g	6-11	0-2	1-4	2	7	9	3	13	3	5	0	0	36
01	Ervin II, Carlbe		2-4	1-2	2-2	3	0	3	1	7	- 1	- 1	0	0	14
10	Maurice, Isaiah		1-1	0-0	0-0	1	0	1	3	2	0	- 1	0	0	7
20	Sneed, Xavier		0-1	0-1	0-2	0	0	0	2	0	1	2	- 1	3	11
	Team					0	- 1	- 1				3			
	Totals		28-56	6-17	17-31	12	19	31	19	79	14	16	1	12	200
3	FG % 1st Half: 14-30 FG % 1st Half: 3-11	27.3% 2	nd half: 3	1-26 53.i 3-6 50.i	0% Ga	me:	28-56 6-17	3	0.0% 5.3%						Deadbal ebound
	FT % 1st Half: 5-12	41.7% 2	nd half: 12	-19 63	2% Ga	me:	17 - 31	- 5	4 8%						5,1

Score by periods 1st	2nd	Total
West Virginia 38	37	75
Kansas State 36	43	79

All five Kansas State starters scored double figures and the Wildcats overcame a 12-point first half deficit to defeat seventh-ranked West Virginia 79-75 at Bramlage Coliseum in Manhattan, Kansas.

Sophomore point guard Jamau Stokes matched Barry Brown for team scoring honors with 15 points.

D.J. Johnson added 14 while Wesley Iwandu and Dean Wade contributed 13 apiece

West Virginia, now 15-4, 4-3, was unable to hold on to a doubledigit lead for the second straight game; WVU led Oklahoma by 15 points in the second half before falling, 89-87, in overtime.

"We haven't had that edge and we need to get that edge back," West Virginia coach Bob Huggins said.

The defense once again struggled to get stops in the second half and West Virginia also turned the ball over a season-high 23 times.

Three different players had four turnovers and six had at least two bobbles

After missing its first six shots of the game, West Virginia made seven of its next nine and eventually took a 12-point lead, which it enjoyed on three different occasions in the first half, before K-State scored 10 straight over the remaining 1:13 to reduce the Mountaineers' lead to two at halftime, 38-36.

The Wildcats took control of the game midway through the second half when they led by 11. But West Virginia responded by scoring 12 of the next 13 points over a three-minute span to retake the lead on Tarik Phillip's traditional three-point play with 5:07 left.

The two teams exchanged points before layups by Wesley Iwundu, Jamau Stokes and Iwandu put the Wildcats ahead, 73-68, with 2:18 to go.

Brown managed to take the ball away from Jevon Carter and was fouled by Carter, which led to a free throw to give K-State a six-point margin with 1:49 remaining.

Nathan Adrian's 3 seven seconds later cut it to three, 74-71, but two Brown free throws and a layup gave Kansas State enough room to collect its 15th victory of the year.

Kansas State shot a sizzling 54 percent in the second half, had a 25-15 advantage in points off turnovers and outscored the Mountaineers, 40-28, in the paint.

Phillip came off the bench to lead West Virginia with 20 points. West Virginia shot 41.8 percent for the game, but converted just 44 percent of its field goal attempts inside the 3-point line.

West Virginia had its five-game winning streak against the Wildcats snapped, including its two-game winning streak at Bramlage Coliseum.

### **Game #20**

No. 18/18 West Virginia 85, No. 2/1 Kansas 69

Jan. 24. 2017 • WVU Coliseum

### Morgantown, W.Va.

Kansas 69 • 18-2/7-1

			lotal	3-Ptr		Re	boun	ds .							
22	Player		FG-FGA	FG-FGA	FT-FTA	Off	Def	Tot	PF	TP	Α	то	Blk	Sti	Min
33	Lucas, Landen	С	1-2	0-0	0-2	5	5	10	4	2	0	- 1	0	0	24
00	Mason III, Frank	g	6-16	3-7	0-0	2	2	4	3	15	2	3	0	2	39
04	Graham, Devonte'	g	6-10	3-7	2-3	0	3	3	2	17	3	4	0	0	34
10	Mykhailiuk, Svi	g	2-9	2-8	0-0	1	3	4	2	6	7	- 1	0	0	34
11	Jackson, Josh	g	7-12	4-4	4-8	- 1	3	4	5	22	4	3	0	0	34
02	Vick, Lagerald		2-5	1-3	0-0	0	- 1	1	1	5	0	0	0	- 1	15
15	Bragg Jr., Carlton		1-4	0-0	0-0	0	- 1	- 1	4	2	0	- 1	- 1	0	11
22	Coleby, Dwight		0-0	0-0	0-0	0	0	0	0	0	0	0	0	0	1
44	Lightfoot, Mitch		0-1	0-0	0-2	1	0	1	1	0	0	0	- 1	0	8
	Team					3	- 1	4							
	Totals		25-59	13-29	6-15	13	19	32	22	69	16	13	2	3	200
	FG % 1st Half: 13-31 FG % 1st Half: 7-16 FT % 1st Half: 2-4	43.8% 21	nd half: 6	2-28 42.1 -13 46.1 -11 36.4	2% Gar	me:	25-59 13-29 6-15	4	2.4% 4.8% 0.0%						Deadball debounds

### West Virginia 85 • 16-4/5-3

				Total	3-Ptr	Rebounds										
20	Player			FG-FGA	FG-FGA	FT-FTA	Off	Def	Tot	PF	TP	Α	то	Blk	Sti	Min
11	Adrian, Nathan		f	4-6	3-3	0-0	2	3	5	2	11	2	2	- 1	1	29
23	Ahmad, Esa		f	10-17	0-1	7-9	2	3	5	1	27	2	0	0	1	32
45	Macon, Elijah		f	2-2	0-0	3-4	2	3	5	4	7	- 1	2	- 1	0	11
02	Carter, Jevon		9	3-8	3-7	0-0	2	6	8	3	9	9	- 1	0	2	34
04	Miles Jr., Daxter		9	3-7	1-4	3-4	0	2	2	0	10	3	0	0	- 1	25
00	Myers, Teyvon			0-2	0-0	0-0	0	- 1	- 1	0	0	- 1	- 1	0	0	4
12	Phillip, Tarik			3-6	0-1	4-4	1	3	4	3	10	4	0	0	3	24
15	West, Lamont			1-4	1-4	0-0	0	- 1	- 1	1	3	0	0	0	- 1	9
20	Watkins, Brandon			0-3	0-0	0-0	2	- 1	3	1	0	0	1	0	0	10
25	Bender, Maciej			0-0	0-0	0-0	0	0	0	1	0	0	0	0	0	2
50	Konate, Sagaba			3-5	0-0	2-2	2	2	4	2	8	0	- 1	2	0	20
	Team						0	1_	_ 1							
	Totals		-	29-60	8-20	19-23	13	26	39	18	85	22	8	4	9	200
3	FG % 1st Half: 13-30 FG % 1st Half: 4-10 FT % 1st Half: 8-9	40.0%	2n	d half: 4	3-30 53.: -10 40.i I-14 78.i	0% Gar	me:	29-60 8-20 19-23	4	8.3% 0.0% 2.6%						Deadball ebounds 3

Officials: John Higgins, Michael Stephens, Kipp Kissinger echnical fouls: Kansas-None. West Virginia-None.

Kansas	35			Points	Paint		
		34	69			T/O	Chanc
Vest Virginia	38	47	85	KU WVU	20 34	19	15 13
West Virginia	38	47	85	KU WVU	20 34		7 19

### Recap

Esa Ahmad started the night off with an emphatic baseline tomahawk dunk and then continued to throw down dunks in leading the 18th-ranked Mountaineers to a resounding 85-69 victory over Kansas, ranked No. 1 in the Coaches' poll and No. 2 in the .AP poll.

From the outset, Ahmad and his teammates brought the crowd to their feet, particularly the final nine minutes of the game after Kansas briefly retook the lead, 59-58, on a Svi Mykhailiuk 3.

Ahmad came right back with that little curl play around the basket that was so successful all night, scoring once again against Jackson.

Following Ahmad's basket to put West Virginia back ahead, 60-59, Macon contributed one of two from the free throw line and then another freshman, West Virginia's Lamont West, banged in a big 3 from the corner to make it a five-point game with 7:56 remaining.

A Josh Jackson flying tomahawk reduced the lead to three, 64-61, with 7:11 to go before Ahmad answered once more with a pair of free

Two more Macon free throws extended West Virginia's lead to seven, 68-61, and yet another Ahmad close one pushed the lead to

A Landen Lucus dunk - his only two points of the game - stopped the West Virginia spurt momentarily.

But Daxter Miles Jr., with the shot dock winding down to three, got a nifty shot from the baseline to go down, freshman Sagaba Konate followed with a thunderous dunk in transition and then Miles hit the dagger from the corner with 1:57 left.

That put WVU ahead by 12, and everyone in the building could sense the Kansas players waiving the white flag. Free throws by Tarik Phillip and Miles preceded a Jevon Carter 3 with 28 seconds remaining to give West Virginia its biggest lead of the game at 19, 85-66.

Nathan Adrian contributed 11 points, five rebounds, two assists. a block and a steal in 29 minutes of action, while Miles Jr. and Phillip added 10 each

Devonte' Graham, who burned West Virginia for 27 points in the 2016 Big 12 Championship game, scored 17 on six of 10 shooting.

Frank Mason III, averaging 20.1 points per game heading into the game, scored 15 but managed just six of 16 shooting.

Overall, Kansas shot 42.4 percent from the floor and just 40 percent from the free throw line (6 of 15).

### Notebook

- WVU became the first team since Indiana in 2011-12 to beat No. 1 and No. 2 in the same season.
- WVU is the fourth team in AP history to beat an AP No. 1 and AP No. 2 by least 15 points each in a single season.
- It is also the first time Kansas has lost four consecutive games in the same arena since it joined the Big 12 in 1996.











### 2016-17 Mountaineer Basketball West Virginia Combined Team Statistics (as of Jan 26, 2017) All games



RECORD:	OVERALL	HOME	AWAY	NEUTRAL
ALL GAMES	16-4	11-1	3-2	2-1
CONFERENCE	5-3	3-1	2-2	0-0
NON-CONFERENCE	11-1	8-0	1-0	2-1

					Total		3-Poir	nt	F-Thro	W		Rebou	ınds									
##	Player	gp-gs	min	avg	fg-fga	fg%	3fg-fga	3fg%	ft-fta	ft%	off	def	tot	avg	pf	dq	a	to	blk	stl	pts	avg
23	Ahmad, Esa	20-20	476	23.8	88-168	.524	7-21	.333	58-89	.652	42	48	90	4.5	41	0	31	31	12	26	241	12.1
02	Carter, Jevon	20-20	588	29.4	81-184	.440	30-96	.313	45-60	.750	16	70	86	4.3	46	0	96	34	5	62	237	11.9
11	Adrian, Nathan	20-20	567	28.4	71-160	.444	19-62	.306	52-70	.743	63	64	127	6.4	40	0	63	29	6	25	213	10.7
04	Miles Jr., Daxter	17-14	354	20.8	64-130	.492	23-62	.371	23-38	.605	19	19	38	2.2	36	0	33	10	2	24	174	10.2
12	Phillip, Tarik	20-6	452	22.6	64-136	.471	20-51	.392	35-56	.625	13	47	60	3.0	36	0	56	26	6	33	183	9.2
00	Myers, Teyvon	20-0	298	14.9	51-117	.436	11-23	.478	36-49	.735	10	15	25	1.3	25	0	28	24	1	14	149	7.5
20	Watkins, Brandon	19-8	288	15.2	54-87	.621	0-0	.000	17-35	.486	29	48	77	4.1	37	1	8	13	14	11	125	6.6
15	West, Lamont	20-0	216	10.8	36-85	.424	18-49	.367	29-36	.806	16	23	39	2.0	31	0	12	7	6	8	119	6.0
50	Konate, Sagaba	20-1	222	11.1	40-73	.548	0-0	.000	19-32	.594	24	33	57	2.9	38	0	6	21	29	8	99	5.0
45	Macon, Elijah	18-11	217	12.1	31-56	.554	0-0	.000	25-40	.625	23	29	52	2.9	33	1	8	16	8	5	87	4.8
03	Bolden, James	12-0	98	8.2	16-35	.457	11-26	.423	3-6	.500	5	9	14	1.2	13	0	4	5	1	5	46	3.8
25	Bender, Maciej	14-0	95	6.8	12-28	.429	1-5	.200	9-16	.563	8	11	19	1.4	10	0	4	4	5	2	34	2.4
14	Harler, Chase	11-0	82	7.5	8-25	.320	4-10	.400	3-7	.429	1	5	6	0.5	9	0	7	3	0	6	23	2.1
13	Long, James	11-0	68	6.2	7-18	.389	6-14	.429	2-3	.667	1	2	3	0.3	7	0	3	2	0	8	22	2.0
21	Routt, Logan	10-0	29	2.9	3-4	.750	0-0	.000	4-6	.667	7	4	11	1.1	6	0	1	2	3	0	10	1.0
	Team										32	24	56		2			4				
	Total	20	4050		626-1306	.479	150-419	.358	360-543	.663	309	451	760	38.0	410	2	360	231	98	237	1762	88.1
	Opponents	20	4050		448-1063	.421	127-385	.330	275-426	.646	239	453	692	34.6	448	15	243	454	65	99	1298	64.9

TEAM STATISTICS	WVU	OPP
SCORING	1762	1298
Points per game	88.1	64.9
Scoring margin	+23.2	-
FIELD ĞOALS-ATT	626-1306	448-1063
Field goal pct	.479	.421
3 POINT FĠ-ATT	150-419	127-385
3-point FG pct	.358	.330
3-pt FG made per game	7.5	6.4
FREE THROWS-ATT	360-543	275-426
Free throw pct	.663	.646
F-Throws made per game	18.0	13.8
REBOUNDS	760	692
Rebounds per game	38.0	34.6
Rebounding margin	+3.4	-
ASSISTS	360	243
Assists per game	18.0	12.2
TURNOVERS	231	454
Turnovers per game	11.6	22.7
Turnover margin	+11.2	-
Assist/turnover ratio	1.6	0.5
STEALS	237	99
Steals per game	11.9	5.0
BLOCKS	98	65
Blocks per game	4.9	3.3
ATTENDANČE	124469	76074
Home games-Avg/Game	12-10372	5-12305
Neutral site-Avg/Game	-	3-4849

Score by Periods	1st	2nd	OT	Totals
West Virginia	844	899	19	1762
Opponents	574	702	22	1298

	Date	Opponent		Score	Att.
	11/11/16	MOUNT ST. MARY'S	W	87-59	10510
	11/14/16	MISSISSIPPI VALLEY STATE	W	107-66	7807
+	11/20/16	NEW HAMPSHIRE	W	100-41	8842
٨	11/24/16	vs Illinois	W	89-57	2451
٨	11/25/16	vs Temple	L	77-81	3713
+	11/28/16	MANHATTAN	W	108-61	8190
	12/03/16	at Virginia	W	66-57	14623
#	12/07/16	vs Western Carolina	W	90-37	8384
	12/10/16	VMI	W	90-55	9023
	12/17/16	UMKC	W	112-67	8800
	12/20/16	RADFORD	W	84-57	8311
	12/23/16	NORTHERN KENTUCKY	W	92-61	10197
*	12/30/16	at Oklahoma State	W	92-75	13611
*	01/03/17	at Texas Tech	Lot	76-77	10013
*	01/07/17	TCU	W	82-70	12568
*	01/10/17	BAYLOR	W	89-68	14632
*	01/14/17	at Texas	W	74-72	10751
*	01/18/17	OKLAHOMA	Lot	87-89	11895
*	01/21/17	at Kansas State	L	75-79	12528
*	01/24/17	KANSAS	W	85-69	13694

<sup>+</sup> NIT Season Tip-Off, Morgantown, W.Va. NIT Season Tip-Off, Brooklyn, N.Y.

<sup>#</sup> Charleston, W.Va.

<sup>\* =</sup> Conference game



### 2016-17 Mountaineer Basketball West Virginia Season Schedule/Results & Leaders (as of Jan 26, 2017) All games



RECORD:	OVERALL	HOME	AWAY	NEUTRAL
ALL GAMES	16-4	11-1	3-2	2-1
CONFERENCE	5-3	3-1	2-2	0-0
NON-CONFERENCE	11-1	8-0	1-0	2-1

Date	Opponent		Score		Att.	High Points	High Rebounds
11/11/16	MOUNT ST. MARY'S	W	87-59		10510	(13)Adrian, Nathan	(8)Watkins, Brandon
							(8)West, Lamont
11/14/16	MISSISSIPPI VALLEY STATE	W	107-66		7807	(15)Adrian, Nathan	(14)Adrian, Nathan
11/20/16	+NEW HAMPSHIRE	W	100-41		8842	(14)Ahmad, Esa	(8)Ahmad, Esa
11/24/16	^vs Illinois	W	89-57		2451	(13)Adrian, Nathan	(8)Adrian, Nathan
11/25/16	^vs Temple		77-81	L	3713	(19)Ahmad, Esa	(7)Adrian, Nathan
11/28/16	+MANHATTAN	W	108-61		8190	(19)Ahmad, Esa	(7)Adrian, Nathan
12/03/16	at Virginia	W	66-57		14623	(11)Carter, Jevon	(7)Ahmad, Esa
12/07/16	#vs Western Carolina	W	90-37		8384	(14)Ahmad, Esa	(8)Ahmad, Esa
12/10/16	VMI	W	90-55		9023	(20)Miles Jr., Daxter	(10)Watkins, Brandon
12/17/16	UMKC	W	112-67		8800	(13)Adrian, Nathan	(7)Macon, Elijah
12/20/16	RADFORD	W	84-57		8311	(17)Ahmad, Esa	(6)Adrian, Nathan
12/23/16	NORTHERN KENTUCKY	W	92-61		10197	(16)Phillip, Tarik	(8)Adrian, Nathan
12/30/16	*at Oklahoma State	W	92-75		13611	(22)Miles Jr., Daxter	(8)Adrian, Nathan
01/03/17	*at Texas Tech		76-77	Lot	10013	(13)Ahmad, Esa	(6)Ahmad, Esa
							(6)Adrian, Nathan
01/07/17	*TCU	W	82-70		12568	(22)Miles Jr., Daxter	(9)Adrian, Nathan
01/10/17	*BAYLOR	W	89-68		14632	(22)Adrian, Nathan	(6)Adrian, Nathan
01/14/17	*at Texas	W	74-72		10751	(17)Carter, Jevon	(6)Adrian, Nathan
01/18/17	*OKLAHOMA		87-89	Lot	11895	(23)Carter, Jevon	(11)Carter, Jevon
01/21/17	*at Kansas State		75-79	L		(20)Phillip, Tarik	(10)Carter, Jevon
01/24/17	*KANSAS	W	85-69		13694	(27)Ahmad, Esa	(8)Carter, Jevon

<sup>+</sup> NIT Season Tip-Off, Morgantown, W.Va. ^ NIT Season Tip-Off, Brooklyn, N.Y. # Charleston, W.Va. \* = Conference game

Attendance Summary	Games	Attend	Avg/Game
Home	12	124469	10372
Away	5	61526	12305
Neutral	3	14548	4849
Total	20	200543	10027



### 2016-17 Mountaineer Basketball West Virginia Team Game-by-Game (as of Jan 26, 2017) All games



### TEAM STATISTICS

				Total		3-Point	ers	Free thr	ows		Rebou	nds								
Opponent	Date	Score		fg-fga	pct	3fg-fga	pct	ft-fta	pct	off	def	tot	avg	pf	a	t/o	blk	stl	pts	avg
MOUNT ST. MARY'S	11/11/16	87-59	W	32-67	.478	6-18	.333	17-29	.586	19	26	45	45.0	21	12	13	7	6	87	87.0
MISSISSIPPI VALLEY STA	11/14/16	107-66	W	41-83	.494	9-25	.360	16-22	.727	18	31	49	47.0	23	29	10	6	16	107	97.0
NEW HAMPSHIRE	11/20/16	100-41	W	37-68	.544	15-32	.469	11-20	.550	10	26	36	43.3	16	24	11	4	19	100	98.0
vs Illinois	11/24/16	89-57	W	33-72	.458	6-19	.316	17-30	.567	19	25	44	43.5	19	15	6	3	15	89	95.8
vs Temple	11/25/16	77-81	L	29-67	.433	8-20	.400	11-18	.611	20	18	38	42.4	23	14	16	1	8	77	92.0
MANHATTAN	11/28/16	108-61	W	35-74	.473	8-18	.444	30-43	.698	19	21	40	42.0	17	24	11	5	18	108	94.7
at Virginia	12/03/16	66-57	W	23-51	.451	4-15	.267	16-19	.842	8	20	28	40.0	16	13	8	1	10	66	90.6
vs Western Carolina	12/07/16	90-37	W	30-61	.492	8-26	.308	22-31	.710	13	23	36	39.5	13	24	13	8	21	90	90.5
VMI	12/10/16	90-55	W	27-61	.443	10-19	.526	26-42	.619	23	26	49	40.6	20	19	12	6	10	90	90.4
UMKC	12/17/16	112-67	W	41-77	.532	11-32	.344	19-27	.704	18	22	40	40.5	17	21	7	5	16	112	92.6
RADFORD	12/20/16	84-57	W	32-65	.492	5-14	.357	15-31	.484	17	20	37	40.2	18	14	10	6	11	84	91.8
NORTHERN KENTUCKY	12/23/16	92-61	W	32-62	.516	4-17	.235	24-36	.667	11	23	34	39.7	24	13	8	8	17	92	91.8
at Oklahoma State	12/30/16	92-75	W	33-60	.550	6-16	.375	20-26	.769	13	20	33	39.2	29	24	12	6	8	92	91.8
at Texas Tech	01/03/17	76-77	Lot	28-59	.475	7-21	.333	13-24	.542	12	20	32	38.6	26	15	14	3	9	76	90.7
TCU	01/07/17	82-70	W	33-72	.458	7-23	.304	9-14	.643	20	18	38	38.6	18	23	9	5	8	82	90.1
BAYLOR	01/10/17	89-68	W	33-69	.478	9-20	.450	14-23	.609	14	18	32	38.2	20	20	12	6	15	89	90.1
at Texas	01/14/17	74-72	W	24-52	.462	4-18	.222	22-32	.688	10	19	29	37.6	21	6	15	3	8	74	89.1
OKLAHOMA	01/18/17	87-89	Lot	31-71	.437	7-25	.280	18-29	.621	18	26	44	38.0	21	17	13	9	6	87	89.0
at Kansas State	01/21/17	75-79	L	23-55	.418	8-21	.381	21-24	.875	14	23	37	37.9	30	11	23	2	7	75	88.3
KANSAS	01/24/17	85-69	W	29-60	.483	8-20	.400	19-23	.826	13	26	39	38.0	18	22	8	4	9	85	88.1
West Virginia		1762		626-1306	.479	150-419	.358	360-543	.663	309	451	760	38.0	410	360	231	98	237	1762	88.1
Opponents		1298		448-1063	.421	127-385	.330	275-426	.646	239	453	692	34.6	448	243	454	65	99	1298	64.9

Games played: 20 Points/game: 88.1 FG Pct: 47.9 3FG Pct: 35.8 FT Pct: 66.3 Rebounds/game: 38.0 Assists/game: 18.0 Turnovers/game: 11.6 Assist/turnover ratio: 1.6 Steals/game: 11.9 Blocks/game: 4.9



### 2016-17 Mountaineer Basketball West Virginia Opponent Game-by-Game (as of Jan 26, 2017) All games



### **OPPONENT STATISTICS**

				Total		3-Pointe	ers	Free thro	ows		Rebou	nds								
Opponent	Date	Score		fg-fga	pct	3fg-fga	pct	ft-fta	pct	off	def	tot	avg	pf	a	t/o	blk	stl	pts	avg
MOUNT ST. MARY'S	11/11/16	87-59	W	19-54	.352	7-24	.292	14-20	.700	11	21	32	32.0	25	10	21	5	6	59	59.0
MISSISSIPPI VALLEY STA	11/14/16	107-66	W	22-54	.407	5-13	.385	17-27	.630	9	27	36	34.0	18	13	26	4	5	66	62.5
NEW HAMPSHIRE	11/20/16	100-41	W	14-46	.304	4-21	.190	9-12	.750	8	28	36	34.7	18	8	34	2	4	41	55.3
vs Illinois	11/24/16	89-57	W	22-56	.393	4-17	.235	9-17	.529	16	24	40	36.0	24	10	24	1	2	57	55.8
vs Temple	11/25/16	77-81	L	25-52	.481	10-19	.526	21-24	.875	10	23	33	35.4	16	16	19	10	7	81	60.8
MANHATTAN	11/28/16	108-61	W	22-57	.386	6-22	.273	11-19	.579	18	23	41	36.3	30	10	40	6	5	61	60.8
at Virginia	12/03/16	66-57	W	22-48	.458	6-19	.316	7-13	.538	7	21	28	35.1	17	13	14	3	4	57	60.3
vs Western Carolina	12/07/16	90-37	W	13-50	.260	4-18	.222	7-10	.700	14	22	36	35.2	25	10	34	2	5	37	57.4
VMI	12/10/16	90-55	W	19-54	.352	8-25	.320	9-16	.563	13	16	29	34.6	32	14	22	6	6	55	57.1
UMKC	12/17/16	112-67	W	25-54	.463	9-28	.321	8-14	.571	10	25	35	34.6	24	15	27	1	5	67	58.1
RADFORD	12/20/16	84-57	W	17-46	.370	8-19	.421	15-25	.600	15	25	40	35.1	23	10	29	1	6	57	58.0
NORTHERN KENTUCKY	12/23/16	92-61	W	19-48	.396	2-16	.125	21-32	.656	13	26	39	35.4	28	4	25	1	3	61	58.2
at Oklahoma State	12/30/16	92-75	W	24-53	.453	7-19	.368	20-33	.606	14	18	32	35.2	20	15	19	3	3	75	59.5
at Texas Tech	01/03/17	76-77	Lot	25-49	.510	7-13	.538	20-30	.667	8	21	29	34.7	25	16	13	4	1	77	60.8
TCU	01/07/17	82-70	W	24-52	.462	5-14	.357	17-21	.810	11	22	33	34.6	15	14	18	0	5	70	61.4
BAYLOR	01/10/17	89-68	W	25-56	.446	4-14	.286	14-23	.609	17	24	41	35.0	21	12	29	4	6	68	61.8
at Texas	01/14/17	74-72	W	23-48	.479	8-22	.364	18-23	.783	6	22	28	34.6	23	12	19	4	4	72	62.4
OKLAHOMA	01/18/17	87-89	Lot	35-71	.493	4-16	.250	15-21	.714	14	27	41	34.9	23	11	12	5	7	89	63.9
at Kansas State	01/21/17	75-79	L	28-56	.500	6-17	.353	17-31	.548	12	19	31	34.7	19	14	16	1	12	79	64.7
KANSAS	01/24/17	85-69	W	25-59	.424	13-29	.448	6-15	.400	13	19	32	34.6	22	16	13	2	3	69	64.9
Opponents		1298		448-1063	.421	127-385	.330	275-426	.646	239	453	692	34.6	448	243	454	65	99	1298	64.9
West Virginia		1762		626-1306	.479	150-419	.358	360-543	.663	309	451	760	38.0	410	360	231	98	237	1762	88.1

Games played: 20 Points/game: 64.9 FG Pct: 42.1 3FG Pct: 33.0 FT Pct: 64.6 Rebounds/game: 34.6 Assists/game: 12.2 Turnovers/game: 22.7 Assist/turnover ratio: 0.5 Steals/game: 5.0

Blocks/game: 3.3



## 2016-17 Mountaineer Basketball West Virginia Points-Rebounds-Assists (as of Jan 26, 2017) All games



			00	02	03	04	11	12	13
Opponent	Date	Score	MYERS,TEYV	CARTER,JEV	BOLDEN,JAM	MILES JR.,	ADRIAN,NAT	PHILLIP,TA	LONG, JAMES
MOUNT ST. MARY'S	11/11/16	87-59 V	w 8-1-1	10-2-2	6-2-0	DNP	13-3-3	9-3-2	0-0-0
MISSISSIPPI VALLEY STAT	T 11/14/16	107-66	v 12-4-1	10-1-8	5-3-1	DNP	15-14-6	9-5-3	0-0-0
NEW HAMPSHIRE	11/20/16	100-41	v 11-3-2	12-3-3	6-0-2	DNP	12-7-4	10-5-4	6-0-2
vs Illinois	11/24/16	89-57 V	w 8-2-1	10-6-5	3-1-0	8-0-2	13-8-3	7-2-0	0-0-0
vs Temple	11/25/16	77-81	L 15-1-0	6-4-2	DNP	3-2-3	13-7-4	13-3-1	DNP
MANHATTAN	11/28/16	108-61	w 6-3-2	6-4-4	5-4-0	11-3-2	15-7-5	3-2-2	10-0-1
at Virginia	12/03/16	66-57 V	w 6-0-2	11-2-5	DNP	7-1-0	10-5-4	7-2-2	DNP
vs Western Carolina	12/07/16	90-37	w 10-1-1	13-1-2	5-0-1	7-2-3	2-1-4	8-3-5	0-0-0
VMI	12/10/16	90-55 V	v 9-0-1	4-4-7	9-2-0	20-2-3	2-6-3	5-3-3	0-1-0
UMKC	12/17/16	112-67	w 10-2-1	10-3-6	2-0-0	12-1-3	13-3-2	5-3-5	6-0-0
RADFORD	12/20/16	84-57 V	w 2-1-0	15-4-5	0-2-0	8-2-0	9-6-2	13-4-5	0-1-0
NORTHERN KENTUCKY	12/23/16	92-61	w 13-1-2	11-7-4	2-0-0	9-1-0	9-8-3	16-1-2	0-1-0
at Oklahoma State	12/30/16	92-75 V	w 3-0-4	15-3-6	DNP	22-2-3	9-8-3	4-3-8	DNP
at Texas Tech	01/03/17	76-77	L 5-0-3	11-4-6	DNP	4-3-1	10-6-3	9-1-0	DNP
TCU	01/07/17	82-70 V	w 0-2-1	13-2-5	DNP	22-7-2	4-9-5	3-0-6	DNP
BAYLOR	01/10/17	89-68 V	w 6-0-2	17-3-7	3-0-0	5-1-3	22-6-2	11-2-2	0-0-0
at Texas	01/14/17	74-72	v 16-1-0	17-4-3	DNP	7-1-1	8-6-0	12-4-1	DNP
OKLAHOMA	01/18/17	87-89	L 5-1-2	23-11-6	DNP	8-2-2	14-7-2	9-7-0	DNP
at Kansas State	01/21/17	75-79	L 4-1-1	14-10-1	0-0-0	11-6-2	9-5-3	20-3-1	DNP
KANSAS	01/24/17	85-69 V	v 0-1-1	9-8-9	DNP	10-2-3	11-5-2	10-4-4	DNP

				14	15	20	21	23	25	45
Opponent	Date	Score		HARLER,CHA	WEST,LAMON	WATKINS,BR	ROUTT,LOGA	AHMAD,ESA	BENDER,MAC	MACON,ELIJ
MOUNT ST. MARY'S	11/11/16	87-59	W	1-2-0	7-8-0	9-8-1	DNP	8-3-2	0-1-0	5-3-1
MISSISSIPPI VALLEY STA	T 11/14/16	107-66	W	3-0-1	12-1-2	8-7-0	0-0-0	10-5-3	9-1-1	6-1-1
NEW HAMPSHIRE	11/20/16	100-41	W	9-1-2	13-2-3	DNP	2-2-0	14-8-2	3-1-0	DNP
vs Illinois	11/24/16	89-57	W	0-1-0	7-2-1	6-2-1	0-0-0	9-5-2	4-4-0	9-6-0
vs Temple	11/25/16	77-81	L	DNP	0-1-0	4-3-0	DNP	19-6-3	DNP	4-3-1
MANHATTAN	11/28/16	108-61	W	3-1-2	6-1-0	7-3-1	3-3-0	19-0-2	4-1-2	3-0-1
at Virginia	12/03/16	66-57	W	DNP	8-2-0	6-3-0	DNP	9-7-0	DNP	2-1-0
vs Western Carolina	12/07/16	90-37	W	1-1-0	7-3-2	4-3-1	0-2-1	14-8-3	5-1-1	9-3-0
VMI	12/10/16	90-55	W	0-0-0	7-1-0	11-10-0	0-0-0	12-7-1	1-1-0	8-6-1
UMKC	12/17/16	112-67	W	4-0-2	10-5-0	12-2-0	4-3-0	12-3-0	0-4-0	8-7-0
RADFORD	12/20/16	84-57	W	2-0-0	2-1-1	7-5-0	1-1-0	17-4-1	3-4-0	2-1-0
NORTHERN KENTUCKY	12/23/16	92-61	W	0-0-0	2-0-1	8-5-0	0-0-0	12-2-1	1-1-0	3-4-0
at Oklahoma State	12/30/16	92-75	W	DNP	9-2-0	9-5-0	DNP	9-4-0	DNP	DNP
at Texas Tech	01/03/17	76-77	L	DNP	10-3-0	8-3-0	DNP	13-6-1	DNP	0-1-1
TCU	01/07/17	82-70	W	DNP	3-1-0	8-1-1	DNP	16-5-2	DNP	0-0-0
BAYLOR	01/10/17	89-68	W	0-0-0	0-0-1	11-4-0	0-0-0	8-3-1	0-0-0	6-4-1
at Texas	01/14/17	74-72	W	DNP	3-2-0	2-4-1	DNP	4-5-0	2-0-0	0-0-0
OKLAHOMA	01/18/17	87-89	L	DNP	2-2-0	5-6-2	DNP	6-2-3	2-0-0	13-4-0
at Kansas State	01/21/17	75-79	L	DNP	8-1-1	0-0-0	DNP	3-2-2	DNP	2-3-0
KANSAS	01/24/17	85-69	W	DNP	3-1-0	0-3-0	DNP	27-5-2	0-0-0	7-5-1



## 2016-17 Mountaineer Basketball West Virginia Points-Rebounds-Assists (as of Jan 26, 2017) All games



50

			30
Date	Score		KONATE,SAG
11/11/16	87-59	W	11-6-0
11/14/16	107-66	W	8-5-2
11/20/16	100-41	W	2-2-0
11/24/16	89-57	W	5-4-0
11/25/16	77-81	L	0-0-0
11/28/16	108-61	W	7-4-0
12/03/16	66-57	W	0-1-0
12/07/16	90-37	W	5-4-0
12/10/16	90-55	W	2-2-0
12/17/16	112-67	W	4-1-2
12/20/16	84-57	W	3-0-0
12/23/16	92-61	W	6-2-0
12/30/16	92-75	W	12-3-0
01/03/17	76-77	L	6-4-0
01/07/17	82-70	W	13-8-1
01/10/17	89-68	W	0-2-1
01/14/17	74-72	W	3-1-0
01/18/17	87-89	L	0-0-0
01/21/17	75-79	L	4-4-0
01/24/17	85-69	W	8-4-0
	11/11/16 11/14/16 11/20/16 11/24/16 11/25/16 11/28/16 12/03/16 12/07/16 12/10/16 12/17/16 12/20/16 12/23/16 12/30/16 01/03/17 01/07/17 01/10/17 01/14/17 01/18/17	11/11/16 87-59 11/14/16 107-66 11/20/16 100-41 11/24/16 89-57 11/25/16 77-81 11/28/16 108-61 12/03/16 66-57 12/07/16 90-37 12/10/16 90-55 12/17/16 112-67 12/20/16 84-57 12/23/16 92-61 12/30/16 92-75 01/03/17 76-77 01/07/17 82-70 01/10/17 89-68 01/14/17 74-72 01/18/17 87-89 01/21/17 75-79	11/11/16 87-59 W 11/14/16 107-66 W 11/20/16 100-41 W 11/24/16 89-57 W 11/25/16 77-81 L 11/28/16 108-61 W 12/03/16 66-57 W 12/07/16 90-37 W 12/10/16 90-55 W 12/17/16 112-67 W 12/20/16 84-57 W 12/20/16 92-61 W 12/30/16 92-75 W 01/03/17 76-77 L 01/07/17 82-70 W 01/10/17 89-68 W 01/14/17 74-72 W 01/18/17 87-89 L 01/21/17 75-79 L