

BASKETBALL

WVU ATHLETIC COMMUNICATIONS PO Box 877 | Morgantown, WV 26507-0877 304.293.2821

WVVUSPORTS.com

2016-17 Schedule/Results

Date	Opponent	Television	Time/Results
N11	Mount St. Mary's	ROOT SPORTS	W/87-59
N14	Mississippi Valley State	ROOT SPORTS	W/107-66
N20	New Hampshire &	ROOT SPORTS	W/100-41
N24	vs. Illinois ^	ESPNU	W/89-57
N25	vs. Temple ^	ESPN2	L/77-81
N28	Manhattan &	ROOT SPORTS	W/108-61
D3	at Virginia	ESPNU	W/66-57
D7	vs. Western Carolina #	ROOT SPORTS	W/90-37
D10	VMI	ROOT SPORTS	W/90-55
D17	UMKC	ROOT SPORTS	W/112-67
D20	Radford	Nextar	W/84-57
D23	Northern Kentucky	ROOT SPORTS	W/92-61
D30	at Oklahoma State *	ESPN2	W/92-75
J3	at Texas Tech *	ESPNEWS	L/76-77 OT
J7	TCU *	ESPNU	W/82-70
J10	Baylor *	ESPN2	W/89-68
J14	at Texas *	ESPN2	W/74-72
J18	Oklahoma *	ESPN2	L/87-89 OT
J21	at Kansas State *	ESPN2	L/75-79
J24	Kansas *	ESPN	W/85-69
J28	Texas A&M \$	ESPN	W/81-77
131	at Iowa State *	ESPN2	W/85-72
F4	Oklahoma State *	ESPNU	L/75-82
F8	at Oklahoma *	ESPN2	W/61-50
FII	Kansas State *	ESPN	W/85-66
F13	at Kansas *	ESPN	L/80-84 OT
F18	Texas Tech *	ESPN2	W/83-74 20T
F20	Texas *	ESPN	W/77-62
F25	at TCU *	ESPN	2:00 p.m.
F27	at Baylor *	ESPNU	7:00 p.m.
M3	lowa State *	ESPN2	7:00 p.m.
M8-11	Phillips 66 Big 12 Champ.	ESPN/ESPN2/ESPNU	TBA

& NIT Season Tip Off, Morgantown, W.Va.

NIT Season Tip Off, Barclays Center, Brooklyn, N.Y.

Charleston W Va s SEC/Big Challenge

Big 12 Conference game

All Times Fastern

WVU Athletic Communications

Asst. Athletic Director/Comr	municationsBryan Messerly
Email	bryan.messerly@mail.wvu.edu
Phone	
Twitter	@wvusidmess/@wvuhoops
Web	WVUsports.com



big12sports.com

Game 29 - TCU

DATE: Saturday, February 25, 2017 LOCATION: Schollmaier Arena (6,700) in Fort Worth, Texas TIPOFF: 2:00 p.m. ET SERIES: West Virginia leads 10-0 TV: ESPN (Rich Hollenberg and Mark Plansky) RADIO: Mountaineer Sports Network from IMG (Tony Caridi & Jay Jacobs)

OFFICIALS: Announced on game day



•

No. 12 West Virginia Travels to TCU to Begin Two-Game Road Trip

- WVU is 12-6 all time in games played in Texas. All 18 of those games have been since WVU joined the Big 12 in 2012. WVU's 22 wins mark the 31st 20-win season in school history. Bob Huggins now has 28 20-win seasons in 35 years as ٠
 - a head coach. He has led WVU to seven 20-win seasons in his 10 years as a head coach at WVU. Bob Huggins became the 10th NCAA Division I head coach to win 800 games on Dec. 17 against UMKC.
- . Bob Huggins is in ninth place all-time on the NCAA Division I winningest coaches list. His record now stands at 813-327. Huggins trails Rollie Massimino by two wins and Jim Phelan by 17 wins.
- Huggins is the third-winningest active Division I coach behind Mike Krzyzewski and Jim Boeheim.
- Last season, WVU won 13 Big 12 games and 11 two years ago. WVU is 34-17 in the Big 12 in the last two-plus seasons.
- West Virginia is 103-74 under Bob Huggins in conference regular season games (Big 12 and Big East). .
- Bob Huggins is 59-44 in Big 12 Conference games. He is 49-38 at WVU, and was 10-6 at Kansas State in 2006-07. .
- West Virginia is 155-36 in its last 191 games against unranked teams, including 82 of its last 93 at the WVU Coliseum.
- Bob Huggins has posted 42 conference road victories in 10 seasons at WVU, including wins at Iowa State, Oklahoma State, Oklahoma and Texas this season, six Big 12 road wins last season and four Big 12 road wins two years ago.
- . Bob Huggins has wins over 37 ranked teams at WVU, including 14 wins over Top 10 teams and three over No. 1.
 - WVU became the first team since Indiana in 2011-12 to beat No. 1 and No. 2 in the same season.
- WVU is the fourth team in AP history to beat an AP No. 1 and AP No. 2 by least 15 points each in a single season.
- WVU's 21-point win over No. 1 Baylor was the eighth-largest margin victory ever against a No. 1-ranked AP team.
- WVU is 6-2 in its last eight games vs. AP Top 25 teams, with two wins over No. 1, one vs. No. 2 and two wins over No. 6.
- Jevon Carter needs 28 more points to become West Virginia's 51st 1,000-point scorer. He has scored 78 points and has ۰ grabbed 31 rebounds over the last four games, shooting 50 percent or better in each contest.
- With 17 points at OU, James Bolden became the seventh different WVU player to lead in scoring in a league game this year. He is the first player in school history to score 17 points while playing a maximum of 10 minutes in a game.
- WVU leads the country in turnover margin (9.1), turnovers forced (21.6) and steals (11.0). WVU ranks third in scoring margin (18.7), fourth in offensive rebounds (14.5), 15th in assists (17.2) and 11th in scoring offense (85.3).
- WVU's plus/minus leaders are Tarik Phillip (+362), Jevon Carter (+360) and Nathan Adrian (+326).
- WVU is averaging 42.0 deflections per game, while averaging 34.9 deflections in Big 12 Conference games.
- The Mountaineers forced a school record 40 turnovers against Manhattan on Nov. 28.
- All but eight Mountaineer opponents have had at least 18 miscues this year, including three with more than 30.
- Baylor's 29 turnovers were the most forced by WVU in a league game in 24 years (30 vs. St. Bonaventure in 1992).
- The Mountaineers are forcing their opponents to turn it over on 28.5 percent of their possessions, tops in the country.
- WVU has nearly forced more turnovers (604) than its opponents have made field goals (625).
- WVU has attempted 314 more shots than its opponents this season -- 1,792 to 1,478.
- WVU's bench has scored 30 or more in 39 of the last 55 games. This year's team is averaging 35.2 points from the bench.
- WVU has shot 43 percent or higher in all but three games this season, including four games of 50 percent or higher.
- WVU finished in second place in the Big 12 Conference regular season and postseason tournament last season.
- The Mountaineers have been ranked 76 weeks in the AP poll under Bob Huggins, including 30 weeks in the AP Top 10. Huggins has had WVU ranked more weeks than any other coach in school history.
- Dating back to last year, WVU has been ranked for 32 consecutive weeks in the AP poll and 49 of the last 52 weeks in • the AP rankings. WVU has been ranked 52 consecutive weeks in the USA Today Coaches poll.
- The Mountaineers have won 57 of their last 58 games when holding opponents to 69 points or less. •
- WVU is 178-30 under Huggins when holding opponents to 69 points or less. WVU has won 67 of its last 69 and 123 of its last 134 games when holding opponents under 69 points.
- West Virginia has made at least one 3-point field goal in 586 consecutive games.
- West Virginia has allowed its opponent to shoot 50 percent or better only 57 times under Bob Huggins (339 games). •
 - West Virginia is 60-3 under Bob Huggins when shooting 50 percent or better from the field.
- West Virginia is 174-31 under Bob Huggins when leading at halftime. • .
 - West Virginia is 182-19 under Bob Huggins when leading by 10 or more points in a game.
- West Virginia is 154-11 under Bob Huggins when posting a higher shooting percentage than its opponent.
 - The Mountaineers are 166-32 under Bob Huggins when scoring 70 or more points in a game.
- West Virginia is 163-40 under Bob Huggins when outrebounding its opponent.
- WVU is 18-10 all-time on Feb. 25 and 518-397 all-time in the month of February.

TCU Horned Frogs (17-11, 6-9)

Bob Huggins

- Huggins is WVU's 21st head basketball coach. .
- Huggins is a Morgantown native and a 1977 graduate of • West Virginia University.
- Huggins has won 813 games in 35 seasons as a head . coach.
- Huggins ranks third in total victories among active . Division I head coaches.
- Huggins ranks ninth among the NCAA's all time winningest coaches.
- Huggins' teams have participated in postseason play in 30 of 34 seasons, including 22 NCAA Tournaments.
- His squads have won 20 or more games in all but seven • of his 35 campaigns, including 30 or more twice.
- Huggins averages 23.3 victories a season. .
- Huggins has made two NCAA Final Fours and four NCAA Elite Eight appearances.
- Huggins has been named national coach of the year six times
- Huggins' teams have finished in the Top 10 final rankings . nine times.
- Huggins has coached 12 All-Americans and 64 allconference selections.
- Huggins has coached 18 NBA draft picks, including six first . round selections and four lottery picks.
- Huggins has won 13 conference regular season titles.
- Huggins has won 10 conference tournament titles.
- Huggins has led West Virginia to seven NCAA Tournament appearances.

Year-Bv-Year

	ioui D	1041	
Year	School	Position	Record
1977-78	West Virginia	Grad. Assistant	12-16
1978-79	Ohio State (NIT)	Assistant Coach	19-12
1979-80	Ohio State (NCAA)	Assistant Coach	21-8
1980-81	Walsh College	Head Coach	14-16
1981-82	Walsh College (NAIA)	Head Coach	23-9
1982-83	Walsh College (NAIA)	Head Coach	34-1
1983-84	UCF	Assistant Coach	15-13
1984-85	Akron	Head Coach	12-14
1985-86	Akron (NCAA)	Head Coach	22-8
1986-87	Akron (NIT)	Head Coach	21-9
1987-88	Akron	Head Coach	21-7
1988-89	Akron (NIT)	Head Coach	21-8
1989-90	Cincinnati (NIT)	Head Coach	20-14
1990-91	Cincinnati (NIT)	Head Coach	18-12
1991-92	Cincinnati (NCAA)	Head Coach	29-5
1992-93	Cincinnati (NCAA)	Head Coach	27-5
1993-94	Cincinnati (NCAA)	Head Coach	22-10
1994-95	Cincinnati (NCAA)	Head Coach	23-11
1995-96	Cincinnati (NCAA)	Head Coach	28-5
1996-97	Cincinnati (NCAA)	Head Coach	26-8
1997-98	Cincinnati (NCAA)	Head Coach	27-6
1998-99	Cincinnati (NCAA)	Head Coach	27-6
1999-00	Cincinnati (NCAA)	Head Coach	29-4
2000-01	Cincinnati (NCAA)	Head Coach	25-10
2001-02	Cincinnati (NCAA)	Head Coach	31-4
2002-03	Cincinnati (NCAA)	Head Coach	17-12
2003-04	Cincinnati (NCAA)	Head Coach	25-7
2004-05	Cincinnati (NCAA)	Head Coach	25-8
2006-07	Kansas State (NIT)	Head Coach	23-12
2007-08	West Virginia (NCAA)	Head Coach	26-11
2008-09	West Virginia (NCAA)	Head Coach	23-12
2009-10	West Virginia (NCAA)	Head Coach	31-7
2010-11	West Virginia (NCAA)	Head Coach	21-12
2011-12	West Virginia (NCAA)	Head Coach	19-14
2012-13	West Virginia	Head Coach	13-19
2013-14	West Virginia (NIT)	Head Coach	17-16
2014-15	West Virginia (NCAA)	Head Coach	25-10
2015-16	West Virginia (NCAA)	Head Coach	26-9
2016-17	West Virginia	Head Coach	22-6
Overall	35th Season		813-327

Bv The Numbers

2 - Appearances in the NCAA Final Four (1992, 2010)

3 - Times earning the Ray Meyer Award as the Conference USA Coach of the Year (1997-98, 1998-99, 1999-00); also named the Conference USA Coach of the Decade

4 - Appearances in the NCAA Elite Eight (1992, 1993, 1996, 2010)

5 - Conference Players of the Year (Danny Fortson - 1996 and 1997; Kenyon Martin - 2000; Steve Logan 2001 and 2002)

6 - Times named National Coach of the Year (1991-92 - Hoop Scoop, 1992-93 - Playboy, 1997-98 - Basketball Times, 1999-2000 - The Sporting News, 2001-02 - ESPN.com, 2014-15 - Jim Phelan Award)

7 - Number of NCAA appearances at West Virginia (2008, 2009, 2010, 2011, 2012, 2015, 2016)

9 - Top-10 final poll rankings

10 - Conference tournament titles

12 - Number of All-Americans in coaching tenure (Bobby Brannan - 1998, Da'Sean Butler - 2010, Danny Fortson 1995-1997, DerMarr Johnson - 2000, Kevin Jones - 2012, Steve Logan - 2001-2002, Kenyon Martin - 1999-2000, Pete Mickeal - 2000, Ruben Patterson - 1998, Juwan Staten - 2015, Nick Van Exel - 1993, Dontonio Wingfield · 1994)

13 - Conference regular season titles

14 - Consecutive NCAA Tournament appearances at Cincinnati (1992-2005

18 - NBA Draft picks, including six first round selections and four lottery picks (Marcel Boyce - 1987; Corie Blount and Nick Van Exel - 1993; Dontonio Wingfield - 1994; Danny Fortson - 1997; Ruben Patterson - 1998; Melyin Levett - 1999; Kenyon Martin, DerMarr Johnson and Pete Mickeal - 2000; Kenny Satterfield - 2001; Steve Logan - 2002; Jason Maxiell - 2005; James White - 2006; Joe Alexander - 2008; Bill Walker - 2008; Da Sean Butler and Devin Ebanks - 2010)

22 - NCAA Tournament appearances

28 - Number of 20-win seasons in his 35 years as a head coach, including 16 seasons of 25 wins or more

30 - Postseason appearances; 22 NCAA appearances, six NIT appearances (two at Akron; two at Cincinnati; one at Kansas State; one at West Virginia) and two NAIA

64 - All-Conference selections in Division I (43 at Cincinnati; three at Akron; two at Kansas State; 16 at West Virginia)

	EST ALL-TIME DIVISION I	
	Coach	Wins
1.	Mike Krzyzewski	1,066
2.		902
3.	Jim Boeheim	901
4.	Dean Smith	879
5.	Adolph Rupp	876
6.	Jim Calhoun	873
7.	Jim Phelan	830
8.	Rollie Massimino	815
9.	Bob Huggins	813
10.	Roy Williams	807
11.	Eddie Sutton	806
12.	Lefty Driesell	786
13.	Lute Olson	780
14.	Lou Henson	779
15.	Rick Pitino	768
16.	Ed Diddle	759
17.	Henry Iba	755
18.	Bo Ryan	747
19.	Phog Allen	746
20.	John Chaney	741

Milestone Wins

91-59

65-56

79-69 102-77

69-56

80-54 81-60

90-53

81-52 74-65

90-52

95-43 77-54

63-62

70-68

83-69

112-67

1 - at Oberlin (11/22/80) 50 - vs. Mercyhurst (1/6/83) 100 - vs. Tennessee Tech (2/10/86) 150 - vs. Stephen F. Austin (12/3/88)
200 - vs. Xavier (1/30/91)
250 - vs. DePaul (1/30/93)
300 - at Dayton (1/26/95)
350 - vs. DePaul (2/1/97)
400 - vs. UNC Wilmington (12/30/98)
450 - vs. Youngstown State (12/20/00)
500 - vs. Boston University (3/15/02)
550 – vs. Jackson State (12/20/04)
600 - at Canisius (12/22/07)
650 - vs. Marquette (12/29/09)
700 - vs. Missouri State (12/22/11)
750 - vs. NC State (12/20/14)
800 - vs. UMKC (12/17/16)

Bv School

School	Tenure	Won	Lost	Pct.	
Walsh	3 years	71	26	.732	
Akron	5 years	97	46	.678	
Cincinnati	16 years	399	127	.759	
Kansas State	1 year	23	12	.657	
West Virginia	10 years	223	116	.659	

Coaching Honors

2014-15 Season Big 12 Coach of the Year National Coach of the Year (Jim Phelan Award) West Virginia State Sportswriters Coach of the Year NABC District 8 Coach of the Year 2009-10 Season West Virginia State Sportswriters Coach of the Year Big East Tournament Champions 2008-09 Season West Virginia State Sportswriters Coach of the Year 2007-08 Season West Virginia State Sportswriters Coach of the Year 2006-07 Season USBWA District VI Coach of the Year Big 12 Coach of the Year by the Kansas City Star 2004-05 Season Conference USA Coach of the Decade 2003-04 Season Conference USA Regular Season Champions Conference USA Tournament Champions 2001-02 Season Conference USA Regular Season Champions Conference USA Tournament Champions National Coach of the Year (ESPN.com) 2000-01 Season Conference USA Regular Season Champions 1999-00 Season Conference USA Regular Season Champions Conference USA Coach of the Year Ohio College Coach of the Year National Coach of the Year (The Sporting News) 1998-99 Season Conference USA Regular Season Champions Conference USA Coach of the Year 1997-98 Season Conference USA Regular Season Champions Conference USA Tournament Champions Conference USA Coach of the Year National Coach of the Year (Basketball Times) 1996-97 Season Conference USA Regular Season Champions 1995-96 Season Conference USA Regular Season Champions Conference USA Tournament Champions Mideast Coach of the Year (Basketball Times) Ohio College Coach of the Year 1994-95 Season Great Midwest Tournament Champions 1993-94 Season Great Midwest Tournament Champions 1992-93 Season Great Midwest Conference Season Champions Great Midwest Tournament Champions Great Midwest Conference Coach of the Year National Coach of the Year (Playboy) 1991-92 Season Great Midwest Conference Season Champions Great Midwest Tournament Champions Great Midwest Conference Coach of the Year District 4 Coach of the Year (USBWA) Ohio College Coach of the Year Midwest Coach of the Year (Basketball Times) National Co-Coach of the Year (Hoop Scoop) 1989-90 Season Metro Conference Coach of the Year 1985-86 Season Ohio Valley Conference Champions Ohio Valley Coach of the Year 1984-85 Season Ohio Valley Coach of the Year 1982-83 Season Mid-Ohio Conference Champions NAIA District Champions Mid-Ohio Conference Coach of the Year NAIA District 22, NAIA Area 6 Coach of the Year

1981-82 Season

Mid-Ohio Conference Champions Mid-Ohio Conference Coach of the Year

NAIA District 22 Coach of the Year





Scored 11 points against Texas Tech

131 games played - eighth most in school history

Averaging 13.5 points, 7.0 boards in last 2 games

Ranks seventh nationally in steals per game Leads WVU with a +/- of +362 this season

Notes

Probable Mountaineer Starters

Name	Pos.	Ht.	Wt.	CI.	Statistics
Nathan Adrian	F	6-9	235	Sr.	10.3 ppg, 6.1 rpg
Elijah Macon	F	6-9	240	Jr.	5.5 ppg, 3.5 rpg
Daxter Miles Jr.	G	6-3	200	Jr.	8.9 ppg, 2.1 rpg
Jevon Carter	G	6-2	200	Jr.	12.6 ppg, 4.7 rpg
Tarik Phillip	G	6-3	195	Sr.	9.5 ppg, 2.8 rpg
	Nathan Adrian Elijah Macon Daxter Miles Jr. Jevon Carter	Nathan Adrian F Elijah Macon F Daxter Miles Jr. G Jevon Carter G	Nathan AdrianF6-9Elijah MaconF6-9Daxter Miles Jr.G6-3Jevon CarterG6-2	Nathan Adrian F 6-9 235 Elijah Macon F 6-9 240 Daxter Miles Jr. G 6-3 200 Jevon Carter G 6-2 200	Nathan Adrian F 6-9 235 Sr. Elijah Macon F 6-9 240 Jr. Daxter Miles Jr. G 6-3 200 Jr. Jevon Carter G 6-2 200 Jr.

Mour	ntaineers Off The B	ench				
No.	Name	Pos.	Ht.	Wt.	CI.	Statistics
23	Esa Ahmad	F	6-8	225	So.	11.7 rpg, 4.1 rpg
15	Lamont West	F	6-8	215	r-Fr.	6.4 ppg, 2.0 rpg
0	Teyvon Myers	G	6-2	185	Sr.	6.3 ppg, 1.3 rpg
20	Brandon Watkins	F	6-9	225	Sr.	5.3 ppg, 3.3 rpg
50	Sagaba Konate	F	6-8	250	Fr.	4.7 ppg, 2.9 rpg
3	James Bolden	G	6-0	160	r-Fr.	4.4 ppg, 1.1 rpg
25	Maciej Bender	F	6-10	240	Fr.	1.9 ppg, 1.4 rpg
13	James Long	G	5-11	180	Sr.	1.8 ppg, 0.3 rpg
14	Chase Harler	G	6-3	200	Fr.	1.8 ppg, 0.5 rpg
21	Logan Routt	F	6-11	250	r-Fr.	1.1 ppg, 1.1 rpg

Notes Career-high 27 points in win over No. 2 Kansas Career-high 23 points vs. Texas on Monday Career-high 16 points at Texas Shooting 60.2 percent from the field WVU freshmen record with 40 blocks Scored 17 points in 10 minutes at Oklahoma Played for Poland in U2O European Champ. Career best 10 points against Manhattan Two-time W.Va. State Player of the Year Had four points against UMKC

Probable TCU Starters

No.	Name	Pos.	Ht.	Wt.	CI.	Statistics
10	Vlad Brodziansky	F	6-11	220	Jr.	13.6 ppg, 5.7 rpg
15	JD Miller	F	6-8	235	So.	7.8 ppg, 3.3 rpg
0	Jaylen Fisher	G	6-2	195	Fr.	9.8 ppg, 2.0 rpg
25	Alex Robinson	G	6-1	180	So.	11.3 ppg, 2.8 rpg
34	Kenrich Williams	G	6-7	210	Jr.	9.9 ppg, 9.2 rpg

Scouting TCU

- TCU is 17-11 overall and 6-9 in the Big 12 Conference following an 87-68 loss at Kansas on Wednesday.
- The Horned Frogs have lost four in a row and eight of their last 11 contests.
- TCU is 13-4 at home this season, including a 4-3 mark in home Big 12 games.
- Jamie Dixon, a TCU graduate and 13-year head coach at Pitt, is 345-134 in his 14th season as a head coach.

Series Record Against TCU

- West Virginia is 10-0 all-time against TCU, including an 82-70 win in Morgantown on Jan. 7 this season.
- All 10 meetings have come since both teams joined the Big 12 in 2012.
- The two teams met three times last season, including the quarterfinal round of the Big 12 Championship.
- WVU is 4-0 all-time against TCU in Fort Worth.
- Bob Huggins is 13-0 all-time against TCU. He was 3-0 while he was the head coach at Cincinnati and 10-0 at WVU.
- Jamie Dixon is 12-8 all-time against WVU. He was 12-7 while at Pitt and 0-1 at TCU.

WVU Basketball Tradition

- This is the 108th season and 114th year overall for West Virginia basketball, which began in 1903.
- The Mountaineers own a 1,724-1,065 all-time record in intercollegiate basketball competition, ranking the Mountaineers 23rd in wins among all Division I schools.
- WVU has earned 27 NCAA berths and 16 NIT trips since 1941, and has finished in the Top 25 19 times, including an amazing nine straight years from 1955-63.
- In the past 12 years, WVU has reached the NCAA Sweet 16 in 2015, NIT First Round in 2014, NCAA Second Round in 2012, NCAA Third Round in 2011, the NCAA Final Four in 2010, made the NCAA Tournament in 2009, reached the NCAA Sweet 16 in 2008, won the NIT in 2007, reached the NCAA Sweet 16 in 2006 and made it to the NCAA Elite Eight in 2005.
- In 1958, the Mountaineers finished the regular season ranked No. 1 in both polls and in 1959, West Virginia, led by All-America guard Jerry West, lost in the NCAA finals to California.
- West Virginia has had 11 first team All-Americans, headlined by West, who went on to become one of basketball's all-time greats with the NBA's Los Angeles Lakers.
- Most recently, Juwan Staten was named to the Lute Olson All-America team in 2015, Da'Sean Butler earned All-America first team honors in 2010 by John Wooden and *Basketball Times* and Kevin Jones earned All-America first team honors in 2012 by John Wooden.
- Besides West, some of basketball's biggest names have been affiliated with the Old Gold & Blue, including former Lakers coach and general manager Fred Schaus, former NBA President of Basketball Operations Rod Thorn and former Utah Jazz broadcaster and NBA Hall of Famer "Hot Rod" Hundley.
- West Virginia has played in four different home venues: the ROTC Armory (1903-15), The Ark (1916-27), Stansbury Hall (1928-69) and the WVU Coliseum (1970-present). When the WVU Coliseum was dosed due to asbestos removal during the 1999-2000 season, WVU played home games in Charleston, Wheeling and Fairmont.

When West Virginia ...

Plays a home game: 15-2 Plays a road game: 5-3 Plays a game at a neutral site: 2-1 Plays a Big 12 game: 10-5 Plays a non-conference game: 12-1

Plays on Sunday: I-O Plays on Monday: 3-1 Plays on Tuesday: 4-1 Plays on Wednesday: 2-1 Plays on Thursday: I-O Plays on Friday: 3-1 Plays on Saturday: 8-2

Wears white uniforms: 12-4 Wears blue uniforms: 5-2 Wears gold uniforms: 5-0 Wears black uniforms: 0-0

Wins the tipoff: 8-4 Is ahead at halftime: 19-4 Is behind at halftime: 2-2 Is tied at halftime: 1-0 Plays an overtime game: 1-3 Leads by 10 or more points: 19-3 Trails by 10 or more points: 2-3 Leads entering the final minute: 22-2 Is behind entering the final minute: 0-4 Is tied entering the final minute: 0-0

Shoots 50% or better from the field: 5-0 Shoots less than 50% from the field: 17-6 Allows the opponent to shoot 50% or better: 0-3 Holds the opponent to less than 50%: 22-3 Outshoots the opponent: 17-1

Outrebounds the opponent: 13-5 Is outrebounded by the opponent: 6-1 Has the same number of rebounds as the opponent: 3-0 Outscores the opponent in bench scoring: 20-5 Is outscored by the opponent's bench: 2-1 Scores the same as the opponent's bench: 0-0

Shoots more free throws than the opponent: 15-2 Shoots fewer free throws than the opponent: 6-4 Shoots the same number of free throws as the opponent: 1-0 Commits more fouls than the opponent: 5-5 Commits fewer fouls than the opponent: 16-1 Commits the same number of fouls as the opponent: 1-0 Has more turnovers than the opponent: 0-4 Has fewer turnovers than the opponent: 22-2 Has the same number of turnovers as the opponent: 0-0

Scores less than 60 points: 0-0 Scores 60-69 points: 2-0 Scores 70-79 points: 2-4 Scores 80 or more points: 18-2 Allows the opponent less than 60 points: 8-0 Allows the opponent 60-69 points: 8-0 Allows the opponent 70-79 points: 6-2 Allows the opponent more than 80 points: 0-4

West Virginia In Its 22 Wins/6 Losses

WVU's field goal percentage: 47.8/44.2 WVU's free throw percentage: 68.2/67.6 WVU's 3 point field goal percentage: 36.9/35.5 WVU's offensive rebounds/game: 14.7/13.8 WVU's rebounds/game: 38.0/35.2 WVU's rebound margin/game: -3.6/+0.8 WVU's rebound margin/game: -3.6/+0.8 WVU's unovers/game: 115.7/16.0 WVU's points/game: 87.2/78.3 Opponent's field goal percentage: 40.6/48.3 Opponent's timovers/game: 23.2/15.7 Opponent's tree throw attempts/game: 20.6/29.5

Wins are first, followed by losses





Last Year at Home

No. 10/10 West Virginia 73, TCU 42 Feb. 13, 2016 • WVU Coliseum Moraantown. W.Va.

			Total	3-Ptr		Rel	boun	ds							
22	Player		FG-FGA	FG-FGA	FT-FTA	Off	Def	Tot	PF	TP	A	то	Blk	Stl	Min
23	Abron, Devonta	f	0-2	0-0	0-0	0	3	3	5	0	0	2	2	0	12
33	Washburn, Chris	f	1-4	0-0	1-5	1	8	9	4	3	3	7	1	0	28
01	Collins, Chauncey	9	7-15	3-6	3-6	1	3	4	4	20	0	4	0	1	37
03	Trent, Malique	9	4-9	0-1	1-3	0	2	2	2	9	3	4	0	4	24
11	Parrish, Brandon	9	1-5	0-0	1-3	1	4	5	1	3	2	0	0	0	35
00	Shreiner, Lyrik		0-0	0-0	1-2	0	2	2	1	1	0	1	0	0	7
02	Williams, Michael		0-2	0-1	0-0	0	3	3	4	0	1	2	0	1	18
10	Brodziansky, Vlad		1-3	0-0	0-0	0	1	1	2	2	0	3	1	0	20
15	Miller, JD		1-4	0-0	2-4	2	4	6	2	4	1	2	1	0	17
20	Dry, Dalton		0-1	0-0	0-0	0	0	0	0	0	0	1	0	0	2
	Team					0	0	0							
	Totals		15-45	3-8	9-23	5	30	35	25	42	10	26	5	6	200
	FG % 1st Half: 8-20 40	0.0% 2r	nd half 7	-25 28	ng, Ga	me: 1	15-45	3	3 3%						Deadba
				1-4 25.			3-8		7.5%						Rebound
	FT % 1st Half: 4-11 3i	5.4% 2r	nd half: 5	-12 41.	7% Gai	me:	9-23	3	9.1%						6
we	st Virginia 73 • 20-5/9	-3													
			Total	3-Ptr			boun								
22	Player			FG-FGA		Off		Tot		TP	A	TO	Blk	Stl	Min
11	Adrian, Nathan	f	2-5	1-2	0-1	3	3	6	4	5	2	0	0	1	25
23	Ahmad, Esa	f	4-7	0-0	6-6	2	3	5	2	14	0	2	0	1	22
41	Williams, Devin	с	3-11	0-0	5-10	1	12	13	2	11	1	2	1	2	27
02	Carter, Jevon	g	2-6	0-3	0-3	2	2	4	2	4	2	1	0	3	19
04	Miles Jr., Daxter	g	1-5	1-3	0-0	2	1	3	2	3	0	1	0	0	15
00	Myers, Teyvon		1-4	0-0	0-0	0	0	0	2	2	1	2	0	1	11
01	Holton, Jonathan		6-8	1-2	1-2	1	6	7	2	14	5	0	0	2	18
05	Paige, Jaysean		3-10	1-4	3-4	2	5	7	1	10	2	2	1	4	28
12	Phillip, Tarik		1-4	0-2	2-4	2	1	3	1	4	1	1	0	1	17
20	Watkins, Brandon		0-2	0-0	0-0	0	0	0	0	0	0	0	0	0	2
30	Romeo, Richard		0-0	0-0	2-2	0	0	0	0	2	0	0	0	0	2
45	Macon, Elijah		1-2	0-0	2-2	0	0	0	2	4	0	0	0	0	14
	Team					2	0	2	1						
	Totals		24-64	4-16	21-34	17	33	50	21	73	14	11	2	15	200
		17% 20	nd half is	⊧28 32					7 5%						
				1-28 32. 1-6 16		me: 2	24-64 4-16		7.5%						Deadba
3				3-23 56.		ne: 2			1.8%						6
	ials: Joe DeRosa, Michael S			88											
	nnical fouls: TCU-None. Wes ndance: 13137	si virginia-	I EAM.												
	t Time: 12:02 End Time: 2:0	6													
Abri	on (TCU) fouled out with 8:28	3 remaining	g in the ga	me.											
<u></u>	re by periods	1st	2nd T	otal					In	0		2nd	-		
TC		22		42			Point	s	Paint	T/		2nd Chano			Bench
															12
	st Virginia	41	32	73			TCU		24 36	1		5 11		B 2	12 40

Last FG - TCU OT-00:01, WVU OT-00:07. Largest lead - TCU by 1 1st-18:39, WVU by 32 2nd-00:16.

Recap

"Press" Virginia caused 26 TCU turnovers and limited the Horned Frogs to a season low 42 points during the 73-42 victory at the WVU Coliseum in Morgantown, West Virginia.

West Virginia junior forward Devin Williams scored 11 points and grabbed 13 rebounds - his 28th career double double - including his 1,000 career point as a Mountaineer, becoming the 50th player in school history to do so.

Freshman Esa Ahmad led a balanced attack with a season-high 14 points, while senior forward Jonathan Holton contributed 14 points and seven rebounds in his first action following a four game suspension.

Senior guard Jaysean Paige came off the bench to add 10 for 10th ranked West Virginia, now 20-5, 9-3.

This game was over by halftime when the Mountaineers took a 41 22 advantage into the locker room, West Virginia's points coming mostly on baskets in the paint or the result of TCU turnovers. The Horned Frogs' 15 first-half miscues resulted in 17 West Virginia points.

The key flurry came during four-minute flurry midway through the first half when the Mountaineers used an 18-5 run to build a 22-7 lead. Threes by Daxter Miles Jr. and Jaysean Paige got things going, and then Ahmad took over with baseline baskets or drives to the rim resulting in free throws

West Virginia's biggest lead was 32 points with 16 seconds remaining.

Neither team shot well, WVU hitting on 24 of its 64 field goal attempts for 37.5 percent while TCU finishing just 15-of-45 for 33.3 percent.

The Mountaineers had a 50-35 advantage on the glass and came up with 15 steals.

Chauncey Collins led all scorers with 20 points for TCU, now 11-14, 2-10

This 31-point victory was in stark contrast to the 2015 game when the Mountaineers needed two free throws from freshman Jevon Carter to knock off the Horned Frogs in overtime.

A crowd of 13,137 watched the game.

Notebook

- West Virginia sweeps the season series from TCU for the fourth consecutive year since joining the Big 12 Conference in 2012.
- TCU's 42 points were the lowest in a conference game since Bob Huggins has been at West Virginia. It was the second lowest score by an opponent since Huggins has been at WVU (Duquesne, 39).

Last Year at TCU

No. 17/15 West Virginia 95, TCU 87 Jan. 4, 2016 • Schollmaier Arena

Fort Worth. Texas

446	st Virginia 95 • 13-1	; 2-0 6		Z Total	3-Ptr			houni								
	Player				3-Ptr FG-FGA	ET.ETA		bouni Def		PF	тр	A	то	DIL	Stil	Min
01	Holton, Jonathan		f	6-8	0-1	3-3	3	3	6	4	15	0	2	1	1	24
23	Ahmad, Esa		f	0-0	0-1	0-0	0	0	0	2	0	1	2	1	1	15
41	Williams, Devin		f	3-8	0-0	7-8	2	4	6	5	13	1	3	1	o	12
02	Carter, Jevon		9	5-8	2-4	1-4	0	4	4	3	13	5	5	0	1	31
04	Miles Jr., Daxter		g	4-8	3-5	3-8	1	2	3	1	14	1	1	0	2	26
00	Myers, Teyvon		а	0-1	0-1	0-0	0	0	0	0	0	1	1	0	1	7
05	Paige, Javsean			6-8	2-2	6-8	1	3	4	4	20	3	1	0	1	15
11	Adrian, Nathan			0-0	0-1	0-0	0	1	1	4	0	1	1	0	1	18
12	Phillip, Tarik			5-8	2-2	6-8	0	2	2	1	18	3	3	0	-1	26
20	Watkins, Brandon			1-1	0.0	0-0	2	3	5	4	2	1	2	2	1	17
45	Macon, Elijah			0-0	0-0	0-0	0	1	1	5	0	0	1	0	o	9
+5	Team						1	2	3		Ŭ			Ŭ	Ĭ	
-	Totals			30-52	9-17	26-39	10	25		33	95	17	22	5	10	200
3	FG % 1st Half: 14-28 FG % 1st Half: 3-9 FT % 1st Half: 14-19 U 87 • 8-6; 0-2 Big 1	50.0% 33.3% 73.7% 2	2r	id half: 1 id half: id half: 1	5-8 75.0	0% Ga	me: : me: : me: :	9-17	5	7.7% 2.9% 6.7%						Deadba teboun 4
	0 01 0 0, 0 2 Big i	-		Total	3-Ptr		Rel	houni	1s							
	Player			EG-EGA	FG-FGA	FT-FTA	Off	Def	Tot	PF	TP	Α	то	Blk	Stil	Min
	Player Brodziansky, Vlad		f	FG-FGA	FG-FGA 0+0	FT-FTA 6-7	Off 0	Def 4	Tot 4	PF 1	TP 8	A	то 0	Blk	Stl	
10	Brodziansky, Vlad		f						4	1						17
10 32	Brodziansky, Vlad Shepherd, Karviar		f	1-4 4-9	0-0	6-7	0	4		1	8	1	0	0	0	17 24
10 32 02	Brodziansky, Vlad		f	1-4	0-0	6-7 10-11	0	4	4	1	8 18	1	0	0	0	17 24 28
10 32 02 03	Brodziansky, Vlad Shepherd, Karviar Williams, Michael Trent, Malique		f g g	1-4 4-9 1-3	0-0 0-0 1-2	6-7 10-11 4-4	0 2 0	4 3 0	4 5 0	1 3 3	8 18 7 15	1 0 3	0 0 1 4	0 1 0	0 0 1	17 24 28 29
10 32 02 03 11	Brodziansky, Vlad Shepherd, Karviar Williams, Michael Trent, Malique Parrish, Brandon		f	1-4 4-9 1-3 5-11	0-0 0-0 1-2 0-1	6-7 10-11 4-4 5-6	0 2 0 0	4 3 0	4 5 0 0 6	1 3 3 5	8 18 7 15 5	1 0 3 1	0	0 1 0	0 0 1 4	17 24 28 29 28
10 32 02 03 11 00	Brodziansky, Vlad Shepherd, Karviar Williams, Michael Trent, Malique		f g g	1-4 4-9 1-3 5-11 2-5	0-0 0-0 1-2 0-1 1-2	6-7 10-11 4-4 5-6 0-0	0 2 0 0	4 3 0 0 5	4 5 0	1 3 3 5 4	8 18 7 15	1 0 3 1	0 0 1 4 3	0 1 0 0	0 0 1 4 1	17 24 28 29 28 1
10 32 02 03 11 00 01	Brodziansky, Vlad Shepherd, Karviar Williams, Michael Trent, Malique Parrish, Brandon Shreiner, Lyrik		f g g	1-4 4-9 1-3 5-11 2-5 1-3	0-0 0-0 1-2 0-1 1-2 0-0	6-7 10-11 4-4 5-6 0-0 0-0	0 2 0 0 1	4 3 0 0 5 0	4 5 0 6 0	1 3 3 5 4 1	8 18 7 15 5 2	1 0 3 1 1 0	0 0 1 4 3 0	0 1 0 0 1 0	0 0 1 4 1 0	17 24 28 29 28 1 36
10 32 02 03 11 00 01 15	Brodziansky, Vlad Shepherd, Karviar Williams, Michael Trent, Malique Parrish, Brandon Shreiner, Lyrik Collins, Chauncey		f g g	1-4 4-9 1-3 5-11 2-5 1-3 6-13	0-0 0-0 1-2 0-1 1-2 0-0 4-8	6-7 10-11 4-4 5-6 0-0 0-0 4-4	0 2 0 0 1 0	4 3 0 5 0 3	4 5 0 6 0 3	1 3 5 4 1 2	8 18 7 15 5 2 20	1 0 3 1 1 0 2	0 0 1 4 3 0 5	0 1 0 0 1 0 0	0 0 1 4 1 0 0	17 24 28 29 28 1 36 18
10 32 02 03 11 00 01 15 23	Brodziansky, Vlad Shepherd, Karviar Williams, Michael Trent, Malique Parrish, Brandon Shreiner, Lyrik Collins, Chauncey Miller, JD		f g g	1-4 4-9 1-3 5-11 2-5 1-3 6-13 1-4	0-0 0-0 1-2 0-1 1-2 0-0 4-8 0-0	6-7 10-11 4-4 5-6 0-0 0-0 4-4 5-6	0 2 0 0 1 0 0 2	4 3 0 5 0 3 3	4 5 0 6 0 3 5	1 3 5 4 1 2 1	8 18 7 15 5 2 20 7	1 0 3 1 1 0 2 1	0 0 1 4 3 0 5 1	0 1 0 1 0 0 0 0	0 0 1 4 1 0 0 0	17 24 28 29 28 1 36 18 36
10 32 02 03 11 00 01 15 23	Brodziansky, Vlad Shepherd, Karviar Williams, Michael Trent, Malique Parrish, Brandon Shreiner, Lyrik Collins, Chauncey Miller, JD Abron, Devonta		f g g	1-4 4-9 1-3 5-11 2-5 1-3 6-13 1-4 0-0	0-0 0-0 1-2 0-1 1-2 0-0 4-8 0-0 0-0	6-7 10-11 4-4 5-6 0-0 0-0 4-4 5-6 0-0	0 2 0 1 0 0 2 0 2 0	4 3 0 5 0 3 3 0	4 5 0 6 0 3 5 0	1 3 5 4 1 2 1 2	8 18 7 15 5 2 20 7 0 5	1 0 3 1 1 0 2 1 0	0 0 1 4 3 0 5 1 0	0 1 0 1 0 0 0 0 0	0 1 4 1 0 0 0	17 24 28 29 28 1 36 18 36
10 32 02 03 11 00 01 15 23	Brodziansky, Vlad Shepherd, Karviar Williams, Michael Trent, Malique Parrish, Brandon Shreiner, Lyrik Collins, Chauncey Miller, JD Abron, Devonta Washburn, Chris		f g g	1-4 4-9 1-3 5-11 2-5 1-3 6-13 1-4 0-0	0-0 0-0 1-2 0-1 1-2 0-0 4-8 0-0 0-0	6-7 10-11 4-4 5-6 0-0 0-0 4-4 5-6 0-0	0 2 0 0 1 0 0 2 0 2 0 1	4 3 0 5 0 3 3 0 2	4 5 0 0 6 0 3 5 0 3	1 3 5 4 1 2 1 2 5	8 18 7 15 5 2 20 7 0	1 0 3 1 1 0 2 1 0	0 0 1 4 3 0 5 1 0	0 1 0 1 0 0 0 0 0	0 1 4 1 0 0 0	17 24 28 29 28 1 36 18 3 16
3i Offic Tech	Brodziansky, Vlad Shepherd, Karviar Williams, Michael Trent, Malique Parrish, Brandon Shreiner, Lyrik Collins, Chauncey Miller, JD Abron, Devonta Washburn, Chris Team		f g g g g g g g g g g g g g g g g g g g	1-4 4-9 1-3 5-11 2-5 1-3 6-13 1-4 0-0 2-2 23-54 d half: 1 d half: 1 n Daily	0-0 0-0 1-2 0-1 1-2 0-0 4-8 0-0 0-0 0-0 0-0 0-0 0-0 0-0 0-0 0-0 3-6 5.86.3	6-7 10-11 4-4 5-6 0-0 0-0 4-4 5-6 0-0 1-2 35-40 4% Gai 7% Gai	0 2 0 1 0 0 2 0 2 0 1 3 9 9	4 3 0 5 0 3 3 3 0 2 1 21 23-54 6-13	4 5 0 6 0 3 5 0 3 4 30 4 4	1 3 5 4 1 2 1 2 5	8 18 7 15 5 2 20 7 0 5	1 0 3 1 1 0 2 1 0 3	0 0 1 4 3 0 5 1 0 4	0 1 0 1 0 0 0 0 1	0 0 1 4 1 0 0 0 1 3 3 10	17 24 28 29 28 1 36 18 3 16 200
10 32 02 03 11 00 01 15 23 33 31 00ftic Tech Atter	Brodziansky, Vlad Shepherd, Karviar Williams, Michael Trent, Malique Parrish, Brandon Shreiner, Lyrik Collins, Chauncey Miller, JD Abron, Devonta Washburn, Chris Team Washburn, Chris Teath Totals FG % tat Halt: 11-25 FG % tat Halt: 3-7 FT % tst Halt: 3-7 FT % tst Halt: 3-7 FT % tst Halt: 3-7	42.9% 88.0% Maxwe	f g g g g g g g g g g g g g g g g g g g	1-4 4-9 1-3 5-11 2-5 1-3 6-13 1-4 0-0 2-2 23-54 d half: 1 d half: 1 d half: 1 n Daily . TCU-Wa	0-0 0-0 1-2 0-1 1-2 0-0 4-8 0-0 0-0 0-0 0-0 0-0 0-0 0-0 0-0 0-0 3-6 5.86.3	6-7 10-11 4-4 5-6 0-0 0-0 4-4 5-6 0-0 1-2 35-40 4% Gai 7% Gai	0 2 0 0 1 0 0 2 0 1 3 9 me: 2 me: 2	4 3 0 5 0 3 3 3 0 2 1 21 23-54 6-13	4 5 0 6 0 3 5 0 3 4 30 4 4	1 3 5 4 1 2 1 2 5 27 2.6% 6.2%	8 18 7 15 5 2 20 7 0 5	1 0 3 1 1 0 2 1 0 3 1 2 1 2 1 2	0 0 1 4 3 0 5 1 0 4	0 1 0 1 0 0 0 0 1	0 0 1 4 1 0 0 0 0 1 3 10	17 24 28 29 28 1 36 18 3 16 200
10 32 02 03 11 00 01 15 23 33 31 0ffic Tech Atter	Brodziansky, Vlad Shepherd, Karviar Williams, Michael Trent, Malique Parrish, Brandon Shreiner, Lyrik Collins, Chauncey Miller, JD Abron, Devonta Washburn, Chris Team Washburn, Chris Teatl FG % Ist Hall: 11-25 FG % Ist Hall: 12-25 FG % Ist Hall: 12-25 Hall: 22-25 Hall:	42.9% 88.0% Maxwel -Phillip,	f g g g a a 2r 2r 2r 2r 1, Doo Tarik	1-4 4-9 1-3 5-11 2-5 1-3 6-13 1-4 0-0 2-2 23-54 dhalf: 1 dhalf: 1 dhalf: 1 n Daily . TCU-Wa	0-0 0-0 1-2 0-1 1-2 0-0 4-8 0-0 0-0 0-0 6-13 2-29 41. 3-6 50. 3-15 86. 3-15 86.	6-7 10-11 4-4 5-6 0-0 0-0 4-4 5-6 0-0 1-2 35-40 4% Gai 7% Gai	0 2 0 0 1 0 0 2 0 1 3 9 me: 2 me: 2	4 3 0 5 0 3 3 3 0 2 1 21 23-54 6-13	4 5 0 6 0 3 5 0 3 4 30 4 8	1 3 5 4 1 2 1 2 5 27 2.6% 6.2% 7.5%	8 18 7 15 5 2 20 7 0 5 87	1 0 3 1 1 0 2 1 0 3 12	0 0 1 4 3 0 5 1 0 4 18	0 1 0 1 0 0 0 0 1 1 3	0 0 1 4 1 0 0 0 0 1 3 10 8 8 8 8 8 8 8 8 8 8 8 8 8 8 8 8 8 8	Min 17 24 28 29 28 1 36 18 3 16 200 0 eadba 2 200 0 eadba 2 8 8 8 9 28 10 28 28 10 28 28 10 28 29 28 28 29 28 28 29 28 28 29 28 28 29 28 29 28 28 29 28 29 28 29 28 29 28 29 28 29 28 29 28 29 28 29 28 29 28 29 28 28 29 28 28 29 28 28 29 28 28 29 28 28 29 28 28 29 28 28 29 28 28 29 28 28 29 28 28 29 28 28 29 28 28 29 28 28 29 28 28 29 28 28 29 28 28 29 28 28 29 28 29 28 28 29 28 28 20 20 20 20 20 20 20 20 20 20 20 20 20

Recap

Last FG - WVU 2nd-00:34, TCU 2nd-00:22. Largest lead - WVU by 12 2nd-01:22, TCU by 7 2nd-16:02.

Jaysean Paige scored 20 points and Tarik Phillip added 18 to lead 17th-ranked West Virginia to a 95-87 come from behind victory over TCU at Schollmaier Arena in Fort Worth, Texas.

Score tied - 5 times. Lead changed - 6 time

The fired-up Horned Frogs led by seven early in the second half, and had a one-point advantage with 5:56 remaining before Paige and Phillip took over.

Phillip's 3 started a three-minute flurry that saw the Mountaineers outscore TCU 14-2 to turn a one-point deficit into an 11-point lead with 2:58 to go.

Paige scored 18 of his 20 points in the second half, with nine of those coming inside the 6-minute mark.

The critical moment came with 3:16 remaining and West Virginia ahead by five, 82-77, when Chris Washburn was called for two fouls, one of those a technical, leading to a pair of Paige free throws and another free throw by Jevon Carter.

Then, 18 seconds later, Paige banked in a 3 from the corner to give West Virginia its biggest lead of the game at 88-77. Therefore, during that 18-second sequence the Mountaineers scored six out of a potential seven points, which basically turned out to be the difference in the game

The Mountaineers (13-1, 2-0) played like a team that was on the road for six days, West Virginia continuing on from Manhattan, Kansas, after its double-overtime victory at Kansas State two days earlier. West Virginia committed 33 fouls that led to 40 TCU free throws, turned the ball over 22 times and missed 13 free throws - eight of those coming in the second half.

Paige, the Big 12 Player of the Week following his 25-point performance at Kansas State, and Phillip combined to produce 38 of West Virginia's 40 bench points.

Jonathan Holton led the starters with 15 points and six rebounds: Daxter Miles Jr. had 14 points and Carter and Devin Williams scored 13 points each. Foul trouble limited Williams to just 12 minutes of action before he fouled out with 54 seconds left.

The Mountaineers shot 57.7 percent from the floor (30 of 52), including 52.9 percent from 3 (9 of 17).

TCU (8-6, 0-2) got 20 points off the bench from guard Chauncey Collins and 18 points and five rebounds from Karviar Shepherd.

The two teams combined to commit 60 fouls and shoot 79 free throws.

Notebook

- WVU improved to 4-0 in games at TCU.
- . WVU won three consecutive road games for the first time since the 1988-89 season

Two Years Ago at TCU No. 17/15 West Virginia 78, TCU 67

Jan. 3, 2015 • Wilkerson-Greines Athletic Center Fort Worth Texas

West Virginia 78 • 13-1: 1-0

we	st Virginia 78 • 13-1	1-0														
				Total	3-Ptr			boun								
22	Player		_		FG-FGA			Def			TP		TO		Stl	Mir
01	Holton, Jonathan		f	3-4	0-0	3-4	1	2	3	3	9	0	2	1	1	20
05	Williams, Devin		f	4-7	0-0	6-6	2	6	8	3	14	1	4	1	0	25
00	Paige, Jaysean		g	4-8	2-4	0-0	3	0	3	3	10	1	0	0	1	28
04	Miles Jr., Daxter		g	4-10	0-0	1-3	1	2	3	3	9	1	1	0	2	23
14	Browne, Gary		g	5-11	0-1	6-9	1	1	2	3	16	2	1	0	0	23
02	Carter, Jevon			3-12	1-3	0-0	1	3	4	3	7	6	1	0	6	35
10	Connor, Chase			0-1	0-1	0-0	0	0	0	1	0	0	0	0	1	3
11	Adrian, Nathan			1-5	0-2	1-1	0	0	0	2	3	0	0	0	0	19
12	Phillip, Tarik			1-1	0-0	0-2	1	2	3	3	2	0	0	0	1	g
20	Watkins, Brandon			3-7	0-0	0-1	5	3	8	4	6	0	2	0	0	7
45	Macon, Elijah			0-0	0-0	2-2	2	1	3	5	2	0	2	0	0	8
	Team						4	2	6				1			
	Totals			28-66	3-11	19-28	21	22	43	33	78	11	14	2	12	200
3	FG % 1st Half: 2-6	35.1% 33.3% 33.3%	2r	nd half: 18 nd half: 1 nd half: 17	-5 20.0	0% Ga		28-66 3-11 19-28	2	2.4% 7.3% 7.9%						Deadb Rebour 2,2
10	0 07 • 13-1, 0-1						-									
				Total	3-Ptr			boun								
##	Player				FG-FGA			Def			TP	A	TO	Blk	Stl	Mir
11	Parrish, Brandon		f	4-10	2-3	1-2	1	0	1	3	11	0	3	1	0	26
33	Washburn, Chris		f	2-4	0-0	0-0	0	1	1	4	4	1	2	1	1	18
14	Shepherd, Karviar		С	3-6	0-0	3-5	2	6	8	4	9	0	2	1	0	26
05	Anderson, Kyan		g	4-8	2-5	9-12	0	0	0	2	19 17			1	1	38
32	Zeigler, Trey		g	4-6	0-1 0-1	9-12	2	4	6	5	1/	4	4	1	0	33
01	Collins, Chauncey			0-2		0-0		•				0		-		5
04	Fields, Amric			1-3	0-0	1-3	1	1	2	1	3	0	1	0	0	17
21	Price, Hudson			1-3 0-0	0-2	0-0	0	2	2	0	2	0	0	0	0	15
23	Abron, Devonta Williams, Kenrich			0-0	0-0	2-4	1	2	2	3	2	0	2	0	0	17
34	Team			0-2	0-1	2-4	2	2	4	5	2	0	2	0	0	17
	Totals		-	19-44	4-13	25-38	10	23	33	28	67	8	18	5	2	200
											0/1	0	10	0		
1		42.9% 16.7%		id half: 10 id half: 3	-23 43. -7 42.		me: ' me:	19-44 4-13		3.2% 3.8%						Deadba Reboun 4.1
3		61.9%		nd half: 12			me: :	25-38		5.8%						·*,1
3i Offic Tech		61.9% Edsall, B	2r ert	id half: 12 Smith				25-38								-4,1
3 Offic Tech Atter	FT % 1st Half: 13-21 ials: Rick Crawford, Duke nnical fouls: West Virginia-	61.9% Edsall, B	2r ert	nd half: 12 Smith None.					6	5.8% In	01		2nd		ast	
3i Offic Tech Atter	FT % 1st Half: 13-21 ials: Rick Crawford, Duke nnical fouls: West Virginia- ndance: 4918	61.9% Edsall, B None. TC	2r ert :U-	ad half: 12 Smith None. 2nd T	-17 70.1			Point WVI	6	5.8%	Of T/0	5 (2nd Chano 23	e Bri	ast eak	Bench

32 35 67

Last FG - WVU 2nd-02:30, TCU 2nd-02:10. Largest lead - WVU by 11 2nd-01:03, TCU by 10 1st-06:40. WVU led for 13:49. TCU led for 23:57. Game was tied for 02:14

Recap

West Virginia coach Bob Huggins didn't like his team's mojo in the first half so he decided to switch from the suit jacket to the pullover. It worked.

Score tied - 2 times.

The 17th-ranked Mountaineers played like a completely different team after Huggins' switcheroo, West Virginia turning TCU's first half double-digit lead into a runaway 78-67 victory in front of 4,918 at Wilkerson-Greines Athletic Center in Fort Worth, Texas.

Gary Browne had a pretty big hand in the win by scoring all of his season high 16 points in the second half running the team in place of preseason Big 12 Player of the Year Juwan Staten, who did not play because of illness.

Browne spent most of the first half and the early portion of the second half on the bench with three fouls, but when he got back on the floor that's when West Virginia got going. All 16 of Browne's second-half points were scored inside of 11 minutes to go when the Mountaineers were leading by three.

Browne's best stretch came with four minutes to go and West Virginia leading by seven. He scored on back-to-back possessions by running down the shot dock at midcourt before driving to the basket. Once he got all the way to the rim and flipped up a left-handed layup that went down. The next time down the floor he pulled up from the foul line to knock down a short jumper with 3:24 to go to put West Virginia ahead by nine, 70-61.

A third trip down the floor with Browne running down the clock resulted in a Jaysean Paige 3 from the wing to put the Mountaineers ahead by 10, 73-63, with just 2:34 to go.

Devin Williams, who struggled in the first half against TCU's big front line of Karviar Shepherd and Chris Washburn, took control of the game in the second half, grabbing several key offensive rebounds and finishing with eight, tying him with teammate Brandon Watkins' eight.

West Virginia's press took its toll on the Horned Frogs, the Mountaineers making 12 steals and forcing 17 TCU turnovers - nine of those coming in the second half.

The Horned Frogs (13-1, O-1) finished the game shooting just 43.2 percent overall, including 30.8 percent from 3.

Notebook

Jevon Carter became the 11th different Mountaineer player to have six assists and six steals in a game.

🕐 @WVUHoops #HailWV



Double-Figure Scoring Games/2016-17

Double light Scoling Julies/2010 11	
Jevon Carter	.21
Esa Ahmad	16
Nathan Adrian	
Tarik Phillip	.12
Daxter Miles Jr	9
Teyvon Myers	7
Lamont West	6
Elijah Macon	4
Sagaba Konate	3
Brandon Watkins	3
James Bolden	1
James Long	1

Career Double-Figure Scoring Games

Jevon Carter	
Daxter Miles Jr	
Tarik Phillip	
Nathan Adrian	
Esa Ahmad	
Teyvon Myers	8
Elijah Macon	8
Brandon Watkins	7
Lamont West	6
Sagaba Konate	
James Bolden	
James Long	

20-Point Games/2016-17

Daxter Miles Jr	3
Jevon Carter	
Nathan Adrian	2
Esa Ahmad	. 2
Lamont West	. 2
Tarik Phillip	

Career 20-Point Games

Jevon Carter	
Daxter Miles Jr	
Tarik Phillip	
Nathan Adrian	
Esa Ahmad 2	
Lamont West	
Lamont west	

Double-Figure Rebounding Games/2016-17

Jevon Carter	
Nathan Adrian	
Brandon Watkins	
Elijah Macon	

Career Double-Figure Rebounding Games

Jevon Carter	
Brandon Watkins	
Nathan Adrian	. 2
Elijah Macon	. 2
-,	

Double-Doubles/2016-17

Elijah Macon...

Career Double-Doubles	
Elijah Macon	
Brandon Watkins	
Nation Adian	
Nathan Adrian	
Jevon Carter	

Jevon Carter
Brandon Watkins
Nathan Adrian

Pronunciation Guide

LII2L MAIII62	
Elijah	uh-LIE-juh
Esa	É-sa
Jevon	
Lamont	luh-MAANT
Maciej	
Sagaba Tarik	TUH-reek
Last Names	
Ahmad	AAh-muhd

Anmad	AAn-muno
Konate	Kuh-NUH-ter
Routt	Route

Winning Non-Conference Mark

- West Virginia finished with a winning non-conference mark for the 25th consecutive season.
- West Virginia is 133-32 against non-conference teams in regular season games in the last 13 seasons.
 - The last time WVU did not post a winning non-league record was 1990-91, when WVU went 4-4 outside of conference.
 - WVU is 102-26 in non-conference games under Bob Huggins.
 - WVU has finished with one loss during non-conference play in eight different seasons. They were: 1981-82 when West Virginia went 11-1 out of the Atlantic 10, 1957-58 when WVU lost only to Duke in going 11-1, 1996-97 when the Mountaineers were 7-1, losing the season opener at Minnesota, 2004-05 when WVU went 10-1 outside the Big East, 2006-07 when the Mountaineers went 12-1 with their only loss to Arkansas, 2009-10 when WVU was 11-1 with its only loss at Purdue, 2014-15 when the Mountaineers had a one point home loss to LSU, finishing 12-1 and in 2016-17 when WVU finished 12-1 with a four-point loss to Temple in Brooklyn, New York.
 - WVU has had one perfect non-conference regular season, 10-0, in 1997-98.

Year	Non-Conference Records Since 1990 (Regular season games only) Conference	Record
1990-91		
1991-92		
1992-93	Atlantic 10	
1993-94	Atlantic 10	
1995-96	Big East	
1996-97	Big East	7-1
1997-98	Big East	
1998-99	Big East	6-4
1999-00	Big East	
2000-01	Big East	
2001-02	Big East	
2002-03	Big East	
2003-04	Big East	
2004-05	Big East	
2005-06	Big East	
2006-07	Big East	
2007-08	Big East	
2008-09	Big East	
2009-10	Big East	11-1
2010-11	Big East	
2011-12	Big East	
2012-13	Big 12	
2013-14	Big 12	8-5
2014-15	Big 12	
2015-16	Big 12	
2016-17	Big 12	

In The Rankings

- West Virginia is ranked No. 12 in the Associated Press poll and No. 12 in the latest USA Today Coaches poll.
- The Mountaineers began the season No. 20 in the AP poll and No. 18 in the USA Today Coaches poll.
- West Virginia has been ranked as high as No. 7 (three times in the AP poll) in both polls this season.
- The Mountaineers were ranked as high as No. 6 in the AP poll and No. 7 in the USA Today poll on Jan. 18 last season and finished No. 8 in the Associated Press poll.
- The Mountaineers have been ranked 76 weeks in the AP poll under Bob Huggins, including 30 weeks in the AP Top 10.
- West Virginia has been ranked 96 weeks since Jan. 3, 2005 in the AP poll, and 210 weeks total in school history.
- WVU has been ranked in 52 consecutive USA Today polls and for 32 straight weeks in the AP poll.
- WVU was No. 6 in the final AP poll in 2010, its highest final ranking since a No. 5 ranking in 1959-60.
- In 2010, WVU was ranked in the Top 10 for nine straight weeks the most consecutive weeks in the Top 10 since 1960.

Against Ranked Teams

- The Kansas game marked the 295th time in school history WVU played a team ranked in the AP Top 25.
- Bob Huggins has 37 wins over ranked teams at WVU: No. 1 Baylor, No. 2 Kansas (No. 1 in USA Today Coaches Poll), No. 6 Virginia (2016-17), No. 1 Kansas, No. 6 Oklahoma, No. 13 Iowa State, No. 15 Baylor, No. 17 Iowa State and No. 19 Baylor (2015-16), No. 8 Kansas, No. 12 Maryland, No. 17 UConn, No. 18 Oklahoma and No. 22 Oklahoma State (2014-15), No. 8 Kansas, No. 21 Oklahoma and No. 11 Iowa State (2013-14), No. 9 Georgetown (2011-12), No. 8 Notre Dame, No. 8 Purdue, No. 11 Louisville, No. 13 Georgetown and No. 16 UConn (2010-11), No. 2 Kentucky, No. 9 Villanova, No. 15 Ole Miss, No. 19 Georgetown, No. 21 Ohio St., No. 22 Georgetown and No. 22 Pitt (2009-10), No. 2 Pitt, No. 12 Georgetown, No. 13 Villanova and No. 15 Ohio St. (2008-09) and No. 9 Duke, No. 10 Marquette and No. 15 UConn (2007-08).
- WVU's 21-point win over No. 1 Baylor was the largest loss in AP poll history by a team in its first-ever game as No. 1.
- WVU's win at No. 6 Virginia this season was its first non-conference road win over a Top 10 team since winning at No. 5 Kentucky on Dec. 20, 1957.
- WVU became the fourth team in the AP poll to beat an AP No. 1 and No. 2 team by at least 15 points each in a season.
- This season, West Virginia becamse the first team since Indiana in 2011-12 to beat No. 1 and No. 2 in the same season.
- This season marks the first time WVU has defeated three AP Top 10 teams in the same season, and the first time WVU has ever beaten three AP Top 6 teams in the same year.
- WVU owns 93 wins over AP-ranked teams.
- Since 1995, the Mountaineers have played 182 nationally ranked teams. The school has played 295 total games
 against nationally-ranked competition. That means more than 61 percent of the games against the best teams
 in the country have come during the last 23 seasons.
- WVU has played 133 ranked teams since the start of the 2004-05 season, winning 51 of those games.
- Bob Huggins has faced 86 ranked teams during the regular season in 10 years, the most in school history. Gale
 Catlett faced 66 ranked teams during the regular season in 24 years, while John Beilein faced 34 ranked teams during
 regular season play in five years.





Preseason Bits

- West Virginia was predicted to finish second in the Big 12 Conference preseason coaches' poll.
- Last year, the Mountaineers were predicted to finish sixth and finished second in the Big 12 regular season and conference tournament.
- In 11 of the last 14 seasons, the Mountaineers have finished higher than or equal to their preseason prediction.
- Junior guards Daxter Miles Jr. and Jevon Carter were named to the Preseason All Big 12 Honorable Mention Team.

Academic Success

- Thirty-four of the last 35 seniors on the WVU men's basketball team have graduated on time or early since 2004.
- Jevon Carter has been named to the CoSIDA Academic All-District II First Team in 2016-17.
- In 2017, Nathan Adrian, Carter and James Long were named to the Academic All-Big 12 Men's Basketball First Team. James Bolden, Daxter Miles Jr. and Lamont West were named to the second team.
- In 2016, Carter and Miles Jr. were named to the Academic All-Big 12 Men's Basketball First Team. Adrian was named to the second team. Adrian earned first-team honors in 2015. Elijah Macon and Brandon Watkins were second-team honorees in 2015.
- Three members of the 2010-11 team earned their bachelor's and master's degrees while playing at WVU under Huggins: Joe Mazzulla, Cam Thoroughman and Jonnie West.
- Nathan Adrian and James Long are currently pursuing master's degrees at WVU.
- Last year, WVU had 13 players on the Garrett Ford Academic Honor Roll with a 3.0 GPA or better.
- In 2010, 2011 and 2016, WVU men's basketball was also recognized nationally for ranking in the top 10 percent
 nationally among men's basketball programs for the Academic Progress Rate (APR).
- In May 2016, WVU was recognized by the NCAA for a perfect four year APR score of 1,000.

Player Assists

- Nathan Adrian: Has appeared in 131 career games with 66 starts ... 22 points in win over No. 1 Baylor ... first career double-double with 15 points and 14 rebounds vs. Miss. Valley St. ... career-high 23 points and 11 rebounds at Iowa State ... fifth in the Big 12 in offensive rebounds ... pursuing a master's degree in sport management ... has played in the most career games on the team.
- Esa Ahmad: Has started every game he has played (61 starts) ... named Player of the Year for Division I in Ohio for two consecutive years ... posted a career-high 27 points in the win over Kansas ... shooting 49.6 percent from the field.
- Maciej Bender: Signed with WVU during the November 2015 signing period ... played for Poland at the U20 European Championships in 2016 .. was invited to the Poland Senior National Team training camp and was the youngest player invited to the camp ... had nine points against Miss. Valley State.
- James Bolden: Three-time selection to the Kentucky All-State Basketball Team ... suffered a torn ACL in September 2015
 and missed entire freshman season ... scored six points against Mount St. Mary's in his first collegiate game ... scored 17
 points in 10 minutes at Oklahoma ... scored eight points in five minutes at lowa State.
- Jevon Carter: Big 12 All-Defensive Team (15 & '16) ... 2016 Preseason All-Big 12 Honorable Mention ... Academic All-Big 12 Men's Basketball First Team ... first-career double-double with 23 points and 11 rebounds against Oklahoma ... double-double at Kansas State ... leads the Big 12 in steals this season ... sixth all-time in school history with 204 steals ... ranks seventh nationally in steals per game ... Naismith Player of the Week on Jan. 16 ... CoSIDA Academic All-District II.
- Chase Harler: Signed with West Virginia during the 2015 November signing period ... two-time West Virginia Gatorade Boys Basketball Player of the Year ... three-time West Virginia First Team All-State selection ... nine points vs. New Hampshire
- Sagaba Konate: Pennsylvania Class A State Player of the Year ... came to the United States prior to his junior year of high school ... scored 11 points and had six rebounds against Mount St. Mary's in his first collegiate game ... made first collegiate start against New Hampshire ... had 12 points in 13 minutes of action at Oklahoma State ... season-best 13 points vs. TCU ... had five blocks at Oklahoma ... has set the school record for blocks by a WVU freshman with 40.
- James Long: Transfer from Wofford ... West Virginia native ... career high 10 points against Manhattan.
- Elijah Macon: Career-high 18 points against Stetson ... double-double with 17 points and 12 rebounds against Texas Tech ... shooting 61.8 percent from the field ... has made 21 career starts.
- Daxter Miles Jr.: 40 games in double figures, including a career-high 23 points at Kansas as a freshman ... has started 83 of 91 games ... 2016 Preseason All-Big 12 Honorable Mention ... Academic All-Big 12 Men's Basketball First Team ... ranked 11th in the Big 12 in steals per game last season ... game-high 22 points at Oklahoma State ... has three games of 20 points or more this season.
- **Teyvon Myers:** Leading scorer in junior college at 25.0 points per game on 45.4 percent shooting in 2014-15 ... started four games last season ... scored a career-high 16 points at Texas ... averaging 6.3 points per game this season.
- Tarik Phillip: Had a career-high 10 assists against Stetson last year ... career-high 22 points vs. lowa State (6-of-8 from 3) ... made first career start against Mount St. Mary's ... started the first six games of the season and has made 11 for his career ... scored a season-high 20 points at Kansas State ... 18 points and six steals at Kansas.
- Logan Routt: Tallied 1,089 career points at Cameron High ... All-State Class A First Team ... was a three-year starter at QB ... redshirted last season ... played in his first collegiate game against Mississippi Valley State ... four points vs. UMKC.
- Brandon Watkins: Has appeared in 105 career games, making nine starts ... has battled injuries during his WVU career ... career-high 14 points vs. K-State (2015) ... missed first six games last season recovering from ACL surgery ... scored nine points and had eight rebounds against Mount St. Mary's in season opener ... second career double-double with 11 points and 10 rebounds against VMI ... season-high 12 points vs. UMKC ... shooting 60.2 percent from the field.
- Lamont West: Redshirted last season ... scored seven points and had eight rebounds in his first collegiate game against Mount St. Mary's ... scored a career-high 21 points on 6-of-12 shooting from 3 against Oklahoma State ... scored eight points, all in the second half, at Virginia ... scored a career-high 23 points on 6-of-8 shooting from 3 against Texas ... had 10 points at Texas Tech ... shooting 81.8 percent from the free throw line.

WVU's 1,000 Point Scorers

		3601613
Player	Years	Points
Jerry West	1958-60	2,309
Rod Hundley	1955-57	2,180
Da'Sean Butler	2007-10	2,095
Wil Robinson	1970-72	1,850
Kevin Jones	2009-12	1.822
Greg Jones	1980-83	1,797
Rod Thorn	1961-63	1,785
Kevin Pittsnogle	2003-06	1,708
Lowes Moore	1976-80	1,696
Ron Williams	1966-68	1,687
Chris Brooks	1988-91	1,661
Pervires Greene	1991-94	1.655
Damian Owens	1995-98	1,616
Darryl Bryant	2009-12	1,590
Warren Baker	1973-76	1,556
Mark Workman	1950-52	1,553
Lester Rowe	1982-85	1,524
Dale Blaney	1982-86	1,520
Darryl Prue	1986-89	1.426
Alex Ruoff	2006-09	1,420
Ricky Robinson	1991-94	1,373
Russel Todd	1980-83	1,350
Tracy Shelton	1989-93	1,316
Maurice Robinson	1975-78	1,307
Steve Berger	1987-90	1,262
Juwan Staten	2013-15	1,260
Chris Leonard	1989-92	1,235
Marcus Goree	1997-00	1,183
Marsalis Basey	1991-94	1,168
Seldon Jefferson	1995-97	1,168
Chris Moss	1999-02	1,167
Jim McCormick	1961-63	1,156
Mike Boyd	1991-94	1,136
Devin Williams	2014-16	1,134
Eddie Becker	1952-54	1,127
Bob Smith	1957-59	1,127
Bob Hummell	1968-70	1,117
Herbie Brooks	1986-89	1,105
Tom Lowry	1962-64	1,104
Lloyd Sharrar	1956-58	1,101
Tyrone Sally	2002-05	1,092
Lionel Armstead	1999-02	1,083
Dave Reaser	1966-68	1,071
Johannes Herber	2003-06	1,069
Drew Schifino	2002-04	1,048
Lee Patrone	1959-61	1,028
Tony Robertson	1976-77	1,026
Fred Schaus	1947-49	1,009
Patrick Beilein	2003-06	1,001
Leland Byrd	1944-48	1,000

Latest NCAA Statistics

Scoring Offense Ilth Scoring Defense 51st Assists 15th Field Goal Percentage Defense 101st 3-Point Field Goals Per Game 133rd 3-Point Field Goal Percentage 109th 3-Point Field Goal Percentage 109th 3-Point Field Goal Percentage 109th 3-Point Field Goal Percentage 181st Blocked Shots 60th Steals 1st Turnover Per Game 105th Free Throw Attempts 9th Free Throw Made 37th Free Throw Percentage 239th Total Steals 1st Offensive Rebounds 4th Turnover Forced 1st	Consider Officers	1141-
Field Goal Percentage 54th Field Goal Percentage Defense 101st 3 Point Field Goals Per Game 139rd 3 Point Field Goal Percentage 109th 3 Point Field Goal Percentage 109th 3 Point Field Goal Percentage 109th S Point Field Goal Percentage 109th S Point Field Goal Percentage 109th S Point Field Goal Percentage 105th Turnovers Per Game 105th Turnover Margin 1st Assist Turnover Ratio 23rd Free Throw Attempts 9th Free Throw Percentage 239th Total Steals 1st Offensive Rebounds 4th	scoring uttense	IItn
Field Goal Percentage 54th Field Goal Percentage Defense 101st 3 Point Field Goals Per Game 139rd 3 Point Field Goal Percentage 109th 3 Point Field Goal Percentage 109th 3 Point Field Goal Percentage 109th S Point Field Goal Percentage 109th S Point Field Goal Percentage 109th S Point Field Goal Percentage 105th Turnovers Per Game 105th Turnover Margin 1st Assist Turnover Ratio 23rd Free Throw Attempts 9th Free Throw Percentage 239th Total Steals 1st Offensive Rebounds 4th	Scoring Defense	51st
Field Goal Percentage Defense 101st 3-Point Field Goals Per Game 133rd 3-Point Field Goal Percentage 109th 3-Point Field Goal Percentage 109th 3-Point Field Goal Percentage 109th Steals 18tt Blocked Shots 60th Steals 1st Turnover Ser Game 105th Turnover Margin 1st Assist Turnover Ratio 23rd Free Throw Attempts 9th Free Throw Percentage 239th Total Steals 1st Offensive Rebounds 4th	Assists	15th
Field Goal Percentage Defense 101st 3-Point Field Goals Per Game 133rd 3-Point Field Goal Percentage 109th 3-Point Field Goal Percentage 109th 3-Point Field Goal Percentage 109th Steals 18tt Blocked Shots 60th Steals 1st Turnover Ser Game 105th Turnover Margin 1st Assist Turnover Ratio 23rd Free Throw Attempts 9th Free Throw Percentage 239th Total Steals 1st Offensive Rebounds 4th	Field Goal Percentage	54th
3-Point Field Goal Percentage 109th 3-Point Field Goal Percentage Defense 181st Blocked Shots 60th Steals 1st Turnovers Per Game 105th Turnover Margin 1st Assist Turnover Ratio 23rd Free Throw Attempts 9th Free Throw Made 37th Free Throw Percentage 239th Total Steals 1st Offensive Rebounds 4th		
3-Point Field Goal Percentage Defense. 181st Blocked Shots. 60th Steals 1st Turnovers Per Game 105th Turnover Margin 1st Assist Turnover Ratio. 23rd Free Throw Attempts 9th Free Throw Parcentage 239th Total Steals 1st Offensive Rebounds 4th	3-Point Field Goals Per Game	133rd
Blocked Shots	3-Point Field Goal Percentage	109th
Turnover Margin Ist Assist Turnover Ratio 23rd Free Throw Attempts 9th Free Throw Made 37th Free Throw Percentage 239th Total Steals 1st Olfensive Rebounds 4th	3-Point Field Goal Percentage Defense	181st
Turnover Margin Ist Assist Turnover Ratio 23rd Free Throw Attempts 9th Free Throw Made 37th Free Throw Percentage 239th Total Steals 1st Olfensive Rebounds 4th	Blocked Shots	60th
Turnover Margin Ist Assist Turnover Ratio 23rd Free Throw Attempts 9th Free Throw Made 37th Free Throw Percentage 239th Total Steals 1st Olfensive Rebounds 4th	Steals	1st
Turnover Margin Ist Assist Turnover Ratio 23rd Free Throw Attempts 9th Free Throw Made 37th Free Throw Percentage 239th Total Steals 1st Olfensive Rebounds 4th	Turnovers Per Game	105th
Free Thows Made	Turnover Margin	1st
Free Thows Made	Assist Turnover Ratio	23rd
Free Thows Made	Free Throw Attempts	9th
Total Steals	Free Thows Made	
Offensive Rebounds 4th	Free Throw Percentage	239th
	Total Steals	1st
	Offensive Rebounds	4th

Steals

Jevon Carter	7th
Tarik Phillip	46th
Assist Turnover Ratio	
Jevon Carter	74th
Offensive Rebounds Per Game	
Nathan Adrian	
Blocked Shots Per Game	
Sagaba Konate	100th
Assists Per Game	
Jevon Carter	142nd

(Y) @WVUHoops #HailWV



Associated Press Poll

neeeelatea			
Rank	Team	Points	Previous
1	Gonzaga	1,618	1
2	Villanova	1,556	2
3	Kansas	1,503	3
4	Arizona	1,356	5
5	UCLA	1,316	6
6	Oregon	1,297	7
7	Louisville	1,267	8
8	North Carolina	1,138	10
9	Baylor	1,108	4
10	Duke	1,014	12
11	Kentucky	943	13
12	West Virginia	908	9
13	Florida	822	15
14	Purdue	807	16
15	Cincinnati	733	18
16	Wisconsin	713	11
17	SMU	554	19
18	Virginia	427	14
19	Florida State	419	17
20	Saint Mary's	375	22
21	Notre Dame	322	25
22	Butler	295	24
23	Creighton	178	20
24	Maryland	159	23
25	Wichita State	153	NR

USA Today Coaches Poll

Rank	Team	Points	Previous
1	Gonzaga	797	1
2	Villanova	768	2
3	Kansas	738	3
4	Arizona	665	6
5	UCLA	654	5
6	Louisville	620	7
7	Oregon	618	8
8	North Carolina	566	9
9	Baylor	534	4
10	Kentucky	493	11
11	Duke	446	14
12	Florida	421	13
13	West Virginia	413	12
14	Purdue	392	16
15	Wisconsin	354	10
16	Cincinnati	331	17
17	Notre Dame	250	20
18	Saint Mary's	211	21
19	Virginia	196	15
20	Florida State	195	18
21	SMU	186	23
22	Butler	153	25
23	Creighton	111	22
24	Maryland	95	24
25	Wichita State	52	NR

Tracking The Mountaineers

Date	Associated Press	USA Today Coaches
Preseason	20	18
November 14	19	19
November 21	19	17
November 28	25	19
December 5	15	16
December 12	12	13
December 19	11	12
December 26	11	12
January 2	7	7
January 9	10	9
January 16	7	8
January 23	18	18
January 30	7	12
February 6	13	14
February 13	9	12
February 20	12	13

Speciality Stats (per game)

Points off Turnovers	WVU 26.4	Opponent
Second Chance Points Points in the Paint	15.0 34 5	10.0 11.1 25.1
Fast Break Points	6.0	6.2
Bench Points	35.2	20.7

More Team Assists

•

- Bob Huggins has won 104 out of his 223 games at WVU away from home.
- The Mountaineers have won 75 of their last 106 conference games at the WVU Coliseum.
- West Virginia is 118-32 at the WVU Coliseum under Bob Huggins, including a 61-28 mark in league games.
- WVU is 527-152 (.781) all-time at the WVU Coliseum and 159-38 at the WVU Coliseum in the last 13 seasons.
- Under Bob Huggins at the WVU Coliseum, WVU is averaging 81.2 ppg while holding its opponents to 63.1 ppg.
- West Virginia is 102-26 in non-conference regular season games under Bob Huggins, including a 57-4 mark at home.
 - West Virginia is 91-6 at home against non-conference teams in the last 14 years, including 72 of its last 76.
- West Virginia is 133-32 against non-conference teams in regular season games in the last 14 seasons.
- WVU has won 118 of its last 147 non-conference games and 123 of its last 153 non-league contests (indudes postseason).
 Bob Huggins has made 22 Division I NCAA Tournament appearances.
- West Virginia made its 27th appearance in the NCAA Championship in 2015-16.
- Last season, WVU made its seventh NCAA apperance in the last nine years and ninth appearance in the last 12 years.
- WVU has made 12 postseason appearances in the last 13 years, including the NCAA Final Four in 2010.
- WVU has reached the Sweet 16 in six of its last 11 NCAA appearances: (2015, 2010, 2008, 2006, 2005 and 1998).
 - West Virginia's basketball staff has 65 years of Division I head coaching experience.

Carter, Miles Jr. Earn All-Big 12 Honors

- Junior guards Jevon Carter and Daxter Miles Jr. were named to the Preseason All-Big 12 Honorable Mention team. The two Mountaineers were two of the 10 Big 12 Conference players earning preseason recognition.
- Carter started all 35 games a year ago and finished fourth in the Big 12 in steals and 11th in assists.
- Carter earned a spot on the All-Big 12 Defensive Team as a freshman and as a sophomore.
- Miles Jr. averaged 9.4 points per game, with 40 made 3-point field goals.
- He finished 11th in the Big 12 in steals per game a year ago.

Press Virginia

- Press Virginia is back in full swing for the Mountaineers for the third season in a row.
- West Virginia forced a school record 40 turnovers against Manhattan.
- All but eight Mountaineer opponents have had at least 18 miscues this year, including three with more than 30.
- WVU has 15 or more steals eight times this season.
- The Mountaineers are forcing their opponents to turn it over on 28.5 percent of their possessions, tops in the country.
- In 2014-15, the Mountaineers led the country in forced turnovers, steals and offensive rebounds. Last season, West Virginia led the country in forced turnovers.
- WVU outrebounded its opponents on the offensive glass 575 to 312 in 2014 15 and 558 to 306 last season.
- WVU forced 30 or more turnovers in three games last season. WVU had at least seven steals in all but six games and forced 14 or more turnovers in all but five games.

WVU To Open 2017-18 Season in Germany

- West Virginia will open its 2017-18 basketball season in Germany against Texas A&M at Ramstein Air Base.
- The event is part of the Armed Forces Classic a series of Division I men's basketball college games that are televised from United States military bases around Veteran's Day as a morale event for service members.
- WVU and Texas A&M will meet on Nov. 10, 2017, and it will be televised by ESPN.

WVU Coliseum Renovations

- The 46-year-old WVU Coliseum received a \$23-million facelift in 2016.
- The concession stands doubled from 21 points of sale in the past to 40 points of sale.
- The concourse level is adorned with new graphics, more color and easily recognizable signage to help fans to get to their seating locations more rapidly.
- Twelve new Daktronics LED boards have been added inside the inner bowl to add more color to the arena.
- Forty-three high definition television monitors have been added throughout the concourse.
- There have been 140 more toilets and three restrooms added in the concouse.
- As part of a private gift of \$1.3 million, WVU's locker room and hallway received a signifant makover.
- Phase two of the Coliseum project will involve seating improvements to the arena's interior and will start at the conclusion of the 2016-17 basketball season.

Huggins Announces Recruiting Class

- Coach Bob Huggins inked five student-athletes to letters of intent during the November signing period.
- Teddy Allen, a 6-foot-5 wing from Mesa, Arizona, currently attends Boys Town High in Omaha, Nebraska.
- Derek Culver, a 6-foot-10 forward from Boardman, Ohio, currenty attends Warren G. Harding High.
- Wesley Harris, a 6-foot-8 forward from Jackson, Mississippi, currently attends Lawson State Community College in Birmingham, Alabama. He attended high school at Callaway High.
- D'Angelo Hunter, a 6-foot-7 wing from Louisville, Kentucky, currently attends Navarro College in Corsicana, Texas. He
 attended high school at Pleasure Ridge Park High.
- Brandon Knapper, a 6-foot-1 guard from South Charleston, West Virginia, currently attends Hargrave Military Academy in Chatham, Virginia. He attended high school at South Charleston High.





SPG 3.03 2.90 **2.79** 2.72 2.33 2.19 2.18 2.10 2.10 2.10

Record Book

Πσυ	
Season Team Points Season	Per Game
1960	89.52
1971 1991	88.68 87.32
1967	87.21
1958 1972	86.89 86.75
1966	86.54
1961 1962	86.11 85.40
2017	85.32
Season Team FG Per	centage
Season 1989	FG% 51.42
1983	49.31
1982 1991	49.24 49.00
1985	48.71
1984 1976	48.25 48.04
1986	48.03
1977 1978	47.99 47.59
1997 1979	47.43 47.30
1996	47.07
2017 1966	47.04 46.88
Season 3-Point FG M Season	ade 3FGM
2007	371
2006 2005	337 319
2008	264
2014 2010	258 257
2004 2009	236 231
2015	227
2017	219
Season 3-Point FG Po	
Season 1985	3FG% - 44.35
1983	44.19
1990 1989	40.46 38.17
2014 2007	38.05 37.51
1992	36.60
2017 2005	36.56 36.05
2004	35.98
Season Team Steal A	verage
Season 1998	SPG 12.33
1953	11.50
2017 2015	11.00 10.74
1991	10.32
1997 2016	9.97 9.80
1989 1952	9.39 9.11
1994	9.03
Season Team Steals	
Season	Steals
1998 2015	407 376
2016	343
1991 1997	320 309
2017	308
1953 2007	299 295
1989 2005	291 280
	200
Season Blocks Season	Blocks
2008	188
2004 2009	176 159
2010	155
1994 2011	142 136
1993 2005	130 130
1992	128
2017 2007	126 126
	ILU .

Season Steals	
Player	Season
Damian Owens Greg Jones	1998 1983
Elton Scott	1999
Jevon Carter Jarrod West	2017 1998
Greg Jones Alex Ruoff	1981
Alex Ruoff	2007 1989
Steve Berger Darryl Prue	1988
Jevon Carter	2015
Darryl Prue Damian Owens	1987 1997
Mike Boyd	1991
Mike Gansey Jevon Carter	2006 2016
Season Steals - Junio	
Player	Season
Jevon Carter	2017
Steve Berger Darryl Prue	1989 1988
Damian Owens	1997
Greg Jones	1982
Season Steals Per Ga Player	me Season
Damian Owens	1998
Greg Jones	1983
Jevon Carter Elton Scott	2017 1999
Jarrod West	1998
Steve Berger Greg Jones	1989 1981
Mike Boyd	1991
Darryl Prue Damian Owens	1987 1997
Daillian Owens	1997
Season Blocks	Searcon
Player D'or Fisher	Season 2004
John Flowers	2011
Marcus Goree D'or Fisher	2000 2005
Wellington Smith	2008
Phil Wilson Phil Wilson	1993 1994
Joe Alexander	2008
Wellington Smith Tim Kearney	2009 1983
Phil Wilson	1992
Aaric Murray	2013 1987
Darrell Pinckney Tim Kearney	1984
Sagaba Konate	2017
Pervires Greene Marcus Goree	1994 1999
Caroor Offonsivo Bob	ounde
Career Offensive Reb Player	Years
Kevin Jones	2009-12
Chris Brooks Pervires Greene	1988-91 1991-94
Ricky Robinson	1991-94
Devin Williams Chris Moss	2014-16 1999-02
Marcus Goree	1997-00
Da'Sean Butler Damian Owens	2007-10 1995-98
Darryl Prue	1986-89
Nathan Adrian Wellington Smith	2014- 2007-10
Jonathan Holton	2014-16
Brent Solheim John Flowers	1995-98
Devin Ebanks	2008-11 2009-10
Career Games Played	
Player	Years
Da'Sean Butler Joe Mazzulla	2007-10 2007-11
John Flowers	2008-11
Darris Nichols Wellington Smith	2005-08 2007-10
Kevin Jones	2009-12
Darryl Bryant	2009-12 2014-17
Nathan Adrian Gary Browne	2012-15
Johannes Herber	2003-06
Patrick Beilein Kevin Pittsnogle	2003-06 2003-06
J.D. Collins	2003-06
Darryl Prue Alex Ruoff	1986-89 2006-09
Dale Blaney	1983-86
Darryl Pinckney	1984-87

Career 3-Point FG Player	Made Years	3-FGM
		261
Kevin Pittsnogle	2003-06	253
Patrick Beilein	2003-06	242
Da'Sean Butler	2007-10	205
Chris Leonard	1989-92	200
Darryl Bryant	2009-12	197
Frank Young	2004-07	187
Lionel Armstead	1999-02	186
Marsalis Basey	1991-94	169
Steve Berger	1987-90	145
Tracy Shelton	1989-93	139
Jevón Carter	2015-	138
Johannes Herber	2003-06	135
Seldon Jefferson	1995-97	133
Eron Harris	2013-14	133
Darris Nichols	2005-08	127
Mike Gansev	2005-06	119
Daxter Miles Jr.	2015-	110
Kevin Jones	2009-12	110
Jarrod West	1995-98	108
Cvrus Jones	1995-96	106
Tyrone Sally	2002-05	103
Nathan Adrian	2014-	102
Casev Mitchell	2010-11	93
Terry Henderson	2013-14	89
Alex Ruott Kevin Pittsnogle Patrick Beilein Da'Sean Butler Chris Leonard Daryl Bryant Frank Young Lionel Armstead Marsalis Basey Steve Berger Tracy Shelton Jevon Carter Johannes Herber Seldon Jefferson Eron Harris Darts Nichols Mike Gansey Daxter Miles Jr. Kevin Jones Jarrod West Cyrus Jones Tyrone Sally Nathen Adrian Casey Mitchell Terry Henderson	Allowalad	
Career 3-Point FG Player Alex Ruoff Patrick Beilein Kevin Pittsnogle Daryl Bryant Da'Sean Butler Frank Young Lionel Armstead Chris Leonard Marsalis Basey Jevon Carter	Accempted Years	3-FGA
Alex Ruoff	2006-09	695
Patrick Boiloin	2000.03	675
Kovin Pittspoolo	2003-06	615
Darryl Bryant	2003-00	603
Da'Sean Butler	2007-10	581
Frank Vound	2007-10	499
Lional Armstaad	1000-02	493
Chris Leonard	1989-92	480
Marsalis Basev	1991-94	438
Jevon Carter	2015-17	429
6		
Career Steals Player	Years	Steals
Greg Jones		251
Damian Owens	1995-98	244
Darryl Prue	1986-89	230
Steve Berger	1987-90	214
Mike Boyd	1991-94	205
Jevon Carter	2015-	204
Alex Ruoff	2006-09	189
	1001-04	182
Marsalis Basey Tracy Shelton	1980-83 1995-98 1986-89 1987-90 1991-94 2015- 2006-09 1991-94 1989-93 2003-06	159
Johannes Herber	2003-06	158
	2003 00	001
Career Steals Per		
Player	Years	SPG
Damian Owens	1995-98	2.10
Jevon Carter	2015-	2.08
Greg Jones	1980-83	2.06
Mike Boyd	1991-94	1.86
Jonathan Hargett Seldon Jefferson	2002 1995-97	1.85
Seidon Jetterson		1.82
Darryi Prue	1980-89	1.81
Steve Berger	1987-90	1.75
Mike Gansey Elton Scott	2005-06 1998-99	1.75 1.70
LIGH SOUL	כב סכבו	í./U
Career Offensive		
Player Kevin Jones	Years 2009-12	Off-Re 450
Chris Brooks	1988-91	320
Pervires Greene	1991-94	304
Ricky Robinson	1991-94	304
Devin Williams	2014-16	299
Chris Moss	1999-02	295
Marcus Goree	1997-00	292
Da'Sean Butler	2007-10	204
Damian Owens	1995-98	266
Darryl Prue	1986-89	200
Nathan Adrian	2014-17	230 229
	201111	



The Last Time

Team Scoring

West Virginia scored 100 or more points: 112 vs. UMKC (12/17/16) West Virginia scored 90 or more points: 92 at Oklahoma State (12/30/16) West Virginia scored 50 or less points: 49 vs. Texas (1/20/16) West Virginia scored 40 or less points: 39 vs. Kentucky (3/26/15) West Virginia shot 60 percent or better from the floor: 61.0 (36-of-59) vs. Auburn (12/5/07) West Virginia shot 50 percent or better from the floor: 50.0 (32-of-64) vs. Kansas State (2/11/17) West Virginia shot 70 percent or better from 3-point range: 70.0 (7-of-10) at TCU (2/9/13) West Virginia made 40 or more field goals: 41 vs. UMKC (12/17/16) West Virginia made 45 or more field goals: 45 vs. Maryland Eastern Shore (11/27/07) West Virginia made 10 or more 3-pointers: 10 vs. Texas (2/20/17) West Virginia made 15 or more 3-pointers: 15 vs. New Hampshire (11/20/16) West Virginia made 30 or more free throws: 30 vs. Manhattan (11/28/16) Opponent scored 90 or more points: 91 by Kansas (3/2/13) Opponent scored 100 or more points: 105 by Wake Forest (3/19/05) Opponent scored less than 50 points: 37 by Western Carolina (12/7/16) Opponent scored less than 40 points: 37 by Western Carolina (12/7/16) Opponent shot 60 percent or better from the floor: 62.5 (25-of-40) by Oklahoma State (2/4/17) Opponent shot 50 percent or better from the floor: 62.5 (25-of-40) by Oklahoma State (2/4/17) Opponent shot under 25 percent from the floor: 25.0 (13-of-52) by Bethune-Cookman (11/23/15) Opponent shot 60 percent or better from 3-point range: 60.0 (9-of-15) by Kansas (3/12/16) Opponent made 40 or more field goals: 40 by Massachusetts (1/27/95) Oppponent made 45 or more field goals: 46 by Notre Dame (1/25/78) Opponent made 10 or more 3-pointers: 10 by Iowa State (1/31/17) Opponent made 15 or more 3-pointers: 15 by Villanova (1/8/06) Opponent made 30 or more free throws: 33 by Kansas (2/13/17)

Team Rebounding

West Virginia had 50 or more rebounds: 50 vs. TCU (2/13/16) West Virginia had 60 or more rebounds 62 vs. Loyola (12/2/13) Opponent had 50 or more rebounds: 51 by Kentucky (3/27/10)

Other Statistics West Virginia had 20 or more assists: 20 vs. Texas (2/20/17) West Virginia had 25 or more assists: 29 vs. Mississippi Valley State (11/14/16) Virginia had 10 or more steals: 12 vs. Texas Tech (2/18/17) West Virginia had 15 or more steals: 15 vs. Baylor (1/10/17) Virginia had five or more blocked shots: West 5 vs. Texas (2/20/17) West Virginia had 10 or more blocked shots: 10 vs. Oakland (12/19/12) West Virginia had 20 or more turnovers: 20 vs. Kansas (3/12/16) Opponent had 20 or more assists: 22 by Iowa State (2/26/14) Opponent had 25 or more assists: 29 by Kansas (3/2/13) Opponent had 10 or more steals: 11 by Kansas (2/13/17) Opponent had 15 or more steals: 16 by Stephen F. Austin (3/18/16) Opponent had five or more blocked shots: 7 by Texas (2/20/17) Opponent had 10 or more blocked shots: 10 by Temple (11/25/16) Opponent had 25 or more turnovers: 29 by Baylor (1/10/17) National Rankings

West Virginia beat a Top 25 team at home: West Virginia 85, No. 2 Kansas 69 (1/24/17) West Virginia beat a Top 10 team at home: West Virginia 85, No. 2 Kansas 69 (1/24/17) West Virginia beat a Top 5 team at home: West Virginia 85, No. 2 Kansas 69 (1/24/17) West Virginia beat a No. 1 team at home: West Virginia 89, No. 1 Baylor 68 (1/10/17) West Virginia beat a Top 25 team away from home: West Virginia 66, No. 6 Virginia 57 (12/3/16) West Virginia beat a Top 10 team away from home: West Virginia 66, No. 6 Virginia 57 (12/3/16) West Virginia beat a No. I team away from home: West Virginia 94, No. 1 Duke 90 (2/27/66), Charleston, W.Va. West Virginia was ranked in the AP Top 25: No. 12 on Feb. 20, 2017 West Virginia was ranked in the AP Top 15: No 12 on Feb 20 2017 West Virginia was ranked in the AP Top 5: No. 5 on Feb. 8, 2010 West Virginia was ranked No. 1 by AP:

March 11, 1958

Played An Overtime Game:

West Virginia 83, Texas Tech 74 (2/18/17) Played A Double-Overtime Game: West Virginia 83, Texas Tech 74 (2/18/17) Played A Triple-Overtime Game: Pitt 98, West Virginia 95 (2/12/10)

The Last Time

Individual Scoring West Virginia player scored 30 or more points: 31 by Devin Williams vs. Kansas (3/12/16) West Virginia player scored 35 or more points: 35 by Juwan Staten vs. Kansas State (2/1/14) West Virginia player scored 40 or more points: 43 by Da'Sean Butler vs. Villanova (2/13/09) Virginia player made 15 or more field goals: 15 by Damian Owens vs. Dayton (11/30/97) West Virginia player made five or more 3-pointers: 6 by Lamont West vs. Texas (2/20/17) West Virginia player made 10 or more free throws: 10 by Tarik Phillip vs. Texas Tech (2/18/17) Opponent player scored 30 or more points: 33 by Thomas Walkup of Stephen F. Austin (3/18/16) Opponent player scored 35 or more points; 41 by Andrew Wiggins of Kansas (3/8/14) Opponent player scored 40 or more points: 41 by Andrew Wiggins of Kansas (3/8/14) Opponent player scored 50 or more points: 55 by Austin Carr of Notre Dame (2/21/70) Opponent player made 10 or more field goals: 10 by Kendrick Ray of Kennesaw State (12/5/15) Opponent player made five or more 3-pointers: 5 by Devonte' Graham of Kansas (2/13/17) Opponent player made 10 or more free throws: 16 by Frank Mason III of Kansas (2/13/17)

Individual Reboundina

West Virginia player had 10 or more rebounds: 10 by Jevon Carter vs. Texas (2/20/17) West Virginia player had 15 or more rebounds: 17 by Devin Williams vs. Stephen F. Austin (3/18/16) West Virginia player had 20 or more rebounds: 20 by Maurice Robinson vs. City College of NY (12/7/77) Opponent player had 10 or more rebounds: 13 by Landen Lucas of Kansas (2/13/17) Opponent player had 15 or more rebounds: 18 by Tyler Davis of Texas A&M (1/28/17) Opponent player had 20 or more rebounds: 20 by Gerald Jordan of Pitt (1/6/96) **Other Statistics** West Virginia player had 10 or more assists: 10 by Tarik Phillip vs. Stetson (11/20/15) West Virginia player had five or more steals: 6 by Tarik Phillip at Kansas (2/13/17) West Virginia player had five or more blocked shots: 5 by Brandon Watkins vs. Texas (1/13/14) Opponent player had 10 or more assists: 10 by Deonte Burton of Iowa State (1/31/17) Opponent player had five or more steals: 5 by Josh Jackson of Kansas (2/13/17) Opponent player had five or more blocks: 5 by Obi Enechionyia of Temple (11/25/16) Three WVU players scored 20 points in the same game: Eron Harris (28), Juwan Staten (24) and Devin Williams (22) vs. Kansas (3/8/14) Two WVU players grabbed 10 rebounds in the same game: Devin Williams (15) and Jonathan Holton (11) at Oklahoma State (2/27/16) Seven WVU players scored double figures in the same game: Nathan Adrian (13), Esa Ahmad (12), Daxter Miles Jr. (12), Brandon Watkins (12), Jevon Carter (10), Teyvon Myers (10) and Lamont West (10) vs. UMKC (12/17/16) Six WVU players scored double figures in the same game:

Esa Ahmad (14), Lamont West (13), Nathan Adrian (12), Jevon Carter (12), Teyvon Myers (11) and Tarik Phillip (10) vs. New Hampshire (11/20/16)

Five WVU players scored double figures in the same game: Nathan Adrian (15), Teyvon Myers (12), Lamont West (12), Esa Ahmad (10 and Jevon Carter (10) vs. Mississippi Valley State (11/14/16)



ency

5

.9

.9

2

9

9

3

.5

30

Media Information

2016-17 Padio Affiliatos

Mountaineer Sports Network from IMG

The Mountaineer Sports Network from IMG will provide live radio coverage via satellite on more than 30 stations statewide and throughout the East. The broadcasts can also be heard live on the Internet at WVUsports.com. Tony Caridi will handle the play-by-play, joined by analyst Jay Jacobs. Also, WVUsports.com will archive sound from Coach Huggins' weekly press conferences. features and other information about Mountaineer basketball.

Media Services

Updated game notes and statistics will be available on the Internet at WVUsports.com. Game notes will be posted on the web no later than 5 p.m. the day before the game.

Interview Schedule

Contact the WVU Athletic Communications Office for the monthly interview schedule.

Big 12 Teleconference

The first installment of the Big 12 teleconference began on Dec. 12. Other dates remaining are March 6 and March 13. Coach Huggins' time is 11:32 a.m. Contact the Big 12 Conference to access the call.

Postgame Procedures

The WVU locker room is closed to the media. Per Big 12 regulations, following a 10-minute cooling off period, the visiting coach will address the media in the interview room. Coach Huggins will address the media in the interview room, following his postgame radio show.

Mountaineer players are available in the interview area during Coach Huggins' radio show.

Bigl2Sports.com

The Big 12 Conference maintains its website at Big12Sports.com. It also maintains a presence on Facebook (facebook.com/Big 12), Twitter (@Big12Conference) and YouTube (youtube.com/Big12Conference).

	nes	
Market	Station	Frequ
Beckley	WAXS-FM	94
Bluefield	WHAJ-FM	104
Charleston	WMXE-FM	100
Clarksburg	WPDX-FM	104
Cumberland, Md.	WCBC-AM	127
Fairmont	WRLF-FM	94
Fairmont	WTCS-AM	149
Fisher	WELD-FM	101
Hinton	WMTD-FM	102
Huntington	WWQB-FM	102
Keyser	WCBC-FM	107
Kingwood	WKMM-FM	96
Logan	WVOW-AM	129
Logan	WVOW-FM	101
Martinsburg	WEPM-AM	134
Morgantown	WZST-FM	100
Mullens	WKQR-FM	92
New Martinsville	WETZ-AM	133
New Martinsville	WYMJ-FM	99
Parkersburg	WADC-AM	105
Petersburg	WQWV-FM	103
Ripley	WCEF-FM	98
Roanoke, Va.	WFJX-AM	91
Ronceverte	WRON-FM	103
Spencer	WVRC-AM	140
Spencer	WVRC-FM	104
St. Mary's	WJAW-AM	63
Summersville	WKQV-FM	105
Sutton	WDBS-FM	97
Weirton	WEIR-AM	143
Wheeling	WBBD-AM	14C



sports · entertainment · media

		WV	U	тси
GAMES PLAYED		28		28
SCORING		238	-	2080
points per game		85.	-	74.3
scoring margin		+18.		+4.6
FIELD GOALS-ATT		843-1		751-1626
field goal pct		.470	-	.462
3 POINT FG-ATT		219-5		199-582
3-point FG pct		.366	-	.342
3-point FG made per		7.8		7.1
FIELD GOALS-ATT (OPPON	IENT)	625-1		713-1604
field goal pct		.42	-	.445
3 POINT FG-ATT (OPPONE	NT)	187-5		191-531
3-point FG pct		.350	-	.360
3-point FG made per	game	6.7		6.8
FREE THROWS-ATT		484-	• • •	379-549
free throw pct		.68		.690
REBOUNDS		104	-	1002
rebounds per game		37.4	-	35.8
rebounding margin ASSISTS		+3.0	-	+3.5
		48	•	463
assists per game TURNOVERS		17.2	-	16.5 373
		349 12.5	-	
turnovers per game		+9		13.3 +0.2
turnover margin assist/turnover ratio		+9. 14		+0.2 12
		308		185
steals per game		11.0	-	6.6
BLOCKS		126		132
blocks per game		4.5		4.7
STREAK		W2		4.7 L4
STREAK		VV 2	•	14
SCORE BY PERIODS	lst	2nd	от	Total
West Virginia	1154	1188	47	2389
TCU	965	1102	13	2080

Tale of the Tape

WVU In The Big 12 (Through February 21)

Scoring Offense (2nd)	853
Scoring Defense (2nd)	
Scoring Margin (1st)	
Free Throw Percentage (8th)	
Field Goal Percentage (4th)	
Field Goal Percentage Defense (3rd)	42.3
3-Point Field Goal Percentage (6th)	36.6
3-Point Field Goal Percentage Defense (5th)	
Rebounding (4th)	
Rebounding Defense (6th)	
Rebounding Margin (6th)	
Blocked Shots (5th)	
Assists (1st)	
Steals (Ist)	
Turnover Margin (1st)	
Assist/Turnover Ratio (2nd)	
Offensive Rebounds (1st)	
3-Point Field Goals Made (4th)	
Scoring	12.6
Jevon Carter (16th)	
Rebounding Nathan Adrian (12th)	61
Field Goal Percentage	0.1
Esa Ahmad (8th)	49.6
Assists	
Jevon Carter (8th)	
Free Throw Percentage	
Esa Ahmad (13th)	
Steals	
Jevon Carter (Ist)	
Tarik Phillip (4th)	
Nathan Adrian (12th)	1.4
3-Point FG Made	16
Jevon Carter (12th) Blocked Shots	I.b
Sagaba Konate (7th)	14
Assist-to-Turnover Ratio	
Jevon Carter (4th)	22
Offensive Rebounds	
Nathan Adrian (5th)	2.8
N /	

West Virginia 2016-17 Roster

Num	erical					
No.	Player	Pos.	Ht.	Wt.	CI.	Hometown (High School/Last School)
0	Teyvon Myers	G	6-2	185	Sr.	Brooklyn, N.Y. (Grover Cleveland HS [Calif.]/Williston State College)
2	Jevon Carter	G	6-2	200	Jr.	Maywood, III. (Proviso East HS)
3	James Bolden	G	6-0	160	r-Fr.	Covington, Ky. (Holmes HS)
4	Daxter Miles Jr.	G	6-3	200	Jr.	Baltimore, Md. (Dunbar HS/Notre Dame Prep [Mass.])
11	Nathan Adrian	F	6-9	235	Sr.	Morgantown, W.Va. (Morgantown HS)
12	Tarik Phillip	G	6-3	195	Sr.	Brooklyn, N.Y. (Queen City Prep [N.C.]/Independence CC)
13	James Long	G	5-11	180	Sr.	Charleston, W.Va. (Woodberry Forest School/Wofford)
14	Chase Harler	G	6-3	200	Fr.	Moundsville, W.Va. (Wheeling Central HS)
15	Lamont West	F	6-8	215	r-Fr.	Cincinnati, Ohio (Miller Grove HS [Ga.])
20	Brandon Watkins	F	6-9	225	Sr.	Decatur, Ga. (Grady HS)
21	Logan Routt	F	6-11	250	r-Fr.	Cameron, W.Va. (Cameron HS)
23	Esa Ahmad	F	6-8	225	So.	Cleveland, Ohio (Shaker Heights HS)
25	Maciej Bender	F	6-10	240	Fr.	Warsaw, Poland (Mountain Mission School)
45	Elijah Macon	F	6-9	240	Jr.	Columbus, Ohio (Huntington Prep/Brewster Academy)
50	Sagaba Konate	F	6-8	250	Fr.	Bamako, Mali (Kennedy Catholic HS)

Head Coach: Bob Huggins (West Virginia, '77). 10th Season at WVU, 35th Overall Associate Head Coach: Larry Harrison (Pitt, '78). 10th Season at WVU Assistant Coach: Ron Everhart (Virginia Tech, '85), Fifth Season at WVU Assistant Coach: Erik Martin (Cincinnati, '93). 10th Season at WVU Assistant to the Head Coach: Billy Hahn (Maryland, '75). 10th Season at WVU Coordinator of Basketball Operations: Josh Eilert (Kansas State, '04). 10th Season at WVU

Coordinator of Basketball Uperations: Josh Ellert (Kansas State, U4), JUth Season at WVU Coordinator of Player Development: Jay Kuntz (West Virginia, 12), Second Season at WVU Graduate Assistant: Richard Romeo III (West Virginia, 16), First Season at WVU



NATHAN ADRIAN 6-9 | 235 | F | Sr.

Morgantown HS Morgantown, W.Va.



Nathan Adrian Highs

			•	
	Sea	son	Car	eer
Minutes	47	Texas Tech/2-18	47	Texas Tech/2-18-17
Points	23	lowa State/1-31	23	lowa State/1-31-17
Rebounds	14	Miss. Valley St./11-14	4 14	Miss. Valley St./11-14-16
Assists	6	two times	6	two times
Turnovers	4	Kansas State/1-21	4	two times
Blocks	2	two times	3	Georgia Southern/11-21-13
Steals	4	Texas Tech/2-18	4	Texas Tech/2-18-17
FGM	7	two times	7	two times
FGA	13	two times	13	two times
FG% .700	(7-10)	two times	1.000 (4-4)	Mount St. Mary's/11-8-13
3FGM	3	two times	4	two times
3FGA	6	Oklahoma/1-18	9	Texas/2-15-14
3FG% 1.000) (3·3)	Kansas/1-24	1.000 (3-3)	two times
FTM	7	lowa State/1-31	7	lowa State/1-31-17
FTA	9	Baylor/1-10	9	Baylor/1-10-16
FT% 1.000	(5-5)	Manhattan/11-28	1.000 (5-5)	Manhattan/11-28-16

Has appeared in 131 career games, with 66 starts

West Virginia (2016-17)

- Named to the Academic All-Big 12 Men's Basketball First Team
- Finished with 10 points, seven rebounds, six assists and two steals at Kansas
- Scored 13 points and grabbed seven rebounds at Oklahoma
- Posted his second career double-double with a career-high 23 points and 11 rebounds at lowa State
- Had 11 points, including 3 of 3 shooting from 3, in the win over Kansas
- Scored 14 points to go with seven rebounds against Oklahoma
- Posted a career-high 22 points with six rebounds and three steals in win against No. 1 Baylor
- Scored 10 points and had six rebounds in a career-high 40 minutes at Texas Tech
- Had nine points and seven rebounds in a career-high 36 minutes at Oklahoma State
- Finished with nine points, eight rebounds, three assists and three steals against Northern Kentucky
- Posted a team-high 13 points in the win over UMKC
- Finished with 10 points, five rebounds, four assists and two steals at Virginia
- Had 15 points, seven rebounds (five offensive) and five assists against Manhattan
- Posted 13 points with seven rebounds and four assists against Temple
- Team high 13 points to go with eight rebounds in the win over Illinois in the NIT Season Tip Off
- Scored 12 points with seven rebounds (five offensive) and four assists against New Hampshire
- First career double-double with 15 points, 14 rebounds, six assists against Mississippi Valley State
- Team high 13 points in the opener against Mount St. Mary's

West Virginia (2015-16)

- Named to the Academic All-Big 12 Men's Basketball Second Team
- Appeared in all 35 games, starting 16 contests
- Averaged 4.5 points and 3.1 rebounds per game
- Averaged 18.1 minutes per contest
- Shot 48.8 percent from the field and 40.7 percent from 3-point range
- Had 32 assists, seven blocks and 28 steals
- Had four games in double figures
- Had a season-high 13 points on 6-of-8 shooting with three assists and two steals vs. Texas Tech

West Virginia (2014-15)

- Named to the Academic All Big 12 Men's Basketball First Team
- Appeared in all 35 games, starting four contests
- Averaged 2.8 points and 2.5 steals per contest
- Averaged 15.4 minutes per game
- Recorded 34 assists, 14 blocks and 28 steals
- Had a career best five assists against Baylor in the Big 12 Championship

West Virginia (2013-14)

- Named to Academic All-Big 12 Rookie Team
- Appeared in all 33 contests, starting 18 contests
- Averaged 5.4 points and 2.9 rebounds per game

🚹 WVUMensBasketball

- Averaged 18.9 minutes per game
- Shot 41.6 percent from the field and 35.8 percent from 3 point range
- Finished with 39 3-point field goals, tied for the sixth most by a WVU freshman in school history

@WVUHoops #HailWV

- Had 20 blocks, 30 steals and 24 assists
- Posted six games in double figures

						Adrian, N	atman												
		Total		3-Point		F-Throw	s		Rebo	unds								Scori	ng
gp-gs	min/avg	fg-fga	pct	fg-fga	pct	ft-fta	pct	off	def	tot	avg	pf	fo	ast	to	blk	stl	pts	avg
33-18	625/18.9	64-154	.416	39-109	.358	12-18	.667	47	50	97	2.9	93	5	24	15	20	30	179	5.4
35-4	539/15.4	35-114	.307	11-62	.177	17-26	.654	51	37	88	2.5	83	2	34	26	14	28	98	2.8
35-16	635/18.1	60-123	.488	22-54	.407	17-30	.567	53	56	109	3.1	103	3	32	28	7	28	159	4.5
28-28	835/29.8	96-222	.432	30-90	.333	67-92	.728	78	94	172	6.1	58	0	83	42	8	40	289	10.3
31-66	2634/20.1	255-613	.416	102-315	.324	113-166	.681	229	237	466	3.6	337	10	173	111	49	126	725	5.5
	33-18 35-4 35-16 28-28	33-18 625/18.9 35-4 539/15.4 35-16 635/18.1	gp-gs min/avg fg-fga 33-18 625/18.9 64-154 35-4 539/15.4 35-114 35-16 635/18.1 60-123 28-28 835/29.8 96-222	gp-gs min/avg fg-fga pct 33-18 625/18.9 64-154 .416 35-4 539/15.4 35-114 .307 35-16 635/18.1 60-123 .488 28-28 835/29.8 96-222 .432	gp-gs min/avg fg-fga pct fg-fga 33-18 625/18.9 64-154 .416 39-109 35-4 539/15.4 35-114 .307 11-62 35-16 635/18.1 60-123 .488 22-54 28-28 835/29.8 96-222 .432 30-90	gp-gs min/avg fg-fga pct fg-fga pct 33-18 625/18.9 64-154 .416 39-109 .358 35-4 539/15.4 35-114 .307 11-62 .177 35-16 635/18.1 60-123 .488 22-54 .407 28-28 835/29.8 96-222 .432 30-90 .333	gp-gs min/avg fg-fga pct fg-fga pct ft-fta 33-18 625/18.9 64-154 .416 39-109 .358 12-18 35-4 539/15.4 35-114 .307 11-62 .177 17-26 35-16 635/18.1 60-123 .488 22-54 .407 17-30 28-28 835/29.8 96-222 .432 30-90 .333 67-92	gp-gs min/avg fg-fga pct fg-fga pct ft-fta pct 33-18 625/18.9 64-154 .416 39-109 .358 12-18 .667 35-4 539/15.4 35-114 .307 11-62 .177 17-26 .654 35-16 635/18.1 60-123 .488 22-54 .407 17-30 .567 28-28 835/29.8 96-222 .432 30-90 .333 67-92 .728	gp-gs min/avg fg-fga pct fg-fga pct ft-fta pct off 33-18 625/18.9 64-154 .416 39-109 .558 12-18 .667 47 35-4 539/15.4 35-114 .307 11-62 .177 17-26 .655 51 35-16 635/18.1 60-123 .488 22-54 .407 17-30 .567 53 28-28 835/29.8 96-222 .432 30-90 .333 67-92 .728 78	gp-gs min/avg fg-fga pct fg-fga pct ff-fta pct off def 33-18 625/18.9 64-154 .416 39-109 .358 12-18 .667 47 50 35-4 539/15.4 35-114 .307 11-62 .177 17-26 .654 51 .37 35-16 635/18.1 60-123 .488 22-54 .407 17-30 .567 53 .56 28-28 835/29.8 96-222 .432 30-90 .333 67-92 .728 78 94	gp-gs mln/avg fg-fga pct fg-fga pct ft-fta pct off def tot 33-18 625/18.9 64-154 .416 39-109 .558 12-18 .667 47 50 97 35-4 539/15.4 35-114 .307 11-62 .177 17-26 .654 51 37 88 35-16 635/18.1 60-123 .488 22-54 .407 17-30 .567 53 56 109 28-28 835/29.8 96-222 .432 30-90 .333 67-92 .728 78 94 172	gp-gs min/avg fg-fga pct fg-fga pct ft-fta pct off def to avg 33-18 625/18.9 64-154 .416 39-109 .358 12-18 .667 47 50 97 2.9 35-4 539/15.4 35-114 .307 11-62 .177 17-26 .654 51 37 88 2.5 35-16 635/18.1 60-123 .488 22-54 .407 17-30 .567 53 56 109 3.1 28-28 835/29.8 96-222 .432 30-90 .333 67-92 .728 78 94 172 6.1	gp-gs min/avg fg-fga pct ft-fta pct off def tot avg pf 33-18 625/18.9 64-154 .416 39-109 .358 12-18 .667 47 50 97 2.9 93 35-4 539/15.4 35-114 .307 11-62 .177 17-26 .654 51 37 88 2.5 83 35-16 635/18.1 60-123 .488 22-54 .407 17-30 .567 53 56 109 .3.1 103 28-28 835/29.8 96-222 .432 30-90 .333 67-92 .728 78 94 172 6.1 58	gp-gs min/avg fg-fga pct fg-fga pct ff-fta pct off def tot avg pf fo 33-18 625/18.9 64-154 .416 39-109 .358 12-18 .667 47 50 97 2.9 93 5 35-4 539/15.4 35-114 .307 11-62 .177 17-26 .654 51 37 88 2.5 83 2 35-16 635/18.1 60-123 .488 22-54 .407 17-30 .567 53 56 109 .3.1 103 3 28-28 835/29.8 96-222 .432 30-90 .333 67-92 .728 78 94 172 6.1 58 0	gp-gsmin/avgfg-fgapctfg-fgapctft-ftapctoffdeftotavgpffoast33-18625/18.964-154.41639-109.35812-18.6674750972.99352435-4539/15.435-114.30711-62.17717-26.6545137882.58323435-16635/18.160-123.48822-54.40717-30.56753561093.110333228-28835/29.896-222.43230-90.33367-92.72878941726.158083	gp-gs min/avg fg-fga pct fg-fga pct ft-fta pct off def tot avg pf fo ast to 33-18 625/18.9 64-154 .416 39-109 .358 12-18 .667 47 50 97 2.9 93 5 24 15 35-4 539/15.4 35-114 .307 11-62 .177 17-26 .654 51 37 88 2.5 83 2 34 26 35-16 635/18.1 60-123 .488 22-54 .407 17-30 .567 53 56 109 3.1 103 3 32 28 28-28 835/29.8 96-222 .432 30-90 .333 67-92 .728 78 94 172 6.1 58 0 83 42	gp-gs min/avg fg-fga pct fg-fga pct fg-fga pct ff-fta pct off def tot avg pf fo ast to blk 33-18 625/18.9 64-154 .416 39-109 .358 12-18 .667 47 50 97 2.9 93 5 24 15 20 35-4 539/15.4 35-114 .307 11-62 .177 17-26 .654 51 37 88 2.5 83 2 34 26 14 35-16 635/18.1 60-123 .488 22-54 .407 17-30 .567 53 56 109 .3.1 103 3 32 28 7 28-28 835/29.8 96-222 .432 30-90 .333 67-92 .728 78 94 172 6.1 58 0 83 42 8	gp-gsmin/avgfg-fgapctfg-fgapctft-ftapctoffdeftotavgpffoasttoblkst33-18625/18.964-154.41639-109.35812-18.6674750972.99352415203035-4539/15.4.35-114.30711-62.17717-26.6545137882.58323426142835-16635/18.160-123.48822-54.40717-30.56753561093.11033322872828-28835/29.896-222.43230-90.33367-92.72878941726.15808342840	gp-gsmin/avgfg-fgapctfg-fgapctft-ftapctoffdeftotavgpffoasttoblkstlpts33-18625/18.964-154.41639-109.35812-18.6674750972.99352415203017935-4539/15.435-114.30711-62.17717-26.6545137882.5832342614289835-16635/18.160-123.48822-54.40717-30.56753561093.11033322872815928-28835/29.896-222.43230-90.33367-92.72878941726.15808342840289



ESA AHMAD

6-8 | 225 | F | So.

Shaker Heights HS Shaker Heights, Ohio



Esa Ahmad Highs

	Sea	ason	Car	eer
Minutes	34	Virginia/12-3	34	Virginia/12-3-16
Points	27	Kansas/1-24	27	Kansas/1-24-17
Rebounds	8	two times	8	three times
Assists	6	Texas A&M/1-28	6	Texas A&M/1-28-17
Turnovers	5	Texas/1-14	5	three times
Blocks	2	four times	2	nine times
Steals	5	Manhattan/11-28	5	Manhattan/11-28-16
FGM	10	Kansas/1-24	10	Kansas/1-24-17
FGA	17	Kansas/1-24	17	Kansas/1-24-17
FG% 1.000	(7-7)	Manhattan/11-28	1.000 (7-7)	Manhattan/11-28-16
3FGM	2	Texas A&M/1/28	2	two times
3FGA	4	two times	4	two times
3FG% 1.000) (1·1)	three times	1.000 (2-2)	Stephen F. Austin/3-18-16
FTM	7	two times	7	two times
FTA	12	Texas A&M/1-28	12	Texas A&M/1-28-17
FT% 1.000	(7-7)	Kansas/2-13	1.000 (7-7)	Kansas/2-13-17

• Has appeared in 61 career games, starting all 61

West Virginia (2016-17)

- Scored a team high 20 points to go with seven rebounds at Kansas
- Scored 11 points on 5-of-6 shooting against Kansas State
- Had nine points at Oklahoma
- Scored 14 points at Iowa State
- Had 14 points and a career high six assists against Texas A&M
- Had his best game as a Mountaineer with a career high 27 points and five rebounds vs. Kansas
- Scored 16 points on 7-of-11 shooting with five rebounds and two steals against TCU
- Posted a team high 13 points at Texas Tech
- Had nine points at Oklahoma State
- Scored 12 points on 5-of-8 shooting against Northern Kentucky
- Finished with a game-high 17 points against Radford
- Scored 12 points with two steals against UMKC
- Finished with 12 points and grabbed seven rebounds against VMI
- Had 14 points and eight rebounds (six offensive) against Western Carolina
- Scored nine points and seven rebounds at Virginia, including a late 3-pointer to put WVU ahead
- Scored 19 points and a career-high five steals against Manhattan
- Posted 19 points on 8-of-13 shooting with six rebounds against Temple
- Scored nine points against Illinois in the NIT Season Tip-Off
- Had 14 points and eight rebounds against New Hampshire
- Had 10 points and five rebounds against Mississippi Valley State
- Scored eight points in the season opener against Mount St. Mary's

West Virginia (2015-16)

- Started all 34 games in which he played
- Averaged 4.9 points and 2.7 rebounds per contest
- Averaged 18.1 minutes per contest
- Shot 44.6 percent from the field
- Had 50 assists, 19 blocks and 28 steals
 Scored 10 points against Stephen F. Austin in the NCAA Tournament
- Finished with eight points and two blocks at Baylor
- Had six points, four rebounds, two assists and two blocks against Texas Tech
- Posted a season-high 14 points with five rebounds against TCU
- Scored eight points with five rebounds and four assists against Bethune Cookman
- Scored 11 points with eight rebounds and four assists against Stetson
- Started his first collegiate game against Northern Kentucky, finished with seven points

High School

- Led his team to the Northeast Ohio Conference Valley Division and a regional final appearance
- Averaged 26.5 points, 11.5 rebounds, 3.5 assists, 2.0 blocks and 2.0 steals as a junior
- Named Player of the Year for the Northeast Lakes District and by the Associated Press for Division I in Ohio for two consecutive years
- Named Player of the Year by Cleveland.com two years in a row
- Named to the Associated Press Division I All-Ohio Boys Basketball First Team for two years
- Named to the Associated Press Division I All-Ohio Boys Basketball Second Team as a sophomore

(V) @WVUHoops #HailWV

Ranked in the Top 45 in the Class of 2015 by ESPN.com

						Ahmad, Esa														
			Total		3-Point		F-Throw	s		Rebo	unds								Scori	ng
Season	gp-gs	min/avg	fg-fga	pct	fg-fga	pct	ft-fta	pct	off	def	tot	avg	pf	fo	ast	to	blk	stl	pts	avg
2015-16	34-34	617/18.1	54-121	.446	4-18	.222	53-85	.624	37	54	91	2.7	61	0	50	48	19	28	165	4.9
2016-17	27-27	650/24.1	111-224	.496	12-33	.364	81-120	.675	49	63	112	4.1	56	1	45	50	18	29	315	11.7
TOTAL	61-61	1267/20.8	165-345	.478	16-51	.314	134-205	.654	86	117	203	3.3	117	1	95	98	37	57	480	7.9





MACIEJ BENDER 6-10 | 240 | F | Fr.

Mountain Mission School Warsaw, Poland



Maciej Bender Highs Season

Minute	s 12	Radford/12-20
Points	9	Miss. Valley St./11-14
Rebour	nds 4	four times
Assists	3	Texas/2-20
Turnov	ers 1	four times
Blocks	2	Radford/12-20
Steals	1	two times
FGM	3	Miss. Valley St./11-14
FGA	5	Manhattan/11-28
FG%	1.000 (1-1)	two times
3FGM	1	Miss. Valley St./11-14
3FGA	1	five times
3FG%	1.000 (1-1)	Miss. Valley St./11-14
FTM	3	Western Carolina/12-7
FTA	4	two times
FT%	.750 (3-4)	Western Carolina/12-7

• Has appeared in 18 career games

West Virginia (2016-17)

- Played 10 minutes against Texas and finished with four rebounds and three assists
- Scored two points with a block and a steal against Oklahoma
- Finished with two points at Texas
- Scored three points with four rebounds and two blocks against Radford
- Had four rebounds in five minutes against UMKC
- Scored five points in nine minutes of action against Western Carolina
- Had four points and two assists against Manhattan
- Scored four points and grabbed four rebounds against Illinois in the NIT Season Tip-Off
- Scored nine points in 10 minutes against Mississippi Valley State
- Saw nine minutes of action in his first collegiate game against Mount St. Mary's

High School

- Signed with WVU during the November signing period
- Played for Poland at the U20 European Championships Division B group in Chalkida, Greece in the summer of 2016
- Was invited to the Poland Senior National Team training camp and was the youngest player from Poland invited to the camp
- Had nine points and 10 rebounds against Russia
- Double double with 11 points and 10 rebounds against Iceland
- Had seven points and nine rebounds against Belarus
- Averaged 8.3 points and 7.7 rebounds during the U20 European Championships
- Attended Mountain Mission School in Grundy, Virginia
- Averaged 10.8 points and 7.0 rebounds per game as a senior
- Scored 390 points while shooting 51 percent from the field
- Played for coach Pawel Mrozik at Mountain Mission
- Averaged 12.5 points, 7.5 rebounds and 1.1 blocks per game as a junior
- Played on Poland's U18/19 team at the 2015 European Championships
- Averaged 7.4 points and 3.7 rebounds per game, shooting 51.2 percent from the field
- Played AAU basketball for the West Virginia Wildcats Select

							Bender, I	Maciej												
			Total		3-Point		F-Throw	s		Rebo	unds								Scori	ng
Season	gp-gs	min/avg	fg-fga	pct	fg-fga	pct	ft-fta	pct	off	def	tot	avg	pf	fo	ast	to	blk	stl	pts	avg
2016-17	18-0	116/6.4	12-33	.364	1-6	.167	9-16	.563	11	14	25	1.4	13	0	7	4	6	2	34	1.9
TOTAL	18-0	116/6.4	12-33	.364	1-6	.167	9-16	.563	11	14	25	1.4	13	0	7	4	6	2	34	1.9



(7) @WVUHoops #HailWV

JAMES BOLDEN 6-0 | 160 | G | r-Fr.

Holmes HS Covington, Ky.



James Bolden Highs

	500	13011
Minute	es 14	two times
Points	17	Oklahoma/2-8
Rebou	inds 4	Manhattan/11-28
Assists	s 2	two times
Turno	vers 3	Manhattan/11-28
Blocks	1	Radford/12-20
Steals	2	Manhattan/11-28
FGM	6	Oklahoma/2-8
FGA	11	Oklahoma/2-8
FG%	1.000 (1-1)	two times
3FGM	3	two times
3FGA	6	Oklahoma/2-8
3FG%	1.000 (2-2)	Kansas State/2-11
FTM	2	two times
FTA	2	six times
FT%	1.000 (2-2)	two times

• Has appeared in 20 career games

West Virginia (2016-17)

- Named to the Academic All-Big 12 Men's Basketball Second Team
- Had four points at Kansas
- Scored nine points in eight minutes against Kansas State
- Had a career-high 17 points in 10 minutes at Oklahoma
- Scored eight points, including 2-of-3 from 3, in five minutes at Iowa State
- Had three points against Texas A&M
- Scored three points in the win over No. 1 Baylor
- Finished with nine points on 3 of 5 shooting from 3 point range against VMI
- Scored five points against Western Carolina
- Had five points, four rebounds and two steals against Manhattan
- Scored six points on 2 of 3 shooting from 3 against New Hampshire
- Had five points against Mississippi Valley State
- Scored six points in his first collegiate game on 2-of-4 from 3-point range vs. Mount St. Mary's

West Virginia (2015-16)

• Sat out in 2015-16 after tearing the ACL in his right knee in September 2015

High School

- Averaged 19.2 points, 4.8 rebounds and 3.9 assists per game and led Holmes High to a third straight Ninth Region finals appearance
- Shot 46.3 percent from the floor, including 33.8 percent on 3-pointers (69 of 204)
- Finished career with 2,024 points, 464 rebounds, 402 assists and 227 steals
- Averaged 20.8 points, 3.9 rebounds, 3.4 assists and 1.8 steals as a junior
- Led his team to the finals of the Ninth Region tournament, falling to eventual state champion
 Covington Catholic
- Shot 35.2 percent from 3-point range and 82 percent at the free throw line
- One of three juniors to make the Louisville Courier Journal's All-State First Team and one of two
 - sophomores to make the first team in 2013. Made All-State First Team as a senior
 - Named to the Lexington Herald-Leader's Boys All-State Basketball First Team as a senior, junior and sophomore
 - Two-time Player of the Year by the Northern Kentucky Boys' Basketball Coaches Association and the Cincinnati Enquirer
 - Three-time selection to the Kentucky All-State Basketball Team
 - Averaged 18.5 points, 4.0 assists, 4.6 rebounds and 2.6 steals as a sophomore
 - Shot 42 percent from 3-point line and 80 percent from the foul line as a sophomore
 - Holmes High finished the 2012-13 season with a 32-3 record and a spot in Kentucky's Sweet 16 round

(V) @WVUHoops #HailWV

- Played for coach Mark Listerman
- Played AAU basketball for the Kentucky Travelers

							Bolden, J	ames												
			Total		3-Point		F-Throws	I		Rebou									Scori	ng
Season	gp-gs	min/avg	fg-fga	pct	fg-fga	pct	ft-fta	pct	off	def	tot	avg	pf	fo	ast	to	blk	stl	pts	avg
2016-17	20-0	142/7.1	30-64	.469	20-45	.444	7-12	.583	7	14	21	1.1	19	0	8	9	1	6	87	4.4
TOTAL	20-0	142/7.1	30-64	.469	20-45	.444	7-12	.583	7	1/	21	1 1	10	Ο	8	Q	1	6	87	4.4



JEVON CARTER

6-2 | 200 | G | Jr.

Proviso East HS Maywood, III.



Jevon Carter Highs

	Sea	ison	Ca	reer
Minutes	45	Texas Tech/2-18	45	Texas Tech/2-18-17
Points	24	two times	28	VMI/11-26-14
Rebounds	11	Oklahoma/1-18	11	Oklahoma/1-18-17
Assists	9	Kansas/1-24	9	Kansas/1-24-17
Turnovers	4	two times	5	four times
Blocks	1	four times	3	Stephen F. Austin/3-18-16
Steals	6	two times	6	four times
FGM	9	two times	12	VMI/11-26-14
FGA	18	Oklahoma/1-18	18	Oklahoma/1-18-17
FG% 1.000	(5-5)	Radford/12-20	1.000 (5-5)	Radford/12-20-16
3FGM	4	Texas A&M/1-28	7	Baylor/2-28-15
3FGA	9	Oklahoma/1-18	13	Baylor/2-28-15
3FG% 1.000	(2-2)	Kansas/2-13	1.000 (2-2)	two times
FTM	6	Kansas State/1-21	7	N. Kentucky/11-13-15
FTA	8	two times	8	two times
FT% 1.000	(5-5)	two times	1.000 (7-7)	N. Kentucky/11-13-15

• Has appeared in 98 games, starting 67

West Virginia (2016-17)

- Preseason All-Big 12 Honorable Mention
- Named to the Academic All-Big 12 Men's Basketball First Team
- Had 24 points for the second game in a row against Texas along with 10 rebounds
- Scored a season-high 24 points in 45 minutes of action against Texas Tech
- Finished with 11 points at Kansas
- Scored a game high 19 points with nine rebounds against Kansas State
- Posted a game-high 19 points to go with nine rebounds against Texas A&M
- Nearly had a triple-double with nine points, eight rebounds and nine assists vs. Kansas
- Second double-double in as many games with 14 points and 10 rebounds at Kansas State
- First career double double with 23 points, 11 rebounds and six assists against Oklahoma
- Naismith Men's Basketball Player of the Week on Jan. 16
- Posted 17 points for the second consecutive game at Texas
- Had 17 points, seven assists and five steals in the win over No. 1 Baylor
- Scored 13 points, including three 3-point field goals in the second half, against TCU
- Scored 11 points, with six assists and four steals in a career-high 40 minutes at Texas Tech
- Finished with 15 points, six assists and four steals at Oklahoma State
- Had 11 points, seven rebounds, four assists and four steals against Northern Kentucky
- Scored 15 points on 5 of 5 shooting with five assists and three steals against Radford
- Had 10 points, six assists and three steals against UMKC
- Season-high 13 points and match his career best with six steals against Western Carolina
- Finished with a team-high 11 points to go with five assists and three steals at Virginia
- Scored 10 points, had six rebounds and posted six steals in the NIT Season Tip-Off against Illinois
- Scored 12 points to go with five steals against New Hampshire
- Had 10 points, eight assists and four steals against Mississippi Valley State
- Scored 10 points in the season opener against Mount St. Mary's

West Virginia (2015-16)

- Named to the All-Big 12 Defensive Team
- Named to the Academic All Big 12 Men's Basketball First Team
- Started all 35 contests at point guard
- Averaged 9.5 points and 2.9 rebounds per game
- Led the team with 114 assists and 59 steals
- Was 11th in the Big 12 in assists per game
- Finished fourth in the Big 12 in steals per game (1.69)
- Was eighth in the Big 12 in assist to turnover ratio
- Led the team with a 27.7 minutes per game average
- Hit a team high 44 3 point field goals
- Named to the all tournament team at the Las Vegas Invitational

West Virginia (2014-15)

- Named to the All Big 12 Defensive Team
- Named to the Academic All Big 12 Rookie Team
- Appeared in all 35 games, starting four contests
- Averaged 8.1 points and 2.3 rebounds per game
- Was second on the team with 62 assists
- Led the Mountaineers in steals with 67
- Set the WVU freshman record for steals (67)
- 67 steals tied for the eighth most in a season in school history
- Led WVU with 48 3-point field goals

							Carter, J	evon												
			Total		3-Point		F-Throw	s		Rebo	ounds								Scori	ing
Season	gp-gs	min/avg	fg-fga	pct	fg-fga	pct	ft-fta	pct	off	def	tot	avg	pf	fo	ast	to	blk	stl	pts	avg
2014-15	35-4	832/23.8	95-264	.360	48-153	.314	47-61	.770	39	43	82	2.3	67	0	62	41	3	67	285	8.1
2015-16	35-35	970/27.7	111-290	.383	44-144	.306	67-90	.744	25	75	100	2.9	85	0	114	58	10	59	333	9.5
2016-17	28-28	864/30.9	121-267	.453	46-132	.348	66-87	.759	23	109	132	4.7	68	0	115	53	5	78	354	12.6
TOTAL	98-67	2666/27.2	327-821	.398	138-429	.322	180-238	.756	87	227	314	3.2	220	0	291	152	18	204	972	9.9





CHASE HARLER

6-3 | 200 | G | Fr. Wheeling Central Catholic HS Moundsville, W.Va.



Chase Harler Highs

Season

Minute	s 14	two times
Points	9	New Hampshire/11-20
Rebou	nds 2	Mount St. Mary's/11-11
Assists	2	three times
Turnov	ers 1	three times
Blocks	0	
Steals	2	New Hampshire/11-20
FGM	3	New Hampshire/11-20
FGA	5	New Hampshire/11-20
FG%	1.000 (1-1)	Miss. Valley St./11-14
3FGM	3	New Hampshire/11-20
3FGA	5	New Hampshire/11-20
3FG%	.600 (3-5)	New Hampshire/11-20
FTM	1	three times
FTA	2	three times
FT%	.500 (1-2)	three times

• Has appeared in 14 career games

West Virginia (2016-17)

- Saw two minutes of action against Texas
- Played three minutes at lowa State
- Scored two points against Radford
- \bullet Had four points in five minutes against UMKC
- Scored three points and had two assists against Manhattan
- Had nine points on 3-of-5 shooting from 3-point range against New Hampshire
- Scored first career basket against Mississippi Valley State and finished with three points
- \bullet Scored one free throw against Mount St. Mary's in his collegiate debut

High School

- Came to West Virginia from Wheeling Central HS
- \bullet Signed with the Mountaineers during the November signing period
- Two-time West Virginia Gatorade Boys Basketball Player of the Year
- Averaged 24.4 points, 6.7 rebounds, 2.4 assists and 1.4 blocks per game as a senior
- USA Today American Family Insurance All-USA West Virginia Player of the Year
- Three-time West Virginia First Team All-State selection
- Led Wheeling Central to the Class A W.Va. state championship finals
- Helped the Maroon Knights to the 2014 championship and a runner-up finish in 2015
- Appeared in the North-South Boys Basketball game
- Captain of the Class A All-State Team
- Three-time selection to the All-OVAC First Team
- Played for coach Mel Stephens
- Set the school record for career points in his junior year
- Averaged 24.5 points, 6.0 rebounds, 4.0 assists and 1.7 blocks per game as a junior
- Played AAU basketball with the West Virginia Wildcats Select
- Averaged 22 points, seven rebounds and four assists on Wheeling Central's Class A state
 chamicachin winning team as a conhomore
- championship winning team as a sophomore

								Harler, C	hase													
				Total		3-Point	:	F-Throw	s		Rebo	unds								Scori	ng	
Sea	son	gp-gs	min/avg	fg-fga	pct	fg-fga	pct	ft-fta	pct	off	def	tot	avg	pf	fo	ast	to	blk	stl	pts	avg	
201	6-17	14-0	89/6.4	8-26	.308	4-11	.364	3-7	.429	1	5	6	0.4	9	0	7	3	0	6	23	1.6	
TOT	FAL	14-0	89/6.4	8-26	.308	4-11	.364	3-7	.429	1	5	6	0.4	9	0	7	3	0	6	23	1.6	
2:11			G A M E	29 - TC	U		_			()	WVUN	/lensBa	isketba	.11	9@	WVUF	loops	; #H;	ailWV	(] @W	VUHoops

SAGABA KONATE

6-8 | 250 | F | Fr. Kennedy Catholic HS

Bamako, Mali



Sagaba Konate Highs

	Se	a	son
Minut	es 20		two times
Points	13		TCU/1-7
Rebou	inds 8		TCU/1-7
Assist	5 2		two times
Turno	vers 4		Kansas State/1-21
Blocks	5		Oklahoma/2-8
Steals	3		New Hampshire/11-20
FGM	5		two times
FGA	8		two times
FG%	1.000 (4-4)		Texas/2-20
3FGM	0		
3FGA	0		
3FG%	.000		
FTM	5		Mount St. Mary's/11-11
FTA	6		Mount St. Mary's/11-11
FT%	1.000 (2-2)		six times

• Has appeared in 28 career games

West Virginia (2016-17)

- Scored eight points on 4-of-4 shooting from the field against Texas
- Scored four points against Texas Tech
- Finished with six points and four rebounds against Kansas State
- Recorded five blocked shots at Oklahoma
- \bullet Had four points and four rebounds at lowa State
- Scored four points and grabbed four rebounds against Texas A&M
- Had eight points and four rebounds against Kansas
- Had four points and four rebounds at Kansas State
- Scored 13 points and grabbed eight rebounds (six offensive) with three blocks against TCU
- Had six points and four rebounds at Texas Tech
- Scored 12 points in 13 minutes at Oklahoma State
 Finished with six points (3-3 from field) and four blocks in eight minutes vs. Northern Kentucky
- Had three points and a block against Radford
- Finished with four points and two steals against UMKC
- Had five points, four rebounds, four blocks and two steals in 13 minutes vs. Western Carolina
- Had seven points, four rebounds and two blocks against Manhattan
- Scored five points and grabbed four steals against Illinois in the NIT Season Tip Off
- Made his first collegiate start and had three steals against New Hampshire
- Finished with eight points, five rebounds and three blocks against Mississippi Valley State
- Scored 11 points and grabbed six rebounds in his first collegiate game against Mount St. Mary's

High School

- Signed with West Virginia during the November signing period
- Came to West Virginia from Kennedy Catholic HS in Hermitage, Pennsylvania
- Led Kennedy Catholic to its first Pennsylvania state championship in 15 years in 2016
- Scored 17 points, grabbed 22 rebounds and blocked two shots in the finals against MC&S
- Averaged 15.5 points, 11.1 rebounds and 2.2 blocks per game as a senior
- Pennsylvania Class A State Player of the Year
- Scored 27 points and grabbed 27 rebounds against Lincoln Park Charter
- Had 14 points and 15 rebounds against Constitution
- Averaged 16.3 points, 10.5 rebounds and 2.9 blocks per game as a junior
- Played for coach Rick Mancino
- Helped lead Kennedy Catholic to a 24-5 record as a junior
- Came to the United States prior to his junior year
- Played AAU Basketball for the Penn Ohio Athletic Club

							Konate, S	agaba	3											
			Total		3-Point		F-Throws Rebounds											Scori	ng	
Season	gp-gs	min/avg	fg-fga	pct	fg-fga	pct	ft-fta	pct	off	def	tot	avg	pf	fo	ast	to	blk	stl	pts	avg
2016-17	28-1	318/11.4	53-93	.570	0-0	.000	25-39	.641	38	42	80	2.9	56	0	9	25	40	11	131	4.7
TOTAL	28-1	318/11.4	53-93	.570	0-0	.000	25-39	.641	38	42	80	2.9	56	0	9	25	40	11	131	4.7





James Long Highs

	Sea	ason	Ca	reer
Minute	is 12	Western Carolina/1	2-7 12	Western Carolina/12-7-16
Points	10	Manhattan/11-28	10	Manhattan/11-28-16
Rebou	nds 1	three times	1	four times
Assists	2	New Hampshire/11	-20 2	New Hampshire/11-20-16
Turnov	ers 1	two times	1	two times
Blocks	0		0	
Steals	3	New Hampshire/11	-20 3	New Hampshire/11-20-16
FGM	3	Manhattan/11-28	3	Manhattan/11-28-16
FGA	4	Manhattan/11-28	4	Manhattan/11-28-16
FG%	.750 (3-4)	Manhattan/11-28	1.000 (1-1)	three times
3FGM	2	three times	2	three times
3FGA	3	two times	3	two times
	1.000 (2-2)	two times	1.000 (2-2)	two times
FTM	2	Manhattan/11-28	2	Manhattan/11-28-16
FTA	3	Manhattan/11-28	3	Manhattan/11-28-16
FT%	.667 (2-3)	Manhattan/11-28	.667 (2-3)	Manhattan/11-28-16
	Points Rebou Assists Turnov Blocks Steals FGM FGA FG% FGA 3FGM 3FGA 3FG% FTM FTA	Minutes 12 Points 10 Rebounds 1 Assists 2 Turnovers 1 Blocks 0 Steals 3 FGA 4 FG% .750 (3·4) 3FGM 2 3FGA 3 3FG% 1.000 (2·2) FTM 3 FTA 3	Points 10 Manhattan/il-28 Rebounds 1 three times Assists 2 New Hampshire/II Turnovers 1 two times Blocks 0 Steals 3 New Hampshire/II FGM 3 Manhattan/II-28 FGA 4 Manhattan/II-28 FGS .750 (3:4) Manhattan/II-28 3FGA 2 three times 3FGA 3 two times 3FG% 1.000 (2:2) two times FTM 2 Manhattan/II-28	Minutes 12 Western Carolina/12-7 12 Points 10 Manhattan/11-28 10 Rebounds 1 three times 1 Assists 2 New Hampshire/11-20 2 Turnovers 1 two times 1 Blocks 0 2 1 Blocks 0 20 3 FGM 3 Manhattan/11-28 3 FGA 4 Manhattan/11-28 1.000 (1-1) 3FGM 2 three times 2 3FGM 4 Manhattan/11-28 1.000 (1-1) 3FGM 2 three times 2 3FGM 3 two times 3 3FGM 1.000 (2-2) two times 3 3FG% 1.000 (2-2) Two times 1.000 (2-2) FTM 2 Manhattan/11-28 3

• Has appeared in 22 games at WVU

West Virginia (2016-17)

- Named to the Academic All Big 12 Men's Basketball First Team
- Scored six points on 2-of-2 shooting from 3 against UMKC
- Had a career best 10 points in eight minutes against Manhattan
- Scored six points on 2-of-2 from 3 to go with three steals against New Hampshire
- Had two steals in seven minutes against Mississippi Valley State
- Played three minutes in the opener against Mount St. Mary's

West Virginia (2015-16)

• Did not see game action

West Virginia (2014-15)

- Saw action in 10 games
- Scored three points on 1-of-1 from 3-point range against Virginia Tech
- Saw three minutes of action against Wofford
- Played one minute at Northern Kentucky
- Had two points with a rebound against College of Charleston
- Scored two points against VMI in five minutes of action
- Played two minutes vs. George Mason
- Played two minutes against Lafayette

West Virginia (2013-14)

• Sat out due to NCAA transfer rules

Wofford

- Played in seven games at Wofford during the 2012-13 season
- Went 1 of 2 from the free throw line against Elon

High School

- Played three seasons at Woodberry Forest School in Virginia
- Scored 1,300 points in his career
- Named All Conference as a senior, averaging 18.0 points and four assists per game
- Averaged 16.0 points per game as a junior, earning All Conference honors
- As a sophomore, averaged 15.0 points per game and was named All-Conference
- Also ran cross country during his sophomore year as his team captured the state championship
- Spent freshman year at Hargrave Military Academy, where he played football and basketball

							Long, Ja	ames												
			Total		3-Point		F-Throw	s		Rebo	unds								Scori	ng
Season	gp-gs	min/avg	fg-fga	pct	fg-fga	pct	ft-fta	pct	off	def	tot	avg	pf	fo	ast	to	blk	stl	pts	avg
2014-15	10-0	21/2.1	3-6	.500	1-3	.333	0-0	.000	1	1	2	0.2	2	0	0	0	0	0	7	0.7
2016-17	12-0	70/5.8	7-18	.389	6-14	.429	2-3	.667	1	2	3	0.3	7	0	3	2	0	8	22	1.8
TOTAL	22-0	91/4.1	10-24	.417	7-17	.412	2-3	.667	2	3	5	0.2	9	0	3	2	0	8	29	1.3





ELIJAH MACON

RGINIA

6-9 | 240 | F | Jr. **Brewster Academy** Huntington Prep Columbus, Ohio

Elijah Macon Highs

	Sea	ison	Cá	areer
Minute	s 33	Texas Tech/2-18	33	Texas Tech/2-18-17
Points	17	Texas Tech/2-18	18	Stetson/11-20-15
Rebou	nds 12	Texas Tech/2-18	12	Texas Tech/2-18-17
Assists	2	Texas A&M/1-28	3	Baylor/2-28-15
Turnov	ers 4	Kansas/2-13	4	two times
Blocks	3	Mount St. Mary's/	11-11 3	three times
Steals	1	four times	2	three times
FGM	7	Texas Tech/2-18	8	Stetson/11-20-15
FGA	8	Texas Tech/2-18	8	six times
FG%	1.000 (4-4)	Texas/2-20	1.000 (8-8)	Stetson/11-20-15
3FGM	0		0	
3FGA	0		0	
3FG%	.000		.000	
FTM	5	Western Carolina	12-7 5	two times
FTA	7	Western Carolina	12-7 8	Baylor/2-7-15
FT%	1.000 (3-3)	Illinois/11-24	1.000 (5-5)	Wofford/12-22-14

• Has played in 94 games, starting 21

West Virginia (2016-17)

- Scored 10 points on 4 of 4 shooting from the field against Texas
- Double-double with 17 points (7-of-8 from field) and 12 rebounds against Texas Tech
- Finished with eight points and eight rebounds at Kansas
- Scored eight points against Kansas State
- Had six points and five rebounds against Oklahoma State
- Scored seven points and had five rebounds against Kansas
- Recorded a season high 13 points in 19 minutes against Oklahoma
- Scored six points with four rebounds in the win over No. 1 Baylor
- Had eight points and seven rebounds in 15 minutes against UMKC
- Scored eight points and had six rebounds against VMI
- Posted 11 points against Western Carolina
- Had nine points and six rebounds in 12 minutes in the NIT Season Tip-Off against Illinois
- Scored six points against Mississippi Valley State
- Started and scored five points in the opener against Mount St. Mary's

West Virginia (2015-16)

- Played in all 35 games, starting one contest
- Averaged 4.5 points and 3.0 rebounds per game
- Shot 52.6 percent from the field
- Had 16 blocks and 12 steals
- Averaged 13.2 minutes per contest
- Scored six points against Kansas in the Big 12 Championship
- Made his first start of the season against Texas Tech and finished with eight points
- Scored four points at Kansas
- Grabbed seven rebounds against Kansas State
- Had nine points and grabbed four rebounds at Oklahoma
- Scored nine points with five rebounds in the win at Kansas State
- Scored nine points at Virginia Tech
- Scored 12 points against Marshall
- First career double-double with 13 points and 10 rebounds against Bethune-Cookman
- Scored a career-high 18 points (8-of-8 from the field) with seven rebounds against Stetson

West Virginia (2014-15)

- Named to the Academic All Big 12 Men's Basketball Second Team
- Played in 34 games, starting one contest
- Averaged 4.3 points and 2.7 rebounds per game
- Averaged 13.1 minutes per contest
- Shot 45.8 percent from the field
- Had 25 assists, 16 blocks and 10 steals
- Team wore RMP patch on their uniforms in memory of his mother, Renai Payne, who passed away
- on Nov. 16 after a courageous battle with cancer
- · Scored nine points and had five rebounds at Baylor
- Made his first career start at Oklahoma, finished with eight points
- First game in double figures (11 points) against Wofford
- Scored nine points against George Mason
- Scored five points against Monmouth in his first game as a Mountaineer

West Virginia (2013-14)

Sat out from competition

							Macon, E	Elijah												
			Total		3-Point		F-Throw:	s		Rebo	ounds								Scori	ng
Season	gp-gs	min/avg	fg-fga	pct	fg-fga	pct	ft-fta	pct	off	def	tot	avg	pf	fo	ast	to	blk	stl	pts	avg
2014-15	33-1	433/13.1	55-120	.458	0-0	.000	31-60	.517	42	46	88	2.7	63	1	25	41	16	10	141	4.3
2015-16	35-1	462/13.2	60-114	.526	0-0	.000	37-80	.463	43	62	105	3.0	68	3	18	33	16	12	157	4.5
2016-17	26-19	356/13.7	55-89	.618	0-0	.000	34-52	.654	33	57	90	3.5	54	1	11	25	9	5	144	5.5
TOTAL	94-21	1251/13.3	170-323	.526	0-0	.000	102-192	.531	118	165	283	3.0	185	5	54	99	41	27	442	4.7





DAXTER MILES JR. 6-3 | 200 | G | Jr.

Notre Dame Prep Dunbar HS Baltimore, Md.



Daxter Miles Jr. Highs

	Sea	ison	Ca	reer
Minutes	s 33	Texas Tech/2-18	42	Kansas/3-3-15
Points	22	two times	23	Kansas/3-3-15
Rebour	nds 7	TCU/I-7	7	TCU/1-7-17
Assists	3	nine times	5	Baylor/2-28-15
Turnove	ers 3	two times	4	Kansas/3-3-15
Blocks	1	two times	1	six times
Steals	4	UMKC/12-17	6	San Diego St./11-27-15
FGM	9	two times	9	two times
FGA	19	TCU/1-7	19	TCU/1-7-17
FG%	1.000 (3-3)	Virginia/12-3	1.000 (3-3)	Virginia/12-3-16
3FGM	5	VMI/12-10	5	three times
3FGA	8	TCU/1-7	10	Texas Tech/3-2-16
3FG%	1.000 (1-1)	two times	1.000 (2-2)	Oklahoma State/2-21-15
FTM	3	four times	4	two times
FTA	6	VMI/12-10	8	two times
FT%	1.000 (2-2)	four times	1.000 (3-3)	two times

• Has played in 91 games, starting 83

West Virginia (2016-17)

- Preseason All-Big 12 Honorable Mention
- Named to the Academic All Big 12 Men's Basketball Second Team
- Had II points in double overtime win against Texas Tech
- Scored nine points on three 3-point field goals at Iowa State
- Finished with 10 points, three assists and three steals against Texas A&M
- Had 10 points against Kansas
- Scored 11 points with six rebounds at Kansas State
- Matched a season best with 22 points to go with a career high seven rebounds vs. TCU
- Scored 22 points on 9-of-14 shooting at Oklahoma State
- Had nine points and three steals against Northern Kentucky
- Had 12 points, three assists and four steals against UMKC
- Scored 20 points on 5-of-6 shooting from 3-point range against VMI
- Finished with seven points on 3 of 3 shooting at Virginia
- Scored 11 points against Manhattan
- Had eight points, two assists and three steals in his first game of the season against Illinois

West Virginia (2015-16)

- Named to the Academic All Big 12 Men's Basketball First Team
- Averaged 9.4 points and 2.1 rebounds per game
- Averaged 24.9 minutes per contest
- Shot 42.7 percent from the field
- Made 40 3 point field goals
- Had 43 assists and 46 steals
- Ranked 11th in the Big 12 in steals per game (1.44)
- Scored 15 points on 5-of-10 shooting from 3-point range against Texas Tech
- Missed the Texas and Oklahoma games with a strained right hamstring
- Had a season high 20 points, including 4 of 5 from 3 point range, in the home win vs. Baylor
- Scored 11 points at Texas Tech and at Iowa State
- Missed the first game of his career against Oklahoma State with a sore ankle
- Scored 14 points, including 3-of-5 from 3-point range, at TCU
- Scored 12 points against Eastern Kentucky
- Had 14 points and five steals against Marshall
- Scored 18 points on 4 of 7 shooting from 3 against UL Monroe
- Scored 18 points with four steals against Kennesaw State
- Named to the all-tournament team at the Las Vegas Invitational
- Scored 19 points with three assists and four steals in the opener against Northern Kentucky

West Virginia (2014-15)

- Started all 35 games as a true freshman
- Named to the Academic All-Big 12 Rookie Team
- Averaged 7.3 points and 2.3 rebounds per game
- Averaged 20.5 minutes per contest
- Hit 41 3-point field goals
- Had 34 assists and 38 steals
- Recorded double figures in 15 games
- Scored 12 points against Maryland in the NCAA Tournament
- Scored 15 points against Oklahoma State
- Had a career-high 23 points at Kansas
- Scored 10 points, including the game tying basket at the end of regulation against TCU


							Miles Jr.,	Daxte	r											
			Total		3-Point		F-Throw	s		Rebo	unds								Scori	ng
Season	gp-gs	min/avg	fg-fga	pct	fg-fga	pct	ft-fta	pct	off	def	tot	avg	pf	fo	ast	to	blk	stl	pts	avg
2014-15	35-35	718/20.5	93-228	.408	41-115	.357	28-53	.528	40	40	80	2.3	89	1	34	25	2	38	255	7.3
2015-16	32-30	797/24.9	106-248	.427	40-132	.303	50-83	.602	24	44	68	2.1	85	1	43	43	2	46	302	9.4
2016-17	24-18	500/20.8	80-172	.465	29-89	.326	25-45	.556	26	25	51	2.1	49	0	41	21	2	34	214	8.9
TOTAL	91-83	2015/22.1	279-648	.431	110-336	.327	103-181	.569	90	109	199	2.2	223	2	118	89	6	118	771	8.5





TEYVON MYERS

6-2 | 185 | G | Sr. Williston State College Grover Cleveland HS Brooklyn, N.Y.



Teyvon Myers Highs

	Sea	ason	Car	eer
Minut	es 24	Texas/1-14	24	Texas/1-14-17
Points	s 16	Texas/1-14	16	Texas/1-14-17
Rebou	unds 4	two times	4	two times
Assist	s 4	two times	4	two times
Turno	vers 4	Kansas State/1-21	4	Kansas State/1-21-17
Blocks	; 1	VMI	1	VMI/12-10-16
Steals	3	Western Carolina/12	2-7 3	Western Carolina/12-7-16
FGM	7	Temple/11-25	7	Temple/11-25-16
FGA	11	Temple/11-25	11	Temple/11-25-16
FG%	.750 (3-4)	West. Carolina/12-7	1.000 (2-2)	two times
3FGM	2	two times	2	three times
3FGA	3	three times	5	Bethune-Cookman/11-23-15
3FG%	1.000 (1-1)	four times	1.000 (1-1)	six times
FTM	7	Texas/1-14	7	Texas/1-14-17
FTA	10	Texas/1-14	10	Texas/1-14-17
FT%	1.000 (5-5)	N. Kentucky/12-23	1.000 (5-5)	N. Kentucky/12-23-16

• Has played in 57 games, starting four

West Virginia (2016-17)

- Had four points and four rebounds against Kansas State
- Scored eight points with three assists at Iowa State
- Had five points against Oklahoma
- Scored a career-high 16 points in 24 minutes in the win at Texas
- Scored five points with three assists at Texas Tech
- Finished with 13 points in 14 minutes of action against Northern Kentucky
- Had 10 points against UMKC
- Scored nine points against VMI
- Finished with 10 points and three steals against Western Carolina
- Scored six points with two assists at Virginia
- Posted 15 points on 7 of 11 shooting against Temple in the NIT Season Tip Off
- Scored eight points against Illinois in the NIT Season Tip Off
- Had 11 points of 5-of-8 shooting in 16 minutes against New Hampshire
- Scored 112 points against Mississippi Valley State
- Scored eight points in the season opener against Mount St. Mary's

West Virginia (2015-16)

- Averaged 2.4 points and 0.8 rebounds per game
- Averaged 8.6 minutes per game
- Had 15 assists and seven steals
- Hit nine 3-point field goals
- Finished with seven points in the win at Oklahoma State
- Started and finished with two points against lowa State
- Started and scored two points against Oklahoma
- Made his first collegiate start at Texas and finished with six points
- Scored two points at Kansas and against TCU
- Was 2-of-2 from the field for five points in the win at Iowa State
- Scored seven points with three rebounds in eight minutes against Kansas State
- Finished with three assists in five minutes at Texas Tech
- Had four points playing a season high 18 minutes against Oklahoma State
- Scored four points at Kansas State
- Had five points against Eastern Kentucky
- Scored five points against UL Monroe
- Had 10 points against Bethune-Cookman

Prior to West Virginia

- Previously attended Williston State College in Williston, North Dakota
- Leading scorer in junior college at 25.0 points per game on 45.4 percent shooting in 2014-15
- Shot 36.7 percent (77-of-210) from 3-point range and 85.2 percent (195-of-229) from the free throw line
- Averaged 4.0 rebounds and 3.4 assists per game, and recorded 46 steals in 30 games
- Reached double figures in every game and had a season-high 55 points against North Dakota State
 College of Science
 - Had 22 games of 20 points or more and seven games with 30 or more points
 - Started 28 of 38 contests and led Williston to a school-record 25 regular season wins and a national ranking of No. 14

						Myers, Teyvon														
			Total		3-Point	.	F-Throw	s		Rebo	unds								Scori	ng
Season	gp-gs	min/avg	fg-fga	pct	fg-fga	pct	ft-fta	pct	off	def	tot	avg	pf	fo	ast	to	blk	stl	pts	av
2015-16	29-4	249/8.6	21-59	.356	9-29	.310	18-23	.783	4	18	22	0.8	23	0	15	16	0	7	69	2
2016-17	28-0	388/13.9	63-148	.426	12-26	.462	38-53	.717	13	24	37	1.3	28	0	44	33	1	16	176	6
TOTAL	57-4	637/11.2	84-207	.406	21-55	.382	56-76	.737	17	42	59	1.0	51	0	59	49	1	23	245	4



TARIK PHILLIP

6-3 | 195 | G | Sr.

Independence CC Queen City Prep (N.C.) Brooklyn, N.Y.



Tarik Phillip Highs Season

Career

Minutes 41	Texas Tech/2-18 41	Texas Tech/2-18-17
Points 20	Kansas State/1-21 22	lowa State/2-22-16
Rebounds 7	Oklahoma/1-18 7	Oklahoma/1-18-17
Assists 8	Oklahoma State/12-30 10	Stetson/11-20-15
Turnovers 4	two times 6	Stephen F. Austin/3-18-16
Blocks 2	two times 3	TCU/3-10-16
Steals 6	Kansas/2-13 6	Kansas/2-13-17
FGM 7	two times 7	two times
FGA 11	two times 11	three times
FG% 1.000 (4-4)	Miss. Valley St./11-141.000 (2-2)	four times
3FGM 3	two times 6	lowa State/2-22-16
3FGA 5	Texas Tech/2-18 8	lowa State/2-22-16
3FG% 1.000 (1-1)	Miss. Valley St./11-141.000 (2-2)	Marshall/12-17-15
FTM 10	Texas Tech/2-18 10	Texas Tech/2-18-17
FTA 10	Texas Tech/2-18 10	Texas Tech/2-18-17
FT% 1.000 (10-10)	Texas Tech/2-18 1.000 (10-10)	Texas Tech/2-18-17

• Has appeared in 97 games, making 11 career starts

West Virginia (2016-17)

- Scored 15 points with six assists and four steals including 10-of-10 from the line vs. Texas Tech
- Finished with 18 points and six steals at Kansas
- Scored seven points with six assists against Kansas State
- Had 15 points and five assists against Oklahoma State
- Scored 15 points in 19 minutes at Iowa State
- Finished with eight points against Texas A&M
- Had 10 points against Kansas
- Scored a season-high 20 points in 24 minutes at Kansas State
- Had nine points and a career-high seven rebounds against Oklahoma
- Scored 12 points at Texas
- Had 11 points with two blocks in the win over No. 1 Baylor
- Scored nine points with two blocks at Texas Tech
- Dished out a season-high eight assists at Oklahoma State
- Posted a game-high 16 points on 7-of-11 shooting against Northern Kentucky
- Scored 13 points with five assists, four rebounds and two steals against Radford
- Finished with eight points, five assists and five steals against Western Carolina
- Had seven points and two assists at Virginia
- Scored 13 points against Temple in the NIT Season Tip-Off
- Had seven points and two steals against Illinois in the NIT Season Tip-Off
- Had 10 points, five rebounds, four assists and two steals against New Hampshire
- · Scored nine points with five rebounds against Mississippi Valley State
- Made first career start against Mount St. Mary's and finished with nine points

West Virginia (2015-16)

- Appeared in all 35 contests
- Averaged 9.3 points and 2.5 rebounds per game
- Shot 41.7 percent from the field and 40.9 percent from 3-point range
- Shot 70.5 percent from the free throw line with a team-leading 103 made free throws
- Had 98 assists and 53 steals
- Averaged 22.3 minutes per game off the bench
- Was eighth in the Big 12 in steals per game (1.51)
- Finished 14th in the Big 12 in free throw percentage
- Finished with 13 points and three blocks against TCU in the Big 12 Championship
- Scored a career-high 22 points, including 6-of-8 from 3-point range, against lowa State
- Posted a team high 17 points against Oklahoma
- Had 19 points and four assists at Texas
- Had 15 points at Florida, including three 3-point field goals
- Scored 20 points, including eight points in the final 58 seconds, in the win at Texas Tech
- Scored 18 points with three assists in the win at TCU
- Posted 14 points, including the go-ahead basket, in the double-overtime win at Kansas State

(Y) @WVUHoops #HailWV

• Registered a career high 10 assists against Stetson

West Virginia (2014-15)

- Appeared in 34 games as a sophomore
- Averaged 4.1 points per contest
- Shot 46.9 percent from the field
- Averaged 12.9 minutes per game

							Phillip,	Tarik												
			Total		3-Point		F-Throw	s		Rebo	unds								Scori	ng
Season	gp-gs	min/avg	fg-fga	pct	fg-fga	pct	ft-fta	pct	off	def	tot	avg	pf	fo	ast	to	blk	stl	pts	avg
2014-15	34-0	439/12.9	45-96	.469	6-28	.214	42-61	.689	21	30	51	1.5	49	0	28	33	2	38	138	4.1
2015-16	35-0	782/22.3	93-223	.417	36-88	.409	103-146	.705	24	63	87	2.5	87	3	98	71	9	53	325	9.3
2016-17	28-11	663/23.7	86-201	.428	27-72	.375	67-95	.705	18	61	79	2.8	56	1	84	42	9	53	266	9.5
TOTAL	97-11	1884/19.4	224-520	.431	69-188	.367	212-302	.702	63	154	217	2.2	192	4	210	146	20	144	729	7.5







Logan Routt Highs

	269	ison
Minute	es 5	two times
Points	4	UMKC/12-17
Rebou	inds 3	two times
Assists	; 1	Western Carolina/12-7
Turno	vers 1	two times
Blocks	1	New Hampshire/11-20
Steals	0	
FGM	1	four times
FGA	2	Manhattan/11-28
FG%	1.000 (1-1)	three times
3FGM	0	
3FGA	0	
3FG%	.000	
FTM	2	UMKC/12-17
FTA	2	three times
FT%	1.000 (2-2)	UMKC/12-17

• Has appeared in 11 career games

West Virginia (2016-17)

- Scored two points against Kansas State
- Saw two minutes of action against Northern Kentucky
- Had one points in two minutes against Radford
- Scored four points with three rebounds and two blocks in three minutes vs. UMKC
- Played five minutes against Western Carolina
- Scored three points and grabbed three rebounds in five minutes vs. Manhattan
- Played three minutes against Illinois in the NIT Season Tip Off
- Scored his first collegiate basket against New Hampshire
- Played three minutes in his first collegiate game vs. Mississippi Valley State

West Virginia (2015-16)

• Sat out his freshman season from competition

In High School

- Tallied 1,089 career points at Cameron High
- Scored 493 points as a senior
- Averaged 20 points, four assists, 14 rebounds and six blocks per game
- Set school records for blocks in a season (146) and career (325)
- Shot 66 percent from the field
- Had 22 double-doubles and three triple-doubles
- Mason-Dixon Co-Player of the Year
- Named an OVAC All-Star and North-South All-Star
- All-State Class A First Team • All-USA Today Team Second Team selection
- Played for coach Chad Clutter
- Played AAU basketball for the West Virginia Reign • Was a three-year starter at quarterback
- Captain who was named honorable mention all-state
- Recorded 13 wins as a starter
- Played baseball for three years in high school
- Earned OVAC First-Team honors
- Was OVAC Player of the Year Runner-Up
- Had eight career home runs and hit .380 as a junior
- Earned third team all-state honors

							Routt, L	ogan												
			Total		3-Point		F-Throw	s		Rebo	unds								Scori	ng
Season	gp-gs	min/avg	fg-fga	pct	fg-fga	pct	ft-fta	pct	off	def	tot	avg	pf	fo	ast	to	blk	stl	pts	avg
2016-17	11-0	31/2.8	4-5	.800	0-0	.000	4-6	.667	8	4	12	1.1	6	0	1	2	3	0	12	1.1
TOTAL	11-0	31/2.8	4-5	.800	0-0	.000	4-6	.667	8	4	12	1.1	6	0	1	2	3	0	12	1.1






BRANDON WATKINS

6-9 | 225 | F | Sr.

Grady HS Decatur, Ga.



Brandon Watkins Highs

	Sea	ison	Car	eer
Minutes	25	Oklahoma State/I	2-30 25	two times
Points	12	UMKC/12-17	14	Kansas State/2-11-15
Rebounds	10	VMI/12-10	11	Marshall/12-14-13
Assists	2	Oklahoma/1-18	2	three times
Turnovers	2	five times	4	Marshall/12-14-14
Blocks	3	N. Kentucky/12-23	5	Texas/1-13-14
Steals	2	three times	2	six times
FGM	5	Baylor/1-10	6	two times
FGA	9	Miss. Valley St./11-1	4 11	Texas/3-13-14
FG% 1.00	00 (4-4)	two times	1.000 (4-4)	two times
3FGM	0		0	
3FGA	0		0	
3FG%	.000		.000	
FTM	5	VMI/12-10	5	VMI/12-10-16
FTA	7	VMI/12-10	7	VMI/12-10-16
FT% 1.0	000 (1-1)	Texas A&M/1-28	2-2 (1.000)	three times

• Has played in 105 career games, making nine starts

West Virginia (2016-17)

- Scored five points against Oklahoma State
- Had seven points against Texas A&M
- Scored 11 points in 12 minutes in the win over No. 1 Baylor
- Had eight points on 4 of 5 shooting from the field against TCU
- Scored eight points on 4-of-4 shooting at Texas Tech
- Started at Oklahoma State and finished with nine points and six rebounds
- \bullet Made his first start of the year, finishing with eight points, five rebounds and three blocks vs. NKU
- Had seven points and five rebounds in 11 minutes of action vs. Radford
- Posted a season high 12 points on 4 of 4 shooting in 10 minutes against UMKC
- Registered his first double double of the season with 11 points and 10 rebounds against VMI
- Scored six points with three rebounds and two steals at Virginia
 Posted seven points with two steals against Manhattan
- Scored six points on 3-of-3 shooting from the field against Illinois in the NIT Season Tip-Off
- Had eight points, seven rebounds and two blocks against limits in the win sedsoff hip of
- Scored nine points and grabbed eight rebounds in 12 minutes against Mount St. Mary's

West Virginia (2015-16)

- Played in 23 contests
- Scored 14 points and grabbed 24 rebounds
- Blocked six shots
- Missed the first six games recovering from off season knee surgery
- Grabbed five rebounds and had two blocks in the win at TCU
- Scored six points with six rebounds in his first game back against Kennesaw State

West Virginia (2014-15)

- Named to the Academic All Big 12 Men's Basketball Second Team
- Played in 23 games before a knee injury sidelined him for the remainder of the season
- Averaged 1.9 points and 1.4 rebounds per game
- Blocked 14 shots
- Finished with a career-high 14 points and nine rebounds in 17 minutes in the win over Kansas State
- Finished with six points and eight rebounds in seven minutes at TCU
- Missed the first seven games due to illness
- Returned for the LSU game and finished with two points and two blocks

West Virginia (2013-14)

- Played in 32 games, making one start
- Averaged 11.3 minutes per game
- Averaged 2.7 points and 2.8 rebounds per contest
- Shot 45.2 percent from the field
- Led West Virginia in blocks with 24
- Team highs of 10 points and seven rebounds against Texas in Big 12 Championship
- Grabbed five rebounds against lowa State
- Had six rebounds, five blocks and four points against Texas
- Made his first career start vs. William & Mary, finished with two points and four rebounds
- Had eight rebounds, three blocks and two steals in 16 minutes against Purdue
- Named Most Outstanding Player of the Chesapeake Energy Capital Classic
- First career double-double with 12 points and 11 rebounds against Marshall

						1	Watkins, B	rando	n											
			Total		3-Point		F-Throw:	s		Rebo	ounds								Scori	ng
Season	gp-gs	min/avg	fg-fga	pct	fg-fga	pct	ft-fta	pct	off	def	tot	avg	pf	fo	ast	to	blk	stl	pts	avg
2013-14	32-1	361/11.3	38-84	.452	0-0	.000	9-25	.360	38	51	89	2.8	78	3	10	10	24	11	85	2.7
2014-15	23-0	154/6.7	19-41	.463	0-0	.000	6-14	.429	21	12	33	1.4	27	0	4	15	14	5	44	1.9
2015-16	23-0	125/5.4	6-18	.333	0-0	.000	2-6	.333	10	14	24	1.0	30	0	4	10	6	1	14	0.6
2016-17	27-8	366/13.6	62-103	.602	0-0	.000	20-40	.500	33	56	89	3.3	47	1	8	18	16	11	144	5.3
TOTAL	105-9	1006/9.6	125-246	.508	0-0	.000	37-85	.435	102	133	235	2.2	182	4	26	53	60	28	287	2.7







Lamont West Highs Season

Minutes

20
20
20
4
30
4
30

• Has played in 28 career games

West Virginia (2016-17)

- Named to the Academic All Big 12 Men's Basketball Second Team
- Registered a career-high 23 points on 6-of-8 shooting from 3-point range against Texas
- Scored three points against Texas Tech
- Had six points and a career high nine rebounds against Kansas State
- Scored 21 points on 6 of 12 shooting from 3 point range against Oklahoma State
- Had three points against Kansas and Texas A&M
- Scored eight points at Kansas State
- Had three points at Texas
- Scored 10 points at Texas Tech
- Had nine points on 3-of-3 shooting from 3-point range at Oklahoma State
- Finished with 10 points in 12 minutes against UMKC
- Had seven points in nine minutes against VMI
- Scored eight points, including two 3-pointers, in nine minutes at Virginia
- Had six points on 6-of-8 shooting from the free throw line against Manhattan
- Scored seven points in nine minutes against Illinois in the NIT Season Tip-Off • Had 13 points on 5 of 8 shooting and three assists in 18 minutes against New Hampshire
- Scored 12 points in nine minutes against Mississippi Valley State
- Scored seven points and grabbed eight rebounds vs. Mount St. Mary's in his first collegiate game

West Virginia (2015-16)

• Sat out his first season from competition

In High School

- Averaged 17.8 points, 7.7 rebounds, 1.4 assists and 2.6 blocks per game at Miller Grove High in Lithonia, Georgia
- Shot 59 percent from the field and 73 percent from the free throw line
- Led Miller Grove to a 27-4 record and a 14-0 mark in Region 6-AAAAA, falling shy of the Class AAAAA state championship
- Had double-doubles with 11 points and 12 rebounds against Druid Hills and 14 points and 10
- rebounds against Southwest DeKalb
- Played for coach Sharman White
- Earned a spot on the 2015 DeKalb County Boys' All-Star team
- Earned Class AAAAA Georgia All-State Honorable Mention honors

• Previously attended Withrow High in Cincinnati, the same school as current Mountaineer Devin Williams

(Y) @WVUHoops #HailWV

							West, La	mont												
			Total		3-Point		F-Throws	s		Rebo	inds								Scori	ng
Season	gp-gs	min/avg	fg-fga	pct	fg-fga	pct	ft-fta	pct	off	def	tot	avg	pf	fo	ast	to	blk	stl	pts	avg
2016-17	28-0	337/12.0	55-127	.433	32-81	.395	36-44	.818	22	35	57	2.0	48	0	15	9	8	9	178	6.4
TOTAL	28-0	337/12.0	55-127	.433	32-81	.395	36-44	.818	22	35	57	2.0	48	0	15	9	8	9	178	6.4



Game #1

No. 20/18 West Virginia 87, Mount St. Mary's 59 Nov. 11, 2016 • WVU Coliseum

Morgantown, W.Va.

Мо															
	ount St. Mary's 59 • 0-1		Total	3-Ptr		Rel	hound	ic.							
==	Player		FG-FGA		FT-FTA		Def	· .	PF	трl	٨	то	Blk	Stil	Min
05	Wray, Chris	f	2-3	0-0	1-2	2	1	3	3	5	1	3	0	1	19
01	Sallah, Mawdo	c	0-2	0-0	1-2	1	1	2	4	1	0	0	0	o	14
00	Robinson, Junior		1-10	1-6	2-2	1	2	2	4	5	3	1	1	2	32
23	Alexander, Greg	9	5-11	4-9	1-2	0	1	1	0	15	0	0	2	2	30
55	Long, Elijah	9	5-10	0-2	4-4	0	5	5	3	14	4	8	0	0	28
04	Nwandu, Khalid	9	0-2	0-2	3-6	0	2	2	3	3	0	3	1	0	14
10	Wilson Miles		4-8	1-2	2-2	2	2	4	4	11	0	3	1	0	21
11	Miller, Will		1-4	1-4	0-0	0	1	1	1	3	1	2	0	1	18
12	Glover, Charles		0-1	0-1	0-0	0	0	0	0	0	1	1	0	ó	7
20	Gurdon, Sean		0-0	0-0	0-0	0	1	1	0	ő	0	0	0	0	2
25	Thurston, Bryce		1-1	0-0	0-0	0	1	1	0	2	0	0	0	ő	4
54	Gomes, Ryan		0-2	0-0	0-0	1	3	4	5	0	0	0	ŏ	ŏ	11
	Team					4	1	5						-	
	Totals		19-54	7-24	14-20	11	21	32	25	59	10	21	5	6	200
	EG % 1st Half: 7-28 25	- 00/ 0-	nd half: 12	-26 46:		ne: ·	19-54		5 2%						
				-26 46. -9 33.1			7-24		5.2% 9.2%						Deadba lebouro
				-12 66		ne: '			0.0%						3
\$\$	Player			FG-FGA		Off		Tot		TP	Α	то	Blk	Stl	Min
11	Adrian, Nathan	f	4-6	1-2	4-5	1	2	3	3	13	3	2	0	0	22
23	Ahmad, Esa	f	4-10	0-0	0-0	1	2	3	1	8	2	1	0	0	21
45	Macon, Elijah	c	2-3	0-0	1-4	1	2	3	1	5	1	1	3	1	17
02	Carter, Jevon	9	4-8	1-5	1-2	0	2	2	1	10	2	1	0	0	27
12	Phillip, Tarik	9	3-5	1-2	2-2	0	3	3	2	9	2	3	0	1	15
00	Myers, Teyvon		3-7	0-1	2-3	0	1	1	1	8	1	0	0	1	20
03	Bolden, James		2-5	2-4	0-0		1			6			0	0	14
	Long, James					1									
13	Under Oberei		0-0	0-0	0-0	0	0	0	1	0	0	0	0	0	3
14	Harler, Chase		0-4	0-0	0-0 1-2	0	0	0	1	0	0	0	0	0	14
14 15	West, Lamont		0-4 3-8	0-0 1-3	0-0 1-2 0-0	0 0 5	0 2 3	0 2 8	1 2 4	0 1 7	0	0	0	0	14 14
14 15 20	West, Lamont Watkins, Brandon		0-4 3-8 4-5	0-0 1-3 0-0	0-0 1-2 0-0 1-5	0 0 5 4	0 2 3 4	0 2 8 8	1 2 4	0 1 7 9	0 0 0 1	0 1 1 1	0 0 1 0	0 1 1	14 14 12
14 15 20 25	West, Lamont Watkins, Brandon Bender, Maciej		0-4 3-8 4-5 0-1	0-0 1-3 0-0 0-1	0-0 1-2 0-0 1-5 0-0	0 0 5 4 1	0 2 3 4 0	0 2 8 8	1 2 4 1 0	0 1 7 9 0	0 0 1 0	0 1 1 1	0 0 1 0	0 1 1	14 14 12 9
14 15 20 25	West, Lamont Watkins, Brandon Bender, Maciej Konate, Sagaba		0-4 3-8 4-5	0-0 1-3 0-0	0-0 1-2 0-0 1-5	0 0 5 4 1 2	0 2 3 4 0 4	0 2 8 8 1 6	1 2 4	0 1 7 9	0 0 0 1	0 1 1 1	0 0 1 0	0 1 1	14 14 12
14 15 20 25	West, Lamont Watkins, Brandon Bender, Maciej Konate, Sagaba Team		0-4 3-8 4-5 0-1 3-5	0-0 1-3 0-0 0-1 0-0	0-0 1-2 0-0 1-5 0-0 5-6	0 0 5 4 1 2 3	0 2 3 4 0 4 0 4 0	0 2 8 8 1 6 3	1 2 4 1 0 2	0 1 7 9 0 11	0 0 0 1 0 0 0 0 0 0 0 0 0 0 0 0 0 0 0 0	0 1 1 1 1	0 0 1 0 1 2	0 1 1 1 0	14 14 12 9 12
14 15 20 25 50	West, Lamont Watkins, Brandon Bender, Maciej Konate, Sagaba Team Totals		0-4 3-8 4-5 0-1 3-5 32-67	0-0 1-3 0-0 0-1 0-0 6-18	0-0 1-2 0-0 1-5 0-0 5-6 17-29	0 0 5 4 1 2 3 19	0 2 3 4 0 4 0 4 0 26	0 2 8 1 6 3 45	1 2 4 1 0 2 21	0 1 7 9 0	0 0 1 0	0 1 1 1	0 0 1 0	0 1 1 0 6	14 14 12 9 12 200
14 15 20 25 50	West, Lamont Watkins, Brandon Bender, Maciej Konate, Sagaba Team Totals FG % 1st Half: 17-31 54		0-4 3-8 4-5 0-1 3-5 32-67 ad half: 15	0-0 1-3 0-0 0-1 0-0 6-18 6-18	0-0 1-2 0-0 1-5 0-0 5-6 17-29 7% Gai	0 0 5 4 1 2 3 19 me: 3	0 2 3 4 0 4 0 26 32-67	0 2 8 1 6 3 45	1 2 4 1 0 2 21 7.8%	0 1 7 9 0 11	0 0 0 1 0 0 0 0 0 0 0 0 0 0 0 0 0 0 0 0	0 1 1 1 1	0 0 1 0 1 2	0 1 1 0 6	14 14 12 9 12 200 Deadba
14 15 20 25 50	West, Lamont Watkins, Brandon Bender, Maciej Konate, Sagaba Team Totals FG % 1st Half: 17-31 54 FG % 1st Half: 1-7 14	1.3% 2r	0-4 3-8 4-5 0-1 3-5 32-67 ad half: 15	0-0 1-3 0-0 0-1 0-0 6-18	0-0 1-2 0-0 1-5 0-0 5-6 17-29 7% Gai 5% Gai	0 0 5 4 1 2 3 19 me: 3 me: 3	0 2 3 4 0 4 0 4 0 26	0 2 8 1 6 3 45 45	1 2 4 1 0 2 21	0 1 7 9 0 11	0 0 0 1 0 0 0 0 0 0 0 0 0 0 0 0 0 0 0 0	0 1 1 1 1	0 0 1 0 1 2	0 1 1 0 6	14 14 12 9 12 200 Deadba
14 15 20 25 50	West, Lamont Watkins, Brandon Bender, Maciej Konate, Sagaba Team Totals FG % 1st Half: 17-31 FG % 1st Half: 1-7 14 FT % 1st Half: 8-14	1.3% 2r 7.1% 2r	0-4 3-8 4-5 0-1 3-5 32-67 ad half: 15 ad half: 5 ad half: 9	0-0 1-3 0-0 0-1 0-0 6-18 -36 41.3 -11 45.5	0-0 1-2 0-0 1-5 0-0 5-6 17-29 7% Gai 5% Gai	0 0 5 4 1 2 3 19 me: 3 me: 3	0 2 3 4 0 4 0 26 32-67 6-18	0 2 8 1 6 3 45 45	1 2 4 1 0 2 21 7.8% 3.3%	0 1 7 9 0 11	0 0 0 1 0 0 0 0 0 0 0 0 0 0 0 0 0 0 0 0	0 1 1 1 1	0 0 1 0 1 2	0 1 1 0 6	14 14 12 9 12 200 200
14 15 20 25 50 3 Offic	West, Lamont Watkins, Brandon Bender, Maciej Konate, Sagaba Team Totals FG % 1st Half: 17-31 54 FG % 1st Half: 17-7 14 FT % 1st Half: 8-14 55 islais: Ray Natili, Geny Pollan	1.3% 2r 7.1% 2r d, Tommy	0-4 3-8 4-5 0-1 3-5 32-67 ad half: 15 ad half: 5 ad half: 9 Short	0-0 1-3 0-0 0-1 0-0 6-18 6-18 6-18 6-18 11 45.5 11 45.5 15 60.0	0-0 1-2 0-0 1-5 0-0 5-6 17-29 7% Gai 5% Gai	0 0 5 4 1 2 3 19 me: 3 me: 3	0 2 3 4 0 4 0 26 32-67 6-18	0 2 8 1 6 3 45 45	1 2 4 1 0 2 21 7.8% 3.3%	0 1 7 9 0 11	0 0 0 1 0 0 0 0 0 0 0 0 0 0 0 0 0 0 0 0	0 1 1 1 1	0 0 1 0 1 2	0 1 1 0 6	14 14 12 9 12 200 Deadba
14 15 20 25 50 3 Offic Tech	West, Lamont Watkins, Brandon Bender, Maciej Konate, Sagaba Team Totals FG % 1st Half: 17-31 54 FG % 1st Half: 17-31 54 FG % 1st Half: 8-14 57 tials: Ray Natill, Gerry Pollan mical fouls: Mount St. Mary:	1.3% 2r 7.1% 2r d, Tommy	0-4 3-8 4-5 0-1 3-5 32-67 ad half: 15 ad half: 5 ad half: 9 Short	0-0 1-3 0-0 0-1 0-0 6-18 6-18 6-18 6-18 11 45.5 11 45.5 15 60.0	0-0 1-2 0-0 1-5 0-0 5-6 17-29 7% Gai 5% Gai	0 0 5 4 1 2 3 19 me: 3 me: 3	0 2 3 4 0 4 0 26 32-67 6-18	0 2 8 1 6 3 45 45	1 2 4 1 0 2 21 7.8% 3.3%	0 1 7 9 0 11	0 0 0 1 0 0 0 0 0 0 0 0 0 0 0 0 0 0 0 0	0 1 1 1 1	0 0 1 0 1 2	0 1 1 0 6	14 14 12 9 12 200 Deadba
14 15 20 25 50 3 Offic Tech Atter	West, Lamont Watkins, Brandon Bender, Maciej Konate, Sagaba Team Totals FG % 1st Half: 17-31 54 FG % 1st Half: 17-7 14 FT % 1st Half: 8-14 55 islais: Ray Natili, Geny Pollan	1.3% 2r 7.1% 2r d, Tommy s-None. W	0-4 3-8 4-5 0-1 3-5 32-67 ad half: 15 ad half: 5 ad half: 9 Short est Virginia	0-0 1-3 0-0 0-1 0-0 6-18 	0-0 1-2 0-0 1-5 0-0 5-6 17-29 7% Gai 5% Gai	0 0 5 4 1 2 3 19 me: 3 me: 3	0 2 3 4 0 4 0 26 32-67 6-18	0 2 8 1 6 3 45 45	1 2 4 1 0 2 21 7.8% 3.3%	0 1 7 9 0 11	0 0 0 1 0 0 0 0 0 0 0 0 0 0 0 0 0 0 0 0	0 1 1 1 1	0 0 1 0 1 2	0 1 1 0 6	14 14 12 9 12 200 Deadba
14 15 20 25 50 3 Offic Tech Atter Gorr	West, Lamont Watkins, Brandon Bender, Maciej Konate, Sagaba Team Totals FC % 1st Halt. 17-31 SFC % 1st Halt. 17-7 FC % 1st Halt. 1-7 Halt. Ray, Natl., Geny Pollaninical foods: Mount 5t. Maryn aniael Ray, Natl., Geny Pollaninical foods: Mount 5t. Maryn ess. (MSM) fouled out with 2:	1.3% 2r 7.1% 2r d, Tommy s-None. W 24 remaini	0-4 3-8 4-5 0-1 3-5 32-67 ad half: 5 d half: 9 Short lest Virginia ng in the g	0-0 1-3 0-0 0-1 0-0 6-18 536 41.: 11 45.: 15 60.0 -None. ame.	0-0 1-2 0-0 1-5 0-0 5-6 17-29 7% Gai 5% Gai	0 0 5 4 1 2 3 19 me: 3 me: 3	0 2 3 4 0 4 0 26 32-67 6-18	0 2 8 1 6 3 45 45	1 2 4 1 0 2 21 7.8% 8.6%	0 1 7 9 0 11 87	000000000000000000000000000000000000000	011111111111111111111111111111111111111	00110112	0 1 1 1 0 6	14 14 12 9 12 200 200
14 15 20 25 50 3 Offic Tech Atter Gorr	West, Lamont Watkins, Brandon Bender, Maciej Konate, Sagaba Team Totals FG % 1st Half: 17.31 FG % 1st Half: 17.71 FT % 1st Half: 8-14 ST % 1st Half: 8-14 Statistic 8-14	1.3% 2r 7.1% 2r d, Tommy s-None. W	0-4 3-8 4-5 0-1 3-5 3-5 3-2-67 id half: 15 id half: 9 Short lest Virginia ing in the g 2nd Tr	0-0 1-3 0-0 0-1 0-0 6-18 	0-0 1-2 0-0 1-5 0-0 5-6 17-29 7% Gai 5% Gai	0 0 5 4 1 2 3 19 me: 3 me: 3	0 2 3 4 0 4 0 26 32-67 6-18	0 2 8 8 1 6 3 45 45 45	1 2 4 1 0 2 21 7.8% 3.3%	0 1 7 9 0 11	000011000	0 1 1 1 1	0 0 1 0 1 2 7	0 1 1 1 0 6	14 14 12 9 12 200 200

Recap

Last FG - MOUNT 2nd-04:10, WVU 2nd-01:30. Largest lead - MOUNT None, WVU by 30 2nd-00:33. MOUNT led for 00:00 WVU led for 37:45 Game was

West Virginia forced 21 turnovers that turned into 26 points and that powered the 20th ranked Mountaineers to a season opening 87-59 victory over Mount St. Mary's at the WVU Coliseum.

A curious crowd of 10,510 got their first look at the newly renovated concourse area to the 46-year-old arena, and then watched the same old Bob Huggins' Mountaineers run away with another non-conference home victory.

"Generally when you miss free throws the way we missed free throws, and you are as careless with the ball the way we were today, you're not really ready to play," said Huggins. "We just weren't very good.'

Nathan Adrian led a balanced stat sheet with 13 points on fourof six shooting, freshman Sagaba Knonate came off the bench to contribute 11 points and six rebounds and Jevon Carter added 10.

"I was really encouraged with Sags. I thought Sags played really well; protects the basket, he rebounds the ball, he catches the ball so I was happy with him," said Huggins.

Eleven different players had double-digit minutes, no starter played more than Carter's 27 and eight different guys scored seven points or more

West Virginia (1-0) shot 47.8 percent from the floor, hit 17 of 29 from the free throw line, made six of 18 from 3 and never trailed in the game, leading by 19 at halftime and reaching its biggest margin of 29 at the end of the game.

The Mountaineers grabbed 19 offensive rebounds, blocked seven shots - three coming from junior forward Elijah Macon - and made six steals

Mount St. Mary's (0-1) got 15 points from Greg Alexander, 14 from Elijah Long and 11 from Miles Wilson.

West Virginia had a 45-32 edge on the glass in a game that featured a foul a minute - a combined 46 in 40 minutes of action.

"I was extremely disappointed in the second half with the pressure when they just kept driving down and shooting layups," said Huggins. "That hasn't happened in two years and now all of a sudden with this group it's happening."

Notebook

The Mountaineers now own a 93-15 all-time record in season openers, including a 99-9 record in home openers.

The crowd of 10,510 was the fifth time in Coliseum history that WVU had a crowd of 10,000 or more in the month of November.

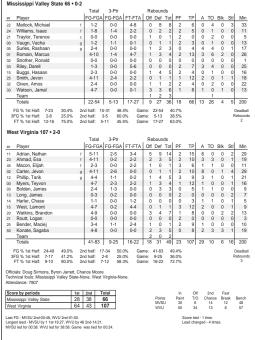
Tarik Phillip made his first career start as a Mountaineer.

Game #2

No. 19/19 West Virginia 107, Mississippi Valley State 66 Nov. 14, 2016 • WVU Coliseum

Morgantown, W.Va.

Mississippi Valley State 66 • 0-2



Recap

Score tied - 0 times. Lead changed - 0 tim

Nathan Adrian scored 15 points and grabbed 14 rebounds to lead 19th-ranked West Virginia to a 107-66 victory over Mississippi Valley State at the WVU Coliseum.

The Delta Devils led briefly 3-2 on an Isaac Williams 3 but the Mountaineers had this one in hand by the 15-minute mark of the first half, leading 21-7.

"I thought we came out and played with a lot of energy and played pretty well early and in the second half we decided we were done for the day." said West Virginia coach Bob Huggins.

At halftime, the margin swelled to 64-28 and for a while it looked like West Virginia might challenge the Coliseum record for points scored, that coming against Alaska Fairbanks on November 25, 1994 when the Mountaineers put 132 on the Nanocks, but WVU hit a lull at the six-minute mark and remained stuck on 96 points for more than three minutes.

"I understand it's hard to play when you're up by 40 at halftime or whatever it was, but all we talked about at halftime was get better," said Huggins. "And we talked about was where they were entering the ball, how they were entering the ball, how we can do a better job, can we work on this in the second half? But we didn't."

Tevvon Mvers eventually scored the team's 100th point with 2:22 left

Huggins once again substituted liberally, particularly in the second half and usually following mistakes, with all 13 players dressed getting significant minutes.

In the season opening blowout win against Mount St. Mary's, 11 different players got into the scoring column. This time, it was 12, with WVU also getting double digit efforts from Myers and Lamont West (12 each) and 10 from Esa Ahmad and Jevon Carter.

"I know I'm playing a lot of people and I'm playing a lot of combinations and our deal was we are going to play more people than anybody else and be fresher than everybody else and we gave up nine layups and a tip in in the second half," noted Huggins. 'That's uncalled for and it didn't happen in the first half when we were chasing them down.

Mississippi Valley State committed 26 turnovers which translated into 34 points for the Mountaineers.

An announced crowd of 7.807 attended the game.

Notebook

The Mountaineers had 64 points at halftime, five points shy of the school record for first half points set against Alaska-Fairbanks in 1994

Game #3

No. 19/19 West Virginia 100, New Hampshire 41 Nov. 20. 2016 • WVU Coliseum

Morgantown, W.Va. • NIT Season Tip-Off

				Total	3-Ptr			boun								
tit .	Player				FG-FGA			Def			TP	A		Blk	Stl	Min
12	Iba Camara		f	5-12	0-0	0-1	1	11	12	2	10	1	7	2	- 1	31
1	Tanner Leissner		f	2-8	0-2	4-4	2	9	11	3	8	1	1	0	2	39
10	Jaleen Smith		g	0-3	0-1	0-0	0	2	2	5	0	4	5	0	0	27
15	Daniel Dion		g	3-8	2-7	2-3	0	1	1	3	10	1	5	0	1	40
1	Jordan Reed		g	1-2	1-2	0-0	0	0	0	1	3	0	2	0	0	12
14	Keon Burns			0-3	0-3	0-0	0	0	0	1	0	1	4	0	0	15
0	John Ogwuche			1-1	0-0	2-2	2	2	4	0	4	0	0	0	0	14
4	Kijana Love			2-5	1-3	0-0	0	0	0	3	5	0	8	0	0	13
2	David Watkins			0-4	0-3	1-2	0	2	2	0	1	0	2	0	0	9
	Team						3	1	4							
	Totals			14-46	4-21	9-12	8	28	36	18	41	8	34	2	4	200
	FG % 1st Half: 7-22	31.8%	21	nd half 7	24 29	2% Ga	me'	14-46	3	1 4%						Dearthal
		20.0%			-11 18.3		me:	4-21		9.0%						ebound
	FT % 1st Half: 4-4 1	00.0%	21	nd half: 5	-8 62.	5% Ga	me:	9-12	7	5.0%						1
ve	st Virginia 100 • 3-0															
				Total	3-Ptr			boun								
8	Player				FG-FGA						TP	A		Blk	Sti	Min
1	Adrian, Nathan		f	5-13	2-5	0-0	5	2	7	0	12	4	0	0	0	26
3	Ahmad, Esa		f	4-8	1-4	5-7	3	5	8	1	14	2	1	0	2	25
0	Konate, Sagaba		f	1-2	0-0	0-2	1	1	2	2	2	0	0	1	3	16
2	Carter, Jevon		g	5-10	2-6	0-0	0	3	3	1	12	3	3	1	5	29
2	Phillip, Tarik		g	3-6	0-2	4-6	0	5	5	1	10	4	1	0	2	27
10	Myers, Teyvon			5-8	1-2	0-1	0	3	3	1	11	2	1	0	1	16
13	Bolden, James			2-3	2-3	0-0	0	0	0	0	6	2	1	0	0	7
3	Long, James			2-3	2-2	0-0	0	0	0	0	6	2	1	0	3	8
4	Harler, Chase			3-5	3-5	0-0	0	1	1	3	9	2	1	0	2	14
5	West, Lamont			5-8	2-3	1-2	0	2	2	1	13	3	0	0	1	18
1	Routt, Logan			1-1	0-0	0-0	1	1	2	2	2	0	0	1	0	4
!5	Bender, Maciej			1-1	0-0	1-2	0	1	1	4	3	0	1	1	0	10
_	Team						0	2	2				1			
	Totals			37-68	15-32	11-20	10	26	36	16	100	24	11	4	19	200
	FG % 1st Half: 18-32	56.3%	21	nd half 19	-36 52	8% Ga	me:	37-68	5	4%						Dearthal
- 23	FG % 1st Half: 5-13	38.5%	21	nd half: 10	-19 52.	5% Ga	me:	15-32	- 4	5.9%					F	ebound
	FT % 1st Half: 5-8	62.5%	21	nd half: 6	12 50.	0% Ga	me:	11-20	5	5.0%						2
		ouoli K	ouio I	Mothic												
					None.											
offic	ials: Bert Smith, Gary Max inical fouls: New Hampshi	ire-Non														
offic ech tter	inical fouls: New Hampshi idance: 8842															
offic ech tter	inical fouls: New Hampshi			g in the gar	ne.											
tfic ech tter mit	inical fouls: New Hampshi idance: 8842 h (UNH) fouled out with 7:		ainin							le.		44	2nd	E.	het.	
ech tter mit	inical fouls: New Hampshi idance: 8842 h (UNH) fouled out with 7: re by periods	:39 rem	ainin 1st	2nd T	otal			Point		In Pain		ö (2nd Chance	Bre		Bench
iffic ech tter mit Sco	inical fouls: New Hampshi idance: 8842 h (UNH) fouled out with 7:	:39 rem	ainin	2nd T 21				Point UNH WVU				0 0		Bre		Bench 10 50

Recap

Bob Huggins said after the first two games that he wanted a full 40 minutes from his 19th-ranked WVU men's basketball team.

He got it against New Hampshire.

West Virginia smothered the Wildcats with a suffocating full-court press and some accurate 3-point shooting to roll to a 100-41 victory at the WVU Coliseum in the opening game of the NIT Season Tip Off in front of 8.842.

"I thought our rotations were really good, it's a hard matchup for them - they're a half-court team that likes to run a lot of sets and Bill (Herrion) does a great job of coaching them," said West Virginia coach Bob Huggins, now six wins shy of becoming just the ninth coach in NCAA Division I history to achieve 800 career victories. "That pressure keeps mounting and mounting and mounting and I like what we did today.

West Virginia (3-0) used a 24-4 run early in the first half to build an insurmountable 46-20 halftime lead. In the second half, the Mountaineers kept their foot on the pedal as Huggins used every player he had available

Six different players reached double figures, led by sophomore forward Esa Ahmad's career-high-tying 14 points.

"We've been on him pretty good kind of revving the motor up a little more and I thought he played a lot harder today," said Huggins. "When he's running the floor and getting a full head of steam he's probably going to finish it over most people."

Freshman forward Lamont West contributed 13, Jevon Carter and Nathan Adrian 12 each, 11 by Teyvon Myers and 10 from Tarik Phillip.

The backups even got into the act, freshman guard Chase Harler scoring nine, backup guards James Long and Beetle Bolden contributing six each and freshman center Logan Routt recording a late tip in basket for his first career points as a Mountaineer

Overall, WVU's bench outscored UNH's 50-10.

The only unresolved matter was if West Virginia was going to set a school record for forced turnovers established in 2014 with 36 against VMI.

New Hampshire finished two shy of that with 34. West Virginia shot 54.4 percent overall, and 46.8 percent from 3, making 15 of 32.

Notebook

West Virginia scored 100 or more points in back-to-back games for the first time since the second and third games of the 1997-98 season.





Game #4

No. 19/17 West Virginia 89, Illinois 57 Nov. 24, 2016 • Barclays Center

Brooklyn, N.Y. • NIT Season Tip-Off

	nois 57 • 4-2														
			Total	3-Ptr		Re	boun	ds .							
	Player		FG-FGA	FG-FGA	FT-FTA	Off	Def	Tot	PF	TP	A	то	Blk	Stl	Mir
43	Finke, Michael	f	5-10	2-4	1-2	3	1	4	2	13	1	3	0	1	27
22	Morgan, Maverick	с	1-3	0-0	0-0	1	1	2	2	2	0	1	0	0	14
01	Tate, Javlon	g	1-5	0-0	1-2	2	4	6	2	3	4	3	0	0	23
13	Abrams, Tracy	g	2-6	0-2	0-0	0	1	1	3	4	1	1	0	0	23
21	Hill, Malcolm	g	2-8	1-5	2-4	2	2	- 4	2	7	0	3	0	0	28
00	Williams, D.J.		0-6	0-1	0-0	1	1	2	2	0	1	1	0	0	14
03	Lucas, Te'Jon		1-1	0-0	2-3	0	1	1	2	- 4	1	3	0	1	16
05	Coleman-Lands, Jalen		1-5	0-3	0-1	0	2	2	4	2	2	2	1	0	18
12	Black, Leron		2-4	0-0	2-2	2	7	9	4	6	0	3	0	0	16
23	Jordan, Aaron		1-2	1-2	1-2	0	0	0	0	- 4	0	0	0	0	5
33	Thorne Jr., Mike		6-6	0-0	0-1	3	4	7	1	12	0	0	0	0	16
	Team					2	0	2				4			
	Totals		22-56	4-17	9-17	16	24	40	24	57	10	24	1	2	200
	FG % 1st Half: 11-25 44.0%	2	d half: 1	1-31 35	5% Go	me: :	22-56	3	3%						Deadha
	FG % 1st Half: 3-10 30.0%			1-7 14			4-17		3.5%						Rebour
	FT % 1st Half: 4-8 50.0%	21	d half:	5-9 55.0	6% Ga	me:	9-17	5	2.9%						1
We	st Virginia 89 • 4-0		Total	3-Ptr		Rei	houn	-le							
	8				FT-FTA				PF	тр		-		0.1	
11	Player		FG-FGA					Tot				TO	Blk	Stl	Mir
11	Adrian, Nathan	f	4-7	0-0	5-8	2	6	8	2	13	3	0	0	1	22
23	Ahmad, Esa	f	3-6	0-0	3-7	3	2	5	1	9	2	0	0	0	20
45	Macon, Elijah	f	3-4	0-0	3-3	4	2	6	0	9	0	0	0	0	12
02	Carter, Jevon	g	4-8	2-5	0-0	0	6	6	1	10	5	2	0	6	28
12	Phillip, Tarik	g	3-9	0-2	1-2	0	2	2	2	7	0	0	0	2	23
00	Myers, Teyvon		3-9	0-0	2-4	2	0	2	2	8	1	0	0	1	20
03	Bolden, James		1-3	1-3	0-0	0	1	1	1	3	0	0	0	0	5
04	Miles Jr., Daxter		3-6	2-5	0-0	0	0	0	4	8	2	0	0	3	17
13	Long, James		0-0	0-0	0-0	0	1	1	2	0	0	0	0	1	6
14	Harler, Chase West Lamont		2-5	1-4	2-2	1	1	2	2	7	1	1	1	1	9
15			2-5	0-0	0-0	0	2	2	0		1	0	1	1	13
20	Watkins, Brandon Routt, Logan		3-3	0-0	0-0	0	2	2	0	6	1	1	0	0	13
21	Bender, Maciei		2-4	0-0	0-0	3	1	4	0	4	0	0	0	0	8
20	Konate, Sagaba		2-4	0-0	1-4	4	0	4	1	-4	0	1	1	0	9
50	Team		2-0	0-0	1-4	0	1	1		5	0			0	3
-			33,72	6.19	17-30				10	89	15	6	3	15	200
	Totals EG % 1st Half: 18-39 46.2%	21	33-72	6-19 5-33 45	17-30	19 me: 3	25 33-72	44	19 5.8%	89	15	6	3	15	20 Dead
	FG % 1st Half: 3-11 27.3%			3-8 37.			6-19		1.6%					F	Rebour
3				-16 501		me: '	17-30	51	5.7%						9
3	FT % 1st Half: 9-14 64.3%	21	id half: 8	-10 30.5	0.0 00			0							
3 Offic Teck Atte	FT % 1st Half: 9-14 64.3% ials: Pat Driscoll, Brian O'Conne inical fouls: Illinois-Abrams, Trac indance: 2451	II, Lan	nar Simpso	in	0.0 00			5							
3 Offic Teck Atte 201	FT % 1st Half: 9-14 64.3% ials: Pat Driscoll, Brian O'Conne inical fouls: Illinois-Abrams, Trac indance: 2451 3 NIT Season Tip-Off - Game 2	II, Lan ;y. We	har Simpso st Virginia-	n None.						0	u.	2000	F		
3 Offic Teck Atte 201	FT % 1st Half: 9-14 64.3% ials: Pat Driscoll, Brian O'Conne nnical fouls: Illinois-Abrams, Trac ndance: 2451 3 NIT Season Tip-Off - Game 2 re by periods	II, Lan	ar Simpso st Virginia 2nd T	in			Point		In Paint	0		2nd Chano	Fa Bre	ist sak	Bench

Last FG - ILL 2nd-00:20, WVU 2nd-01:10. Largest lead - ILL by 3 1st-18:34, WVU by 39 2nd-04:42. ILL led for 00:54. WVU led for 37:29. Game was tied for 01:37.

Recap

It was a "Press Virginia" infomercial for West Virginia during the NIT Season Tip-Off at the Barclays Center in Brooklyn, New York.

The 19th-ranked Mountaineers smothered Illinois with their suffocating full-court pressure defense to run away with an 89-57 victorv

"It feels good to win any time," said West Virginia coach Bob Huggins of the victory, WVU's first at Barclays Center following two losses here.

Nathan Adrian hit his season average with 13 points and Jevon Carter contributed 10 in a well-balanced WVU attack that saw nine different players score at least six points.

All 11 players who got into the game for West Virginia in the first half scored as it built a 19-point halftime lead. After a Maverick Morgan follow-up basket gave Illinois a 9-7 lead, West Virginia scored the next eight points and the used an 18-2 run to build a 25-11 lead.

Daxter Miles Jr., making his first appearance of the season, knocked down back-to-back 3s, and Brandon Watkins came off the bench to score a couple of close ones to key the run.

Miles played 17 minutes coming off the bench and finished with 8 points and two assists.

West Virginia's lead swelled to 18 on two Lamont West free throws, but a six-minute dry spell allowed the Illini to make it a single-digit game with 4:50 left in the half when Michael Finke got his 3 to go down

Miles ended the drought with a driving layup, and then WVU turned up its defensive pressure to get another quick basket on a breakaway dunk by freshman Maciej Bender.

Watkins hit a short jumper, Ahmad got another basket on a follow and West finished a strong first half by following Myers' miss just ahead of the buzzer.

It took Illinois four minutes to score to begin the second half and by that time West Virginia's lead was 31.

West Virginia's biggest lead was 39 points following a Bender follow-up basket with 4:42.

The Mountaineers finished the game shooting 45.8 percent and if not for missed free throws, the margin could have been far worse. WVU was just 17 of 30 from the charity stripe.

Illinois committed 24 turnovers and handled the basketball today like it was on fire, the Mountaineers scoring 34 points off those turnovers

Notebook

West Virginia and Illinois met for the first time in 50 years.

WVU picked up its first victory in the Bardays Center.

Game #5

Temple 81, No. 19/17 West Virginia 77 Nov. 25, 2016 • Barclays Center

Brooklun. N.Y. • NIT Season Tip-Off

Temple 81 • 4-2

Rebounds PF TP A TO Bix S 0f1 11 12 3 22 2 2 5 5 2 1 3 4 6 0 0 0 0 0 10 3 3 1 1 3 1 1 3 3 1 1 3 1 1 0 3 1 1 0 3 1 1 0 1 1 3 1 1 1 1 1 0 1 Player Enechionyia, Obi Williams, Mark Moore II, Alani FG-FG 8-13 2-6 4-10 G-FGA 5-7 0-0 2-5 0-1 Bik Sti 5 1 0 0 1 2 2 3 1 1 0 0 Min 38 18 37 31 37 26 13 1-2 2-2 8-8 4-4 2-4 4-4 0-0 Alston Jr., Shizz Dingle, Daniel Rose, Quinton Aflakpui, Ernest 2-6 5-9 4-8 0-0 3-5 0-1 0-0 Team Totals 25-52 10-19 21-24 16 200 FG % 1st Half: 16-29 55.2% 3FG % 1st Half: 6-9 66.7% FT % 1st Half: 7-8 87.5% 2nd half: 9-23 39.1% 2nd half: 4-10 40.0% 2nd half: 14-16 87.5% Game: 25-52 48.1% Game: 10-19 52.6% Game: 21-24 87.5% Deadball Rebounds West Virginia 77 • 4-1 Player Adrian, Nathan Ahmad, Esa Macon, Elijah Cartler, Jevon Phillip, Tarik Myers, Teyvon Miles Jr., Daxter West, Lamont Watkins, Brando Konate Sagaba Min 32 30 12 24 29 22 20 6 22 3 02 12 00 04 15 Konate, Sagaba Team Totals 200 3 % 1st Half: 10-31 32.3% 2nd half: 19-36 52.8% Game: 29-67 43.3% 3 % 1st Half: 3-11 27.3% 2nd half: 5-9 55.6% Game: 8-20 40.0% 1 % 1st Half: 2-3 66.7% 2nd half: 9-15 60.0% Game: 11-18 61.1% Deadball Rebounds Officials: Ed Cotext, Pat Dricot, Lann Singson Technical Kusi: Tengle-kiner, West Virginia-TEAM. Attendince: 3713 2016 NIT Season Tip-Off Marci Ostanonia Plagne 2016 NIT Season Tip-Off Marci Ostanonia Plagne: Ob Exectionya (TU) Ad and Danar Matchin HII (UI), Dwyne Bacon (PSU), Esa Alm Baniel Dinge (TU) Score b, Temple West Virginia TU 2nd re by periods Off T/O 25 19 Fast Break Benct 6 12 6 22 Chance 11 13

Last FG - TU 2nd-03:40, WVU 2nd-01:09. Largest lead - TU by 20 1st-01:09, WVU by 7 1st-18:33. TU led for 33:27. WVU led for 05:00. Game was ied for 01:09

Recap

Score tied - 3 times.

West Virginia nearly overcame a 20-point first half deficit, but the Mountaineers couldn't make the critical plays down the stretch to pull out the victory.

Score tied - 3 times. Lead changed - 3 time

Temple got late free throws free throws from Alani Moore III and Obi Enechionya to hold off 19th-ranked WVU 81-77 to win the NIT Season Tip-Off played at Bardays Center in Brooklyn, New York.

It looked like the Owls might run away and hide with this one, Enechionya scoring 18 of his game high 22 points in the first half as Temple built a 45-25 halftime lead. But West Virginia (4-1) came out with much more energy at the start of the second half, trimmed Temple's lead to eight, 60-52 with 11:51 to go, and then to three, 60-57, on an Esa Ahmad 3

Another 3, this one by Daxter Miles Jr. from NBA range, pulled WVU to within two, 62-60, and Teyvon Myers tied the game at 62 on a driving lavup

Tarik Phillip gave West Virginia its first lead of the second half, 65-64, hitting the first of two free throws and Ahmad gave West Virginia a brief three-point advantage with a basket in close.

After Enechionya answered with a 3 - his first field goal of the second half - the Mountaineers turned the ball over on back-to-back possessions leading to four straight Temple free throws.

Quinton Rose and Myers traded field goals and then Daniel Dingle's layup gave Temple a four-point lead with 3:09 to go. Ahmad scored inside and was fouled on the play but he couldn't complete the traditional three-point play.

After Dingle got one of two to go down, Myers scored again to make it a one-point game. Here, Temple called timeout and Enenchionya got a good look from the left elbow, but his shot came up short

Ahmad was unable to grab the rebound. Miles Jr. fouled Moore near midcourt and he knocked down both free throws with 14.1 seconds left.

Huggins used his final timeout between Moore's free throw attempts to draw up a last-second play, but the best West Virginia could get to try and tie the game was a heavily contested step in shot by Myers that was blocked from the wing.

Enenchionya was fouled on the rebound and made the game's final point with 0.7 seconds remaining.

Temple won the game at the free throw line (21 of 24) and from behind the 3-point arc (10 of 19).

Notebook

WVU and Temple, former members of the Atlantic 10 Conference. met for the first time since the 1998 NCAA Tournament.

Game #6

No. 25/19 West Virginia 108, Manhattan 61 Nov. 28, 2016 • WVU Coliseum

Morgantown, W.Va. • NIT Season Tip-Off

					Total		8-Ptr			boun							1	
Play								FT-FTA		Def	Tot		TP	Α		Blk	Sti	Min
	erman, Z			f	2-4		2-3	2-2	0	5	5	2	8	1	11	0	1	19
	ail, Ahme			с	2-2		0-0	0-0	1	2	3	4	4	1	1	0	0	12
	ner, Zavie			g	1-3		1-1	2-2	0	2	2	2	5	3	8	1	0	16
	ker Jr., A			g	1-3		0-1	0-0	0	1	1	5	2	0	- 4	0	0	16
	uano, Th			g	2-10		1-6	2-2	0	1	1	1	7	3	2	0	0	25
	incil, Na'0	Quan			3-10		0-5	3-4	1	1	2	1	9	0	1	0	- 4	16
Ojo,					0-1		0-0	0-0	1	1	2	2	0	0	0	2	0	7
	son, Tylei				0-3		0-1	1-2	0	2	2	3	1	2	- 4	0	0	23
	rt, Zavier				5-6		0-0	1-3	5	2	7	4	11	0	1	2	0	19
	wford, Ca				1-2		0-1	0-0	0	1	1	3	2	0	3	0	0	14
	nvall, Oliv				1-3		1-3	0-0	3	0	3	1	3	0	2	0	0	11
	o, Samso	n			4-10		1-1	0-4	3	- 4	7	2	9	0	2	1	0	22
Tea									4	1	5				1		_	
Tota	als				22-57	7 6	3-22	11-19	18	23	41	30	61	10	40	6	5	200
G %	1st Half: 1st Half: 1st Half:	9-21 2-5 7-9	42.9% 40.0% 77.8%	21	id half: id half: id half:	13-36 4-17 4-10	36. 23. 40.	5% G	ame: ame: ame:	6-22	2	8.6% 7.3% 7.9%						eboun 4
rt Vi Play	irginia 1	08 • 5-	1		Total		8-Ptr 6-EGA	FT-FTA		boun Def	ds Tot	PF	тр	А	то	Blk	Stil	Min
	ian Nath			f	5-11		0-1	5-5	5	2	7	0	15	5	0	0	2	23
	nad. Esa	an		f	7-7		1-1	4-6	0	0	0	0	19	2	2	1	5	18
	con. Eliial			f	1-1		0-0	1-2	0	0	0	3	3	1	0	0	1	6
	ter. Jevor			g	1-7		1-4	3-4	1	3	4	1	6	4	0	1	1	20
	lip. Tarik			9	1-4		1-3	0-0	l o	2	2	0	3	2	1	0	2	15
	ers. Tevvo	n		9	1-2		1-1	3-4	1	2	3	0	6	2	1	0	0	12
	den. Jam				2-3		0-1	1-2	2	2	4	1	5	0	3	Ő	2	11
Mile	s Jr., Da	xter			4-6		1-1	2-2	1	2	3	0	11	2	1	0	2	16
	a. James				3-4		2-3	2-3	0	0	0	1	10	1	0	0	1	8
	ler. Chas				1-4		1-2	0-1	0	1	1	0	3	2	0	0	0	12
Wes	st. Lamor	nt			0-4		0-1	6-8	0	1	1	1	6	0	0	0	0	17
Wat	kins, Bra	ndon			3-6		0-0	1-2	2	1	3	3	7	1	1	1	2	13
Rou	itt, Logan				1-2		0-0	1-2	2	1	3	2	3	0	1	0	0	5
Ben	der, Mac	iej			2-5		0-0	0-0	1	0	1	1	4	2	0	0	0	11
	ate, Sag	aba			3-8		0-0	1-2	1	3	- 4	4	7	0	1	2	0	13
Tea									3	1	- 4						_	
Tota	als				35-74	1 1 5	3-18	30-43	19	21	40	17	108	24	11	5	18	200
G % T %	1st Half: 1st Half: 1st Half:	5-9 13-20	48.8% 55.6% 65.0%	2r 2r	id half: id half:		45. 33. 73.	3% Gi	ame: ame: ame:	35-74 8-18 30-43	4	7.3% 4.4% 9.8%						eboun 10
nical danc	Sary Maxv fouls: Mai e: 8190 (AN) foule	nhattan-\	Valker J	r., Aar	on. Wes	t Virgin		e.										
	a sel s da			1st	2nd	Total						In	0		2nd	Fa		Rench
e by	periods																	
e by attar				27	34	61				Point		Paint 32	T/		Chanc 17	e Bre	sak	

Recap

Last FG - MAN 2nd-00:15, WVU 2nd-01:22. Largest lead - MAN None, WVU by 49 2nd-02:14. MAN led for 00:00. WVU led for 38:42. Game was tied for 01:01.

Esa Ahmad made all seven of his field goal attempts to lead 25th-ranked West Virginia with 19 points as the Mountaineers cruised to a 108-61 victory over Manhattan at the WVU Coliseum.

Score tied - 0 times. Lead changed - 0 times

An announced crowd of 8,190 got to see coach Bob Huggins' entire roster for a good portion of the second half after West Virginia built a 60-27 halftime lead

"I thought we played pretty hard and we took better care of the ball for the most part," said Huggins.

The Mountaineer defense forced Manhattan into committing a record 40 turnovers, the Jaspers spreading their miscues across the board

Nathan Adrian scored 15 points, Daxter Miles Jr. contributed 11 and James Long came off the bench to score 10 in just eight minutes of action

"James Long he's given so much to our program," said Huggins. "He gets other guys in the gym and he's got such a great work ethic so it was great to be able to get him in a little bit in the first half and play as much as he did in the second half"

All 15 players who got into the game scored and 62 of the team's 108 points came from the bench.

Ahmad, coming off a 19-point performance to Temple, continued his strong play. He has made 15 of his last 20 field goal attempts in career-high-duplicating performances.

"He gets better all the time, we've just got pushing up those expectations and try to keep that motor running that way all the time," said Huggins. "We all know he's a talented guy and I really think he's got a great advantage in this league being a 6-foot-7 three-man because there aren't very many of them."

WVU shot 47.3 percent for the game and also hit 30 of 43 from the free throw line for 69.8 percent, an improvement over the 60.5 percent the team was shooting coming into tonight's game

Manhattan got 11 points from Xavier Peart.

Notebook

- WVU's 40 forced turnovers were the most by any Division I team since 2007.
- The previous school record for turnovers in a game was set by VMI with 36 in 2014.
- WVU had 60 or more points in the first half for the 12th time in school history. It is the first time WVU has scored 60 or more points in the first half in two games in the same season.
- Manhattan is now 0-3 in the WVU Coliseum.



Game #7

No. 25/19 West Virginia 66, No. 6/6 Virginia 57 Dec. 3, 2016 • John Paul Jones Arena

Charlottesville, Va.

We	st Virginia 66 • 6-1														
			Total	3-Ptr			boun								
aa	Player			FG-FGA			Def			TP	A	TO		Sti	Min
11	Adrian, Nathan	f	3-7	0-4	4-4	2	3	5	1	10	4	0	0	2	33
23	Ahmad, Esa	f	2-7	1-2	4-4	3	4	7	3	9	0	3	0	- 1	34
45	Macon, Elijah	f	1-2	0-0	0-0	1	0	1	1	2	0	0	0	0	15
02	Carter, Jevon	g	3-9	0-4	5-5	0	2	2	3	11	5	2	1	3	35
04	Miles Jr., Daxter	g	3-3	1-1	0-0	0	1	1	2	7	0	1	0	0	11
00	Myers, Teyvon		2-8	0-0	2-2	0	0	0	0	6	2	2	0	1	20
12	Phillip, Tarik		3-7	0-1	1-4	1	1	2	3	7	2	0	0	1	23
15	West, Lamont		3-4	2-3	0-0	0	2	2	0	8	0	0	0	0	9
20	Watkins, Brandon		3-4	0-0	0-0	0	3	3	2	6	0	0	0	2	19
50	Konate, Sagaba		0-0	0-0	0-0	0	1	- 1	1	0	0	0	0	0	1
	Team					1	3	4							
	Totals		23-51	4-15	16-19	8	20	28	16	66	13	8	1	10	200
3	FG % 1st Half: 11-30 36.7 FG % 1st Half: 1-8 12.5 FT % 1st Half: 1-1 100.0 ginia 57 • 7-1	% 2r		2-21 57. 3-7 42. 3-18 83.	9% Ga	me:	23-51 4-15 16-19	2	5.1% 6.7% 4.2%						Deadbal Rebound 2,1
•	giilla 57 - 7-1		Total	3-Ptr		Re	boun	ds							
	Plaver			FG-FGA	FT-FTA		Def		PF	TP	A	то	Blk	Sti	Min
21	Wilkins, Isaiah	f	3-5	1-1	0-2	2	6	8	0	7	1	2	1	0	26
33	Salt, Jack	c	2-2	0-0	2-3	1	2	3	2	6	1	0	1	0	19
00	Hall, Devon	9	2-3	0-0	0-0	0	1	1	5	4	2	2	0	0	21
32	Perrantes, London	g	2-10	1-7	1-1	1	3	4	2	6	7	3	1	0	37
51	Thompson, Darius	g	5-10	3-6	1-2	0	1	1	2	14	1	3	0	2	32
04	Shavok, Marial		3-8	0-1	3-4	2	2	4	1	9	0	2	0	1	18
05	Guy, Kyle		3-4	1-2	0-0	0	2	2	2	7	0	1	0	0	9
11	Jerome, Ty		1-3	0-2	0-0	0	0	0	1	2	0	0	0	0	10
25	Diakite, Mamadi		1-2	0-0	0-1	1	2	3	1	2	1	0	0	1	17
31	Reuter, Jarred		0-1	0-0	0-0	0	0	0	1	0	0	1	0	0	11
	Team					0	2	2							
	Totals		22-48	6-19	7-13	7	21	28	17	57	13	14	3	4	200
3	FG % 1st Half: 9-21 42.9 FG % 1st Half: 2-6 33.3 FT % 1st Half: 5-10 50.0	% 2r		8-27 48. -13 30. 2-3 66.	5% Ga	me: me: me:	22-48 6-19 7-13	3	5.8% 1.6% 3.8%						Deadbal Rebound 4
Tech Atter WVL UVA	ials: Roger Ayers, James Bree nical fouls: West Virginia-None dance: 14623 J: Daxter Miles Jr. ejected at 2: 2 Devon Hall fouled out at 00:14	42 (I) FI 43 (II)	ia-None. agrant 2 F	pul											
	re by periods	1st		otal			Point		In Paint	C		2nd Chance		nst nak	Bench
	st Virginia	24		66 57			WVU		26	1	8	8		4	27
Virg	inia	25	32	10			VA		14	ŧ	5	7		4	20



Last FG - WVU 2nd-00:31, VA 2nd-00:08. Largest lead - WVU by 9 2nd-00:15, VA by 11 1st-12:07.

Recap

West Virginia used a 7-0 run late in the game to upset sixth-ranked Virginia, 66-57, at John Paul Jones Arena in Charlottesville, Virginia.

The win snapped Virginia's 24-game home winning streak, the sixth-longest home winning streak in the country.

WVU turned the ball over just eight times to Virginia's 14.

WVU used the 3-ball to beat Virginia - a big one coming from Esa Ahmad with 1:30 remaining to give West Virginia a 58-55 lead. Prior to that, freshman forward Lamont West hit two big 3s, the second coming with 4:36 left to give the Mountaineers a 52-49 lead

Following Ahmad's 3 from the corner. Tarik Phillip made a driving layup to put West Virginia ahead by five, 60-55.

Jevon Carter then blocked London Perrantes' 3-point try at the other end, Nathan Adrian grabbed the rebound and he was fouled by Devon Hall with 27 seconds left and Adrian made both free throws. On the next trip down the floor, Perrantes couldn't get another 3 to go down, Ahmad grabbed the rebound, was fouled by Hall, and hit two more free throws to make it a three-possession game with 15 seconds left.

Virginia (7-1) had an 11-point lead midway through the first half, 17-6, before West Virginia began finding some openings in Virginia's Pack Line defense.

A traditional three-point play from Carter reduced Virginia's lead to six, and then three straight baskets from Brandon Watkins, Daxter Miles Jr. and Ahmad pulled WVU to within one, 23-22.

A flagrant foul 2 called on Miles, causing him to be ejected from the game with 2:42 left in the first half, momentarily slowed the Mountaineers' momentum, but Teyvon Myers came in and responded with a short jumper to give WVU its first lead of the game, 24-23, with 27 seconds left in the half.

West Virginia shot 45.1 percent from the floor and made 16 of 19 from the free throw line in the victory. Virginia came into the game ranked No. 1 in the country in scoring defense giving up an average of just 44.1 points per game.

Notebook

- It was West Virginia's first victory over a ranked non-conference opponent since beating No. 8 Maryland, 69-59, in a 2015 NCAA Tournament game played in Columbus, Ohio, and the first regular-season non-conference road victory against a ranked team since beating 15th-ranked Ohio State, 76-48, in Columbus on December 27, 2008
- It was also the first true non-conference road win over a top 10-ranked team since the Mountaineers defeated fifth-ranked Kentucky, 77-70, on December 20, 1957 - 59 years ago.

- WVU played in Charlottesvile for the first time since 1975.

Game #8 No. 15/16 West Virginia 90, Western Carolina 37 Dec. 7, 2016 • Charleston Civic Center Charleston, W.Va.

LTLE. Western Carot. T Gosselin, Marc 13 Brocks, Chriendaz, 19 Marchis, Habudaz, 19 Marchis, Habudaz, 19 Marchi, Habudaz, 19 Smith, Maurice McMillan, Jason Rhoades, Kyle Yeloach, Jes Yams, A Western Carolina 37 • 3-6 Total 3-Ptr 266 0-1 0-0 1-1 0-4 0-0 2-6 0-1 0-0 1-1 0-4 0-0 2-5 0-2 2-2 2-5 0-2 2-2 2-6 0-1 0-0 2-5 0-2 2-2 2-6 0-1 0-0 0-2 0-0 0-0 0-1 0-1 0-0 1-1 0-0 0-2 1-1 0-0 0-2 2-2 2-8 2-4 0-2 0-0 0-3 0-2 0-0 0-3 0-2 0-0 0-3 0-2 0-0 0-3 0-2 0-0 0-3 0-2 0-0 0-3 0-2 0-0 0-3 0-2 0-0 0-0 3-4 0-0 0-0 24 16 22 23 6 9 Rnoa Deloa Willia Fuller Stege Olcay Sledd Team 13-50 4-18 7-10 5 200 FG % 1st Half: 5-25 3FG % 1st Half: 2-12 FT % 1st Half: 0-0 20.0% 2nd half: 8-25 32.0% Game: 13-50 26.0% 16.7% 2nd half: 2-6 33.3% Game: 4-18 22.2% 0.0% 2nd half: 7-10 70.0% Game: 7-10 70.0% Deadbal



			Total	3-Ptr		Re	boun	ds							
ar.	Player		FG-FGA	FG-FGA	FT-FTA	Off	Def	Tot	PF	TP	Α	TO	Blk	Stl	Min
11	Adrian, Nathan	f	1-3	0-1	0-0	1	0	1	2	2	4	1	0	1	17
23	Ahmad, Esa	f	4-9	0-0	6-8	6	2	8	1	14	3	1	1	1	19
45	Macon, Elijah	f	3-4	0-0	3-5	1	2	3	1	9	0	1	0	0	13
02	Carter, Jevon	g	5-9	1-4	2-2	0	1	1	1	13	2	- 5	0	6	19
04	Miles Jr., Daxter	g	2-4	2-4	1-2	0	2	2	1	7	3	0	1	1	16
00	Myers, Teyvon		3-4	2-3	2-2	0	1	1	1	10	1	2	0	3	14
03	Bolden, James		2-5	1-4	0-0	0	0	0	0	5	1	0	0	0	10
12	Phillip, Tarik		3-5	2-3	0-0	0	3	3	0	8	5	1	0	5	17
13	Long, James		0-3	0-3	0-0	0	0	0	2	0	0	0	0	1	12
14	Harler, Chase		0-1	0-1	1-2	1	0	1	2	1	0	0	0	0	10
15	West, Lamont		2-5	0-3	3-4	1	2	3	1	7	2	0	1	1	17
20	Watkins, Brandon		2-3	0-0	0-0	0	3	3	1	- 4	1	0	1	0	9
21	Routt, Logan		0-0	0-0	0-0	1	1	2	0	0	1	0	0	0	5
25	Bender, Maciej		1-1	0-0	3-4	0	1	1	0	5	1	1	0	0	9
50	Konate, Sagaba		2-5	0-0	1-2	0	- 4	4	0	5	0	1	- 4	2	13
	Team					2	1	3							
	Totals		30-61	8-26	22-31	13	23	36	13	90	24	13	8	21	200
				-28 46.4			30-61		9.2%						eadball)
- 3					3% Gai		8-26		0.8%					R	ebounds
	FT % 1st Half: 5-7	71.4% 2n	d half: 17	-24 70.1	3% Gai	me: :	22-31	7	1.0%						4.1

3FG % 1st Half: 7-14 50.0% 2nd half: 1-12 8.3% Game: 8-26 30.8% FT % 1st Half: 5-7 71.4% 2nd half: 17-24 70.8% Game: 22-31 71.0% : Tom O'Neill, Antinio Petty, Jeb Hartness al fouls: Western Carolina-Parks, Deriece. West Virginia-None

agrant 1 four called on Denece F Sosselin (WCU) fouled out with 11			in the game.
Score by periods	1st	2nd	Total
Vestern Carolina			37
Vest Virginia	46	44	90

Last FG - WCU 2nd-01:39, WVU 2nd-02:08. Largest lead - WCU None, WVU by 60 2nd-08:23. WCU led for 00:00. WVU led for 39:10. Game was

Recap

Western Carolina, without starting point guard Devin Peterson, was swarmed by 15th-ranked West Virginia in Charleston, the Mountaineers cruising to a 90-37 victory.

Esa Ahmad led four double-figure scorers with 14 points. Jevon Carter contributed 13, Elijah Macon had a season-high 11 and Teyvon Myers scored 10 for the Mountaineers

A crowd of 8,384 watched West Virginia score the first seven points and limit the Catamounts to only two field goals during the game's first 10 minutes to build a 25-point lead.

The margin swelled to 28, then 31, and finally 34 at halftime on two 3s by Teyvon Myers and another 3 by Daxter Miles Jr. ahead of the horn.

Eleven different players got into the game and the Mountaineers made half their 3-point field goal attempts (7 of 14) in the first half. Thirteen different players scored.

The West Virginia reserves played a good portion of the second half.

"I think the biggest thing that came out of the second half is we played a lot of guys a lot of minutes," said Huggins. "You get a guy like Magic (Maciej Bender). He plays nine minutes and we needed to play him some minutes. Sags (Sagaba Knonate) gets 13. We have six freshmen so if we're planning on playing those guys then we need to try and get them ready and that's the only way we can get them ready.

"It's just hard when you have five of them out there because you can't run anything," added Huggins.

Western Carolina shot just 26 percent from the field, turned the ball over 34 times and didn't have a player score more than six points.

"It's hard for them just because we don't let people run offense," said Huggins, "We make people play, (Western Carolina coach) Larry Hunter is a good coach and he runs really good sets, we just let people get into it. I think everybody gets to the point where they see other people turn it and you want to take care of the ball. The best thing to do is throw it backwards and it's hard to run offense when you're constantly throwing the ball backwards."

Notebook

- The last time the leading scorer from an opposing team had six points or less was by Maryland on Dec. 14, 1946.
- The last WVU opponent to score 37 or less points in a game was The Citadel on Dec. 20, 2006. WVU won that game 63-36.
- WVU finished with a 37-0 advantage on points off turnovers.
- The Mountaineers are now 66-20 in the Charleston Civic Center and 74-22 all-time in games played in Charleston.

Game #9

No. 15/16 West Virginia 90, VMI 55 Dec. 10, 2016 • WVU Coliseum

Moraantown, W.Va.

VN	II 55 • 1-7														
			Total	3-Ptr		Re	boun	ds							
=	Player		FG-FGA	FG-FGA	FT-FTA	Off	Def	Tot	PF	TP	Α	TO	Blk	Stl	Min
05	Fred Iruaferni	f	2-3	0-0	0-0	2	0	2	5	4	2	2	2	0	19
15	Trey Chapman	f	3-11	0-2	1-3	2	1	3	3	7	0	2	1	0	29
01	Keith Smith	9	1-4	1-2	2-2	0	2	2	5	5	5	3	0	1	30
03	Adrian Rich	9	1-7	0-2	0-0	0	1	1	3	2	2	3	0	0	24
35	Julian Eleby	g	3-7	3-7	0-2	2	3	5	1	9	0	1	0	2	20
00	Austin Vereen		1-3	1-3	0-0	0	3	3	1	3	0	0	1	0	10
02	Garrett Gilkeson		0-3	0-2	0-0	0	2	2	3	0	1	- 4	1	1	16
04	Chuchu Enechionyia		0-0	0-0	1-2	1	1	2	3	1	1	1	0	0	5
21	Armani Branch		0-1	0-1	0-0	0	1	1	0	0	0	2	0	0	5
22	QJ Peterson		5-10	3-6	4-6	2	1	3	4	17	1	3	0	1	24
24	Will Miller		2-3	0-0	1-1	2	0	2	3	5	2	1	1	1	14
25	Tyler Creammer		1-2	0-0	0-0	0	0	0	1	2	0	0	0	0	4
_	Team					2	1	3							
	Totals		19-54	8-25	9-16	13	16	29	32	55	14	22	6	6	200
FG% 1st Halt 10-28 35.7% 2 nd halt 9-26 45.9% Game: 19-54 35.2% Deadball 3FG% 1st Halt 1-52 26.7% 2nd halt 4-10 40.0% Game: 19-54 35.2% Deadball 3FG% 1st Halt 1-52 20.7% 2nd halt 4-10 40.0% Game: 8-54 35.2% Rebord															Rebound
We	st Virginia 90 • 8-1														
			Total	3-Ptr			boun								
22	Player		FG-FGA	FG-FGA	FT-FTA	Off	Def	Tot	PF	TP	A	TO	Blk	Stl	Min
11	Adrian Nathan	f	1-6	0-2	0-0	3	3	6	1	2	3	1	0	1	26

22	Player		FG	5-FGA	FG-FGA	FI-FIA	Off	Det	l ot	PF	IP	A	10	Blk	Sti	Min
11	Adrian, Nathan		F	1-6	0-2	0-0	3	3	6	1	2	3	1	0	1	26
23	Ahmad, Esa		F 3	3-11	1-2	5-8	3	4	7	2	12	1	1	0	1	19
45	Macon, Elijah		F	3-6	0-0	2-4	3	3	6	2	8	1	1	0	0	17
02	Carter, Jevon		3	1-2	0-0	2-2	2	2	- 4	2	- 4	7	0	1	2	27
04	Miles Jr., Daxter			6-9	5-6	3-6	1	1	2	2	20	3	2	0	0	19
00	Myers, Teyvon			2-6	0-1	5-6	0	0	0	3	9	1	2	1	1	16
03	Bolden, James			3-5	3-5	0-2	1	1	2	1	9	0	0	0	1	13
12	Phillip, Tarik			2-4	0-1	1-2	1	2	3	2	5	3	3	0	3	20
13	Long, James			0-0	0-0	0-0	0	1	1	0	0	0	0	0	0	3
14	Harler, Chase			0-1	0-0	0-0	0	0	0	0	0	0	0	0	0	3
15	West, Lamont			2-4	1-2	2-2	1	0	1	1	7	0	0	0	1	9
20	Watkins, Brandon			3-5	0-0	5-7	5	5	10	1	11	0	0	2	0	17
21	Routt, Logan			0-0	0-0	0-0	0	0	0	0	0	0	0	0	0	1
25	Bender, Maciej			0-0	0-0	1-2	0	1	1	1	1	0	0	0	0	- 4
50	Konate, Sagaba			1-2	0-0	0-1	1	1	2	1	2	0	2	2	0	6
	Team						2	2	4	1						
	Totals		2	7-61	10-19	26-42	23	26	49	20	90	19	12	6	10	200
	FG % 1st Half: 14-31	45.2%	2nd h	alf: 13	3-30 43.	3% Ga	me:	27-61	4	4.3%						Deadba
	FG % 1st Half: 6-9		2nd h		-10 40.			10-19		2.6%					F	Rebound
	FT % 1st Half: 4-10	40.0%	2nd h	alf: 22	2-32 68.	8% Ga	me:	26-42	6	1.9%						11
Off	als: Tom Eades, Andrew	Walton Ke	why S	itton												
	hnical fouls: VMI-None. W															
	ndance: 9023															
Inun	formal (C.B.B.) for databased and solah	0.04	de e la													

Iruafemi (VMI) fouled out with 6:34 remaining in the gam Smith (VMI) fouled out with 3:34 remaining in the name

Recap

West Virginia's full-court pressure defense eventually wore down VMI and the 15th-ranked Mountaineers cruised to their eighth victory of the season, 90-55, at the WVU Coliseum.

The win against 1-7 VMI was never in doubt, but the Keydets did hang around longer than most people expected.

VMI trailed by just five, 22-17 with 7:36 remaining in the first half and then by six with 4:34 left. Then, early in the second half the Keydets got a conventional three-point play from Will Miller to pull within 12.

The Mountaineers (8-1) were slow dosing out on defense, allowing VMI to convert eight 3s, permitted the much smaller Keydets to grab 13 offensive rebounds, missed several layups and was just 26 of 42 from the free throw line.

But eventually, the constant pressure got to VMI as West Virginia's lead swelled to 20 at the 10-minute mark, and then to 30 with 6:34 to go.

WVU's biggest lead was 38 with 3:16 remaining.

Guard Daxter Miles Jr. made 5 of 6 from 3 and finished with a game high 20 points. The junior became the first Mountaineer player to eclipse the 20-point barrier in 2016-17.

Esa Ahmad recovered from a poor first half to finish with12, and senior forward Brandon Watkins came off the bench to give the Mountaineers a big boost with 11 points and 10 rebounds in just 17 minutes of action. That was his second career double-double

Those three players combined to score 21 points, grab 18 rebounds and block four shots.

Freshman guard James "Beetle" Bolden finished with 9 points on three 3s, getting some extended work with the ones, including a second half start.

West Virginia once again dominated all of the specialty statistics, including a 27-3 advantage in points off of turnovers, a 34-9 edge in

- second chance points and a 44-28 advantage in points off the bench. Twelve different Mountaineer players got into the scoring column. Q.J. Peterson led VMI with 17 points.
 - The Keydets turned the ball over 22 times.

Notebook

•

- WVU and VMI met for the 50th time in school history. WVU leads the all-time series 45-5.
 - West Virginia improved to 21-1 all-time against VMI in games played in Morgantown.



@WVUHoops

Game #10

No. 12/13 West Virginia 112, UMKC 67 Dec. 17, 2016 ● WVU Coliseum

Morgantown, W.Va.

			Total	3-Ptr			boun								
22	Player				FT-FTA		Def		PF	TP		TO	Blk	Stl	Min
03	Steward, Kyle	f	4-5	1-2	0-0	0	2	2	0	9	1	1	0	0	18
54	Tillman, Darnell	c		0-0	0-0	3	5	8	2	6	0	0	0	0	19
02	Ross, Isaiah	g	4-12	4-11	0-0	0	0	0	2	12	2	3	0	2	22
04	Boyd, LaVell	g		3-8	1-2	1	3	- 4	3	14	3	7	0	1	29
10	Robinson, Broderick	g	1-4	1-2	1-3	0	2	2	1	4	3	2	0	0	23
00	Bishop, Xavier		3-4	0-0	6-7						4		0	1	26
01	King, Dashawn		0-0	0-0	0-0	0	2	2	5	0	0	4	0	0	5 10
05	Giles, Jordan Leach, Grant		0-1	0-0	0-0	1	1	2	1	0	0	1	0	0	10
11 22	Clark, Duane		0-2	0-1	0-0	1	0	1	2	2	2	1	0	0	18
22	Newbill, Broderick		3-5	0-0	0-2	1	1	2	4	6	2	2	1	1	11
30	Leek. Aleer		1-2	0-1	0-0	1	2	3	0	2	0	1	0	Ó	9
32	Ross. Broderick		0-3	0-2	0-0	o l	0	0	0	0	0	0	0	0	2
32	Team		0-5	0-2	0-0	2	4	6	0	0	0	0	0		2
	Totals		25-54	9-28	8-14	10	25	35	24	67	15	27	1	5	200
	FG % 1st Half: 10-21 47	6% 2	nd half: 15	5-33 45	5% Ga		25-54								hadha
				-33 45.:			25-54 9-28		5.3% 2.1%						Jeadba ehound
				-11 72			8-14		7 1%						3
	st Virginia 112 • 9-1		Total	3-Ptr			boun								
88	Player		FG-FGA	FG-FGA	FT-FTA	Off	Def	Tot	PF	TP	A	TO	Blk	Stl	Min
11	Adrian, Nathan	f	5-10	1-5	2-3	2	1	3	1	13	2	1	1	1	25
23	Ahmad, Esa	f	5-8	0-1	2-2	1	2	3	0	12	0	1	1	2	20
45	Macon, Elijah	f	3-6	0-0	2-5	4	3	7	0	8	0	0	0	0	15
02	Carter, Jevon	g	3-7	2-5	2-2	0	3	3	1	10	6	2	0	3	22
04	Miles Jr., Daxter	9	5-11	2-6	0-1	1	0	1	2	12	3	0	0	- 4	18
00	Myers, Teyvon		4-6	1-1	1-1	0	2	2	3	10	1	0	0	0	19
03	Bolden, James		1-2 2-6	0-1	0-0	0	2	0	4	2	0	0	0	1	13
12	Phillip, Tarik Long, James		2-6	2-2	0-0	0	2	0	0	5	5	0	0	0	19
13															5
															12
															10
															3
				0-1		0	4	4	0		0				5
			1-1	0-0	2-2	0	1	1	2	4	2	0	0	0	6
	Team					2	1	3							
	Totals		41-77	11-32	19-27	18	22	40	17	112	21	7	5	16	200
14 15 20 21 25 50	Harler, Chase West, Lamont Watkins, Brandon Routt, Logan Bender, Maciej Konate, Sagaba		2-4 3-6 4-4 1-1 0-2	0-1 2-5 0-0 0-0 0-1	0-0 2-4 4-5 2-2 0-0	0 2 2 3 0 0	0 3 0 0 4 1	0 5 2 3 4 1	0 3 1 0 0	4 10 12 4 0	2 0 0 0	0 2 1 0 0	0 1 0 2 0	1 1 0 0	
50			1-1	0-0	2-2				2	4	2	0	0	0	6
			41.77	11.32	19,27				17	112	21	7	5	16	200
			1							112	- 21		5		
			nd half: 19 nd half: 4	-37 51. -14 28.		me: me:			3.2%						Deadba
			nd half: 4			me:			a.476 1.4%						1
	· · // · · · · · · · · · · · · · · · ·		na nall. 19	• 15 75.	-		10 21		J+ /0						
0464	ials: Duke Edsall, Jeff Malha	m, Jon S	tigliano												
	inical fouls: UMKC-None. We	est Virgin	ia-None.												
	dance: 8800	5													
Tech Atter															
Tech Atter	(UMKC) fouled out with 16:0)3 remair	ing in the g	ame.											
Tech Atter King)3 remair 1st		otal					In	0		2nd	Fa		
Tech Atter King	(UMKC) fouled out with 16:0		2nd T				Point		In Paint 20		0 0	2nd Chance 10		sak	Bench

Last FG - UMKC 2nd-05:03, WVU 2nd-00:31. Largest lead - UMKC by 1 1st-17:39, WVU by 45 2nd-01:18. UMKC led for 00:25. WVU led for 37:37. Game was tied for 01:58

Recap

West Virginia's Bob Huggins became just the 10th coach in NCAA Division I history to win his 800th career win against UMKC, 112-67.

Score tied - 2 times. Lead changed - 2 tim

Huggins now joins a college basketball who's who of coaches that includes Mike Krzyzewski, Bob Knight, Jim Boeheim, Dean Smith, Adolph Rupp, Jim Calhoun, Jim Phelan, Eddie Sutton and Rollie Massimino.

Now he is one of them and he got there by winning at places such as Walsh College, Akron, Cincinnati, Kansas State and now West Virginia - not exactly the blue bloods of college basketball.

Afterward, West Virginia University conducted an on-court celebration of Huggins' 35-year coaching career involving WVU director of athletics Shane Lyons, Huggins' family and his current and former players.

Also, special video messages from former players, assistant coaches, rival coaches, celebrities, national media members and his family played on the video board during the ceremony.

As for the game, the Mountaineers used a 24-0 run early in the first half to take control of the contest. The lead was 32 at halftime and eventually swelled to 43 points at the conclusion of the game with mostly third-stringers on the floor.

The way the players Huggins had in the game then consisting mostly of freshmen demonstrates why he has won so many games in what will one day lead to his induction into the Naismith Hall of Fame.

With the Mountaineers leading by 40 points, freshman guard Beetle Bolden hustled for a loose basketball that was rolling toward midcourt, dove for it and deflected the ball in Chase Harler's direction.

Harler grabbed the basketball and set sail to the rim for a breakaway dunk. Those among the 8,800 that were left in the arena stood up and applauded the fantastic hustle play.

Seven different players reached double figures, led by Nathan Adrian's 13 points.

The Mountaineers shot 53.2 percent from the floor (41 of 77) and forced UMKC into committing 27 turnovers.

UMKC guard LaVell Boyd led all scorers with 14 points.

Notebook

- UMKC was the 171st different team to play a game against WVU in the Coliseum (non-exhibition).
- WVU is now 135-36 against teams making their first appearance in the Coliseum.
- WVU is now 2-0 against teams from the Western Athletic Conference (WAC). The other WAC team WVU faced was New Mexico State in 2007 in Newark, New Jersey.

Game #11

No. 11/12 West Virginia 84, Radford 57 Dec. 20, 2016 • WVU Coliseum

Morgantown, W.Va.

Padford 57 + 4-7

Ra	dford 57 • 4-7															
				Total	3-Ptr		Re	boun	ds							
22	Player			FG-FGA	FG-FGA	FT-FTA	Off	Def	Tot	PF	TP	Α	TO	Blk	Sti	Min
24	Polite Jr., Ed		f	2-5	0-1	1-3	3	2	5	3	5	4	6	0	2	26
32	Phillips, Randy		с	2-2	0-0	0-2	1	5	6	3	4	0	5	0	2	24
03	Bradford, Christian		g	0-3	0-1	5-5	1	2	3	3	5	- 4	3	0	1	30
05	Hicks, Donald		9	2-5	0-1	2-5	1	0	1	3	6	0	5	0	1	24
14	Cousin, Justin		g	4-7	4-6	0-0	0	0	0	0	12	0	4	0	0	23
10	Tanner, Caleb			3-9	2-5	2-2	0	2	2	2	10	0	1	0	0	20
15	Holland, Devonnte			0-3	0-0	1-4	0	1	1	2	1	0	1	0	0	10
20	Rodriguez, Brian			0-1	0-1	0-0	0	0	0	0	0	0	0	0	0	1
22	Christy, Sterling			1-3	1-2	0-0	3	7	10	1	3	2	1	0	0	17
25	Lutete, Christian			3-5	1-2	0-0	1	1	2	2	7	0	3	0	0	18
45	Bolstad, Darius 0-3 0-0					4-4	1	2	3	4	- 4	0	0	1	0	7
	Team			4	3	7										
	Totals			17-46	8-19	15-25	15	25	40	23	57	10	29	1	6	200
	FG % 1st Half: 8-22	36.4%	2n	d half: 9	-24 37.	5% Ga	me:	17-46	3	7.0%						Deadbal
	FG % 1st Half: 4-10				1-9 44.			8-19		2.1%					R	ebound
	FT % 1st Half: 2-5	40.0%	21	d half: 13	8-20 65.	0% Ga	me:	15-25	6	0.0%						4
We	st Virginia 84 • 10-1															
				Total	3-Ptr		Re	boun	ds							
	Player			FG-FGA	FG-FGA	FT-FTA	Off	Def	Tot	PF	TP	А	то	Blk	Sti	Min
11	Adrian, Nathan		f	4-8	1-2	0-1	4	2	6	1	9	2	3	0	1	24
23	Ahmad, Esa		f	6-8	1-2	4-8	2	2	4	3	17	1	0	0	0	24
45	Macon, Elijah		f	1-7	0-0	0-0	1	0	1	3	2	0	0	0	1	11
02	Carter, Jevon		g	5-5	1-1	4-6	0	4	4	1	15	5	1	0	3	30
04	Miles Jr., Daxter		g	3-7	0-2	2-4	2	0	2	1	8	0	1	0	2	18

00 Myers, leyvon	1-4	0-0	0-0		0	- 41		- 2	0		0	- 41	/
03 Bolden, James	0-3	0-1	0-0	1	1	2	2	0	0	0	1	0	11
12 Phillip, Tarik	5-7	2-3	1-2	0	4	- 4	0	13	5	2	0	2	19
13 Long, James	0-1	0-1	0-0	1	0	1	0	0	0	0	0	0	9
14 Harler, Chase	1-3	0-1	0-0	0	0	0	0	2	0	0	0	0	9
15 West, Lamont	1-2	0-0	0-1	1	0	1	1	2	1	0	1	0	5
20 Watkins, Brandon	3-4	0-0	1-3	2	3	5	3	7	0	1	1	1	11
21 Routt, Logan	0-0	0-0	1-2	0	1	1	0	1	0	0	0	0	2
25 Bender, Maciej	1-4	0-1	1-2	2	2	- 4	1	3	0	0	2	0	12
50 Konate, Sagaba	1-2	0-0	1-2	0	0	0	1	3	0	1	1	0	8
Team				0	1	1							
Totals	32-65	5-14	15-31	17	20	37	18	84	14	10	6	11	200
3FG % 1st Half: 3-5 60.0%	2nd half: 2nd half:	12-31 38. 2-9 22. 5-14 35.	2% Ga	me:	32-65 5-14 15-31	3	9.2% 5.7% 8.4%						Deadball tebounds 7
Technical fouls: Radford-None. West Vir Attendance: 8311													
Score by periods 1st		Total					In	0		2nd	Fa		
Radford 22	35	57			Point RAD	5	Paint 8	T/\ 10		hance 15	Bre		Bench 25
West Virginia 53	31	84			WVII		46	4		13	è		33

Recap

Last FG - RAD 2nd-00:43, WVU 2nd-02:44. Largest lead - RAD by 1 1st-17:24, WVU by 34 2nd-16:02. RAD led for 00:18, WVU led for 37:59 Game was tied for 01:43.

Esa Ahmad scored 17 points in 24 minutes of action to power 11th ranked West Virginia to an 84-57 victory over Radford at the WVU Coliseum.

West Virginia (10-1) used a 23-0 run to build a 32 point first-half lead the Highlanders nearly having more turnovers than points scored (22 points to 21 turnovers) at the break.

WVU shot 58.8 percent from the floor, including 60 percent from 3 in the first half, but those numbers fell off considerably in the second half as Huggins continued to use different players.

"The guys that we started, I thought they went out and were walking around so I took them out and put some other guys in and they weren't a whole lot better," said Huggins. "The game has a way of getting even with you when you approach it the wrong way. We went on that big run and we thought the game was over and kind of quit playing."

Radford (4-7) actually outscored West Virginia in the second half, 35-31, grabbed two more rebounds than the much taller Mountaineers, led by Sterling Christy's game-high 10 boards, and overall the Highlanders had a 40-37 edge on the glass for the game.

"I don't know if it was effort or a lack of focus," said Huggins. "We boxed out and stood and then went and got it. We made an effort to block out sometimes."

West Virginia's big advantages were in points in the paint (46-8) and points off of turnovers (41-10). Bench scoring, which has been a staple all season for the Mountaineers, was just plus-eight (33-25).

Jevon Carter contributed 15 and Tarik Phillip led the reserves with 13.

Overall, West Virginia shot 49.2 percent from the floor but just 48.4 percent from the free throw line.

"When you miss free throws, when you fumble the ball - which we fumbled countless balls, when you miss layups you're not ready to play," explained Huggins.

Radford was worse, hitting just 42.1 percent of its free throw tries. Justin Cousin scored 12 and Caleb Tanner scored 10 for Radford,

which is coached by Mike Jones, who spent one year on John Beilein's WVU coaching staff in 2003.

An announced crowd of 8,311 watched the game.

Notebook

West Virginia improved to 6-0 all-time against Radford. Five of those meetings have come in Morgantown.

Game #12

No. 11/12 West Virginia 92, Northern Kentucky 61 Dec. 23, 2016 • WVU Coliseum

Morgantown, W.Va.

22	Player		FG-FGA	FG-FGA	FT-FTA	Off	Def	Tot	PF	TP	А	то	Blk	Stl	Min
01	Garnett, Jordan		4-8	0-1	1-2	4	3	7	3	9	1	4	0	0	26
23	Williams, Carson		4-8	0-0	4-6	2	4	6	1	12	1	2	0	0	31
34	McDonald, Drew		0-4	0-2	0-0	3	2	5	2	0	0	7	1	0	20
25	Murray, Cole		2-5	1-4	0-0	0	0	0	5	5	1	0	0	1	19
30	Holland II, Lavone		3-8	1-5	3-3	0	2	2	1	10	0	3	0	1	31
02	Maxwell, Brandon		0-1	0-1	0-0	0	0	0	0	0	0	1	0	0	6
03	Spellman, Blake		0-0	0-0	0-0	0	1	1	0	0	0	1	0	1	6
04	Garrett, Jeff		3-6	0-0	1-5	0	6	6	3	7	0	2	0	0	18
10	Cobbs, Tre		0-1	0-0	3-4	0	0	0	2	3	0	1	0	0	1
11	Faulkner, Mason		0-1	0-1	5-6	0	5	5	5	5	1	1	0	0	16
13	Gillis, Brennan		3-5	0-1	4-6	2	2	4	3	10	0	3	0	0	22
32	Walton, Dantez		0-1	0-1	0-0	0	0	0	2	0	0	0	0	0	- 4
	Team					2	1	3	1						
	Totals		19-48	2-16	21-32	13	26	39	28	61	4	25	1	3	200
3	FG % 1st Half: 2-10	20.0%			0% Ga	me: 1 me: 1 me: 2	2-16	12	9.6% 2.5% 5.6%						ebour 4
We	est Virginia 92 • 11-1														
			Total	3-Ptr			ooun	ds _							
22	Player		FG-FGA	FG-FGA	FT-FTA	Off	Def	Tot	PF	TP	Α	то	Blk	Sti	Min
11	Adrian, Nathan		3-9	0-3	3-4	5	3	8	1	9	3	1	0	3	32
20	Watkins, Brandon			0-0	2-5	0	5	5	3	8	0	1	3	0	19
23	Ahmad, Esa			0-1	2-4	Ō	2	2	2	12	1	1	1	1	25
02	Carter, Jevon		3-6	1-3	4-7	2	5	7	3	11	4	1	0	4	32
04	Miles Jr., Daxter			1-2	2-2	1	0	1	4	9	0	0	0	3	18
00	Myers, Teyyon		4-8	0-1	5-5	1	0	1	2	13	2	0	0	1	14
03	Bolden, James		0-1	0-0	2-2	0	0	0	0	2	0	0	0	1	2
12	Phillip, Tarik		7-11	2-4	0-1	Ō	1	1	2	16	2	2	Ő	2	19
13	Long, James		0-1	0-1	0-0	0	1	1	1	0	0	0	0	1	4
	Harler, Chase		0-0	0-0	0-0	0	0	0	0	0	0	0	0	1	3
14													0	0	8
14 15	West, Lamont		0-2	0-0	2-2	0	0	õ	1	2	1	0			
	West, Lamont Routt, Logan		0-2		2-2 0-0	0	0	0	1	2	1	0	0	0	
15				0-2											2
15 21	Routt, Logan Bender, Maciej		0-0	0-2 0-0	0-0	0	0	Ő	0	0	0	0	0	Ō	2
15 21 25 45	Routt, Logan Bender, Maciej Macon, Elijah		0-0 0-0 1-2	0-2 0-0 0-0	0-0	0	0	0 1 4	0	0 1 3	0	0	0	0	2 3 11
15 21 25	Routt, Logan Bender, Maciej Macon, Elijah Konate, Sagaba		0-0	0-2 0-0 0-0 0-0	0-0 1-2 1-2	0 0 0	0 1 4	0	0 0 3	0	0	0 0 2	0	0	2 3 11 8
15 21 25 45	Routt, Logan Bender, Maciej Macon, Elijah		0-0 0-0 1-2	0-2 0-0 0-0 0-0	0-0 1-2 1-2	0 0 0 1	0 1 4 1	0 1 4 2	0 0 3	0 1 3	0	0 0 2	0	0	2 3 11
15 21 25 45 50	Routt, Logan Bender, Maciej Macon, Elijah Konate, Sagaba Team Totals	10.4%	0-0 0-0 1-2 3-3 32-62	0-2 0-0 0-0 0-0 0-0 0-0 4-17	0-0 1-2 1-2 0-0 24-36	0 0 1 1 11	0 1 4 1 0 23	0 1 4 2 1 34	0 0 3 2 24	0 1 3 6	0 0 0 0	0 0 2 0	0 0 4	0 0 0 0	2 3 11 8 200
15 21 25 45 50	Routt, Logan Bender, Maciej Macon, Elijah Konate, Sagaba Team Totals FG % 1st Half: 14-33		0-0 0-0 1-2 3-3 32-62 and half: 18	0-2 0-0 0-0 0-0 0-0 0-0 4-17 3-29 62:	0-0 1-2 1-2 0-0 24-36 1% Ga	0 0 1 1 11 me: 3	0 1 4 1 23 32-62	0 1 4 2 1 34 51	0 0 3 2 24	0 1 3 6	0 0 0 0	0 0 2 0	0 0 4	000000000000000000000000000000000000000	2 3 11 8 200
15 21 25 45 50	Routt, Logan Bender, Maciej Macon, Elijah Konate, Sagaba Team Totals FG % 1st Half: 14-33 FG % 1st Half: 1-9	11.1%	0-0 0-0 1-2 3-3 32-62 Ind half: 18	0-2 0-0 0-0 0-0 0-0 0-0 4-17 3-29 62: 3-8 37:	0-0 1-2 1-2 0-0 24-36 1% Ga	0 0 1 1 11 11 me: 3 me: 3	0 1 4 1 23 32-62 4-17	0 1 4 2 1 34 51 23	0 0 3 2 24 1.6% 3.5%	0 1 3 6	0 0 0 0	0 0 2 0	0 0 4	000000000000000000000000000000000000000	2 11 200 Neadb
15 21 25 45 50	Routt, Logan Bender, Maciej Macon, Elijah Konate, Sagaba Team Totals FG % 1st Half: 14-33 FG % 1st Half: 1-9	11.1%	0-0 0-0 1-2 3-3 32-62 and half: 18	0-2 0-0 0-0 0-0 0-0 0-0 4-17 3-29 62: 3-8 37:	0-0 1-2 1-2 0-0 24-36 1% Ga	0 0 1 1 11 me: 3	0 1 4 1 23 32-62 4-17	0 1 4 2 1 34 51 23	0 0 3 2 24	0 1 3 6	0 0 0 0	0 0 2 0	0 0 4	000000000000000000000000000000000000000	2 3 11 8 200 eadbr

Murray (NKU) fouled out with 7:03 remaining in the game. Faulkner (NKU) fouled out with 6:02 remaining in the gam

Ist Ind Off Zod Fail 29 32 61 NRU 34 9 8 8 36 56 92 W/U 50 31 14 10 11, W/U 2rs/50x0 Score tied - 6 times Score tied - 6 times			-	-					
2.3 32 01 NKU 34 9 9 4 36 56 92 WVU 50 31 14 10		1st	2nd	Total	In	Off	2nd	Fast	
36 56 92 WVU 50 31 14 10		29	32	61		T/O			Be
		36	56	92		31			2
	11 WVII 2nd-03		56	92	50		14	10	

Recap

Score tied - 1 time.

Score by periods

Last FG - NKU 2nd-03:1 Largest lead - NKU by 8

Northern Kentucky West Virginia

Tarik Phillip came off the bench to score a team-high 16 points to lead 11th-ranked West Virginia to 92-61 victory over Northern Kentucky at the WVU Coliseum.

West Virginia trailed by eight early in the game but was able to flip that around by halftime, leading by seven at the break.

"They did a good job of throwing the ball out of traps," said West Virginia coach Bob Huggins. "They probably did a best job distributing the ball out of traps than anybody's done all year. When you've got two against one you're supposed to really bother that guy but we didn't bother him much."

WVU used a 14-4 run to begin the second half to build its lead to 17, 48-31, at the first media stoppage and then got its margin to 20 points at the 10-minute mark.

Northern Kentucky (9-4) made a mini run to reduce West Virginia's lead to 15, 67-52, but senior Brandon Watkins answered with a pair of free throws to begin another 9-1 spurt to make it a 23-point contest.

Teyvon Myers added 13 off the bench and WVU got 12 from starting forward Esa Ahmad and 11 from starting guard Jevon Carter to improve to 11-1.

West Virginia shot 51.6 percent from the field for the game and forced 25 turnovers.

Northern Kentucky got 12 points from Carson Williams and 10 each from Lavone Holland II and Brennan Gillis.

Center Drew McDonald, the team's leading scorer averaging better than 17 points per game, failed to score.

"A hard-earned win," said Huggins. "They do a good job. They've done a great job going into places and winning. They've got nine wins." An announced crowd of 10,197 watched the game.

Notebook

- The 31-point win was the eighth time the Mountaineers have won by 27 points or more at the WVU Coliseum so far in 2016-17.
- WVU improved to 3-0 all-time against Northern Kentucky with a 2-0 record in Morgantown.
- West Virginia is now 17-3 against current members of the Horizon League.



Game #13

No. 11/12 West Virginia 92, Oklahoma State 75 Dec. 30, 2016 • Gallagher-Iba Arena

Stillwater. Okla.

			Total	3-Ptr		Re	boun	ds							
	Plaver		FG-FGA	FG-FGA	FT-FTA	Off	Def	Tot	PF	TP	A	то	Blk	Sti	Min
11	Adrian, Nathan	f	2-7	0-2	5-6	6	2	8	4	9	3	2	2	0	36
20	Watkins, Brandon	f	4-6	0-0	1-2	1	4	5	3	9	0	2	0	0	25
23	Ahmad, Esa	f	3-3	0-0	3-4	0	4	4	3	9	0	1	2	2	20
12	Carter, Jevon	g	5-10	2-4	3-3	0	3	3	4	15	6	1	0	4	24
04	Miles Jr., Daxter	9	9-14	1-2	3-5	1	1	2	4	22	3	0	1	1	24
00	Myers, Teyvon		1-5	0-2	1-2	0	0	0	3	3	4	3	0	0	19
12	Phillip, Tarik		1-6	0-3	2-2	0	3	3	3	4	8	2	1	0	31
15	West, Lamont		3-3	3-3	0-0	0	2	2	2	9	0	0	0	0	8
50	Konate, Sagaba		5-6	0-0	2-2	2	1	3	3	12	0	1	0	1	13
	Team					3	0	3							
	Totals		33-60	6-16	20-26	13	20	33	29	92	24	12	6	8	200
	FG % 1st Half: 16-31 51.6%	20	nd half: 17	-29 58 (me: :	22 60	5	5.0%						Deadhal
3	FG % 1st Half: 3-8 37.5%			-8 37.5		me:			7.5%						tebound
	FT % 1st Half: 6-9 66.7%	2r	nd half: 14	-17 82.	4% Gai	me: 3	20-26	7	6.9%						2,1
~	lahoma State 75 • 10-3. 0-1		- 40												
0	lanoina State 75 • 10-3, 0-1	DI		3-Ptr		-									
			Total	3-Ptr FG-FGA			boun							- 1	
	Player		IFG-FGA	IFG-FGA	IFI-FIA		Def	Tot	PF	TP	A	TO	Blk	Stl	Min
-															
21	Waters, Lindy	f	0-2	0-0	3-4	1	0	1	1	3	2	1	0	1	19
21 23	Waters, Lindy Hammonds, Leyton	f	7-12	3-7	0-0	1 3	0 4	1	1	3 17	2	1	0	0	32
21 23 14	Waters, Lindy Hammonds, Leyton N'Guessan, Lucas	f	7-12 1-1	3-7 0-0	0-0	1 3 0	0 4 1	1 7 1	1 2 3	3 17 2	2 0 0	1 0 0	0	0	32 5
21 23 14 01	Waters, Lindy Hammonds, Leyton N'Guessan, Lucas Evans, Jawun	f c g	7-12 1-1 3-9	3-7 0-0 0-2	0-0 0-0 9-14	1 3 0 1	0 4 1	1 7 1 2	1 2 3 3	3 17 2 15	2 0 0 11	1 0 0 5	0 0 0	000000000000000000000000000000000000000	32 5 32
21 23 14 01 13	Waters, Lindy Hammonds, Leyton N'Guessan, Lucas Evans, Jawun Forte, Phil	f	7-12 1-1 3-9 7-12	3-7 0-0 0-2 4-7	0-0 0-0 9-14 0-0	1 3 0 1	0 4 1 1 2	1 7 1 2 3	1 2 3 3 2	3 17 2 15 18	2 0 0 11 0	1 0 0 5 1	0 0 0 0 0	0000	32 5 32 32
21 23 14 01 13 00	Waters, Lindy Hammonds, Leyton N'Guessan, Lucas Evans, Jawun Forte, Phil Averette, Brandon	f c g	7-12 1-1 3-9 7-12 0-2	3-7 0-0 0-2 4-7 0-0	0-0 0-0 9-14 0-0 0-0	1 3 0 1 1 0	0 4 1 1 2 1	1 7 1 2 3 1	1 2 3 3 2 2	3 17 2 15 18 0	2 0 11 0 1	1 0 0 5 1 2	0 0 0 0 0 0 0 0 0	000000000000000000000000000000000000000	32 5 32 32 13
21 23 14 01 13 00 04	Waters, Lindy Hammonds, Leyton N'Guessan, Lucas Evans, Jawun Forte, Phil Averette, Brandon Dziagwa, Thomas	f c g	7-12 1-1 3-9 7-12 0-2 0-2	3-7 0-0 0-2 4-7 0-0 0-1	0-0 0-0 9-14 0-0 0-0 0-0	1 3 0 1 1 0 0	0 4 1 2 1 0	1 7 1 2 3 1 0	1 2 3 2 2 0	3 17 2 15 18 0 0	2 0 11 0 1 0	1 0 5 1 2	0 0 0 0 0 0 0 0 0 0 0 0	00011000	32 5 32 32 13 3
21 23 14 01 13 00 04 12	Waters, Lindy Hammonds, Leyton N'Guessan, Lucas Evans, Jawun Forte, Phil Averette, Brandon Dziagwa, Thomas McGriff, Cameron	f c g	7-12 1-1 3-9 7-12 0-2 0-2 1-1	3-7 0-0 0-2 4-7 0-0 0-1 0-0	0-0 0-0 9-14 0-0 0-0 0-0 2-3	1 3 0 1 1 0 0 2	0 4 1 2 1 0 1	1 7 1 2 3 1 0 3	1 2 3 2 2 0 0	3 17 2 15 18 0 0 4	2 0 11 0 1 0 0	1 0 5 1 2 1 2	000000000000000000000000000000000000000	000110000000000000000000000000000000000	32 5 32 32 13 3 11
21 23 14 01 13 00 04 12 24	Waters, Lindy Hammonds, Leyton N'Guessan, Lucas Evans, Jawun Forte, Phil Averette, Brandon Dziagwa, Thomas McGriff, Cameron Dillard, Davon	f c g	7-12 1-1 3-9 7-12 0-2 0-2 1-1 0-1	3-7 0-0 0-2 4-7 0-0 0-1 0-0 0-1	0-0 0-0 9-14 0-0 0-0 0-0 2-3 0-2	1 3 0 1 1 0 0 2 0	0 4 1 2 1 0 1 1	1 7 1 2 3 1 0 3 1	1 2 3 2 2 0 0 0	3 17 2 15 18 0 0 4 0	2 0 11 0 1 0 0 0	1 0 5 1 2 1 2 1	000000000000000000000000000000000000000	0 0 1 0 0 0 0	32 5 32 32 13 3 11 4
21 23 14 01 13 00 04 12 24 30	Waters, Lindy Hammonds, Leyton N'Guessan, Lucas Evans, Jawun Forte, Phil Averette, Brandon Dziagwa, Thomas McGriff, Cameron Dillard, Davon Carroll, Jaffrey	f c g	7-12 1-1 3-9 7-12 0-2 0-2 1-1 0-1 3-7	3-7 0-0 0-2 4-7 0-0 0-1 0-0 0-1 0-1 0-1	0-0 0-0 9-14 0-0 0-0 0-0 2-3 0-2 3-6	1 3 0 1 1 0 0 2 0 3	0 4 1 2 1 0 1 1 3	1 7 1 2 3 1 0 3 1 6	1 2 3 2 2 0 0 0 3	3 17 15 18 0 0 4 0 9	2 0 11 0 1 0 0 0 0	1 0 5 1 2 1 2 1 5	0 0 0 0 0 0 0 0 0 0	000100000000000000000000000000000000000	32 5 32 32 13 3 11 4 28
21 23 14 01 13 00 04 12 24 30	Waters, Lindy Hammonds, Leyton NGuessan, Lucas Evans, Jawun Forte, Phil Averette, Brandon Dziagwa, Thomas McGriff, Cameron Dillard, Davon Carroll, Jeffrey Solomon, Mitchell	f c g	7-12 1-1 3-9 7-12 0-2 0-2 1-1 0-1	3-7 0-0 0-2 4-7 0-0 0-1 0-0 0-1	0-0 0-0 9-14 0-0 0-0 0-0 2-3 0-2	1 3 0 1 1 0 0 2 0 3 1	0 4 1 2 1 0 1 1 3 2	1 7 1 2 3 1 0 3 1 6 3	1 2 3 2 2 0 0 0	3 17 2 15 18 0 0 4 0	2 0 11 0 1 0 0 0	1 0 5 1 2 1 2 1 5 0	000000000000000000000000000000000000000	0 0 1 0 0 0 0	32 5 32 32 13 3 11 4
21 23 14 01 13 00 04 12 24 30	Waters, Lindy Hammonds, Leyton NGuessan, Lucas Evans, Jawun Forte, Phil Averette, Brandon Dziagwa, Thomas McGruff, Cameron Dillard, Davon Carroll, Jeffrey Solomon, Mitchell Team	f c g	7-12 1-1 3-9 7-12 0-2 0-2 1-1 0-1 3-7 2-4	3-7 0-0 0-2 4-7 0-0 0-1 0-0 0-1 0-1 0-1 0-0	0-0 0-0 9-14 0-0 0-0 0-0 2-3 0-2 3-6 3-4	1 3 0 1 1 0 2 0 3 1 2	0 4 1 2 1 0 1 1 3 2 2	1 7 1 2 3 1 0 3 1 6 3 4	1 2 3 2 2 0 0 0 3 4	3 17 2 15 18 0 0 4 0 9 7	2 0 11 0 1 0 0 0 0 1 0	1 0 5 1 2 1 2 1 5 0 1	0 0 0 0 0 0 0 0 1 2	000110000	32 5 32 13 3 11 4 28 21
21 23 14 01 13 00 04 12 24 30 41	Waters, Lindy Hammonds, Leyton NGuessan, Lucas Evans, Jawun Forte, Phil Averette, Brandon Dziagwa, Thomas McGriff, Cameron Dillard, Davon Carroll, Jeffrey Solomon, Mitchell	f c g	7-12 1-1 3-9 7-12 0-2 0-2 1-1 0-1 3-7	3-7 0-0 0-2 4-7 0-0 0-1 0-0 0-1 0-1 0-1	0-0 0-0 9-14 0-0 0-0 0-0 2-3 0-2 3-6	1 3 0 1 1 0 0 2 0 3 1	0 4 1 2 1 0 1 1 3 2	1 7 1 2 3 1 0 3 1 6 3	1 2 3 2 2 0 0 0 3 4	3 17 15 18 0 0 4 0 9	2 0 11 0 1 0 0 0 0 1 0	1 0 5 1 2 1 2 1 5 0	0 0 0 0 0 0 0 0 0 0 1	000100000000000000000000000000000000000	32 5 32 13 3 11 4 28 21
21 23 14 01 13 00 04 12 24 30 41	Waters, Lindy Harmonds, Leyton N'Guessan, Lucas Evans, Jawun Fonte, Phil Diziagwa, Thomas McGrift, Cameron Dillard, Davon Carroll, Jeffrey Solomon, Mitchell Team Totals Fő % tst Hait: 11:27 40.7%	f c g g	7-12 1-1 3-9 7-12 0-2 0-2 1-1 0-1 3-7 2-4 24-53 ad halt: 13	3-7 0-0 0-2 4-7 0-0 0-1 0-1 0-1 0-1 0-1 0-0 7-19	0-0 0-0 9-14 0-0 0-0 0-0 2-3 0-2 3-6 3-4 20-33 ^{3%} Gai	1 3 0 1 1 1 0 0 2 0 3 1 2 14 me:	0 4 1 1 2 1 0 1 1 3 2 2 18 224-53	1 7 1 2 3 1 0 3 1 6 3 1 6 3 4 32 4	1 2 3 2 2 0 0 0 3 4 20 5.3%	3 17 2 15 18 0 0 4 0 9 7	2 0 11 0 1 0 0 0 0 1 0	1 0 5 1 2 1 2 1 5 0 1	0 0 0 0 0 0 0 0 1 2	000100000000000000000000000000000000000	32 5 32 13 3 11 4 28 21 200 Deadbal
21 23 14 01 13 00 04 12 24 30 41	Waters, Lindy Hammonds, Leyton NGuessan, Lucas Evans, Jawun Forte, Phil Averette, Brandon Dziagwa, Thomas McGriff, Gameron Dilard, Davon Carroll, Jeffrey Solomon, Michell Team Totals FG % ts Halt. 1:27 40.7%	f c g g g 2r 2r 2r	7-12 1-1 3-9 7-12 0-2 0-2 1-1 0-1 3-7 2-4 24-53 ad half: 13 ad half: 13	3-7 0-0 0-2 4-7 0-0 0-1 0-1 0-1 0-1 0-1 0-1 0-1 0-0 7-19	0-0 0-0 9-14 0-0 0-0 2-3 0-2 3-6 3-4 20-33 20-33	1 3 0 1 1 1 0 0 2 0 3 1 2 0 3 1 2 14 me: me:	0 4 1 1 2 1 0 1 1 3 2 2 18 24-53 7-19	1 7 1 2 3 1 0 3 1 6 3 1 6 3 4 32 4 32	1 2 3 2 2 0 0 0 3 4 20 5.3% 6.8%	3 17 2 15 18 0 0 4 0 9 7	2 0 11 0 1 0 0 0 0 1 0	1 0 5 1 2 1 2 1 5 0 1	0 0 0 0 0 0 0 0 1 2	000100000000000000000000000000000000000	32 5 32 13 3 11 4 28 21 200 Deadbal tebound
21 23 14 01 13 00 04 12 24 30 41	Waters, Lindy Harmonds, Leyton N'Guessan, Lucas Evans, Jawun Fonte, Phil Diziagwa, Thomas McGriff, Cameron Dillard, Davon Carroll, Jeffrey Solomon, Mitchell Team Totals Fő % tst Hait: 11:27 40.7%	f c g g g 2r 2r 2r	7-12 1-1 3-9 7-12 0-2 0-2 1-1 0-1 3-7 2-4 24-53 ad halt: 13	3-7 0-0 0-2 4-7 0-0 0-1 0-1 0-1 0-1 0-1 0-1 0-0 7-19 -26 50.0	0-0 0-0 9-14 0-0 0-0 2-3 0-2 3-6 3-4 20-33 20-33	1 3 0 1 1 1 0 0 2 0 3 1 2 14 me:	0 4 1 1 2 1 0 1 1 3 2 2 18 24-53 7-19	1 7 1 2 3 1 0 3 1 6 3 1 6 3 4 32 4 32	1 2 3 2 2 0 0 0 3 4 20 5.3%	3 17 2 15 18 0 0 4 0 9 7	2 0 11 0 1 0 0 0 0 1 0	1 0 5 1 2 1 2 1 5 0 1	0 0 0 0 0 0 0 0 1 2	000100000000000000000000000000000000000	32 5 32 13 3 11 4 28 21 200 Deadbal
21 23 14 01 13 00 04 12 24 30 41	Waters, Lindy Hammonds, Leyton N'Guessan, Lucas Evans, Jawun Forte, Phil Averetite, Brandon Dziagwa, Thomas Mödriff, Cameron Dillard, Davon Carroll, Jeffrey Solemon, Mitchell Team Totals F6 % tst Hait: 1:27 F6 % tst Hait: 2:4 2:50% F7 % tst Hait: 2:4 2:57% F7 % tst Hait: 2:50 cheos no Daily, Dami	f c g g g 2r 2r 2r 2r 2r 2r 2r	7-12 1-1 3-9 7-12 0-2 0-2 1-1 0-1 0-1 3-7 2-4 24-53 ad half: 15 ad half: 16 Seorge	3-7 0-0 0-2 4-7 0-0 0-1 0-1 0-1 0-1 0-1 0-1 0-1 0-0 7-19 1-26 50.0 -11 45.5 -26 61.5	0-0 0-0 9-14 0-0 0-0 2-3 0-2 3-6 3-4 20-33 20-33	1 3 0 1 1 1 0 0 2 0 3 1 2 0 3 1 2 14 me: me:	0 4 1 1 2 1 0 1 1 3 2 2 18 24-53 7-19	1 7 1 2 3 1 0 3 1 6 3 1 6 3 4 32 4 32	1 2 3 2 2 0 0 0 3 4 20 5.3% 6.8%	3 17 2 15 18 0 0 4 0 9 7	2 0 11 0 1 0 0 0 0 1 0	1 0 5 1 2 1 2 1 5 0 1	0 0 0 0 0 0 0 0 1 2	000100000000000000000000000000000000000	32 5 32 13 3 11 4 28 21 200 Deadbal tebound
21 23 14 01 13 00 04 12 24 30 41 30 41	Waters, Lindy Hammonds, Leyton NGuessan, Lucas Evans, Jawun Forte, Phil Averette, Brandon Dziagwa, Thomas MGGriff, Cameron Dillard, Davon Carroll, Jeffrey Solemon, Mitchell Team Totals För % ts1Hat: 1:27 För % ts1Hat: 2:4 25 % ts1Hat: 7:5 Liak: DeRoso, Don Daily, Dame	f c g g g 2r 2r 2r 2r 2r 2r 2r	7-12 1-1 3-9 7-12 0-2 0-2 1-1 0-1 0-1 3-7 2-4 24-53 ad half: 15 ad half: 16 Seorge	3-7 0-0 0-2 4-7 0-0 0-1 0-1 0-1 0-1 0-1 0-1 0-1 0-0 7-19 1-26 50.0 -11 45.5 -26 61.5	0-0 0-0 9-14 0-0 0-0 2-3 0-2 3-6 3-4 20-33 20-33	1 3 0 1 1 1 0 0 2 0 3 1 2 0 3 1 2 14 me: me:	0 4 1 1 2 1 0 1 1 3 2 2 18 24-53 7-19	1 7 1 2 3 1 0 3 1 6 3 1 6 3 4 32 4 32	1 2 3 2 2 0 0 0 3 4 20 5.3% 6.8%	3 17 2 15 18 0 0 4 0 9 7	2 0 11 0 1 0 0 0 0 1 0	1 0 5 1 2 1 2 1 5 0 1	0 0 0 0 0 0 0 0 1 2	000100000000000000000000000000000000000	32 5 32 13 3 11 4 28 21 200 Deadbal tebound
21 23 14 01 13 00 04 12 24 30 41 30 41	Waters, Lindy Hammonds, Leyton N'Guessan, Lucas Evans, Jawun Forte, Phil Averetite, Brandon Dziagwa, Thomas Mödriff, Cameron Dillard, Davon Carroll, Jeffrey Solemon, Mitchell Team Totals F6 % tst Hait: 1:27 F6 % tst Hait: 2:4 2:50% F7 % tst Hait: 2:4 2:57% F7 % tst Hait: 2:50 cheos no Daily, Dami	f c g g g 2r 2r 2r 2r 2r 2r 2r	7-12 1-1 3-9 7-12 0-2 0-2 1-1 0-1 0-1 3-7 2-4 24-53 ad half: 15 ad half: 16 Seorge	3-7 0-0 0-2 4-7 0-0 0-1 0-1 0-1 0-1 0-1 0-1 0-1 0-0 7-19 1-26 50.0 -11 45.5 -26 61.5	0-0 0-0 9-14 0-0 0-0 2-3 0-2 3-6 3-4 20-33 20-33	1 3 0 1 1 1 0 0 2 0 3 1 2 0 3 1 2 14 me: me:	0 4 1 1 2 1 0 1 1 3 2 2 18 24-53 7-19	1 7 1 2 3 1 0 3 1 6 3 1 6 3 4 32 4 32	1 2 3 2 2 0 0 0 3 4 20 5.3% 6.8%	3 17 2 15 18 0 0 4 0 9 7	2 0 11 0 1 0 0 0 0 1 0	1 0 5 1 2 1 2 1 5 0 1	0 0 0 0 0 0 0 0 1 2	000100000000000000000000000000000000000	32 5 32 13 3 11 4 28 21 200 Deadbal tebound
21 23 14 01 13 00 04 12 24 30 41 24 30 41	Waters, Lindy Harmmonds, Leyton N'Guessan, Lucas Evans, Jawun Forte, Phil Averette, Brandon Dziagwa, Thomas McGriff, Cameron Dillard, Davon Carnoll, Jeffrey Solomon, Mitchell Totals F0's 1st Hait 11.42 F0's 1st Hait 24.02%	f c g g g 2r 2r 2r 2r 2r 0n G 0klał	7-12 1-1 3-9 7-12 0-2 1-1 0-1 3-7 2-4 24-53 ad half: 13 do half: 5 ad half: 15 Seorge soma State	3-7 0-0 0-2 4-7 0-0 0-1 0-0 0-1 0-1 0-0 0-1 0-1 0-0 7-19 1-26 50.1 11 45.5 -26 61.3	0-0 0-0 9-14 0-0 0-0 2-3 0-2 3-6 3-4 20-33 20-33	1 3 0 1 1 1 0 0 2 0 3 1 2 0 3 1 2 14 me: me:	0 4 1 1 2 1 0 1 1 3 2 2 18 24-53 7-19	1 7 1 2 3 1 0 3 1 6 3 1 6 3 4 32 4 32	1 2 3 2 2 0 0 0 3 4 20 5.3% 6.8% 0.6%	3 17 2 15 18 0 0 4 0 9 7 75	2 0 11 0 1 0 0 0 1 0 15	1 0 5 1 2 1 2 1 2 1 2 1 5 0 1 19	000000000000000000000000000000000000000	0 0 0 1 0 0 0 0 1 0 0 0 1 0 0 0 3	32 5 32 13 3 11 4 28 21 200 Deadball tebound
21 23 14 01 13 00 04 12 24 30 41 24 30 41 30 0ffi Tec Sco	Waters, Lindy Hammonds, Leyton NGuessan, Lucas Evans, Jawun Forte, Phil Averette, Brandon Dziagwa, Thomas MGolff, Cameron Dillard, Davon Carroli, Jeffrey Solemon, Mitchell Total För (Fristarkat För (Starthat) Dillard, Davon Grög (Fristarkat För (Starthat) Dillard, Davon Totals För (Starthat) För (Starthat) Dillard, Davon Totals För (Starthat) Dillard, Davon Constantiations Poils (Starthat) Dillard, Davon Dillard, Davon Dillard, Davon Dillard, Davon Dillard, Davon Solemon, Mitchell Totals Dillard, Davon Dillard, Davon Solemon, Davon Dillard, Davon Dillard, Davon Dillard, Davon	f c g g g 2r 2r 2r 2r 2r 2r 2r	7-12 1-1 3-9 7-12 0-2 0-2 1-1 0-1 3-7 2-4 24-53 ad half: 15 ad half: 16 Seorge soma State	3-7 0-0 0-2 4-7 0-0 0-1 0-1 0-1 0-1 0-1 0-1 0-1 0-0 7-19 1-26 50.0 -11 45.5 -26 61.5	0-0 0-0 9-14 0-0 0-0 2-3 0-2 3-6 3-4 20-33 20-33	1 3 0 1 1 1 0 0 2 0 3 1 2 0 3 1 2 14 me: me:	0 4 1 1 2 1 0 1 1 3 2 2 18 24-53 7-19	1 7 1 2 3 1 0 3 1 6 3 4 32 4 3 6	1 2 3 2 2 0 0 0 3 4 20 5.3% 6.8%	3 17 2 15 18 0 0 4 0 9 7	2 0 0 11 0 0 0 0 1 0 0 0 1 5	1 0 5 1 2 1 2 1 5 0 1	0 0 0 0 0 0 0 0 0 0 0 0 0 0 0 0 0 0 0	0 0 0 1 0 0 0 0 0 0 0 0 0 0 0 0 0 0 0 0	32 5 32 13 3 11 4 28 21 200 Deadball tebound

vest virginia		51	32	WVU	50	28
Oklahoma State	28	47	75	OSU	30	13
ast FG - WVU 2nd-00:18, OSU 2nd-00: argest lead - WVU by 22 2nd-02:45, O		1st-18:	42.			ire tie id cha

Recap

Eleventh ranked West Virginia nearly led wire to wire in depositing Oklahoma State, 92-75, at sold-out Gallagher-Iba Arena in Stillwater, Oklahoma

It was the Big 12 opener for both teams.

With the exception Lucas NGuessan's dunk to begin the game. Oklahoma State spent the rest of the day simply trying to get the ball in bounds and across the midcourt line against "Press Virginia," which made eight steals and forced 19 turnovers that translated into 26 points.

This game's outcome was more a matter of some stellar outside shooting from guards Daxter Miles Jr. and Jevon Carter against Oklahoma State's more highly touted backcourt of Jawun Evans and Phil Forte

Miles' game-high 22 came on nine of 14 shooting, while Carter's 15 was the result of converting five out of 10 from the floor.

Forte led Oklahoma State with 18

Freshman forward Sagaba Konate came off the bench to contribute a season-high 12 points after taking junior Elijah Macon's spot in the rotation. Macon was a late scratch after suffering a knee injury in the win against Northern Kentucky.

Brandon Watkins earned his second straight start and contributed nine points and five rebounds.

Three other players - Nathan Adrian, Esa Ahmad and Lamont West - added nine points each as West Virginia shot a sizzling 55 percent from the floor.

The Mountaineers were also fairly accurate from the free throw line, converting a better-than-usual 76.9 percent from the charity stripe.

Following a Leyton Hammonds basket that reduced West Virginia's lead to 10-7, the Miles took control of the game with three straight layups to make it 16-7. Jevon Carter was fouled by Evans attempting a 3, and his three free throws expanded West Virginia's lead to 12, 19-7.

The margin mushroomed to 16 on a Konate stuff with 2:14 remaining before the Mountaineers settled for a 13-point advantage at the break.

On three occasions, Oklahoma State reduced its deficit to eight but each time West Virginia had answers.

The big response came following two Evans free throws when West Virginia scored seven straight points to push the margin back to 15. Another 3 from West with 12:03 remaining got the margin to 18, 61-43, which is about where it remained until Miles' driving layup with 4:21 left in the game made it 82-61. West Virginia.

Some late 3s from Forte kept the margin under 20.

Notebook

- The Mountaineers have now won five straight against the Cowboys dating back to the 2014-15 season.
- WVU has won its last four Big 12 openers, all on the road.

Game #14

Texas Tech 77, No. 7/7 West Virginia 76 OT

Jan. 3, 2017 • United Supermarkets Arena

Lubbock. Texas

				Total	3-Ptr		Re	boun	ds							
22	Player			FG-FGA	FG-FGA	FT-FTA	Off	Def	Tot	PF	TP	Α	то	Blk	Stl	Min
11	Adrian, Nathan		f	3-8	1-4	3-4	3	3	6	3	10	3	1	0	1	40
20	Watkins, Brandon		f	4-4	0-0	0-0	1	2	3	3	8	0	2	0	0	15
23	Ahmad, Esa		f	5-7	1-1	2-5	3	3	6	4	13	1	1	1	2	30
02	Carter, Jevon		g	4-12	0-5	3-4	2	2	4	3	11	6	1	0	4	40
04	Miles Jr., Daxter		g	2-5	0-2	0-2	1	2	3	4	4	1	1	0	1	31
00	Myers, Teyvon			2-8	1-2	0-0	0	0	0	0	5	3	0	0	1	14
12	Phillip, Tarik			2-5	2-3	3-6	0	1	- 1	4	9	0	3	2	0	24
15	West, Lamont			3-6	2-4	2-2	1	2	3	2	10	0	1	0	0	16
45	Macon, Elijah			0-0	0-0	0-0	0	1	1	1	0	1	3	0	0	4
50	Konate, Sagaba			3-4	0-0	0-1	1	3	4	2	6	0	0	0	0	11
	Team						0	1	1				1			
	Totals			28-59	7-21	13-24	12	20	32	26	76	15	14	3	9	225
	FG % 1st Half: 16-34	47.1%	2r	d half: 11	-21 52.		1-4		25.0	6	Game:	28-	59	47.5%	. 1	Deadball
	FG % 1st Half: 3-13	23.1%			-6 50.		1-2		50.0%		Game:	7-2		33.3%		ebounds
	FT % 1st Half: 2-4	50.0%	2r	d half: 5	i-8 62.	5% OT:	6-1	2	50.0%	6	Game:	13-	24	54.2%		10

					I otal	3-Ptr		. Ke	DOUL	as							
22	Player				FG-FGA	FG-FGA	FT-FTA	Off	Def	Tot	PF	TP	Α	TO	Blk	Stl	Min
11	Smith, Zach	1		f	5-7	0-2	5-10	4	3	7	3	15	4	4	2	0	42
21	Livingston,	Anthon	у	f	5-11	2-5	0-0	0	2	2	4	12	1	1	0	0	36
02	Thomas, De	evon		g	2-6	0-0	1-2	0	3	3	1	5	3	1	1	0	40
05	Gray, Justin	n		g	4-4	0-0	1-2	0	1	1	5	9	0	1	0	0	18
12	Evans, Kee	nan		g	3-6	1-1	5-6	0	2	2	5	12	2	3	0	1	20
04	Millinghaus,	, Shade	lle		2-6	1-2	1-2	0	2	2	1	6	1	1	0	0	19
10	Stevenson,	Niem			3-8	2-2	5-6	2	6	8	1	13	4	0	1	0	27
15	Ross, Aaror	n			1-1	1-1	2-2	0	0	0	3	5	1	0	0	0	11
22	Brandsma,	Thoma	s		0-0	0-0	0-0	0	0	0	0	0	0	0	0	0	2
34	Temple, Ma	tthew			0-0	0-0	0-0	1	0	1	2	0	0	1	0	0	10
	Team							1	2	3				1			
	Totals				25-49	7-13	20-30	8	21	29	25	77	16	13	4	1	225
	G % 1st Half:	11-21	52.4%			1-22 50.		3-6		50.09		Game:			51.0%		Deadba
	G % 1st Half:	3-6	50.0%			2-5 40.		2-2		00.09		Game:	7-1		53.8%		Rebound
	FT % 1st Half:	9-12	75.0%	2r	nd half: 9	-16 56.	3% OT:	2-2	2 1	00.09	6	Game:	20-	30	66.7%		5

Score by periods	1st	2nd	OT	Total]	In	Off
West Virginia	37	30	9	76	Points	Paint	T/C
Texas Tech	34	33	10	77	WVU TTU	32 26	17 14
Last FG - WVU OT-00:33, TTU OT-00:0 Largest lead - WVU by 7 2nd-17:13, TTI WVU led for 17:58. TTU led for 19:51. G	J by 6 2			0.			ore tied ad char

Recap

Anthony Livingston's 3-point field goal with six seconds left lifted Texas Tech to a 77-76 overtime victory over seventh-ranked West Virginia at United Supermarkets Arena in Lubbock. Texas.

West Virginia (12-2, 1-1) had trouble stopping Tech's dribble penetration and was also victimized by fouls, the Mountaineers sending the Red Raiders to the free throw line 30 times where they made 20. Meanwhile, WVU didn't help itself when it got to the foul line, West

Virginia converting just 13 out of 24 for 54.2 percent.

West Virginia's full-court pressure defense turned Tech over just 13 times - one fewer than the Mountaineers' 14 for the game.

The Red Raiders shot 51 percent from the field, including 53.8 percent from 3-point distance.

There were 21 lead changes with the game's biggest lead being seven points - that by West Virginia with 17:13 to go when Daxter Miles Jr. converted a driving layup off a feed from Nathan Adrian. But Texas Tech erased that within a span of five minutes when the Mountaineers went ice cold from the floor.

Texas Tech's scoreless spell came near the end of regulation after Justin Gray's layup with 2:20 left put the Red Raiders ahead by five.

Lamont West's two free throws reduced Tech's lead to three, and then Adrian banged in a 3 with seven seconds left to tie the game at 67.

Shadell Millinghaus tried to win it for Tech in regulation but his 3 was off the mark just ahead of the horn.

In overtime, missed free throws by Tarik Phillip, Miles Jr., Esa Ahmad and Adrian - six in all - kept Tech in position to get the upset.

Two Jevon Carter free throws pushed West Virginia's lead to three. 70-67, but two at the other end by Aaron Ross and then a turnaround jumper by Smith gave the lead back to Texas Tech, 71-70.

Ahmad followed with his two misses at the line before Phillip was able to get two to go down with 2:15 left, putting WVU back ahead, 72-71.

Stevenson answered with a 3 - his second - to make it 74-72. Then, Adrian could only get one of two to go down from the line before Phillip followed a Devon Thomas miss with a 3 to put West Virginia ahead, 76-74, with 33 seconds remaining

The Red Raiders came down and worked to get into position for a late shot, with Livingston taking it off a feed from Stevenson.

Carter had a chance to win the game for West Virginia at the other end but he couldn't get his 3 to go down with one second left.

Notebook

It is the first regular season win for the Red Raiders over the Mountaineers since they joined the Big 12 in 2012. Tech's only victory against West Virginia since then came in the first round of the 2013 Big 12 tournament when WVU finished 13-19.

Game #15

No. 7/7 West Virginia 82. TCU 70 Jan. 7, 2017 • WVU Coliseum

Moraantown, W.Va.

			То	tal	3-Ptr		Ro	houn	de							
22	Player				EG-EGA			Def		PF	TP	А	то	Blk	Sti	Min
10	Brodziansky, Vlad	1			0-0	4-4	4	2	6	2	14	1	0	0	0	26
10	Miller, JD	f			0-0	0-0	0	1	1	0	0	0	1	0	0	20
00	Fisher, Javlen		1 2		2-2	0-0	1	3	4	1	8	4	6	0	1	31
26	Robinson, Alex	9	-		2-2	9-11	0	2	2	3	17	2	5	0	2	33
20 34	Williams, Kenrich				0-4	0-1	3	4	- 7	2	6	- 1	1	0	- 1	34
34 01	Bane, Desmond	S	3		0-4	2-3	0	4	4	2	8	1	0	0	0	22
02	Williams, Michael		2-		1-1	2-3	0	4	0	0	7	1	3	0	1	15
	Parrish, Brandon		3		0-1	0-0	1	3	4	0	6	3	0	0	0	18
11 32	Shepherd, Karviar		2-		0-0	0-0	0	0	4	2	4	1	2	0	0	13
	Washburn, Chris		0-		0-0	0-0	0	0	0	2	4	0	2	0	0	13
33	Team		0-	0	0-0	0-0	2	3	5	2	0	0	0	0	0	1
-	Totals		24-	52	5-14	17-21	11	22	33		70	14	18	0	5	200
3	FG % 1st Half: 1-6 1	16.7% 2 77.8% 2	nd half nd half nd half	1 4	-8 50.	0% Ga	me: 1 me: me:	5-14	3	6.2% 5.7% 1.0%						Deadb tebour 3
			To		3-Ptr			boun								
23	Player				3-Ptr FG-FGA	FT-FTA			ds Tot	PF	TP	A	то	Blk	Stl	Mir
	Player Adrian, Nathan	f	FG-F	GA		FT-FTA 2-3	Off 3	Def 6	Tot 9	2	4	5	1	0	2	
11		f	FG-F	GA 6	FG-FGA		Off	Def 6 0	Tot 9	2	4	5 1	1		2	34
11 20	Adrian, Nathan		FG-F	GA 6 5	FG-FGA 0-2	2-3	Off 3 1 2	Def 6 0 3	Tot 9 1 5	2 3 3	4 8 16	5 1 2	1 0 2	0 2 0	2 1 2	34 18
11 20 23	Adrian, Nathan Watkins, Brandon	f	FG-F	GA 6 5	FG-FGA 0-2 0-0	2-3 0-1	Off 3	Def 6 0 3 2	Tot 9 1 5 2	2 3 3 2	4	5 1 2 5	1	0	2	34 18 29
11	Adrian, Nathan Watkins, Brandon Ahmad, Esa	f	FG-F 1- 4- 7- 5-	GA 6 5 11 12	FG-FGA 0-2 0-0 0-0	2-3 0-1 2-2	Off 3 1 2	Def 6 0 3 2 2	Tot 9 1 5 2 7	2 3 3 2 1	4 8 16 13 22	5 1 2 5 2	1 0 2 2 0	0 2 0 0 0	2 1 2 0	34 18 29 29 28
11 20 23 02 04	Adrian, Nathan Watkins, Brandon Ahmad, Esa Carter, Jevon	f	FG-F 1- 4- 7- 5-	6 5 11 12 19	FG-FGA 0-2 0-0 0-0 3-7	2-3 0-1 2-2 0-0	Off 3 1 2 0	Def 6 0 3 2	Tot 9 1 5 2	2 3 3 2	4 8 16 13	5 1 2 5	1 0 2 2	0 2 0	2 1 2 0 1	34 18 29 29 28
11 20 23 02 04	Adrian, Nathan Watkins, Brandon Ahmad, Esa Carter, Jevon Miles Jr., Daxter	f	FG-F 1- 4- 7- 5- 9-	GA 6 5 11 12 19 2	FG-FGA 0-2 0-0 0-0 3-7 3-8	2-3 0-1 2-2 0-0 1-2	Off 3 1 2 0 5	Def 6 0 3 2 2	Tot 9 1 5 2 7	2 3 3 2 1	4 8 16 13 22	5 1 2 5 2	1 0 2 2 0	0 2 0 0 0	2 1 2 0	34 18 29 29 28 8
11 20 23 02 04 00	Adrian, Nathan Watkins, Brandon Ahmad, Esa Carter, Jevon Miles Jr., Daxter Myers, Teyvon	f	FG-F 1- 4- 7- 5- 9- 0-	GA 5 11 12 19 2 6	FG-FGA 0-2 0-0 0-0 3-7 3-8 0-0	2-3 0-1 2-2 0-0 1-2 0-0	Off 3 1 2 0 5 1	Def 6 0 3 2 2 2 1	Tot 9 1 5 2 7 2	2 3 2 1 1	4 16 13 22 0	5 1 2 5 2 1	1 0 2 2 0 1	0 2 0 0 0 0	2 1 2 0 1	34 18 29 29 28 8 27
11 20 23 02 04 00 12 15	Adrian, Nathan Watkins, Brandon Ahmad, Esa Carter, Jevon Miles Jr., Daxter Myers, Teyvon Phillip, Tarik	f	FG-F 1- 4- 7- 5- 9- 0- 1-	6 5 11 12 19 2 6 4	FG-FGA 0-2 0-0 0-0 3-7 3-8 0-0 0-3	2-3 0-1 2-2 0-0 1-2 0-0 1-2	Off 3 1 2 0 5 1 0	Def 6 0 3 2 2 2 1 0	Tot 9 1 5 2 7 2 0	2 3 2 1 1 2	4 8 16 13 22 0 3	5 1 2 5 2 1 6	1 0 2 2 0 1	0 2 0 0 0 0 0	2 1 2 0 1 0 2	Mir 34 18 29 29 28 28 28 27 5 7
11 20 23 02 04 00 12 15 45	Adrian, Nathan Watkins, Brandon Ahmad, Esa Carter, Jevon Miles Jr., Daxter Myers, Teyvon Phillip, Tarik West, Lamont	f	FG-F 1- 4- 7- 5- 9- 0- 1- 1-	GA 6 5 11 12 19 2 6 4 0	FG-FGA 0-2 0-0 0-0 3-7 3-8 0-0 0-3 1-3	2-3 0-1 2-2 0-0 1-2 0-0 1-2 0-0	Off 3 1 2 0 5 1 0 1 0	Def 6 0 3 2 2 1 0 0	Tot 9 1 5 2 7 2 0 1	2 3 2 1 1 2 2 2	4 8 16 13 22 0 3 3	5 1 2 5 2 1 6 0	1 0 2 2 0 1 0 1	0 2 0 0 0 0 0 0 0	2 1 2 0 1 0 2 0	34 18 29 28 28 28 28 27 5
11 20 23 02 04 00 12 15 45	Adrian, Nathan Watkins, Brandon Ahmad, Esa Carter, Jevon Miles Jr., Daxter Myers, Teyvon Phillip, Tarik West, Lamont Macon, Elijah	f	FG-F 1- 4- 7- 5- 9- 0- 1- 1- 0-	GA 6 5 11 12 19 2 6 4 0	FG-FGA 0-2 0-0 0-0 3-7 3-8 0-0 0-3 1-3 0-0	2-3 0-1 2-2 0-0 1-2 0-0 1-2 0-0 0-0 0-0	Off 3 1 2 0 5 1 0 1 0 1 0	Def 6 0 3 2 2 2 1 0 0 0 0	Tot 9 1 5 2 7 2 0 1 0	2 3 2 1 1 2 2 2 2	4 8 16 13 22 0 3 3 3 0	5 1 2 5 2 1 6 0 0	1 0 2 2 0 1 0 1 1	0 2 0 0 0 0 0 0 0 0	2 1 2 0 1 0 2 0 0	34 18 29 28 28 27 5 7
11 20 23 02 04 00 12 15 45	Adrian, Nathan Watkins, Brandon Ahmad, Esa Carter, Jevon Miles Jr., Daxter Myers, Teyvon Phillip, Tarik West, Lamont Macon, Elijah Konate, Sagaba	f	FG-F 1- 4- 7- 5- 9- 0- 1- 1- 0-	GA 6 5 11 12 19 2 6 4 0 7	FG-FGA 0-2 0-0 0-0 3-7 3-8 0-0 0-3 1-3 0-0	2-3 0-1 2-2 0-0 1-2 0-0 1-2 0-0 0-0 0-0	Off 3 1 2 0 5 1 0 1 0 1 0 6	Def 6 0 3 2 2 1 0 0 0 2 2	Tot 9 1 5 2 7 2 0 1 0 8	2 3 2 1 1 2 2 2 2	4 8 16 13 22 0 3 3 3 0	5 1 2 5 2 1 6 0 0	1 0 2 2 0 1 0 1 1	0 2 0 0 0 0 0 0 0 0	2 1 2 0 1 0 2 0 0	3- 11 25 21 21 21 21 21 21 21 21 21 21 21 21 21
11 20 23 02 04 00 12 15 45 50 3 0ffie Tec	Adrian, Nathan Watkins, Brandon Ahmad, Esa Carter, Jevon Miles Jr., Daxter Myers, Teyvon Phillip, Tarik West, Lamont Macon, Elijah Konate, Sagaba Team Totals F6 % 1st Half: 15-34 d F6 % 1st Half: 3-10	44.1% 2 30.0% 2 56.7% 2	FG-F 1- 4- 7 5- 9- 0- 1- 1- 1- 0- 5- 5- 1- 1- 0- 5- 5- 1- 1- 1- 0- 1- 1- 1- 1- 1- 1- 1- 1- 1- 1- 1- 1- 1-	GA 6 5 11 12 19 2 6 4 0 7 7 72 72 72 18 5 19 72	FG-FGA 0-2 0-0 0-0 3-7 3-8 0-0 0-3 1-3 0-0 0-3 1-3 0-0 0-0 7-23 *38 47. -13 30. +5 60.	2-3 0-1 2-2 0-0 1-2 0-0 1-2 0-0 1-2 0-0 0-0 3-4 9-14 4% Ga 8% Ga	Off 3 1 2 0 5 1 0 5 1 0 1 0 6 1 20 me: me:	Def 6 0 3 2 2 2 1 0 0 0 2 2 18	Tot 9 1 5 2 7 2 7 2 0 1 0 8 3 3 8 3 8 3 8	2 3 2 1 1 2 2 2 0	4 16 13 22 0 3 3 0 13	5 1 2 5 2 1 6 0 0 1	1 0 2 2 0 1 0 1 1 1	0 2 0 0 0 0 0 0 0 3	2 1 2 0 1 0 2 0 0 0 0 8	34 18 29 28 28 28 28 28 28 28 28 28 28 28 28 28
20 23 02 04 00 12 15 45 50 3 Offic Tec Atte	Adrian Nathan Walkins, Brandon Ahmad, Esa Carter, Jevon Miles Ar, Daxter Myers, Teyvon Philip, Tank West, Lamont West, Lamont West, Lamont West, Lamont Macon, Eijah Konate, Sagaba Team Totals Fo's ta Hait: 15-34 Fo's ta Hait: 15-35 Fo's ta Hait:	44.1% 2 9.0% 2 30.0% 2 36.7% 2 lard, Marqu /est Virgini	FG-F 1- 4- 7 5 9 0- 1- 1- 0- 5- 33- nd halt nd halt nd halt s-None	GA 6 5 11 12 19 2 6 4 0 7 7 7 2 6 4 0 7 7 7 2 6 4 0 7 7 2	FG-FGA 0-2 0-0 0-0 3-7 3-8 0-0 0-3 1-3 1-3 0-0 0-0 0-0 7-23 *38 47 *5 60	2-3 0-1 2-2 0-0 1-2 0-0 1-2 0-0 1-2 0-0 0-0 3-4 9-14 4% Ga 8% Ga	Off 3 1 2 0 5 1 0 5 1 0 1 0 6 1 20 me: me:	Def 6 0 3 2 2 2 1 0 0 0 0 2 2 18 33-72 7-23	Tot 9 1 5 2 7 2 7 2 0 1 0 8 3 3 8 3 8 3 8	2 3 2 1 1 2 2 2 0 18 5.8% 0.4% 4.3%	4 8 16 13 22 0 3 3 0 13 82	5 1 2 5 2 1 6 0 0 1 23	1 0 2 2 0 1 0 1 1 1 1 9	0 2 0 0 0 0 0 0 0 3 5	2 1 2 0 1 0 2 0 0 0 0 8 8	34 18 29 28 8 27 5 7 15 200 Deadb
111 20 23 02 04 00 12 15 45 50 3 Offic Tec Atte	Adrian, Nathan Watkins, Brandon Ahmad, Esa Carter, Jevon Miles Jr., Daxter Myers, Teyvon Phillip, Tarik West, Lamont Macon, Elijah Konate, Sagaba <u>Team</u> Totals FG% ts tri-tiat. 5:00 FT% ts tri-tiat. 5:00 FT% ts Team. 5:00 FT% ts	44.1% 2 30.0% 2 56.7% 2	FG-F 1- 4- 7 5- 9- 0- 1- 1- 1- 0- 5- 5- 1- 1- 0- 5- 5- 1- 1- 1- 0- 1- 1- 1- 1- 1- 1- 1- 1- 1- 1- 1- 1- 1-	GA 6 5 11 12 19 2 6 4 0 7 7 72 7 72 7 72 7 72	FG-FGA 0-2 0-0 0-0 3-7 3-8 0-0 0-3 1-3 0-0 0-3 1-3 0-0 0-0 7-23 *38 47. -13 30. +5 60.	2-3 0-1 2-2 0-0 1-2 0-0 1-2 0-0 1-2 0-0 0-0 3-4 9-14 4% Ga 8% Ga	Off 3 1 2 0 5 1 0 5 1 0 1 0 6 1 20 me: me:	Def 6 0 3 2 2 2 1 0 0 0 0 2 2 18 33-72 7-23	Tot 9 1 5 2 7 2 7 2 0 1 0 8 3 8 38 4 4 30 6	2 3 2 1 1 2 2 2 0 18 5.8% 0.4%	4 16 13 22 0 3 3 0 13	5 1 2 5 2 1 6 0 0 1 23	1 0 2 2 0 1 0 1 1 1	0 2 0 0 0 0 0 0 3 5	2 1 2 0 1 0 2 0 0 0 0 8 8	34 18 29 28 28 29 28 29 29 20 20 20 20 200 200

West Virginia	39 43	82	WVU	44	28	19
Last FG - TCU OT-00:01, WVU OT-00:0 Largest lead - TCU None, WVU by 15 2r TCU led for 00:00. WVU led for 42:29. G	id-02:15.	for 02:22.			ore tied - i id change	2 times. sd - 0 times.

Recap

Daxter Miles Jr. scored 22 points and Jevon Carter banged in three critical 3s during a key stretch late in the second half to lead seventhranked West Virginia to an 82-70 victory over TCU inside the WVU Coliseum

In a battle of two 12-2 teams both looking to go 2-1 in Big 12 play. the game boiled down to the final 9:47 when West Virginia outscored the Horned Frogs 25-13.

TCU, which trailed by as many as 13 points in the first half, and then again by 11 with 13:12 remaining, used a 15-4 run to tie the game at 57 following a Desmond Bane layup with 9:47 to go.

But Miles answered with a layup and Sagaba Konate followed with a traditional three-point play when he was fouled by Vlad Brodziansky while scoring near the basket. Konate's free throw pushed West Virginia's advantage to 62-57.

Then three minutes later, Carter took control of the game with the Mountaineers leading by just four.

Following a missed jumper by TCU's Alex Robinson, Carter came down on the other end and drilled a 3 from the top of the key. The next time down the floor, following a basket by Bane, Carter drained another. This one put WVU ahead by eight, 71-63.

His third came with 2:52 left to put the Mountaineers ahead by nine, 74-65. Konate followed with another lay in and then a steal by Nathan Adrian led to Miles' 3 from the corner to make it a 15-point game with two minutes to go.

West Virginia (13-2, 2-1) used an 18-9 run over the remaining six minutes by holding the Horned Frogs to just three field goals during that stretch of time.

Overall, TCU committed 18 miscues leading to 28 West Virginia points - a deciding factor in the game.

Esa Ahmad added 16 points on seven of 11 shooting, while Carter and Konate contributed 13 points each. For Konate, who also grabbed eight rebounds coming off the bench, it was a season high in scoring for him.

Adrian, despite scoring just four points, was also a big contributor in the victory by grabbing a game-high nine rebounds, handing out five assists and making two steals. He played a team high 34 minutes.

Robinson led TCU with 17 points on three of nine shooting. Brodziansky added 14 on five-of-six shooting.

Overall, the Horned Frogs made 46.2 percent from the floor and were 17-of-21 from the free throw line - attempting seven more free throws and making eight more than the Mountaineers (nine of 14). An announced crowd of 12.568 watched the game.

Notebook

WVU improved to 10-0 all-time against TCU, including a 5-0 record against the Horned Frogs in Morgantown.





🕐 @WVUHoops #HailWV

@WVUHoops

Game #16

No. 10/9 West Virginia 89, No. 1/1 Baylor 68 Jan. 10, 2017 • WVU Coliseum

Morgantown, W.Va.

				Total	3-Ptr		Re	boun	ds							
==	Player			FG-FGA	FG-FGA	FT-FTA	Off	Def	Tot	PF	TP	Α	то	Blk	Sti	Min
00	Lual-Acuil Jr., Jo		f	4-5	0-0	2-5	4	8	12	1	10	0	4	0	0	28
05	Motley, Johnathan		f	3-10	0-0	2-4	3	2	5	3	8	2	3	3	0	26
20	Lecomte, Manu		g	2-6	1-4	2-2	0	- 4	- 4	3	7	2	5	1	1	29
24	Wainright, Ishmail		9	3-5	0-2	0-1	2	3	5	4	6	3	6	0	2	27
25	Freeman, Al		9	3-9	1-4	3-3	0	0	0	2	10	1	2	0	0	19
01	Mitchell, Wendell			3-7	1-3	0-0	0	1	1	2	7	1	3	0	1	18
03	Lindsey, Jake			2-5	0-0	0-0	1	1	2	3	- 4	3	3	0	2	27
21	Omot, Nuni			1-3	1-1	0-0	0	0	0	0	3	0	0	0	0	10
22	McClure, King			0-1	0-0	1-2	0	0	0	1	1	0	0	0	0	2
30	Davis, Jonathan			1-1	0-0	0-0	1	0	1	0	2	0	0	0	0	1
31	Maston, Terry			3-4	0-0	4-6	2	1	3	2	10	0	3	0	0	13
	Team						- 4	- 4	8							
	Totals			25-56	4-14	14-23	17	24	41	21	68	12	29	- 4	6	200
	FG % 1st Half: 12-24	50.0%	20	d half: 1	3-32 40.	6% Ga	me:	25.58		4.6%						Deadbal
	FG % 1st Half: 2-7	28.6%			2-7 28		me:	4-14		8.6%						tebound
	FT % 1st Half: 6-11	54.5%	20	d half: 8	-12 66.	7% Ga	me:	14-23	6	0.9%						4,2
We	st Virginia 89 • 14-	2/3-1														
				Total	3-Ptr		Re	boun	ds							
**	Player			EG-EGA	FG-FGA	FT-FTA	Off	Def	Tot	PF	TP	A	то	Blk	Sti	Min
11	Adrian, Nathan		f	7-10	2-4	6-9	1	5	6	3	22	2	3	0	3	30
20	Watkins, Brandon		f	5-6	0-0	1-2	2	2	4	4	11	0	0	0	0	12
20	Ahmad, Esa		f	4-10	0-0	0-0	2	1	3	2	8	1	1	2	3	29
23	Carter, Jevon			6-13	3-7	2-4	2	2	3	2	17	7	2	0	5	33
02	Miles Jr., Daxter		9	2-7	1-3	0-0	1	2	3	3	5	3	2	0	1	19
00	Myers, Tevvon		9	2-4	1-2	1-3	0	0	0	1	6	2	1	0	0	10
03	Bolden, James			1-1	1-1	0-0	0	0	0	1	3	0	0	0	0	2
12	Phillip, Tarik			3-8	1-2	4-4	1	1	2	1	11	2	2	2	2	22
13	Long, James			0-0	0-0	0-0	0	0	0	0	0	0	0	0	0	1
13	Harler, Chase			0-0	0-0	0-0	0	0	0	0	0	0	0	0	0	1
15	West, Lamont			0-0	0-0	0-0	0	0	0	0	0	1	1	0	0	9
21	Routt, Logan			0-2	0-0	0-0	0	0	0	0	0	0	0	0	0	1
25	Bender, Maciei			0-0	0-0	0-0	0	0	0	0	0	0	1	0	0	4
45	Macon, Elijah			3-5	0-0	0-0	1	3	4	1	6	1	0	0	0	16
50	Konate, Sagaba			0-2	0-0	0-0	0	2	2	2	0	1	1	2	1	11
	Team			02			5	2	7	~	Ŭ			-		
-	Totals			33-69	9-20	14-23	14	18	32	20	89	20	12	6	15	200
											001	20		0		
	FG % 1st Half: 15-36	41.7%			8-33 54.		me:			7.8%						Deadbal
3	FG % 1st Half: 4-11	36.4%			5-9 55.		me:	9-20		5.0%						tebound 5.1
	FT % 1st Half: 5-11	45.5%	20	id half: 9	-12 75.	076 Ga	ne:	14-23	6	0.9%						9,1
Offic	als: Doug Sirmons, Kel	lv Self Ke	ith K	imble												
	nical fouls: Baylor-None				Daxter: Kn	nate.										
	aba.					,										
Atte	ndance: 14632															
-	re by periods		1st	2nd 1	otal					In	0		2nd		194	
																0
Bay			32 39	36	68 89			Poin BU	ts	Paint 38	T/	0 0	2nd Chano 17	e Bri		Bench 27

L	ast FG - BU 2nd-00:08, WVU 2nd-00:22.
L	argest lead - BU None, WVU by 26 2nd-05:43.
F	BU led for 00:00. WVU led for 39:09. Game was tied for 00:51.

Recap

Baylor, which reached No. 1 in both major polls a day earlier for the first time in school history, ran into "Press" Virginia in Morgantown and the 10th-ranked Mountaineers ran away with a surprisingly easy 89-68 victory over the Bears.

It was the second consecutive year West Virginia has knocked off No. 1 at home in January. In 2015-16, it was top-ranked Kansas which succumbed to the Mountaineers, 74-63.

Nathan Adrian scored a career-high 22 points, grabbed six rebounds, made three steals and handed out two assists in a terrific allaround performance. The Morgantown High graduate made seven-of-10 from the field, knocked down a pair of 3s and also hit six-of-nine from the free throw line in one of the best all-around efforts.

Carter, too, stepped up and played wonderfully by scoring 17, handing out seven assists and producing a game-high five steals. Carter hounded Baylor's guards the entire night and was a major reason why the Bears turned the ball over a staggering 29 times.

Eight of the 11 players who got into the game for Baylor had multiple turnovers, including six by forward Ishmail Wainright.

West Virginia (14-2, 3-1) led Baylor (15-1, 3-1) throughout, and the Mountaineers had plenty of chances to extend their lead in the first half, but the Bears stuck around by beating West Virginia on the glass. The rebounding disparity was 12 in the Baylor's favor, and that minimized to some extent the 16 turnovers they committed in the first 20 minutes of play.

The Mountaineers began the game strong and took an early 11-point lead before Baylor began chipping away, gradually reducing its deficit to four with 2:31 remaining.

In the second half, Baylor scored first on a Wainright layup but Watkins answered with a jumper. Another Watkins jumper pushed the lead to nine and soon it was 13 on a quick 7-0 spurt, capped by a pair of Esa Ahmad layups.

A Watkins dunk made it 57-43, and then a Tarik Phillip jumper with 9:36 remaining gave West Virginia a 15-point advantage. A Miles Jr. follow-up dunk pushed the margin to 21, but he was called for a technical foul for hanging on the rim, giving Baylor free throws at the other end.

West Virginia's biggest lead was 26 points, twice, before Huggins began emptying his bench.

A sellout crowd of 14,632 watched the game.

Notebook

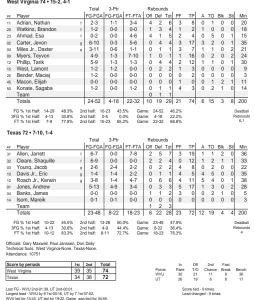
 The victory over Baylor is the fifth time in school history West Virginia has defeated No. 1. The other instances were against North Carolina (1957), Duke (1966), UNLV (1983) and Kansas (2016).

Game #17

No. 10/9 West Virginia 74, Texas 72 Jan. 14, 2017 • Erwin Center

Austin. Texas

West Virginia 74 • 15-2, 4-1



Recap

Teyvon Myers scored a career-high 16 points and Jevon Carter added 17 to lead 10th-ranked West Virginia to a 74-72 victory at the Erwin Center in Austin, Texas.

Texas, with leading scorer Tevin Mack, had a six-point lead with 10:40 remaining in the game when Andrew Jones made one of his four 3-point baskets.

Two Myers free throws, and a Tarik Phillip traditional three-point play sliced the Texas lead to one in a matter 35 seconds. Another Phillip basket after he stole the ball from Kerwin Roach Jr. gave West Virginia a 54-53 lead.

Another Jones 3 tied the game at 60 with 6:55 to go but that's when Carter took over. A Carter free throw and then a steal in the open court led to a short jumper and a three-point lead.

Two more Carter free throws, coming after a terrific Sagaba Konate block on Shaquille Cleare's turnaround jumper put West Virginia up by five, 65-60, with 3:52 left.

Another Carter jumper with 2:28 remaining answered Allen's jumper to make it 68-65. Carter scored again with 1:42 left after two Roach Jr. free throws.

A key play came with 43 seconds left when Nathan Adrian, battling a virus, managed to grab Phillip's missed 3 and was fouled by Allen. Adrian hit both free throws to put West Virginia ahead by four.

Two Carter free throws with 22 seconds left gave West Virginia enough room to hold on for a two-point road win.

After trailing for most of the first half, WVU used a 22-13 run over the remaining 7:09 of the half to take a five-point lead at halftime.

Phillip contributed 14, giving West Virginia 30 points from its two guards coming off the bench.

That made up for Daxter Miles Jr.'s struggles from the floor. The junior missed all six of his 3-point field goal tries and finished with seven.

Adrian finished with eight points and six rebounds, but spent a good portion of the first half on the bench with foul trouble.

Allen led everyone with 19 points on six of seven shooting. Jones finished with 17 before fouling out with 3:23 remaining.

Texas (7-10, 1-4) made eight 3s and shot 47.9 percent from the floor. The Longhorns committed 19 turnovers, but West Virginia was only able to score 21 points off those turnovers.

The Mountaineers were a frigid four of 18 from 3 against primarily a zone defense.

Notebook

 West Virginia won for the second time in five tries in Austin. The first victory came in 2013, an overtime victory in WVU's first season in the Big 12.

Game #18 Oklahoma 89, No. 7/8 West Virginia 87 OT Jan. 18, 2017 • WVU Coliseum

Morgantown, W.Va.

Ok	lahoma 89 • 8-9/2-4														
			Total	3-Ptr		Re	boun	ds							
22	Player		FG-FGA	FG-FGA	FT-FTA	Off	Def	Tot	PF	TP	Α	то	Blk	Stl	Min
12	Lattin, Khadeem	f	4-5	0-0	0-0	2	2	4	5	8	0	0	4	0	26
21	Buford, Dante	f	1-2	0-1	1-2	0	1	1	2	3	0	1	0	0	9
01	Odomes, Rashard	g	4-10	0-0	5-5	2	2	4	1	13	2	0	1	0	34
10	Woodard, Jordan	g	8-17	1-5	3-5	1	3	4	2	20	5	5	0	4	39
20	McGusty, Kameron	g	7-16	3-6	0-0	0	5	5	3	17	1	1	0	0	39
00	Strong-Moore, Darrion		0-2	0-2	0-0	0	1	1	0	0	0	1	0	0	5
03	James, Christian		1-4	0-2	0-0	0	3	3	2	2	2	1	0	0	17
04	McNeace, Jamuni		6-6	0-0	2-4	3	2	5	3	14	0	0	0	1	19
05	Freeman, Matt		0-0	0-0	0-0	0	1	1	1	0	0	0	0	1	5
11	Doolittle, Kristian		4-9	0-0	4-5	3	4	7	4	12	1	3	0	1	32
	Team					3	3	6							
	Totals		35-71	4-16	15-21	14	27	41	23	89	11	12	5	7	225
	FG % 1st Half: 16-33 48.5%	2r	d half: 14	-31 45.3	2% OT:	5-7		71.49	6	Game:	35-	71	49.3%	1	Deadball
3	FG % 1st Half: 2-7 28.6%			2-8 25.		0-1		0.09		Game:	4-1		25.0%		tebounds
	FT % 1st Half: 3-4 75.0%	2r	id half: 10	0-15 66.	7% OT:	2-2	1	00.09	6	Game:	15-	21	71.4%		2,1
We	est Virginia 87 • 15-3/4-2														

			Total	3-Ptr		De	houn	-							
22	Player		FG-FGA	FG-FGA	FT-FTA	Off	Def	Tot	PF	TP	A	TO	Blk	Stl	Min
11	Adrian, Nathan	f	5-10	3-6	1-2	3	4	7	1	14	2	3	2	0	38
20	Watkins, Brandon	f	2-6	0-0	1-2	2	4	6	1	5	2	0	1	0	21
23	Ahmad, Esa	f	3-6	0-1	0-2	1	1	2	3	6	3	3	1	0	26
02	Carter, Jevon	g	9-18	2-9	3-5	3	8	11	4	23	6	4	0	2	36
04	Miles Jr., Daxter	g	2-4	1-3	3-4	1	1	2	2	8	2	1	0	1	23
00	Myers, Teyvon		2-5	0-0	1-2	1	0	1	1	5	2	0	0	0	14
12	Phillip, Tarik		2-8	1-3	4-6	3	4	7	1	9	0	2	1	1	23
15	West, Lamont		0-3	0-2	2-2	1	1	2	3	2	0	0	1	1	15
25	Bender, Maciej		1-3	0-1	0-0	0	0	0	0	2	0	0	1	1	5
45	Macon, Elijah		5-7	0-0	3-4	2	2	4	2	13	0	0	1	0	19
50	Konate, Sagaba		0-1	0-0	0-0	0	0	0	3	0	0	0	1	0	5
	Team					1	1	2							
	Totals		31-71	7-25	18-29	18	26	44	21	87	17	13	9	6	225

FG % 1st Half: 3FG % 1st Half: FT % 1st Half:	5-18	27.8%	2nd half:	2-5	40.0%	OT:	0-2		Game:	7-25	28.0%	Deadball Rebounds 5
---	------	-------	-----------	-----	-------	-----	-----	--	-------	------	-------	---------------------------

Officials: Tom Eades, Mike Roberts, Roger Ayers Technical fouls: Oklahoma-None. West Virginia-None. Attendance: 11895 Lattin (OU) fouled out with 2:58 remaining in overtime.

core by periods	1st	2nd	OT	Total		In	Off	2nd	Fast
Oklahoma	37	40	12	89	Points	Paint	T/O	Chance	Break
Nest Virginia	34	43	10	87	OU	48 36	15 15	20 23	8

Recap

Jordan Woodard's driving layup with 2.5 seconds left in overtime gave Oklahoma an 89-87 come-from behind victory over seventh-ranked West Virginia at the WVU Coliseum.

Woodard, who led the Sooners with 20 points, missed a free throw with three seconds left that could have won it in regulation. But he sure made up for it in overtime.

With nine minutes remaining it looked like WVU was well on its way to a double digit victory when Jevon Carter's driving layup gave it a 66-51 lead.

But then Oklahoma scored nine straight before Carter's basket ended the dry spell with seven minutes to go. A Woodard traditional three-point play a minute later got the OU deficit to three, and eventually Rashard Odomes tied it at 69 with 4:25 left.

But West Virginia rebuilt it to four twice, 73-69 and 75-71, before Woodard took over the game by going right at and then past the Mountaineer defense. His driving basket with 2:10 to go pulled the Sooners to within two, and he tied it with 45 seconds remaining on another dribble-drive to the hoop.

Carter answered at the other end with 21 seconds left to give WVU a 77-75 lead, but once more, Oklahoma got the ball into Woodard's hands and he got close enough to the rim to get his short baseline jumper to go down. He was fouled by Esa Ahmad while doing so.

Woodard's free throw to win the game bounced off the rim and Adrian's desperation heave sailed out of bounds at the end regulation after Huggins had called timeout to draw up a play in case Woodard made his foul shot.

In overtime, West Virginia got the lead to four, 85-81, but couldn't hold onto it at the free throw line and also couldn't stop Woodard whenever had the ball.

West Virginia simply couldn't convert free throws at crunch time, missing five of seven at one point and finished the overtime period just four out of nine. Overall, West Virginia missed 11 out of 29 for 62.1 percent.

With 2:02 left, Daxter Miles Jr. missed one of two; with 1:14 on the clock and West Virginia leading 86-85, Ahmad missed both attempts and then trailing 87-86, Carter rimmed out the first of two. His second one tied the game eight seconds left, but Woodard easily got to the basket to score the game's deciding bucket.

Oklahoma had little difficulty handling West Virginia's pressure, OU turning the ball over just 12 times \cdot one less than WVU's 13.

Notebook

The loss spoiled an outstanding offensive night for Carter, who led West Virginia with a season-high 23 points. Adrian contributed 14 and Elijah Macon came off the bench to score a season-high 13.

(Y) @WVUHoops #HailWV



🔞 @WVUHoops

Game #19

Kansas State 79, No. 7/8 West Virginia 75 Jan. 21, 2017 • Bramlage Coliseum

Manhattan. Kansas

				Total	3-Ptr		Re	boun	ds							
10	Player			FG-FGA	FG-FGA	FT-FTA	Off	Def	Tot	PF	TP	Α	то	Blk	Stl	Min
11	Adrian, Nathan		f	3-6	1-4	2-2	1	4	5	4	9	3	4	0	2	29
20	Watkins, Brandon		f	0-2	0-0	0-0	0	0	0	5	0	0	2	0	0	11
23	Ahmad, Esa		f	1-6	0-0	1-1	1	1	2	3	3	2	2	1	0	21
02	Carter, Jevon		g	3-12	2-7	6-8	2	8	10	4	14	1	2	0	5	35
04	Miles Jr., Daxter		g	4-8	1-4	2-2	3	3	6	1	11	2	1	0	0	30
00	Myers, Teyvon			1-2	0-0	2-2	0	1	1	0	4	1	4	0	0	S
03	Bolden, James			0-0	0-0	0-0	0	0	0	1	0	0	0	0	0	1
12	Phillip, Tarik			7-11	3-4	3-4	2	1	3	3	20	1	2	0	0	24
15	West, Lamont			2-3	1-2	3-3	1	0	1	0	8	1	0	0	0	12
45	Macon, Elijah			0-1	0-0	2-2	2	1	3	5	2	0	2	1	0	g
50	Konate, Sagaba			2-4	0-0	0-0	1	3	4	4	4	0	4	0	0	19
-	Team Totals			23-55	8-21	21-24	14	23	37	30	75	11	23	2	7	200
3	FG % 1st Half: 12-26 FG % 1st Half: 5-10	46.2% 50.0%	21	id half: 11 id half: 3- id half: 12	11 27.	3% Gar	me: me: me:	8-21	3	1.8% 8.1% 7.5%						Deadba tebouri 1.2
	FT % 1st Half: 9-10	90.0% 4 (4-3)	21	iu naii. 12	. 14 00.				-							1,2
			21	Total	3-Ptr		Re	boun								1,2
Kai	nsas State 79 • 15-4 Player		21	Total FG-FGA	3-Ptr FG-FGA	FT-FTA	Re Off	Def	Tot		TP	A	TO	Blk	Stl	Min
Kai	nsas State 79 • 15-4 Player Johnson, D.J.		f	Total FG-FGA 5-7	3-Ptr FG-FGA 0+0	4-10	Re Off 4	Def 4	Tot 8	4	14	1	0	0	2	Min 31
Kai	Player Johnson, D.J. Wade, Dean			Total FG-FGA 5-7 5-10	3-Ptr FG-FGA 0-0 2-5	4-10 1-1	Re Off 4 2	Def 4 3	Tot 8 5	4 0	14 13	1	0	0	2	Min 31 36
Kai 04 32 03	Player Johnson, D.J. Wade, Dean Stokes, Kamau		f	Total FG-FGA 5-7 5-10 4-12	3-Ptr FG-FGA 0-0 2-5 1-4	4-10 1-1 6-8	Re Off 4 2 0	Def 4 3 2	Tot 8 5 2	4 0 3	14 13 15	1 3 3	0 0 3	000000000000000000000000000000000000000	2 2 3	Min 31 36 36
Kai 104 32 03 05	Player Johnson, D.J. Wade, Dean Stokes, Kamau Brown, Barry		f	Total FG-FGA 5-7 5-10 4-12 5-10	3-Ptr FG-FGA 0-0 2-5 1-4 2-3	4-10 1-1 6-8 3-4	Re Off 4 2 0	Def 4 3 2 2	Tot 8 5 2 2	4 0 3 3	14 13 15 15	1 3 3 2	0 0 3 1	0 0 0	2 2 3 2	Min 31 36 36
Kai 104 32 03 05	Player Johnson, D.J. Wade, Dean Stokes, Kamau Brown, Barry Iwundu, Wesley		f f g	Total FG-FGA 5-7 5-10 4-12 5-10 6-11	3-Ptr FG-FGA 0-0 2-5 1-4 2-3 0-2	4-10 1-1 6-8 3-4 1-4	Re Off 4 2 0 0 2	Def 4 3 2 2 7	Tot 8 5 2 2 9	4 0 3 3 3	14 13 15 15 13	1 3 3 2 3	0 0 3 1 5	0 0 0 0	2 2 3 2 0	Min 31 36 29 36
Kai 104 103 105 105 101	Player Johnson, D.J. Wade, Dean Stokes, Kamau Brown, Barry Iwundu, Wesley Ervin II, Carlbe		f f g g	Total FG-FGA 5-7 5-10 4-12 5-10 6-11 2-4	3-Ptr FG-FGA 0-0 2-5 1-4 2-3 0-2 1-2	4-10 1-1 6-8 3-4 1-4 2-2	Re Off 4 2 0 0 2 3	Def 4 3 2 2 7 0	Tot 8 5 2 2 9 3	4 0 3 3 3 1	14 13 15 15 13 7	1 3 2 3 1	0 0 3 1 5 1	0 0 0 0 0	2 2 3 2 0 0	Min 31 36 36 29 36 14
Kai 04 32 03 05 25 01 10	nsas State 79 • 15-4 Player Johnson, D.J. Wade, Dean Stokes, Kamau Brown, Barry Iwundu, Wesley Ervin II, Carlbe Maurice, Isaiah		f f g g	Total FG-FGA 5-7 5-10 4-12 5-10 6-11 2-4 1-1	3-Ptr FG-FGA 0-0 2-5 1-4 2-3 0-2 1-2 0-0	4-10 1-1 6-8 3-4 1-4 2-2 0-0	Re Off 4 2 0 2 3 1	Def 4 3 2 2 7 0 0	Tot 8 5 2 2 9 3 1	4 0 3 3 3 1 3	14 13 15 15 13 7 2	1 3 2 3 1 0	0 0 3 1 5 1	0 0 0 0 0 0	2 2 3 2 0 0 0	Min 31 36 36 29 36 14 7
Kai 14 14 132 105 125 10	Piayer Johnson, D.J. Wade, Dean Stokes, Kamau Brown, Barry Iwundu, Wesley Ervin II, Carlbe Maurice, Isaiah Sneed, Xavier		f f g g	Total FG-FGA 5-7 5-10 4-12 5-10 6-11 2-4	3-Ptr FG-FGA 0-0 2-5 1-4 2-3 0-2 1-2	4-10 1-1 6-8 3-4 1-4 2-2	Re Off 4 2 0 0 2 3 1 0	Def 4 3 2 2 7 0 0 0 0	Tot 8 5 2 9 3 1 0	4 0 3 3 3 1	14 13 15 15 13 7	1 3 2 3 1	0 3 1 5 1 1 2	0 0 0 0 0	2 2 3 2 0 0	Min 31 36 36 29 36 14
Kai 04 32 03 05 25 01 10	Player Johnson, D.J. Wade, Dean Stokes, Kamau Brown, Barry Iwundu, Wesley Ervin II, Carlbe Maurice, Isaiah Sneed, Xavier Team		f f g g	Total FG-FGA 5-7 5-10 4-12 5-10 6-11 2-4 1-1 0-1	3-Ptr FG-FGA 0-0 2-5 1-4 2-3 0-2 1-2 0-0 0-1	4-10 1-1 6-8 3-4 1-4 2-2 0-0 0-2	Re Off 4 2 0 0 2 3 1 0 0 0	Def 4 3 2 2 7 0 0 0 0 1	Tot 8 5 2 2 9 3 1 0	4 0 3 3 3 1 3 2	14 13 15 15 13 7 2 0	1 3 2 3 1 0 1	0 0 3 1 5 1 1 2 3	0 0 0 0 0 0 1	2 2 3 2 0 0 0 3	Min 31 36 36 29 36 14 7 11
Kai 04 32 03 05 25 01 10 20 01 31 Offic Tech	Piayer Johnson, D.J. Wade, Dean Stokes, Kamau Brown, Barry Iwundu, Wesley Ervin II, Carlbe Maurice, Isaiah Sneed, Xavier	4 (4-3) 4 (4-3) 46.7% 27.3% 41.7% Self, Ch	f f g g g g 2r 2r 2r 2r	Total FG-FGA 5-7 5-10 4-12 5-10 6-11 2-4 1-1 0-1 28-56 d half: 14 d half: 12 Moore	3-Ptr FG-FGA 0-0 2-5 1-4 2-3 0-2 1-2 0-0 0-1 -1-2 6-17 -26 53.1 -6 50.1 -19 63.2	4-10 1-1 6-8 3-4 1-4 2-2 0-0 0-2 17-31 3% Gar 3% Gar 2% Gar	Re Off 4 2 0 0 2 3 1 0 0 2 3 1 1 0 0 0 12 me:	Def 4 3 2 2 7 0 0 0 0 1 19 28-56 6-17	Tot 8 5 2 9 3 1 0 1 31 5 3	4 0 3 3 3 1 3 2	14 13 15 15 13 7 2	1 3 2 3 1 0	0 3 1 5 1 1 2	0 0 0 0 0 0	2 2 3 2 0 0 0 3 12	Min 31 36 36 29 36 14 7 11 200
Kai 04 32 03 05 25 01 10 20 01 10 20 01 31 05 10 20 01 10 20 01 10 20 01 10 20 01 10 20 01 10 20 01 10 20 01 10 20 01 10 20 01 10 20 01 10 20 01 10 20 01 10 20 01 10 20 01 10 20 01 10 20 01 10 20 01 10 10 10 10 10 10 10 10 1	nsas State 79 + 15-4 Player Johnson, D.J. Wada, Dean Stokes, Kamau Brown, Barry Brown, Barry	4 (4-3) 46.7% 27.3% 41.7% Self, Ch. a-None. I	f f g g g 2r 2r 2r 2r 2r ance Kansa	Total FG-FGA 5-7 5-10 4-12 5-10 6-11 2-4 1-1 0-1 28-56 id half: 14 id half: 12 Moore as State-Iw	3-Ptr FG-FGA 0-0 2-5 1-4 2-3 0-2 1-2 0-0 0-1 6-17 6-17 1-6 503 1-6 503 1-9 633 undu, Wes	4-10 1-1 6-8 3-4 1-4 2-2 0-0 0-2 17-31 3% Gar 3% Gar 2% Gar	Re Off 4 2 0 0 2 3 1 0 0 2 3 1 1 0 0 0 12 me: me:	Def 4 3 2 2 7 0 0 0 0 1 19 28-56 6-17	Tot 8 5 2 9 3 1 0 1 31 5 3	4 0 3 3 1 3 2 19 0.0% 5.3% 4.8%	14 13 15 15 13 7 2 0 79	1 3 2 3 1 0 1	0 0 3 1 5 1 1 2 3 16	0 0 0 0 0 0 1	2 2 3 2 0 0 0 3 12	Min 31 36 36 29 36 14 7 11 200
Kai 04 03 05 25 01 10 20 11 20 01 10 20 01 31 05 25 01 10 20 01 31 05 25 01 05 25 01 05 25 01 05 25 01 05 25 01 05 25 01 05 25 01 05 25 25 05 25 25 25 25 25 25 25 25 25 2	An	4 (4-3) 4 (4-3) 4 (4-3) 4 (4-3) 27.3% 4 (1.7% 27.3% 4 (1.7%) 27.3% 4 (1.7%) 27.3% 4 (1.7%) 27.3% 4 (1.7%) 27.3% 27	f f g g g g 2r 2r 2r 2r	Total FG-FGA 5-7 5-10 4-12 5-10 6-11 2-4 1-1 0-1 28-56 ad half: 14 dd half: 12 Moore as State-lw 2nd Tr	3-Ptr FG-FGA 0-0 2-5 1-4 2-3 0-2 1-2 0-0 0-1 -1-2 6-17 -26 53.1 -6 50.1 -19 63.2	4-10 1-1 6-8 3-4 1-4 2-2 0-0 0-2 17-31 3% Gar 3% Gar 2% Gar	Re Off 4 2 0 0 2 3 1 0 0 2 3 1 1 0 0 0 12 me: me:	Def 4 3 2 2 7 0 0 0 0 1 19 28-56 6-17	Tot 8 5 2 9 3 1 0 1 31 5 5	4 0 3 3 1 3 2 19 0.0% 5.3%	14 13 15 15 13 7 2 0	1 3 2 3 1 0 1 14	0 0 3 1 5 1 1 2 3	0 0 0 0 0 1 1	2 2 3 2 0 0 0 3 12 F	Min 31 36 36 29 36 14 7 11 200

WVU 2nd-00:08, KS 2nd-00:23. ad - WVU by 12 1st-05:34, KS by 11 2nd-09:47. for 13:59. KS led for 24:41. Game was tied for 01:14

Recap

All five Kansas State starters scored double figures and the Wildcats overcame a 12-point first half deficit to defeat seventh-ranked West Virginia 79-75 at Bramlage Coliseum in Manhattan, Kansas.

Sophomore point guard Jamau Stokes matched Barry Brown for team scoring honors with 15 points.

D.J. Johnson added 14 while Wesley Iwandu and Dean Wade contributed 13 apiece.

West Virginia, now 15-4, 4-3, was unable to hold on to a doubledigit lead for the second straight game; WVU led Oklahoma by 15 points in the second half before falling, 89-87, in overtime.

"We haven't had that edge and we need to get that edge back," West Virginia coach Bob Huggins said.

- The defense once again struggled to get stops in the second half and West Virginia also turned the ball over a season-high 23 times.
- Three different players had four turnovers and six had at least two bobbles

After missing its first six shots of the game, West Virginia made seven of its next nine and eventually took a 12-point lead, which it enjoyed on three different occasions in the first half, before K-State scored 10 straight over the remaining 1:13 to reduce the Mountaineers' lead to two at halftime, 38-36.

The Wildcats took control of the game midway through the second half when they led by 11. But West Virginia responded by scoring 12 of the next 13 points over a three-minute span to retake the lead on Tarik Phillip's traditional three-point play with 5:07 left.

The two teams exchanged points before layups by Wesley Iwundu, Jamau Stokes and Iwandu put the Wildcats ahead, 73-68, with 2:18 to go.

Brown managed to take the ball away from Jevon Carter and was fouled by Carter, which led to a free throw to give K-State a six-point margin with 1:49 remaining.

Nathan Adrian's 3 seven seconds later cut it to three, 74-71, but two Brown free throws and a layup gave Kansas State enough room to collect its 15th victory of the year.

Kansas State shot a sizzling 54 percent in the second half, had a 25-15 advantage in points off turnovers and outscored the Mountaineers, 40-28, in the paint.

Phillip came off the bench to lead West Virginia with 20 points. West Virginia shot 41.8 percent for the game, but converted just 44 percent of its field goal attempts inside the 3-point line.

Notebook

West Virginia had its five-game winning streak against the Wildcats snapped, including its two game winning streak at Bramlage Coliseum.

Game #20

No. 18/18 West Virginia 85, No. 2/1 Kansas 69 Jan. 24, 2017 • WVU Coliseum

Morgantown, W.Va.

				Total	3-Ptr		Rel	bound	ds							
az	Player			FG-FGA	FG-FGA	FT-FTA	Off	Def	Tot	PF	TP	Α	то	Blk	Sti	Mir
33	Lucas, Landen		с	1-2	0-0	0-2	5	5	10	4	2	0	1	0	0	24
00	Mason III, Frank		g	6-16	3-7	0-0	2	2	4	3	15	2	3	0	2	39
04	Graham, Devonte'		g	6-10	3-7	2-3	0	3	3	2	17	3	4	0	0	34
10	Mykhailiuk, Svi		g	2-9	2-8	0-0	1	3	4	2	6	7	1	0	0	34
11	Jackson, Josh		g	7-12	4-4	4-8	1	3	4	5	22	4	3	0	0	34
02	Vick, Lagerald			2-5	1-3	0-0	0	1	1	1	5	0	0	0	1	1
15	Bragg Jr., Carlton			1-4	0-0	0-0	0	1	1	4	2	0	1	1	0	11
22	Coleby, Dwight			0-0	0-0	0-0	0	0	0	0	0	0	0	0	0	1
44	Lightfoot, Mitch			0-1	0-0	0-2	1	0	1	1	0	0	0	1	0	8
	Team						3	1	4							
	Totals			25-59	13-29	6-15	13	19	32	22	69	16	13	2	3	200
	FG % 1st Half: 13-31	41.9%	20	d half 1:	7-28 421	9% (Ga	me: 2	25.50	4	2 4%						Deadba
	FG % 1st Half: 7-16	43.8%			-13 46.		me:			1.8%						ebour
	FT % 1st Half: 2-4	50.0%	2r	id half: 4	-11 36.	4% Ga	me:	6-15	- 4	0.0%						4
w																
***	st Virginia 85 • 16-	wj*3			3-Ptr											
				Total				bouni								
a#	Player				FG-FGA				Tot	PF	TP	A	TO	Blk	Sti	Mir
11	Adrian, Nathan		f	4-6	3-3	0-0	2	3	5	2	11	2	2	1	1	29
23	Ahmad, Esa		f	10-17	0-1	7-9	2	3	5	1	27	2	0	0	1	32
45	Macon, Elijah		f	2-2	0-0	3-4	2	3	5	4	7	1	2	1	0	11
02	Carter, Jevon		g	3-8	3-7	0-0	2	6	8	3	9	9	1	0	2	34
04	Miles Jr., Daxter		g	3-7	1-4	3-4	0	2	2	0	10	3	0	0	1	25
00	Myers, Teyvon			0-2	0-0	0-0	0	1	1	0	0	1	1	0	0	4
12	Phillip, Tarik			3-6	0-1	4-4	1	3	4	3	10	4	0	0	3	24
15	West, Lamont			1-4	1-4	0-0	0	1	1	1	3	0	0	0	1	9
20	Watkins, Brandon			0-3	0-0	0-0	2	1	3	1	0	0	1	0	0	10
25	Bender, Maciej			0-0	0-0	0-0	0	0	0	1	0	0	0	0	0	2
50	Konate, Sagaba			3-5	0+0	2-2	2	2	4	2	8	0	1	2	0	20
_	Team Totals			29-60	8-20	19-23	13	26	39	18	85	22	8	4	9	200
	TOTAIS			29-60	8-20	19-23	13	20	39	10	60	22	0	4	al	200
	FG % 1st Half: 13-30	43.3%			5-30 53.3			29-60		3.3%						Deadba
	FG % 1st Half: 4-10	40.0%			-10 40.0		me: me: '	8-20		2.6%					H	ebour 3
3									8	2.6%						3
3	FT % 1st Half: 8-9	88.9%	5 2r	id half: 1	1-14 /0.1	576 Gal										
3 Offic	ials: John Higgins, Mich	ael Step	hens,	Kipp Kissir		576 Gal										
3 Offic Tech	ials: John Higgins, Mich mical fouls: Kansas-Non	ael Step	hens,	Kipp Kissir		576 Gal										
3 Offic Tech Atter	ials: John Higgins, Michannical fouls: Kansas-Non Inical fouls: Kansas-Non Indance: 13694	ael Step ie. West	hens, Virgin	Kipp Kissir ia-None.	nger	576 Ga										
3 Offic Tech Atter	ials: John Higgins, Mich mical fouls: Kansas-Non	ael Step ie. West	hens, Virgin	Kipp Kissir ia-None.	nger	576 Gal										
3 Offic Tech Atter Jack	ials: John Higgins, Michannical fouls: Kansas-Non Inical fouls: Kansas-Non Indance: 13694	ael Step ie. West	hens, Virgin	Kipp Kissin ia-None. g in the ga	nger	576 Gal				In	0		2nd	Fa		
3 Offic Tech Atter Jack	ials: John Higgins, Mich Inical fouls: Kansas-Non Indance: 13694 Ison (KU) fouled out with Ire by periods	ael Step ie. West	nhens, t Virgin mainin 1st 35	Kipp Kissin ia-None. g in the ga 2nd T	nger ime.	576 Gal		Point	5	Paint	T/	Ö (Chano	e Bre	ak	Bench
3 Offic Tech Jack Sco Kan	ials: John Higgins, Mich Inical fouls: Kansas-Non Indance: 13694 Ison (KU) fouled out with Ire by periods	ael Step ie. West	ohens, t Virgin mainin 1st	Kipp Kissii ia-None. g in the ga 2nd T 34	nger ime. otal	576 Gal		Point KU WVU	\$			Ö (sak.	Bench 7 21

Recap

Esa Ahmad started the night off with an emphatic baseline tomahawk dunk and then continued to throw down dunks in leading the 18th-ranked Mountaineers to a resounding 85-69 victory over Kansas, ranked No. 1 in the Coaches' poll and No. 2 in the .AP poll.

From the outset, Ahmad and his teammates brought the crowd to their feet, particularly the final nine minutes of the game after Kansas briefly retook the lead, 59-58, on a Svi Mykhailiuk 3.

Ahmad came right back with that little curl play around the basket that was so successful all night, scoring once again against Jackson.

Following Ahmad's basket to put West Virginia back ahead, 60-59, Macon contributed one of two from the free throw line and then another freshman, West Virginia's Lamont West, banged in a big 3 from the corner to make it a five-point game with 7:56 remaining.

A Josh Jackson flying tomahawk reduced the lead to three, 64-61, with 7:11 to go before Ahmad answered once more with a pair of free throws.

Two more Macon free throws extended West Virginia's lead to seven, 68-61, and vet another Ahmad close one pushed the lead to nine

A Landen Lucus dunk - his only two points of the game - stopped the West Virginia spurt momentarily.

But Daxter Miles Jr., with the shot dock winding down to three, got a nifty shot from the baseline to go down, freshman Sagaba Konate followed with a thunderous dunk in transition and then Miles hit the dagger from the corner with 1:57 left.

That put WVU ahead by 12, and everyone in the building could sense the Kansas players waiving the white flag. Free throws by Tarik Phillip and Miles preceded a Jevon Carter 3 with 28 seconds remaining to give West Virginia its biggest lead of the game at 19, 85 66.

Nathan Adrian contributed 11 points, five rebounds, two assists. a block and a steal in 29 minutes of action, while Miles Jr. and Phillip added 10 each

Devonte' Graham, who burned West Virginia for 27 points in the 2016 Big 12 Championship game, scored 17 on six of 10 shooting.

Frank Mason III, averaging 20.1 points per game heading into the game, scored 15 but managed just six of 16 shooting.

Overall, Kansas shot 42.4 percent from the floor and just 40 percent from the free throw line (6 of 15).

Notebook

- WVU became the first team since Indiana in 2011-12 to beat No. 1 and No. 2 in the same season.
- WVU is the fourth team in AP history to beat an AP No. 1 and AP No. 2 by least 15 points each in a single season.
- It is also the first time Kansas has lost four consecutive games in the same arena since it joined the Big 12 in 1996.

Game #21 No. 18/18 West Virginia 81, Texas A&M 77

Jan. 28, 2017 • WVU Coliseum

Morgantown, W.Va. • SEC/Big 12 Challenge

Tex	xas A&M 77 • 11-9/3-5															
				Total	3-Ptr			boun								
22	Player				FG-FGA				Tot		TP	Α	TO	Blk	Stl	Min
44	Williams, Robert		f	3-12	0-1	2-3	4	6	10	2	8	2	0	2	0	32
10	Trocha-Morelos, Tonr	۱	с	1-7	1-4	0-0	1	4	5	5	3	1	1	1	2	19
34	Davis, Tyler		с	7-10	0-0	5-6	9	9	18	3	19	1	6	4	2	36
03	Gilder, Admon		g	7-16	4-9	6-8	0	2	2	4	24	6	6	0	2	40
12	Collins, Chris		g	0-2	0-1	0-1	0	1	1	0	0	4	5	0	0	23
00	Eubanks, Kobie			0-0	0-0	0-0	0	0	0	0	0	0	0	0	0	0+
05	Hampton, JC		_	8-9	5-6	0-0	0	1	1	3	21	1	1	0	0	27
33	Carlton, Chase			0-0	0-0	0-0	0	1	1	3	0	0	2	0	0	12
42	Miller, Tavario		_	1-1	0-0	0-0	1	1	2	0	2	0	2	0	0	11
	Team		_				0	1	1		_					
	Totals			27-57	10-21	13-18	15	26	41	20	77	15	23	7	6	200
3	FG % 1st Half: 3-9 33	1.4% 3.3% 0.0%	2n	d half: 15 d half: 7 d half: 11	12 58	3% Ga	me: me: me:	10-21	- 4	7.4% 7.6% 2.2%						Deadba teboun: 1
We	st Virginia 81 • 17-4/5	-3														
				Total	3-Ptr		Re	boun	ds							
::	Player			FG-FGA	FG-FGA	FT-FTA	Off	Def	Tot	PF	TP	Α	TO	Blk	Stl	Min
11	Adrian, Nathan		f	2-8	1-4	0-1	3	3	6	4	5	4	2	0	2	29
23	Ahmad, Esa		f	3-11	2-4	6-12	3	1	4	2	14	6	3	2	1	33
45	Macon, Elijah		f	2-4	0-0	0-2	0	4	4	1	4	2	1	0	0	14
02	Carter, Jevon		g	6-10	4-5	3-4	2	7	9	1	19	2	2	0	2	34
04	Miles Jr., Daxter		g	4-9	2-7	0-0	0	0	0	1	10	3	3	0	3	21
00	Myers, Teyvon			2-4	0-0	0-0	0	0	0	0	4	1	2	0	1	11
03	Bolden, James			1-1	1-1	0-0	0	0	0	0	3	0	0	0	0	1
12	Phillip, Tarik			3-7	0-2	2-3	1	0	1	1	8	1	0	0	1	20
15	West, Lamont			1-4	1-3	0-0	1	0	1	0	3	0	0	0	1	7
20	Watkins, Brandon			3-4	0-0	1-1	0	1	1	0	7	0	1	1	0	13
25	Bender, Maciej			0-1	0-0	0-0	1	0	1	0	0	0	0	0	0	2
50	Konate, Sagaba			2-2	0-0	0-0	3	1	4	3	4	0	0	1	0	15
	Team						3	2	5							
	Totals			29-65	11-26	12-23	17	19	36	13	81	19	14	4	11	200
	FG % 1st Half: 18-31 58	3.1%	2n	d half: 11	-34 32.	4% Ga	me: :	29-65	4	4.6%						Deadba
		3.6%		d half: 4			me:			2.3%					F	lebound
	FT % 1st Half: 2-6 33	3.3%	2n	d half: 10	-17 58.	8% Ga	me:	12-23	5	2.2%						4
Offic	als: Tom O'Neill, Bert Smith	. Bret S	Smit	h												
Tech	nnical fouls: Texas A&M-Nor				e.											
	ndance: 12836 :ha-Morelos (TAM) fouled ou	rt with O	:04	4 remainin	ig in the ga	me.										
Sco	re by periods	1:	at	2nd T	otal					In	0		2nd		ist	
	as A&M	2			77			Point		Paint	T/		Chano			Bench
	st Virginia	4	5	36 1	81			TAM		20 16	1		17		4	23 29
	FG - TAMU 2nd-00:14. WVU 2nd										core tie		-			2.0
Large	PG - 174MU 2nd-00:14, WVU 2n est lead - TAMU by 1 1st-16:37, U led for 01:09. WVU led for 36:	WVU by	/ 20	2nd-19:32.	02-05						ad cha			ies.		

Recap

The issues West Virginia had in recent losses against Oklahoma and Kansas State showed up once again against Texas A&M, but the 18th-ranked Mountaineers were able to overcome them to defeat the Aggies, 81-77, in the opening game of the SEC/Big 12 Challenge.

Poor decision making, defensive lapses and an inability to throw the basketball into the ocean from the free throw line in the second half almost caused a 13-point meltdown in the game's remaining 2:36, but Esa Ahmad finally managed to make two free throws with five seconds left and the Mountaineers leading by just two.

There were many moments when the 12.836 who showed to watch this one thought win No. 17 was in the bag:

* When the lead was 20 with 19:32 to go in the second half

* When Jevon Carter's 3 ended the team's long scoreless drought with 8:04 left to put the Mountaineers back up by 11

* When Carter hit another 3 with 2:36 remaining to make it a 13-point game

* When Ahmad got his free throw to go in with 1:09 left to once again get the lead to double digits

* And, finally, when Elijah Macon dunked the ball with 23 seconds left to make it a two-possession game.

But after Macon's breakaway dunk, Hampton's 3 nine seconds later reduced West Virginia's lead to 79-77 with 14 seconds left.

Ahmad was fouled by Tonny Morelos-Trocha with five seconds

showing on the clock and he was able to get both free throws to go in avoiding West Virginia's sixth and seventh misses from the line in the second half.

Overall, the Mountaineers hit 12 of their 23 free throw attempts, but missed seven after the break

WVU's poor free throw shooting almost canceled out the 23 turnovers it caused - most of those coming in the first half, including five from sophomore guard Chris Collins.

Gilder led everyone with 24. Davis finished with 19 points and 18 rebounds while Hampton came off the bench to score 21 - 16 of those coming in the second half.

Carter hit two critical second-half 3s for West Virginia and finished with 19. He also grabbed a team best nine boards.

Ahmad contributed 14 points - 10 of those coming in the first half while Daxter Miles Jr. added 10.

West Virginia (17-4) tried 26 3-point field goal attempts, hitting 11, while Texas A&M finished the afternoon 10 of 21 from behind the arc.

Notebook

The win gives West Virginia a 12-1 record outside of Big 12 play, and snaps the Mountaineers' six game losing streak to SEC teams dating back to a victory over Vanderbilt in Puerto Rico in 2011.

(Y) @WVUHoops #HailWV



Game #22

No. 7/12 West Virginia 85, Iowa State 72 Jan. 31, 2017 ● Hilton Coliseum

Ames. Iowa

Score by periods	1st	2nd	Total		In	Off	2nd	Fast	
West Virginia	44	41	85	Points	Paint	T/O	Chance	Break	Ben
Iowa State	40	32	72	WVU ISU	34 18	23 6	14 9	2	35
Last FG - WVU 2nd-01:31, ISU 2nd-00:3 Largest lead - WVU by 16 2nd-01:31, IS WVU led for 35:15. ISU led for 00:26. G	U by 2						- 4 times. ged - 2 time	15.	

Recap

Nathan Adrian was West Virginia's perfect antidote for "Hilton Magic." The senior scored a career-high 23 points and grabbed 11 rebounds to lead the seventh-ranked Mountaineers to an 85-72 victory over lowa State at Hilton Coliseum.

Adrian made seven of his 10 field goal attempts, induding two of three from 3, knocked down seven of eight from the free throw line and his basket right before the first-half buzzer really gave the team a big boost going into the locker room leading by four, 44-40.

In the second half, West Virginia (18-4, 6-3) never trailed as the Mountaineers began taking control of the game at the halfway point.

Adrian grabbed Esa Ahmad's miss and was fouled by Nazareth Mitrou-Long while trying to follow. He made two free throws to put the Mountaineers up six, 56-50, and then his 3-pointer from the corner off a pretty feed from Ahmad got the lead to seven with 10:26 remaining.

Daxter Miles Jr. answered a Morris jumper with a 3 from the corner to expand the lead to nine, 64-55, and a Teyvon Myers steal led to two free throws and an II-point advantage.

A Sagaba Konate put back basket and Jevon Carter's driving layup pushed the lead to 15 with 5:42 to go. The widest margin was 16 points with 49 seconds remaining.

West Virginia knocked down its free throws, hitting 17 of 20, including 15 of 17 in the second half.

Tarik Phillip came off the bench to give the Mountaineers a big boost with 15, Ahmad contributed 14 and seldom-used freshman guard Beetle Bolden, who has scored just six points in eight prior Big 12 games, came off the bench and scored eight, including a pair of bankshot 3s. He also made a pretty drive to the basket for two.

Preseason Big 12 player of the year Monte Morris had a tough night with Carter mostly guarding him. Morris made just four of 14 from the floor, missing both 3-point attempts, never got to the free throw line and finished with just eight - eight below his season average.

Matt Thomas led lowa State (13-8, 5-4) with 19, but 13 of those came in the first half. The Cyclones shot just 29 percent from the field in the second half.

The loss was lowa State's second worst loss of the season. Iowa beat the Cyclones by 14 back on December 8.

A crowd of 14,384 watched the game.

Notebook

- West Virginia won for the second year in a row at lowa State. The Mountaineers are now 2-3 in Ames.
- West Virginia's 13-point win at lowa State was lowa State's first double-figure loss in regulation at home since 2010.

Game #23

Oklahoma State 82, No. 7/12 West Virginia 75 Feb. 4, 2017 • WVU Coliseum

Morgantown, W.Va.

klahoma State 82 • 15-8/4-6

			Total	3-Ptr		Re	boun	ds							
	Player		FG-FGA	FG-FGA	FT-FTA	Off	Def	Tot	PF	TP	А	TO	Blk	Sti	Min
23	Hammonds, Leyton	f	0-1	0-1	0-0	0	0	0	3	0	1	0	0	0	8
41	Solomon, Mitchell	f	2-5	0-0	1-2	2	4	6	2	5	4	1	0	0	32
01	Evans, Jawun	g	6-7	0-0	6-7	1	3	4	3	18	5	4	0	2	33
13	Forte, Phil	g	2-6	1-4	8-8	0	5	5	0	13	0	4	0	0	34
30	Carroll, Jeffrey	g	7-11	3-4	3-3	0	1	1	2	20	0	1	0	1	31
00	Averette, Brandon		1-2	1-1	2-2	0	2	2	1	5	1	2	0	1	13
12	McGriff, Cameron		2-3	0-0	3-3	2	0	2	4	7	0	2	0	0	14
14	N'Guessan, Lucas		0-0	0-0	0-0	0	0	0	1	0	0	1	0	0	1
21	Waters, Lindy		2-2	2-2	0-0	0	1	1	1	6	0	1	0	0	9
24	Dillard, Davon		3-3	1-1	1-2	1	4	5	3	8	1	3	0	0	25
	Team					2	2	4							
	Totals		25-40	8-13	24-27	8	22	30	20	82	12	19	0	4	200
	FG % 1st Half: 14-22 63	6% 2	nd half: 11	-18 61.	1% Ga	me:	25-40	6	2.5%						Deadbal
3	FG % 1st Half: 6-8 75.	0% 2	nd half: 2	2-5 40.0	0% Ga	me:	8-13	6	1.5%					F	tebound
	FT % 1st Half: 6-7 85.	7% 2	nd half: 18	3-20 90.0	0% Ga	me:	24-27	8	8.9%						1

			Total	3-Ptr		Re	boun	ds							
22	Player		FG-FGA	FG-FGA	FT-FTA	Off	Def	Tot	PF	TP	Α	то	Blk	Sti	Min
11	Adrian, Nathan	f	2-5	2-4	3-4	1	2	3	0	9	3	0	0	2	37
23	Ahmad, Esa	f	0-3	0-2	0-0	0	0	0	1	0	1	2	1	0	14
45	Macon, Elijah	f	2-2	0-0	2-2	1	4	5	4	6	0	0	0	0	20
02	Carter, Jevon	g	4-10	1-5	0-0	3	0	3	4	9	2	2	0	1	28
04	Miles Jr., Daxter	g	2-6	0-4	0-1	0	0	0	0	4	1	2	0	1	17
00	Myers, Teyvon		2-4	0-2	0-0	0	0	0	1	4	3	0	0	0	11
03	Bolden, James		0-0	0-0	0-0	0	0	0	1	0	1	0	0	0	3
12	Phillip, Tarik		5-8	3-4	2-2	0	1	1	2	15	5	2	0	1	23
15	West, Lamont		6-12	6-12	3-4	0	0	0	4	21	1	1	1	0	27
20	Watkins, Brandon		2-3	0-0	1-2	0	1	1	3	5	0	0	0	0	16
50	Konate, Sagaba		1-1	0-0	0-0	0	0	0	3	2	0	0	0	0	4
	Team					2	1	3	1						
	Totals		26-54	12-33	11-15	7	9	16	24	75	17	9	2	5	200
3	FG % 1st Half: 16-26 61.5 FG % 1st Half: 6-13 46.2 FT % 1st Half: 6-7 85.7	2% 2/	nd half: 6	0-28 35. -20 30. i-8 62.	0% Ga	me:	26-54 12-33 11-15	3	8.1% 6.4% 3.3%						Deadbal Rebound 3

icials: Paul Janssen, Kipp Kissinger, Jeb Hartness chnical fouls: Oklahoma State-None. West Virginia-TEAM.

 Score by periods
 1st
 2nd
 Total

 Oklahoma State
 40
 42
 82

 West Virginia
 44
 31
 75

 Last FG - OSU 2nd-03:08, WU 2nd-01:25.
 5
 5

Recap

Oklahoma State shot a torrid 62.5 percent from the floor to knock off seventh-ranked West Virginia 82-75 at the WVU Coliseum.

After leading by four at halftime, 44.40, the tide began to turn for the Mountaineers midway through the second half when they settled for 3s against Oklahoma State's pack-line defense and the Cowboys were making them pay on the other end.

Then, Davon Dillard's soaring dunk gave the Cowboys a 61-57 lead with 8:44 remaining.

A key sequence came with 5:30 left and the game tied at 64. Jevon Carter stole the basketball underneath Oklahoma State's basket and fed it to freshman forward Lamont West, who took off from the foul line toward the basket.

West was called for an offensive foul and Bob Huggins, reacting to the play, slipped and fell in front of the bench. A technical foul was issued on the West Virginia coach, sending Phil Forte to the line where he made both free throws.

The four-point swing in momentum was accentuated four minutes later when Lindy Waters got a 3 to go down from the wing to make it, 74-69, Oklahoma State.

Two Juwan Evans free throws pushed the Cowboy margin to seven with 2:31 left.

Two quick scoring bursts, a Tarik Phillip 3 and then a Brandon Watkins dunk, made it a two-point game when Carter was called for a foul on Evans near the sideline. Evans made it a two-possession game when he hit two more free throws with 1:14 showing on the dock.

Despite its torrid shooting, Oklahoma State (15-8, 4-6) won this game from the free throw line, hitting 24 of 27, and on the defensive end of the floor by forcing the Mountaineers to shoot mostly $3s \cdot 20$ out of the 28 second-half shots they took came from behind the arc.

WVU made 12 of them for the game (out of 33) - a dramatic departure from the first game back on December 30 when it scored a 17-point victory over the Cowboys in Stillwater.

Jeffrey Carroll led Oklahoma State with 20 points, including 13 of the team's first 15 points to start the game.

Evans finished with 18 and Forte contributed 13.

Lamont West scored a career-high 21, 15 of those coming in the first half on five 3s, while Phillip added 15.

West Virginia did not have a starter reach double figures.

A self-out crowd of 14,225 watched the home team get beat on the glass, 30-16.

Notebook

 West Virginia's 16 rebounds marked the second-lowest rebounding total in a game in school history.

Game #24

No. 13/14 West Virginia 61, Oklahoma 50 Feb. 8, 2017 • Lloyd Noble Center

Norman, Okla.

			Total	3-Ptr		Rel	boun	ds .							
22	Player		FG-FGA	FG-FGA	FT-FTA	Off	Def			TP		TO	Blk	Stl	Mir
11	Adrian, Nathan	f	5-8	2-3	1-2	2	5	7	3	13	2	1	0	1	35
23	Ahmad, Esa	f	2-6	1-1	4-6	0	3	3	1	9	1	2	2	1	27
45	Macon, Elijah	f	2-4	0-0	0-0	1	2	3	2	4	0	1	0	0	14
02	Carter, Jevon	g	2-7	2-4	1-2	0	2	2	2	7	2	3	0	4	32
12	Phillip, Tarik	g	1-8	0-3	2-2	0	2	2	2	4	3	1	1	4	25
00	Myers, Teyvon		0-3	0-0	0-0	0	2	2	0	0	2	1	0	0	12
03	Bolden, James		6-11	3-6	2-2	1	1	2	3	17	1	1	0	1	10
15	West, Lamont		1-3	1-2	0-0	1	1	2	1	3	0	1	0	0	13
20	Watkins, Brandon		1-3	0-0	0-0	0	2	2	0	2	0	0	0	0	7
25	Bender, Maciej		0-0	0-0	0-0	0	0	0	2	0	0	0	0	0	5
50	Konate, Sagaba		0-1	0-0	2-2	3	1	4	1	2	1	2	5	1	20
	Team					2	1	3				1			
	Totals		20-54	9-19	12-16	10	22	32	17	61	12	14	8	12	200
	FG % 1st Half: 10-29 34.55	× 21	nd half: 10	-25 40	196 Gai	me: 2	20.54	3	7.0%)eadb;
	FG % 1st Half: 5-12 41.75			-7 57.		me:			7.4%						eboun
	FT % 1st Half: 2-4 50.05	% 2r	nd half: 10	-12 83.	3% Gai	me: 1	12-16	7	5.0%						3
12 01	Lattin, Khadeem Odomes, Rashard	f	2-2 1-3	0-0 0-0	5-8 0-0	5 0	9 3	14 3	3	9 2	0	1	2	1	32
01	Odomes, Rashard	g	1-3	0-0	0-0	0	3	3	2	2	1	2	0	2	19
10	Woodard, Jordan	g	2-11	0-5	2-2	0	1	1	2	6	1	5	0	3	34
20	McGusty, Kameron	g	4-11	2-4	1-1	2	1	3	1	11	1	5	0	0	32
00	Strong-Moore, Darrion		0-0	0-0	0-0	0	2	2	0	0	0	0	0	0	2
03	James, Christian		1-3	1-1	0-0	0	0	1	2	0	0	3	0	0	8
04	McNeace, Jamuni Freeman, Matt		0-1	0-0	0-0	0	1	1	1	0	0	0	1	1	3
05	Shepherd, Jordan		4-7	2-2	1-2	0	1	1	3	11	3	0	1	1	24
13 21	Buford, Dante		0-0	0-0	0-0	0	0	0	2	0	0	1	0	0	24
21	Team		0-0	0-0	0-0	2	2	4	2	0	0	3	0	0	0
-	Totals		16-48	6-14	12-17	12	25	37	17	50	7	23	7	8	200
										201		20	'		
	FG % 1st Half: 8-27 29.65 FG % 1st Half: 4-9 44.45			-21 38.		me: 1			3.3%						eboun
3	FG % 1st Half: 4-9 44.4 FT % 1st Half: 5-7 71.4			-5 40.		me: me: 1			2.9%					в	aboun 3
	cials: John Higgins, Rick Crawfo														
	hnical fouls: West Virginia-None ndance: 8608	i. Uklał	ioma-None												
Tec	Attendance: 4663														
Tec Atte															
Tec Atte Est			2nd T	otal			Point		In Paint	Of T/C		2nd Thance	Fa Bre		Rench
Ted Atte Est.	pre by periods	1st													
Tec Atte Est. Sco We	st Virginia	27	34 (61			WVU		18	27		11	4		24
Tec Atte Est. Sco We			34 (61 50											

Recap

Freshman James "Beetle" Bolden scored a career-high 17 points - 15 of those coming in the first half - to lead 13th-ranked West Virginia to a 61-50 victory over struggling Oklahoma at the Lloyd Noble Center in Norman, Oklahoma.

Bolden scored more than half of West Virginia's first half points, including seven in a row at one point when Oklahoma jumped out to an early 11-2 lead.

A Nathan Adrian 3 briefly gave the Mountaineers their first lead of the game, 20-19, a Lamont West 3 gave West Virginia its second lead at 25-23 and then Bolden finished the half with a driving layup ahead of the horn to give WVU a 27-25 advantage.

The second half began like a siege with neither team able to get any points until Tarik Phillip finally ended the drought with a short jumper in the lane after nearly four minutes came off the dock.

West Virginia began to take control of the game at the midway point of the second half. Bolden hit two free throws - his only two points of the second half. Adrian followed with a drive to the basket and Esa Ahmad added a jumper to give the Mountaineers an eight-point advantage.

The lead swelled to 10 after another Adrian layup and grew to 13 when Jevon Carter got a 3 to go down with 6:40 remaining.

OU answered with a five-point play. Jordan Shephard made a 3 and West Virginia's Sagaba Konate was called for a foul away from the ball, sending Khadeem Lattin to the line, where he made both free throws.

But from there, Oklahoma could only manage to reduce its deficit to six twice for the remainder of the game.

While Bolden gave West Virginia a big offensive lift in the first half. Konate was the difference in the second half on the defensive end.

The freshman swatted away a season-high five shots and also grabbed four rebounds and scored two points on a pair of late free throws.

Oklahoma, which scored 48 points in the paint in the overtime victory in Morgantown back on January 18, only scored 18 close to the basket, mainly because of Konate's presence.

The only Sooner player to reach double figures was guard Kameron McGusty with 11. Oklahoma turned the ball over 23 times and shot just 33 percent for the game.

The Mountaineers didn't shoot it well either, hitting 20 of 54 for 37 percent. At the end of the first half, Bolden made six of 10 while the rest of the team was only four of 19.

Notebook

The victory, before a crowd estimated at less than 5,000, was West Virginia's first-ever in Norman.





y @WVUHoops #HailWV

Game #25

No. 13/14 West Virginia 85, Kansas State 66 Feb. 11, 2017 • WVU Coliseum

Morgantown, W.Va.

Kancac State 66 + 16-0/5-7

Ka	nsas State 66 • 16-9/	5-7														
				Total	3-Ptr			boun	ds							
22	Player			FG-FG/	FG-FG/	FT-FTA	Off	Def	Tot	PF	TP	A	TO	Blk	Stl	Min
20	Sneed, Xavier		f	4-8	2-5	0-0	1	0	1	4	10	1	2	0	0	20
25	Iwundu, Wesley		f	4-7	2-2	4-5	1	7	8	3	14	0	6	0	3	29
32	Wade, Dean		f	1-6	0-2	3-4	2	6	8	2	5	2	1	0	0	33
03	Stokes, Kamau		g	1-6	0-3	10-12	0	2	2	4	12	1	4	0	0	26
05	Brown, Barry		g	0-5	0-2	10-16	0	4	4	3	10	3	3	0	5	3
01	Ervin II. Carlbe			0-1	0-1	0-0	0	0	0	3	0	0	2	0	0	10
10	Maurice, Isaiah			1-2	0-0	0-0	0	1	1	2	2	0	1	0	0	
11	Patrick, Brian			4-4	3-3	0-0	0	0	0	0	11	1	0	0	1	1
12	Schoen, Mason			0-1	0-0	0-0	0	0	0	0	0	0	0	0	0	
13	Winter, Zach			0-1	0-1	0-0	0	0	0	0	0	2	0	0	0	
24	McAtee, Pierson			0-0	0-0	0-0	0	0	0	0	0	0	0	0	0	
35	Budke, Austin			1-5	0-2	0-3	1	1	2	2	2	0	0	0	0	1
45	Kinnamon, Kade			0-0	0-0	0-0	0	0	0	1	0	0	0	0	0	
	Team						0	0	0							
	Totals			16-46	7-21	27-40	5	21	26	24	66	10	19	0	9	20
							·									
		34.69 33.39		nd half: nd half:			me: me:	16-46		4.8%						Deads Rebou
3		55.37 56.75					me: me:			3.3%					,	4
	11 /0 10(110)		~ ~	ia man.	011 00			21 40		1.070						
11	Player Adrian, Nathan		f	3-5	0-1	1-3	0	5	5	4	7	0	2	0	1	1
11	Adrian, Nathan		f	3-5	0-1	1-3	0	5	5	4	7	0	2	0	1	1
23	Ahmad, Esa		f	5-6	0-0	1-1	0	1	1	3	11	3	3	1	0	1
45	Macon, Elijah		f	3-4	0-0	2-2	1	2	3	4	8	0	1	0	0	1
02	Carter, Jevon		g	6-11	2-4	5-5	1	8	9	2	19	2	- 4	0	2	3
12	Phillip, Tarik		g	2-12	0-1	3-4	3	1	- 4	3	7	6	- 4	0	2	3
00	Myers, Teyvon			2-6	0-0	0-0	1	3	- 4	1	4	3	2	0	0	1
03	Bolden, James			3-5	2-2	1-2	0	2	2	0	9	0	0	0	0	
04	Miles Jr., Daxter			0-2	0-2	2-2	0	1	1	3	2	0	0	0	1	1
13	Long, James			0-0	0-0	0-0	0	0	0	0	0	0	0	0	0	
14	Harler, Chase			0-1	0-1	0-0	0	0	0	0	0	0	0	0	0	
15	West, Lamont			3-5	0-1	0-0	2	7	9	3	6	0	0	0	0	1
20	Watkins, Brandon			2-3	0-0	0-0	2	1	3	2	4	0	0	0	0	
21	Routt, Logan			1-1	0-0	0-0	1	0	1	0	2	0	0	0	0	
25	Bender, Maciej			0-0	0-0	0-0	0	1	1	1	0	0	0	0	0	
50	Konate, Sagaba			2-3	0-0	2-2	2	2	4	3	6	1	1	1	0	1
	Team			32-64	4-12	17-21	13	34	0 47		85	15	18	2	6	20
	Iotais			32-64	4-12	17-21	13	34	47	30	85	15	18	2	ь	20
		40.09						32-64		0.0%						Dead
		28.69		nd half:			me:	4-12		3.3%					F	Rebou
	FT % 1st Half: 8-10	30.09	6 2r	nd half:	9-11 81	.8% Ga	me:	17-21	8	1.0%						2
0#	ials: Don Daily, James Bre	adir	Korh	v Sittor												
	nnical fouls: Kansas State-I				Aacon Filis	h: TEAM										
	ndance: 14074			*ngaliid*i	nuovii, Elije	in, renn.										
		_														
	re by periods	_	1st		Total			Poin		In Paint	0 T/		2nd Chanc		ast eak	Benc
	sas State	_	34	32	66			KS	15	Paint 18			2		вак 2	15
We	st Virginia		34	51	85			WVL		50	2	5	15		4	33

Last FG - KS 2nd-00:33, WVU 2nd-00:55. Largest lead - KS by 8 1st-13:51, WVU by 22 2nd-00:43. KS levt for 14:14 WVI led for 22:14. Game was tied for 03:32

Recap

Jevon Carter scored 19 points to lead 13th-ranked West Virginia to an 85-66, foul-marred Big 12 victory over Kansas State.

Score tied - 5 times. Lead changed - 3 times

The 14,074 saw a combined 54 fouls called on both teams, including two technicals issued to West Virginia

K-State attempted 40 free throws but converted just 27 - several misses coming in one-and-one situations.

West Virginia was able to make up some of that by hitting 17 out of the 21 free throws it attempted.

K-State missed them from the floor, too, shooting 34.8 percent overall and enduring a five-minute field goal drought midway through the second half when West Virginia was finally able to take control of the game.

Leading by seven, 51-44, the Mountaineers got three consecutive layups from Lamont West, Elijah Macon and Teyvon Myers to build their lead to 13

Another drive to the basket, this one by Tarik Phillip, gave West Virginia a 16-point advantage with 4:48 remaining.

The lead swelled to 19, and then finally to 22 when both benches emptied

Kansas State, playing without starting center D.J. Johnson, who sprained his ankle, jumped out to an early eight-point lead, and then overcame West Virginia's eight-point advantage to tie the game at halftime 34-34

Neither team shot the ball particularly well in the first half, but the Wildcats did get four 3s to go down and converted four more free throws than the Mountaineers did

However, K-State continued to shoot poorly in the second half while West Virginia found its shooting touch by spreading the floor and taking the basketball to the rim. The Mountaineers made 20 of 34 in the second half for 58.8 percent, mostly on drives to the basket or follow-up makes

WVU had a 21-rebound advantage on the glass, including 13 offensive boards, with Johnson sitting on the bench watching the game in street dothes. Freshman Lamont West and Carter led the way with nine rebounds each for West Virginia.

Esa Ahmad was the only other WVU player to reach double figures in points with 11,

Wesley Iwundu led Kansas State with 14. He also turned the ball over six times.

Notebook

West Virginia recorded its 31st 20-win season in school history. Bob Huggins now has 28 20-win seasons in 35 years as a head coach.

Game #26

No. 3/3 Kansas 84, No. 9/12 West Virginia 80 OT Feb. 13, 2017 • Allen Fieldhouse

Lawrence, Kansas

				Total	3-Ptr		Rel	boun	ds							
22	Player			FG-FGA	FG-FGA	FT-FTA	Off	Def	Tot	PF	TP	Α	то	Blk	Stl	Mir
11	Adrian, Nathan		f	3-10	2-5	2-2	1	6	7	1	10	6	3	0	2	39
23	Ahmad, Esa		f	6-11	1-2	7-7	2	5	7	5	20	1	3	0	0	32
45	Macon, Elijah		f	4-5	0-0	0-0	2	6	8	3	8	0	4	1	0	2
02	Carter, Jevon		g	3-6	2-2	3-4	0	5	5	4	11	1	2	0	3	32
12	Phillip, Tarik		g	5-10	1-2	7-9	1	2	3	5	18	2	3	0	6	2
00	Myers, Teyvon			1-2	1-1	0-2	1	0	1	1	3	0	0	0	0	
03	Bolden, James			1-5	1-4	1-2	1	1	2	1	4	2	0	0	0	1.
04	Miles Jr., Daxter			2-5	0-2	0-2	1	2	3	3	4	0	1	0	0	24
15	West, Lamont			0-4	0-3	0-0	1	0	1	4	0	0	0	0	0	16
20	Watkins, Brandon			0-1	0-0	0-0	0	1	1	2	0	0	2	1	0	1
50	Konate, Sagaba			1-4	0-0	0-1	2	2	4	2	2	0	0	1	0	13
	Team						0	2	2				3			
	Totals			26-63	8-21	20-29	12	32	44	31	80	12	21	3	11	225
	FG % 1st Half: 15-32 BFG % 1st Half: 5-9 FT % 1st Half: 4-8	46.9% 55.6% 50.0% Bia 12	2n		21 38. -7 28.0 -19 73.3	5% OT:	3-10 1-5 2-2		30.05 20.05 00.05	6	Game: Game: Game:	8-2	21	41.3° 38.1° 69.0°	56 F	
	3FG % 1st Half: 5-9	55.6% 50.0%	2n	d half: 2	-7 28.6	5% OT:	1-5 2-2		20.05	6	Game:	8-2	21	38.1	56 F	Rebou
Ka	FG % 1st Half: 5-9 FT % 1st Half: 4-8	55.6% 50.0%	2n	id half: 2 id half: 14 Total	-7 28.0 -19 73.3	5% OT: 7% OT:	1-5 2-2 Rel	1	20.05 00.05 ds	6	Game:	8-2 20-1	29	38.1	56 F	Rebou 4
Ka	BFG % 1st Half: 5-9 FT % 1st Half: 4-8 Insas 84 • 23-3,11-2 I	55.6% 50.0%	2n	id half: 2 id half: 14 Total	-7 28.0 -19 73.3 3-Ptr	5% OT: 7% OT:	1-5 2-2 Rel	1 boun	20.05 00.05 ds	6	Game: Game:	8-2 20-1	29	38.1º 69.0º	% 8 %	Rebou 4 Mi
Ka ## 33	BFG % 1st Half: 5-9 FT % 1st Half: 4-8 Innsas 84 • 23-3,11-2 I Player	55.6% 50.0%	2n 2n	d half: 2 d half: 14 Total FG-FGA	-7 28.0 -19 73.3 3-Ptr FG-FGA	5% OT: 7% OT: FT-FTA	1-5 2-2 Rel	1 boun Def	20.05 00.05 ds Tot	PF	Game: Game: TP	8-2 20-3	29 TO	38.1° 69.0° Blk	56 F	A Mi
Ka ## 33 00	BFG % 1st Half: 5-9 FT % 1st Half: 4-8 Insas 84 • 23-3,11-2 E Player Lucas, Landen	55.6% 50.0%	2n 2n c	d half: 2 d half: 14 Total FG-FGA 3-6	-7 28.0 -19 73.3 3-Ptr FG-FGA 0-0	3% OT: 7% OT: <u>FT-FTA</u> 2-7	1-5 2-2 Rel Off 5	1 00un <u>Def</u> 8 4 2	20.09 00.09 ds <u>Tot</u> 13 4 2	6 6 PF 4	Game: Game: TP 8	8-2 20-3 A 0	29 TO	38.1° 69.0° Blk 2 0	% F	Mi 3: 4
Ka ## 33 00 04	BFG % 1st Half: 5-9 FT % 1st Half: 4-8 Insas 84 • 23-3,11-2 I Player Lucas, Landen Mason III, Frank	55.6% 50.0%	2n 2n g	d half: 2 d half: 14 Total FG-FGA 3-6 3-13	-7 28.0 -19 73.3 3-Ptr FG-FGA 0-0 2-6	5% OT: 7% OT: FT-FTA 2-7 16-18	1-5 2-2 Rel Off 5 0	1 boun <u>Def</u> 8 4 2 3	20.05 00.05 ds Tot 13 4 2 3	PF 4 3 1 5	Game: Game: TP 8 24 18 4	8-2 20-3 A 0 5 1	TO 1 3 2 2	38.1 69.0 Blk 2 0 1 0	5 8 5 8 2 1 2 0	Mi 3: 4:
Ka ## 33 00 04 10	BG % 1st Half: 5-9 FT % 1st Half: 4-8 Insas 84 • 23-3,11-2 I Player Lucas, Landen Mason III, Frank Graham, Devonte'	55.6% 50.0%	2n 2n 2n g	d half: 2 d half: 14 Total FG-FGA 3-6 3-13 5-14	-7 28.0 -19 73.3 -19 73.3 	FT-FTA 2-7 16-18 3-4	1-5 2-2 Rel Off 5 0	1 Doun Def 8 4 2 3 7	20.09 00.09 ds Tot 13 4 2 3 11	PF 4 3 1 5 3	Game: Game: TP 8 24 18	8-2 20-3 A 0 5 1 1 3	TO 1 3 2 2 5 6	38.1 69.0 Blk 2 0 1 0 0	Sti 2 1 2 0 5	Mi 3: 4: 2:
Ka 33 00 04 10	SFG % 1st Half: 5-9 FT % 1st Half: 4-8 Insas 84 • 23-3,11-2 I Player Lucas, Landen Mason III, Frank Graham, Devonte' Mykhailiuk, Svi	55.6% 50.0%	2n 2n 9 9	d half: 2 d half: 14 <u>FG-FGA</u> 3-6 3-13 5-14 1-4	-7 28/ -19 73. <u>FG-FGA</u> 0-0 2-6 5-12 0-2	FT-FTA 2-7 16-18 3-4 2-2	1-5 2-2 Rel Off 5 0 0 0	1 Def 8 4 2 3 7 2	20.09 00.09 Tot 13 4 2 3 11 2	PF 4 3 1 5 3	Game: Game: TP 8 24 18 4 14 14	8-2 20-3 A 0 5 1	TO 1 3 2 1 1 3 2 6	38.1 69.0 Blk 2 0 1 0	551 2 1 2 0 5 1	Mi 3: 4: 4: 4: 2: 4: 1:
Ka 33 00 04 10 11 02	FG % 1st Half: 5-6 FT % 1st Half: 4-8 Insas 84 • 23-3,11-2 I Player Lucas, Landen Mason III, Frank Graham, Devonte' Mykhalliuk, Svi Jackson, Josh	55.6% 50.0%	2n 2n 9 9	d half: 2 d half: 14 Total FG-FGA 3-6 3-13 5-14 1-4 4-13	-7 28/ -19 73. <u>FG-FGA</u> 0-0 2-6 5-12 0-2 0-2 0-2	FT-FTA 2-7 16-18 3-4 2-2 6-8 4-5 0-0	1-5 2-2 Rel Off 5 0 0 0 4 0 4 0	1 Def 8 4 2 3 7 2 0	20.05 00.05 Tot 13 4 2 3 11 2 1	PF 4 3 1 5 3 5 5	Game: Game: TP 8 24 18 4 14 14 14 0	8-2 20-3 A 0 5 1 1 3	TO 1 3 2 2 6 1 0	38.1 69.0 69.0 1 0 0 0 0 0 0	Sti 2 1 2 0 5	Mi 33 44 42 4 11 11
Ka 33 00 04 10 11 02 15	srö % ist hait: 5-3 FT % ist Hait: 4-8 msas 84 • 23-3,11-2 I Player Lucas, Landen Mason III, Frank Graham, Devonte' Mykhailiuk, Svi Jackson, Josh Vick, Lagerald	55.6% 50.0%	2n 2n 9 9	d half: 2 d half: 14 Total FG-FGA 3-6 3-13 5-14 1-4 4-13 4-8	3-Ptr FG-FGA 0-0 2-6 5-12 0-2 0-2 2-4	T-FTA 2-7 16-18 3-4 2-2 6-8 4-5	1-5 2-2 Rel Off 5 0 0 0 4 0	1 Def 8 4 2 3 7 2	20.09 00.09 Tot 13 4 2 3 11 2	PF 4 3 1 5 3	Game: Game: TP 8 24 18 4 14 14	8-2 20-3 A 0 5 1 1 3 2	TO 1 3 2 1 1 3 2 6	38.1 69.0 Blk 2 0 1 0 0 0 0	551 2 1 2 0 5 1	Mi 33 44 42 4 11 11
	srö %; far Hait: 5-3 FT %; far Hait: 4-8 nnsas 84 • 23-3,11-2 I Player Lucas, Landen Mason III, Frank Graham, Devonte' Mykhailiuk, Svi Jackson, Josh Vick, Lagerald Bragg Jr., Carlton	55.6% 50.0%	2n 2n 9 9	d half: 2 d half: 14 Total FG-FGA 3-6 3-13 5-14 1-4 4-13 4-8 0-1	-7 28.1 -19 73.3 -19 73.3 -19 73.3 -19 73.3 -19 73.3 -19 73.3 -2 -2 -2 -2 -2 -2 -2 -2 -2 -2 -2 -2 -2	FT-FTA 2-7 16-18 3-4 2-2 6-8 4-5 0-0	1-5 2-2 Rel Off 5 0 0 0 4 0 4 0	1 boun Def 8 4 2 3 7 2 0 0 2	20.09 00.09 ds Tot 13 4 2 3 11 2 3 11 2 1 1 3	PF 4 3 1 5 3 5 5	Game: Game: TP 8 24 18 4 14 14 14 0	8-2 20-3 0 5 1 1 3 2 0	TO 1 3 2 2 6 1 0	38.1 69.0 69.0 1 0 0 0 0 0 0	Stil 2 1 2 0 5 1 0	Mi 3: 4: 4: 2: 4: 1:
Ka 33 00 04 10 11 02 15 22	srö %, fst Hait: 5-3 FT %, fst Hait: 4-8 Insas 84 • 23-3,11-2 I Player Lucas, Landen Mason III, Frank Graham, Devonte' Mykhailuk, Svi Jackson, Josh Vick, Lagerald Bragg Jr., Carlton Coleby, Dwight	55.6% 50.0%	2n 2n 9 9	d half: 2 d half: 14 Total FG-FGA 3-6 3-13 5-14 1-4 4-13 4-8 0-1 1-1	-7 28.1 -19 73.3 FG-FGA 0-0 2-6 5-12 0-2 0-2 0-2 2-4 0-0 0-0 0-0	FT-FTA 2-7 16-18 3-4 2-2 6-8 4-5 0-0 0-0	1-5 2-2 Off 5 0 0 0 4 0 4 0 1	1 boun Def 8 4 2 3 7 2 0 0 0	20.09 00.09 ds <u>Tot</u> 13 4 2 3 11 2 1 1	PF 4 3 1 5 5 5 0	Game: Game: TP 8 24 18 4 14 14 14 0 2	8-2 20-3 1 1 3 2 0 0	TO 1 3 29 1 3 2 2 6 1 0 0 0	38.1° 69.0° Blk 2 0 1 0 0 0 0 0 0 0	Stil 2 1 2 0 5 1 0 0 0	Mii 33 43 42 21 41 11
Ka 33 00 04 10 11 02 15 22	srö % far Hait: 5-3 FT % far Hait: 4-8 nnsas 84 • 23-3,11-2 I Player Lucas, Landen Mason III, Frank Graham, Devonte' Mykhailiuk, Svi Jackson, Josh Vick, Lagerald Bragg Jr., Carlton Coleby, Dwight Lightfoot, Mitch	55.6% 50.0%	2n 2n 9 9	d half: 2 d half: 14 Total FG-FGA 3-6 3-13 5-14 1-4 4-13 4-8 0-1 1-1	-7 28.1 -19 73.3 FG-FGA 0-0 2-6 5-12 0-2 0-2 0-2 2-4 0-0 0-0 0-0	FT-FTA 2-7 16-18 3-4 2-2 6-8 4-5 0-0 0-0	1-5 2-2 Rel Off 5 0 0 0 4 0 4 0 1 1	1 boun Def 8 4 2 3 7 2 0 0 2	20.09 00.09 ds Tot 13 4 2 3 11 2 3 11 2 1 1 3	PF 4 3 1 5 3 5 5 0 1 1	Game: Game: TP 8 24 18 4 14 14 14 0 2	8-2 20-3 1 1 3 2 0 0	TO 1 3 29 1 3 2 2 6 1 0 0 0	38.1° 69.0° Blk 2 0 1 0 0 0 0 0 0 0	Stil 2 1 2 0 5 1 0 0 0	4 Min 33 43 42 2 4 11 11 11 11
Ka 33 00 04 10 11 02 15 22	srG % rist Hait: 5-5 FT % rist Hait: 4-8 nnsas 84 + 23-3,11-2 I Player Lucas, Landen Mason III, Frank Graham, Devonte' Mykhailiuk, Svi Jackson, Josh Vick, Lagerald Bragg Jr., Carlton Coleby, Dwight Lightfoot, Mitch Team	55.6% 50.0% Big 12	2n 2n 9 9 9 9	d half: 2 d half: 14 Total FG-FGA 3-6 3-13 5-14 1-4 4-13 4-8 0-1 1-1 0-1 21-61	-7 28.1 -19 73: 3-Ptr FG-FGA 0-0 2-6 5-12 0-2 2-4 0-0 0-0 2-4 0-0 0-0 0-0 0-0 0-0 9-26	FT-FTA 2-7 16-18 3-4 2-2 6-8 4-5 0-0 0-0 0-0 0-0 33-44	1-5 2-2 Rel Off 5 0 0 0 0 4 0 1 1 1 1 0	1 Def 8 4 2 3 7 2 0 0 2 2 30	20.09 ds Tot 13 4 2 3 11 2 1 3 2 42 42	PF 4 3 1 5 3 5 5 0 1 27	Game: Game: TP 8 24 18 4 14 14 14 0 2 0 84	8-2 20-3 20-3 5 1 1 3 2 0 0 0 0 12	TO 1 29 1 3 2 2 6 1 0 0 0 15	38.1 69.0 8 1 0 0 0 0 0 0 2 5	% Stil 2 1 2 0 5 1 0 0 0 11	4 Min 33 43 42 2 4 11 11 11 11
Ka 33 00 04 10 11 02 15 22 44	PTC % tar Hait: 5-9 PTC % tar Hait: 4-8 Prayer Lucas, Landen Mason III, Frank Graham, Devalti, Frank Graham, Devalti, Say Jackson, Josh Vick, Lagerald Bragg Jr., Carton Coleby, Dwight Lightoot, Mitch Team Totals	55.6% 50.0%	2n 2n 2n 9 9 9 9	d half: 2 d half: 14 Total FG-FGA 3-6 3-13 5-14 4-13 4-8 0-1 1-1 0-1 21-61 d half: 8-	-77 28.1 -19 73: -19 73: -19 73: -19 73: -19 73: 	FT-FTA 2-7 16-18 3-4 2-2 6-8 4-5 0-0 0-0 0-0 33-44 2% OT:	1-5 2-2 Rel Off 5 0 0 0 4 0 1 1 1 1 1 2 2 2 2 2 2 2 2 2 2 2 2 2 2	1 boun Def 8 4 2 3 7 2 0 0 2 2 30	20.05 00.05 ds Tot 13 4 2 3 11 2 1 1 2 1 3 2 2	PF 4 3 1 5 5 5 0 1 27	Game: Game: TP 8 24 18 4 14 14 14 0 2 0	A 0 5 1 1 3 2 0 0 0 0 12 21-1	TO 1 3 2 2 6 1 0 0 0 0 15 61	38.14 69.01 1 0 0 0 0 0 0 2	% File Still 2 1 2 1 2 1 2 1 2 1 2 1 2 1 2 1 2 1 2	4 Min 33 43 43 42 47 18 18 18 18 18 18 18 18 18 18 18 18 18

iliuk fouled out with 1:15 remaining led out with 1:07 remaining in reg Ahmad fouled out with 15 seconds



Recap

No. 3 Kansas used a 21-7 run over the remaining 2:20 to send the game to overtime, and then outscored ninth-ranked West Virginia 13-9 in the extra session to pull out a Fieldhouse in Lawrence, Kar

Frank Mason III scored line, and Devonte' Graham c 0back losses at home for the first time since 1989.

The Mountaineers, looking to win for the first time ever in Lawrence, was in control of the game leading by 14 points, 64-50, with three minutes remaining.

Then, they self-destructed when Kansas went to a full-court press after Mason's 3 pulled the Jayhawks to within nine, 64-55.

Two Daxter Miles Jr. missed free throws with 2:06 left opened the door for Graham to make it a six-point game, 64-58.

However, WVU still appeared to be in good shape with 1:07 to go when Tarik Phillip got two free throws to go down to make it 69-62.

But Graham's two free throws with 52 seconds left reduced West Virginia's lead to five. Here, Landon Lucas stole the inbound pass and followed Frank Mason's miss to make it a three-point game with 47 seconds left.

Esa Ahmad's two free throws briefly put West Virginia ahead, 71-66, but Graham came down and drilled another 3 with 36 seconds left to make it a two-point game, 71-69.

Another West Virginia turnover, this one by Phillip, led to two Mason free throws with 21 seconds to go.

He made both, knotting the score at 71.

Immediately in overtime, Graham nailed the fourth of his five 3s and another Phillip turnover led to Josh Jackson's driving layup and a five-point lead. That put West Virginia in chase-mode for the remainder of the game.

Graham hit his fifth triple to give Kansas an eight-point lead, 79-71, its biggest of the game.

A Teyvon Myers 3 and an Adrian layup got the deficit to two, 82-80, with seven seconds left, but Mason made two more free throws to put the game on ice.

West Virginia (20-6, 8-5) began the game on a 10-0 run, led by seven at halftime, and seemingly had things well under control as the clock hit the three minute mark when Phillip's driving layup made it 64-50.

Notebook

It was also the second time in three years that West Virginia has lost in overtime in Lawrence. In 2015, WVU led by as many as 18 points in the first half before falling, 76-69.

Game #27 No. 9/12 West Virginia 83, Texas Tech 74 20T Feb. 18, 2017 • WVU Coliseum

Moraantown, W.Va.

Town Tool 74 - 47 40/5 4

Tex	cas Tech 74 • 17-10/5-9)												
			Total	3-Ptr		Reb	ounds							
22	Player		FG-FGA	FG-FGA	FT-FTA	Off	Def To	PF	TP	Α	TO	Blk	Stl	Min
05	Gray, Justin	f	2-4	0-0	0-0	0	1 1	3		1	4	0	3	32
11	Smith, Zach	f	4-9	0-2	0-0	1	4 5	2	8	2	6	2	0	43
21	Livingston, Anthony	f	3-5	0-1	1-1	1	5 6		7	1	2	0	0	22
10	Stevenson, Niem	g	5-13	3-4	4-6	1	5 6			2	0	0	0	41
12	Evans, Keenan	g	9-16	2-4	8-8	1	3 4	3		4	3	0	1	45
02	Thomas, Devon		0-2	0-0	0-2	0	1 1	5		3	2	0	0	24
04	Millinghaus, Shadell		0-0	0-0	0-2	0	0 0		0	0	0	0	0	1
15	Ross, Aaron		4-7	2-5	0-0	0	3 3			1	1	0	0	33
22	Brandsma, Thomas		0-0	0-0	0-0	0	0 0	0		0	0	0	0	3
34	Temple, Matthew		0-0	0-0	0-0	0	0 (1	0	0	1	1	0	6
	Team					1	3 4				1			
	Totals		27-56	7-16	13-19	5	25 30	22	74	14	20	3	4	250
	FG % 1st Half: 12-22 54	.5% 2	nd half: 13	-19 68.	4% OT:	2-15	5 13.3	%	Game:	27-	56	48.2%		Deadball
				-3 66.		0-4	0.0		Game:	7-1		43.8%		Rebounds
	FT % 1st Half: 4-10 40	.0% 2	nd half: 3	B-3 100.	0% OT:	6-6	100.0	96	Game:	13-	19	68.4%		3
We	st Virginia 83 • 21-6/9-	5												

			Total	3-Ptr		Rel	boun	ds							
22	Player		FG-FGA	FG-FGA	FT-FTA	Off	Def	Tot	PF	TP	Α	TO	Blk	Stl	Min
11	Adrian, Nathan	f	1-8	0-3	1-2	2	2	4	0		3	1	0	4	47
23	Ahmad, Esa	f	2-9	0-1	2-2	0	2	2	2	6	1	3	0	0	20
45	Macon, Elijah	f	7-8	0-0	3-4	4	8	12	1	17	1	2	0	0	33
02	Carter, Jevon	g	8-16	3-8	5-8	1	6	7	4	24	2	2	0	2	45
12	Phillip, Tarik	g	2-8	1-5	10-10	0	2	2	2	15	6	1	0	4	41
00	Myers, Teyvon		0-1	0-0	0-0	0	2	2	0	0	0	1	0	0	5
03	Bolden, James		0-2	0-2	0-0	0	0	0	1	0	0	2	0	0	3
04	Miles Jr., Daxter		5-8	1-4	0-2	3	1	4	3	11	0	1	0	1	33
15	West, Lamont		1-2	0-1	1-1	0	0	0	3	3	0	0	0	0	7
20	Watkins, Brandon		0-1	0-0	0-0	1	2	3	1	0	0	2	0	0	13
50	Konate, Sagaba		1-2	0-0	2-2	2	0	2	2	4	0	0	0	1	3
	Team					3	2	5							
_	Totals		27-65	5-24	24-31	16	27	43	19	83	13	15	0	12	250
	FG % 1st Half: 10-25 40.05			-29 44.		4-1		36.45		Game:	27-		41.5		Deadball
	FG % 1st Half: 4-11 36.49				1% OT:	0-2		0.05		Game:	5-2		20.8		Rebounds
	FT % 1st Half: 7-7 100.09	% 2r	d half: 6	-10 60.	0% OT:	11-1	4	78.65	К	Game:	24-	31	77.4	6	4

als: Gary Maxwell, Michael Stephens, Chance Moore nical fouls: Texas Tech-None. West Virginia-None. dance: 14150

Score by periods	1st	2nd	OT	OT2	Total		In	Off	2nd	Fast	
Texas Tech	33	31	6	4	74	Points TTU	Paint 20	T/O 10	Chance	Break	
West Virginia	31	33	6	13	83	WVU			18	4	

Recat

Chance Break Bench 6 8 13 14 10 16

West Virginia got season high scoring performances from Jevon Carter and Elijah Macon to outlast game Texas Tech 83-74 in double overtime at the WVU Coliseum.

Texas Tech got a difficult, contested 3-point shot from Keenan Evans with five seconds left to tie the game at 64 in regulation.

Following a West Virginia timeout, Carter's running jumper near the elbow drew the back of the iron to send the game into overtime.

The Mountaineers, which didn't convert a field goal during the final 5:42 of regulation, needed all six free throws they made in the first overtime to extend the game to a second extra session.

In the second overtime, Carter snapped West Virginia's 10-minute field goal drought with a driving layup off the opening tip. Macon, who scored 17 points and grabbed a game-high 12 rebounds, got a nifty baseline basket off the glass.

Then, Daxter Miles Jr. made the play of the game when he jumped above everyone to tip in Carter's miss with his left hand.

Miles got another massive put-back with 1:42 to go when he dunked Adrian's close one that wouldn't go down.

This time, West Virginia made its free throws down the stretch - all four coming from Tarik Phillip - to salt away its first overtime victory of the season.

West Virginia wasn't able to close this one out in regulation despite leading by six with 2:44 to go.

Two big missed free throws by Miles Jr. with 2:10 left opened the door for Tech to score a couple of quick baskets and put the pressure back on the Mountaineers. Another miss at the line, this one by Carter with 27 seconds left and West Virginia leading by three, opened the door for Tech to tie it.

The Red Raiders couldn't miss in regulation, shooting 54.5 percent in the first half and then 64.5 percent in the second. But in the two overtime periods Tech hit just two of 15 and missed all four of its 3-point field goal tries.

Carter led everyone with 24 points, hitting eight of 16 from the floor and adding five of eight from the line. His impressive stat line also included seven rebounds, a couple of assists and two steals.

Macon easily played his best game of the year, scoring 17 (one shy of his career high 18 scored against Stetson in 2015) while grabbing a game high 12 rebounds, a couple key ones coming at the defensive end in overtime

Notebook

West Virginia improved to 10-2 all-time against Texas Tech and 5-0 all-time against the Red Raiders in Morgantown.





out a near-miraculous 84-80 victory at Alle
nsas.
24 points - 16 coming from the free throw
contributed 18 to help Kansas avoid back-to
first times since 1000



Game #28 No. 12/13 West Virginia 77, Texas 62

Feb. 20, 2017 • WVU Coliseum

Morgantown, W.Va.

		Total	3-Ptr		Reb	oun	ds							
Plaver		FG-FGA	FG-FGA	FT-FTA	Off I	Def	Tot	PF	TP	Α	то	Blk	Stil	Min
Allen, Jarrett	f	7-9	0-0	3-6	2	5	7	2	17	1	4	2	1	37
Cleare, Shaquille	f	1-1	0-0	0-0	0	3	3	2	2	0	1	1	0	13
Jones, Andrew	a	3-9	1-3	4-4	2	1	3	3	11	4	1	0	1	33
Davis Jr., Eric		6-14	2-6	0-0	0	4	4	2	14	0	4	0	1	36
Roach Jr., Kerwin	q	3-8	0-1	7-8	1	4	5	1	13	3	4	0	2	33
Young, Jacob		1-2	0-1	0-0	1	0	1	2	2	0	1	0	0	6
Banks, James		0-1	0-0	1-2	0	5	5	0	1	0	0	4	0	22
Yancy, Kendal		1-4	0-1	0-0	0	1	1	2	2	1	0	0	1	18
Isom, Mareik		0-1	0-1	0-0	0	0	0	0	0	0	0	0	0	2
Team					1	1	2	1						
Totals		22-49	3-13	15-20	7	24	31	15	62	9	15	7	6	200
•		Total	3-Ptr											
	_													Min
														27
														14
														38
														13 29
	g													29
														18
														2
														23
Watkins, Brandon		0-1	0-0	1-2	1	0	1	2	1	0	0	0	0	11
		0-4	0-1	0-0	2	2	4	0	0	3	0	1	0	10
												1	1	15
Bender, Maciej Konate, Sagaba		4-4	0-0	0-0	1	0	1	3	8	0	1			
Konate, Sagaba Team		4-4				0	1	3	8	0	1	1	- 1	15
Konate, Sagaba		4-4 28-61	0-0		1					-		5	7	
Konate, Sagaba Team Totals	200	28-61	0-0	0-0	1 1 10	0	1	18		-	1		7	200
Konate, Sagaba Team Totals % 1st Half: 15-36 41.7% :		28-61	0-0	0-0 11-13 % Gan	1	0 22 8-61	1 32 45	18		-	1		7	
Konate, Sagaba Team Totals % 1st Half: 15-36 41.7% : % 1st Half: 7-13 53.8% :	2nd	28-61 half: 13 half: 3-	0-0	0-0 11-13 % Gan	1 1 10 ne: 2	0 22 8-61 0-24	1 32 45 41	.9% .7%		-	1		7	200 Deadba
	Cleare, Shaquille Jones, Andrew Davis Jr., Eric Roach Jr., Kerwin Young, Jacob Banks, James Yancy, Kendal Isom, Mareik Team Totals % 1st Haif: 28 - 22.9% % 1st Haif: 8-11 72.7%	Cleare, Shaquille r (Davis Jr., Fric @ Davis Jr., Fric @ Rach Jr., Kerwin g Young, Jacob Banks, James Yancy, Kendal Som, Mareik Team Totals % 1st Hait : 2-8 2.50% 2nc % 1st Hait : 2-8 2.50% 2nc % 1st Hait : 2-8 2.50% 2nc % 1st Hait : 2-8 2.50% 2nc Miss Jr., Davis Jr., Stranger Adrian, Nuthan r Carter, Jevon g Miles Jr., Daxter g Phillip, Tarik g Bolden, James	Cleare, Shaquille r 1-1 Jones, Andrew 9 3-9 Davis Jr., Eric 6-14 Roach Jr., Kervin 9 3-8 Young, Jacob 1-2 8-14 Sanks, James 0-1 1-4 Isom, Mareik 0-1 1-4 Totals 22-49 22-49 % 1st Hatt 2-8 250% 2nd hait % 1st Hatt 2-8 250% 2nd hait % 1st Hatt 2-8 22-640 7 Bracon, Eligiant 1 4 4 Adrian, Nathan (2-8 1 Macon, Eligiant 1 4 4 Carter, Jevon 6-1 7 5 Miss Jr., Daxter 0 0-2 9 Phillip, Tarik 0 0-2 2 Spers, Tayovon 2-5 5 5 6	Cleare, Shaquille 1 1-1 0-0. Jones, Andrew 8 9 1-3 Davis Jr., Fric 6 6-14 2-6 Rach Jr., Kernin 9 3-8 0-1 Young, Jacob 1-2 0-1 0-0 Yancy, Kendai 1-4 0-1 0-0 Teams 0-1 0-1 0-1 Teams 0-1 0-1 0-1 Team 0 1-1 1-2 3-13 % Ist Hatt: 2-8 22-04 3-13 3-5 % Ist Hatt: 2-8 22-04 3-13 3-5 % Ist Hatt: 2-8 22-06 7-0 7-1 Pairey FoFGA FoFGA FoFGA Adrian, Nuthan r 2-8 2-5 0-0 Carter, Javon 9 9-17 2-6 2-0 2 Phillis Jr., Davr 9 0-5 0-1 2-0 2 2 2 9-0 5 0-0 Miles J	Cleare, Shaquille r 1.1 0.0 0.0 0.0 Jones, Andrew 9 9 1.3 4.4 Davis Jr., Eric 0 6.14 2.6 0.0 Mach Jr., Keric 0 6.14 2.6 0.0 Mach Jr., Keric 0 1.2 0.1 0.7 Young, Jacob 1.2 0.1 0.0 1.2 Smrks, James 0.1 0.0 1.2 1.1 Som, Mareik 0.1 0.1 0.1 0.0 Totals 2.2.49 3.13 15.20 1.5 Yungin Art B. 2.5 % 2.41 Hit 1.5 2.47 % Gar % 1st Hait 2.8 2.5 % 2.64 Hit 1.5 2.0% Gar Yungin Art B. 2.5 % 2.64 Hit 1.5 2.0% Gar 2.2 St Hat B. 2.8 2.2 2.61 C-5CA IF C-FGA IF F-FTA Adrian, Nathan 1 2.8 2.5 0.0 Macon, Elijah 1 4.4 0.0 2.2 Carter, Javon <t< td=""><td>Cleare, Shaquille 1.1 0.0 0.0 Jones, Andrew 9 3.9 4.4 2 Davis Jr., Eric 6 6.14 2.6 0.0 0 Macch Jr., Keric 6 6.14 2.6 0.0 0 Macch Jr., Keric 6 6.14 2.6 0.0 0 Macch Jr., Keric 1.2 0.1 0.8 1 Young, Jacob 1.2 0.1 0.0 1.2 0 Som, Marcia 1.4 0.1 0.0 0 0 Som, Marcia 0.1 0.1 0.0 0 0 Totals 22-40 3.13 15.20 7 % 1st Hat: 2.6 2.50 2.74 1 8 6.3 Yurgina 77 • 22-6/D-5 St Hati 2.4 2.74 1 7 7 7 7 Adrian, Nathan f 2.4 0.5 0.0 1 1 2.4 0.5 0.0</td><td>Cleare, Shaquille 1 1-0 0-0 0 0 Jones, Andrew 9 3 4-4 2 1 Davis Jr., Fric 9 6-14 2-6 0-0 0 4 2 Davis Jr., Fric 9 6-14 2-6 0-0 0 4 2 Macch Jr., Kernin 9 3-8 4-8 1 7-8 4 2 Stands, James 0-1 1-0 1 0-0 1 1 4 0-1 0-0 1 0 0 0 0 0 0 0 0 1 1 0-0 1 0 0 0 0 1 1 0 0 0 0 0 1 1 0 0 0 1 1 0 0 0 0 1 1 0 0 0 1 1 0 0 0 1 0 1 1 0</td><td>Cleare, Shaquille r 1.1 0.0 0.0 0 3 3 Davis Jr., Eric 9 7.3 4.4 2.1 3 Davis Jr., Eric 9 6.14 2.6 0.0 0 4 2.1 Davis Jr., Eric 9 6.14 2.6 0.0 0 4 4 Macch Jr., Kerning 3.8 0.1 7.8 1 4 0.1 1 1 1 1 1 1 1 1 0 1 1 1 1 1 1 1 0 1 1 1 0 1</td><td>Cleare, Shaquille r 1.1 0.0 0.0 0 3 3 3 Davis Jr., Eric 9 1.3 4.4 2 1.3 3 Davis Jr., Eric 9 6.14 2.6 0.0 0 4 4 2 1.3 3 Davis Jr., Eric 9 6.14 2.6 0.0 0 4 4 2 1 3 3 Mach Jr., Keric 9 6.8 0.1 7.8 1 4.5 1 Young, Jacob 1.2 0.1 0.0 1 1 2 5 0 Samks, James 0.1 0.1 0.0 0</td><td>Cleare, Shaquille 1 1 0.0 0 0 3 3 2 2 Jones, Andrew 9 3-9 1-3 4.4 2 1 3 3 11 Davis, Jr., Eric 6 6-14 2-6 0-0 0 4 2 1 3 3 11 Davis, Jr., Eric 6 6-14 2-6 0-0 0 1 4 2 1 3 3 11 Macch, Jr., Kerwis 3 8-0 7 8 8 1 7 8 1 1 1 1 1 1 1 0 0 0 1 1 2 0<</td><td>$\begin{array}{c} \text{Cleare, Shaquille} & (1, 1) & 0, 0 & 0, 0 & 0 & 3 & 3 & 2 & 2 & 0 \\ \text{Dores, Andrew } & (3, 9) & 1-3 & 4+4 & 2 & 1 & 3 & 3 \\ \text{Davis, Ir, Fric } & (6, 14 & 2-6 & 0-0 & 0 & 4 & 4 & 2 & 1 & 3 & 3 \\ \text{Young, Jacob} & 1-2 & 0-1 & 0-0 & 1 & 4 & 5 & 1 & 1 & 3 & 3 \\ \text{Young, Jacob} & 1-2 & 0-1 & 0-0 & 1 & 4 & 5 & 1 & 1 & 3 & 3 \\ \text{Young, Jacob} & 1-2 & 0-1 & 0-0 & 1 & 0 & 1 & 2 & 2 & 1 & 0 & 0 \\ \text{Banks, James} & 0-1 & 1-4 & 0-1 & 0-0 & 0 & 0 & 1 & 0 & 0 & 0 & 0 & 0 \\ \text{Yancy, Kendal} & 1-4 & 0-1 & 0-0 & 0 \\ \text{Team} & 0-1 & 0-1 & 0-0 & 0 &$</td><td>$\begin{array}{c} \text{Cleare, Shaquille} & r & 1-1 & 0-0 & 0-0 & 0 & 3 & 3 & 2 & 2 & 0 & 1 \\ \text{Jones, Andrew } & g & 3-9 & 1-3 & 4-4 & 2 & 1 & 3 & 3 & 11 & 4 & 1 \\ \text{Davis Jr., Fric } & g & 6-14 & 2-6 & 0-0 & 0 & 4 & 4 & 2 & 14 & 0 & 4 \\ \text{Rach Jr., Kernie } & g & 8-11 & 4-5 & 1 & 4-5 & 1 & 13 & 3 & 4 & 4 \\ \text{Young, Jacob} & 1-2 & 0-1 & 0-0 & 1 & 0 & 1 & 2 & 2 & 0 & 1 \\ \text{Banks, James} & 0-1 & 2-0 & 1 & 5 & 5 & 0 & 1 & 0 & 0 & 0 & 0 & 0 \\ \text{Young, Marching } & 1-4 & 0-1 & 0-0 & 1 & 0 & 1 & 2 & 2 & 1 & 0 \\ \text{Young, Jacob} & 1-4 & 0-1 & 0-0 & 0 \\ \text{Tammeline } & 0-1 & 0-1 & 0-0 & 0 \\ \hline \text{Teammeline } & 1-4 & 0-1 & 0-0 & 0 & 1 & 1 & 2 & 1 & 0 & 0 \\ \hline \text{Teammeline } & 1-2 & 2-49 & 3-73 & 15-6 & 21 & 9-15 \\ \text{% 1st Hatt : 2-8 & 250\% & 2nd haft : 1-23 & 47\% & Game: 2-20 & 724 & 31\% \\ \text{% 1st Hatt : 2-8 & 250\% & 2nd haft : 1-9 & 77\% & Game: 2-16 & 27\% \\ \text{St Hafter : 8-11 & 72.7\% & 2nd haft : 1-9 & 77\% & Game: 1-20 & 75\% \\ \text{St Hight ing - 8-1 & 72.8 & 1-16 & 0-10 & 1-0 & 0 & 0 & 0 & 0 & 0 \\ \hline \text{Carter, Isyon } & g & 9-17 & 2-6 & 4-4 & 0 & 10 & 2 & 24 & 4 & 10 \\ \text{Macon, Ellyah } f & 4-4 & 0-0 & 2-2 & 0-1 & 1-2 & 2 & 6 & 1 & 2 \\ \text{Philes Jr., Darg } & g & 0-5 & 0-1 & 1-2 & 0 & 1 & 3 & 2 & 0 & 1 & 3 \\ \text{Philles Jr., Darg } & g & 0-5 & 0-1 & 1-2 & 0 & 1 & 3 & 2 & 0 & 1 & 3 \\ \text{Philles Jr., Darg } & 0-5 & 0-0 & 1 & 0 & 1 & 0 & 4 & 4 & 1 \\ \text{Bolden, James} & 0-1 & 0-1 & 0-0 & 0 & 0 & 0 & 0 & 0 & 0 \\ \text{Or or Harge, James} & 0-1 & 0-1 & 0-0 & 0 & 0 & 0 & 0 & 0 \\ \end{array}$</td><td>$\begin{array}{c} \text{Cleare, Shaquille} & [1 & 1-1 & 0.0 & 0.0 & 0 & 3 & 3 & 2 & 2 & 0 & 1 & 1 \\ \text{Darks, Jack weights} & [3 & -3 & -4 & 4 & 2 & 1 & 3 & 3 & 4 & 0 \\ \text{Darks, Jack weights} & [3 & -3 & -4 & 4 & 2 & 1 & 3 & 3 & 4 & 0 \\ \text{Darks, Jack weights} & [3 & -4 & -1 & -5 & -5 & -5 & -5 & -5 & -5 & -5$</td><td>$\begin{array}{c} \text{Cleare, Shaquille} & (1 & 1 & 1 & 0 & 0 & 0 & 0 & 3 & 3 & 2 & 2 & 0 & 1 & 1 & 0 & 0 \\ \text{Jones, Andrew } & (3 & 3 & 0 & -2 & 1 & 4 & 2 & 1 & 3 & 3 & 1 & 4 & 1 & 0 & 1 \\ \text{Davis } r, \ \ \ \ \ \ \ \ \ \ \ \ \ \ \ \ \ \$</td></t<>	Cleare, Shaquille 1.1 0.0 0.0 Jones, Andrew 9 3.9 4.4 2 Davis Jr., Eric 6 6.14 2.6 0.0 0 Macch Jr., Keric 6 6.14 2.6 0.0 0 Macch Jr., Keric 6 6.14 2.6 0.0 0 Macch Jr., Keric 1.2 0.1 0.8 1 Young, Jacob 1.2 0.1 0.0 1.2 0 Som, Marcia 1.4 0.1 0.0 0 0 Som, Marcia 0.1 0.1 0.0 0 0 Totals 22-40 3.13 15.20 7 % 1st Hat: 2.6 2.50 2.74 1 8 6.3 Yurgina 77 • 22-6/D-5 St Hati 2.4 2.74 1 7 7 7 7 Adrian, Nathan f 2.4 0.5 0.0 1 1 2.4 0.5 0.0	Cleare, Shaquille 1 1-0 0-0 0 0 Jones, Andrew 9 3 4-4 2 1 Davis Jr., Fric 9 6-14 2-6 0-0 0 4 2 Davis Jr., Fric 9 6-14 2-6 0-0 0 4 2 Macch Jr., Kernin 9 3-8 4-8 1 7-8 4 2 Stands, James 0-1 1-0 1 0-0 1 1 4 0-1 0-0 1 0 0 0 0 0 0 0 0 1 1 0-0 1 0 0 0 0 1 1 0 0 0 0 0 1 1 0 0 0 1 1 0 0 0 0 1 1 0 0 0 1 1 0 0 0 1 0 1 1 0	Cleare, Shaquille r 1.1 0.0 0.0 0 3 3 Davis Jr., Eric 9 7.3 4.4 2.1 3 Davis Jr., Eric 9 6.14 2.6 0.0 0 4 2.1 Davis Jr., Eric 9 6.14 2.6 0.0 0 4 4 Macch Jr., Kerning 3.8 0.1 7.8 1 4 0.1 1 1 1 1 1 1 1 1 0 1 1 1 1 1 1 1 0 1 1 1 0 1	Cleare, Shaquille r 1.1 0.0 0.0 0 3 3 3 Davis Jr., Eric 9 1.3 4.4 2 1.3 3 Davis Jr., Eric 9 6.14 2.6 0.0 0 4 4 2 1.3 3 Davis Jr., Eric 9 6.14 2.6 0.0 0 4 4 2 1 3 3 Mach Jr., Keric 9 6.8 0.1 7.8 1 4.5 1 Young, Jacob 1.2 0.1 0.0 1 1 2 5 0 Samks, James 0.1 0.1 0.0 0	Cleare, Shaquille 1 1 0.0 0 0 3 3 2 2 Jones, Andrew 9 3-9 1-3 4.4 2 1 3 3 11 Davis, Jr., Eric 6 6-14 2-6 0-0 0 4 2 1 3 3 11 Davis, Jr., Eric 6 6-14 2-6 0-0 0 1 4 2 1 3 3 11 Macch, Jr., Kerwis 3 8-0 7 8 8 1 7 8 1 1 1 1 1 1 1 0 0 0 1 1 2 0<	$ \begin{array}{c} \text{Cleare, Shaquille} & (1, 1) & 0, 0 & 0, 0 & 0 & 3 & 3 & 2 & 2 & 0 \\ \text{Dores, Andrew } & (3, 9) & 1-3 & 4+4 & 2 & 1 & 3 & 3 \\ \text{Davis, Ir, Fric } & (6, 14 & 2-6 & 0-0 & 0 & 4 & 4 & 2 & 1 & 3 & 3 \\ \text{Young, Jacob} & 1-2 & 0-1 & 0-0 & 1 & 4 & 5 & 1 & 1 & 3 & 3 \\ \text{Young, Jacob} & 1-2 & 0-1 & 0-0 & 1 & 4 & 5 & 1 & 1 & 3 & 3 \\ \text{Young, Jacob} & 1-2 & 0-1 & 0-0 & 1 & 0 & 1 & 2 & 2 & 1 & 0 & 0 \\ \text{Banks, James} & 0-1 & 1-4 & 0-1 & 0-0 & 0 & 0 & 1 & 0 & 0 & 0 & 0 & 0 \\ \text{Yancy, Kendal} & 1-4 & 0-1 & 0-0 & 0 & 0 & 0 & 0 & 0 & 0 & 0 & 0 \\ \text{Team} & 0-1 & 0-1 & 0-0 & 0 & 0 & 0 & 0 & 0 & 0 & 0 & 0 &$	$ \begin{array}{c} \text{Cleare, Shaquille} & r & 1-1 & 0-0 & 0-0 & 0 & 3 & 3 & 2 & 2 & 0 & 1 \\ \text{Jones, Andrew } & g & 3-9 & 1-3 & 4-4 & 2 & 1 & 3 & 3 & 11 & 4 & 1 \\ \text{Davis Jr., Fric } & g & 6-14 & 2-6 & 0-0 & 0 & 4 & 4 & 2 & 14 & 0 & 4 \\ \text{Rach Jr., Kernie } & g & 8-11 & 4-5 & 1 & 4-5 & 1 & 13 & 3 & 4 & 4 \\ \text{Young, Jacob} & 1-2 & 0-1 & 0-0 & 1 & 0 & 1 & 2 & 2 & 0 & 1 \\ \text{Banks, James} & 0-1 & 2-0 & 1 & 5 & 5 & 0 & 1 & 0 & 0 & 0 & 0 & 0 \\ \text{Young, Marching } & 1-4 & 0-1 & 0-0 & 1 & 0 & 1 & 2 & 2 & 1 & 0 \\ \text{Young, Jacob} & 1-4 & 0-1 & 0-0 & 0 & 0 & 0 & 0 & 0 & 0 & 0 & 0 \\ \text{Tammeline } & 0-1 & 0-1 & 0-0 & 0 & 0 & 0 & 0 & 0 & 0 & 0 & 0 \\ \hline \text{Teammeline } & 1-4 & 0-1 & 0-0 & 0 & 1 & 1 & 2 & 1 & 0 & 0 \\ \hline \text{Teammeline } & 1-2 & 2-49 & 3-73 & 15-6 & 21 & 9-15 \\ \text{% 1st Hatt : 2-8 & 250\% & 2nd haft : 1-23 & 47\% & Game: 2-20 & 724 & 31\% \\ \text{% 1st Hatt : 2-8 & 250\% & 2nd haft : 1-9 & 77\% & Game: 2-16 & 27\% \\ \text{St Hafter : 8-11 & 72.7\% & 2nd haft : 1-9 & 77\% & Game: 1-20 & 75\% \\ \text{St Hight ing - 8-1 & 72.8 & 1-16 & 0-10 & 1-0 & 0 & 0 & 0 & 0 & 0 \\ \hline \text{Carter, Isyon } & g & 9-17 & 2-6 & 4-4 & 0 & 10 & 2 & 24 & 4 & 10 \\ \text{Macon, Ellyah } f & 4-4 & 0-0 & 2-2 & 0-1 & 1-2 & 2 & 6 & 1 & 2 \\ \text{Philes Jr., Darg } & g & 0-5 & 0-1 & 1-2 & 0 & 1 & 3 & 2 & 0 & 1 & 3 \\ \text{Philles Jr., Darg } & g & 0-5 & 0-1 & 1-2 & 0 & 1 & 3 & 2 & 0 & 1 & 3 \\ \text{Philles Jr., Darg } & 0-5 & 0-0 & 1 & 0 & 1 & 0 & 4 & 4 & 1 \\ \text{Bolden, James} & 0-1 & 0-1 & 0-0 & 0 & 0 & 0 & 0 & 0 & 0 \\ \text{Or or Harge, James} & 0-1 & 0-1 & 0-0 & 0 & 0 & 0 & 0 & 0 \\ \end{array}$	$ \begin{array}{c} \text{Cleare, Shaquille} & [1 & 1-1 & 0.0 & 0.0 & 0 & 3 & 3 & 2 & 2 & 0 & 1 & 1 \\ \text{Darks, Jack weights} & [3 & -3 & -4 & 4 & 2 & 1 & 3 & 3 & 4 & 0 \\ \text{Darks, Jack weights} & [3 & -3 & -4 & 4 & 2 & 1 & 3 & 3 & 4 & 0 \\ \text{Darks, Jack weights} & [3 & -4 & -1 & -5 & -5 & -5 & -5 & -5 & -5 & -5$	$ \begin{array}{c} \text{Cleare, Shaquille} & (1 & 1 & 1 & 0 & 0 & 0 & 0 & 3 & 3 & 2 & 2 & 0 & 1 & 1 & 0 & 0 \\ \text{Jones, Andrew } & (3 & 3 & 0 & -2 & 1 & 4 & 2 & 1 & 3 & 3 & 1 & 4 & 1 & 0 & 1 \\ \text{Davis } r, \ \ \ \ \ \ \ \ \ \ \ \ \ \ \ \ \ \ $

Score by periods	1st	2nd	Total		In	Off	2nd	Fast	
Texas	32	30	62	Points	Paint	T/O	Chance		Bench
West Virginia	46	31	77	UT	30 16	13 14	7	2	36
ast FG - UT 2nd-04:47, WVU 2nd- argest lead - UT by 10 1st-15:28, JT led for 07:47. WVU led for 29:2	WVU B	y 20 2					- 1 time. ged - 1 ti		

Recap

Jevon Carter matched his season-high with 24 points and Lamont West came off the bench to score 23 to lead 12th-ranked West Virginia to a 77-62 victory over Texas at the WVU Coliseum in Morgantown on ESPN's Big Monday..

The Mountaineers improved to 22-6 overall, but that was secondary to what happened near the end of the first half when West Virginia coach Bob Huggins went to his knees and grabbed his chest following a timeout.

A hushed silence fell over the 10,460 inside the arena as it took a moment for Huggins to be helped to his feet. He said afterward that he felt light headed and his heart defibrillator went off and it gave him a shock. After communicating with his personal doctor, who was at the game, he continued to coach without any issues.

"I was a little light headed and when the defibrillator goes off it feels like a horse kicks you," Huggins said on his postgame radio show. He said it happened to him once before, "And I didn't like it either time."

After a slow start, Huggins' team used a 21-3 run to turn an early 12-2 deficit into a 16-point advantage with 1:43 remaining in the first half. West was the catalyst, draining five of his seven 3-point attempts to score 20 by halftime.

At the game was Lamont's mother, Tonya, a former star player at Purdue in the mid-1990s. His mother was also here for the Oklahoma State game on February 4 when he scored a then-season-high 21 points.

"We ran a bunch of things for him," Huggins said. "When he made his first couple it was against the zone and they just didn't pay attention to him and then we tried to run some stuff to iso him on the side that Lamont was on and that worked. And then we ran some John Beilein 'football' for him and we ran some stuff we used to run for KJ (Kevin Jones) for him and he just kept making shots."

In the second half, Jevon Carter took over and scored 11 of his game-high 24, matching the season-high 24 he scored two nights prior against Texas Tech.

The junior guard also grabbed 10 rebounds, handed out four assists and made a steal in 38 minutes of work.

Junior forward Elijah Macon continued his outstanding work with 10 points and a pair of rebounds.

The Longhorns got 17 points and seven rebounds from freshman Jarrett Allen

Notebook

 West Virginia swept the season series against Texas for the second time since joining the Big 12. The other was the 2013 season, WVU's first season in the Big 12.





2016-17 Mountaineer Basketball West Virginia Combined Team Statistics (as of Feb 23, 2017) All games



RECORD:	OVERALL	HOME	AWAY	NEUTRAL
ALL GAMES	22-6	15-2	5-3	2-1
CONFERENCE	10-5	6-2	4-3	0-0
NON-CONFERENCE	12-1	9-0	1-0	2-1

					Total		3-Poir	nt	F-Thro	w	Rebounds											
##	Player	gp-gs	min	avg	fg-fga	fg%	3fg-fga	3fg%	ft-fta	ft%	off	def	tot	avg	pf	dq	а	to	blk	stl	pts	avg
02	Carter, Jevon	28-28	864	30.9	121-267	.453	46-132	.348	66-87	.759	23	109	132	4.7	68	0	115	53	5	78	354	12.6
23	Ahmad, Esa	27-27	650	24.1	111-224	.496	12-33	.364	81-120	.675	49	63	112	4.1	56	1	45	50	18	29	315	11.7
11	Adrian, Nathan	28-28	835	29.8	96-222	.432	30-90	.333	67-92	.728	78	94	172	6.1	58	0	83	42	8	40	289	10.3
12	Phillip, Tarik	28-11	663	23.7	86-201	.428	27-72	.375	67-95	.705	18	61	79	2.8	56	1	84	42	9	53	266	9.5
04	Miles Jr., Daxter	24-18	500	20.8	80-172	.465	29-89	.326	25-45	.556	26	25	51	2.1	49	0	41	21	2	34	214	8.9
15	West, Lamont	28-0	337	12.0	55-127	.433	32-81	.395	36-44	.818	22	35	57	2.0	48	0	15	9	8	9	178	6.4
00	Myers, Teyvon	28-0	388	13.9	63-148	.426	12-26	.462	38-53	.717	13	24	37	1.3	28	0	44	33	1	16	176	6.3
45	Macon, Elijah	26-19	356	13.7	55-89	.618	0-0	.000	34-52	.654	33	57	90	3.5	54	1	11	25	9	5	144	5.5
20	Watkins, Brandon	27-8	366	13.6	62-103	.602	0-0	.000	20-40	.500	33	56	89	3.3	47	1	8	18	16	11	144	5.3
50	Konate, Sagaba	28-1	318	11.4	53-93	.570	0-0	.000	25-39	.641	38	42	80	2.9	56	0	9	25	40	11	131	4.7
03	Bolden, James	20-0	142	7.1	30-64	.469	20-45	.444	7-12	.583	7	14	21	1.1	19	0	8	9	1	6	87	4.4
25	Bender, Maciej	18-0	116	6.4	12-33	.364	1-6	.167	9-16	.563	11	14	25	1.4	13	0	7	4	6	2	34	1.9
13	Long, James	12-0	70	5.8	7-18	.389	6-14	.429	2-3	.667	1	2	3	0.3	7	0	3	2	0	8	22	1.8
14	Harler, Chase	14-0	89	6.4	8-26	.308	4-11	.364	3-7	.429	1	5	6	0.4	9	0	7	3	0	6	23	1.6
21	Routt, Logan	11-0	31	2.8	4-5	.800	0-0	.000	4-6	.667	8	4	12	1.1	6	0	1	2	3	0	12	1.1
	Team										45	35	80		4			11				
	Total	28	5725		843-1792	.470	219-599	.366	484-711	.681	406	640	1046	37.4	578	4	481	349	126	308	2389	85.3
	Opponents	28	5725		625-1478	.423	187-535	.350	428-630	.679	315	647	962	34.4	613	21	339	604	96	155	1865	66.6

TEAM STATISTICS	WVU	OPP	_	Date	Opponent		Score	Att.
SCORING	2389	1865	_	11/11/16	MOUNT ST. MARY'S	W	87-59	10510
Points per game	85.3	66.6		11/14/16	MISSISSIPPI VALLEY STATE	W	107-66	7807
Scoring margin	+18.7	-	+	11/20/16	NEW HAMPSHIRE	W	100-41	8842
FIELD GOALS-ATT	843-1792	625-1478	٨	11/24/16	vs Illinois	W	89-57	2451
Field goal pct	.470	.423	۸	11/25/16	vs Temple	L	77-81	3713
3 POINT FG-ATT	219-599	187-535	+	11/28/16	MANHATTAN	W	108-61	8190
3-point FG pct	.366	.350		12/03/16	at Virginia	W	66-57	14623
3-pt FG made per game	7.8	6.7	#	12/07/16	vs Western Carolina	W	90-37	8384
				12/10/16	VMI	W	90-55	9023
				12/17/16	UMKC	W	112-67	8800
				12/20/16	RADFORD	W	84-57	8311
				12/23/16	NORTHERN KENTUCKY	W	92-61	10197
		34.4	*		at Oklahoma State	W	92-75	13611
		-	*	01/03/17	at Texas Tech	Lot	76-77	10013
			*	01/07/17	TCU	W	82-70	12568
			*	01/10/17	BAYLOR	W	89-68	14632
			*	01/14/17	at Texas	W		10751
		21.6	*	01/18/17	OKLAHOMA	Lot		11895
		-	*	01/21/17	at Kansas State	L	75-79	12528
			*	01/24/17	KANSAS	W	85-69	13694
			\$		TEXAS A&M	W		12836
			*			W		
			*			L		
			*			W		
			*			W		
	1/-11189		*			Lot		
Neutral site-Avg/Game	-	3-4849	*			Wo2		
	0 I 0T 0T		*	02/20/17	TEXAS	W	77-62	10460
	2nd UI UI							
5								
Opponents 839	981 41	4 1865						
			*	= Conference	game			
FREE THROWS-ATTFree throw pctF-Throws made per gameReBOUNDSRebounds per gameRebounding marginASSISTSAssists per gameTURNOVERSTurnovers per gameTurnover marginAssist/turnover ratioSTEALSSteals per gameBLOCKSBlocks per gameATTENDANCEHome games-Avg/GameNeutral site-Avg/GameNeutral site-Avg/GameNeutral site-Avg/GameNest Virginia1154Opponents839	1188 34 1	339 12.1 604 21.6	- - - - + * *	12/17/16 12/20/16 12/23/16 12/30/16 01/03/17 01/07/17 01/10/17 01/14/17 01/21/17 01/24/17 01/24/17 01/28/17 01/31/17 02/04/17 02/08/17 02/11/17 02/13/17 02/13/17 02/18/17 02/20/17	UMKC RADFORD NORTHERN KENTUCKY at Oklahoma State at Texas Tech TCU BAYLOR at Texas OKLAHOMA at Kansas State KANSAS TEXAS A&M at Iowa State OKLAHOMA STATE at Oklahoma KANSAS STATE at Oklahoma KANSAS STATE at Kansas TEXAS TECH TEXAS Tip-Off, Morgantown, W.Va. Fip-Off, Brooklyn, N.Y. V.Va. Challenge	W W U Lot W U Lot L W W W L U L U	112-67 84-57 92-61 92-75 76-77 82-70 89-68 74-72 87-89 75-79	8800 8311 10197 13611 10013 12568 14632 10751 11895 12528 13694



2016-17 Mountaineer Basketball West Virginia Combined Team Statistics (as of Feb 20, 2017) Conference games



RECORD:	OVERALL	HOME	AWAY	NEUTRAL
ALL GAMES	10-5	6-2	4-3	0-0
CONFERENCE	10-5	6-2	4-3	0-0
NON-CONFERENCE	0-0	0-0	0-0	0-0

					Total		3-Poir	nt	F-Thro	w	Rebounds											
##	Player	gp-gs	min	avg	fg-fga	fg%	3fg-fga	3fg%	ft-fta	ft%	off	def	tot	avg	pf	dq	а	to	blk	stl	pts	avg
02	Carter, Jevon	15-15	508	33.9	75-168	.446	27-80	.338	40-53	.755	15	67	82	5.5	46	0	60	32	0	37	217	14.5
11	Adrian, Nathan	15-15	495	33.0	50-110	.455	21-50	.420	37-51	.725	35	56	91	6.1	36	0	36	28	7	22	158	10.5
23	Ahmad, Esa	14-14	343	24.5	53-107	.495	4-12	.333	36-48	.750	19	31	50	3.6	34	1	19	31	11	13	146	10.4
12	Phillip, Tarik	15-5	396	26.4	43-117	.368	15-41	.366	52-67	.776	11	31	42	2.8	38	1	49	28	9	28	153	10.2
04	Miles Jr., Daxter	14-11	326	23.3	46-108	.426	12-52	.231	15-27	.556	19	18	37	2.6	30	0	22	12	1	15	119	8.5
15	West, Lamont	15-0	197	13.1	29-65	.446	22-49	.449	14-15	.933	9	20	29	1.9	28	0	5	5	3	2	94	6.3
45	Macon, Elijah	14-8	202	14.4	32-44	.727	0-0	.000	17-21	.810	17	34	51	3.6	36	1	4	17	6	1	81	5.8
50	Konate, Sagaba	15-0	189	12.6	30-49	.612	0-0	.000	14-18	.778	23	22	45	3.0	35	0	5	14	19	5	74	4.9
03	Bolden, James	9-0	46	5.1	14-29	.483	9-19	.474	4-6	.667	2	5	7	0.8	8	0	4	4	0	1	41	4.6
00	Myers, Teyvon	15-0	181	12.1	22-64	.344	4-12	.333	14-23	.609	6	12	18	1.2	10	0	29	19	0	4	62	4.1
20	Watkins, Brandon	15-7	195	13.0	25-46	.543	0-0	.000	5-11	.455	14	23	37	2.5	31	1	4	11	4	1	55	3.7
21	Routt, Logan	2-0	3	1.5	1-1	1.000	0-0	.000	0-0	.000	1	0	1	0.5	0	0	0	0	0	0	2	1.0
25	Bender, Maciej	7-0	33	4.7	2-10	.200	0-2	.000	0-0	.000	2	3	5	0.7	4	0	3	1	2	1	4	0.6
13	Long, James	2-0	3	1.5	0-0	.000	0-0	.000	0-0	.000	0	0	0	0.0	0	0	0	0	0	0	0	0.0
14	Harler, Chase	4-0	8	2.0	0-1	.000	0-1	.000	0-0	.000	0	0	0	0.0	0	0	0	0	0	0	0	0.0
	Team										21	18	39		2			8				
	Total	15	3125		422-919	.459	114-318	.358	248-340	.729	194	340	534	35.6	338	4	240	210	62	130	1206	80.4
	Opponents	15	3125		359-802	.448	104-273	.381	267-383	.697	156	340	496	33.1	313	10	191	266	47	91	1089	72.6

TEAM STATISTICS	WVU	OPP		Date	Opponent		Score	Att.
SCORING	1206	1089	*	12/30/16	at Oklahoma State	W	92-75	13611
Points per game	80.4	72.6	*	01/03/17	at Texas Tech	Lot	76-77	10013
Scoring margin	+7.8	-	*	01/07/17	TCU	W	82-70	12568
FIELD GOALS-ATT	422-919	359-802	*	01/10/17	BAYLOR	W	89-68	14632
Field goal pct	.459	.448	*	01/14/17	at Texas	W	74-72	10751
3 POINT FG-ATT	114-318	104-273	*	01/18/17	OKLAHOMA	Lot	87-89	11895
3-point FG pct	.358	.381	*	01/21/17	at Kansas State	L	75-79	12528
3-pt FG made per game	7.6	6.9	*	01/24/17	KANSAS	W	85-69	13694
FREE THROWS-ATT	248-340	267-383	*	01/31/17	at Iowa State	W	85-72	14384
Free throw pct	.729	.697	*	02/04/17	OKLAHOMA STATE	L	75-82	14225
F-Throws made per game	16.5	17.8	*	02/08/17	at Oklahoma	W	61-50	8608
REBOUNDS	534	496	*	02/11/17	KANSAS STATE	W	85-66	14074
Rebounds per game	35.6	33.1	*	02/13/17	at Kansas	Lot	80-84	16300
Rebounding margin	+2.5	-	*	02/18/17	TEXAS TECH	Wo2	83-74	14150
ASSISTS	240	191	*	02/20/17	TEXAS	W	77-62	10460
Assists per game	16.0	12.7						
TURNOVERS	210	266	+	NIT Season	Tip-Off, Morgantown, W.Va.			
Turnovers per game	14.0	17.7	^	NIT Season 1	Fip-Off, Brooklyn, N.Y.			
Turnover margin	+3.7	-	#	Charleston, V	V.Va.			
Assist/turnover ratio	1.1	0.7	\$	SEC/Big 12 (Challenge			
STEALS	130	91		= Conference				
Steals per game	8.7	6.1			-			
BLOCKS	62	47						
Blocks per game	4.1	3.1						
ATTENDANCE	105698	86195						
Home games-Avg/Game	8-13212	7-12314						
Neutral site-Avg/Game	-	0-0						

Score by Periods	1st	2nd	OT	OT2	Totals
West Virginia	570	589	34	13	1206
Opponents	500	544	41	4	1089



2016-17 Mountaineer Basketball West Virginia Season Schedule/Results & Leaders (as of Feb 23, 2017) All games



RECORD:	OVERALL	HOME	AWAY	NEUTRAL
ALL GAMES	22-6	15-2	5-3	2-1
CONFERENCE	10-5	6-2	4-3	0-0
NON-CONFERENCE	12-1	9-0	1-0	2-1

Date	Opponent		Score		Att.	High Points	High Rebounds
11/11/16	MOUNT ST. MARY'S	W	87-59		10510	(13)Adrian, Nathan	(8)Watkins, Brandon
							(8)West, Lamont
11/14/16	MISSISSIPPI VALLEY STATE	W	107-66		7807	(15)Adrian, Nathan	(14)Adrian, Nathan
11/20/16	+NEW HAMPSHIRE	W	100-41		8842	(14)Ahmad, Esa	(8)Ahmad, Esa
11/24/16	^vs Illinois	W	89-57		2451	(13)Adrian, Nathan	(8)Adrian, Nathan
11/25/16	^vs Temple		77-81	L	3713	(19)Ahmad, Esa	(7)Adrian, Nathan
11/28/16	+MANHATTAN	W	108-61		8190	(19)Ahmad, Esa	(7)Adrian, Nathan
12/03/16	at Virginia	W	66-57		14623	(11)Carter, Jevon	(7)Ahmad, Esa
12/07/16	#vs Western Carolina	W	90-37		8384	(14)Ahmad, Esa	(8)Ahmad, Esa
12/10/16	VMI	W	90-55		9023	(20)Miles Jr., Daxter	(10)Watkins, Brandon
12/17/16	UMKC	W	112-67		8800	(13)Adrian, Nathan	(7)Macon, Elijah
12/20/16	RADFORD	W	84-57		8311	(17)Ahmad, Esa	(6)Adrian, Nathan
12/23/16	NORTHERN KENTUCKY	W	92-61		10197	(16)Phillip, Tarik	(8)Adrian, Nathan
12/30/16	*at Oklahoma State	W	92-75		13611	(22)Miles Jr., Daxter	(8)Adrian, Nathan
01/03/17	*at Texas Tech		76-77	Lot	10013	(13)Ahmad, Esa	(6)Ahmad, Esa
							(6)Adrian, Nathan
01/07/17	*TCU	W	82-70		12568	(22)Miles Jr., Daxter	(9)Adrian, Nathan
01/10/17	*BAYLOR	W	89-68		14632	(22)Adrian, Nathan	(6)Adrian, Nathan
01/14/17	*at Texas	W	74-72		10751	(17)Carter, Jevon	(6)Adrian, Nathan
01/18/17	*OKLAHOMA		87-89	Lot	11895	(23)Carter, Jevon	(11)Carter, Jevon
01/21/17	*at Kansas State		75-79	L	12528	(20)Phillip, Tarik	(10)Carter, Jevon
01/24/17	*KANSAS	W	85-69		13694	(27)Ahmad, Esa	(8)Carter, Jevon
01/28/17	\$TEXAS A&M	W	81-77		12836	(19)Carter, Jevon	(9)Carter, Jevon
01/31/17	*at Iowa State	W	85-72		14384	(23)Adrian, Nathan	(11)Adrian, Nathan
02/04/17	*OKLAHOMA STATE		75-82	L	14225	(21)West, Lamont	(5)Macon, Elijah
02/08/17	*at Oklahoma	W	61-50		8608	(17)Bolden, James	(7)Adrian, Nathan
02/11/17	*KANSAS STATE	W	85-66		14074	(19)Carter, Jevon	(9)Carter, Jevon
							(9)West, Lamont
02/13/17	*at Kansas		80-84	Lot	16300	(20)Ahmad, Esa	(8)Macon, Elijah
02/18/17	*TEXAS TECH	Wo2	83-74		14150	(24)Carter, Jevon	(12)Macon, Elijah
02/20/17	*TEXAS	W	77-62		10460	(24)Carter, Jevon	(10)Carter, Jevon

+ NIT Season Tip-Off, Morgantown, W.Va. ^ NIT Season Tip-Off, Brooklyn, N.Y. # Charleston, W.Va. \$ SEC/Big 12 Challenge * = Conference game

Attendance Summary	Games	Attend	Avg/Game
Home	17	190214	11189
Away	8	100818	12602
Neutral	3	14548	4849
Total	28	305580	10914



2016-17 Mountaineer Basketball West Virginia Team Game-by-Game (as of Feb 23, 2017) All games



TEAM STATISTICS

				Total		3-Pointe	ers	Free thr	ows		Rebou	inds								
Opponent	Date	Score		fg-fga	pct	3fg-fga	pct	ft-fta	pct	off	def	tot	avg	pf	а	t/o	blk	stl	pts	avg
MOUNT ST. MARY'S	11/11/16	87-59	W	32-67	.478	6-18	.333	17-29	.586	19	26	45	45.0	21	12	13	7	6	87	87.0
MISSISSIPPI VALLEY STA	11/14/16	107-66	W	41-83	.494	9-25	.360	16-22	.727	18	31	49	47.0	23	29	10	6	16	107	97.0
NEW HAMPSHIRE	11/20/16	100-41	W	37-68	.544	15-32	.469	11-20	.550	10	26	36	43.3	16	24	11	4	19	100	98.0
vs Illinois	11/24/16	89-57	W	33-72	.458	6-19	.316	17-30	.567	19	25	44	43.5	19	15	6	3	15	89	95.8
vs Temple	11/25/16	77-81	L	29-67	.433	8-20	.400	11-18	.611	20	18	38	42.4	23	14	16	1	8	77	92.0
MANHATTAN	11/28/16	108-61	W	35-74	.473	8-18	.444	30-43	.698	19	21	40	42.0	17	24	11	5	18	108	94.7
at Virginia	12/03/16	66-57	W	23-51	.451	4-15	.267	16-19	.842	8	20	28	40.0	16	13	8	1	10	66	90.6
vs Western Carolina	12/07/16	90-37	W	30-61	.492	8-26	.308	22-31	.710	13	23	36	39.5	13	24	13	8	21	90	90.5
VMI	12/10/16	90-55	W	27-61	.443	10-19	.526	26-42	.619	23	26	49	40.6	20	19	12	6	10	90	90.4
UMKC	12/17/16	112-67	W	41-77	.532	11-32	.344	19-27	.704	18	22	40	40.5	17	21	7	5	16	112	92.6
RADFORD	12/20/16	84-57	W	32-65	.492	5-14	.357	15-31	.484	17	20	37	40.2	18	14	10	6	11	84	91.8
NORTHERN KENTUCKY	12/23/16	92-61	W	32-62	.516	4-17	.235	24-36	.667	11	23	34	39.7	24	13	8	8	17	92	91.8
at Oklahoma State	12/30/16	92-75	W	33-60	.550	6-16	.375	20-26	.769	13	20	33	39.2	29	24	12	6	8	92	91.8
at Texas Tech	01/03/17	76-77	Lot	28-59	.475	7-21	.333	13-24	.542	12	20	32	38.6	26	15	14	3	9	76	90.7
TCU	01/07/17	82-70	W	33-72	.458	7-23	.304	9-14	.643	20	18	38	38.6	18	23	9	5	8	82	90.1
BAYLOR	01/10/17	89-68	W	33-69	.478	9-20	.450	14-23	.609	14	18	32	38.2	20	20	12	6	15	89	90.1
at Texas	01/14/17	74-72	W	24-52	.462	4-18	.222	22-32	.688	10	19	29	37.6	21	6	15	3	8	74	89.1
OKLAHOMA	01/18/17	87-89	Lot	31-71	.437	7-25	.280	18-29	.621	18	26	44	38.0	21	17	13	9	6	87	89.0
at Kansas State	01/21/17	75-79	L	23-55	.418	8-21	.381	21-24	.875	14	23	37	37.9	30	11	23	2	7	75	88.3
KANSAS	01/24/17	85-69	W	29-60	.483	8-20	.400	19-23	.826	13	26	39	38.0	18	22	8	4	9	85	88.1
TEXAS A&M	01/28/17	81-77	W	29-65	.446	11-26	.423	12-23	.522	17	19	36	37.9	13	19	14	4	11	81	87.8
at Iowa State	01/31/17	85-72	W	29-60	.483	10-21	.476	17-20	.850	12	24	36	37.8	16	13	15	4	7	85	87.6
OKLAHOMA STATE	02/04/17	75-82	L	26-54	.481	12-33	.364	11-15	.733	7	9	16	36.9	24	17	9	2	5	75	87.1
at Oklahoma	02/08/17	61-50	W	20-54	.370	9-19	.474	12-16	.750	10	22	32	36.7	17	12	14	8	12	61	86.0
KANSAS STATE	02/11/17	85-66	W	32-64	.500	4-12	.333	17-21	.810	13	34	47	37.1	30	15	18	2	6	85	86.0
at Kansas	02/13/17	80-84	Lot	26-63	.413	8-21	.381	20-29	.690	12	32	44	37.3	31	12	21	3	11	80	85.7
TEXAS TECH	02/18/17	83-74	Wot	27-65	.415	5-24	.208	24-31	.774	16	27	43	37.6	19	13	15	0	12	83	85.6
TEXAS	02/20/17	77-62	W	28-61	.459	10-24	.417	11-13	.846	10	22	32	37.4	18	20	12	5	7	77	85.3
West Virginia		2389		843-1792	.470	219-599	.366	484-711	.681	406	640	1046	37.4	578	481	349	126	308	2389	85.3
Opponents		1865		625-1478	.423	187-535	.350	428-630	.679	315	647	962	34.4	613	339	604	96	155	1865	66.6

Games played: 28 Points/game: 85.3 FG Pct: 47.0 3FG Pct: 36.6 FT Pct: 68.1 Rebounds/game: 37.4 Assists/game: 17.2 Turnovers/game: 12.5 Assist/turnover ratio: 1.4 Steals/game: 11.0 Blocks/game: 4.5



2016-17 Mountaineer Basketball West Virginia Opponent Game-by-Game (as of Feb 23, 2017) All games



OPPONENT STATISTICS

				Total		3-Pointe	ers	Free thre	ows		Rebou	nds								
Opponent	Date	Score		fg-fga	pct	3fg-fga	pct	ft-fta	pct	off	def	tot	avg	pf	а	t/o	blk	stl	pts	avg
MOUNT ST. MARY'S	11/11/16	87-59	W	19-54	.352	7-24	.292	14-20	.700	11	21	32	32.0	25	10	21	5	6	59	59.0
MISSISSIPPI VALLEY STA	11/14/16	107-66	W	22-54	.407	5-13	.385	17-27	.630	9	27	36	34.0	18	13	26	4	5	66	62.5
NEW HAMPSHIRE	11/20/16	100-41	W	14-46	.304	4-21	.190	9-12	.750	8	28	36	34.7	18	8	34	2	4	41	55.3
vs Illinois	11/24/16	89-57	W	22-56	.393	4-17	.235	9-17	.529	16	24	40	36.0	24	10	24	1	2	57	55.8
vs Temple	11/25/16	77-81	L	25-52	.481	10-19	.526	21-24	.875	10	23	33	35.4	16	16	19	10	7	81	60.8
MANHATTAN	11/28/16	108-61	W	22-57	.386	6-22	.273	11-19	.579	18	23	41	36.3	30	10	40	6	5	61	60.8
at Virginia	12/03/16	66-57	W	22-48	.458	6-19	.316	7-13	.538	7	21	28	35.1	17	13	14	3	4	57	60.3
vs Western Carolina	12/07/16	90-37	W	13-50	.260	4-18	.222	7-10	.700	14	22	36	35.2	25	10	34	2	5	37	57.4
VMI	12/10/16	90-55	W	19-54	.352	8-25	.320	9-16	.563	13	16	29	34.6	32	14	22	6	6	55	57.1
UMKC	12/17/16	112-67	W	25-54	.463	9-28	.321	8-14	.571	10	25	35	34.6	24	15	27	1	5	67	58.1
RADFORD	12/20/16	84-57	W	17-46	.370	8-19	.421	15-25	.600	15	25	40	35.1	23	10	29	1	6	57	58.0
NORTHERN KENTUCKY	12/23/16	92-61	W	19-48	.396	2-16	.125	21-32	.656	13	26	39	35.4	28	4	25	1	3	61	58.2
at Oklahoma State	12/30/16	92-75	W	24-53	.453	7-19	.368	20-33	.606	14	18	32	35.2	20	15	19	3	3	75	59.5
at Texas Tech	01/03/17	76-77	Lot	25-49	.510	7-13	.538	20-30	.667	8	21	29	34.7	25	16	13	4	1	77	60.8
TCU	01/07/17	82-70	W	24-52	.462	5-14	.357	17-21	.810	11	22	33	34.6	15	14	18	0	5	70	61.4
BAYLOR	01/10/17	89-68	W	25-56	.446	4-14	.286	14-23	.609	17	24	41	35.0	21	12	29	4	6	68	61.8
at Texas	01/14/17	74-72	W	23-48	.479	8-22	.364	18-23	.783	6	22	28	34.6	23	12	19	4	4	72	62.4
OKLAHOMA	01/18/17	87-89	Lot	35-71	.493	4-16	.250	15-21	.714	14	27	41	34.9	23	11	12	5	7	89	63.9
at Kansas State	01/21/17	75-79	L	28-56	.500	6-17	.353	17-31	.548	12	19	31	34.7	19	14	16	1	12	79	64.7
KANSAS	01/24/17	85-69	W	25-59	.424	13-29	.448	6-15	.400	13	19	32	34.6	22	16	13	2	3	69	64.9
TEXAS A&M	01/28/17	81-77	W	27-57	.474	10-21	.476	13-18	.722	15	26	41	34.9	20	15	23	7	6	77	65.5
at Iowa State	01/31/17	85-72	W	23-58	.397	10-26	.385	16-19	.842	12	21	33	34.8	20	17	16	2	8	72	65.8
OKLAHOMA STATE	02/04/17	75-82	L	25-40	.625	8-13	.615	24-27	.889	8	22	30	34.6	20	12	19	0	4	82	66.5
at Oklahoma	02/08/17	61-50	W	16-48	.333	6-14	.429	12-17	.706	12	25	37	34.7	17	7	23	7	8	50	65.8
KANSAS STATE	02/11/17	85-66	W	16-46	.348	7-21	.333	27-40	.675	5	21	26	34.4	24	10	19	0	9	66	65.8
at Kansas	02/13/17	80-84	Lot	21-61	.344	9-26	.346	33-44	.750	12	30	42	34.7	27	12	15	5	11	84	66.5
TEXAS TECH	02/18/17	83-74	Wot	27-56	.482	7-16	.438	13-19	.684	5	25	30	34.5	22	14	20	3	4	74	66.8
TEXAS	02/20/17	77-62	W	22-49	.449	3-13	.231	15-20	.750	7	24	31	34.4	15	9	15	7	6	62	66.6
Opponents		1865		625-1478	.423	187-535	.350	428-630	.679	315	647	962	34.4	613	339	604	96	155	1865	66.6
West Virginia		2389		843-1792	.470	219-599	.366	484-711	.681	406	640	1046	37.4	578	481	349	126	308	2389	85.3

Games played: 28 Points/game: 66.6 FG Pct: 42.3 3FG Pct: 35.0 FT Pct: 67.9 Rebounds/game: 34.4 Assists/game: 12.1 Turnovers/game: 21.6 Assist/turnover ratio: 0.6 Steals/game: 5.5 Blocks/game: 3.4



2016-17 Mountaineer Basketball West Virginia Points-Rebounds-Assists (as of Feb 23, 2017) All games



				00	02	03	04	11	12	13
Opponent	Date	Score		MYERS, TEYV	CARTER, JEV	BOLDEN, JAM	MILES JR.,	ADRIAN,NAT	PHILLIP,TA	LONG, JAMES
MOUNT ST. MARY'S	11/11/16	87-59	W	8-1-1	10-2-2	6-2-0	DNP	13-3-3	9-3-2	0-0-0
MISSISSIPPI VALLEY STAT		107-66 100-41	W	12-4-1	10-1-8 12-3-3	5-3-1	DNP DNP	15-14-6	9-5-3	0-0-0
NEW HAMPSHIRE vs Illinois	11/20/16 11/24/16	89-57	W	11-3-2 8-2-1	12-3-3	6-0-2 3-1-0	8-0-2	12-7-4 13-8-3	10-5-4 7-2-0	6-0-2 0-0-0
vs Temple	11/25/16	77-81	L	15-1-0	6-4-2	DNP	3-2-3	13-7-4	13-3-1	DNP
MANHATTAN	11/28/16	108-61	W	6-3-2	6-4-4	5-4-0	11-3-2	15-7-5	3-2-2	10-0-1
at Virginia	12/03/16	66-57	W	6-0-2	11-2-5	DNP	7-1-0	10-5-4	7-2-2	DNP
vs Western Carolina	12/07/16	90-37	W	10-1-1	13-1-2	5-0-1	7-2-3	2-1-4	8-3-5	0-0-0
VMI	12/10/16	90-55	W	9-0-1	4-4-7	9-2-0	20-2-3	2-6-3	5-3-3	0-1-0
UMKC	12/17/16	112-67	W	10-2-1	10-3-6	2-0-0	12-1-3	13-3-2	5-3-5	6-0-0
RADFORD	12/20/16	84-57	W	2-1-0	15-4-5	0-2-0	8-2-0	9-6-2	13-4-5	0-1-0
NORTHERN KENTUCKY	12/23/16	92-61	W	13-1-2	11-7-4	2-0-0	9-1-0	9-8-3	16-1-2	0-1-0
at Oklahoma State at Texas Tech	12/30/16 01/03/17	92-75 76-77	W	3-0-4 5-0-3	15-3-6 11-4-6	DNP DNP	22-2-3 4-3-1	9-8-3 10-6-3	4-3-8 9-1-0	DNP DNP
TCU	01/03/17	82-70	W	0-2-1	13-2-5	DNP	22-7-2	4-9-5	3-0-6	DNP
BAYLOR	01/10/17	89-68	W	6-0-2	17-3-7	3-0-0	5-1-3	22-6-2	11-2-2	0-0-0
at Texas	01/14/17	74-72	Ŵ	16-1-0	17-4-3	DNP	7-1-1	8-6-0	12-4-1	DNP
OKLAHOMA	01/18/17	87-89	L	5-1-2	23-11-6	DNP	8-2-2	14-7-2	9-7-0	DNP
at Kansas State	01/21/17	75-79	L	4-1-1	14-10-1	0-0-0	11-6-2	9-5-3	20-3-1	DNP
KANSAS	01/24/17	85-69	W	0-1-1	9-8-9	DNP	10-2-3	11-5-2	10-4-4	DNP
TEXAS A&M	01/28/17	81-77	W	4-0-1	19-9-2	3-0-0	10-0-3	5-6-4	8-1-1	DNP
at Iowa State	01/31/17	85-72	W	8-2-3	4-1-4	8-1-0	9-2-3	23-11-0	15-3-1	DNP
OKLAHOMA STATE	02/04/17	75-82	L	4-0-3	9-3-2	0-0-1	4-0-1	9-3-3	15-1-5	DNP
at Oklahoma	02/08/17	61-50	W	0-2-2	7-2-2	17-2-1	DNP	13-7-2	4-2-3	DNP
KANSAS STATE	02/11/17 02/13/17	85-66 80-84	W	4-4-3 3-1-0	19-9-2 11-5-1	9-2-0 4-2-2	2-1-0 4-3-0	7-5-0 10-7-6	7-4-6 18-3-2	0-0-0 DNP
at Kansas TEXAS TECH	02/13/17	83-74	W	0-2-0	24-7-2	0-0-0	4-3-0	3-4-3	15-2-6	DNP
TEXAS	02/20/17	77-62	W	4-1-4	24-10-4	0-0-0	0-3-1	6-2-2	1-3-4	DNP
TENIS	02/20/17	11 02	**		21101	000	001	022	151	DIN
Ormanant	Data	Coore		14 14	15 WEST LAMON	20	21	23	25	45
Opponent	Date	Score		HARLER,CHA	WEST,LAMON	WATKINS,BR	ROUTT,LOGA	AHMAD,ESA	BENDER,MAC	MACON,ELIJ
MOUNT ST. MARY'S	11/11/16	87-59	W	HARLER,CHA 1-2-0	WEST,LAMON 7-8-0	WATKINS,BR 9-8-1	ROUTT,LOGA DNP	AHMAD,ESA 8-3-2	BENDER,MAC 0-1-0	MACON,ELIJ 5-3-1
MOUNT ST. MARY'S MISSISSIPPI VALLEY STAT	11/11/16 11/14/16	87-59 107-66	W W	HARLER,CHA 1-2-0 3-0-1	WEST,LAMON 7-8-0 12-1-2	WATKINS,BR 9-8-1 8-7-0	ROUTT,LOGA DNP 0-0-0	AHMAD,ESA 8-3-2 10-5-3	BENDER,MAC 0-1-0 9-1-1	MACON,ELIJ 5-3-1 6-1-1
MOUNT ST. MARY'S MISSISSIPPI VALLEY STAT NEW HAMPSHIRE	11/11/16 11/14/16 11/20/16	87-59 107-66 100-41	W W W	HARLER,CHA 1-2-0 3-0-1 9-1-2	WEST,LAMON 7-8-0 12-1-2 13-2-3	WATKINS,BR 9-8-1 8-7-0 DNP	ROUTT,LOGA DNP 0-0-0 2-2-0	AHMAD,ESA 8-3-2 10-5-3 14-8-2	BENDER,MAC 0-1-0 9-1-1 3-1-0	MACON,ELIJ 5-3-1 6-1-1 DNP
MOUNT ST. MARY'S MISSISSIPPI VALLEY STAT NEW HAMPSHIRE vs Illinois	11/11/16 11/14/16 11/20/16 11/24/16	87-59 107-66 100-41 89-57	W W W	HARLER,CHA 1-2-0 3-0-1 9-1-2 0-1-0	WEST,LAMON 7-8-0 12-1-2 13-2-3 7-2-1	WATKINS,BR 9-8-1 8-7-0 DNP 6-2-1	ROUTT,LOGA DNP 0-0-0 2-2-0 0-0-0	AHMAD,ESA 8-3-2 10-5-3 14-8-2 9-5-2	BENDER,MAC 0-1-0 9-1-1 3-1-0 4-4-0	MACON,ELIJ 5-3-1 6-1-1 DNP 9-6-0
MOUNT ST. MARY'S MISSISSIPPI VALLEY STAT NEW HAMPSHIRE vs Illinois vs Temple	11/11/16 11/14/16 11/20/16 11/24/16 11/25/16	87-59 107-66 100-41	W W W	HARLER,CHA 1-2-0 3-0-1 9-1-2	WEST,LAMON 7-8-0 12-1-2 13-2-3 7-2-1 0-1-0	WATKINS,BR 9-8-1 8-7-0 DNP	ROUTT,LOGA DNP 0-0-0 2-2-0 0-0-0 DNP	AHMAD,ESA 8-3-2 10-5-3 14-8-2	BENDER,MAC 0-1-0 9-1-1 3-1-0	MACON,ELIJ 5-3-1 6-1-1 DNP 9-6-0 4-3-1
MOUNT ST. MARY'S MISSISSIPPI VALLEY STAT NEW HAMPSHIRE vs Illinois	11/11/16 11/14/16 11/20/16 11/24/16 11/25/16 11/28/16	87-59 107-66 100-41 89-57 77-81	W W W L	HARLER,CHA 1-2-0 3-0-1 9-1-2 0-1-0 DNP	WEST,LAMON 7-8-0 12-1-2 13-2-3 7-2-1 0-1-0 6-1-0 8-2-0	WATKINS,BR 9-8-1 8-7-0 DNP 6-2-1 4-3-0 7-3-1 6-3-0	ROUTT,LOGA DNP 0-0-0 2-2-0 0-0-0	AHMAD,ESA 8-3-2 10-5-3 14-8-2 9-5-2 19-6-3	BENDER,MAC 0-1-0 9-1-1 3-1-0 4-4-0 DNP	MACON,ELIJ 5-3-1 6-1-1 DNP 9-6-0 4-3-1 3-0-1 2-1-0
MOUNT ST. MARY'S MISSISSIPPI VALLEY STAT NEW HAMPSHIRE vs Illinois vs Temple MANHATTAN	11/11/16 11/14/16 11/20/16 11/24/16 11/25/16 11/28/16 12/03/16 12/07/16	87-59 107-66 100-41 89-57 77-81 108-61 66-57 90-37	W W W L W	HARLER,CHA 1-2-0 3-0-1 9-1-2 0-1-0 DNP 3-1-2 DNP 1-1-0	WEST,LAMON 7-8-0 12-1-2 13-2-3 7-2-1 0-1-0 6-1-0 8-2-0 7-3-2	WATKINS,BR 9-8-1 8-7-0 DNP 6-2-1 4-3-0 7-3-1 6-3-0 4-3-1	ROUTT,LOGA DNP 0-0-0 2-2-0 0-0-0 DNP 3-3-0 DNP 0-2-1	AHMAD,ESA 8-3-2 10-5-3 14-8-2 9-5-2 19-6-3 19-0-2 9-7-0 14-8-3	BENDER,MAC 0-1-0 9-1-1 3-1-0 4-4-0 DNP 4-1-2 DNP 5-1-1	MACON,ELIJ 5-3-1 6-1-1 DNP 9-6-0 4-3-1 3-0-1 2-1-0 9-3-0
MOUNT ST. MARY'S MISSISSIPPI VALLEY STAT NEW HAMPSHIRE vs Illinois vs Temple MANHATTAN at Virginia vs Western Carolina VMI	11/11/16 11/14/16 11/20/16 11/24/16 11/25/16 11/28/16 12/03/16 12/07/16 12/10/16	87-59 107-66 100-41 89-57 77-81 108-61 66-57 90-37 90-55	W W W U W W W W	HARLER,CHA 1-2-0 3-0-1 9-1-2 0-1-0 DNP 3-1-2 DNP 1-1-0 0-0-0	WEST,LAMON 7-8-0 12-1-2 13-2-3 7-2-1 0-1-0 6-1-0 8-2-0 7-3-2 7-1-0	WATKINS,BR 9-8-1 8-7-0 DNP 6-2-1 4-3-0 7-3-1 6-3-0 4-3-1 11-10-0	ROUTT,LOGA DNP 0-0-0 2-2-0 0-0-0 DNP 3-3-0 DNP 0-2-1 0-0-0	AHMAD,ESA 8-3-2 10-5-3 14-8-2 9-5-2 19-6-3 19-0-2 9-7-0 14-8-3 12-7-1	BENDER,MAC 0-1-0 9-1-1 3-1-0 4-4-0 DNP 4-1-2 DNP 5-1-1 1-1-0	MACON,ELIJ 5-3-1 6-1-1 DNP 9-6-0 4-3-1 3-0-1 2-1-0 9-3-0 8-6-1
MOUNT ST. MARY'S MISSISSIPPI VALLEY STAT NEW HAMPSHIRE vs Illinois vs Temple MANHATTAN at Virginia vs Western Carolina VMI UMKC	11/11/16 11/14/16 11/20/16 11/24/16 11/25/16 11/28/16 12/03/16 12/07/16 12/10/16 12/17/16	87-59 107-66 100-41 89-57 77-81 108-61 66-57 90-37 90-55 112-67	W W W U W W W W W	HARLER,CHA 1-2-0 3-0-1 9-1-2 0-1-0 DNP 3-1-2 DNP 1-1-0 0-0-0 4-0-2	WEST,LAMON 7-8-0 12-1-2 13-2-3 7-2-1 0-1-0 6-1-0 8-2-0 7-3-2 7-1-0 10-5-0	WATKINS,BR 9-8-1 8-7-0 DNP 6-2-1 4-3-0 7-3-1 6-3-0 4-3-1 11-10-0 12-2-0	ROUTT,LOGA DNP 0-0-0 2-2-0 0-0-0 DNP 3-3-0 DNP 0-2-1 0-0-0 4-3-0	AHMAD,ESA 8-3-2 10-5-3 14-8-2 9-5-2 19-6-3 19-0-2 9-7-0 14-8-3 12-7-1 12-3-0	BENDER,MAC 0-1-0 9-1-1 3-1-0 4-4-0 DNP 4-1-2 DNP 5-1-1 1-1-0 0-4-0	MACON,ELIJ 5-3-1 6-1-1 DNP 9-6-0 4-3-1 3-0-1 2-1-0 9-3-0 8-6-1 8-7-0
MOUNT ST. MARY'S MISSISSIPPI VALLEY STAT NEW HAMPSHIRE vs Illinois vs Temple MANHATTAN at Virginia vs Western Carolina VMI UMKC RADFORD	11/11/16 11/14/16 11/20/16 11/24/16 11/25/16 11/28/16 12/03/16 12/07/16 12/17/16 12/20/16	87-59 107-66 100-41 89-57 77-81 108-61 66-57 90-37 90-55 112-67 84-57	W W W U W W W W W W W	HARLER,CHA 1-2-0 3-0-1 9-1-2 0-1-0 DNP 3-1-2 DNP 1-1-0 0-0-0 4-0-2 2-0-0	WEST,LAMON 7-8-0 12-1-2 13-2-3 7-2-1 0-1-0 6-1-0 8-2-0 7-3-2 7-3-2 7-1-0 10-5-0 2-1-1	WATKINS,BR 9-8-1 8-7-0 DNP 6-2-1 4-3-0 7-3-1 6-3-0 4-3-1 11-10-0 12-2-0 7-5-0	ROUTT,LOGA DNP 0.0.0 2-2-0 DNP 3-3.0 DNP 0.2-1 0.0.0 4-3.0 1-1-0	AHMAD,ESA 8-3-2 10-5-3 14-8-2 9-5-2 19-6-3 19-0-2 9-7-0 14-8-3 12-7-1 12-3-0 17-4-1	BENDER,MAC 0-1-0 9-1-1 3-1-0 4-4-0 DNP 4-1-2 DNP 5-1-1 1-1-0 0-4-0 3-4-0	MACON,ELIJ 5-3-1 6-1-1 DNP 9-6-0 4-3-1 3-0-1 2-1-0 9-3-0 8-6-1 8-7-0 2-1-0
MOUNT ST. MARY'S MISSISSIPPI VALLEY STAT NEW HAMPSHIRE vs Illinois vs Temple MANHATTAN at Virginia vs Western Carolina VMI UMKC RADFORD NORTHERN KENTUCKY	11/11/16 11/14/16 11/20/16 11/25/16 11/25/16 11/28/16 12/03/16 12/07/16 12/17/16 12/20/16 12/20/16	87-59 107-66 100-41 89-57 77-81 108-61 66-57 90-37 90-55 112-67 84-57 92-61	W W W U W W W W W W W W	HARLER,CHA 1-2-0 3-0-1 9-1-2 0-1-0 DNP 3-1-2 DNP 1-1-0 0-0-0 4-0-2 2-0-0 0-0-0	WEST,LAMON 7-8-0 12-1-2 13-2-3 7-2-1 0-1-0 6-1-0 8-2-0 7-3-2 7-1-0 10-5-0 2-1-1 2-0-1	WATKINS,BR 9-8-1 8-7-0 DNP 6-2-1 4-3-0 7-3-1 6-3-0 4-3-1 11-10-0 12-2-0 7-5-0 8-5-0	ROUTT,LOGA DNP 0-0-0 2-2-0 DNP 3-3-0 DNP 0-2-1 0-0-0 4-3-0 1-1-0 0-0-0	AHMAD,ESA 8-3-2 10-5-3 14-8-2 9-5-2 19-6-3 19-0-2 9-7-0 14-8-3 12-7-1 12-3-0 17-4-1 12-2-1	BENDER,MAC 0-1-0 9-1-1 3-1-0 4-4-0 DNP 4-1-2 DNP 5-1-1 1-1-0 0-4-0 3-4-0 1-1-0	MACON,ELIJ 5-3-1 DNP 9-6-0 4-3-1 3-0-1 2-1-0 9-3-0 8-6-1 8-7-0 2-1-0 3-4-0
MOUNT ST. MARY'S MISSISSIPPI VALLEY STAT NEW HAMPSHIRE vs Illinois vs Temple MANHATTAN at Virginia vs Western Carolina VMI UMKC RADFORD NORTHERN KENTUCKY at Oklahoma State	11/11/16 11/14/16 11/20/16 11/25/16 11/25/16 11/28/16 12/03/16 12/07/16 12/10/16 12/20/16 12/20/16 12/23/16	87-59 107-66 100-41 89-57 77-81 108-61 66-57 90-37 90-55 112-67 84-57 92-61 92-75	W W W W W W W W W W W W	HARLER,CHA 1-2-0 3-0-1 9-1-2 0-1-0 DNP 3-1-2 DNP 1-1-0 0-0-0 4-0-2 2-0-0 0-0-0 DNP	WEST,LAMON 7-8-0 12-1-2 13-2-3 7-2-1 0-1-0 6-1-0 8-2-0 7-3-2 7-1-0 10-5-0 2-1-1 2-0-1 9-2-0	WATKINS,BR 9-8-1 8-7-0 DNP 6-2-1 4-3-0 7-3-1 6-3-0 4-3-1 11-10-0 12-2-0 7-5-0 8-5-0 9-5-0	ROUTT,LOGA DNP 0-0-0 2-2-0 DNP 3-3-0 DNP 0-2-1 0-0-0 4-3-0 1-1-0 0-0-0 DNP	AHMAD,ESA 8-3-2 10-5-3 14-8-2 9-5-2 19-6-3 19-0-2 9-7-0 14-8-3 12-7-1 12-3-0 17-4-1 12-2-1 9-4-0	BENDER,MAC 0-1-0 9-1-1 3-1-0 4-4-0 DNP 4-1-2 DNP 5-1-1 1-1-0 0-4-0 3-4-0 1-1-0 DNP	MACON,ELIJ 5-3-1 DNP 9-6-0 4-3-1 3-0-1 2-1-0 9-3-0 8-6-1 8-7-0 2-1-0 3-4-0 DNP
MOUNT ST. MARY'S MISSISSIPPI VALLEY STAT NEW HAMPSHIRE vs Illinois vs Temple MANHATTAN at Virginia vs Western Carolina VMI UMKC RADFORD NORTHERN KENTUCKY at Oklahoma State at Texas Tech	11/11/16 11/14/16 11/20/16 11/25/16 11/25/16 11/28/16 12/03/16 12/07/16 12/10/16 12/20/16 12/23/16 12/23/16 12/23/16 01/03/17	87-59 107-66 100-41 89-57 77-81 108-61 66-57 90-37 90-55 112-67 84-57 92-61 92-75 76-77	W W W W W W W W W W W W U L	HARLER,CHA 1-2-0 3-0-1 9-1-2 0-1-0 DNP 3-1-2 DNP 1-1-0 0-0-0 4-0-2 2-0-0 0-0-0 DNP DNP	WEST,LAMON 7-8-0 12-1-2 13-2-3 7-2-1 0-1-0 6-1-0 8-2-0 7-3-2 7-1-0 10-5-0 2-1-1 2-0-1 9-2-0 10-3-0	WATKINS,BR 9-8-1 8-7-0 DNP 6-2-1 4-3-0 7-3-1 6-3-0 4-3-1 11-10-0 12-2-0 7-5-0 8-5-0 9-5-0 8-3-0	ROUTT,LOGA DNP 0-0-0 2-2-0 DNP 3-3-0 DNP 0-2-1 0-0-0 4-3-0 1-1-0 0-0-0 DNP DNP	AHMAD,ESA 8-3-2 10-5-3 14-8-2 9-5-2 19-6-3 19-0-2 9-7-0 14-8-3 12-7-1 12-3-0 17-4-1 12-2-1 9-4-0 13-6-1	BENDER,MAC 0-1-0 9-1-1 3-1-0 4-4-0 DNP 4-1-2 DNP 5-1-1 1-1-0 0-4-0 3-4-0 1-1-0 DNP DNP	MACON,ELIJ 5-3-1 6-1-1 DNP 9-6-0 4-3-1 3-0-1 2-1-0 9-3-0 8-6-1 8-7-0 2-1-0 3-4-0 DNP 0-1-1
MOUNT ST. MARY'S MISSISSIPPI VALLEY STAT NEW HAMPSHIRE vs Illinois vs Temple MANHATTAN at Virginia vs Western Carolina VMI UMKC RADFORD NORTHERN KENTUCKY at Oklahoma State at Texas Tech TCU	11/11/16 11/14/16 11/20/16 11/25/16 11/25/16 11/28/16 12/03/16 12/10/16 12/10/16 12/17/16 12/20/16 12/23/16 12/30/16 01/03/17 01/07/17	87-59 107-66 100-41 89-57 77-81 108-61 66-57 90-37 90-55 112-67 84-57 92-61 92-75 76-77 82-70	W W W W W W W W W W W W W W W W W W	HARLER,CHA 1-2-0 3-0-1 9-1-2 0-1-0 DNP 3-1-2 DNP 1-1-0 0-0-0 4-0-2 2-0-0 0-0-0 DNP DNP DNP DNP	WEST,LAMON 7-8-0 12-1-2 13-2-3 7-2-1 0-1-0 6-1-0 8-2-0 7-3-2 7-1-0 10-5-0 2-1-1 2-0-1 9-2-0 10-3-0 3-1-0	WATKINS,BR 9-8-1 8-7-0 DNP 6-2-1 4-3-0 7-3-1 6-3-0 4-3-1 11-10-0 12-2-0 7-5-0 8-5-0 9-5-0 8-3-0 8-3-0 8-1-1	ROUTT,LOGA DNP 0-0-0 2-2-0 DNP 3-3-0 DNP 0-2-1 0-0-0 4-3-0 1-1-0 0-0-0 DNP DNP DNP DNP	AHMAD,ESA 8-3-2 10-5-3 14-8-2 9-5-2 19-6-3 19-0-2 9-7-0 14-8-3 12-7-1 12-3-0 17-4-1 12-2-1 9-4-0 13-6-1 16-5-2	BENDER,MAC 0-1-0 9-1-1 3-1-0 4-4-0 DNP 4-1-2 DNP 5-1-1 1-1-0 0-4-0 3-4-0 1-1-0 DNP DNP DNP DNP	MACON,ELIJ 5-3-1 6-1-1 DNP 9-6-0 4-3-1 3-0-1 2-1-0 9-3-0 8-6-1 8-7-0 2-1-0 3-4-0 DNP 0-1-1 0-0-0
MOUNT ST. MARY'S MISSISSIPPI VALLEY STAT NEW HAMPSHIRE vs Illinois vs Temple MANHATTAN at Virginia vs Western Carolina VMI UMKC RADFORD NORTHERN KENTUCKY at Oklahoma State at Texas Tech TCU BAYLOR	11/11/16 11/14/16 11/20/16 11/25/16 11/25/16 11/28/16 12/03/16 12/10/16 12/10/16 12/17/16 12/20/16 12/20/16 12/30/16 01/03/17 01/07/17 01/10/17	87-59 107-66 100-41 89-57 77-81 108-61 90-55 112-67 84-57 92-61 92-75 76-77 82-70 89-68	W W W W W W W W W W W W W W W W W W	HARLER,CHA 1-2-0 3-0-1 9-1-2 0-1-0 DNP 3-1-2 DNP 1-1-0 0-0-0 4-0-2 2-0-0 0-0-0 DNP DNP DNP DNP 0-0-0	WEST,LAMON 7-8-0 12-1-2 13-2-3 7-2-1 0-1-0 6-1-0 8-2-0 7-3-2 7-1-0 10-5-0 2-1-1 2-0-1 9-2-0 10-3-0 3-1-0 0-0-1	WATKINS,BR 9-8-1 8-7-0 DNP 6-2-1 4-3-0 7-3-1 6-3-0 4-3-1 11-10-0 12-2-0 7-5-0 8-5-0 9-5-0 8-5-0 9-5-0 8-3-0 8-3-1 8-1-1 11-4-0	ROUTT,LOGA DNP 0-0-0 2-2-0 DNP 3-3-0 DNP 0-2-1 0-0-0 4-3-0 1-1-0 0-0-0 DNP DNP DNP DNP DNP 0-0-0	AHMAD,ESA 8-3-2 10-5-3 14-8-2 9-5-2 19-6-3 19-0-2 9-7-0 14-8-3 12-7-1 12-3-0 17-4-1 12-2-1 9-4-0 13-6-1 16-5-2 8-3-1	BENDER,MAC 0-1-0 9-1-1 3-1-0 4-4-0 DNP 4-1-2 DNP 5-1-1 1-1-0 0-4-0 3-4-0 1-1-0 DNP DNP DNP DNP DNP 0-0-0	MACON,ELIJ 5-3-1 6-1-1 DNP 9-6-0 4-3-1 3-0-1 2-1-0 9-3-0 8-6-1 8-7-0 2-1-0 3-4-0 DNP 0-1-1 0-0-0 6-4-1
MOUNT ST. MARY'S MISSISSIPPI VALLEY STAT NEW HAMPSHIRE vs Illinois vs Temple MANHATTAN at Virginia vs Western Carolina VMI UMKC RADFORD NORTHERN KENTUCKY at Oklahoma State at Texas Tech TCU	11/11/16 11/14/16 11/20/16 11/24/16 11/25/16 11/28/16 12/03/16 12/17/16 12/17/16 12/20/16 12/23/16 12/30/16 01/03/17 01/07/17 01/14/17 01/18/17	87-59 107-66 100-41 89-57 77-81 108-61 66-57 90-37 90-35 112-67 84-57 92-61 92-75 76-77 82-70 89-68 74-72 87-89	W W W W W W W W W W W W W W W W W W	HARLER,CHA 1-2-0 3-0-1 9-1-2 0-1-0 DNP 3-1-2 DNP 1-1-0 0-0-0 4-0-2 2-0-0 0-0-0 DNP DNP DNP 0-0-0 DNP DNP 0-0-0 DNP DNP	WEST,LAMON 7-8-0 12-1-2 13-2-3 7-2-1 0-1-0 6-1-0 8-2-0 7-3-2 7-3-2 7-3-2 7-3-2 7-3-2 7-3-2 7-3-2 7-3-2 7-3-2 7-3-2 7-3-2 7-3-2 7-3-2 10-5-0 2-1-1 9-2-0 10-3-0 3-1-0 0-0-1 3-2-0 2-2-0	WATKINS,BR 9-8-1 8-7-0 DNP 6-2-1 4-3-0 7-3-1 6-3-0 4-3-1 11-10-0 12-2-0 7-5-0 8-5-0 9-5-0 8-5-0 9-5-0 8-3-0 8-1-1 11-4-0 2-4-1 5-6-2	ROUTT,LOGA DNP 0-0-0 2-2-0 DNP 3-3-0 DNP 0-2-1 0-0-0 4-3-0 1-1-0 0-0-0 DNP DNP DNP DNP DNP 0-0-0 DNP 0-0-0 DNP	AHMAD,ESA 8-3-2 10-5-3 14-8-2 9-5-2 19-6-3 19-0-2 9-7-0 14-8-3 12-7-1 12-3-0 17-4-1 12-3-0 17-4-1 12-2-1 9-4-0 13-6-1 16-5-2 8-3-1 4-5-0 6-2-3	BENDER,MAC 0-1-0 9-1-1 3-1-0 4-4-0 DNP 4-1-2 DNP 5-1-1 1-1-0 0-4-0 3-4-0 1-1-0 DNP DNP DNP DNP DNP 0-0-0 2-0-0 2-0-0	MACON,ELU 5-3-1 DNP 9-6-0 4-3-1 3-0-1 2-1-0 9-3-0 8-6-1 8-7-0 2-1-0 3-4-0 DNP 0-1-1 0-0-0 6-4-1 0-0-0 13-4-0
MOUNT ST. MARY'S MISSISSIPPI VALLEY STAT NEW HAMPSHIRE vs Illinois vs Temple MANHATTAN at Virginia vs Western Carolina VMI UMKC RADFORD NORTHERN KENTUCKY at Oklahoma State at Texas Tech TCU BAYLOR at Texas OKLAHOMA at Kansas State	11/11/16 11/20/16 11/20/16 11/25/16 11/28/16 12/03/16 12/07/16 12/17/16 12/20/16 12/23/16 12/23/16 12/30/16 01/03/17 01/07/17 01/10/17 01/14/17 01/121/17	87-59 107-66 100-41 89-57 77-81 108-61 66-57 90-37 90-55 112-67 84-57 92-61 92-75 76-77 82-70 89-68 74-72 87-89 75-79	W W W W W W W W W W W U U U U U U U U U	HARLER,CHA 1-2-0 3-0-1 9-1-2 0-1-0 DNP 3-1-2 DNP 1-1-0 0-0-0 4-0-2 2-0-0 0-0-0 DNP DNP DNP DNP DNP DNP DNP DNP	WEST,LAMON 7-8-0 12-1-2 13-2-3 7-2-1 0-1-0 6-1-0 8-2-0 7-3-2 7-1-0 10-5-0 2-1-1 2-0-1 9-2-0 10-3-0 3-1-0 0-0-1 3-2-0 2-2-0 8-1-1	WATKINS,BR 9-8-1 8-7-0 DNP 6-2-1 4-3-0 7-3-1 6-3-0 4-3-1 11-10-0 12-2-0 7-5-0 8-5-0 9-5-0 8-5-0 9-5-0 8-3-0 8-1-1 11-4-0 2-4-1 5-6-2 0-0-0	ROUTT,LOGA DNP 0-0-0 2-2-0 DNP 3-3-0 DNP 0-2-1 0-0-0 4-3-0 1-1-0 0-0-0 DNP DNP DNP DNP DNP DNP DNP DNP DNP DNP	AHMAD,ESA 8-3-2 10-5-3 14-8-2 9-5-2 19-6-3 19-0-2 9-7-0 14-8-3 12-7-1 12-3-0 17-4-1 12-2-1 9-4-0 13-6-1 16-5-2 8-3-1 4-5-0 6-2-3 3-2-2	BENDER,MAC 0-1-0 9-1-1 3-1-0 4-4-0 DNP 4-1-2 DNP 5-1-1 1-1-0 0-4-0 3-4-0 1-1-0 DNP DNP DNP DNP DNP 0-0-0 2-0-0 DNP	MACON,ELIJ 5-3-1 DNP 9-6-0 4-3-1 3-0-1 2-1-0 9-3-0 8-6-1 8-7-0 2-1-0 3-4-0 DNP 0-1-1 0-0-0 6-4-1 0-0-0 13-4-0 2-3-0
MOUNT ST. MARY'S MISSISSIPPI VALLEY STAT NEW HAMPSHIRE vs Illinois vs Temple MANHATTAN at Virginia vs Western Carolina VMI UMKC RADFORD NORTHERN KENTUCKY at Oklahoma State at Texas Tech TCU BAYLOR at Texas OKLAHOMA at Kansas State KANSAS	11/11/16 11/14/16 11/20/16 11/25/16 11/25/16 11/28/16 12/03/16 12/07/16 12/17/16 12/20/16 12/23/16 12/23/16 01/03/17 01/07/17 01/10/17 01/14/17 01/21/17 01/24/17	87-59 107-66 100-41 89-57 77-81 108-61 66-57 90-37 90-35 112-67 84-57 92-61 92-75 76-77 82-70 89-68 74-72 87-89 75-79 85-69	W W W W W W W W W W W W W U U U U U U U	HARLER,CHA 1-2-0 3-0-1 9-1-2 0-1-0 DNP 3-1-2 DNP 1-1-0 0-0-0 4-0-2 2-0-0 0-0-0 DNP DNP DNP DNP DNP DNP DNP DNP	WEST,LAMON 7-8-0 12-1-2 13-2-3 7-2-1 0-1-0 6-1-0 8-2-0 7-3-2 7-1-0 10-5-0 2-1-1 2-0-1 9-2-0 10-3-0 3-1-0 0-0-1 3-2-0 2-2-0 8-1-1 3-1-0	WATKINS,BR 9-8-1 8-7-0 DNP 6-2-1 4-3-0 7-3-1 6-3-0 4-3-1 11-10-0 12-2-0 7-5-0 8-5-0 9-5-0 8-5-0 9-5-0 8-3-0 8-1-1 11-4-0 2-4-1 5-6-2 0-0-0 0-3-0	ROUTT,LOGA DNP 0-0-0 2-2-0 DNP 3-3-0 DNP 0-2-1 0-0-0 4-3-0 4-3-0 1-1-0 0-0-0 DNP DNP DNP DNP DNP DNP DNP DNP DNP DNP	AHMAD,ESA 8-3-2 10-5-3 14-8-2 9-5-2 19-6-3 19-0-2 9-7-0 14-8-3 12-7-1 12-3-0 17-4-1 12-2-1 9-4-0 13-6-1 16-5-2 8-3-1 4-5-0 6-2-3 3-2-2 27-5-2	BENDER,MAC 0-1-0 9-1-1 3-1-0 4-4-0 DNP 4-1-2 DNP 5-1-1 1-1-0 0-4-0 3-4-0 3-4-0 1-1-0 DNP DNP DNP DNP DNP DNP 0-0-0 2-0-0 DNP 0-0-0	MACON,ELIJ 5-3-1 DNP 9-6-0 4-3-1 3-0-1 2-1-0 9-3-0 8-6-1 8-7-0 2-1-0 3-4-0 DNP 0-1-1 0-0-0 6-4-1 0-0-0 13-4-0 2-3-0 7-5-1
MOUNT ST. MARY'S MISSISSIPPI VALLEY STAT NEW HAMPSHIRE vs Illinois vs Temple MANHATTAN at Virginia vs Western Carolina VMI UMKC RADFORD NORTHERN KENTUCKY at Oklahoma State at Texas Tech TCU BAYLOR at Texas OKLAHOMA at Kansas State KANSAS TEXAS A&M	11/11/16 11/14/16 11/20/16 11/25/16 11/25/16 11/28/16 12/03/16 12/07/16 12/20/16 12/20/16 12/23/16 12/23/16 12/23/16 01/03/17 01/07/17 01/07/17 01/14/17 01/21/17 01/24/17 01/28/17	87-59 107-66 100-41 89-57 77-81 108-61 66-57 90-37 90-55 112-67 84-57 92-61 92-75 76-77 82-70 89-68 74-72 87-89 75-79 85-69 81-77	W W W W W W W W W W W W U U U U U U U U	HARLER,CHA 1-2-0 3-0-1 9-1-2 0-1-0 DNP 3-1-2 DNP 1-1-0 0-0-0 4-0-2 2-0-0 0-0-0 DNP DNP DNP DNP DNP DNP DNP DNP	WEST,LAMON 7-8-0 12-1-2 13-2-3 7-2-1 0-1-0 6-1-0 8-2-0 7-3-2 7-1-0 10-5-0 2-1-1 2-0-1 9-2-0 10-3-0 3-1-0 0-0-1 3-2-0 2-2-0 2-2-0 8-1-1 3-1-0 3-1-0 3-1-0	WATKINS,BR 9-8-1 8-7-0 DNP 6-2-1 4-3-0 7-3-1 6-3-0 4-3-1 11-10-0 12-2-0 7-5-0 8-5-0 9-5-0 8-5-0 9-5-0 8-3-0 8-1-1 11-4-0 2-4-1 5-6-2 0-0-0 0-3-0 7-1-0	ROUTT,LOGA DNP 0-0-0 2-2-0 DNP 3-3-0 DNP 0-2-1 0-0-0 4-3-0 1-1-0 0-0-0 DNP DNP DNP DNP DNP DNP DNP DNP DNP DNP	AHMAD,ESA 8-3-2 10-5-3 14-8-2 9-5-2 19-6-3 19-0-2 9-7-0 14-8-3 12-7-1 12-3-0 17-4-1 12-2-1 9-4-0 13-6-1 16-5-2 8-3-1 4-5-0 6-2-3 3-2-2 27-5-2 14-4-6	BENDER,MAC 0-1-0 9-1-1 3-1-0 4-4-0 DNP 4-1-2 DNP 5-1-1 1-1-0 0-4-0 3-4-0 1-1-0 DNP DNP DNP DNP DNP 0-0-0 2-0-0 2-0-0 2-0-0 DNP 0-0-0 0-0-0 0-1-0	MACON,ELIJ 5-3-1 DNP 9-6-0 4-3-1 3-0-1 2-1-0 9-3-0 8-6-1 8-7-0 2-1-0 3-4-0 DNP 0-1-1 0-0-0 6-4-1 0-0-0 13-4-0 2-3-0 7-5-1 4-4-2
MOUNT ST. MARY'S MISSISSIPPI VALLEY STAT NEW HAMPSHIRE vs Illinois vs Temple MANHATTAN at Virginia vs Western Carolina VMI UMKC RADFORD NORTHERN KENTUCKY at Oklahoma State at Texas Tech TCU BAYLOR at Texas OKLAHOMA at Kansas State KANSAS TEXAS A&M at Iowa State	11/11/16 11/14/16 11/20/16 11/25/16 11/25/16 11/28/16 12/03/16 12/07/16 12/17/16 12/20/16 12/23/16 12/23/16 12/23/16 12/23/16 01/03/17 01/07/17 01/07/17 01/07/17 01/21/17 01/24/17 01/28/17 01/28/17 01/31/17	87-59 107-66 100-41 89-57 77-81 108-61 66-57 90-35 112-67 84-57 92-61 92-75 76-77 82-70 89-68 74-72 87-89 75-79 85-69 81-77 85-72	W W W W W W W W W W W U U U U U U U W W W W W W	HARLER,CHA 1-2-0 3-0-1 9-1-2 0-1-0 DNP 3-1-2 DNP 1-1-0 0-0-0 4-0-2 2-0-0 0-0-0 DNP DNP DNP DNP DNP DNP DNP DNP	WEST,LAMON 7-8-0 12-1-2 13.2-3 7-2-1 0-1-0 6-1-0 8-2-0 7-3-2 7-1-0 10-5-0 2-1-1 2-1-1 2-1-1 9-2-0 10-3-0 3-1-0 0-0-1 3-2-0 8-1-1 3-2-0 8-1-1 3-1-0 3-1-0 0-1-0	WATKINS,BR 9-8-1 8-7-0 DNP 6-2-1 4-3-0 7-3-1 6-3-0 4-3-1 11-10-0 12-2-0 7-5-0 8-5-0 9-5-0 8-3-0 8-1-1 11-4-0 2-4-1 5-6-2 0-0-0 0-3-0 7-1-0 0-0-0	ROUTT,LOGA DNP 0-0-0 2-2-0 DNP 3-3-0 DNP 0-2-1 0-0-0 4-3-0 1-1-0 0-0-0 DNP DNP DNP DNP DNP 0-0-0 DNP DNP DNP DNP DNP DNP DNP DNP DNP DNP	AHMAD,ESA 8-3-2 10-5-3 14-8-2 9-5-2 19-6-3 19-0-2 9-7-0 14-8-3 12-7-1 12-3-0 17-4-1 12-2-1 9-4-0 13-6-1 16-5-2 8-3-1 4-5-0 6-2-3 3-2-2 27-5-2 14-4-6 14-5-1	BENDER,MAC 0-1-0 9-1-1 3-1-0 4-4-0 DNP 4-1-2 DNP 5-1-1 1-1-0 0-4-0 3-4-0 3-4-0 3-4-0 DNP DNP DNP DNP DNP 0-0-0 2-0-0 2-0-0 2-0-0 DNP 0-0-0 0-1-0 DNP	MACON,ELIJ 5-3-1 6-1-1 DNP 9-6-0 4-3-1 3-0-1 2-1-0 9-3-0 8-6-1 8-7-0 2-1-0 3-4-0 DNP 0-1-1 0-0-0 6-4-1 0-0-0 13-4-0 2-3-0 7-5-1 4-4-2 0-1-0
MOUNT ST. MARY'S MISSISSIPPI VALLEY STAT NEW HAMPSHIRE vs Illinois vs Temple MANHATTAN at Virginia vs Western Carolina VMI UMKC RADFORD NORTHERN KENTUCKY at Oklahoma State at Texas Tech TCU BAYLOR at Texas OKLAHOMA at Kansas State KANSAS TEXAS A&M at Iowa State OKLAHOMA STATE	11/11/16 11/14/16 11/20/16 11/25/16 11/25/16 11/28/16 12/03/16 12/07/16 12/17/16 12/20/16 12/23/16 12/23/16 12/23/16 12/23/16 12/23/16 01/03/17 01/07/17 01/07/17 01/14/17 01/24/17 01/24/17 01/31/17 02/04/17	87-59 107-66 100-41 89-57 77-81 108-61 66-57 90-35 112-67 84-57 92-75 76-77 82-70 89-68 74-72 87-89 75-79 85-69 81-77 85-72 75-82	W W W U U W W W W W W U U U U U U U U U	HARLER,CHA 1-2-0 3-0-1 9-1-2 0-1-0 DNP 3-1-2 DNP 1-1-0 0-0-0 4-0-2 2-0-0 0-0-0 DNP DNP DNP DNP DNP DNP DNP DNP	WEST,LAMON 7-8-0 12-1-2 13-2-3 7-2-1 0-1-0 6-1-0 8-2-0 7-3-2 7-1-0 10-5-0 2-1-1 2-0-1 9-2-0 10-3-0 3-1-0 0-0-1 3-2-0 8-1-1 3-1-0 8-1-1 3-1-0 0-1-0 2-1-0 10-10 21-0-1	WATKINS,BR 9-8-1 8-7-0 DNP 6-2-1 4-3-0 7-3-1 6-3-0 4-3-1 11-10-0 12-2-0 7-5-0 8-5-0 9-5-0 8-5-0 9-5-0 8-3-0 8-1-1 11-4-0 2-4-1 5-6-2 0-0-0 0-3-0 7-1-0 0-0-0 5-1-0	ROUTT,LOGA DNP 0-0-0 2-2-0 DNP 3-3-0 DNP 0-2-1 0-0-0 4-3-0 1-1-0 0-0-0 DNP DNP DNP DNP 0-0-0 DNP 0-0-0 DNP 0-0-0 DNP 0-0-0 DNP 0-0-0 DNP 0-0-0 DNP 0-0-0 DNP 0-0-0 DNP 0-0-0 DNP 0-0-0 DNP 0-0-0 DNP 0-0-0 0 DNP 0-0-0 0 DNP 0-0-0 0 DNP 0-0-0 0 0 0 0 0 0 0 0 0 0 0 0 0 0 0 0	AHMAD,ESA 8-3-2 10-5-3 14-8-2 9-5-2 19-6-3 19-0-2 9-7-0 14-8-3 12-7-1 12-3-0 17-4-1 12-2-1 9-4-0 13-6-1 16-5-2 8-3-1 4-5-0 6-2-3 3-2-2 27-5-2 14-4-6 14-5-1 0-0-1	BENDER,MAC 0-1-0 9-1-1 3-1-0 4-4-0 DNP 4-1-2 DNP 5-1-1 1-1-0 0-4-0 3-4-0 3-4-0 3-4-0 DNP DNP DNP DNP 0-0-0 2-0-0 2-0-0 2-0-0 DNP 0-0-0 0-1-0 DNP	MACON,ELIJ 5-3-1 6-1-1 DNP 9-6-0 4-3-1 3-0-1 2-1-0 9-3-0 8-6-1 8-7-0 2-1-0 3-4-0 DNP 0-1-1 0-0-0 6-4-1 0-0-0 13-4-0 2-3-0 7-5-1 4-4-2 0-1-0 6-5-0
MOUNT ST. MARY'S MISSISSIPPI VALLEY STAT NEW HAMPSHIRE vs Illinois vs Temple MANHATTAN at Virginia vs Western Carolina VMI UMKC RADFORD NORTHERN KENTUCKY at Oklahoma State at Texas Tech TCU BAYLOR at Texas OKLAHOMA at Kansas State KANSAS TEXAS A&M at Iowa State OKLAHOMA STATE at Oklahoma	11/11/16 11/14/16 11/20/16 11/24/16 11/25/16 11/28/16 12/03/16 12/07/16 12/17/16 12/17/16 12/20/16 12/23/16 12/23/16 01/03/17 01/07/17 01/10/17 01/10/17 01/14/17 01/24/17 01/28/17 01/28/17 02/04/17 02/04/17	87-59 107-66 100-41 89-57 77-81 108-61 90-37 90-55 112-67 84-57 92-61 92-75 76-77 82-70 89-68 74-72 87-89 75-79 85-69 81-77 85-72 75-72 75-82 61-50	W W W W W W W W W W W U L L L L L W W W W	HARLER,CHA 1-2-0 3-0-1 9-1-2 0-1-0 DNP 3-1-2 DNP 1-1-0 0-0-0 4-0-2 2-0-0 0-0-0 DNP DNP DNP DNP DNP DNP DNP DNP	WEST,LAMON 7-8-0 12-1-2 13-2-3 7-2-1 0-1-0 6-1-0 8-2-0 7-3-2 7-1-0 10-5-0 2-1-1 2-0-1 9-2-0 10-3-0 3-1-0 0-0-1 3-2-0 8-1-1 3-1-0 3-1-0 3-1-0 0-1-0 2-1-0 1 3-2-0 2-1-0 1 3-2-0 2-1-0 1 3-2-0	WATKINS,BR 9-8-1 8-7-0 DNP 6-2-1 4-3-0 7-3-1 6-3-0 4-3-1 11-10-0 12-2-0 7-5-0 8-5-0 9-5-0 8-5-0 9-5-0 8-5-0 9-5-0 8-3-0 8-1-1 11-4-0 2-4-1 5-6-2 0-0-0 0-3-0 7-1-0 0-0-0 5-1-0 2-2-0	ROUTT,LOGA DNP 0-0-0 2-2-0 DNP 3-3-0 DNP 0-2-1 0-0-0 4-3-0 1-1-0 0-0-0 DNP DNP DNP DNP DNP DNP DNP DNP DNP DNP	AHMAD,ESA 8-3-2 10-5-3 14-8-2 9-5-2 19-6-3 19-0-2 9-7-0 14-8-3 12-7-1 12-3-0 17-4-1 12-2-1 9-4-0 13-6-1 16-5-2 8-3-1 4-5-0 6-2-3 3-2-2 27-5-2 14-4-6 14-5-1 0-0-1 9-3-1	BENDER,MAC 0-1-0 9-1-1 3-1-0 4-4-0 DNP 4-1-2 DNP 5-1-1 1-1-0 0-4-0 3-4-0 1-1-0 DNP DNP DNP DNP 0-0-0 2-0-0 2-0-0 2-0-0 DNP 0-0-0 0-1-0 DNP 0-1-0 DNP 0-1-0 DNP	MACON,ELIJ 5-3-1 6-1-1 DNP 9-6-0 4-3-1 3-0-1 2-1-0 9-3-0 8-6-1 8-7-0 2-1-0 3-4-0 DNP 0-1-1 0-0-0 6-4-1 0-0-0 13-4-0 2-3-0 7-5-1 4-4-2 0-1-0 6-5-0 4-3-0
MOUNT ST. MARY'S MISSISSIPPI VALLEY STAT NEW HAMPSHIRE vs Illinois vs Temple MANHATTAN at Virginia vs Western Carolina VMI UMKC RADFORD NORTHERN KENTUCKY at Oklahoma State at Texas Tech TCU BAYLOR at Texas OKLAHOMA at Kansas State KANSAS TEXAS A&M at Iowa State OKLAHOMA STATE at Oklahoma KANSAS STATE	11/11/16 11/14/16 11/20/16 11/28/16 11/28/16 12/03/16 12/07/16 12/17/16 12/17/16 12/20/16 12/23/16 12/23/16 12/30/16 01/03/17 01/17/17 01/18/17 01/24/17 01/24/17 02/08/17 02/08/17 02/11/17	87-59 107-66 100-41 89-57 77-81 108-61 90-37 90-55 112-67 84-57 92-61 92-75 76-77 82-61 92-75 76-77 82-60 89-68 74-72 87-89 75-79 85-69 81-77 85-72 75-82 61-50 85-66	W W W W W W W W W W W W U L L L L L U W W W W	HARLER,CHA 1-2-0 3-0-1 9-1-2 0-1-0 DNP 3-1-2 DNP 1-1-0 0-0-0 4-0-2 2-0-0 0-0-0 DNP DNP DNP DNP DNP DNP DNP DNP	WEST,LAMON 7-8-0 12-1-2 13-2-3 7-2-1 0-1-0 6-1-0 8-2-0 7-3-2 10-5-0 2-1-1 3-2-0 21-0-1 3-2-0 6-9-0	WATKINS,BR 9-8-1 8-7-0 DNP 6-2-1 4-3-0 7-3-1 6-3-0 4-3-1 11-10-0 12-2-0 7-5-0 8-5-0 9-5-0 8-5-0 9-5-0 8-3-0 8-1-1 11-4-0 2-4-1 5-6-2 0-0-0 0-3-0 7-1-0 0-0-0 5-1-0 2-2-0 4-3-0	ROUTT,LOGA DNP 0-0-0 2-2-0 DNP 3-3-0 DNP 0-2-1 0-0-0 4-3-0 1-1-0 0-0-0 DNP DNP DNP 0-0-0 DNP 0-0-0 DNP 0-0-0 DNP 0-0-0 DNP 0-0-0 DNP 0-0-0 DNP 0-0-0 DNP 0-0-0 DNP 0-0-0 DNP 0-0-0 DNP 0-0-0 DNP 0-0-0 0 DNP 0-0-0 0 DNP 0-0-0 0 DNP 0-0-0 0 DNP 0-0-0 0 DNP 0-0-0 0 DNP 0 0 0 0 0 0 0 0 0 0 0 0 0 0 0 0 0 0 0	AHMAD,ESA 8-3-2 10-5-3 14-8-2 9-5-2 19-6-3 19-0-2 9-7-0 14-8-3 12-7-1 12-3-0 17-4-1 12-3-0 17-4-1 12-2-1 9-4-0 13-6-1 16-5-2 8-3-1 4-5-0 6-2-3 3-2-2 27-5-2 14-4-6 14-5-1 0-0-1 9-3-1 11-1-3	BENDER,MAC 0-1-0 9-1-1 3-1-0 4-4-0 DNP 4-1-2 DNP 5-1-1 1-1-0 0-4-0 3-4-0 1-1-0 DNP DNP DNP DNP 0-0-0 2-0-0 2-0-0 DNP 0-0-0 0-1-0 NP DNP 0-0-0 0-1-0 NP 0-0-0 0-1-0 0-1-0	MACON,ELU 5-3-1 DNP 9-6-0 4-3-1 3-0-1 2-1-0 9-3-0 8-6-1 8-7-0 2-1-0 3-4-0 DNP 0-1-1 0-0-0 6-4-1 0-0-0 13-4-0 2-3-0 7-5-1 4-4-2 0-1-0 6-5-0 4-3-0 8-3-0
MOUNT ST. MARY'S MISSISSIPPI VALLEY STAT NEW HAMPSHIRE vs Illinois vs Temple MANHATTAN at Virginia vs Western Carolina VMI UMKC RADFORD NORTHERN KENTUCKY at Oklahoma State at Texas Tech TCU BAYLOR at Texas OKLAHOMA at Kansas State KANSAS TEXAS A&M at Iowa State OKLAHOMA STATE at Oklahoma KANSAS STATE at Kansas	11/11/16 11/14/16 11/20/16 11/28/16 11/28/16 12/03/16 12/03/16 12/17/16 12/17/16 12/20/16 12/23/16 12/23/16 12/30/16 01/03/17 01/07/17 01/10/17 01/18/17 01/24/17 01/28/17 01/24/17 01/28/17 02/04/17 02/11/17 02/13/17	87-59 107-66 100-41 89-57 77-81 108-61 66-57 90-37 90-55 112-67 84-57 92-61 92-75 76-77 82-70 89-68 74-72 87-89 75-79 85-69 81-77 85-72 75-82 61-50 85-66 80-84	W W W W W W W W W W W U U U U U U U U U	HARLER,CHA 1-2-0 3-0-1 9-1-2 0-1-0 DNP 3-1-2 DNP 1-1-0 0-0-0 4-0-2 2-0-0 0-0-0 DNP DNP DNP DNP DNP DNP DNP DNP	WEST,LAMON 7-8-0 12-1-2 13-2-3 7-2-1 0-1-0 6-1-0 8-2-0 7-3-2 7-1-0 10-5-0 2-1-1 2-0-1 9-2-0 10-3-0 3-1-0 0-0-1 3-1-0 0-0-1 3-1-0 3-1-0 0-1-0 21-0-1 3-2-0 6-9-0 0-1-0	WATKINS,BR 9-8-1 8-7-0 DNP 6-2-1 4-3-0 7-3-1 6-3-0 4-3-1 11-10-0 12-2-0 7-5-0 8-5-0 9-5-0 8-5-0 9-5-0 8-3-0 8-1-1 11-4-0 2-4-1 5-6-2 0-0-0 0-3-0 7-1-0 0-3-0 7-1-0 0-0-0 5-1-0 2-2-0 4-3-0 0-1-0	ROUTT,LOGA DNP 0-0-0 2-2-0 DNP 3-3-0 DNP 0-2-1 0-0-0 4-3-0 1-1-0 0-0-0 DNP DNP DNP DNP DNP DNP DNP DNP DNP DNP	AHMAD,ESA 8-3-2 10-5-3 14-8-2 9-5-2 19-6-3 19-0-2 9-7-0 14-8-3 12-7-1 12-3-0 17-4-1 12-2-1 9-4-0 13-6-1 16-5-2 8-3-1 4-5-0 6-2-3 3-2-2 27-5-2 14-4-6 14-5-1 0-0-1 9-3-1 11-1-3 20-7-1	BENDER,MAC 0-1-0 9-1-1 3-1-0 4-4-0 DNP 4-1-2 DNP 5-1-1 1-1-0 0-4-0 3-4-0 1-1-0 DNP DNP DNP DNP 0-0-0 2-0-0 2-0-0 2-0-0 DNP 0-0-0 DNP 0-0-0 DNP 0-0-0 DNP 0-1-0 DNP 0-1-0 DNP 0-1-0 DNP 0-0-0 DNP 0-0-0 DNP DNP 0-0-0 DNP DNP 0-0-0 DNP DNP DNP DNP DNP DNP DNP DNP	MACON,ELU 5-3-1 DNP 9-6-0 4-3-1 3-0-1 2-1-0 9-3-0 8-6-1 8-7-0 2-1-0 3-4-0 DNP 0-1-1 0-0-0 6-4-1 0-0-0 13-4-0 2-3-0 7-5-1 4-4-2 0-1-0 6-5-0 4-3-0 8-3-0 8-8-0
MOUNT ST. MARY'S MISSISSIPPI VALLEY STAT NEW HAMPSHIRE vs Illinois vs Temple MANHATTAN at Virginia vs Western Carolina VMI UMKC RADFORD NORTHERN KENTUCKY at Oklahoma State at Texas Tech TCU BAYLOR at Texas OKLAHOMA at Kansas State KANSAS TEXAS A&M at Iowa State OKLAHOMA STATE at Oklahoma KANSAS STATE	11/11/16 11/14/16 11/20/16 11/28/16 11/28/16 12/03/16 12/07/16 12/17/16 12/17/16 12/20/16 12/23/16 12/23/16 12/30/16 01/03/17 01/17/17 01/18/17 01/24/17 01/24/17 02/08/17 02/08/17 02/11/17	87-59 107-66 100-41 89-57 77-81 108-61 90-37 90-55 112-67 84-57 92-61 92-75 76-77 82-61 92-75 76-77 82-70 89-68 74-72 87-89 75-79 85-69 81-77 85-72 75-82 61-50 85-66	W W W W W W W W W W W W U L L L L L U W W W W	HARLER,CHA 1-2-0 3-0-1 9-1-2 0-1-0 DNP 3-1-2 DNP 1-1-0 0-0-0 4-0-2 2-0-0 0-0-0 DNP DNP DNP DNP DNP DNP DNP DNP	WEST,LAMON 7-8-0 12-1-2 13-2-3 7-2-1 0-1-0 6-1-0 8-2-0 7-3-2 10-5-0 2-1-1 3-2-0 21-0-1 3-2-0 6-9-0	WATKINS,BR 9-8-1 8-7-0 DNP 6-2-1 4-3-0 7-3-1 6-3-0 4-3-1 11-10-0 12-2-0 7-5-0 8-5-0 9-5-0 8-5-0 9-5-0 8-3-0 8-1-1 11-4-0 2-4-1 5-6-2 0-0-0 0-3-0 7-1-0 0-0-0 5-1-0 2-2-0 4-3-0	ROUTT,LOGA DNP 0-0-0 2-2-0 DNP 3-3-0 DNP 0-2-1 0-0-0 4-3-0 1-1-0 0-0-0 DNP DNP DNP 0-0-0 DNP 0-0-0 DNP 0-0-0 DNP 0-0-0 DNP 0-0-0 DNP 0-0-0 DNP 0-0-0 DNP 0-0-0 DNP 0-0-0 DNP 0-0-0 DNP 0-0-0 DNP 0-0-0 0 DNP 0-0-0 0 DNP 0-0-0 0 DNP 0-0-0 0 DNP 0-0-0 0 DNP 0-0-0 0 DNP 0 0 0 0 0 0 0 0 0 0 0 0 0 0 0 0 0 0 0	AHMAD,ESA 8-3-2 10-5-3 14-8-2 9-5-2 19-6-3 19-0-2 9-7-0 14-8-3 12-7-1 12-3-0 17-4-1 12-3-0 17-4-1 12-2-1 9-4-0 13-6-1 16-5-2 8-3-1 4-5-0 6-2-3 3-2-2 27-5-2 14-4-6 14-5-1 0-0-1 9-3-1 11-1-3	BENDER,MAC 0-1-0 9-1-1 3-1-0 4-4-0 DNP 4-1-2 DNP 5-1-1 1-1-0 0-4-0 3-4-0 1-1-0 DNP DNP DNP DNP 0-0-0 2-0-0 2-0-0 DNP 0-0-0 0-1-0 NP DNP 0-0-0 0-1-0 NP 0-0-0 0-1-0 0-1-0	MACON,ELU 5-3-1 DNP 9-6-0 4-3-1 3-0-1 2-1-0 9-3-0 8-6-1 8-7-0 2-1-0 3-4-0 DNP 0-1-1 0-0-0 6-4-1 0-0-0 13-4-0 2-3-0 7-5-1 4-4-2 0-1-0 6-5-0 4-3-0 8-3-0



2016-17 Mountaineer Basketball West Virginia Points-Rebounds-Assists (as of Feb 23, 2017) All games



Opponent Date Score KONATE,SA MOUNT ST. MARY'S 11/11/16 87-59 w 11-6-0 MISSISSIPPI VALLEY STAT 11/14/16 107-66 w 8-5-2 NEW HAMPSHIRE 11/20/16 100-41 w 2-2-0 vs Illinois 11/24/16 89-57 w 5-4-0 vs Temple 11/25/16 77-81 L 0-0-0 MANHATTAN 11/28/16 108-61 w 7-4-0 at Virginia 12/03/16 66-57 w 0-1-0 vs Western Carolina 12/07/16 90-37 w 5-4-0 VMI 12/10/16 90-37 w 5-4-0 VMI 12/23/16 66-57 w 0-1-0 vs Western Carolina 12/07/16 90-37 w 5-4-0 VMI 12/10/16 90-37 w 5-4-0 VMKC 12/20/16 84-57 w 3-0 ATEXPORD 12/20/16 84-57 w 3-0
MISSISSIPPI VALLEY STAT 11/14/16 107-66 w 8-5-2 NEW HAMPSHIRE 11/20/16 100-41 w 2-2-0 vs Illinois 11/24/16 89-57 w 5-4-0 vs Temple 11/25/16 77-81 L 0-0-0 MANHATTAN 11/28/16 108-61 w 7-4-0 at Virginia 12/03/16 66-57 w 0-1-0 vs Western Carolina 12/07/16 90-37 w 5-4-0 VMI 12/10/16 90-37 w 5-4-0 VMKC 12/17/16 112-67 w 4-1-2 RADFORD 12/20/16 84-57 w 3-00 NORTHERN KENTUCKY 12/23/16 92-61 w 6-2-0 at Texas Tech 01/03/17 76-77 L 6-4-0
NEW HAMPSHIRE 11/20/16 100-41 w 2-2-0 vs Illinois 11/24/16 89-57 w 2-4-0 vs Temple 11/25/16 77-81 L 0-0-0 MANHATTAN 11/28/16 108-61 w 7-4-0 at Virginia 12/03/16 66-57 w 0-1-0 vs Western Carolina 12/07/16 90-37 w 5-4-0 VMI 12/10/16 90-37 w 5-4-0 VMI 12/10/16 90-37 w 5-4-0 VMKC 12/10/16 90-37 w 5-4-0 VMI 12/10/16 90-37 w 5-4-0 VMKC 12/17/16 112-67 w 4-1-2 RADFORD 12/20/16 84-57 w 3-0-0 NORTHERN KENTUCKY 12/23/16 92-61 w 6-2-0 at Texas Tech 01/03/17 76-77 L 6-4-0 TCU 01/07/17 82-70 w 13-8-1
vs Illinois 11/24/16 89-57 w 5-4-0 vs Temple 11/25/16 77-81 L 0-0-0 MANHATTAN 11/28/16 108-61 w 7-4-0 at Virginia 12/03/16 66-57 w 0-1-0 vs Western Carolina 12/07/16 90-37 w 5-4-0 VMI 12/10/16 90-37 w 5-4-0 VMKC 12/17/16 112-67 w 4-1-2 RADFORD 12/20/16 84-57 w 3-0-0 NORTHERN KENTUCKY 12/23/16 92-61 w 6-2-0 At Nasa Tech 01/03/17 76-77 L 6-4-0 TCU 01/07/17 82-70 w 13-8-1 BAYLOR 01/10/17 89-68 w 0-2-1
vs Temple 11/25/16 77-81 L 0-0-0 MANHATTAN 11/28/16 108-61 w 7-4-0 at Virginia 12/03/16 66-57 w 0-1-0 vs Western Carolina 12/07/16 90-37 w 5-4-0 VMI 12/10/16 90-55 w 2-2-0 UMKC 12/17/16 112-67 w 4-1-2 RADFORD 12/20/16 84-57 w 3-0-0 NORTHERN KENTUCKY 12/23/16 92-61 w 6-2-0 at Texas Tech 01/03/17 76-77 L 6-4-0 TCU 01/07/17 82-70 w 13-8-1 BAYLOR 01/10/17 89-68 w 0-2-1
MANHATTAN 11/28/16 108-61 w 7-4-0 at Virginia 12/03/16 66-57 w 0-1-0 vs Western Carolina 12/07/16 90-37 w 5-4-0 VMI 12/10/16 90-55 w 2-2-0 UMKC 12/17/16 112-67 w 4-1-2 RADFORD 12/20/16 84-57 w 3-0-0 NORTHERN KENTUCKY 12/23/16 92-61 w 6-2-0 at Cklahoma State 12/30/16 92-75 w 12-3-0 at Texas Tech 01/03/17 76-77 L 6-4-0 TCU 01/07/17 82-70 w 13-8-1 BAYLOR 01/10/17 89-68 w 0-2-1
at Virginia 12/03/16 66-57 w 0-1-0 vs Western Carolina 12/07/16 90-37 w 5-4-0 VMI 12/10/16 90-55 w 2-2-0 UMKC 12/17/16 112-67 w 4-1-2 RADFORD 12/20/16 84-57 w 3-0-0 NORTHERN KENTUCKY 12/23/16 92-61 w 6-2-0 at Oklahoma State 12/30/16 92-75 w 12-3-0 at Texas Tech 01/03/17 76-77 L 6-4-0 TCU 01/07/17 82-70 w 13-8-1 BAYLOR 01/10/17 89-68 w 0-2-1
vs Western Carolina 12/07/16 90-37 w 5-4-0 VMI 12/10/16 90-55 w 2-2-0 UMKC 12/17/16 112-67 w 4-1-2 RADFORD 12/20/16 84-57 w 3-0-0 NORTHERN KENTUCKY 12/23/16 92-61 w 6-2-0 at Oklahoma State 12/30/16 92-75 w 12-3-0 at Texas Tech 01/03/17 76-77 L 6-4-0 TCU 01/07/17 82-70 w 13-8-1 BAYLOR 01/10/17 89-68 w 0-2-1
VMI 12/10/16 90-55 w 2-2-0 UMKC 12/17/16 112-67 w 4-1-2 RADFORD 12/20/16 84-57 w 3-0-0 NORTHERN KENTUCKY 12/23/16 92-61 w 6-2-0 at Oklahoma State 12/30/16 92-75 w 12-3-0 at Texas Tech 01/03/17 76-77 L 6-4-0 TCU 01/07/17 82-70 w 13-8-1 BAYLOR 01/10/17 89-68 w 0-2-1
UMKC 12/17/16 112-67 w 4-1-2 RADFORD 12/20/16 84-57 w 3-0-0 NORTHERN KENTUCKY 12/23/16 92-61 w 6-2-0 at Oklahoma State 12/30/16 92-75 w 12-3-0 at Texas Tech 01/03/17 76-77 L 6-4-0 TCU 01/07/17 82-70 w 13-8-1 BAYLOR 01/10/17 89-68 w 0-2-1
RADFORD 12/20/16 84-57 w 3.0-0 NORTHERN KENTUCKY 12/23/16 92-61 w 6-2-0 at Oklahoma State 12/30/16 92-75 w 12-3-0 at Texas Tech 01/03/17 76-77 L 6-4-0 TCU 01/07/17 82-70 w 13-8-1 BAYLOR 01/10/17 89-68 w 0-2-1
NORTHERN KENTUCKY 12/23/16 92-61 w 6-2-0 at Oklahoma State 12/30/16 92-75 w 12-3-0 at Texas Tech 01/03/17 76-77 L 6-4-0 TCU 01/07/17 82-70 w 13-8-1 BAYLOR 01/10/17 89-68 w 0-2-1
at Oklahoma State 12/30/16 92-75 w 12-3-0 at Texas Tech 01/03/17 76-77 L 6-4-0 TCU 01/07/17 82-70 w 13-8-1 BAYLOR 01/10/17 89-68 w 0-2-1
at Texas Tech 01/03/17 76-77 L 6-4-0 TCU 01/07/17 82-70 w 13-8-1 BAYLOR 01/10/17 89-68 w 0-2-1
TCU 01/07/17 82-70 w 13-8-1 BAYLOR 01/10/17 89-68 w 0-2-1
BAYLOR 01/10/17 89-68 w 0-2-1
at Texas 01/14/17 74-72 w 3-1-0
OKLAHOMA 01/18/17 87-89 L 0-0-0
at Kansas State 01/21/17 75-79 L 4-4-0
KANSAS 01/24/17 85-69 w 8-4-0
TEXAS A&M 01/28/17 81-77 w 4-4-0
at Iowa State 01/31/17 85-72 w 4-4-1
OKLAHOMA STATE 02/04/17 75-82 L 2-0-0
at Oklahoma 02/08/17 61-50 w 2-4-1
KANSAS STATE 02/11/17 85-66 w 6-4-1
at Kansas 02/13/17 80-84 ∟ 2-4-0
TEXAS TECH 02/18/17 83-74 w 4-2-0
TEXAS 02/20/17 77-62 w 8-1-0