

BASKETBALL

WVU ATHLETIC COMMUNICATIONS PO Box 877 | Morgantown, WV 26507-0877 304.293.2821

WVUSPCRTS.com

2016-17 Schedule/Results

		•••••	
Date	Opponent	Television	Time/Results
N11	Mount St. Mary's	ROOT SPORTS	W/87-59
N14	Mississippi Valley State	ROOT SPORTS	W/107-66
N20	New Hampshire &	ROOT SPORTS	W/100-41
N24	vs. Illinois ^	ESPNU	W/89-57
N25	vs. Temple ^	ESPN2	L/77-81
N28	Manhattan &	ROOT SPORTS	W/108-61
D3	at Virginia	ESPNU	W/66-57
D7	vs. Western Carolina #	ROOT SPORTS	W/90-37
D10	VMI	ROOT SPORTS	W/90-55
D17	UMKC	ROOT SPORTS	W/112-67
D20	Radford	Nextar	W/84-57
D23	Northern Kentucky	ROOT SPORTS	W/92-61
D30	at Oklahoma State *	ESPN2	4:00 p.m.
J3	at Texas Tech *	ESPNEWS	9:15 p.m.
J7	TCU *	ESPNU	1:00 p.m.
J10	Baylor *	ESPN2	7:00 p.m.
J14	at Texas *	ESPN2	4:00 p.m.
J18	Oklahoma *	ESPN2	7:00 p.m.
J21	at Kansas State *	ESPN2	6:00 p.m.
J24	Kansas *	ESPN2	7:00 p.m.
J28	Texas A&M \$	ESPN	Noon
J31	at Iowa State *	ESPN2	9:00 p.m.
F4	Oklahoma State *	ESPNU	5:00 p.m.
F8	at Oklahoma *	ESPN2	9:00 p.m.
FII	Kansas State *	ESPN or ESPN2	Noon
F13	at Kansas *	ESPN	9:00 p.m.
F18	Texas Tech *	ESPN or ESPN2	2:00 p.m.
F20	Texas *	ESPN	9:00 p.m.
F25	at TCU *	ESPN or ESPN2	Noon/2:00 p.m.
F27	at Baylor *	ESPNU	7:00 p.m.
M3	lowa State *	ESPN2	7:00 p.m.
M8-11	Phillips 66 Big 12 Champ.	ESPN/ESPN2/ESPN	NU TBA

& NIT Season Tip-Off, Morgantown, W.Va.

^ NIT Season Tip Off, Barclays Center, Brooklyn, N.Y.

- # Charleston, W.Va. s SEC/Big Challenge
- * Big 12 Conference game
- All Times Eastern

WVU Athletic Communications

Asst. Athletic Director/	CommunicationsBryan Messerly
Email	bryan.messerly@mail.wvu.edu
Phone	
Twitter	@wvusidmess/@wvuhoops
Web	WVUsports.com



big12sports.com

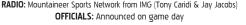
•



Cowboys (10-2)

Game 13 - Oklahoma State

DATE: Friday, December 30, 2016 LOCATION: Gallagher-Iba Arena (13,611) in Stillwater, Oklahoma TIPOFF: 4:00 p.m. ET SERIES: West Virginia leads 5:4 TV: ESPN2 (Mark Neely and Mark Plansky) RADIO: Mountaineer Sports Network from IMG (Tony Caridi & Jay Jacobs)





A West Virginia Danias Dig 40 Diag at Oktoberg (Ini)

No. 11 West Virginia Begins Big 12 Play at Oklahoma State

- This is the fourth year in a row WVU has opened league play with two straight road games. WVU has started with at
 least a 2-0 league record the last three years, including a 4-0 start to league play last season.
- WVU has started 11-1 for the third consecutive year. Last year's team started 15-1 and the 2015 team started 14-1.
- Last season, WVU won 13 Big 12 Conference games and 11 two years ago. WVU is 24-12 in Big 12 play the last two years.
- Bob Huggins became the 10th NCAA Division I head coach to win 800 games on Dec. 17 against UMKC.
- Bob Huggins is in 10th place all-time on the NCAA Division I winningest coaches list. His record now stands at 802-322
 - in his 35th season as a head coach. Huggins trails Rollie Massimino by two wins and Eddie Sutton by four wins.
- Huggins is the third-winningest active Division I coach behind Mike Krzyzewski and Jim Boeheim.
- Bob Huggins has 27 20-win seasons and 16 25-win seasons in 34 seasons as a head coach.
- West Virginia is 146-32 in its last 178 games against unranked teams, including 77 of its last 86 at the Coliseum.
- Bob Huggins has posted 38 conference road victories in nine seasons at WVU, including six Big 12 road wins last season and four Big 12 road wins two years ago.
- West Virginia is 93-69 under Bob Huggins in conference regular season games.
- Bob Huggins is 49-39 in Big 12 Conference games. He is 39-33 at WVU, and was 10-6 at Kansas State in 2006-07.
- Bob Huggins has won 101 out of his 212 games at WVU away from home.
- WVU's win at No. 6 Virginia was its first over a Top 10 team in a true non-conference road game since winning at No. 5 Kentucky on Dec. 20, 1957.
- WVU leads the country in scoring margin (33.6), turnover margin (15.8), turnovers forced (26.3) and steals (13.9). WVU ranks
 second in the country in offensive rebounds (16.3)
- Jevon Carter leads the Big 12 Conference in steals, while Nathan Adrian ranks second in offensive rebounds.
- The Mountaineers forced a school record 40 turnovers against Manhattan on Nov. 28.
- All but one Mountaineer opponent has had at least 19 miscues this year, including three with more than 30. WVU has
 had 15 or more steals seven times in 2016-17.
- The Mountaineers are forcing their opponents to turn it over on 34.0 percent of their possessions, tops in the country.
- WVU is holding its opponents to 0.754 points per possession, tops in the country.
- WVU has forced more turnovers (315) than its opponents have made field goals (239).
- WVU has taken 189 more shots than its opponents this season -- 808 to 619.
- WVU's bench has scored 30 or more in 31 of the last 39 games. This year's team is averaging 43.6 points from the bench.
- The Mountaineers' bench scored 62 points against Manhattan on Nov. 28.
- WVU has shot 43 percent or higher in every game this season, including three games of 50 percent or higher.
- West Virginia made its 27th appearance in the NCAA Championship last season, dating back to 1955.
- WVU finished in second place in the Big 12 Conference regular season and postseason tournament.
- Last season, WVU made its seventh NCAA apperance in the last nine years and ninth appearance in the last 12 seasons.
- WVU has made 12 postseason appearances in the last 13 years, including the NCAA Final Four in 2010.
- The Mountaineers have been ranked 68 weeks in the AP poll under Bob Huggins, including 25 weeks in the AP Top 10. Huggins has had WVU ranked more weeks than any other coach in school history. Fred Schaus (1954-60) had WVU ranked for 60 weeks during his career.
- Dating back to last year, WVU has been ranked for 24 consecutive weeks in the AP poll and 41 of the last 44 weeks in the AP rankings. WVU has been ranked 44 consecutive weeks in the USA Today Coaches poll.
 - The Mountaineers have won 52 of their last 53 games when holding opponents to 69 points or less.
- West Virginia has made at least one 3-point field goal in 570 consecutive games.
- West Virginia has allowed its opponent to shoot 50 percent or better only 54 times under Bob Huggins (323 games).
- WVU is 173-30 under Huggins when holding opponents to 69 points or less. WVU has won 62 of its last 64 and 118 of its last 129 games when holding opponents under 69 points.
- West Virginia is 58-3 under Bob Huggins when shooting 50 percent or better from the field.
- West Virginia is 165-27 under Bob Huggins when leading at halftime.
- West Virginia is 173-16 under Bob Huggins when leading by 10 or more points in a game.
- West Virginia is 147-10 under Bob Huggins when posting a higher shooting percentage than its opponent.
- The Mountaineers are 156-27 under Bob Huggins when scoring 70 or more points in a game.
- West Virginia is 155-36 under Bob Huggins when outrebounding its opponent.
- WVU is 21-13 all-time on Dec. 30 and 387-159 all-time in the month of December.

Bob Huggins

- Huggins is WVU's 21st head basketball coach. .
- Huggins is a Morgantown native and a 1977 graduate of • West Virginia University.
- Huggins has won 802 games in 35 seasons as a head . coach.
- Huggins ranks third in total victories among active . Division I head coaches.
- Huggins ranks 10th among the NCAA's all time • winningest coaches.
- Huggins' teams have participated in postseason play in 30 of 34 seasons, including 22 NCAA Tournaments.
- His squads have won 20 or more games in all but seven of his 34 campaigns, including 30 or more twice.
- Huggins averages 23.3 victories a season. .
- Huggins has made two NCAA Final Fours and four NCAA Elite Eight appearances.
- Huggins has been named national coach of the year six times
- Huggins' teams have finished in the Top 10 final rankings . nine times.
- Huggins has coached 12 All-Americans and 64 allconference selections.
- Huggins has coached 18 NBA draft picks, including six first . round selections and four lottery picks.
- Huggins has won 13 conference regular season titles.
- Huggins has won 10 conference tournament titles.
- Huggins has led West Virginia to seven NCAA Tournament appearances.

Year-Bv-Year

	i oui D	, ioui	
Year	School	Position	Record
1977-78	West Virginia	Grad. Assistant	12-16
1978-79	Ohio State (NIT)	Assistant Coach	19-12
1979-80	Ohio State (NCAA)	Assistant Coach	21-8
1980-81	Walsh College	Head Coach	14-16
1981-82	Walsh College (NAIA)	Head Coach	23-9
1982-83	Walsh College (NAIA)	Head Coach	34-1
1983-84	UCF	Assistant Coach	15-13
1984-85	Akron	Head Coach	12-14
1985-86	Akron (NCAA)	Head Coach	22-8
1986-87	Akron (NIT)	Head Coach	21-9
1987-88	Akron	Head Coach	21-7
1988-89	Akron (NIT)	Head Coach	21-8
1989-90	Cincinnati (NIT)	Head Coach	20-14
1990-91	Cincinnati (NIT)	Head Coach	18-12
1991-92	Cincinnati (NCAA)	Head Coach	29-5
1992-93	Cincinnati (NCAA)	Head Coach	27-5
1993-94	Cincinnati (NCAA)	Head Coach	22-10
1994-95	Cincinnati (NCAA)	Head Coach	23-11
1995-96	Cincinnati (NCAA)	Head Coach	28-5
1996-97	Cincinnati (NCAA)	Head Coach	26-8
1997-98	Cincinnati (NCAA)	Head Coach	27-6
1998-99	Cincinnati (NCAA)	Head Coach	27-6
1999-00	Cincinnati (NCAA)	Head Coach	29-4
2000-01	Cincinnati (NCAA)	Head Coach	25-10
2001-02	Cincinnati (NCAA)	Head Coach	31-4
2002-03	Cincinnati (NCAA)	Head Coach	17-12
2003-04	Cincinnati (NCAA)	Head Coach	25-7
2004-05	Cincinnati (NCAA)	Head Coach	25-8
2006-07	Kansas State (NIT)	Head Coach	23-12
2007-08	West Virginia (NCAA)	Head Coach	26-11
2008-09	West Virginia (NCAA)	Head Coach	23-12
2009-10	West Virginia (NCAA)	Head Coach	31-7
2010-11	West Virginia (NCAA)	Head Coach	21-12
2011-12	West Virginia (NCAA)	Head Coach	19-14
2012-13	West Virginia	Head Coach	13-19
2013-14	West Virginia (NIT)	Head Coach	17-16
2014-15	West Virginia (NCAA)	Head Coach	25-10
2015-16	West Virginia (NCAA)	Head Coach	26-9
2016-17	West Virginia	Head Coach	11-1
Overall	35th Season		802-322

Bv The Numbers

2 - Appearances in the NCAA Final Four (1992, 2010)

3 - Times earning the Ray Meyer Award as the Conference USA Coach of the Year (1997-98, 1998-99, 1999-00); also named the Conference USA Coach of the Decade

4 - Appearances in the NCAA Elite Eight (1992, 1993, 1996, 2010)

5 - Conference Players of the Year (Danny Fortson - 1996 and 1997; Kenyon Martin - 2000; Steve Logan 2001 and 2002)

6 - Times named National Coach of the Year (1991-92 - Hoop Scoop, 1992-93 - Playboy, 1997-98 - Basketball Times, 1999-2000 - The Sporting News, 2001-02 - ESPN.com, 2014-15 - Jim Phelan Award)

7 - Number of NCAA appearances at West Virginia (2008, 2009, 2010, 2011, 2012, 2015, 2016)

9 - Top-10 final poll rankings

10 - Conference tournament titles

12 - Number of All-Americans in coaching tenure (Bobby Brannan - 1998, Da'Sean Butler - 2010, Danny Fortson 1995-1997, DerMarr Johnson - 2000, Kevin Jones - 2012, Steve Logan - 2001-2002, Kenyon Martin - 1999-2000, Pete Mickeal - 2000, Ruben Patterson - 1998, Juwan Staten - 2015, Nick Van Exel - 1993, Dontonio Wingfield · 1994)

13 - Conference regular season titles

14 - Consecutive NCAA Tournament appearances at Cincinnati (1992-2005

18 - NBA Draft picks, including six first round selections and four lottery picks (Marcel Boyce - 1987; Corie Blount and Nick Van Exel - 1993; Dontonio Wingfield - 1994; Danny Fortson - 1997; Ruben Patterson - 1998; Melyin Levett - 1999; Kenyon Martin, DerMarr Johnson and Pete Mickeal - 2000; Kenny Satterfield - 2001; Steve Logan - 2002; Jason Maxiell - 2005; James White - 2006; Joe Alexander - 2008; Bill Walker - 2008; Da Sean Butler and Devin Ebanks - 2010)

22 - NCAA Tournament appearances

27 - Number of 20-win seasons in his 34 years as a head coach, including 16 seasons of 25 wins or more

30 - Postseason appearances; 22 NCAA appearances, six NIT appearances (two at Akron; two at Cincinnati; one at Kansas State; one at West Virginia) and two NAIA

64 - All-Conference selections in Division I (43 at Cincinnati; three at Akron; two at Kansas State; 16 at West Virginia)

	EST ALL-TIME DIVISION I	
	Coach	Wins
1.	Mike Krzyzewski	1.055
2.		902
3.	Jim Boeheim	891
4.	Dean Smith	879
	Adolph Rupp	876
	Jim Calhoun	873
7.	Jim Phelan	830
8.	Eddie Sutton	806
9.	Rollie Massimino	804
10.	Bob Huggins	802
11.	Roy Williams	793
12.	Lefty Driesell	786
13.	Lute Olson	780
14.	Lou Henson	779
15.	Ed Diddle	759
16.	Rick Pitino	756
17.	Henry Iba	755
18.	Bo Ryan	747
19.	Phog Allen	746
20.	John Chaney	741
	,	

Milestone Wins

1 - at Oberlin (11/22/80)
50 - vs. Mercyhurst (1/6/83)
100 - vs. Tennessee Tech (2/10/86)
150 - vs. Stephen F. Austin (12/3/88)
200 - vs. Xavier (1/30/91)
250 - vs. DePaul (1/30/93)
300 - at Dayton (1/26/95)
350 - vs. DePaul (2/1/97)
400 - vs. UNC Wilmington (12/30/98)
450 - vs. Youngstown State (12/20/00)
500 - vs. Boston University (3/15/02)
550 - vs. Jackson State (12/20/04)
600 - at Canisius (12/22/07)
650 - vs. Marquette (12/29/09)
700 - vs. Missouri State (12/22/11)
750 - vs. NC State (12/20/14)
800 - vs. UMKC (12/17/16)

R	v School	/

School	Tenure	Won	Lost	Pct.	
Walsh	3 years	71	26	.732	
Akron	5 years	97	46	.678	
Cincinnati	16 years	399	127	.759	
Kansas State	1 year	23	12	.657	
West Virginia	10 years	212	111	.656	

Coaching Honors

2014-15 Season Big 12 Coach of the Year National Coach of the Year (Jim Phelan Award) West Virginia State Sportswriters Coach of the Year NABC District 8 Coach of the Year 2009-10 Season West Virginia State Sportswriters Coach of the Year Big East Tournament Champions 2008-09 Season West Virginia State Sportswriters Coach of the Year 2007-08 Season West Virginia State Sportswriters Coach of the Year 2006-07 Season USBWA District VI Coach of the Year Big 12 Coach of the Year by the Kansas City Star 2004-05 Season Conference USA Coach of the Decade 2003-04 Season Conference USA Regular Season Champions Conference USA Tournament Champions 2001-02 Season Conference USA Regular Season Champions Conference USA Tournament Champions National Coach of the Year (ESPN.com) 2000-01 Season Conference USA Regular Season Champions 1999-00 Season Conference USA Regular Season Champions Conference USA Coach of the Year Ohio College Coach of the Year National Coach of the Year (The Sporting News) 1998-99 Season Conference USA Regular Season Champions Conference USA Coach of the Year 1997-98 Season Conference USA Regular Season Champions Conference USA Tournament Champions Conference USA Coach of the Year National Coach of the Year (Basketball Times) 1996-97 Season Conference USA Regular Season Champions 1995-96 Season Conference USA Regular Season Champions Conference USA Tournament Champions Mideast Coach of the Year (Basketball Times) Ohio College Coach of the Year 1994-95 Season Great Midwest Tournament Champions 1993-94 Season Great Midwest Tournament Champions 1992-93 Season Great Midwest Conference Season Champions Great Midwest Tournament Champions Great Midwest Conference Coach of the Year National Coach of the Year (Playboy) 1991-92 Season Great Midwest Conference Season Champions Great Midwest Tournament Champions Great Midwest Conference Coach of the Year District 4 Coach of the Year (USBWA) Ohio College Coach of the Year Midwest Coach of the Year (Basketball Times) National Co-Coach of the Year (Hoop Scoop) 1989-90 Season Metro Conference Coach of the Year 1985-86 Season Ohio Valley Conference Champions Ohio Valley Coach of the Year 1984-85 Season Ohio Valley Coach of the Year 1982-83 Season Mid-Ohio Conference Champions NAIA District Champions Mid-Ohio Conference Coach of the Year NAIA District 22, NAIA Area 6 Coach of the Year 1981-82 Season

Mid-Ohio Conference Champions

- Mid-Ohio Conference Coach of the Year
- NAIA District 22 Coach of the Year



91-59

65-56

79-69 102-77

69-56

80-54 81-60

90-53

81-52 74-65

90-52

95-43 77-54

63-62

70-68

83-69

112-67

Leads the team in rebounds

Has started every game he has played in

Leads the Big 12 Conference in steals (3.3) Preseason All-Big 12 Honorable Mention

Had 98 assists and 53 steals off bench last year

Scored eight second half points at Virginia

Pennsylvania Class A State Player of the Year

Played for Poland in U20 European Champ.

Two-time W.Va. State Player of the Year

Career best 10 points against Manhattan

Shooting 51.2 percent from the field

Returning from ACL injury

Had four points against UMKC

Shooting 64.2 percent from the field

Career high 15 points vs. Temple

Notes

Notes

Probable Mountaineer Starters

No.	Name	Pos.	Ht.	Wt.	CI.	Statistics
11	Nathan Adrian	F	6-9	235	Sr.	10.5 ppg, 6.3 rpg
23	Esa Ahmad	F	6-8	225	So.	12.9 rpg, 4.8 rpg
20	Brandon Watkins	F	6-9	225	Sr.	7.5 ppg, 4.6 rpg
2	Jevon Carter	G	6-2	200	Jr.	9.8 ppg, 3.4 rpg
4	Daxter Miles Jr.	G	6-3	200	Jr.	9.4 ppg, 1.8 rpg

Mountaineers Off The Bench

No.	Name	Pos.	Ht.	Wt.	CI.	Statistics
0	Teyvon Myers	G	6-2	185	Sr.	9.2 ppg, 1.6 rpg
12	Tarik Phillip	G	6-3	195	Sr.	8.8 ppg, 3.0 rpg
15	Lamont West	F	6-8	215	r-Fr.	6.8 ppg, 2.3 rpg
45	Elijah Macon	F	6-9	240	Jr.	5.4 ppg, 3.2 rpg
50	Sagaba Konate	F	6-8	250	Fr.	4.4 ppg, 2.6 rpg
3	James Bolden	G	6-0	160	r-Fr.	4.3 ppg, 1.4 rpg
25	Maciej Bender	F	6-10	240	Fr.	3.0 ppg, 1.9 rpg
14	Chase Harler	G	6-3	200	Fr.	2.3 ppg, 0.6 rpg
13	James Long	G	5-11	180	Sr.	2.2 ppg, 0.3 rpg
21	Logan Routt	F	6-11	250	r-Fr.	1.1 ppg, 1.2 rpg

Probable Oklahoma State Starters

No.	Name	Pos.	Ht.	Wt.	CI.	Statistics
23	Leyton Hammonds	F	6-8	215	Sr.	7.4 ppg, 5.3 rpg
14	Lucas N'Guessan	F	7-0	215	Fr.	3.5 ppg, 3.3 rpg
1	Juwan Evans	G	6-1	185	So.	20.2 ppg, 3.1 rpg
13	Phil Forte	G	5-11	195	Sr.	13.1 ppg, 2.1 rpg
21	Lindy Waters	G	6-6	200	Fr.	7.6 ppg, 2.7 rpg

Scouting Oklahoma State

- Oklahoma State is 10-2 on the season following a 92-70 win over Texas A&M-Corpus Christi on Dec. 22.
- The Cowboys have won their last four games and have a 6-0 record at Gallagher-Iba Arena.
- Brad Underwood, Bob Huggins' Director of Basketball Operations at K-State in 2006-07, is in his first season at Oklahoma State. Previously the head coach at Stephen F. Austin, Underwood holds a 99-16 career record.

Series Record Against Oklahoma State

- This will be the 10th meeting between West Virginia and Oklahoma State.
- The first meeting in the series took place at the Kentucky Invitational on Dec. 19, 1958, with the No. 7-ranked Mountaineers coming away with a 67-59 victory.
- The Mountaineers have won four in a row in the series: 70-56 in Stillwater and 77-60 in Morgantown last season, and 73-63 in Stillwater and 81-72 in Morgantown in 2014-15
- West Virginia is 2-2 against Oklahoma State at Gallagher-Iba Arena.
- Bob Huggins is 5-6 all-time against Oklahoma State. He was 1-1 while he was the head coach at Cincinnati and O-1
 against the Cowboys while he was the head coach at Kansas State. He is 4-4 against Oklahoma State at West Virginia.

WVU Basketball Tradition

- This is the 108th season and 114th year overall for West Virginia basketball, which began in 1903.
- The Mountaineers own a 1,713-1,060 all-time record in intercollegiate basketball competition, ranking the Mountaineers 23rd in wins among all Division I schools.
- WVU has earned 27 NCAA berths and 16 NIT trips since 1941, and has finished in the Top 25 19 times, including an amazing nine straight years from 1955-63.
- In the past 12 years, WVU has reached the NCAA Sweet 16 in 2015, NIT First Round in 2014, NCAA Second Round in 2012, NCAA Third Round in 2011, the NCAA Final Four in 2010, made the NCAA Tournament in 2009, reached the NCAA Sweet 16 in 2008, won the NIT in 2007, reached the NCAA Sweet 16 in 2006 and made it to the NCAA Elite Eight in 2005.
- In 1958, the Mountaineers finished the regular season ranked No. 1 in both polls and in 1959, West Virginia, led by All-America guard Jerry West, lost in the NCAA finals to California.
- West Virginia has had 11 first team All-Americans, headlined by West, who went on to become one of basketball's all-time greats with the NBA's Los Angeles Lakers.
- Most recently, Juwan Staten was named to the Lute Olson All-America team in 2015, Da'Sean Butler earned All-America first team honors in 2010 by John Wooden and *Basketball Times* and Kevin Jones earned All-America first team honors in 2012 by John Wooden.
- Besides West, some of basketball's biggest names have been affiliated with the Old Gold & Blue, including former Lakers coach and general manager Fred Schaus, former NBA President of Basketball Operations Rod Thorn and former Utah Jazz broadcaster and NBA Hall of Famer "Hot Rod" Hundley.
- West Virginia has played in four different home venues: the ROTC Armory (1903-15), The Ark (1916-27), Stansbury Hall (1928-69) and the WVU Coliseum (1970-present). When the WVU Coliseum was closed due to asbestos removal during the 1999-2000 season, WVU played home games in Charleston, Wheeling and Fairmont.

When West Virginia ...

Plays a home game: 8-0 Plays a road game: 1-0 Plays a game at a neutral site: 2-1 Plays a Big 12 game: 0-0 Plays a non-conference game: 11-1

Plays on Sunday: I-O Plays on Monday: 2-O Plays on Tuesday: I-O Plays on Wednesday: I-O Plays on Thursday: I-O Plays on Friday: 2-1 Plays on Saturday: 3-O

Wears white uniforms: 8-1 Wears blue uniforms: 1-0 Wears gold uniforms: 2-0 Wears black uniforms: 0-0

Wins the tipoff: 8-1 Is ahead at halftime: 10-0 Is behind at halftime: 1-1 Is tied at halftime: 0-0 Plays an overtime game: 0-0 Leads by 10 or more points: 10-0 Trails by 10 or more points: 1-1 Leads entering the final minute: 10-0 Is behind entering the final minute: 0-1

Shoots 50% or better from the field: 3-0 Shoots less than 50% from the field: 8-1 Allows the opponent to shoot 50% or better: 0-0 Holds the opponent to less than 50%: 11-1 Outshoots the opponent: 10-0

Outrebounds the opponent: 5-1 Is outrebounded by the opponent: 3-0 Has the same number of rebounds as the opponent: 3-0 Outscores the opponent in bench scoring: 11-1 Is outscored by the opponent's bench: 0-0 Scores the same as the opponent's bench: 0-0

Shoots more free throws than the opponent: 10-0 Shoots fewer free throws than the opponent: 1-1 Shoots the same number of free throws as the opponent: 0-0 Commits more fouls than the opponent: 10-0 Commits fewer fouls than the opponent: 10-0 Has more turnovers than the opponent: 0-0 Has fewer turnovers than the opponent: 11-1 Has the same number of turnovers as the opponent: 0-0

Scores less than 60 points: 0-0 Scores 60-69 points: 1-0 Scores 70-79 points: 0-1 Scores 80 or more points: 10-0 Allows the opponent less than 60 points: 7-0 Allows the opponent 60-69 points: 4-0 Allows the opponent 70-79 points: 0-0 Allows the opponent more than 80 points: 0-1

West Virginia In Its 11 Wins/1 Loss

WVU's field goal percentage: 49.0/43.3 WVU's free throw percentage: 64.5/61. WVU's 3-point field goal percentage: 36.6/40.0 WVU's free throw attempts/game: 30.0/18.0 WVU's rebounds/game: 15.9/20.0 WVU's rebounds/game: 39.8/38.0 WVU's rebound margin/game: 4.2/+5.0 WVU's assists/game: 18.9/14.0 WVU's unnovers/game: 9.9/16.0 WVU's points/game: 9.3/277.0 Opponent's field goal percentage: 37.7/48.1 Opponent's turnovers/game: 26.2/81.0 Opponent's turnovers/game: 26.2/81.0 Opponent's turnovers/game: 26.9/19.0

Wins are first, followed by losses





Last Year at OSU

No. 14/12 West Virginia 70, Oklahoma State 56 Feb. 27, 2016 • Gallagher-Iba Arena Stillwater, Okla.

			Total	3-Ptr		Rel	boun	ds .							
12	Player			FG-FGA			Def			TP	Α	TO	Blk	Stl	Min
11	Adrian, Nathan	f	2-2	1-1	2-2	1	1	2	2	7	0	0	0	0	18
23	Ahmad, Esa	f	0-0	0-0	1-2	0	0	0	0	1	0	2	0	0	7
41	Williams, Devin	f	3-9	0-0	7-9	5	10	15	1	13	1	1	0	2	25
00	Myers, Teyvon	g	1-2	1-1	4-4	0	1	1	1	7	0	0	0	1	11
02	Carter, Jevon	9	1-6	1-4	4-4	2	0	2	4	7	1	3	0	2	21
01	Holton, Jonathan		1-5	0-1	3-6	7	4	11	3	5	1	3	0	1	24
04	Miles Jr., Daxter		2-7	1-3	1-2	1	1	2	3	6 17	1	1	0	3	26
05	Paige, Jaysean		8-18	1-4	0-0		1	3	4		1	1	0	2	31
12	Phillip, Tarik		0-2	0-0	5-8	0	2	2		5	2	2	0		22
45	Macon, Elijah		1-1	0-0	0-0	0	1		2	- 2	0	1	0	0	15
_	Team		40.50	5-14	07.07	1		3	0.4	70	7	14	-	44	000
	Totals		19-52	5-14	27-37	19	23	42	24	70	1	14	0	11	200
3	FG % 1st Half: 11-31 35.5 FG % 1st Half: 2-7 28.6 FT % 1st Half: 9-11 81.8 Iahoma State 56 • 12-17	% 2) % 2)		-21 38. 1-7 42.1 1-26 69.3	9% Gar	me: me: me: 2	5-14	3	6.5% 5.7% 3.0%						Deadb tebour 4,1
			Total	3-Ptr		Re	boun	ds							
	Plaver		EG-EGA	FG-FGA	FT-FTA	Off	Def	Tot	PF	TP	А	то	Blk	Sti	Mir
-		f	2-5	1-3	1-2	0	0	0			0	1	0	0	16
23	Hammonds, Leyton Solomon, Mitchell	f	2-5 3-4	1-3 1-2	1-2	0	0	0	5	6	0	1	0	0	16
23 41	Hammonds, Leyton							5 4	5	6				1	24
23 41 02	Hammonds, Leyton Solomon, Mitchell	с	3-4	1-2	1-1	2	3	5 4 2	5 3	6 8	1	3	0	1	24
23 41 02 05	Hammonds, Leyton Solomon, Mitchell Griffin, Tyree	c g	3-4 1-4	1-2 0-0	1-1 5-7	2	3	5 4 2 7	5 3 3	6 8 7	1	3	0	1	24 40 21
23 41 02 05 22	Hammonds, Leyton Solomon, Mitchell Griffin, Tyree Shine, Tavarius	c 9 9	3-4 1-4 4-7	1-2 0-0 4-7	1-1 5-7 0-0	2 1 0 1	3 3 2 6 1	5 4 2 7 2	5 3 3 5 4 4	6 8 7 12 5 16	1 4 2 2 3	3 9 2 3 0	0 0 2 0 0 0 0	1 2 2 1	24 40 21 36
23 41 02 05 22 04	Hammonds, Leyton Solomon, Mitchell Griffin, Tyree Shine, Tavarius Newberry, Jeff Burton, Joe Ibaka, Igor	c 9 9	3-4 1-4 4-7 1-9 6-10 0-0	1-2 0-0 4-7 0-6 2-4 0-0	1-1 5-7 0-0 3-4 2-2 0-0	2 1 0 1 1 0	3 3 2 6 1	5 4 2 7 2 0	5 3 5 4 4 0	6 8 7 12 5 16 0	1 4 2 2 3 0	3 9 2 3 0	0 0 2 0 0 0 0 0 0 0 0	1 2 2 1 0	24 40 21 36 25
23 41 02 05 22 04 14 30	Hammonds, Leyton Solomon, Mitchell Griffin, Tyree Shine, Tavarius Newberry, Jeff Burton, Joe Ibaka, Igor Carroll, Jeffrey	c 9 9	3-4 1-4 4-7 1-9 6-10 0-0 0-2	1-2 0-0 4-7 0-6 2-4 0-0 0-2	1-1 5-7 0-0 3-4 2-2 0-0 1-2	2 1 0 1 1 0 0	3 3 2 6 1 0 0	5 4 2 7 2 0 0	5 3 5 4 4 0 0	6 8 7 12 5 16 0 1	1 4 2 2 3	3 9 2 3 0 0 0	0 0 2 0 0 0 0 0 0 0	1 2 1 0 0	24 40 27 36 25 1
23 41 02 05 22 04 14 30 31	Hammonds, Leyton Solomon, Mitchell Griffin, Tyree Shine, Tavarius Newberry, Jeff Burton, Joe Ibaka, Igor Carroll, Jeffrey Olivier, Chris	c 9 9	3-4 1-4 4-7 1-9 6-10 0-0 0-2 0-0	1-2 0-0 4-7 0-6 2-4 0-0 0-2 0-0	1-1 5-7 0-0 3-4 2-2 0-0 1-2 0-0	2 1 0 1 1 0 0 0	3 3 2 6 1 0 0	5 4 2 7 2 0 0	5 3 5 4 4 0 0 0	6 8 7 12 5 16 0 1	1 4 2 3 0 0 0	3 9 2 3 0 0 0 1	0 0 2 0 0 0 0 0 1	1 2 1 0 0 1	24 40 27 36 25 15 15
23 41 02 05 22 04 14 30 31	Hammonds, Leyton Solomon, Mitchell Griffin, Tyree Shine, Tavarius Newberry, Jeff Burton, Joe Ilaka, Igor Carroll, Jeffrey Olivier, Chris Allen, Anthony	c 9 9	3-4 1-4 4-7 1-9 6-10 0-0 0-2	1-2 0-0 4-7 0-6 2-4 0-0 0-2	1-1 5-7 0-0 3-4 2-2 0-0 1-2	2 1 0 1 1 0 0 0 0 0	3 3 6 1 0 0 1 2	5 4 2 7 2 0 0 1 2	5 3 5 4 4 0 0	6 8 7 12 5 16 0 1	1 4 2 3 0 0	3 9 2 3 0 0 0	0 0 2 0 0 0 0 0 0 0	1 2 1 0 0	24 40 27 36 25 1 15 12
23 41 02 05 22 04 14 30 31	Hammonds, Leyton Solomon, Mitchell Griffin, Tyree Shine, Tavarius Newberry, Jeff Burton, Joe Ibaka, Igor Carroll, Jeffrey Olivier, Chris Allen, Anthony Team	c 9 9	3-4 1-4 4-7 1-9 6-10 0-0 0-2 0-0 0-0 0-0	1-2 0-0 4-7 0-6 2-4 0-0 0-2 0-0 0-0 0-0	1-1 5-7 0-0 3-4 2-2 0-0 1-2 0-0 1-2	2 1 0 1 1 0 0 0 0 0 0	3 2 6 1 0 0 1 2 2	5 4 2 7 2 0 0 1 2 2	5 3 5 4 4 0 0 0 2	6 8 7 12 5 16 0 1 0 1	1 4 2 3 0 0 0 0 0	3 9 2 3 0 0 0 1 0	0 0 2 0 0 0 0 0 1 0	1 2 1 0 0 1 0 0	24 40 21 36 25 15 15
23 41 02 05 22 04 14 30	Hammonds, Leyton Solomon, Mitchell Griffin, Tyree Shine, Tavarius Newberry, Jeff Burton, Joe Ilaka, Igor Carroll, Jeffrey Olivier, Chris Allen, Anthony	c 9 9	3-4 1-4 4-7 1-9 6-10 0-0 0-2 0-0	1-2 0-0 4-7 0-6 2-4 0-0 0-2 0-0	1-1 5-7 0-0 3-4 2-2 0-0 1-2 0-0	2 1 0 1 1 0 0 0 0 0	3 3 6 1 0 0 1 2	5 4 2 7 2 0 0 1 2	5 3 5 4 4 0 0 0	6 8 7 12 5 16 0 1 0	1 4 2 3 0 0 0 0 0	3 9 2 3 0 0 0 1	0 0 2 0 0 0 0 0 1	1 2 1 0 0 1	
23 41 02 05 22 04 14 30 31 32 32	Hammonds, Leyton Solomon, Mitchell Griffin, Tyree Shine, Tavarius Newberry, Jeff Burton, Joe Ibaka, Igor Carroll, Jeffrey Olivier, Chris Allen, Anthony Team	c 9 9 9 9 9	3-4 1-4 4-7 1-9 6-10 0-0 0-2 0-0 0-0 17-41 d half: 6	1-2 0-0 4-7 0-6 2-4 0-0 0-2 0-0 0-0 8-24 -21 28.1 -14 14.3	1-1 5-7 0-0 3-4 2-2 0-0 1-2 0-0 1-2 14-20	2 1 0 1 1 0 0 0 0 0 0 5 5	3 3 2 6 1 0 0 1 2 2 20 17-41 8-24	5 4 2 7 2 0 0 1 2 2 25 4 3	5 3 5 4 4 0 0 0 2	6 8 7 12 5 16 0 1 0 1	1 4 2 3 0 0 0 0 0	3 9 2 3 0 0 0 1 0	0 0 2 0 0 0 0 0 1 0	1 2 1 0 0 1 0 0 7	24 4(2) 3(2) 1) 1) 1) 200 Deadb
23 41 02 05 22 04 14 30 31 32 31 32 3 0ffic Tecl Atte Foul	Hammonds, Leyton Sciomon, Mitchell Griffin, Tyrae Shine, Tavarius Newbarry, Jeff Button, Joe Laraol, Jeffrey Olivier, Chris Allen, Anthony Team Totals FG % 11 Halt 11-20 Gold Science Science Science FG % 11 Halt 11-20 Gold Science Science Science FG % 11 Halt 11-20 Gold Science Science Science Science Science FG % 11 Halt 11-20 Gold Science Science Science Science Science Science FG % 11 Halt 11-20 Gold Science Science Science Science Science Science FG % 11 Halt 11-20 Gold Science Science Science Science Science Science Science FG % 11 Halt 11-20 Gold Science	c 9 9 9 9 6 2 1 % 2 1 % 2 1 % 2 1 % 2 1 % 2 1 % 2 1 % 2 % 9 % 2 % 9 % 2 % 9 % 2 % % 9 % 9 % 9	3-4 1-4 4-7 1-9 6-10 0-0 0-2 0-0 0-0 17-41 nd half: 6 dd half: 2 nd half: 13 Hartness noma State Shine (1:3)	1-2 0-0 4-7 0-6 2-4 0-0 0-2 0-0 0-0 8-24 -21 28.1 -14 14.14.14.14.14.14.14.14.14.14.14.14.14.1	1-1 5-7 0-0 3-4 2-2 0-0 1-2 0-0 1-2 14-20	2 1 0 1 1 0 0 0 0 0 0 0 0 5 me:	3 3 2 6 1 0 0 1 2 2 20 17-41 8-24	5 4 2 7 2 0 0 1 2 2 25 4 3	5 3 5 4 4 0 0 0 2 26 1.5% 3.3% 0.0%	6 8 7 12 5 16 0 1 1 0 1 1 5 5 6	1 4 2 2 3 0 0 0 0 0 0 12	3 9 2 3 0 0 0 0 1 0 19	002000000000000000000000000000000000000	1 2 2 1 0 0 1 0 0 7	24 40 21 36 25 11 15 12 200 Deadb
23 41 02 05 22 04 14 30 31 32 31 32 3 0ffic Tecl Atte Foul	Hammonds, Leyton Goffm, Tyree Shine, Tavarius Newberry, Jeff Button, Joe Button, Joe Button, Joe Carnoll, Jeffrey Olivier, Chris Allen, Anthony Team Totals FG's ti shak 13 65 % ti shak 13 60	c 9 9 9 9 9 9 9 9 9 9 9 9 9 9 9 9 9 9 9	3-4 1-4 4-7 1-9 6-10 0-0 0-2 0-0 0-0 17-41 nd half: 6 nd half: 2 nd half: 13 Hartness shoma State Shine (1:3)	1-2 0-0 4-7 0-6 2-4 0-0 0-2 0-0 0-0 8-24 -14 14.: -17 76.: -None. 3)	1-1 5-7 0-0 3-4 2-2 0-0 1-2 0-0 1-2 14-20	2 1 0 1 1 0 0 0 0 0 0 0 0 5 me:	3 3 2 6 1 0 0 1 2 20 17-41 8-24 14-20	5 4 2 7 2 0 0 0 1 2 2 2 5 4 3 7 7	5 3 5 4 4 0 0 0 2 26 1.5% 3.3% 0.0%	6 8 7 12 5 16 0 1 1 0 1 1 5 5 6 0 0 0 0 0 0 0 0 0 0 0 0 0 0 0 0 0	1 4 2 2 3 0 0 0 0 0 0 12	3 9 2 3 0 0 0 0 1 0 19 2 2nd	0 0 2 0 0 0 0 0 0 0 0 0 1 0 3	1 2 2 2 1 0 0 0 1 0 0 7 F	24 40 21 36 25 1 15 12 200 Deadb Rebour 1
23 41 02 05 22 04 14 30 31 32 31 32 3 0 7 file Fecl Attee Foul Sco	Hammonds, Leyton Sciomon, Mitchell Griffin, Tyrae Shine, Tavarius Newbarry, Jeff Button, Joe Laraol, Jeffrey Olivier, Chris Allen, Anthony Team Totals FG % 11 Halt 11-20 Gold Science Science Science FG % 11 Halt 11-20 Gold Science Science Science FG % 11 Halt 11-20 Gold Science Science Science Science Science FG % 11 Halt 11-20 Gold Science Science Science Science Science Science FG % 11 Halt 11-20 Gold Science Science Science Science Science Science FG % 11 Halt 11-20 Gold Science Science Science Science Science Science Science FG % 11 Halt 11-20 Gold Science	c 9 9 9 9 6 2 1 % 2 1 % 2 1 % 2 1 % 2 1 % 2 1 % 2 1 % 2 % 9 % 2 % 9 % 2 % 9 % 2 % % 9 % 9 % 9	3-4 1-4 4-7 1-9 6-10 0-0 0-2 0-0 17-41 dhalf: 6 dhalf: 12 dhalf: 2 dhalf: 12 Hartness soma State Shine (1:3) 2nd T 37	1-2 0-0 4-7 0-6 2-4 0-0 0-2 0-0 0-0 8-24 -21 28.1 -14 14.14.14.14.14.14.14.14.14.14.14.14.14.1	1-1 5-7 0-0 3-4 2-2 0-0 1-2 0-0 1-2 14-20	2 1 0 1 1 0 0 0 0 0 0 0 0 5 me:	3 3 2 6 1 0 0 1 2 2 20 17-41 8-24	5 4 2 7 2 0 0 1 2 2 5 4 3 7 7	5 3 5 4 4 0 0 0 2 26 1.5% 3.3% 0.0%	6 8 7 12 5 16 0 1 1 0 1 1 5 5 6	1 4 2 2 3 0 0 0 0 0 0 0 12	3 9 2 3 0 0 0 0 1 0 19	0 0 2 0 0 0 0 0 0 0 0 0 0 0 0 0 0 0 0 0	1 2 2 2 1 0 0 0 1 0 0 7 F	24 40 21 36 25 11 15 12 200 Deadb

Recap

Jaysean Paige scored 17 points and Devin Williams had a 13-point, 15-rebound double-double to lead 14th ranked West Virginia to a 70-56 victory over Oklahoma State at Gallagher-Iba Arena in Stillwater, Oklahoma.

West Virginia (22-7, 11-5) used a 26-7 run between halves to turn an eight-point deficit into 44-31 lead with 15 minutes remaining in the game.

Torrid outside shooting gave the Cowboys a 24-16 lead with 6:16 remaining in the first half when Joe Burton got Oklahoma State's sixth 3 to go down, but West Virginia answered with a 17-5 run to end the first half with a 33-29 lead. Jevon Carter punctuated the run with a step-back 3 just ahead of the horn.

Then, the Mountaineers scored nine of the first 11 points of the second half to push their advantage out to 13, 44-31, immediately following the first media timeout of the second half.

West Virginia led by as many as 15 with 7:11 remaining and kept its margin in the 10-point range for most of the second half.

Oklahoma State committed 19 turnovers and failed to score at least 60 points for the fifth time in its last seven games. The Cowboys are playing with a depleted roster that includes two of their best backcourt players, Phil Forte III and Jawun Evans, out for the season with injuries.

"They're low on numbers," said Huggins. "They don't have subs and we made them work really hard. When your power forward (Leyton Hammonds) has to come down and help break pressure that's not what he normally does - and that's the whole philosophy of what we're trying to do.

Neither team shot well from the floor; West Virginia made just 35.7 percent of its field goal attempts while Oklahoma State converted just 41.5 percent from the floor.

The Mountaineers had a 42-25 advantage on the glass and made 27 of 37 from the free throw line.

"For the most part, we shot it pretty well from the free throw line, Devin did a great job rebounding the ball on the defensive end for us today, and he and Jon (Holton), Nate (Adrian) and a host of others kept balls alive for us," said Huggins. "That's what we've got to do. That's what this team has to do."

Notebook

- The 11 conference victories match the Mountaineers' Big 12 win total from a year ago, and the road win was their fifth in league play in 2016 - now the most by West Virginia since joining the Big 12 in 2012
- Huggins surpassed Lefty Driesell to reach 10th place in all-time wins in NCAA history with 787.

Last Year at Home

No. 17/15 West Virginia 77, Oklahoma State 60 Jan. 9, 2016 • WVU Coliseum

Morgantown, W.Va.

UK	lahoma State 60 • 9-6/	1-2		Total	3-Ptr			houn								
			1			1									. 1	
\$\$	Player		-			FT-FTA		Def		PF	TP		TO		Stl	Min
23	Hammonds, Leyton			2-4	0-2	1-2	2	4	6	5	5	1	2	1	0	26
30	Carroll, Jeffrey	1	E	5-12	0-4	0-0	3	8	11	1	10	0	1	0	1	35
41	Solomon, Mitchell		1	0-1	0-0	0-0	1	0	1	5	0	0	1	0	0	11
01	Evans, Jawun	ş		4-9	0-0	5-6	0	4	4	3	13	5	5	0	1	37
22	Newberry, Jeff	ş		4-10	3-4	1-5	0	1	1	3	12	2	3	0	1	29
04	Burton, Joe		ų	1-3	1-2	0-0	0	0	0	1	3	1	2	0	0	14
05	Shine, Tavarius		1	0-1	0-0	5-6	0	4	4	4	5	0	2	0	1	19
14	Ibaka, Igor			0-0	0-0	4-8	2	3	5	1	4	0	0	0	0	12
31	Olivier, Chris			3-4	0-0	2-3	0	1	1	5	8	0	0	1	0	17
	Team						0	0	0							
	Totals			19-44	4-12	18-30	8	25	33	28	60	9	16	2	4	200
	FG % 1st Half: 9-22 4	0.9%	'n	d half: 10	-22 45	.5% Ga	me:	19-44	4	3.2%						Deadba
							me:			3.3%						tebound
	FT % 1st Half: 6-8 75	5.0%	2n	d half: 12	-22 54	.5% Ga	me:	18-30	6	0.0%						6,1
Ma	Not Virginia 77 + 14 1/2															
we	est Virginia 77 • 14-1/3	-0		Total	3-Ptr			houn								
	_		i.													
\$\$	Player		+			FT-FTA			Tot	PF	TP		TO	Blk	Stl	Min
01	Holton, Jonathan			5-9	1-3	4-4	6	3	9	1	15	3	0	0	2	26
23	Ahmad, Esa		1	2-5	0-1	1-3	3	2	5	1	5	4	2	0	0	21
41	Williams, Devin		1	2-9	0-0	8-9	4	5	9	1	12	1	0	0	0	24
02	Carter, Jevon	6	1	6-12	4-8	0-0	1	2	3	3	16	5	1	0	1	34
05	Paige, Jaysean	ę		2-10	0-4	5-8	0	1	1	1	9	1	1	0	1	24
00	Myers, Teyvon		ļ	1-3	1-3	1-2	0	2	2	0	4	0	0	0	0	18
11	Adrian, Nathan		1	1-3	1-3	0-0	0	0	0	2	3	1	2	0	0	16
12	Phillip, Tarik			2-4	1-3	1-1	0	3	3	5	6	0	3	0	3	17
20	Watkins, Brandon			1-1	0-0	0-2	1	1	2	4	2	0	0	1	0	7
30	Romeo, Richard			0-0	0-0	0-0	0	0	0	0	0	0	0	0	0	2
45	Macon, Elijah		I	1-3	0-0	3-6	2	2	4	5	5	0	0	0	1	11
	Team		1				1	1	2	1			1			
	Totals		Т	23-59	8-25	23-35	18	22	40	24	77	15	10	1	8	200
	FG % 1st Half: 13-36 3	6 1%		d half 10		5% Ga	me:		~	9 056						Deadba
				d half: 4			me:			2.0%						Rebound
	FT % 1st Half: 8-10 8	0.0%	2n	d half: 15	-25 60	.0% Ga	me: :	23-35	6	5.7%						4,1
~				~												
	cials: Ron Groover, Terry Og hnical fouls: Oklahoma State															
	ndance: 11219	-140118. V	re	a viiginia	TEAM.											
	t Time: 1:01pm End Time: 3															
	ier (OSU) fouled out with 7:1															
	omon (OSU) fouled out with I					5:31.										
мас	on (WVU) fouled out with 43	u4 remain	nın	ng. Prnillip v	vitn 1:28.											
Sco	ore by periods	1st	Τ	2nd T	otal					In	0		2nd		ist	
Okl	ahoma State	26	T	34 (60			Point		Paint 30	T/		Chano 6	e Bri	sak	Bench 20
We	st Virginia	38	T	39	77			OSU		30 24	7		6 17		2	20 20

Recap West Virginia is 3-0 to begin Big Conference 12 play for the first time since joining the league back in 2012.

Last FG - OSU 2nd-00:43, WVU 2nd-02:49. Largest lead - OSU None, WVU by 23 2nd-05:31. OSU led for 00:00 WVU led for 39:13. Game was tied for 00:30.

The 17th-ranked Mountaineers defeated Oklahoma State, 77-60, at the WVU Coliseum in front of an announced crowd of 11,219.

West Virginia (14-1, 3-0) overcame poor shooting (39 percent) and lots of fouls in an otherwise very businesslike 17 point victory over the Cowboys.

"It's hard to play when there is a stoppage every seven seconds, I think," said West Virginia coach Bob Huggins, who with the victory moves into a tie with Lou Henson for 11th on the NCAA all-time victories list with 779. "It seemed like we'd get going and it would get stopped, then we'd get going again and it got stopped again."

West Virginia never trailed, led by 12 at halftime and had its bigge lead of 23, 69-46, with 5:31 remaining.

Sophomore guard Jevon Carter led four double-digit scorers with 16 points, senior forward Jonathan Holton contributed 15 points, nine rebounds, three assists and a pair of steals, and Devin Williams added 12 points and nine boards.

Jaysean Paige scored nine in a starting role in place of regular guard Daxter Miles Jr., who has been slowed with an ankle injury sustained in practice. Miles was dressed and sitting on the bench but dic not get on the floor.

"We're resilient," said Huggins. "Dax sprained his ankle and didn't practice for two days and my policy has always been if you don't practice I can't play you in the game. It's not fair to the other guys. I thought Teyvon (Myers) gave us good minutes; I'd wish he'd start shooting it the way I think he's capable of shooting it, and we got good minutes for a lot of guys.

Eleven different players saw action today and 10 got into the scoring column.

WVU had a 40-33 advantage on the glass, forced 16 turnovers and were much better handling the basketball with only 10 miscues. Jawun Evans led Oklahoma State (9-6, 1-2) with 13 points.

Notebook

- West Virginia evened the all-time series with the Cowboys. Each team has won four games in the series.
- Jaysean Paige made his first start of the season, in place of the injured Daxter Miles Jr. Miles Jr. had started every game of his career until the Oklahoma State game (49 consecutive starts).

Two Years Ago at OSU

No. 23/22 West Virginia 73, No. 22/24 Oklahoma State 63 Feb. 21, 2015 • Gallagher-Iba Arena Stillwater. Okla.

			Total	3-Ptr		Ret	bound	İs							
	Player		FG-FGA	FG-FGA	FT-FTA	Off	Def	Tot	PF	TP	А	то	Blk	Stl	Min
01	Holton, Jonathan	f	0-1	0-1	0-0	2	2	4	4	0	3	0	0	1	11
05	Williams, Devin	f	2-10	0-0	5-8	4	8	12	3	9	1	3	0	0	29
03	Staten, Juwan	g	6-11	1-2	9-10	0	1	1	2	22	7	4	0	1	30
04	Miles Jr., Daxter	9	2-2	2-2	0-0	0	1	1	3	6	1	0	0	0	14
14	Browne, Garv	9	3-9	3-7	9-12	5	3	8	2	18	1	2	0	2	35
00	Paige, Javsean		1-4	1-3	0-0	0	0	0	1	3	0	0	0	0	10
12	Carter, Jevon		1-3	1-2	1-3	2	1	3	2	4	0	1	0	1	29
11	Adrian, Nathan		0-1	0-1	0-0	1	0	1	4	0	0	1	0	0	15
12	Phillip, Tarik		0-0	0-0	0-0	0	0	0	0	0	0	0	0	0	1
21	Williams, BillyDee		2-4	2-2	0-0	0	1	1	3	6	1	0	0	0	15
21 45	Macon, Elijah		2-4	0-0	1-4	2	2	4	3	5	0	1	0	0	11
45	Team		2.2	0-0	1-4	2	0	4	3	э	0	1	0	0	
_	Totals		19-47	10-20	25-37	18	19	37	27	73	14	13	0	5	200
	TUIdis		1 19.41	10.20	23-37	10	19	5/	21	13	14	13	0	5	200
	FG % 1st Half: 8-25 32.0			-22 50.		me: 1			0.4%						Deadba
3	FG % 1st Half: 4-12 33.3			6-8 75.		me: 1			0.0%					F	tebour
	FT % 1st Half: 5-6 83.3	% 21	id half: 20)-31 64.	5% Gai	me: 2	25-37	67	7.6%						6
-	lahoma State 63 • 17-10	7 0 D	a 12												
	Iditolita State 03 • 17-10	,1=0 D	Total	3-Ptr		D.1	bound								
	Player				FT-FTA		Def			TP			Blk	Stl	
	Nash, Le'Bryan	f	3-9	0-0	6-6	0	3	3	5	12	4	3	1	1	34
02	Nash, Le'Bryan Cobbins, Michael	f	3-9 4-6	0-0 0-0	6-6 3-4	0	3 4	3 5	5 3	12 11	4	3 2	1	1	34 29
02 20	Nash, Le'Bryan		3-9	0-0	6-6	0	3 4 0	3 5 1	5 3 3	12	4 0 2	3 2 2	1 2 1	1 1 0	34 29
02 20 22	Nash, Le'Bryan Cobbins, Michael	f	3-9 4-6	0-0 0-0	6-6 3-4	0	3 4	3 5 1	5 3 3 4	12 11	4	3 2	1	1	34 29 23
02 20 22 12	Nash, Le'Bryan Cobbins, Michael Newberry, Jeff	f	3-9 4-6 1-5	0-0 0-0 1-3	6-6 3-4 0-0	0 1 1	3 4 0	3 5 1	5 3 3	12 11 3	4 0 2	3 2 2	1 2 1	1 1 0	34 29 23 32
02 20 22 12 13	Nash, Le'Bryan Cobbins, Michael Newberry, Jeff Hickey, Anthony	f f	3-9 4-6 1-5 3-4	0-0 0-0 1-3 3-4	6-6 3-4 0-0 2-2	0 1 1 0	3 4 0	3 5 1	5 3 3 4	12 11 3 11	4 0 2 1	3 2 2 4	1 2 1	1 1 0 1	34 29 23 32 34
02 20 22 12 13 01	Nash, Le'Bryan Cobbins, Michael Newberry, Jeff Hickey, Anthony Forte, Phil	f f	3-9 4-6 1-5 3-4 1-3	0-0 0-0 1-3 3-4 0-1	6-6 3-4 0-0 2-2 8-9	0 1 1 0 0	3 4 0 1 2	3 5 1 1 2	5 3 3 4 2	12 11 3 11 10	4 0 2 1	3 2 2 4 4	1 2 1 1 0	1 1 0 1	34 29 23 32 34 17
02 20 12 13 01	Nash, Le'Bryan Cobbins, Michael Newberry, Jeff Hickey, Anthony Forte, Phil Griffin, Tyree Shine, Tavarius	f f	3-9 4-6 1-5 3-4 1-3 0-3	0-0 0-0 1-3 3-4 0-1 0-3	6-6 3-4 0-0 2-2 8-9 3-4	0 1 1 0 0	3 4 0 1 2 1	3 5 1 1 2 2	5 3 4 2 0	12 11 3 11 10 3	4 0 2 1 1 1	3 2 2 4 4 0	1 2 1 1 0 0	1 1 0 1 0	34 29 23 32 34 17 12
02 20 12 13 01 05 15	Nash, Le'Bryan Cobbins, Michael Newberry, Jeff Hickey, Anthony Forte, Phil Griffin, Tyree Shine, Tavarius Sager, Christien	f f	3-9 4-6 1-5 3-4 1-3 0-3 2-3	0-0 0-0 1-3 3-4 0-1 0-3 1-2	6-6 3-4 0-0 2-2 8-9 3-4 0-0	0 1 1 0 0 1	3 4 0 1 2 1 1	3 5 1 1 2 2 2	5 3 4 2 0 4	12 11 3 11 10 3 5	4 0 2 1 1 1 1 0	3 2 2 4 4 0 0	1 2 1 1 0 0 0	1 1 0 1 0 1 0	34 29 23 32 34 17 12
02 20 22 12 13 01 05 15 23	Nash, Le'Bryan Cobbins, Michael Newberry, Jeff Hickey, Anthony Forte, Phil Griffin, Tyree Shine, Tavarius Sager, Christien Hammonds, Leyton	f f	3-9 4-6 1-5 3-4 1-3 0-3 2-3 0-0	0-0 0-0 1-3 3-4 0-1 0-3 1-2 0-0	6-6 3-4 0-0 2-2 8-9 3-4 0-0 0-0	0 1 1 0 0 1 1 1 0	3 4 0 1 2 1 1 0	3 5 1 2 2 2 0	5 3 4 2 0 4 1	12 11 3 11 10 3 5 0	4 0 2 1 1 1 0 0	3 2 4 4 0 0 0	1 2 1 1 0 0 0 0	1 1 0 1 0 1 0 0	34 29 23 32 34 17 12 1 6
02 20 22 12 13 01 05 15 23	Nash, Le'Bryan Cobbins, Michael Newberry, Jeff Hickey, Anthony Forte, Phil Griffin, Tyree Shine, Tavarius Sager, Christien Hammonds, Leyton Solomon, Mitchell	f f	3-9 4-6 1-5 3-4 1-3 0-3 2-3 0-0 2-3	0-0 0-0 1-3 3-4 0-1 0-3 1-2 0-0 2-2	6-6 3-4 0-0 2-2 8-9 3-4 0-0 0-0 0-0	0 1 1 0 0 1 1 0 0 0 0	3 4 0 1 2 1 1 0 0 3	3 5 1 2 2 2 0 0 3	5 3 4 2 0 4 1	12 11 3 11 10 3 5 0 6	4 0 2 1 1 1 0 0 0	3 2 4 4 0 0 0 0	1 2 1 1 0 0 0 0 0	1 1 0 1 0 1 0 0 0	34 29 23 32 34 17 12 1 6
02 20 22 12 13 01 05 15 23	Nash, Le'Bryan Cobbins, Michael Newberry, Jeff Hickey, Anthony Forte, Phil Griffin, Tyree Shine, Tavarius Sager, Christien Hammonds, Leyton Solomon, Mitchell Team	f f	3-9 4-6 1-5 3-4 1-3 0-3 2-3 0-0 2-3 0-0 2-3 0-0	0-0 0-0 1-3 3-4 0-1 0-3 1-2 0-0 2-2 0-0	6-6 3-4 0-0 2-2 8-9 3-4 0-0 0-0 0-0 2-2	0 1 1 0 0 1 1 1 0 0 0 0 0	3 4 0 1 2 1 1 0 0 3 1	3 5 1 2 2 2 0 0 3 1	5 3 4 2 0 4 1 1 4	12 11 3 11 10 3 5 0 6 2	4 0 2 1 1 1 0 0 0 0	3 2 4 4 0 0 0 0 0	1 2 1 1 0 0 0 0 0 0	1 1 0 1 0 0 0 1	34 29 23 32 34 17 12 1 6 12
02 20 12 13 01 05 15 23 41	Nash, Le'Bryan Cobbins, Michael Newberry, Jeff Hickey, Anthony Forte, Phil Griffin, Tyree Shine, Tavarius Sager, Christien Hammonds, Leyton Solomon, Mitchell Team Totals	f f 9 9	3.9 4-6 1-5 3-4 1-3 0-3 2-3 0-0 2-3 0-0 2-3 0-0	0-0 0-0 1-3 3-4 0-1 0-3 1-2 0-0 2-2 0-0 7-15	6-6 3-4 0-0 2-2 8-9 3-4 0-0 0-0 0-0 2-2 24-27	0 1 1 0 0 1 1 1 0 0 0 0 0 0 4	3 4 0 1 2 1 1 0 0 3 1 16	3 5 1 2 2 2 0 0 3 1 20	5 3 4 2 0 4 1 1 4 27	12 11 3 11 10 3 5 0 6	4 0 2 1 1 1 0 0 0	3 2 4 4 0 0 0 0	1 2 1 1 0 0 0 0 0	1 1 0 1 0 1 0 0 0	34 29 23 32 34 17 12 1 6 12
02 20 12 13 01 05 15 23 41	Nash, Le'Bryan Cobbins, Michael Newberry, Jeff Hickey, Anthony Forte, Phil Griffin, Tyree Shine, Tavarius Sager, Christen Hammonds, Leyton Solomon, Mitchell Team Totals F6% 1st Hatt. 8-20 40.0	f f 9 9	3-9 4-6 1-5 3-4 1-3 0-3 2-3 0-0 2-3 0-0 2-3 0-0 16-36 d half: 8	0-0 0-0 1-3 3-4 0-1 0-3 1-2 0-0 2-2 0-0 7-15 -16 50.	6-6 3-4 0-0 2-2 8-9 3-4 0-0 0-0 0-0 2-2 24-27 0% Gai	0 1 1 0 0 1 1 1 0 0 0 0 0 0 4 me: 1	3 4 0 1 2 1 1 0 0 3 1 16 16-36	3 5 1 2 2 2 0 0 3 1 20 44	5 3 4 2 0 4 1 1 4 27 4.4%	12 11 3 11 10 3 5 0 6 2	4 0 2 1 1 1 0 0 0 0	3 2 4 4 0 0 0 0 0	1 2 1 1 0 0 0 0 0 0	1 1 0 1 0 0 0 1 5	34 29 23 32 34 17 12 1 6 12 200 Deadbs
02 20 12 13 01 05 15 23 41	Nash, Le'Bryan Cobbins, Michael Newberry, Jeff Hickey, Anthony Forte, Phil Griffin, Tyree Sager, Christien Hammonds, Leyton Solomon, Mitchell Team Totals FG % ts1 Hait. 8-20 40.0 FG % ts1 Hait. 3-7 42.9	f f 9 9	3-9 4-6 1-5 3-4 1-3 0-3 2-3 0-0 2-3 0-0 2-3 0-0 16-36 d half: 8 d half: 8	0-0 0-0 1-3 3-4 0-1 0-3 1-2 0-0 2-2 0-0 7-15 -16 50.0 -48 50.0	6-6 3-4 0-0 2-2 8-9 3-4 0-0 0-0 0-0 2-2 24-27 24-27 0% Gai	0 1 1 0 0 1 1 1 0 0 0 0 0 0 0 0 0 4 me: 1	3 4 0 1 2 1 1 0 0 3 1 16 16-36 7-15	3 5 1 2 2 2 0 0 3 1 20 44 48	5 3 4 2 0 4 1 1 4 27 1.4% 5.7%	12 11 3 11 10 3 5 0 6 2	4 0 2 1 1 1 0 0 0 0	3 2 4 4 0 0 0 0 0	1 2 1 1 0 0 0 0 0 0	1 1 0 1 0 0 0 1 5	34 29 23 32 34 17 12 1 6 12 200 Deadbo
02 20 12 13 01 05 15 23 41	Nash, Le'Bryan Cobbins, Michael Newberry, Jeff Hickey, Anthony Forte, Phil Griffin, Tyree Shine, Tavarius Sager, Christen Hammonds, Leyton Solomon, Mitchell Team Totals F6% 1st Hatt. 8-20 40.0	f f 9 9	3-9 4-6 1-5 3-4 1-3 0-3 2-3 0-0 2-3 0-0 2-3 0-0 16-36 d half: 8	0-0 0-0 1-3 3-4 0-1 0-3 1-2 0-0 2-2 0-0 7-15 -16 50.0 -48 50.0	6-6 3-4 0-0 2-2 8-9 3-4 0-0 0-0 0-0 2-2 24-27 24-27 0% Gai	0 1 1 0 0 1 1 1 0 0 0 0 0 0 4 me: 1	3 4 0 1 2 1 1 0 0 3 1 16 16-36 7-15	3 5 1 2 2 2 0 0 3 1 20 44 48	5 3 4 2 0 4 1 1 4 27 4.4%	12 11 3 11 10 3 5 0 6 2	4 0 2 1 1 1 0 0 0 0	3 2 4 4 0 0 0 0 0	1 2 1 1 0 0 0 0 0 0	1 1 0 1 0 0 0 1 5	34 29 23 32 34 17 12 1 6 12 200 Deadbs
02 20 12 13 01 05 15 23 41	Nash, Le'Bryan Cobbins, Michael Newberry, Jeff Hickey, Anthony Forte, Phil Griffin, Tyree Shine, Tavarius Sager, Christien Harmmords, Leyton Solomon, Mitchell Team Totals FG % 1st Hait: 8-20 FG % 1st Hait: 8-7 42.9 FT % 1st Hait: 6-7 85.7	f f g g % 21 % 21	3-9 4-6 1-5 3-4 1-3 0-3 2-3 0-0 2-3 0-0 16-36 d half: 8 d half: 18	0-0 0-0 1-3 3-4 0-1 0-3 1-2 0-0 2-2 0-0 7-15 -16 50.0 -48 50.0	6-6 3-4 0-0 2-2 8-9 3-4 0-0 0-0 0-0 2-2 24-27 24-27 0% Gai	0 1 1 0 0 1 1 1 0 0 0 0 0 0 0 0 0 4 me: 1	3 4 0 1 2 1 1 0 0 3 1 16 16-36 7-15	3 5 1 2 2 2 0 0 3 1 20 44 48	5 3 4 2 0 4 1 1 4 27 1.4% 5.7%	12 11 3 11 10 3 5 0 6 2	4 0 2 1 1 1 0 0 0 0	3 2 4 4 0 0 0 0 0	1 2 1 1 0 0 0 0 0 0	1 1 0 1 0 0 0 1 5	34 29 23 32 34 17 12 1 6 12 200 Deadbo
02 20 22 12 13 01 05 15 23 41 3 Offi	Nash, Le'Bryan Cobbins, Michael Newberry, Jeff Hickey, Anthony Forte, Phil Griffin, Tyree Sager, Christien Hammonds, Leyton Solomon, Mitchell Team Totals FG % ts1 Hait. 8-20 40.0 FG % ts1 Hait. 3-7 42.9	f f g g g % 2r % 2r % 2r % 2r %	3-9 4-6 1-5 3-4 1-3 0-3 2-3 0-0 2-3 0-0 16-36 id half: 8 id half: 18 ert Smith	0-0 0-0 1-3 3-4 0-1 0-3 1-2 0-0 2-2 0-0 7-15 -16 50.1 -20 90.1 -20 -20 -20 -20 -0 -20 -20 -20	6-6 3-4 0-0 2-2 8-9 3-4 0-0 0-0 0-0 2-2 24-27 24-27 0% Gai	0 1 1 0 0 1 1 1 0 0 0 0 0 0 0 0 0 4 me: 1	3 4 0 1 2 1 1 0 0 3 1 16 16-36 7-15	3 5 1 2 2 2 0 0 3 1 20 44 48	5 3 4 2 0 4 1 1 4 27 1.4% 5.7%	12 11 3 11 10 3 5 0 6 2	4 0 2 1 1 1 0 0 0 0	3 2 4 4 0 0 0 0 0	1 2 1 1 0 0 0 0 0 0	1 1 0 1 0 0 0 1 5	34 29 23 32 34 17 12 1 6 12 200 Deadbo
02 20 12 13 01 05 15 23 41 3 0 ffii Fec Atte	Nash, Le'Bryan Cobbins, Michael Newberry, Jeff Hickey, Anthony Forte, Phil Griffin, Tyree Shine, Tavarius Sager, Christien Harmonds, Leyton Solomon, Mitchell Totals F6 % 1st Hait: 6-7 F6 % 1st Hait: 6-7 Sciller, Karthwithead, Sterro Oncide: West Virginia-Normalones; 8410	f f g g g % 2r % 2r % 2r % 2r %	3-9 4-6 1-5 3-4 1-3 0-3 2-3 0-0 2-3 0-0 16-36 id half: 8 id half: 18 ert Smith	0-0 0-0 1-3 3-4 0-1 0-3 1-2 0-0 2-2 0-0 7-15 -16 50.1 -20 90.1 -20 -20 -20 -20 -0 -20 -20 -20	6-6 3-4 0-0 2-2 8-9 3-4 0-0 0-0 0-0 2-2 24-27 24-27 0% Gai	0 1 1 0 0 1 1 1 0 0 0 0 0 0 0 0 0 4 me: 1	3 4 0 1 2 1 1 0 0 3 1 16 16-36 7-15	3 5 1 2 2 2 0 0 3 1 20 44 48	5 3 4 2 0 4 1 1 4 27 1.4% 5.7%	12 11 3 11 10 3 5 0 6 2	4 0 2 1 1 1 0 0 0 0	3 2 4 4 0 0 0 0 0	1 2 1 1 0 0 0 0 0 0	1 1 0 1 0 0 0 1 5	34 29 23 32 34 17 12 1 6 12 200 Deadbo
02 20 12 13 01 05 15 23 41 3 0 ffii Fec Atte	Nash, Le'Bryan Cobbins, Michael Newberry, Jeff Hickey, Anthony Forte, Phil Griffin, Tyree Shine, Tavarius Sager, Christien Hamonds, Leyton Solomon, Mitchell Totals Go ta Hait. 8-20 40.0 FG % ta Hait. 8-20 40.0 FG % ta Hait. 8-27 42.9 FG % ta Hait. 8-27 42.9 FG % ta Hait. 8-27 42.9	f f g g g % 2r % 2r % 2r % 2r %	3-9 4-6 1-5 3-4 1-3 0-3 2-3 0-0 2-3 0-0 16-36 id half: 8 id half: 18 ert Smith	0-0 0-0 1-3 3-4 0-1 0-3 1-2 0-0 2-2 0-0 7-15 -16 50.1 -20 90.1 -20 -20 -20 -20 -0 -20 -20 -20	6-6 3-4 0-0 2-2 8-9 3-4 0-0 0-0 0-0 2-2 24-27 24-27 0% Gai	0 1 1 0 0 1 1 1 0 0 0 0 0 0 0 0 0 4 me: 1	3 4 0 1 2 1 1 0 0 3 1 16 16-36 7-15	3 5 1 2 2 2 0 0 3 1 20 44 48	5 3 4 2 0 4 1 1 4 27 1.4% 5.7%	12 11 3 11 10 3 5 0 6 2	4 0 2 1 1 1 0 0 0 0	3 2 4 4 0 0 0 0 0	1 2 1 1 0 0 0 0 0 0	1 1 0 1 0 0 0 1 5	34 29 23 32 34 17 12 1 6 12 200 Deadbo
02 20 22 12 13 01 05 15 23 41 3 05 41 3 05 6 7 00 5 7 00	Nash, Le'Bryan Cobbins, Michael Newberry, Jeff Hickey, Anthony Forte, Phil Griffin, Tyree Shine, Tavarius Sager, Christien Hammonds, Leyton Solomon, Mitchell Team John Haff, S20 400 Solomon, Mitchell Teath F0 % tat Haff, S20 400 F1 % tat Haff, S20 400	f f g g g g % 2 z % 2 z % 2 z % 2 z % 2 z %	3-9 4-6 1-5 3-4 1-3 0-3 2-3 0-0 2-3 0-0 2-3 0-0 16-36 id half: 8 id half: 8 id half: 18 ert Smith coma State	0-0 0-0 1-3 3-4 0-1 0-3 1-2 0-0 2-2 0-0 7-15 -16 50.1 1-8 50.1 3-20 90.1	6-6 3-4 0-0 2-2 8-9 3-4 0-0 0-0 0-0 2-2 24-27 24-27 0% Gai	0 1 1 0 0 1 1 1 0 0 0 0 0 0 0 0 0 4 me: 1	3 4 0 1 2 1 1 0 0 3 1 16 16-36 7-15	3 5 1 2 2 2 0 0 3 1 20 44 48	5 3 4 2 0 4 1 1 4 4 27 4.4% 3.7% 3.9%	12 11 3 11 10 3 5 0 6 2 63	4 0 2 1 1 1 1 0 0 0 0 9	3 2 2 4 4 0 0 0 0 0 0 15	1 1 1 0 0 0 0 0 5	1 1 0 1 0 0 0 1 5 F	34 29 23 32 34 17 12 1 6 12 200 Deadbo
3 Offii Fec Atte Fou Sco	Nash, Le'Bryan Cobbins, Michael Newberry, Jeff Hickey, Anthony Forte, Phil Griffin, Tyree Shine, Tavarius Sager, Christien Harmonds, Leyton Solomon, Mitchell Totals F6 % 1st Hait: 6-7 F6 % 1st Hait: 6-7 Sciller, Karthwithead, Sterro Oncide: West Virginia-Normalones; 8410	f f g g g % 2r % 2r % 2r % 2r %	3-9 4-6 1-5 3-4 1-3 0-3 2-3 0-0 2-3 0-0 16-36 ad half: 8 ad half: 18 ad half:	0-0 0-0 1-3 3-4 0-1 0-3 1-2 0-0 2-2 0-0 7-15 -16 50.1 -20 90.1 -20 -20 -20 -20 -0 -20 -20 -20	6-6 3-4 0-0 2-2 8-9 3-4 0-0 0-0 0-0 2-2 24-27 24-27 0% Gai	0 1 1 0 0 1 1 1 0 0 0 0 0 0 0 0 0 4 me: 1	3 4 0 1 2 1 1 0 0 3 1 16 16-36 7-15	3 5 1 2 2 2 0 0 3 1 20 4 4 88	5 3 4 2 0 4 1 1 4 27 1.4% 5.7%	12 11 3 11 10 3 5 0 6 2	4 0 2 1 1 1 1 0 0 0 0 9	3 2 4 4 0 0 0 0 0	1 2 1 1 0 0 0 0 0 0 5	1 0 1 0 0 1 5 F	Deadba

Score tied - 6 times. Last FG - WVU 2nd-01:56, OSU 2nd-01:05. Largest lead - WVU by 14 2nd-08:21, OSU by 9 1st-12:33. WVU led for 19:11, OSU led for 13:22, Game was tied for 07:27

Recap

No. 23 West Virginia got 40 points from its senior backcourt tandem of Juwan Staten and Gary Browne to knock off 22nd-ranked Oklahoma State 73-63 at Gallagher-Iba Arena in Stillwater, Oklahoma.

Staten, coming off a 20-point game in the Mountaineers' 62-61 unset victory over eighth-rated Kansas earlier in the week continued his outstanding play, the senior making 6-of-11 from the floor, going 9-of-10 from the free throw line and handing out a game-high seven assists.

Browne was equally impressive, hitting 3-of-7 from 3, making 9-of-12 from the free throw line and pulling down eight rebounds while scoring a career-high 18 points.

West Virginia (21-6, 9-5) destroyed Oklahoma State (17-10, 7-8) on the glass, the much more physical Mountaineers out-rebounding the Cowboys by a 37-20 margin. West Virginia almost had as many offense rebounds (18) as Oklahoma State (20) pulled down for the entire game.

At the outset it looked like the Cowboys were going to run West Virginia right out of the gym, Oklahoma State taking a nine-point lead just eight minutes into the game. But WVU settled down, got a pair of jumpers from Staten to do down and then got a 3 from Jaysean Paige to reduce its deficit to two, 13-11.

The two teams played even basketball for the remainder of the half. Huggins said his team settled down when they got the ball into Staten's hands.

In the second half, West Virginia got a pair of big 3s from freshman guard Daxter Miles to build a five point lead, 34-29, got another 3 from Browne and then added a short jumper from Elijah Macon to build its lead to eight. 39-31.

Two Browne free throws with 13:07 remaining gave the Mountaineers a double digit advantage and the margin swelled to as many as 14 with 8:18 to go on Browne's third 3.

After Oklahoma State reduced West Virginia's lead to eight, 61-53, with 3:43 left, Browne hit two more from the line and then a pair of Staten baskets kept the lead in double digits as the dock wound down inside of two minutes to go.

All of West Virginia's remaining six points from that point on came at the free throw line

West Virginia shot just 40.4 percent overall, but hit 10-of-20 from 3 and also made 25 of its 37 free throw attempts.

Sophomore forward Devin Williams led everyone with 12 rebounds.

Notebook

WVU's victory over Oklahoma State was its first since the Mountaineers joined the 12 in 2012 and first ever in Stillwater.

(Y) @WVUHoops #HailWV



Double-Figure Scoring Games/2016-17

Jevon Carter	3
Esa Ahmad	9
Nathan Adrian	8
Teyvon Myers	5
Tarik Phillip	4
Daxter Miles Jr	3
Lamont West	3
Brandon Watkins	2
Sagaba Konate	.1
James Long	
Flijah Maron	1

Career Double-Figure Scoring Games

Daxter Miles Jr	34
Jevon Carter	34
Tarik Phillip	22
Nathan Adrian	19
Esa Ahmad	11
Teyvon Myers	7
Brandon Watkins	6
Elijah Macon	5
Lamont West	3
Sagaba Konate	1
James Long	1

20-Point Games/2016-17

Daytor Milos Ir

Career 20-Point Games

Jevon Carter
Daxter Miles Jr
Tarik Phillip

Double-Figure Rebounding Games/2016-17

Nathan Adrian Brandon Watkins

Career	Double-Fi	igure Reba	ounding	Games
Brandon	Watking			

Nathan Adrian
Elijah Macon

Double-Doubles/2016-17

Nathan Adrian. Brandon Watkins

Career Double-Doubles

BIGI	IU	UI	1	V	d	LK
Elija	h	М	a	c	or	۱
Natl	าล	n	A	١d	Iri	an

Record Book

Career WVU Wins

Player	Years	Wins
Gale Catlett	1979-2002	439
Bob Huggins	2008-	212
Francis Stadsvold	1920-33	149
Fred Schaus	1955-60	146
John Beilein	2003-07	104
George King	1961-65	102
Lee Patton	1946-50	91
Red Brown	1951-54	72
Bucky Waters	1966-69	69
Career Steals		
Player	Years	Stea
Greg Jones	1980-83	251
Damian Owens	1995-98	244
Darryl Prue	1986-89	230
Steve Berger	1987-90	214

Steve Berger	1987-90	214
Mike Boyd	1991-94	205
Alex Ruoff	2006-09	189
Marsalis Basey	1991-94	182
Jevon Carter	2015-	165
Tracy Shelton	1989-93	159
Johannes Herber	2003-06	158
J.D. Collins	2003-06	156
Da'Sean Butler	2007-10	154

Speciality Stats (per game)

	WVU	Opponent
Points off Turnovers	33.2	8.5
Second Chance Points	17.7	10.9
Points in the Paint	39.2	21.8
Fast Break Points	6.5	4.7
Bench Points	43.6	24.5

For Openers

- WVU owns a 93-15 all time record in season openers, including a 99-9 record in home openers.
- The last time WVU dropped a season opening home game was against Robert Morris to start the 1989-90 season.

Winning Non-Conference Mark

- West Virginia is guaranteed a winning non-conference mark for the 25th consecutive season.
- West Virginia is 132-32 against non-conference teams in regular season games in the last 13 seasons.
- The last time WVU did not post a winning non-league record was 1990-91, when WVU went 4-4 outside of conference play.
- WVU is 101-26 in non-conference games under Bob Huggins.
- WVU has finished with one loss during non-conference play in seven different seasons. They were: 1981-82 when West Virginia went 11-1 out of the Atlantic 10, 1957-58 when WVU lost only to Duke in going 11-1, 1996-97 when the Mountaineers were 7-1, losing the season opener at Minnesota, 2004-05 when WVU went 10-1 outside the Big East, 2006-07 when the Mountaineers went 12-1 with their only loss to Arkansas, 2009-10 when WVU was 11-1 with its only loss at Purdue and 2014-15 when the Mountaineers had a one point home loss to LSU, finishing 12-1.
- WVU has had one perfect non-conference regular season, 10-0, in 1997-98.

	Non-Conference Records Since 1990 (Regular season games only)	
Year	Conference	Record
	Atlantic 10	
1995-96	Big East	
1996-97	Big East	7-1
1997-98	Big East	
1998-99	Big East	6-4
1999-00	Big East	
2000-01	Big East	
2001-02	Big East	7-5
2002-03	Big East	
	Big East	
	Big East	
2005-06	Big East	
	Big East	
2007-08	Big East	
	Big 12	
	Big 12	
	Big 12	
	Big 12	

In The Rankings

- West Virginia is ranked No. 11 in the Associated Press poll and No. 12 in the latest USA Today Coaches poll. •
- The Mountaineers began the season No. 20 in the AP poll and No. 18 in the USA Today Coaches poll.
- The Mountaineers were ranked as high as No. 6 in the AP poll and No. 7 in the USA Today poll on Jan. 18 last season and finished No. 8 in the Associated Press poll.
- The Mountaineers have been ranked 68 weeks in the AP poll under Bob Huggins, induding 25 weeks in the AP Top 10.
- West Virginia has been ranked 88 weeks since Jan. 3, 2005 in the AP poll, and 201 weeks total in school history.
- WVU has been ranked in 44 consecutive USA Today polls and for 24 straight weeks in the AP poll.
- WVU was No. 6 in the final AP poll in 2010, its highest final ranking since a No. 5 ranking in 1959-60.
- In 2010, WVU was ranked in the Top 10 for nine straight weeks the most consecutive weeks in the Top 10 since 1960.

Against Ranked Teams

- The Virginia game marked the 292nd time in school history WVU played a team ranked in the AP Top 25.
- Bob Huggins has 35 wins over ranked teams at WVU: No. 6 Virginia (2016-17), No. 1 Kansas, No. 6 Oklahoma, No. 13 Iowa State, No. 15 Baylor, No. 17 Iowa State and No. 19 Baylor (2015-16), No. 8 Kansas, No. 12 Maryland, No. 17 UConn, No. 18 Oklahoma and No. 22 Oklahoma State (2014-15), No. 8 Kansas, No. 21 Oklahoma and No. 11 Iowa State (2013-14), No. 9 Georgetown (2011-12), No. 8 Notre Dame, No. 8 Purdue, No. 11 Louisville, No. 13 Georgetown and No. 16 UConn (2010-11), No. 2 Kentucky, No. 9 Villanova, No. 15 Ole Miss, No. 19 Georgetown, No. 21 Ohio St., No. 22 Georgetown and No. 22 Pitt (2009-10), No. 2 Pitt, No. 12 Georgetown, No. 13 Villanova and No. 15 Ohio St. (2008-09) and No. 9 Duke, No. 10 Marquette and No. 15 UConn (2007-08).
- WVU's win at No. 6 Virginia this season was its first non-conference road win over a Top 10 team since winning at No. 5 Kentucky on Dec. 20, 1957.
- WVU owns 91 wins over AP-ranked teams.
- Since 1995, the Mountaineers have played 179 nationally ranked teams. The school has played 292 total games against nationally-ranked competition. That means more than 60 percent of the games against the best teams in the country have come during the last 23 seasons.
- WVU has played 130 ranked teams since the start of the 2004-05 season, winning 49 of those games.
- Bob Huggins has faced 83 ranked teams during the regular season in 10 years, the most in school history. Gale Catlett faced 66 ranked teams during the regular season in 24 years, while John Beilein faced 34 ranked teams during regular season play in five years.





Preseason Bits

- West Virginia was predicted to finish second in the Big 12 Conference preseason coaches' poll.
- Last year, the Mountaineers were predicted to finish sixth and finished second in the Big 12 regular season and conference tournament.
- In 11 of the last 14 seasons, the Mountaineers have finished higher than or equal to their preseason prediction.
- Junior guards Daxter Miles Jr. and Jevon Carter were named to the Preseason All-Big 12 Honorable Mention Team.

Academic Success

- Thirty-four of the last 35 seniors on the WVU men's basketball team have graduated on time or early since 2004.
- This year, Jevon Carter is a nominee for the Allstate NABC Good Works Team.
- In 2016, Carter and Daxter Miles Jr. were named to the Academic All-Big 12 Men's Basketball First Team. Nathan Adrian was named to the second team. Adrian earned first-team honors in 2015. Elijah Macon and Brandon Watkins were second-team honorees in 2015.
- Three members of the 2010-11 team earned their bachelor's and master's degrees while playing at WVU under Huggins: Joe Mazzulla, Cam Thoroughman and Jonnie West.
- Nathan Adrian and James Long are currently pursuing master's degrees at WVU.
- Last year, WVU had 13 players on the Garrett Ford Academic Honor Roll with a 3.0 GPA or better.
- In 2010, 2011 and 2016, WVU men's basketball was also recognized nationally for ranking in the top 10 percent nationally among men's basketball programs for the Academic Progress Rate (APR).
- In May 2016, WVU was recognized by the NCAA for a perfect four year APR score of 1,000.

Player Assists

- Nathan Adrian: Has appeared in 115 career games with 50 starts ... first career double-double with 15 points and 14
 rebounds vs. Miss. Valley St. ... second in the Big 12 in offensive rebounds ... leads WVU in rebounding ... pursuing a
 master's degree in sport management ... has played in the most career games on the team.
- Esa Ahmad: Has started every game he has played in (46 starts) ... named Player of the Year for Division I in Ohio for two consecutive years ... career bests of 19 points against Temple or Manhattan ... leads WVU in scoring at 12.9 points per game.
- Maciej Bender: Signed with WVU during the November 2015 signing period ... played for Poland at the U20 European Championships in 2016 .. was invited to the Poland Senior National Team training camp and was the youngest player invited to the camp ... had nine points against Miss. Valley State.
- James Bolden: Three-time selection to the Kentucky All-State Basketball Team ... suffered a torn ACL in September 2015 and missed entire freshman season ... scored six points against Mount St. Mary's in his first collegiate game ... had nine points on three 3's against VMI.
- Jevon Carter: Big 12 All-Defensive Team (15 & 16) ... 2016 Preseason All-Big 12 Honorable Mention ... Academic All-Big 12 Men's Basketball First Team ... started all 35 games at point guard as a sophomore ... led the team with 114 assists and 59 steals ... finished fourth in the Big 12 in steals per game ... leads the Big 12 in steals this season ... eighth all-time in school history with 165 steals.
- **Chase Harler:** Signed with West Virginia during the 2015 November signing period ... two-time West Virginia Gatorad Boys Basketball Player of the Year ... three-time West Virginia First Team All-State selection ... nine points vs. New Hamphire
- Sagaba Konate: Signed with West Virginia during the 2015 November signing period ... Pennsylvania Class A State Player of the Year ... came to the United States prior to his junior year of high school ... scored 11 points and had six rebounds against Mount St. Mary's in his first collegiate game ... made first collegiate start against New Hampshire.
- James Long: Transfer from Wofford ... West Virginia native ... career-high 10 points against Manhattan.
- Elijah Macon: Career-high 18 points against Stetson ... first career double-double with 13 points and 10 rebounds against Bethune-Cookman ... shot 52.6 percent from the field last year ... has made 12 career starts.
- Daxter Miles Jr.: 34 games in double figures, including a career-high 23 points at Kansas as a freshman ... has started 70 of 75 games ... 2016 Preseason All-Big 12 Honorable Mention ... Academic All-Big 12 Men's Basketball First Team ... ranked 11th in the Big 12 in steals per game last season.
- Teyvon Myers: Leading scorer in junior college at 25.0 points per game on 45.4 percent shooting in 2014-15 ... started four games last season ... scored a career-high 15 points against Temple ... averaging 9.2 points per game this season.
- Tarik Phillip: Had a career-high 10 assists against Stetson last year ... has 98 assists and 53 steals off the bench ... had 20 points at Texas Tech, including scoring eight points in the final 58 seconds ... career-high 22 points vs. lowa State (6-of-8 from 3) ... made first career start against Mount St. Mary's ... started the first six games of the season.
- Logan Routt: Tallied 1,089 career points at Cameron High ... All-State Class A First Team ... was a three-year starter at QB ... redshirted last season ... played in his first collegiate game against Mississippi Valley State ... four points vs. UMKC
- Brandon Watkins: Has appeared in 89 career games, making two starts ... has battled injuries during his WVU career ... career-high 14 points vs. K-State (2015) ... missed first six games last season recovering from ACL surgery ... scored nine points and had eight rebounds against Mount St. Mary's in season opener ... second career double-double with 11 points and 10 rebounds against VMI ... season-high 12 points vs. UMKC.
- Lamont West: Averaged 17.8 pts and 7.7 rbs as a HS senior ... Class AAAAA Georgia All-State Honorable Mention honors ... redshirted last season ... scored seven points and had eight rebounds in his first collegiate game against Mount St. Mary's ... had 12 points against Mississippi Valley State and 13 points against New Hampshire ... scored eight points, all in the second half, at Virginia.

WVU's 1,000 Point Scorers

www.si,uu		3601613
Player	Years	Points
Jerry West	1958-60	2,309
Rod Hundley	1955-57	2,180
Da'Sean Butler	2007-10	2.095
Wil Robinson	1970-72	1.850
Kevin Jones	2009-12	1.822
Greg Jones	1980-83	1,797
Rod Thorn	1961-63	1,785
Kevin Pittsnogle	2003-06	1,708
Lowes Moore	1976-80	1,696
Ron Williams	1966-68	1,687
Chris Brooks	1988-91	1,661
Pervires Greene	1991-94	1,655
Damian Owens	1995-98	1,616
Darryl Bryant	2009-12	1,590
Warren Baker	1973-76	1,556
Mark Workman	1950-52	1,553
Lester Rowe	1982-85	1,524
Dale Blaney	1982-86	1,520
Darryl Prue	1986-89	1.426
Alex Ruoff	2006-09	1,420
Ricky Robinson	1991-94	1,373
Russel Todd	1980-83	1,350
Tracy Shelton	1989-93	1,316
Maurice Robinson	1975-78	1,307
Steve Berger	1987-90	1,262
Juwan Staten	2013-15	1,260
Chris Leonard	1989-92	1,235
Marcus Goree	1997-00	1,183
Marsalis Basey	1991-94	1,168
Seldon Jefferson	1995-97	1,168
Chris Moss	1999-02	1,167
Jim McCormick	1961-63	1,156
Mike Boyd	1991-94	1,136
Devin Williams	2014-16	1,134
Eddie Becker	1952-54	1,127
Bob Smith	1957-59	1,127
Bob Hummell	1968-70	1,117
Herbie Brooks	1986-89	1,105
Tom Lowry	1962-64	1,104
Lloyd Sharrar	1956-58	1,101
Tyrone Sally	2002-05	1,092
Lionel Armstead	1999-02	1,083
Dave Reaser	1966-68	1,071
Johannes Herber	2003-06	1,069
Drew Schifino	2002-04	1,048
Lee Patrone	1959-61	1,028
Tony Robertson	1976-77	1,026
Fred Schaus	1947-49	1,009
Patrick Beilein	2003-06	1,001
Leland Byrd	1944-48	1,000

Latest NCAA Statistics

Scoring Offense Scoring Defense	5th
Scoring Defense	7th
Assists	14th
Field Goal Percentage	35th
Field Goal Percentage Defense	
3-Point Field Goals Per Game	153rd
3-Point Field Goal Percentage	112th
3-Point Field Goal Percentage Defense	51st
Blocked Shots Steals	47th
Steals	1st
Turnovers Per Game	10th
Turnover Margin	
Assist Turnover Ratio	4th
Free Throw Attempts	13th
Free Thows Made	45th
Free Throw Percentage	289th
Total Steals	1st
Total Steals Offensive Rebounds Turnovers Forced	2nd
Turnovers Forced	1st

Steals

5th
49th
13th
45th
35th
78th
120th
.242nd



Associated Press Poll

	/10000/4104		
Rank	Team	Points	Previous
1	Villanova	1,614	1
2	UCLA	1,518	2
3	Kansas	1,46	3
4	Baylor	1,458	4
5	Duke	1,375	5
6	Louisville	1,260	10
7	Gonzaga	1,222	7
8	Kentucky	1,171	6
9	North Carolina	1,113	8
10	Creighton	1,049	9
11	West Virginia	933	11
12	Virginia	892	12
13	Butler	837	13
14	Wisconsin	772	14
15	Purdue	745	15
16	Indiana	709	16
17	Xavier	548	17
18	Arizona	512	18
19	St. Mary's	407	19
20	Florida State	326	21
21	Oregon	321	20
22	USC	248	23
23	Cincinnati	207	24
24	Notre Dame	204	25
25	Florida	76	NR

USA Today Coaches Poll

Rank	Team	Points	Previous
1	Villanova	771	1
2	UCLA	736	2
3	Kansas	695	3
4	Baylor	656	6
5	Duke	641	4
6	Gonzaga	600	7
7	Louisville	560	11
8	Kentucky	537	5
9	Creighton	531	9
10	North Carolina	522	8
11	Virginia	454	10
12	West Virginia	438	12
13	Butler	397	13
14	Wisconsin	347	14
15	Purdue	331	15
16	Indiana	285	16
17	Xavier	277	17
18	Arizona	232	18
19	St. Mary's	214	19
20	Florida State	161	22
21	Oregon	148	21
22	USC	136	25
23	Cincinnati	93	23
24	Notre Dame	92	24
25	South Carolina	57	20

Tracking The Mountaineers

Date	Associated Press	USA Today Coaches
Preseason	20	18
November 14	19	19
November 21	19	17
November 28	25	19
December 5	15	16
December 12	12	13
December 19	11	12
December 26	11	12

Pronunciation Guide

First Names	
Elijah Esa	uh-LIE-juh
Esa	É-sa
Jevon	Je-vohn
Lamont	luh-MAANT
Maciei	MAH-chai
Sagaba	SAG-uh-buh
Tarik	TUH-reek
Last Names	
Ahmad	AAh-muhd
Konate	
Routt	Route

More Team Assists

- West Virginia is 111-30 in the WVU Coliseum under Bob Huggins, including a 55-26 mark in league games.
- WVU is 520-150 (.780) all-time at the WVU Coliseum and 152-36 at the WVU Coliseum in the last 13 seasons.
- WVU's average margin of victory at home last year was +22.4. WVU averaged 83.3 points per game at home last year.
- Under Bob Huggins in the WVU Coliseum, WVU is averaging 80.7 ppg while holding its opponents to 61.4 ppg.
- Bob Huggins has wins over 35 ranked teams at WVU, including 12 wins over Top 10 teams.
- West Virginia is 101-26 in non-conference regular season games under Bob Huggins, including a 56-4 mark at home.
- West Virginia is 90-6 at home against non-conference teams in the last 14 years, including 71 of its last 75.
- West Virginia is 132-32 against non-conference teams in regular season games in the last 14 seasons.
- WVU has won 117 of its last 146 non-conference games and 122 of its last 152 non-league contests (includes postseason).
 Bob Huggins has made 22 Division I NCAA Tournament appearances.
- West Virginia made its 27th appearance in the NCAA Championship in 2015-16.
- WVU has reached the Sweet 16 in six of its last 11 NCAA appearances: (2015, 2010, 2008, 2006, 2005 and 1998).
- West Virginia's basketball staff has 65 years of Division I head coaching experience.

Carter, Miles Jr. Earn All-Big 12 Honors

- Junior guards Jevon Carter and Daxter Miles Jr. were named to the Preseason All-Big 12 Honorable Mention team. The two Mountaineers were two of the 10 Big 12 Conference players earning preseason recognition.
- Carter started all 35 games a year ago and finished fourth in the Big 12 in steals and 11th in assists.
- Carter earned a spot on the All-Big 12 Defensive Team as a freshman and as a sophomore.
- Miles Jr. averaged 9.4 points per game, with 40 made 3-point field goals.
- He finished 11th in the Big 12 in steals per game a year ago.

Press Virginia

- Press Virginia is back in full swing for the Mountaineers for the third season in a row.
- The Mountaineers currently lead the country in scoring margin, steals and forced turnover,s and ranks second in
 offensive rebounds.
- West Virginia forced a school record 40 turnovers against Manhattan.
- All but one Mountaineer opponent has had at least 19 miscues this year, including three with more than 30.
- WVU has 15 or more steals seven times this season.
- The Mountaineers are forcing their opponents to turn it over on 34.0 percent of their possessions, tops in the country.
- In 2014-15, the Mountaineers led the country in forced turnovers, steals and offensive rebounds. Last season, West Virginia led the country in forced turnovers.
- WVU outrebounded its opponents on the offensive glass 575 to 312 in 2014-15 and 558 to 306 last season.
- WVU forced 30 or more turnovers in three games last season. WVU had at least seven steals in all but six games and forced 14 or more turnovers in all but five games.

WVU To Open 2017-18 Season in Germany

- West Virginia will open its 2017-18 basketball season in Germany against Texas A&M at Ramstein Air Base.
- The event is part of the Armed Forces Classic a series of Division I men's basketball college games that are televised from United States military bases around Veteran's Day as a morale event for service members.
- WVU and Texas A&M will meet on Nov. 10, 2017, and it will be televised by ESPN.

WVU Coliseum Renovations

- The 46-year-old WVU Coliseum received a \$23-million facelift in 2016.
- The concession stands doubled from 21 points of sale in the past to 40 points of sale.
- The concourse level is adorned with new graphics, more color and easily recognizable signage to help fans to get to their seating locations more rapidly.
- Twelve new Daktronics LED boards have been added inside the inner bowl to add more color to the arena.
- Forty-three high definition television monitors have been added throughout the concourse.
- There have been 140 more toilets and three restrooms added in the concouse.
- As part of a private gift of 1.3 million, WVU's locker room and hallway received a signifant makover.
- Phase two of the Coliseum project will involve seating improvements to the arena's interior and will start at the conclusion of the 2016-17 basketball season.

Huggins Announces Recruiting Class

- Coach Bob Huggins inked five student-athletes to letters of intent during the November signing period.
- Teddy Allen, a 6-foot-5 wing from Mesa, Arizona, currently attends Boys Town High in Omaha, Nebraska.
- Derek Culver, a 6-foot-10 forward from Boardman, Ohio, currenty attends Warren G. Harding High.
- Wesley Harris, a 6-foot-8 forward from Jackson, Mississippi, currently attends Lawson State Community College in Birmingham, Alabama. He attended high school at Callaway High.
- D'Angelo Hunter, a 6-foot-7 wing from Louisville, Kentucky, currently attends Navarro College in Corsicana, Texas. He
 attended high school at Pleasure Ridge Park High.
- Brandon Knapper, a 6-foot-1 guard from South Charleston, West Virginia, currently attends Hargrave Military Academy in Chatham, Virginia. He attended high school at South Charleston High.





The Last Time ...

Team Scoring

West Virginia scored 100 or more points: 112 vs. UMKC (12/17/16) West Virginia scored 90 or more points: 92 vs. Northern Kentucky (12/23/16) West Virginia scored 50 or less points: 49 vs. Texas (1/20/16) West Virginia scored 40 or less points: 39 vs. Kentucky (3/26/15) West Virginia shot 60 percent or better from the floor: 61.0 (36-of-59) vs. Auburn (12/5/07) West Virginia shot 50 percent or better from the floor: 51.6 (33-of-62) vs. Northern Kentucky (12/23/16) West Virginia shot 70 percent or better from 3-point range: 70.0 (7-of-10) at TCU (2/9/13) West Virginia made 40 or more field goals: 41 vs. UMKC (12/17/16) West Virginia made 45 or more field goals: 45 vs. Maryland Eastern Shore (11/27/07) West Virginia made 10 or more 3-pointers: 11 vs. UMKC (12/17/16) West Virginia made 15 or more 3-pointers: 15 vs. New Hampshire (11/20/16) West Virginia made 30 or more free throws: 30 vs. Manhattan (11/28/16) Opponent scored 90 or more points: 91 by Kansas (3/2/13) Opponent scored 100 or more points: 105 by Wake Forest (3/19/05) Opponent scored less than 50 points: 37 by Western Carolina (12/7/16) Opponent scored less than 40 points: 37 by Western Carolina (12/7/16) Opponent shot 60 percent or better from the floor: 62.8 (27-of-43) by Virginia (12/8/15) Opponent shot 50 percent or better from the floor: 52.1 (25-of-48) by Kansas (3/12/16) Opponent shot under 25 percent from the floor: 25.0 (13-of-52) by Bethune-Cookman (11/23/15) Opponent shot 60 percent or better from 3-point range: 60.0 (9-of-15) by Kansas (3/12/16) Opponent made 40 or more field goals: 40 by Massachusetts (1/27/95) Oppponent made 45 or more field goals: 46 by Notre Dame (1/25/78) Opponent made 10 or more 3-pointers: 10 by Temple (11/25/16) Opponent made 15 or more 3-pointers: 15 by Villanova (1/8/06) Opponent made 30 or more free throws: 32 by Texas Tech (1/23/16)

Team Rebounding

West Virginia had 50 or more rebounds: 50 vs. TCU (2/13/16) West Virginia had 60 or more rebounds 62 vs. Loyola (12/2/13) Opponent had 50 or more rebounds: 51 by Kentucky (3/27/10)

Other Statistics West Virginia had 20 or more assists: 21 vs. UMKC (12/17/16) West Virginia had 25 or more assists: 29 vs. Mississippi Valley State (11/14/16) Virginia had 10 or more steals: West 17 vs. Northern Kentucky (12/23/16) West Virginia had 15 or more steals: 17 vs. Northern Kentucky (12/23/16) Virginia had five or more blocked shots: 8 vs. Northern Kentucky (12/23/16) West Virginia had 10 or more blocked shots: 10 vs. Oakland (12/19/12) West Virginia had 20 or more turnovers: 20 vs. Kansas (3/12/16) Opponent had 20 or more assists: 22 by Iowa State (2/26/14) Opponent had 25 or more assists: 29 by Kansas (3/2/13) Opponent had 10 or more steals: 16 by Stephen F. Austin (3/18/16) Opponent had 15 or more steals: 16 by Georgetown (1/12/03) Opponent had five or more blocked shots: 6 by VMI (12/10/16) Opponent had 10 or more blocked shots: 10 by Temple (11/25/16) Opponent had 25 or more turnovers: 25 by Northern Kentucky (12/23/16) National Rankings West Virginia beat a Top 25 team at home:

West Virginia 97, No. 17 Iowa State 87 (2/22/16) West Virginia beat a Top 10 team at home: West Virginia 74, No. 1 Kansas 63 (1/12/16) West Virginia beat a Top 5 team at home: West Virginia 74, No. 1 Kansas 63 (1/12/16) West Virginia beat a No. 1 team at home: West Virginia 74, No. 1 Kansas 63 (1/12/16) West Virginia beat a Top 25 team away from home: West Virginia 66, No. 6 Virginia 57 (12/3/16) West Virginia beat a Top 10 team away from home: West Virginia 66, No. 6 Virginia 57 (12/3/16) West Virginia beat a No. 1 team away from home: West Virginia 94, No. 1 Duke 90 (2/27/66), Charleston, W.Va. West Virginia was ranked in the AP Top 25: No. 11 on Dec. 19, 2016 West Virginia was ranked in the AP Top 15: No. 11 on Dec. 19. 2016 West Virginia was ranked in the AP Top 5: No. 5 on Feb. 8, 2010 West Virginia was ranked No. 1 by AP: March 11, 1958

Played An Overtime Game: West Virginia 87, Kansas State 83 (l/2/l6) Played A Double-Overtime Game: West Virginia 87, Kansas State 83 (l/2/l6) Played A Triple-Overtime Game: Pitt 98, West Virginia 95 (2/l2/l0)

The Last Time ...

Individual Scoring West Virginia player scored 30 or more points: 31 by Devin Williams vs. Kansas (3/12/16) West Virginia player scored 35 or more points: 35 by Juwan Staten vs. Kansas State (2/1/14) West Virginia player scored 40 or more points: 43 by Da'Sean Butler vs. Villanova (2/13/09) Virginia player made 15 or more field goals: 15 by Damian Owens vs. Dayton (11/30/97) West Virginia player made five or more 3-pointers: 5 by Daxter Miles Jr. vs. VMI (12/16/16) West Virginia player made 10 or more free throws: 14 by Jaysean Paige vs. Kansas (1/12/16) Opponent player scored 30 or more points: 33 by Thomas Walkup of Stephen F. Austin (3/18/16) Opponent player scored 35 or more points; 41 by Andrew Wiggins of Kansas (3/8/14) Opponent player scored 40 or more points: 41 by Andrew Wiggins of Kansas (3/8/14) Opponent player scored 50 or more points: 55 by Austin Carr of Notre Dame (2/21/70) Opponent player made 10 or more field goals: 10 by Kendrick Ray of Kennesaw State (12/5/15) Opponent player made five or more 3-pointers: 5 by Obi Enechionyia of Temple (11/25/16) Opponent player made 10 or more free throws: 19 by Thomas Walkup of Stephen F. Austin (3/18/16) Individual Reboundina West Virginia player had 10 or more rebounds: 10 by Brandon Watkins vs. VMI (12/10/16) West Virginia player had 15 or more rebounds: 17 by Devin Williams vs. Stephen F. Austin (3/18/16) West Virginia player had 20 or more rebounds: 20 by Maurice Robinson vs. City College of NY (12/7/77) Opponent player had 10 or more rebounds:

10 by Sterling Christy of Radford (12/20/16) Opponent player had 15 or more rebounds: 16 by Landen Lucas of Kansas (2/9/16)

Opponent player had 20 or more rebounds: 20 by Gerald Jordan of Pitt (1/6/96)

Other Statistics

West Virginia player had 10 or more assists: 10 by Tarik Phillip vs. Stetson (11/20/15) West Virginia player had five or more steals: 6 by Jevon Carter vs. Western Carolina (12/7/16) West Virginia player had five or more blocked shots: 5 by Brandon Watkins vs. Texas (1/13/14) Opponent player had 10 or more assists: 10 by Monte Morris of Iowa State (2/2/16) Opponent player had five or more steals: 5 by Andrew Wiggins of Kansas (3/8/14) Opponent player had five or more blocks: 5 by Obi Enechionyia of Temple (11/25/16) Three WVU players scored 20 points in the same game: Eron Harris (28), Juwan Staten (24) and Devin Williams (22) vs. Kansas (3/8/14) Two WVU players grabbed 10 rebounds in the same game: Devin Williams (15) and Jonathan Holton (11) at Oklahoma State (2/27/16) Seven WVU players scored double figures in the same game: Nathan Adrian (13), Esa Ahmad (12), Daxter Miles Jr. (12), Brandon Watkins (12), Jevon Carter (10), Teyvon Myers (10) and Lamont West (10) vs. UMKC (12/17/16) Six WVU players scored double figures in the same game: Esa Ahmad (14), Lamont West (13), Nathan Adrian (12), Jevon

Carter (12), Teyvon Myers (11) and Tarik Phillip (10) vs. New Hampshire (11/20/16) Five WVU players scored double figures in the same game: Nathan Adrian (15), Teyvon Myers (12), Lamont West (12), Esa Ahmad (10 and Jevon Carter (10) vs. Mississippi Valley State



(11/14/16)

uency

4.9

0.9

Media Information

Mountaineer Sports Network from IMG

The Mountaineer Sports Network from IMG will provide live radio coverage via satellite on more than 30 stations statewide and throughout the East. The broadcasts can also be heard live on the Internet at WVUsports.com. Tony Caridi will handle the play-by-play, joined by analyst Jay Jacobs. Also, WVUsports.com will archive sound from Coach Huggins' weekly press conferences, features and other information about Mountaineer basketball

Media Services

Updated game notes and statistics will be available on the Internet at WVUsports.com. Game notes will be posted on the web no later than 5 p.m. the day before the game.

Interview Schedule

Contact the WVU Athletic Communications Office for the monthly interview schedule.

Big 12 Teleconference

The first installment of the Big 12 teleconference began on Dec. 12. Other dates remaining are Jan. 5, Jan. 12, Jan. 19, Jan. 26, Feb. 2, Feb. 9, Feb. 16, Feb. 23, March 6 and March 13. Coach Huggins' time is 11:32 a.m. Contact the Big 12 Conference to access the call.

Postgame Procedures

The WVU locker room is closed to the media. Per Big 12 regulations, following a 10-minute cooling off period, the visiting coach will address the media in the interview room. Coach Huggins will address the media in the interview room, following his postgame radio show.

Mountaineer players are available in the interview area during Coach Huggins' radio show.

Big12Sports.com

Normania al

The Big 12 Conference maintains its website at Big12Sports.com. It also maintains a presence on Facebook (facebook.com/Big 12), Twitter (@Big12Conference) and YouTube (youtube.com/Big12Conference).

2016-17 Radio Affilia	ites	
Market	Station	Frequen
Beckley	WAXS-FM	94.1
Bluefield	WHAJ-FM	104.5
harleston	WMXE-FM	100.9
larksburg	WPDX-FM	104.9
umberland, Md.	WCBC-AM	1270
airmont	WRLF-FM	94.3
airmont	WTCS-AM	1490
Fisher 🛛 👘	WELD-FM	101.7
linton	WMTD-FM	102.3
luntington	WWQB-FM	102.3
(eyser	WCBC-FM	107.1
Kingwood	WKMM-FM	96.7
ogan	WVOW-AM	1290
ogan	WVOW-FM	101.9
Martinsburg	WEPM-AM	1340
Morgantown	WZST-FM	100.9
Aullens	WKQR-FM	92.7
New Martinsville	WETZ-AM	1330
New Martinsville	WYMJ-FM	99.5
Parkersburg	WADC-AM	1050
Petersburg	WQWV-FM	103.1
Ripley	WCEF-FM	98.3
Ronceverte	WRON-FM	103.1
Spencer	WVRC-AM	1400
Spencer	WVRC-FM	104.7
St. Mary's	WJAW-AM	630
Summersville	WKQV-FM	105.5
Sutton	WDBS-FM	97.1
Veirton	WEIR-AM	1430
Wheeling	WBBD-AM	1400



sports · entertainment · media

Tale of the Tape

			400		
				klahoma Sta	te
GAMES PLAYED		12		12	
SCORING		110	2	1120	
points per game		91.	-	93.3	
scoring margin		+33.	-	+15.9	
FIELD GOALS-ATT		392-8		369-799	
field goal pct		.48		.462	
3 POINT FG-ATT		94-2	-	113-291	
3-point FG pct		.36		.388	
3-point FG made per g	ame	7.8	-	9.4	
FIELD GOALS-ATT (OPPONE		239-	619	310-677	
field goal pct	,	.38	6	.458	
3 POINT FG-ATT (OPPONENT	F)	73-2	41	69-190	
3-point FG pct	,	.30	3	.363	
3-point FG made per g	ame	6.		5.8	
FREE THROWS-ATT		224-348		269-354	
free throw pct		.644		.760	
REBOUNDS		47	6	482	
rebounds per game		39.	7	40.2	
rebounding margin		+4.	3	+4.8	
ASSISTS		222		173	
assists per game		18.	5	14.4	
TURNOVERS		125		173	
turnovers per game		10.4		14.4	
turnover margin		+15.8		+6.3	
assist/turnover ratio		1.8		1.0	
STEALS		167		132	
steals per game		13.9		11.0	
BLOCKS	60		50		
blocks per game	5.0		4.2		
STREAK		W	7	W4	
SCORE BY PERIODS	lst	2nd	Total		
West Virginia	539	563	1102		
Oklahoma State	585	535	1120		

WVU In The Big 12 (Through December 26)

Scoring Offense (2nd)	
Scoring Defense (1st)	
Scoring Margin (1st)	+33.6
Free Throw Percentage (8th)	64.4
Field Goal Percentage (5th)	
Field Goal Percentage Defense (4th)	
3-Point Field Goal Percentage (7th)	
3-Point Field Goal Percentage Defense (2nd)	
Rebounding (4th)	
Rebounding Defense (7th)	
Rebounding Margin (7th)	
Blocked Shots (5th)	
Assists (1st)	
Steals (1st)	
Turnover Margin (1st)	
Assist/Turnover Ratio (Ist)	
Offensive Rebounds (1st)	16.3
3-Point Field Goals Made (5th)	
()	
Scoring	
Esa Ahmad (13th)	
Rebounding	
Nathan Adrian (11th)	6.3
Field Goal Percentage	
Esa Ahmad (10th)	
Assists	
Jevon Carter (6th)	
Nathan Adrian (12th)	
Free Throw Percentage	75.0
Nathan Adrian (7th)	
3-Point Field Goal Percentage	500
Daxter Miles Jr. (3rd) Steals	
Srediz	

We	st Virginia	2016-17	Roster
	· · · · J · · · ·		

Num		-				
No.	Player	Pos.	. Ht.	Wt.	CI.	Hometown (High School/Last School)
0	Teyvon Myers	G	6-2	185	Sr.	Brooklyn, N.Y. (Grover Cleveland HS [Calif.]/Williston State College
2	Jevon Carter	G	6-2	200	Jr.	Maywood, III. (Proviso East HS)
3	James Bolden	G	6-0	160	r-Fr.	Covington, Ky. (Holmes HS)
4	Daxter Miles Jr.	G	6-3	200	Jr.	Baltimore, Md. (Dunbar HS/Notre Dame Prep [Mass.])
11	Nathan Adrian	F	6-9	235	Sr.	Morgantown, W.Va. (Morgantown HS)
12	Tarik Phillip	G	6-3	195	Sr.	Brooklyn, N.Y. (Queen City Prep [N.C.]/Independence CC)
13	James Long	G	5-11	180	Sr.	Charleston, W.Va. (Woodberry Forest School/Wofford)
14	Chase Harler	G	6-3	200	Fr.	Moundsville, W.Va. (Wheeling Central HS)
15	Lamont West	F	6-8	215	r-Fr.	Cincinnati, Ohio (Miller Grove HS [Ga.])
20	Brandon Watkins	F	6-9	225	Sr.	Decatur, Ga. (Grady HS)
21	Logan Routt	F	6-11	250	r-Fr.	Cameron, W.Va. (Cameron HS)
23	Esa Ahmad	F	6-8	225	So.	Cleveland, Ohio (Shaker Heights HS)
25	Maciej Bender	F	6-10	240	Fr.	Warsaw, Poland (Mountain Mission School)
45	Elijah Macon	F	6-9	240	Jr.	Columbus, Ohio (Huntington Prep/Brewster Academy)
50	Sagaba Konate	F	6-8	250	Fr.	Bamako, Mali (Kennedy Catholic HS)

Head Coach: Bob Huggins (West Virginia, '77), 10th Season at WVU, 35th Overall Associate Head Coach: Larry Harrison (Pitt, '78), 10th Season at WVU Assistant Coach: Ron Everhart (Virginia Tech, '85), Fifth Season at WVU Assistant Coach: Erik Martin (Cincinnati, '93), 10th Season at WVU Assistant to the Head Coach: Billy Hahn (Maryland, '75), 10th Season at WVU Coordinator of Basketball Operations: Josh Eilert (Kansas State, '04), 10th Season at WVU Coordinator of Player Development: Jay Kuntz (West Virginia, 12), Second Season at WVU

Graduate Assistant: Richard Romeo III (West Virginia, 16), First Season at WVU



1
16

Jevon Carter (1st).

Sagaba Konate (7th)

Offensive Rebounds Nathan Adrian (2nd)..

Assist-to-Turnover Ratio Nathan Adrian (4th)

Blocked Shots

.3.3

17

36

.....3.3



Nathan Adrian Highs

	Sea	ason	Care	er
Minute	es 33	Virginia/12-3	34	TCU/3-1-14
Points	15	two times	16	William & Mary/12-29-13
Rebou	inds 14	Miss. Valley St./11-1	4 14	Miss. Valley St./11-14-16
Assists	6	Miss. Valley St./11-1	4 6	Miss. Valley St./11-14-16
Turno	vers 3	two times	4	LSU/12-4-14
Blocks	1	UMKC/12-17	3	Georgia Southern/11-21-13
Steals	3	N. Kentucky/12-23	3	eight times
FGM	5	four times	6	two times
FGA	13	two times	13	two times
FG%	.667 (4-6)	Mount St. Mary's/	11-111.000 (4-4)	Mount St. Mary's/11-8-13
3FGM	2	two times	4	two times
3FGA	5	three times	9	Texas/2-15-14
3FG%	.500 (1-2)	two times	1.000 (3-3)	Mount St. Mary's/11-8-13
FTM	5	two times	5	two times
FTA	8	Illinois/11-24	8	Illinois/11-24-16
FT%	1.000 (5-5)	Manhattan/11-28	1.000 (5-5)	Manhattan/11-28-16

• Has appeared in 115 career games, with 50 starts

West Virginia (2016-17)

- Finished with nine points, eight rebounds, three assists and three steals against Northern Kentucky
- Posted a team-high 13 points in the win over UMKC
- Finished with 10 points, five rebounds, four assists and two steals at Virginia
- Had 15 points, seven rebounds (five offensive) and five assists against Manhattan
- Posted 13 points with seven rebounds and four assists against Temple
- Team-high 13 points to go with eight rebounds in the win over Illinois in the NIT Season Tip-Off
- Scored 12 points with seven rebounds (five offensive) and four assists against New Hampshire
- First career double-double with 15 points, 14 rebounds, six assists against Mississippi Valley State
- Team-high 13 points in the opener against Mount St. Mary's

West Virginia (2015-16)

- Named to the Academic All-Big 12 Men's Basketball Second Team
- Appeared in all 35 games, starting 16 contests
- Averaged 4.5 points and 3.1 rebounds per game
- Averaged 18.1 minutes per contest
- Shot 48.8 percent from the field and 40.7 percent from 3-point range
- Had 32 assists, seven blocks and 28 steals
- Had four games in double figures
- Had a season-high 13 points on 6-of-8 shooting with three assists and two steals vs. Texas Tech
- Scored eight points, including 3-of-3 from the field and 2-of-2 from 3-point range, at Kansas
- Had 11 points and nine rebounds in the win over Baylor
- Finished with 10 points on 4-of-5 shooting from the field against Florida
- Made his first start of the season vs. Kansas State, finishing with a season-high 10 points

West Virginia (2014-15)

- Named to the Academic All Big 12 Men's Basketball First Team
- Appeared in all 35 games, starting four contests
- Averaged 2.8 points and 2.5 steals per contest
- Averaged 15.4 minutes per game
- Recorded 34 assists, 14 blocks and 28 steals
- Had a career best five assists against Baylor in the Big 12 Championship

West Virginia (2013-14)

- Named to Academic All-Big 12 Rookie Team
- Appeared in all 33 contests, starting 18 contests
- Averaged 5.4 points and 2.9 rebounds per game
- Averaged 18.9 minutes per game
- Shot 41.6 percent from the field and 35.8 percent from 3 point range
- Finished with 39 3-point field goals, tied for the sixth most by a WVU freshman in school history
- Had 20 blocks, 30 steals and 24 assists
- Posted six games in double figures, including his first collegiate game when he finished with 11 points
- Scored 11 points in his first collegiate start against Mount St. Mary's. Shot 4-of-4 from the field, including 3-of-3 from 3-point range

							Adrian, N	lathar	1											
			Total		3-Point		F-Throw	s		Rebo	ounds								Scori	ng
Season	gp-gs	min/avg	fg-fga	pct	fg-fga	pct	ft-fta	pct	off	def	tot	avg	pf	fo	ast	to	blk	stl	pts	avg
2013-14	33-18	625/18.9	64-154	.416	39-109	.358	12-18	.667	47	50	97	2.9	93	5	24	15	20	30	179	5.4
2014-15	35-4	539/15.4	35-114	.307	11-62	.177	17-26	.654	51	37	88	2.5	83	2	34	26	14	28	98	2.8
2015-16	35-16	635/18.1	60-123	.488	22-54	.407	17-30	.567	53	56	109	3.1	103	3	32	28	7	28	159	4.5
2016-17	12-12	311/25.9	44-104	.423	8-36	.222	30-40	.750	40	35	75	6.3	18	0	43	12	1	16	126	10.5
TOTAL	115-50	2110/18.3	203-495	.410	80-261	.307	76-114	.667	191	178	369	3.2	297	10	133	81	42	102	562	4.9





ESA AHMAD

6-8 | 225 | F | So.

Shaker Heights HS Shaker Heights, Ohio



Esa Ahmad Highs

	Sea	ason	Car	eer
Minutes	34	Virginia/12-3	34	Virginia/12-3-16
Points	19	two times	19	two times
Rebounds	8	two times	8	three times
Assists	3	three times	4	four times
Turnovers	3	two times	5	two times
Blocks	1	five times	2	five times
Steals	5	Manhattan/11-28	5	Manhattan/11-28-16
FGM	8	Temple/11-25	8	Temple/11-25-16
FGA	13	Temple/11-25	13	Temple/11-25-16
FG% 1.000 (7-7)	Manhattan/11-28	1.000 (7-7)	Manhattan/11-28-16
3FGM	1	six times	2	Stephen F. Austin/3-18-16
3FGA	4	New Hampshire/1	1-20 4	New Hampshire/11-20-16
3FG% 1.000	(1-1)	Manhattan/11-28	1.000 (2-2)	Stephen F. Austin/3-18-16
FTM	6	Western Carolina/	12-7 6	three times
FTA	8	three times	8	four times
FT% 1.000 (+	4-4)	Virginia/12-3	1.000 (6-6)	TCU/2-13-16

• Has appeared in 46 career games, starting all 46 of those contests

West Virginia (2016-17)

- Scored 12 points on 5 of 8 shooting against Northern Kentucky
- Finished with a game-high 17 points against Radford
- Scored 12 points with two steals against UMKC
- Finished with 12 points and grabbed seven rebounds against VMI
- Had 14 points and eight rebounds (six offensive) against Western Carolina
- Scored nine points and seven rebounds at Virginia, including a late 3 pointer to put WVU ahead
- Matched his career best with 19 points and a career-high five steals against Manhattan
- Posted 19 points on 8-of-13 shooting with six rebounds against Temple
- Scored nine points against Illinois in the NIT Season Tip-Off
- Had 14 points and eight rebounds against New Hampshire
- Had 10 points and five rebounds against Mississippi Valley State
- Scored eight points in the season opener against Mount St. Mary's

West Virginia (2015-16)

- Started all 34 games he played in
- Averaged 4.9 points and 2.7 rebounds per contest
- Averaged 18.1 minutes per contest
- Shot 44.6 percent from the field
 Had 50 assists, 19 blocks and 28 steals
- Scored 10 points against Stephen F. Austin in the NCAA Tournament
- Had six points against Kansas in the Big 12 Championship
- Scored five points against TCU in the Big 12 Championship
- Finished with eight points and two blocks at Baylor
- Had six points, four rebounds, two assists and two blocks against Texas Tech
- Posted a season high 14 points with five rebounds against TCU
- Scored nine points on 4-of-5 shooting at Iowa State
- Missed the home game against Kansas State with a knee sprain
- Scored four points at Texas Tech
- Had five points, four rebounds and two blocks against Oklahoma
- Scored five points with four assists against Oklahoma State
- Finished with seven points against Eastern Kentucky
- Scored eight points with five rebounds and four assists against Bethune-Cookman
- Scored 11 points with eight rebounds and four assists against Stetson
- Started his first collegiate game against Northern Kentucky, finished with seven points

- Led his team to the Northeast Ohio Conference Valley Division and a regional final appearance
- Averaged 26.5 points, 11.5 rebounds, 3.5 assists, 2.0 blocks and 2.0 steals as a junior
- Named Player of the Year for the Northeast Lakes District and by the Associated Press for Division I in Ohio for two consecutive years
- Named Player of the Year by Cleveland.com two years in a row
- Named to the Associated Press Division I All-Ohio Boys Basketball First Team for two years
- Named to the Associated Press Division I All-Ohio Boys Basketball Second Team as a sophomore
 Has participated in the Nike Global Challenge, the LeBron James Skills Academy, the Kevin Durant Skills Academy and the NBA Top 100 camp
- Ranked in the Top 45 in the Class of 2015 by ESPN.com

							Ahmad,	Esa												
			Total		3-Point		F-Throw	s		Rebo	unds								Scori	ng
Season	gp-gs	min/avg	fg-fga	pct	fg-fga	pct	ft-fta	pct	off	def	tot	avg	pf	fo	ast	to	blk	stl	pts	avg
2015-16	34-34	617/18.1	54-121	.446	4-18	.222	53-85	.624	37	54	91	2.7	61	0	50	48	19	28	165	4.9
2016-17	12-12	274/22.8	55-106	.519	6-17	.353	39-60	.650	27	31	58	4.8	20	0	20	16	5	15	155	12.9
TOTAL	46-46	891/19.4	109-227	.480	10-35	.286	92-145	.634	64	85	149	3.2	81	0	70	64	24	43	320	7.0

MACIEJ BENDER 6-10 | 240 | F | Fr.

Mountain Mission School Warsaw, Poland



Maciej Bender Highs Season

Minute	s 12	Radford/12-20
Points	9	Miss. Valley St./11-14
Rebour	nds 4	three times
Assists	2	Manhattan/11-28
Turnov	ers 1	three times
Blocks	2	Radford/12-20
Steals	1	Mount St. Mary's/11-11
FGM	3	Miss. Valley St./11-14
FGA	5	Manhattan/11-28
FG%	1.000 (1-1)	two times
3FGM	1	Miss. Valley St./11-14
3FGA	1	four times
3FG%	1.000 (1-1)	Miss. Valley St./11-14
FTM	3	Western Carolina/12-7
FTA	4	two times
ET%	750 (2.4)	Western Carolina/12-7

FT% .750 (3-4) Western Carolina/12-7

• Has appeared in 10 career games

West Virginia (2016-17)

- Scored three points with four rebounds and two blocks against Radford
- Had four rebounds in five minutes against UMKC
- Scored five points in nine minutes of action against Western Carolina
- Had four points and two assists against Manhattan
- Scored four points and grabbed four rebounds against Illinois in the NIT Season Tip Off
- Scored nine points in 10 minutes against Mississippi Valley State
- Saw nine minutes of action in his first collegiate game against Mount St. Mary's

- Signed with WVU during the November signing period
- Played for Poland at the U20 European Championships Division B group in Chalkida, Greece in the summer of 2016
- Was invited to the Poland Senior National Team training camp and was the youngest player from Poland invited to the camp
- Had nine points and 10 rebounds against Russia
- Double double with 11 points and 10 rebounds against Iceland
- Had seven points and nine rebounds against Belarus
- Averaged 8.3 points and 7.7 rebounds during the U20 European Championships
- Attended Mountain Mission School in Grundy, Virginia
- Averaged 10.8 points and 7.0 rebounds per game as a senior
- Scored 390 points while shooting 51 percent from the field
- Played for coach Pawel Mrozik at Mountain Mission
- Averaged 12.5 points, 7.5 rebounds and 1.1 blocks per game as a junior
- Played on Poland's U18/19 team at the 2015 European Championships
- Averaged 7.4 points and 3.7 rebounds per game, shooting 51.2 percent from the field
- Played AAU basketball for the West Virginia Wildcats Select

							Bender, I	Maciej												
			Total		3-Point		F-Throw	s		Rebo	unds								Scori	ng
Season	gp-gs	min/avg	fg-fga	pct	fg-fga	pct	ft-fta	pct	off	def	tot	avg	pf	fo	ast	to	blk	stl	pts	avg
2016-17	10-0	81/8.1	10-22	.455	1-4	.250	9-16	.563	8	11	19	1.9	9	0	4	3	4	1	30	3.0
TOTAL	10-0	81/8.1	10-22	.455	1-4	.250	9-16	.563	8	11	19	1.9	9	0	4	3	4	1	30	3.0





JAMES BOLDEN 6-0 | 160 | G | r-Fr.

Holmes HS Covington, Ky.



James Bolden Highs

		500	
Minute	25	14	Mount St. Mary's/11-11
Points		9	VMI/12-10
Rebou	nds	4	Manhattan/11-28
Assists		2	New Hampshire/11-20
Turnov	/ers	3	Manhattan/11-28
Blocks		1	Radford/12-20
Steals		2	Manhattan/11-28
FGM		3	VMI/12-10
FGA		5	three times
FG%	.667 (2-3)	two times
3FGM		3	VMI/12-10
3FGA		5	VMI/12-10
3FG%	.667 (2-3)	New Hampshire/11-20
FTM		ź	Northern Kentucky/12-23
FTA		2	three times
FT%	1.000 (2-2)	Northern Kentucky/12-23
			'

• Has appeared in 10 career games

West Virginia (2016-17)

- Finished with nine points on 3-of-5 shooting from 3-point range against VMI
- Scored five points against Western Carolina
- Had five points, four rebounds and two steals against Manhattan
- Scored six points on 2-of-3 shooting from 3 against New Hampshire
- Had five points against Mississippi Valley State
- Scored six points in his first collegiate game on 2-of-4 from 3-point range vs. Mount St. Mary's

West Virginia (2015-16)

• Sat out in 2015-16 after tearing the ACL in his right knee in September 2015

High School

 Averaged 19.2 points, 4.8 rebounds and 3.9 assists per game and led Holmes High to a third straight Ninth Region finals appearance

- Shot 46.3 percent from the floor, including 33.8 percent on 3-pointers (69 of 204)
- Finished career with 2,024 points, 464 rebounds, 402 assists and 227 steals
- Averaged 20.8 points, 3.9 rebounds, 3.4 assists and 1.8 steals as a junior

Led his team to the finals of the Ninth Region tournament, falling to eventual state champion
Covington Catholic

- Shot 35.2 percent from 3-point range and 82 percent at the free throw line
- One of three juniors to make the Louisville Courier-Journal's All-State First Team and one of two sophomores to make the first team in 2013. Made All-State First Team as a senior

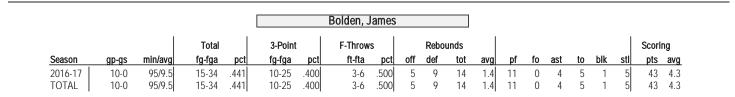
Named to the Lexington Herald-Leader's Boys All-State Basketball First Team as a senior, junior and sophomore

 Two-time Player of the Year by the Northern Kentucky Boys' Basketball Coaches Association and the Cincinnati Enquirer

- Three-time selection to the Kentucky All-State Basketball Team
- Averaged 18.5 points, 4.0 assists, 4.6 rebounds and 2.6 steals as a sophomore
 - Shot 42 percent from 3-point line and 80 percent from the foul line as a sophomore
 - Holmes High finished the 2012-13 season with a 32-3 record and a spot in Kentucky's Sweet 16 round

(7) @WVUHoops #HailWV

- Played for coach Mark Listerman
- Played AAU basketball for the Kentucky Travelers





JEVON CARTER

6-2 | 200 | G | Jr.

Proviso East HS Maywood, III.



Jevon Carter Highs

Sea	ison	Са	reer
Minutes 32	N. Kentucky/12-23	88	Baylor/2-28-15
Points 15	Radford/12-20 2	28	VMI/11-26-14
Rebounds 7	N. Kentucky/12-23	7	two times
Assists 8	Miss. Valley St./11-14	8	three times
Turnovers 3	New Hampshire/11-20	5	four times
Blocks 1	four times	3	Stephen F. Austin/3-18-16
Steals 6	two times	6	four times
FGM 5	three times	12	VMI/11-26-14
FGA 11	Miss. Valley St./11-14	16	Baylor/2-28-15
FG% 1.000 (5-5)	Radford/12-20 1.000 (5-	5)	Radford/12-20-16
3FGM 2	five times	7	Baylor/2-28-15
3FGA 6	two times	13	Baylor/2-28-15
3FG% 1.000 (1-1)	Radford/12-20 1.000 (2-	2)	Kansas/1-12-16
FTM 5	Virginia/12-3	7	N. Kentucky/11-13-15
FTA 7	N. Kentucky/12-23	7	three times
FT% 1.000 (5-5)	Virginia/12-3 1.000 (7-	7)	N. Kentucky/11-13-15

• Has appeared in 82 games, starting 51 contests

West Virginia (2016-17)

- Preseason All Big 12 Honorable Mention
- Had 11 points, seven rebounds, four assists and four steals against Northern Kentucky
- Scored 15 points on 5-of-5 shooting with five assists and three steals against Radford
- Had 10 points, six assists and three steals against UMKC
- Season-high 13 points and match his career best with six steals against Western Carolina
- Finished with a team-high 11 points to go with five assists and three steals at Virginia
- Scored 10 points, had six rebounds and posted six steals in the NIT Season Tip-Off against Illinois
- Scored 12 points to go with five steals against New Hampshire
- Had 10 points, eight assists and four steals against Mississippi Valley State
- Scored 10 points in the season opener against Mount St. Mary's

West Virginia (2015-16)

- Named to the All-Big 12 Defensive Team
- Named to the Academic All-Big 12 Men's Basketball First Team
 Started all 35 contests at point guard
- Stated all 55 contests at point guard
- Averaged 9.5 points and 2.9 rebounds per game
 Led the team with 114 assists and 59 steals
- Leu the team with he big 12 in presists per game
- Was 11th in the Big 12 in assists per gameFinished fourth in the Big 12 in steals per game (1.69)
- Was eighth in the Big 12 in assist-to-turnover ratio
- Was eight in the big iz in assist to turnover latto
- Led the team with a 27.7 minutes per game average
- Hit a team-high 44 3-point field goals
- Posted a season high 26 points on 6 of 9 shooting from 3 in the Big 12 Championship win over OU
- Finished with a career-high eight assists and seven points in the home win vs. Baylor
- Named Most Outstanding Player of the Chesapeake Energy Capital Classic
- Named to the all-tournament team at the Las Vegas Invitational
- Started the season opener vs. N. Kentucky, finishing with 24 points, six assists and five steals

West Virginia (2014-15)

- Named to the All Big 12 Defensive Team
- Named to the Academic All-Big 12 Rookie Team
- Appeared in all 35 games, starting four contests
- Averaged 8.1 points and 2.3 rebounds per game
- Was second on the team with 62 assists
- Led the Mountaineers in steals with 67
- Set the WVU freshman record for steals (67)
- 67 steals tied for the eighth most in a season in school history
- Led WVU with 48 3-point field goals
- 11 games in double figures
- Had six steals in the NCAA Tournament against Maryland
- Made his first career start at Baylor and finished with a game-high 25 points
- Was 7 of 13 from 3 at Baylor, marking the 15th time a WVU player had 7 or more 3s in a game
- \bullet Had eight points vs. TCU, including the two game winning free throws with 0.9 seconds left in OT
- Named the Eddie Barrett Most Outstanding Player of the Chesapeake Energy Capital Classic
- Scored 28 points on 12-of-14 shooting in 17 minutes against VMI
- With 28 points, he was three points shy of tying the school record for points in a game by a WVU freshman

							Carter, J	evon												
			Total		3-Point		F-Throw	s		Rebo	ounds								Scori	ng
Season	gp-gs	min/avg	fg-fga	pct	fg-fga	pct	ft-fta	pct	off	def	tot	avg	pf	fo	ast	to	blk	stl	pts	avg
2014-15	35-4	832/23.8	95-264	.360	48-153	.314	47-61	.770	39	43	82	2.3	67	0	62	41	3	67	285	8.1
2015-16	35-35	970/27.7	111-290	.383	44-144	.306	67-90	.744	25	75	100	2.9	85	0	114	58	10	59	333	9.5
2016-17	12-12	322/26.8	40-89	.449	15-47	.319	23-30	.767	6	35	41	3.4	21	0	53	19	5	39	118	9.8
TOTAL	82-51	2124/25.9	246-643	.383	107-344	.311	137-181	.757	70	153	223	2.7	173	0	229	118	18	165	736	9.0
· · ·																				





CHASE HARLER

6-3 | 200 | G | Fr. Wheeling Central Catholic HS Moundsville, W.Va.



Chase Harler Highs

Season

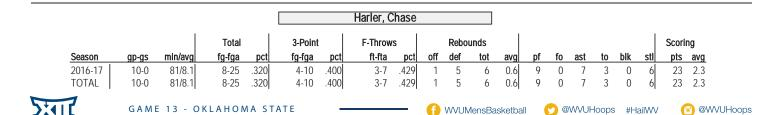
Minute	s 14	two times
Points	9	New Hampshire/11-20
Reboui	nds 2	Mount St. Mary's/11-11
Assists	2	three times
Turnov	ers 1	three times
Blocks	0	
Steals	2	New Hampshire/11-20
FGM	3	New Hampshire/11-20
FGA	5	New Hampshire/11-20
FG%	1.000 (1-1)	Miss. Valley St./11-14
3FGM	3	New Hampshire/11-20
3FGA	5	New Hampshire/11-20
3FG%	.600 (3-5)	New Hampshire/11-20
FTM	1	three times
FTA	2	three times
FT%	.500 (1-2)	three times

• Has appeared in 10 career games

West Virginia (2016-17)

- Scored two points against Radford
- Had four points in five minutes against UMKC
- Scored three points and had two assists against Manhattan
- Had nine points on 3-of-5 shooting from 3-point range against New Hampshire
- Scored first career basket against Mississippi Valley State and finished with three points
- Scored one free throw against Mount St. Mary's in his collegiate debut

- Came to West Virginia from Wheeling Central HS
- \bullet Signed with the Mountaineers during the November signing period
- Two-time West Virginia Gatorade Boys Basketball Player of the Year
- Averaged 24.4 points, 6.7 rebounds, 2.4 assists and 1.4 blocks per game as a senior
- USA Today American Family Insurance All-USA West Virginia Player of the Year
- Three-time West Virginia First Team All-State selection
- Led Wheeling Central to the Class A W.Va. state championship finals
- Helped the Maroon Knights to the 2014 championship and a runner-up finish in 2015
- Appeared in the North-South Boys Basketball game
- Captain of the Class A All-State Team
- Three-time selection to the All-OVAC First Team
- Played for coach Mel Stephens
- Set the school record for career points in his junior year
- Averaged 24.5 points, 6.0 rebounds, 4.0 assists and 1.7 blocks per game as a junior
- Played AAU basketball with the West Virginia Wildcats Select
- Averaged 22 points, seven rebounds and four assists on Wheeling Central's Class A state championship winning team as a sophomore



SAGABA KONATE

6-8 | 250 | F | Fr. Kennedy Catholic HS

Bamako, Mali



Sagaba Konate Highs

	Sea	ison
Minute	es 19	Miss. Valley St./11-14
Points	11	Mount St. Mary's/11-11
Rebou	inds 6	Mount St. Mary's/11-11
Assists	5 2	two times
Turno	vers 3	Miss. Valley St./11-14
Blocks	4	two times
Steals	3	New Hampshire/11-20
FGM	4	Miss. Valley St./11-14
FGA	8	two times
FG%	1.000 (3-3)	N. Kentucky/12-23
3FGM	0	
3FGA	0	
3FG%	.000	
FTM	5	Mount St. Mary's/11-11
FTA	6	Mount St. Mary's/11-11
FT%	1.000 (2-2)	UMKC/12-17

• Has appeared in 11 career games

West Virginia (2016-17)

- Finished with six points (3-3 from field) and four blocks in eight minutes vs. Northern Kentucky
- Had three points and a block against Radford
- Finished with four points and two steals against UMKC
- Had five points, four rebounds, four blocks and two steals in 13 minutes vs. Western Carolina
- Had seven points, four rebounds and two blocks against Manhattan
- Scored five points and grabbed four steals against Illinois in the NIT Season Tip-Off
- Made his first collegiate start and had three steals against New Hampshire
- Finished with eight points, five rebounds and three blocks against Mississippi Valley State
- Scored 11 points and grabbed six rebounds in his first collegiate game against Mount St. Mary's

- Signed with West Virginia during the November signing period
- Came to West Virginia from Kennedy Catholic HS in Hermitage, Pennsylvania
- Led Kennedy Catholic to its first Pennsylvania state championship in 15 years in 2016
- Scored 17 points, grabbed 22 rebounds and blocked two shots in the finals against MC&S
- Averaged 15.5 points, 11.1 rebounds and 2.2 blocks per game as a senior
 - Pennsylvania Class A State Player of the Year
 - Scored 27 points and grabbed 27 rebounds against Lincoln Park Charter
 - Had 14 points and 15 rebounds against Constitution
 - Averaged 16.3 points, 10.5 rebounds and 2.9 blocks per game as a junior
 - Played for coach Rick Mancino
- Helped lead Kennedy Catholic to a 24-5 record as a junior
- Came to the United States prior to his junior year
- Played AAU Basketball for the Penn Ohio Athletic Club

							Konate, S	agaba	3											
			Total		3-Point		F-Throw	s		Rebo	unds								Scori	ng
Season	gp-gs	min/avg	fg-fga	pct	fg-fga	pct	ft-fta	pct	off	def	tot	avg	pf	fo	ast	to	blk	stl	pts	avg
2016-17	12-1	114/9.5	21-42	.500	0-0	.000	11-21	.524	12	19	31	2.6	18	0	4	11	20	6	53	4.4
TOTAL	12-1	114/9.5	21-42	.500	0-0	.000	11-21	.524	12	19	31	2.6	18	0	4	11	20	6	53	4.4





James Long Highs

	Sea	ison	Cá	areer
Minutes	12	Western Carolina/	12-7 12	Western Carolina/12-7-16
Points	10	Manhattan/11-28	10	Manhattan/11-28-16
Rebound	ds 1	three times	1	four times
Assists	2	New Hampshire/1	l-20 2	New Hampshire/11-20-16
Turnover	rs 1	two times	1	two times
Blocks	0		0	
Steals	3	New Hampshire/1	I-20 3	New Hampshire/11-20-16
FGM	3	Manhattan/11-28	3	Manhattan/11-28-16
FGA	4	Manhattan/11-28	4	Manhattan/11-28-16
FG% .	750 (3-4)	Manhattan/11-28	1.000 (1-1)	three times
3FGM	2	three times	2	three times
3FGA	3	two times	3	two times
3FG% 1.0	000 (2-2)	two times	1.000 (2-2)	two times
FTM	2	Manhattan/11-28	2	Manhattan/11-28-16
FTA	3	Manhattan/11-28	3	Manhattan/11-28-16
FT% .	667 (2-3)	Manhattan/11-28	.667 (2-3)	Manhattan/11-28-16

• Has appeared in 20 games at WVU

West Virginia (2016-17)

- Scored six points on 2 of 2 shooting from 3 against UMKC
- Had a career best 10 points in eight minutes against Manhattan
- Scored six points on 2-of-2 from 3 to go with three steals against New Hampshire
- Had two steals in seven minutes against Mississippi Valley State
- Played three minutes in the opener against Mount St. Mary's

West Virginia (2015-16)

• Did not see game action

West Virginia (2014-15)

- Saw action in 10 games
- Scored three points on 1-of-1 from 3-point range against Virginia Tech
- Saw three minutes of action against Wofford
- Played one minute at Northern Kentucky
- Had two points with a rebound against College of Charleston
- Scored two points against VMI in five minutes of action
- Played two minutes vs. George Mason
- Played two minutes against Lafayette

West Virginia (2013-14)

• Sat out due to NCAA transfer rules

Wofford

- Played in seven games at Wofford during the 2012-13 season
- Went 1-of-2 from the free throw line against Elon

- Played three seasons at Woodberry Forest School in Virginia
- Scored 1,300 points in his career
- Named All-Conference as a senior, averaging 18.0 points and four assists per game
- Averaged 16.0 points per game as a junior, earning All Conference honors
 - As a sophomore, averaged 15.0 points per game and was named All Conference
 - Also ran cross country during his sophomore year as his team captured the state championship
 - Spent freshman year at Hargrave Military Academy, where he played football and basketball

							Long, Ja	ames												
			Total		3-Point		F-Throw	s		Rebo	inds								Scori	ng
Season	gp-gs	min/avg	fg-fga	pct	fg-fga	pct	ft-fta	pct	off	def	tot	avg	pf	fo	ast	to	blk	stl	pts	avg
2014-15	10-0	21/2.1	3-6	.500	1-3	.333	0-0	.000	1	1	2	0.2	2	0	0	0	0	0	7	0.7
2016-17	10-0	67/6.7	7-18	.389	6-14	.429	2-3	.667	1	2	3	0.3	7	0	3	2	0	8	22	2.2
TOTAL	20-0	88/4.4	10-24	.417	7-17	.412	2-3	.667	2	3	5	0.3	9	0	3	2	0	8	29	1.5





6-9 | 240 | F | Jr. **Brewster Academy** Huntington Prep



Eliiah Macon Highs

Sea	ason C	areer
Minutes 17	two times 24	two times
Points 11	Western Carolina/12-7 18	Stetson/11-20-15
Rebounds 7	UMKC/12-17 10	Bethune-Cookman/11-23-15
Assists 1	five times 3	Baylor/2-28-15
Turnovers 2	N. Kentucky/12/23 4	Virginia/12-8-15
Blocks 3	Mount St. Mary's/11-11 3	three times
Steals 1	four times 2	three times
FGM 3	four times 8	Stetson/11-20-15
FGA 7	Radford/12-20 8	five times
FG% 1.000 (1-1)	Manhattan/11-28 1.000 (8-8)	Stetson/11-20-15
3FGM 0	0	
3FGA O	0	
3FG% .000	.000	
FTM 5	Western Carolina/12-7 5	two times
FTA 7	Western Carolina/12-7 8	
FT% 1.000 (3-3)	Illinois/11-24 1.000 (5-5)	Wofford/12-22-14

• Has played in 79 games, starting 12 contests

West Virginia (2016-17)

- Had eight points and seven rebounds in 15 minutes against UMKC
- Scored eight points and had six rebounds against VMI
- Posted a season high 11 points against Western Carolina
- Had nine points and six rebounds in 12 minutes in the NIT Season Tip-Off against Illinois
- Scored six points against Mississippi Valley State
- Started and scored five points in the opener against Mount St. Mary's

West Virginia (2015-16)

- Played in all 35 games, starting one contest
- Averaged 4.5 points and 3.0 rebounds per game
- Shot 52.6 percent from the field
- Had 16 blocks and 12 steals
- Averaged 13.2 minutes per contest
- Scored six points against Kansas in the Big 12 Championship
- Made his first start of the season against Texas Tech and finished with eight points
- Scored four points at Kansas
- Grabbed seven rebounds against Kansas State
- Scored eight points against Texas
- Had nine points and grabbed four rebounds at Oklahoma
- Scored nine points with five rebounds in the win at Kansas State
- Scored nine points at Virginia Tech
- Scored 12 points against Marshall
- Had eight points and five rebounds against UL Monroe
- Scored five points with two blocks against Richmond
- First career double-double with 13 points and 10 rebounds against Bethune-Cookman
- Scored a career-high 18 points (8-of-8 from the field) with seven rebounds against Stetson

West Virginia (2014-15)

- Named to the Academic All-Big 12 Men's Basketball Second Team
- Played in 34 games, starting one contest
- Averaged 4.3 points and 2.7 rebounds per game
- Averaged 13.1 minutes per contest
- Shot 45.8 percent from the field
- Had 25 assists, 16 blocks and 10 steals
- on Nov. 16 after a courageous battle with cancer
- Scored eight points with four rebounds against Oklahoma State
- · Scored nine points and had five rebounds at Baylor
- Made his first career start at Oklahoma, finished with eight points
- Scored nine points in nine minutes against Oklahoma
- First game in double figures (11 points) against Wofford
- Had six points with seven rebounds and two blocks against UConn in Puerto Rico Tip Off Champ.
- Scored nine points against George Mason
- Scored five points against Monmouth in his first game as a Mountaineer

West Virginia (2013-14)

Sat out from competition

							Macon, E	Elijah												
			Total		3-Point		F-Throw:	s		Rebo	unds								Scori	ng
Season	gp-gs	min/avg	fg-fga	pct	fg-fga	pct	ft-fta	pct	off	def	tot	avg	pf	fo	ast	to	blk	stl	pts	avg
2014-15	33-1	433/13.1	55-120	.458	0-0	.000	31-60	.517	42	46	88	2.7	63	1	25	41	16	10	141	4.3
2015-16	35-1	462/13.2	60-114	.526	0-0	.000	37-80	.463	43	62	105	3.0	68	3	18	33	16	12	157	4.5
2016-17	11-10	140/12.7	21-41	.512	0-0	.000	17-29	.586	16	19	35	3.2	17	0	5	7	3	4	59	5.4
TOTAL	79-12	1035/13.1	136-275	.495	0-0	.000	85-169	.503	101	127	228	2.9	148	4	48	81	35	26	357	4.5





• Team wore RMP patch on their uniforms in memory of his mother, Renai Payne, who passed away

DAXTER MILES JR. 6-3 | 200 | G | Jr.

Notre Dame Prep Dunbar HS Baltimore, Md.



Daxter Miles Jr. Highs

	Sea	ison	Ca	reer
Minutes	20	Temple/11-25	42	Kansas/3-3-15
Points	20	VMI/12-10	23	Kansas/3-3-15
Rebounds	3	Manhattan/11-28	6 6	two times
Assists	3	four times	5	Baylor/2-28-15
Turnovers	2	VMI/12-10	4	Kansas/3-3-15
Blocks	1	Western Carolina	a/12-7 1	five times
Steals	4	UMKC/12-17	6	San Diego St./11-27-15
FGM	6	VMI/12-10	8	two times
FGA	11	UMKC/12-17	15	Kansas/3-3-15
FG% 1.0	00 (3-3)	Virginia/12-3	1.000 (3-3)	Virginia/12-3-16
3FGM	5	VMI/12-10	5	three times
3FGA	6	two times	10	Texas Tech/3-2-16
3FG% 1.0) OOC (1-1	two times	1.000 (2-2)	Oklahoma State/2-21-15
FTM	3	VMI/12-10	4	two times
FTA	6	VMI/12-10	8	two times
FT% 1.0	00 (2-2)	two times	1.000 (3-3)	two times

• Has played in 76 games, starting 71 of those contests

West Virginia (2016-17)

- Preseason All-Big 12 Honorable Mention
- Had nine points and three steals against Northern Kentucky
- Had 12 points, three assists and four steals against UMKC
- Scored a season high 20 points on 5 of 6 shooting from 3 point range against VMI
- Finished with seven points on 3 of 3 shooting at Virginia
- Scored 11 points against Manhattan
- Had eight points, two assists and three steals in his first game of the season against Illinois

West Virginia (2015-16)

- Named to the Academic All Big 12 Men's Basketball First Team
- Averaged 9.4 points and 2.1 rebounds per game
- Averaged 24.9 minutes per contest
- Shot 42.7 percent from the field
- Made 40 3 point field goals
- Had 43 assists and 46 steals
- Ranked 11th in the Big 12 in steals per game (1.44)
- Scored 15 points on 5-of-10 shooting from 3-point range against Texas Tech
- Missed the Texas and Oklahoma games with a strained right hamstring
 - Had a season-high 20 points, including 4-of-5 from 3-point range, in the home win vs. Baylor
 - Scored 11 points at Texas Tech and at Iowa State
 - Missed the first game of his career against Oklahoma State with a sore ankle
 - Scored 14 points, including 3-of-5 from 3-point range, at TCU
 - Scored 12 points against Eastern Kentucky
 - Had 14 points and five steals against Marshall
 - Scored 18 points on 4 of 7 shooting from 3 against UL Monroe
 - Scored 18 points with four steals against Kennesaw State
 - Named to the all-tournament team at the Las Vegas Invitational
 - Scored 14 points and had six steals in the win over San Diego State
 - Had 14 points against Bethune-Cookman
 - Scored 13 points against Stetson
 - Scored 19 points with three assists and four steals in the opener against Northern Kentucky

West Virginia (2014-15)

- Started all 35 games as a true freshman
- Named to the Academic All-Big 12 Rookie Team
- Averaged 7.3 points and 2.3 rebounds per game
- Averaged 20.5 minutes per contest
- Hit 41 3-point field goals
- Had 34 assists and 38 steals
- Recorded double figures in 15 games
- Scored 12 points against Maryland in the NCAA Tournament
- Had 10 points against Buffalo in the NCAA Tournament
- Had 11 points against Baylor in the Big 12 Championship
- Scored 15 points against Oklahoma State
- Had a career high 23 points at Kansas
- Had 12 points to go with five steals and three assists in the win over Texas
- Scored 10 points, including the game-tying basket at the end of regulation against TCU
- Scored 10 points in the win over UConn in the Puerto Rico Tip-Off Championship


							Miles Jr.,	Daxte	r											
			Total		3-Point		F-Throw	s		Rebo	unds								Scori	ng
Season	gp-gs	min/avg	fg-fga	pct	fg-fga	pct	ft-fta	pct	off	def	tot	avg	pf	fo	ast	to	blk	stl	pts	avg
2014-15	35-35	718/20.5	93-228	.408	41-115	.357	28-53	.528	40	40	80	2.3	89	1	34	25	2	38	255	7.3
2015-16	32-30	797/24.9	106-248	.427	40-132	.303	50-83	.602	24	44	68	2.1	85	1	43	43	2	46	302	9.4
2016-17	9-6	153/17.0	30-55	.545	15-30	.500	10-18	.556	7	7	14	1.6	18	0	16	6	1	16	85	9.4
TOTAL	76-71	1668/21.9	229-531	.431	96-277	.347	88-154	.571	71	91	162	2.1	192	2	93	74	5	100	642	8.4





TEYVON MYERS

6-2 | 185 | G | Sr. Williston State College Grover Cleveland HS Brooklyn, N.Y.



Teyvon Myers Highs

Se	ason Ca	reer
Minutes 22	Temple/11-25 22	Temple/11-25-16
Points 15	Temple/11-25 15	Temple/11-25-16
Rebounds 4	Miss. Valley St./11-14 4	Miss. Valley St./11-14-16
Assists 2	four times 3	Texas Tech/1-23-16
Turnovers 3	Temple/11-25 3	Temple/11-25-16
Blocks 1	VMI/12-10 1	VMI/12-10-16
Steals 3	Western Carolina/12-7 3	Western Carolina/12-7-16
FGM 7	Temple/11-25 7	Temple/11-25-16
FGA 11	Temple/11-25 11	Temple/11-25-16
FG% .750 (3-4)	West. Carolina/12-7 1.000 (2-2)	two times
3FGM 2	two times 2	three times
3FGA 3	two times 5	Bethune-Cookman/11-23-15
3FG% 1.000 (1·1)	three times 1.000 (1-1)	five times
FTM 5	two times 5	two times
FTA 6	VMI/12-10 6	VMI/12-10-16
FT% 1.000 (5-5)	N. Kentucky/12-23 1.000 (5-5)	N. Kentucky/12-23-16

• Has played in 41 games, starting four contests

West Virginia (2016-17)

- Finished with 13 points in 14 minutes of action against Northern Kentucky
- Had 10 points against UMKC
- Scored nine points against VMI
- Finished with 10 points and three steals against Western Carolina
- Scored six points with two assists at Virginia
- Posted a career high 15 points on 7 of 11 shooting against Temple in the NIT Season Tip Off
- Scored eight points against Illinois in the NIT Season Tip-Off
- Had 11 points of 5-of-8 shooting in 16 minutes against New Hampshire
- Scored a career-best 12 points against Mississippi Valley State
- Scored eight points in the season opener against Mount St. Mary's

West Virginia (2015-16)

- Averaged 2.4 points and 0.8 rebounds per game
- Averaged 8.6 minutes per game
- Had 15 assists and seven steals
- Hit nine 3-point field goals
- \bullet Finished with seven points in the win at Oklahoma State
- Started and finished with two points against lowa State
- Started and scored two points against Oklahoma
- \bullet Made his first collegiate start at Texas and finished with six points
- Scored two points at Kansas and against TCU
- Was 2-of-2 from the field for five points in the win at lowa State
- Scored seven points with three rebounds in eight minutes against Kansas State
- Finished with three assists in five minutes at Texas Tech
- Had four points playing a season-high 18 minutes against Oklahoma State
- Scored four points at Kansas State
- Had five points against Eastern Kentucky
- Scored five points against UL Monroe
- Had 10 points against Bethune-Cookman
- Scored three points against Stetson

Prior to West Virginia

- Previously attended Williston State College in Williston, North Dakota
- Leading scorer in junior college at 25.0 points per game on 45.4 percent shooting in 2014-15

Shot 36.7 percent (77-of-210) from 3-point range and 85.2 percent (195-of-229) from the free throw line

- Averaged 4.0 rebounds and 3.4 assists per game, and recorded 46 steals in 30 games
- Reached double figures in every game and had a season-high 55 points against North Dakota State
- College of Science
 Had 22 games of 20 points or more and seven games with 30 or more points
- Started 28 of 38 contests and led Williston to a school-record 25 regular season wins and a national ranking of No. 14
- Region 13 Division I NJCAA All-Region Team
- Honorable Mention All-American by NJCAA
- Previously attended Allan Hancock College in Santa Maria, California
- Averaged 26.5 points per game

							Myers, Te	eyvon												
			Total		3-Point		F-Throw	s		Rebo	unds								Scori	ng
Season	gp-gs	min/avg	fg-fga	pct	fg-fga	pct	ft-fta	pct	off	def	tot	avg	pf	fo	ast	to	blk	stl	pts	avg
2015-16	29-4	249/8.6	21-59	.356	9-29	.310	18-23	.783	4	18	22	0.8	23	0	15	16	0	7	69	2.4
2016-17	12-0	196/16.3	39-80	.488	8-14	.571	24-30	.800	7	12	19	1.6	18	0	14	12	1	11	110	9.2
TOTAL	41-4	445/10.9	60-139	.432	17-43	.395	42-53	.792	11	30	41	1.0	41	0	29	28	1	18	179	4.4



TARIK PHILLIP

6-3 | 195 | G | Sr.

Independence CC Queen City Prep (N.C.) Brooklyn, N.Y.



Tarik Phillip Highs

	Sea	ason	Ca	reer
Minutes	29	Temple/11-25	34	Oklahoma/2-20-16
Points	16	N. Kentucky/12-23	22	lowa State/2-22-16
Rebounds	5	two times	5	six times
Assists	5	three times	10	Stetson/11-20-15
Turnovers	3	two times	6	Stephen F. Austin/3-18-16
Blocks	0		3	TCU/3-10-16
Steals	5	Western Carolina/12-7	5	two times
FGM	7	N. Kentucky/12-23	7	N. Kentucky/12-23-16
FGA	11	N. Kentucky/12-23	11	two times
FG% 1.000 (4-4)	Miss. Valley St./11-141.000	(2-2)	four times
3FGM	2	four times	6	lowa State/2-22-16
3FGA	4	two times	8	lowa State/2-22-16
3FG% 1.000	(1-1)	Miss. Valley St./11-141.000	(2-2)	Marshall/12-17-15
FTM	4	New Hampshire/11-20	8	two times
FTA	6	New Hampshire/11-20	9	three times
FT% 1.000 (2-2)	Mount St. Marv's/11-111.00	0 (8-8)	LSU/12-4-14

• Has appeared in 81 games, making six career starts

West Virginia (2016-17)

- Posted a game-high 16 points on 7-of-11 shooting against Northern Kentucky
- \bullet Scored 13 points with five assists, four rebounds and two steals against Radford
- Finished with eight points, five assists and five steals against Western Carolina
- Had seven points and two assists at Virginia
- Scored 13 points against Temple in the NIT Season Tip-Off
- Had seven points and two steals against Illinois in the NIT Season Tip-Off
- Had 10 points, five rebounds, four assists and two steals against New Hampshire
- Scored nine points with five rebounds against Mississippi Valley State
- Made first career start against Mount St. Mary's and finished with nine points

West Virginia (2015-16)

• Appeared in all 35 contests

- Averaged 9.3 points and 2.5 rebounds per game
- Shot 41.7 percent from the field and 40.9 percent from 3-point range
- Shot 70.5 percent from the free throw line with a team-leading 103 made free throws
- Had 98 assists and 53 steals
- Averaged 22.3 minutes per game off the bench
- Was eighth in the Big 12 in steals per game (1.51)
- Finished 14th in the Big 12 in free throw percentage
- Finished with 13 points and three blocks against TCU in the Big 12 Championship
- Scored 11 points at Baylor
- Had 13 points against Texas Tech
- Scored a career-high 22 points, including 6-of-8 from 3-point range, against Iowa State
- Posted a team high 17 points against Oklahoma
- Had 19 points and four assists at Texas
- Scored 11 points at Kansas
- Had nine points and seven assists in the win at Iowa State
- Had 15 points at Florida, including three 3-point field goals
- Scored 20 points, including eight points in the final 58 seconds, in the win at Texas Tech
- Had seven points, five rebounds, two assists, one block and three steals at Oklahoma
- Scored a career-high 18 points with three assists in the win at TCU
- Posted 14 points, including the go-ahead basket, in the double-overtime win at Kansas State
- Scored 12 points at Virginia Tech
- Had nine points and five assists against Eastern Kentucky
- Scored 11 points with four assists against Marshall
- Had 10 points and four assists against UL Monroe
- Registered a career high 10 assists against Stetson

West Virginia (2014-15)

- Appeared in 34 games as a sophomore
- Averaged 4.1 points per contest
- Shot 46.9 percent from the field
- Averaged 12.9 minutes per game
- Had 28 assists and 38 steals
- Had six points and four rebounds against Maryland in the NCAA Tournament
- Scored nine points against Buffalo in the NCAA Tournament, including a late 3 to help seal the win
- Had eight points with three assists against Oklahoma State

							Phillip,	Farik												
			Total		3-Point		F-Throw	s		Rebo	ounds								Scori	ng
Season	gp-gs	min/avg	fg-fga	pct	fg-fga	pct	ft-fta	pct	off	def	tot	avg	pf	fo	ast	to	blk	stl	pts	avg
2014-15	34-0	439/12.9	45-96	.469	6-28	.214	42-61	.689	21	30	51	1.5	49	0	28	33	2	38	138	4.1
2015-16	35-0	782/22.3	93-223	.417	36-88	.409	103-146	.705	24	63	87	2.5	87	3	98	71	9	53	325	9.3
2016-17	12-6	247/20.6	40-77	.519	12-29	.414	13-25	.520	6	30	36	3.0	17	0	34	14	0	24	105	8.8
TOTAL	81-6	1468/18.1	178-396	.449	54-145	.372	158-232	.681	51	123	174	2.1	153	3	160	118	11	115	568	7.0







Logan Routt Highs

	Sea	ason
Minute	es 5	two times
Points	4	UMKC/12-17
Rebou	inds 3	two times
Assists	5 1	Western Carolina/12-7
Turno	vers 1	two times
Blocks	1	New Hampshire/11-20
Steals	0	
FGM	1	three times
FGA	2	Manhattan/11-28
FG%	1.000 (1-1)	two times
3FGM	0	
3FGA	0	
3FG%	.000	
FTM	2	UMKC/12-17
FTA	2	three times
FT%	1.000 (2-2)	UMKC/12-17

• Has appeared in nine career games

West Virginia (2016-17)

- Saw two minutes of action against Northern Kentucky
- Had one points in two minutes of action against Radford
- Scored four points with three rebounds and two blocks in three minutes vs. UMKC
- Played five minutes against Western Carolina
- Scored three points and grabbed three rebounds in five minutes of action vs. Manhattan
- Played three minutes against Illinois in the NIT Season Tip-Off
- Scored his first collegiate basket against New Hampshire
 - Played three minutes in his first collegiate game vs. Mississippi Valley State

West Virginia (2015-16)

• Sat out his freshman season from competition

In High School

- Tallied 1,089 career points at Cameron High
- Scored 493 points as a senior
- Averaged 20 points, four assists, 14 rebounds and six blocks per game
- Set school records for blocks in a season (146) and career (325)
- Shot 66 percent from the field
- Had 22 double-doubles and three triple-doubles
- Mason-Dixon Co-Player of the Year • Named an OVAC All-Star and North-South All-Star
- All-State Class A First Team
- All-USA Today Team Second Team selection • Played for coach Chad Clutter
- Played AAU basketball for the West Virginia Reign
- Was a three-year starter at guarterback
- Captain who was named honorable mention all-state
- Recorded 13 wins as a starter
- Played baseball for three years in high school
- Earned OVAC First-Team honors
- Was OVAC Player of the Year Runner-Up
- Had eight career home runs and hit .380 as a junior
- Earned third team all-state honors

							Routt, L	ogan												
			Total		3-Point		F-Throw	s		Rebo	unds								Scori	ng
Season	gp-gs	min/avg	fg-fga	pct	fg-fga	pct	ft-fta	pct	off	def	tot	avg	pf	fo	ast	to	blk	stl	pts	avg
2016-17	9-0	28/3.1	3-4	.750	0-0	.000	4-6	.667	7	4	11	1.2	6	0	1	2	3	0	10	1.1
TOTAL	9-0	28/3.1	3-4	.750	0-0	.000	4-6	.667	7	4	11	1.2	6	0	1	2	3	0	10	1.1






BRANDON WATKINS

6-9 | 225 | F | Sr.

Grady HS Decatur, Ga.



Brandon Watkins Highs

	Sea	ison	Care	eer
Minutes	22	Temple/11-25	25	Marshall/12-14-13
Points	12	UMKC/12-17	14	Kansas State/2-11-
Rebour	ids 10	VMI/12-10	11	Marshall/12-14-13
Assists	1	four times	2	two times
Turnove	ers 1	six times	4	Marshall/12-14-14
Blocks	3	N. Kentucky/12-23	5	Texas/1-13-14
Steals	2	three times	2	six times
FGM	4	three times	6	two times
FGA	9	Miss. Valley St./11-1	4 11	Texas/3-13-14
FG% 1	.000 (4-4)	UMKC/12-17	1.000 (4-4)	UMKC/12-17-16
3FGM	0		0	
3FGA	0		0	
3FG%	.000		.000	
FTM	5	VMI/12-10	5	VMI/12-10-16
FTA	7	VMI/12-10	7	VMI/12-10-16
FT%	.800 (4-5)	UMKC/12-17	2-2 (1.000)	three times

• Has played in 89 career games, making two starts

West Virginia (2016-17)

• Made his first start of the year, finishing with eight points, five rebounds and three blocks vs. NKU

-15

- Had seven points and five rebounds in 11 minutes of action vs. Radford
- Posted a season-high 12 points on 4-of-4 shooting in 10 minutes against UMKC
- Registered his first double-double of the season with 11 points and 10 rebounds against VMI
- Scored six points with three rebounds and two steals at Virginia
- Posted seven points with two steals against Manhattan
- Scored six points on 3-of-3 shooting from the field against Illinois in the NIT Season Tip-Off
- Had eight points, seven rebounds and two blocks against Mississippi Valley State
- Scored nine points and grabbed eight rebounds in 12 minutes against Mount St. Mary's

West Virginia (2015-16)

- Played in 23 contests
- Scored 14 points and grabbed 24 rebounds
- Blocked six shots
- Missed the first six games recovering from off-season knee surgery
- Scored two points at Florida
- Had two points and two rebounds against Oklahoma State
- Grabbed five rebounds and had two blocks in the win at TCU
- Scored six points with six rebounds in his first game back against Kennesaw State

West Virginia (2014-15)

- Named to the Academic All-Big 12 Men's Basketball Second Team
- Played in 23 games before a knee injury sidelined him for the remainder of the season
- Averaged 1.9 points and 1.4 rebounds per game
- Blocked 14 shots
- Finished with a career-high 14 points and nine rebounds in 17 minutes in the win over Kansas State
- Had two blocks at Oklahoma
- Scored two points against Texas Tech
- Had four points and four rebounds at Texas Tech
- Finished with six points and eight rebounds in seven minutes at TCU
- Missed the first seven games due to illness
- Returned for the LSU game and finished with two points and two blocks

West Virginia (2013-14)

- Played in 32 games, making one start
- Averaged 11.3 minutes per game
- Averaged 2.7 points and 2.8 rebounds per contest
- Shot 45.2 percent from the field
- Led West Virginia in blocks with 24
- Team highs of 10 points and seven rebounds against Texas in Big 12 Championship
- Scored four points against TCU
- Grabbed five rebounds against lowa State
- Had six rebounds, five blocks and four points against Texas
- Finished with five points and eight rebounds at Texas Tech
- Made his first career start vs. William & Mary, finished with two points and four rebounds
- Had eight rebounds, three blocks and two steals in 16 minutes against Purdue
- Named Most Outstanding Player of the Chesapeake Energy Capital Classic

							Watkins, B	rando	n											
		1	Total		3-Point		F-Throw	s		Rebo	ounds								Scori	ng
Season	gp-gs	min/avg	fg-fga	pct	fg-fga	pct	ft-fta	pct	off	def	tot	avg	pf	fo	ast	to	blk	stl	pts	avg
2013-14	32-1	361/11.3	38-84	.452	0-0	.000	9-25	.360	38	51	89	2.8	78	3	10	10	24	11	85	2.7
2014-15	23-0	154/6.7	19-41	.463	0-0	.000	6-14	.429	21	12	33	1.4	27	0	4	15	14	5	44	1.9
2015-16	23-0	125/5.4	6-18	.333	0-0	.000	2-6	.333	10	14	24	1.0	30	0	4	10	6	1	14	0.6
2016-17	11-1	158/14.4	34-53	.642	0-0	.000	14-28	.500	19	32	51	4.6	16	0	4	6	11	10	82	7.5
TOTAL	89-2	798/9.0	97-196	.495	0-0	.000	31-73	.425	88	109	197	2.2	151	3	22	41	55	27	225	2.5







Lamont West Highs Season

	-	ea	2011
Minut	es 1	8	New Hampshire/11-20
Points	5	13	New Hampshire/11-20
Rebou	unds	8	Mount St. Mary's/11-11
Assist	s	3	New Hampshire/11-20
Turno	vers	2	UMKC/12-17
Blocks		1	five times
Steals		1	six times
FGM		5	New Hampshire/11-20
FGA		8	two times
FG%	.750 (3-	4)	Virginia/12-3
3FGM		2	three times
3FGA		5	UMKC/12-17
3FG%	.667 (2	3)	two times
FTM		6	Manhattan/11-28
FTA		8	Manhattan/11-28
FT%	1.000 (4-	4)	Miss. Valley St./11-14

• Has played in 12 career games

West Virginia (2016-17)

- Finished with 10 points in 12 minutes against UMKC
- Had seven points in nine minutes against VMI
- Scored eight points, including two 3 pointers, in nine minutes at Virginia
- Had six points on 6 of 8 shooting from the free throw line against Manhattan
- Scored seven points in nine minutes against Illinois in the NIT Season Tip-Off
- Had 13 points on 5 of 8 shooting and three assists in 18 minutes against New Hampshire
- Scored 12 points in nine minutes against Mississippi Valley State
- Scored seven points and grabbed eight rebounds vs. Mount St. Mary's in his first collegiate game

West Virginia (2015-16)

• Sat out his first season from competition

In High School

Averaged 17.8 points, 7.7 rebounds, 1.4 assists and 2.6 blocks per game at Miller Grove High in Lithonia, Georgia

- Shot 59 percent from the field and 73 percent from the free throw line
- Led Miller Grove to a 27-4 record and a 14-0 mark in Region 6-AAAAA, falling shy of the Class AAAAA state championship
- Had double doubles with 11 points and 12 rebounds against Druid Hills and 14 points and 10 rebounds against Southwest DeKalb
- Played for coach Sharman White
- Earned a spot on the 2015 DeKalb County Boys' All-Star team
- Earned Class AAAAA Georgia All-State Honorable Mention honors

Previously attended Withrow High in Cincinnati, the same school as current Mountaineer Devin
Williams

							West, La	mont												
			Total		3-Point		F-Throw	s		Rebou	unds								Scori	ng
Season	gp-gs	min/avg	fg-fga	pct	fg-fga	pct	ft-fta	pct	off	def	tot	avg	pf	fo	ast	to	blk	stl	pts	avg
2016-17	12-0	133/11.1	25-58	.431	9-29	.310	22-29	.759	12	15	27	2.3	20	0	10	4	5	6	81	6.8
TOTAL	12-0	133/11.1	25-58	.431	9-29	.310	22-29	.759	12	15	27	2.3	20	0	10	4	5	6	81	6.8





Game #1

No. 20/18 West Virginia 87, Mount St. Mary's 59 Nov. 11, 2016 • WVU Coliseum

Morgantown, W.Va.

			Total	3-Ptr		Rel	ound	İs							
	Player		FG-FGA	FG-FGA	FT-FTA	Off	Def	Tot	PF	TP	Α	то	Blk	Stl	Min
05	Wray, Chris	f	2-3	0-0	1-2	2	1	3	3	5	1	3	0	1	19
01	Sallah, Mawdo	с	0-2	0-0	1-2	1	1	2	4	1	0	0	0	0	14
00	Robinson, Junior	g	1-10	1-6	2-2	1	2	3	2	5	3	1	1	2	32
23	Alexander, Greg	g	5-11	4-9	1-2	0	1	1	0	15	0	0	2	2	30
55	Long, Elijah	g	5-10	0-2	4-4	0	5	5	3	14	- 4	8	0	0	28
04	Nwandu, Khalid		0-2	0-0	3-6	0	2	2	3	3	0	3	1	0	14
10	Wilson, Miles		4-8	1-2	2-2	2	2	- 4	4	11	0	3	1	0	21
11	Miller, Will		1-4	1-4	0-0	0	1	1	1	3	1	2	0	1	18
12	Glover, Charles		0-1	0-1	0-0	0	0	0	0	0	1	1	0	0	7
20	Gurdon, Sean		0-0	0-0	0-0	0	1	1	0	0	0	0	0	0	2
25	Thurston, Bryce		1-1	0-0	0-0	0	1	1	0	2	0	0	0	0	- 4
54	Gomes, Ryan		0-2	0-0	0-0	1	3	4	5	0	0	0	0	0	11
	Team					- 4	1	5							
	Totals		19-54	7-24	14-20	11	21	32	25	59	10	21	5	6	200
3	FG % 1st Half: 7-28 25.09 FG % 1st Half: 4-15 26.79 FT % 1st Half: 6-8 75.09	6 2n	d half: 3	-26 46. -9 33. -12 66.	3% Gai		9-54 7-24 4-20	2	5.2% 9.2% 0.0%						Deadba teboun 3
We	st Virginia 87 • 1-0		Total	3-Ptr		Rel	ounc	ds .							
22	Player		FG-FGA	FG-FGA	FT-FTA	Off	Def	Tot	PF	TP	А	то	Blk	Stl	Min
11	Adrian, Nathan	f	4-6	1-2	4-5	1	2	3	3	13	3	2	0	0	22
23	Ahmad, Esa	f	4-10	0-0	0-0	1	2	3	1	8	2	1	0	0	21
45	Macon, Elijah	c	2-3	0-0	1-4	1	2	3	1	5	1	1	3	1	17
02	Carter, Jevon	g	4-8	1-5	1-2	0	2	2	1	10	2	1	0	0	27
12	Phillip, Tarik	g	3-5	1-2	2-2	Ő	3	3	2	9	2	3	Ő	1	15
00	Myers, Teyyon		3-7	0-1	2-3	0	1	1	1	8	1	0	0	1	20
03	Bolden, James		2-5	2-4	0-0	1	1	2	2	6	0	0	0	0	14
13	Long, James		0-0	0-0	0-0	0	0	0	1	0	0	0	0	0	3
14	Harler, Chase		0-4	0-0	1-2	0	2	2	2	1	0	1	0	0	14
15	West, Lamont		3-8	1-3	0-0	5	3	8	4	7	0	1	1	1	14
20	Watkins, Brandon		4-5	0-0	1-5	- 4	4	8	1	9	1	1	0	1	12
						1						1	1	1	9
	Bender, Maciej		0-1	0-1	0-0	1	0	1	0	0	0				
25	Bender, Maciej Konate, Sagaba		0-1 3-5	0-1	5-6	1	4	1	0	0	0	1	2	0	
25	Konate, Sagaba Team		3-5	0-0	5-6	2 3	4	6 3	2	11	0	1	2		12
25	Konate, Sagaba					2	4	6						0	12
25 50 I 31 Offic Tech Atter	Konate, Sagaba Team Totals FG % 1st Half: 17-31 54.89 FG % 1st Half: 1-7 14.39 FT % 1st Half: 8-14 57.19 ials: Rey Natili, Genry Pollard, T inical fouls: Mount St. Marys-N dance: 10510	6 2r 6 2r ommy one. W	3-5 32-67 d half: 15 d half: 5 d half: 9 Short est Virginia	0-0 6-18 5-36 41.3 -11 45.9 -15 60.0	5-6 17-29 7% Gai 5% Gai	2 3 19 ne: 3 ne: 3	4 0 26	6 3 45 4 3	2	11	0	1	2	6	12 200 Deadb
25 50 31 Offic Tech Atter Gom	Konate, Sagaba Team Totals EG % 1st Halt: 17-31 54.89 EG % 1st Halt: 17-7 14.39 FT % 1st Halt: 8-14 57-131 ials: Ray Natili, Gerry Pollard, T nincial fouls: Mount St. Mary's-N dance: 10510 ese (MSM) fouled out with 2-24	6 2n 6 2n ommy one. W remaini	3-5 32-67 id half: 15 id half: 5 id half: 9 Short est Virginia ng in the g	0-0 6-18 5-36 41.3 -11 45.5 -15 60.0 I-None. ame.	5-6 17-29 7% Gai 5% Gai	2 3 19 ne: 3 ne: 3	4 0 26 26 2-67 6-18	6 3 45 4 3	2 21 7.8% 3.3% 8.6%	87	0	1	7	6	12 200 Deadb Rebour
25 50 1 31 Offic Tech Atter Gom	Konate, Sagaba Team Totals FG % 1st Half: 17-31 54.89 FG % 1st Half: 1-7 14.39 FT % 1st Half: 8-14 57.19 ials: Rey Natili, Genry Pollard, T inical fouls: Mount St. Marys-N dance: 10510	6 2r 6 2r ommy one. W	3-5 32-67 id half: 15 id half: 9 Short est Virginia ng in the g 2nd Tr	0-0 6-18 5-36 41.3 -11 45.9 -15 60.0	5-6 17-29 7% Gai 5% Gai	2 3 19 ne: 3 ne: 3	4 0 26 26 2-67 6-18	6 3 45 4 3 5	2 21 7.8% 3.3%	11	0 12	1	2 7	6 F	12 200 Deadba

Recap

Last FG - MOUNT 2nd-04:10, WVU 2nd-01:30. Largest lead - MOUNT None, WVU by 30 2nd-00:33. MOUNT led for 00:00 WVU led for 37:45. Game was:

West Virginia forced 21 turnovers that turned into 26 points and that powered the 20th-ranked Mountaineers to a season-opening 87-59 victory over Mount St. Mary's at the WVU Coliseum.

A curious crowd of 10,510 got their first look at the newly renovated concourse area to the 46-year-old arena, and then watched the same old Bob Huggins' Mountaineers run away with another non-conference home victory.

"Generally when you miss free throws the way we missed free throws, and you are as careless with the ball the way we were today, you're not really ready to play," said Huggins. "We just weren't very good.'

Nathan Adrian led a balanced stat sheet with 13 points on fourof six shooting, freshman Sagaba Knonate came off the bench to contribute 11 points and six rebounds and Jevon Carter added 10.

"I was really encouraged with Sags. I thought Sags played really well; protects the basket, he rebounds the ball, he catches the ball so I was happy with him," said Huggins.

Eleven different players had double-digit minutes, no starter played more than Carter's 27 and eight different guys scored seven points or more

West Virginia (1-0) shot 47.8 percent from the floor, hit 17 of 29 from the free throw line, made six of 18 from 3 and never trailed in the game, leading by 19 at halftime and reaching its biggest margin of 29 at the end of the game.

The Mountaineers grabbed 19 offensive rebounds, blocked seven shots - three coming from junior forward Elijah Macon - and made six steals

Mount St. Mary's (0-1) got 15 points from Greg Alexander, 14 from Elijah Long and 11 from Miles Wilson.

West Virginia had a 45-32 edge on the glass in a game that featured a foul a minute - a combined 46 in 40 minutes of action.

"I was extremely disappointed in the second half with the pressure when they just kept driving down and shooting layups," said Huggins. "That hasn't happened in two years and now all of a sudden with this group it's happening."

Notebook

The Mountaineers now own a 93-15 all-time record in season openers, including a 99-9 record in home openers.

The crowd of 10,510 was the fifth time in Coliseum history that WVU had a crowd of 10,000 or more in the month of November.

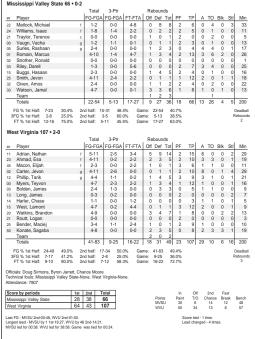
Tarik Phillip made his first career start as a Mountaineer.

Game #2

No. 19/19 West Virginia 107, Mississippi Valley State 66 Nov. 14, 2016 • WVU Coliseum

Morgantown, W.Va.

Mississippi Valley State 66 • 0-2



Recap

Score tied - 0 times. Lead changed - 0 time

Nathan Adrian scored 15 points and grabbed 14 rebounds to lead 19th-ranked West Virginia to a 107-66 victory over Mississippi Valley State at the WVU Coliseum.

The Delta Devils led briefly 3-2 on an Isaac Williams 3 but the Mountaineers had this one in hand by the 15-minute mark of the first half, leading 21-7.

"I thought we came out and played with a lot of energy and played pretty well early and in the second half we decided we were done for the day." said West Virginia coach Bob Huggins.

At halftime, the margin swelled to 64-28 and for a while it looked like West Virginia might challenge the Coliseum record for points scored, that coming against Alaska Fairbanks on November 25, 1994 when the Mountaineers put 132 on the Nanocks, but WVU hit a lull at the six-minute mark and remained stuck on 96 points for more than three minutes.

"I understand it's hard to play when you're up by 40 at halftime or whatever it was, but all we talked about at halftime was get better," said Huggins. "And we talked about was where they were entering the ball, how they were entering the ball, how we can do a better job, can we work on this in the second half? But we didn't."

Tevvon Mvers eventually scored the team's 100th point with 2:22 left

Huggins once again substituted liberally, particularly in the second half and usually following mistakes, with all 13 players dressed getting significant minutes.

In the season opening blowout win against Mount St. Mary's, 11 different players got into the scoring column. This time, it was 12, with WVU also getting double digit efforts from Myers and Lamont West (12 each) and 10 from Esa Ahmad and Jevon Carter.

"I know I'm playing a lot of people and I'm playing a lot of combinations and our deal was we are going to play more people than anybody else and be fresher than everybody else and we gave up nine layups and a tip in in the second half," noted Huggins. 'That's uncalled for and it didn't happen in the first half when we were chasing them down.

Mississippi Valley State committed 26 turnovers which translated into 34 points for the Mountaineers

An announced crowd of 7.807 attended the game.

Notebook

The Mountaineers had 64 points at halftime, five points shy of the school record for first half points set against Alaska-Fairbanks in 1994

Game #3

No. 19/19 West Virginia 100, New Hampshire 41 Nov. 20. 2016 • WVU Coliseum

Morgantown, W.Va. • NIT Season Tip-Off

				Total	3-Ptr			boun								
n#	Player			FG-FGA	FG-FGA	FT-FTA	Off	Def	Tot	PF	TP	A	TO	Blk	Sti	Min
12	Iba Camara		f	5-12	0-0	0-1	1	11	12	2	10	1	7	2	1	31
21	Tanner Leissner		f	2-8	0-2	4-4	2	9	11	3	8	1	1	0	2	39
00	Jaleen Smith		g	0-3	0-1	0-0	0	2	2	5	0	4	5	0	0	27
05	Daniel Dion		g	3-8	2-7	2-3	0	1	1	3	10	1	5	0	1	40
1	Jordan Reed		g	1-2	1-2	0-0	0	0	0	1	3	0	2	0	0	12
14	Keon Burns			0-3	0-3	0-0	0	0	0	1	0	1	4	0	0	15
0	John Ogwuche			1-1	0-0	2-2	2	2	4	0	4	0	0	0	0	14
4	Kijana Love			2-5	1-3	0-0	0	0	0	3	5	0	8	0	0	13
2	David Watkins			0-4	0-3	1-2	0	2	2	0	1	0	2	0	0	9
	Team						3	1	4							
	Totals			14-46	4-21	9-12	8	28	36	18	41	8	34	2	4	200
	FG % 1st Half: 7-22	31.8%	21	nd half: 7	-24 29	2% Ga	me'	14-46	3	0.4%						Dearthal
3	FG % 1st Half: 2-10	20.0%			-11 18.	2% Ga	me:	4-21	1	9.0%					F	ebound
	FT % 1st Half: 4-4	100.0%	21	nd half:	5-8 62.	5% Ga	me:	9-12	7	5.0%						1
ve	st Virginia 100 • 3-0)					_									
				Total	3-Ptr			boun								
8	Player					FT-FTA		Def			TP	A	TO	Blk	Stl	Min
1	Adrian, Nathan		f	5-13	2-5	0-0	5	2	7	0	12	4	0	0	0	26
3	Ahmad, Esa		f	4-8	1-4	5-7	3	5	8	1	14	2	1	0	2	25
0	Konate, Sagaba		f	1-2	0-0	0-2	1	1	2	2	2	0	0	1	3	16
12	Carter, Jevon		g	5-10	2-6	0-0	0	3	3	1	12	3	3	1	5	29
2	Phillip, Tarik		g	3-6	0-2	4-6	0	5	5	1	10	4	1	0	2	27
0	Myers, Teyvon			5-8	1-2	0-1	0	3	3	1	11	2	1	0	1	16
13	Bolden, James			2-3	2-3	0-0	0	0	0	0	6	2	1	0	0	7
3	Long, James			2-3	2-2	0-0	0	0	0	0	6	2	1	0	3	8
4	Harler, Chase			3-5	3-5	0-0	0	1	1	3	9	2	1	0	2	14
5	West, Lamont			5-8	2-3	1-2	0	2	2	1	13	3	0	0	1	18
1	Routt, Logan			1-1	0-0	0-0	1	1	2	2	2	0	0	1	0	4
!5	Bender, Maciej			1-1	0-0	1-2	0	1	1	4	3	0	1	1	0	10
_	Team						0	2	2				1		_	
	Totals			37-68	15-32	11-20	10	26	36	16	100	24	11	4	19	200
	FG % 1st Half: 18-32	56 3%	21	nd half 1	-36 52	8% Ga	me:	37-68	5	4.4%						Dearthal
	FG % 1st Half: 5-13	38.5%	21	nd half: 1	-19 52.			15-32		6.9%					F	ebound
	FT % 1st Half: 5-8	62.5%	21	nd half: 6	-12 50.	0% Ga	me:	11-20	5	5.0%						2
htte	ials: Bert Smith, Garv Ma	www.ell. k	(evin I	Mathie												
	nical fouls: New Hamps				None.											
tter	ndance: 8842			5												
mit	h (UNH) fouled out with	7:39 ren	nainin	g in the ga	ne.											
	re by periods		1st	2nd T	otal					In	0	eff.	2nd	Fi	ist.	
Sco	/ Hampshire	-	20		41			Point		Pain	t T/	0 0	Chance	e Br	sak	Bench
								UNH		10	7	7	6		2	10
Vev	st Virginia		46	54 1	00			WVU		32	4		9			50

Recap

Bob Huggins said after the first two games that he wanted a full 40 minutes from his 19th-ranked WVU men's basketball team.

He got it against New Hampshire.

West Virginia smothered the Wildcats with a suffocating full-court press and some accurate 3-point shooting to roll to a 100-41 victory at the WVU Coliseum in the opening game of the NIT Season Tip Off in front of 8.842.

"I thought our rotations were really good, it's a hard matchup for them - they're a half-court team that likes to run a lot of sets and Bill (Herrion) does a great job of coaching them," said West Virginia coach Bob Huggins, now six wins shy of becoming just the ninth coach in NCAA Division I history to achieve 800 career victories. "That pressure keeps mounting and mounting and mounting and I like what we did today.

West Virginia (3-0) used a 24-4 run early in the first half to build an insurmountable 46-20 halftime lead. In the second half, the Mountaineers kept their foot on the pedal as Huggins used every player he had available

Six different players reached double figures, led by sophomore forward Esa Ahmad's career-high-tying 14 points.

"We've been on him pretty good kind of revving the motor up a little more and I thought he played a lot harder today," said Huggins. "When he's running the floor and getting a full head of steam he's probably going to finish it over most people."

Freshman forward Lamont West contributed 13, Jevon Carter and Nathan Adrian 12 each, 11 by Teyvon Myers and 10 from Tarik Phillip.

The backups even got into the act, freshman guard Chase Harler scoring nine, backup guards James Long and Beetle Bolden contributing six each and freshman center Logan Routt recording a late tip in basket for his first career points as a Mountaineer

Overall, WVU's bench outscored UNH's 50-10.

(Y) @WVUHoops #HailWV

The only unresolved matter was if West Virginia was going to set a school record for forced turnovers established in 2014 with 36 against VMI.

New Hampshire finished two shy of that with 34. West Virginia shot 54.4 percent overall, and 46.8 percent from 3, making 15 of 32.

Notebook

West Virginia scored 100 or more points in back-to-back games for the first time since the second and third games of the 1997-98 season.



Game #4

No. 19/17 West Virginia 89, Illinois 57 Nov. 24, 2016 • Barclays Center

Brooklyn, N.Y. • NIT Season Tip-Off

	nois 57 • 4-2														
			Total	3-Ptr		Re	boun	ds							
	Player		FG-FGA	FG-FGA	FT-FTA	Off	Def	Tot	PF	TP	А	то	Blk	Stl	Mir
43		f	5-10	2-4	1-2	3	1	4	2	13	1	3	0	1	27
22		c	1-3	0-0	0-0	1	1	2	2	2	0	1	0	0	14
01		g	1-5	0-0	1-2	2	4	6	2	3	4	3	Ő	0	23
13		g	2-6	0-2	0-0	0	1	1	3	4	1	1	0	0	23
21		9	2-8	1-5	2-4	2	2	4	2	7	0	3	0	0	28
00	Williams, D.J.	9	0-6	0-1	0-0	1	1	2	2	0	1	1	0	0	14
03	Lucas. Te'Jon		1.1	0-0	2-3	0	1	1	2	4	1	3	0	1	16
05	Coleman-Lands, Jalen		1-5	0-3	0-1	0	2	2	4	2	2	2	1	0	18
12	Black, Leron		2-4	0-0	2-2	2	7	9	4	6	0	3	0	0	16
23	Jordan, Aaron		1-2	1-2	1-2	0	0	ő	0	4	0	0	0	0	5
33	Thorne Jr., Mike		6-6	0-0	0-1	3	4	7	1	12	0	0	0	0	16
33	Team		0-0	0-0	0-1	2	0	2		12	0	4	0	0	10
-	Totals	-	22-56	4-17	9-17	16	24	40	24	57	10	24	1	2	200
										5/1	10	24		2	200
			d half: 11				22-56		9.3%						Deadba
3				1-7 14.			4-17		3.5%					F	Reboun
	FT % 1st Half: 4-8 50.0%	20	d half: 5	5-9 55.	6% Ga	me:	9-17	5	2.9%						1
w	st Virginia 89 • 4-0														
	or rigina oo 40		Total	3-Ptr		Del	houn								
72	Player	_	FG-FGA	FG-FGA	FT-FTA	Off	Def	Tot		TP	A	TO	Blk	Stl	Min
11	Adrian, Nathan	f	4-7	0-0	5-8	2	6	8	2	13	3	0	0	1	22
23		f	3-6	0-0	3-7	3	2	5	1	9	2	0	0	0	20
45	Macon, Elijah	f	3-4	0-0	3-3	4	2	6	0	9	0	0	0	0	12
02	Carter, Jevon	g	4-8	2-5	0-0	0	6	6	1	10	5	2	0	6	28
12		g	3-9	0-2	1-2	0	2	2	2	7	0	0	0	2	23
00	Myers, Teyvon		3-9	0-0	2-4	2	0	2	2	8	1	0	0	1	20
03	Bolden, James		1-3	1-3	0-0	0	1	1	1	3	0	0	0	0	5
04	Miles Jr., Daxter		3-6	2-5	0-0	0	0	0	4	8	2	0	0	3	17
13	Long, James		0-0	0-0	0-0	0	0	0	0	0	0	1	0	0	5
14	Harler, Chase		0-2	0-0	0-0	0	1	1	2	0	0	0	0	1	6
15	West, Lamont		2-5	1-4	2-2	1	1	2	3	7	1	1	1	0	g
20	Watkins, Brandon		3-3	0-0	0-0	0	2	2	0	6	1	0	1	1	13
	Routt, Logan		0-0	0-0	0-0	0	0	0	0	0	0	1	0	0	3
21			2-4	0-0	0-0	3	1	4	0	4	0	0	0	0	8
	Bender, Maciei														9
25			2-4	0-0	1-4	4	0	4	1	4	0	1	1	0	
25	Bender, Maciej											1	1	0	9
25	Bender, Maciej Konate, Sagaba					4	0	- 4				1	1	0 15	
25 50	Bender, Maciej Konate, Sagaba Team Totals	20	2-6	0-0 6-19	1-4	4 0 19	0	4 1 44	1	5	Ō			15	200
25 50	Bender, Maciej Konate, Sagaba Team Totals FG % 1st Half: 18-39 46.2%		2-6 33-72 d half: 15	0-0 6-19	1-4 17-30 5% Ga	4 0 19 me: 3	0 1 25	4 1 44	1	5	Ō			15	200 Deadba
25 50 3	Bender, Maciej Konate, Sagaba Team Totals FG % 1st Half: 18-39 46.2% FG % 1st Half: 3-11 27.3%	20	2-6 33-72 d half: 18 d half: 3	0-0 6-19 5-33 45.	1-4 17-30 5% Ga 5% Ga	4 0 19 me: 3	0 1 25 33-72 6-19	4 1 44 4 3	1 19 5.8%	5	Ō			15	200 Deadba
25 50 3	Bender, Maciej Konate, Sagaba Team Totals FG % 1st Half: 18-39 46.2% FG % 1st Half: 3-11 27.3% FT % 1st Half: 9-14 64.3%	2n 2n	2-6 33-72 d half: 15 d half: 3 d half: 8	0-0 6-19 5-33 45. 3-8 37. -16 50.	1-4 17-30 5% Ga 5% Ga	4 0 19 me: 3 me: 3	0 1 25 33-72 6-19	4 1 44 4 3	1 19 5.8% 1.6%	5	Ō			15	200 Deadba
25 50 3 Offic	Bender, Maciej Konate, Sagaba Team Totals FG % 1st Half: FG % 1st Half: 9-14 F% 1st Half: 9-14 F% 1st Half: 9-14 F% 1st Half: 9-14 64.3% Sials: Path	2n 2n am	2-6 33-72 d half: 15 d half: 3 d half: 8 ar Simpso	0-0 6-19 5-33 45. 3-8 37. -16 50. n	1-4 17-30 5% Ga 5% Ga	4 0 19 me: 3 me: 3	0 1 25 33-72 6-19	4 1 44 4 3	1 19 5.8% 1.6%	5	Ō			15	200 Deadba
3 Offic Tecl	Bender, Maciej Konate, Sagaba Team Totals FG % 1st Half: 18-39 FG % 1st Half: 3-11 27.3% FT % 1st Half: 9-14 FG % 1st Half: 0-14 Konstell, Brian O'Connell, Linical Kots: linica-Abrams, Tracy, V	2n 2n am	2-6 33-72 d half: 15 d half: 3 d half: 8 ar Simpso	0-0 6-19 5-33 45. 3-8 37. -16 50. n	1-4 17-30 5% Ga 5% Ga	4 0 19 me: 3 me: 3	0 1 25 33-72 6-19	4 1 44 4 3	1 19 5.8% 1.6%	5	Ō			15	200 Deadba
25 50 3 Offic Teck	Bender, Maciej Konate, Sagaba Team Totals For Song Half: 16 50% 17 50 418 18 70% 18 70% 19 70% 19 70% 19 70% 19 70% 10 80% <td>2n 2n am</td> <td>2-6 33-72 d half: 15 d half: 3 d half: 8 ar Simpso</td> <td>0-0 6-19 5-33 45. 3-8 37. -16 50. n</td> <td>1-4 17-30 5% Ga 5% Ga</td> <td>4 0 19 me: 3 me: 3</td> <td>0 1 25 33-72 6-19</td> <td>4 1 44 4 3</td> <td>1 19 5.8% 1.6%</td> <td>5</td> <td>Ō</td> <td></td> <td></td> <td>15</td> <td>200 Deadba</td>	2n 2n am	2-6 33-72 d half: 15 d half: 3 d half: 8 ar Simpso	0-0 6-19 5-33 45. 3-8 37. -16 50. n	1-4 17-30 5% Ga 5% Ga	4 0 19 me: 3 me: 3	0 1 25 33-72 6-19	4 1 44 4 3	1 19 5.8% 1.6%	5	Ō			15	200 Deadba
25 50 3 Offic Teck	Bender, Maciej Konate, Sagaba Team Totals FG % 1st Half: 18-39 FG % 1st Half: 3-11 27.3% FT % 1st Half: 9-14 FG % 1st Half: 0-14 Konstell, Brian O'Connell, Linical Kots: linica-Abrams, Tracy, V	2n 2n am	2-6 33-72 d half: 15 d half: 3 d half: 8 ar Simpso	0-0 6-19 5-33 45. 3-8 37. -16 50. n	1-4 17-30 5% Ga 5% Ga	4 0 19 me: 3 me: 3	0 1 25 33-72 6-19	4 1 44 4 3	1 19 5.8% 1.6%	5	Ō			15	200 Deadba
25 50 3 Offic Ted Atte 201	Bender, Maciej Konate, Sagaba Team Totals For Song Half: 16 50% 17 50 418 18 70% 18 70% 19 70% 19 70% 19 70% 19 70% 10 80% <td>2n 2n am Ve</td> <td>2-6 33-72 d half: 15 d half: 3 d half: 8 ar Simpso at Virginia-</td> <td>0-0 6-19 5-33 45. 3-8 37. -16 50. n</td> <td>1-4 17-30 5% Ga 5% Ga</td> <td>4 0 19 me: 3 me: 3</td> <td>0 1 25 33-72 6-19 17-30</td> <td>4 44 43 5</td> <td>1 19 5.8% 1.6% 5.7%</td> <td>5 89 0</td> <td>0 15</td> <td>6 2nd</td> <td>3</td> <td>15 F</td> <td>200 Deadba Reboun 9</td>	2n 2n am Ve	2-6 33-72 d half: 15 d half: 3 d half: 8 ar Simpso at Virginia-	0-0 6-19 5-33 45. 3-8 37. -16 50. n	1-4 17-30 5% Ga 5% Ga	4 0 19 me: 3 me: 3	0 1 25 33-72 6-19 17-30	4 44 43 5	1 19 5.8% 1.6% 5.7%	5 89 0	0 15	6 2nd	3	15 F	200 Deadba Reboun 9
25 50 3 Offic Ted Atte 201	Bender, Maciej Konate, Sagaba Team Totals FG % 1st Half. 18-39 Half. 18-39 Jais. Pat Dirscell, Brian O'Connell, L Inical dois: linear-Abrass, Tracy. V Natical Science (Connell, L NIT Desson Tip-Off - Game 2 ve by periods 1st	2n 2n Ve	2-6 33-72 d half: 15 d half: 3 d half: 8 ar Simpso ar Simpso at Virginia-	0-0 6-19 5-33 45. 3-8 37. -16 50. n None.	1-4 17-30 5% Ga 5% Ga	4 0 19 me: 3 me: 3	0 1 25 33-72 6-19	4 44 43 5	1 19 5.8% 1.6% 5.7%	5	0 15	6	3 Fi	15 F	200 Deadba

Last FG - ILL 2nd-00:20, WVU 2nd-01:10. Largest lead - ILL by 3 1st-18:34, WVU by 39 2nd-04:42. ILL led for 00:54. WVU led for 37:29. Game was tied for 01:37.

Recap

It was a "Press Virginia" infomercial for West Virginia during the NIT Season Tip-Off at the Barclays Center in Brooklyn, New York.

The 19th-ranked Mountaineers smothered Illinois with their suffocating full-court pressure defense to run away with an 89-57 victorv

"It feels good to win any time," said West Virginia coach Bob Huggins of the victory, WVU's first at Barclays Center following two losses here.

Nathan Adrian hit his season average with 13 points and Jevon Carter contributed 10 in a well-balanced WVU attack that saw nine different players score at least six points.

All 11 players who got into the game for West Virginia in the first half scored as it built a 19-point halftime lead. After a Maverick Morgan follow-up basket gave Illinois a 9-7 lead, West Virginia scored the next eight points and the used an 18-2 run to build a 25-11 lead.

Daxter Miles Jr., making his first appearance of the season, knocked down back-to-back 3s, and Brandon Watkins came off the bench to score a couple of close ones to key the run.

Miles played 17 minutes coming off the bench and finished with 8 points and two assists.

West Virginia's lead swelled to 18 on two Lamont West free throws, but a six-minute dry spell allowed the Illini to make it a single-digit game with 4:50 left in the half when Michael Finke got his 3 to go down

Miles ended the drought with a driving layup, and then WVU turned up its defensive pressure to get another quick basket on a breakaway dunk by freshman Maciej Bender.

Watkins hit a short jumper, Ahmad got another basket on a follow and West finished a strong first half by following Myers' miss just ahead of the buzzer.

It took Illinois four minutes to score to begin the second half and by that time West Virginia's lead was 31.

West Virginia's biggest lead was 39 points following a Bender follow-up basket with 4:42.

The Mountaineers finished the game shooting 45.8 percent and if not for missed free throws, the margin could have been far worse. WVU was just 17 of 30 from the charity stripe.

Illinois committed 24 turnovers and handled the basketball today like it was on fire, the Mountaineers scoring 34 points off those turnovers

Notebook

West Virginia and Illinois met for the first time in 50 years.

WVU picked up its first victory in the Bardays Center.

Game #5

Temple 81, No. 19/17 West Virginia 77 Nov. 25, 2016 • Barclays Center

Brooklun. N.Y. • NIT Season Tip-Off

Nebounds PF P A TO Bik Sti 1 11 12 3 22 2 5 1 2 1 3 4 6 0 0 0 1 2 3 0 18 3 3 1 2 2 1 3 4 6 0 0 0 1 1 3 1 2 2 2 2 3 1 3 1 2 2 3 1 4 6 2 2 3 1 4 6 2 2 3 1 4 6 2 2 3 1 4 6 3 15 3 8 1 1 0 1 4 5 3 15 3 8 1 1 0 1 0 3 0 1 0 1 0 1 Player Enechionyia, Obi Williams, Mark Moore II, Alani FG-FG 8-13 2-6 4-10 G-FGA 5-7 0-0 2-5 0-1 Min 38 18 37 31 37 26 13 1-2 2-2 8-8 4-4 2-4 4-4 0-0 Alston Jr., Shizz Dingle, Daniel Rose, Quinton Aflakpui, Ernest 2-6 5-9 4-8 0-0 3-5 0-1 0-0 Team Totals 25-52 10-19 21-24 16 200 FG % 1st Half: 16-29 55.2% 3FG % 1st Half: 6-9 66.7% FT % 1st Half: 7-8 87.5% 2nd half: 9-23 39.1% 2nd half: 4-10 40.0% 2nd half: 14-16 87.5% Game: 25-52 48.1% Game: 10-19 52.6% Game: 21-24 87.5% Deadball Rebounds West Virginia 77 • 4-1 Player Adrian, Nathan Ahmad, Esa Macon, Elijah Cartler, Jevon Phillip, Tarik Myers, Teyvon Miles Jr., Daxter West, Lamont Watkins, Brando Konate Sagaba Min 32 30 12 24 29 22 20 6 22 3 02 12 00 04 15 Konate, Sagaba Team Totals 200 3 % 1st Half: 10-31 32.3% 2nd half: 19-36 52.8% Game: 29-67 43.3% 3 % 1st Half: 3-11 27.3% 2nd half: 5-9 55.6% Game: 8-20 40.0% 1 % 1st Half: 2-3 66.7% 2nd half: 9-15 60.0% Game: 11-18 61.1% Deadball Rebounds Officials: Ed Cotext, Pat Dricot, Lann Singson Technical Kuts: Tengle-knore, West Virginia-TEAM. Attendance: 3713 2016 NIT Season Tip-CIT Marci Ostanandig Pager: Ob Exectionya (TU) Ad wate Danger and Maccin HII (UI), Dwayne Bacon (PSU, Esa Alm Banel Dinger (TU) re by periods Off T/O 25 19 Fast Break Benct 6 12 6 22 Chance 11 13

Score b. Temple West Virginia TU 2nd TU 2nd Last FG - TU 2nd-03:40, WVU 2nd-01:09. Largest lead - TU by 20 1st-01:09, WVU by 7 1st-18:33. TU led for 33:27. WVU led for 05:00. Game was ied for 01:09

Recap

Score tied - 3 times.

West Virginia nearly overcame a 20-point first half deficit, but the Mountaineers couldn't make the critical plays down the stretch to pull out the victory.

Score tied - 3 times. Lead changed - 3 time

Temple got late free throws free throws from Alani Moore III and Obi Enechionya to hold off 19th-ranked WVU 81-77 to win the NIT Season Tip-Off played at Bardays Center in Brooklyn, New York.

It looked like the Owls might run away and hide with this one, Enechionya scoring 18 of his game high 22 points in the first half as Temple built a 45-25 halftime lead. But West Virginia (4-1) came out with much more energy at the start of the second half, trimmed Temple's lead to eight, 60-52 with 11:51 to go, and then to three, 60-57, on an Esa Ahmad 3

Another 3, this one by Daxter Miles Jr. from NBA range, pulled WVU to within two, 62-60, and Teyvon Myers tied the game at 62 on a driving lavup

Tarik Phillip gave West Virginia its first lead of the second half, 65-64, hitting the first of two free throws and Ahmad gave West Virginia a brief three-point advantage with a basket in close.

After Enechionya answered with a 3 - his first field goal of the second half - the Mountaineers turned the ball over on back-to-back possessions leading to four straight Temple free throws.

Quinton Rose and Myers traded field goals and then Daniel Dingle's layup gave Temple a four-point lead with 3:09 to go. Ahmad scored inside and was fouled on the play but he couldn't complete the traditional three-point play.

After Dingle got one of two to go down, Myers scored again to make it a one-point game. Here, Temple called timeout and Enenchionya got a good look from the left elbow, but his shot came up short

Ahmad was unable to grab the rebound. Miles Jr. fouled Moore near midcourt and he knocked down both free throws with 14.1 seconds left.

Huggins used his final timeout between Moore's free throw attempts to draw up a last-second play, but the best West Virginia could get to try and tie the game was a heavily contested step-in shot by Myers that was blocked from the wing.

Enenchionya was fouled on the rebound and made the game's final point with 0.7 seconds remaining.

Temple won the game at the free throw line (21 of 24) and from behind the 3-point arc (10 of 19).

Notebook

WVU and Temple, former members of the Atlantic 10 Conference. met for the first time since the 1998 NCAA Tournament.

Game #6

No. 25/19 West Virginia 108, Manhattan 61 Nov. 28, 2016 • WVU Coliseum

Morgantown, W.Va. • NIT Season Tip-Off

22	Plaver		EG.EGA	FG-FGA	CT.CTA	Off	Dof	Tot	PF	TP	А	то	DIV	Sti	Min
04	Waterman, Zane	f	2-4	2-3	2-2	0	5	5	2	8	1	11	0	1	19
04 15	Ismail, Ahmed	c	2-4	0-0	0-0	1	2	3	4	4	1	1	0	0	12
15	Turner, Zavier		1-3	1-1	2-2	0	2	2	2	-4	3	8	1	0	16
11	Walker Jr., Aaron	9	1-3	0-1	0-0	0	1	1	5	2	0	4	0	0	16
11 22	Capuano, Thomas	9	2-10	1-6	2-2	0	1	1	1	7	3	2	0	0	25
00	Council, Na'Quan	9	3-10	0-5	3-4	1	1	2	1	9	0	1	0	4	16
00	Oio. Ak		0-1	0-0	0-0	1	1	2	2	0	0	0	2	0	7
05	Wilson, Tyler		0-3	0-1	1-2	0	2	2	3	1	2	4	0	0	23
12	Peart Zavier		5-6	0-0	1-2	5	2	7	4	11	0	1	2	0	19
14	Crawford, Calvin		1-2	0-1	0-0	0	1	1	3	2	0	3	0	0	14
35	Ehrnvall, Oliver		1-3	1-3	0-0	3	0	3	1	3	0	2	0	0	11
52	Usilo, Samson		4-10	1-1	0-4	3	4	7	2	9	0	2	1	0	22
02	Team		4-10	191	0-4	4	1	5	2		0	1	- 1	0	22
	Totals		22-57	6-22	11-19	18	23	41	30	61	10	40	6	5	200
										01	10	40	0		
			id half: 13			me: 2			8.6%						Deadba
				-17 23.		me:			7.3%					R	eboun 4
	FT % 1st Half: 7-9 77	.8% 2r	id half: 4	-10 40.	0% Ga	me: 1	1-19	5	7.9%						~
Ne	est Virginia 108 • 5-1														
	5		Total	3-Ptr		Rol	ากมาก	de							
	Player			IFG-FGA				Tot	PF	тр		то	DII.	Stil	Min
ra -															
11	Adrian, Nathan	f	5-11	0-1	5-5	5	2	7	0	15	5	0	0	2	23
23	Ahmad, Esa	f	7-7	1-1	4-6	0	0	0	0	19	2	2	1	5	18
45	Macon, Elijah	f	1-1	0-0	1-2	0	0	0	3	3	1	0	0	1	6
02	Carter, Jevon	g	1-7	1-4	3-4	1	3	- 4	1	6	4	0	1	1	20
12	Phillip, Tarik	9	1-4	1-3	0-0	0	2	2	0	3	2	1	0	2	15
00	Myers, Teyvon		1-2	1-1	3-4	1	2	3	0	6	2	1	0	0	12
03	Bolden, James		2-3 4-6	1-1	2-2	1	2	4	0	11	2	3	0	2	11
04	Miles Jr., Daxter														
13	Long, James		3-4	2-3	2-3	0	0	0	1	10	1	0	0	1	8
14	Harler, Chase		1-4	1-2	0-1			1			2	0	0		12
15	West, Lamont		0-4	0-1	6-8	0	1	1	1	6	0	0	0	0	17
20	Watkins, Brandon		3-6	0-0	1-2	2	1	3	2	3	1	1	1	2	13
21 25	Routt, Logan		2-5	0-0	0-0	1	0	3	1	4	2	0	0	0	11
25 50	Bender, Maciej Konate, Sagaba		2-5	0-0	1-2	1	3	4	4	4	2	1	2	0	11
50	Konate, Sagaba Team		3-8	0-0	1-2	3	3	4	4		0	1	2	0	13
_	Totals		35-74	8-18	30-43	19	21	40	17	108	24	11	5	18	200
						1 10	21			1001	24		5	10	200
				1-31 45.3		me: 3			7.3%						Deadba
				3-9 33.		me:			4.4%					R	ebours 10
	ni % istmail: 13-20 65	.0% 2r	id half: 17	7-23 73.	976 Ga	me: 3	vu-43	68	9.8%						.0
)ffic	cials: Gary Maxwell, Roger A	ers Andr	ew Walton												
	hnical fouls: Manhattan-Walk			/irginia-Nor	ie.										
\tter	ndance: 8190			-											
Vall	ker (MAN) fouled out with 12	45 remain	ing in the	game.											
	an har and a de	1.414	a. 1 -	etel						-			-		
•	ore by periods	1st	2nd T	otal					In	0		2nd	Fa		
		07	0.4												
Mar	nhattan st Virginia	27		61 08			Point MAN WVII	-	Paint 32 38	T/ 11 4	5	2hanci 17 28	e Bre	4	Benct 35 62

Recap

Last FG - MAN 2nd-00:15, WVU 2nd-01:22. Largest lead - MAN None, WVU by 49 2nd-02:14. MAN led for 00:00. WVU led for 38:42. Game was tied for 01:01.

Esa Ahmad made all seven of his field goal attempts to lead 25th-ranked West Virginia with 19 points as the Mountaineers cruised to a 108-61 victory over Manhattan at the WVU Coliseum.

Score tied - 0 times. Lead changed - 0 times

An announced crowd of 8,190 got to see coach Bob Huggins' entire roster for a good portion of the second half after West Virginia built a 60-27 halftime lead.

"I thought we played pretty hard and we took better care of the ball for the most part," said Huggins.

The Mountaineer defense forced Manhattan into committing a record 40 turnovers, the Jaspers spreading their miscues across the board

Nathan Adrian scored 15 points, Daxter Miles Jr. contributed 11 and James Long came off the bench to score 10 in just eight minutes of action

"James Long he's given so much to our program," said Huggins. "He gets other guys in the gym and he's got such a great work ethic so it was great to be able to get him in a little bit in the first half and play as much as he did in the second half"

All 15 players who got into the game scored and 62 of the team's 108 points came from the bench.

Ahmad, coming off a 19-point performance to Temple, continued his strong play. He has made 15 of his last 20 field goal attempts in career-high-duplicating performances.

"He gets better all the time, we've just got pushing up those expectations and try to keep that motor running that way all the time," said Huggins. "We all know he's a talented guy and I really think he's got a great advantage in this league being a 6-foot-7 three-man because there aren't very many of them."

WVU shot 47.3 percent for the game and also hit 30 of 43 from the free throw line for 69.8 percent, an improvement over the 60.5 percent the team was shooting coming into tonight's game Manhattan got 11 points from Xavier Peart.

Notebook

- WVU's 40 forced turnovers were the most by any Division I team since 2007.
- The previous school record for turnovers in a game was set by VMI with 36 in 2014.
- WVU had 60 or more points in the first half for the 12th time in school history. It is the first time WVU has scored 60 or more points in the first half in two games in the same season.
- Manhattan is now 0-3 in the WVU Coliseum.



Temple 81 • 4-2

Game #7

No. 25/19 West Virginia 66, No. 6/6 Virginia 57 Dec. 3, 2016 • John Paul Jones Arena

Charlottesville, Va.

We	st Virginia 66 • 6-1														
			Total	3-Ptr			boun								
aa	Player			FG-FGA			Def			TP	A	TO		Sti	Min
11	Adrian, Nathan	f	3-7	0-4	4-4	2	3	5	1	10	4	0	0	2	33
23	Ahmad, Esa	f	2-7	1-2	4-4	3	4	7	3	9	0	3	0	- 1	34
45	Macon, Elijah	f	1-2	0-0	0-0	1	0	1	1	2	0	0	0	0	15
02	Carter, Jevon	g	3-9	0-4	5-5	0	2	2	3	11	5	2	1	3	35
04	Miles Jr., Daxter	g	3-3	1-1	0-0	0	1	1	2	7	0	1	0	0	11
00	Myers, Teyvon		2-8	0-0	2-2	0	0	0	0	6	2	2	0	1	20
12	Phillip, Tarik		3-7	0-1	1-4	1	1	2	3	7	2	0	0	1	23
15	West, Lamont		3-4	2-3	0-0	0	2	2	0	8	0	0	0	0	9
20	Watkins, Brandon		3-4	0-0	0-0	0	3	3	2	6	0	0	0	2	19
50	Konate, Sagaba		0-0	0-0	0-0	0	1	- 1	1	0	0	0	0	0	1
	Team					1	3	4							
	Totals		23-51	4-15	16-19	8	20	28	16	66	13	8	1	10	200
3	FG % 1st Half: 11-30 36.7 FG % 1st Half: 1-8 12.5 FT % 1st Half: 1-1 100.0 ginia 57 • 7-1	% 2r		2-21 57. 3-7 42. 3-18 83.	9% Ga	me:	23-51 4-15 16-19	2	5.1% 6.7% 4.2%						Deadbal Rebound 2,1
• • •	giilla 57 - 7-1		Total	3-Ptr		Re	boun	ds							
	Plaver			FG-FGA	FT-FTA		Def		PF	TP	A	то	Blk	Sti	Min
21	Wilkins, Isaiah	f	3-5	1-1	0-2	2	6	8	0	7	1	2	1	0	26
33	Salt, Jack	c	2-2	0-0	2-3	1	2	3	2	6	1	0	1	0	19
00	Hall, Devon	9	2-3	0-0	0-0	0	1	1	5	4	2	2	0	0	21
32	Perrantes, London	g	2-10	1-7	1-1	1	3	4	2	6	7	3	1	0	37
51	Thompson, Darius	g	5-10	3-6	1-2	0	1	1	2	14	1	3	0	2	32
04	Shavok, Marial		3-8	0-1	3-4	2	2	4	1	9	0	2	0	1	18
05	Guy, Kyle		3-4	1-2	0-0	0	2	2	2	7	0	1	0	0	9
11	Jerome, Ty		1-3	0-2	0-0	0	0	0	1	2	0	0	0	0	10
25	Diakite, Mamadi		1-2	0-0	0-1	1	2	3	1	2	1	0	0	1	17
31	Reuter, Jarred		0-1	0-0	0-0	0	0	0	1	0	0	1	0	0	11
	Team					0	2	2							
	Totals		22-48	6-19	7-13	7	21	28	17	57	13	14	3	4	200
3	FG % 1st Half: 9-21 42.9 FG % 1st Half: 2-6 33.3 FT % 1st Half: 5-10 50.0	% 2r		8-27 48. -13 30. 2-3 66.	5% Ga	me: me: me:	22-48 6-19 7-13	3	5.8% 1.6% 3.8%						Deadbal Rebound 4
Tech Atter WVL UVA	ials: Roger Ayers, James Bree nical fouls: West Virginia-None dance: 14623 J: Daxter Miles Jr. ejected at 2: 2 Devon Hall fouled out at 00:14	42 (I) FI 43 (II)	ia-None. agrant 2 F	pul											
	re by periods	1st		otal			Point		In Paint	C		2nd Chance		nst nak	Bench
	st Virginia	24		66 57			WVU		26	1	8	8		4	27
Virg	inia	25	32	10			VA		14	ŧ	5	7		4	20

Last FG - WVU 2nd-00:31, VA 2nd-00:08. Largest lead - WVU by 9 2nd-00:15, VA by 11 1st-12:07. WVU led for 08:04. VA led for 27:56. Game was tied for 04:00

Recap

West Virginia used a 7-0 run late in the game to upset sixth-ranked Virginia, 66-57, at John Paul Jones Arena in Charlottesville, Virginia.

The win snapped Virginia's 24-game home winning streak, the sixth-longest home winning streak in the country.

WVU turned the ball over just eight times to Virginia's 14.

WVU used the 3-ball to beat Virginia - a big one coming from Esa Ahmad with 1:30 remaining to give West Virginia a 58-55 lead. Prior to that, freshman forward Lamont West hit two big 3s, the second coming with 4:36 left to give the Mountaineers a 52-49 lead.

Following Ahmad's 3 from the corner. Tarik Phillip made a driving layup to put West Virginia ahead by five, 60-55.

Jevon Carter then blocked London Perrantes' 3-point try at the other end, Nathan Adrian grabbed the rebound and he was fouled by Devon Hall with 27 seconds left and Adrian made both free throws. On the next trip down the floor, Perrantes couldn't get another 3 to go down, Ahmad grabbed the rebound, was fouled by Hall, and hit two more free throws to make it a three-possession game with 15 seconds left.

Virginia (7-1) had an 11-point lead midway through the first half, 17-6, before West Virginia began finding some openings in Virginia's Pack Line defense.

A traditional three-point play from Carter reduced Virginia's lead to six, and then three straight baskets from Brandon Watkins, Daxter Miles Jr. and Ahmad pulled WVU to within one, 23-22.

A flagrant foul 2 called on Miles, causing him to be ejected from the game with 2:42 left in the first half, momentarily slowed the Mountaineers' momentum, but Teyvon Myers came in and responded with a short jumper to give WVU its first lead of the game, 24-23, with 27 seconds left in the half.

West Virginia shot 45.1 percent from the floor and made 16 of 19 from the free throw line in the victory. Virginia came into the game ranked No. 1 in the country in scoring defense giving up an average of just 44.1 points per game.

Notebook

- It was West Virginia's first victory over a ranked non-conference opponent since beating No. 8 Maryland, 69-59, in a 2015 NCAA Tournament game played in Columbus, Ohio, and the first regular-season non-conference road victory against a ranked team since beating 15th-ranked Ohio State, 76-48, in Columbus on December 27, 2008
- It was also the first true non-conference road win over a top 10-ranked team since the Mountaineers defeated fifth-ranked Kentucky, 77-70, on December 20, 1957 - 59 years ago.
- WVU played in Charlottesvile for the first time since 1975.

Game #8

No. 15/16 West Virginia 90, Western Carolina 37 Dec. 7, 2016 • Charleston Civic Center

Charleston, W.Va.

Western Carolina 37 • 3-6 Total 3-Ptr 2-6 0-1 0-0 1-1 0-4 0-0 2-6 0-1 0-0 1-1 0-4 0-0 2-6 0-1 0-0 2-6 0-2 0-2 2-5 0-2 2-2 2-6 0-1 0-0 0-2 0-0 0-0 0-1 0-1 0-0 1-1 0-1 0-0 1-1 0-1 0-2 2-2 2-8 2-4 0-2 0-2 0-0 0-0 0-0 1-1 0-2 0-2 0-0 0-2 0-0 0-0 0-0 0-2 0-0 0-0 0-0 0-2 0-0 0-0 0-0 3-4 0-0 0-0 0-0 Player Player Gosselin, Marc Gosselin, Marc Gosselin, Marc Harc, Altername Single, Altername Single, Naurice Single, Maurice 16 22 22 23 6 Team 13-50 4-18 7-10 200



	Player		FG-FGA	FG-FGA	FT-FTA	Off	Def	Tot	PF	TP	Α	TO	Blk	Stl	Min
11	Adrian, Nathan	f	1-3	0-1	0-0	1	0	1	2	2	4	1	0	1	17
23	Ahmad, Esa	f	4-9	0-0	6-8	6	2	8	1	14	3	1	1	1	19
45	Macon, Elijah	f	3-4	0-0	3-5	1	2	3	1	9	0	1	0	0	13
02	Carter, Jevon	g	5-9	1-4	2-2	0	1	1	1	13	2	- 5	0	6	19
04	Miles Jr., Daxter	9	2-4	2-4	1-2	0	2	2	1	7	3	0	1	1	16
00	Myers, Teyvon		3-4	2-3	2-2	0	1	1	1	10	1	2	0	3	14
03	Bolden, James		2-5	1-4	0-0	0	0	0	0	5	- 1	0	0	0	10
12	Phillip, Tarik		3-5	2-3	0-0	0	3	3	0	8	5	1	0	5	17
13	Long, James		0-3	0-3	0-0	0	0	0	2	0	0	0	0	1	12
14	Harler, Chase		0-1	0-1	1-2	1	0	1	2	1	0	0	0	0	10
15	West, Lamont		2-5	0-3	3-4	1	2	3	1	7	2	0	1	1	17
20	Watkins, Brandon		2-3	0-0	0-0	0	3	3	1	- 4	1	0	1	0	9
21	Routt, Logan		0-0	0-0	0-0	1	1	2	0	0	- 1	0	0	0	5
25	Bender, Maciej		1-1	0-0	3-4	0	1	1	0	5	1	1	0	0	9
50	Konate, Sagaba		2-5	0-0	1-2	0	4	- 4	0	5	0	1	- 4	2	13
	Team					2	1	3							
	Totals		30-61	8-26	22-31	13	23	36	13	90	24	13	8	21	200
	FG % 1st Half: 17-33	51.5% 2r	nd half: 13	-28 46.4	4% Gai	me:	30-61	4	9.2%					6	Deadball
3	FG % 1st Half: 7-14	50.0% 2r	nd half: 1-	-12 8.3	3% Gai	me:	8-26	3	0.8%					R	tebounds
	FT % 1et Holf: 5.7	71.4% 20	d half 17	-24 701	R96 G.G	me	22.31	7	1 0%						4.1

3FG % 1st Half: 7-14 50.0% 2nd half: 1-12 8.3% Game: 8-26 30.8% FT % 1st Half: 5-7 71.4% 2nd half: 17-24 70.8% Game: 22-31 71.0% als: Tom O'Neill, Antinio Petty, Jeb Hartness nical fouls: Western Carolina-Parks, Deriece. West Virginia-None

Rigrant 1 foul called on Deriece Parks (WCU) Gosselin (WCU) fouled out with 11:45 remaining in the game

ast FG - WCU 2nd-01:39, WVU 2nd-02:08. argest lead - WCU None, WVU by 60 2nd-08:23. WCU led for 00:00. WVU led for 39:10. Game wa

Recap

Western Carolina, without starting point guard Devin Peterson, was swarmed by 15th-ranked West Virginia in Charleston, the Mountaineers cruising to a 90-37 victory.

Esa Ahmad led four double-figure scorers with 14 points. Jevon Carter contributed 13, Elijah Macon had a season-high 11 and Teyvon Myers scored 10 for the Mountaineers

A crowd of 8,384 watched West Virginia score the first seven points and limit the Catamounts to only two field goals during the game's first 10 minutes to build a 25-point lead.

The margin swelled to 28, then 31, and finally 34 at halftime on two 3s by Teyvon Myers and another 3 by Daxter Miles Jr. ahead of the horn.

Eleven different players got into the game and the Mountaineers made half their 3-point field goal attempts (7 of 14) in the first half. Thirteen different players scored.

The West Virginia reserves played a good portion of the second half.

"I think the biggest thing that came out of the second half is we played a lot of guys a lot of minutes," said Huggins. "You get a guy like Magic (Maciej Bender). He plays nine minutes and we needed to play him some minutes. Sags (Sagaba Knonate) gets 13. We have six freshmen so if we're planning on playing those guys then we need to try and get them ready and that's the only way we can get them ready.

"It's just hard when you have five of them out there because you can't run anything," added Huggins.

Western Carolina shot just 26 percent from the field, turned the ball over 34 times and didn't have a player score more than six points.

"It's hard for them just because we don't let people run offense," said Huggins, "We make people play, (Western Carolina coach) Larry

Hunter is a good coach and he runs really good sets, we just let people get into it. I think everybody gets to the point where they see other people turn it and you want to take care of the ball. The best thing to do is throw it backwards and it's hard to run offense when you're constantly throwing the ball backwards."

Notebook

- The last time the leading scorer from an opposing team had six points or less was by Maryland on Dec. 14, 1946.
- The last WVU opponent to score 37 or less points in a game was The Citadel on Dec. 20, 2006. WVU won that game 63-36.
- WVU finished with a 37-0 advantage on points off turnovers.
- The Mountaineers are now 66-20 in the Charleston Civic Center and 74-22 all-time in games played in Charleston.

Game #9

No. 15/16 West Virginia 90, VMI 55 Dec. 10, 2016 • WVU Coliseum

Moraantown, W.Va.

VM	ll 55 • 1-7														
			Total	3-Ptr		Reb	oun	ds .							
:::	Player		FG-FGA	FG-FGA	FT-FTA	Off	Def	Tot	PF	TP	Α	TO	Blk	Stl	Min
05	Fred Iruafemi		2-3	0-0	0-0	2	0	2	5	4	2	2	2	0	19
15	Trey Chapman		3-11	0-2	1-3	2	1	3	3	7	0	2	1	0	29
01	Keith Smith	1		1-2	2-2	0	2	2	5	5	5	3	0	1	30
03	Adrian Rich	1		0-2	0-0	0	1	1	3	2	2	3	0	0	24
35	Julian Eleby			3-7	0-2	2	3	5	1		0	1	0	2	20
00	Austin Vereen		1-3	1-3	0-0	0	3	3	1	3	0	0	1	0	10
02	Garrett Gilkeson		0-3	0-2	0-0	0	2	2	3	0	1	- 4	1	1	16
04	Chuchu Enechionyia		0-0	0-0	1-2	1	1	2	3	1	1	1	0	0	5
21	Armani Branch		0-1	0-1	0-0	0	1	1	0	0	0	2	0	0	5
22	QJ Peterson		5-10	3-6	4-6	2	1	3	4	17	1	3	0	1	24
24	Will Miller		2-3	0-0	1-1	2	0	2	3	5	2	1	1	1	14
25	Tyler Creammer		1-2	0-0	0-0	0	0	0	1	2	0	0	0	0	4
_	Team					2	1	3							
	Totals		19-54	8-25	9-16	13	16	29	32	55	14	22	6	6	200
	FG % 1st Half: 10-28	35.7%	nd half 9	-26 34.	6% Ga	me: 1	9-54	3	5.2%					ſ	warhall
	FG % 1st Half: 4-15	26.7%	and half: 4	-10 40.			8-25		2.0%					R	ebounds
	FT % 1st Half: 1-5	20.0%	2nd half: 8	-11 72.			9-16		6.3%						3
We	st Virginia 90 • 8-1														
	-		Total	3.Ptr		Rot	nun	de							

				Total	3-Ptr	Re	boun	ds								
22	Player			FG-FGA	FG-FGA	FT-FTA	Off	Def	Tot	PF	TP	Α	то	Blk	Stl	Min
11	Adrian, Nathan		f	1-6	0-2	0-0	3	3	6	1	2	3	1	0	1	26
23	Ahmad, Esa		f	3-11	1-2	5-8	3	4	7	2	12	1	1	0	1	19
45	Macon, Elijah		f	3-6	0-0	2-4	3	3	6	2	8	1	1	0	0	17
02	Carter, Jevon		g	1-2	0-0	2-2	2	2	- 4	2	4	7	0	1	2	27
04	Miles Jr., Daxter		g	6-9	5-6	3-6	1	1	2	2	20	3	2	0	0	19
00	Myers, Teyvon			2-6	0-1	5-6	0	0	0	3	9	1	2	1	1	16
03	Bolden, James			3-5	3-5	0-2	1	1	2	1	9	0	0	0	1	13
12	Phillip, Tarik			2-4	0-1	1-2	1	2	3	2	5	3	3	0	3	20
13	Long, James			0-0	0-0	0-0	0	1	1	0	0	0	0	0	0	3
14	Harler, Chase			0-1	0-0	0-0	0	0	0	0	0	0	0	0	0	3
15	West, Lamont			2-4	1-2	2-2	1	0	1	1	7	0	0	0	1	9
20	Watkins, Brandon			3-5	0-0	5-7	5	5	10	1	11	0	0	2	0	17
21	Routt, Logan			0-0	0-0	0-0	0	0	0	0	0	0	0	0	0	1
25	Bender, Maciej			0-0	0-0	1-2	0	1	1	1	1	0	0	0	0	4
50	Konate, Sagaba			1-2	0-0	0-1	1	1	2	1	2	0	2	2	0	6
	Team						2	2	- 4	1						
	Totals			27-61	10-19	26-42	23	26	49	20	90	19	12	6	10	200
	FG % 1st Half: 14-31	45.2%	20	d half: 13	-30 43.	3% Ga	ma:	27-61	4	4.3%						warhall
	FG % 1st Half: 6-9	66.7%			-10 40.			10-19		2.6%						ebounds
	FT % 1st Half: 4-10	40.0%			-32 68.			26-42		1.9%						11
	ials: Tom Eades, Andre															
	nical fouls: VMI-None. V	vest virgini	a-1	EMM.												

ruafemi (VMI) fouled out with 6:34 remaining in the gam

	1st	2nd	Total
	25	30	55
	38	52	90
2nd-01:0		3.	

Recap

ore by periods st Virginia

Last FG - VMI 2nd-00:45, WVU Largest lead - VMI None, WVU I VMI led for 00:00 WVU led for 2

Deadbal

West Virginia's full-court pressure defense eventually wore down VMI and the 15th-ranked Mountaineers cruised to their eighth victory of the season, 90-55, at the WVU Coliseum.

The win against 1-7 VMI was never in doubt, but the Keydets did hang around longer than most people expected.

VMI trailed by just five, 22-17 with 7:36 remaining in the first half and then by six with 4:34 left. Then, early in the second half the Keydets got a conventional three-point play from Will Miller to pull within 12.

The Mountaineers (8-1) were slow closing out on defense, allowing VMI to convert eight 3s, permitted the much smaller Keydets to grab 13 offensive rebounds, missed several layups and was just 26 of 42 from the free throw line.

But eventually, the constant pressure got to VMI as West Virginia's lead swelled to 20 at the 10-minute mark, and then to 30 with 6:34 to Q0

WVU's biggest lead was 38 with 3:16 remaining.

Guard Daxter Miles Jr. made 5 of 6 from 3 and finished with a game high 20 points. The junior became the first Mountaineer player to eclipse the 20-point barrier in 2016-17.

Esa Ahmad recovered from a poor first half to finish with12, and senior forward Brandon Watkins came off the bench to give the Mountaineers a big boost with 11 points and 10 rebounds in just 17 minutes of action. That was his second career double-double

Those three players combined to score 21 points, grab 18 rebounds and block four shots.

Freshman guard James "Beetle" Bolden finished with 9 points on three 3s, getting some extended work with the ones, including a second half start.

West Virginia once again dominated all of the specialty statistics, including a 27-3 advantage in points off of turnovers, a 34-9 edge in

- second chance points and a 44-28 advantage in points off the bench. Twelve different Mountaineer players got into the scoring column. Q.J. Peterson led VMI with 17 points.
 - The Keydets turned the ball over 22 times.

Notebook

.

- WVU and VMI met for the 50th time in school history. WVU leads the all-time series 45-5.
 - West Virginia improved to 21-1 all-time against VMI in games played in Morgantown.

1 WVUMensBasketball





1st 2nd Total 12 25 **37** 46 44 **90**

Score tied - 5 times.

Game #10

No. 12/13 West Virginia 112, UMKC 67 Dec. 17, 2016 • WVU Coliseum

Morgantown, W.Va.

03 5 54 -	Plaver						boun							. 1	
54				FG-FGA			Def		PF	TP		TO		Stl	Min
	Steward, Kyle	f	4-5	1-2	0-0	0	2	2	0	9	1	1	0	0	18
	Tillman, Darnell	с	3-3	0-0	0-0	3	5	8	2	6	0	0	0	0	19
	Ross, Isaiah	g	4-12	4-11	0-0	0	0	0	2	12	2	3	0	2	22
	Boyd, LaVell	g	5-11	3-8	1-2	1	3	- 4	3	14	3	7	0	1	29
	Robinson, Broderick	g	1-4	1-2	1-3	0	2	2	1	- 4	3	2	0	0	23
	Bishop, Xavier		3-4	0-0	6-7	0	3	3	1	12	4	5	0	1	26
	King, Dashawn		0-0	0-0	0-0	0	2	2	5	0	0	4	0	0	5
	Giles, Jordan		0-1	0-0	0-0	1	1	2	1	0	0	1	0	0	10
	Leach, Grant Clark, Duane		1-2	0-1	0-0	0	0	0	2	2	0	0	0	0	8
	Newbill, Broderick		3-5	0-0	0-2	1	1	2	4	6	2	2	1	1	18
	Newbill, Broderick Leek, Aleer		1-2	0-1	0-0	1	2	2	4	2	0	2	0	0	9
	Leek, Aleer Ross. Broderick		0-3	0-1	0-0	1	2	3	0	2	0	1	0	0	2
	Ross, Broderick Team		0-3	0-2	0-0	2	4	6	0	0	0	0	0	0	2
	Totals		25-54	9-28	8-14	10	25	35	24	67	15	27	1	5	200
FG % 1st Hait. 10-21 47.8% 2nd hait. 15-33 45.5% Game. 25-54 46.3% Deacbail 3FG % 1st Hait. 1-11 36.4% 2nd hait. 5-17 28.4% Game. 9-28 32.1% Rebounds FT % 1st Hait. 3 0.0% 2nd hait. 8-11 72.7% Game. 8-14 57.1% 3															
			Total	3-Ptr			boun								
. 1	Player		FG-FGA	FG-FGA	FT-FTA	Off	Def	Tot	PF	TP	Α	то	Blk	Stl	Min
w 1															
	Adrian, Nathan	f	5-10	1-5	2-3	2	1	3	1	13	2	1	1	1	25
11 /	Adrian, Nathan Ahmad, Esa	f	5-10 5-8	1-5 0-1	2-3 2-2	2	1	3	1	13 12	2	1	1	1	25 20
11 / 23 /															
11 / 23 / 45	Ahmad, Esa	f	5-8	0-1	2-2	1	2	3	0	12	0	1	1	2	20
11 / 23 / 45 02 (Ahmad, Esa Macon, Elijah	f	5-8 3-6 3-7 5-11	0-1 0-0 2-5 2-6	2-2 2-5 2-2 0-1	1 4 0	2 3 3 0	3 7 3 1	0 0 1 2	12 8 10 12	0 0 6 3	1 0 2 0	1 0 0	2 0 3 4	20 15 22 18
11 / 23 / 45 02 (04	Ahmad, Esa Macon, Elijah Carter, Jevon	f f g	5-8 3-6 3-7 5-11 4-6	0-1 0-0 2-5 2-6 1-1	2-2 2-5 2-2 0-1 1-1	1 4 0 1 0	2 3 3 0 2	3 7 3 1 2	0 0 1 2 3	12 8 10 12 10	0 0 6 3 1	1 0 2 0 0	1 0 0 0	2 0 3 4 0	20 15 22 18 19
11 / 23 / 45 02 (04 00 03	Ahmad, Esa Macon, Elijah Carter, Jevon Miles Jr., Daxter Myers, Teyvon Bolden, James	f f g	5-8 3-6 3-7 5-11 4-6 1-2	0-1 0-0 2-5 2-6 1-1 0-1	2-2 2-5 2-2 0-1 1-1 0-0	1 4 0 1 0 0	2 3 3 0 2 0	3 7 3 1 2 0	0 0 1 2 3 4	12 8 10 12 10 2	0 0 6 3 1 0	1 0 2 0 0 0	1 0 0 0 0	2 0 3 4 0	20 15 22 18 19 13
11 / 23 / 45 1 02 0 04 1 00 1 03 1 12 1	Ahmad, Esa Macon, Elijah Carter, Jevon Miles Jr., Daxter Myers, Teyvon Bolden, James Phillip, Tarik	f f g	5-8 3-6 3-7 5-11 4-6 1-2 2-6	0-1 0-0 2-5 2-6 1-1 0-1 1-4	2-2 2-5 2-2 0-1 1-1 0-0 0-0	1 4 0 1 0 0 1	2 3 0 2 0 2	3 7 3 1 2 0 3	0 0 1 2 3 4 0	12 8 10 12 10 2 5	0 6 3 1 0 5	1 0 2 0 0 0 0 0	1 0 0 0 0 0	2 0 3 4 0 1 3	20 15 22 18 19 13 19
11 / 23 / 45 1 02 (04 1 00 1 03 8 12 1 13 1	Ahmad, Esa Macon, Elijah Carter, Jevon Miles Jr., Daxter Myers, Teyvon Bolden, James Phillip, Tarik Long, James	f f g	5-8 3-6 3-7 5-11 4-6 1-2 2-6 2-3	0-1 0-0 2-5 2-6 1-1 0-1 1-4 2-2	2-2 2-5 2-2 0-1 1-1 0-0 0-0 0-0 0-0	1 4 0 1 0 0 1 0	2 3 3 0 2 0 2 0 2 0	3 7 3 1 2 0 3 0	0 0 1 2 3 4 0 0	12 8 10 12 10 2 5 6	0 6 3 1 0 5 0	1 0 2 0 0 0 0 0 0 0	1 0 0 0 0 0 0 0 0	2 0 3 4 0 1 3 0	20 15 22 18 19 13 19 8
11 / 23 / 45 [02 (04 [03 [12] 13 [14]	Ahmad, Esa Macon, Elijah Carter, Jevon Miles Jr., Daxter Myers, Teyvon Bolden, James Phillip, Tarik Long, James Harler, Chase	f f g	5-8 3-6 3-7 5-11 4-6 1-2 2-6 2-3 2-4	0-1 0-0 2-5 2-6 1-1 0-1 1-4 2-2 0-1	2-2 2-5 2-2 0-1 1-1 0-0 0-0 0-0 0-0 0-0	1 4 0 1 0 0 1 0 0	2 3 0 2 0 2 0 2 0 0	3 7 3 1 2 0 3 0 0	0 0 1 2 3 4 0 0 0	12 8 10 12 10 2 5 6 4	0 6 3 1 0 5 0 2	1 0 2 0 0 0 0 0 0 0 0 0 0	1 0 0 0 0 0 0 0 0 0	2 0 3 4 0 1 3 0 1	20 15 22 18 19 13 19 8 5
11 / 23 / 45 02 (0 04 03 12 13 14 15	Ahmad, Esa Macon, Elijah Carter, Jevon Miles Jr., Daxter Myers, Teyvon Bolden, James Phillip, Tarik Long, James Harler, Chase West, Lamont	f f g	5-8 3-6 3-7 5-11 4-6 1-2 2-6 2-3 2-4 3-6	0-1 0-0 2-5 2-6 1-1 0-1 1-4 2-2 0-1 2-5	2-2 2-5 2-2 0-1 1-1 0-0 0-0 0-0 0-0 0-0 2-4	1 4 0 1 0 0 1 0 0 2	2 3 0 2 0 2 0 2 0 0 3	3 7 3 1 2 0 3 0 0 5	0 0 1 2 3 4 0 0 0 3	12 8 10 12 10 2 5 6 4 10	0 6 3 1 0 5 0 2 0	1 0 2 0 0 0 0 0 0 0 0 0 0 0 2	1 0 0 0 0 0 0 0 0 0 0 0 1	2 0 3 4 0 1 3 0 1 1	20 15 22 18 19 13 19 8 5 12
11 / 23 / 45 / 02 (0 04 / 00 / 10 13 / 14 / 15 / 20 /	Ahmad, Esa Macon, Elijah Garter, Jevon Miles Jr., Daxter Myers, Teyvon Bolden, James Phillip, Tarik Long, James Harler, Chase West, Lamont Watkins, Brandon	f f g	5-8 3-6 3-7 5-11 4-6 1-2 2-6 2-3 2-4 3-6 4-4	0-1 0-0 2-5 2-6 1-1 0-1 1-4 2-2 0-1 2-5 0-0	2-2 2-5 2-2 0-1 1-1 0-0 0-0 0-0 0-0 0-0 2-4 4-5	1 4 0 1 0 0 1 0 0 2 2	2 3 0 2 0 2 0 0 3 0 0	3 7 3 1 2 0 3 0 5 2	0 0 1 2 3 4 0 0 0 3 1	12 8 10 12 10 2 5 6 4 10 2 5 6 4 10	0 6 3 1 0 5 0 2 0 0	1 0 2 0 0 0 0 0 0 0 0 2 1	1 0 0 0 0 0 0 0 0 0 0 1 1 0	2 0 3 4 0 1 3 0 1 1 0	20 15 22 18 19 13 19 13 19 8 5 12 10
11 / 23 / 45 / 02 (0 04 / 00 / 10 / 12 / 13 / 14 / 15 / 20 / 21 /	Ahmad, Esa Macon, Elijah Carter, Jevon Miles Jr., Daxter Myers, Teyvon Bolden, James Phillip, Tarik Long, James Harler, Chase West, Lamont Watkins, Brandon Routt, Logan	f f g	5-8 3-6 3-7 5-11 4-6 1-2 2-6 2-3 2-4 3-6 4-4 1-1	0-1 0-0 2-5 2-6 1-1 0-1 1-4 2-2 0-1 2-5 0-0 0-0	2-2 2-5 2-2 0-1 1-1 0-0 0-0 0-0 0-0 0-0 2-4 4-5 2-2	1 4 0 1 0 0 1 0 0 2 2 3	2 3 0 2 0 2 0 0 3 0 0 3 0 0	3 7 3 1 2 0 3 0 0 5 2 3	0 0 1 2 3 4 0 0 0 3 1 0	12 8 10 12 10 2 5 6 4 10 12 4	0 6 3 1 0 5 0 2 0 0 0 0	1 0 0 0 0 0 0 0 0 0 2 1 0	1 0 0 0 0 0 0 0 0 0 0 0 1 0 2	2 0 3 4 0 1 3 0 1 1 0 0	20 15 22 18 19 13 19 8 5 12 10 3
11 / 23 / 45 / 02 (04 / 00 / 10 / 11 / 11 / 12 / 12 / 12 / 12 / 12 / 12	Ahmad, Esa Macon, Elijah Carter, Jevon Miles Jr., Daxter Myers, Teyvon Bolden, James Phillip, Tarik Long, James Harler, Chase West, Lamont West, Lamont Watkins, Brandon Routt, Logan Bender, Maciej	f f g	5-8 3-6 3-7 5-11 4-6 1-2 2-6 2-3 2-4 3-6 4-4 1-1 0-2	0-1 0-0 2-5 2-6 1-1 0-1 1-4 2-2 0-1 2-5 0-0 0-0 0-0 0-1	2-2 2-5 2-2 0-1 1-1 0-0 0-0 0-0 0-0 0-0 2-4 4-5 2-2 0-0	1 4 0 1 0 0 1 0 2 2 3 0	2 3 0 2 0 2 0 0 3 0 0 3 0 0 4	3 7 3 1 2 0 3 0 5 2 3 4	0 0 1 2 3 4 0 0 0 3 1 0 0 0	12 8 10 12 10 2 5 6 4 10 12 4 0	0 6 3 1 0 5 0 2 0 0 0 0 0	1 0 2 0 0 0 0 0 0 0 0 2 1 0 0 0 0 0 0 0	1 0 0 0 0 0 0 0 0 0 0 0 0 1 0 2 0	2 0 3 4 0 1 3 0 1 1 0 0 0 0 0	20 15 22 18 19 13 19 8 5 12 10 3 5 5
11 / 23 / 45 1 02 (0 04 1 03 1 12 1 13 1 14 1 15 1 20 1 21 1 25 1 50 1	Ahmad, Esa Macon, Elijah Carter, Jevon Miles Jr., Daxter Myers, Teyvon Bolden, James Phillip, Tarik Long, James Harler, Chase West, Lamont Watkins, Brandon Routt, Logan	f f g	5-8 3-6 3-7 5-11 4-6 1-2 2-6 2-3 2-4 3-6 4-4 1-1	0-1 0-0 2-5 2-6 1-1 0-1 1-4 2-2 0-1 2-5 0-0 0-0	2-2 2-5 2-2 0-1 1-1 0-0 0-0 0-0 0-0 0-0 2-4 4-5 2-2	1 4 0 1 0 0 1 0 0 2 2 3	2 3 0 2 0 2 0 0 3 0 0 3 0 0	3 7 3 1 2 0 3 0 0 5 2 3	0 0 1 2 3 4 0 0 0 3 1 0	12 8 10 12 10 2 5 6 4 10 12 4	0 6 3 1 0 5 0 2 0 0 0 0	1 0 0 0 0 0 0 0 0 0 2 1 0	1 0 0 0 0 0 0 0 0 0 0 0 1 0 2	2 0 3 4 0 1 3 0 1 1 0 0	20 15 22 18 19 13 19 8 5 12 10 3

Last PG - UMKC 2nd-05:03, WV0 2nd-00:31. Largest lead - UMKC by 1 1st-17:39, WVU by 45 2nd-01:18. UMKC led for 00:25. WVU led for 37:37. Game was tied for 01:58

Recap

West Virginia's Bob Huggins became just the 10th coach in NCAA Division I history to win his 800th career win against UMKC, 112-67.

Score tied - 2 times.

Huggins now joins a college basketball who's who of coaches that includes Mike Krzyzewski, Bob Knight, Jim Boeheim, Dean Smith, Adolph Rupp, Jim Calhoun, Jim Phelan, Eddie Sutton and Rollie Massimino.

Now he is one of them and he got there by winning at places such as Walsh College, Akron, Cincinnati, Kansas State and now West Virginia - not exactly the blue bloods of college basketball.

Afterward, West Virginia University conducted an on-court celebration of Huggins' 35-year coaching career involving WVU director of athletics Shane Lyons, Huggins' family and his current and former players

Also, special video messages from former players, assistant coaches, rival coaches, celebrities, national media members and his family played on the video board during the ceremony.

As for the game, the Mountaineers used a 24-0 run early in the first half to take control of the contest. The lead was 32 at halftime and eventually swelled to 43 points at the conclusion of the game with mostly third-stringers on the floor.

The way the players Huggins had in the game then consisting mostly of freshmen demonstrates why he has won so many games in what will one day lead to his induction into the Naismith Hall of Fame.

With the Mountaineers leading by 40 points, freshman guard Beetle Bolden hustled for a loose basketball that was rolling toward midcourt, dove for it and deflected the ball in Chase Harler's direction.

Harler grabbed the basketball and set sail to the rim for a breakaway dunk. Those among the 8,800 that were left in the arena stood up and applauded the fantastic hustle play.

Seven different players reached double figures, led by Nathan Adrian's 13 points.

The Mountaineers shot 53.2 percent from the floor (41 of 77) and forced UMKC into committing 27 turnovers.

UMKC guard LaVell Boyd led all scorers with 14 points.

Notebook

- UMKC was the 171st different team to play a game against WVU in the Coliseum (non-exhibition).
- WVU is now 135-36 against teams making their first appearance in the Coliseum
- WVU is now 2-0 against teams from the Western Athletic Conference (WAC). The other WAC team WVU faced was New Mexico State in 2007 in Newark, New Jersey.

Game #11

No. 11/12 West Virginia 84, Radford 57 Dec. 20, 2016 • WVU Coliseum

Morgantown, W.Va.

Ra	dford 57 • 4-7															
				Total	3-Ptr		Re	boun	ds							
50	Player			FG-FGA	FG-FGA	FT-FTA	Off	Def	Tot	PF	TP	Α	то	Blk	Stl	Min
24	Polite Jr., Ed		f	2-5	0-1	1-3	3	2	5	3	5	4	6	0	2	26
32	Phillips, Randy		с	2-2	0-0	0-2	1	5	6	3	4	0	5	0	2	24
03	Bradford, Christian		g	0-3	0-1	5-5	1	2	3	3	5	- 4	3	0	1	30
05	Hicks, Donald		g	2-5	0-1	2-5	1	0	1	3	6	0	5	0	1	24
14	Cousin, Justin		g	4-7	4-6	0-0	0	0	0	0	12	0	4	0	0	23
10	Tanner, Caleb			3-9	2-5	2-2	0	2	2	2	10	0	1	0	0	20
15	Holland, Devonnte			0-3	0-0	1-4	0	1	1	2	1	0	1	0	0	10
20	Rodriguez, Brian			0-1	0-1	0-0	0	0	0	0	0	0	0	0	0	1
22	Christy, Sterling			1-3	1-2	0-0	3	7	10	1	3	2	1	0	0	17
25	Lutete, Christian			3-5	1-2	0-0	1	1	2	2	7	0	3	0	0	18
45	Bolstad, Darius			0-3	0-0	4-4	1	2	3	4	- 4	0	0	1	0	7
	Team						4	3	7							
	Totals			17-46	8-19	15-25	15	25	40	23	57	10	29	1	6	200
	FG % 1st Half 8-22	36.4%	20	d half 9	-24 37		m.o.:	17-46		7 0%						Dearthall
	FG % 1st Half: 4-10	40.0%			-9 44.			8-19		2.1%						ebound
	FT % 1st Half: 2-5	40.0%			-20 65.		me:	15-25		0.0%						4
We	est Virginia 84 • 10-	1														
				Total	3-Ptr		Re	boun	ds							
22	Player			FG-FGA	FG-FGA	FT-FTA	Off	Def	Tot	PF	TP	Α	то	Blk	Stl	Min
11	Adrian, Nathan		f	4-8	1-2	0-1	4	2	6	1	9	2	3	0	1	24
23	Ahmad, Esa		f	6-8	1-2	4-8	2	2	4	3	17	1	0	0	0	24
45	Macon, Elijah		f	1-7	0-0	0-0	1	0	1	3	2	0	0	0	1	11
02	Carter, Jevon		g	5-5	1-1	4-6	0	4	4	1	15	5	1	0	3	30
04	Miles Jr., Daxter		g	3-7	0-2	2-4	2	0	2	1	8	0	1	0	2	18
00	Myers, Teyyon	Ĩ	1-4	0-0	0-0	1	0	1	1	2	0	1	0	1	7	

03	Bolden, James		0-3	0-1	0-0	1	1	2	2	0	0	0	1	0	11
12	Phillip, Tarik		5-7	2-3	1-2	0	4	4	0	13	5	2	0	2	19
13	Long, James		0-1	0-1	0-0	1	0	1	0	0	0	0	0	0	9
14	Harler, Chase		1-3	0-1	0-0	0	0	0	0	2	0	0	0	0	9
15	West, Lamont		1-2	0-0	0-1	1	0	1	1	2	1	0	1	0	5
20	Watkins, Brandon		3-4	0-0	1-3	2	3	5	3	7	0	1	1	1	11
21	Routt, Logan		0-0	0-0	1-2	ō	1	1	Ő	1	0	Ó	0	Ó	2
25	Bender, Maciei		1-4	0-1	1-2	2	2	4	1	3	0	0	2	0	12
50	Konate, Sagaba		1-2	0-0	1-2	0	0	ó	1	3	0	1	1	Ő	8
	Team					0	1	1		-					
_	Totals		32-65	5 5-14	15-31	17	20	37	18	84	14	10	6	11	200
	FG % 1st Half: 20-34 58	.8% 2	nd half:	12-31 38.	7% Ga	me: :	32-65		3.2%						Deadball
			nd half:				5-14		5.7%						ebounds.
			nd half:				15-31		3.4%						7
	FT /6 TSCTIGH. 10-17 - 30	.076 2	iu naii.	3-14 30.	776 Ga	ine.	10-31	-44	3.4 /0						
Offic	ials: Kelly Self, Michael Step	hens Ro	ner Aver												
	nical fouls: Radford-None. V														
Atter	ndance: 8311														
_															
Sco	re by periods	1st	2nd	Total					In	0		2nd	Fa		
Rac	Iford	22	35	57			Point RAD	5	Paint 8	T/		hance 15	Bre		Bench 25
We	st Virginia	53	31	84			WVII		8 46	10		15	- 2		25
		_								-		10		·	

Last FG - RAD 2nd-00:43, WVU 2nd-02:44. Largest lead - RAD by 1 1st-17:24, WVU by 34 2nd-16:02. RAD led for 00:18. WVU led for 37:59. Game, was tied for 01:43.

Recap

Esa Ahmad scored 17 points in 24 minutes of action to power 11th-ranked West Virginia to an 84-57 victory over Radford at the WVU Coliseum

West Virginia (10-1) used a 23-0 run to build a 32 point first-half lead the Highlanders nearly having more turnovers than points scored (22 points to 21 turnovers) at the break.

WVU shot 58.8 percent from the floor, including 60 percent from 3 in the first half, but those numbers fell off considerably in the second half as Huggins continued to use different players.

"The guys that we started, I thought they went out and were walking around so I took them out and put some other guys in and they weren't a whole lot better," said Huggins. "The game has a way of getting even with you when you approach it the wrong way. We went on that big run and we thought the game was over and kind of quit playing.

Radford (4-7) actually outscored West Virginia in the second half, 35-31, grabbed two more rebounds than the much taller Mountaineers, led by Sterling Christy's game high 10 boards, and overall the Highlanders had a 40-37 edge on the glass for the game.

"I don't know if it was effort or a lack of focus," said Huggins. "We boxed out and stood and then went and got it. We made an effort to block out sometimes."

West Virginia's big advantages were in points in the paint (46-8) and points off of turnovers (41-10). Bench scoring, which has been a staple all season for the Mountaineers, was just plus-eight (33-25).

Jevon Carter contributed 15 and Tarik Phillip led the reserves with 13.

Overall, West Virginia shot 49.2 percent from the floor but just 48.4 percent from the free throw line.

"When you miss free throws, when you fumble the ball - which we fumbled countless balls, when you miss layups you're not ready to play, explained Huggins

Radford was worse, hitting just 42.1 percent of its free throw tries. Justin Cousin scored 12 and Caleb Tanner scored 10 for Radford,

which is coached by Mike Jones, who spent one year on John Beilein's WVU coaching staff in 2003.

An announced crowd of 8,311 watched the game.

Notebook

West Virginia improved to 6-0 all-time against Radford. Five of those meetings have come in Morgantown.

Game #12

No. 11/12 West Virginia 92, Northern Kentucky 61 Dec. 23, 2016 • WVU Coliseum

Moraantown. W.Va.

				Total	3-Ptr			ooun							- 1	
22	Player				FG-FGA			Def			TP		TO		Stl	Min
01	Garnett, Jordan		f	4-8	0-1	1-2	- 4	3	7	3	9	1	- 4	0	0	26
23	Williams, Carson		f	4-8	0-0	4-6	2	- 4	6	1	12	1	2	0	0	31
34	McDonald, Drew		с	0-4	0-2	0-0	3	2	5	2	0	0	7	1	0	20
25	Murray, Cole		g	2-5	1-4	0-0	0	0	0	5	5	1	0	0	1	19
30	Holland II, Lavone		g	3-8	1-5	3-3	0	2	2	1	10	0	3	0	1	31
02	Maxwell, Brandon			0-1	0-1	0-0	0	0	0	0	0	0	1	0	0	€
03	Spellman, Blake			0-0	0-0	0-0	0	1	1	0	0	0	1	0	1	e
04	Garrett, Jeff			3-6	0-0	1-5	0	6	6	3	7	0	2	0	0	18
10	Cobbs, Tre			0-1	0-0	3-4	0	0	0	2	3	0	1	0	0	1
11	Faulkner, Mason			0-1	0-1	5-6	0	5	5	5	5	1	1	0	0	16
13	Gillis, Brennan			3-5	0-1	4-6	2	2	- 4	3	10	0	3	0	0	22
32	Walton, Dantez			0-1	0-1	0-0	0	0	0	2	0	0	0	0	0	- 4
	Team						2	1	3	1						
	Totals			19-48	2-16	21-32	13	26	39	28	61	4	25	1	3	200
	IFG % 1st Half: 2-10 FT % 1st Half: 5-9 est Virginia 92 • 11-1	20.0% 55.6%		d half: 16	-23 69.6		ne: ne: :	21-32	6	2.5% 5.6%						4
				Total	3-Ptr		Rei	ooun	ds							
	Player			EG-EGA	EG-EGA	FT-FTA	Off	Def	Tot	PF	трl	А	то	Blk	Sti	Min
11	Player Adrian Nathan		6		FG-FGA			Def 3			TP		TO 1		Stl	
11	Adrian, Nathan		f	3-9	0-3	3-4	5	3	8	1	9	3	1	0	3	32
11 20	Adrian, Nathan Watkins, Brandon		f	3-9 3-6	0-3 0-0	3-4 2-5	5 0	3 5	8 5	1	9	3		0	3 0	Min 32 19
11 20 23	Adrian, Nathan Watkins, Brandon Ahmad, Esa		f	3-9 3-6 5-8	0-3 0-0 0-1	3-4 2-5 2-4	5 0 0	3 5 2	8 5 2	1 3 2	9 8 12	3 0 1	1	0 3 1	3 0 1	32 19 25
11 20 23 02	Adrian, Nathan Watkins, Brandon Ahmad, Esa Carter, Jevon		f f g	3-9 3-6 5-8 3-6	0-3 0-0 0-1 1-3	3-4 2-5 2-4 4-7	5 0 0 2	3 5 2 5	8 5 2 7	1 3 2 3	9 8 12 11	3 0 1 4	1 1 1 1 1	0 3 1 0	3 0 1 4	32 19 25 32
11 20 23 02 04	Adrian, Nathan Watkins, Brandon Ahmad, Esa Carter, Jevon Miles Jr., Daxter		f	3-9 3-6 5-8 3-6 3-5	0-3 0-0 0-1 1-3 1-2	3-4 2-5 2-4 4-7 2-2	5 0 0 2 1	3 5 2 5 0	8 5 2 7 1	1 3 2 3 4	9 8 12 11 9	3 0 1 4 0	1 1 1 1 0	0 3 1 0 0	3 0 1 4 3	32 19 25 32 18
11 20 23 02 04 00	Adrian, Nathan Watkins, Brandon Ahmad, Esa Carter, Jevon Miles Jr., Daxter Myers, Teyvon		f f g	3-9 3-6 5-8 3-6 3-5 4-8	0-3 0-0 0-1 1-3 1-2 0-1	3-4 2-5 2-4 4-7 2-2 5-5	5 0 2 1	3 5 2 5 0 0	8 5 2 7 1	1 3 2 3 4 2	9 8 12 11 9 13	3 0 1 4 0 2	1 1 1 0 0	0 3 1 0 0	3 0 1 4 3 1	32 19 25 32 18 14
11 20 23 02 04 00 03	Adrian, Nathan Watkins, Brandon Ahmad, Esa Carter, Jevon Miles Jr., Daxter Myers, Teyvon Bolden, James		f f g	3-9 3-6 5-8 3-6 3-5 4-8 0-1	0-3 0-0 0-1 1-3 1-2 0-1 0-0	3-4 2-5 2-4 4-7 2-2 5-5 2-2	5 0 2 1 1 0	3 5 2 5 0 0 0	8 5 2 7 1 1	1 3 2 3 4 2 0	9 8 12 11 9 13 2	3 0 1 4 0 2 0	1 1 1 0 0 0	0 3 1 0 0 0	3 0 1 4 3 1	32 19 25 32 18 14 2
11 20 23 02 04 00 03 12	Adrian, Nathan Watkins, Brandon Ahmad, Esa Carter, Jevon Miles Jr., Daxter Myers, Teyvon Bolden, James Phillip, Tarik		f f g	3-9 3-6 5-8 3-6 3-5 4-8 0-1 7-11	0-3 0-0 0-1 1-3 1-2 0-1 0-0 2-4	3-4 2-5 2-4 4-7 2-2 5-5 2-2 0-1	5 0 2 1 1 0 0	3 5 2 5 0 0 0 1	8 5 2 7 1 1 0	1 3 2 3 4 2 0 2	9 8 12 11 9 13 2 16	3 0 1 4 0 2 0 2	1 1 1 0 0 0 2	0 3 1 0 0 0 0 0	3 0 1 4 3 1 1 2	32 19 25 32 18 14 2 19
11 20 23 02 04 00 03 12 13	Adrian, Nathan Watkins, Brandon Ahmad, Esa Carter, Jevon Miles Jr., Daxter Myers, Teyvon Bolden, James Phillip, Tarik Long, James		f f g	3-9 3-6 5-8 3-6 3-5 4-8 0-1 7-11 0-1	0-3 0-0 0-1 1-3 1-2 0-1 0-0 2-4 0-1	3-4 2-5 2-4 4-7 2-2 5-5 2-2 0-1 0-0	5 0 2 1 1 0 0 0	3 5 2 5 0 0 0 1	8 5 2 7 1 1 0 1	1 3 2 3 4 2 0 2 1	9 8 12 11 9 13 2 16 0	3 0 1 4 0 2 0 2 0	1 1 1 0 0 0 2 0	0 3 1 0 0 0 0 0 0 0	3 0 1 4 3 1 1 2 1	32 19 25 32 18 14 2 19 4
11 20 23 02 04 00 03 12 13 14	Adrian, Nathan Watkins, Brandon Ahmad, Esa Carter, Jevon Miles Jr., Daxter Myers, Teyvon Bolden, James Phillip, Tarik Long, James Harler, Chase		f f g	3-9 3-6 5-8 3-6 3-5 4-8 0-1 7-11 0-1 0-0	0-3 0-0 0-1 1-3 1-2 0-1 0-0 2-4 0-1 0-0	3-4 2-5 2-4 4-7 2-2 5-5 2-2 0-1 0-0 0-0	5 0 2 1 1 0 0 0 0	3 5 2 5 0 0 0 1 1 0	8 5 2 7 1 1 0 1 1 0	1 3 2 3 4 2 0 2 1 0	9 8 12 11 9 13 2 16 0 0	3 0 1 4 0 2 0 2 0 0 0 0	1 1 1 0 0 0 2 0 0	0 3 1 0 0 0 0 0 0 0 0 0 0	3 0 1 4 3 1 1 2 1	32 19 25 32 18 14 29 19 4 3
11 20 23 02 04 00 03 12 13 14 15	Adrian, Nathan Watkins, Brandon Ahmad, Esa Carter, Javon Miles Jr., Daxter Myers, Teyvon Bolden, James Phillip, Tarik Long, James Harler, Chase West, Lamont		f f g	3-9 3-6 5-8 3-6 3-5 4-8 0-1 7-11 0-1 0-1 0-0 0-2	0-3 0-0 0-1 1-3 1-2 0-1 0-0 2-4 0-1 0-0 0-2	3-4 2-5 2-4 4-7 2-2 5-5 2-2 0-1 0-0 0-0 0-0 2-2	5 0 2 1 1 0 0 0 0 0 0	3 5 2 5 0 0 0 1 1 0 0	8 5 2 7 1 1 1 0 1 1 0 0	1 3 2 3 4 2 0 2 1 0 1	9 8 12 11 9 13 2 16 0 0 2	3 0 1 4 0 2 0 2 0 0 1	1 1 1 0 0 0 2 0 0 0 0 0	0 3 1 0 0 0 0 0 0 0 0 0 0 0	3 0 1 4 3 1 1 2 1 1 0	32 19 25 32 18 14 29 19 4 3 8
11 20 23 02 04 00 03 12 13 14 15 21	Adrian, Nathan Watkins, Brandon Ahmad, Esa Carter, Jevon Miles Jr., Daxter Myers, Teyvon Bolden, James Phillip, Tarik Long, James Harler, Chase West, Lamont Routt, Logan		f f g	3-9 3-6 5-8 3-6 3-5 4-8 0-1 7-11 0-1 0-1 0-0 0-2 0-0	0-3 0-0 0-1 1-3 1-2 0-1 0-0 2-4 0-1 0-0 2-4 0-1 0-0 0-2 0-0	3-4 2-5 2-4 4-7 2-2 5-5 2-2 0-1 0-0 0-0 2-2 0-0	5 0 2 1 1 0 0 0 0 0 0 0 0	3 5 2 5 0 0 0 1 1 0 0 0 0	8 5 2 7 1 1 0 1 1 0 0 0	1 3 2 3 4 2 0 2 1 0 1 0	9 8 12 11 9 13 2 16 0 0 2 0	3 0 1 4 0 2 0 2 0 0 0 1 0	1 1 1 0 0 0 2 0 0 0 0 0 0 0 0	0 3 1 0 0 0 0 0 0 0 0 0 0 0 0 0	3 0 1 4 3 1 1 2 1 1 0 0	32 19 25 32 18 14 2 19 4 3 8 2
111 20 23 02 04 00 03 12 13 14 15 21 25	Adrian, Nathan Watkins, Brandon Ahmad, Esa Carter, Jevon Miles Jr., Daxter Myers, Teyvon Bolden, James Phillip, Tarik Long, James Harler, Chase West, Lamont Routt, Logan Bender, Maciej		f f g	3-9 3-6 5-8 3-6 3-5 4-8 0-1 7-11 0-1 0-1 0-2 0-0 0-0 0-0	0-3 0-0 0-1 1-3 1-2 0-1 0-0 2-4 0-1 0-0 0-2 0-0 0-0 0-0	3-4 2-5 2-4 4-7 2-2 5-5 2-2 0-1 0-0 0-0 2-2 0-0 1-2	5 0 2 1 1 0 0 0 0 0 0 0 0 0 0	3 5 2 5 0 0 0 1 1 0 0	8 5 2 7 1 1 0 1 1 0 0 0 0	1 3 2 3 4 2 0 2 1 0 2 1 0 1 0 0	9 8 12 11 9 13 2 16 0 0 2 0 1	3 0 1 4 0 2 0 2 0 0 1 0 0 1 0 0	1 1 1 0 0 0 2 0 0 0 0 0 0 0 0 0 0 0	0 3 1 0 0 0 0 0 0 0 0 0 0 0 0 0 0	3 0 1 4 3 1 1 2 1 1 0 0 0	32 19 25 32 18 14 2 19 4 3 8 2 2 3
11 20 23 02 04 00 03 12 13 14 15 21 25 45	Adrian, Nathan Watkins, Brandon Ahmad, Esa Carter, Javon Miles Jr., Daxter Myers, Teyvon Bolden, James Phillip, Tarik Long, James Harler, Chase West, Lamont Routt, Logan Bender, Maciej Macon, Elijah		f f g	3.9 3.6 5.8 3.6 3.5 4.8 0.1 7-11 0.1 0.0 0.0 0.0 0.0 0.0 0.0 1.2	0-3 0-0 0-1 1-3 1-2 0-1 0-0 0-2 -4 0-1 0-0 0-2 0-0 0-0 0-0 0-0	3.4 2.5 2.4 4.7 2.2 5.5 2.2 0.1 0.0 0.0 0.0 0.0 2.2 0.0 1.2 1.2	5 0 2 1 1 0 0 0 0 0 0 0 0 0 0 0 0	3 5 2 5 0 0 0 1 1 0 0 1 4	8 5 2 7 1 1 0 1 1 0 0 0 1 4	1 3 4 2 0 2 1 0 1 0 3	9 8 12 11 9 13 2 16 0 0 2 0 1 3	3 0 1 4 0 2 0 2 0 0 1 0 0 0 0 0 0 0	1 1 1 0 0 0 2 0 0 0 0 0 0 0 0 0 0 0 0 0	0 3 1 0 0 0 0 0 0 0 0 0 0 0 0 0 0 0 0 0	3 0 1 4 3 1 1 2 1 1 0 0 0 0 0	32 19 25 32 18 14 2 19 4 3 8 2 3 11
111 20 23 02 04 00 03 12 13 14 15 21 25	Adrian, Nathan Watkins, Brandon Ahmad, Esa Carter, Javon Miles Jr., Daxter Myers, Teyvon Bolden, James Phillip, Tarik Long, James Phillip, Tarik Long, James West, Lamont Routt, Logan Bender, Maciej Macon, Elijah Konate, Sagaba		f f g	3-9 3-6 5-8 3-6 3-5 4-8 0-1 7-11 0-1 0-1 0-2 0-0 0-0 0-0	0-3 0-0 0-1 1-3 1-2 0-1 0-0 2-4 0-1 0-0 0-2 0-0 0-0 0-0	3-4 2-5 2-4 4-7 2-2 5-5 2-2 0-1 0-0 0-0 2-2 0-0 1-2	5 0 2 1 1 0 0 0 0 0 0 0 0 0 0	3 5 2 5 0 0 0 0 1 1 1 0 0 0 1 4 1	8 5 2 7 1 1 1 0 1 1 0 0 0 0 1 4 2	1 3 2 3 4 2 0 2 1 0 2 1 0 1 0 0	9 8 12 11 9 13 2 16 0 0 2 0 1	3 0 1 4 0 2 0 2 0 0 1 0 0 1 0 0	1 1 1 0 0 0 2 0 0 0 0 0 0 0 0 0 0 0	0 3 1 0 0 0 0 0 0 0 0 0 0 0 0 0 0	3 0 1 4 3 1 1 2 1 1 0 0 0	32 19 25 32 18 14 2 19 4 3 8 2 2 3
11 20 23 02 04 00 03 12 13 14 15 21 25 45	Adrian, Nathan Watkins, Brandon Ahmad, Esa Carter, Jevon Miles Jr., Daxter Myers, Teyvon Bolden, James Philip, Tarik Long, James Harler, Chase West, Lamont Routt, Logan Bender, Maciej Macon, Elijah Konate, Sagaba Team		f f g	3.9 3.6 5.8 3.6 3.5 4.8 0.1 7-11 0.1 0.1 0.2 0.0 0.0 0.0 0.0 1.2 3.3	0.3 0.0 0.1 1.3 1.2 0.1 0.0 2.4 0.1 0.0 0.2 0.0 0.0 0.0 0.0 0.0 0.0 0.0	3-4 2-5 2-4 4-7 2-2 5-5 2-2 0-1 0-0 0-0 2-2 0-0 1-2 1-2 1-2 0-0	5 0 2 1 1 1 0 0 0 0 0 0 0 0 0 0 0 0 1 1	3 5 2 5 0 0 0 0 1 1 0 0 0 1 4 1 0	8 5 2 7 1 1 1 0 1 1 0 0 0 0 1 4 2 1	1 3 4 2 0 2 1 0 1 0 3 2	9 8 12 11 9 13 2 16 0 0 2 0 1 3 6	3 0 1 4 0 2 0 2 0 0 0 1 0 0 0 0 0 0 0 0 0 0	1 1 1 1 0 0 0 0 0 0 0 0 0 0 0 0 0 0 0 0	0 3 1 0 0 0 0 0 0 0 0 0 0 0 0 0 0 0 0 0	3 0 1 4 3 1 1 1 2 1 1 0 0 0 0 0 0 0	32 19 25 32 18 14 2 19 4 3 8 2 3 11
11 20 23 02 04 00 03 12 13 14 15 21 25 45 50	Adrian, Nathan Walkins, Brandon Ahmad, Esa Carter, Javon Miles Jr., Daxter Myers, Teyvon Bolden, James Phillip, Tarik Long, James Harler, Chase West, Lamont Macon, Elipiah Konato, Sagaba Team Totals		f f g g	3-9 3-6 5-8 3-6 5-8 3-5 4-8 0-1 7-11 0-1 0-0 0-2 0-0 0-2 0-0 0-0 1-2 3-3 32-62	0-3 0-0 0-1 1-3 1-2 0-1 0-0 2-4 0-1 0-0 0-2 0-0 0-0 0-0 0-0 0-0 0-0 0-0	3-4 2-5 2-4 4-7 2-2 5-5 2-2 0-1 0-0 0-0 2-2 0-0 1-2 1-2 1-2 0-0 24-36	5 0 2 1 1 0 0 0 0 0 0 0 0 0 0 0 1 1 1	3 5 2 5 0 0 0 0 1 1 1 0 0 0 1 4 1 0 23	8 5 2 7 1 1 1 0 1 1 1 0 0 0 0 1 4 2 1 34	1 3 2 3 4 2 0 2 1 0 1 0 0 3 2 2 4	9 8 12 11 9 13 2 16 0 0 2 0 1 3	3 0 1 4 0 2 0 2 0 0 1 0 0 0 0 0 0 0 0	1 1 1 0 0 0 2 0 0 0 0 0 0 0 0 0 0 0 0 0	0 3 1 0 0 0 0 0 0 0 0 0 0 0 0 0 0 0 0 0	3 0 1 4 3 1 1 1 2 1 1 0 0 0 0 0 0 0 17	32 19 25 32 18 14 29 9 4 3 8 8 20 3 11 8 200
11 20 23 02 04 00 03 12 13 14 15 21 25 45 50	Adrian, Nathan Watkins, Brandon Ahmad, Esa Carler, Jevon Miles Jr., Daxter Myers, Teyvon Bolden, James Phillip, Tarik Long, James Hafler, Chase West, Lamont Routt, Logan Bender, Maciej Macon, Elijah Konate, Sagaba Team Totals	42.4%	f f g g	3-9 3-6 5-8 3-6 3-5 4-8 0-1 7-11 0-1 0-0 0-2 0-0 0-2 0-0 0-2 0-0 0-2 3-3 3-3 3-2-62 d half: 18	0-3 0-0 0-1 1-3 1-2 0-1 0-0 2-4 0-1 0-0 0-2 0-0 0-0 0-0 0-0 0-0 0-0 0-0 0-0	3-4 2-5 2-4 4-7 2-2 5-5 2-2 0-1 0-0 0-0 2-2 0-0 1-2 1-2 0-0 24-36	5 0 2 1 1 1 0 0 0 0 0 0 0 0 0 0 0 0 0 1 1 1 1 1 1 1 1 0 0 0 0 0 2 2 1 1 1 0 0 0 2 2 1 1 1 0 0 0 0	3 5 2 5 0 0 0 1 1 1 0 0 0 1 1 4 1 2 3 2-62	8 5 2 7 1 1 1 0 0 0 1 1 1 0 0 0 1 4 2 1 34 5	1 3 2 3 4 4 2 0 2 1 0 1 0 0 3 2 2 2 4 1.6%	9 8 12 11 9 13 2 16 0 0 2 0 1 3 6	3 0 1 4 0 2 0 2 0 0 0 1 0 0 0 0 0 0 0 0 0 0	1 1 1 1 0 0 0 0 0 0 0 0 0 0 0 0 0 0 0 0	0 3 1 0 0 0 0 0 0 0 0 0 0 0 0 0 0 0 0 0	3 0 1 4 3 1 1 2 1 1 1 2 1 1 1 0 0 0 0 0 0 0 1 7	32 19 25 32 18 14 2 19 4 3 5 8 8 8 2 2 3 11 1 8 8 2 200 Deadb
11 20 23 02 04 00 03 12 13 14 15 21 25 45 50	Adrian Nathan Walkins, Brandon Ahmad, Esa Carter, Jevon Miles Ar, Daxter Myers, Teyvon Bolden, James Harler, Chase Harler, Chase Harler, Chase Harler, Chase Harler, Chase Harler, Korato Bender, Maciej Macon, Eliph Macon, Eliph Macon, Eliph Korata, Sagba Team Team For Harl 14-33 For % tst Hait 14-33	11.1%	f f g g	3-9 3-6 5-8 3-6 3-5 4-8 0-1 0-1 0-0 0-2 0-0 0-0 1-2 3-3 32-62 d half: 18 d half: 3	0-3 0-0 0-1 1-3 1-2 0-1 0-0 0-2 0-0 0-0 0-0 0-0 0-0 0-0 0-0 0-0	3-4 2-5 2-4 4-7 2-2 5-5 2-2 0-1 0-0 0-0 2-2 0-0 1-2 1-2 0-0 1-2 1-2 0-0 24-36	5 0 2 1 1 0 0 0 0 0 0 0 0 0 0 0 0 0 0 0 0	3 5 2 5 0 0 0 1 1 0 0 0 1 1 4 1 2 3 2 32-62 4-17	8 5 2 7 1 1 1 0 1 1 1 0 0 0 1 1 4 2 1 34 5 2	1 3 2 3 4 2 0 2 1 0 1 0 0 3 2 2 24 1.6% 3.5%	9 8 12 11 9 13 2 16 0 0 2 0 1 3 6	3 0 1 4 0 2 0 2 0 0 0 1 0 0 0 0 0 0 0 0 0 0 0	1 1 1 1 0 0 0 0 0 0 0 0 0 0 0 0 0 0 0 0	0 3 1 0 0 0 0 0 0 0 0 0 0 0 0 0 0 0 0 0	3 0 1 4 3 1 1 2 1 1 1 2 1 1 1 0 0 0 0 0 0 0 1 7	32 19 25 32 32 18 14 2 19 4 3 5 8 8 2 2 3 3 11 18 200 200 200 200 200 200 200 200 200 20
11 20 23 02 04 00 03 12 13 14 15 21 25 45 50	Adrian, Nathan Watkins, Brandon Ahmad, Esa Carler, Jevon Miles Jr., Daxter Myers, Teyvon Bolden, James Phillip, Tarik Long, James Hafler, Chase West, Lamont Routt, Logan Bender, Maciej Macon, Elijah Konate, Sagaba Team Totals		f f g g	3-9 3-6 5-8 3-6 3-5 4-8 0-1 7-11 0-1 0-0 0-2 0-0 0-2 0-0 0-2 0-0 0-2 3-3 3-3 3-2-62 d half: 18	0-3 0-0 0-1 1-3 1-2 0-1 0-0 0-2 0-0 0-0 0-0 0-0 0-0 0-0 0-0 0-0	3-4 2-5 2-4 4-7 2-2 5-5 2-2 0-1 0-0 0-0 2-2 0-0 1-2 1-2 0-0 1-2 1-2 0-0 24-36	5 0 2 1 1 1 0 0 0 0 0 0 0 0 0 0 0 0 0 1 1 1 1 1 1 1 1 0 0 0 0 0 2 2 1 1 1 0 0 0 2 2 1 1 1 0 0 0 0	3 5 2 5 0 0 0 1 1 0 0 0 1 1 4 1 2 3 2 32-62 4-17	8 5 2 7 1 1 1 0 1 1 1 0 0 0 1 1 4 2 1 34 5 2	1 3 2 3 4 4 2 0 2 1 0 1 0 0 3 2 2 2 4 1.6%	9 8 12 11 9 13 2 16 0 0 2 0 1 3 6	3 0 1 4 0 2 0 2 0 0 0 1 0 0 0 0 0 0 0 0 0 0 0	1 1 1 1 0 0 0 0 0 0 0 0 0 0 0 0 0 0 0 0	0 3 1 0 0 0 0 0 0 0 0 0 0 0 0 0 0 0 0 0	3 0 1 4 3 1 1 2 1 1 1 2 1 1 1 0 0 0 0 0 0 0 1 7	32 19 25 32 18 14 2 19 4 3 5 8 8 8 2 2 3 11 1 8 8 2 200 Deadb

urray (NKU) fouled out with 7:03 remaining in the game aulkner (NKU) fouled out with 6:02 remaining in the gam

re by periods	1st	2nd	Total
rthern Kentucky	29	32	61
est Virginia	36	56	92

Recap

Score tied - 1 time.

Tarik Phillip came off the bench to score a team-high 16 points to lead 11th-ranked West Virginia to 92-61 victory over Northern Kentucky at the WVU Coliseum.

West Virginia trailed by eight early in the game but was able to flip that around by halftime, leading by seven at the break.

"They did a good job of throwing the ball out of traps," said West Virginia coach Bob Huggins. "They probably did a best job distributing the ball out of traps than anybody's done all year. When you've got two against one you're supposed to really bother that guy but we didn't bother him much."

WVU used a 14-4 run to begin the second half to build its lead to 17, 48-31, at the first media stoppage and then got its margin to 20 points at the 10-minute mark.

Northern Kentucky (9-4) made a mini run to reduce West Virginia's lead to 15, 67-52, but senior Brandon Watkins answered with a pair of free throws to begin another 9-1 spurt to make it a 23-point contest.

Teyvon Myers added 13 off the bench and WVU got 12 from starting forward Esa Ahmad and 11 from starting guard Jevon Carter to improve to 11-1.

West Virginia shot 51.6 percent from the field for the game and forced 25 turnovers.

Northern Kentucky got 12 points from Carson Williams and 10 each from Lavone Holland II and Brennan Gillis.

Center Drew McDonald, the team's leading scorer averaging better than 17 points per game, failed to score.

"A hard-earned win," said Huggins. "They do a good job. They've done a great job going into places and winning. They've got nine wins." An announced crowd of 10,197 watched the game.

Notebook

- The 31-point win was the eighth time the Mountaineers have won . by 27 points or more at the WVU Coliseum so far in 2016-17.
- WVU improved to 3-0 all-time against Northern Kentucky with a 2-0 record in Morgantown.
- West Virginia is now 17-3 against current members of the Horizon League





2016-17 Mountaineer Basketball West Virginia Combined Team Statistics (as of Dec 27, 2016) All games



RECORD:	OVERALL	HOME	AWAY	NEUTRAL
ALL GAMES	11-1	8-0	1-0	2-1
CONFERENCE	0-0	0-0	0-0	0-0
NON-CONFERENCE	11-1	8-0	1-0	2-1

					Total		3-Poi	nt	F-Thro	w		Rebou	inds									
##	Player	gp-gs	min	avg	fg-fga	fg%	3fg-fga	3fg%	ft-fta	ft%	off	def	tot	avg	pf	dq	а	to	blk	stl	pts	avg
23	Ahmad, Esa	12-12	274	22.8	55-106	.519	6-17	.353	39-60	.650	27	31	58	4.8	20	0	20	16	5	15	155	12.9
11	Adrian, Nathan	12-12	311	25.9	44-104	.423	8-36	.222	30-40	.750	40	35	75	6.3	18	0	43	12	1	16	126	10.5
02	Carter, Jevon	12-12	322	26.8	40-89	.449	15-47	.319	23-30	.767	6	35	41	3.4	21	0	53	19	5	39	118	9.8
04	Miles Jr., Daxter	9-6	153	17.0	30-55	.545	15-30	.500	10-18	.556	7	7	14	1.6	18	0	16	6	1	16	85	9.4
00	Myers, Teyvon	12-0	196	16.3	39-80	.488	8-14	.571	24-30	.800	7	12	19	1.6	18	0	14	12	1	11	110	9.2
12	Phillip, Tarik	12-6	247	20.6	40-77	.519	12-29	.414	13-25	.520	6	30	36	3.0	17	0	34	14	0	24	105	8.8
20	Watkins, Brandon	11-1	158	14.4	34-53	.642	0-0	.000	14-28	.500	19	32	51	4.6	16	0	4	6	11	10	82	7.5
15	West, Lamont	12-0	133	11.1	25-58	.431	9-29	.310	22-29	.759	12	15	27	2.3	20	0	10	4	5	6	81	6.8
45	Macon, Elijah	11-10	140	12.7	21-41	.512	0-0	.000	17-29	.586	16	19	35	3.2	17	0	5	7	3	4	59	5.4
50	Konate, Sagaba	12-1	114	9.5	21-42	.500	0-0	.000	11-21	.524	12	19	31	2.6	18	0	4	11	20	6	53	4.4
03	Bolden, James	10-0	95	9.5	15-34	.441	10-25	.400	3-6	.500	5	9	14	1.4	11	0	4	5	1	5	43	4.3
25	Bender, Maciej	10-0	81	8.1	10-22	.455	1-4	.250	9-16	.563	8	11	19	1.9	9	0	4	3	4	1	30	3.0
14	Harler, Chase	10-0	81	8.1	8-25	.320	4-10	.400	3-7	.429	1	5	6	0.6	9	0	7	3	0	6	23	2.3
13	Long, James	10-0	67	6.7	7-18	.389	6-14	.429	2-3	.667	1	2	3	0.3	7	0	3	2	0	8	22	2.2
21	Routt, Logan	9-0	28	3.1	3-4	.750	0-0	.000	4-6	.667	7	4	11	1.2	6	0	1	2	3	0	10	1.1
	Team										21	15	36		2			3				
	Total	12	2400		392-808	.485	94-255	.369	224-348	.644	195	281	476	39.7	227	0	222	125	60	167	1102	91.8
	Opponents	12	2400		239-619	.386	73-241	.303	148-229	.646	144	281	425	35.4	280	10	133	315	42	58	699	58.2

TEAM STATISTICS	WVU	OPP		Date	Opponent		Score	Att.
SCORING	1102	699	-	11/11/16	MOUNT ST. MARY'S	W	87-59	10510
Points per game	91.8	58.2		11/14/16	MISSISSIPPI VALLEY STATE	W	107-66	7807
Scoring margin	+33.6	-		+ 11/20/16	NEW HAMPSHIRE	W	100-41	8842
FIELD GOALS-ATT	392-808	239-619	,	11/24/16	vs Illinois	W	89-57	2451
Field goal pct	.485	.386	,	11/25/16	vs Temple	L	77-81	3713
3 POINT FG-ATT	94-255	73-241		+ 11/28/16	MANHATTAN	W	108-61	8190
3-point FG pct	.369	.303		12/03/16	at Virginia	W	66-57	14623
3-pt FG made per game	7.8	6.1	į	# 12/07/16	vs Western Carolina	W	90-37	8384
FREE THROWS-ATT	224-348	148-229		12/10/16	VMI	W	90-55	9023
Free throw pct	.644	.646		12/17/16	UMKC	W	112-67	8800
F-Throws made per game	18.7	12.3		12/20/16	RADFORD	W	84-57	8311
REBOUNDS	476	425		12/23/16	NORTHERN KENTUCKY	W	92-61	10197
Rebounds per game	39.7	35.4						
Rebounding margin	+4.3	-		+ NIT Season	Tip-Off, Morgantown, W.Va.			
ASSISTS	222	133			Tip-Off, Brooklyn, N.Y.			
Assists per game	18.5	11.1	i	# Charleston, V	N.Va.			
TURNOVERS	125	315	2	* = Conference	e game			
Turnovers per game	10.4	26.3			-			
Turnover margin	+15.8	-						
Assist/turnover ratio	1.8	0.4						
STEALS	167	58						
Steals per game	13.9	4.8						
BLOCKS	60	42						
Blocks per game	5.0	3.5						
ATTENDANCE	71680	29171						
Home games-Avg/Game	8-8960	1-14623						
Neutral site-Avg/Game	-	3-4849						
Score by Periods 1st	2nd Totals							

Score by Periods	1st	2nd	lotals
West Virginia	539	563	1102
Opponents	310	389	699



2016-17 Mountaineer Basketball West Virginia Team Game-by-Game (as of Dec 27, 2016) All games



TEAM STATISTICS

			[Total		3-Point	ers	Free thre	ows		Rebou	nds								
Opponent	Date	Score		fg-fga	pct	3fg-fga	pct	ft-fta	pct	off	def	tot	avg	pf	а	t/o	blk	stl	pts	avg
MOUNT ST. MARY'S	11/11/16	87-59	W	32-67	.478	6-18	.333	17-29	.586	19	26	45	45.0	21	12	13	7	6	87	87.0
MISSISSIPPI VALLEY STA	11/14/16	107-66	W	41-83	.494	9-25	.360	16-22	.727	18	31	49	47.0	23	29	10	6	16	107	97.0
NEW HAMPSHIRE	11/20/16	100-41	W	37-68	.544	15-32	.469	11-20	.550	10	26	36	43.3	16	24	11	4	19	100	98.0
vs Illinois	11/24/16	89-57	W	33-72	.458	6-19	.316	17-30	.567	19	25	44	43.5	19	15	6	3	15	89	95.8
vs Temple	11/25/16	77-81	L	29-67	.433	8-20	.400	11-18	.611	20	18	38	42.4	23	14	16	1	8	77	92.0
MANHATTAN	11/28/16	108-61	W	35-74	.473	8-18	.444	30-43	.698	19	21	40	42.0	17	24	11	5	18	108	94.7
at Virginia	12/03/16	66-57	W	23-51	.451	4-15	.267	16-19	.842	8	20	28	40.0	16	13	8	1	10	66	90.6
vs Western Carolina	12/07/16	90-37	W	30-61	.492	8-26	.308	22-31	.710	13	23	36	39.5	13	24	13	8	21	90	90.5
VMI	12/10/16	90-55	W	27-61	.443	10-19	.526	26-42	.619	23	26	49	40.6	20	19	12	6	10	90	90.4
UMKC	12/17/16	112-67	W	41-77	.532	11-32	.344	19-27	.704	18	22	40	40.5	17	21	7	5	16	112	92.6
RADFORD	12/20/16	84-57	W	32-65	.492	5-14	.357	15-31	.484	17	20	37	40.2	18	14	10	6	11	84	91.8
NORTHERN KENTUCKY	12/23/16	92-61	W	32-62	.516	4-17	.235	24-36	.667	11	23	34	39.7	24	13	8	8	17	92	91.8
West Virginia		1102		392-808	.485	94-255	.369	224-348	.644	195	281	476	39.7	227	222	125	60	167	1102	91.8
Opponents		699		239-619	.386	73-241	.303	148-229	.646	144	281	425	35.4	280	133	315	42	58	699	58.2

Games played: 12 Points/game: 91.8 FG Pct: 48.5 3FG Pct: 36.9 FT Pct: 64.4

Rebounds/game: 39.7 Assists/game: 18.5 Turnovers/game: 10.4 Assist/turnover ratio: 1.8 Steals/game: 13.9 Blocks/game: 5.0



2016-17 Mountaineer Basketball West Virginia Opponent Game-by-Game (as of Dec 27, 2016) All games



OPPONENT STATISTICS

			[Total		3-Point	ers	Free thre	ows		Rebou	nds								
Opponent	Date	Score		fg-fga	pct	3fg-fga	pct	ft-fta	pct	off	def	tot	avg	pf	а	t/o	blk	stl	pts	avg
MOUNT ST. MARY'S	11/11/16	87-59	W	19-54	.352	7-24	.292	14-20	.700	11	21	32	32.0	25	10	21	5	6	59	59.0
MISSISSIPPI VALLEY STA	11/14/16	107-66	W	22-54	.407	5-13	.385	17-27	.630	9	27	36	34.0	18	13	26	4	5	66	62.5
NEW HAMPSHIRE	11/20/16	100-41	W	14-46	.304	4-21	.190	9-12	.750	8	28	36	34.7	18	8	34	2	4	41	55.3
vs Illinois	11/24/16	89-57	W	22-56	.393	4-17	.235	9-17	.529	16	24	40	36.0	24	10	24	1	2	57	55.8
vs Temple	11/25/16	77-81	L	25-52	.481	10-19	.526	21-24	.875	10	23	33	35.4	16	16	19	10	7	81	60.8
MANHATTAN	11/28/16	108-61	W	22-57	.386	6-22	.273	11-19	.579	18	23	41	36.3	30	10	40	6	5	61	60.8
at Virginia	12/03/16	66-57	W	22-48	.458	6-19	.316	7-13	.538	7	21	28	35.1	17	13	14	3	4	57	60.3
vs Western Carolina	12/07/16	90-37	W	13-50	.260	4-18	.222	7-10	.700	14	22	36	35.2	25	10	34	2	5	37	57.4
VMI	12/10/16	90-55	W	19-54	.352	8-25	.320	9-16	.563	13	16	29	34.6	32	14	22	6	6	55	57.1
UMKC	12/17/16	112-67	W	25-54	.463	9-28	.321	8-14	.571	10	25	35	34.6	24	15	27	1	5	67	58.1
RADFORD	12/20/16	84-57	W	17-46	.370	8-19	.421	15-25	.600	15	25	40	35.1	23	10	29	1	6	57	58.0
NORTHERN KENTUCKY	12/23/16	92-61	W	19-48	.396	2-16	.125	21-32	.656	13	26	39	35.4	28	4	25	1	3	61	58.2
Opponents		699		239-619	.386	73-241	.303	148-229	.646	144	281	425	35.4	280	133	315	42	58	699	58.2
West Virginia		1102		392-808	.485	94-255	.369	224-348	.644	195	281	476	39.7	227	222	125	60	167	1102	91.8

Games played: 12 Points/game: 58.2 FG Pct: 38.6 3FG Pct: 30.3 FT Pct: 64.6

Rebounds/game: 35.4 Assists/game: 11.1 Turnovers/game: 26.3 Assist/turnover ratio: 0.4 Steals/game: 4.8 Blocks/game: 3.5



2016-17 Mountaineer Basketball West Virginia Points-Rebounds-Assists (as of Dec 27, 2016) All games



				00	02	03	04	11	12	13
Opponent	Date	Score		MYERS, TEYV	CARTER, JEV	BOLDEN, JAM	MILES JR.,	ADRIAN,NAT	PHILLIP,TA	LONG, JAMES
MOUNT ST. MARY'S	11/11/16	87-59	W	8-1-1	10-2-2	6-2-0	DNP	13-3-3	9-3-2	0-0-0
MISSISSIPPI VALLEY STAT	11/14/16	107-66	W	12-4-1	10-1-8	5-3-1	DNP	15-14-6	9-5-3	0-0-0
NEW HAMPSHIRE	11/20/16	100-41	W	11-3-2	12-3-3	6-0-2	DNP	12-7-4	10-5-4	6-0-2
vs Illinois	11/24/16	89-57	W	8-2-1	10-6-5	3-1-0	8-0-2	13-8-3	7-2-0	0-0-0
vs Temple	11/25/16	77-81	L	15-1-0	6-4-2	DNP	3-2-3	13-7-4	13-3-1	DNP
MANHATTAN	11/28/16	108-61	W	6-3-2	6-4-4	5-4-0	11-3-2	15-7-5	3-2-2	10-0-1
at Virginia	12/03/16	66-57	W	6-0-2	11-2-5	DNP	7-1-0	10-5-4	7-2-2	DNP
vs Western Carolina	12/07/16	90-37	W	10-1-1	13-1-2	5-0-1	7-2-3	2-1-4	8-3-5	0-0-0
VMI	12/10/16	90-55	W	9-0-1	4-4-7	9-2-0	20-2-3	2-6-3	5-3-3	0-1-0
UMKC	12/17/16	112-67	W	10-2-1	10-3-6	2-0-0	12-1-3	13-3-2	5-3-5	6-0-0
RADFORD	12/20/16	84-57	W	2-1-0	15-4-5	0-2-0	8-2-0	9-6-2	13-4-5	0-1-0
NORTHERN KENTUCKY	12/23/16	92-61	W	13-1-2	11-7-4	2-0-0	9-1-0	9-8-3	16-1-2	0-1-0

				14	15	20	21	23	25	45
Opponent	Date	Score		HARLER,CHA	WEST,LAMON	WATKINS, BR	ROUTT,LOGA	AHMAD,ESA	BENDER,MAC	MACON, ELIJ
MOUNT ST. MARY'S	11/11/16	87-59	W	1-2-0	7-8-0	9-8-1	DNP	8-3-2	0-1-0	5-3-1
MISSISSIPPI VALLEY STAT	11/14/16	107-66	W	3-0-1	12-1-2	8-7-0	0-0-0	10-5-3	9-1-1	6-1-1
NEW HAMPSHIRE	11/20/16	100-41	W	9-1-2	13-2-3	DNP	2-2-0	14-8-2	3-1-0	DNP
vs Illinois	11/24/16	89-57	W	0-1-0	7-2-1	6-2-1	0-0-0	9-5-2	4-4-0	9-6-0
vs Temple	11/25/16	77-81	L	DNP	0-1-0	4-3-0	DNP	19-6-3	DNP	4-3-1
MANHATTAN	11/28/16	108-61	W	3-1-2	6-1-0	7-3-1	3-3-0	19-0-2	4-1-2	3-0-1
at Virginia	12/03/16	66-57	W	DNP	8-2-0	6-3-0	DNP	9-7-0	DNP	2-1-0
vs Western Carolina	12/07/16	90-37	W	1-1-0	7-3-2	4-3-1	0-2-1	14-8-3	5-1-1	9-3-0
VMI	12/10/16	90-55	W	0-0-0	7-1-0	11-10-0	0-0-0	12-7-1	1-1-0	8-6-1
UMKC	12/17/16	112-67	W	4-0-2	10-5-0	12-2-0	4-3-0	12-3-0	0-4-0	8-7-0
RADFORD	12/20/16	84-57	W	2-0-0	2-1-1	7-5-0	1-1-0	17-4-1	3-4-0	2-1-0
NORTHERN KENTUCKY	12/23/16	92-61	W	0-0-0	2-0-1	8-5-0	0-0-0	12-2-1	1-1-0	3-4-0

				50
Opponent	Date	Score		KONATE,SAG
MOUNT ST. MARY'S	11/11/16	87-59	W	11-6-0
MISSISSIPPI VALLEY STAT	11/14/16	107-66	W	8-5-2
NEW HAMPSHIRE	11/20/16	100-41	W	2-2-0
vs Illinois	11/24/16	89-57	W	5-4-0
vs Temple	11/25/16	77-81	L	0-0-0
MANHATTAN	11/28/16	108-61	W	7-4-0
at Virginia	12/03/16	66-57	W	0-1-0
vs Western Carolina	12/07/16	90-37	W	5-4-0
VMI	12/10/16	90-55	W	2-2-0
UMKC	12/17/16	112-67	W	4-1-2
RADFORD	12/20/16	84-57	W	3-0-0
NORTHERN KENTUCKY	12/23/16	92-61	W	6-2-0