

BASKETBALL

WVU ATHLETIC COMMUNICATIONS PO Box 877 | Morgantown, WV 26507-0877 304.293.2821

WVUSPORTS.com

2016-17 Schedule/Results

Date	Opponent	Television	Time/Results
NII	Mount St. Mary's	ROOT SPORTS	W/87-59
N14	Mississippi Valley State	ROOT SPORTS	W/107-66
N20	New Hampshire &	ROOT SPORTS	W/100-4
N24	vs. Illinois ^	ESPNU	W/89-57
N25	vs. Temple ^	ESPN2	L/77-8
N28	Manhattan &	ROOT SPORTS	W/108-61
D3	at Virginia	ESPNU	W/66-57
D7	vs. Western Carolina #	ROOT SPORTS	W/90-37
D10	VMI	ROOT SPORTS	W/90-55
D17	UMKC	ROOT SPORTS	W/112-67
D20	Radford	Nextar	W/84-57
D23	Northern Kentucky	ROOT SPORTS	W/92-61
D30	at Oklahoma State *	ESPN2	W/92-75
J3	at Texas Tech *	ESPNEWS	L/76-77 OT
J7	TCU *	ESPNU	W/82-70
J10	Baylor *	ESPN2	W/89-68
J14	at Texas *	ESPN2	W/74-72
J18	Oklahoma *	ESPN2	L/87-89 OT
J21	at Kansas State *	ESPN2	L/75-79
J24	Kansas *	ESPN	W/85-69
J28	Texas A&M \$	ESPN	W/81-77
J31	at Iowa State *	ESPN2	W/85-72
F4	Oklahoma State *	ESPNU	L/75-82
F8	at Oklahoma *	ESPN2	9:00 p.m
F11	Kansas State *	ESPN	Noon
F13	at Kansas *	ESPN	9:00 p.m
F18	Texas Tech *	ESPN2	2:00 p.m
F20	Texas *	ESPN	9:00 p.m
F25	at TCU *	ESPN or ESPN2	2:00 p.m
F27	at Baylor *	ESPNU	7:00 p.m
M3	lowa State *	ESPN2	7:00 p.m
M8-11	Phillips 66 Big 12 Champ.	ESPN/ESPN2/ESPNU	TBA

& NIT Season Tip Off, Morgantown, W.Va. NIT Season Tip Off, Barclays Center, Brooklyn, N.Y.

- # Charleston W Va
- s SEC/Big Challenge
- Big 12 Conference game
- All Times Fastern

WVU Athletic Communications

Asst. Athletic Director/	CommunicationsBryan Messerly
Email	bryan.messerly@mail.wvu.edu
Phone	
Twitter	@wvusidmess/@wvuhoops
Web	WVUsports.com



big12sports.com

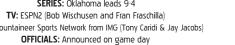
Oklahoma Sooners (8-14, 2-8)

•

.

Game 24 - Oklahoma

DATE: Wednesday, February 8, 2017 LOCATION: Lloyd Noble Center (12,000) in Norman, Oklahoma TIPOFF: 9:00 p.m. ET SERIES: Oklahoma leads 9-4 TV: ESPN2 (Bob Wischusen and Fran Fraschilla) RADIO: Mountaineer Sports Network from IMG (Tony Caridi & Jay Jacobs)





Mountaineers (18-5, 6-4)

No. 13 West Virginia Looks For First Win Against OU In Norman

- Bob Huggins became the 10th NCAA Division I head coach to win 800 games on Dec. 17 against UMKC. •
- ٠ Bob Huggins is in ninth place all-time on the NCAA Division I winningest coaches list. His record now stands at 809-326 in his 35th season as a head coach. Huggins trails Rollie Massimino by three wins and Jim Phelan by 21 wins.
 - Huggins is the third-winningest active Division I coach behind Mike Krzyzewski and Jim Boeheim.
- . West Virginia is 151-36 in its last 187 games against unranked teams, including 79 of its last 90 at the WVU Coliseum.
 - Last season, WVU won 13 Big 12 games and 11 two years ago. WVU is 30-16 in the Big 12 in the last two-plus seasons.
- West Virginia is 99-73 under Bob Huggins in conference regular season games.
- Bob Huggins is 55-43 in Big 12 Conference games. He is 45-37 at WVU, and was 10-6 at Kansas State in 2006-07.
- Bob Huggins has wins over 37 ranked teams at WVU, including 14 wins over Top 10 teams and three over No. 1. .
- WVU became the first team since Indiana in 2011-12 to beat No. 1 and No. 2 in the same season.
- WVU is the fourth team in AP history to beat an AP No. 1 and AP No. 2 by least 15 points each in a single season.
- WVU's 21-point win over No. 1 Baylor was the eighth-largest margin victory ever against a No. 1-ranked AP team.
- WVU is 6-1 in its last seven games vs. AP Top 25 teams, with two wins over No. 1, one vs. No. 2 and two wins over No. 6.
- Bob Huggins has posted 41 conference road victories in 10 seasons at WVU, including wins at Iowa State, Oklahoma State and Texas this season, six Big 12 road wins last season and four Big 12 road wins two years ago.
- Bob Huggins has won 104 out of his 219 games at WVU away from home.
- WVU leads the country in turnover margin (10.6), turnovers forced (22.3) and steals (11.3). WVU ranks second in scoring margin (20.6), fourth in offensive rebounds (15.0), fifth in assists (17.8) and eighth in scoring offense (87.1).
- Jevon Carter leads the Big 12 in steals (seventh nationally), while Nathan Adrian ranks third in offensive rebounds. .
- ٠ WVU's plus/minus leaders are Tarik Phillip (+334), Jevon Carter (+319) and Nathan Adrian (+311).
- WVU is averaging 43.1 deflections per game, while averaging 34.1 deflections in Big 12 Conference games. •
- The Mountaineers forced a school record 40 turnovers against Manhattan on Nov. 28.
- All but six Mountaineer opponents have had at least 18 miscues this year, including three with more than 30. WVU • has had 15 or more steals eight times in 2016-17.
- Baylor's 29 turnovers were the most forced by WVU in a league game in 24 years (30 vs. St. Bonaventure in 1992).
- The Mountaineers are forcing their opponents to turn it over on 29.6 percent of their possessions, tops in the country.
- WVU is holding its opponents to 0.88 points per possession, ranking sixth in the country.
- WVU has nearly forced more turnovers (512) than its opponents have made field goals (523).
- WVU has attempted 267 more shots than its opponents this season -- 1,485 to 1,218.
- WVU's bench has scored 30 or more in 37 of the last 50 games. This year's team is averaging 37.5 points from the bench.
- WVU has shot 43 percent or higher in every game this season, including four games of 50 percent or higher.
- WVU finished in second place in the Big 12 Conference regular season and postseason tournament last season.
- The Mountaineers have been ranked 74 weeks in the AP poll under Bob Huggins, including 29 weeks in the AP Top 10. Huggins has had WVU ranked more weeks than any other coach in school history.
- Dating back to last year, WVU has been ranked for 30 consecutive weeks in the AP poll and 47 of the last 50 weeks in the AP rankings. WVU has been ranked 50 consecutive weeks in the USA Today Coaches poll.
- The Mountaineers have won 54 of their last 55 games when holding opponents to 69 points or less.
- ٠ WVU is 175-30 under Huggins when holding opponents to 69 points or less. WVU has won 64 of its last 66 and 120 of its last 131 games when holding opponents under 69 points.
- West Virginia has made at least one 3-point field goal in 581 consecutive games. •
- West Virginia has allowed its opponent to shoot 50 percent or better only 57 times under Bob Huggins (334 games).
- West Virginia is 59-3 under Bob Huggins when shooting 50 percent or better from the field.
- . West Virginia is 172-30 under Bob Huggins when leading at halftime.
- West Virginia is 179-18 under Bob Huggins when leading by 10 or more points in a game. . .
 - West Virginia is 151-10 under Bob Huggins when posting a higher shooting percentage than its opponent.
- The Mountaineers are 163-31 under Bob Huggins when scoring 70 or more points in a game. •
 - West Virginia is 160-39 under Bob Huggins when outrebounding its opponent.
 - WVU is 18-17 all-time on Feb. 8 and 514-396 all-time in the month of February. .

Bob Huggins

- Huggins is WVU's 21st head basketball coach. .
- Huggins is a Morgantown native and a 1977 graduate of • West Virginia University.
- Huggins has won 809 games in 35 seasons as a head . coach.
- Huggins ranks third in total victories among active . Division I head coaches.
- Huggins ranks ninth among the NCAA's all time winningest coaches.
- Huggins' teams have participated in postseason play in 30 of 34 seasons, including 22 NCAA Tournaments.
- His squads have won 20 or more games in all but seven of his 34 campaigns, including 30 or more twice.
- Huggins averages 23.3 victories a season. .
- Huggins has made two NCAA Final Fours and four NCAA Elite Eight appearances.
- Huggins has been named national coach of the year six times
- Huggins' teams have finished in the Top 10 final rankings . nine times.
- Huggins has coached 12 All-Americans and 64 allconference selections.
- Huggins has coached 18 NBA draft picks, including six first . round selections and four lottery picks.
- Huggins has won 13 conference regular season titles.
- Huggins has won 10 conference tournament titles.
- Huggins has led West Virginia to seven NCAA Tournament appearances.

Year-Bv-Year

	ioui D	<i>ioui</i>	
Year	School	Position	Record
1977-78	West Virginia	Grad. Assistant	12-16
1978-79	Ohio State (NIT)	Assistant Coach	19-12
1979-80	Ohio State (NCAA)	Assistant Coach	21-8
1980-81	Walsh College	Head Coach	14-16
1981-82	Walsh College (NAIA)	Head Coach	23-9
1982-83	Walsh College (NAIA)	Head Coach	34-1
1983-84	UCF	Assistant Coach	15-13
1984-85	Akron	Head Coach	12-14
1985-86	Akron (NCAA)	Head Coach	22-8
1986-87	Akron (NIT)	Head Coach	21-9
1987-88	Akron	Head Coach	21-7
1988-89	Akron (NIT)	Head Coach	21-8
1989-90	Cincinnati (NIT)	Head Coach	20-14
1990-91	Cincinnati (NIT)	Head Coach	18-12
1991-92	Cincinnati (NCAA)	Head Coach	29-5
1992-93	Cincinnati (NCAA)	Head Coach	27-5
1993-94	Cincinnati (NCAA)	Head Coach	22-10
1994-95	Cincinnati (NCAA)	Head Coach	23-11
1995-96	Cincinnati (NCAA)	Head Coach	28-5
1996-97	Cincinnati (NCAA)	Head Coach	26-8
1997-98	Cincinnati (NCAA)	Head Coach	27-6
1998-99	Cincinnati (NCAA)	Head Coach	27-6
1999-00	Cincinnati (NCAA)	Head Coach	29-4
2000-01	Cincinnati (NCAA)	Head Coach	25-10
2001-02	Cincinnati (NCAA)	Head Coach	31-4
2002-03	Cincinnati (NCAA)	Head Coach	17-12
2003-04	Cincinnati (NCAA)	Head Coach	25-7
2004-05	Cincinnati (NCAA)	Head Coach	25-8
2006-07	Kansas State (NIT)	Head Coach	23-12
2007-08	West Virginia (NCAA)	Head Coach	26-11
2008-09	West Virginia (NCAA)	Head Coach	23-12
2009-10	West Virginia (NCAA)	Head Coach	31-7
2010-11	West Virginia (NCAA)	Head Coach	21-12
2011-12	West Virginia (NCAA)	Head Coach	19-14
2012-13	West Virginia	Head Coach	13-19
2013-14	West Virginia (NIT)	Head Coach	17-16
2014-15	West Virginia (NCAA)	Head Coach	25-10
2015-16	West Virginia (NCAA)	Head Coach	26-9
2016-17	West Virginia	Head Coach	18-5
Overall	35th Season		809-326

Bv The Numbers

2 - Appearances in the NCAA Final Four (1992, 2010)

3 - Times earning the Ray Meyer Award as the Conference USA Coach of the Year (1997-98, 1998-99, 1999-00); also named the Conference USA Coach of the Decade

4 - Appearances in the NCAA Elite Eight (1992, 1993, 1996, 2010)

5 - Conference Players of the Year (Danny Fortson - 1996 and 1997; Kenyon Martin - 2000; Steve Logan 2001 and 2002)

6 - Times named National Coach of the Year (1991-92 - Hoop Scoop, 1992-93 - Playboy, 1997-98 - Basketball Times, 1999-2000 - The Sporting News, 2001-02 - ESPN.com, 2014-15 - Jim Phelan Award)

7 - Number of NCAA appearances at West Virginia (2008, 2009, 2010, 2011, 2012, 2015, 2016)

9 - Top-10 final poll rankings

10 - Conference tournament titles

12 - Number of All-Americans in coaching tenure (Bobby Brannan - 1998, Da'Sean Butler - 2010, Danny Fortson 1995-1997, DerMarr Johnson - 2000, Kevin Jones - 2012, Steve Logan - 2001-2002, Kenyon Martin - 1999-2000, Pete Mickeal - 2000, Ruben Patterson - 1998, Juwan Staten - 2015, Nick Van Exel - 1993, Dontonio Wingfield · 1994)

13 - Conference regular season titles

14 - Consecutive NCAA Tournament appearances at Cincinnati (1992-2005

18 - NBA Draft picks, including six first round selections and four lottery picks (Marcel Boyce - 1987; Corie Blount and Nick Van Exel - 1993; Dontonio Wingfield - 1994; Danny Fortson - 1997; Ruben Patterson - 1998; Melyin Levett - 1999; Kenyon Martin, DerMarr Johnson and Pete Mickeal - 2000; Kenny Satterfield - 2001; Steve Logan - 2002; Jason Maxiell - 2005; James White - 2006; Joe Alexander - 2008; Bill Walker - 2008; Da Sean Butler and Devin Ebanks - 2010)

22 - NCAA Tournament appearances

27 - Number of 20-win seasons in his 34 years as a head coach, including 16 seasons of 25 wins or more

30 - Postseason appearances; 22 NCAA appearances, six NIT appearances (two at Akron; two at Cincinnati; one at Kansas State; one at West Virginia) and two NAIA

64 - All-Conference selections in Division I (43 at Cincinnati; three at Akron; two at Kansas State; 16 at West Virginia)

	EST ALL-TIME DIVISION I	
	Coach	Wins
1.	Mike Krzyzewski	1,062
2.	Bob Knight	902
3.	Jim Boeheim	899
4.	Dean Smith	879
5.	Adolph Rupp	876
6.	Jim Calhoun	873
7.	Jim Phelan	830
	Rollie Massimino	812
	Bob Huggins	809
10.	Eddie Sutton	806
11.		803
12.		786
	Lute Olson	780
	Lou Henson	779
	Rick Pitino	765
	Ed Diddle	759
	Henry Iba	755
	Bo Ryan	747
19.	Phog Allen	746
20.	John Chaney	741

Milestone Wins

1 - at Oberlin (11/22/80)
50 - vs. Mercyhurst (1/6/83) 100 - vs. Tennessee Tech (2/10/86)
150 - vs. Stephen F. Austin (12/3/88)
200 - vs. Xavier (1/30/91)
250 - vs. DePaul (1/30/93)
300 - at Dayton (Ì/26/95)
350 - vs. DePaul (2/1/97)
400 - vs. UNC Wilmington (12/30/98)
450 - vs. Youngstown State (12/20/00)
500 - vs. Boston University (3/15/02)
550 - vs. Jackson State (12/20/04)
600 - at Canisius (12/22/07)
650 - vs. Marquette (12/29/09)
700 - vs. Missouri State (12/22/11)
750 - vs. NC State (12/20/14) 800 - vs. UMKC (12/17/16)
000 VS. UIVINC (IZ/11/10)

D	1 50	hool	
D	1 36	ΙΟΟΙ	

School	Tenure	Won	Lost	Pct.	
Walsh	3 years	71	26	.732	
Akron	5 years	97	46	.678	
Cincinnati	16 years	399	127	.759	
Kansas State	1 year	23	12	.657	
West Virginia	10 years	219	115	.658	

Coaching Honors

2014-15 Season Big 12 Coach of the Year National Coach of the Year (Jim Phelan Award) West Virginia State Sportswriters Coach of the Year NABC District 8 Coach of the Year 2009-10 Season West Virginia State Sportswriters Coach of the Year Big East Tournament Champions 2008-09 Season West Virginia State Sportswriters Coach of the Year 2007-08 Season West Virginia State Sportswriters Coach of the Year 2006-07 Season USBWA District VI Coach of the Year Big 12 Coach of the Year by the Kansas City Star 2004-05 Season Conference USA Coach of the Decade 2003-04 Season Conference USA Regular Season Champions Conference USA Tournament Champions 2001-02 Season Conference USA Regular Season Champions Conference USA Tournament Champions National Coach of the Year (ESPN.com) 2000-01 Season Conference USA Regular Season Champions 1999-00 Season Conference USA Regular Season Champions Conference USA Coach of the Year Ohio College Coach of the Year National Coach of the Year (The Sporting News) 1998-99 Season Conference USA Regular Season Champions Conference USA Coach of the Year 1997-98 Season Conference USA Regular Season Champions Conference USA Tournament Champions Conference USA Coach of the Year National Coach of the Year (Basketball Times) 1996-97 Season Conference USA Regular Season Champions 1995-96 Season Conference USA Regular Season Champions Conference USA Tournament Champions Mideast Coach of the Year (Basketball Times) Ohio College Coach of the Year 1994-95 Season Great Midwest Tournament Champions 1993-94 Season Great Midwest Tournament Champions 1992-93 Season Great Midwest Conference Season Champions Great Midwest Tournament Champions Great Midwest Conference Coach of the Year National Coach of the Year (Playboy) 1991-92 Season Great Midwest Conference Season Champions Great Midwest Tournament Champions Great Midwest Conference Coach of the Year District 4 Coach of the Year (USBWA) Ohio College Coach of the Year Midwest Coach of the Year (Basketball Times) National Co-Coach of the Year (Hoop Scoop) 1989-90 Season Metro Conference Coach of the Year 1985-86 Season Ohio Valley Conference Champions Ohio Valley Coach of the Year 1984-85 Season Ohio Valley Coach of the Year 1982-83 Season Mid-Ohio Conference Champions NAIA District Champions Mid-Ohio Conference Coach of the Year NAIA District 22, NAIA Area 6 Coach of the Year 1981-82 Season

Mid-Ohio Conference Champions Mid-Ohio Conference Coach of the Year

NAIA District 22 Coach of the Year



91-59

65-56

79-69 102-77

69-56

80-54 81-60

90-53

81-52 74-65

90-52

95-43 77-54

63-62

70-68

83-69

112-67

Ranks third in Big 12 in offensive rebounds

Scored 13 points against Oklahoma

Career-high 27 points in win over No. 2 Kansas

Ranks seventh nationally in steals per game Has 40 assists to 16 turnovers this season

Notes

Probable Mountaineer Starters

No.	Name	Pos.	Ht.	Wt.	CI.	Statistics
11	Nathan Adrian	F	6-9	235	Sr.	10.9 ppg, 6.4 rpg
23	Esa Ahmad	F	6-8	225	So.	11.7 rpg, 4.3 rpg
45	Elijah Macon	F	6-9	240	Jr.	4.6 ppg, 3.0 rpg
2	Jevon Carter	G	6-2	200	Jr.	11.7 ppg, 4.3 rpg
4	Daxter Miles Jr.	G	6-3	200	Jr.	9.9 ppg, 2. rpg

Mountaineers Off The Bench

No.	Name	Pos.	Ht.	Wt.	CI.	Statistics
12	Tarik Phillip	G	6-3	195	Sr.	9.6 ppg, 2.8 rpg
0	Teyvon Myers	G	6-2	185	Sr.	7.2 ppg, 1.2 rpg
20	Brandon Watkins	F	6-9	225	Sr.	6.2 ppg, 3.6 rpg
15	Lamont West	F	6-8	215	r-Fr.	6.2 ppg, 1.8 rpg
50	Sagaba Konate	F	6-8	250	Fr.	4.7 ppg, 2.8 rpg
3	James Bolden	G	6-0	160	r-Fr.	3.8 ppg, 1.0 rpg
25	Maciej Bender	F	6-10	240	Fr.	2.3 ppg, 1.3 rpg
13	James Long	G	5-11	180	Sr.	2.0 ppg, 0.3 rpg
14	Chase Harler	G	6-3	200	Fr.	1.9 ppg, 0.5 rpg
21	Logan Routt	F	6-11	250	r-Fr.	1.0 ppg, 1.1 rpg

Notes Leads WVU with a +/- of +334 this season Career-high 16 points at Texas Shooting 62.8 percent from the field Career-high 21 points vs. Oklahoma State Season-high 13 points against TCU Scored eight points in five minutes at lowa State Played for Poland in U20 European Champ. Career best 10 points against Manhattan Two-time W.Va. State Player of the Year Had four points against UMKC

Probable Oklahoma Starters

No.	Name	Pos.	Ht.	Wt.	CI.	Statistics
11	Kristian Doolittle	F	6-7	236	Fr.	8.7 ppg, 6.4 rpg
12	Khadeem Lattin	F	6-9	212	Jr.	8.2 ppg, 5.5 rpg
1	Rashard Odomes	G	6-6	212	So.	10.1 ppg, 3.9 rpg
10	Jordan Woodard	G	6-0	187	Sr.	15.4 ppg, 4.8 rpg
20	Kameron McGustv	G	6-5	191	Fr.	10.3 ppg, 1.9 rpg

Scouting Oklahoma

- Oklahoma is 8-14 overall and 2-8 in the Big 12 following a 77-69 loss at Texas Tech on Saturday.
- The Sooners have lost five in a row after winning at West Virginia in overtime on Jan. 18.
- Oklahoma is 5-7 at home this season, including a 1-4 mark in Big 12 home games.
- Lon Kruger, a 1975 graduate of K-State, is 119-71 in his sixth year at OU. He is 598-375 in 31 years overall.

Series Record Against Oklahoma

- Oklahoma hods a 9-4 series advantage against the Mountaineers.
- The Sooners won both regular season meetings last year. WVU defeated Oklahoma in the Big 12 Championship semifinals last season.
- The Sooners have won four of the last five meetings in the series, including an 89-87 overtime win at WVU on Jan. 18.
- West Virginia is 0-4 against Oklahoma in Norman.
- The first meeting took place on March 22, 2005, a 92-68 WVU win over the No. 7-ranked Sooners in Oklahoma City in the All-College Classic.
- Bob Huggins is 6-10 all-time against the Sooners: 2-1 at Akron, 1-0 at Kansas State and 3-9 at West Virginia.

WVU Basketball Tradition

- This is the 108th season and 114th year overall for West Virginia basketball, which began in 1903.
- The Mountaineers own a 1,720-1,064 all-time record in intercollegiate basketball competition, ranking the Mountaineers 23rd in wins among all Division I schools.
- WVU has earned 27 NCAA berths and 16 NIT trips since 1941, and has finished in the Top 25 19 times, including an amazing nine straight years from 1955-63.
- In the past 12 years, WVU has reached the NCAA Sweet 16 in 2015, NIT First Round in 2014, NCAA Second Round in 2012, NCAA Third Round in 2011, the NCAA Final Four in 2010, made the NCAA Tournament in 2009, reached the NCAA Sweet 16 in 2008, won the NIT in 2007, reached the NCAA Sweet 16 in 2006 and made it to the NCAA Elite Eight in 2005.
- In 1958, the Mountaineers finished the regular season ranked No. 1 in both polls and in 1959, West Virginia, led by All-America guard Jerry West, lost in the NCAA finals to California.
- West Virginia has had 11 first team All-Americans, headlined by West, who went on to become one of basketball's all-time greats with the NBA's Los Angeles Lakers.
- Most recently, Juwan Staten was named to the Lute Olson All-America team in 2015, Da'Sean Butler earned All-America first team honors in 2010 by John Wooden and *Basketball Times* and Kevin Jones earned All-America first team honors in 2012 by John Wooden.
- Besides West, some of basketball's biggest names have been affiliated with the Old Gold & Blue, including former Lakers coach and general manager Fred Schaus, former NBA President of Basketball Operations Rod Thorn and former Utah Jazz broadcaster and NBA Hall of Famer "Hot Rod" Hundley.
- West Virginia has played in four different home venues: the ROTC Armory (1903-15). The Ark (1916-27). Stansbury Hall (1928-69) and the WVU Coliseum (1970-present). When the WVU Coliseum was dosed due to asbestos removal during the 1999-2000 season, WVU played home games in Charleston, Wheeling and Fairmont.

When West Virginia ...

Plays a home game: 12-2 Plays a road game: 4-2 Plays a game at a neutral site: 2-1 Plays a Big 12 game: 6-4 Plays a non-conference game: 12-1

Plays on Sunday: 1-0 Plays on Monday: 2-0 Plays on Tuesday: 4-1 Plays on Wednesday: 1-1 Plays on Friday: 3-1 Plays on Friday: 3-1 Plays on Saturday: 6-2

Wears white uniforms: 10-4 Wears blue uniforms: 4-1 Wears gold uniforms: 4-0 Wears black uniforms: 0-0

Wins the tipoff: 8-3 Is ahead at halftime: 17-3 Is behind at halftime: 1-2 Is tied at halftime: 0-0 Plays an overtime game: 0-2 Leads by 10 or more points: 16-2 Trails by 10 or more points: 1-3 Leads entering the final minute: 18-1 Is behind entering the final minute: 0-4 Is tied entering the final minute: 0-0

Shoots 50% or better from the field: 4-0 Shoots less than 50% from the field: 14-5 Allows the opponent to shoot 50% or better: 0-3 Holds the opponent to less than 50%: 18-2 Outshoots the opponent: 14-0

Outrebounds the opponent: 10-4 Is outrebounded by the opponent: 5-1 Has the same number of rebounds as the opponent: 3-0 Outscores the opponent in bench scoring: 16-5 Is outscored by the opponent's bench: 2-0 Scores the same as the opponent's bench: 0-0

Shoots more free throws than the opponent: 14-2 Shoots fewer free throws than the opponent: 3-3 Shoots the same number of free throws as the opponent: 1-0 Commits more fouls than the opponent: 3-4 Commits fewer fouls than the opponent: 15-1 Commits the same number of fouls as the opponent: 0-0 Has more turnovers than the opponent: 0-3 Has fewer turnovers than the opponent: 18-2 Has the same number of turnovers as the opponent: 0-0

Scores less than 60 points: 0-0 Scores 60-69 points: 1-0 Scores 70-79 points: 1-4 Scores 80 or more points: 16-1 Allows the opponent less than 60 points: 7-0 Allows the opponent 60-69 points: 6-0 Allows the opponent 70-79 points: 5-2 Allows the opponent more than 80 points: 0-3

West Virginia In Its 18 Wins/5 Losses

WVU's field goal percentage: 48.6/44.8 WVU's free throw percentage: 66.4/67.3 WVU's 3-point field goal percentage: 37.2/35.0 WVU's free throw attempts/game: 77.3/22.0 WVU's offensive rebounds/game: 15.2/14.2 WVU's rebounds/game: 37.8/33.4 WVU's rebound margin/game: 27.1/-0.6 WVU's tebound margin/game: -2.7/-0.6 WVU's tebound margin/game: -2.7/-0.6 WVU's tebound margin/game: -2.7/-0.6 WVU's points/game: 10.8/15.0 WVU's points/game: 89.6/78.0 Opponent's field goal percentage: 40.5/51.5 Opponent's turnovers/game: 24.1/15.8 Opponent's free throw attempts/game: 19.8/26.6

Wins are first, followed by losses



🕑 @WVUHoops #HailWV

Last Year in KC

No. 9/8 West Virginia 69, No. 6/6 Oklahoma 67 March 11, 2016 • Sprint Center

Kansas City, Mo. • Phillips 66 Big 12 Championship

				Total	3-Ptr		Rel	boun	ds							
82	Player			FG-FGA	FG-FGA	FT-FTA	Off	Def	Tot	PF	TP	Α	то	Blk	Sti	Min
00	Spangler, Ryan		f	3-4	2-3	4-6	1	3	4	3	12	2	2	2	1	33
12	Lattin, Khadeem		f	2-3	0-0	0-1	3	5	8	2	4	0	1	3	3	24
10	Woodard, Jordan		g	4-7	3-3	0-1	0	2	2	1	11	1	0	0	0	25
11	Cousins, Isaiah		g	5-10	3-5	2-2	0	0	0	2	15	4	7	0	2	36
24	Hield, Buddy		g	1-8	1-6	3-4	2	4	6	2	6	2	3	0	0	37
02	Walker, Dinjiyl			0-0	0-0	0-0	0	0	0	0	0	0	3	0	0	5
03	James, Christian			3-5	2-3	5-6	1	4	5	3	13	1	2	0	0	17
04	McNeace, Jamuni			1-1	0-0	0-0	0	1	1	1	2	0	0	0	0	8
21	Buford, Dante			1-3	0-1	2-2	1	1	2	0	4	1	2	0	0	12
30	Manyang, Akolda			0-0	0-0	0-0	0	1	1	0	0	0	0	1	0	3
	Team						0	0	0				1			
	Totals			20-41	11-21	16-22	8	21	29	14	67	11	21	6	6	200
	FG % 1st Half: 9-19	47.49	6 20	id half: 11	-22 50 (796 Gar	me: 2	20-41	4	8.8%						Deadb
	FG % 1st Half: 5-11	45.5%			10 60.0		ne: '			2.4%						eboun
	FT % 1st Half: 6-7	85.79	6 2r	d half: 10	-15 66.	7% Gai	me: '	16-22	7.	2.7%						2
	Player			FG-FGA	FG-FGA	FT-FTA	Off	Def	Tot	PF	TP	Α	TO	Blk	Stl	Mir
-	Player Adrian, Nathan		f	FG-FGA 0-1	FG-FGA 0-1	FT-FTA 0+0	Off 1	Def 0	Tot 1	PF 3	0	A 0	то 1	Blk 0	0	
11			f	0-1 1-2	0-1 0-0	0-0 1-1	1 0	0	1	3 0	0		1		0	11
11 23	Adrian, Nathan			0-1	0-1	0-0 1-1 1-2	1 0 5	0 1 6	1 1 11	3 0 4	0 3 9	0	1 1 2	0 0 0	032	11 13 28
11 23 41	Adrian, Nathan Ahmad, Esa		f	0-1 1-2 4-9 8-13	0-1 0-0 0-0 6-9	0-0 1-1 1-2 4-4	1 0 5 0	0 1 6 1	1 11 1	3 0 4 2	0 3 9 26	0 0 1	1 1 2 0	0 0 0	0 3 2 0	11 13 28 32
11 23 41 02	Adrian, Nathan Ahmad, Esa Williams, Devin		f	0-1 1-2 4-9 8-13 3-9	0-1 0-0 0-0 6-9 2-5	0-0 1-1 1-2 4-4 1-2	1 0 5 0	0 1 6 1 0	1 11 1 0	3 0 4 2 2	0 3 9 26 9	0 0 1 1 3	1 1 2 0 1	0 0 0 0	0 3 2 0	11 13 28 32 26
11 23 41 02 04 01	Adrian, Nathan Ahmad, Esa Williams, Devin Carter, Jevon		f	0-1 1-2 4-9 8-13	0-1 0-0 0-0 6-9	0-0 1-1 1-2 4-4	1 0 5 0 0 2	0 1 6 1 0 3	1 11 1 0 5	3 0 4 2 2 4	0 3 9 26 9 6	0 0 1 1 3 3	1 1 2 0 1	0 0 0 0 0	0 3 2 0 1	11 13 28 32 26 29
11 23 41 02 04 01	Adrian, Nathan Ahmad, Esa Williams, Devin Carter, Jevon Miles Jr., Daxter Holton, Jonathan Paige, Jaysean		f	0-1 1-2 4-9 8-13 3-9 2-6 3-10	0-1 0-0 0-0 6-9 2-5 1-1 0-4	0-0 1-1 1-2 4-4 1-2 1-2 4-4	1 0 5 0 0 2 0	0 1 6 1 0 3 1	1 11 1 0 5	3 0 4 2 2 4 2	0 3 9 26 9 6 10	0 0 1 1 3 3 0	1 1 2 0 1 1 3	0 0 0 0 0 0	0 3 2 0 1 0 3	11 13 28 32 26 29 27
11 23 41 02 04 01 05	Adrian, Nathan Ahmad, Esa Williams, Devin Carter, Jevon Miles Jr., Daxter Holton, Jonathan		f	0-1 1-2 4-9 8-13 3-9 2-6 3-10 2-7	0-1 0-0 0-0 6-9 2-5 1-1 0-4 1-2	0-0 1-1 1-2 4-4 1-2 1-2	1 0 5 0 0 2 0 0	0 1 6 1 0 3 1 2	1 11 1 0 5 1 2	3 0 4 2 2 4 2 1	0 3 9 26 9 6 10 6	0 1 1 3 3 0	1 1 2 0 1 1 3 4	0 0 0 0 0 0 0 1	0 3 2 0 1 0 3 2	11 13 28 32 26 29 27 22
11 23 41 02 04 01 05 12	Adrian, Nathan Ahmad, Esa Williams, Devin Carter, Jevon Miles Jr., Daxter Holton, Jonathan Paige, Jaysean		f	0-1 1-2 4-9 8-13 3-9 2-6 3-10	0-1 0-0 0-0 6-9 2-5 1-1 0-4	0-0 1-1 1-2 4-4 1-2 1-2 4-4	1 0 5 0 0 2 0 0 3	0 1 6 1 0 3 1 2 1	1 11 1 0 5	3 0 4 2 2 4 2	0 3 9 26 9 6 10	0 0 1 1 3 3 0	1 1 2 0 1 1 3	0 0 0 0 0 0	0 3 2 0 1 0 3	11 13 28 32 26 29 27 22
111 23 411 02 04 01 05 12	Adrian, Nathan Ahmad, Esa Williams, Devin Carter, Jevon Miles Jr., Daxter Holton, Jonathan Paige, Jaysean Phillip, Tarik Macon, Elijah Team		f	0-1 1-2 4-9 8-13 3-9 2-6 3-10 2-7 0-3	0-1 0-0 6-9 2-5 1-1 0-4 1-2 0-0	0-0 1-1 1-2 4-4 1-2 1-2 4-4 1-1 0-0	1 0 5 0 2 0 0 3 3	0 1 6 1 0 3 1 2 1 1	1 11 1 0 5 1 2 4 4	3 0 4 2 2 4 2 4 2 1 2	0 3 9 26 9 6 10 6 0	0 1 1 3 3 0 1 1	1 1 2 0 1 1 3 4 0 1	0 0 0 0 0 0 1 0	0 3 2 0 1 0 3 2 0	11 13 28 32 26 29 27 22 12
11 23 41 02 04 01 05 12	Adrian, Nathan Ahmad, Esa Williams, Devin Carter, Jevon Miles Jr., Daxter Holton, Jonathan Paige, Jaysean Phillip, Tarik Macon, Elijah		f	0-1 1-2 4-9 8-13 3-9 2-6 3-10 2-7	0-1 0-0 0-0 6-9 2-5 1-1 0-4 1-2	0-0 1-1 1-2 4-4 1-2 1-2 4-4 1-1	1 0 5 0 0 2 0 0 3	0 1 6 1 0 3 1 2 1	1 11 1 0 5 1 2 4	3 0 4 2 2 4 2 1	0 3 9 26 9 6 10 6	0 1 1 3 3 0	1 1 2 0 1 1 3 4 0	0 0 0 0 0 0 0 1	0 3 2 0 1 0 3 2	11 13 28 32 26 29 27 22 12
11 23 41 02 04 01 05 12 45	Adrian, Nathan Ahmad, Esa Williams, Devin Carter, Jevon Miles Jr., Daxter Holton, Jonathan Paige, Jaysean Phillip, Tarik Macon, Elijah Team	33.39	f f g g	0-1 1-2 4-9 8-13 3-9 2-6 3-10 2-7 0-3	0-1 0-0 0-0 6-9 2-5 1-1 0-4 1-2 0-0 10-22	0-0 1-1 1-2 4-4 1-2 1-2 4-4 1-1 0-0 13-16	1 0 5 0 2 0 0 3 3	0 1 6 1 0 3 1 2 1 1 1 1 6	1 11 1 1 0 5 1 2 4 4 4 30 3	3 0 4 2 2 4 2 1 2 1 2 20 8.3%	0 3 9 26 9 6 10 6 0	0 1 1 3 3 0 1 1	1 1 2 0 1 1 3 4 0 1	0 0 0 0 0 0 1 0	0 3 2 0 1 0 3 2 0 1 1	11 13 28 32 29 27 22 12 20 20 200 200
11 23 41 02 04 01 05 12 45	Adrian, Nathan Ahmad, Esa Williams, Devin Carter, Jevon Miles Jr., Daxter Holton, Jonathan Paige, Jaysean Phillip, Tarik Macon, Elijah Team Totals FG % 1st Halt 11-33 FG % 1st Halt = 6-11	54.5%	f f g g	0-1 1-2 4-9 8-13 3-9 2-6 3-10 2-7 0-3 23-60 d half: 12 d half: 4	0-1 0-0 6-9 2-5 1-1 0-4 1-2 0-0 10-22 -27 44. 11 36.	0-0 1-1 1-2 4-4 1-2 1-2 4-4 1-1 0-0 13-16 4% Gai	1 0 5 0 0 2 0 0 3 3 3 14 me:	0 1 6 1 0 3 1 2 1 1 2 1 1 16 23-60 10-22	1 11 1 1 1 1 1 1 1 0 5 1 2 4 4 4 30 3 4	3 0 4 2 2 4 2 1 2 2 1 2 0 8.3% 5.5%	0 3 9 26 9 6 10 6 0	0 1 1 3 3 0 1 1	1 1 2 0 1 1 3 4 0 1	0 0 0 0 0 0 1 0	0 3 2 0 1 0 3 2 0 1 1	11 13 28 29 29 27 21 12 20 20 200 200
11 23 41 02 04 01 05 12 45	Adrian, Nathan Ahmad, Esa Williams, Devin Carter, Jevon Miles Jr., Daxter Holton, Jonathan Paige, Jaysean Phillip, Tarik Macon, Elijah Team Totals FG % 1st Halt. 11-33		f f g g	0-1 1-2 4-9 8-13 3-9 2-6 3-10 2-7 0-3 23-60 d half: 12	0-1 0-0 6-9 2-5 1-1 0-4 1-2 0-0 10-22 -27 44. 11 36.	0-0 1-1 1-2 4-4 1-2 1-2 4-4 1-1 0-0 13-16 4% Gai	1 0 5 0 0 2 0 0 3 3 3 14 me: 2	0 1 6 1 0 3 1 2 1 1 2 1 1 16 23-60 10-22	1 11 1 1 1 1 1 1 1 0 5 1 2 4 4 4 30 3 4	3 0 4 2 2 4 2 1 2 1 2 20 8.3%	0 3 9 26 9 6 10 6 0	0 1 1 3 3 0 1 1	1 1 2 0 1 1 3 4 0 1	0 0 0 0 0 0 1 0	0 3 2 0 1 0 3 2 0 1 1	11 13 28 32 29 27 22 12 20 20 200 200
11 23 41 02 04 01 05 12 45 3	Adrian, Nathan Ahmad, Esa Williams, Devin Carter, Jevon Miles Jr., Daxter Holton, Jonathan Pailge, Jaysean Phillip, Tarik Macon, Elijah Team Totals FG % 1st Halt: 6-11 FT % 1st Halt: 6-11	54.5% 50.0%	f f g g g 6 2r 6 2r 6 2r	0-1 1-2 4-9 8-13 3-9 2-6 3-10 2-7 0-3 23-60 d half: 12 d half: 12 d half: 11	0-1 0-0 6-9 2-5 1-1 0-4 1-2 0-0 10-22 -27 44. 11 36.	0-0 1-1 1-2 4-4 1-2 1-2 4-4 1-1 0-0 13-16 4% Gai	1 0 5 0 0 2 0 0 3 3 3 14 me:	0 1 6 1 0 3 1 2 1 1 2 1 1 16 23-60 10-22	1 11 1 1 1 1 1 1 1 0 5 1 2 4 4 4 30 3 4	3 0 4 2 2 4 2 1 2 2 1 2 0 8.3% 5.5%	0 3 9 26 9 6 10 6 0	0 1 1 3 3 0 1 1	1 1 2 0 1 1 3 4 0 1	0 0 0 0 0 0 1 0	0 3 2 0 1 0 3 2 0 1 1	111 13 28 32 26 29 27 22 12 200 200 200
11 23 41 02 04 01 05 12 45 3 Offic Tecl	Adrian, Nathan Ahmad, Esa Williams, Devin Carter, Jevon Miles Jr., Daxter Holton, Jonathan Paige, Jaysean Philip, Tarik Macon, Eijiah Totals FG % tst Hait. 11:33 FG % tst Hait. 6:11 FT % tst Hait. 2:4 Lais: John Higdins, Doug	54.59 50.09 Sirmo	f f g g g	0-1 1-2 4-9 8-13 3-9 2-6 3-10 2-7 0-3 2-7 0-3 23-60 d half: 12 d half: 11 b Daily	0-1 0-0 6-9 2-5 1-1 0-4 1-2 0-0 10-22 -27 44. 11 36. -12 91.	0-0 1-1 1-2 4-4 1-2 1-2 4-4 1-1 0-0 13-16 4% Gai	1 0 5 0 0 2 0 0 3 3 3 14 me:	0 1 6 1 0 3 1 2 1 1 2 1 1 16 23-60 10-22	1 11 1 1 1 1 1 1 1 0 5 1 2 4 4 4 30 3 4	3 0 4 2 2 4 2 1 2 2 1 2 0 8.3% 5.5%	0 3 9 26 9 6 10 6 0	0 1 1 3 3 0 1 1	1 1 2 0 1 1 3 4 0 1	0 0 0 0 0 0 1 0	0 3 2 0 1 0 3 2 0 1 1	111 13 28 32 26 29 27 22 12 200 200 200
11 23 41 02 04 01 05 12 45 3 0ffic Fecl Atte	Adrian, Nathan Ahmad, Esa Williams, Devin Carter, Jevon Miles Jr., Daxter Holton, Jonathan Philip, Javsean Philip, Tank Macon, Eljah Team Totals FG % tst Hait. 11-33 FG % tst Hait. 2-4 Jak: John Higns, Doug Jakaban, Calabana, Adahana, Ad	54.59 50.09 Sirmo	f f g g 6 2r 6 2r 6 2r ns, Dor , Isalah	0-1 1-2 4-9 8-13 3-9 2-6 3-10 2-7 0-3 23-60 d half: 12 d half: 12 d half: 11 b Daily . West Virg	0-1 0-0 0-0 6-9 2-5 1-1 0-4 1-2 0-0 10-22 :27 44. 11 36. -12 91. inia-None.	0-0 1-1 1-2 4-4 1-2 1-2 4-4 1-1 0-0 13-16 4% Gai	1 0 5 0 0 2 0 0 3 3 3 14 me:	0 1 6 1 0 3 1 2 1 1 2 1 1 16 23-60 10-22	1 11 1 1 1 1 1 1 1 0 5 1 2 4 4 4 30 3 4	3 0 4 2 2 4 4 2 1 2 2 20 8.3% 5.5% 1.3%	0 3 9 26 9 6 10 6 0 69	0 0 1 1 3 3 0 1 1 1 10	1 1 2 0 1 1 3 4 0 1 14	0 0 0 0 0 0 0 1 0	0 3 2 0 1 0 3 2 0 1 1 1	111 13 28 32 26 29 27 22 12 200 200 200
111 23 41 02 04 01 05 12 45 3 0 0 ffic 7 ect 8 cc	Adrian, Nathan Ahrmad, Esa Williams, Devin Carter, Jevon Miles Jr., Daxter Holton, Jonathan Philip, Jaysean Philip, Tarik Macon, Elijah Team Totals F0 % tat Halt F1 % tat Halt F1 % tat Halt F1 % tat Halt F1 % tat Halt Statis Oth Highs, Doug nicial fouls: Oktahome C dnaice: 18972 we by periods	54.59 50.09 Sirmo	6 2r 9 9 9 9 9 10 6 2r 6 2r 6 2r 6 2r 1 st	0-1 1-2 4-9 8-13 3-9 2-6 3-10 2-7 0-3 23-60 23-60 d half: 12 dd half: 11 bally . West Virg	0-1 0-0 0-0 6-9 2-5 1-1 0-4 1-2 0-0 10-22 -27 44. -11 36. -12 91. inia-None.	0-0 1-1 1-2 4-4 1-2 1-2 4-4 1-1 0-0 13-16 4% Gai	1 0 5 0 0 2 0 0 3 3 3 14 me:	0 1 6 1 0 3 1 2 1 1 1 6 23-60 10-22 13-16	1 11 11 1 1 1 5 1 2 4 4 4 30 30 3 4 8	3 0 4 2 2 4 2 1 2 20 8.3% 5.5% 1.3%	0 3 9 26 9 6 10 6 9 6 9 6 9 6 9 6 9	0 0 1 1 3 3 0 1 1 1 10	1 1 2 0 1 1 3 4 0 1 1 3 4 0 1 1 4 2nd	0 0 0 0 0 0 0 1 0	0 3 2 0 1 0 3 2 0 1 1 7 5	111 13 28 32 26 29 27 22 12 200 Deadbar 5,1
111 23 41 02 04 01 05 12 45 3 0 0 ffic Tecl Atte Offic Ckl	Adrian, Nathan Ahmad, Esa Williams, Devin Carter, Jevon Miles Jr., Daxter Holton, Jonathan Philip, Javsean Philip, Tank Macon, Eljah Team Totals FG % tst Hait. 11-33 FG % tst Hait. 2-4 Jak: John Higns, Doug Jakaban, Calabana, Adahana, Ad	54.59 50.09 Sirmo	f f g g 6 2r 6 2r 6 2r ns, Dor , Isalah	0-1 1-2 4-9 8-13 3-9 2-6 3-10 2-7 0-3 2-3-60 ad half: 12 dd half: 11 Daily . West Virg 2nd T 38	0-1 0-0 0-0 6-9 2-5 1-1 0-4 1-2 0-0 10-22 :27 44. 11 36. -12 91. inia-None.	0-0 1-1 1-2 4-4 1-2 1-2 4-4 1-1 0-0 13-16 4% Gai	1 0 5 0 0 2 0 0 3 3 3 14 me:	0 1 6 1 0 3 1 2 1 1 2 1 1 16 23-60 10-22	1 11 1 1 1 0 5 1 2 4 4 30 3 4 8 8 8	3 0 4 2 2 4 4 2 1 2 2 20 8.3% 5.5% 1.3%	0 3 9 26 9 6 10 6 0 69	0 0 1 1 3 3 0 1 1 1 10	1 1 2 0 1 1 3 4 0 1 14	0 0 0 0 0 0 0 1 0	0 3 2 0 1 0 3 2 0 1 1 0 3 2 0 1 1 1 5	Mir 11 13 28 32 26 29 27 22 12 200 200 200 200 200 200 200 200 2

Largest lead - OU by 3 1st-19:39, WVU by 12 2nd-07:00. OU led for 07:05, WVU led for 29:20, Game was tied for 03:11

Recap

The Mountaineers held Buddy Hield to just six points on 1-of-8 shooting as the Mountaineers pulled off a dramatic 69-67 victory over sixth ranked Oklahoma to advance to the Phillips 66 Big 12 Championship game against top-ranked Kansas.

It took the Mountaineers about five extra minutes to learn their fate when, following a Jonathan Holton free throw with 1.8 seconds left that gave West Virginia a two-point lead, Oklahoma got the ball to Hield and he let one fly from about half court.

The ball banked in and Hield and his Oklahoma teammates ran up in the crowd and celebrated with Sooner fans. However, when the game's three officials went to the replay monitor, they determined that time had expired before the ball had left Hield's hand.

For 34 minutes, West Virginia was in complete control of the game and it was doing so by sending waves of defenders at Hield and forcing Oklahoma to turn the basketball over a season-high 21 times

Isaiah Cousins had a nightmarish night with seven turnovers. Hield and Dinjiyl Walker finished with three each, while three other Sooner players had two turnovers.

Oklahoma's ball handling woes led to an 11-point West Virginia lead with 6:29 remaining and it appeared the Mountaineers were in great shape coming down the stretch with a much deeper bench.

Cousins got a three to go down with 6:10 left to make it 61-53. Then, two free throws by Cousins with 5:41 remaining reduced the lead to six.

A Christian James basket with 4:44 made it a four-point game, and then two more free throws by James got OU's deficit down to two, 61-59

Another empty offensive possession by West Virginia opened the door for Oklahoma to take the lead, and it did on James' second three with 2:55 to make it 62-61, Oklahoma.

West Virginia's Tarik Phillip finally ended the scoring drought with a conventional three-point play when he was fouled by Ryan Spangler as he made a lavup.

Cousins answered with a three to give OU back the lead with 2:12 left, and the Sooners got it to three on a pair of James free throws with 1:47 to go.

Jaysean Paige was fouled by Spangler going to the basket, hit two free throws with 54 seconds to reduce Oklahoma's lead to one, 67-66.

Cousins missed at the other end, Phillip got the rebounds and Paige was able to get a short jumper to go down with 11 seconds left to put West Virginia back in the lead, 68-67.

Notebook

• Jevon Carter's 26 points were a season high.

Last Year at WVU

No. 3/3 Oklahoma 76, No. 10/11 West Virginia 62 Feb. 20, 2016 • WVU Coliseum

Moraantown, W.Va.

Ok	lahoma 76 • 21-5/9-5															
				Total	3-Ptr			boun								
22	Player				FG-FGA			Def	Tot		TP	Α	TO		Stl	Min
00	Spangler, Ryan		f	3-3	0-0	2-2	2	4	6	3	8	0	2	1	0	27
12	Lattin, Khadeem		f	3-6	0-0	3-6	6	7	13	4	9	0	2	6	3	29
10	Woodard, Jordan		g	3-10	0-4	5-8	2	2	4	4	11	6	0	0	2	27
11	Cousins, Isaiah		g	5-12	2-6	0-2	3	5	8	4	12	5	1	0	0	37
24	Hield, Buddy		g	9-21	5-11	6-7	0	4	4	2	29	1	2	0	1	38
02	Walker, Dinjiyl			2-7	1-5	0-0	1	3	4	1	5	1	0	0	0	17
03	James, Christian			0-0	0-0	0-0	1	0	1	0	0	1	0	0	0	1
04	McNeace, Jamuni			0-2	0-0	0-0	2	1	3	0	0	0	1	0	1	7
21	Buford, Dante			0-1	0-1	2-2	0	3	3	1	2	0	1	2	0	17
	Team						1	1	2							
	Totals			25-62	8-27	18-27	18	30	48	19	76	14	9	9	7	200
3	FG % 1st Half: 11-32 FG % 1st Half: 4-15 FT % 1st Half: 2-6 est Virginia 62 • 20-7	26.7% 33.3%	2n	d half: 16	-12 33. 3-21 76.	3% Ga	me: : me: me:	8-27 18-27	6	0.3% 9.6% 6.7%						Deadba Reboun 6
				Total	3-Ptr			boun								
22	Player				FG-FGA			Def	Tot		TP		TO	Blk	Stl	Min
11	Adrian, Nathan		f	2-5	1-2	0-0	2	4	6	4	5	0	2	0	1	24
23	Ahmad, Esa		f	1-3	0-0	0-0	1	3	4	1	2	0	1	0	0	17
41	Williams, Devin		с	4-11	0-0	2-4	3	0	3	5	10	0	3	0	0	28
00	Myers, Teyvon		g	1-1	0-0	0-0	0	1	1	2	2	0	1	0	0	8
02	Carter, Jevon		g	1-10	1-7	1-2	0	5	5	4	4	3	3	2	0	28
01	Holton, Jonathan			3-5	2-3	1-2	4	7	11	2	9	0	1	0	2	29
05	Paige, Jaysean			4-16	0-3	5-6	0	1	- 1	3	13	1	0	0	0	24
12	Phillip, Tarik			5-10	3-6	4-4	0	0	0	1	17	3	0	0	2	34
20	Watkins, Brandon			0-0	0-0	0-0	0	0	0	0	0	0	0	0	0	1
45	Macon, Elijah			0-2	0-0	0-0	2	0	2	0	0	0	1	0	1	7
	Team						3	1	4							
	Totals			21-63	7-21	13-18	15	22	37	22	62	7	12	2	6	200
	FG % 1st Half: 10-28 FG % 1st Half: 5-10 FT % 1st Half: 1-2	50.0%	2n	d half: 11 d half: 2 d half: 12	-11 18.	2% Ga	me: 3 me: me:	7-21	3	3.3% 3.3% 2.2%						Deadba Reboun 2
Teci Virg Atte Star	cials: John Higgins, Darror hnical fouls: Oklahoma-Wo inia-Williams, Devin. Indance: 15289 It Time: 4:05 End Time 6:0 iams (WVU) fouled out wit	oodard, Jo	rda	n; Spangle		/est										
Sco	ore by periods	1st	t	2nd Te	otal					In	0		2nd	Fa	ast	
	lahoma	28			76			Poin	ie.	Paint	TA	0 1	Chanc	e Bre	ank.	Bench
								011		32	11		16		2	7

Recap Buddy Hield scored 29 points to lead third-ranked Oklahoma to a 76-62 victory over 10th-ranked West Virginia at the WVU Coliseum.

Last FG - OU 2nd-00:04, WVU 2nd-00:56. Largest lead - OU by 14 2nd-00:04, WVU by 6 2nd-18:15. OI livel for 31:27, WVU led for 04:14. Game, was tied for 04:19.

In fact, Hield was so good his 29 points were six more than West Virginia's entire starting lineup, which finished with just 23.

Oklahoma did a good job of handling West Virginia's pressure, turning the ball over only nine times, and the Sooners were also able to grab 18 offensive rebounds, many of those leading to wide open threes from Hield, who made five, Isaiah Cousins, who made two and Dinjiyl Walker, who hit a big one in the second half.

Oklahoma (21-5, 9-5) had a 48-37 advantage on the glass, which kept the Sooners close until their shooters found their stroke.

OU missed its first nine three-point field goal tries before Cousins finally got one to go down with 8:10 left in the first half. After that, the Sooners hit seven of 18 from behind the arc and led for a vast majority of the game

"They just absolutely dominated us on the glass," said West Virginia coach Bob Huggins. "We just did not rebound the ball."

West Virginia's best stretch came right at the start of the second half when the Mountaineers used an 11-3 flurry right out of the gate to take a 37-31 lead.

Devin Williams got one to go down dose to the basket, Nathan Adrian made a steal on the inbound pass, scored a layup and a technical foul was called on Jordan Woodard during the play, leading to a pair of Tarik Phillip free throws. Williams hit another shot dose to the basket and Jevon Carter made a three - his only made field goal in 10 attempt.

But Adrian was called for his third foul, the Mountaineers subbed in four new players and that led to an 8-0 Oklahoma run and the lead once again.

The game was tied at 52 with 7:49 remaining when Jaysean Paige converted a driving layup, but the Sooners used a 24-10 run the rest of the way to send an overflow crowd of 15,289 - the seventhlargest in Coliseum history - home disappointed.

Phillip led West Virginia with 17 points coming off the bench, while Paige added 13 and Williams scored 10. Jonathan Holton contributed nine points while grabbing a team-best 11 rebounds.

Guard Daxter Miles Jr. missed his second straight game after suffering a hamstring injury against TCU and Paige was less than 100 percent playing on a tender ankle he sprained at Texas.

Notebook

This was just the fourth time in school history WVU hosted a game when both teams were ranked in the AP Top 10. Three of those four have come under Bob Huggins.

Last Year at OU

No. 2/2 Oklahoma 70, No. 11/10 West Virginia 68 Jan. 16, 2016 • Lloyd Noble Center Norman Okla

West Virginia 68 • 15-2, 4-1

we:	st virginia 66 * 15-2, 4-1														
			Total	3-Ptr			boun								
22	Player			FG-FGA			Def			TP	Α	TO	Blk	Stl	Min
01	Holton, Jonathan	f	2-4	0-2	4-4	0	2	2	4	8	1	0	0	2	21
23	Ahmad, Esa	f	2-4	1-1	0-0	2	2	4	3	5	0	0	2	0	19
41	Williams, Devin	f	2-4	0-0	1-2	3	3	6	4	5	1	2	0	0	15
02	Carter, Jevon	g	2-10	0-3	2-4	1	5	6	2	6	2	2	1	3	31
04	Miles Jr., Daxter	g	2-6	0-2	1-2	0	3	3	3	5	1	1	0	0	19
05	Paige, Jaysean		6-10	2-3	4-6	2	2	4	4	18	3	3	1	2	26
11	Adrian, Nathan		2-4	1-2	0-0	0	2	2	3	5	0	0	0	2	18
12	Phillip, Tarik		3-8	1-3	0-0	1	4	5	1	7	2	4	1	3	26
20	Watkins, Brandon		0-0	0-0	0-0	0	0	0	0	0	0	0	0	0	3
45	Macon, Elijah		4-7	0-0	1-4	1	3	4	3	9	1	2	0	0	22
	Team					1	0	1				2			
	Totals		25-57	5-16	13-22	11	26	37	27	68	11	16	5	12	200
5	G % 1st Half: 14-29 48.3	× 2	nd half 11	-28 39	3% Ga	me:	25-57	4	3.9%						Deadball
	G % 1st Half: 3-6 50.0			10 20.		me:	5-16		1.3%						ebounds
1	FT % 1st Half: 3-4 75.0	6 21	nd half: 10	-18 55.	6% Gai	me:	13-22	5	9.1%						4
Okl	ahoma 70 • 15-1, 4-1														
			Total	3-Ptr			boun								
22	Player		FG-FGA	FG-FGA	FT-FTA	Off	Def	Tot	PF	TP	A	TO	Blk	Sti	Min
00	Spangler, Ryan	f	2-7	0-4	6-7	4	10	14	3	10	0	3	0	0	34
12	Lattin, Khadeem	f	3-6	0-0	1-2	6	2	8	3	7	2	4	2	1	24
10	Woodard, Jordan	g	4-11	2-3	3-4	1	1	2	2	13	3	2	0	2	33
11	Cousins, Isaiah	g	2-10	0-4	5-6	1	2	3	2	9	0	3	0	2	34
24	Hield, Buddy	g	5-11	4-8	3-3	0	4	4	3	17	1	3	2	4	39
02	Walker, Dinjiyl		1-3	1-2	0-0	0	0	0	4	3	0	1	0	1	7
03	James, Christian		0-0	0-0	2-2	0	3	3	1	2	1	1	1	1	7
21	Buford, Dante		1-5	0-3	7-8	1	1	2	0	9	1	0	0	0	17
30	Manyang, Akolda		0-1	0-0	0-0	0	0	0	2	0	0	0	0	0	5
	Team					0	3	3				1			
	Totals		18-54	7-24	27-32	13	26	39	20	70	8	18	5	11	200
	G % 1st Half: 8-26 30.8	v 2	nd half 10	-28 35	78/ 0.00	me:	10 54	2	3.3%						Deadball
	G % 1st Half: 5-16 31.3			-20 35.		me:	7-24		9.2%						ebounds
	FT % 1st Half: 13-15 86.7		nd half: 14	-17 82.		me:			4.4%						2
	als: Kelly Self, Kipp Kissinger,														
	nical fouls: West Virginia-Non dance: 11933	. onu													
Atten		. 0104													
Atten Est. /	dance: 11933 Attendance: 10346														
Atten Est. /	dance: 11933 Attendance: 10346 re by periods	1st		otal			Daire		In	0		2nd	Fi		Reads
Atten Est. / Scor Wes	dance: 11933 Attendance: 10346		34 (otal 68 70			Point		In Paint 36	0 T/ 2	0 0	2nd Chance 7		sak	Bench 39

Last FG - WVU 2nd-01:47, OU 2nd-00:01. Largest lead - WVU by 7 2nd-13:46, OU by 7 1st-17:25. WVU led for 15:00. OU led for 22:10. Game was field for 02:20.

Score tied - 7 times. I ead changed - 10 times

Recap

Khadeem Lattin's tip-in basket with 2.8 seconds left lifted secondranked Oklahoma to a 70-68 victory over No. 11 West Virginia at Lloyd Noble Center in Norman. Oklahoma.

The Mountaineers fought back from seven points down with 4:33 left to tie it with 26 seconds remaining on a pair of Jonathan Holton free throws

Following an Oklahoma timeout, the Sooners' Jordan Woodard attempted a contested jumper from outside the key and the ball hit off the back of the rim where Lattin was able to jump over Holton to tip in the winning shot.

After Lattin's basket, WVU had the ball with 2.8 seconds left but Devin Williams' inbounds pass to Jevon Carter was tipped out of bounds by Buddy Hield, leaving just 0.9 seconds left on the clock and forcing Carter to attempt a length of the floor throw that missed everything as the horn sounded

After the Sooners scored the first seven points of the game, West Virginia recovered to take an 18-13 lead midway through the first half on a Daxter Miles Jr. layup. But Oklahoma made up the difference from the free throw line where the Sooners hit 12 during one stretch in the first half to tie the game at 34 by halftime.

OU scored the first five points of the second half before Nathan Adrian answered with a three, and after an Isaiah Cousins jumper. West Virginia went on an 11-0 run to take its biggest lead of the game, 49-41, with 13:49 remaining.

Then Buddy Hield, who scored 17 - nine below his season average - was fouled by Miles Jr. while attempting a wild 3-point shot as the shot clock was winding down. He was awarded three free throws on the play, making all three, to reduce West Virginia's lead to four.

Jordan Woodard then turned a Miles Jr. turnover into three more points from behind the arc at the other end to give OU a 55-51 lead. The Sooners eventually got it to seven on more free throws, these coming from Cousins, Spangler and Lattin with 4:32 remaining.

With Oklahoma leading, 66-61, the two teams traded baskets, Devin Williams tipping in Tarik Phillip's miss and Woodard hitting a jumper at the other end for OU.

Then Jaysean Paige's three from the wing pulled West Virginia to within two. 68-66. at 1:46 and Holton tied it with 26 seconds remaining.

The game basically came down to a free throw shooting contest the Sooners making theirs (27 of 32) while the Mountaineers missing some critical ones (13 of 22), particularly in the second half.

Notebook

(Y) @WVUHoops #HailWV

WVU was the first team to play AP No. 1 and No. 2 in back-to-back games since Missouri did so in 1997.



Score tied - 5 times.

Double-Figure Scoring Games/2016-17

Jevon Carter	17
Esa Ahmad	14
Nathan Adrian	13
Tarik Phillip	10
Daxter Miles Jr	8
Teyvon Myers	7
Lamont West	
Sagaba Konate	3
Brandon Watkins	
Elijah Macon	2
James Long	

Career Double-Figure Scoring Games

Jevon Carter	42
Daxter Miles Jr	
Tarik Phillip	28
Nathan Adrian	
Esa Ahmad	16
Teyvon Myers	8
Brandon Watkins	7
Elijah Macon	6
Lamont West	
Sagaba Konate	
James Long	

20-Point Games/2016-17

Daxter Miles Jr	
Nathan Adrian	
Jevon Carter	
Tarik Phillip	
Esa Ahmad	
Lamont West	

Career 20-Point Games

Jevon Carter	6
Daxter Miles Jr	5
Tarik Phillip	
Nathan Adrian	2
Esa Ahmad	
Lamont West	

Double-Figure Rebounding Games/2016-17

Jevon Carter	
Nathan Adrian	
Brandon Watkins	

Career Double-Figure Rebounding Games

Jevon Carter	Brandon Watkins.
Niekleren Belden	 Jevon Carter
Nathan Adrian	 Nathan Adrian
Elijah Macon	Eliiah Macon

Double-Doubles/2016-17

Jevon Carter	2
Nathan Adrian	2
Brandon Watkins	1

Career Double-Doubles

Brandon Watkins	2
Jevon Carter	2
Nathan Adrian	2
Eliiah Macon	1

Speciality Stats (per game)

WVU	Opponei
28.1	10.3
15.7	12.0
35.9	25.8
6.4	6.0
37.5	22.6
	28.1 15.7 35.9 6.4

Winning Non-Conference Mark

- West Virginia finished with a winning non-conference mark for the 25th consecutive season.
- West Virginia is 133-32 against non-conference teams in regular season games in the last 13 seasons.
 - The last time WVU did not post a winning non-league record was 1990-91, when WVU went 4-4 outside of conference.
 - WVU is 102-26 in non-conference games under Bob Huggins.
 - WVU has finished with one loss during non-conference play in eight different seasons. They were: 1981-82 when West Virginia went 11-1 out of the Atlantic 10, 1957-58 when WVU lost only to Duke in going 11-1, 1996-97 when the Mountaineers were 7-1, losing the season opener at Minnesota, 2004-05 when WVU went 10-1 outside the Big East, 2006-07 when the Mountaineers went 12-1 with their only loss to Arkansas, 2009-10 when WVU was 11-1 with its only loss at Purdue, 2014-15 when the Mountaineers had a one point home loss to LSU, finishing 12-1 and in 2016-17 when WVU finished 12-1 with a four-point loss to Temple in Brooklyn, N.Y.
 - WVU has had one perfect non-conference regular season, 10-0, in 1997-98.

Year	Non-Conference Records Since 1990 (Regular season games only) Conference	Record
1990-91	Atlantic 10	4-4
1991-92		7-4
	Atlantic 10	
1993-94		
1995-96	Big East	
	Big East	
2003-04	Big East	
	Big East	
	Big East	
2006-07	Big East	
2007-08	Big East	
	Big East	
2009-10	Big East	
	Big East	
	Big East	
	Big 12	
	Big 12	
	Big 12	
2015-16	Big 12	
	Big 12	

In The Rankings

- West Virginia is ranked No. 13 in the Associated Press poll and No. 14 in the latest USA Today Coaches poll.
- The Mountaineers began the season No. 20 in the AP poll and No. 18 in the USA Today Coaches poll.
- West Virginia has been ranked as high as No. 7 (three times in the AP poll) in both polls this season.
- The Mountaineers were ranked as high as No. 6 in the AP poll and No. 7 in the USA Today poll on Jan. 18 last season and finished No. 8 in the Associated Press poll.
- The Mountaineers have been ranked 74 weeks in the AP poll under Bob Huggins, including 29 weeks in the AP Top 10.
- West Virginia has been ranked 94 weeks since Jan. 3, 2005 in the AP poll, and 208 weeks total in school history.
- WVU has been ranked in 50 consecutive USA Today polls and for 30 straight weeks in the AP poll.
- WVU was No. 6 in the final AP poll in 2010, its highest final ranking since a No. 5 ranking in 1959-60.
- In 2010, WVU was ranked in the Top 10 for nine straight weeks the most consecutive weeks in the Top 10 since 1960.

Against Ranked Teams

- The Kansas game marked the 294th time in school history WVU played a team ranked in the AP Top 25.
- Bob Huggins has 37 wins over ranked teams at WVU: No. 1 Baylor, No. 2 Kansas (No. 1 in USA Today Coaches Poll), No. 6 Virginia (2016-17), No. 1 Kansas, No. 6 Oklahoma, No. 13 Iowa State, No. 15 Baylor, No. 17 Iowa State and No. 19 Baylor (2015-16), No. 8 Kansas, No. 12 Maryland, No. 17 UConn, No. 18 Oklahoma and No. 22 Oklahoma State (2014-15), No. 8 Kansas, No. 21 Oklahoma and No. 11 Iowa State (2013-14), No. 9 Georgetown (2011-12), No. 8 Notre Dame, No. 8 Purdue, No. 11 Louisville, No. 13 Georgetown and No. 16 UConn (2010-11), No. 2 Kentucky, No. 9 Villanova, No. 15 Ole Miss, No. 19 Georgetown, No. 21 Ohio St., No. 22 Georgetown and No. 22 Pitt (2009-10), No. 2 Pitt, No. 12 Georgetown, No. 13 Villanova and No. 15 Ohio St. (2008-09) and No. 9 Duke, No. 10 Marquette and No. 15 UConn (2007-08).
- WVU's 21-point win over No. 1 Baylor was the largest loss in AP poll history by a team in its first-ever game as No. 1.
- WVU's win at No. 6 Virginia this season was its first non-conference road win over a Top 10 team since winning at No. 5 Kentucky on Dec. 20, 1957.
- WVU became the fourth team in the AP poll to beat an AP No. 1 and No. 2 team by at least 15 points each in a season.
- This season, West Virginia becamse the first team since Indiana in 2011-12 to beat No. 1 and No. 2 in the same season.
- This season marks the first time WVU has defeated three AP Top 10 teams in the same season, and the first time WVU has ever beaten three AP Top 6 teams in the same year.
- WVU owns 93 wins over AP-ranked teams.
- Since 1995, the Mountaineers have played 181 nationally ranked teams. The school has played 294 total games
 against nationally-ranked competition. That means more than 61 percent of the games against the best teams
 in the country have come during the last 23 seasons.
- WVU has played 132 ranked teams since the start of the 2004-05 season, winning 51 of those games.
- Bob Huggins has faced 85 ranked teams during the regular season in 10 years, the most in school history. Gale
 Catlett faced 66 ranked teams during the regular season in 24 years, while John Beilein faced 34 ranked teams during
 regular season play in five years.





Preseason Bits

- West Virginia was predicted to finish second in the Big 12 Conference preseason coaches' poll.
- Last year, the Mountaineers were predicted to finish sixth and finished second in the Big 12 regular season and conference tournament.
- In 11 of the last 14 seasons, the Mountaineers have finished higher than or equal to their preseason prediction.
- Junior guards Daxter Miles Jr. and Jevon Carter were named to the Preseason All-Big 12 Honorable Mention Team.

Academic Success

- Thirty-four of the last 35 seniors on the WVU men's basketball team have graduated on time or early since 2004.
- This year, Jevon Carter is a nominee for the Allstate NABC Good Works Team.
- In 2016, Carter and Daxter Miles Jr. were named to the Academic All-Big 12 Men's Basketball First Team. Nathan Adrian was named to the second team. Adrian earned first-team honors in 2015. Elijah Macon and Brandon Watkins were second-team honorees in 2015.
- Three members of the 2010-11 team earned their bachelor's and master's degrees while playing at WVU under Huggins: Joe Mazzulla, Cam Thoroughman and Jonnie West.
- Nathan Adrian and James Long are currently pursuing master's degrees at WVU.
- Last year, WVU had 13 players on the Garrett Ford Academic Honor Roll with a 3.0 GPA or better.
- In 2010, 2011 and 2016, WVU men's basketball was also recognized nationally for ranking in the top 10 percent nationally among men's basketball programs for the Academic Progress Rate (APR).
- In May 2016, WVU was recognized by the NCAA for a perfect four-year APR score of 1,000.

Player Assists

- Nathan Adrian: Has appeared in 126 career games with 61 starts ... 22 points in win over No. 1 Baylor ... first career double-double with 15 points and 14 rebounds vs. Miss. Valley St. ... career-high 23 points and 11 rebounds at lowa State ... third in the Big 12 in offensive rebounds ... pursuing a master's degree in sport management ... has played in the most career games on the team.
- Esa Ahmad: Has started every game he has played (57 starts) ... named Player of the Year for Division I in Ohio for two consecutive years ... posted a career-high 27 points in the win over Kansas ... shooting 50.0 percent from the field.
- **Maciej Bender:** Signed with WVU during the November 2015 signing period ... played for Poland at the U20 European Championships in 2016 .. was invited to the Poland Senior National Team training camp and was the youngest player invited to the camp ... had nine points against Miss. Valley State.
- James Bolden: Three-time selection to the Kentucky All-State Basketball Team ... suffered a torn ACL in September 2015 and missed entire freshman season ... scored six points against Mount St. Mary's in his first collegiate game ... had nine points on three 3s against VMI ... scored eight points in five minutes at Iowa State.
- Jevon Carter: Big 12 All-Defensive Team (15 & 16) ... 2016 Preseason All-Big 12 Honorable Mention ... Academic All-Big 12 Men's Basketball First Team ... first-career double-double with 23 points and 11 rebounds against Oklahoma ... double-double at Kansas State ... leads the Big 12 in steals this season ... sixth all-time in school history with 192 steals ... ranks seventh nationally in steals per game ... Naismith Player of the Week on Jan. 16.
- Chase Harler: Signed with West Virginia during the 2015 November signing period ... two-time West Virginia Gatorade Boys Basketball Player of the Year ... three-time West Virginia First Team All-State selection ... nine points vs. New Hampshire
- Sagaba Konate: Pennsylvania Class A State Player of the Year ... came to the United States prior to his junior year of high school ... scored 11 points and had six rebounds against Mount St. Mary's in his first collegiate game ... made first collegiate start against New Hampshire ... had 12 points in 13 minutes of action at Oklahoma State ... season-best 13 points vs. TCU.
- James Long: Transfer from Wofford ... West Virginia native ... career-high 10 points against Manhattan.
- Elijah Macon: Career-high 18 points against Stetson ... first career double-double with 13 points and 10 rebounds against Bethune-Cookman ... shot 52.6 percent from the field last year ... has made 16 career starts.
- Daxter Miles Jr.: 39 games in double figures, including a career-high 23 points at Kansas as a freshman ... has started 80 of 85 games ... 2016 Preseason All-Big 12 Honorable Mention ... Academic All-Big 12 Men's Basketball First Team ... ranked 11th in the Big 12 in steals per game last season ... game-high 22 points at Oklahoma State ... has three games of 20 points or more this season.
- Teyvon Myers: Leading scorer in junior college at 25.0 points per game on 45.4 percent shooting in 2014-15 ... started four games last season ... scored a career-high 16 points at Texas ... averaging 7.2 points per game this season.
- **Tarik Phillip:** Had a career-high 10 assists against Stetson last year ... has 98 assists and 53 steals off the bench ... career-high 22 points vs. Iowa State (6-of-8 from 3) ... made first career start against Mount St. Mary's ... started the first six games of the season ... scored a season-high 20 points at Kansas State.
- Logan Routt: Tallied 1,089 career points at Cameron High ... All-State Class A First Team ... was a three-year starter at QB ... redshirted last season ... played in his first collegiate game against Mississippi Valley State ... four points vs. UMKC.
- Brandon Watkins: Has appeared in 100 career games, making nine starts ... has battled injuries during his WVU career ... career-high 14 points vs. K-State (2015) ... missed first six games last season recovering from ACL surgery ... scored nine points and had eight rebounds against Mount St. Mary's in season opener ... second career double-double with 11 points and 10 rebounds against VMI ... season-high 12 points vs. UMKC ... shooting 62.8 percent from the field.
- Lamont West: Redshirted last season ... scored seven points and had eight rebounds in his first collegiate game against Mount St. Mary's ... scored a career-high 21 points on 6-of-12 shooting from 3 against Oklahoma State ... scored eight points, all in the second half, at Virginia ... scored nine points on 3-of-3 from 3-point range at Oklahoma State ... had 10 points at Texas Tech ... shooting 80.0 percent from the free throw line.

WVU's 1,000 Point Scorers

wvu s 1,000	Γυπι	3001612
Player	Years	Points
Jerry West	1958-60	2,309
Rod Hundley	1955-57	2,180
Da'Sean Butler	2007-10	2.095
Wil Robinson	1970-72	1.850
Kevin Jones	2009-12	1.822
Greg Jones	1980-83	1.797
Rod Thorn	1961-63	1.785
Kevin Pittsnogle	2003-06	1.708
Lowes Moore	1976-80	1.696
Ron Williams	1966-68	1.687
Chris Brooks	1988-91	1.661
Pervires Greene	1991-94	1.655
	1995-98	1.616
Darryl Bryant	2009-12	1.590
Warren Baker	1973-76	1,556
Mark Workman	1950-52	1,553
Lester Rowe	1982-85	1.524
	1982-86	1.520
	1986-89	1,426
	2006-09	1,420
Ricky Robinson	1991-94	1.373
Russel Todd	1980-83	1.350
Tracy Shelton	1989-93	1,316
Maurice Robinson	1975-78	1.307
Steve Berger	1987-90	1,262
Juwan Staten	2013-15	1,260
Chris Leonard	1989-92	1.235
Marcus Goree	1997-00	1.183
Marsalis Basev	1991-94	1,168
Seldon Jefferson	1995-97	1,168
Chris Moss	1999-02	1,167
Jim McCormick	1961-63	1.156
Mike Boyd	1991-94	1,136
Devin Williams	2014-16	1,134
Eddie Becker	1952-54	1,127
Bob Smith	1957-59	1.127
	1968-70	1,127
	1986-89	1.105
	1962-64	1,104
	1956-58	1,104
Tyrone Sally	2002-05	1.092
Lionel Armstead	1999-02	1.083
Dave Reaser	1999-02	1.071
Johannes Herber	2003-06	1.069
Drew Schifino	2003-06	1.048
Lee Patrone	1959-61	1,048
Tony Robertson	1976-77	1.026
Fred Schaus	1947-49	1.009
Patrick Beilein	2003-06	1.009
Leland Byrd	1944-48	1.000
Leidhu byru	1544 40	1,000

Latest NCAA Statistics

Scoring Offense	8th
Scoring Defense5	5th
Assists	5th
Field Goal Percentage	41st
Field Goal Percentage Defense14	7th
3-Point Field Goals Per Game12	6th
3-Point Field Goal Percentage10	4th
3-Point Field Goal Percentage Defense	81st
Blocked Shots	5th
Steals	1st
Turnovers Per Game	4th
Turnover Margin	lst
Assist Turnover Ratio	9th
Free Throw Attempts	17th
Free Thows Made	2nd
Free Throw Percentage	'4th
Total Steals	1st
Offensive Rebounds	4th
Turnovers Forced	1st

Steals

Steals	
Jevon Carter	7th
Tarik Phillip	140th
Assist Turnover Ratio	
Jevon Carter	
Nathan Adrian	103rd
Offensive Rebounds Per Game	
Nathan Adrian	
Blocked Shots Per Game	
Sagaba Konate	120th
Assists Per Game	
Jevon Carter	98th



Associated Press Poll

Rank	Team	Points	Previous
1	Gonzaga	1,619	1
2	Villanova	1,565	4
3	Kansas	1,446	3
4	Louisville	1,411	6
5	Oregon	1,263	13
6	Baylor	1,255	2
7	Wisconsin	1,232	10
8	North Carolina	1,145	12
9	Arizona	1,136	5
10	UCLA	1,115	11
11	Cincinnati	876	14
12	Virginia	875	9
13	West Virginia	861	7
14	Florida State	839	15
15	Kentucky	741	8
16	Purdue	537	23
17	Florida	530	24
18	Duke	514	21
19	South Carolina	493	19
20	Saint Mary's	468	18
21	Maryland	326	17
22	Butler	285	16
23	Creighton	207	22
24	Xavier	144	NR
25	SMU	107	NR

USA Today Coaches Poll

Rank	Team	Points	Previous
1	Gonzaga	789	1
2	Villanova	766	4
3	Kansas	685	2
4	Louisville	669	7
5	Wisconsin	627	9
6	Oregon	589	13
7	North Carolina	581	10
8	Baylor	574	3
9	UCLA	562	8
10	Arizona	552	5
11	Cincinnati	463	14
12	Kentucky	443	6
13	Virginia	385	11
14	West Virginia	349	12
15	Florida State	335	16
16	South Carolina	285	20
17	Florida	283	23
18	Purdue	257	24
19	Duke	253	21
20	Saint Mary's	248	19
21	Butler	162	15
22	Maryland	159	17
23	Creighton	90	22
24	Notre Dame	84	18
25	Xavier	75	25

Tracking The Mountaineers

Date	Associated Press	USA Today Coaches
Preseason	20	18
November 14	19	19
November 21	19	17
November 28	25	19
December 5	15	16
December 12	12	13
December 19	11	12
December 26	11	12
January 2	7	7
January 9	10	9
January 16	7	8
January 23	18	18
January 30	7	12
February 6	13	14

Pronunciation Guide

First Names	
	uh-LIE-juh
	É-sa
Jevon	Je-vohn
Lamont	luh-MAANT
Maciei	
Sagaba	SAG-uh-buh
Tarik	TUH-reek
Last Names	
Ahmad	AAh-muhd
Konate	Kuh-NUH-teh
Doutt	Pouto

More Team Assists

- The Mountaineers have won 72 of their last 103 conference games at the WVU Coliseum.
- West Virginia is 115-32 at the WVU Coliseum under Bob Huggins, including a 59-28 mark in league games.
- WVU is 524-152 (.781) all-time at the WVU Coliseum and 156-38 at the WVU Coliseum in the last 13 seasons.
- Under Bob Huggins at the WVU Coliseum, WVU is averaging 80.9 ppg while holding its opponents to 62.9 ppg.
- West Virginia is 102-26 in non-conference regular season games under Bob Huggins, including a 57-4 mark at home.
- West Virginia is 91-6 at home against non-conference teams in the last 14 years, including 72 of its last 76.
- West Virginia is 133-32 against non-conference teams in regular season games in the last 14 seasons.
- WVU has won 118 of its last 147 non-conference games and 123 of its last 153 non-league contests (includes postseason).
- Bob Huggins has made 22 Division I NCAA Tournament appearances.
- West Virginia made its 27th appearance in the NCAA Championship in 2015-16.
- Last season, WVU made its seventh NCAA apperance in the last nine years and ninth appearance in the last 12 years.
- WVU has made 12 postseason appearances in the last 13 years, including the NCAA Final Four in 2010.
- WVU has reached the Sweet 16 in six of its last 11 NCAA appearances: (2015, 2010, 2008, 2006, 2005 and 1998).
 - West Virginia's basketball staff has 65 years of Division I head coaching experience.

Carter, Miles Jr. Earn All-Big 12 Honors

- Junior guards Jevon Carter and Daxter Miles Jr. were named to the Preseason All-Big 12 Honorable Mention team. The two Mountaineers were two of the 10 Big 12 Conference players earning preseason recognition.
- Carter started all 35 games a year ago and finished fourth in the Big 12 in steals and 11th in assists.
- Carter earned a spot on the All Big 12 Defensive Team as a freshman and as a sophomore.
- Miles Jr. averaged 9.4 points per game, with 40 made 3-point field goals.
- He finished 11th in the Big 12 in steals per game a year ago.

Press Virginia

- Press Virginia is back in full swing for the Mountaineers for the third season in a row.
- West Virginia forced a school record 40 turnovers against Manhattan.
- All but six Mountaineer opponents have had at least 18 miscues this year, including three with more than 30.
- WVU has 15 or more steals eight times this season.
- The Mountaineers are forcing their opponents to turn it over on 29.5 percent of their possessions, tops in the country.
- In 2014-15, the Mountaineers led the country in forced turnovers, steals and offensive rebounds. Last season, West Virginia led the country in forced turnovers.
- WVU outrebounded its opponents on the offensive glass 575 to 312 in 2014-15 and 558 to 306 last season.
- WVU forced 30 or more turnovers in three games last season. WVU had at least seven steals in all but six games and forced 14 or more turnovers in all but five games.

WVU To Open 2017-18 Season in Germany

- West Virginia will open its 2017-18 basketball season in Germany against Texas A&M at Ramstein Air Base.
- The event is part of the Armed Forces Classic a series of Division I men's basketball college games that are televised from United States military bases around Veteran's Day as a morale event for service members.
- WVU and Texas A&M will meet on Nov. 10, 2017, and it will be televised by ESPN.

WVU Coliseum Renovations

- The 46-year-old WVU Coliseum received a \$23-million facelift in 2016.
- The concession stands doubled from 21 points of sale in the past to 40 points of sale.
- The concourse level is adorned with new graphics, more color and easily recognizable signage to help fans to get to their seating locations more rapidly.
- Twelve new Daktronics LED boards have been added inside the inner bowl to add more color to the arena.
- Forty-three high definition television monitors have been added throughout the concourse.
- There have been 140 more toilets and three restrooms added in the concouse.
- As part of a private gift of \$1.3 million, WVU's locker room and hallway received a signifant makover.
- Phase two of the Coliseum project will involve seating improvements to the arena's interior and will start at the conclusion of the 2016-17 basketball season.

Huggins Announces Recruiting Class

- Coach Bob Huggins inked five student-athletes to letters of intent during the November signing period.
- Teddy Allen, a 6-foot-5 wing from Mesa, Arizona, currently attends Boys Town High in Omaha, Nebraska.
- Derek Culver, a 6-foot-10 forward from Boardman, Ohio, currenty attends Warren G. Harding High.
- Wesley Harris, a 6-foot-8 forward from Jackson, Mississippi, currently attends Lawson State Community College in Birmingham, Alabama. He attended high school at Callaway High.
- D'Angelo Hunter, a 6-foot-7 wing from Louisville, Kentucky, currently attends Navarro College in Corsicana, Texas. He attended high school at Pleasure Ridge Park High.
- Brandon Knapper, a 6-foot-1 guard from South Charleston, West Virginia, currently attends Hargrave Military Academy in Chatham, Virginia. He attended high school at South Charleston High.





Record Book

Season Team Points & Season 1960 1971 1991 1967 2017 1958 1972 1966 1961 1961 1962	Per Game PPG 89.52 88.68 87.32 87.21 87.08 86.89 86.75 86.54 86.11 85.40
Season Team FG Perc Season 1989 1983 1982 1991 1985 1984 1976 1986 1977 2017 1978 1997 1979 1996 1966	entage FG% 51.42 49.31 49.24 49.00 48.71 48.25 48.04 48.03 47.99 47.81 47.59 47.81 47.59 47.30 47.07 46.88
Season Team Steal A Season 1998 1953 2017 2015 1991 1997 2016 1989 1952 1994 Season Assist-to-Turn Player Darris Nichols Darris Nichols Darris Nichols Darris Nichols Darris Nichols J.D. Collins Darris Nichols Juwan Staten	SPG 12.33 1150 11 .30 10.74 10.32 9.97 9.80 9.89 9.80 9.39 9.11 9.03
Johannes Herber	2006
Dana Perno	1979
Jevon Carter	2017
Jim Sottile	1952
Season Steals	Season
Player	1998
Damian Owens	1983
Greg Jones	1999
Elton Scott	1999
Jarrod West	1998
Greg Jones	1981
Alex Ruoff	2007
Steve Berger	1989
Darryl Prue	1988
Jevon Carter	2015
Javon Carter	2017
Darryl Prue	1987
Damian Owens	1997
Mike Boyd	1991
Mike Gansey	2006
Jevon Carter	2016
Season Steals Per Ga	me
Player	Season
Damian Owens	1998
Greg Jones	1883
Jevon Carter	2017
Elton Scott	1999
Jarrod West	1998
Steve Berger	1988
Greg Jones	1981
Mike Boyd	1991
Darryl Prue	1987
Damian Owens	1997

	•.	
Career Offensive Reb Player Kevin Jones Chris Brooks Pervires Greene Ricky Robinson Devin Williams Chris Moss Marcus Goree Da'Sean Butler Damian Owens Darryl Prue Nathan Adrian Wellington Smith Jonathan Holton Brent Solheim John Flowers Devin Ebanks	Years 2009-12 1998-91 1991-94 1991-94 2014-16 1997-00 2007-10 1995-98 1986-89 2014-16 2004-16 2014-16 2004-16 1995-98 2004-18 2004-18 2004-10 2004-10 2004-11 2009-10	Off, Reb. 450 304 299 292 284 270 266 230 223 228 218 206 195 192
Career 3-Point FG Ma		
Player Alex Ruoff Kevin Pittsnogle Patrick Beilein Da'Sean Butler Chris Leonard Darryl Bryant Frank Young Lionel Armstead Marsalis Basey Steve Berger Tracy Shelton Johannes Herber Seldon Jefferson Eron Harris Darris Nichols Jevon Carter Mike Gansey Kevin Jones Daxter Miles Jr. Jarod West Cyrus Jones Tyrone Sally Nathan Adrian Casey Mitchell Terry Henderson	Years 2006-09 2003-06 2003-06 2007-10 1989-92 2009-12 2004-07 1999-92 2009-12 2004-07 1999-92 1999-92 1999-93 2003-06 1995-97 2013-14 2005-08 2015- 1995-98 1995-98 1995-96 2002-05 2014- 2010-11 2013-14	3-FGM 261 253 242 205 197 186 169 145 139 133 133 133 133 133 127 127 110 109 108 108 106 103 93 89
Career Steals		
Player Greg Jones Damian Owens Darryl Prue Steve Berger Mike Boyd Jevon Carter Alex Ruoff Marsalis Basey Tracy Shelton Johannes Herber	Years 1980-83 1995-98 1986-89 1987-90 1991-94 2015- 2006-09 1991-94 1989-93 2003-06	Steals 251 244 230 214 205 192 189 182 159 158
Career Steals Per Ga	me	
Player Damian Owens Jevon Carter Greg Jones Mike Boyd Jonathan Hargett Seldon Jefferson Daryl Prue Steve Berger Mike Gansey Elton Scott	Years 1995-98 2015- 1980-83 1991-94 2002 1995-97 1986-89 1987-90 2005-06 1998-99	SPG 2.10 2.06 1.86 1.85 1.82 1.81 1.75 1.75 1.70
Career Games Played	1	
Player Da'Sean Butler Joe Mazzulla John Flowers Darris Nichols Wellington Smith Kevin Jones Darryl Bryant Gary Browne Johannes Herber Patrick Beilein Kevin Pittsnogle J.D. collins Darryl Prue Alex Ruoff Nathan Adrian Dale Blaney Darryl Pinckney	Years 2007-10 2007-11 2008-11 2005-08 2007-10 2009-12 2009-12 2012-15 2003-06 2003-06 2003-06 2003-06 1986-89 2006-09 2014-17 1983-86 1984-87	GP 146 145 142 141 140 139 135 129 128 128 128 128 128 128 128 128 128 128



A/T Ratio 3.92 3.44 2.91 2.83 2.80 2.74 2.55 2.54 2.54

> **SPG** 3.03 2.90 **2.87** 2.72 2.33 2.19 2.18 2.10 2.10 2.10

The Last Time ...

Team Scoring

West Virginia scored 100 or more points: 112 vs. UMKC (12/17/16) West Virginia scored 90 or more points: 92 at Oklahoma State (12/30/16) West Virginia scored 50 or less points: 49 vs. Texas (1/20/16) West Virginia scored 40 or less points: 39 vs. Kentucky (3/26/15) West Virginia shot 60 percent or better from the floor: 61.0 (36-of-59) vs. Auburn (12/5/07) West Virginia shot 50 percent or better from the floor: 55.0 (33-of-60) at Oklahoma State (12/30/16) West Virginia shot 70 percent or better from 3-point range: 70.0 (7-of-10) at TCU (2/9/13) West Virginia made 40 or more field goals: 41 vs. UMKC (12/17/16) West Virginia made 45 or more field goals: 45 vs. Maryland Eastern Shore (11/27/07) West Virginia made 10 or more 3-pointers: 12 vs. Oklahoma State (2/4/17) West Virginia made 15 or more 3-pointers: 15 vs. New Hampshire (11/20/16) West Virginia made 30 or more free throws: 30 vs. Manhattan (11/28/16) Opponent scored 90 or more points: 91 by Kansas (3/2/13) Opponent scored 100 or more points: 105 by Wake Forest (3/19/05) Opponent scored less than 50 points: 37 by Western Carolina (12/7/16) Opponent scored less than 40 points: 37 by Western Carolina (12/7/16) Opponent shot 60 percent or better from the floor: 62.5 (25-of-40) by Oklahoma State (2/4/17) Opponent shot 50 percent or better from the floor: 62.5 (25-of-40) by Oklahoma State (2/4/17) Opponent shot under 25 percent from the floor: 25.0 (13-of-52) by Bethune-Cookman (11/23/15) Opponent shot 60 percent or better from 3-point range: 60.0 (9-of-15) by Kansas (3/12/16) Opponent made 40 or more field goals: 40 by Massachusetts (1/27/95) Oppponent made 45 or more field goals: 46 by Notre Dame (1/25/78) Opponent made 10 or more 3-pointers: 10 by Iowa State (1/31/17) Opponent made 15 or more 3-pointers: 15 by Villanova (1/8/06) Opponent made 30 or more free throws: 32 by Texas Tech (1/23/16)

Team Rebounding

West Virginia had 50 or more rebounds: 50 vs. TCU (2/13/16) West Virginia had 60 or more rebounds 62 vs. Loyola (12/2/13) Opponent had 50 or more rebounds: 51 by Kentucky (3/27/10)

Other Statistics West Virginia had 20 or more assists: 22 vs. Kansas (1/24/17) West Virginia had 25 or more assists: 29 vs. Mississippi Valley State (11/14/16) Virginia had 10 or more steals: West 11 vs. Texas A&M (1/28/17) West Virginia had 15 or more steals: 15 vs. Baylor (1/10/17) West Virginia had five or more blocked shots: 9 vs. Oklahoma (1/18/17) West Virginia had 10 or more blocked shots: 10 vs. Oakland (12/19/12) West Virginia had 20 or more turnovers: 20 vs. Kansas (3/12/16) Opponent had 20 or more assists: 22 by Iowa State (2/26/14) Opponent had 25 or more assists: 29 by Kansas (3/2/13) Opponent had 10 or more steals: 12 by Kansas State (1/21/17) Opponent had 15 or more steals: 16 by Stephen F. Austin (3/18/16) Opponent had five or more blocked shots: 7 by Texas A&M (1/28/17) Opponent had 10 or more blocked shots: 10 by Temple (11/25/16) Opponent had 25 or more turnovers: 29 by Baylor (1/10/17) National Rankings

West Virginia beat a Top 25 team at home: West Virginia 85, No. 2 Kansas 69 (1/24/17) West Virginia beat a Top 10 team at home: West Virginia 85, No. 2 Kansas 69 (1/24/17) West Virginia beat a Top 5 team at home: West Virginia 85, No. 2 Kansas 69 (1/24/17) West Virginia beat a No. 1 team at home: West Virginia 89, No. 1 Baylor 68 (1/10/17) West Virginia beat a Top 25 team away from home: West Virginia 66, No. 6 Virginia 57 (12/3/16) West Virginia beat a Top 10 team away from home: West Virginia 66, No. 6 Virginia 57 (12/3/16) West Virginia beat a No. I team away from home: West Virginia 94, No. 1 Duke 90 (2/27/66), Charleston, W.Va. West Virginia was ranked in the AP Top 25: No. 13 on Feb. 6, 2017 West Virginia was ranked in the AP Top 15: No. 13 on Feb. 6, 2017 West Virginia was ranked in the AP Top 5: No. 5 on Feb. 8, 2010 West Virginia was ranked No. 1 by AP:

March 11, 1958

Played An Overtime Game:

Oklahoma 89, West Virginia 87 (1/18/17) Played A Double-Overtime Game: West Virginia 87, Kansas State 83 (1/2/16) Played A Triple-Overtime Game: Pitt 98, West Virginia 95 (2/12/10)

The Last Time ...

Individual Scoring West Virginia player scored 30 or more points: 31 by Devin Williams vs. Kansas (3/12/16) West Virginia player scored 35 or more points: 35 by Juwan Staten vs. Kansas State (2/1/14) West Virginia player scored 40 or more points: 43 by Da'Sean Butler vs. Villanova (2/13/09) Virginia player made 15 or more field goals: 15 by Damian Owens vs. Dayton (11/30/97) West Virginia player made five or more 3-pointers: 6 by Lamont West vs. Oklahoma State (2/4/17) West Virginia player made 10 or more free throws: 14 by Jaysean Paige vs. Kansas (1/12/16) Opponent player scored 30 or more points: 33 by Thomas Walkup of Stephen F. Austin (3/18/16) Opponent player scored 35 or more points; 41 by Andrew Wiggins of Kansas (3/8/14) Opponent player scored 40 or more points: 41 by Andrew Wiggins of Kansas (3/8/14) Opponent player scored 50 or more points: 55 by Austin Carr of Notre Dame (2/21/70) Opponent player made 10 or more field goals: 10 by Kendrick Ray of Kennesaw State (12/5/15)

Opponent player made five or more 3-pointers: 5 by Matt Thomas of Iowa State (1/31/17) Opponent player made 10 or more free throws: 19 by Thomas Walkup of Stephen F. Austin (3/18/16)

Individual Rebounding

West Virginia player had 10 or more rebounds: 11 by Nathan Adrian at Iowa State (1/31/17)
West Virginia player had 15 or more rebounds: 17 by Devin Williams vs. Stephen F. Austin (3/18/16)
West Virginia player had 20 or more rebounds: 20 by Maurice Robinson vs. City College of NY (12/7/77)
Opponent player had 10 or more rebounds: 18 by Tyler Davis of Texas A&M (1/28/17)
Opponent player had 15 or more rebounds: 18 by Tyler Davis of Texas A&M (1/28/17)
Opponent player had 20 or more rebounds: 20 by Gerald Jordan of Pitt (1/6/96)
Other Statistics
West Virginia player had 10 or more assists:

10 by Tarik Phillip vs. Stetson (11/20/15) West Virginia player had five or more steals: 5 by Jevon Carter at Kansas State (1/21/17) West Virginia player had five or more blocked shots: 5 by Brandon Watkins vs. Texas (1/13/14) Opponent player had 10 or more assists: 10 by Deonte Burton of Iowa State (1/31/17) Opponent player had five or more steals: 5 by Andrew Wiggins of Kansas (3/8/14) Opponent player had five or more blocks: 5 by Obi Enechionyia of Temple (11/25/16) Three WVU players scored 20 points in the same game: Eron Harris (28), Juwan Staten (24) and Devin Williams (22) vs. Kansas (3/8/14) Two WVU players grabbed 10 rebounds in the same game: Devin Williams (15) and Jonathan Holton (11) at Oklahoma State (2/27/16)

Seven WVU players scored double figures in the same game: Nathan Adrian (13). Esa Ahmad (12). Daxter Miles Jr. (12). Brandon Watkins (12). Jevon Carter (10). Teyvon Myers (10) and Lamont West (10) vs. UMKC (12/17/16)

Six WVU players scored double figures in the same game: Esa Ahmad (14), Lamont West (13), Nathan Adrian (12), Jevon Carter (12), Teyvon Myers (11) and Tarik Phillip (10) vs. New Hampshire (11/20/16)

Five WVU players scored double figures in the same game: Nathan Adrian (15). Teyvon Myers (12). Lamont West (12). Esa Ahmad (10 and Jevon Carter (10) vs. Mississippi Valley State (11/14/16)



sBasketball 🛛 💟 @WVUHoops #HailWV

ency

5

.9

.9

2

9

9

3

.5

30

Media Information

2016-17 Radio Affiliates

Mountaineer Sports Network from IMG

The Mountaineer Sports Network from IMG will provide live radio coverage via satellite on more than 30 stations statewide and throughout the East. The broadcasts can also be heard live on the Internet at WVUsports.com. Tony Caridi will handle the play-by play, joined by analyst Jay Jacobs. Also, WVUsports.com will archive sound from Coach Huggins' weekly press conferences, features and other information about Mountaineer basketball.

Media Services

Updated game notes and statistics will be available on the Internet at WVUsports.com. Game notes will be posted on the web no later than 5 p.m. the day before the game.

Interview Schedule

Contact the WVU Athletic Communications Office for the monthly interview schedule.

Big 12 Teleconference

The first installment of the Big 12 teleconference began on Dec. 12. Other dates remaining are Feb. 9, Feb. 16, Feb. 23, March 6 and March 13. Coach Huggins' time is 11:32 a.m. Contact the Big 12 Conference to access the call.

Postgame Procedures

The WVU locker room is closed to the media. Per Big 12 regulations, following a 10-minute cooling off period, the visiting coach will address the media in the interview room. Coach Huggins will address the media in the interview room, following his postgame radio show.

Mountaineer players are available in the interview area during Coach Huggins' radio show.

Bigl2Sports.com

The Big 12 Conference maintains its website at Big12Sports.com. It also maintains a presence on Facebook (facebook.com/Big 12), Twitter (@Big12Conference) and YouTube (youtube.com/Big12Conference).

	nes	
Market	Station	Frequ
Beckley	WAXS-FM	94
Bluefield	WHAJ-FM	104
Charleston	WMXE-FM	100
Clarksburg	WPDX-FM	104
Cumberland, Md.	WCBC-AM	127
Fairmont	WRLF-FM	94
Fairmont	WTCS-AM	149
Fisher	WELD-FM	101
Hinton	WMTD-FM	102
Huntington	WWQB-FM	102
Keyser	WCBC-FM	107
Kingwood	WKMM-FM	96
Logan	WVOW-AM	129
Logan	WVOW-FM	101
Martinsburg	WEPM-AM	134
Morgantown	WZST-FM	100
Mullens	WKQR-FM	92
New Martinsville	WETZ-AM	133
New Martinsville	WYMJ-FM	99
Parkersburg	WADC-AM	105
Petersburg	WQWV-FM	103
Ripley	WCEF-FM	98
Roanoke, Va.	WFJX-AM	91
Ronceverte	WRON-FM	103
Spencer	WVRC-AM	140
Spencer	WVRC-FM	104
St. Mary's	WJAW-AM	63
Summersville	WKQV-FM	105
Sutton	WDBS-FM	97
Weirton	WEIR-AM	143
Wheeling	WBBD-AM	14C



sports · entertainment · media

		WV	U	Oklahoma
GAMES PLAYED		23		22
SCORING		200	3	1652
points per game		87.	1	75.1
scoring margin		+20.	6	-0.5
FIELD GOALS-ATT		710-14	85	580-1348
field goal pct		.478	3	.430
3 POINT FG-ATT		183-4	99	147-407
3-point FG pct		.36	7	.361
3-point FG made per	game	8.0)	6.7
FIELD GOALS-ATT (OPPONE	ENT)	523-12	218	575-1345
field goal pct		.429	9	.428
3 POINT FG-ATT (OPPONEN	IT)	155-4	45	189-524
3-point FG pct		.348		.361
3-point FG made per	game	6.7		8.6
FREE THROWS-ATT		400-601		345-481
free throw pct		.66	6	.717
REBOUNDS		848	3	828
rebounds per game		36.9	9	37.6
rebounding margin		+2.3	}	-0.2
ASSISTS		409	9	253
assists per game		17.8	3	11.5
TURNOVERS		269	Ð	313
turnovers per game		11.7		14.2
turnover margin		+10.0	6	-0.1
assist/turnover ratio		1.5		0.8
STEALS		260	כ	156
steals per game		11.3		7.1
BLOCKS		108		103
blocks per game		4.7		4.7
STREAK		LI		L5
SCORE BY PERIODS	lst	2nd	ОТ	Total
West Virginia	977	1007	19	2003

WVU In The Big 12 (Through February 5)

Oklahoma

Scoring Offense (2nd)	
Scoring Defense (4th)	
Scoring Margin (1st)	+20.6
Free Throw Percentage (7th)	
Field Goal Percentage (4th)	
Field Goal Percentage Defense (8th)	
3-Point Field Goal Percentage (6th)	
3 Point Field Goal Percentage Defense (5th)	
Rebounding (6th)	
Rebounding Defense (7th)	
Rebounding Margin (6th) Blocked Shots (4th) Assists (1st) Steals (1st) Turnover Margin (1st)	+2.3
Blocked Shots (4th)	
Assists (lst)	
Steals (1st)	
Turnover Margin (1st)	+10.6
Assist/Turnover Ratio (1st)	
Offensive Rebounds (1st)	
3-Point Field Goals Made (4th)	

764

840 48

1652

Scoring

None	
Rebounding	
Nathan Adrian (10th)	6.4
Field Goal Percentage	
Esa Ahmad (9th)	
Assists	
Jevon Carter (6th)	4.5
Free Throw Percentage	
Nathan Adrian (10th)	
Steals	
Jevon Carter (1st)	
Jevon Carter (1st) Tarik Phillip (9th)	
Blocked Shots	
Sagaba Konate (8th)	14
Assist-to-Turnover Ratio	
Jevon Carter (3rd)	25
Nothan Advian (7th)	ر.2
Nathan Adrian (7th)	Z.I
Offensive Rebounds	
Nathan Adrian (3rd)	

Numerical

West Virginia 2016-17 Roster

пит	ericai					
No.	Player	Pos.	Ht.	Wt.	CI.	Hometown (High School/Last School)
0	Teyvon Myers	G	6-2	185	Sr.	Brooklyn, N.Y. (Grover Cleveland HS [Calif.]/Williston State College)
2	Jevon Carter	G	6-2	200	Jr.	Maywood, III. (Proviso East HS)
3	James Bolden	G	6-0	160	r-Fr.	Covington, Ky. (Holmes HS)
4	Daxter Miles Jr.	G	6-3	200	Jr.	Baltimore, Md. (Dunbar HS/Notre Dame Prep [Mass.])
11	Nathan Adrian	F	6-9	235	Sr.	Morgantown, W.Va. (Morgantown HS)
12	Tarik Phillip	G	6-3	195	Sr.	Brooklyn, N.Y. (Queen City Prep [N.C.]/Independence CC)
13	James Long	G	5-11	180	Sr.	Charleston, W.Va. (Woodberry Forest School/Wofford)
14	Chase Harler	G	6-3	200	Fr.	Moundsville, W.Va. (Wheeling Central HS)
15	Lamont West	F	6-8	215	r-Fr.	Cincinnati, Ohio (Miller Grove HS [Ga.])
20	Brandon Watkins	F	6-9	225	Sr.	Decatur, Ga. (Grady HS)
21	Logan Routt	F	6-11	250	r-Fr.	Cameron, W.Va. (Cameron HS)
23	Esa Ahmad	F	6-8	225	So.	Cleveland, Ohio (Shaker Heights HS)
25	Maciej Bender	F	6-10	240	Fr.	Warsaw, Poland (Mountain Mission School)
45	Elijah Macon	F	6-9	240	Jr.	Columbus, Ohio (Huntington Prep/Brewster Academy)
50	Sagaba Konate	F	6-8	250	Fr.	Bamako, Mali (Kennedy Catholic HS)

Head Coach: Bob Huggins (West Virginia, '77), 10th Season at WVU, 35th Overall Associate Head Coach: Larry Harrison (Pitt, '78), 10th Season at WVU Assistant Coach: Ron Everhart (Virginia Tech, '85), Fifth Season at WVU Assistant Coach: Erik Martin (Cincinnati, '93), 10th Season at WVU Assistant to the Head Coach: Billy Hahn (Maryland, '75), 10th Season at WVU Coordinator of Basketball Operations: Josh Eilert (Kansas State, '04), 10th Season at WVU

Coordinator of Player Development: Jay Kuntz (West Virginia, 12), Second Season at WVU Graduate Assistant: Richard Romeo III (West Virginia, 16), First Season at WVU



Tale of the Tape

Oklahomo



Nathan Adrian Highs

	Sea	ason	Car	eer
Minutes	40	Texas Tech/I-3	40	Texas Tech/1-3-17
Points	23	lowa State/1-31	23	lowa State/1-31-17
Rebounds	14	Miss. Valley St./11-1	4 14	Miss. Valley St./11-14-16
Assists	6	Miss. Valley St./11-1	4 6	Miss. Valley St./11-14-16
Turnovers	4	Kansas State/1-21	4	two times
Blocks	2	two times	3	Georgia Southern/11-21-13
Steals	3	two times	3	nine times
FGM	7	two times	7	two times
FGA	13	two times	13	two times
FG% .700 (7	-10)	two times	1.000 (4-4)	Mount St. Mary's/11-8-13
3FGM	3	two times	4	two times
3FGA	6	Oklahoma/1-18	9	Texas/2-15-14
3FG% 1.000 (3-3)	Kansas/1-24	1.000 (3-3)	two times
FTM	7	lowa State/1-31	7	lowa State/1-31-17
FTA	9	Baylor/1-10	9	Baylor/1-10-16
FT% 1.000 (5	5-5)	Manhattan/11-28	1.000 (5-5)	Manhattan/11-28-16

• Has appeared in 126 career games, with 61 starts

West Virginia (2016-17)

- Posted his second career double-double with a career-high 23 points and 11 rebounds at Iowa State
- Had 11 points, including 3-of-3 shooting from 3, in the win over Kansas
- Scored 14 points to go with seven rebounds against Oklahoma
- Posted a career-high 22 points with six rebounds and three steals in win against No. 1 Baylor
- Scored 10 points and had six rebounds in a career high 40 minutes at Texas Tech
- Had nine points and seven rebounds in a career-high 36 minutes at Oklahoma State
- Finished with nine points, eight rebounds, three assists and three steals against Northern Kentucky
 Posted a team-high 13 points in the win over UMKC
- Finished with 10 points, five rebounds, four assists and two steals at Virginia
- Had 15 points, seven rebounds (five offensive) and five assists against Manhattan
- Posted 13 points with seven rebounds and four assists against Temple
- Team-high 13 points to go with eight rebounds in the win over Illinois in the NIT Season Tip-Off
- Scored 12 points with seven rebounds (five offensive) and four assists against New Hampshire
- First career double double with 15 points, 14 rebounds, six assists against Mississippi Valley State
- Team high 13 points in the opener against Mount St. Mary's

West Virginia (2015-16)

- Named to the Academic All-Big 12 Men's Basketball Second Team
- Appeared in all 35 games, starting 16 contests
- Averaged 4.5 points and 3.1 rebounds per game
- Averaged 18.1 minutes per contest
- Shot 48.8 percent from the field and 40.7 percent from 3-point range
- Had 32 assists, seven blocks and 28 steals
- Had four games in double figures
- Had a season-high 13 points on 6-of-8 shooting with three assists and two steals vs. Texas Tech
- Had 11 points and nine rebounds in the win over Baylor

West Virginia (2014-15)

- Named to the Academic All-Big 12 Men's Basketball First Team
- Appeared in all 35 games, starting four contests
- Averaged 2.8 points and 2.5 steals per contest
- Averaged 15.4 minutes per game
- Recorded 34 assists, 14 blocks and 28 steals
- Had a career best five assists against Baylor in the Big 12 Championship

West Virginia (2013-14)

- Named to Academic All-Big 12 Rookie Team
- Appeared in all 33 contests, starting 18 contests
- Averaged 5.4 points and 2.9 rebounds per game
- Averaged 18.9 minutes per game
- Shot 41.6 percent from the field and 35.8 percent from 3-point range
- Finished with 39 3 point field goals, tied for the sixth most by a WVU freshman in school history
- Had 20 blocks, 30 steals and 24 assists
- Posted six games in double figures

							Adrian, N	athan												
			Total		3-Point		F-Throw	s		Rebo	ounds								Scori	ng
Season	gp-gs	min/avg	fg-fga	pct	fg-fga	pct	ft-fta	pct	off	def	tot	avg	pf	fo	ast	to	blk	stl	pts	avg
2013-14	33-18	625/18.9	64-154	.416	39-109	.358	12-18	.667	47	50	97	2.9	93	5	24	15	20	30	179	5.4
2014-15	35-4	539/15.4	35-114	.307	11-62	.177	17-26	.654	51	37	88	2.5	83	2	34	26	14	28	98	2.8
2015-16	35-16	635/18.1	60-123	.488	22-54	.407	17-30	.567	53	56	109	3.1	103	3	32	28	7	28	159	4.5
2016-17	23-23	668/29.0	82-183	.448	24-73	.329	62-83	.747	72	75	147	6.4	48	0	70	34	7	30	250	10.9
TOTAL	126-61	2467/19.6	241-574	.420	96-298	.322	108-157	.688	223	218	441	3.5	327	10	160	103	48	116	686	5.4





ESA AHMAD

6-8 | 225 | F | So.

Shaker Heights HS Shaker Heights, Ohio



Esa Ahmad Highs

ison	Car	eer
Virginia/12-3	34	Virginia/12-3-16
Kansas/1-24	27	Kansas/1-24-17
two times	8	three times
Texas A&M/1-28	6	Texas A&M/1-28-17
Texas/1-14	5	three times
three times	2	eight times
Manhattan/11-28	5	Manhattan/11-28-16
Kansas/1-24	10	Kansas/1-24-17
Kansas/1-24	17	Kansas/1-24-17
Manhattan/11-28	1.000 (7-7)	Manhattan/11-28-16
Texas A&M/1/28	2	two times
two times	4	two times
two times	1.000 (2-2)	Stephen F. Austin/3-18-16
Kansas/1-24	7	Kansas/1-24-17
Texas A&M/1-28	12	Texas A&M/1-28-17
Virginia/12-3	1.000 (6-6)	TCU/2-13-16
	Virginia/l2-3 Kansas/l-24 two times Texas A&M/l-28 Texas/l-14 three times Manhattan/l-128 Kansas/l-24 Manhattan/l1-28 Texas A&M/l/28 two times two times Kansas/l-24 Texas A&M/l-28	Virginia/l2·3 34 Kanasa/l-24 27 two times 8 Texas A&M/l-28 60 Texas A&M/l-28 5 three times 2 Manhattan/ll-28 10 Kanasa/l-24 10 Kanasa/l-24 10 Manhattan/ll-28 1000 (7-7) Manhattan/ll-28 1000 (2-2) Kanasa/l-24 1000 (2-2) Kanasa/l-24 7 Texas A&M/l-28 12

• Has appeared in 57 career games, starting all 57

West Virginia (2016-17)

- Scored 14 points at Iowa State
- Had 14 points and a career high six assists against Texas A&M
- Had his best game as a Mountaineer with a career high 27 points and five rebounds vs. Kansas
- Scored 16 points on 7 of 11 shooting with five rebounds and two steals against TCU
- Posted a team high 13 points at Texas Tech
- Had nine points at Oklahoma State
- Scored 12 points on 5 of 8 shooting against Northern Kentucky
- Finished with a game high 17 points against Radford
- Scored 12 points with two steals against UMKC
- Finished with 12 points and grabbed seven rebounds against VMI
- Had 14 points and eight rebounds (six offensive) against Western Carolina
- Scored nine points and seven rebounds at Virginia, including a late 3 pointer to put WVU ahead
- Scored 19 points and a career high five steals against Manhattan
- Posted 19 points on 8-of-13 shooting with six rebounds against Temple
- Scored nine points against Illinois in the NIT Season Tip-Off
- Had 14 points and eight rebounds against New Hampshire
- Had 10 points and five rebounds against Mississippi Valley State
- Scored eight points in the season opener against Mount St. Mary's

West Virginia (2015-16)

- Started all 34 games in which he played
- Averaged 4.9 points and 2.7 rebounds per contest
- Averaged 18.1 minutes per contest
- Shot 44.6 percent from the field
- Had 50 assists, 19 blocks and 28 steals
- Scored 10 points against Stephen F. Austin in the NCAA Tournament
- Had six points against Kansas in the Big 12 Championship
- Scored five points against TCU in the Big 12 Championship
- Finished with eight points and two blocks at Baylor
- Had six points, four rebounds, two assists and two blocks against Texas Tech
- Posted a season-high 14 points with five rebounds against TCU
- Scored nine points on 4-of-5 shooting at Iowa State
- Missed the home game against Kansas State with a knee sprain
- Finished with seven points against Eastern Kentucky
- Scored eight points with five rebounds and four assists against Bethune-Cookman
- Scored II points with eight rebounds and four assists against Stetson
- Started his first collegiate game against Northern Kentucky, finished with seven points

High School

- Led his team to the Northeast Ohio Conference Valley Division and a regional final appearance
- Averaged 26.5 points, 11.5 rebounds, 3.5 assists, 2.0 blocks and 2.0 steals as a junior
- Named Player of the Year for the Northeast Lakes District and by the Associated Press for Division I in Ohio for two consecutive years
- Named Player of the Year by Cleveland.com two years in a row
- Named to the Associated Press Division I All-Ohio Boys Basketball First Team for two years
- Named to the Associated Press Division I All-Ohio Boys Basketball Second Team as a sophomore
- Ranked in the Top 45 in the Class of 2015 by ESPN.com

							Ahmad,	Esa												
			Total		3-Point		F-Throw	s		Rebo	ounds								Scorir	ng
Season	gp-gs	min/avg	fg-fga	pct	fg-fga	pct	ft-fta	pct	off	def	tot	avg	pf	fo	ast	to	blk	stl	pts	a١
2015-16	34-34	617/18.1	54-121	.446	4-18	.222	53-85	.624	37	54	91	2.7	61	0	50	48	19	28	165	4
2016-17	23-23	552/24.0	96-192	.500	10-29	.345	67-104	.644	47	52	99	4.3	45	0	39	39	15	28	269	11
TOTAL	57-57	1169/20.5	150-313	.479	14-47	.298	120-189	.635	84	106	190	3.3	106	0	89	87	34	56	434	7



MACIEJ BENDER 6-10 | 240 | F | Fr.

Mountain Mission School Warsaw, Poland



Maciej Bender Highs Season

Minute	s 12	Radford/12-20
Points	9	Miss. Valley St./11-14
Rebour	nds 4	three times
Assists	2	Manhattan/11-28
Turnov	ers 1	four times
Blocks	2	Radford/12-20
Steals	1	two times
FGM	3	Miss. Valley St./11-14
FGA	5	Manhattan/11-28
FG%	1.000 (1-1)	two times
3FGM	1	Miss. Valley St./11-14
3FGA	1	four times
3FG%	1.000 (1-1)	Miss. Valley St./11-14
FTM	3	Western Carolina/12-7
FTA	4	two times
FT%	.750 (3-4)	Western Carolina/12-7

• Has appeared in 15 career games

West Virginia (2016-17)

- Scored two points with a block and a steal against Oklahoma
- Finished with two points at Texas
- Scored three points with four rebounds and two blocks against Radford
- Had four rebounds in five minutes against UMKC
- Scored five points in nine minutes of action against Western Carolina
- Had four points and two assists against Manhattan
- Scored four points and grabbed four rebounds against Illinois in the NIT Season Tip Off
- Scored nine points in 10 minutes against Mississippi Valley State
- Saw nine minutes of action in his first collegiate game against Mount St. Mary's

High School

- Signed with WVU during the November signing period
- Played for Poland at the U20 European Championships Division B group in Chalkida, Greece in the summer of 2016

• Was invited to the Poland Senior National Team training camp and was the youngest player from Poland invited to the camp

- Had nine points and 10 rebounds against Russia
- Double double with 11 points and 10 rebounds against Iceland
- Had seven points and nine rebounds against Belarus
- Averaged 8.3 points and 7.7 rebounds during the U20 European Championships
- Attended Mountain Mission School in Grundy, Virginia
- Averaged 10.8 points and 7.0 rebounds per game as a senior
- Scored 390 points while shooting 51 percent from the field
- Played for coach Pawel Mrozik at Mountain Mission
- Averaged 12.5 points, 7.5 rebounds and 1.1 blocks per game as a junior
- Played on Poland's U18/19 team at the 2015 European Championships
- Averaged 7.4 points and 3.7 rebounds per game, shooting 51.2 percent from the field
- Played AAU basketball for the West Virginia Wildcats Select

							Bender, I	Maciej												
			Total		3-Point		F-Throw	rs		Rebo	unds								Scorir	ng
Season	gp-gs	min/avg	fg-fga	pct	fg-fga	pct	ft-fta	pct	off	def	tot	avg	pf	fo	ast	to	blk	stl	pts	avg
2016-17 TOTAL	15-0 15-0	97/6.5 97/6.5	12-29 12-29	.414 .414	1-5 1-5	.200 .200	9-16 9-16	.563 .563	9 9	11 11	20 20	1.3 1.3	10 10	0 0	4 4	4 4	5 5	2 2	34 34	2.3 2.3



(7) @WVUHoops #HailWV

JAMES BOLDEN 6-0 | 160 | G | r-Fr.

Holmes HS Covington, Ky.



James Bolden Highs

		45011
Minute	es 14	Mount St. Mary's/11-11
Points	9	VMI/12-10
Rebou	inds 4	Manhattan/11-28
Assists	5 2	New Hampshire/11-20
Turno	vers 3	Manhattan/11-28
Blocks	1	Radford/12-20
Steals	2	Manhattan/11-28
FGM	3	two times
FGA	5	three times
FG%	1.000 (1-1)	two times
3FGM	3	VMI/12-10
3FGA	5	VMI/12-10
3FG%	1.000 (1-1)	two times
FTM	2	Northern Kentucky/12-23
FTA	2	three times
FT%	1.000 (2-2)	Northern Kentucky/12-23

• Has appeared in 15 career games

West Virginia (2016-17)

- Scored eight points, including 2-of-3 from 3, in five minutes at Iowa State
- Had three points against Texas A&M
- Scored three points in the win over No. 1 Baylor
- Finished with nine points on 3-of-5 shooting from 3-point range against VMI
- Scored five points against Western Carolina
- \bullet Had five points, four rebounds and two steals against Manhattan
- Scored six points on 2-of-3 shooting from 3 against New Hampshire
- Had five points against Mississippi Valley State
- Scored six points in his first collegiate game on 2-of-4 from 3-point range vs. Mount St. Mary's

West Virginia (2015-16)

• Sat out in 2015-16 after tearing the ACL in his right knee in September 2015

High School

Averaged 19.2 points, 4.8 rebounds and 3.9 assists per game and led Holmes High to a third straight
Ninth Region finals appearance

- Shot 46.3 percent from the floor, including 33.8 percent on 3-pointers (69 of 204)
- Finished career with 2,024 points, 464 rebounds, 402 assists and 227 steals
- Averaged 20.8 points, 3.9 rebounds, 3.4 assists and 1.8 steals as a junior
- Led his team to the finals of the Ninth Region tournament, falling to eventual state champion
 Covington Catholic
- Shot 35.2 percent from 3-point range and 82 percent at the free throw line
- One of three juniors to make the Louisville Courier-Journal's All-State First Team and one of two
- sophomores to make the first team in 2013. Made All-State First Team as a senior

Named to the Lexington Herald-Leader's Boys All-State Basketball First Team as a senior, junior and sophomore

• Two-time Player of the Year by the Northern Kentucky Boys' Basketball Coaches Association and the Cincinnati Enquirer

- Three-time selection to the Kentucky All-State Basketball Team
- Averaged 18.5 points, 4.0 assists, 4.6 rebounds and 2.6 steals as a sophomore
- Shot 42 percent from 3-point line and 80 percent from the foul line as a sophomore
- Holmes High finished the 2012-13 season with a 32-3 record and a spot in Kentucky's Sweet 16 round

(V) @WVUHoops #HailWV

- Played for coach Mark Listerman
- Played AAU basketball for the Kentucky Travelers

							Bolden, J	ames												
Season	gp-gs	min/avg	Total fg-fga	pct	3-Point fg-fga	pct	F-Throws ft-fta	s pct	off	Rebou def	unds tot	avg	Df	fo	ast	to	blk	stl	Scori pts	•
2016-17 TOTAL	15-0 15-0	107/7.1 107/7.1	20-40 20-40	.500 .500	14-30 14-30	.467 .467	3-6 3-6	.500 .500	5 5	10 10	15 15	1.0 1.0	14 14	0 0	5 5	6 6	1 1	5 5	57 57	3.8 3.8



JEVON CARTER

6-2 | 200 | G | Jr.

Proviso East HS Maywood, III.



Jevon Carter Highs

	Sea	ison	Ca	reer
Minutes	40	Texas Tech/1-3	40	Texas Tech/1-3-17
Points	23	Oklahoma/1-18	28	VMI/11-26-14
Rebounds	s 11	Oklahoma/1-18	11	Oklahoma/1-18-17
Assists	9	Kansas/1-24	9	Kansas/1-24-17
Turnovers	4	Oklahoma/1-18	5	four times
Blocks	1	four times	3	Stephen F. Austin/3-18-16
Steals	6	two times	6	four times
FGM	9	Oklahoma/1-18	12	VMI/11-26-14
FGA	18	Oklahoma/1-18	18	Oklahoma/1-18-17
FG% 1.0	00 (5-5)	Radford/12-20	1.000 (5-5)	Radford/12-20-16
3FGM	4	Texas A&M/1-28	7	Baylor/2-28-15
3FGA	9	Oklahoma/1-18	13	Baylor/2-28-15
3FG% 1.	000 (1-1)	Radford/12-20	1.000 (2-2)	Kansas/1-12-16
FTM	6	Kansas State/1-21	7	N. Kentucky/11-13-15
FTA	8	Kansas State/1-21	8	Kansas State/1-21-17
FT% 1.0	00 (5-5)	Virginia/12-3	1.000 (7-7)	N. Kentucky/11-13-15

• Has appeared in 93 games, starting 62

West Virginia (2016-17)

- Preseason All-Big 12 Honorable Mention
- Posted a game high 19 points to go with nine rebounds against Texas A&M
- Nearly had a triple-double with nine points, eight rebounds and nine assists vs. Kansas
- Second double-double in as many games with 14 points and 10 rebounds at Kansas State
- First career double-double with 23 points, 11 rebounds and six assists against Oklahoma
- Naismith Men's Basketball Player of the Week on Jan. 16
- Posted 17 points for the second consecutive game at Texas
- Had 17 points, seven assists and five steals in the win over No. 1 Baylor
- Scored 13 points, including three 3-point field goals in the second half, against TCU
- Scored 11 points, with six assists and four steals in a career-high 40 minutes at Texas Tech
- Finished with 15 points, six assists and four steals at Oklahoma State
- Had 11 points, seven rebounds, four assists and four steals against Northern Kentucky
- Scored 15 points on 5 of 5 shooting with five assists and three steals against Radford
- Had 10 points, six assists and three steals against UMKC
- Season high 13 points and match his career best with six steals against Western Carolina
- Finished with a team-high 11 points to go with five assists and three steals at Virginia
 - Scored 10 points, had six rebounds and posted six steals in the NIT Season Tip-Off against Illinois
 - Scored 12 points to go with five steals against New Hampshire
 - Had 10 points, eight assists and four steals against Mississippi Valley State
 - Scored 10 points in the season opener against Mount St. Mary's

West Virginia (2015-16)

- Named to the All-Big 12 Defensive Team
- Named to the Academic All-Big 12 Men's Basketball First Team
- Started all 35 contests at point guard
- Averaged 9.5 points and 2.9 rebounds per game • Led the team with 114 assists and 59 steals
- Was 11th in the Big 12 in assists per game
- Finished fourth in the Big 12 in steals per game (1.69)
- Was eighth in the Big 12 in assist-to-turnover ratio • Led the team with a 27.7 minutes per game average
- Hit a team high 44 3-point field goals
- Named to the all tournament team at the Las Vegas Invitational

West Virginia (2014-15)

- Named to the All-Big 12 Defensive Team
- Named to the Academic All-Big 12 Rookie Team
- Appeared in all 35 games, starting four contests
- Averaged 8.1 points and 2.3 rebounds per game
- Was second on the team with 62 assists
- Led the Mountaineers in steals with 67
- Set the WVU freshman record for steals (67)
- 67 steals tied for the eighth most in a season in school history
- Led WVU with 48 3-point field goals
- 11 games in double figures
- Had eight points vs. TCU, including the two game winning free throws with 0.9 seconds left in OT

							Carter, J	evon												
			Total		3-Point		F-Throw	s		Rebo	ounds								Scori	ng
Season	gp-gs	min/avg	fg-fga	pct	fg-fga	pct	ft-fta	pct	off	def	tot	avg	pf	fo	ast	to	blk	stl	pts	avg
2014-15	35-4	832/23.8	95-264	.360	48-153	.314	47-61	.770	39	43	82	2.3	67	0	62	41	3	67	285	8.1
2015-16	35-35	970/27.7	111-290	.383	44-144	.306	67-90	.744	25	75	100	2.9	85	0	114	58	10	59	333	9.5
2016-17	23-23	686/29.8	93-210	.443	35-108	.324	48-64	.750	21	78	99	4.3	54	0	104	41	5	66	269	11.7
TOTAL	93-62	2488/26.8	299-764	.391	127-405	.314	162-215	.753	85	196	281	3.0	206	0	280	140	18	192	887	9.5





CHASE HARLER

6-3 | 200 | G | Fr. Wheeling Central Catholic HS Moundsville, W.Va.



Chase Harler Highs

Season

Minute	s 14	two times
Points	9	New Hampshire/11-20
Rebou	nds 2	Mount St. Mary's/11-11
Assists	2	three times
Turnov	ers 1	three times
Blocks	0	
Steals	2	New Hampshire/11-20
FGM	3	New Hampshire/11-20
FGA	5	New Hampshire/11-20
FG%	1.000 (1-1)	Miss. Valley St./11-14
3FGM	3	New Hampshire/11-20
3FGA	5	New Hampshire/11-20
3FG%	.600 (3-5)	New Hampshire/11-20
FTM	1	three times
FTA	2	three times
FT%	.500 (1-2)	three times

• Has appeared in 12 career games

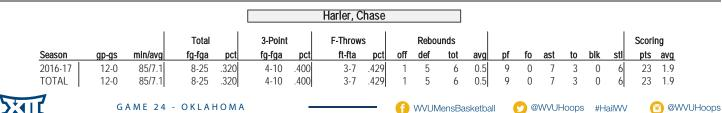
West Virginia (2016-17)

- Played three minutes at Iowa State
- Scored two points against Radford
- Had four points in five minutes against UMKC
- Scored three points and had two assists against Manhattan
- Had nine points on 3 of 5 shooting from 3 point range against New Hampshire
- Scored first career basket against Mississippi Valley State and finished with three points
- Scored one free throw against Mount St. Mary's in his collegiate debut

High School

- Came to West Virginia from Wheeling Central HS
- Signed with the Mountaineers during the November signing period
- Two-time West Virginia Gatorade Boys Basketball Player of the Year
- Averaged 24.4 points, 6.7 rebounds, 2.4 assists and 1.4 blocks per game as a senior
- USA Today American Family Insurance All-USA West Virginia Player of the Year
- Three-time West Virginia First Team All-State selection
- Led Wheeling Central to the Class A W.Va. state championship finals
- Helped the Maroon Knights to the 2014 championship and a runner-up finish in 2015
- Appeared in the North South Boys Basketball game
- Captain of the Class A All-State Team
- Three-time selection to the All-OVAC First Team
- Played for coach Mel Stephens
- Set the school record for career points in his junior year
- Averaged 24.5 points, 6.0 rebounds, 4.0 assists and 1.7 blocks per game as a junior
- Played AAU basketball with the West Virginia Wildcats Select

• Averaged 22 points, seven rebounds and four assists on Wheeling Central's Class A state championship winning team as a sophomore



SAGABA KONATE

6-8 | 250 | F | Fr. Kennedy Catholic HS

Bamako, Mali



Sagaba Konate Highs

	Sea	ason
Minute	es 20	Kansas/1-24
Points	13	TCU/1-7
Rebou	inds 8	TCU/I-7
Assists	5 2	two times
Turno	vers 4	Kansas State/1-21
Blocks	4	two times
Steals	3	New Hampshire/11-20
FGM	5	two times
FGA	8	two times
FG%	1.000 (3-3)	N. Kentucky/12-23
3FGM	0	
3FGA	0	
3FG%	.000	
FTM	5	Mount St. Mary's/11-11
FTA	6	Mount St. Mary's/11-11
FT%	1.000 (2-2)	three times

• Has appeared in 23 career games

West Virginia (2016-17)

- Had four points and four rebounds at lowa State
- Scored four points and grabbed four rebounds against Texas A&M
- \bullet Had eight points and four rebounds against Kansas
- Had four points and four rebounds at Kansas State
- Scored 13 points and grabbed eight rebounds (six offensive) with three blocks against TCU
- Had six points and four rebounds at Texas Tech
- Scored 12 points in 13 minutes at Oklahoma State
- Finished with six points (3-3 from field) and four blocks in eight minutes vs. Northern Kentucky
- Had three points and a block against Radford
- \bullet Finished with four points and two steals against UMKC
- Had five points, four rebounds, four blocks and two steals in 13 minutes vs. Western Carolina
- Had seven points, four rebounds and two blocks against Manhattan
- Scored five points and grabbed four steals against Illinois in the NIT Season Tip-Off
- Made his first collegiate start and had three steals against New Hampshire
- Finished with eight points, five rebounds and three blocks against Mississippi Valley State
- Scored 11 points and grabbed six rebounds in his first collegiate game against Mount St. Mary's

High School

- Signed with West Virginia during the November signing period
- Came to West Virginia from Kennedy Catholic HS in Hermitage, Pennsylvania
- Led Kennedy Catholic to its first Pennsylvania state championship in 15 years in 2016
- Scored 17 points, grabbed 22 rebounds and blocked two shots in the finals against MC&S
- Averaged 15.5 points, 11.1 rebounds and 2.2 blocks per game as a senior
- Pennsylvania Class A State Player of the Year
- Scored 27 points and grabbed 27 rebounds against Lincoln Park Charter
- Had 14 points and 15 rebounds against Constitution
- Averaged 16.3 points, 10.5 rebounds and 2.9 blocks per game as a junior
- Played for coach Rick Mancino
- Helped lead Kennedy Catholic to a 24-5 record as a junior
- Came to the United States prior to his junior year
- Played AAU Basketball for the Penn Ohio Athletic Club

							Konate, S	agaba	3											
			Total		3-Point		F-Throw	s		Rebo	unds								Scori	ng
Season	gp-gs	min/avg	fg-fga	pct	fg-fga	pct	ft-fta	pct	off	def	tot	avg	pf	fo	ast	to	blk	stl	pts	avg
2016-17	23-1	254/11.0	45-79	.570	0-0	.000	19-32	.594	28	37	65	2.8	45	0	7	21	32	8	109	4.7
TOTAL	23-1	254/11.0	45-79	.570	0-0	.000	19-32	.594	28	37	65	2.8	45	0	7	21	32	8	109	4.7





James Long Highs

2	Sea	ason	C C	are	er
Minutes	12	Western Carolina/1	12-7 12	۱ V	Western Carolina/12-7-16
Points	0	Manhattan/11-28	10	N	Manhattan/11-28-16
Rebounds	1	three times	1	l f	our times
Assists	2	New Hampshire/11	I-20 2	1	New Hampshire/11-20-16
Turnovers	1	two times	1	l t	wo times
Blocks	0		0		
Steals	3	New Hampshire/11	I-20 3	1	New Hampshire/11-20-16
FGM	3	Manhattan/11-28	3	N 1	Manhattan/11-28-16
FGA	4	Manhattan/11-28	4	N	Manhattan/11-28-16
FG% .750 (3-	4)	Manhattan/11-28	1.000 (1-1) t	hree times
3FGM	2	three times	2	t	hree times
3FGA	3	two times	3	t	wo times
3FG% 1.000 (2-	2)	two times	1.000 (2-2) t	wo times
FTM	2	Manhattan/11-28	2	. 1	Manhattan/11-28-16
FTA	3	Manhattan/11-28	3	N 1	Manhattan/11-28-16
FT% .667 (2·	3)	Manhattan/11-28	.667 (2-3)	Manhattan/11-28-16

• Has appeared in 21 games at WVU

West Virginia (2016-17)

- Scored six points on 2 of 2 shooting from 3 against UMKC
- Had a career best 10 points in eight minutes against Manhattan
- Scored six points on 2-of-2 from 3 to go with three steals against New Hampshire
- Had two steals in seven minutes against Mississippi Valley State
- Played three minutes in the opener against Mount St. Mary's

West Virginia (2015-16)

• Did not see game action

West Virginia (2014-15)

- Saw action in 10 games
- Scored three points on 1-of-1 from 3-point range against Virginia Tech
- Saw three minutes of action against Wofford
- Played one minute at Northern Kentucky
- Had two points with a rebound against College of Charleston
- Scored two points against VMI in five minutes of action
- Played two minutes vs. George Mason
- Played two minutes against Lafayette

West Virginia (2013-14)

• Sat out due to NCAA transfer rules

Wofford

- Played in seven games at Wofford during the 2012-13 season
- Went 1-of-2 from the free throw line against Elon

High School

- Played three seasons at Woodberry Forest School in Virginia
- Scored 1,300 points in his career
- Named All-Conference as a senior, averaging 18.0 points and four assists per game
- Averaged 16.0 points per game as a junior, earning All Conference honors
 - As a sophomore, averaged 15.0 points per game and was named All Conference
 - Also ran cross country during his sophomore year as his team captured the state championship
 - Spent freshman year at Hargrave Military Academy, where he played football and basketball

							Long, Ja	ames												
			Total		3-Point		F-Throw	s		Rebo	unds								Scori	ng
Season	gp-gs	min/avg	fg-fga	pct	fg-fga	pct	ft-fta	pct	off	def	tot	avg	pf	fo	ast	to	blk	stl	pts	avg
2014-15	10-0	21/2.1	3-6	.500	1-3	.333	0-0	.000	1	1	2	0.2	2	0	0	0	0	0	7	0.7
2016-17	11-0	68/6.2	7-18	.389	6-14	.429	2-3	.667	1	2	3	0.3	7	0	3	2	0	8	22	2.0
TOTAL	21-0	89/4.2	10-24	.417	7-17	.412	2-3	.667	2	3	5	0.2	9	0	3	2	0	8	29	1.4





RGINIA

6-9 | 240 | F | Jr. Brewster Academy Huntington Prep Columbus, Ohio



Minutes 20 Oklahoma State/2-4 24 two times	
Mindles Eo okidhorna state/E i Ei two times	
Points 13 Oklahoma/1-18 18 Stetson/11-20-15	
Rebounds 7 UMKC/12-17 10 Bethune-Cookman	1/11-23-15
Assists 2 Texas A&M/1-28 3 Baylor/2-28-15	
Turnovers 3 Texas Tech/1-3 4 Virginia/12-8-15	
Blocks 3 Mount St. Mary's/11-11 3 three times	
Steals 1 four times 2 three times	
FGM 5 Oklahoma/1-18 8 Stetson/11-20-15	
FGA 7 two times 8 five times	
FG% 1.000 (2-2) two times 1.000 (8-8) Stetson/11-20-15	
3FGM 0 0	
3FGA 0 0	
3FG% .000 .000	
FTM 5 Western Carolina/12-7 5 two times	
FTA 7 Western Carolina/12-7 8 Baylor/2-7-15	
FT% 1.000 (3-3) Illinois/11-24 1.000 (5-5) Wofford/12-22-14	

• Has played in 89 games, starting 16

West Virginia (2016-17)

- Had six points and five rebounds against Oklahoma State
- Scored seven points and had five rebounds against Kansas
- Recorded a season-high 13 points in 19 minutes against Oklahoma
- Scored six points with four rebounds in the win over No. 1 Baylor
- Had eight points and seven rebounds in 15 minutes against UMKC
- Scored eight points and had six rebounds against VMI
- Posted 11 points against Western Carolina
- Had nine points and six rebounds in 12 minutes in the NIT Season Tip-Off against Illinois
- Scored six points against Mississippi Valley State
- Started and scored five points in the opener against Mount St. Mary's

West Virginia (2015-16)

- Played in all 35 games, starting one contest
- Averaged 4.5 points and 3.0 rebounds per game
- Shot 52.6 percent from the field
- Had 16 blocks and 12 steals
- Averaged 13.2 minutes per contest
- Scored six points against Kansas in the Big 12 Championship
- Made his first start of the season against Texas Tech and finished with eight points
- Scored four points at Kansas
- Grabbed seven rebounds against Kansas State
- Scored eight points against Texas
- Had nine points and grabbed four rebounds at Oklahoma
- Scored nine points with five rebounds in the win at Kansas State
- Scored nine points at Virginia Tech
- Scored 12 points against Marshall
- First career double-double with 13 points and 10 rebounds against Bethune-Cookman
- Scored a career-high 18 points (8-of-8 from the field) with seven rebounds against Stetson

West Virginia (2014-15)

- Named to the Academic All Big 12 Men's Basketball Second Team
- Played in 34 games, starting one contest
- Averaged 4.3 points and 2.7 rebounds per game
- Averaged 13.1 minutes per contest
- Shot 45.8 percent from the field
- Had 25 assists, 16 blocks and 10 steals
- Team wore RMP patch on their uniforms in memory of his mother, Renai Payne, who passed away on Nov. 16 after a courageous battle with cancer
- Scored eight points with four rebounds against Oklahoma State
- Scored eight points with rour rebounds against ordan
 Scored nine points and had five rebounds at Baylor
- Made his first career start at Oklahoma, finished with eight points
- First game in double figures (11 points) against Wofford
- Scored nine points against George Mason
- Scored five points against Monmouth in his first game as a Mountaineer

West Virginia (2013-14)

• Sat out from competition

							Macon, I	Elijah												
			Total		3-Point		F-Throw	s		Rebo	ounds								Scori	ng
Season	gp-gs	min/avg	fg-fga	pct	fg-fga	pct	ft-fta	pct	off	def	tot	avg	pf	fo	ast	to	blk	stl	pts	avg
2014-15	33-1	433/13.1	55-120	.458	0-0	.000	31-60	.517	42	46	88	2.7	63	1	25	41	16	10	141	4.3
2015-16	35-1	462/13.2	60-114	.526	0-0	.000	37-80	.463	43	62	105	3.0	68	3	18	33	16	12	157	4.5
2016-17	21-14	258/12.3	35-64	.547	0-0	.000	27-44	.614	24	38	62	3.0	40	1	10	17	8	5	97	4.6
TOTAL	89-16	1153/13.0	150-298	.503	0-0	.000	95-184	.516	109	146	255	2.9	171	5	53	91	40	27	395	4.4





• S

DAXTER MILES JR. 6-3 | 200 | G | Jr.

Notre Dame Prep Dunbar HS Baltimore, Md.



Daxter Miles Jr. Highs

	Sea	ison	Ča	reer
Minutes	30	Kansas State/1-21	42	Kansas/3-3-15
Points	22	two times	23	Kansas/3-3-15
Rebour	nds 7	TCU/I-7	7	TCU/1-7-17
Assists	3	nine times	5	Baylor/2-28-15
Turnove	ers 3	Texas A&M/1-28	4	Kansas/3-3-15
Blocks	1	two times	1	six times
Steals	4	UMKC/12-17	6	San Diego St./11-27-15
FGM	9	two times	9	two times
FGA	19	TCU/I-7	19	TCU/1-7-17
FG%	1.000 (3-3)	Virginia/12-3	1.000 (3-3)	Virginia/12-3-16
3FGM	5	VMI/12-10	5	three times
3FGA	8	TCU/1-7	10	Texas Tech/3-2-16
3FG%	1.000 (1-1)	two times	1.000 (2-2)	Oklahoma State/2-21-15
FTM	3	four times	4	two times
FTA	6	VMI/12-10	8	two times
FT% 1	1.000 (2-2)	three times	1.000 (3-3)	two times

• Has played in 87 games, starting 82

West Virginia (2016-17)

- Preseason All-Big 12 Honorable Mention
- Scored nine points on three 3-point field goals at Iowa State
- Finished with 10 points, three assists and three steals against Texas A&M
- Had 10 points against Kansas
- Scored 11 points with six rebounds at Kansas State
- Matched a season best with 22 points to go with a career-high seven rebounds vs. TCU
- Scored 22 points on 9-of-14 shooting at Oklahoma State
- Had nine points and three steals against Northern Kentucky
- Had 12 points, three assists and four steals against UMKC
- Scored 20 points on 5-of-6 shooting from 3-point range against VMI
- Finished with seven points on 3 of 3 shooting at Virginia
- Scored 11 points against Manhattan
- Had eight points, two assists and three steals in his first game of the season against Illinois

West Virginia (2015-16)

- Named to the Academic All Big 12 Men's Basketball First Team
- Averaged 9.4 points and 2.1 rebounds per game
- Averaged 24.9 minutes per contest
- Shot 42.7 percent from the field
- Made 40 3 point field goals
- Had 43 assists and 46 steals
- Ranked 11th in the Big 12 in steals per game (1.44)
- Scored 15 points on 5-of-10 shooting from 3-point range against Texas Tech
- Missed the Texas and Oklahoma games with a strained right hamstring
- Had a season high 20 points, including 4 of 5 from 3 point range, in the home win vs. Baylor
- Scored 11 points at Texas Tech and at Iowa State
- Missed the first game of his career against Oklahoma State with a sore ankle
- Scored 14 points, including 3-of-5 from 3-point range, at TCU
- Scored 12 points against Eastern Kentucky
- Had 14 points and five steals against Marshall
- Scored 18 points on 4-of-7 shooting from 3 against UL Monroe
- Scored 18 points with four steals against Kennesaw State
- Named to the all-tournament team at the Las Vegas Invitational
- Scored 19 points with three assists and four steals in the opener against Northern Kentucky

West Virginia (2014-15)

- Started all 35 games as a true freshman
- Named to the Academic All Big 12 Rookie Team
- Averaged 7.3 points and 2.3 rebounds per game
- Averaged 20.5 minutes per contest
- Hit 41 3-point field goals
- Had 34 assists and 38 steals
- Recorded double figures in 15 games
- Scored 12 points against Maryland in the NCAA Tournament
- Scored 15 points against Oklahoma State
- Had a career-high 23 points at Kansas
- Had 12 points to go with five steals and three assists in the win over Texas
- Scored 10 points, including the game tying basket at the end of regulation against TCU

|--|

			Total	1	3-Point		F-Throw	s		Rebo	ounds								Scori	ng
Season	gp-gs	min/avg	fg-fga	pct	fg-fga	pct	ft-fta	pct	off	def	tot	avg	pf	fo	ast	to	blk	stl	pts	avg
2014-15	35-35	718/20.5	93-228	.408	41-115	.357	28-53	.528	40	40	80	2.3	89	1	34	25	2	38	255	7.3
2015-16	32-30	797/24.9	106-248	.427	40-132	.303	50-83	.602	24	44	68	2.1	85	1	43	43	2	46	302	9.4
2016-17	20-17	418/20.9	73-155	.471	28-79	.354	23-39	.590	21	19	40	2.0	38	0	40	16	2	30	197	9.9
TOTAL	87-82	1933/22.2	272-631	.431	109-326	.334	101-175	.577	85	103	188	2.2	212	2	117	84	6	114	754	8.7





TEYVON MYERS

6-2 | 185 | G | Sr. Williston State College Grover Cleveland HS Brooklyn, N.Y.



Teyvon Myers Highs

	Sea	son	Car	eer
Minut	es 24	Texas/1-14	24	Texas/1-14-17
Points	16	Texas/1-14	16	Texas/1-14-17
Rebou	unds 4	Miss. Valley St./11-14	4	Miss. Valley St./11-14-16
Assist	s 4	Oklahoma State/12-3	0 4	Oklahoma State/12-30-16
Turno	vers 4	Kansas State/1-21	4	Kansas State/1-21-17
Blocks	1	VMI/12-10	1	VMI/12-10-16
Steals	3	Western Carolina/12-7	73	Western Carolina/12-7-16
FGM	7	Temple/11-25	7	Temple/11-25-16
FGA	11	Temple/11-25	11	Temple/11-25-16
FG%	.750 (3-4)	West. Carolina/12-7 1.0	2-2) 000	two times
3FGM	2	two times	2	three times
3FGA	3	three times	5	Bethune-Cookman/11-23-15
3FG%	1.000 (1-1)	three times 1	.000 (1-1)	five times
FTM	7	Texas/1-14	7	Texas/1-14-17
FTA	10	Texas/1-14	10	Texas/1-14-17
FT%	1.000 (5-5)	N. Kentucky/12-23 1.0	000 (5-5)	N. Kentucky/12-23-16

• Has played in 52 games, starting four

West Virginia (2016-17)

- Scored eight points with three assists at Iowa State
- Had five points against Oklahoma
- Scored a career-high 16 points in 24 minutes in the win at Texas
- Scored five points with three assists at Texas Tech
- Finished with 13 points in 14 minutes of action against Northern Kentucky
- Had 10 points against UMKC
- Scored nine points against VMI
- Finished with 10 points and three steals against Western Carolina
- Scored six points with two assists at Virginia
- Posted 15 points on 7 of 11 shooting against Temple in the NIT Season Tip Off
- Scored eight points against Illinois in the NIT Season Tip-Off
- Had 11 points of 5 of 8 shooting in 16 minutes against New Hampshire
- Scored 112 points against Mississippi Valley State
- Scored eight points in the season opener against Mount St. Mary's

West Virginia (2015-16)

- Averaged 2.4 points and 0.8 rebounds per game
- Averaged 8.6 minutes per game
- Had 15 assists and seven steals
- Hit nine 3-point field goals
- Finished with seven points in the win at Oklahoma State
- Started and finished with two points against lowa State
- Started and scored two points against Oklahoma
- Made his first collegiate start at Texas and finished with six points
- Scored two points at Kansas and against TCU
- Was 2-of-2 from the field for five points in the win at Iowa State
- Scored seven points with three rebounds in eight minutes against Kansas State
- Finished with three assists in five minutes at Texas Tech
 - Had four points playing a season high 18 minutes against Oklahoma State
 - Scored four points at Kansas State
 - Had five points against Eastern Kentucky
 - Scored five points against UL Monroe
 - Had 10 points against Bethune Cookman
- Scored three points against Stetson

Prior to West Virginia

- Previously attended Williston State College in Williston, North Dakota
- Leading scorer in junior college at 25.0 points per game on 45.4 percent shooting in 2014-15
- Shot 36.7 percent (77-of-210) from 3-point range and 85.2 percent (195-of-229) from the free throw line
- Averaged 4.0 rebounds and 3.4 assists per game, and recorded 46 steals in 30 games
- Reached double figures in every game and had a season-high 55 points against North Dakota State College of Science
 - Had 22 games of 20 points or more and seven games with 30 or more points
 - Started 28 of 38 contests and led Williston to a school-record 25 regular season wins and a national ranking of No. 14

							Myers, Te	eyvon												
			Total		3-Point		F-Throw	s		Rebo	unds								Scori	ng
Season	gp-gs	min/avg	fg-fga	pct	fg-fga	pct	ft-fta	pct	off	def	tot	avg	pf	fo	ast	to	blk	stl	pts	avg
2015-16	29-4	249/8.6	21-59	.356	9-29	.310	18-23	.783	4	18	22	0.8	23	0	15	16	0	7	69	2.
2016-17	23-0	336/14.6	58-131	.443	11-25	.440	38-51	.745	10	17	27	1.2	26	0	35	28	1	16	165	7.
TOTAL	52-4	585/11.3	79-190	.416	20-54	.370	56-74	.757	14	35	49	0.9	49	0	50	44	1	23	234	4.





TARIK PHILLIP

6-3 | 195 | G | Sr.

Independence CC Queen City Prep (N.C.) Brooklyn, N.Y.



Tarik Phillip Highs

	Sea	ison	Ca	reer
Minutes	31	Oklahoma State/1	2-30 34	Oklahoma/2-20-16
Points	20	Kansas State/1-21	22	lowa State/2-22-16
Rebounds	7	Oklahoma/1-18	7	Oklahoma/1-18-17
Assists	8	Oklahoma State/1	2-30 10	Stetson/11-20-15
Turnovers	3	three times	6	Stephen F. Austin/3-18-16
Blocks	2	two times	3	TCU/3-10-16
Steals	5	Western Carolina/	12-7 5	two times
FGM	7	two times	7	two times
FGA	11	two times	11	three times
FG% 1.00) (4·4)	Miss. Valley St./11-1	41.000 (2-2)	four times
3FGM	3	two times	6	lowa State/2-22-16
3FGA	4	four times	8	lowa State/2-22-16
3FG% 1.00) OC (1-1	Miss. Valley St./11-1	41.000 (2-2)	Marshall/12-17-15
FTM	5	lowa State/1-31	8	two times
FTA	7	lowa State/1-31	9	three times
FT% 1.000	D (4-4)	two times	1.000 (8-8)	LSU/12-4-14

• Has appeared in 91 games, making six career starts

West Virginia (2016-17)

- Had 15 points and five assists against Oklahoma State
- Scored 15 points in 19 minutes at Iowa State
- Finished with eight points against Texas A&M
- Had 10 points against Kansas
- Scored a season-high 20 points in 24 minutes at Kansas State
- Had nine points and a career high seven rebounds against Oklahoma
- Scored 12 points at Texas
- Had 11 points with two blocks in the win over No. 1 Baylor
- Scored nine points with two blocks at Texas Tech
- Dished out a season-high eight assists at Oklahoma State
- Posted a game-high 16 points on 7-of-11 shooting against Northern Kentucky
- Scored 13 points with five assists, four rebounds and two steals against Radford
- Finished with eight points, five assists and five steals against Western Carolina
- Had seven points and two assists at Virginia
- \bullet Scored 13 points against Temple in the NIT Season Tip Off
- Had seven points and two steals against Illinois in the NIT Season Tip-Off
- Had 10 points, five rebounds, four assists and two steals against New Hampshire
- Scored nine points with five rebounds against Mississippi Valley State
 - Made first career start against Mount St. Mary's and finished with nine points

West Virginia (2015-16)

- Appeared in all 35 contests
- Averaged 9.3 points and 2.5 rebounds per game
- Shot 41.7 percent from the field and 40.9 percent from 3-point range
- Shot 70.5 percent from the free throw line with a team leading 103 made free throws
- Had 98 assists and 53 steals
- Averaged 22.3 minutes per game off the bench
- Was eighth in the Big 12 in steals per game (1.51)
- Finished 14th in the Big 12 in free throw percentage
- Finished with 13 points and three blocks against TCU in the Big 12 Championship
- Scored 11 points at Baylor
- Had 13 points against Texas Tech
- Scored a career high 22 points, including 6 of 8 from 3 point range, against Iowa State
- Posted a team high 17 points against Oklahoma
- Had 19 points and four assists at Texas
- Had 15 points at Florida, including three 3-point field goals
- Scored 20 points, including eight points in the final 58 seconds, in the win at Texas Tech
- Scored 18 points with three assists in the win at TCU
- Posted 14 points, including the go-ahead basket, in the double-overtime win at Kansas State
- Scored 11 points with four assists against Marshall
- Registered a career high 10 assists against Stetson

West Virginia (2014-15)

- Appeared in 34 games as a sophomore
- Averaged 4.1 points per contest
- Shot 46.9 percent from the field
- Averaged 12.9 minutes per game

							Phillip,	Tarik												
			Total		3-Point		F-Throw	s		Rebo	ounds								Scori	ng
Season	gp-gs	min/avg	fg-fga	pct	fg-fga	pct	ft-fta	pct	off	def	tot	avg	pf	fo	ast	to	blk	stl	pts	avg
2014-15	34-0	439/12.9	45-96	.469	6-28	.214	42-61	.689	21	30	51	1.5	49	0	28	33	2	38	138	4.1
2015-16	35-0	782/22.3	93-223	.417	36-88	.409	103-146	.705	24	63	87	2.5	87	3	98	71	9	53	325	9.3
2016-17	23-6	514/22.3	76-158	.481	25-60	.417	44-68	.647	14	51	65	2.8	42	0	63	29	7	36	221	9.6
TOTAL	92-6	1735/18.9	214-477	.449	67-176	.381	189-275	.687	59	144	203	2.2	178	3	189	133	18	127	684	7.4





Logan Routt Highs

	269	ason
Minute	es 5	two times
Points	4	UMKC/12-17
Rebou	inds 3	two times
Assists	; 1	Western Carolina/12-7
Turno	vers 1	two times
Blocks	1	New Hampshire/11-20
Steals	0	
FGM	1	three times
FGA	2	Manhattan/11-28
FG%	1.000 (1-1)	two times
3FGM	0	
3FGA	0	
3FG%	.000	
FTM	2	UMKC/12-17
FTA	2	three times
FT%	1.000 (2-2)	UMKC/12-17

• Has appeared in 10 career games

West Virginia (2016-17)

- Saw two minutes of action against Northern Kentucky
- Had one points in two minutes against Radford
- Scored four points with three rebounds and two blocks in three minutes vs. UMKC
- Played five minutes against Western Carolina
- Scored three points and grabbed three rebounds in five minutes vs. Manhattan
- Played three minutes against Illinois in the NIT Season Tip-Off
- Scored his first collegiate basket against New Hampshire
 - Played three minutes in his first collegiate game vs. Mississippi Valley State

West Virginia (2015-16)

• Sat out his freshman season from competition

In High School

- Tallied 1,089 career points at Cameron High
- Scored 493 points as a senior
- Averaged 20 points, four assists, 14 rebounds and six blocks per game
- Set school records for blocks in a season (146) and career (325)
- Shot 66 percent from the field
- Had 22 double-doubles and three triple-doubles
- Mason-Dixon Co-Player of the Year
- Named an OVAC All-Star and North-South All-Star
- All-State Class A First Team
- All-USA Today Team Second Team selection
- Played for coach Chad Clutter
- Played AAU basketball for the West Virginia Reign
- Was a three-year starter at guarterback
- Captain who was named honorable mention all-state
- Recorded 13 wins as a starter
- Played baseball for three years in high school
- Earned OVAC First-Team honors
- Was OVAC Player of the Year Runner-Up
- Had eight career home runs and hit .380 as a junior
- Earned third team all-state honors

							Routt, L	ogan												
			Total		3-Point		F-Throw	s		Rebo	unds								Scori	ng
Season	gp-gs	min/avg	fg-fga	pct	fg-fga	pct	ft-fta	pct	off	def	tot	avg	pf	fo	ast	to	blk	stl	pts	avg
2016-17	10-0	29/2.9	3-4	.750	0-0	.000	4-6	.667	7	4	11	1.1	6	0	1	2	3	0	10	1.0
TOTAL	10-0	29/2.9	3-4	.750	0-0	.000	4-6	.667	7	4	11	1.1	6	0	1	2	3	0	10	1.0






BRANDON WATKINS

6-9 | 225 | F | Sr.

Grady HS Decatur, Ga.



Brandon Watkins Highs

	Sea	ison	Car	eer
Minutes	25	Oklahoma State/I	2-30 25	two times
Points	12	UMKC/12-17	14	Kansas State/2-11-15
Rebound	ds 10	VMI/12-10	11	Marshall/12-14-13
Assists	2	Oklahoma/1-18	2	three times
Turnove	rs 2	three times	4	Marshall/12-14-14
Blocks	3	N. Kentucky/12-23	5	Texas/1-13-14
Steals	2	three times	2	six times
FGM	5	Baylor/1-10	6	two times
FGA	9	Miss. Valley St./11-1	4 1	Texas/3-13-14
FG% 1.	000 (4-4)	two times	1.000 (4-4)	two times
3FGM	0		0	
3FGA	0		0	
3FG%	.000		.000	
FTM	5	VMI/12-10	5	VMI/12-10-16
FTA	7	VMI/12-10	7	VMI/12-10-16
FT%	1.000 (1-1)	Texas A&M/1-28	2-2 (1.000)	three times

• Has played in 100 career games, making nine starts

West Virginia (2016-17)

- Scored five points against Oklahoma State
- Had seven points against Texas A&M
- Scored 11 points in 12 minutes in the win over No. 1 Baylor
- Had eight points on 4 of 5 shooting from the field against TCU
- Scored eight points on 4 of 4 shooting at Texas Tech
- Started at Oklahoma State and finished with nine points and six rebounds
- Made his first start of the year, finishing with eight points, five rebounds and three blocks vs. NKU
- Had seven points and five rebounds in 11 minutes of action vs. Radford
- Posted a season high 12 points on 4 of 4 shooting in 10 minutes against UMKC
- Registered his first double-double of the season with 11 points and 10 rebounds against VMI
- Scored six points with three rebounds and two steals at Virginia
- Posted seven points with two steals against Manhattan
- Scored six points on 3-of-3 shooting from the field against Illinois in the NIT Season Tip-Off
- Had eight points, seven rebounds and two blocks against Mississippi Valley State
- Scored nine points and grabbed eight rebounds in 12 minutes against Mount St. Mary's

West Virginia (2015-16)

- Played in 23 contests
- Scored 14 points and grabbed 24 rebounds
- Blocked six shots
- Missed the first six games recovering from off-season knee surgery
- Grabbed five rebounds and had two blocks in the win at TCU
- · Scored six points with six rebounds in his first game back against Kennesaw State

West Virginia (2014-15)

- Named to the Academic All Big 12 Men's Basketball Second Team
- Played in 23 games before a knee injury sidelined him for the remainder of the season
- Averaged 1.9 points and 1.4 rebounds per game
- Blocked 14 shots
- Finished with a career-high 14 points and nine rebounds in 17 minutes in the win over Kansas State
- Finished with six points and eight rebounds in seven minutes at TCU
- Missed the first seven games due to illness
- Returned for the LSU game and finished with two points and two blocks

West Virginia (2013-14)

- Played in 32 games, making one start
- Averaged 11.3 minutes per game
- Averaged 2.7 points and 2.8 rebounds per contest
- Shot 45.2 percent from the field
- Led West Virginia in blocks with 24
- Team highs of 10 points and seven rebounds against Texas in Big 12 Championship
- Grabbed five rebounds against lowa State
- Had six rebounds, five blocks and four points against Texas
- Made his first career start vs. William & Mary, finished with two points and four rebounds
- Had eight rebounds, three blocks and two steals in 16 minutes against Purdue
- Named Most Outstanding Player of the Chesapeake Energy Capital Classic
- First career double double with 12 points and 11 rebounds against Marshall

							Watkins, B	rando	n											
		1	Total		3-Point		F-Throws	s		Rebo	ounds								Scori	ng
Season	gp-gs	min/avg	fg-fga	pct	fg-fga	pct	ft-fta	pct	off	def	tot	avg	pf	fo	ast	to	blk	stl	pts	avg
2013-14	32-1	361/11.3	38-84	.452	0-0	.000	9-25	.360	38	51	89	2.8	78	3	10	10	24	11	85	2.7
2014-15	23-0	154/6.7	19-41	.463	0-0	.000	6-14	.429	21	12	33	1.4	27	0	4	15	14	5	44	1.9
2015-16	23-0	125/5.4	6-18	.333	0-0	.000	2-6	.333	10	14	24	1.0	30	0	4	10	6	1	14	0.6
2016-17	22-8	319/14.5	59-94	.628	0-0	.000	19-38	.500	29	50	79	3.6	40	1	8	14	15	11	137	6.2
TOTAL	100-9	959/9.6	122-237	.515	0-0	.000	36-83	.434	98	127	225	2.3	175	4	26	49	59	28	280	2.8









Lamont West Highs Season

	36	13011
Minut	es 27	Oklahoma State/2-4
Points	5 21	Oklahoma State/2-4
Rebou	unds 8	Mount St. Mary's/11-11
Assist	s 3	New Hampshire/11-20
Turno	vers 2	UMKC/12-17
Blocks	1	seven times
Steals	1	nine times
FGM	6	Oklahoma State/2-4
FGA	12	Oklahoma State/2-4
FG%	1.000 (3-3)	Oklahoma State/12-30
3FGM	6	Oklahoma State/2-4
3FGA	12	Oklahoma State/2-4
3FG%	1.000 (3-3)	Oklahoma State/12-30
FTM	6	Manhattan/11-28
FTA	8	Manhattan/11-28
FT%	1.000 (4-4)	Miss. Valley St./11-14

• Has played in 23 career games

West Virginia (2016-17)

- Scored a career high 21 points on 6 of 12 shooting from 3 point range against Oklahoma State
- Had three points against Kansas and Texas A&M
- Scored eight points at Kansas State
- Had three points at Texas
- Scored 10 points at Texas Tech
- Had nine points on 3-of-3 shooting from 3-point range at Oklahoma State
- Finished with 10 points in 12 minutes against UMKC
- Had seven points in nine minutes against VMI
- Scored eight points, including two 3-pointers, in nine minutes at Virginia
- \bullet Had six points on 6-of-8 shooting from the free throw line against Manhattan
- Scored seven points in nine minutes against Illinois in the NIT Season Tip-Off
- Had 13 points on 5-of-8 shooting and three assists in 18 minutes against New Hampshire
- Scored 12 points in nine minutes against Mississippi Valley State
 - Scored seven points and grabbed eight rebounds vs. Mount St. Mary's in his first collegiate game

West Virginia (2015-16)

• Sat out his first season from competition

In High School

- Averaged 17.8 points, 7.7 rebounds, 1.4 assists and 2.6 blocks per game at Miller Grove High in Lithonia, Georgia
- Shot 59 percent from the field and 73 percent from the free throw line
- Led Miller Grove to a 27-4 record and a 14-0 mark in Region 6-AAAAA, falling shy of the Class AAAAA state championship
- Had double-doubles with 11 points and 12 rebounds against Druid Hills and 14 points and 10 rebounds against Southwest DeKalb
- Played for coach Sharman White
- Earned a spot on the 2015 DeKalb County Boys' All-Star team
- Earned Class AAAAA Georgia All-State Honorable Mention honors

• Previously attended Withrow High in Cincinnati, the same school as current Mountaineer Devin Williams

(V) @WVUHoops #HailWV

							West, La	mont												
			Total		3-Point		F-Throw	s		Rebo	unds								Scori	ng
Season	gp-gs	min/avg	fg-fga	pct	fg-fga	pct	ft-fta	pct	off	def	tot	avg	pf	fo	ast	to	blk	stl	pts	avg
2016-17	23-0	259/11.3	43-103	.417	25-66	.379	32-40	.800	17	24	41	1.8	36	0	13	8	7	9	143	6.2
TOTAL	23-0	259/11.3	43-103	.417	25-66	.379	32-40	.800	17	24	41	1.8	36	0	13	8	7	9	143	6.2



Game #1

No. 20/18 West Virginia 87, Mount St. Mary's 59 Nov. 11, 2016 • WVU Coliseum

Morgantown, W.Va.

			Total	3-Ptr		Rel	ound	İs							
	Player		FG-FGA	FG-FGA	FT-FTA	Off	Def	Tot	PF	TP	Α	то	Blk	Stl	Min
05	Wray, Chris	f	2-3	0-0	1-2	2	1	3	3	5	1	3	0	1	19
01	Sallah, Mawdo	с	0-2	0-0	1-2	1	1	2	4	1	0	0	0	0	14
00	Robinson, Junior	g	1-10	1-6	2-2	1	2	3	2	5	3	1	1	2	32
23	Alexander, Greg	g	5-11	4-9	1-2	0	1	1	0	15	0	0	2	2	30
55	Long, Elijah	g	5-10	0-2	4-4	0	5	5	3	14	- 4	8	0	0	28
04	Nwandu, Khalid		0-2	0-0	3-6	0	2	2	3	3	0	3	1	0	14
10	Wilson, Miles		4-8	1-2	2-2	2	2	- 4	4	11	0	3	1	0	21
11	Miller, Will		1-4	1-4	0-0	0	1	1	1	3	1	2	0	1	18
12	Glover, Charles		0-1	0-1	0-0	0	0	0	0	0	1	1	0	0	7
20	Gurdon, Sean		0-0	0-0	0-0	0	1	1	0	0	0	0	0	0	2
25	Thurston, Bryce		1-1	0-0	0-0	0	1	1	0	2	0	0	0	0	- 4
54	Gomes, Ryan		0-2	0-0	0-0	1	3	4	5	0	0	0	0	0	11
	Team					- 4	1	5							
	Totals		19-54	7-24	14-20	11	21	32	25	59	10	21	5	6	200
3	FG % 1st Half: 7-28 25.09 FG % 1st Half: 4-15 26.79 FT % 1st Half: 6-8 75.09	6 2n	d half: 3	-26 46. -9 33. -12 66.	3% Gai		9-54 7-24 4-20	2	5.2% 9.2% 0.0%						Deadba teboun 3
We	st Virginia 87 • 1-0		Total	3-Ptr		Rel	ounc	ds .							
22	Player		FG-FGA	FG-FGA	FT-FTA	Off	Def	Tot	PF	TP	А	то	Blk	Stl	Min
11	Adrian, Nathan	f	4-6	1-2	4-5	1	2	3	3	13	3	2	0	0	22
23	Ahmad, Esa	f	4-10	0-0	0-0	1	2	3	1	8	2	1	0	0	21
45	Macon, Elijah	c	2-3	0-0	1-4	1	2	3	1	5	1	1	3	1	17
02	Carter, Jevon	g	4-8	1-5	1-2	0	2	2	1	10	2	1	0	0	27
12	Phillip, Tarik	g	3-5	1-2	2-2	Ő	3	3	2	9	2	3	Ő	1	15
00	Myers, Teyyon		3-7	0-1	2-3	0	1	1	1	8	1	0	0	1	20
03	Bolden, James		2-5	2-4	0-0	1	1	2	2	6	0	0	0	0	14
13	Long, James		0-0	0-0	0-0	0	0	0	1	0	0	0	0	0	3
14	Harler, Chase		0-4	0-0	1-2	0	2	2	2	1	0	1	0	0	14
15	West, Lamont		3-8	1-3	0-0	5	3	8	4	7	0	1	1	1	14
20	Watkins, Brandon		4-5	0-0	1-5	- 4	4	8	1	9	1	1	0	1	12
						1						1	1	1	9
	Bender, Maciej		0-1	0-1	0-0	1	0	1	0	0	0				
25	Bender, Maciej Konate, Sagaba		0-1 3-5	0-1	5-6	1	4	1	0	0	0	1	2	0	
25	Konate, Sagaba Team		3-5	0-0	5-6	2 3	4	6 3	2	11	0	1	2		12
25	Konate, Sagaba					2	4	6						0	12
25 50 I 31 Offic Tech Atter	Konate, Sagaba Team Totals FG % 1st Half: 17-31 54.89 FG % 1st Half: 1-7 14.39 FT % 1st Half: 8-14 57.19 ials: Rey Natili, Genry Pollard, T inical fouls: Mount St. Marys-N dance: 10510	6 2r 6 2r ommy one. W	3-5 32-67 d half: 15 d half: 5 d half: 9 Short est Virginia	0-0 6-18 5-36 41.3 -11 45.9 -15 60.0	5-6 17-29 7% Gai 5% Gai	2 3 19 ne: 3 ne: 3	4 0 26	6 3 45 4 3	2	11	0	1	2	6	12 200 Deadb
25 50 31 Offic Tech Atter Gom	Konate, Sagaba Team Totals EG % 1st Halt: 17-31 54.89 EG % 1st Halt: 17-7 14.39 FT % 1st Halt: 8-14 57-131 ials: Ray Natili, Gerry Pollard, T nincial fouls: Mount St. Mary's-N dance: 10510 ese (MSM) fouled out with 2-24	6 2n 6 2n ommy one. W remaini	3-5 32-67 id half: 15 id half: 5 id half: 9 Short est Virginia ng in the g	0-0 6-18 5-36 41.3 -11 45.5 -15 60.0 I-None. ame.	5-6 17-29 7% Gai 5% Gai	2 3 19 ne: 3 ne: 3	4 0 26 26 2-67 6-18	6 3 45 4 3	2 21 7.8% 3.3% 8.6%	87	0	1	7	6	12 200 Deadb Rebour
25 50 1 31 Offic Tech Atter Gom	Konate, Sagaba Team Totals FG % 1st Half: 17-31 54.89 FG % 1st Half: 1-7 14.39 FT % 1st Half: 8-14 57.19 ials: Rey Natili, Genry Pollard, T inical fouls: Mount St. Marys-N dance: 10510	6 2r 6 2r ommy one. W	3-5 32-67 id half: 15 id half: 9 Short est Virginia ng in the g 2nd Tr	0-0 6-18 5-36 41.3 -11 45.9 -15 60.0	5-6 17-29 7% Gai 5% Gai	2 3 19 ne: 3 ne: 3	4 0 26 26 2-67 6-18	6 3 45 4 3 5	2 21 7.8% 3.3%	11	0 12	1	2 7	6 F	12 200 Deadba

Recap

Last FG - MOUNT 2nd-04:10, WVU 2nd-01:30. Largest lead - MOUNT None, WVU by 30 2nd-00:33. MOUNT led for 00:00 WVU led for 37:45. Game was:

West Virginia forced 21 turnovers that turned into 26 points and that powered the 20th-ranked Mountaineers to a season-opening 87-59 victory over Mount St. Mary's at the WVU Coliseum.

A curious crowd of 10,510 got their first look at the newly renovated concourse area to the 46-year-old arena, and then watched the same old Bob Huggins' Mountaineers run away with another non-conference home victory.

"Generally when you miss free throws the way we missed free throws, and you are as careless with the ball the way we were today, you're not really ready to play," said Huggins. "We just weren't very good.'

Nathan Adrian led a balanced stat sheet with 13 points on fourof six shooting, freshman Sagaba Knonate came off the bench to contribute 11 points and six rebounds and Jevon Carter added 10.

"I was really encouraged with Sags. I thought Sags played really well; protects the basket, he rebounds the ball, he catches the ball so I was happy with him," said Huggins.

Eleven different players had double-digit minutes, no starter played more than Carter's 27 and eight different guys scored seven points or more

West Virginia (1-0) shot 47.8 percent from the floor, hit 17 of 29 from the free throw line, made six of 18 from 3 and never trailed in the game, leading by 19 at halftime and reaching its biggest margin of 29 at the end of the game.

The Mountaineers grabbed 19 offensive rebounds, blocked seven shots - three coming from junior forward Elijah Macon - and made six steals

Mount St. Mary's (0-1) got 15 points from Greg Alexander, 14 from Elijah Long and 11 from Miles Wilson.

West Virginia had a 45-32 edge on the glass in a game that featured a foul a minute - a combined 46 in 40 minutes of action.

"I was extremely disappointed in the second half with the pressure when they just kept driving down and shooting layups," said Huggins. "That hasn't happened in two years and now all of a sudden with this group it's happening."

Notebook

The Mountaineers now own a 93-15 all-time record in season openers, including a 99-9 record in home openers.

The crowd of 10,510 was the fifth time in Coliseum history that WVU had a crowd of 10,000 or more in the month of November.

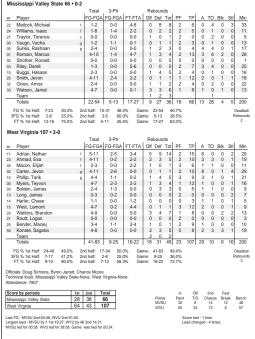
Tarik Phillip made his first career start as a Mountaineer.

Game #2

No. 19/19 West Virginia 107, Mississippi Valley State 66 Nov. 14, 2016 • WVU Coliseum

Morgantown, W.Va.

Mississippi Valley State 66 • 0-2



Recap

Score tied - 0 times. Lead changed - 0 times

Nathan Adrian scored 15 points and grabbed 14 rebounds to lead 19th-ranked West Virginia to a 107-66 victory over Mississippi Valley State at the WVU Coliseum.

The Delta Devils led briefly 3-2 on an Isaac Williams 3 but the Mountaineers had this one in hand by the 15-minute mark of the first half, leading 21-7.

"I thought we came out and played with a lot of energy and played pretty well early and in the second half we decided we were done for the day." said West Virginia coach Bob Huggins.

At halftime, the margin swelled to 64-28 and for a while it looked like West Virginia might challenge the Coliseum record for points scored, that coming against Alaska Fairbanks on November 25, 1994 when the Mountaineers put 132 on the Nanocks, but WVU hit a lull at the six-minute mark and remained stuck on 96 points for more than three minutes.

"I understand it's hard to play when you're up by 40 at halftime or whatever it was, but all we talked about at halftime was get better," said Huggins. "And we talked about was where they were entering the ball, how they were entering the ball, how we can do a better job, can we work on this in the second half? But we didn't."

Tevvon Mvers eventually scored the team's 100th point with 2:22 left

Huggins once again substituted liberally, particularly in the second half and usually following mistakes, with all 13 players dressed getting significant minutes.

In the season opening blowout win against Mount St. Mary's, 11 different players got into the scoring column. This time, it was 12, with WVU also getting double digit efforts from Myers and Lamont West (12 each) and 10 from Esa Ahmad and Jevon Carter.

"I know I'm playing a lot of people and I'm playing a lot of combinations and our deal was we are going to play more people than anybody else and be fresher than everybody else and we gave up nine layups and a tip in in the second half," noted Huggins. 'That's uncalled for and it didn't happen in the first half when we were chasing them down.

Mississippi Valley State committed 26 turnovers which translated into 34 points for the Mountaineers

An announced crowd of 7.807 attended the game.

Notebook

The Mountaineers had 64 points at halftime, five points shy of the school record for first half points set against Alaska-Fairbanks in 1994

Game #3

No. 19/19 West Virginia 100, New Hampshire 41 Nov. 20. 2016 • WVU Coliseum

Morgantown, W.Va. • NIT Season Tip-Off

	Plaver			Total	3-Ptr	FT-FTA		boun Def		-	TP	A	то	Blk	Sti	Min
¥				5-12	0+0	0-1	1	11	100	2	10	A 1	7	2 2	51	31
2	Iba Camara Tanner Leissner		f	2-8	0-0	0-1 4-4	2	9	12	2		1	1	0	2	31
1	Jaleen Smith		f	2-8	0-2	4-4	2	2		3	8	4	1	0	2	39
0	Daniel Dion		9	3-8	2-7	2-3	0	1	2	5		4	5	0	1	40
6	Jordan Reed		g		2-7	2-3	0	1	1	3	10	1	2	0	1	40
1	Jordan Keed Keon Burns		9	1-2	0-3	0-0	0	0	0	1	3	1	4	0	0	12
4				0-3	0-3	2-2	2	2	4	1	4	1	4	0	0	15
0	John Ogwuche			2-5	1-3	0-0	2	0	4	3	4	0	8	0	0	14
4	Kijana Love David Watkins				1-3	1-2	0	2	2	3	5	0	2	0	0	13
2				0-4	0-3	1-2	3	1	2	0	1	0	2	0	0	9
	Team			14-46	4-21	9-12	3	28	36	18	41	8	34	2	4	200
	Totals			14-40	4=21	9-12	0	28	30	10	41	0	34	2	4	200
		31.8%			-24 29.3			14-46		0.4%						Deadbal
		20.0%			11 18.			4-21		9.0%					F	Rebound 1
	FT % 1st Half: 4-4 1	00.0%	20	d half: 5	-8 62.	5% Ga	me:	9-12	7	5.0%						1
No	st Virginia 100 • 3-0															
10	at virginia 100 - 5-0			Total	3-Ptr		D.	boun								
	Pl					FT-FTA		Def		PF	TP	А	то	Blk	Sti	Min
8	Player								7						0	
1	Adrian, Nathan		f	5-13	2-5	0-0	5	2		0	12	4	0	0		26
3	Ahmad, Esa		f	4-8	1-4	5-7	3	5	8	1	14	2	1	0	2	25
0	Konate, Sagaba		f	1-2	0-0	0-2	1	1	2	2	2		0	1		16
2	Carter, Jevon		g	5-10	2-6	0-0	0	3	3	1	12	3	3	1	5	29
2	Phillip, Tarik		g	3-6	0-2	4-6	0	5		1	10	4	1	0	2	27
0	Myers, Teyvon			5-8 2-3	1-2	0-1	0	3	3	1	11	2		0		16
					2-3	0-0				0	6	- 2	1	0	0	7
-	Bolden, James				0.0					0						
3	Long, James			2-3	2-2	0-0	0	0	0	0	6	2	1	0	3	8
3	Long, James Harler, Chase			2-3 3-5	3-5	0-0	0	0	1	3	6	2	1	0	2	14
3 4 5	Long, James Harler, Chase West, Lamont			2-3 3-5 5-8	3-5 2-3	0-0 0-0 1-2	0	0 1 2	1	3	6 9 13	2	1	0	2	14 18
3 4 5	Long, James Harler, Chase West, Lamont Routt, Logan			2-3 3-5 5-8 1-1	3-5 2-3 0-0	0-0 0-0 1-2 0-0	0000	0 1 2 1	1 2 2	3 1 2	6 9 13 2	2 3 0	1 0 0	0 0 1	2 1 0	14 18 4
3 4 5 1	Long, James Harler, Chase West, Lamont Routt, Logan Bender, Maciej			2-3 3-5 5-8	3-5 2-3	0-0 0-0 1-2	0001100	0 1 2 1 1	1 2 2 1	3	6 9 13	2	1 0 0	0	2	14 18
3 4 5 1	Long, James Harler, Chase West, Lamont Routt, Logan Bender, Maciej Team			2-3 3-5 5-8 1-1 1-1	3-5 2-3 0-0 0+0	0-0 0-0 1-2 0-0 1-2	00011000	0 1 2 1 1 2	1 2 2 1 2	3 1 2 4	6 9 13 2 3	2 3 0 0	1 0 0 1	0 0 1	2 1 0 0	14 18 4 10
3 4 5 1	Long, James Harler, Chase West, Lamont Routt, Logan Bender, Maciej			2-3 3-5 5-8 1-1	3-5 2-3 0-0	0-0 0-0 1-2 0-0	0001100	0 1 2 1 1	1 2 2 1	3 1 2	6 9 13 2	2 3 0 0	1 0 0	0 0 1	2 1 0	14 18 4 10
3 4 5 1 5	Long, James Harler, Chase West, Lamont Routt, Logan Bender, Maciej Team Totals FG % 1st Half: 18-32	56.3%		2-3 3-5 5-8 1-1 1-1 37-68 d half: 19	3-5 2-3 0-0 0-0 15-32	0-0 0-0 1-2 0-0 1-2 11-20 8% Ga	0 0 1 0 0 10 me:	0 1 2 1 1 2 26 37-68	1 2 1 2 36 5	3 1 2 4 16	6 9 13 2 3	2 3 0 0	1 0 0 1	0 0 1	2 1 0 19	14 18 4 10 200 Deadbal
3 4 5 11 15	Long, James Harler, Chase West, Lamont Routt, Logan Bender, Maciej Team Totals FG % 1st Half: 18-32 FG % 1st Half: 5-13	38.5%	2r	2-3 3-5 5-8 1-1 1-1 37-68 d half: 19 d half: 10	3-5 2-3 0-0 0-0 15-32 -36 52.1 -19 52.1	0-0 0-0 1-2 0-0 1-2 11-20 3% Ga	0 0 1 0 10 10 me: me:	0 1 2 1 1 2 26 37-68 15-32	1 2 2 1 2 36 5 4	3 1 2 4 16 4.4% 5.9%	6 9 13 2 3	2 3 0 0	1 0 0 1	0 0 1	2 1 0 19	14 18 4 10 200 Deadball Rebound
3 4 5 1 5	Long, James Harler, Chase West, Lamont Routt, Logan Bender, Maciej Team Totals FG % 1st Half: 18-32 FG % 1st Half: 5-13		2r	2-3 3-5 5-8 1-1 1-1 37-68 d half: 19	3-5 2-3 0-0 0-0 15-32 -36 52.1 -19 52.1	0-0 0-0 1-2 0-0 1-2 11-20 3% Ga	0 0 1 0 10 10 me: me:	0 1 2 1 1 2 26 37-68	1 2 2 1 2 36 5 4	3 1 2 4 16	6 9 13 2 3	2 3 0 0	1 0 0 1	0 0 1	2 1 0 19	14 18 4 10 200 Deadbal
3 4 5 1 5 3	Long, James Harler, Chase West, Lamont Routt, Logan Bender, Maciej Team Totals FG % 1st Half: 18-32 FG % 1st Half: 5-13	38.5% 62.5%	2r 2r	2-3 3-5 5-8 1-1 1-1 37-68 d half: 19 d half: 10 d half: 6	3-5 2-3 0-0 0-0 15-32 -36 52.1 -19 52.1	0-0 0-0 1-2 0-0 1-2 11-20 3% Ga	0 0 1 0 10 10 me: me:	0 1 2 1 1 2 26 37-68 15-32	1 2 2 1 2 36 5 4	3 1 2 4 16 4.4% 5.9%	6 9 13 2 3	2 3 0 0	1 0 0 1	0 0 1	2 1 0 19	14 18 4 10 200 Deadball Rebound
3 4 5 11 3 3 1 15	Long, James Harler, Chase West, Lamont Routt, Logan Bender, Maciej Team Totals FG % 1st Half: 18-32 FG % 1st Half: 5-13 FT % 1st Half: 5-8 ials: Bert Smith, Gary May	38.5% 62.5% cwell, K	2r 2r 2r evin 1	2-3 3-5 5-8 1-1 1-1 37-68 d half: 19 d half: 10 d half: 6 Aathis	3-5 2-3 0-0 0-0 15-32 -36 52.1 -19 52.1 -12 50.1	0-0 0-0 1-2 0-0 1-2 11-20 3% Ga	0 0 1 0 10 10 me: me:	0 1 2 1 1 2 26 37-68 15-32	1 2 2 1 2 36 5 4	3 1 2 4 16 4.4% 5.9%	6 9 13 2 3	2 3 0 0	1 0 0 1	0 0 1	2 1 0 19	14 18 4 10 200 Deadball Rebound
3l offic ech	Long, James Harler, Chase West, Lamont Routt, Logan Bender, Maciej Team Totals FG % 1st Half: 18-32 FG % 1st Half: 5-13 FG % 1st Half: 5-13 FT % 1st Half: 5-3 ials: Bert Smith, Gary Max nical fouls: New Hampshi dnace: 842	38.5% 62.5% well, K ire-Non	2r 2r evin f e. We	2-3 3-5 5-8 1-1 1-1 37-68 d half: 19 d half: 10 d half: 6 Aathis st Virginia-	3-5 2-3 0-0 0-0 15-32 -36 52.1 -19 52.1 -12 50.1 None.	0-0 0-0 1-2 0-0 1-2 11-20 3% Ga	0 0 1 0 10 10 me: me:	0 1 2 1 1 2 26 37-68 15-32	1 2 2 1 2 36 5 4	3 1 2 4 16 4.4% 5.9%	6 9 13 2 3	2 3 0 0	1 0 0 1	0 0 1	2 1 0 19	14 18 4 10 200 Deadball Rebound
3 4 5 11 15 11 15 11 15	Long, James Harler, Chase West, Lamont Routt, Logan Bender, Maciej Team Totals FG % 1st Half: 18-32 FG % 1st Half: 5-13 FT % 1st Half: 5-8 ials: Bert Smith, Gary May	38.5% 62.5% well, K ire-Non	2r 2r evin f e. We	2-3 3-5 5-8 1-1 1-1 37-68 d half: 19 d half: 10 d half: 6 Aathis st Virginia-	3-5 2-3 0-0 0-0 15-32 -36 52.1 -19 52.1 -12 50.1 None.	0-0 0-0 1-2 0-0 1-2 11-20 3% Ga	0 0 1 0 10 10 me: me:	0 1 2 1 1 2 26 37-68 15-32	1 2 2 1 2 36 5 4	3 1 2 4 16 4.4% 5.9%	6 9 13 2 3	2 3 0 0	1 0 0 1	0 0 1	2 1 0 19	14 18 4 10 200 Deadball Rebound
3 4 5 11 15 15 11 15 11 15	Long, James Harler, Chase West, Lamont Routt, Logan Bender, Maciej Team Totals FG % 1st Half: 18-32 FG % 1st Half: 5-13 FG % 1st Half: 5-13 FT % 1st Half: 5-3 ials: Bert Smith, Gary Max nical fouls: New Hampshi dnace: 842	38.5% 62.5% well, K ire-Non 39 rem	2r 2r evin f e. We	2-3 3-5 5-8 1-1 1-1 37-68 d half: 10 d half: 10 d half: 6 Mathis st Virginia- g in the gan	3-5 2-3 0-0 0-0 15-32 -36 52.1 -19 52.1 -12 50.1 None.	0-0 0-0 1-2 0-0 1-2 11-20 3% Ga	0 0 1 0 10 10 me: me:	0 1 2 1 1 2 26 37-68 15-32	1 2 2 1 2 36 5 4	3 1 2 4 16 4.4% 5.9%	6 9 13 2 3	2 3 0 0 24	1 0 0 1	0 0 1	2 1 0 19	14 18 4 10 200 Deadball Rebound
3 4 5 11 15 11 15 11 15 11 15 11 11 15 11 11	Long, James Harler, Chase West, Lamont Routt, Logan Bender, Maciej Team Totals 6% 1st Half: 18-32 6% 1st Half: 5-13 6% 1st Half: 5-8 aias: Bert Smith, Gary Mas nical fouls: New Hampshi dnace: 842 h (UNH) fouled out with 7:	38.5% 62.5% well, K ire-Non :39 rem	2r 2r evin f e. We aining	2-3 3-5 5-8 1-1 1-1 37-68 d half: 10 d half:	3-5 2-3 0-0 0-0 15-32 1-36 52.1 1-19 52.1 12 50.1 None.	0-0 0-0 1-2 0-0 1-2 11-20 3% Ga	0 0 1 0 10 10 me: me:	0 1 2 1 1 2 26 37-68 37-68 15-32 11-20 Point	1 2 2 1 2 36 5 4 5	3 1 2 4 16 4.4% 5.9% 5.0%	6 9 13 2 3 100	2 3 0 0 24	1 0 0 1 1 1 11	0 0 1 1 4	2 1 0 0 19 F	14 18 4 10 200 Deadbal Rebound 2
3 4 5 11 15 31 31 11 15 31 11 11 15 31 11 11 11 11 11 11 11 11 11 11 11 11	Long, James Harler, Chase West, Lamont Routt, Logan Bender, Maciej Team Totals F6 % tat Half: 18-32 F6 % tat Half: 5-13 F7 % tat Half: 5-8 Halt: 5	38.5% 62.5% cwell, K ire-Non :39 rem	2r 2r evin / e. We aining	2-3 3-5 5-8 1-1 1-1 37-68 d half: 10 d half: 10 d half: 6 Mathis st Virginia- in the gan 2nd Tr 21 4	3-5 2-3 0-0 0-0 15-32 1-36 52.1 1-19 52.1 12 50.1 None. ne.	0-0 0-0 1-2 0-0 1-2 11-20 3% Ga	0 0 1 0 10 10 me: me:	0 1 2 1 1 2 26 37-68 37-68 15-32 11-20	1 2 2 1 2 36 5 4 5	3 1 2 4 16 4.4% 5.9% 5.0%	6 9 13 2 3 100	2 3 0 0 24	1 0 0 1 1 1 11	0 0 1 1 4	2 1 0 0 19 F	14 18 4 10 200 Deadball Rebound 2

Recap

Bob Huggins said after the first two games that he wanted a full 40 minutes from his 19th-ranked WVU men's basketball team.

He got it against New Hampshire.

West Virginia smothered the Wildcats with a suffocating full-court press and some accurate 3-point shooting to roll to a 100-41 victory at the WVU Coliseum in the opening game of the NIT Season Tip Off in front of 8.842.

"I thought our rotations were really good, it's a hard matchup for them - they're a half-court team that likes to run a lot of sets and Bill (Herrion) does a great job of coaching them," said West Virginia coach Bob Huggins, now six wins shy of becoming just the ninth coach in NCAA Division I history to achieve 800 career victories. "That pressure keeps mounting and mounting and mounting and I like what we did today.

West Virginia (3-0) used a 24-4 run early in the first half to build an insurmountable 46-20 halftime lead. In the second half, the Mountaineers kept their foot on the pedal as Huggins used every player he had available

Six different players reached double figures, led by sophomore forward Esa Ahmad's career-high-tying 14 points.

"We've been on him pretty good kind of revving the motor up a little more and I thought he played a lot harder today," said Huggins. "When he's running the floor and getting a full head of steam he's probably going to finish it over most people."

Freshman forward Lamont West contributed 13, Jevon Carter and Nathan Adrian 12 each, 11 by Teyvon Myers and 10 from Tarik Phillip.

The backups even got into the act, freshman guard Chase Harler scoring nine, backup guards James Long and Beetle Bolden contributing six each and freshman center Logan Routt recording a late tip in basket for his first career points as a Mountaineer

Overall, WVU's bench outscored UNH's 50-10.

The only unresolved matter was if West Virginia was going to set a school record for forced turnovers established in 2014 with 36 against VMI.

New Hampshire finished two shy of that with 34. West Virginia shot 54.4 percent overall, and 46.8 percent from 3, making 15 of 32.

Notebook

West Virginia scored 100 or more points in back-to-back games for the first time since the second and third games of the 1997-98 season.





Game #4

No. 19/17 West Virginia 89, Illinois 57 Nov. 24, 2016 • Barclays Center

Brooklyn, N.Y. • NIT Season Tip-Off

	nois 57 • 4-2														
			Total	3-Ptr		Re	boun	ds .							
	Player		FG-FGA	FG-FGA	FT-FTA	Off	Def	Tot	PF	TP	A	то	Blk	Stl	Mir
43	Finke, Michael	f	5-10	2-4	1-2	3	1	4	2	13	1	3	0	1	27
22	Morgan, Maverick	с	1-3	0-0	0-0	1	1	2	2	2	0	1	0	0	14
01	Tate, Javlon	g	1-5	0-0	1-2	2	4	6	2	3	4	3	0	0	23
13	Abrams, Tracy	g	2-6	0-2	0-0	0	1	1	3	4	1	1	0	0	23
21	Hill, Malcolm	g	2-8	1-5	2-4	2	2	- 4	2	7	0	3	0	0	28
00	Williams, D.J.		0-6	0-1	0-0	1	1	2	2	0	1	1	0	0	14
03	Lucas, Te'Jon		1-1	0-0	2-3	0	1	1	2	- 4	1	3	0	1	16
05	Coleman-Lands, Jalen		1-5	0-3	0-1	0	2	2	4	2	2	2	1	0	18
12	Black, Leron		2-4	0-0	2-2	2	7	9	4	6	0	3	0	0	16
23	Jordan, Aaron		1-2	1-2	1-2	0	0	0	0	- 4	0	0	0	0	5
33	Thorne Jr., Mike		6-6	0-0	0-1	3	4	7	1	12	0	0	0	0	16
	Team					2	0	2				4			
	Totals		22-56	4-17	9-17	16	24	40	24	57	10	24	1	2	200
	FG % 1st Half: 11-25 44.0%	2	d half: 1	1-31 35	5% Go	me: :	22-56	3	3%						Deadha
	FG % 1st Half: 3-10 30.0%			1-7 14			4-17		3.5%						Rebour
	FT % 1st Half: 4-8 50.0%	21	d half:	5-9 55.0	6% Ga	me:	9-17	5	2.9%						1
We	st Virginia 89 • 4-0		Total	3-Ptr		Rei	houn	-le							
	8				FT-FTA				PF	тр		-		0.1	
11	Player		FG-FGA					Tot				TO	Blk	Stl	Mir
11	Adrian, Nathan	f	4-7	0-0	5-8	2	6	8	2	13	3	0	0	1	22
23	Ahmad, Esa	f	3-6	0-0	3-7	3	2	5	1	9	2	0	0	0	20
45	Macon, Elijah	f	3-4	0-0	3-3	4	2	6	0	9	0	0	0	0	12
02	Carter, Jevon	g	4-8	2-5	0-0	0	6	6	1	10	5	2	0	6	28
12	Phillip, Tarik	g	3-9	0-2	1-2	0	2	2	2	7	0	0	0	2	23
00	Myers, Teyvon		3-9	0-0	2-4	2	0	2	2	8	1	0	0	1	20
03	Bolden, James		1-3	1-3	0-0	0	1	1	1	3	0	0	0	0	5
04	Miles Jr., Daxter		3-6	2-5	0-0	0	0	0	4	8	2	0	0	3	17
13	Long, James		0-0	0-0	0-0	0	1	1	2	0	0	0	0	1	6
14	Harler, Chase West Lamont		2-5	1-4	2-2	1	1	2	2	7	1	1	1	1	9
15			2-5	0-0	0-0	0	2	2	0		1	0	1	1	13
20	Watkins, Brandon Routt, Logan		3-3	0-0	0-0	0	2	2	0	6	1	1	0	0	13
21	Bender, Maciei		2-4	0-0	0-0	3	1	4	0	4	0	0	0	0	8
20	Konate, Sagaba		2-4	0-0	1-4	4	0	4	1	-4	0	1	1	0	9
50	Team		2-0	0-0	1-4	0	1	1		5	0			0	3
-			33,72	6.19	17-30				10	89	15	6	3	15	200
	Totals EG % 1st Half: 18-39 46.2%	21	33-72	6-19 5-33 45	17-30	19 me: 3	25 33-72	44	19 5.8%	89	15	6	3	15	20 Dead
	FG % 1st Half: 3-11 27.3%			3-8 37.			6-19		1.6%					F	Rebour
3				-16 501		me: '	17-30	51	5.7%						9
3	FT % 1st Half: 9-14 64.3%	21	id half: 8	-10 30.5	0.0 00			0							
3 Offic Teck Atte	FT % 1st Half: 9-14 64.3% ials: Pat Driscoll, Brian O'Conne inical fouls: Illinois-Abrams, Trac indance: 2451	II, Lan	nar Simpso	in	0.0 00			5							
3 Offic Teck Atte 201	FT % 1st Half: 9-14 64.3% ials: Pat Driscoll, Brian O'Conne inical fouls: Illinois-Abrams, Trac indance: 2451 3 NIT Season Tip-Off - Game 2	II, Lan ;y. We	har Simpso st Virginia-	n None.						0		2000	F		
3 Offic Teck Atte 201	FT % 1st Half: 9-14 64.3% ials: Pat Driscoll, Brian O'Conne nnical fouls: Illinois-Abrams, Trac ndance: 2451 3 NIT Season Tip-Off - Game 2 re by periods	II, Lan	ar Simpso st Virginia 2nd T	in			Point		In Paint	0		2nd Chano	Fa Bre	ist sak	Bench

Last FG - ILL 2nd-00:20, WVU 2nd-01:10. Largest lead - ILL by 3 1st-18:34, WVU by 39 2nd-04:42. ILL led for 00:54. WVU led for 37:29. Game was tied for 01:37.

Recap

It was a "Press Virginia" infomercial for West Virginia during the NIT Season Tip-Off at the Barclays Center in Brooklyn, New York.

The 19th-ranked Mountaineers smothered Illinois with their suffocating full-court pressure defense to run away with an 89-57 victorv

"It feels good to win any time," said West Virginia coach Bob Huggins of the victory, WVU's first at Barclays Center following two losses here.

Nathan Adrian hit his season average with 13 points and Jevon Carter contributed 10 in a well-balanced WVU attack that saw nine different players score at least six points.

All 11 players who got into the game for West Virginia in the first half scored as it built a 19-point halftime lead. After a Maverick Morgan follow-up basket gave Illinois a 9-7 lead, West Virginia scored the next eight points and the used an 18-2 run to build a 25-11 lead.

Daxter Miles Jr., making his first appearance of the season, knocked down back-to-back 3s, and Brandon Watkins came off the bench to score a couple of close ones to key the run.

Miles played 17 minutes coming off the bench and finished with 8 points and two assists.

West Virginia's lead swelled to 18 on two Lamont West free throws, but a six-minute dry spell allowed the Illini to make it a single-digit game with 4:50 left in the half when Michael Finke got his 3 to go down

Miles ended the drought with a driving layup, and then WVU turned up its defensive pressure to get another quick basket on a breakaway dunk by freshman Maciej Bender.

Watkins hit a short jumper, Ahmad got another basket on a follow and West finished a strong first half by following Myers' miss just ahead of the buzzer.

It took Illinois four minutes to score to begin the second half and by that time West Virginia's lead was 31.

West Virginia's biggest lead was 39 points following a Bender follow-up basket with 4:42.

The Mountaineers finished the game shooting 45.8 percent and if not for missed free throws, the margin could have been far worse. WVU was just 17 of 30 from the charity stripe.

Illinois committed 24 turnovers and handled the basketball today like it was on fire, the Mountaineers scoring 34 points off those turnovers

Notebook

West Virginia and Illinois met for the first time in 50 years.

WVU picked up its first victory in the Bardays Center.

Game #5

Temple 81, No. 19/17 West Virginia 77 Nov. 25, 2016 • Barclays Center

Brooklun. N.Y. • NIT Season Tip-Off

Temple 81 • 4-2 Rebounds PF TP A TO Bik S 0ff Def Tot PF TP A TO Bik S 1 11 12 3 22 2 2 5 1 1 3 22 2 2 5 1 1 3 0 18 3 1 0 3 3 4 8 6 2 2 1 4 5 3 15 3 8 1 0 0 0 2 12 2 4 1 2 2 4 0 0 0 0 0 Player Enechionyia, Obi Williams, Mark Moore II, Alani FG-FG 8-13 2-6 4-10 G-FGA 5-7 0-0 2-5 0-1 Bik Sti 5 1 0 0 1 2 2 3 1 1 0 0 Min 38 18 37 31 37 26 13 1-2 2-2 8-8 4-4 2-4 4-4 0-0 Alston Jr., Shizz Dingle, Daniel Rose, Quinton Aflakpui, Ernest 2-6 5-9 4-8 0-0 3-5 0-1 0-0 Team Totals 25-52 10-19 21-24 16 200 FG % 1st Half: 16-29 55.2% 3FG % 1st Half: 6-9 66.7% FT % 1st Half: 7-8 87.5% 2nd half: 9-23 39.1% 2nd half: 4-10 40.0% 2nd half: 14-16 87.5% Game: 25-52 48.1% Game: 10-19 52.6% Game: 21-24 87.5% Deadball Rebounds West Virginia 77 • 4-1 Player Adrian, Nathan Ahmad, Esa Macon, Elijah Cartler, Jevon Phillip, Tarik Myers, Teyvon Miles Jr., Daxter West, Lamont Watkins, Brando Konate Sagaba Min 32 30 12 24 29 22 20 6 22 3 02 12 00 04 15 Konate, Sagaba Team Totals 200 3 % 1st Half: 10-31 32.3% 2nd half: 19-36 52.8% Game: 29-67 43.3% 3 % 1st Half: 3-11 27.3% 2nd half: 5-9 55.6% Game: 8-20 40.0% f % 1st Half: 2-3 66.7% 2nd half: 9-15 60.0% Game: 11-18 61 1% Deadball Rebounds Officials: Ed Cotext, Pat Dricot, Lann Singson Technical Kuts: Tengle-knore, West Virginia-TEAM. Attendance: 3713 2016 NIT Season Tip-CIT Marci Ostanandig Pager: Ob Exectionya (TU) Ad wate Danger and Maccin HII (UI), Dwayne Bacon (PSU), Esa Alem Baniel Dinger (TU) Score b. Temple West Virginia TU 2nd TU 2nd re by periods

Off T/O 25 19

Last FG - TU 2nd-03:40, WVU 2nd-01:09. Largest lead - TU by 20 1st-01:09, WVU by 7 1st-18:33. TU led for 33:27. WVU led for 05:00. Game was ied for 01:09

Recap

Score tied - 3 times.

West Virginia nearly overcame a 20-point first half deficit, but the Mountaineers couldn't make the critical plays down the stretch to pull out the victory.

Temple got late free throws free throws from Alani Moore III and Obi Enechionya to hold off 19th-ranked WVU 81-77 to win the NIT Season Tip-Off played at Bardays Center in Brooklyn, New York.

It looked like the Owls might run away and hide with this one, Enechionya scoring 18 of his game high 22 points in the first half as Temple built a 45-25 halftime lead. But West Virginia (4-1) came out with much more energy at the start of the second half, trimmed Temple's lead to eight, 60-52 with 11:51 to go, and then to three, 60-57, on an Esa Ahmad 3

Another 3, this one by Daxter Miles Jr. from NBA range, pulled WVU to within two, 62-60, and Teyvon Myers tied the game at 62 on a driving lavup

Tarik Phillip gave West Virginia its first lead of the second half, 65-64, hitting the first of two free throws and Ahmad gave West Virginia a brief three-point advantage with a basket in close.

After Enechionya answered with a 3 - his first field goal of the second half - the Mountaineers turned the ball over on back-to-back possessions leading to four straight Temple free throws.

Quinton Rose and Myers traded field goals and then Daniel Dingle's layup gave Temple a four-point lead with 3:09 to go. Ahmad scored inside and was fouled on the play but he couldn't complete the traditional three-point play.

left.

attempts to draw up a last-second play, but the best West Virginia could get to try and tie the game was a heavily contested step-in shot by Myers that was blocked from the wing.

final point with 0.7 seconds remaining.

Temple won the game at the free throw line (21 of 24) and from behind the 3-point arc (10 of 19).

Notebook

. WVU and Temple, former members of the Atlantic 10 Conference. met for the first time since the 1998 NCAA Tournament.

Game #6

No. 25/19 West Virginia 108, Manhattan 61 Nov. 28, 2016 • WVU Coliseum

Morgantown, W.Va. • NIT Season Tip-Off

10	Plaver			Total FG-FGA	3-Ptr FG-FGA	ET-ETA		Douni Dof	Tot	PF	TP	А	то	Blk	Stil	Min
04	Waterman, Zane		f	2-4	2-3	2-2	0	5	5	2	8	1	11	0	1	19
15	Ismail, Ahmed		c	2-2	0-0	0-0	1	2	3	4	4	1	1	0	0	12
03	Turner, Zavier		g	1-3	1-1	2-2	, o	2	2	2	5	3	8	1	0	16
11	Walker Jr., Aaron		9	1-3	0-1	0-0	0	1	1	5	2	0	4	0	0	16
22	Capuano, Thomas		9	2-10	1-6	2-2	0	1	1	1	7	3	2	0	ő	25
00	Council, Na'Quan			3-10	0-5	3-4	1	1	2	1	9	0	1	0	4	16
01	Oio, Ak			0-1	0-0	0-0	1	1	2	2	ō	0	0	2	0	7
05	Wilson, Tyler			0-3	0-1	1-2	0	2	2	3	1	2	4	0	0	23
12	Peart Zavier			5-6	0-0	1-3	5	2	7	4	11	0	1	2	0	19
14	Crawford, Calvin			1-2	0-1	0-0	Ō	1	1	3	2	Ő	3	0	Ő	14
35	Ehrnvall, Oliver			1-3	1-3	0-0	3	0	3	1	3	0	2	0	0	11
52	Usilo, Samson			4-10	1-1	0-4	3	4	7	2	9	0	2	1	0	22
	Team						4	1	5				1			
	Totals			22-57	6-22	11-19	18	23	41	30	61	10	40	6	5	200
	FG % 1st Half: 9-21	42.95	20	d half 1	3-36 36	1% Ga	me: 2	2-57	3	8.6%						wadh:
3	FG % 1st Half: 2-5	40.05	21	d half: 4	-17 23.	5% Ga	me:	6-22	2	7.3%					R	eboun
	FT % 1st Half: 7-9	77.8%	5 2r	d half: 4	-10 40.	0% Ga	me: 1	1-19	5	7.9%						4
Ne	st Virginia 108 • 5	-1														
				Total	3-Ptr			ooun	ds							
ta .	Player				FG-FGA				Tot		TP	Α		Blk	Sti	Mir
11	Adrian, Nathan		f	5-11	0-1	5-5	5	2	7	0	15	5	0	0	2	23
23	Ahmad, Esa		f	7-7	1-1	4-6	0	0	0	0	19	2	2	1	5	18
45	Macon, Elijah		f	1-1	0-0	1-2	0	0	0	3	3	1	0	0	1	6
02	Carter, Jevon		g	1-7	1-4	3-4	1	3	4	1	6	4	0	1	1	20
12	Phillip, Tarik		g	1-4	1-3	0-0	0	2	2	0	3	2	1	0	2	15
00	Myers, Teyvon Bolden, James			1-2	1-1	3-4	1	2	3	0	6	2	1	0	0	12
03 04	Miles Jr., Daxter			2-3	1-1	2-2	1	2	4	0	11	2	3	0	2	11
04 13	Long, James			4-b 3-4	2-3	2-2	0	2	3	1	10	2	1	0	2	16
13 14	Harler, Chase			1-4	1-2	0-1	0	1	1	0	3	2	0	0	0	12
14 15	West, Lamont			0-4	0-1	6-8	0	1	1	1	6	2	0	0	0	17
15 20	Watkins, Brandon			3-6	0-0	1-2	2	1	3	3	7	1	1	1	2	13
20	Routt, Logan			1-2	0-0	1-2	2	1	3	2	3	0	1	0	0	5
25	Bender, Maciei			2-5	0-0	0-0	1	0	1	1	4	2	0	0	Ő	11
50	Konate, Sagaba			3-8	0-0	1-2	1	3	4	4	7	0	1	2	0	13
	Team			00		1.2	3	1	4		- 1			-	Ĭ	10
	Totals			35-74	8-18	30-43	19	21	40	17	108	24	11	5	18	200
	FG % 1st Half: 21-43	48.85	2	id half: 1-	4-31 45.:	2% Ga	me: 3	35-74	4	7.3%					ŗ	Neadb:
	FG % 1st Half: 5-9	55.6%			3-9 33.			8-18		4.4%						eboun
	FT % 1st Half: 13-20	65.0%	5 2r	d half: 1	7-23 73.	9% Ga	me: 3	30-43	6	9.8%						10
[ec]	ials: Gary Maxwell, Ro Inical fouls: Manhattan-				/irginia-Nor	ie.										
	er (MAN) fouled out wi	th 12:45	remair	ing in the	game.											
Sco	re by periods		1st		otal					In	Of		2nd	Fa		
	hattan		27	34	61			Point MAN	s	Paint 32	T/0		Chanc 17	e Bre		Bench 35
Mar	t Virginia		60	48 1	08			MAN WVII		32	10 4F		28		1	35
	a virginia		00													

Recap

Esa Ahmad made all seven of his field goal attempts to lead 25th-ranked West Virginia with 19 points as the Mountaineers cruised to a 108-61 victory over Manhattan at the WVU Coliseum.

An announced crowd of 8,190 got to see coach Bob Huggins' entire roster for a good portion of the second half after West Virginia built a 60-27 halftime lead.

"I thought we played pretty hard and we took better care of the ball for the most part," said Huggins.

The Mountaineer defense forced Manhattan into committing a record 40 turnovers, the Jaspers spreading their miscues across the board

Nathan Adrian scored 15 points, Daxter Miles Jr. contributed 11 and James Long came off the bench to score 10 in just eight minutes of action

"James Long he's given so much to our program," said Huggins. "He gets other guys in the gym and he's got such a great work ethic so it was great to be able to get him in a little bit in the first half and play as much as he did in the second half"

All 15 players who got into the game scored and 62 of the team's 108 points came from the bench.

Ahmad, coming off a 19-point performance to Temple, continued his strong play. He has made 15 of his last 20 field goal attempts in career-high-duplicating performances.

"He gets better all the time, we've just got pushing up those expectations and try to keep that motor running that way all the time," said Huggins. "We all know he's a talented guy and I really think he's got a great advantage in this league being a 6-foot-7 three-man because there aren't very many of them."

WVU shot 47.3 percent for the game and also hit 30 of 43 from the free throw line for 69.8 percent, an improvement over the 60.5 percent the team was shooting coming into tonight's game Manhattan got 11 points from Xavier Peart.

Notebook

- WVU's 40 forced turnovers were the most by any Division I team since 2007.
- The previous school record for turnovers in a game was set by VMI with 36 in 2014.
- WVU had 60 or more points in the first half for the 12th time in school history. It is the first time WVU has scored 60 or more points in the first half in two games in the same season.
- Manhattan is now 0-3 in the WVU Coliseum.





After Dingle got one of two to go down, Myers scored again to make it a one-point game. Here, Temple called timeout and Enenchionya got a good look from the left elbow, but his shot came up short

Ahmad was unable to grab the rebound. Miles Jr. fouled Moore near midcourt and he knocked down both free throws with 14.1 seconds

Huggins used his final timeout between Moore's free throw

Enenchionya was fouled on the rebound and made the game's

Fast Break Benct 6 12 6 22 Chance 11 13 Score tied - 3 times. Lead changed - 3 time

Game #7

No. 25/19 West Virginia 66, No. 6/6 Virginia 57 Dec. 3, 2016 • John Paul Jones Arena

Charlottesville, Va.

We	st Virginia 66 • 6-1														
	5		Total	3-Ptr			boun								
88	Player		FG-FGA	FG-FGA	FT-FTA	Off	Def	Tot	PF	TP	A	то	Blk	Stl	Min
11	Adrian, Nathan	f	3-7	0-4	4-4	2	3	5	1	10	4	0	0	2	33
23	Ahmad, Esa	f	2-7	1-2	4-4	3	4	7	3	9	0	3	0	1	34
45	Macon, Elijah	f	1-2	0-0	0-0	1	0	1	1	2	0	0	0	0	15
02	Carter, Jevon	g	3-9	0-4	5-5	0	2	2	3	11	5	2	1	3	35
04	Miles Jr., Daxter	g	3-3	1-1	0-0	0	1	1	2	7	0	1	0	0	11
00	Myers, Teyvon		2-8	0-0	2-2	0	0	0	0	6	2	2	0	- 1	20
12	Phillip, Tarik		3-7	0-1	1-4	1	1	2	3	7	2	0	0	1	23
15	West, Lamont		3-4	2-3	0-0	0	2	2	0	8	0	0	0	0	9
20	Watkins, Brandon		3-4	0-0	0-0	0	3	3	2	6	0	0	0	2	19
50			0-0	0-0	0-0	0	1	1	1	0	0	0	0	0	1
	Team					1	3	4							
	Totals		23-51	4-15	16-19	8	20	28	16	66	13	8	1	10	200
	EG % 1st Half: 11-30 36 7%	20	d half 12	-21 57	1% Ga	me:	23.51		5 1%						Deadball
	FG % 1st Half: 1-8 12.5%			3-7 42.			4-15		6.7%						ebounds
	FT % 1st Half: 1-1 100.0%	2r	d half: 15	i-18 83.	3% Ga	me:	16-19	8	4.2%						2,1
VI	ginia 57 • 7-1					-									
			Total	3-Ptr			boun							. 1	
##	Player			FG-FGA			Def			TP	A	TO	Blk	Sti	Min
21	Wilkins, Isaiah	f	3-5	1-1	0-2	2	6	8	0	7	1	2	1	0	26
33	Salt, Jack	С	2-2	0-0	2-3	1	2	3	2	6	1	0	1	0	19
00	Hall, Devon	g	2-3	0-0	0-0	0	1	1	5	4	2	2	0	0	21
32	Perrantes, London	g	2-10	1-7	1-1	1	3	4	2	6		3	1	0	37
51	Thompson, Darius	g	5-10	3-6	1-2	0	1	1	2	14	1	3	0	2	32
04	Shayok, Marial		3-8	0-1	3-4	2	2	4	1	9	0	2	0	1	18
05	Guy, Kyle		3-4	1-2	0-0	0	2	2	2	7	0	1	0	0	9
11	Jerome, Ty		1-3	0-2	0-0	0	0	0	1	2	0	0	0	0	10
25	Diakite, Mamadi		1-2	0-0	0-1	1	2	3	1	2	1	0	0	1	17
31	Reuter, Jarred		0-1	0-0	0-0	0	0	0	1	0	0	1	0	0	11
	Team		00.40	0.40	7.10	0	2	2			10				000
	Totals		22-48	6-19	7-13	7	21	28	17	57	13	14	3	4	200
	FG % 1st Half: 9-21 42.9%	2r	d half: 13	3-27 48.	1% Ga	me: :	22-48	4	5.8%						Deadball
	FG % 1st Half: 2-6 33.3%			-13 30.			6-19		1.6%					F	ebounds
	FT % 1st Half: 5-10 50.0%	5 2r	id half: 2	2-3 66.	7% Ga	me:	7-13	5	3.8%						4
Offic	ials: Roger Ayers, James Breed	ing Dr	ua Sirmor	s											
Tech	nical fouls: West Virginia-None.														
	ndance: 14623														
	J: Daxter Miles Jr. ejected at 2:4 : Devon Hall fouled out at 00:14.		agrant 2 F	bul											
	re by periods	1st	2nd T	otal					In	c	ff	2nd	Fi	ist	
	st Virginia	24		66			Point		Paint	T)	0 0	Chano	e Bri	sak	Bench
Virg		25	32	57			WVU VA		26 14	1		8			27 20
							vA		14			/			20

Recap

Last FG - WVU 2nd-00:31, VA 2nd-00:08. Largest lead - WVU by 9 2nd-00:15, VA by 11 1st-12:07.

, West Virginia used a 7-0 run late in the game to upset sixth-ranked Virginia, 66-57, at John Paul Jones Arena in Charlottesville, Virginia.

The win snapped Virginia's 24-game home winning streak, the sixth-longest home winning streak in the country.

WVU turned the ball over just eight times to Virginia's 14.

WVU used the 3-ball to beat Virginia - a big one coming from Esa Ahmad with 1:30 remaining to give West Virginia a 58-55 lead. Prior to that, freshman forward Lamont West hit two big 3s, the second coming with 4:36 left to give the Mountaineers a 52-49 lead.

Following Annad's 3 from the corner, Tarik Phillip made a driving layup to put West Virginia ahead by five, 60-55.

Jevon Carter then blocked London Perrantes 3-point try at the other end, Nathan Adrian grabbed the rebound and he was fouled by Devon Hall with 27 seconds left and Adrian made both free throws. On the next trip down the floor, Perrantes couldn't get another 3 to go down, Ahmad grabbed the rebound, was fouled by Hall, and hit two more free throws to make it a three-possession game with 15 seconds left.

Virginia (7-1) had an 11-point lead midway through the first half, 17-6, before West Virginia began finding some openings in Virginia's Pack Line defense.

A traditional three-point play from Carter reduced Virginia's lead to six, and then three straight baskets from Brandon Watkins, Daxter Miles Jr. and Ahmad pulled WVU to within one, 23-22.

A flagrant foul 2 called on Miles, causing him to be ejected from the game with 2:42 left in the first half, momentarily slowed the Mountaineers' momentum, but Teyvon Myers came in and responded with a short jumper to give WVU its first lead of the game, 24-23, with 27 seconds left in the half.

West Virginia shot 45.1 percent from the floor and made 16 of 19 from the free throw line in the victory. Virginia came into the game ranked No. 1 in the country in scoring defense giving up an average of just 44.1 points per game.

Notebook

- It was West Virginia's first victory over a ranked non-conference opponent since beating No. 8 Maryland, 69-59, in a 2015 NCAA Tournament game played in Columbus, Ohio, and the first regular-season non-conference road victory against a ranked team since beating 15th-ranked Ohio State, 76-48, in Columbus on December 27, 2008.
- It was also the first true non-conference road win over a top 10-ranked team since the Mountaineers defeated fifth-ranked Kentucky, 77-70, on December 20, 1957 - 59 years ago.
- WVU played in Charlottesvile for the first time since 1975.

Game #8

No. 15/16 West Virginia 90, Western Carolina 37 Dec. 7, 2016 • Charleston Civic Center

Charleston, W.Va.

nuncoton, n.va.

We	stern Carolina 37 • 3-6														
			Total	3-Ptr		Reb	iouna								
22	Player		FG-FGA	FG-FGA	FT-FTA	Off I	Def	Tot	PF	TP	Α	TO	Blk	Stl	Min
12	Gosselin, Marc	f	2-6	0-1	0-0	6	4	10	5	4	1	- 4	1	0	24
41	Brooks, Chrlendez	f	1-1	0-0	0-0	0	0	0	3	2	0	3	1	1	16
01	Pughsley, Elijah	g	0-5	0-4	0-0	0	1	1	3	0	2	5	0	0	22
11	Mutombo, Haboubacar	g	2-9	0-2	2-2	1	1	2	3	6	0	2	0	2	22
13	Parks, Deriece	g	1-6	1-5	0-0	0	2	2	2		1	7	0	1	23
00	Smith, Maurice		0-2	0-0	0-0	0	0	0	1	0	0	1	0	0	6
03	McMillan, Jason		0-1	0-1	0-0	0	0	0	0	0	0	2	0	0	9
21	Rhoades, Kyle		1-1	0-0	2-2	0	2	2	0	- 4	0	0	0	0	6 9 5 5 7
22	Deloach, Jesse		0-0	0-0	0-0	0	1	1	2	0	2	1	0	0	5
24	Williams, Ashley		0-3	0-0	1-2	1	0	1	0	1	1	1	0	0	
32	Fuller, Devonte		1-2	1-1	2-2	0	0	0	1	5	2	2	0	0	13
33	Steger, Onno		2-8	2-4	0-2	1	2	3	2	6	1	2	0	1	18
35	Olcay, Yalim		0-2	0-0	0-0	1	5	6	2		0	2	0	0	14
44	Sledd, Adam		3-4	0-0	0-0	1	1	2	1	6	0	2	0	0	16
	Team					3	3	6							
_	Totals		13-50	4-18	7-10	14	22	36	25	37	10	34	2	5	200
	FG % 1st Half: 5-25 20.0%	21	d half: 8	-25 32.0	0% Gai	me: 1	3-50	2	6.0%						Deadball
3	FG % 1st Half: 2-12 16.7%	2n	d half: 2	-6 33.3	3% Gai	me: 4	1-18	2	2.2%					F	Rebounds
	FT % 1st Half: 0-0 0.0%	2n	d half: 7	10 70.0	0% Gai	me: 7	7-10	7	0.0%						2,1



80	Player		FG-FGA	FG-FGA	FT-FTA	Off	Def	Tot	PF	TP	Α	то	Blk	Stl	Min
11	Adrian, Nathan	f	1-3	0-1	0-0	1	0	1	2	2	4	1	0	1	17
23	Ahmad, Esa	f	4-9	0-0	6-8	6	2	8	1	14	3	1	1	1	19
45	Macon, Elijah	f	3-4	0-0	3-5	1	2	3	1	9	0	1	0	0	13
02	Carter, Jevon	g	5-9	1-4	2-2	0	1	1	1	13	2	- 5	0	6	19
04	Miles Jr., Daxter	g	2-4	2-4	1-2	0	2	2	1	7	3	0	1	1	16
00	Myers, Teyvon		3-4	2-3	2-2	0	1	1	1	10	1	2	0	3	14
03	Bolden, James		2-5	1-4	0-0	0	0	0	0	5	- 1	0	0	0	10
12	Phillip, Tarik		3-5	2-3	0-0	0	3	3	0	8	5	1	0	5	17
13	Long, James		0-3	0-3	0-0	0	0	0	2	0	0	0	0	1	12
14	Harler, Chase		0-1	0-1	1-2	1	0	1	2	1	0	0	0	0	10
15	West, Lamont		2-5	0-3	3-4	1	2	3	1	7	2	0	1	1	17
20	Watkins, Brandon		2-3	0-0	0-0	0	3	3	1	- 4	1	0	1	0	9
21	Routt, Logan		0-0	0-0	0-0	1	1	2	0	0	1	0	0	0	5
25	Bender, Maciej		1-1	0-0	3-4	0	1	1	0	5	1	1	0	0	9
50	Konate, Sagaba		2-5	0-0	1-2	0	- 4	4	0	5	0	1	- 4	2	13
	Team					2	1	3							
_	Totals		30-61	8-26	22-31	13	23	36	13	90	24	13	8	21	200
	FG % 1st Half: 17-33 51.5%	2r	d half: 13	-28 46.4	4% Gai	me: 3	0-61	4	9.2%					6	Deadball
3	FG % 1st Half: 7-14 50.0%	2r	d half: 1	-12 8.3	3% Gai	me:	8-26	3	0.8%					R	ebounds
	FT % 1st Half: 5-7 71.4%	2r	d half: 17	-24 70.8	3% Gai	me: 2	2-31	7	1.0%						4.1

 3FG % 1st Half:
 7-14
 50.0%
 2nd half:
 1-12
 8.3%
 Game:
 8-26
 30.8%

 FT % 1st Half:
 5-7
 71.4%
 2nd half:
 17-24
 70.8%
 Game:
 22-31
 71.0%

 fficials:
 Tom O'Neill, Antinio Petty, Jeb Hartness
 5
 5
 5
 5
 7
 1.0%

Officials: Tom O'Nelli, Antinio Petty, Jeb Hartness Technical foulis: Western Carolina-Parks, Deriece. West Virginia-None Altendance: 8384 Flagrant 1 foul called on Deriece Parks (WCU)

Sosselin (WCU) fouled out	with 11:45 rem	aining	in the game.
Score by periods	1st	2nd	Total
Western Carolina	12		
West Virginia	46	44	90

Last FG - WCU 2nd-01:39, WVU 2nd-02:08. Largest lead - WCU None, WVU by 60 2nd-08:23. WCU led for 00:00. WVU led for 39:10. Game was tied for 00:50.

Recap

Score tied - 5 times.

Western Carolina, without starting point guard Devin Peterson, was swarmed by 15th-ranked West Virginia in Charleston, the Mountaineers cruising to a 90-37 victory.

Esa Ahmad led four double-figure scorers with 14 points. Jevon Carter contributed 13, Elijah Macon had a season-high 11 and Teyvon Myers scored 10 for the Mountaineers.

A crowd of 8,384 watched West Virginia score the first seven points and limit the Catamounts to only two field goals during the game's first 10 minutes to build a 25-point lead.

The margin swelled to 28, then 31, and finally 34 at halftime on two 3s by Teyvon Myers and another 3 by Daxter Miles Jr. ahead of the horn.

Eleven different players got into the game and the Mountaineers made half their 3-point field goal attempts (7 of 14) in the first half. Thirteen different players scored.

The West Virginia reserves played a good portion of the second half.

"I think the biggest thing that came out of the second half is we played a lot of guys a lot of minutes," said Huggins. "You get a guy like Magic (Maciej Bender). He plays nine minutes and we needed to play him some minutes. Sags (Sagaba Knonate) gets 13. We have six freshmen so if we're planning on playing those guys then we need to try and get them ready and that's the only way we can get them ready.

"It's just hard when you have five of them out there because you can't run anything," added Huggins.

Western Carolina shot just 26 percent from the field, turned the ball over 34 times and didn't have a player score more than six points.

"It's hard for them just because we don't let people run offense," said Huggins. "We make people play. (Western Carolina coach) Larry Hunter is a good coach and he runs really good sets, we just let people get into it. I think everybody gets to the point where they see other people turn it and you want to take care of the ball. The best thing to do is throw it backwards and it's hard to run offense when you're

Notebook

- The last time the leading scorer from an opposing team had six points or less was by Maryland on Dec. 14, 1946.
- The last WVU opponent to score 37 or less points in a game was The Citadel on Dec. 20, 2006. WVU won that game 63-36.
- WVU finished with a 37-0 advantage on points off turnovers.

constantly throwing the ball backwards."

 The Mountaineers are now 66-20 in the Charleston Civic Center and 74-22 all-time in games played in Charleston.

Game #9

No. 15/16 West Virginia 90, VMI 55 Dec. 10, 2016 • WVU Coliseum

Morgantown, W.Va.

VM	l 55 • 1-7														
			Total	3-Ptr		Rei	ooun	ds							
	Player		FG-FGA	FG-FGA	FT-FTA	Off	Def	Tot	PF	TP	Α	TO	Blk	Stl	Min
05	Fred Iruafemi	f	2-3	0-0	0-0	2	0	2	5	4	2	2	2	0	19
15	Trey Chapman	f	3-11	0-2	1-3	2	1	3	3	7	0	2	1	0	29
01	Keith Smith	9	1-4	1-2	2-2	0	2	2	5	5	5	3	0	1	30
03	Adrian Rich	9	1-7	0-2	0-0	0	1	1	3	2	2	3	0	0	24
35	Julian Eleby	g	3-7	3-7	0-2	2	3	5	1	9	0	1	0	2	20
00	Austin Vereen		1-3	1-3	0-0	0	3	3	1	3	0	0	1	0	10
02	Garrett Gilkeson		0-3	0-2	0-0	0	2	2	3	0	1	- 4	1	1	16
04	Chuchu Enechionyia		0-0	0-0	1-2	1	1	2	3	1	1	1	0	0	5
21	Armani Branch		0-1	0-1	0-0	0	1	1	0	0	0	2	0	0	5
22	QJ Peterson		5-10	3-6	4-6	2	1	3	4	17	1	3	0	1	24
24	Will Miller		2-3	0-0	1-1	2	0	2	3	5	2	1	1	1	14
25	Tyler Creammer		1-2	0-0	0-0	0	0	0	1	2	0	0	0	0	4
_	Team					2	1	3							
	Totals		19-54	8-25	9-16	13	16	29	32	55	14	22	6	6	200
	FG % 1st Half: 10-28 38	5.7% 2	nd half: 9	-26 34.	6% Ga	me: 1	9-54	3	5.2%						Deadball
3	FG % 1st Half: 4-15 26	5.7% 2	nd half: 4	-10 40.	0% Ga	me:	8-25	3	2.0%					F	Rebounds
	FT % 1st Half: 1-5 20	0.0% 2	nd half: 8	-11 72.	7% Ga	me:	9-16	5	6.3%						3
We	st Virginia 90 • 8-1														
			Total	3-Ptr			ooun	ds							
10	Player		FG-FGA	FG-FGA	FT-FTA	Off	Def	Tot	PF	TP	Α	TO	Blk	Stl	Min
11	Adrian, Nathan	f	1-6	0-2	0-0	3	3	6	1	2	3	1	0	1	26
23	Ahmad, Esa	f	3-11	1-2	5-8	3	4	7	2	12	1	1	0	1	19
45	Macon, Elijah	f	3-6	0-0	2-4	3	3	6	2	8	1	1	0	0	17

11	Adrian, Nathan	f	1-6	0-2	0-0	3	3	6	1	2	3	1	0	1	26
23	Ahmad, Esa	f	3-11	1-2	5-8	3	4	7	2	12	1	1	0	1	19
45	Macon, Elijah	f	3-6	0-0	2-4	3	3	6	2	8	1	1	0	0	17
02	Carter, Jevon	g	1-2	0-0	2-2	2	2	- 4	2	- 4	7	0	1	2	27
04	Miles Jr., Daxter	9	6-9	5-6	3-6	1	1	2	2	20	3	2	0	0	19
00	Myers, Teyvon		2-6	0-1	5-6	0	0	0	3	9	1	2	1	1	16
03	Bolden, James		3-5	3-5	0-2	1	1	2	1	9	0	0	0	1	13
12	Phillip, Tarik		2-4	0-1	1-2	1	2	3	2	5	3	3	0	3	20
13	Long, James		0-0	0-0	0-0	0	1	1	0	0	0	0	0	0	3
14	Harler, Chase		0-1	0-0	0-0	0	0	0	0	0	0	0	0	0	3
15	West, Lamont		2-4	1-2	2-2	1	0	1	1	7	0	0	0	1	9
20	Watkins, Brandon		3-5	0-0	5-7	5	5	10	1	11	0	0	2	0	17
21	Routt, Logan		0-0	0-0	0-0	0	0	0	0	0	0	0	0	0	1
25	Bender, Maciej		0-0	0-0	1-2	0	1	1	1	1	0	0	0	0	4
50	Konate, Sagaba		1-2	0-0	0-1	1	1	2	1	2	0	2	2	0	6
	Team					2	2	- 4	1						
	Totals		27-61	10-19	26-42	23	26	49	20	90	19	12	6	10	200
3	FG % 1st Half: 14-31 FG % 1st Half: 6-9 FT % 1st Half: 4-10	66.7% 2	nd half: 4	3-30 43. -10 40. 2-32 68.	0% Ga	me: 2 me: 1 me: 2	0-19	5	4.3% 2.6% 1.9%						Deadball Rebounds 11
Tech	ials: Tom Eades, Andrew inical fouls: VMI-None. V indance: 9023	est Virginia-	TÉAM.												

ruafemi (VMI) fouled out with 6:34 remaining in the game Smith (VMI) fouled out with 3:34 remaining in the game.

	1st	2nd	Total
	25	30	55
	38	52	90
3-01:0	6. L/12-16		

Last FG - VMI 2nd-00:45, WVU 2nd-01:08. Largest lead - VMI None, WVU by 38 2nd-03:16. VMI led for 00:00. WVU led for 39:15. Game was tied for 00:32

Recap

Score by periods VMI West Virginia

West Virginia's full-court pressure defense eventually wore down VMI and the 15th-ranked Mountaineers cruised to their eighth victory of the season, 90-55, at the WVU Coliseum.

The win against 1-7 VMI was never in doubt, but the Keydets did hang around longer than most people expected.

VMI trailed by just five, 22-17 with 7:36 remaining in the first half and then by six with 4:34 left. Then, early in the second half the Keydets got a conventional three-point play from Will Miller to pull within 12.

The Mountaineers (8-1) were slow dosing out on defense, allowing VMI to convert eight 3s, permitted the much smaller Keydets to grab 13 offensive rebounds, missed several layups and was just 26 of 42 from the free throw line.

But eventually, the constant pressure got to VMI as West Virginia's lead swelled to 20 at the 10-minute mark, and then to 30 with 6:34 to go.

WVU's biggest lead was 38 with 3:16 remaining.

Guard Daxter Miles Jr. made 5 of 6 from 3 and finished with a game-high 20 points. The junior became the first Mountaineer player to edipse the 20-point barrier in 2016-17.

Esa Ahmad recovered from a poor first half to finish with12, and senior forward Brandon Watkins came off the bench to give the Mountaineers a big boost with 11 points and 10 rebounds in just 17 minutes of action. That was his second career double-double.

Those three players combined to score 21 points, grab 18 rebounds and block four shots.

Freshman guard James "Beetle" Bolden finished with 9 points on three 3s, getting some extended work with the ones, including a second half start.

West Virginia once again dominated all of the specialty statistics, including a 27-3 advantage in points off of turnovers, a 34-9 edge in

- second chance points and a 44-28 advantage in points off the bench. Twelve different Mountaineer players got into the scoring column. Q.J. Peterson led VMI with 17 points.
 - The Keydets turned the ball over 22 times.

Notebook

•

- WVU and VMI met for the 50th time in school history. WVU leads the all-time series 45-5.
 - West Virginia improved to 21-1 all-time against VMI in games played in Morgantown.



🞯 @WVUHoops

Game #10

No. 12/13 West Virginia 112, UMKC 67 Dec. 17, 2016 • WVU Coliseum

Morgantown, W.Va.

	IKC 67 • 7-6		Total	3-Ptr		Rei	oound	is .							
22	Player			IFG-FGA	ET-ETA		Def		PF	TP	А	то	Blk	Sti	Min
03	Steward, Kyle	f	4-5	1-2	0-0	0	2	2	0	9	1	1	0	0	18
54	Tillman, Darnell	c	3-3	0-0	0-0	3	5	8	2	6	0	0	Ő	Ő	19
02	Ross, Isaiah	9	4-12	4-11	0-0	0	0	0	2	12	2	3	0	2	22
04	Bovd, LaVell	9	5-11	3-8	1-2	1	3	4	3	14	3	7	0	1	29
10	Robinson, Broderick	g	1-4	1-2	1-3	0	2	2	1	4	3	2	0	0	23
00	Bishop, Xavier		3-4	0-0	6-7	0	3	3	1	12	4	5	0	1	26
01	King, Dashawn		0-0	0-0	0-0	0	2	2	5	0	0	- 4	0	0	5
36	Giles, Jordan		0-1	0-0	0-0	1	1	2	1	0	0	1	0	0	10
11	Leach, Grant		1-2	0-1	0-0	0	0	0	2	2	0	0	0	0	8
22	Clark, Duane		0-2	0-0	0-2	1	0	1	3	0	2	1	0	0	18
25	Newbill, Broderick		3-5	0-1	0-0	1	1	2	4	6	0	2	1	1	11
30	Leek, Aleer		1-2	0-1	0-0	1	2	3	0	2	0	1	0	0	9
32	Ross, Broderick		0-3	0-2	0-0	0	0	0	0	0	0	0	0	0	2
_	Team		25-54	9-28	8-14	2	25	6 35	24	67	15	27	1	5	200
	TUIdis		23-34	9-20	0-14	10	25	201	24	0/	15	21		5	200
3	FG % 1st Half: 10-21 47.69 FG % 1st Half: 4-11 36.49 FT % 1st Half: 0-3 0.09 est Virginia 112 • 9-1	2	nd half: 5	5-33 45. -17 29. -11 72.	4% Ga	ne:	25-54 9-28 8-14	3	3.3% 2.1% 7.1%						Veadbai Vebound 3
			Total	3-Ptr		Rei	oouno	ds .							
12	Player		FG-FGA	FG-FGA	FT-FTA	Off	Def	Tot	PF	TP	Α	TO	Blk	Stl	Min
11	Adrian, Nathan	f	5-10	1-5	2-3	2	1	3	1	13	2	1	1	1	25
23	Ahmad, Esa	f	5-8	0-1	2-2	1	2	3	0	12	0	1	1	2	20
45	Macon, Elijah	f	3-6	0-0	2-5	4	3	7	0	8	0	0	0	0	15
)2	Carter, Jevon	g	3-7	2-5	2-2	0	3	3	1	10	6	2	0	3	22
34	Miles Jr., Daxter	g	5-11	2-6	0-1	1	0	- 1	2	12	3	0	0	- 4	18
00	Myers, Teyvon		4-6	1-1	1-1	0	2	2	3	10	1	0	0	0	19
33	Bolden, James		1-2	0-1	0-0	0	0	0	4	2	0	0	0	1	13
12	Phillip, Tarik		2-6	1-4	0-0	1	2	3	0	5	5	0	0	3	19
13	Long, James		2-3 2-4	2-2	0-0	0	0	0	0	6	0	0	0	0	8
14 15	Harler, Chase West, Lamont		2-4	0-1	0-0	0	0	0	3	4	2	0	0	1	12
			4.4	0.0			0		4		0	4		0	
20	Watkins, Brandon		4-4	0-0	4-5	2	0	2	1	12	0	1	0	0	10
20 21	Watkins, Brandon Routt, Logan		1-1	0-0	4-5 2-2	2 3	Ō	2	0	12	0	0	0	0	3
20 21 25	Watkins, Brandon Routt, Logan Bender, Maciej				4-5	2		2		12			0 2 0		
20 21 25	Watkins, Brandon Routt, Logan		1-1 0-2	0-0 0-1	4-5 2-2 0-0	2 3 0	0	2 3 4	0	12 4 0	0	0	0	0	3
20 21 25	Watkins, Brandon Routt, Logan Bender, Maciej Konate, Sagaba		1-1 0-2	0-0 0-1	4-5 2-2 0-0	2 3 0	0 4 1	2 3 4 1	0	12 4 0	0	0	0 2 0	0	3
20 21 25 50	Watkins, Brandon Routt, Logan Bender, Maciej Konate, Sagaba Team	2	1-1 0-2 1-1 41-77	0-0 0-1 0-0 11-32 0-37 51. -14 28.	4-5 2-2 0-0 2-2 19-27 4% Ga 5% Ga	2 3 0 0 2	0 4 1 22 1-77 11-32	2 3 4 1 3 40 5 3	0 0 2	12 4 0 4	0 0 2	0 0	0 2 0 0 0	000	3 5 6
20 21 25 50 3 2 fice 3 0 fice 1 fice fice 1 fice 1 fice fice fice fice fice fice fice fice	Watkins, Brandon Rout, Logan Bender, Maciej Konais, Sagaba Totais Totais FG % tst Hait: 22-40 FG % tst Hait: 2-40 FG % tst Hait: 5-8 62.59 Main: Duke Edail, Jeff Maham, nicial Touiz: UMKC-None. West nical: Cuke Casal, Jeff Maham, nicial routz: UMKC-None. West nical: Cuke Casal, Jeff Maham,	Jon St Virgini	1-1 0-2 1-1 41-77 nd half: 14 nd half: 14 igliano a-None. ing in the g	0-0 0-1 0-0 11-32 3-37 51. 1-14 28. 1-19 73. ame.	4-5 2-2 0-0 2-2 19-27 4% Ga 5% Ga	2 3 0 2 18 me: 4 me: 4	0 4 1 22 1-77 11-32	2 3 4 1 3 40 5 3	0 0 2 17 3.2%	12 4 0 4	21	0 0	0 2 0 0 5	0 0 16	3 5 6 200 Deadbai rebound
20 21 25 50 26 50 26 7 60 7 60 7 60 7 60 7 60 7 60 7 60	Watkins, Brandon Routt, Logan Bender, Maciej Konate, Sagaba Team Totals FG % tst Hait: 22-40 FG % tst Hait: 55.09 FG % tst Hait: 56.09 Initial for \$1.000 km and \$1.0000 km and \$1.000 km and \$1.000 km and \$1.0000 km and \$	5 21 5 21 Jon SI Virgini emain 1st	1-1 0-2 1-1 41-77 nd half: 19 nd half: 4 nd half: 4 nd half: 14 igliano a-None. ing in the g	0-0 0-1 0-0 11-32 3-37 51. -14 28. 1-19 73. ame. otal	4-5 2-2 0-0 2-2 19-27 4% Ga 5% Ga	2 3 0 2 18 me: 4 me: 4	0 4 1 22 11-77 11-32 19-27	2 3 4 1 3 40 5:3 7	0 2 17 3.2% 1.4% 0.4%	12 4 0 4 112	0 0 2 21	0 0 7 2nd	0 2 0 0 5	0 0 16 R	3 5 6 200 Deadbai tebound 1
20 21 25 50 3 Offic Fech Atter King Scc	Watkins, Brandon Routt, Logan Bender, Maciej Konate, Sagaba Team Totals FG % tst Hait: 22-40 FG % tst Hait: 55.09 FG % tst Hait: 56.09 Initial for \$1.000 km and \$1.0000 km and \$1.000 km and \$1.000 km and \$1.0000 km and \$	5 2i 5 2i Jon St Virgini emain	1-1 0-2 1-1 41-77 nd half: 19 nd half: 4 nd half: 4 nd half: 14 igliano a-None. ing in the g	0-0 0-1 0-0 11-32 3-37 51. 1-14 28. 1-19 73. ame.	4-5 2-2 0-0 2-2 19-27 4% Ga 5% Ga	2 3 0 2 18 me: 4 me: 4	0 4 1 22 1-77 11-32	2 3 4 1 3 40 5 3 7	0 0 2 17 3.2% 1.4% 0.4%	12 4 0 4	0 0 2 21	00077	0 2 0 0 5	0 0 16 R	3 5 6 200 Deadbai rebound

Last FG - UMKC 2nd-05:03, WVU 2nd-00:31. Largest lead - UMKC by 1 1st-17:39, WVU by 45 2nd-01:18. UMKC led for 00:25. WVU led for 37:37. Game was tied for 01:58

Recap

West Virginia's Bob Huggins became just the 10th coach in NCAA Division I history to win his 800th career win against UMKC, 112-67.

Huggins now joins a college basketball who's who of coaches that includes Mike Krzyzewski, Bob Knight, Jim Boeheim, Dean Smith, Adolph Rupp, Jim Calhoun, Jim Phelan, Eddie Sutton and Rollie Massimino.

Now he is one of them and he got there by winning at places such as Walsh College, Akron, Cincinnati, Kansas State and now West Virginia - not exactly the blue bloods of college basketball.

Afterward, West Virginia University conducted an on-court celebration of Huggins' 35-year coaching career involving WVU director of athletics Shane Lyons, Huggins' family and his current and former players

Also, special video messages from former players, assistant coaches, rival coaches, celebrities, national media members and his family played on the video board during the ceremony.

As for the game, the Mountaineers used a 24-0 run early in the first half to take control of the contest. The lead was 32 at halftime and eventually swelled to 43 points at the conclusion of the game with mostly third-stringers on the floor.

The way the players Huggins had in the game then consisting mostly of freshmen demonstrates why he has won so many games in what will one day lead to his induction into the Naismith Hall of Fame.

With the Mountaineers leading by 40 points, freshman guard Beetle Bolden hustled for a loose basketball that was rolling toward midcourt, dove for it and deflected the ball in Chase Harler's direction.

Harler grabbed the basketball and set sail to the rim for a breakaway dunk. Those among the 8,800 that were left in the arena stood up and applauded the fantastic hustle play.

Seven different players reached double figures, led by Nathan Adrian's 13 points.

The Mountaineers shot 53.2 percent from the floor (41 of 77) and forced UMKC into committing 27 turnovers.

UMKC guard LaVell Boyd led all scorers with 14 points.

Notebook

- UMKC was the 171st different team to play a game against WVU in the Coliseum (non-exhibition).
- WVU is now 135-36 against teams making their first appearance in the Coliseum
- WVU is now 2-0 against teams from the Western Athletic Conference (WAC). The other WAC team WVU faced was New Mexico State in 2007 in Newark, New Jersey.

Game #11

No. 11/12 West Virginia 84, Radford 57 Dec. 20, 2016 • WVU Coliseum

Morgantown, W.Va.

Ra	dford 57 • 4-7														
			Total	3-Ptr		Re	boun	ds							
	Player		FG-FGA	FG-FGA	FT-FTA	Off	Def	Tot	PF	TP	Α	TO	Blk	Sti	Min
24	Polite Jr., Ed	f	2-5	0-1	1-3	3	2	5	3	5	4	6	0	2	26
32	Phillips, Randy	с	2-2	0-0	0-2	1	5	6	3	4	0	5	0	2	24
03	Bradford, Christian	g	0-3	0-1	5-5	1	2	3	3	5	- 4	3	0	1	30
05	Hicks, Donald	g	2-5	0-1	2-5	1	0	1	3	6	0	5	0	1	24
14	Cousin, Justin	g	4-7	4-6	0-0	0	0	0	0	12	0	4	0	0	23
10	Tanner, Caleb		3-9	2-5	2-2	0	2	2	2	10	0	1	0	0	20
15	Holland, Devonnte		0-3	0-0	1-4	0	1	1	2	1	0	1	0	0	10
20	Rodriguez, Brian		0-1	0-1	0-0	0	0	0	0	0	0	0	0	0	1
22	Christy, Sterling		1-3	1-2	0-0	3	7	10	1	3	2	1	0	0	17
25	Lutete, Christian		3-5	1-2	0-0	1	1	2	2	7	0	3	0	0	18
45	Bolstad, Darius		0-3	0-0	4-4	1	2	3	4	4	0	0	1	0	7
	Team					4	3	7							
	Totals		17-46	8-19	15-25	15	25	40	23	57	10	29	1	6	200
	EG % 1st Half 8-22 36.4%	21	nd half 9	-24 37	5% Ga	me:	17-46	3	7 0%						Dearthal
3	FG % 1st Half: 4-10 40.0%	21	nd half: 4	-9 44.	4% Ga	me:	8-19	4	2.1%					F	ebound
	FT % 1st Half: 2-5 40.0%	21	nd half: 13	3-20 65.	0% Ga	me:	15-25	6	0.0%						4
we	est Virginia 84 • 10-1														
			Total	3-Ptr			boun								
22	Player		FG-FGA	FG-FGA	FT-FTA	Off	Def	Tot	PF	TP	Α	TO	Blk	Stl	Min
11	Adrian, Nathan	f	4-8	1-2	0-1	4	2	6	1	9	2	3	0	1	24
23	Ahmad, Esa	f	6-8	1-2	4-8	2	2	- 4	3	17	1	0	0	0	24
45	Macon, Elijah	f	1-7	0-0	0-0	1	0	1	3	2	0	0	0	1	11
02	Carter, Jevon	g	5-5	1-1	4-6	0	- 4	4	1	15	5	1	0	3	30
04	Miles Jr., Daxter	g	3-7	0-2	2-4	2	0	2	1	8	0	1	0	2	18
00	Myers, Teyvon		1-4	0-0	0-0	1	0	1	1	2	0	1	0	1	7

00	Myers, Teyvon		1-4	0-0	0-0	1	0	- 1	1	2	0	1	0	1	7
03	Bolden, James		0-3	0-1	0-0	1	1	2	2	0	0	0	1	0	11
12	Phillip, Tarik		5-7	2-3	1-2	0	4	4	0	13	5	2	0	2	19
13	Long, James		0-1	0-1	0-0	1	0	1	0	0	0	0	0	0	9
14	Harler, Chase		1-3	0-1	0-0	0	0	0	0	2	0	0	0	0	9
15	West, Lamont		1-2	0-0	0-1	1	0	1	1	2	1	0	1	0	5
20	Watkins, Brandon		3-4	0-0	1-3	2	3	5	3	7	0	1	1	1	11
21	Routt, Logan		0-0	0-0	1-2	0	1	1	0	1	0	0	0	0	2
25	Bender, Maciei		1-4	0-1	1-2	2	2	4	1	3	0	0	2	0	12
50	Konate, Sagaba		1-2	0-0	1-2	0	0	0	1	3	0	1	1	0	8
	Team					0	1	1							
_	Totals		32-65	5-14	15-31	17	20	37	18	84	14	10	6	11	200
	G % 1st Half: 20-34 58.8	6 2	nd half: 1	12-31 38.	7% Ga	me: 3	32-65	45	9.2%						Deadball
3	G % 1st Half: 3-5 60.0	5 2	nd half:	2-9 22.	2% Ga	me:	5-14	3	5.7%					F	ebounds
	FT % 1st Half: 10-17 58.8	6 2	nd half:	5-14 35.	7% Ga	me: 1	15-31	4	8.4%						7
Tech Atter	als: Kelly Self, Michael Stephe nical fouls: Radford-None. We idance: 8311														
Sco	re by periods	1st		Total					In	0		2nd	Fa		
Rad	ford	22	35	57			Point RAD	5	Paint 8	T/\ 10		hance 15	Bre		Bench 25
Wes	t Virginia	53	31	84			WVII		8 46	4		15 13	, c		25
-	-								~						

Recap

Last FG - RAD 2nd-00:43, WVU 2nd-02:44. Largest lead - RAD by 1 1st-17:24, WVU by 34 2nd-16:02. RAD led for 00:18, WVU led for 37:59 Game was tied for 01:43.

Esa Ahmad scored 17 points in 24 minutes of action to power 11th-ranked West Virginia to an 84-57 victory over Radford at the WVU Coliseum

West Virginia (10-1) used a 23-0 run to build a 32 point first-half lead the Highlanders nearly having more turnovers than points scored (22 points to 21 turnovers) at the break.

WVU shot 58.8 percent from the floor, including 60 percent from 3 in the first half, but those numbers fell off considerably in the second half as Huggins continued to use different players.

"The guys that we started, I thought they went out and were walking around so I took them out and put some other guys in and they weren't a whole lot better," said Huggins. "The game has a way of getting even with you when you approach it the wrong way. We went on that big run and we thought the game was over and kind of quit playing.

Radford (4-7) actually outscored West Virginia in the second half, 35-31, grabbed two more rebounds than the much taller Mountaineers, led by Sterling Christy's game high 10 boards, and overall the Highlanders had a 40-37 edge on the glass for the game.

"I don't know if it was effort or a lack of focus," said Huggins. "We boxed out and stood and then went and got it. We made an effort to block out sometimes."

West Virginia's big advantages were in points in the paint (46-8) and points off of turnovers (41-10). Bench scoring, which has been a staple all season for the Mountaineers, was just plus-eight (33-25).

Jevon Carter contributed 15 and Tarik Phillip led the reserves with 13.

Overall, West Virginia shot 49.2 percent from the floor but just 48.4 percent from the free throw line.

fumbled countless balls, when you miss layups you're not ready to play," explained Huggins

which is coached by Mike Jones, who spent one year on John Beilein's WVU coaching staff in 2003.

Notebook

West Virginia improved to 6-0 all-time against Radford. Five of those meetings have come in Morgantown.

Game #12

No. 11/12 West Virginia 92, Northern Kentucky 61 Dec. 23, 2016 • WVU Coliseum

Moraantown. W.Va.

ori Gameri, Jordan r 4 48 0-0 1-2 4 3 7 3 9 1 4 0 0 0 2 Williams, Carson r 4 48 0-0 1-2 4 1 2 1 1 2 1 2 0 0 3 McDanaid, Drew c 0-4 0-2 0-0 3 2 5 2 0 0 7 1 0 3 McDanaid, Drew c 0-4 0-2 0-0 3 2 5 2 1 0 0 7 1 0 3 McDanaid, Drew c 0-4 0-2 0-0 3 0 2 2 1 1 10 0 3 0 1 3 McDanaid, Drew c 0-4 0-0 0 0 0 0 0 0 0 0 0 0 1 0 0 3 McDanaid, Lavone e 3-8 1-5 3 3 0 2 2 1 1 10 0 3 0 0 3 McDanaid, Lavone e 3-8 1-5 3 3 0 0 2 2 1 1 10 0 3 0 0 3 McDanaid, Lavone 0 3-8 1-5 3 3 0 0 2 2 1 0 10 0 1 0 0 3 Gameri, Jeff 0 0 0 1-5 0 0 6 6 6 3 7 0 2 2 0 0 3 Gameri, Jeff 0 0 0-1 0-0 1-5 0 6 6 6 3 3 0 0 0 0 0 0 0 0 0 0 0 0 0 0	22	Player			FG-FGA	FG-FGA	FT-FTA	Off	Def	Tot	PF	TP	А	то	Blk	Sti	Min
Mitter Double Drive c 0-4 0-2 0-9 3 2 5 2 0 0 1 1 0 <td>01</td> <td></td> <td></td> <td>f</td> <td>4-8</td> <td>0-1</td> <td>1-2</td> <td>4</td> <td>3</td> <td>7</td> <td>3</td> <td>9</td> <td>1</td> <td>4</td> <td>0</td> <td>0</td> <td>26</td>	01			f	4-8	0-1	1-2	4	3	7	3	9	1	4	0	0	26
22 Murry, Cole 9 2-6 1-4 0-0 0 0 5 1 0 0 1 20 Marry, Cole 9 34 1-5 30 0 2 1 10 0 1 10 0 1 0 0 1 0 0 1 0 0 1 0 0 1 0 0 1 0 0 1 0 0 1 0 0 1 0 0 1 0 0 1 0 0 0 1 0 0 0 1 0	23	Williams, Carson		f	4-8	0-0	4-6	2	4	6	1	12	1	2	Ő	Ő	31
Sing Hotandi LLavone 3-8 1-5 3-3 0 2 1 10 0 3 0 1 0<	34	McDonald, Drew		с	0-4	0-2	0-0	3	2	5	2	0	0	7	1	0	20
20 Holdmin (ILarone wavell, Branch) 3-8 (areal, Jelfan) 1-5 (areal, Jelfan) 3-3 (areal, Jelfan) 1-5 (areal, Jelfan) 3-3 (areal, Jelfan) 1-5 (areal, Jelfan) 3-3 (areal, Jelfan) 1-5 (areal, Jelfan) 3-3 (areal, Jelfan) 0-1 (areal, Jelfan) 0-1 (arean, Jelfan)	26	Murray Cole			2-5	1-4	0-0	0	0	0	5	5	1	0	0	1	19
202 Maxwell, Brandon 0-1 0-1 0-2 0-1	30	Holland II. Lavone			3-8	1-5	3-3	0	2	2	1	10	0	3	0	1	31
Car Carret, Jeff 3-6 0-0 1-5 0 6 6 3 7 0 2 0 0 0 0 0 0 6 6 3 7 0 2 0	02				0-1	0-1		Ō			0		Ő		Ő	Ó	e
10 Cobox, Tre 0-1 0-0 2-4 0 0 2 0 1 0 0 10 Cobox, Tre 0-1	03	Spellman, Blake			0-0	0-0	0-0	0	1	1	0	0	0	1	0	1	e
III Faultmen, Mason 0-1 0-1 5-6 0 5 5 5 1 1 0 0 0 1 Faultmen, Mason 0-1 0-1 5-6 0 5 5 5 1 1 0 <td>04</td> <td>Garrett, Jeff</td> <td></td> <td></td> <td>3-6</td> <td>0-0</td> <td>1-5</td> <td>0</td> <td>6</td> <td>6</td> <td>3</td> <td>7</td> <td>0</td> <td>2</td> <td>0</td> <td>0</td> <td>18</td>	04	Garrett, Jeff			3-6	0-0	1-5	0	6	6	3	7	0	2	0	0	18
13 Gills, Bernnan 3-5 0-1 4-6 2 2 1 3 10 0.1 0.4 0.4 0.4 0.1 <td>10</td> <td>Cobbs, Tre</td> <td></td> <td></td> <td>0-1</td> <td>0-0</td> <td>3-4</td> <td>0</td> <td>0</td> <td>0</td> <td>2</td> <td>3</td> <td>0</td> <td>1</td> <td>0</td> <td>0</td> <td>1</td>	10	Cobbs, Tre			0-1	0-0	3-4	0	0	0	2	3	0	1	0	0	1
13 Gills, Bernan 3-5 0-1 4-6 2 2 4 3 10 0 3 0 <td></td> <td></td> <td></td> <td></td> <td>0-1</td> <td>0-1</td> <td>5-6</td> <td>0</td> <td>5</td> <td>5</td> <td>5</td> <td></td> <td>1</td> <td>1</td> <td>0</td> <td>Ő</td> <td>16</td>					0-1	0-1	5-6	0	5	5	5		1	1	0	Ő	16
Team Total Star Came 214 26.8 Mem Presson Rebounds Presson Rebounds Presson Total 3-Pr Total 3-Pr 4 5 3 8 0 1 0 3 0 3 0 3 0 3 0 3 0 3 0	13				3-5	0-1	4-6	2	2	- 4	3		0	3	Ő	0	22
Totais 19-46 2-16 21-32 13 26 36 6 1 4 5 1 36 86 6 1 4 5 1 36 86 1 4 25 37 5 14 14 12 34 36 6 1 4 15 36 6 1 20 36 6 1 20 36 6 1 20 37 5 14 15 36 6 0.0% Game 21-3 25.0% Page Page Page FGF6A FFFA 14 1 3 1 3 1 3 1 3 1 3 1 3 1 3 1 3 1 3 1 3 1 3 1 3 1 3 3 1 3 3 1 3 3 3 3 3 3 3 3 3	32	Walton, Dantez			0-1	0-1	0-0	0	0	0	2	Ó	0	0	0	0	4
F03 Stription Stri		Team						2	1	3	1						
3FG is trained 2-10 200,0% 2nd haff 6.9 0.0% Game 2.16 12.5% Period Pe		Totals			19-48	2-16	21-32	13	26	39	28	61	4	25	1	3	200
m Pager FO-FGA FFTA OT Det TG PF A TO Bits 11 Addin, Standon 1 3-0 0-3 0 3-4 5 3 1 1 0 3 20 Watkins, Brandon 1 3-6 0-0 2-5 5 5 3 8 0 1 0 3 20 Vatkins, Brandon 1 3-6 0-0 2-5 5 5 3 8 0 1 1 1 1 1 1 1 1 1 1 1 1 1 1 1 1 1 1 1 4 1 0 <t< td=""><td>-</td><td>FT % 1st Half: 5-9</td><td>55.6%</td><td></td><td></td><td></td><td></td><td></td><td></td><td></td><td></td><td></td><td></td><td></td><td></td><td>R</td><td>4</td></t<>	-	FT % 1st Half: 5-9	55.6%													R	4
11 Adrian i 3-9 0-3 2-4 5 3 6 1 9 3 1 0 3 0 1 <																	
11 Adrian, Nathan i 3-9 3-3 3-4 5 3 6 1 9 3 1 0 3 0					Total	3-Ptr		Rel	ooun	ds							
20 Watkins, Brandon r 3-6 0-0 2-5 0 5 3 8 0 1 3 0 1 3 0 1 3 0 1 3 0 1 3 0 1 3 0 1 3 0 1 3 0 1 3 0 1 0 0 0 0 0 1 1 1 1 1 1 1 1 1 1 1 0 0 0 0 0 0 0 0 0 0 0 0		Plaver					ET-ETA			··· ,	PF	трІ	۵	то	Blk	Stil	Mir
23 Ahmad, Esa I 5-8 0-1 2-4 0 2 2 2 1 0	_				FG-FGA	FG-FGA		Off	Def	Tot							
202 Catery Jevon 9 3-6 1-3 4-7 2 5 7 3 11 4 1 0 0 0 3-5 1-2 2 7 3 11 4 1 0 0 0 3-5 1-2 2 7 3 11 4 1 0 0 0 3-5 1-2 2 1 0 1 0 1 0 1 0 1 0 1 0 1 1 1 0 1 0 1 1 1 0 1 0 1 1 1 0 1 1 1 1 0	11	Adrian, Nathan			FG-FGA 3-9	FG-FGA 0-3	3-4	Off 5	Def 3	Tot 8	1	9	3	1	0	3	32
One Miss. J. Daxter 0 3-5 1-2 2-2 1 0 1 4 0 <th0< th=""> 0 0 0</th0<>	11 20	Adrian, Nathan Watkins, Brandon		f	FG-FGA 3-9 3-6	FG-FGA 0-3 0-0	3-4 2-5	Off 5 0	Def 3 5	Tot 8 5	1	9	3 0	1	0	3 0	32 19
Image: Terry on the second s	11 20 23	Adrian, Nathan Watkins, Brandon Ahmad, Esa		f f	FG-FGA 3-9 3-6 5-8	FG-FGA 0-3 0-0 0-1	3-4 2-5 2-4	Off 5 0	Def 3 5 2	Tot 8 5 2	1 3 2	9 8 12	3 0 1	1 1 1	0 3 1	3 0 1	32 19 25
Optimization O-1 O-0 2.2 O O O 2.2 O	11 20 23 02	Adrian, Nathan Watkins, Brandon Ahmad, Esa Carter, Jevon		f f g	FG-FGA 3-9 3-6 5-8 3-6	FG-FGA 0-3 0-0 0-1 1-3	3-4 2-5 2-4 4-7	Off 5 0 0 2	Def 3 5 2 5	Tot 8 5 2 7	1 3 2 3	9 8 12 11	3 0 1 4	1 1 1	0 3 1 0	3 0 1 4	32 19 25 32
12 Philips Tank 7-11 24 0-1 0 1 2 1 2 0 2 0 1 1 2 1 2 1 2 1 2 1 1 0 0 0 1 1 1 0	11 20 23 02 04	Adrian, Nathan Watkins, Brandon Ahmad, Esa Carter, Jevon Miles Jr., Daxter		f f g	FG-FGA 3-9 3-6 5-8 3-6 3-5	FG-FGA 0-3 0-0 0-1 1-3 1-2	3-4 2-5 2-4 4-7 2-2	Off 5 0 2 1	Def 3 5 2 5 0	Tot 8 5 2 7 1	1 3 2 3 4	9 8 12 11 9	3 0 1 4 0	1 1 1 0	0 3 1 0 0	3 0 1 4 3	32 19 25 32 18
13 Long, James 0-1 0-1 0-0 0 1 1 1 0	11 20 23 02 04 00	Adrian, Nathan Watkins, Brandon Ahmad, Esa Carter, Jevon Miles Jr., Daxter Myers, Teyvon		f f g	FG-FGA 3-9 3-6 5-8 3-6 3-5 4-8	FG-FGA 0-3 0-0 0-1 1-3 1-2 0-1	3-4 2-5 2-4 4-7 2-2 5-5	Off 5 0 2 1	Def 3 5 2 5 0 0	Tot 8 5 2 7 1	1 3 2 3 4 2	9 8 12 11 9 13	3 0 1 4 0 2	1 1 1 0 0	0 3 1 0 0	3 0 1 4 3 1	32 19 25 32 18 14
isia Harar Chase 0-0 <t< td=""><td>11 20 23 02 04 00 03</td><td>Adrian, Nathan Watkins, Brandon Ahmad, Esa Carter, Jevon Miles Jr., Daxter Myers, Teyvon Bolden, James</td><td></td><td>f f g</td><td>FG-FGA 3-9 3-6 5-8 3-6 3-5 4-8 0-1</td><td>FG-FGA 0-3 0-0 0-1 1-3 1-2 0-1 0-0</td><td>3-4 2-5 2-4 4-7 2-2 5-5 2-2</td><td>Off 5 0 2 1 1 0</td><td>Def 3 5 2 5 0 0 0</td><td>Tot 8 5 2 7 1 1 0</td><td>1 3 2 3 4 2 0</td><td>9 8 12 11 9 13 2</td><td>3 0 1 4 0 2 0</td><td>1 1 1 0 0</td><td>0 3 1 0 0 0</td><td>3 0 1 4 3 1</td><td>32 19 25 32 18 14 2</td></t<>	11 20 23 02 04 00 03	Adrian, Nathan Watkins, Brandon Ahmad, Esa Carter, Jevon Miles Jr., Daxter Myers, Teyvon Bolden, James		f f g	FG-FGA 3-9 3-6 5-8 3-6 3-5 4-8 0-1	FG-FGA 0-3 0-0 0-1 1-3 1-2 0-1 0-0	3-4 2-5 2-4 4-7 2-2 5-5 2-2	Off 5 0 2 1 1 0	Def 3 5 2 5 0 0 0	Tot 8 5 2 7 1 1 0	1 3 2 3 4 2 0	9 8 12 11 9 13 2	3 0 1 4 0 2 0	1 1 1 0 0	0 3 1 0 0 0	3 0 1 4 3 1	32 19 25 32 18 14 2
15 Wesk Lamont 0-2 0-2 2-2 2-2 0 0 1 1 1 0	11 20 23 02 04 00 03 12	Adrian, Nathan Watkins, Brandon Ahmad, Esa Carter, Jevon Miles Jr., Daxter Myers, Teyvon Bolden, James Phillip, Tarik		f f g	FG-FGA 3-9 3-6 5-8 3-6 3-5 4-8 0-1 7-11	FG-FGA 0-3 0-0 0-1 1-3 1-2 0-1 0-0 2-4	3-4 2-5 2-4 4-7 2-2 5-5 2-2 0-1	Off 5 0 2 1 1 0 0 0	Def 3 5 2 5 0 0 0 1	Tot 8 5 2 7 1 1 0	1 3 2 3 4 2 0 2	9 8 12 11 9 13 2 16	3 0 1 4 0 2 0 2	1 1 1 0 0 0 2	0 3 1 0 0 0 0 0	3 0 1 4 3 1 1 2	32 19 25 32 18 14 2 19
212 Rodart, Logan 0-0 0-0 0-0 0-0 0	11 20 23 02 04 00 03 12 13	Adrian, Nathan Watkins, Brandon Ahmad, Esa Carter, Jevon Miles Jr., Daxter Myers, Teyvon Bolden, James Phillip, Tarik Long, James		f f g	FG-FGA 3-9 3-6 5-8 3-6 3-5 4-8 0-1 7-11 0-1	FG-FGA 0-3 0-0 0-1 1-3 1-2 0-1 0-0 2-4 0-1	3-4 2-5 2-4 4-7 2-2 5-5 2-2 0-1 0-0	Off 5 0 2 1 1 0 0 0 0	Def 3 5 2 5 0 0 0 1 1	Tot 8 5 2 7 1 1 1 0 1	1 3 3 4 2 0 2 1	9 8 12 11 9 13 2 16 0	3 0 1 4 0 2 0 2 0	1 1 1 0 0 0 2 0	0 3 1 0 0 0 0 0 0 0	3 0 1 4 3 1 1 2 1	32 19 25 32 18 14 2 19 4
Zs Bender, Maciej 0-0 1-2 0 1 0 1 1 1 2 2 0 0 0 0 0 1	11 20 23 02 04 00 03 12 13 14	Adrian, Nathan Watkins, Brandon Ahmad, Esa Carter, Jevon Miles Jr., Daxter Myers, Teyvon Bolden, James Phillip, Tarik Long, James Harler, Chase		f f g	FG-FGA 3-9 3-6 5-8 3-6 3-5 4-8 0-1 7-11 0-1 0-0	FG-FGA 0-3 0-0 0-1 1-3 1-2 0-1 0-0 2-4 0-1 0-0 2-4 0-1 0-0	3-4 2-5 2-4 4-7 2-2 5-5 2-2 0-1 0-0 0-0	Off 5 0 2 1 1 1 0 0 0 0 0	Def 3 5 2 5 0 0 0 1 1 1 0	Tot 8 5 2 7 1 1 0 1 1 0	1 3 2 3 4 2 0 2 1 0	9 8 12 11 9 13 2 16 0 0	3 0 1 4 0 2 0 2 0 0 0 0	1 1 1 0 0 0 2 0 0	0 3 1 0 0 0 0 0 0 0 0 0	3 0 1 4 3 1 1 2 1	32 19 25 32 18 14 29 19 4 3
45 Macon, Elijah 1-2 0-0 1-2 0 4 3 3 0 2 0 0 4 3 3 0 0 0 1 1 2 6 0 0 4 0 2 0 0 0 4 0 2 0 0 0 4 0 1 1 0 1	11 20 23 02 04 00 03 12 13 14 15	Adrian, Nathan Watkins, Brandon Ahmad, Esa Carter, Javon Miles Jr., Daxter Myers, Teyvon Bolden, James Phillip, Tarik Long, James Harler, Chase		f f g	FG-FGA 3-9 3-6 5-8 3-6 3-5 4-8 0-1 7-11 0-1 0-1 0-1 0-2	FG-FGA 0-3 0-0 0-1 1-3 1-2 0-1 0-0 2-4 0-1 0-0 0-2 4 0-1 0-0 0-2	3-4 2-5 2-4 4-7 2-2 5-5 2-2 0-1 0-0 0-0 2-2	Off 5 0 2 1 1 1 0 0 0 0 0 0 0	Def 3 5 2 5 0 0 0 1 1 1 0 0 0	Tot 8 5 2 7 1 1 0 1 1 0 1 0	1 3 2 3 4 2 0 2 1 0 1	9 8 12 11 9 13 2 16 0 0 2	3 0 1 4 0 2 0 2 0 0 1	1 1 1 0 0 0 2 0 0 0 0 0	0 3 1 0 0 0 0 0 0 0 0 0 0 0	3 0 1 4 3 1 1 2 1 1 0	32 19 25 32 18 14 29 19 4 3 8
So: Konska, Sagaba 3-3 0-0 0-0 1 1 2 2 6 0 4 0 Team 32-62 4-17 24-36 11 23 34 24 92 13 8 8 17 2 FG % tst Halt 14-33 42,4% 2nd Iat1 78 82.4% Game 32.452 51.5% Rep 76 75.5% Rep 11 72.5% Rep 75.5% <td>11 20 23 02 04 00 03 12 13 14 15 21</td> <td>Adrian, Nathan Watkins, Brandon Ahmad, Esa Carter, Jevon Miles Jr., Daxter Myers, Teyvon Bolden, James Phillip, Tarik Long, James Harler, Chase West, Lamont Routt, Logan</td> <td></td> <td>f f g</td> <td>FG-FGA 3-9 3-6 5-8 3-6 3-5 4-8 0-1 7-11 0-1 0-1 0-2 0-0</td> <td>FG-FGA 0-3 0-0 0-1 1-3 1-2 0-1 0-1 0-0 2-4 0-1 0-0 0-2 0-0</td> <td>3-4 2-5 2-4 4-7 2-2 5-5 2-2 0-1 0-0 0-0 2-2 0-0</td> <td>Off 5 0 2 1 1 1 0 0 0 0 0 0 0 0 0</td> <td>Def 3 5 2 5 0 0 0 1 1 1 0 0 0 0</td> <td>Tot 8 5 2 7 1 1 0 1 1 0 0 0 0</td> <td>1 3 2 3 4 2 0 2 1 0 1 0</td> <td>9 8 12 11 9 13 2 16 0 0 2 0</td> <td>3 0 1 4 0 2 0 2 0 0 1 0</td> <td>1 1 1 0 0 0 2 0 0 0 0 0 0 0</td> <td>0 3 1 0 0 0 0 0 0 0 0 0 0 0 0</td> <td>3 0 1 4 3 1 1 2 1 1 0 0</td> <td>32 19 25 32 18 14 2 19 4 3 8 2</td>	11 20 23 02 04 00 03 12 13 14 15 21	Adrian, Nathan Watkins, Brandon Ahmad, Esa Carter, Jevon Miles Jr., Daxter Myers, Teyvon Bolden, James Phillip, Tarik Long, James Harler, Chase West, Lamont Routt, Logan		f f g	FG-FGA 3-9 3-6 5-8 3-6 3-5 4-8 0-1 7-11 0-1 0-1 0-2 0-0	FG-FGA 0-3 0-0 0-1 1-3 1-2 0-1 0-1 0-0 2-4 0-1 0-0 0-2 0-0	3-4 2-5 2-4 4-7 2-2 5-5 2-2 0-1 0-0 0-0 2-2 0-0	Off 5 0 2 1 1 1 0 0 0 0 0 0 0 0 0	Def 3 5 2 5 0 0 0 1 1 1 0 0 0 0	Tot 8 5 2 7 1 1 0 1 1 0 0 0 0	1 3 2 3 4 2 0 2 1 0 1 0	9 8 12 11 9 13 2 16 0 0 2 0	3 0 1 4 0 2 0 2 0 0 1 0	1 1 1 0 0 0 2 0 0 0 0 0 0 0	0 3 1 0 0 0 0 0 0 0 0 0 0 0 0	3 0 1 4 3 1 1 2 1 1 0 0	32 19 25 32 18 14 2 19 4 3 8 2
Team 1 0 1 0 1 Totals 32-62 4-17 24-36 11 23 24 92 13 8 8 17 2 FG % tst Halt: 14-33 42.4% 2nd halt 18-29 62.1% Game 32-62 51.6% Dec FG % tst Halt: 1-9 11.1% 2nd halt 53.75% Game 32-67 72.5% Refe	11 20 23 02 04 00 03 12 13 14 15 21 25	Adrian, Nathan Watkins, Brandon Ahmad, Esa Carter, Javon Miles Jr., Daxter Myers, Teyvon Bolden, James Phillip, Tarik Long, James Harler, Chase West, Lamont Routt, Logan Bender, Maciej		f f g	FG-FGA 3-9 3-6 5-8 3-6 3-5 4-8 0-1 7-11 0-1 0-1 0-0 0-0 0-0 0-0 0-0 0-0	FG-FGA 0-3 0-0 0-1 1-3 1-2 0-1 0-0 2-4 0-1 0-0 0-0 0-0 0-0 0-0 0-0	3-4 2-5 2-4 4-7 2-2 5-5 2-2 0-1 0-0 0-0 2-2 0-0 1-2	Off 5 0 2 1 1 1 0 0 0 0 0 0 0 0 0 0 0 0	Def 3 5 2 5 0 0 0 0 1 1 0 0 0 1 1 0 0 1	Tot 8 5 2 7 7 1 1 1 0 1 1 0 0 0 0	1 3 2 3 4 2 0 2 1 0 2 1 0 1 0 0	9 8 12 11 9 13 2 16 0 0 0 2 0 1	3 0 1 4 0 2 0 2 0 0 1 0 0 1 0 0	1 1 1 0 0 0 2 0 0 0 0 0 0 0 0 0 0	0 3 1 0 0 0 0 0 0 0 0 0 0 0 0 0 0	3 0 1 4 3 1 1 2 1 1 0 0 0	32 19 25 32 18 14 2 19 4 3 8 2 2 3
FG % 1st Half: 14-33 42.4% 2nd half: 18-29 62.1% Game: 32-62 51.6% Des 3FG % 1st Half: 1-9 11.1% 2nd half: 38 37.5% Game: 4-17 23.5% Reb	11 20 23 02 04 00 03 12 13 14 15 21 25 45	Adrian, Nathan Watkins, Brandon Ahmad, Esa Carter, Jevon Miles Jr., Daxter Myers, Teyvon Bolden, James Phillip, Tarik Long, James Harler, Chase West, Lamont Routt, Logan Bender, Maciej Macon, Elijah		f f g	FG-FGA 3-9 3-6 5-8 3-5 4-8 0-1 7-11 0-1 0-0 0-2 0-0 0-0 0-0 1-2	FG-FGA 0-3 0-0 0-1 1-3 1-2 0-1 0-0 2-4 0-1 0-0 0-2 0-0 0-0 0-0 0-0	3-4 2-5 2-4 4-7 2-2 5-5 2-2 0-1 0-0 0-0 0-0 2-2 0-0 1-2 1-2	Off 5 0 2 1 1 1 0 0 0 0 0 0 0 0 0 0 0 0 0 0 0	Def 3 5 2 5 0 0 0 1 1 1 0 0 0 1 4	Tot 8 5 2 7 7 1 1 1 0 1 1 0 0 0 1 4	1 3 4 2 0 2 1 0 1 0 3	9 8 12 11 9 13 2 16 0 0 2 0 1 3	3 0 1 4 0 2 0 2 0 0 1 0 0 0 0 0	1 1 1 0 0 0 2 0 0 0 0 0 0 0 0 2	0 3 1 0 0 0 0 0 0 0 0 0 0 0 0 0 0 0 0	3 0 1 4 3 1 1 2 1 1 0 0 0 0 0	32 19 25 32 18 14 2 19 4 3 8 2 3 11
3FG % 1st Half: 1-9 11.1% 2nd half: 3-8 37.5% Game: 4-17 23.5% Reb	11 20 23 02 04 00 03 12 13 14 15 21 25 45	Adrian, Nathan Watkins, Brandon Ahmad, Esa Carter, Jevon Miles Jr., Daxter Myers, Teyvon Bolden, James Philip, Tarik Long, James Harter, Chase West, Lamont Routt, Logan Bender, Maciej Macon, Elijah Konate, Sagaba		f f g	FG-FGA 3-9 3-6 5-8 3-5 4-8 0-1 7-11 0-1 0-0 0-2 0-0 0-0 0-0 1-2	FG-FGA 0-3 0-0 0-1 1-3 1-2 0-1 0-0 2-4 0-1 0-0 0-2 0-0 0-0 0-0 0-0 0-0	3-4 2-5 2-4 4-7 2-2 5-5 2-2 0-1 0-0 0-0 0-0 2-2 0-0 1-2 1-2	Off 5 0 2 1 1 1 0 0 0 0 0 0 0 0 0 0 0 1	Def 3 5 2 5 0 0 0 0 1 1 1 0 0 0 1 4 1	Tot 8 5 2 7 1 1 1 1 0 1 1 1 0 0 0 0 1 4 2	1 3 4 2 0 2 1 0 1 0 3	9 8 12 11 9 13 2 16 0 0 2 0 1 3	3 0 1 4 0 2 0 2 0 0 1 0 0 0 0 0	1 1 1 0 0 0 2 0 0 0 0 0 0 0 0 2	0 3 1 0 0 0 0 0 0 0 0 0 0 0 0 0 0 0 0	3 0 1 4 3 1 1 2 1 1 0 0 0 0 0	Min 32 19 25 32 18 14 29 19 44 33 8 8 22 33 11 8
3FG % 1st Half: 1-9 11.1% 2nd half: 3-8 37.5% Game: 4-17 23.5% Reb	11 20 23 02 04 00 03 12 13 14 15 21 25 45	Adrian, Nathan Watkins, Brandon Ahmad, Esa Carter, Jevon Miles Jr., Daxter Myers, Teyvon Bolden, James Phillip, Tarik Long, James Harler, Chase West, Lamont Routt, Logan Bender, Maciej Macon, Elijah Konate, Sagaba Team		f f g	FG-FGA 3-9 3-6 5-8 3-6 3-5 4-8 0-1 7-11 0-1 0-1 0-0 0-0 0-2 0-0 0-0 0-2 0-0 0-2 3-3	FG-FGA 0-3 0-0 0-1 1-3 1-2 0-1 0-0 2-4 0-1 0-0 0-2 0-0 0-0 0-0 0-0 0-0	3-4 2-5 2-4 4-7 2-2 5-5 2-2 0-1 0-0 0-0 2-2 0-0 1-2 1-2 1-2 0-0	Off 5 0 2 1 1 1 0 0 0 0 0 0 0 0 0 0 0 0 0 0 0	Def 3 5 2 5 0 0 0 0 1 1 0 0 0 1 4 1 0 0 0 0 0 0 0 0 0 0 0 0 0	Tot 8 5 2 7 7 1 1 1 0 1 1 0 0 0 0 0 1 4 2 2 7 7 1 1 1 1 0 0 0 0 1 1 1 1 1 1 1 1 1 1	1 3 4 2 0 2 1 0 1 0 3 2	9 8 12 11 9 13 2 16 0 0 2 0 1 3 6	3 0 1 4 0 2 0 2 0 0 0 1 0 0 0 0 0 0 0 0 0 0 0	1 1 1 0 0 0 0 0 0 0 0 0 0 0 0 0 0 0 0 0	0 3 1 0 0 0 0 0 0 0 0 0 0 0 0 0 0 0 0 0	3 0 1 4 3 1 1 1 2 1 1 0 0 0 0 0 0 0	32 19 25 32 18 14 2 19 4 3 8 2 3 11
	11 20 23 02 04 00 03 12 13 14 15 21 25 45 50	Adrian, Nathan Watkins, Brandon Ahmad, Esa Carter, Javon Miles Jr., Daxter Myets, Teyvon Bolden, James Phillip, Tarik Long, James Hafater, Chase West, Lamont Redutt, Logan Bender, Maciej Macon, Elipiah Konate, Sagaba Team Totals		f g g	FG-FGA 3-9 3-6 5-8 3-6 3-5 4-8 0-1 7-11 0-1 0-0 0-0 0-2 0-0 0-0 0-2 0-0 0-2 3-3 32-62	FG-FGA 0-3 0-0 0-1 1-3 1-2 0-1 0-0 2-4 0-1 0-0 0-2 0-0 0-0 0-0 0-0 0-0 0-0 0-0 0-0	3-4 2-5 2-4 4-7 2-2 5-5 2-2 0-1 0-0 0-0 2-2 0-0 1-2 1-2 0-0 24-36	Off 5 0 2 1 1 1 0 0 0 0 0 0 0 0 0 0 0 0 1 1 1 1	Def 3 5 2 5 0 0 0 0 1 1 1 0 0 0 1 4 1 2 3	Tot 8 5 2 7 1 1 1 0 1 1 0 0 0 0 0 1 4 2 1 34	1 3 2 3 4 2 0 2 1 0 1 0 0 3 2 2 4	9 8 12 11 9 13 2 16 0 0 2 0 1 3 6	3 0 1 4 0 2 0 2 0 0 0 1 0 0 0 0 0 0 0 0 0 0 0	1 1 1 0 0 0 0 0 0 0 0 0 0 0 0 0 0 0 0 0	0 3 1 0 0 0 0 0 0 0 0 0 0 0 0 0 0 0 0 0	3 0 1 4 3 1 1 1 2 1 1 0 0 0 0 0 0 0 17	32 19 25 32 18 14 29 9 4 3 8 8 20 3 11 8 200
	11 20 23 02 04 00 03 12 13 14 15 21 25 45 50	Adrian, Nathan Watkins, Brandon Ahmad, Esa Carter, Jevon Miles Jr., Daxter Myers, Teyvon Bolden, James Phillip, Jarik Long, James Harler, Chase West, Lamont Routt, Logan Bender, Maciej Macon, Elijah Konato, Sagaba <u>Team</u> Totals		f 9 9	FG-FGA 3-9 3-6 5-8 3-6 3-5 4-8 0-1 7-11 0-0 0-2 0-0 0-0 1-2 3-3 32-62 d half: 18	FG-FGA 0-3 0-0 0-1 1-3 1-2 0-1 0-0 0-2 0-4 0-0 0-0 0-0 0-0 0-0 0-0 0-0 0-0 0-0	3-4 2-5 2-4 4-7 2-2 5-5 2-2 0-1 0-0 0-0 2-2 0-0 1-2 1-2 0-0 1-2 1-2 0-0 1-2 3-4 3-4 24-36	Off 5 0 0 2 1 1 1 0 0 0 0 0 0 0 0 0 0 0 0 0 1 1 1 1 1 1 1 1 0 0 0 0 2 2 1 1 1 1	Def 3 5 2 5 0 0 0 1 1 0 0 0 1 1 0 0 1 4 1 0 23 32-62	Tot 8 5 2 7 1 1 1 0 1 1 0 0 0 1 1 4 2 1 34 5 5	1 3 2 3 4 4 2 0 2 1 0 1 0 0 3 2 2 2 4 1.6%	9 8 12 11 9 13 2 16 0 0 2 0 1 3 6	3 0 1 4 0 2 0 2 0 0 0 1 0 0 0 0 0 0 0 0 0 0	1 1 1 0 0 0 0 0 0 0 0 0 0 0 0 0 0 0 0 0	0 3 1 0 0 0 0 0 0 0 0 0 0 0 0 0 0 0 0 0	3 0 1 4 3 1 1 2 1 1 1 2 1 1 1 0 0 0 0 0 0 0 1 7	32 19 25 32 18 14 2 19 4 3 5 8 8 8 2 2 3 11 1 8 8 2 200 Deadb
Officials: Ray Natili, Margues Pettigrew, Andrew Walton	111 20 23 02 04 00 03 12 13 14 15 21 25 50 3	Adrian, Nathan Yatakins, Brandon Ahmad, Esa Carter, Jevon Miles Ar, Daxter Myers, Teyvon Bolden, James Philip, Tark Long, James Philip, Tark Long, James Hafret, Chase West, Lanont Routt, Logan Bender, Maciej Macon, Elipih Macon, Elipih Koonate, Sagaba Team Totals FG % tst Hait. 14-33	11.1%	f g g 2n 2n 2n	FG-FGA 3-9 3-6 5-8 3-6 3-5 4-8 0-1 0-1 0-1 0-2 0-0 0-0 1-2 3-3 32-62 d half: 18 d half: 3	FG-FGA 0-3 0-0 0-1 1-3 1-2 0-1 0-0 0-2 0-0 0-0 0-0 0-0 0-0 0-0	3-4 2-5 2-4 4-7 2-2 5-5 2-2 0-1 0-0 0-0 2-2 0-0 1-2 1-2 1-2 0-0 24-36 1% Gat 5% Gat	Off 5 0 2 1 1 0 0 2 1 1 0 0 0 0 0 0 0 0 0 0 0	Def 3 5 2 5 0 0 0 1 1 0 0 0 1 1 0 0 0 1 1 0 0 0 1 1 0 0 0 1 1 0 0 0 0 1 1 0 0 0 0 0 0 0 0 0 0 0 0 0	Tot 8 5 2 7 1 1 1 0 1 1 0 0 1 1 1 0 0 0 1 1 4 2 1 34 5 2 2 7 7 1 1 5 2 7 7 1 1 5 2 7 7 1 1 1 5 2 7 7 1 1 5 2 7 7 7 7 7 7 7 5 5 5 5 2 7 7 7 7 7 7	1 3 2 3 4 2 0 2 1 0 1 0 0 3 2 2 24 1.6% 3.5%	9 8 12 11 9 13 2 16 0 0 2 0 1 3 6	3 0 1 4 0 2 0 2 0 0 0 1 0 0 0 0 0 0 0 0 0 0	1 1 1 0 0 0 0 0 0 0 0 0 0 0 0 0 0 0 0 0	0 3 1 0 0 0 0 0 0 0 0 0 0 0 0 0 0 0 0 0	3 0 1 4 3 1 1 2 1 1 1 2 1 1 1 0 0 0 0 0 0 0 1 7	32 19 25 32 18 14 25 32 18 14 25 32 32 32 32 32 32 32 14 25 32 14 25 32 18 14 25 32 18 19 25 32 18 19 25 32 18 25 32 18 25 32 18 25 32 18 25 32 25 53 25 25 5 5 5

urray (NKU) fouled out with 7:03 remaining in the game. aulkner (NKU) fouled out with 6:02 remaining in the gam

by periods	1st	2nd	Total		In	Off	2nd	Fast
ern Kentucky	29	32	61	Points	Paint	T/O	Chance	Break
t Virginia	36	56	92	NKU WVU	34 50	9 31	14	10
st FG - NKU 2nd-03:11, WVU 2 roest lead - NKU by 8 1st-16:37	2nd-03:00.			WVU	Sco	ore tied -	4 times. ted - 3 time	

Recap

Score tied - 1 time.

Tarik Phillip came off the bench to score a team-high 16 points to lead 11th-ranked West Virginia to 92-61 victory over Northern Kentucky at the WVU Coliseum.

West Virginia trailed by eight early in the game but was able to flip that around by halftime, leading by seven at the break.

"They did a good job of throwing the ball out of traps," said West Virginia coach Bob Huggins. "They probably did a best job distributing the ball out of traps than anybody's done all year. When you've got two against one you're supposed to really bother that guy but we didn't bother him much."

WVU used a 14-4 run to begin the second half to build its lead to 17, 48-31, at the first media stoppage and then got its margin to 20 points at the 10-minute mark.

Northern Kentucky (9-4) made a mini run to reduce West Virginia's lead to 15, 67-52, but senior Brandon Watkins answered with a pair of free throws to begin another 9-1 spurt to make it a 23-point contest.

Teyvon Myers added 13 off the bench and WVU got 12 from starting forward Esa Ahmad and 11 from starting guard Jevon Carter to improve to 11-1.

West Virginia shot 51.6 percent from the field for the game and forced 25 turnovers.

Northern Kentucky got 12 points from Carson Williams and 10 each from Lavone Holland II and Brennan Gillis.

Center Drew McDonald, the team's leading scorer averaging better than 17 points per game, failed to score.

"A hard earned win," said Huggins. "They do a good job. They've done a great job going into places and winning. They've got nine wins." An announced crowd of 10,197 watched the game.

Notebook

- The 31-point win was the eighth time the Mountaineers have won . by 27 points or more at the WVU Coliseum so far in 2016-17.
- WVU improved to 3-0 all-time against Northern Kentucky with a 2-0 record in Morgantown.
- West Virginia is now 17-3 against current members of the Horizon League



"When you miss free throws, when you fumble the ball - which we

Radford was worse, hitting just 42.1 percent of its free throw tries. Justin Cousin scored 12 and Caleb Tanner scored 10 for Radford,

An announced crowd of 8,311 watched the game.

Game #13

No. 11/12 West Virginia 92, Oklahoma State 75 Dec. 30, 2016 • Gallagher-Iba Arena

Stillwater, Okla.

			Total	3-Ptr		Re	boun	ds							
	Plaver		FG-FGA	FG-FGA	FT-FTA	Off	Def	Tot	PF	TP	Α	то	Blk	Sti	Min
11	Adrian, Nathan	f	2-7	0-2	5-6	6	2	8	4	9	3	2	2	0	36
20	Watkins, Brandon	f	4-6	0-0	1-2	1	4	5	3	9	0	2	0	0	25
13	Ahmad, Esa	f	3-3	0-0	3-4	0	4	4	3	9	0	1	2	2	20
12	Carter, Jevon	g	5-10	2-4	3-3	0	3	3	4	15	6	1	0	4	24
04	Miles Jr., Daxter	9	9-14	1-2	3-5	1	1	2	4	22	3	0	1	1	24
00	Myers, Teyvon		1-5	0-2	1-2	0	0	0	3	3	4	3	0	0	19
12	Phillip, Tarik		1-6	0-3	2-2	0	3	3	3	4	8	2	1	0	31
15	West, Lamont		3-3	3-3	0-0	0	2	2	2	9	0	0	0	0	8
50	Konate, Sagaba		5-6	0-0	2-2	2	1	3	3	12	0	1	0	1	13
	Team					3	0	3							
	Totals		33-60	6-16	20-26	13	20	33	29	92	24	12	6	8	200
	FG % 1st Half: 16-31 51.6%	20	d half 17	-29 58 (3% Gai	me:	33-60	5	5 0%						Deadba
				-8 37.5		me:			7.5%						teboun
	FT % 1st Half: 6-9 66.7%	2n	d half: 14	-17 82.	4% Gai	me: 3	20-26	7	6.9%						2,1
~	lahoma State 75 • 10-3. 0-1 E		- 40												
Un	anoma state 75 • 10-3, 0-1 t	DI		3-Ptr		-									
			Total	3-Ptr FG-FGA			boun							. 1	
12	Player							Tot		TP	Α	TO	Blk	Stl	Min
_															
21		f	0-2	0-0	3-4	1	0	1	1	3	2	1	0	1	
21 23	Hammonds, Leyton	f	7-12	3-7	0-0	3	4	7	2	17	0	0	0	0	32
21 23 14	Hammonds, Leyton N'Guessan, Lucas	f c	7-12 1-1	3-7 0-0	0-0	3	4	7	2	17	0	0	0	0	32
21 23 14 01	Hammonds, Leyton N'Guessan, Lucas Evans, Jawun	f c g	7-12 1-1 3-9	3-7 0-0 0-2	0-0 0-0 9-14	3 0 1	4	7	2 3 3	17 2 15	0 0 11	0 0 5	0 0 0	0	32 5 32
21 23 14 01 13	Hammonds, Leyton N'Guessan, Lucas Evans, Jawun Forte, Phil	f c	7-12 1-1 3-9 7-12	3-7 0-0 0-2 4-7	0-0 0-0 9-14 0-0	3 0 1	4 1 1 2	7 1 2 3	2 3 3 2	17 2 15 18	0 0 11 0	0 0 5	0 0 0 0 0	0 0 0 1	32 5 32 32
21 23 14 01 13 00	Hammonds, Leyton N'Guessan, Lucas Evans, Jawun Forte, Phil Averette, Brandon	f c g	7-12 1-1 3-9 7-12 0-2	3-7 0-0 0-2 4-7 0-0	0-0 0-0 9-14 0-0 0-0	3 0 1 1 0	4 1 1 2 1	7 1 2 3 1	2 3 3 2 2	17 2 15 18 0	0 0 11 0 1	0 0 5 1 2	0 0 0 0 0 0 0 0	000000000000000000000000000000000000000	32 5 32 32 13
21 23 14 01 13 00 04	Hammonds, Leyton N'Guessan, Lucas Evans, Jawun Forte, Phil Averette, Brandon Dziagwa, Thomas	f c g	7-12 1-1 3-9 7-12 0-2 0-2	3-7 0-0 0-2 4-7 0-0 0-1	0-0 0-0 9-14 0-0 0-0 0-0	3 0 1 1 0 0	4 1 1 2 1 0	7 1 2 3 1 0	2 3 3 2 2 0	17 2 15 18 0 0	0 0 11 0 1 0	0 0 5 1 2 1	0 0 0 0 0 0 0 0 0 0 0 0	000100000000000000000000000000000000000	32 5 32 32 13 3
21 23 14 01 13 00 04 12	Hammonds, Leyton N'Guessan, Lucas Evans, Jawun Forte, Phil Averette, Brandon Dziagwa, Thomas McGriff, Cameron	f c g	7-12 1-1 3-9 7-12 0-2 0-2 1-1	3-7 0-0 0-2 4-7 0-0 0-1 0-0	0-0 0-0 9-14 0-0 0-0 0-0 2-3	3 0 1 1 0 0 2	4 1 1 2 1 0 1	7 1 2 3 1 0 3	2 3 3 2 2 0 0	17 2 15 18 0 0 4	0 0 11 0 1 0 0	0 0 5 1 2 1 2	000000000000000000000000000000000000000	000110000	32 5 32 32 13 3 11
21 23 14 01 13 00 04 12 24	Hammonds, Leyton N'Guessan, Lucas Evans, Jawun Forte, Phil Averette, Brandon Dziagwa, Thomas McGriff, Cameron Dillard, Davon	f c g	7-12 1-1 3-9 7-12 0-2 0-2 1-1 0-1	3-7 0-0 0-2 4-7 0-0 0-1 0-0 0-1	0-0 0-0 9-14 0-0 0-0 0-0 2-3 0-2	3 0 1 1 0 0 2 0	4 1 2 1 0 1	7 1 2 3 1 0 3 1	2 3 2 2 0 0 0	17 2 15 18 0 0 4 0	0 0 11 0 1 0 0 0	0 0 5 1 2 1 2 1 2	000000000000000000000000000000000000000	000100000000000000000000000000000000000	32 5 32 32 13 3 11 4
21 23 14 01 13 00 04 12 24 30	Hammonds, Leyton N'Guessan, Lucas Evans, Jawun Forte, Phil Averette, Brandon Dziagwa, Thomas McGriff, Cameron Dillard, Davon Carroll, Jeffrey	f c g	7-12 1-1 3-9 7-12 0-2 0-2 1-1 0-1 3-7	3-7 0-0 0-2 4-7 0-0 0-1 0-0 0-1 0-1 0-1	0-0 0-0 9-14 0-0 0-0 0-0 2-3 0-2 3-6	3 0 1 1 0 0 2 0 3	4 1 2 1 0 1 1 3	7 1 2 3 1 0 3 1 6	2 3 2 2 0 0 0 0 3	17 2 15 18 0 0 4 0 9	0 0 11 0 1 0 0 0 0	0 0 5 1 2 1 2 1 2 5	0 0 0 0 0 0 0 0 0 0 1	000100000000000000000000000000000000000	32 5 32 32 13 3 11 4 28
21 23 14 01 13 00 04 12 24 30	Harmonds, Leyton N'Guessan, Lucas Evans, Jawun Forte, Phil Averette, Brandon Dziagwa, Thomas McGriff, Cameron Dillard, Davon Carroll, Jeffrey Solomon, Mitchell	f c g	7-12 1-1 3-9 7-12 0-2 0-2 1-1 0-1	3-7 0-0 0-2 4-7 0-0 0-1 0-0 0-1	0-0 0-0 9-14 0-0 0-0 0-0 2-3 0-2	3 0 1 1 0 2 0 3 1	4 1 2 1 0 1 1 3 2	7 1 2 3 1 0 3 1 6 3	2 3 2 2 0 0 0	17 2 15 18 0 0 4 0	0 0 11 0 1 0 0 0	0 0 5 1 2 1 2 1 5 0	000000000000000000000000000000000000000	000100000000000000000000000000000000000	32 5 32 32 13 3 11 4
21 23 14 01 13 00 04 12 24 30	Harmonds, Leyton N'Guessan, Lucas Evans, Jawun Forte, Phil Avererite, Brandon Dziagwa, Thomas McGriff, Cameron Dillard, Davon Carroll, Jeffrey Solomon, Mitchell Team	f c g	7-12 1-1 3-9 7-12 0-2 0-2 1-1 0-1 3-7 2-4	3-7 0-0 0-2 4-7 0-0 0-1 0-0 0-1 0-1 0-1 0-0	0-0 0-0 9-14 0-0 0-0 0-0 2-3 0-2 3-6 3-4	3 0 1 1 0 2 0 3 1 2	4 1 2 1 0 1 1 3 2 2	7 1 2 3 1 0 3 1 6 3 4	2 3 2 2 0 0 0 3 4	17 2 15 18 0 0 4 0 9 7	0 0 11 0 1 0 0 0 0 1 0	0 5 1 2 1 2 1 5 0 1	0 0 0 0 0 0 0 0 1 2	000110000000000000000000000000000000000	32 5 32 13 32 13 3 11 4 28 21
21 23 14 01 13 00 04 12 24 30 41	Harmonds, Leyton N'Guessan, Lucas Evans, Jawun Forte, Phil Averette, Brandon Dziagwa, Thomas McGriff, Cameron Dillard, Davon Carroll, Jeffrey Solomon, Mitchell	f c g	7-12 1-1 3-9 7-12 0-2 0-2 1-1 0-1 3-7	3-7 0-0 0-2 4-7 0-0 0-1 0-0 0-1 0-1 0-1	0-0 0-0 9-14 0-0 0-0 0-0 2-3 0-2 3-6	3 0 1 1 0 2 0 3 1	4 1 2 1 0 1 1 3 2	7 1 2 3 1 0 3 1 6 3	2 3 2 2 0 0 0 3 4	17 2 15 18 0 0 4 0 9 7	0 0 11 0 1 0 0 0 0	0 0 5 1 2 1 2 1 5 0	0 0 0 0 0 0 0 0 0 0 1	000100000000000000000000000000000000000	32 5 32 13 32 13 3 11 4 28 21
21 23 14 01 13 00 04 12 24 30 41	Hammonds, Leyton NGuessan, Lucas Evans, Jawun Forte, Phil Averette, Brandon Dziagwa, Thomas McGriff, Cameron Dillard, Davon Carroll, Jeffrey Solomon, Mitchell Team Totals	f c g g	7-12 1-1 3-9 7-12 0-2 0-2 1-1 0-1 3-7 2-4	3-7 0-0 0-2 4-7 0-0 0-1 0-1 0-1 0-1 0-1 0-0 7-19	0-0 0-0 9-14 0-0 0-0 0-0 2-3 0-2 3-6 3-4 20-33	3 0 1 1 0 2 0 3 1 2	4 1 2 1 0 1 1 3 2 2 18	7 1 2 3 1 0 3 1 6 3 4 32	2 3 2 2 0 0 0 3 4	17 2 15 18 0 0 4 0 9 7	0 0 11 0 1 0 0 0 0 1 0	0 5 1 2 1 2 1 5 0 1	0 0 0 0 0 0 0 0 1 2	000011000011000000000000000000000000000	32 5 32 32 32 13 3 11 4 28 21 200 Deadbs
21 23 14 01 13 00 04 12 24 30 41	Hammonds, Leyton NGuessan, Lucas Evans, Jawun Forte, Phil Averetite, Brandon Dziagwa, Thomas MGCrift, Cameron Dillard, Davon Carroll, Jeffrey Solomon, Mitchell Team Totals F0% tst Hait. 11:27 40.7% F6% tst Hait. 11:27 40.7%	f g g 2n 2n	7-12 1-1 3-9 7-12 0-2 0-2 1-1 0-1 3-7 2-4 24-53 d halt: 13 d halt: 13	3-7 0-0 0-2 4-7 0-0 0-1 0-1 0-1 0-1 0-1 0-1 0-1 0-0 7-19	0-0 0-0 9-14 0-0 0-0 2-3 0-2 3-6 3-4 20-33 20-33	3 0 1 1 0 0 2 0 3 1 2 0 3 1 2 14 me:	4 1 1 2 1 0 1 1 3 2 2 18 24-53 7-19	7 1 2 3 1 1 0 3 1 6 3 4 32 4 32	2 3 2 2 0 0 0 3 4 20 5.3% 5.8%	17 2 15 18 0 0 4 0 9 7	0 0 11 0 1 0 0 0 0 1 0	0 5 1 2 1 2 1 5 0 1	0 0 0 0 0 0 0 0 1 2	000011000011000000000000000000000000000	32 5 32 32 32 32 13 3 11 4 28 21 200 Deadba
21 23 14 01 13 00 04 12 24 30 41	Hammonds, Leyton NGuessan, Lucas Evans, Jawun Forte, Phil Averetite, Brandon Dziagwa, Thomas MGCriff, Cameron Dillard, Davon Carroll, Jeffrey Solomon, Mitchell Team Totals F0% ts Hait. 11-27 40.7% F6% ts Hait. 11-27 40.7%	f g g 2n 2n	7-12 1-1 3-9 7-12 0-2 0-2 1-1 0-1 3-7 2-4 24-53 d half: 13	3-7 0-0 0-2 4-7 0-0 0-1 0-1 0-1 0-1 0-1 0-1 0-0 7-19 -26 50.0	0-0 0-0 9-14 0-0 0-0 2-3 0-2 3-6 3-4 20-33 20-33	3 0 1 1 0 0 2 0 3 1 2 14 me:	4 1 1 2 1 0 1 1 3 2 2 18 24-53 7-19	7 1 2 3 1 1 0 3 1 6 3 4 32 4 32	2 3 2 2 0 0 0 3 4 20 5.3%	17 2 15 18 0 0 4 0 9 7	0 0 11 0 1 0 0 0 0 1 0	0 5 1 2 1 2 1 5 0 1	0 0 0 0 0 0 0 0 1 2	000011000011000000000000000000000000000	32 5 32 32 32 13 3 11 4 28 21 200 Deadbs
21 23 14 01 13 00 04 12 24 30 41	Hammonds, Leyton NGuessan, Lucas Evans, Jawun Forte, Phil Averetite, Brandon Dziagwa, Thomas MGCriff, Cameron Dillard, Davon Carroll, Jeffrey Solomon, Mitchell Team Totals F0% ts Hait. 11-27 40.7% F6% ts Hait. 11-27 40.7%	f g g 2n 2n 2n	7-12 1-1 3-9 7-12 0-2 0-2 1-1 0-1 3-7 2-4 24-53 d half: 13 d half: 15 d half: 16	3-7 0-0 0-2 4-7 0-0 0-1 0-1 0-1 0-1 0-1 0-1 0-1 0-0 7-19	0-0 0-0 9-14 0-0 0-0 2-3 0-2 3-6 3-4 20-33 20-33	3 0 1 1 0 0 2 0 3 1 2 0 3 1 2 14 me:	4 1 1 2 1 0 1 1 3 2 2 18 24-53 7-19	7 1 2 3 1 1 0 3 1 6 3 4 32 4 32	2 3 2 2 0 0 0 3 4 20 5.3% 5.8%	17 2 15 18 0 0 4 0 9 7	0 0 11 0 1 0 0 0 0 1 0	0 5 1 2 1 2 1 5 0 1	0 0 0 0 0 0 0 0 1 2	000011000011000000000000000000000000000	32 5 32 32 32 32 13 3 11 4 28 21 200 Deadba
21 23 14 01 13 00 04 12 24 30 41 30 0ffic Tec	Hammonds, Leyton NGuessan, Lucas Evans, Jawun Fonte, Phil Averette, Brandon Dizidyua, Thomas MoGiffi Cameron Dilard, Davon Carroll, Jaffrey Solomon, Mitchell Team Totals 6% ts trait. 11-27 6% ts trait. 28 55% ts trait. 27 57% ts trait. 28 55% ts ts trait. 28 55	f g g 2n 2n 2n 2n 0 G	7-12 1-1 3-9 7-12 0-2 0-2 1-1 0-1 3-7 2-4 24-53 d half: 15 d half: 16 eeorge	3-7 0-0 0-2 4-7 0-0 0-1 0-1 0-1 0-1 0-1 0-1 0-1 0-0 7-19 1-26 50.0 -11 45.5 -26 61.5	0-0 0-0 9-14 0-0 0-0 2-3 0-2 3-6 3-4 20-33 20-33	3 0 1 1 0 0 2 0 3 1 2 0 3 1 2 14 me:	4 1 1 2 1 0 1 1 3 2 2 18 24-53 7-19	7 1 2 3 1 1 0 3 1 6 3 4 32 4 32	2 3 2 2 0 0 0 3 4 20 5.3% 5.8%	17 2 15 18 0 0 4 0 9 7	0 0 11 0 1 0 0 0 0 1 0	0 5 1 2 1 2 1 5 0 1	0 0 0 0 0 0 0 0 1 2	000011000011000000000000000000000000000	32 5 32 32 32 32 13 3 11 4 28 21 200 Deadba
21 23 14 01 13 00 04 12 24 30 41 30 0ffic Tec	Hammonds, Leyton NGuessan, Lucas Evans, Jawun Fonte, Phil Duzigyava, Thomas McGrift, Cameron Dillard, Davon Carroll, Jeffrey Solomon, Michell Team Totals FG's terlati. 28 25 50; FG's terlati. 28 25 50; FT's terlati. 29 25	f g g 2n 2n 2n 2n 0 G	7-12 1-1 3-9 7-12 0-2 0-2 1-1 0-1 3-7 2-4 24-53 d half: 15 d half: 16 eeorge	3-7 0-0 0-2 4-7 0-0 0-1 0-1 0-1 0-1 0-1 0-1 0-1 0-0 7-19 1-26 50.0 -11 45.5 -26 61.5	0-0 0-0 9-14 0-0 0-0 2-3 0-2 3-6 3-4 20-33 20-33	3 0 1 1 0 0 2 0 3 1 2 0 3 1 2 14 me:	4 1 1 2 1 0 1 1 3 2 2 18 24-53 7-19	7 1 2 3 1 1 0 3 1 6 3 4 32 4 32	2 3 2 2 0 0 0 3 4 20 5.3% 5.8%	17 2 15 18 0 0 4 0 9 7	0 0 11 0 1 0 0 0 0 1 0	0 5 1 2 1 2 1 5 0 1	0 0 0 0 0 0 0 0 1 2	000011000011000000000000000000000000000	32 5 32 32 32 32 13 3 11 4 28 21 200 Deadba
21 23 14 01 13 00 04 12 24 30 41 30 41 30 Coffic Ted Atte	Hammonds, Leyton NGuessan, Lucas Evans, Jawun Fonte, Phil Duragwa, Thomas MGGriff, Cameron Dillard, Davon Carnoll, Jeffrey Carnoll, Jeffrey Solomon, Mitchell Team Totals F6% te Halt : 32 6% te Halt : 32 6% te Halt : 32 6% te Halt : 32 7%	f g g 2n 2n 2n ah	7-12 1-1 3-9 7-12 0-2 1-1 0-1 3-7 2-4 24-53 dd half: 15 dd half: 15 dd half: 15 dd half: 15 dd half: 15 dd half: 16 Exercise corage	3-7 0-0 0-2 4-7 0-0 0-1 0-0 0-1 0-1 0-0 0-1 0-1 0-0 7-19 1-26 50.1 11 45.5 -26 61.3	0-0 0-0 9-14 0-0 0-0 2-3 0-2 3-6 3-4 20-33 20-33	3 0 1 1 0 0 2 0 3 1 2 0 3 1 2 14 me:	4 1 1 2 1 0 1 1 3 2 2 18 24-53 7-19	7 1 2 3 1 1 0 3 1 6 3 4 32 4 32	2 3 3 2 2 0 0 0 0 3 4 20 5.3% 5.8% 0.6%	17 2 15 18 0 4 0 9 7 75	0 0 11 0 1 0 0 0 1 0 1 5	0 0 5 1 2 1 2 1 2 1 2 1 5 0 0 1 19	000000000000000000000000000000000000000	0 0 0 1 0 0 0 0 1 0 0 0 3	200 Deadba
21 23 14 01 13 00 04 12 24 30 41 30 41 30 6 7 6 6 7 8 6 6 8 6 7 8 6 7 8 7 8 7 8 7	Hammonds, Leyton NGuessan, Lucas Evans, Jawun Fonte, Phil Averette, Brandon Dizidyua, Thomas MoGiffi Cameron Dilard, Davon Carroll, Jaffrey Solomon, Mitchell Team Totals 6% ts trait. 11-27 6% ts trait. 28 55% ts trait. 27 57% ts trait. 28 55% ts ts trait. 28 55	f g g 2n 2n 2n lah	7-12 1-1 3-9 7-12 0-2 0-2 1-1 0-1 3-7 2-4 24-53 d half: 15 d half:	3-7 0-0 0-2 4-7 0-0 0-1 0-1 0-1 0-1 0-1 0-1 0-1 0-0 7-19 1-26 50.0 -11 45.5 -26 61.5	0-0 0-0 9-14 0-0 0-0 2-3 0-2 3-6 3-4 20-33 20-33	3 0 1 1 0 0 2 0 3 1 2 0 3 1 2 14 me:	4 1 1 2 1 0 1 1 3 2 2 18 24-53 7-19	7 1 2 3 1 0 3 1 6 3 4 32 4 32 4 36	2 3 2 2 0 0 0 3 4 20 5.3% 5.8%	17 2 15 18 0 0 4 0 9 7	0 0 11 0 1 0 0 0 1 0 0 1 5	0 5 1 2 1 2 1 5 0 1	0 0 0 0 0 0 0 0 0 0 0 0 0 0 0 0 0 0 0	0 0 0 1 0 0 0 0 0 0 0 0 0 0 0 0 0 0 0 0	32 5 32 32 32 32 13 3 11 4 28 21 200 Deadba

ast FG - WVU 2nd-00:18, OSU 2nd-00: argest lead - WVU by 22 2nd-02:45, OS		1st-18	42.			re tied - id chang	
Oklahoma State	28	47	75	OSU	30	13	10
ivest virginia	41	51	32	WU	50	26	

Recap

Eleventh-ranked West Virginia nearly led wire to wire in depositing Oklahoma State, 92-75, at sold-out Gallagher-Iba Arena in Stillwater, Oklahoma.

It was the Big 12 opener for both teams.

With the exception Lucas NGuessan's dunk to begin the game, Oklahoma State spent the rest of the day simply trying to get the ball in bounds and across the midcourt line against "Press Virginia," which made eight steals and forced 19 turnovers that translated into 26 points.

This game's outcome was more a matter of some stellar outside shooting from guards Daxter Miles Jr. and Jevon Carter against Oklahoma State's more highly touted backcourt of Jawun Evans and Phil Forte.

Miles' game-high 22 came on nine of 14 shooting, while Carter's 15 was the result of converting five out of 10 from the floor.

Forte led Oklahoma State with 18.

Freshman forward Sagaba Konate came off the bench to contribute a season-high 12 points after taking junior Elijah Macon's spot in the rotation. Macon was a late scratch after suffering a knee injury in

the win against Northern Kentucky. Brandon Watkins earned his second straight start and contributed nine points and five rebounds.

. Three other players - Nathan Adrian, Esa Ahmad and Lamont West - added nine points each as West Virginia shot a sizzling 55 percent from the floor.

The Mountaineers were also fairly accurate from the free throw line, converting a better-than-usual 76.9 percent from the charity stripe.

Following a Leyton Hammonds basket that reduced West Virginia's lead to 10-7, the Miles took control of the game with three straight layups to make it 16-7. Jevon Carter was fouled by Evans attempting a 3, and his three free throws expanded West Virginia's lead to 12, 19-7.

The margin mushroomed to 16 on a Konate stuff with 2:14 remaining before the Mountaineers settled for a 13-point advantage at the break.

On three occasions, Oklahoma State reduced its deficit to eight but each time West Virginia had answers.

The big response came following two Evans free throws when West Virginia scored seven straight points to push the margin back to 15. Another 3 from West with 12:03 remaining got the margin to 18, 61-43, which is about where it remained until Miles' driving layup with 4:21 left in the game made it 82-61, West Virginia.

Some late 3s from Forte kept the margin under 20.

Notebook

- The Mountaineers have now won five straight against the Cowboys dating back to the 2014-15 season.
- WVU has won its last four Big 12 openers, all on the road.

Game #14

Texas Tech 77, No. 7/7 West Virginia 76 OT

Jan. 3, 2017 • United Supermarkets Arena Lubbock. Texas

LUDDOLK, TEXUS

				Total	3-Ptr		Re	boun	ds _							
88	Player			FG-FGA	FG-FGA	FT-FTA	Off	Def	Tot	PF	TP	Α	то	Blk	Stl	Min
11	Adrian, Nathan		f	3-8	1-4	3-4	3	3	6	3	10	3	1	0	1	40
20	Watkins, Brandon		f	4-4	0-0	0-0	1	2	3	3	8	0	2	0	0	15
23	Ahmad, Esa		f	5-7	1-1	2-5	3	3	6	4	13	1	1	1	2	30
02	Carter, Jevon		g	4-12	0-5	3-4	2	2	4	3	11	6	1	0	4	40
34	Miles Jr., Daxter		9	2-5	0-2	0-2	1	2	3	4	4	1	1	0	1	31
00	Myers, Teyvon			2-8	1-2	0-0	0	0	0	0	5	3	0	0	1	14
12	Phillip, Tarik			2-5	2-3	3-6	0	1	- 1	4	9	0	3	2	0	24
15	West, Lamont			3-6	2-4	2-2	1	2	3	2	10	0	1	0	0	16
45	Macon, Elijah			0-0	0-0	0-0	0	1	1	1	0	1	3	0	0	4
50	Konate, Sagaba			3-4	0-0	0-1	1	3	4	2	6	0	0	0	0	11
	Team						0	1	1				1			
	Totals			28-59	7-21	13-24	12	20	32	26	76	15	14	3	9	225
	FG % 1st Half: 16-34	47.1%	2r	d half: 11	-21 52	4% OT:	1-4		25.09	6	Game:	28-	59	47.5%		Deadba
3	FG % 1st Half: 3-13	23.1%	2r	d half: 3	-6 50.	0% OT:	1-2		50.09	6	Game:	7-2	21	33.3%	R	ebour
	FT % 1st Half: 2-4	50.0%	2r	d half: 5	i-8 62.	5% OT:	6-12	2	50.09	6	Game:	13-	24	54.2%		10

					Total		3-Ptr		R	ebour	nds							
22	Player				FG-FG	A F	G-FGA	FT-FTA	Off	Def	Tot	PF	TP	Α	то	Blk	Stl	Min
11	Smith, Zach	1		f	5-7	Τ	0-2	5-10	4	3	7	3	15	4	4	2	0	42
21	Livingston,	Anthor	iy	f	5-11		2-5	0-0	0		2	4	12	1	1	0	0	36
02	Thomas, De	evon		g	2-6		0-0	1-2	0	3	3	1	5	3	1	1	0	40
05	Gray, Justin	1		g	4-4		0-0	1-2	0	1	1	5	9	0	1	0	0	18
12	Evans, Kee	nan		g	3-6		1-1	5-6	0		2	5	12	2	3	0	1	20
04	Millinghaus,	Shade	əll		2-6		1-2	1-2	0	2	2	1	6	1	1	0	0	19
10	Stevenson,	Niem			3-8		2-2	5-6	2	6	8	1	13	4	0	1	0	27
15	Ross, Aaror	n i			1-1		1-1	2-2	0	0	0	3	5	1	0	0	0	11
22	Brandsma,	Thoma	IS		0-0		0-0	0-0	0		0	0	0	0	0	0	0	2
34	Temple, Ma	tthew			0-0		0-0	0-0	1	0	1	2	0	0	1	0	0	10
	Team								1	2	3				1			
	Totals				25-49	1	7-13	20-30	8	21	29	25	77	16	13	4	1	225
	FG % 1st Half:	11-21	52.4%			11-22					50.04		Game:	25-		51.0%		Deadba
	FG % 1st Half:	3-6	50.0%		nd half:	2-5	40.				100.04		Game:	7-1		53.8%		tebound
	FT % 1st Half:	9-12	75.0%	2r	nd half:	9-16	56.	3% OT	2-	2 1	100.0	6	Game:	20-	30	66.7%		5

echnical fouls: West Virginia-None. Texas Tech-No

ds	1st	2nd	OT	Total		In	Off
	37	30	9	76	Points WVU	Paint	T/O 17
	34	33	10	77	TTU	32 26	17
7-00:33, TTU OT-00:0 U by 7 2nd-17:13, TTU	J by 6 2		8.				ire tied d chan

Last FG - WVU OT Largest lead - WVU WVU led for 17:58.

Score by period

Texas Tech

Anthony Livingston's 3-point field goal with six seconds left lifted Texas Tech to a 77-76 overtime victory over seventh-ranked West Virginia at United Supermarkets Arena in Lubbock, Texas.

West Virginia (12-2, 1-1) had trouble stopping Tech's dribble penetration and was also victimized by fouls, the Mountaineers sending the Red Raiders to the free throw line 30 times where they made 20. Meanwhile, WVU didn't help itself when it got to the foul line, West

Virginia converting just 13 out of 24 for 54.2 percent.

West Virginia's full-court pressure defense turned Tech over just 13 times \cdot one fewer than the Mountaineers' 14 for the game.

The Red Raiders shot 51 percent from the field, including 53.8 percent from 3-point distance.

There were 21 lead changes with the game's biggest lead being seven points - that by West Virginia with 17:13 to go when Daxter Miles Jr. converted a driving layup off a feed from Nathan Adrian. But Texas Tech erased that within a span of five minutes when the Mountaineers went ice cold from the floor.

Texas Tech's scoreless spell came near the end of regulation after Justin Gray's layup with 2:20 left put the Red Raiders ahead by five.

Lamont West's two free throws reduced Tech's lead to three, and then Adrian banged in a 3 with seven seconds left to tie the game at 67.

Shadell Millinghaus tried to win it for Tech in regulation but his 3 was off the mark just ahead of the horn.

In overtime, missed free throws by Tarik Phillip, Miles Jr., Esa Ahmad and Adrian - six in all - kept Tech in position to get the upset.

Two Jevon Carter free throws pushed West Virginia's lead to three, 70-67, but two at the other end by Aaron Ross and then a turnaround jumper by Smith gave the lead back to Texas Tech, 71-70.

Ahmad followed with his two misses at the line before Phillip was able to get two to go down with 2:15 left, putting WVU back ahead, 72-71.

Stevenson answered with a 3 - his second - to make it 74-72. Then, Adrian could only get one of two to go down from the line before Phillip followed a Devon Thomas miss with a 3 to put West Virginia ahead, 76-74, with 33 seconds remaining.

The Red Raiders came down and worked to get into position for a late shot, with Livingston taking it off a feed from Stevenson.

Carter had a chance to win the game for West Virginia at the other end but he couldn't get his 3 to go down with one second left.

Notebook

 It is the first regular season win for the Red Raiders over the Mountaineers since they joined the Big 12 in 2012. Tech's only victory against West Virginia since then came in the first round of the 2013 Big 12 tournament when WVU finished 13-19.

Game #15

No. 7/7 West Virginia 82, TCU 70 Jan. 7, 2017 • WVU Coliseum

Morgantown, W.Va.

				Total	3-Ptr		Re	boun	ds							
88	Plaver		h	FG-FGA	FG-FGA	FT-FTA	Off	Def	Tot	PF	TP	А	то	Blk	Sti	Min
10	Brodziansky, Vlad		1	5-6	0-0	4-4	4	2	6	2	14	1	0	0	0	26
15	Miller, JD		e l	0-1	0-0	0-0	0	1	1	0	0	0	1	Ő	0	7
00	Fisher, Javlen			3-5	2-2	0-0	1	3	4	1	8	4	6	0	1	31
25	Robinson, Alex			3-9	2-4	9-11	0	2	2	3	17	2	5	0	2	33
34	Williams, Kenrich			3-14	0-4	0-1	3	4	- 7	2	6	1	1	0	1	34
01	Bane, Desmond		1	3-7	0-2	2-3	0	4	4	2	8	1	0	0	0	22
02	Williams, Michael		Т	2-3	1-1	2-2	0	0	0	0	7	1	3	0	1	15
11	Parrish, Brandon			3-5	0-1	0-0	1	3	4	0	6	3	0	0	0	18
32	Shepherd, Karviar			2-2	0-0	0-0	0	0	0	2	4	1	2	0	0	13
33	Washburn, Chris			0-0	0-0	0-0	0	0	0	2	0	0	0	0	0	1
	Team						2	3	5	1						
	Totals		Т	24-52	5-14	17-21	11	22	33	15	70	14	18	0	5	200
	FG % 1st Half: 1-6 1	6.7% 7.8%	2nd		I-28 50.0 I-8 50.0 I-12 83.3	0% Gai	ne: : ne: ne:	5-14	3	6.2% 5.7% 1.0%						Deadb tebour 3
	531 VII gillia 02 - 13-2/2	-		Total	3-Ptr		Ro	boun	de							
22	Plaver		h		FG-FGA	ET.ETA				PF	TP	А	то	Blk	Sti	Min
11	Adrian, Nathan		1	1-6	0-2	2-3		6	9	2	4	5	1	0	2	34
20	Watkins, Brandon		e l	4-5	0-2	0-1	3	0	9	2	4	5 1	1	2	1	
	Watkins, Brandon Ahmad, Esa		f	4-5 7-11												18
23			e		0-0	0-1	1	0	1	3	8	1	0	2	1	18
23 02	Ahmad, Esa			7-11	0-0	0-1 2-2	1	0	1	3 3	8 16	1	0	2	1	18 29 29
23 02 04	Ahmad, Esa Carter, Jevon		f 9	7-11 5-12	0-0 0-0 3-7	0-1 2-2 0-0	1 2 0	032	1 5 2	3 3 2	8 16 13	1 2 5	0 2 2	2 0 0	1 2 0	18 29 29 28
23 02 04 00	Ahmad, Esa Carter, Jevon Miles Jr., Daxter		f 9	7-11 5-12 9-19	0-0 0-0 3-7 3-8	0-1 2-2 0-0 1-2	1 2 0 5	0 3 2 2	1 5 2 7	3 3 2 1	8 16 13 22	1 2 5 2	0 2 2 0	2 0 0	1 2 0	18 29 29 28 8
23 02 04 00 12	Ahmad, Esa Carter, Jevon Miles Jr., Daxter Myers, Teyvon		f 9	7-11 5-12 9-19 0-2	0-0 0-0 3-7 3-8 0-0	0-1 2-2 0-0 1-2 0-0	1 2 0 5	0 3 2 2 1	1 5 2 7 2	3 3 2 1	8 16 13 22 0	1 2 5 2 1	0 2 2 0	2 0 0 0 0	1 2 0 1	18 29 29 28 8 27
23 02 04 00 12 15	Ahmad, Esa Carter, Jevon Miles Jr., Daxter Myers, Teyvon Phillip, Tarik		f 9	7-11 5-12 9-19 0-2 1-6	0-0 0-0 3-7 3-8 0-0 0-3	0-1 2-2 0-0 1-2 0-0 1-2	1 2 0 5 1	0 3 2 2 1 0	1 5 2 7 2 0	3 2 1 1 2	8 16 13 22 0 3	1 2 5 2 1 6	0 2 2 0 1 0	2 0 0 0 0 0	1 2 0 1 0 2	18 29 29 28 8 27 5
23 02 04 00 12 15 45	Ahmad, Esa Carter, Jevon Miles Jr., Daxter Myers, Teyvon Phillip, Tarik West, Lamont Macon, Elijah		f 9	7-11 5-12 9-19 0-2 1-6 1-4	0-0 0-0 3-7 3-8 0-0 0-3 1-3	0-1 2-2 0-0 1-2 0-0 1-2 0-0 1-2 0-0	1 2 0 5 1 0 1	0 3 2 2 1 0 0 0 2	1 5 2 7 2 0 1	3 2 1 1 2 2 2	8 16 13 22 0 3 3	1 2 5 2 1 6 0	0 2 2 0 1 0 1	2 0 0 0 0 0 0 0	1 2 0 1 0 2 0	18 29 29 28 8 27 5 7
23 02 04 00 12 15 45	Ahmad, Esa Carter, Jevon Miles Jr., Daxter Myers, Teyvon Phillip, Tarik West, Lamont Macon, Elijah		f 9	7-11 5-12 9-19 0-2 1-6 1-4 0-0 5-7	0-0 0-0 3-7 3-8 0-0 0-3 1-3 0-0 0-0 0-0	0-1 2-2 0-0 1-2 0-0 1-2 0-0 0-0 0-0 3-4	1 2 0 5 1 0 1 0 6	0 3 2 2 1 0 0 0 2 2	1 5 2 7 2 0 1 0 8 3	3 2 1 1 2 2 2 0	8 16 13 22 0 3 3 0 13	1 2 5 2 1 6 0 0 1	0 2 2 0 1 0 1 1	2 0 0 0 0 0 0 0 0 0	1 2 0 1 0 2 0 0 0	18 29 29 28 8 27 5 7 15
23 02 04 00 12 15 45	Ahmad, Esa Carter, Jevon Miles Jr., Daxter Myers, Teyvon Phillip, Tarik West, Lamont Macon, Elijah Konate, Sagaba		f 9	7-11 5-12 9-19 0-2 1-6 1-4 0-0	0-0 0-0 3-7 3-8 0-0 0-3 1-3 0-0	0-1 2-2 0-0 1-2 0-0 1-2 0-0 1-2 0-0 0-0	1 2 0 5 1 0 1 0 6	0 3 2 2 1 0 0 0 2	1 5 2 7 2 0 1 0 8	3 2 1 1 2 2 2 2	8 16 13 22 0 3 3 0	1 2 5 2 1 6 0	0 2 2 0 1 0 1 1	2 0 0 0 0 0 0 0 0 0	1 2 0 1 0 2 0 0	18 29 28 28 28 27 5 7 15
23 02 04 00 12 15 45 50	Ahmad, Esa Carter, Jevon Miles Jr., Daxter Myers, Teyvon Phillip, Tarik West, Lamont Macon, Elijah Konate, Sagaba Team Totals FG % 1st Halt: 15:34 4FG % 1st Halt: 3-10 3FT % 1st Halt: 3-10	4.1% 0.0% 6.7% wd, Marg	f 9 9 2nd 2nd 2nd	7-11 5-12 9-19 0-2 1-6 1-4 0-0 5-7 33-72 half: 18 half: 18 half: 3 half: 3	0-0 0-0 3-7 3-8 0-0 0-3 1-3 0-0 0-0 7-23 	0-1 2-2 0-0 1-2 0-0 1-2 0-0 1-2 0-0 3-4 9-14	1 2 0 5 1 0 1 0 6 1 20 me:	0 3 2 1 0 0 2 2 18	1 5 2 7 2 0 1 0 8 3 3 8 3 8 4 3	3 2 1 1 2 2 2 0	8 16 13 22 0 3 3 0 13	1 2 5 2 1 6 0 0 1	0 2 2 0 1 0 1 1 1	2 0 0 0 0 0 0 0 0 3	1 2 0 1 0 2 0 0 0 0 8	18 29 28 28 27 5 7 15 200 Deadb
Offi Tec Atte	Ahmad, Esa Carter, Jevon Miles Jr., Daxter Myers, Teyvon Phillip, Tarik Wasch, Lamont Macon, Elipah Konate, Sagaba Team Totals FG % 1st Halt: 15-34 4 FG % 1st Halt: 3-10 5 % 1st Halt:	4.1% 0.0% 6.7% ird, Marq ast Virgin	f g g 2nd 2nd 2nd ues	7-11 5-12 9-19 0-2 1-6 1-4 0-0 5-7 33-72 half: 18 half: 4 half: 3 Pettigrew None.	0-0 0-0 3-7 3-8 0-0 0-3 1-3 0-0 0-0 7-23 1-3 47, 1-3 1-3 8 47, 1-3 1-3 0-0	0-1 2-2 0-0 1-2 0-0 1-2 0-0 1-2 0-0 3-4 9-14	1 2 0 5 1 0 1 0 6 1 20 me:	0 3 2 1 0 0 2 2 18 33-72 7-23	1 5 2 7 2 0 1 0 8 3 3 8 3 8 4 3	3 3 2 1 1 2 2 2 0 18 5.8% 0.4% 4.3%	8 16 13 22 0 3 0 3 0 13 82	1 2 5 2 1 6 0 0 1 2 3	0 2 2 0 1 1 0 1 1 1 1 9	2 0 0 0 0 0 0 0 0 0 3 3	1 2 0 1 0 2 0 0 0 0 8 8	18 29 28 28 27 5 7 15 200 Deadbo
23 02 04 00 12 15 45 50 20ffi Tec Atte	Ahmad, Esa Carter, Jevon Miles Jr., Daxter Myers, Teyvon Philip, Tarik West, Lamont Wacon, Elijah Konate, Sagaba Team Totals FG% tsr Hat: 5-34 FG% tsr Hat: 5-30 FT% tsr Hat:	4.1% 0.0% 6.7% wd, Marg	f 9 9 2nd 2nd 2nd 2nd	7-11 5-12 9-19 0-2 1-6 1-4 0-0 5-7 33-72 I half: 18 half: 4 half: 3 Pettigrew kone.	0-0 0-0 3-7 3-8 0-0 0-3 1-3 0-0 0-0 7-23 	0-1 2-2 0-0 1-2 0-0 1-2 0-0 1-2 0-0 3-4 9-14	1 2 0 5 1 0 1 0 6 1 20 me:	0 3 2 1 0 0 2 2 18 33-72 7-23	1 5 2 7 2 0 1 0 8 3 3 8 3 8 4 3 6	3 2 1 1 2 2 2 0 18 5.8% 0.4%	8 16 13 22 0 3 3 0 13	1 2 5 2 1 6 0 0 1 2 3	0 2 2 0 1 0 1 1 1	2 0 0 0 0 0 0 0 0 0 0 3 5	1 2 0 1 0 2 0 0 0 0 8 8	18 29 28 28 27 5 7 15 200 Deadb

West Virginia	39	43	82	TCU	40	28	18
ricos riigina	00	10		WVU	44	28	19
Last FG - TCU OT-00:01. WVU OT-00:0	7.				Sco	ore tied - :	2 times.
Largest lead - TCU None, WVU by 15 2r	d-02:1	5.			Lea	d change	d - 0 time
TCILled for 00:00 W0/LLed for 42:29 G	ame u	-	Law 02.22				

Recap

Daxter Miles Jr. scored 22 points and Jevon Carter banged in three critical 3s during a key stretch late in the second half to lead seventhranked West Virginia to an 82-70 victory over TCU inside the WVU Coliseum.

In a battle of two 12-2 teams both looking to go 2-1 in Big 12 play, the game boiled down to the final 9:47 when West Virginia outscored the Horned Frogs 25-13.

TCU, which trailed by as many as 13 points in the first half, and then again by 11 with 13:12 remaining, used a 15-4 run to tie the game at 57 following a Desmond Bane layup with 9:47 to go.

But Miles answered with a layup and Sagaba Konate followed with a traditional three-point play when he was fouled by Vlad Brodziansky while scoring near the basket. Konate's free throw pushed West Virginia's advantage to 62:57.

Then three minutes later, Carter took control of the game with the Mountaineers leading by just four.

Following a missed jumper by TCU's Alex Robinson, Carter came down on the other end and drilled a 3 from the top of the key. The next time down the floor, following a basket by Bane, Carter drained another. This one put WVU ahead by eight, 71-63.

His third came with 2:52 left to put the Mountaineers ahead by nine, 74-65. Konate followed with another lay in and then a steal by Nathan Adrian led to Miles' 3 from the corner to make it a 15-point game with two minutes to go.

West Virginia (13-2, 2-1) used an 18-9 run over the remaining six minutes by holding the Horned Frogs to just three field goals during that stretch of time.

Overall, TCU committed 18 miscues leading to 28 West Virginia points \cdot a deciding factor in the game.

Esa Ahmad added 16 points on seven of 11 shooting, while Carter and Konate contributed 13 points each. For Konate, who also grabbed eight rebounds coming off the bench, it was a season high in scoring for him.

Adrian, despite scoring just four points, was also a big contributor in the victory by grabbing a game-high nine rebounds, handing out five assists and making two steals. He played a team-high 34 minutes.

Robinson led TCU with 17 points on three-of-nine shooting. Brodziansky added 14 on five-of-six shooting.

Overall, the Horned Frogs made 46.2 percent from the floor and were 17-of-21 from the free throw line - attempting seven more free throws and making eight more than the Mountaineers (nine-of-14). An announced crowd of 12,568 watched the game.

Notebook

WVU improved to 10-0 all-time against TCU, induding a 5-0 record against the Horned Frogs in Morgantown.





Basketball 🕐 @WVUHoops #HailWV

🔞 @WVUHoops

Game #16

No. 10/9 West Virginia 89, No. 1/1 Baylor 68 Jan. 10, 2017 • WVU Coliseum

Morgantown, W.Va.

				Total	3-Ptr		Re	boun	ds							
==	Player			FG-FGA	FG-FGA	FT-FTA	Off	Def	Tot	PF	TP	Α	то	Blk	Sti	Min
00	Lual-Acuil Jr., Jo		f	4-5	0-0	2-5	4	8	12	1	10	0	4	0	0	28
05	Motley, Johnathan		f	3-10	0-0	2-4	3	2	5	3	8	2	3	3	0	26
20	Lecomte, Manu		g	2-6	1-4	2-2	0	- 4	- 4	3	7	2	5	1	1	29
24	Wainright, Ishmail		9	3-5	0-2	0-1	2	3	5	4	6	3	6	0	2	27
25	Freeman, Al		9	3-9	1-4	3-3	0	0	0	2	10	1	2	0	0	19
01	Mitchell, Wendell			3-7	1-3	0-0	0	1	1	2	7	1	3	0	1	18
03	Lindsey, Jake			2-5	0-0	0-0	1	1	2	3	- 4	3	3	0	2	27
21	Omot, Nuni			1-3	1-1	0-0	0	0	0	0	3	0	0	0	0	10
22	McClure, King			0-1	0-0	1-2	0	0	0	1	1	0	0	0	0	2
30	Davis, Jonathan			1-1	0-0	0-0	1	0	1	0	2	0	0	0	0	1
31	Maston, Terry			3-4	0-0	4-6	2	1	3	2	10	0	3	0	0	13
	Team						- 4	- 4	8							
	Totals			25-56	4-14	14-23	17	24	41	21	68	12	29	- 4	6	200
	FG % 1st Half: 12-24	50.0%	20	d half: 1	3-32 40.	6% Ga	me:	25.58		4.6%						Deadbal
	FG % 1st Half: 2-7	28.6%			2-7 28		me:	4-14		8.6%						tebound
	FT % 1st Half: 6-11	54.5%	20	d half: 8	-12 66.	7% Ga	me:	14-23	6	0.9%						4,2
We	st Virginia 89 • 14-	2/3-1														
				Total	3-Ptr		Re	boun	ds							
**	Player			EG-EGA	FG-FGA	FT-FTA	Off	Def	Tot	PF	TP	A	то	Blk	Sti	Min
11	Adrian, Nathan		f	7-10	2-4	6-9	1	5	6	3	22	2	3	0	3	30
20	Watkins, Brandon		f	5-6	0-0	1-2	2	2	4	4	11	0	0	0	0	12
20	Ahmad, Esa		f	4-10	0-0	0-0	2	1	3	2	8	1	1	2	3	29
23	Carter, Jevon			6-13	3-7	2-4	2	2	3	2	17	7	2	0	5	33
02	Miles Jr., Daxter		9	2-7	1-3	0-0	1	2	3	3	5	3	2	0	1	19
00	Myers, Tevvon		9	2-4	1-2	1-3	0	0	0	1	6	2	1	0	0	10
03	Bolden, James			1-1	1-1	0-0	0	0	0	1	3	0	0	0	0	2
12	Phillip, Tarik			3-8	1-2	4-4	1	1	2	1	11	2	2	2	2	22
13	Long, James			0-0	0-0	0-0	0	0	0	0	0	0	0	0	0	1
13	Harler, Chase			0-0	0-0	0-0	0	0	0	0	0	0	0	0	0	1
15	West, Lamont			0-0	0-0	0-0	0	0	0	0	0	1	1	0	0	9
21	Routt, Logan			0-2	0-0	0-0	0	0	0	0	0	0	0	0	0	1
25	Bender, Maciei			0-0	0-0	0-0	0	0	0	0	0	0	1	0	0	4
45	Macon, Elijah			3-5	0-0	0-0	1	3	4	1	6	1	0	0	0	16
50	Konate, Sagaba			0-2	0-0	0-0	0	2	2	2	0	1	1	2	1	11
	Team			02			5	2	7	~	Ŭ			-		
-	Totals			33-69	9-20	14-23	14	18	32	20	89	20	12	6	15	200
											001	20		0		
	FG % 1st Half: 15-36	41.7%			8-33 54.		me:			7.8%						Deadbal
3	FG % 1st Half: 4-11	36.4%			5-9 55.		me:	9-20		5.0%						tebound 5.1
	FT % 1st Half: 5-11	45.5%	20	id half: 9	-12 75.	076 Ga	ne:	14-23	6	0.9%						9,1
Offic	als: Doug Sirmons, Kel	lv Self Ke	ith K	imble												
	nical fouls: Baylor-None				Daxter: Kn	nate.										
	aba.					,										
Atte	ndance: 14632															
-	re by periods		1st	2nd 1	otal					In	0		2nd		194	
																0
Bay			32 39	36	68 89			Poin BU	ts	Paint 38	T/	0 0	2nd Chano 17	e Bri		Bench 27

L	ast FG - BU 2nd-00:08, WVU 2nd-00:22.
L	argest lead - BU None, WVU by 26 2nd-05:43.
F	BU led for 00:00. WVU led for 39:09. Game was tied for 00:51.

Recap

Baylor, which reached No. 1 in both major polls a day earlier for the first time in school history, ran into "Press" Virginia in Morgantown and the 10th-ranked Mountaineers ran away with a surprisingly easy 89-68 victory over the Bears.

It was the second consecutive year West Virginia has knocked off No. 1 at home in January. In 2015-16, it was top-ranked Kansas which succumbed to the Mountaineers, 74-63.

Nathan Adrian scored a career-high 22 points, grabbed six rebounds, made three steals and handed out two assists in a terrific allaround performance. The Morgantown High graduate made seven-of-10 from the field, knocked down a pair of 3s and also hit six-of-nine from the free throw line in one of the best all-around efforts.

Carter, too, stepped up and played wonderfully by scoring 17, handing out seven assists and producing a game-high five steals. Carter hounded Baylor's guards the entire night and was a major reason why the Bears turned the ball over a staggering 29 times.

Eight of the 11 players who got into the game for Baylor had multiple turnovers, including six by forward Ishmail Wainright.

West Virginia (14-2, 3-1) led Baylor (15-1, 3-1) throughout, and the Mountaineers had plenty of chances to extend their lead in the first half, but the Bears stuck around by beating West Virginia on the glass. The rebounding disparity was 12 in the Baylor's favor, and that minimized to some extent the 16 turnovers they committed in the first 20 minutes of play.

The Mountaineers began the game strong and took an early 11-point lead before Baylor began chipping away, gradually reducing its deficit to four with 2:31 remaining.

In the second half, Baylor scored first on a Wainright layup but Watkins answered with a jumper. Another Watkins jumper pushed the lead to nine and soon it was 13 on a quick 7-0 spurt, capped by a pair of Esa Ahmad layups.

A Watkins dunk made it 57·43, and then a Tarik Phillip jumper with 9:36 remaining gave West Virginia a 15-point advantage. A Miles Jr. follow-up dunk pushed the margin to 21, but he was called for a technical foul for hanging on the rim, giving Baylor free throws at the other end.

West Virginia's biggest lead was 26 points, twice, before Huggins began emptying his bench.

A sellout crowd of 14,632 watched the game.

Notebook

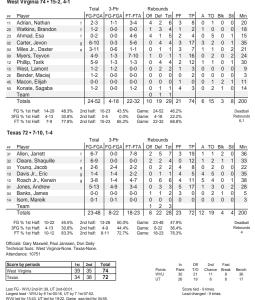
 The victory over Baylor is the fifth time in school history West Virginia has defeated No. 1. The other instances were against North Carolina (1957), Duke (1966), UNLV (1983) and Kansas (2016).

Game #17

No. 10/9 West Virginia 74, Texas 72 Jan. 14, 2017 • Erwin Center

Austin. Texas

West Virginia 74 • 15-2, 4-1



Recap

Teyvon Myers scored a career-high 16 points and Jevon Carter added 17 to lead 10th-ranked West Virginia to a 74-72 victory at the Erwin Center in Austin, Texas.

Texas, with leading scorer Tevin Mack, had a six-point lead with 10:40 remaining in the game when Andrew Jones made one of his four 3-point baskets.

Two Myers free throws, and a Tarik Phillip traditional three-point play sliced the Texas lead to one in a matter 35 seconds. Another Phillip basket after he stole the ball from Kerwin Roach Jr. gave West Virginia a 54-53 lead.

Another Jones 3 tied the game at 60 with 6:55 to go but that's when Carter took over. A Carter free throw and then a steal in the open court led to a short jumper and a three-point lead.

Two more Carter free throws, coming after a terrific Sagaba Konate block on Shaquille Cleare's turnaround jumper put West Virginia up by five, 65-60, with 3:52 left.

Another Carter jumper with 2:28 remaining answered Allen's jumper to make it 68:65. Carter scored again with 1:42 left after two Roach Jr. free throws.

A key play came with 43 seconds left when Nathan Adrian, battling a virus, managed to grab Phillip's missed 3 and was fouled by Allen. Adrian hit both free throws to put West Virginia ahead by four.

Two Carter free throws with 22 seconds left gave West Virginia enough room to hold on for a two-point road win.

After trailing for most of the first half, WVU used a 22-13 run over the remaining 7:09 of the half to take a five-point lead at halftime.

Phillip contributed 14. giving West Virginia 30 points from its two guards coming off the bench.

That made up for Daxter Miles Jr.'s struggles from the floor. The junior missed all six of his 3-point field goal tries and finished with seven.

Adrian finished with eight points and six rebounds, but spent a good portion of the first half on the bench with foul trouble.

Allen led everyone with 19 points on six of seven shooting. Jones finished with 17 before fouling out with 3:23 remaining.

Texas (7-10, 1-4) made eight 3s and shot 47.9 percent from the floor. The Longhorns committed 19 turnovers, but West Virginia was only able to score 21 points off those turnovers.

The Mountaineers were a frigid four of 18 from 3 against primarily a zone defense.

Notebook

 West Virginia won for the second time in five tries in Austin. The first victory came in 2013, an overtime victory in WVU's first season in the Big 12.

Game #18 Oklahoma 89, No. 7/8 West Virginia 87 OT Jan. 18, 2017 • WVU Coliseum

Morgantown, W.Va.

Ok	lahoma 89 • 8-9/2-4														
			Total	3-Ptr			boun	ds							
22	Player		FG-FGA	FG-FGA	FT-FTA	Off	Def	Tot	PF	TP	Α	то	Blk	Stl	Min
12	Lattin, Khadeem	f	4-5	0-0	0-0	2	2	4	5	8	0	0	4	0	26
21	Buford, Dante	f	1-2	0-1	1-2	0	1	1	2	3	0	1	0	0	9
01	Odomes, Rashard	g	4-10	0-0	5-5	2	2	4	1	13	2	0	1	0	34
10	Woodard, Jordan	g	8-17	1-5	3-5	1	3	4	2	20	5	5	0	4	39
20	McGusty, Kameron	g	7-16	3-6	0-0	0	5	5	3	17	1	1	0	0	39
00	Strong-Moore, Darrion		0-2	0-2	0-0	0	1	1	0	0	0	1	0	0	5
03	James, Christian		1-4	0-2	0-0	0	3	3	2	2	2	1	0	0	17
04	McNeace, Jamuni		6-6	0-0	2-4	3	2	5	3	14	0	0	0	1	19
05	Freeman, Matt		0-0	0-0	0-0	0	1	1	1	0	0	0	0	1	5
11	Doolittle, Kristian		4-9	0-0	4-5	3	4	7	4	12	1	3	0	1	32
_	Team					3	3	6							
	Totals		35-71	4-16	15-21	14	27	41	23	89	11	12	5	7	225
	FG % 1st Half: 16-33 48.5%	2r	id half: 14	1-31 45.3	2% OT:	5-7		71.49	6	Game:	35-	71	49.3%		Deadball
	FG % 1st Half: 2-7 28.6%			2-8 25.		0-1		0.09		Game:	4-1		25.0%		tebounds
	FT % 1st Half: 3-4 75.0%	2r	id half: 10	0-15 66.	7% OT:	2-2	1	00.09	6	Game:	15-	21	71.4%		2,1
We	st Virginia 87 • 15-3/4-2														

		Total	3-Ptr		Re	boun	ds							
22	Player	FG-FGA	FG-FGA	FT-FTA	Off	Def	Tot	PF	TP	A	TO	Blk	Stl	Min
11	Adrian, Nathan	5-10	3-6	1-2	3	4	7	1	14	2	3	2	0	38
20	Watkins, Brandon	2-6	0-0	1-2	2	4	6	1	5	2	0	1	0	21
23	Ahmad, Esa	3-6	0-1	0-2	1	1	2	3	6	3	3	1	0	26
02	Carter, Jevon	9-18	2-9	3-5	3	8	11	4	23	6	4	0	2	36
04	Miles Jr., Daxter	2-4	1-3	3-4	1	1	2	2	8	2	1	0	1	23
00	Myers, Teyvon	2-5	0-0	1-2	1	0	1	1	5	2	0	0	0	14
12	Phillip, Tarik	2-8	1-3	4-6	3	4	7	1	9	0	2	1	1	23
15	West, Lamont	0-3	0-2	2-2	1	1	2	3	2	0	0	1	1	15
25	Bender, Maciej	1-3	0-1	0-0	0	0	0	0	2	0	0	1	1	5
45	Macon, Elijah	5-7	0-0	3-4	2	2	4	2	13	0	0	1	0	19
50	Konate, Sagaba	0-1	0-0	0-0	0	0	0	3	0	0	0	1	0	5
_	Team				1	1	2							
	Totals	31-71	7-25	18-29	18	26	44	21	87	17	13	9	6	225

FG % 1st Half:												Deadball
3FG % 1st Half:												Rebounds
FT % 1st Half:	5-5	100.0%	2nd half:	9-15	60.0%	01:	4-9	44.4%	Game:	18-29	62.1%	5

Officials: Tom Eades, Mike Roberts, Roger Ayers Technical fouls: Oklahoma-None. West Virginia-None. Attendance: 11895 Lattin (OU) fouled out with 2:58 remaining in overtime.

Score by periods	1st	2nd	OT	Total		In	Off	2nd	Fast
Oklahoma	37	40	12	89	Points	Paint 48	T/O 15	Chance 20	Break
West Virginia	34	43	10	87	OU	48	1D 15	20	8

Recap

Jordan Woodard's driving layup with 2.5 seconds left in overtime gave Oklahoma an 89-87 come-from behind victory over seventh-ranked West Virginia at the WVU Coliseum.

Woodard, who led the Sooners with 20 points, missed a free throw with three seconds left that could have won it in regulation. But he sure made up for it in overtime.

With nine minutes remaining it looked like WVU was well on its way to a double digit victory when Jevon Carter's driving layup gave it a 66-51 lead.

But then Oklahoma scored nine straight before Carter's basket ended the dry spell with seven minutes to go. A Woodard traditional three-point play a minute later got the OU deficit to three, and eventually Rashard Odomes tied it at 69 with 4:25 left.

But West Virginia rebuilt it to four twice, 73-69 and 75-71, before Woodard took over the game by going right at and then past the Mountaineer defense. His driving basket with 2:10 to go pulled the Sooners to within two, and he tied it with 45 seconds remaining on another dribble-drive to the hoop.

Carter answered at the other end with 21 seconds left to give WVU a 77-75 lead, but once more, Oklahoma got the ball into Woodard's hands and he got close enough to the rim to get his short baseline jumper to go down. He was fouled by Esa Ahmad while doing so.

Woodard's free throw to win the game bounced off the rim and Adrian's desperation heave sailed out of bounds at the end regulation after Huggins had called timeout to draw up a play in case Woodard made his foul shot.

In overtime, West Virginia got the lead to four, 85-81, but couldn't hold onto it at the free throw line and also couldn't stop Woodard whenever had the ball.

West Virginia simply couldn't convert free throws at crunch time, missing five of seven at one point and finished the overtime period just four out of nine. Overall, West Virginia missed 11 out of 29 for 62.1 percent.

With 2:02 left, Daxter Miles Jr. missed one of two; with 1:14 on the clock and West Virginia leading 86-85, Ahmad missed both attempts and then trailing 87-86, Carter rimmed out the first of two. His second one tied the game eight seconds left, but Woodard easily got to the basket to score the game's deciding bucket.

Oklahoma had little difficulty handling West Virginia's pressure, OU turning the ball over just 12 times \cdot one less than WVU's 13.

Notebook

The loss spoiled an outstanding offensive night for Carter, who led West Virginia with a season-high 23 points. Adrian contributed 14 and Elijah Macon came off the bench to score a season-high 13.





Game #19

Kansas State 79, No. 7/8 West Virginia 75 Jan. 21, 2017 • Bramlage Coliseum

Manhattan. Kansas

				Total	3-Ptr		Re	boun	ds							
	Player			FG-FGA	FG-FGA	FT-FTA	Off	Def	Tot	PF	TP	А	то	Blk	Stl	Min
11	Adrian, Nathan		f	3-6	1-4	2-2	1	4	5	4	9	3	4	0	2	29
20	Watkins, Brandon		f	0-2	0-0	0-0	0	0	0	5	0	0	2	0	0	11
23	Ahmad, Esa		f	1-6	0-0	1-1	1	1	2	3	3	2	2	1	0	21
02	Carter, Jevon		g	3-12	2-7	6-8	2	8	10	4	14	1	2	0	5	35
04	Miles Jr., Daxter		g	4-8	1-4	2-2	3	3	6	1	11	2	1	0	0	30
00	Myers, Teyvon			1-2	0-0	2-2	0	1	1	0	4	1	4	0	0	g
03	Bolden, James			0-0	0-0	0-0	0	0	0	1	0	0	0	0	0	1
12	Phillip, Tarik			7-11	3-4	3-4	2	1	3	3	20	1	2	0	0	24
15	West, Lamont			2-3	1-2	3-3	1	0	1	0	8	1	0	0	0	12
45	Macon, Elijah			0-1	0-0	2-2	2	1	3	5	2	0	2	1	0	9
50	Konate, Sagaba			2-4	0-0	0-0	1	3	4	4	4	0	4	0	0	19
	Team						1	1	2							
	Totals			23-55	8-21	21-24	14	23	37	30	75	11	23	2	7	200
	FT % 1st Half: 9-10	90.0%		d half: 12	-14 85.		me:			7.5%						1,2
	nsas State 79 • 15-4			T	0.00											
Kaı			-	Total	3-Ptr			boun		DC	ᆔ		то	DII	cul	Ma
Kai	Player		-	FG-FGA	FG-FGA	FT-FTA	Off	Def	Tot		TP	A	TO	Bik	Sti	
Kai	Player Johnson, D.J.		f	FG-FGA 5-7	FG-FGA 0+0	4-10	Off 4	Def 4	Tot 8	4	14	1	0	0	2	31
Kai 10 04 32	Player Johnson, D.J. Wade, Dean		f f	FG-FGA 5-7 5-10	FG-FGA 0+0 2+5	4-10 1-1	Off 4 2	Def 4 3	Tot 8 5	4	14 13	1	0	0	2	31 36
Kai 104 32 03	Player Johnson, D.J. Wade, Dean Stokes, Kamau		f f g	FG-FGA 5-7 5-10 4-12	FG-FGA 0-0 2-5 1-4	4-10 1-1 6-8	Off 4 2 0	Def 4 3 2	Tot 8 5 2	4 0 3	14 13 15	1 3 3	0 0 3	000000000000000000000000000000000000000	2 2 3	31 36 36
Kai 04 32 03 05	Player Johnson, D.J. Wade, Dean Stokes, Kamau Brown, Barry		f f g g	FG-FGA 5-7 5-10 4-12 5-10	FG-FGA 0-0 2-5 1-4 2-3	4-10 1-1 6-8 3-4	Off 4 2 0	Def 4 3 2 2	Tot 8 5 2 2	4 0 3 3	14 13 15 15	1 3 3 2	0 0 3 1	0 0 0	2 2 3 2	31 36 36 29
Kai 04 32 03 05 25	Player Johnson, D.J. Wade, Dean Stokes, Kamau Brown, Barry Iwundu, Wesley		f f g	FG-FGA 5-7 5-10 4-12 5-10 6-11	FG-FGA 0-0 2-5 1-4 2-3 0-2	4-10 1-1 6-8 3-4 1-4	Off 4 2 0 0 2	Def 4 3 2 2 7	Tot 8 5 2 2 9	4 0 3 3 3	14 13 15 15 13	1 3 3 2 3	0 0 3 1 5	0 0 0 0	2 2 3 2 0	31 36 36 29 36
Kai 104 132 103 105 125 01	Player Johnson, D.J. Wade, Dean Stokes, Kamau Brown, Barry Iwundu, Wesley Ervin II, Carlbe		f f g g	FG-FGA 5-7 5-10 4-12 5-10 6-11 2-4	FG-FGA 0-0 2-5 1-4 2-3 0-2 1-2	4-10 1-1 6-8 3-4 1-4 2-2	Off 4 2 0 0 2 3	Def 4 3 2 2 7 0	Tot 8 5 2 2 9 3	4 0 3 3 3 1	14 13 15 15 13 7	1 3 2 3 1	0 0 3 1 5 1	0 0 0 0 0	2 2 3 2 0 0	36 36 29 36 14
Kar 04 32 03 05 25 01 10	Player Johnson, D.J. Wade, Dean Stokes, Kamau Brown, Barry Iwundu, Wesley Ervin II, Carlbe Maurice, Isaiah		f f g g	FG-FGA 5-7 5-10 4-12 5-10 6-11	FG-FGA 0-0 2-5 1-4 2-3 0-2	4-10 1-1 6-8 3-4 1-4	Off 4 2 0 0 2	Def 4 3 2 2 7	Tot 8 5 2 2 9	4 0 3 3 3	14 13 15 15 13	1 3 3 2 3	0 0 3 1 5	0 0 0 0	2 2 3 2 0	31 36 36 29 36
Kai 04 03 05 05 01 10	Player Johnson, D.J. Wade, Dean Stokes, Kamau Brown, Barry Iwundu, Wesley Ervin II, Carlbe Maurice, Isaiah Sneed, Xavier		f f g g	FG-FGA 5-7 5-10 4-12 5-10 6-11 2-4 1-1	FG-FGA 0-0 2-5 1-4 2-3 0-2 1-2 0-0	4-10 1-1 6-8 3-4 1-4 2-2 0-0	Off 4 2 0 0 2 3 1	Def 4 3 2 2 7 0 0	Tot 8 5 2 2 9 3 1	4 0 3 3 3 1 3	14 13 15 15 13 7 2	1 3 2 3 1 0	0 3 1 5 1 1 2	0 0 0 0 0 0	2 2 3 2 0 0 0	31 36 36 29 36 14 7
Kai 04 32 03 05 25 01 10	Player Johnson, D.J. Wade, Dean Stokes, Kamau Brown, Barry Iwundu, Wesley Ervin II, Carlbe Maurice, Isaiah		f f g g	FG-FGA 5-7 5-10 4-12 5-10 6-11 2-4 1-1	FG-FGA 0-0 2-5 1-4 2-3 0-2 1-2 0-0	4-10 1-1 6-8 3-4 1-4 2-2 0-0	Off 4 2 0 0 2 3 1 0	Def 4 3 2 2 7 0 0 0 0	Tot 8 5 2 9 3 1 0	4 0 3 3 3 1 3 2	14 13 15 15 13 7 2	1 3 2 3 1 0	0 0 3 1 5 1	0 0 0 0 0 0	2 2 3 2 0 0 0	31 36 36 29 36 14 7 11
Kai 104 32 03 05 25 01 10 20 01 10 30 05 10 05 01 10 05 05 01 05 05 05 05 05 05 05 05 05 05	Player Johnson, D.J. Wade, Dean Stokes, Kamau Brown, Barry Iwundu, Wesley Ervin II, Carlbe Maurice, Isaiah Sneed, Xavier Team	4(4-3) 46.7% 27.3% 41.7% Self, Chan	f g g g 2ni 2ni 2ni 2ni 2ni 2ni	FG-FGA 5-7 5-10 4-12 5-10 6-11 2-4 1-1 0-1 28-56 d half: 14 d half: 13 d half: 12 Woore	FG-FGA 0-0 2-5 1-4 2-3 0-2 1-2 0-0 0-1 6-17 -26 53, -6 50, -19 63,	4-10 1-1 6-8 3-4 1-4 2-2 0-0 0-2 17-31 3% Gar 2% Gar	Off 4 2 0 2 3 1 0 0 0 12 me:	Def 4 3 2 7 0 0 0 1 19 28-56 6-17	Tot 8 5 2 9 3 1 0 1 31 5 3	4 0 3 3 3 1 3 2	14 13 15 15 13 7 2 0	1 3 2 3 1 0 1	0 0 3 1 5 1 1 2 3	0 0 0 0 0 0 1	2 2 3 2 0 0 0 3 12	31 36 29 36 14 7 11
Kai 10 10 20 01 10 20 05 25 01 10 20 01 10 20 01 10 20 01 10 20 01 10 20 01 10 20 01 10 20 01 01 05 25 01 01 05 05 05 05 01 05 05 05 05 05 05 05 05 05 05	Player Johnson, D.J. Wade, Dean Stokes, Kamau Brown, Barry Invundu, Wesley Ervin II, Carlbe Maurice, Isalah Sneed, Xavier Team Team Sneed, Xavier Team Totals FG % 1st Hait: 5-12 FG % 1st Hait: 5-12 FG % 1st Hait: 5-12	4 (4-3) 46.7% 27.3% 41.7% Self, Chan a-None. Ka	f f g g g g 2ni 2ni 2ni 2ni 2ni 2ni 2ni 2ni	FG-FGA 5-7 5-10 4-12 5-10 6-11 2-4 1-1 0-1 28-56 d half: 14 d half: 3 d half: 12 Woore is State-lw	FG-FGA 0-0 2-5 1-4 2-3 0-2 1-2 0-0 0-1 6-17 6-17 6-17 -26 53.1 -6 50.0 -19 63.3 -19 63.3	4-10 1-1 6-8 3-4 1-4 2-2 0-0 0-2 17-31 3% Gar 2% Gar	Off 4 2 0 0 2 3 1 0 0 2 3 1 1 0 0 12 me: me:	Def 4 3 2 7 0 0 0 1 19 28-56 6-17	Tot 8 5 2 9 3 1 0 1 31 5 3	4 0 3 3 1 3 2 19 0.0% 5.3% 4.8%	14 13 15 15 13 7 2 0 79	1 3 3 2 3 1 0 1 14	0 0 3 1 5 1 1 2 3 16	0 0 0 0 0 0 1	2 2 3 2 0 0 0 3 12	31 36 29 36 14 7 11 200
Kai 10 04 32 05 25 01 10 20 01 10 30 05 10 05 10 05 10 05 10 05 05 05 05 05 05 05 05 05 0	Player Johnson, D.J. Wade, Dean Stokes, Kamau Brown, Barry Iwundu, Wesley Ervin II, Carlbe Maurice, Isaiah Sneed, Xavier Team Totals FG % 1st Hait: 3-11 FT % 1st Hait: 3-12 aiar: Garry Pollard, Kely	4(4-3) 46.7% 27.3% 41.7% Self, Chan	f g g g 2ni 2ni 2ni 2ni 2ni 2ni 2ni 2ni	FG-FGA 5-7 5-10 4-12 5-10 6-11 2-4 1-1 0-1 28-56 d half: 14 d half: 12 Woore is State-Iw 2nd To	FG-FGA 0-0 2-5 1-4 2-3 0-2 1-2 0-0 0-1 6-17 -26 53, -6 50, -19 63,	4-10 1-1 6-8 3-4 1-4 2-2 0-0 0-2 17-31 3% Gar 2% Gar	Off 4 2 0 0 2 3 1 0 0 2 3 1 1 0 0 12 me: me:	Def 4 3 2 7 0 0 0 1 19 28-56 6-17	Tot 8 5 2 9 3 1 0 1 31 5 5	4 0 3 3 1 3 2 19 0.0% 5.3%	14 13 15 15 13 7 2 0	1 3 2 3 1 0 1 14	0 0 3 1 5 1 1 2 3	0 0 0 0 0 1 1	2 2 3 2 0 0 0 3 12 F	31 36 29 36 14 7 11 200

WVU 2nd-00:08, KS 2nd-00:23. ad - WVU by 12 1st-05:34, KS by 11 2nd-09:47. for 13:59. KS led for 24:41. Game was tied for 01:14

Recap

All five Kansas State starters scored double figures and the Wildcats overcame a 12-point first half deficit to defeat seventh-ranked West Virginia 79-75 at Bramlage Coliseum in Manhattan, Kansas.

Sophomore point guard Jamau Stokes matched Barry Brown for team scoring honors with 15 points.

D.J. Johnson added 14 while Wesley Iwandu and Dean Wade contributed 13 apiece

West Virginia, now 15-4, 4-3, was unable to hold on to a doubledigit lead for the second straight game; WVU led Oklahoma by 15 points in the second half before falling, 89-87, in overtime.

"We haven't had that edge and we need to get that edge back," West Virginia coach Bob Huggins said.

- The defense once again struggled to get stops in the second half and West Virginia also turned the ball over a season-high 23 times.
- Three different players had four turnovers and six had at least two bobbles

After missing its first six shots of the game, West Virginia made seven of its next nine and eventually took a 12-point lead, which it enjoyed on three different occasions in the first half, before K-State scored 10 straight over the remaining 1:13 to reduce the Mountaineers' lead to two at halftime, 38-36.

The Wildcats took control of the game midway through the second half when they led by 11. But West Virginia responded by scoring 12 of the next 13 points over a three-minute span to retake the lead on Tarik Phillip's traditional three-point play with 5:07 left.

The two teams exchanged points before layups by Wesley Iwundu, Jamau Stokes and Iwandu put the Wildcats ahead, 73-68, with 2:18 to go.

Brown managed to take the ball away from Jevon Carter and was fouled by Carter, which led to a free throw to give K-State a six-point margin with 1:49 remaining.

Nathan Adrian's 3 seven seconds later cut it to three, 74-71, but two Brown free throws and a layup gave Kansas State enough room to collect its 15th victory of the year.

Kansas State shot a sizzling 54 percent in the second half, had a 25-15 advantage in points off turnovers and outscored the Mountaineers, 40-28, in the paint.

Phillip came off the bench to lead West Virginia with 20 points. West Virginia shot 41.8 percent for the game, but converted just 44 percent of its field goal attempts inside the 3-point line.

Notebook

West Virginia had its five game winning streak against the Wildcats snapped, including its two game winning streak at Bramlage Coliseum.

Game #20

No. 18/18 West Virginia 85, No. 2/1 Kansas 69 Jan. 24, 2017 • WVU Coliseum

Morgantown, W.Va.

				Total	3-Ptr		Rel	bound	ds							
a#	Player			FG-FGA	FG-FGA	FT-FTA	Off	Def	Tot	PF	TP	Α	то	Blk	Sti	Mir
33	Lucas, Landen		с	1-2	0-0	0-2	5	5	10	4	2	0	1	0	0	24
00	Mason III, Frank		g	6-16	3-7	0-0	2	2	4	3	15	2	3	0	2	3
04	Graham, Devonte'		g	6-10	3-7	2-3	0	3	3	2	17	3	4	0	0	34
10	Mykhailiuk, Svi		g	2-9	2-8	0-0	1	3	4	2	6	7	1	0	0	3
11	Jackson, Josh		g	7-12	4-4	4-8	1	3	4	5	22	4	3	0	0	3
02	Vick, Lagerald			2-5	1-3	0-0	0	1	1	1	5	0	0	0	1	1
15	Bragg Jr., Carlton			1-4	0-0	0-0	0	1	1	4	2	0	1	1	0	1
22	Coleby, Dwight			0-0	0-0	0-0	0	0	0	0	0	0	0	0	0	
44	Lightfoot, Mitch			0-1	0-0	0-2	1	0	1	1	0	0	0	1	0	
	Team						3	1	4							
	Totals			25-59	13-29	6-15	13	19	32	22	69	16	13	2	3	20
	FG % 1st Half: 13-31	41 9%	. 21	d half 1:	7-28 42	9% (Ga	me: 3	25-59	4	2 4%						Deadh
	FG % 1st Half: 7-16	43.8%			13 46.		me:			4.8%						Rebour
	FT % 1st Half: 2-4	50.0%	21	id half: 4	-11 36.	4% Ga	me:	6-15	- 4	0.0%						4
Ma	st Virginia 85 • 16-	A/E 2														
446	st virginia 65 * 164	#/3*3														
				Total	3-Ptr			bouni								
12	Player				FG-FGA				Tot	PF	TP	A	TO	Blk	Stl	Mi
11	Adrian, Nathan		f	4-6	3-3	0-0	2	3	5	2	11	2	2	1	1	2
23	Ahmad, Esa		f	10-17	0-1	7-9	2	3	5	1	27	2	0	0	1	3
45	Macon, Elijah		f	2-2	0-0	3-4	2	3	5	4	7	1	2	1	0	1
02	Carter, Jevon		g	3-8	3-7	0-0	2		8	3	9	9	1	0	2	3
04	Miles Jr., Daxter		g	3-7	1-4	3-4	0	2	2	0	10	3	0	0	1	2
00	Myers, Teyvon			0-2	0-0	0-0	0	1	1	0	0	1	1	0	0	
12	Phillip, Tarik			3-6	0-1	4-4	1		4			4	0	0		2
15	West, Lamont			1-4	1-4	0-0	0	1	1	1	3	0	0	0	1	1
20	Watkins, Brandon			0-3	0-0	0-0	2	1	3	1	0	0	1	0	0	1
25	Bender, Maciej			0-0	0-0	0-0	0	0	0	1	0	0	0	0	0	
50	Konate, Sagaba			3-5	0-0	2-2	2	2	4	2	8	0	1	2	0	2
	Team			00.00	0.00	10.00	0	1	1	10	0.5				- 0	0.01
	Totals			29-60	8-20	19-23	13	26	39	18	85	22	8	4	9	20
	FG % 1st Half: 13-30	43.3%		id half: 1			me: 3			8.3%						Deadb
	FG % 1st Half: 4-10	40.0%			-10 40.		me:			0.0%					F	Rebour 3
	FT % 1st Half: 8-9	88.9%	21	id half: 1	1-14 78.	5% Ga	me: '	19-23	8	2.6%						3
Offic	ials: John Higgins, Mich	ael Step	hens.	Kipp Kissir	nger											
	nical fouls: Kansas-Non	e. West	Virgin	ia-None.	-											
	ndance: 13694			1.14												
	son (KU) fouled out with	1:09 rei	mainir	g in the ga	ime.											
			1st	2nd T	otal					In	0	ff	2nd	Fa	ist	
Jack	re by periods															Rend
Jack			1st 35		69			Point	\$	Paint	Τ/		Chanc			
Jack Sco Kan		_		34	69 85			Point KU WVU	-	20 34	T/ 7		15 13		2	7 21

Recap

Esa Ahmad started the night off with an emphatic baseline tomahawk dunk and then continued to throw down dunks in leading the 18th-ranked Mountaineers to a resounding 85-69 victory over Kansas, ranked No. 1 in the Coaches' poll and No. 2 in the .AP poll.

From the outset, Ahmad and his teammates brought the crowd to their feet, particularly the final nine minutes of the game after Kansas briefly retook the lead, 59-58, on a Svi Mykhailiuk 3.

Ahmad came right back with that little curl play around the basket that was so successful all night, scoring once again against Jackson.

Following Ahmad's basket to put West Virginia back ahead, 60-59, Macon contributed one of two from the free throw line and then another freshman, West Virginia's Lamont West, banged in a big 3 from the corner to make it a five-point game with 7:56 remaining.

A Josh Jackson flying tomahawk reduced the lead to three, 64-61, with 7:11 to go before Ahmad answered once more with a pair of free throws.

Two more Macon free throws extended West Virginia's lead to seven, 68-61, and vet another Ahmad close one pushed the lead to nine

A Landen Lucus dunk - his only two points of the game - stopped the West Virginia spurt momentarily.

But Daxter Miles Jr., with the shot dock winding down to three, got a nifty shot from the baseline to go down, freshman Sagaba Konate followed with a thunderous dunk in transition and then Miles hit the dagger from the corner with 1:57 left.

That put WVU ahead by 12, and everyone in the building could sense the Kansas players waiving the white flag. Free throws by Tarik Phillip and Miles preceded a Jevon Carter 3 with 28 seconds remaining to give West Virginia its biggest lead of the game at 19, 85 66.

Nathan Adrian contributed 11 points, five rebounds, two assists. a block and a steal in 29 minutes of action, while Miles Jr. and Phillip added 10 each

Devonte' Graham, who burned West Virginia for 27 points in the 2016 Big 12 Championship game, scored 17 on six of 10 shooting.

Frank Mason III, averaging 20.1 points per game heading into the game, scored 15 but managed just six of 16 shooting.

Overall, Kansas shot 42.4 percent from the floor and just 40 percent from the free throw line (6 of 15).

Notebook

- WVU became the first team since Indiana in 2011-12 to beat No. 1 and No. 2 in the same season.
- WVU is the fourth team in AP history to beat an AP No. 1 and AP No. 2 by least 15 points each in a single season.
- It is also the first time Kansas has lost four consecutive games in the same arena since it joined the Big 12 in 1996.

Game #21 No. 18/18 West Virginia 81, Texas A&M 77

Jan. 28, 2017 • WVU Coliseum

Morgantown, W.Va. • SEC/Big 12 Challenge

Te	xas A&M 77 • 11-9/3-5														
			Total	3-Ptr		Ret	ound	s							
	Player		FG-FGA	FG-FGA	FT-FTA	Off	Def '	Tot	PF	TP	A	то	Blk	Sti	Min
44	Williams, Robert	1	3-12	0-1	2-3	4	6	10	2	8	2	0	2	0	32
10	Trocha-Morelos, Tonn		1-7	1-4	0-0	1	4	5	5	3	1	1	1	2	19
34	Davis, Tyler		7-10	0-0	5-6	9	9	18	3	19	1	6	4	2	36
03	Gilder, Admon	ç	7-16	4-9	6-8	0	2	2	4	24	6	6	0	2	40
12	Collins, Chris		0-2	0-1	0-1	0	1	1	0	0	4	5	0	0	23
00	Eubanks, Kobie		0-0	0-0	0-0	0	0	0	0	0	0	0	0	0	0+
05	Hampton, JC		8-9	5-6	0-0	0	1	1	3	21	1	1	0	0	27
33	Carlton, Chase		0-0	0-0	0-0	0	1	1	3	0	0	2	0	0	12
42	Miller, Tavario		1-1	0-0	0-0	1	1	2	0	2	0	2	0	0	11
	Team					0	1	1							
	Totals		27-57	10-21	13-18	15	26	41	20	77	15	23	7	6	200
3	FG % 1st Half: 3-9 33.	3% 0%	2nd half: 1 2nd half: 7 2nd half: 1	7-12 58	3% Ga	me: 2 me: 1 me: 1		47	7.4% 7.6% 2.2%						Deadba Xeboun: 1
			Total	3-Ptr		Ret	ound	s							
==	Player		FG-FGA	FG-FGA	FT-FTA	Off	Def	Tot	PF	TP	A	то	Blk	Sti	Min
11	Adrian, Nathan			1-4	0-1	3	3	6	4	5	4	2	0	2	29
23	Ahmad, Esa			2-4	6-12	3	1	4	2	14	6	3	2	1	33
45	Macon, Elijah			0-0	0-2	Ő	4	4	1	4	2	1	0	0	14
02	Carter, Jevon	5		4-5	3-4	2	7	9	1	19	2	2	0	2	34
04	Miles Jr., Daxter	6		2-7	0-0	0	0	0	1	10	3	3	0	3	21
00	Myers, Teyvon		2-4	0-0	0-0	0	0	0	0	4	1	2	0	1	11
03	Bolden, James		1-1	1-1	0-0	0	0	0	0	3	0	0	0	0	1
12	Phillip, Tarik		3-7	0-2	2-3	1	0	1	1	8	1	0	0	1	20
15	West, Lamont		1-4	1-3	0-0	1	0	1	0	3	0	0	0	1	7
20	Watkins, Brandon		3-4	0-0	1-1	0	1	1	0	7	0	1	1	0	13
25	Bender, Maciej		0-1	0-0	0-0	1	0	1	0	0	0	0	0	0	2
50	Konate, Sagaba		2-2	0-0	0-0	3	1	4	3	4	0	0	1	0	15
	Team					3	2	5							
	Totals		29-65	11-26	12-23	17	19	36	13	81	19	14	4	11	200
	FG % 1st Half: 7-11 63.	.6%	2nd half: 1 2nd half: 4 2nd half: 1	1-15 26.	7% Ga	me: 2 me: 1 me: 1		42	1.6% 2.3% 2.2%						Deadba teboun 4
Tech Atte Troc	cials: Tom O'Neill, Bert Smith, nnical fouls: Texas A&M-Non- ndance: 12836 sha-Morelos (TAM) fouled out	e. West with 0:0	Virginia-Noi 4.4 remaini	ng in the ga	ime.										
	re by periods	1st		otal			Points		In Paint	0		2nd Chance		ist sak	Bench
	as A&M	29		77			TAMU		20	1	1	17		4	23
We	st Virginia	45	36	81			WVU		16	2	5	9		4	29
Larg	FG - TAMU 2nd-00:14, WVU 2nd est lead - TAMU by 1 1st-16:37, 1 U led for 01:09. WVU led for 36:4	NVU by 2								ore tie ad cha		times. I - 4 tin	ies.		

Recap

The issues West Virginia had in recent losses against Oklahoma and Kansas State showed up once again against Texas A&M, but the 18th-ranked Mountaineers were able to overcome them to defeat the Aggies, 81-77, in the opening game of the SEC/Big 12 Challenge.

Poor decision making, defensive lapses and an inability to throw the basketball into the ocean from the free throw line in the second half almost caused a 13-point meltdown in the game's remaining 2:36, but Esa Ahmad finally managed to make two free throws with five seconds left and the Mountaineers leading by just two.

There were many moments when the 12.836 who showed to watch this one thought win No. 17 was in the bag:

* When the lead was 20 with 19:32 to go in the second half

* When Jevon Carter's 3 ended the team's long scoreless drought with 8:04 left to put the Mountaineers back up by 11

* When Carter hit another 3 with 2:36 remaining to make it a 13-point game

* When Ahmad got his free throw to go in with 1:09 left to once again get the lead to double digits

* And, finally, when Elijah Macon dunked the ball with 23 seconds left to make it a two-possession game.

But after Macon's breakaway dunk, Hampton's 3 nine seconds later reduced West Virginia's lead to 79-77 with 14 seconds left.

Ahmad was fouled by Tonny Morelos-Trocha with five seconds

showing on the clock and he was able to get both free throws to go in avoiding West Virginia's sixth and seventh misses from the line in the second half.

Overall, the Mountaineers hit 12 of their 23 free throw attempts, but missed seven after the break

WVU's poor free throw shooting almost canceled out the 23 turnovers it caused - most of those coming in the first half, including five from sophomore guard Chris Collins.

Gilder led everyone with 24. Davis finished with 19 points and 18 rebounds while Hampton came off the bench to score 21 - 16 of those coming in the second half.

Carter hit two critical second-half 3s for West Virginia and finished with 19. He also grabbed a team best nine boards.

Ahmad contributed 14 points - 10 of those coming in the first half while Daxter Miles Jr. added 10.

West Virginia (17-4) tried 26 3-point field goal attempts, hitting 11, while Texas A&M finished the afternoon 10 of 21 from behind the arc.

Notebook

The win gives West Virginia a 12-1 record outside of Big 12 play, and snaps the Mountaineers' six-game losing streak to SEC teams dating back to a victory over Vanderbilt in Puerto Rico in 2011.



Game #22

No. 7/12 West Virginia 85, Iowa State 72 Jan. 31, 2017 • Hilton Coliseum

Ames, Iowa

				Total	3-Ptr		Re	boun	ds							
	Player			FG-FGA	FG-FGA	FT-FTA	Off	Def	Tot	PF	TP	A	то	Blk	Stl	Min
12	Carter, Jevon		•	2-6	0-2	0-0	0	1	1	3	4	4	3	0	1	36
4	Miles Jr., Daxter		•	3-10	3-6	0-0	2	0	2	1	9	3	1	0	2	26
1	Adrian, Nathan		•	7-10	2-3	7-8	5	6	11	4	23	0	3	1	1	35
3	Ahmad, Esa		•	5-10	1-2	3-3	2	3	5	1	14	1	3	0	1	29
15	Macon, Elijah		•	0-2	0-0	0-0	0	1	1	2	0	0	0	0	0	7
0	Myers, Teyvon			3-6	0-0	2-2	0	2	2	0	8	3	2	0	1	16
3	Bolden, James			3-4	2-3	0-0	0	1	1	0	8	0	1	0	0	5
2	Phillip, Tarik			4-7	2-3	5-7	0	3	3	3	15	1	1	1	1	19
4	Harler, Chase			0-0	0-0	0-0	0	0	0	0	0	0	0	0	0	3
5	West, Lamont			0-2	0-2	0-0	0	1	1	1	0	0	0	0	0	9
0	Watkins, Brandon			0-0	0-0	0-0	0	0	0	0	0	0	0	0	0	2
0	Konate, Sagaba			2-3	0-0	0-0	1	3	4	1	4	1	0	2	0	13
	Team Totals		_	29-60	10-21	17-20	2	3 24	5 36	16	85	13	1	4	7	200
3	FG % 1st Half: 6-12 FT % 1st Half: 2-3			d half: 4 d half: 15	-9 44. -17 88.		ne: ne:			7.6% 5.0%					F	tebound 0
	va State 72 • 13-8, 5 Player	-4		Total FG-FGA	3-Ptr FG-FGA	FT-FTA		boun Def		PF	TP	A	то	Blk	Stl	Min
			•			FT-FTA 2-2				PF 2	TP 4	0	<u>то</u> 1	Blk 1	Stl	Min 15
5	Player Holden, Merrill Morris, Monte		-	FG-FGA 1-2 4-14	FG-FGA 0-0 0-2	2-2 0-0	0ff 0 4	Def 1 3	Tot 1 7	2	4	0	1	1	0	15 35
# 15 1	Player Holden, Merrill Morris, Monte Mitrou-Long, Naz		•	FG-FGA 1-2 4-14 4-13	FG-FGA 0+0 0+2 2-7	2-2 0-0 0-0	0ff 0 4	Def 1 3 3	Tot 1 7 4	2 2 5	4 8 10	0 2 2	1 1 5	1 0 0	0	15 35 33
# 15 1	Player Holden, Merrill Morris, Monte Mitrou-Long, Naz Thomas, Matt	-	•	FG-FGA 1-2 4-14 4-13 6-8	FG-FGA 0+0 0+2 2-7 5+6	2-2 0-0 0-0 2-2	Off 0 4 1	Def 1 3 3 6	Tot 1 7 4 7	2 2 5 1	4 8 10 19	0 2 2 1	1 1 5 0	1 0 0 0	0 0 1	15 35 33 34
5 1 5 1 0	Player Holden, Merrill Morris, Monte Mitrou-Long, Naz Thomas, Matt Burton, Deonte	-	•	FG-FGA 1-2 4-14 4-13 6-8 4-9	FG-FGA 0+0 0+2 2-7 5+6 0+3	2-2 0-0 0-0 2+2 3-5	Off 0 4 1 1	Def 1 3 3 6 4	Tot 1 7 4 7 5	2 2 5 1 4	4 8 10 19 11	0 2 2 1 10	1 1 5 0 5	1 0 0 0	0 0 1 1 3	15 35 33 34 33
5 1 5 1 0	Player Holden, Merrill Morris, Monte Mitrou-Long, Naz Thomas, Matt Burton, Deonte Weiler-Babb, Nick	-	•	FG-FGA 1-2 4-14 4-13 6-8 4-9 1-2	FG-FGA 0-0 0-2 2-7 5-6 0-3 0-1	2-2 0-0 0-0 2-2 3-5 7-8	Off 0 4 1 1 1 3	Def 1 3 3 6 4 3	Tot 1 7 4 7 5 6	2 2 5 1 4 3	4 8 10 19 11 9	0 2 2 1 10 1	1 1 5 0 5 1	1 0 0 1 0	0 0 1 1 3 0	15 35 33 34 33 27
5 1 5 1 0 1 4	Player Holden, Merrill Morris, Monte Mitrou-Long, Naz Thomas, Matt Burton, Deonte Weiler-Babb, Nick Jackson, Donovan	-	•	FG-FGA 1-2 4-14 4-13 6-8 4-9 1-2 3-8	FG-FGA 0-0 0-2 2-7 5-6 0-3 0-1 3-7	2-2 0-0 0-0 2-2 3-5 7-8 2-2	Off 0 4 1 1 1 3 1	Def 1 3 3 6 4 3 0	Tot 1 7 4 7 5 6 1	2 2 5 1 4 3	4 8 10 19 11 9 11	0 2 2 1 10 1 1	1 1 5 0 5 1	1 0 0 1 0	0 0 1 1 3 0 3	15 35 33 34 33 27 19
5 1 5 1 0 1 4 0	Player Holden, Merrill Morris, Monte Mitrou-Long, Naz Thomas, Matt Burton, Deonte Weiler-Babb, Nick Jackson, Donovan Bowie, Darrell	-	•	FG-FGA 1-2 4-14 4-13 6-8 4-9 1-2 3-8 0-1	FG-FGA 0-0 0-2 2-7 5-6 0-3 0-1 3-7 0-0	2-2 0-0 0-0 2-2 3-5 7-8 2-2 0-0	Off 0 4 1 1 1 3 1 0	Def 1 3 6 4 3 0 0	Tot 1 7 4 7 5 6 1 0	2 2 5 1 4 3 3 0	4 8 10 19 11 9 11	0 2 2 1 10 1 1 0	1 1 5 0 5 1 1 0	1 0 0 1 0 0 0 0 0	0 0 1 1 3 0 3 0	15 35 33 34 33 27 19 1
5 1 5 1 1 4 0	Player Holden, Merrill Morris, Monte Mitrou-Long, Naz Thomas, Matt Burton, Deonte Weiler-Babb, Nick Jackson, Donovan Bowie, Darrell Young, Solomon	-	•	FG-FGA 1-2 4-14 4-13 6-8 4-9 1-2 3-8	FG-FGA 0-0 0-2 2-7 5-6 0-3 0-1 3-7	2-2 0-0 0-0 2-2 3-5 7-8 2-2	Off 0 4 1 1 1 3 1 0 1	Def 1 3 6 4 3 0 0 0 0	Tot 1 7 4 7 5 6 1 0	2 2 5 1 4 3	4 8 10 19 11 9 11	0 2 2 1 10 1 1	1 1 5 0 5 1 1 0	1 0 0 1 0	0 0 1 1 3 0 3	15 35 33 34 33 27 19
5 1 5 1 0 1 4 0	Player Holden, Merrill Morris, Monte Mitrou-Long, Naz Thomas, Matt Burton, Deonte Weiler-Babb, Nick Jackson, Donovan Bowie, Darrell Young, Solomon Team	-	•	FG-FGA 1-2 4-14 4-13 6-8 4-9 1-2 3-8 0-1 0-1	FG-FGA 0-0 0-2 2-7 5-6 0-3 0-1 3-7 0-0 0-0	2-2 0-0 0-0 2-2 3-5 7-8 2-2 0-0 0-0	Off 0 4 1 1 3 1 0 1 0	Def 1 3 6 4 3 0 0 0 0 1	Tot 1 7 4 7 5 6 1 0 1	2 2 5 1 4 3 0 0	4 8 10 19 11 9 11 0 0	0 2 2 1 10 1 1 0 0	1 5 0 5 1 1 0 1	1 0 0 1 0 0 0 0 0	0 0 1 3 0 3 0 0	15 35 33 34 33 27 19 1 3
5 1 5 1 0 1 4 0 3	Player Holden, Merrill Morris, Monte Mirou-Long, Naz Thomas, Matt Burton, Deonte Weiler-Babb, Nick Jackson, Donovan Bowie, Darrell Young, Solomon Team Totals	- - - - - - - - - - - - - - - - - - -	•	FG-FGA 1-2 4-14 4-13 6-8 4-9 1-2 3-8 0-1 0-1 23-58	FG-FGA 0-0 0-2 2-7 5-6 0-3 0-1 3-7 0-0 0-0 10-26	2-2 0-0 2-2 3-5 7-8 2-2 0-0 0-0 16-19	Off 0 4 1 1 1 3 1 0 1 0 12	Def 1 3 6 4 3 0 0 0 0 1 21	Tot 1 7 4 7 5 6 1 0 1 1 33	2 2 5 1 4 3 0 0 0	4 8 10 19 11 9 11	0 2 2 1 10 1 1 0 0	1 1 5 0 5 1 1 0	1 0 0 1 0 0 0 0 0	0 0 1 1 3 0 3 0	15 35 33 34 33 27 19 1 3
21 25 21 20 21 24 20 23 30 24 20 33 30 7ffic 21 24 20 21 24 20 21 24 20 21 24 20 20 21 20 21 20 20 21 20 20 21 20 20 20 20 20 20 20 20 20 20 20 20 20	Player Holden, Merrill Morris, Monte Mitrou-Long, Naz Thomas, Matt Burton, Deonte Weiler-Babb, Nick Jackson, Donovan Bowie, Darrell Young, Solomon Team	56.5% : 54.5% : 88.9% : e Olson, Ra a-None. Iowa	• • • 2nd 2nd 2nd 2nd 2nd	FG-FGA 1-2 4-14 4-13 6-8 4-9 1-2 3-8 0-1 0-1 23-58 d half: 10 d half: 4 d half: 8 Natlii	FG-FGA 0-0 0-2 2-7 5-6 0-3 0-1 3-7 0-0 0-0 10-26 -35 28J 15 26J 10 80J	2-2 0-0 0-0 2-2 3-5 7-8 2-2 0-0 0-0 0-0 16-19	Off 0 4 1 1 1 3 1 0 1 0 12	Def 1 3 3 6 4 3 0 0 0 0 1 21 23-58 10-26	Tot 1 7 4 7 5 6 1 7 5 6 1 0 1 1 3 3 3 3 3	2 2 5 1 4 3 0 0	4 8 10 19 11 9 11 0 0	0 2 2 1 10 1 1 0 0	1 5 0 5 1 1 0 1	1 0 0 1 0 0 0 0 0	0 0 1 1 3 0 3 0 0 0 8	15 35 33 34 33 27 19 1 3

West Virginia	44	41	85
Iowa State	40	32	72

nd-01:31, ISU 2nd-00:37. VU by 16 2nd-01:31, ISU by 2 1st-17:41.

Recap

Nathan Adrian was West Virginia's perfect antidote for "Hilton Magic." The senior scored a career-high 23 points and grabbed 11 rebounds to lead the seventh-ranked Mountaineers to an 85-72 victory over Iowa State at Hilton Coliseum.

Adrian made seven of his 10 field goal attempts, including two of three from 3, knocked down seven of eight from the free throw line and his basket right before the first-half buzzer really gave the team a big boost going into the locker room leading by four, 44-40.

In the second half, West Virginia (18-4, 6-3) never trailed as the Mountaineers began taking control of the game at the halfway point. Adrian grabbed Esa Ahmad's miss and was fouled by Nazareth

Mitrou-Long while trying to follow. He made two free throws to put the Mountaineers up six, 56-50, and then his 3-pointer from the corner off a pretty feed from Ahmad got the lead to seven with 10:26 remaining.

Daxter Miles Jr. answered a Morris jumper with a 3 from the corner to expand the lead to nine, 64-55, and a Teyvon Myers steal led to two free throws and an 11-point advantage.

A Sagaba Konate put-back basket and Jevon Carter's driving layup pushed the lead to 15 with 5:42 to go. The widest margin was 16 points with 49 seconds remaining

West Virginia knocked down its free throws, hitting 17 of 20, including 15 of 17 in the second half.

Tarik Phillip came off the bench to give the Mountaineers a big boost with 15, Ahmad contributed 14 and seldom-used freshman guard Beetle Bolden, who has scored just six points in eight prior Big 12 games, came off the bench and scored eight, including a pair of bank shot 3s. He also made a pretty drive to the basket for two.

Preseason Big 12 player of the year Monte Morris had a tough night with Carter mostly guarding him. Morris made just four of 14 from the floor, missing both 3-point attempts, never got to the free throw line and finished with just eight - eight below his season average.

Matt Thomas led Iowa State (13-8, 5-4) with 19, but 13 of those came in the first half. The Cyclones shot just 29 percent from the field in the second half.

The loss was lowa State's second-worst loss of the season. Iowa beat the Cyclones by 14 back on December 8.

A crowd of 14,384 watched the game.

Notebook

- West Virginia won for the second year in a row at Iowa State. The Mountaineers are now 2-3 in Ames.
- West Virginia's 13-point win at Iowa State was Iowa State's first double-figure loss in regulation at home since 2010.

Game #23

Oklahoma State 82, No. 7/12 West Virginia 75 Feb. 4, 2017 • WVU Coliseum

Morgantown, W.Va.

ma State 82 + 15-8//-6

			Total	3-Ptr		Ro	boun	de							
	Plaver			FG-FGA	FT-FTA		Def		PF	тр	А	то	Blk	Stil	Min
23	Hammonds, Levton	f	0-1	0-1	0-0	0	0	0	3	0	1	0	0	0	8
41	Solomon, Mitchell	f	2-5	0-0	1-2	2	4	6	2	5	4	1	0	0	32
01	Evans, Jawun	g	6-7	0-0	6-7	1	3	4	3	18	5	4	0	2	33
13	Forte, Phil	9	2-6	1-4	8-8	0	5	5	0	13	0	4	0	0	34
30	Carroll, Jeffrey	9	7-11	3-4	3-3	0	1	1	2	20	0	1	0	1	31
00	Averette, Brandon		1-2	1-1	2-2	0	2	2	1	5	1	2	0	1	13
12	McGriff, Cameron		2-3	0-0	3-3	2	0	2	4	7	0	2	0	0	14
14	N'Guessan, Lucas		0-0	0-0	0-0	0	0	0	1	0	0	1	0	0	1
21	Waters, Lindy		2-2	2-2	0-0	0	1	1	1	6	0	1	0	0	9
24	Dillard, Davon		3-3	1-1	1-2	1	4	5	3	8	1	3	0	0	25
	Team					2	2	4							
	Totals		25-40	8-13	24-27	8	22	30	20	82	12	19	0	4	200
1	FG % 1st Half: 14-22 6	3.6% 2r	nd half: 11	-18 61.	1% Ga	me: :	25-40	6	2.5%						Deadbal
3	FG % 1st Half: 6-8 7	5.0% 2r	nd half: 2	2-5 40.0	0% Ga	me:	8-13	6	1.5%					R	Rebound
	FT % 1st Half: 6-7 8	5.7% 21	nd half: 18	3-20 90.0	0% Ga	moi	24-27		8.9%						1

			Iotai	3-Ptr		. ке	boun	as							
22	Player		FG-FGA	FG-FGA	FT-FTA	Off	Def	Tot	PF	TP	A	то	Blk	Stl	Mir
11	Adrian, Nathan	f	2-5	2-4	3-4	1	2	3	0	9	3	0	0	2	37
23	Ahmad, Esa	f	0-3	0-2	0-0	0	0	0	1	0	1	2	1	0	14
45	Macon, Elijah	f	2-2	0-0	2-2	1	4	5	4	6	0	0	0	0	20
02	Carter, Jevon	g	4-10	1-5	0-0	3	0	3	4	9	2	2	0	1	28
04	Miles Jr., Daxter	g	2-6	0-4	0-1	0	0	0	0	4	1	2	0	1	17
00	Myers, Teyvon		2-4	0-2	0-0	0	0	0	1	4	3	0	0	0	11
03	Bolden, James		0-0	0-0	0-0	0	0	0	1	0	1	0	0	0	3
12	Phillip, Tarik		5-8	3-4	2-2	0	1	1	2	15	5	2	0	1	23
15	West, Lamont		6-12	6-12	3-4	0	0	0	4	21	1	1	1	0	27
20	Watkins, Brandon		2-3	0-0	1-2	0	1	1	3	5	0	0	0	0	16
50	Konate, Sagaba		1-1	0-0	0-0	0	0	0	3	2	0	0	0	0	4
	Team					2	1	3	1						
	Totals		26-54	12-33	11-15	7	9	16	24	75	17	9	2	5	200
	FG % 1st Half: 16-26	61.5% 2	nd half: 10)-28 35.	7% Ga	me: :	26-54	4	8.1%						Deadba
3	FG % 1st Half: 6-13			-20 30.			12-33		6.4%					R	teboun
	FT % 1st Half: 6-7	85.7% 2	nd half: 8	5-8 62.	5% Ga	me:	11-15	7	3.3%						3
	cials: Paul Janssen, Kipp hnical fouls: Oklahoma S														

ore by p

Recap

Oklahoma State shot a torrid 62.5 percent from the floor to knock off seventh-ranked West Virginia 82-75 at the WVU Coliseum.

After leading by four at halftime, 44-40, the tide began to turn for the Mountaineers midway through the second half when they settled for 3s against Oklahoma State's pack-line defense and the Cowboys were making them pay on the other end.

Then, Davon Dillard's soaring dunk gave the Cowboys a 61-57 lead with 8:44 remaining.

A key sequence came with 5:30 left and the game tied at 64.

Jevon Carter stole the basketball underneath Oklahoma State's basket and fed it to freshman forward Lamont West, who took off from the foul line toward the basket.

West was called for an offensive foul and Bob Huggins, reacting to the play, slipped and fell in front of the bench. A technical foul was issued on the West Virginia coach, sending Phil Forte to the line where he made both free throws.

The four point swing in momentum was accentuated four minutes later when Lindy Waters got a 3 to go down from the wing to make it, 74-69. Oklahoma State.

Two Juwan Evans free throws pushed the Cowboy margin to seven with 2.31 left

Two quick scoring bursts, a Tarik Phillip 3 and then a Brandon Watkins dunk, made it a two-point game when Carter was called for a foul on Evans near the sideline. Evans made it a two-possession game when he hit two more free throws with 1:14 showing on the clock.

Despite its torrid shooting, Oklahoma State (15-8, 4-6) won this game from the free throw line, hitting 24 of 27, and on the defensive end of the floor by forcing the Mountaineers to shoot mostly 3s - 20 out of the 28 second-half shots they took came from behind the arc.

WVU made 12 of them for the game (out of 33) - a dramatic departure from the first game back on December 30 when it scored a 17-point victory over the Cowboys in Stillwater.

Jeffrey Carroll led Oklahoma State with 20 points, including 13 of the team's first 15 points to start the game.

Evans finished with 18 and Forte contributed 13.

Lamont West scored a career high 21, 15 of those coming in the first half on five 3s, while Phillip added 15.

West Virginia did not have a starter reach double figures.

A sell-out crowd of 14,225 watched the home team get beat on the glass, 30-16.

Notebook

West Virginia's 16 rebounds marked the second lowest rebounding . total in a game in school history.





Opponents

2016-17 Mountaineer Basketball West Virginia Combined Team Statistics (as of Feb 06, 2017) All games



RECORD: OVERALL HOME AWAY NEUTRAL ALL GAMES 18-5 12-2 4-2 2-1 CONFERENCE 6-4 3-2 3-2 0-0 NON-CONFERENCE 12-1 9-0 1-0 2-1

					Total		3-Poir	nt	F-Thro	w		Rebou	inds									
##	Player	gp-gs	min	avg	fg-fga	fg%	3fg-fga	3fg%	ft-fta	ft%	off	def	tot	avg	pf	dq	а	to	blk	stl	pts	avg
02	Carter, Jevon	23-23	686	29.8	93-210	.443	35-108	.324	48-64	.750	21	78	99	4.3	54	0	104	41	5	66	269	11.7
23	Ahmad, Esa	23-23	552	24.0	96-192	.500	10-29	.345	67-104	.644	47	52	99	4.3	45	0	39	39	15	28	269	11.7
11	Adrian, Nathan	23-23	668	29.0	82-183	.448	24-73	.329	62-83	.747	72	75	147	6.4	48	0	70	34	7	30	250	10.9
04	Miles Jr., Daxter	20-17	418	20.9	73-155	.471	28-79	.354	23-39	.590	21	19	40	2.0	38	0	40	16	2	30	197	9.9
12	Phillip, Tarik	23-6	514	22.3	76-158	.481	25-60	.417	44-68	.647	14	51	65	2.8	42	0	63	29	7	36	221	9.6
00	Myers, Teyvon	23-0	336	14.6	58-131	.443	11-25	.440	38-51	.745	10	17	27	1.2	26	0	35	28	1	16	165	7.2
20	Watkins, Brandon	22-8	319	14.5	59-94	.628	0-0	.000	19-38	.500	29	50	79	3.6	40	1	8	14	15	11	137	6.2
15	West, Lamont	23-0	259	11.3	43-103	.417	25-66	.379	32-40	.800	17	24	41	1.8	36	0	13	8	7	9	143	6.2
50	Konate, Sagaba	23-1	254	11.0	45-79	.570	0-0	.000	19-32	.594	28	37	65	2.8	45	0	7	21	32	8	109	4.7
45	Macon, Elijah	21-14	258	12.3	35-64	.547	0-0	.000	27-44	.614	24	38	62	3.0	40	1	10	17	8	5	97	4.6
03	Bolden, James	15-0	107	7.1	20-40	.500	14-30	.467	3-6	.500	5	10	15	1.0	14	0	5	6	1	5	57	3.8
25	Bender, Maciej	15-0	97	6.5	12-29	.414	1-5	.200	9-16	.563	9	11	20	1.3	10	0	4	4	5	2	34	2.3
13	Long, James	11-0	68	6.2	7-18	.389	6-14	.429	2-3	.667	1	2	3	0.3	7	0	3	2	0	8	22	2.0
14	Harler, Chase	12-0	85	7.1	8-25	.320	4-10	.400	3-7	.429	1	5	6	0.5	9	0	7	3	0	6	23	1.9
21	Routt, Logan	10-0	29	2.9	3-4	.750	0-0	.000	4-6	.667	7	4	11	1.1	6	0	1	2	3	0	10	1.0
	Team										39	30	69		3			5				
	Total	23	4650		710-1485	.478	183-499	.367	400-601	.666	345	503	848	36.9	463	2	409	269	108	260 2	2003	87.1
	Opponents	23	4650		523-1218	.429	155-445	.348	328-490	.669	274	522	796	34.6	508	17	287	512	74	117	1529	66.5

TEAM STATISTICS	WVU	OPP	_	Date	Opponent		Score	Att.
SCORING	2003	1529		11/11/16	MOUNT ST. MARY'S	W	87-59	10510
Points per game	87.1	66.5		11/14/16	MISSISSIPPI VALLEY STATE	W	107-66	7807
Scoring margin	+20.6	-	+	11/20/16	NEW HAMPSHIRE	W	100-41	8842
FIELD GOALS-ATT	710-1485	523-1218	^	11/24/16	vs Illinois	W	89-57	2451
Field goal pct	.478	.429	^	11/25/16	vs Temple	L	77-81	3713
3 POINT FG-ATT	183-499	155-445	+	11/28/16	MANHATTAN	W	108-61	8190
3-point FG pct	.367	.348		12/03/16	at Virginia	W	66-57	14623
3-pt FG made per game	8.0	6.7	#	12/07/16	vs Western Carolina	W	90-37	8384
FREE THROWS-ATT	400-601	328-490		12/10/16	VMI	W	90-55	9023
Free throw pct	.666	.669		12/17/16	UMKC	W	112-67	8800
F-Throws made per game	17.4	14.3		12/20/16	RADFORD	W	84-57	8311
REBOUNDS	848	796		12/23/16	NORTHERN KENTUCKY	W	92-61	10197
Rebounds per game	36.9	34.6	*	12/30/16	at Oklahoma State	W	92-75	13611
Rebounding margin	+2.3	-	*	01/03/17	at Texas Tech	Lot	76-77	10013
ASSISTS	409	287	*	01/07/17	TCU	W	82-70	12568
Assists per game	17.8	12.5	*	01/10/17	BAYLOR	W	89-68	14632
TURNOVERS	269	512	*	01/14/17	at Texas	W	74-72	10751
Turnovers per game	11.7	22.3	*	01/18/17	OKLAHOMA	Lot	87-89	11895
Turnover margin	+10.6	-	*	01/21/17	at Kansas State	L	75-79	12528
Assist/turnover ratio	1.5	0.6	*	01/24/17	KANSAS	W	85-69	13694
STEALS	260	117	\$	01/28/17	TEXAS A&M	W	81-77	12836
Steals per game	11.3	5.1	*	01/31/17	at Iowa State	W	85-72	14384
BLOCKS	108	74	*	02/04/17	OKLAHOMA STATE	L	75-82	14225
Blocks per game	4.7	3.2						
ATTENDANCE	151530	90458	+	NIT Season	Tip-Off, Morgantown, W.Va.			
Home games-Avg/Game	14-10824	6-12652	^	NIT Season	Tip-Off, Brooklyn, N.Y.			
Neutral site-Avg/Game	-	3-4849	#	Charleston, V	N.Va.			
			\$	SEC/Big 12 (Challenge			
Score by Periods 1st		otals		= Conference				
West Virginia 977	1007 19 2	2003						

1529

22

683 824



2016-17 Mountaineer Basketball West Virginia Combined Team Statistics (as of Feb 04, 2017) Conference games



RECORD:	OVERALL	HOME	AWAY	NEUTRAL
ALL GAMES	6-4	3-2	3-2	0-0
CONFERENCE	6-4	3-2	3-2	0-0
NON-CONFERENCE	0-0	0-0	0-0	0-0

					Total		3-Poii	nt	F-Thro	w		Rebou	nds									
##	Player	gp-gs	min	avg	fg-fga	fg%	3fg-fga	3fg%	ft-fta	ft%	off	def	tot	avg	pf	dq	а	to	blk	stl	pts	avg
02	Carter, Jevon	10-10	330	33.0	47-111	.423	16-56	.286	22-30	.733	13	36	49	4.9	32	0	49	20	0	25	132	13.2
11	Adrian, Nathan	10-10	328	32.8	36-71	.507	15-33	.455	32-42	.762	29	37	66	6.6	26	0	23	20	6	12	119	11.9
12	Phillip, Tarik	10-0	247	24.7	33-74	.446	13-29	.448	29-40	.725	7	21	28	2.8	24	0	28	15	7	11	108	10.8
04	Miles Jr., Daxter	10-10	244	24.4	39-91	.429	11-42	.262	13-21	.619	14	12	26	2.6	19	0	21	7	1	11	102	10.2
23	Ahmad, Esa	10-10	245	24.5	38-75	.507	2-8	.250	22-32	.688	17	20	37	3.7	23	0	13	20	8	12	100	10.0
15	West, Lamont	10-0	119	11.9	17-41	.415	15-34	.441	10-11	.909	4	9	13	1.3	16	0	3	4	2	2	59	5.9
50	Konate, Sagaba	10-0	125	12.5	22-35	.629	0-0	.000	8-11	.727	13	17	30	3.0	24	0	3	10	11	2	52	5.2
00	Myers, Teyvon	10-0	129	12.9	17-47	.362	3-11	.273	14-21	.667	3	5	8	0.8	8	0	20	14	0	4	51	5.1
20	Watkins, Brandon	10-7	148	14.8	22-37	.595	0-0	.000	4-9	.444	10	17	27	2.7	24	1	4	7	3	1	48	4.8
45	Macon, Elijah	9-3	104	11.6	12-19	.632	0-0	.000	10-13	.769	8	15	23	2.6	22	1	3	9	5	1	34	3.8
03	Bolden, James	4-0	11	2.8	4-5	.800	3-4	.750	0-0	.000	0	1	1	0.3	3	0	1	1	0	0	11	2.8
25	Bender, Maciej	4-0	14	3.5	2-6	.333	0-1	.000	0-0	.000	0	0	0	0.0	1	0	0	1	1	1	4	1.0
13	Long, James	1-0	1	1.0	0-0	.000	0-0	.000	0-0	.000	0	0	0	0.0	0	0	0	0	0	0	0	0.0
14	Harler, Chase	2-0	4	2.0	0-0	.000	0-0	.000	0-0	.000	0	0	0	0.0	0	0	0	0	0	0	0	0.0
21	Routt, Logan	1-0	1	1.0	0-0	.000	0-0	.000	0-0	.000	0	0	0	0.0	0	0	0	0	0	0	0	0.0
	Team										15	13	28		1			2				
	Total	10	2050		289-612	.472	78-218	.358	164-230	.713	133	203	336	33.6	223	2	168	130	44	82	820	82.0
	Opponents	10	2050		257-542	.474	72-183	.393	167-243	.687	115	215	330	33.0	208	6	139	174	25	53	753	75.3

TEAM STATISTICS	WVU	OPP	Date	Opponent		Score	Att.
SCORING	820	753	12/30/16	at Oklahoma State	W	92-75	13611
Points per game	82.0	75.3	01/03/17	at Texas Tech	Lot	76-77	10013
Scoring margin	+6.7	-	01/07/17	TCU	W	82-70	12568
FIELD GOALS-ATT	289-612	257-542	01/10/17	BAYLOR	W	89-68	14632
Field goal pct	.472	.474	01/14/17	at Texas	W	74-72	10751
3 POINT FG-ATT	78-218	72-183	01/18/17	OKLAHOMA	Lot	87-89	11895
3-point FG pct	.358	.393	01/21/17	at Kansas State	L	75-79	12528
3-pt FG made per game	7.8	7.2	01/24/17	KANSAS	W	85-69	13694
FREE THROWS-ATT	164-230	167-243	01/31/17	at Iowa State	W	85-72	14384
Free throw pct	.713	.687	02/04/17	OKLAHOMA STATE	L	75-82	14225
F-Throws made per game	16.4	16.7					
REBOUNDS	336	330	+ NIT Season	Tip-Off, Morgantown, W.Va.			
Rebounds per game	33.6	33.0		Tip-Off, Brooklyn, N.Y.			
Rebounding margin	+0.6	-	# Charleston, \				
ASSISTS	168	139	\$ SEC/Big 12	Challenge			
Assists per game	16.8	13.9	* = Conference				
TURNOVERS	130	174		5			
Turnovers per game	13.0	17.4					
Turnover margin	+4.4	-					
Assist/turnover ratio	1.3	0.8					
STEALS	82	53					
Steals per game	8.2	5.3					
BLOCKS	44	25					
Blocks per game	4.4	2.5					
ATTENDANCE	67014	61287					
Home games-Avg/Game	5-13403	5-12257					
Neutral site-Avg/Game	-	0-0					
Score by Periods 1st	2nd OT To	tals					
West Virginia 393		820					
Opponents 344		753					
044	501 22	100					



2016-17 Mountaineer Basketball West Virginia Season Schedule/Results & Leaders (as of Feb 06, 2017) All games



RECORD:	OVERALL	HOME	AWAY	NEUTRAL
ALL GAMES	18-5	12-2	4-2	2-1
CONFERENCE	6-4	3-2	3-2	0-0
NON-CONFERENCE	12-1	9-0	1-0	2-1

Date	Opponent		Score		Att.	High Points	High Rebounds
11/11/16	MOUNT ST. MARY'S	W	87-59		10510	(13)Adrian, Nathan	(8)Watkins, Brandon
							(8)West, Lamont
11/14/16	MISSISSIPPI VALLEY STATE	W	107-66		7807	(15)Adrian, Nathan	(14)Adrian, Nathan
11/20/16	+NEW HAMPSHIRE	W	100-41		8842	(14)Ahmad, Esa	(8)Ahmad, Esa
11/24/16	^vs Illinois	W	89-57		2451	(13)Adrian, Nathan	(8)Adrian, Nathan
11/25/16	^vs Temple		77-81	L	3713	(19)Ahmad, Esa	(7)Adrian, Nathan
11/28/16	+MANHATTAN	W	108-61		8190	(19)Ahmad, Esa	(7)Adrian, Nathan
12/03/16	at Virginia	W	66-57		14623	(11)Carter, Jevon	(7)Ahmad, Esa
12/07/16	#vs Western Carolina	W	90-37		8384	(14)Ahmad, Esa	(8)Ahmad, Esa
12/10/16	VMI	W	90-55		9023	(20)Miles Jr., Daxter	(10)Watkins, Brandon
12/17/16	UMKC	W	112-67		8800	(13)Adrian, Nathan	(7)Macon, Elijah
12/20/16	RADFORD	W	84-57		8311	(17)Ahmad, Esa	(6)Adrian, Nathan
12/23/16	NORTHERN KENTUCKY	W	92-61		10197	(16)Phillip, Tarik	(8)Adrian, Nathan
12/30/16	*at Oklahoma State	W	92-75		13611	(22)Miles Jr., Daxter	(8)Adrian, Nathan
01/03/17	*at Texas Tech		76-77	Lot	10013	(13)Ahmad, Esa	(6)Ahmad, Esa
							(6)Adrian, Nathan
01/07/17	*TCU	W	82-70		12568	(22)Miles Jr., Daxter	(9)Adrian, Nathan
01/10/17	*BAYLOR	W	89-68		14632	(22)Adrian, Nathan	(6)Adrian, Nathan
01/14/17	*at Texas	W	74-72		10751	(17)Carter, Jevon	(6)Adrian, Nathan
01/18/17	*OKLAHOMA		87-89	Lot	11895	(23)Carter, Jevon	(11)Carter, Jevon
01/21/17	*at Kansas State		75-79	L	12528	(20)Phillip, Tarik	(10)Carter, Jevon
01/24/17	*KANSAS	W	85-69		13694	(27)Ahmad, Esa	(8)Carter, Jevon
01/28/17	\$TEXAS A&M	W	81-77		12836	(19)Carter, Jevon	(9)Carter, Jevon
01/31/17	*at Iowa State	W	85-72		14384	(23)Adrian, Nathan	(11)Adrian, Nathan
02/04/17	*OKLAHOMA STATE		75-82	L	14225	(21)West, Lamont	(5)Macon, Elijah

+ NIT Season Tip-Off, Morgantown, W.Va.
^ NIT Season Tip-Off, Brooklyn, N.Y.
Charleston, W.Va.
\$ SEC/Big 12 Challenge
* = Conference game

Attendance Summary	Games	Attend	Avg/Game
Home	14	151530	10824
Away	6	75910	12652
Neutral	3	14548	4849
Total	23	241988	10521



2016-17 Mountaineer Basketball West Virginia Team Game-by-Game (as of Feb 06, 2017) All games



TEAM STATISTICS

				Total		3-Point	ers	Free thr	ows		Rebou	nds								
Opponent	Date	Score		fg-fga	pct	3fg-fga	pct	ft-fta	pct	off	def	tot	avg	pf	а	t/o	blk	stl	pts	avg
MOUNT ST. MARY'S	11/11/16	87-59	W	32-67	.478	6-18	.333	17-29	.586	19	26	45	45.0	21	12	13	7	6	87	87.0
MISSISSIPPI VALLEY STA	11/14/16	107-66	W	41-83	.494	9-25	.360	16-22	.727	18	31	49	47.0	23	29	10	6	16	107	97.0
NEW HAMPSHIRE	11/20/16	100-41	W	37-68	.544	15-32	.469	11-20	.550	10	26	36	43.3	16	24	11	4	19	100	98.0
vs Illinois	11/24/16	89-57	W	33-72	.458	6-19	.316	17-30	.567	19	25	44	43.5	19	15	6	3	15	89	95.8
vs Temple	11/25/16	77-81	L	29-67	.433	8-20	.400	11-18	.611	20	18	38	42.4	23	14	16	1	8	77	92.0
MANHATTAN	11/28/16	108-61	W	35-74	.473	8-18	.444	30-43	.698	19	21	40	42.0	17	24	11	5	18	108	94.7
at Virginia	12/03/16	66-57	W	23-51	.451	4-15	.267	16-19	.842	8	20	28	40.0	16	13	8	1	10	66	90.6
vs Western Carolina	12/07/16	90-37	W	30-61	.492	8-26	.308	22-31	.710	13	23	36	39.5	13	24	13	8	21	90	90.5
VMI	12/10/16	90-55	W	27-61	.443	10-19	.526	26-42	.619	23	26	49	40.6	20	19	12	6	10	90	90.4
UMKC	12/17/16	112-67	W	41-77	.532	11-32	.344	19-27	.704	18	22	40	40.5	17	21	7	5	16	112	92.6
RADFORD	12/20/16	84-57	W	32-65	.492	5-14	.357	15-31	.484	17	20	37	40.2	18	14	10	6	11	84	91.8
NORTHERN KENTUCKY	12/23/16	92-61	W	32-62	.516	4-17	.235	24-36	.667	11	23	34	39.7	24	13	8	8	17	92	91.8
at Oklahoma State	12/30/16	92-75	W	33-60	.550	6-16	.375	20-26	.769	13	20	33	39.2	29	24	12	6	8	92	91.8
at Texas Tech	01/03/17	76-77	Lot	28-59	.475	7-21	.333	13-24	.542	12	20	32	38.6	26	15	14	3	9	76	90.7
TCU	01/07/17	82-70	W	33-72	.458	7-23	.304	9-14	.643	20	18	38	38.6	18	23	9	5	8	82	90.1
BAYLOR	01/10/17	89-68	W	33-69	.478	9-20	.450	14-23	.609	14	18	32	38.2	20	20	12	6	15	89	90.1
at Texas	01/14/17	74-72	W	24-52	.462	4-18	.222	22-32	.688	10	19	29	37.6	21	6	15	3	8	74	89.1
OKLAHOMA	01/18/17	87-89	Lot	31-71	.437	7-25	.280	18-29	.621	18	26	44	38.0	21	17	13	9	6	87	89.0
at Kansas State	01/21/17	75-79	L	23-55	.418	8-21	.381	21-24	.875	14	23	37	37.9	30	11	23	2	7	75	88.3
KANSAS	01/24/17	85-69	W	29-60	.483	8-20	.400	19-23	.826	13	26	39	38.0	18	22	8	4	9	85	88.1
TEXAS A&M	01/28/17	81-77	W	29-65	.446	11-26	.423	12-23	.522	17	19	36	37.9	13	19	14	4	11	81	87.8
at Iowa State	01/31/17	85-72	W	29-60	.483	10-21	.476	17-20	.850	12	24	36	37.8	16	13	15	4	7	85	87.6
OKLAHOMA STATE	02/04/17	75-82	L	26-54	.481	12-33	.364	11-15	.733	7	9	16	36.9	24	17	9	2	5	75	87.1
West Virginia		2003		710-1485	.478	183-499	.367	400-601	.666	345	503	848	36.9	463	409	269	108	260	2003	87.1
Opponents		1529		523-1218	.429	155-445	.348	328-490	.669	274	522	796	34.6	508	287	512	74	117	1529	66.5

Games played: 23 Points/game: 87.1 FG Pct: 47.8 3FG Pct: 36.7 FT Pct: 66.6 Rebounds/game: 36.9 Assists/game: 17.8 Turnovers/game: 11.7 Assist/turnover ratio: 1.5 Steals/game: 11.3 Blocks/game: 4.7



2016-17 Mountaineer Basketball West Virginia Opponent Game-by-Game (as of Feb 06, 2017) All games



OPPONENT STATISTICS

				Total		3-Pointe	ers	Free thre	ows		Rebou	nds								
Opponent	Date	Score		fg-fga	pct	3fg-fga	pct	ft-fta	pct	off	def	tot	avg	pf	а	t/o	blk	stl	pts	avg
MOUNT ST. MARY'S	11/11/16	87-59	W	19-54	.352	7-24	.292	14-20	.700	11	21	32	32.0	25	10	21	5	6	59	59.0
MISSISSIPPI VALLEY STA	11/14/16	107-66	W	22-54	.407	5-13	.385	17-27	.630	9	27	36	34.0	18	13	26	4	5	66	62.5
NEW HAMPSHIRE	11/20/16	100-41	W	14-46	.304	4-21	.190	9-12	.750	8	28	36	34.7	18	8	34	2	4	41	55.3
vs Illinois	11/24/16	89-57	W	22-56	.393	4-17	.235	9-17	.529	16	24	40	36.0	24	10	24	1	2	57	55.8
vs Temple	11/25/16	77-81	L	25-52	.481	10-19	.526	21-24	.875	10	23	33	35.4	16	16	19	10	7	81	60.8
MANHATTAN	11/28/16	108-61	W	22-57	.386	6-22	.273	11-19	.579	18	23	41	36.3	30	10	40	6	5	61	60.8
at Virginia	12/03/16	66-57	W	22-48	.458	6-19	.316	7-13	.538	7	21	28	35.1	17	13	14	3	4	57	60.3
vs Western Carolina	12/07/16	90-37	W	13-50	.260	4-18	.222	7-10	.700	14	22	36	35.2	25	10	34	2	5	37	57.4
VMI	12/10/16	90-55	W	19-54	.352	8-25	.320	9-16	.563	13	16	29	34.6	32	14	22	6	6	55	57.1
UMKC	12/17/16	112-67	W	25-54	.463	9-28	.321	8-14	.571	10	25	35	34.6	24	15	27	1	5	67	58.1
RADFORD	12/20/16	84-57	W	17-46	.370	8-19	.421	15-25	.600	15	25	40	35.1	23	10	29	1	6	57	58.0
NORTHERN KENTUCKY	12/23/16	92-61	W	19-48	.396	2-16	.125	21-32	.656	13	26	39	35.4	28	4	25	1	3	61	58.2
at Oklahoma State	12/30/16	92-75	W	24-53	.453	7-19	.368	20-33	.606	14	18	32	35.2	20	15	19	3	3	75	59.5
at Texas Tech	01/03/17	76-77	Lot	25-49	.510	7-13	.538	20-30	.667	8	21	29	34.7	25	16	13	4	1	77	60.8
TCU	01/07/17	82-70	W	24-52	.462	5-14	.357	17-21	.810	11	22	33	34.6	15	14	18	0	5	70	61.4
BAYLOR	01/10/17	89-68	W	25-56	.446	4-14	.286	14-23	.609	17	24	41	35.0	21	12	29	4	6	68	61.8
at Texas	01/14/17	74-72	W	23-48	.479	8-22	.364	18-23	.783	6	22	28	34.6	23	12	19	4	4	72	62.4
OKLAHOMA	01/18/17	87-89	Lot	35-71	.493	4-16	.250	15-21	.714	14	27	41	34.9	23	11	12	5	7	89	63.9
at Kansas State	01/21/17	75-79	L	28-56	.500	6-17	.353	17-31	.548	12	19	31	34.7	19	14	16	1	12	79	64.7
KANSAS	01/24/17	85-69	W	25-59	.424	13-29	.448	6-15	.400	13	19	32	34.6	22	16	13	2	3	69	64.9
TEXAS A&M	01/28/17	81-77	W	27-57	.474	10-21	.476	13-18	.722	15	26	41	34.9	20	15	23	7	6	77	65.5
at Iowa State	01/31/17	85-72	W	23-58	.397	10-26	.385	16-19	.842	12	21	33	34.8	20	17	16	2	8	72	65.8
OKLAHOMA STATE	02/04/17	75-82	L	25-40	.625	8-13	.615	24-27	.889	8	22	30	34.6	20	12	19	0	4	82	66.5
Opponents		1529		523-1218	.429	155-445	.348	328-490	.669	274	522	796	34.6	508	287	512	74	117	1529	66.5
West Virginia		2003		710-1485	.478	183-499	.367	400-601	.666	345	503	848	36.9	463	409	269	108	260	2003	87.1

Games played: 23 Points/game: 66.5 FG Pct: 42.9 3FG Pct: 34.8 FT Pct: 66.9 Rebounds/game: 34.6 Assists/game: 12.5 Turnovers/game: 22.3 Assist/turnover ratio: 0.6 Steals/game: 5.1 Blocks/game: 3.2



2016-17 Mountaineer Basketball West Virginia Points-Rebounds-Assists (as of Feb 06, 2017) All games



				00	02	03	04	11	12	13
Opponent	Date	Score		MYERS, TEYV	CARTER, JEV	BOLDEN, JAM	MILES JR.,	Adrian,nat	PHILLIP,TA	LONG, JAMES
MOUNT ST. MARY'S	11/11/16	87-59	W	8-1-1	10-2-2	6-2-0	DNP	13-3-3	9-3-2	0-0-0
MISSISSIPPI VALLEY STAT			W	12-4-1	10-1-8	5-3-1	DNP	15-14-6	9-5-3	0-0-0
NEW HAMPSHIRE	11/20/16	100-41	W	11-3-2	12-3-3	6-0-2	DNP	12-7-4	10-5-4	6-0-2
vs Illinois	11/24/16	89-57	W	8-2-1	10-6-5	3-1-0	8-0-2	13-8-3	7-2-0	0-0-0
vs Temple	11/25/16	77-81	L	15-1-0	6-4-2	DNP	3-2-3	13-7-4	13-3-1	DNP
MANHATTAN	11/28/16		W	6-3-2	6-4-4	5-4-0	11-3-2	15-7-5	3-2-2	10-0-1
at Virginia	12/03/16	66-57	W	6-0-2	11-2-5	DNP	7-1-0	10-5-4	7-2-2	DNP
vs Western Carolina	12/07/16	90-37	W	10-1-1	13-1-2	5-0-1	7-2-3	2-1-4	8-3-5	0-0-0
VMI	12/10/16	90-55	W	9-0-1	4-4-7	9-2-0	20-2-3	2-6-3	5-3-3	0-1-0
UMKC	12/17/16	112-67	W	10-2-1	10-3-6	2-0-0	12-1-3	13-3-2	5-3-5	6-0-0
RADFORD	12/20/16	84-57	W	2-1-0	15-4-5	0-2-0	8-2-0	9-6-2	13-4-5	0-1-0
NORTHERN KENTUCKY	12/23/16	92-61	W	13-1-2	11-7-4	2-0-0	9-1-0	9-8-3	16-1-2	0-1-0
at Oklahoma State	12/30/16	92-75	W	3-0-4	15-3-6	DNP	22-2-3	9-8-3	4-3-8	DNP
at Texas Tech	01/03/17	76-77	L	5-0-3	11-4-6	DNP	4-3-1	10-6-3	9-1-0	DNP
TCU	01/07/17	82-70	W	0-2-1	13-2-5	DNP	22-7-2	4-9-5	3-0-6	DNP
BAYLOR	01/10/17	89-68	W	6-0-2	17-3-7	3-0-0	5-1-3	22-6-2	11-2-2	0-0-0
at Texas	01/14/17	74-72	W	16-1-0	17-4-3	DNP	7-1-1	8-6-0	12-4-1	DNP
OKLAHOMA	01/18/17	87-89	L	5-1-2	23-11-6	DNP	8-2-2	14-7-2	9-7-0	DNP
at Kansas State	01/21/17	75-79	L	4-1-1	14-10-1	0-0-0	11-6-2	9-5-3	20-3-1	DNP
KANSAS	01/24/17	85-69	W	0-1-1	9-8-9	DNP	10-2-3	11-5-2	10-4-4	DNP
TEXAS A&M	01/28/17	81-77	W	4-0-1	19-9-2	3-0-0	10-0-3	5-6-4	8-1-1	DNP
at Iowa State	01/31/17	85-72	W	8-2-3	4-1-4	8-1-0	9-2-3	23-11-0	15-3-1	DNP
OKLAHOMA STATE	02/04/17	75-82	L	4-0-3	9-3-2	0-0-1	4-0-1	9-3-3	15-1-5	DNP
				14	15	20	21	23	25	45
Opponent	Date	Score		HARLER,CHA	WEST,LAMON	WATKINS, BR	ROUTT,LOGA	AHMAD, ESA	BENDER,MAC	MACON, ELIJ
MOUNT ST. MARY'S	11/11/16	87-59	W	1-2-0	7-8-0	9-8-1	DNP	8-3-2	0-1-0	5-3-1
MISSISSIPPI VALLEY STAT	11/14/16	107-66	W	3-0-1	12-1-2	8-7-0	0-0-0	10-5-3	9-1-1	6-1-1
NEW HAMPSHIRE	11/20/16	100-41	W	9-1-2	13-2-3	DNP	2-2-0	14-8-2	3-1-0	DNP
vs Illinois	11/24/16	89-57	W	0-1-0	7-2-1	6-2-1	0-0-0	9-5-2	4-4-0	9-6-0
vs Temple	11/25/16	77-81	L	DNP	0-1-0	4-3-0	DNP	19-6-3	DNP	4-3-1
MANHATTAN	11/28/16	108-61	W	3-1-2	6-1-0	7-3-1	3-3-0	19-0-2	4-1-2	3-0-1
at Virginia	12/03/16	66-57	W	DNP	8-2-0	6-3-0	DNP	9-7-0	DNP	2-1-0
vs Western Carolina	12/07/16	90-37	W	1-1-0	7-3-2	4-3-1	0-2-1	14-8-3	5-1-1	9-3-0

Opponent	Dale	SCOLE		HARLER, CHA	WEST, LAWON	WAININS, DR	RUUTT,LUGA	ARIVIAD, ESA	DENDER, WAC	MACON, ELIJ
MOUNT ST. MARY'S	11/11/16	87-59	W	1-2-0	7-8-0	9-8-1	DNP	8-3-2	0-1-0	5-3-1
MISSISSIPPI VALLEY STAT	11/14/16	107-66	W	3-0-1	12-1-2	8-7-0	0-0-0	10-5-3	9-1-1	6-1-1
NEW HAMPSHIRE	11/20/16	100-41	W	9-1-2	13-2-3	DNP	2-2-0	14-8-2	3-1-0	DNP
vs Illinois	11/24/16	89-57	W	0-1-0	7-2-1	6-2-1	0-0-0	9-5-2	4-4-0	9-6-0
vs Temple	11/25/16	77-81	L	DNP	0-1-0	4-3-0	DNP	19-6-3	DNP	4-3-1
MANHATTAN	11/28/16	108-61	W	3-1-2	6-1-0	7-3-1	3-3-0	19-0-2	4-1-2	3-0-1
at Virginia	12/03/16	66-57	W	DNP	8-2-0	6-3-0	DNP	9-7-0	DNP	2-1-0
vs Western Carolina	12/07/16	90-37	W	1-1-0	7-3-2	4-3-1	0-2-1	14-8-3	5-1-1	9-3-0
VMI	12/10/16	90-55	W	0-0-0	7-1-0	11-10-0	0-0-0	12-7-1	1-1-0	8-6-1
UMKC	12/17/16	112-67	W	4-0-2	10-5-0	12-2-0	4-3-0	12-3-0	0-4-0	8-7-0
RADFORD	12/20/16	84-57	W	2-0-0	2-1-1	7-5-0	1-1-0	17-4-1	3-4-0	2-1-0
NORTHERN KENTUCKY	12/23/16	92-61	W	0-0-0	2-0-1	8-5-0	0-0-0	12-2-1	1-1-0	3-4-0
at Oklahoma State	12/30/16	92-75	W	DNP	9-2-0	9-5-0	DNP	9-4-0	DNP	DNP
at Texas Tech	01/03/17	76-77	L	DNP	10-3-0	8-3-0	DNP	13-6-1	DNP	0-1-1
TCU	01/07/17	82-70	W	DNP	3-1-0	8-1-1	DNP	16-5-2	DNP	0-0-0
BAYLOR	01/10/17	89-68	W	0-0-0	0-0-1	11-4-0	0-0-0	8-3-1	0-0-0	6-4-1
at Texas	01/14/17	74-72	W	DNP	3-2-0	2-4-1	DNP	4-5-0	2-0-0	0-0-0
OKLAHOMA	01/18/17	87-89	L	DNP	2-2-0	5-6-2	DNP	6-2-3	2-0-0	13-4-0
at Kansas State	01/21/17	75-79	L	DNP	8-1-1	0-0-0	DNP	3-2-2	DNP	2-3-0
KANSAS	01/24/17	85-69	W	DNP	3-1-0	0-3-0	DNP	27-5-2	0-0-0	7-5-1
TEXAS A&M	01/28/17	81-77	W	DNP	3-1-0	7-1-0	DNP	14-4-6	0-1-0	4-4-2
at Iowa State	01/31/17	85-72	W	0-0-0	0-1-0	0-0-0	DNP	14-5-1	DNP	0-1-0
OKLAHOMA STATE	02/04/17	75-82	L	DNP	21-0-1	5-1-0	DNP	0-0-1	DNP	6-5-0



2016-17 Mountaineer Basketball West Virginia Points-Rebounds-Assists (as of Feb 06, 2017) All games



				50
Opponent	Date	Score		KONATE,SAG
MOUNT ST. MARY'S	11/11/16	87-59	W	11-6-0
MISSISSIPPI VALLEY STAT	11/14/16	107-66	W	8-5-2
NEW HAMPSHIRE	11/20/16	100-41	W	2-2-0
vs Illinois	11/24/16	89-57	W	5-4-0
vs Temple	11/25/16	77-81	L	0-0-0
MANHATTAN	11/28/16	108-61	W	7-4-0
at Virginia	12/03/16	66-57	W	0-1-0
vs Western Carolina	12/07/16	90-37	W	5-4-0
VMI	12/10/16	90-55	W	2-2-0
UMKC	12/17/16	112-67	W	4-1-2
RADFORD	12/20/16	84-57	W	3-0-0
NORTHERN KENTUCKY	12/23/16	92-61	W	6-2-0
at Oklahoma State	12/30/16	92-75	W	12-3-0
at Texas Tech	01/03/17	76-77	L	6-4-0
TCU	01/07/17	82-70	W	13-8-1
BAYLOR	01/10/17	89-68	W	0-2-1
at Texas	01/14/17	74-72	W	3-1-0
OKLAHOMA	01/18/17	87-89	L	0-0-0
at Kansas State	01/21/17	75-79	L	4-4-0
KANSAS	01/24/17	85-69	W	8-4-0
TEXAS A&M	01/28/17	81-77	W	4-4-0
at Iowa State	01/31/17	85-72	W	4-4-1
OKLAHOMA STATE	02/04/17	75-82	L	2-0-0