

BASKETBALL

WVU ATHLETIC COMMUNICATIONS PO Box 877 | Morgantown, WV 26507-0877 304.293.2821

WWWSPORTS.com

2016-17 Schedule/Results

Date N11	Opponent Nount St. Manic	Television ROOT SPORTS	Time/Results W/87-59
	Mount St. Mary's	ROOT SPORTS	W/107-66
N14 N20	Mississippi Valley State New Hampshire &	ROOT SPORTS	W/107-66 W/100-41
N24	vs. Illinois ^	ESPNU	
			W/89-57
N25	vs. Temple ^	ESPN2	L/77-81
N28	Manhattan &	ROOT SPORTS	W/108-61
D3	at Virginia	ESPNU	W/66-57
D7	vs. Western Carolina #	ROOT SPORTS	W/90-37
D10	VMI	ROOT SPORTS	W/90-55
D17	UMKC	ROOT SPORTS	W/112-67
D20	Radford	Nextar	W/84-57
D23	Northern Kentucky	ROOT SPORTS	4:00 p.m.
D30	at Oklahoma State *	ESPN2	4:00 p.m.
J3	at Texas Tech *	ESPNEWS	9:15 p.m.
J7	TCU *	ESPNU	1:00 p.m.
J10	Baylor *	ESPN2	7:00 p.m.
J14	at Texas *	ESPN2	4:00 p.m.
J18	Oklahoma *	ESPN2	7:00 p.m.
J21	at Kansas State *	ESPN2	6:00 p.m.
J24	Kansas *	ESPN2	7:00 p.m.
J28	Texas A&M \$	ESPN	Noon
J31	at Iowa State *	ESPN2	9:00 p.m.
F4	Oklahoma State *	ESPNU	5:00 p.m.
F8	at Oklahoma *	ESPN2	9:00 p.m.
FII	Kansas State *	ESPN or ESPN2	Noon
F13	at Kansas *	ESPN	9:00 p.m.
F18	Texas Tech *	ESPN or ESPN2	2:00 p.m.
F20	Texas *	ESPN	9:00 p.m.
F25	at TCU *	ESPN or ESPN2	Noon/2:00 p.m.
F27	at Baylor *	ESPNU	7:00 p.m.
M3	lowa State *	ESPN2	7:00 p.m.
M8-11	Phillips 66 Big 12 Champ.	ESPN/ESPN2/ESPN	•
	, <u> </u>		

& NIT Season Tip Off, Morgantown, W.Va.

- NIT Season Tip Off, Barclays Center, Brooklyn, N.Y.
- # Charleston W Va s SEC/Big Challenge
- Big 12 Conference game
- All Times Fastern

WVU Athletic Communications

Asst. Athletic Director/Cor	nmunicationsBryan Messerly
Email	bryan.messerly@mail.wvu.edu
Phone	
Twitter	@wvusidmess/@wvuhoops
Web	



big12sports.com



•

Game 12 - Northern Kentucky

DATE: Friday, December 23, 2016 LOCATION: WVU Coliseum (14,000) in Morgantown, W.Va. TIPOFF: 4:00 p.m. ET SERIES: West Virginia leads 2-0

TV: ROOT SPORTS (Rob King, Warren Baker and Robby Incmikoski)

Mountaineers (10-1)

Northern Kentucky RADIO: Mountaineer Sports Network from IMG (Tony Caridi & Jay Jacobs) Sirius 216, XM 381 No. 11/12 West Virginia **OFFICIALS:** Announced on game day Norse (9-3)

West Virginia Wraps Up Homestand Against Northern Kentucky

- WVU is 10-1 for the third consecutive year. Last year's team started 15-1 and the 2015 team started 14-1.
- ٠ Bob Huggins became the 10th NCAA Division I head coach to win 800 games on Saturday in the win over UMKC.
- Bob Huggins is in 10th place all-time on the NCAA Division I winningest coaches list. His record now stands at 801-322 in his 35th season as a head coach. Huggins trails Rollie Massimino by three wins and Eddie Sutton by five wins.
- . Huggins is the third-winningest active Division I coach behind Mike Krzyzewski and Jim Boeheim.
- Bob Huggins has 27 20-win seasons and 16 25-win seasons in 34 seasons as a head coach.
- Bob Huggins has wins over 35 ranked teams at WVU, including 12 wins over Top 10 teams.
- West Virginia has won 60 of its last 64 games at home in the month of December.
- WVU's win at No. 6 Virginia was its first over a Top 10 team in a true non-conference road game since winning at No. 5 Kentucky on Dec. 20, 1957.
- WVU leads the country in turnover margin (15.7), turnovers forced (26.36), offensive rebounds (16.73) and steals (13.6).
- Jevon Carter leads the Big 12 Conference in steals, while Nathan Adrian ranks second in offensive rebounds.
- The Mountaineers forced a school record 40 turnovers against Manhattan on Nov. 28.
- . All but one Mountaineer opponent has had at least 19 miscues this year, including three with more than 30. WVU has had 15 or more steals six times in 2016-17.
- This season, WVU has forced 290 turnovers and has grabbed 184 offensive rebounds.
- WVU has forced more turnovers (290) than its opponents have made field goals (220).
- WVU has taken 175 more shots than its opponents this season -- 746 to 571.
- WVU's bench has scored 30 or more in 30 of the last 38 games. This year's team is averaging 43.6 points from the bench. .
- ٠ The Mountaineers' bench scored 62 points against Manhattan on Nov. 28.
- WVU led the country last year with its bench averaging 33.3 ppg. .
- WVU scored 60 points in the first half against Manhattan. WVU scored 64 points in the first half against Mississippi Valley State, marking the first time in school history WVU scored 60 or more points in the first half in two games in a season.
- WVU has shot 43 percent or higher in every game this season. WVU shot 40 percent or better in 25 games last season, including eight games of 50 percent or higher.
- West Virginia is 100-26 in non-conference regular season games under Bob Huggins, including a 55-4 mark at home.
- West Virginia is 89-6 at home against non-conference teams in the last 14 years, including 70 of its last 74.
- West Virginia is 131-32 against non-conference teams in regular season games in the last 14 seasons.
- WVU has won 116 of its last 145 non-conference games and 121 of its last 151 non-league contests (includes postseason).
- West Virginia made its 27th appearance in the NCAA Championship last season, dating back to 1955.
- WVU finished in second place in the Big 12 Conference regular season and postseason tournament.
- Last season, WVU made its seventh NCAA apperance in the last nine years and ninth appearance in the last 12 seasons.
- WVU has made 12 postseason appearances in the last 13 years, including the NCAA Final Four in 2010.
- The Mountaineers have been ranked 67 weeks in the AP poll under Bob Huggins, including 25 weeks in the AP Top 10. Huggins has had WVU ranked more weeks than any other coach in school history. Fred Schaus (1954-60) had WVU ranked for 60 weeks during his career.
- Dating back to last year, WVU has been ranked for 23 consecutive weeks in the AP poll and 40 of the last 43 weeks in the AP rankings.
- The Mountaineers have won 51 of their last 52 games when holding opponents to 69 points or less.
- West Virginia has made at least one 3-point field goal in 569 consecutive games.
- West Virginia has allowed its opponent to shoot 50 percent or better only 54 times under Bob Huggins (322 games).
- WVU is 172-30 under Huggins when holding opponents to 69 points or less. WVU has won 61 of its last 63 and 117 of • its last 128 games when holding opponents under 69 points.
- West Virginia is 57-3 under Bob Huggins when shooting 50 percent or better from the field.
- West Virginia is 164-27 under Bob Huggins when leading at halftime.
- West Virginia is 172-16 under Bob Huggins when leading by 10 or more points in a game. •
- ٠ West Virginia is 146-10 under Bob Huggins when posting a higher shooting percentage than its opponent.
 - The Mountaineers are 155-27 under Bob Huggins when scoring 70 or more points in a game.
 - West Virginia is 155-36 under Bob Huggins when outrebounding its opponent.
- WVU is 4-2 all-time on Dec. 23 and 386-159 all-time in the month of December.

Bob Huggins

- Huggins is WVU's 21st head basketball coach. .
- Huggins is a Morgantown native and a 1977 graduate of • West Virginia University.
- Huggins has won 801 games in 35 seasons as a head . coach.
- Huggins ranks third in total victories among active . Division I head coaches.
- Huggins ranks 10th among the NCAA's all time • winningest coaches.
- Huggins' teams have participated in postseason play in 30 of 34 seasons, including 22 NCAA Tournaments.
- His squads have won 20 or more games in all but seven of his 34 campaigns, including 30 or more twice.
- Huggins averages 23.3 victories a season. .
- Huggins has made two NCAA Final Fours and four NCAA Elite Eight appearances.
- Huggins has been named national coach of the year six times
- Huggins' teams have finished in the Top 10 final rankings . nine times.
- Huggins has coached 12 All-Americans and 64 allconference selections.
- Huggins has coached 18 NBA draft picks, including six first . round selections and four lottery picks.
- Huggins has won 13 conference regular season titles.
- Huggins has won 10 conference tournament titles.
- Huggins has led West Virginia to seven NCAA Tournament appearances.

Year-Bv-Year

	ioui D	, ioui	
Year	School	Position	Record
1977-78	West Virginia	Grad. Assistant	12-16
1978-79	Ohio State (NIT)	Assistant Coach	19-12
1979-80	Ohio State (NCAA)	Assistant Coach	21-8
1980-81	Walsh College	Head Coach	14-16
1981-82	Walsh College (NAIA)	Head Coach	23-9
1982-83	Walsh College (NAIA)	Head Coach	34-1
1983-84	UCF	Assistant Coach	15-13
1984-85	Akron	Head Coach	12-14
1985-86	Akron (NCAA)	Head Coach	22-8
1986-87	Akron (NIT)	Head Coach	21-9
1987-88	Akron	Head Coach	21-7
1988-89	Akron (NIT)	Head Coach	21-8
1989-90	Cincinnati (NIT)	Head Coach	20-14
1990-91	Cincinnati (NIT)	Head Coach	18-12
1991-92	Cincinnati (NCAA)	Head Coach	29-5
1992-93	Cincinnati (NCAA)	Head Coach	27-5
1993-94	Cincinnati (NCAA)	Head Coach	22-10
1994-95	Cincinnati (NCAA)	Head Coach	23-11
1995-96	Cincinnati (NCAA)	Head Coach	28-5
1996-97	Cincinnati (NCAA)	Head Coach	26-8
1997-98	Cincinnati (NCAA)	Head Coach	27-6
1998-99	Cincinnati (NCAA)	Head Coach	27-6
1999-00	Cincinnati (NCAA)	Head Coach	29-4
2000-01	Cincinnati (NCAA)	Head Coach	25-10
2001-02	Cincinnati (NCAA)	Head Coach	31-4
2002-03	Cincinnati (NCAA)	Head Coach	17-12
2003-04	Cincinnati (NCAA)	Head Coach	25-7
2004-05	Cincinnati (NCAA)	Head Coach	25-8
2006-07	Kansas State (NIT)	Head Coach	23-12
2007-08	West Virginia (NCAA)	Head Coach	26-11
2008-09	West Virginia (NCAA)	Head Coach	23-12
2009-10	West Virginia (NCAA)	Head Coach	31-7
2010-11	West Virginia (NCAA)	Head Coach	21-12
2011-12	West Virginia (NCAA)	Head Coach	19-14
2012-13	West Virginia	Head Coach	13-19
2013-14	West Virginia (NIT)	Head Coach	17-16
2014-15	West Virginia (NCAA)	Head Coach	25-10
2015-16	West Virginia (NCAA)	Head Coach	26-9
2016-17	West Virginia	Head Coach	10-1
Overall	35th Season		801-322

Bv The Numbers

2 - Appearances in the NCAA Final Four (1992, 2010)

3 - Times earning the Ray Meyer Award as the Conference USA Coach of the Year (1997-98, 1998-99, 1999-00); also named the Conference USA Coach of the Decade

4 - Appearances in the NCAA Elite Eight (1992, 1993, 1996, 2010)

5 - Conference Players of the Year (Danny Fortson - 1996 and 1997; Kenyon Martin - 2000; Steve Logan 2001 and 2002)

6 - Times named National Coach of the Year (1991-92 - Hoop Scoop, 1992-93 - Playboy, 1997-98 - Basketball Times, 1999-2000 - The Sporting News, 2001-02 - ESPN.com, 2014-15 - Jim Phelan Award)

7 - Number of NCAA appearances at West Virginia (2008, 2009, 2010, 2011, 2012, 2015, 2016)

9 - Top-10 final poll rankings

10 - Conference tournament titles

12 - Number of All-Americans in coaching tenure (Bobby Brannan - 1998, Da'Sean Butler - 2010, Danny Fortson 1995-1997, DerMarr Johnson - 2000, Kevin Jones - 2012, Steve Logan - 2001-2002, Kenyon Martin - 1999-2000, Pete Mickeal - 2000, Ruben Patterson - 1998, Juwan Staten - 2015, Nick Van Exel - 1993, Dontonio Wingfield · 1994)

13 - Conference regular season titles

14 - Consecutive NCAA Tournament appearances at Cincinnati (1992-2005

18 - NBA Draft picks, including six first round selections and four lottery picks (Marcel Boyce - 1987; Corie Blount and Nick Van Exel - 1993; Dontonio Wingfield - 1994; Danny Fortson - 1997; Ruben Patterson - 1998; Melyin Levett - 1999; Kenyon Martin, DerMarr Johnson and Pete Mickeal - 2000; Kenny Satterfield - 2001; Steve Logan - 2002; Jason Maxiell - 2005; James White - 2006; Joe Alexander - 2008; Bill Walker - 2008; Da Sean Butler and Devin Ebanks - 2010)

22 - NCAA Tournament appearances

27 - Number of 20-win seasons in his 34 years as a head coach, including 16 seasons of 25 wins or more

30 - Postseason appearances; 22 NCAA appearances, six NIT appearances (two at Akron; two at Cincinnati; one at Kansas State; one at West Virginia) and two NAIA

64 - All-Conference selections in Division I (43 at Cincinnati; three at Akron; two at Kansas State; 16 at West Virginia)

	EST ALL-TIME DIVISION I	
	Coach	Wins
1.	Mike Krzyzewski	1.055
2.		902
3.	Jim Boeheim	891
4.	Dean Smith	879
	Adolph Rupp	876
	Jim Calhoun	873
7.	Jim Phelan	830
8.	Eddie Sutton	806
9.	Rollie Massimino	804
10.	Bob Huggins	801
11.	Roy Williams	793
12.	Lefty Driesell	786
13.	Lute Olson	780
14.	Lou Henson	779
15.	Ed Diddle	759
16.	Rick Pitino	756
17.	Henry Iba	755
18.	Bo Ryan	747
19.	Phog Allen	746
20.	John Chaney	741

Milestone Wins

91-59

65-56

79-69 102-77

69-56

80-54 81-60

90-53

81-52 74-65

90-52

95-43 77-54

63-62

70-68

83-69

112-67

1 - at Oberlin (11/22/80)
50 - vs. Mercyhurst (1/6/83)
100 - vs. Tennessee Tech (2/10/86)
150 - vs. Stephen F. Austin (12/3/88)
200 - vs. Xavier (1/30/91)
250 - vs. DePaul (1/30/93)
300 - at Dayton (1/26/95)
350 - vs. DePaul (2/1/97)
400 - vs. UNC Wilmington (12/30/98)
450 - vs. Youngstown State (12/20/00)
500 - vs. Boston University (3/15/02)
550 - vs. Jackson State (12/20/04)
600 - at Canisius (12/22/07)
650 - vs. Marquette (12/29/09)
700 - vs. Missouri State (12/22/11)
750 - vs. NC State (12/20/14)
800 - vs. UMKC (12/17/16)

R	v Sc	ho	n
Ð	/ 06	שוו	U

School	Tenure	Won	Lost	Pct.	
Walsh	3 years	71	26	.732	
Akron	5 years	97	46	.678	
Cincinnati	16 years	399	127	.759	
Kansas State	1 year	23	12	.657	
West Virginia	10 years	211	111	.655	

Coaching Honors

2014-15 Season Big 12 Coach of the Year National Coach of the Year (Jim Phelan Award) West Virginia State Sportswriters Coach of the Year NABC District 8 Coach of the Year 2009-10 Season West Virginia State Sportswriters Coach of the Year Big East Tournament Champions 2008-09 Season West Virginia State Sportswriters Coach of the Year 2007-08 Season West Virginia State Sportswriters Coach of the Year 2006-07 Season USBWA District VI Coach of the Year Big 12 Coach of the Year by the Kansas City Star 2004-05 Season Conference USA Coach of the Decade 2003-04 Season Conference USA Regular Season Champions Conference USA Tournament Champions 2001-02 Season Conference USA Regular Season Champions Conference USA Tournament Champions National Coach of the Year (ESPN.com) 2000-01 Season Conference USA Regular Season Champions 1999-00 Season Conference USA Regular Season Champions Conference USA Coach of the Year Ohio College Coach of the Year National Coach of the Year (The Sporting News) 1998-99 Season Conference USA Regular Season Champions Conference USA Coach of the Year 1997-98 Season Conference USA Regular Season Champions Conference USA Tournament Champions Conference USA Coach of the Year National Coach of the Year (Basketball Times) 1996-97 Season Conference USA Regular Season Champions 1995-96 Season Conference USA Regular Season Champions Conference USA Tournament Champions Mideast Coach of the Year (Basketball Times) Ohio College Coach of the Year 1994-95 Season Great Midwest Tournament Champions 1993-94 Season Great Midwest Tournament Champions 1992-93 Season Great Midwest Conference Season Champions Great Midwest Tournament Champions Great Midwest Conference Coach of the Year National Coach of the Year (Playboy) 1991-92 Season Great Midwest Conference Season Champions Great Midwest Tournament Champions Great Midwest Conference Coach of the Year District 4 Coach of the Year (USBWA) Ohio College Coach of the Year Midwest Coach of the Year (Basketball Times) National Co-Coach of the Year (Hoop Scoop) 1989-90 Season Metro Conference Coach of the Year 1985-86 Season Ohio Valley Conference Champions Ohio Valley Coach of the Year 1984-85 Season Ohio Valley Coach of the Year 1982-83 Season Mid-Ohio Conference Champions NAIA District Champions Mid-Ohio Conference Coach of the Year NAIA District 22, NAIA Area 6 Coach of the Year 1981-82 Season

Mid-Ohio Conference Champions

Mid-Ohio Conference Coach of the Year

NAIA District 22 Coach of the Year

(Y) @WVUHoops #HailWV



Leads the team in rebounds

Has started every game he has played in

Leads the Big 12 Conference in steals (3.2) Preseason All-Big 12 Honorable Mention

Had 98 assists and 53 steals off bench last year

Shooting 51.3 percent from the field

Career high 15 points vs. Temple

Returning from ACL injury

Had four points against UMKC

Shooting 66.0 percent from the field

Scored eight second half points at Virginia

Pennsylvania Class A State Player of the Year

Played for Poland in U20 European Champ.

Two-time W.Va. State Player of the Year

Career best 10 points against Manhattan

Notes

Notes

Probable Mountaineer Starters

No.	Name	Pos.	Ht.	Wt.	CI.	Statistics
11	Nathan Adrian	F	6-9	235	Sr.	10.6 ppg, 6.1 rpg
23	Esa Ahmad	F	6-8	225	So.	13.0 rpg, 5.1 rpg
45	Elijah Macon	F	6-9	240	Jr.	5.6 ppg, 3.1 rpg
2	Jevon Carter	G	6-2	200	Jr.	9.7 ppg, 3.1 rpg
4	Daxter Miles Jr.	G	6-3	200	Jr.	9.5 ppg, 1.6 rpg

Mountaineers Off The Bench

No.	Name	Pos.	Ht.	Wt.	CI.	Statistics
0	Teyvon Myers	G	6-2	185	Sr.	8.8 ppg, 1.6 rpg
12	Tarik Phillip	G	6-3	195	Sr.	8.1 ppg, 3.2 rpg
20	Brandon Watkins	F	6-9	225	Sr.	7.4 ppg, 4.6 rpg
15	Lamont West	F	6-8	215	r-Fr.	7.2 ppg, 2.5 rpg
3	James Bolden	G	6-0	160	r-Fr.	4.6 ppg, 1.6 rpg
50	Sagaba Konate	F	6-8	250	Fr.	4.3 ppg, 2.6 rpg
25	Maciej Bender	F	6-10	240	Fr.	3.2 ppg, 2.0 rpg
14	Chase Harler	G	6-3	200	Fr.	2.6 ppg, 0.7 rpg
13	James Long	G	5-11	180	Sr.	2.4 ppg, 0.2 rpg
21	Logan Routt	F	6-11	250	r-Fr.	1.3 ppg, 1.4 rpg

Probable Northern Kentucky Starters

No.	Name	Pos.	Ht.	Wt.	CI.	Statistics
34	Drew McDonald	F	6-7	250	So.	17.3 ppg, 7.8 rpg
1	Jordan Garnett	F	6-5	220	Jr.	5.8 ppg, 4.7 rpg
23	Carson Williams	F	6-5	230	Fr.	10.8 ppg, 6.1 rpg
25	Cole Murray	G	6-7	210	Sr.	10.7 ppg, 2.8 rpg
30	Lavone Holland II	G	6-1	185	Jr.	15.7 ppg, 2.6 rpg

Scouting Northern Kentucky

• Northern Kentucky is 9-3 on the year, including six wins in a row.

 The Norse have won four true road games this year: at Morehead State, at Norfolk State, at Miami (Ohio) and at Southeast Missouri State.

John Brannen, a 1997 graduate of Marshall, is 18-24 in his second season at Northern Kentucky.

Series Record Against Northern Kentucky

- West Virginia and Northern Kentucky will meet for the third time on the basketball court.
- This will be the third consecutive season the two teams have met.
- Last year in the season opener for WVU, the Mountaineers came away with a 107-61 victory on Nov. 13.
- Two years ago at Northern Kentucky, West Virginia came away with a 67-42 win on Dec. 7, 2014.
- West Virginia is 16-3 against current members of the Horizon League.
- Bob Huggins is 2-0 all-time against Northern Kentucky.

WVU Basketball Tradition

- This is the 108th season and 114th year overall for West Virginia basketball, which began in 1903.
- The Mountaineers own a 1,712-1,060 all-time record in intercollegiate basketball competition, ranking the Mountaineers 23rd in wins among all Division I schools.
- WVU has earned 27 NCAA berths and 16 NIT trips since 1941, and has finished in the Top 25 19 times, including an amazing nine straight years from 1955-63.
- In the past 12 years, WVU has reached the NCAA Sweet 16 in 2015, NIT First Round in 2014, NCAA Second Round in 2012, NCAA Third Round in 2011, the NCAA Final Four in 2010, made the NCAA Tournament in 2009, reached the NCAA Sweet 16 in 2008, won the NIT in 2007, reached the NCAA Sweet 16 in 2006 and made it to the NCAA Elite Eight in 2005.
- In 1958, the Mountaineers finished the regular season ranked No. 1 in both polls and in 1959, West Virginia, led by All-America guard Jerry West, lost in the NCAA finals to California.
- West Virginia has had 11 first team All-Americans, headlined by West, who went on to become one of basketball's all-time greats with the NBA's Los Angeles Lakers.
- Most recently, Juwan Staten was named to the Lute Olson All-America team in 2015, Da'Sean Butler earned All-America first team honors in 2010 by John Wooden and *Basketball Times* and Kevin Jones earned All-America first team honors in 2012 by John Wooden.
- Besides West, some of basketball's biggest names have been affiliated with the Old Gold & Blue, including former Lakers coach and general manager Fred Schaus, former NBA President of Basketball Operations Rod Thorn and former Utah Jazz broadcaster and NBA Hall of Famer "Hot Rod" Hundley.
- West Virginia has played in four different home venues: the ROTC Armory (1903-15), The Ark (1916-27), Stansbury Hall (1928-69) and the WVU Coliseum (1970-present). When the WVU Coliseum was closed due to asbestos removal during the 1999-2000 season, WVU played home games in Charleston, Wheeling and Fairmont.

When West Virginia ...

Plays a home game: 7-0 Plays a road game: 1-0 Plays a game at a neutral site: 2-1 Plays a Big 12 game: 0-0 Plays a non-conference game: 10-1

Plays on Sunday: 1-0 Plays on Monday: 2-0 Plays on Tuesday: 1-0 Plays on Wednesday: 1-0 Plays on Thursday: 1-0 Plays on Friday: 1-1 Plays on Saturday: 3-0

Wears white uniforms: 8-1 Wears blue uniforms: 1-0 Wears gold uniforms: 1-0 Wears black uniforms: 0-0

Wins the tipoff: 7-1 Is ahead at halftime: 9-0 Is behind at halftime: 1-1 Is tied at halftime: 0-0 Plays an overtime game: 0-0 Leads by 10 or more points: 9-0 Trails by 10 or more points: 1-1 Leads entering the final minute: 10-0 Is behind entering the final minute: 0-1 Is tied entering the final minute: 0-0

Shoots 50% or better from the field: 2-0 Shoots less than 50% from the field: 8-1 Allows the opponent to shoot 50% or better: 0-0 Holds the opponent to less than 50%: 10-1 Outshoots the opponent: 9-0

Outrebounds the opponent: 5-1 Is outrebounded by the opponent: 2-0 Has the same number of rebounds as the opponent: 3-0 Outscores the opponent in bench scoring: 10-1 Is outscored by the opponent's bench: 0-0 Scores the same as the opponent's bench: 0-0

Shoots more free throws than the opponent: 9-0 Shoots fewer free throws than the opponent: 1-1 Shoots the same number of free throws as the opponent: 0-0 Commits more fouls than the opponent: 1-1 Commits fewer fouls than the opponent: 9-0 Commits the same number of fouls as the opponent: 0-0 Has more turnovers than the opponent: 0-0 Has fewer turnovers than the opponent: 10-1 Has the same number of turnovers as the opponent: 0-0

Scores less than 60 points: 0-0 Scores 60-69 points: 1-0 Scores 70-79 points: 0-1 Scores 80 or more points: 9-0 Allows the opponent less than 60 points: 7-0 Allows the opponent 60-69 points: 3-0 Allows the opponent 70-79 points: 0-0 Allows the opponent more than 80 points: 0-1

West Virginia In Its 10 Wins/1 Loss

WVU's field goal percentage: 48.7/43.3 WVU's free throw percentage: 64.3/611 WVU's 3-point field goal percentage: 37.6/40.0 WVU's rebounds/game: 29.4/18.0 WVU's rebounds/game: 40.4/38.0 WVU's rebound margin/game: -5.1/+5.0 WVU's rebound margin/game: -5.1/+5.0 WVU's unnovers/game: 10.1/16.0 WVU's points/game: 93.3/77.0 Opponent's field goal percentage: 37.6/48.1 Opponent's turnovers/game: 25.7/81.0 Opponent's turnovers/game: 27.1/19.0 Opponent's free throw attempts/game: 17.3/24.0

Wins are first, followed by losses





Last Year's Meeting

No. RV/23 West Virginia 107, Northern Kentucky 61 Nov. 13, 2015 • WVU Coliseum

Morgantown, W.Va.

$\begin{array}{ c c c c c c c c c c c c c c c c c c c$	No	rthern Kentucky 61 •	0-1													
$ \begin{array}{c} \mbox{trans} \begin{tabular}{ c c c c c c c c c c c c c c c c c c c$				Total	3-Ptr											
$ \begin{array}{c c c c c c c c c c c c c c c c c c c $																
$\begin{array}{c c c c c c c c c c c c c c c c c c c $																
as Miles, Tyler p 5-13 1-4 6-7 1 3 4 5 7 3 5 0 2 35 0 1 0 0 1 1 1 1 0 0 1 1 1 0 0 1 1 1 0 0 1																
$ \begin{array}{c c c c c c c c c c c c c c c c c c c $																
$ \begin{array}{c c c c c c c c c c c c c c c c c c c $																
Doc Gisser, Jake 0-1 0-0 1-2 0 0 4 1 0 0 1 1 2 2 Rosen, Mick (Matt 0-2 0-1 0-2 0 0 1 0 0 0 1 1 23 Johnson, Todd 0-1 0-1 0-2 0 0 1 0 1 0 0 1 0 1 0 1 0 1 0 1 0 1 0 1 0 1 0 1 0 1 0 1 0 1 1 1 1 1 1 1 1 1 0 0 1 0 0 1 0 0 1 0 0 1 0 0 1 0 0 1 0 1 0 0 1 0 0 1 0 0 0 1 1 0 0 </td <td></td> <td></td> <td>g</td> <td></td>			g													
$\begin{array}{c c c c c c c c c c c c c c c c c c c $																
$ \begin{array}{c c c c c c c c c c c c c c c c c c c $																
$ \begin{array}{c c c c c c c c c c c c c c c c c c c $																
$ \begin{array}{c c c c c c c c c c c c c c c c c c c $																
# MECONAIG. Drew 3-5 0-1 2-5 2 1 3 1 0 0 1 0 0 1 0 0 1 0 0 1 1 0 0 1 1 0																
$\begin{array}{c c c c c c c c c c c c c c c c c c c $																
$\begin{tabular}{ c c c c c c c c c c c c c c c c c c c$																
$ \begin{array}{ c c c c c c c c c c c c c c c c c c c$	44			1-1	0-0	0-0				0	2	0	3	0	0	5
$ \begin{array}{c} \label{eq:results} \mbox{Figure} 11:23 $ $ $ $ $ $ $ $ $ $ $ $ $ $ $ $ $ $ $$	_														_	
21G % 114 Jult 2-11 2.52 2.40 Jult 2.5 40.0% Game: 14-23 60.9% 3 3 Statistical 1.11 2.52 58.9% Game: 14-23 60.9% 3 3 Description 100 F TD FT TA 1.42 60.9% 1.12 1.12 1.12 1.12 1.12 1.12 1.12 1.12 1.12 1.12 1.12 1.12 2.12 1.14 1.1 2.26 2.3 Antmad, Esa 1.14 0.01 6.7 7.5 7.5 7.1 1.2 4.7 3.0 1.2 2.6 2.30 2.2 2.14 7.1 3.0 1.2 2.2 1.1 1.1 0.2 2.0 0.5 2.90 0.0 0.4 0.7 1.0 1.2 1.1 0.0 0.1 1.1 1.1 0.0 0.1 1.1 1.1 0.0 0.1 1.1 1.1 0.0 0.1 1.1 1.1 1.1 0.0 0.1 1.1 1.1 1.1 0.0 0.1 1.1 1.1 1.1 <td< td=""><td></td><td>Totals</td><td></td><td>21-47</td><td>5-16</td><td>14-23</td><td>8 </td><td>18</td><td>26</td><td>32</td><td>61</td><td>9</td><td>30</td><td>0</td><td>7</td><td>200</td></td<>		Totals		21-47	5-16	14-23	8	18	26	32	61	9	30	0	7	200
$ \begin{array}{c c c c c c c c c c c c c c c c c c c $	3FG F1	% 1st Half: 3-11 27.3% % 1st Half: 7-11 63.6%	2nd 2nd	i half: 2	-5 40.0	9% Gan	ne: !	5-16	31	.3%						ebounds
$\begin{array}{c c c c c c c c c c c c c c c c c c c $	vve	st virginia 107 • 1-0		T	0.01		D.1									
orienticity original i																
23 Armad, Esa r 1.4 0.1 5.7 1 1.2 4 7 3 0 1 3 20 41 Williams, Devin r 5.8 0.0 1 3 20 1 1 0 0 0 1 1 1 1 0 0 0 1																
1 Williams, Devin r 5-8 0-0 8-9 6 9 15 2 18 1 1 0 2 30 2 Carter, reven 9 17 13 6 9 15 2 18 1 1 0 2 30 0 Carter, reven 9 8-13 2-7 1 1 1 2 2 0 1 2 0 1 1 2 0 1 0 0 0 1 1 2 2 1 1 2 0 1 0 0 1 1 1 0 0 1 1 1 0 0 1 1 1 0 0 1 1 1 0 0 1 1 0 0 1 1 0 0 0 1 0 0 0 1 0 0 0 1																
$ \begin{array}{cccccccccccccccccccccccccccccccccccc$																
at Miles Jr, Daxter 9 8-13 2-7 1-1 1 1 2 1 1 2 2 0 1 0 0 0 0 1 1 2 1 1 2 1 1 2 2 1 1 2 2 1 1 2 0 1 0 0 0 0 1 1 1 2 1 1 2 0 1 0 0 0 1 1 1 0 0 1 1 1 1 1 1 0 0 0 1 1 1 0 0 1 1 1 0 0 1 1 0 0 0 1 1 0 0 1 1 0 0 0 1 1 0 0 0 1 1 0 0 0 1 0 0 0 1 0 0 0 1 0 0 0 1 1 0 0																
or Mores, Teyvon 0-3 0-1 1-2 0 0 2 1 1 2 0 1 1 2 0 0 2 1 1 2 0 10 05 Pailpi, Juysean 2-5 1.4 1.4 0 2 2 6 0 1 <td></td>																
op page, JaySean 2-5 1-4 1-4 0 2 2 2 0 1 1 15 1 Adrian, Mathan -3 0-1 1-2 1 4 4 0 0 1 1 15 12 Philip, Tarik -3 0-1 1-2 1 4 5 2 7 1 1 0 0 15 12 Philip, Tarik -3 0-0 1-3 2 2 5 7 1 1 0 0 6 Total 33 -60 -52 35-46 12 24 74 1 4 20 20 15 4 20 20 5 4 20 20 5 4 20 20 5 7 1 1 0 0 6 5 7 1 1 0 0 6 5 7 1 1 20			g													
$ \begin{array}{c c c c c c c c c c c c c c c c c c c $																
$ \begin{array}{c c c c c c c c c c c c c c c c c c c $																
45 Maccon, Eligiah 3-3 0-0 1-3 2 2 4 5 7 1 1 0 6 Totals 33-68 6-25 35-46 23 24 47 26 107 20 15 4 20 200 FG % is tHall 21-6 25.5% 2nd half 12-28 42.7% Game: 35-84 45.5% Deadwall Rebundle FG % is tHall 6-12 55.5% 2nd half 12-28 42.7% Game: 35-46 76.1% Deadwall Rebundle No 6 FG % is tHalf 1-6.2 72.7% 2nd half 19-24 77.% Game: 35-46 76.1% Deadwall Rebundle 5 05 7 10 0 6 35 5 7 1 1 0 0 6 5 3 05 7 1 10 0 6 3 3 05 7 1 10 0 6																
Team 33-66 6-25 35-46 23 24 26 107 20 15 4 20 200 FG % 114 Halt 71-40 25 % 201 halt 12.98 42.98 42.98 Camer 32.64 45.5% Camer 32.64 76.1% Debusted 55.5% Camer 32.64 76.1% Debusted 56.5% Camer 32.64 76.1% Debusted 56.5% Camer 52.5% Camer 32.64 76.1% Debusted 56.5% Camer 36.7% Camer 52.5% Camer 52.5% Camer 52.5% Camer 52.5% Camer 56.5% Debusted 56.5% Debusted 56.																
Totals 33-68 6-25 35-46 23 24 47 26 107 20 15 4 20 200 FG % is tHall 21-60 52.5% 2nd haft 12-28 42.7% Game 35-84 45.5% Deathall Rebundle FG % is tHall 6-25 53.4% 79.2% Game 35-84 45.5% Deathall Rebundle Rebundle Rebundle Rebundle So FG % is tHall 16-22 TA PA PA FG % is tHall TA PA PA FG % is tHall TA PA PA FG % is tHall PA FG % is tHall PA FG % is tHA FG % % is tHA FG % % is tHA FG % % is tHA <td>45</td> <td></td> <td></td> <td>3-3</td> <td>0-0</td> <td>1-3</td> <td></td> <td></td> <td></td> <td>5</td> <td>7</td> <td>1</td> <td>1</td> <td>0</td> <td>0</td> <td>6</td>	45			3-3	0-0	1-3				5	7	1	1	0	0	6
FG % 111 Hall 71-40 52.56 201 Hall 12.92 42.99 Common 32.43 48.8% Purebuild FG % 111 Hall 1-10 25.55% 201 Hall 29.22 22.64 88.9% Purebuild				00.40	6.05	05.44				0.4	407	0.0	45		0.0	000
Score but periods Northern Kenthucky-None. West Virginia-None. Start Time: 7: 07pm Earl Time: 7: 12pm Earl Time: 9: 12pm Earl Tim	3FC F1	5 % 1st Half: 21-40 52.5% 5 % 1st Half: 4-16 25.0% 7 % 1st Half: 16-22 72.7%	2nd 2nd	i half: 12 i half: 2 i half: 19	-28 42.9 -9 22.2 -24 79.2	1% Gar 1% Gar	ne: 3	3-68 5-25	48	.5%	107	20	15	4		eadball ebounds
Northern Kentucky 32 29 61 Points Paint T/O Chance Break Bench NKU 28 10 6 2 23	Tech Atte Star Gilli: Mao	nical fouls: Northern Kentuc ndance: 10120 t Time: 7:07pm End Time: 9 s (NKU) fouled out with 12:5 on (WVU) fouled out with 10	ky-Ni : 18p 3 left :01 le	ne. West m in the ga	Virginia-I me. game.	None.										
Northern Kentucky 32 29 61 Points Paint T/O Chance Break Bench NKU 28 10 6 2 23	Sco	re by periods	1st	2nd Te	otal											
									ls							
	Wes	st Virginia	62	45 1	07											

Last FG - NKU 2nd-01:41, WVU 2nd-00:34. Largest lead - NKU None, WVU by 46 2nd-00:34. NKU led for 00:00. WVU led for 39:31. Game was tied for 00:29

Recap

Jevon Carter scored 24 points and West Virginia's full-court pressure defense forced 30 Northern Kentucky turnovers on the way to a 107-61 victory in the 2015-16 season opener at the WVU Coliseum.

It was the 500th all time victory for the Mountaineers at the 45 year-old facility.

West Virginia jumped out to an early double-digit lead and the margin swelled to 50, 62-32, at halftime. Northern Kentucky, still transitioning to Division I basketball, had trouble handling the Mountaineer press and West Virginia's bigs on the glass.

Junior forward Devin Williams pulled down 15 rebounds to go with 18 points, while senior forward Jonathan Holton contributed 14 points and 12 boards. West Virginia had a 47-26 rebounding advantage and outscored the Norse 52-28 in the paint.

Sophomore guard Daxter Miles Jr. contributed 19 points on eightof-13 shooting; Carter was also efficient shooting the ball, hitting seven of his 11 field goal attempts and all seven of his free throw tries.

"I thought we played really well in the first half," said West Virginia coach Bob Huggins. "Then we came out in the second half very complacent. I think at one time we forced five turnovers and we had five turnovers and at one time they were leading in the second half by three or five. That's not what we want. We've got to do a better job of getting them ready to come out in the second half."

All 10 West Virginia players who got into the game scored. An announced crowd of 10,120 for the game was pleasing to Huggins.

"We need the support," he said. "If we're going to be a consistent big-time program let's be a be a consistent big-time program. I know it's hard to get from a lot of places but when you can come, come, and when you can't come give your tickets to somebody else."

Tyler White led Northern Kentucky with 17 points. Lavone Holland 11 added 11.

Notebook

- The Mountaineers now own a 92-15 all-time record in season openers, including a 98-9 record in home openers.
- The crowd of 10,120 was the fourth time in Coliseum history that WVU had a crowd of 10,000 or more in the month of November.
- Northern Kentucky was the 168th team to play a game against WVU in the Coliseum (non-exhibition). WVU is 132-36 against teams making their first appearance in the Coliseum.

Two Years Ago

No. 16/17 West Virginia 67, Northern Kentucky 42

Dec. 7, 2014 • Bank of Kentucky Center

Highland Heights, Ky.

22	st Virginia 67 • 8-1			Total	3-Ptr			boun		05	TD!		то	DII.	0 41	16
	Player					FT-FTA		Def			TP			Blk	Stl	Min
01	Holton, Jonathan		f	4-8	0-2	2-4	2	3	5	5	10	0	1	3	0	18
05	Williams, Devin		f	2-5	0-0	8-12	1	5	6	2	12	2	1	0	2	20
00	Paige, Jaysean		g	1-3	0-1	0-0	2	2	4	2	2	1	2	0		17
03	Staten, Juwan		g	3-12	1-3	5-7	1	7	8	1	12	4	1	0	3	32
04	Miles Jr., Daxter		g	3-8	1-4	0-2	1	3	4	3	7	2	2	0	0	26
02	Carter, Jevon			1-5	1-4	0-0	0	0	0	2	3	1	1	0	0	12
10	Connor, Chase			1-2	1-2	0-0	0	0	0	0	3	0	0	0	0	4
11	Adrian, Nathan			2-4	0-2	1-2	3	2	5	3	5	0	0	1	2	18
12	Phillip, Tarik			2-4	0-1	1-2	1	2	3	2	5	1	0	0	2	17
13	Long, James			0-0	0-0	0-0	0	0	0	0	0	0	0	0	0	1
14	Browne, Gary			0-1	0-1	0-0	0	3	3	0	0	0	2	0	1	14
20	Watkins, Brandon			1-2	0-0	0-0	1	0	1	2	2	0	0	1	0	6
23	Hughes, Tyrone			0-1	0-1	0-0	0	1	1	0	0	1	0	0	0	1
45	Macon, Elijah			3-4	0-0	0-0	3	2	5	2	6	0	2	1	0	14
	Team		_				1	0	1							
	Totals			23-59	4-21	17-29	16	30	46	24	67	12	12	6	10	200
F	FG % 1st Half: 7-23	30.4%	2n	d half: 16	-36 44.	4% Gar	me: :	23-59	39	9.0%					Г	Deadbo
	FG % 1st Half: 2-10	20.0%			11 18.			4-21		0%						eboun
	FT % 1st Half: 4-10	40.0%		d half: 13			me:			1.6%						5
Nor	rthern Kentucky 42	2 • 3-5														
	-			Total	3-Ptr			boun								
##	Player					FT-FTA			Tot	PF	TP		TO	Blk	Stl	Mir
21	Billups, Jalen		f	0-2	0-0	2-2	0	1	1	3	2	0	0	1	0	10
00	Jackson, Chad		g	5-10	0-0	2-5	5	4	9	4	12	4	6	0	2	32
02	Persons, Tayler		g	0-8	0-2	3-4	2	2	4	2	3	2	5	0	3	25
03	White, Tyler		g	0-7	0-6	0-0	0	1	1	1	0	0	0	0	0	29
33	Monaco, Anthony		g	2-6	2-5	0-0	1	3	4	4	6	1	3	0	0	27
04	Cole, Deontae			0-1	0-1	0-0	0	1	1	0	0	0	0	0	0	3
05	Garnett, Jordan			0-1	0-1	2-4	0	0	0	0	2	0	0	0	0	2
11	Jackson, Jordan			4-5	0-0	2-4	1	5	6	3	10	0	3	0	0	14
13	Camps, Daniel			2-3	0-0	0-0	0	2	2	1	4	0	0	0	0	g
20	Giesler, Jake			0-1	0-0	0-0	1	3	4	2	0	0	1	0	0	9
22	Rosenwinkel, Matt			0-0	0-0	0-0	0	0	0	0	0	0	0	0	0	1
23	Johnson, Todd			0-2	0-2	0-0	0	0	0	0	0	0	1	0	0	15
25	Murray, Cole			0-3	0-3	0-0	0	1	1	1	0	0	1	0	0	g
32	Bryant, Jared			0-0	0-0	1-2	1	2	3	4	1	0	0	0	0	8
44	Danos, Dean			0-0	0-0	2-2	0	0	0	0	2	0	0	0	0	7
	Team						0	2	2							
_	Totals			13-49	2-20	14-23	11	27	38	25	42	7	20	1	5	200
	FG % 1st Half: 6-25	24.0%	20	dhalf: 7-	24 29:	2% 6~	me: '	13.40	2	5%						Deadha
	FG % 1st Half: 2-10	20.0%						2-20		0.0%						eboun
	FT % 1st Half: 3-7	42.9%		d half: 11			me:			1.9%					P.	4
	ri jo rochdil. 54		211	a null. I l	10 00.	on Gai		20	0							4
	ials: Doug Sirmons, Ber	t Smith, Joi	n Sf	idliano												
Offici	nical fouls: West Virgini				ky-None.											
	ndance: 5089															
Tech																
Tech Atten	t Virginia is ranked No. 1	16/17.														
Tech Atten		16/17.														
Tech Atten West	t Virginia is ranked No. 1	11			otal					In	Off		2nd	Fa		
Tech Atten West Scor Wes	t Virginia is ranked No. 1 re by periods at Virginia	11	D	47 0	57			Point		Paint	T/C	c	hance	Bre	ak	
Tech Atten Nest Scor Wes	t Virginia is ranked No. 1	11	D	47 0				WVU				C		Bre	ak ∣ S	Bench 24
Tech Atten West Scor Wes Nort	t Virginia is ranked No. 1 re by periods st Virginia them Kentucky	1s 2 1	D	47 0	57					Paint 32 20	T/C 24 10		hance 19 12	Bre	ak ∣ S	
Tech Atten West Scor Wes Nort	t Virginia is ranked No. 1 re by periods st Virginia thern Kentucky FG - WVU 2nd-00:39, NKU	1s 2 1 2nd-03:23.	0 7	47 0	57			WVU		Paint 32 20	T/C 24		hance 19 12	Bre	ak ∣ S	24
Fech Atten West Wes Norti .ast F .arge	t Virginia is ranked No. 1 re by periods st Virginia them Kentucky	21 21 2nd-03:23. 12:17, NKU b	0 7 y 2	47 (25 4 1st-19:43.	57 12			WVU		Paint 32 20 Sc	T/C 24 10	- 4 t	hance 19 12 imes.	Bre	ak ∣ S	24

Recap

Score tied - 0 times.

A strong second half helped lift 16th-ranked West Virginia to a 67-42 victory over Northern Kentucky at the Bank of Kentucky Center in Highland Heights, Kentucky.

The game wasn't as easy as the score would indicate for West Virginia, now 8-1. The Mountaineers shot just 30.4 percent in the first half, danked in 4 of 10 from the free throw line and led the Norse 20-17 at halftime.

"We couldn't make a shot, got out-rebounded, the ball didn't go in and it got ugly (in the first half)," said West Virginia coach Bob Huggins.

But West Virginia turned up the defensive pressure in the second half, did a better job on the glass and ran away with a 25-point victory. The Mountaineers scored the first nine points of the second half

to build a 12-point lead, 29-17, and another run at the 13-minute mark pushed the lead to 18 on an Elijah Macon tip-in basket.

Two Juwan Staten free throws with 6:23 remaining gave West Virginia a 21-point lead, 54-33, and the Mountaineers led by as many as 26 on two different occasions.

"We got our hands on some balls, got some easy baskets and got some numbers and scored," said Huggins.

Holton was the only regular to shoot at least 50 percent from the floor (4 of 8) and he finished with 10 points and five rebounds.

Devin Williams and Staten shared top scoring honors with 12 points each. Eleven different players scored for West Virginia.

"I thought came out and created some offense from our defense but what really got us going was we rebounded the ball," said Huggins. "I thought Jon Holton gave us a huge lift to start the second half just tipping in balls and keeping them alive. Once he started got it going he got more attention."

Northern Kentucky, playing its third nationally ranked team of the year, got 12 points from Chad Jackson and 10 points and six rebounds off the bench from Jordan Jackson. Anthony Monaco, the nephew of Huggins, hit a pair of 3s to finish with 6 points.

Notebook

- West Virginia and Northern Kentucky met for the first time in school history.
- The game marked the 29th time WVU has played in the state of Kentucky.



Double-Figure Scoring Games/2016-17

Nathan Adrian8	
Jevon Carter8	
Esa Ahmad8	
Teyvon Myers	
Daxter Miles Jr	
Lamont West	
Tarik Phillip	
Brandon Watkins	
Sagaba Konate1	
James Long1	
Elijah Macon	

Career Double-Figure Scoring Games

Daxter Miles Jr	34
Jevon Carter	33
Tarik Phillip	21
Nathan Adrian	19
Esa Ahmad	10
Teyvon Myers	6
Brandon Watkins	6
Elijah Macon	5
Lamont West	3
Sagaba Konate	1
James Long	1

20-Point Games/2016-17

Daytor Milos Ir

Career 20-Point Games

Jevon Carter
Daxter Miles Jr
Tarik Phillip
iank Filinip

Double-Figure Rebounding Games/2016-17

Nathan Adrian Brandon Watkins

Career Double-Figure Rebounding Games

Brandon Watkins	
Nathan Adrian	
Elijah Macon	

Double-Doubles/2016-17

Nathan	Adrian		
Brandon	Watki	ns	

Career Double-Doubles

BIGUO	on	VV c	ILKI
Elijah	Ma	100	٦
Natha	n /	\dr	ian

Record Book

Career WVU Wins

Player	Years	Win
Gale Catlett	1979-2002	439
Bob Huggins	2008-	211
Francis Stadsvold	1920-33	149
Fred Schaus	1955-60	146
John Beilein	2003-07	104
George King	1961-65	102
Lee Patton	1946-50	91
Red Brown	1951-54	72
Bucky Waters	1966-69	69
Career Steals		
Player	Years	Stea
Greg Jones	1980-83	251
Damian Owens	1995-98	244
Darryl Prue	1986-89	230
	1007.00	214

Daliyi Plue	1900-09	250
Steve Berger	1987-90	214
Mike Boyd	1991-94	205
Alex Ruoff	2006-09	189
Marsalis Basey	1991-94	182
Jevon Carter	2015-	161
Tracy Shelton	1989-93	159
Johannes Herber	2003-06	158
J.D. Collins	2003-06	156
Da'Sean Butler	2007-10	154

Speciality Stats (per game)

	WVU	Opponent
Points off Turnovers	33.4	8.5
Second Chance Points	18.0	11.1
Points in the Paint	38.2	20.7
Fast Break Points	6.2	4.7
Bench Points	43.6	24.5

For Openers

- WVU owns a 93-15 all time record in season openers, including a 99-9 record in home openers.
- The last time WVU dropped a season-opening home game was against Robert Morris to start the 1989-90 season.

Winning Non-Conference Mark

- West Virginia is guaranteed a winning non-conference mark for the 25th consecutive season.
- West Virginia is 131-32 against non-conference teams in regular season games in the last 13 seasons.
- The last time WVU did not post a winning non-league record was 1990-91, when WVU went 4-4 outside of conference play.
- WVU is 100-26 in non-conference games under Bob Huggins.
- WVU has finished with one loss during non-conference play in seven different seasons. They were: 1981-82 when West Virginia went 11-1 out of the Atlantic 10, 1957-58 when WVU lost only to Duke in going 11-1, 1996-97 when the Mountaineers were 7-1, losing the season opener at Minnesota, 2004-05 when WVU went 10-1 outside the Big East, 2006-07 when the Mountaineers went 12-1 with their only loss to Arkansas, 2009-10 when WVU was 11-1 with its only loss at Purdue and 2014-15 when the Mountaineers had a one point home loss to LSU, finishing 12-1.
- WVU has had one perfect non-conference regular season, 10-0, in 1997-98.

Year	Non-Conference Records Since 1990 (Regular season games only) Conference	Record
	Atlantic 10	
	Atlantic 10	
	Atlantic 10	
	Big East	
2007-08	Big East	
	Big East	
	Big East	
2010-11	Big East	
	Big East	
	Big 12	
2013-14	Big 12	
2014-15	Big 12	
	Big 12	
	Big 12	

In The Rankings

- West Virginia is ranked No. 11 in the Associated Press poll and No. 12 in the latest USA Today Coaches poll.
- The Mountaineers began the season No. 20 in the AP poll and No. 18 in the USA Today Coaches poll.
- The Mountaineers were ranked as high as No. 6 in the AP poll and No. 7 in the USA Today poll on Jan. 18 last season and finished No. 8 in the Associated Press poll.
- The Mountaineers have been ranked 67 weeks in the AP poll under Bob Huggins, including 25 weeks in the AP Top 10.
- West Virginia has been ranked 87 weeks since Jan. 3, 2005 in the AP poll, and 200 weeks total in school history.
- WVU has been ranked in 43 consecutive USA Today polls and for 23 straight weeks in the AP poll.
- WVU was No. 6 in the final AP poll in 2010, its highest final ranking since a No. 5 ranking in 1959-60.
- In 2010, WVU was ranked in the Top 10 for nine straight weeks the most consecutive weeks in the Top 10 since 1960.

Against Ranked Teams

- The Virginia game marked the 292nd time in school history WVU played a team ranked in the AP Top 25.
- Bob Huggins has 35 wins over ranked teams at WVU: No. 6 Virginia (2016-17), No. 1 Kansas, No. 6 Oklahoma, No. 13 Iowa State, No. 15 Baylor, No. 17 Iowa State and No. 19 Baylor (2015-16), No. 8 Kansas, No. 12 Maryland, No. 17 UConn, No. 18 Oklahoma and No. 22 Oklahoma State (2014-15), No. 8 Kansas, No. 21 Oklahoma and No. 11 Iowa State (2013-14), No. 9 Georgetown (2011-12), No. 8 Notre Dame, No. 8 Purdue, No. 11 Louisville, No. 13 Georgetown and No. 16 UConn (2010-11), No. 2 Kentucky, No. 9 Villanova, No. 15 Ole Miss, No. 19 Georgetown, No. 21 Ohio St., No. 22 Georgetown and No. 22 Pitt (2009-10), No. 2 Pitt, No. 12 Georgetown, No. 13 Villanova and No. 15 Ohio St. (2008-09) and No. 9 Duke, No. 10 Marquette and No. 15 UConn (2007-08).
- WVU's win at No. 6 Virginia this season was its first non-conference road win over a Top 10 team since winning at No. 5 Kentucky on Dec. 20, 1957.
- WVU owns 91 wins over AP-ranked teams.
- Since 1995, the Mountaineers have played 179 nationally ranked teams. The school has played 292 total games against nationally-ranked competition. That means more than 60 percent of the games against the best teams in the country have come during the last 23 seasons.
- WVU has played 130 ranked teams since the start of the 2004-05 season, winning 49 of those games.
- Bob Huggins has faced 83 ranked teams during the regular season in nine years, the most in school history. Gale Catlett faced 66 ranked teams during the regular season in 24 years, while John Beilein faced 34 ranked teams during regular season play in five years.





Preseason Bits

- West Virginia was predicted to finish second in the Big 12 Conference preseason coaches' poll.
- Last year, the Mountaineers were predicted to finish sixth and finished second in the Big 12 regular season and conference tournament.
- In 11 of the last 14 seasons, the Mountaineers have finished higher than or equal to their preseason prediction.
- Junior guards Daxter Miles Jr. and Jevon Carter were named to the Preseason All-Big 12 Honorable Mention Team.

Academic Success

- Thirty-four of the last 35 seniors on the WVU men's basketball team have graduated on time or early since 2004.
- This year, Jevon Carter is a nominee for the Allstate NABC Good Works Team.
- In 2016, Carter and Daxter Miles Jr. were named to the Academic All-Big 12 Men's Basketball First Team. Nathan Adrian was named to the second team. Adrian earned first-team honors in 2015. Elijah Macon and Brandon Watkins were second-team honorees in 2015.
- Three members of the 2010-11 team earned their bachelor's and master's degrees while playing at WVU under Huggins: Joe Mazzulla, Cam Thoroughman and Jonnie West.
- Nathan Adrian and James Long are currently pursuing master's degrees at WVU.
- Last year, WVU had 13 players on the Garrett Ford Academic Honor Roll with a 3.0 GPA or better.
- In 2010, 2011 and 2016, WVU men's basketball was also recognized nationally for ranking in the top 10 percent nationally among men's basketball programs for the Academic Progress Rate (APR).
- In May 2016, WVU was recognized by the NCAA for a perfect four year APR score of 1,000.

Player Assists

- Nathan Adrian: Has appeared in 114 career games with 49 starts ... first career double-double with 15 points and 14
 rebounds vs. Miss. Valley St. ... second in the Big 12 in offensive rebounds ... leads WVU in rebounding ... pursuing a
 master's degree in sport management ... has played in the most career games on the team.
- Esa Ahmad: Has started every game he has played in (45 starts) ... named Player of the Year for Division I in Ohio for two consecutive years ... career bests of 19 points against Temple or Manhattan ... leads WVU in scoring at 13.0 points per game.
- Maciej Bender: Signed with WVU during the November 2015 signing period ... played for Poland at the U20 European Championships in 2016 .. was invited to the Poland Senior National Team training camp and was the youngest player invited to the camp ... had nine points against Miss. Valley State.
- James Bolden: Three-time selection to the Kentucky All-State Basketball Team ... suffered a torn ACL in September 2015 and missed entire freshman season ... scored six points against Mount St. Mary's in his first collegiate game ... had nine points on three 3's against VMI.
- Jevon Carter: Big 12 All-Defensive Team (15 & 16) ... 2016 Preseason All-Big 12 Honorable Mention ... Academic All-Big 12 Men's Basketball First Team ... started all 35 games at point guard as a sophomore ... led the team with 114 assists and 59 steals ... finished fourth in the Big 12 in steals per game ... leads the Big 12 in steals this season ... eighth all-time in school history with 161 steals.
- **Chase Harler:** Signed with West Virginia during the 2015 November signing period ... two-time West Virginia Gatorad Boys Basketball Player of the Year ... three-time West Virginia First Team All-State selection ... nine points vs. New Hamphire
- Sagaba Konate: Signed with West Virginia during the 2015 November signing period ... Pennsylvania Class A State Player of the Year ... came to the United States prior to his junior year of high school ... scored 11 points and had six rebounds against Mount St. Mary's in his first collegiate game ... made first collegiate start against New Hampshire.
- James Long: Transfer from Wofford ... West Virginia native ... career-high 10 points against Manhattan.
- Elijah Macon: Career-high 18 points against Stetson ... first career double-double with 13 points and 10 rebounds against Bethune-Cookman ... shot 52.6 percent from the field last year ... has made 12 career starts.
- Daxter Miles Jr.: 34 games in double figures, including a career-high 23 points at Kansas as a freshman ... has started 69 of 74 games ... 2016 Preseason All-Big 12 Honorable Mention ... Academic All-Big 12 Men's Basketball First Team ... ranked 11th in the Big 12 in steals per game last season.
- Teyvon Myers: Leading scorer in junior college at 25.0 points per game on 45.4 percent shooting in 2014-15 ... started four games last season ... scored a career-high 15 points against Temple ... averaging 8.8 points per game this season.
- Tarik Phillip: Had a career-high 10 assists against Stetson last year ... has 98 assists and 53 steals off the bench ... had 20 points at Texas Tech, including scoring eight points in the final 58 seconds ... career-high 22 points vs. lowa State (6-of-8 from 3) ... made first career start against Mount St. Mary's ... started the first six games of the season.
- Logan Routt: Tallied 1,089 career points at Cameron High ... All-State Class A First Team ... was a three-year starter at QB ... redshirted last season ... played in his first collegiate game against Mississippi Valley State ... four points vs. UMKC
- Brandon Watkins: Has appeared in 88 career games, making one start ... has battled injuries during his WVU career ... career-high 14 points vs. K-State (2015) ... missed first six games last season recovering from ACL surgery ... scored nine points and had eight rebounds against Mount St. Mary's in season opener ... second career double-double with 11 points and 10 rebounds against VMI ... season-high 12 points vs. UMKC.
- Lamont West: Averaged 17.8 pts and 7.7 rbs as a HS senior ... Class AAAAA Georgia All-State Honorable Mention honors ... redshirted last season ... scored seven points and had eight rebounds in his first collegiate game against Mount St. Mary's ... had 12 points against Mississippi Valley State and 13 points against New Hampshire ... scored eight points, all in the second half, at Virginia.

WVU's 1,000 Point Scorers

WWU 5 1,000		JCUICIJ
Player	Years	Points
Jerry West	1958-60	2,309
Rod Hundley	1955-57	2,180
Da'Sean Butler	2007-10	2,095
Wil Robinson	1970-72	1,850
Kevin Jones	2009-12	1,822
Greg Jones	1980-83	1,797
Rod Thorn	1961-63	1,785
Kevin Pittsnogle	2003-06	1,708
Lowes Moore	1976-80	1,696
Ron Williams	1966-68	1,687
Chris Brooks	1988-91	1,661
Pervires Greene	1991-94	1,655
Damian Owens	1995-98	1,616
Darryl Bryant	2009-12	1,590
Warren Baker	1973-76	1,556
Mark Workman	1950-52	1,553
Lester Rowe	1982-85	1,524
Dale Blaney	1982-86	1,520
Darryl Prue	1986-89	1,426
Alex Ruoff	2006-09	1,420
Ricky Robinson	1991-94	1,373
Russel Todd	1980-83	1,350
Tracy Shelton	1989-93	1,316
Maurice Robinson	1975-78	1,307
Steve Berger	1987-90	1,262
Juwan Staten	2013-15	1,260
Chris Leonard	1989-92	1,235
Marcus Goree	1997-00	1,183
Marsalis Basey	1991-94	1,168
Seldon Jefferson	1995-97	1,168
Chris Moss	1999-02	1,167
Jim McCormick	1961-63	1,156
Mike Boyd	1991-94	1,136
Devin Williams	2014-16	1,134
Eddie Becker	1952-54	1,127
Bob Smith	1957-59	1,127
Bob Hummell	1968-70	1,117
Herbie Brooks	1986-89	1,105
Tom Lowry	1962-64	1,104
Lloyd Sharrar	1956-58	1,101
Tyrone Sally	2002-05	1,092
Lionel Armstead	1999-02	1,083
Dave Reaser	1966-68	1,071
Johannes Herber	2003-06	1,069
Drew Schifino	2002-04	1,048
Lee Patrone	1959-61	1,028
Tony Robertson	1976-77	1,026
Fred Schaus	1947-49	1,009
Patrick Beilein	2003-06	1,001
Leland Byrd	1944-48	1,000

Latest NCAA Statistics

C	E 11
Scoring Offense	5th
Scoring Defense	5th
ASSIS(2	oui
Field Goal Percentage	41st
Field Goal Percentage Defense	
3-Point Field Goals Per Game	114th
3-Point Field Goal Percentage	87th
3-Point Field Goal Percentage Defense	82nd
Blocked Shots	58th
Steals	1st
Turnovers Per Game	15th
Turnover Margin	1st
Assist Turnover Ratio	5th
Free Throw Attempts	22nd
Free Thows Made	53rd
Free Throw Percentage	297th
Total Steals	1st
Offensive Rebounds	1st
Turnovers Forced	1st

Steals

Jevon Carter	5th
Tarik Phillip	53rd
Assist Turnover Ratio	
Nathan Adrian	14th
Jevon Carter	58th
Offensive Rebounds Per Game	
Nathan Adrian	47th
Blocked Shots Per Game	
Sagaba Konate	109th
Assists Per Game	
Jevon Carter	
Nathan Adrian	229th



Associated Press Poll

	nooconatoa		
Rank	Team	Points	Previous
1	Villanova	1,614	1
2	UCLA	1,514	2
3	Kansas	1,450	3
4	Baylor	1,439	4
5	Duke	1,385	5
6	Kentucky	1,337	6
7	Gonzaga	1,211	8
8	North Carolina	1,170	7
9	Creighton	1,058	10
10	Louisville	1,044	11
11	West Virginia	937	12
12	Virginia	886	13
13	Butler	821	18
14	Wisconsin	781	14
15	Purdue	754	15
16	Indiana	719	9
17	Xavier	542	17
18	Arizona	501	19
19	Saint Mary's	389	20
20	Oregon	299	22
21	Florida State	290	23
22	South Carolina	218	16
23	USC	212	24
24	Cincinnati	202	25
25	Notre Dame	188	21
_			

USA Today Coaches Poll

Rank	Team	Points	Previous
1	Villanova	796	1
2	UCLA	755	2
3	Kansas	712	3
4	Duke	688	4
5	Kentucky	667	7
6	Baylor	658	5
7	Gonzaga	611	8
8	North Carolina	563	6
9	Creighton	539	10
10	Virginia	476	12
11	Louisville	469	11
12	West Virginia	460	13
13	Butler	388	18
14	Wisconsin	366	14
15	Purdue	337	16
16	Indiana	319	9
17	Xavier	295	17
18	Arizona	229	19
19	Saint Mary's	197	20
20	South Carolina	180	15
21	Oregon	145	22
22	Florida State	111	23
23	Cincinnati	108	23
24	Notre Dame	92	21
25	USC	88	25

Tracking The Mountaineers

Date	Associated Press	USA Today Coaches
Preseason	20	18
November 14	19	19
November 21	19	17
November 28	25	19
December 5	15	16
December 12	12	13
December 19	11	12

Pronunciation Guide

Elijah Esa	uh-LIE-juh
Esa	É-sa
Jevon	Je-vohn
Lamont	luh-MAANT
Maciej	MAH-chai
Sagaba	SAG-uh-buh
Tarik	TUH-reek
Last Names	
Ahmad	AAh-muhd
Konate	
Routt	Route

More Team Assists

- West Virginia is 110-30 in the WVU Coliseum under Bob Huggins, including a 55-26 mark in league games.
- WVU is 519-150 (.777) all-time at the WVU Coliseum and 151-36 at the WVU Coliseum in the last 13 seasons.
- WVU's average margin of victory at home last year was +22.4. WVU averaged 83.3 points per game at home last year.
- Under Bob Huggins in the WVU Coliseum, WVU is averaging 80.5 ppg while holding its opponents to 61.5 ppg.
- West Virginia is 145-32 in its last 177 games against unranked teams, including 76 of its last 85 at the Coliseum.
- Bob Huggins has posted 38 conference road victories in nine seasons at WVU, including six Big 12 road wins last season
 and four Big 12 road wins two years ago.
- West Virginia is 93-69 under Bob Huggins in conference regular season games.
- Bob Huggins is 48-39 in Big 12 Conference games. He is 38-33 at WVU, and was 10-6 at Kansas State in 2006-07.
- Bob Huggins has made 22 Division I NCAA Tournament appearances.
- West Virginia made its 27th appearance in the NCAA Championship in 2015-16.
- WVU has reached the Sweet 16 in six of its last 11 NCAA appearances: (2015, 2010, 2008, 2006, 2005 and 1998).
- West Virginia's basketball staff has 65 years of Division I head coaching experience.

Carter, Miles Jr. Earn All-Big 12 Honors

- Junior guards Jevon Carter and Daxter Miles Jr. were named to the Preseason All Big 12 Honorable Mention team. The two Mountaineers were two of the 10 Big 12 Conference players earning preseason recognition.
- Carter started all 35 games a year ago and finished fourth in the Big 12 in steals and 11th in assists.
- Carter earned a spot on the All-Big 12 Defensive Team as a freshman and as a sophomore.
- Miles Jr. averaged 9.4 points per game, with 40 made 3-point field goals.
- He finished 11th in the Big 12 in steals per game a year ago.

Press Virginia

- Press Virginia is back in full swing for the Mountaineers for the third season in a row.
- The Mountaineers currently lead the country in scoring margin, steals, forced turnovers and offensive rebounds.
- West Virginia forced a school record 40 turnovers against Manhattan.
- All but one Mountaineer opponent has had at least 19 miscues this year, including three with more than 30.
- WVU has 15 or more steals six times this season.
- The Mountaineers are forcing their opponents to turn it over on 34.1 percent of their possessions, tops in the country.
- In 2014-15, the Mountaineers led the country in forced turnovers, steals and offensive rebounds. Last season, West Virginia led the country in forced turnovers.
- WVU outrebounded its opponents on the offensive glass 575 to 312 in 2014-15 and 558 to 306 last season.
- WVU forced 30 or more turnovers in three games last season. WVU had at least seven steals in all but six games and forced 14 or more turnovers in all but five games.

WVU To Open 2017-18 Season in Germany

- West Virginia will open its 2017-18 basketball season in Germany against Texas A&M at Ramstein Air Base.
- The event is part of the Armed Forces Classic a series of Division I men's basketball college games that are televised from United States military bases around Veteran's Day as a morale event for service members.
- WVU and Texas A&M will meet on Nov. 10, 2017, and it will be televised by ESPN.

WVU Coliseum Renovations

- The 46-year-old WVU Coliseum received a \$23-million facelift in 2016.
- The concession stands doubled from 21 points of sale in the past to 40 points of sale.
- The concourse level is adorned with new graphics, more color and easily recognizable signage to help fans to get to their seating locations more rapidly.
- Twelve new Daktronics LED boards have been added inside the inner bowl to add more color to the arena.
- Forty-three high definition television monitors have been added throughout the concourse.
- There have been 140 more toilets and three restrooms added in the concouse.
- As part of a private gift of 1.3 million, WVU's locker room and hallway received a signifant makover.
- Phase two of the Coliseum project will involve seating improvements to the arena's interior and will start at the conclusion of the 2016-17 basketball season.

Huggins Announces Recruiting Class

- Coach Bob Huggins inked five student-athletes to letters of intent during the November signing period.
- Teddy Allen, a 6-foot-5 wing from Mesa, Arizona, currently attends Boys Town High in Omaha, Nebraska.
- Derek Culver, a 6-foot-10 forward from Boardman, Ohio, currenty attends Warren G. Harding High.
- Wesley Harris, a 6-foot-8 forward from Jackson, Mississippi, currently attends Lawson State Community College in Birmingham, Alabama. He attended high school at Callaway High.
- D'Angelo Hunter, a 6-foot-7 wing from Louisville, Kentucky, currently attends Navarro College in Corsicana, Texas. He attended high school at Pleasure Ridge Park High.
- Brandon Knapper, a 6-foot-1 guard from South Charleston, West Virginia, currently attends Hargrave Military Academy in Chatham, Virginia. He attended high school at South Charleston High.





The Last Time ...

Team Scoring

West Virginia scored 100 or more points: 112 vs. UMKC (12/17/16) West Virginia scored 90 or more points: 112 vs. UMKC (12/17/16) West Virginia scored 50 or less points: 49 vs. Texas (1/20/16) West Virginia scored 40 or less points: 39 vs. Kentucky (3/26/15) West Virginia shot 60 percent or better from the floor: 61.0 (36-of-59) vs. Auburn (12/5/07) West Virginia shot 50 percent or better from the floor: 53.2 (41-of-77) vs. UMKC (12/17/16) West Virginia shot 70 percent or better from 3-point range: 70.0 (7-of-10) at TCU (2/9/13) West Virginia made 40 or more field goals: 41 vs. UMKC (12/17/16) West Virginia made 45 or more field goals: 45 vs. Maryland Eastern Shore (11/27/07) West Virginia made 10 or more 3-pointers: 11 vs. UMKC (12/17/16) West Virginia made 15 or more 3-pointers: 15 vs. New Hampshire (11/20/16) West Virginia made 30 or more free throws: 30 vs. Manhattan (11/28/16) Opponent scored 90 or more points: 91 by Kansas (3/2/13) Opponent scored 100 or more points: 105 by Wake Forest (3/19/05) Opponent scored less than 50 points: 37 by Western Carolina (12/7/16) Opponent scored less than 40 points: 37 by Western Carolina (12/7/16) Opponent shot 60 percent or better from the floor: 62.8 (27-of-43) by Virginia (12/8/15) Opponent shot 50 percent or better from the floor: 52.1 (25-of-48) by Kansas (3/12/16) Opponent shot under 25 percent from the floor: 25.0 (13-of-52) by Bethune-Cookman (11/23/15) Opponent shot 60 percent or better from 3-point range: 60.0 (9-of-15) by Kansas (3/12/16) Opponent made 40 or more field goals: 40 by Massachusetts (1/27/95) Oppponent made 45 or more field goals: 46 by Notre Dame (1/25/78) Opponent made 10 or more 3-pointers: 10 by Temple (11/25/16) Opponent made 15 or more 3-pointers: 15 by Villanova (1/8/06) Opponent made 30 or more free throws: 32 by Texas Tech (1/23/16)

Team Rebounding

West Virginia had 50 or more rebounds: 50 vs. TCU (2/13/16) West Virginia had 60 or more rebounds 62 vs. Loyola (12/2/13) Opponent had 50 or more rebounds: 51 by Kentucky (3/27/10)

Other Statistics West Virginia had 20 or more assists: 21 vs. UMKC (12/17/16) West Virginia had 25 or more assists: 29 vs. Mississippi Valley State (11/14/16) Virginia had 10 or more steals: West 11 vs. Radford (12/20/16) West Virginia had 15 or more steals: 16 vs. UMKC (12/17/16) West Virginia had five or more blocked shots: 6 vs. Radford (12/20/16) West Virginia had 10 or more blocked shots: 10 vs. Oakland (12/19/12) West Virginia had 20 or more turnovers: 20 vs. Kansas (3/12/16) Opponent had 20 or more assists: 22 by Iowa State (2/26/14) Opponent had 25 or more assists: 29 by Kansas (3/2/13) Opponent had 10 or more steals: 16 by Stephen F. Austin (3/18/16) Opponent had 15 or more steals: 16 by Georgetown (1/12/03) Opponent had five or more blocked shots: 6 by VMI (12/10/16) Opponent had 10 or more blocked shots: 10 by Temple (11/25/16) Opponent had 25 or more turnovers: 29 by Radford (12/20/16) National Rankings

West Virginia beat a Top 25 team at home: West Virginia 97, No. 17 Iowa State 87 (2/22/16) West Virginia beat a Top 10 team at home: West Virginia 74, No. 1 Kansas 63 (1/12/16) West Virginia beat a Top 5 team at home: West Virginia 74, No. 1 Kansas 63 (1/12/16) West Virginia beat a No. 1 team at home: West Virginia 74, No. 1 Kansas 63 (1/12/16) West Virginia beat a Top 25 team away from home: West Virginia 66, No. 6 Virginia 57 (12/3/16) West Virginia beat a Top 10 team away from home: West Virginia 66, No. 6 Virginia 57 (12/3/16) West Virginia beat a No. 1 team away from home: West Virginia 94, No. 1 Duke 90 (2/27/66), Charleston, W.Va. West Virginia was ranked in the AP Top 25: No. 11 on Dec. 19, 2016 West Virginia was ranked in the AP Top 15: No. 11 on Dec. 19. 2016 West Virginia was ranked in the AP Top 5: No. 5 on Feb. 8, 2010 West Virginia was ranked No. 1 by AP: March 11, 1958

Played An Overtime Game: West Virginia 87, Kansas State 83 (1/2/16) Played A Double-Overtime Game: West Virginia 87, Kansas State 83 (1/2/16) Played A Triple-Overtime Game: Pitt 98, West Virginia 95 (2/12/10)

The Last Time ...

Individual Scoring West Virginia player scored 30 or more points: 31 by Devin Williams vs. Kansas (3/12/16) West Virginia player scored 35 or more points: 35 by Juwan Staten vs. Kansas State (2/1/14) West Virginia player scored 40 or more points: 43 by Da'Sean Butler vs. Villanova (2/13/09) Virginia player made 15 or more field goals: 15 by Damian Owens vs. Dayton (11/30/97) West Virginia player made five or more 3-pointers: 5 by Daxter Miles Jr. vs. VMI (12/16/16) West Virginia player made 10 or more free throws: 14 by Jaysean Paige vs. Kansas (1/12/16) Opponent player scored 30 or more points: 33 by Thomas Walkup of Stephen F. Austin (3/18/16) Opponent player scored 35 or more points; 41 by Andrew Wiggins of Kansas (3/8/14) Opponent player scored 40 or more points: 41 by Andrew Wiggins of Kansas (3/8/14) Opponent player scored 50 or more points: 55 by Austin Carr of Notre Dame (2/21/70) Opponent player made 10 or more field goals: 10 by Kendrick Ray of Kennesaw State (12/5/15) Opponent player made five or more 3-pointers: 5 by Obi Enechionyia of Temple (11/25/16) Opponent player made 10 or more free throws: 19 by Thomas Walkup of Stephen F. Austin (3/18/16)

Individual Rebounding

West Virginia player had 10 or more rebounds: 10 by Brandon Watkins vs. VMI (12/10/16) West Virginia player had 15 or more rebounds: 17 by Devin Williams vs. Stephen F. Austin (3/18/16) West Virginia player had 20 or more rebounds: 20 by Maurice Robinson vs. City College of NY (12/7/77) Opponent player had 10 or more rebounds: 10 by Sterling Christy of Radford (12/20/16) Opponent player had 15 or more rebounds: 16 by Landen Lucas of Kansas (2/9/16) Opponent player had 20 or more rebounds: 20 by Gerald Jordan of Pitt (1/6/96) **Other Statistics** West Virginia player had 10 or more assists: 10 by Tarik Phillip vs. Stetson (11/20/15) West Virginia player had five or more steals: 6 by Jevon Carter vs. Western Carolina (12/7/16) West Virginia player had five or more blocked shots: 5 by Brandon Watkins vs. Texas (1/13/14) Opponent player had 10 or more assists: 10 by Monte Morris of Iowa State (2/2/16) Opponent player had five or more steals: 5 by Andrew Wiggins of Kansas (3/8/14) Opponent player had five or more blocks: 5 by Obi Enechionyia of Temple (11/25/16) Three WVU players scored 20 points in the same game: Eron Harris (28), Juwan Staten (24) and Devin Williams (22) vs. Kansas (3/8/14) Two WVU players grabbed 10 rebounds in the same game: Devin Williams (15) and Jonathan Holton (11) at Oklahoma State (2/27/16) Seven WVU players scored double figures in the same game: Nathan Adrian (13), Esa Ahmad (12), Daxter Miles Jr. (12), Brandon Watkins (12), Jevon Carter (10), Teyvon Myers (10) and Lamont West (10) vs. UMKC (12/17/16) Six WVU players scored double figures in the same game: Esa Ahmad (14), Lamont West (13), Nathan Adrian (12), Jevon Carter (12), Teyvon Myers (11) and Tarik Phillip (10) vs. New

Hampshire (11/20/16) Five WVU players scored double figures in the same game: Nathan Adrian (15), Teyvon Myers (12), Lamont West (12), Esa Ahmad (10 and Jevon Carter (10) vs. Mississippi Valley State





(11/14/16)

nuency

Media Information

2016-17 Radio Affiliates

Mountaineer Sports Network from IMG

The Mountaineer Sports Network from IMG will provide live radio coverage via satellite on more than 30 stations statewide and throughout the East. The broadcasts can also be heard live on the Internet at WVUsports.com. Tony Caridi will handle the play-by-play, joined by analyst Jay Jacobs. Also, WVUsports.com will archive sound from Coach Huggins' weekly press conferences, features and other information about Mountaineer basketball

Media Services

Updated game notes and statistics will be available on the Internet at WVUsports.com. Game notes will be posted on the web no later than 5 p.m. the day before the game.

Interview Schedule

Contact the WVU Athletic Communications Office for the monthly interview schedule.

Big 12 Teleconference

The first installment of the Big 12 teleconference began on Dec. 12. Other dates remaining are Jan. 5, Jan. 12, Jan. 19, Jan. 26, Feb. 2, Feb. 9, Feb. 16, Feb. 23, March 6 and March 13. Coach Huggins' time is 11:32 a.m. Contact the Big 12 Conference to access the call.

Postgame Procedures

The WVU locker room is closed to the media. Per Big 12 regulations, following a 10-minute cooling off period, the visiting coach will address the media in the interview room. Coach Huggins will address the media in the interview room, following his postgame radio show.

Mountaineer players are available in the interview area during Coach Huggins' radio show.

Big12Sports.com

The Big 12 Conference maintains its website at Big12Sports.com. It also maintains a presence on Facebook (facebook.com/Big 12), Twitter (@Big12Conference) and YouTube (youtube.com/Big12Conference).

2010-17 Ruulo Affilia	nes	
Market	Station	Frequen
Beckley	WAXS-FM	94.1
Bluefield	WHAJ-FM	104.5
Charleston	WMXE-FM	100.9
Clarksburg	WPDX-FM	104.9
Cumberland, Md.	WCBC-AM	1270
Fairmont	WRLF-FM	94.3
Fairmont	WTCS-AM	1490
Fisher	WELD-FM	101.7
Hinton	WMTD-FM	102.3
Huntington	WWQB-FM	102.3
Keyser	WCBC-FM	107.1
Kingwood	WKMM-FM	96.7
Logan	WVOW-AM	1290
Logan	WVOW-FM	101.9
Martinsburg	WEPM-AM	1340
Morgantown	WZST-FM	100.9
Mullens	WKQR-FM	92.7
New Martinsville	WETZ-AM	1330
New Martinsville	WYMJ-FM	99.5
Parkersburg	WADC-AM	1050
Petersburg	WQWV-FM	103.1
Ripley	WCEF-FM	98.3
Ronceverte	WRON-FM	103.1
Spencer	WVRC-AM	1400
Spencer	WVRC-FM	104.7
St. Mary's	WJAW-AM	630
Summersville	WKQV-FM	105.5
Sutton	WDBS-FM	97.1
Weirton	WEIR-AM	1430
Wheeling	WBBD-AM	1400



sports · entertainment · media

Tale	of the	Tape
------	--------	------

		wv		NKU		
GAMES PLAYED		11		12		
OAMEST EATED				12		
SCORING		101	0	939		
points per game		91.	В	78.3		
scoring margin		+33.	8	+10.5		
FIELD GOALS-ATT		360-	746	329-714		
field goal pct		.48	3	.461		
3 POINT FG-ATT		90-2	38	105-307		
3-point FG pct		.37	9	.342		
3-point FG made per ga	ame	8.2	2	8.8		
FIELD GOALS-ATT (OPPONEN	NT)	220-	571	297-702		
field goal pct		.38	5	.423		
3 POINT FG-ATT (OPPONENT)	71-2	25	72-213		
3-point FG pct		.316	5	.338		
3-point FG made per g	ame	6.5	6.0			
FREE THROWS-ATT		200-	312	176-268		
free throw pct		.64	1	.657		
REBOUNDS		44	2	492		
rebounds per game		40.	-	41.0 +9.2		
rebounding margin	rebounding margin +					
ASSISTS		20	-	187		
assists per game		19.0	-	15.6		
TURNOVERS		117		169		
turnovers per game		10.	6	14.1		
turnover margin		+10.	6	-1.5		
assist/turnover ratio		1.8		1.1		
STEALS		150	65			
steals per game		13.6	-	5.4		
BLOCKS		52	-	65		
blocks per game		4.7	5.4			
STREAK		We	5	W6		
SCORE BY PERIODS	lst	2nd	Total			
West Virginia	503	507	1010			

WVU In The Big 12 (Through December 20)

Scoring Offense (2nd)	
Scoring Defense (lst)	
Scoring Margin (1st)	+33.8
Free Throw Percentage (8th)	
Field Goal Percentage (5th)	
Field Goal Percentage Defense (4th)	
3-Point Field Goal Percentage (6th)	
3-Point Field Goal Percentage Defense (3rd)	
Rebounding (3rd)	
Rebounding Defense (7th)	
Rebounding Margin (6th)	+5.1
Blocked Shots (5th)	
Assists (1st)	
Steals (1st)	
Turnover Margin (Ist)	
Assist/Turnover Ratio (1st)	
Offensive Rebounds (1st)	
3-Point Field Goals Made (5th)	8.2
Scoring	
Esa Ahmad (13th)	13.0
Rebounding	
Nathan Adrian (12th)	6.1
Field Goal Percentage	51.0
Esa Ahmad (11th)	
Assists	4.5
Jevon Carter (7th)	4.5

Field Goal Percentage	
Esa Ahmad (11th)	
Assists	
Jevon Carter (7th) Nathan Adrian (11th)	4.5
Nathan Adrian (11th)	
Free Throw Percentage	
Esa Ahmad (15th)	
Steals	
Jevon Carter (Ist)	
Blocked Shots	
Sagaba Konate (9th)	
Assist-to-Turnover Ratio	
Nathan Adrian (4th)	
Offensive Rebounds	
Nathan Adrian (2nd)	32

West Virginia 2016-17 Roster

Num	erical					
No.	Player	Pos.	Ht.	Wt.	CI.	Hometown (High School/Last School)
0	Teyvon Myers	G	6-2	185	Sr.	Brooklyn, N.Y. (Grover Cleveland HS [Calif.]/Williston State College
2	Jevon Carter	G	6-2	200	Jr.	Maywood, III. (Proviso East HS)
3	James Bolden	G	6-0	160	r-Fr.	Covington, Ky. (Holmes HS)
4	Daxter Miles Jr.	G	6-3	200	Jr.	Baltimore, Md. (Dunbar HS/Notre Dame Prep [Mass.])
11	Nathan Adrian	F	6-9	235	Sr.	Morgantown, W.Va. (Morgantown HS)
12	Tarik Phillip	G	6-3	195	Sr.	Brooklyn, N.Y. (Queen City Prep [N.C.]/Independence CC)
13	James Long	G	5-11	180	Sr.	Charleston, W.Va. (Woodberry Forest School/Wofford)
14	Chase Harler	G	6-3	200	Fr.	Moundsville, W.Va. (Wheeling Central HS)
15	Lamont West	F	6-8	215	r-Fr.	Cincinnati, Ohio (Miller Grove HS [Ga.])
20	Brandon Watkins	F	6-9	225	Sr.	Decatur, Ga. (Grady HS)
21	Logan Routt	F	6-11	250	r-Fr.	Cameron, W.Va. (Cameron HS)
23	Esa Ahmad	F	6-8	225	So.	Cleveland, Ohio (Shaker Heights HS)
25	Maciej Bender	F	6-10	240	Fr.	Warsaw, Poland (Mountain Mission School)
45	Elijah Macon	F	6-9	240	Jr.	Columbus, Ohio (Huntington Prep/Brewster Academy)
50	Sagaba Konate	F	6-8	250	Fr.	Bamako, Mali (Kennedy Catholic HS)

Head Coach: Bob Huggins (West Virginia, '77), 10th Season at WVU, 35th Overall Associate Head Coach: Larry Harrison (Pitt, '78), 10th Season at WVU Assistant Coach: Ron Everhart (Virginia Tech, '85), Fifth Season at WVU Assistant Coach: Erik Martin (Cincinnati, '93), 10th Season at WVU Assistant to the Head Coach: Billy Hahn (Maryland, '75), 10th Season at WVU Coordinator of Basketball Operations: Josh Eilert (Kansas State, '04), 10th Season at WVU Coordinator of Player Development: Jay Kuntz (West Virginia, 12), Second Season at WVU

Graduate Assistant: Richard Romeo III (West Virginia, 16), First Season at WVU



Nathan Adrian Highs

2	eason		Care	er
Minutes	3 Virgini	a/12-3	34	TCU/3-1-14
Points	5 two tir	mes	16	William & Mary/12-29-13
Rebounds	4 Miss. V	alley St./11-14	14	Miss. Valley St./11-14-16
Assists	6 Miss. V	alley St./11-14	6	Miss. Valley St./11-14-16
Turnovers	3 two tir	mes	4	LSU/12-4-14
Blocks	1 UMKC/	12-17	3	Georgia Southern/11-21-13
Steals	2 four ti	mes	3	seven times
FGM	5 four ti	mes	6	two times
FGA	13 two tir	mes	13	two times
FG% .667 (4-	5) Mount	St. Mary's/11-1	111.000 (4-4)	Mount St. Mary's/11-8-13
3FGM	2 two tir	mes	4	two times
3FGA	5 three f	times	9	Texas/2-15-14
3FG% .500 (1-	2) two tir	mes l	1.000 (3-3)	Mount St. Mary's/11-8-13
FTM	5 two tir	mes	5	two times
FTA	8 Illinois/	/11-24	8	Illinois/11-24-16
FT% 1.000 (5-	5) Manha	attan/11-28 1	.000 (5-5)	Manhattan/11-28-16

• Has appeared in 114 career games, with 49 starts

West Virginia (2016-17)

- Posted a team high 13 points in the win over UMKC
- Finished with 10 points, five rebounds, four assists and two steals at Virginia
- Had 15 points, seven rebounds (five offensive) and five assists against Manhattan
- Posted 13 points with seven rebounds and four assists against Temple
- Team-high 13 points to go with eight rebounds in the win over Illinois in the NIT Season Tip-Off
- Scored 12 points with seven rebounds (five offensive) and four assists against New Hampshire
- First career double-double with 15 points, 14 rebounds, six assists against Mississippi Valley State
- Team-high 13 points in the opener against Mount St. Mary's

West Virginia (2015-16)

- Named to the Academic All Big 12 Men's Basketball Second Team
- Appeared in all 35 games, starting 16 contests
- Averaged 4.5 points and 3.1 rebounds per game
- Averaged 18.1 minutes per contest
- Shot 48.8 percent from the field and 40.7 percent from 3-point range
- Had 32 assists, seven blocks and 28 steals
- Had four games in double figures
- Had a season-high 13 points on 6-of-8 shooting with three assists and two steals vs. Texas Tech
- Scored eight points, including 3-of-3 from the field and 2-of-2 from 3-point range, at Kansas
- Had 11 points and nine rebounds in the win over Baylor
- Finished with 10 points on 4-of-5 shooting from the field against Florida
- Made his first start of the season vs. Kansas State, finishing with a season-high 10 points

West Virginia (2014-15)

- Named to the Academic All-Big 12 Men's Basketball First Team
- Appeared in all 35 games, starting four contests
- Averaged 2.8 points and 2.5 steals per contest
- Averaged 15.4 minutes per game
- Recorded 34 assists, 14 blocks and 28 steals
- Had a career best five assists against Baylor in the Big 12 Championship

West Virginia (2013-14)

- Named to Academic All-Big 12 Rookie Team
- Appeared in all 33 contests, starting 18 contests
- Averaged 5.4 points and 2.9 rebounds per game
- Averaged 18.9 minutes per game
- Shot 41.6 percent from the field and 35.8 percent from 3 point range
- Finished with 39 3-point field goals, tied for the sixth most by a WVU freshman in school history
- Had 20 blocks, 30 steals and 24 assists
- Posted six games in double figures, including his first collegiate game when he finished with 11 points
- Scored 11 points in his first collegiate start against Mount St. Mary's. Shot 4-of-4 from the field, including 3-of-3 from 3-point range

							Adrian, N	lathar	1											
			Total		3-Point		F-Throw	s		Rebo	ounds								Scori	ng
Season	gp-gs	min/avg	fg-fga	pct	fg-fga	pct	ft-fta	pct	off	def	tot	avg	pf	fo	ast	to	blk	stl	pts	avg
2013-14	33-18	625/18.9	64-154	.416	39-109	.358	12-18	.667	47	50	97	2.9	93	5	24	15	20	30	179	5.4
2014-15	35-4	539/15.4	35-114	.307	11-62	.177	17-26	.654	51	37	88	2.5	83	2	34	26	14	28	98	2.8
2015-16	35-16	635/18.1	60-123	.488	22-54	.407	17-30	.567	53	56	109	3.1	103	3	32	28	7	28	159	4.5
2016-17	11-11	279/25.4	41-95	.432	8-33	.242	27-36	.750	35	32	67	6.1	17	0	40	11	1	13	117	10.6
TOTAL	114-49	2078/18.2	200-486	.412	80-258	.310	73-110	.664	186	175	361	3.2	296	10	130	80	42	99	553	4.9





ESA AHMAD

6-8 | 225 | F | So.

Shaker Heights HS Shaker Heights, Ohio



Esa Ahmad Highs

	Sea	ison	Car	eer
Minutes	34	Virginia/12-3	34	Virginia/12-3-16
Points	19	two times	19	two times
Rebounds	8	two times	8	three times
Assists	3	three times	4	four times
Turnovers	3	two times	5	two times
Blocks	1	four times	2	five times
Steals	5	Manhattan/11-28	5	Manhattan/11-28-16
FGM	8	Temple/11-25	8	Temple/11-25-16
FGA	13	Temple/11-25	13	Temple/11-25-16
FG% 1.000 (7	7-7)	Manhattan/11-28	1.000 (7-7)	Manhattan/11-28-16
3FGM	1	six times	2	Stephen F. Austin/3-18-16
3FGA	4	New Hampshire/1	1-20 4	New Hampshire/11-20-16
3FG% 1.000	(1-1)	Manhattan/11-28	1.000 (2-2)	Stephen F. Austin/3-18-16
FTM	6	Western Carolina/	12-7 6	three times
FTA	8	three times	8	four times
FT% 1.000 (4	I-4)	Virginia/12-3	1.000 (6-6)	TCU/2-13-16

• Has appeared in 45 career games, starting all 45 of those contests

West Virginia (2016-17)

- Finished with a game-high 17 points against Radford
- Scored 12 points with two steals against UMKC
- Finished with 12 points and grabbed seven rebounds against VMI
- Had 14 points and eight rebounds (six offensive) against Western Carolina
- Scored nine points and seven rebounds at Virginia, including a late 3-pointer to put WVU ahead
- Matched his career best with 19 points and a career-high five steals against Manhattan
- Posted 19 points on 8-of-13 shooting with six rebounds against Temple
- Scored nine points against Illinois in the NIT Season Tip Off
- Had 14 points and eight rebounds against New Hampshire
- Had 10 points and five rebounds against Mississippi Valley State
- Scored eight points in the season opener against Mount St. Mary's

West Virginia (2015-16)

- Started all 34 games he played in
- Averaged 4.9 points and 2.7 rebounds per contest
- Averaged 18.1 minutes per contest
- Shot 44.6 percent from the field
 Had 50 assists. 19 blocks and 28 steals
- Hau JU assists, 19 blocks and 20 steals
 Second 10 points against Stanbar E. Austin in the NGAA Teurnal
- Scored 10 points against Stephen F. Austin in the NCAA Tournament
 Had six points against Kansas in the Big 12 Championship
- Scored five points against Carisas in the Big 12 Championship
- Finished with eight points and two blocks at Baylor
- Had six points, four rebounds, two assists and two blocks against Texas Tech
- Posted a season high 14 points with five rebounds against TCU
- Scored nine points on 4-of-5 shooting at lowa State
- Missed the home game against Kansas State with a knee sprain
- Scored four points at Texas Tech
- Had five points, four rebounds and two blocks against Oklahoma
- Scored five points with four assists against Oklahoma State
- Finished with seven points against Eastern Kentucky
- Scored eight points with five rebounds and four assists against Bethune Cookman
- Scored 11 points with eight rebounds and four assists against Stetson
- Started his first collegiate game against Northern Kentucky, finished with seven points

High School

- Led his team to the Northeast Ohio Conference Valley Division and a regional final appearance
- Averaged 26.5 points, 11.5 rebounds, 3.5 assists, 2.0 blocks and 2.0 steals as a junior
- Named Player of the Year for the Northeast Lakes District and by the Associated Press for Division I
- in Ohio for two consecutive years
- Named Player of the Year by Cleveland.com two years in a row
- Named to the Associated Press Division I All-Ohio Boys Basketball First Team for two consecutive years

Named to the Associated Press Division I All-Ohio Boys Basketball Second Team as a sophomore
 Has participated in the Nike Global Challenge, the LeBron James Skills Academy, the Kevin Durant Skills Academy and the NBA Top 100 camp

(V) @WVUHoops #HailWV

• Ranked in the Top 45 in the Class of 2015 by ESPN.com

							Ahmad,	Esa												
			Total		3-Point		F-Throw	s		Rebo	unds								Scori	ng
Season	gp-gs	min/avg	fg-fga	pct	fg-fga	pct	ft-fta	pct	off	def	tot	avg	pf	fo	ast	to	blk	stl	pts	avg
2015-16	34-34	617/18.1	54-121	.446	4-18	.222	53-85	.624	37	54	91	2.7	61	0	50	48	19	28	165	4.9
2016-17	11-11	249/22.6	50-98	.510	6-16	.375	37-56	.661	27	29	56	5.1	18	0	19	15	4	14	143	13.0
TOTAL	45-45	866/19.2	104-219	.475	10-34	.294	90-141	.638	64	83	147	3.3	79	0	69	63	23	42	308	6.8

MACIEJ BENDER 6-10 | 240 | F | Fr.

Mountain Mission School Warsaw, Poland



Maciej Bender Highs Season

Minute	s 12	Radford/12-20
Points	9	Miss. Valley St./11-14
Rebour	nds 4	three times
Assists	2	Manhattan/11-28
Turnov	ers 1	three times
Blocks	2	Radford/12-20
Steals	1	Mount St. Mary's/11-11
FGM	3	Miss. Valley St./11-14
FGA	5	Manhattan/11-28
FG%	1.000 (1-1)	two times
3FGM	1	Miss. Valley St./11-14
3FGA	1	four times
3FG%	1.000 (1-1)	Miss. Valley St./11-14
FTM	3	Western Carolina/12-7
FTA	4	two times
FT%	.750 (3-4)	Western Carolina/12-7

• Has appeared in nine career games

West Virginia (2016-17)

- Scored three points with four rebounds and two blocks against Radford
- Had four rebounds in five minutes against UMKC
- Scored five points in nine minutes of action against Western Carolina
- Had four points and two assists against Manhattan
- Scored four points and grabbed four rebounds against Illinois in the NIT Season Tip Off
- Scored nine points in 10 minutes against Mississippi Valley State
- Saw nine minutes of action in his first collegiate game against Mount St. Mary's

- Signed with WVU during the November signing period
- Played for Poland at the U20 European Championships Division B group in Chalkida, Greece in the summer of 2016
- Was invited to the Poland Senior National Team training camp and was the youngest player from Poland invited to the camp
- Had nine points and 10 rebounds against Russia
- Double double with 11 points and 10 rebounds against Iceland
- Had seven points and nine rebounds against Belarus
- Averaged 8.3 points and 7.7 rebounds during the U20 European Championships
- Attended Mountain Mission School in Grundy, Virginia
- Averaged 10.8 points and 7.0 rebounds per game as a senior
- Scored 390 points while shooting 51 percent from the field
- Played for coach Pawel Mrozik at Mountain Mission
- Averaged 12.5 points, 7.5 rebounds and 1.1 blocks per game as a junior
- Played on Poland's U18/19 team at the 2015 European Championships
- Averaged 7.4 points and 3.7 rebounds per game, shooting 51.2 percent from the field
- Played AAU basketball for the West Virginia Wildcats Select

							Bender, M	Maciej												
			Total		3-Point		F-Throw	s		Rebo	unds								Scori	ng
Season	gp-gs	min/avg	fg-fga	pct	fg-fga	pct	ft-fta	pct	off	def	tot	avg	pf	fo	ast	to	blk	stl	pts	avg
2016-17	9-0	78/8.7	10-22	.455	1-4	.250	8-14	.571	8	10	18	2.0	9	0	4	3	4	1	29	3.2
TOTAL	9-0	78/8.7	10-22	.455	1-4	.250	8-14	.571	8	10	18	2.0	9	0	4	3	4	1	29	3.2





JAMES BOLDEN 6-0 | 160 | G | r-Fr.

Holmes HS Covington, Ky.



James Bolden Highs

	500	13011
Minute	s 14	Mount St. Mary's/11-11
Points	9	VMI/12-10
Rebour	nds 4	Manhattan/11-28
Assists	2	New Hampshire/11-20
Turnov	ers 3	Manhattan/11-28
Blocks	1	Radford/12-20
Steals	2	Manhattan/11-28
FGM	3	VMI/12-10
FGA	5	three times
FG%	.667 (2-3)	two times
3FGM	3	VMI/12-10
3FGA	5	VMI/12-10
3FG%	.667 (2-3)	New Hampshire/11-20
FTM	i	Manhattan/11-28
FTA	2	two times
FT%	.500 (1-2)	Manhattan/11-28
	()	

• Has appeared in nine career games

West Virginia (2016-17)

- Finished with nine points on 3-of-5 shooting from 3-point range against VMI
- Scored five points against Western Carolina
- Had five points, four rebounds and two steals against Manhattan
- Scored six points on 2-of-3 shooting from 3 against New Hampshire
- Had five points against Mississippi Valley State
- Scored six points in his first collegiate game on 2-of-4 from 3-point range vs. Mount St. Mary's

West Virginia (2015-16)

• Sat out in 2015-16 after tearing the ACL in his right knee in September 2015

High School

Averaged 19.2 points, 4.8 rebounds and 3.9 assists per game and led Holmes High to a third straight
Ninth Region finals appearance

- Shot 46.3 percent from the floor, including 33.8 percent on 3-pointers (69 of 204)
- Finished career with 2,024 points, 464 rebounds, 402 assists and 227 steals
- Averaged 20.8 points, 3.9 rebounds, 3.4 assists and 1.8 steals as a junior

Led his team to the finals of the Ninth Region tournament, falling to eventual state champion
Covington Catholic

- Shot 35.2 percent from 3-point range and 82 percent at the free throw line
- One of three juniors to make the Louisville Courier-Journal's All-State First Team and one of two sophomores to make the first team in 2013. Made All-State First Team as a senior

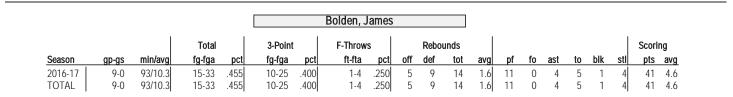
Named to the Lexington Herald-Leader's Boys All-State Basketball First Team as a senior, junior and sophomore

 Two-time Player of the Year by the Northern Kentucky Boys' Basketball Coaches Association and the Cincinnati Enquirer

- Three-time selection to the Kentucky All-State Basketball Team
- Averaged 18.5 points, 4.0 assists, 4.6 rebounds and 2.6 steals as a sophomore
 - Shot 42 percent from 3-point line and 80 percent from the foul line as a sophomore
 - Holmes High finished the 2012-13 season with a 32-3 record and a spot in Kentucky's Sweet 16 round

(7) @WVUHoops #HailWV

- Played for coach Mark Listerman
- Played AAU basketball for the Kentucky Travelers



JEVON CARTER

6-2 | 200 | G | Jr.

Proviso East HS Maywood, III.



Jevon Carter Highs

	Sea	ason	Ca	reer
Minutes	30	Radford/12-20	38	Baylor/2-28-15
Points	15	Radford/12-20	28	VMI/11-26-14
Rebounds	6	Illinois/11-24	7	Oklahoma/1-13-15
Assists	8	Miss. Valley St./11	14 8	three times
Turnovers	3	New Hampshire/	11-20 5	four times
Blocks	1	four times	3	Stephen F. Austin/3-18-16
Steals	6	two times	6	four times
FGM	5	three times	12	VMI/11-26-14
FGA	11	Miss. Valley St./11	14 16	Baylor/2-28-15
FG% 1.000 (5-5)	Radford/12-20	1.000 (5-5)	Radford/12-20-16
3FGM	2	five times	7	Baylor/2-28-15
3FGA	6	two times	13	Baylor/2-28-15
3FG% 1.000	(1-1)	Radford/12-20	1.000 (2-2)	Kansas/1-12-16
FTM	5	Virginia/12-3	7	N. Kentucky/11-13-15
FTA	6	Radford/12-20	7	two times
FT% 1.000 (5-5)	Virginia/12-3	1.000 (7-7)	N. Kentucky/11-13-15

• Has appeared in 81 games, starting 50 contests

West Virginia (2016-17)

- Preseason All-Big 12 Honorable Mention
- Scored 15 points on 5 of 5 shooting with five assists and three steals against Radford
- Had 10 points, six assists and three steals against UMKC
- Season high 13 points and match his career best with six steals against Western Carolina
- Finished with a team-high 11 points to go with five assists and three steals at Virginia
- Scored 10 points, had six rebounds and posted six steals in the NIT Season Tip Off against Illinois
- Scored 12 points to go with five steals against New Hampshire
- Had 10 points, eight assists and four steals against Mississippi Valley State
- Scored 10 points in the season opener against Mount St. Mary's

West Virginia (2015-16)

- Named to the All Big 12 Defensive Team
- Named to the Academic All Big 12 Men's Basketball First Team
- Started all 35 contests at point guard
- Averaged 9.5 points and 2.9 rebounds per game
- Led the team with 114 assists and 59 steals
- Was 11th in the Big 12 in assists per game
- Finished fourth in the Big 12 in steals per game (1.69)
- Was eighth in the Big 12 in assist-to-turnover ratio
- Led the team with a 27.7 minutes per game average
- Hit a team-high 44 3-point field goals
- Posted a season high 26 points on 6 of 9 shooting from 3 in the Big 12 Championship win over OU
- Finished with a career-high eight assists and seven points in the home win vs. Baylor
- Named Most Outstanding Player of the Chesapeake Energy Capital Classic
- Scored 21 points with three assists and five steals against UL Monroe
- Named to the all-tournament team at the Las Vegas Invitational
- Started the season opener vs. N. Kentucky, finishing with 24 points, six assists and five steals

West Virginia (2014-15)

- Named to the All-Big 12 Defensive Team
- Named to the Academic All-Big 12 Rookie Team
- Appeared in all 35 games, starting four contests
- Averaged 8.1 points and 2.3 rebounds per game
- Was second on the team with 62 assists
- Led the Mountaineers in steals with 67
- Set the WVU freshman record for steals (67)
- 67 steals tied for the eighth most in a season in school history
- Led WVU with 48 3-point field goals
- 11 games in double figures
- Had six steals in the NCAA Tournament against Maryland
- Made his first career start at Baylor and finished with a game-high 25 points
- Was 7-of-13 from 3 at Baylor, marking the 15th time a WVU player had 7 or more 3s in a game
- Had eight points vs. TCU, including the two game winning free throws with 0.9 seconds left in OT
- Named the Eddie Barrett Most Outstanding Player of the Chesapeake Energy Capital Classic
- Scored 28 points on 12-of-14 shooting in 17 minutes against VMI
- With 28 points, he was three points shy of tying the school record for points in a game by a WVU freshman

(V) @WVUHoops #HailWV

							Carter, J	evon												
			Total		3-Point		F-Throw	s		Rebo	ounds								Scori	ng
Season	gp-gs	min/avg	fg-fga	pct	fg-fga	pct	ft-fta	pct	off	def	tot	avg	pf	fo	ast	to	blk	stl	pts	avg
2014-15	35-4	832/23.8	95-264	.360	48-153	.314	47-61	.770	39	43	82	2.3	67	0	62	41	3	67	285	8.1
2015-16	35-35	970/27.7	111-290	.383	44-144	.306	67-90	.744	25	75	100	2.9	85	0	114	58	10	59	333	9.5
2016-17	11-11	290/26.4	37-83	.446	14-44	.318	19-23	.826	4	30	34	3.1	18	0	49	18	5	35	107	9.7
TOTAL	81-50	2092/25.8	243-637	.381	106-341	.311	133-174	.764	68	148	216	2.7	170	0	225	117	18	161	725	9.0
				•		•		•												





CHASE HARLER

6-3 | 200 | G | Fr. Wheeling Central Catholic HS Moundsville, W.Va.



Chase Harler Highs

Season

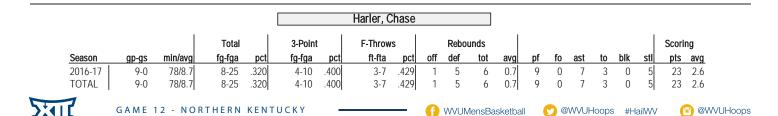
Minute	s 14	two times
Points	9	New Hampshire/11-20
Rebou	nds 2	Mount St. Mary's/11-11
Assists	2	three times
Turnov	ers 1	three times
Blocks	0	
Steals	2	New Hampshire/11-20
FGM	3	New Hampshire/11-20
FGA	5	New Hampshire/11-20
FG%	1.000 (1-1)	Miss. Valley St./11-14
3FGM	3	New Hampshire/11-20
3FGA	5	New Hampshire/11-20
3FG%	.600 (3-5)	New Hampshire/11-20
FTM	1	three times
FTA	2	three times
FT%	.500 (1-2)	three times

• Has appeared in nine career games

West Virginia (2016-17)

- Scored two points against Radford
- Had four points in five minutes against UMKC
- Scored three points and had two assists against Manhattan
- Had nine points on 3-of-5 shooting from 3-point range against New Hampshire
- Scored first career basket against Mississippi Valley State and finished with three points
- Scored one free throw against Mount St. Mary's in his collegiate debut

- Came to West Virginia from Wheeling Central HS
- \bullet Signed with the Mountaineers during the November signing period
- Two-time West Virginia Gatorade Boys Basketball Player of the Year
- Averaged 24.4 points, 6.7 rebounds, 2.4 assists and 1.4 blocks per game as a senior
- USA Today American Family Insurance All-USA West Virginia Player of the Year
- Three-time West Virginia First Team All-State selection
- Led Wheeling Central to the Class A W.Va. state championship finals
- Helped the Maroon Knights to the 2014 championship and a runner-up finish in 2015
- Appeared in the North-South Boys Basketball game
- Captain of the Class A All-State Team
- Three-time selection to the All-OVAC First Team
- Played for coach Mel Stephens
- Set the school record for career points in his junior year
- Averaged 24.5 points, 6.0 rebounds, 4.0 assists and 1.7 blocks per game as a junior
- Played AAU basketball with the West Virginia Wildcats Select
- Averaged 22 points, seven rebounds and four assists on Wheeling Central's Class A state championship winning team as a sophomore



SAGABA KONATE

6-8 | 250 | F | Fr. Kennedy Catholic HS

Bamako, Mali



Sagaba Konate Highs

Season

Minute	es 19	Miss. Valley St./11-14
Points	11	Mount St. Mary's/11-11
Rebou	nds 6	Mount St. Mary's/11-11
Assists	2	two times
Turnov	/ers 3	Miss. Valley St./11-14
Blocks	4	Western Carolina/12-7
Steals	3	New Hampshire/11-20
FGM	4	Miss. Valley St./11-14
FGA	8	two times
FG%	1.000 (1-1)	UMKC/12-17
3FGM	0	
3FGA	0	
3FG%	.000	
FTM	5	Mount St. Mary's/11-11
FTA	6	Mount St. Mary's/11-11
FT%	1.000 (2-2)	UMKC/12-17

• Has appeared in 10 career games

West Virginia (2016-17)

- Had three points and a block against Radford
- Finished with four points and two steals against UMKC
- Had five points, four rebounds, four blocks and two steals in 13 minutes vs. Western Carolina
- Had seven points, four rebounds and two blocks against Manhattan
- Scored five points and grabbed four steals against Illinois in the NIT Season Tip Off
- Made his first collegiate start and had three steals against New Hampshire
- Finished with eight points, five rebounds and three blocks against Mississippi Valley State
- Scored 11 points and grabbed six rebounds in his first collegiate game against Mount St. Mary's

- Signed with West Virginia during the November signing period
- Came to West Virginia from Kennedy Catholic HS in Hermitage, Pennsylvania
- Led Kennedy Catholic to its first Pennsylvania state championship in 15 years in 2016
- \bullet Scored 17 points, grabbed 22 rebounds and blocked two shots in the finals against MC&S
- Averaged 15.5 points, 11.1 rebounds and 2.2 blocks per game as a senior
- Pennsylvania Class A State Player of the Year
- Scored 27 points and grabbed 27 rebounds against Lincoln Park Charter
- Had 14 points and 15 rebounds against Constitution
 - Averaged 16.3 points, 10.5 rebounds and 2.9 blocks per game as a junior
 - Played for coach Rick Mancino
 - Helped lead Kennedy Catholic to a 24-5 record as a junior
 - Came to the United States prior to his junior year
 - Played AAU Basketball for the Penn Ohio Athletic Club

							Konate, S	agaba	3											
			Total		3-Point		F-Throw	s		Rebo	unds								Scori	ng
Season	gp-gs	min/avg	fg-fga	pct	fg-fga	pct	ft-fta	pct	off	def	tot	avg	pf	fo	ast	to	blk	stl	pts	avg
2016-17	11-1	106/9.6	18-39	.462	0-0	.000	11-21	.524	11	18	29	2.6	16	0	4	11	16	6	47	4.3
TOTAL	11-1	106/9.6	18-39	.462	0-0	.000	11-21	.524	11	18	29	2.6	16	0	4	11	16	6	47	4.3





James Long Highs

	Sea	ason	Ca	reer
Minutes	12	Western Carolina/	12-7 12	Western Carolina/12-7-16
Points	10	Manhattan/11-28	10	Manhattan/11-28-16
Rebounds	1	two times	1	three times
Assists	2	New Hampshire/1	l-20 2	New Hampshire/11-20-16
Turnovers	1	two times	1	two times
Blocks	0		0	
Steals	3	New Hampshire/1	I-20 3	New Hampshire/11-20-16
FGM	3	Manhattan/11-28	3	Manhattan/11-28-16
FGA	4	Manhattan/11-28	4	Manhattan/11-28-16
FG% .750	(3-4)	Manhattan/11-28	1.000 (1-1)	three times
3FGM	2	three times	2	three times
3FGA	3	two times	3	two times
3FG% 1.000	(2-2)	two times	1.000 (2-2)	two times
FTM	2	Manhattan/11-28	2	Manhattan/11-28-16
FTA	3	Manhattan/11-28	3	Manhattan/11-28-16
FT% .667	(2-3)	Manhattan/11-28	.667 (2-3)	Manhattan/11-28-16

• Has appeared in 19 games at WVU

West Virginia (2016-17)

- Scored six points on 2-of-2 shooting from 3 against UMKC
- Had a career best 10 points in eight minutes against Manhattan
- Scored six points on 2-of-2 from 3 to go with three steals against New Hampshire
- Had two steals in seven minutes against Mississippi Valley State
- Played three minutes in the opener against Mount St. Mary's

West Virginia (2015-16)

• Did not see game action

West Virginia (2014-15)

- Saw action in 10 games
- Scored three points on 1-of-1 from 3-point range against Virginia Tech
- Saw three minutes of action against Wofford
- Played one minute at Northern Kentucky
- Had two points with a rebound against College of Charleston
- Scored two points against VMI in five minutes of action
- Played two minutes vs. George Mason
- Played two minutes against Lafayette

West Virginia (2013-14)

• Sat out due to NCAA transfer rules

Wofford

- Played in seven games at Wofford during the 2012-13 season
- Went 1 of 2 from the free throw line against Elon

- Played three seasons at Woodberry Forest School in Virginia
- Scored 1,300 points in his career
- Named All-Conference as a senior, averaging 18.0 points and four assists per game
- Averaged 16.0 points per game as a junior, earning All Conference honors
 - As a sophomore, averaged 15.0 points per game and was named All-Conference
 - Also ran cross country during his sophomore year as his team captured the state championship
 - Spent freshman year at Hargrave Military Academy, where he played football and basketball

							Long, Ja	ames												
			Total		3-Point		F-Throw	s		Rebo	unds								Scori	ng
Season	gp-gs	min/avg	fg-fga	pct	fg-fga	pct	ft-fta	pct	off	def	tot	avg	pf	fo	ast	to	blk	stl	pts	avg
2014-15	10-0	21/2.1	3-6	.500	1-3	.333	0-0	.000	1	1	2	0.2	2	0	0	0	0	0	7	0.7
2016-17	9-0	63/7.0	7-17	.412	6-13	.462	2-3	.667	1	1	2	0.2	6	0	3	2	0	7	22	2.4
TOTAL	19-0	84/4.4	10-23	.435	7-16	.438	2-3	.667	2	2	4	0.2	8	0	3	2	0	7	29	1.5







Brewster Academy Huntington Prep



Eliiah Macon Highs

Sea	ason 🖌 C	areer
Minutes 17	two times 24	two times
Points 11	Western Carolina/12-7 18	Stetson/11-20-15
Rebounds 7	UMKC/12-17 10	Bethune-Cookman/11-23-15
Assists 1	five times 3	Baylor/2-28-15
Turnovers 1	five times 4	Virginia/12-8-15
Blocks 3	Mount St. Mary's/II-II 3	three times
Steals 1	four times 2	three times
FGM 3	four times 8	Stetson/11-20-15
FGA 7	Radford/12-20 8	five times
FG% 1.000 (1-1)	Manhattan/11-28 1.000 (8-8)	Stetson/11-20-15
3FGM 0	0	
3FGA O	0	
3FG% .000	.000	
FTM 5	Western Carolina/12-7 5	two times
FTA 7	Western Carolina/12-7 8	Baylor/2-7-15
FT% 1.000 (3-3)	Illinois/11-24 1.000 (5-5)	Wofford/12-22-14

• Has played in 78 games, starting 12 contests

West Virginia (2016-17)

- Had eight points and seven rebounds in 15 minutes against UMKC
- Scored eight points and had six rebounds against VMI
- Posted a season-high 11 points against Western Carolina
- Had nine points and six rebounds in 12 minutes in the NIT Season Tip-Off against Illinois
- Scored six points against Mississippi Valley State
- Started and scored five points in the opener against Mount St. Mary's

West Virginia (2015-16)

- Played in all 35 games, starting one contest
- Averaged 4.5 points and 3.0 rebounds per game
- Shot 52.6 percent from the field
- Had 16 blocks and 12 steals
- Averaged 13.2 minutes per contest
- Scored six points against Kansas in the Big 12 Championship
- Made his first start of the season against Texas Tech and finished with eight points
- Scored four points at Kansas
- Grabbed seven rebounds against Kansas State
- Scored eight points against Texas
- Had nine points and grabbed four rebounds at Oklahoma
- Scored nine points with five rebounds in the win at Kansas State
- Scored nine points at Virginia Tech
- Scored 12 points against Marshall
- Had eight points and five rebounds against UL Monroe
- Scored five points with two blocks against Richmond
- First career double-double with 13 points and 10 rebounds against Bethune-Cookman
- Scored a career-high 18 points (8-of-8 from the field) with seven rebounds against Stetson

West Virginia (2014-15)

- Named to the Academic All-Big 12 Men's Basketball Second Team
- Played in 34 games, starting one contest
- Averaged 4.3 points and 2.7 rebounds per game
- Averaged 13.1 minutes per contest
- Shot 45.8 percent from the field
- Had 25 assists, 16 blocks and 10 steals
- Team wore RMP patch on their uniforms in memory of his mother, Renai Payne, who passed away on Nov. 16 after a courageous battle with cancer
- Scored eight points with four rebounds against Oklahoma State
- · Scored nine points and had five rebounds at Baylor
- Made his first career start at Oklahoma, finished with eight points
- Scored nine points in nine minutes against Oklahoma
- First game in double figures (11 points) against Wofford
- Had six points with seven rebounds and two blocks against UConn in Puerto Rico Tip Off Champ.
- Scored nine points against George Mason
- Scored five points against Monmouth in his first game as a Mountaineer

West Virginia (2013-14)

Sat out from competition

							Macon, E	Elijah												
			Total		3-Point		F-Throws	s		Rebo	ounds								Scorii	ng
Season	gp-gs	min/avg	fg-fga	pct	fg-fga	pct	ft-fta	pct	off	def	tot	avg	pf	fo	ast	to	blk	stl	pts	avg
2014-15	33-1	433/13.1	55-120	.458	0-0	.000	31-60	.517	42	46	88	2.7	63	1	25	41	16	10	141	4.3
2015-16	35-1	462/13.2	60-114	.526	0-0	.000	37-80	.463	43	62	105	3.0	68	3	18	33	16	12	157	4.5
2016-17	10-10	129/12.9	20-39	.513	0-0	.000	16-27	.593	16	15	31	3.1	14	0	5	5	3	4	56	5.6
TOTAL	78-12	1024/13.1	135-273	.495	0-0	.000	84-167	.503	101	123	224	2.9	145	4	48	79	35	26	354	4.5





DAXTER MILES JR. 6-3 | 200 | G | Jr.

Notre Dame Prep Dunbar HS Baltimore, Md.



Daxter Miles Jr. Highs

	Sea	ison	Ca	reer
Minutes	20	Temple/11-25	42	Kansas/3-3-15
Points	20	VMI/12-10	23	Kansas/3-3-15
Rebounds	3	Manhattan/11-28	6	two times
Assists	3	four times	5	Baylor/2-28-15
Turnovers	2	VMI/12-10	4	Kansas/3-3-15
Blocks	1	Western Carolina/	12-7 1	five times
Steals	4	UMKC/12-17	6	San Diego St./11-27-15
FGM	6	VMI/12-10	8	two times
FGA	11	UMKC/12-17	15	Kansas/3-3-15
FG% 1.000	(3-3)	Virginia/12-3	1.000 (3-3)	Virginia/12-3-16
3FGM	5	VMI/12-10	5	three times
3FGA	6	two times	10	Texas Tech/3-2-16
3FG% 1.000	(1-1)	two times	1.000 (2-2)	Oklahoma State/2-21-15
FTM	3	VMI/12-10	4	two times
FTA	6	VMI/12-10	8	two times
FT% 1.000 (2-2)	Manhattan/11-28	1.000 (3-3)	two times

• Has played in 75 games, starting 70 of those contests

West Virginia (2016-17)

- Preseason All-Big 12 Honorable Mention
- Had 12 points, three assists and four steals against UMKC
- Scored a season high 20 points on 5 of 6 shooting from 3 point range against VMI
- Finished with seven points on 3-of-3 shooting at Virginia
- Scored 11 points against Manhattan
- Had eight points, two assists and three steals in his first game of the season against Illinois

West Virginia (2015-16)

- Named to the Academic All Big 12 Men's Basketball First Team
- Averaged 9.4 points and 2.1 rebounds per game
- Averaged 24.9 minutes per contest
- Shot 42.7 percent from the field
- Made 40 3 point field goals
- Had 43 assists and 46 steals
- Ranked 11th in the Big 12 in steals per game (1.44)
- Scored 15 points on 5 of 10 shooting from 3 point range against Texas Tech
- Missed the Texas and Oklahoma games with a strained right hamstring
- Had a season-high 20 points, including 4-of-5 from 3-point range, in the home win vs. Baylor
- Scored II points at Texas Tech and at Iowa State
- Missed the first game of his career against Oklahoma State with a sore ankle
- Scored 14 points, including 3-of-5 from 3-point range, at TCU
- Scored 12 points against Eastern Kentucky
- Had 14 points and five steals against Marshall
- Scored 18 points on 4-of-7 shooting from 3 against UL Monroe
- Scored 18 points with four steals against Kennesaw State
- Named to the all-tournament team at the Las Vegas Invitational
- Scored 14 points and had six steals in the win over San Diego State
- Had 14 points against Bethune Cookman
- Scored 13 points against Stetson
- Scored 19 points with three assists and four steals in the opener against Northern Kentucky

West Virginia (2014-15)

- Started all 35 games as a true freshman
- Named to the Academic All Big 12 Rookie Team
- Averaged 7.3 points and 2.3 rebounds per game
- Averaged 20.5 minutes per contest
- Hit 41 3-point field goals
- Had 34 assists and 38 steals
- Recorded double figures in 15 games
- Scored 12 points against Maryland in the NCAA Tournament
- Had 10 points against Buffalo in the NCAA Tournament
- Had 11 points against Baylor in the Big 12 Championship
- Scored 15 points against Oklahoma State
- Had a career-high 23 points at Kansas
- Had 12 points to go with five steals and three assists in the win over Texas
- Scored 12 points with three steals against Texas Tech
- Scored 10 points, including the game-tying basket at the end of regulation against TCU
- Scored 10 points in the win over UConn in the Puerto Rico Tip-Off Championship


						Miles Jr., Daxter														
			Total		3-Point		F-Throw	s		Rebo	unds								Scori	ng
Season	gp-gs	min/avg	fg-fga	pct	fg-fga	pct	ft-fta	pct	off	def	tot	avg	pf	fo	ast	to	blk	stl	pts	avg
2014-15	35-35	718/20.5	93-228	.408	41-115	.357	28-53	.528	40	40	80	2.3	89	1	34	25	2	38	255	7.3
2015-16	32-30	797/24.9	106-248	.427	40-132	.303	50-83	.602	24	44	68	2.1	85	1	43	43	2	46	302	9.4
2016-17	8-5	135/16.9	27-50	.540	14-28	.500	8-16	.500	6	7	13	1.6	14	0	16	6	1	13	76	9.5
TOTAL	75-70	1650/22.0	226-526	.430	95-275	.345	86-152	.566	70	91	161	2.1	188	2	93	74	5	97	633	8.4





TEYVON MYERS

6-2 | 185 | G | Sr. Williston State College Grover Cleveland HS Brooklyn, N.Y.



Teyvon Myers Highs

	Sea	ason	Car	eer
Minut	es 22	Temple/11-25	22	Temple/11-25-16
Points	s 15	Temple/11-25	15	Temple/11-25-16
Rebou	unds 4	Miss. Valley St./11-1	4 4	Miss. Valley St./11-14-16
Assist	s 2	three times	3	Texas Tech/1-23-16
Turno	vers 3	Temple/11-25	3	Temple/11-25-16
Blocks	1	VMI/12-10	1	VMI/12-10-16
Steals	3	Western Carolina/	12-7 3	Western Carolina/12-7-16
FGM	7	Temple/11-25	7	Temple/11-25-16
FGA	11	Temple/11-25	11	Temple/11-25-16
FG%	.750 (3-4)	West. Carolina/12-7	7 1.000 (2-2)	two times
3FGM	2	two times	2	three times
3FGA	3	two times	5	Bethune-Cookman/11-23-15
3FG%	1.000 (1-1)	three times	1.000 (1-1)	five times
FTM	5	VMI/12-10	5	VMI/12-10-16
FTA	6	VMI/12-10	6	VMI/12-10-16
FT%	1.000 (2-2)	three times	1.000 (4-4)	two times

• Has played in 40 games, starting four contests

West Virginia (2016-17)

- Had 10 points against UMKC
- Scored nine points against VMI
- Finished with 10 points and three steals against Western Carolina
- Scored six points with two assists at Virginia
- Posted a career-high 15 points on 7-of-11 shooting against Temple in the NIT Season Tip-Off
- Scored eight points against Illinois in the NIT Season Tip-Off
- Had 11 points of 5-of-8 shooting in 16 minutes against New Hampshire
- Scored a career best 12 points against Mississippi Valley State
- Scored eight points in the season opener against Mount St. Mary's

West Virginia (2015-16)

- Averaged 2.4 points and 0.8 rebounds per game
- Averaged 8.6 minutes per game
- Had 15 assists and seven steals
- Hit nine 3-point field goals
- Finished with seven points in the win at Oklahoma State
- Started and finished with two points against lowa State
- Started and scored two points against Oklahoma
- Made his first collegiate start at Texas and finished with six points
- Scored two points at Kansas and against TCU
- Was 2-of-2 from the field for five points in the win at Iowa State
- Scored seven points with three rebounds in eight minutes against Kansas State
- Finished with three assists in five minutes at Texas Tech
- Had four points playing a season high 18 minutes against Oklahoma State
- Scored four points at Kansas State
- Had five points against Eastern Kentucky
- Scored five points against UL Monroe
- Had 10 points against Bethune Cookman
- Scored three points against Stetson

Prior to West Virginia

- Previously attended Williston State College in Williston, North Dakota
- Leading scorer in junior college at 25.0 points per game on 45.4 percent shooting in 2014-15
- Shot 36.7 percent (77-of-210) from 3-point range and 85.2 percent (195-of-229) from the free throw line
- Averaged 4.0 rebounds and 3.4 assists per game, and recorded 46 steals in 30 games

Reached double figures in every game and had a season-high 55 points against North Dakota State
College of Science

- Had 22 games of 20 points or more and seven games with 30 or more points
- Started 28 of 38 contests and led Williston to a school record 25 regular season wins and a national ranking of No. 14
- Region 13 Division I NJCAA All Region Team
- Honorable Mention All-American by NJCAA
- Previously attended Allan Hancock College in Santa Maria, California
- Averaged 26.5 points per game
- Shot 44.1 percent from the field, 37.0 percent from 3-point range and 84.0 percent from the free

						Myers, Teyvon														
			Total		3-Point		F-Throw	s		Rebo	unds								Scori	ng
Season	gp-gs	min/avg	fg-fga	pct	fg-fga	pct	ft-fta	pct	off	def	tot	avg	pf	fo	ast	to	blk	stl	pts	avg
2015-16	29-4	249/8.6	21-59	.356	9-29	.310	18-23	.783	4	18	22	0.8	23	0	15	16	0	7	69	2.4
2016-17	11-0	182/16.5	35-72	.486	8-13	.615	19-25	.760	6	12	18	1.6	16	0	12	12	1	10	97	8.8
TOTAL	40-4	431/10.8	56-131	.427	17-42	.405	37-48	.771	10	30	40	1.0	39	0	27	28	1	17	166	4.2





TARIK PHILLIP

6-3 | 195 | G | Sr.

Independence CC Queen City Prep (N.C.) Brooklyn, N.Y.



Tarik Phillip Highs

	Sea	ason	Ca	reer
Minutes	29	Temple/11-25	34	Oklahoma/2-20-16
Points	13	two times	22	lowa State/2-22-16
Rebounds	5	two times	5	six times
Assists	5	three times	10	Stetson/11-20-15
Turnovers	3	two times	6	Stephen F. Austin/3-18-16
Blocks	0		3	TCU/3-10-16
Steals	5	Western Carolina/12-7	5	two times
FGM	5	Radford/12-20	6	three times
FGA	9	two times	11	Texas/2-16-16
FG% 1.000	(4-4)	Miss. Valley St./11-141.000) (2-2)	four times
3FGM	2	three times	6	lowa State/2-22-16
3FGA	4	UMKC/12-17	8	lowa State/2-22-16
3FG% 1.000) (1-1)	Miss. Valley St./11-141.000) (2·2)	Marshall/12-17-15
FTM	4	New Hampshire/11-20	8	two times
FTA	6	New Hampshire/11-20	9	three times
FT% 1.000	(2-2)	Mount St. Mary's/11-111.00	00 (8-8)	LSU/12-4-14

• Has appeared in 80 games, making six career starts

West Virginia (2016-17)

- Scored 13 points with five assists, four rebounds and two steals against Radford
- Finished with eight points, five assists and five steals against Western Carolina
- Had seven points and two assists at Virginia
- Scored 13 points against Temple in the NIT Season Tip-Off
- Had seven points and two steals against Illinois in the NIT Season Tip-Off
- Had 10 points, five rebounds, four assists and two steals against New Hampshire
- Scored nine points with five rebounds against Mississippi Valley State
- Made first career start against Mount St. Mary's and finished with nine points

West Virginia (2015-16)

- Appeared in all 35 contests
- Averaged 9.3 points and 2.5 rebounds per game
- Shot 41.7 percent from the field and 40.9 percent from 3-point range
- Shot 70.5 percent from the free throw line with a team-leading 103 made free throws
- Had 98 assists and 53 steals
- Averaged 22.3 minutes per game off the bench
- Was eighth in the Big 12 in steals per game (1.51)
- Finished 14th in the Big 12 in free throw percentage
- Finished with 13 points and three blocks against TCU in the Big 12 Championship
- Scored 11 points at Baylor
- Had 13 points against Texas Tech
- Scored a career-high 22 points, including 6-of-8 from 3-point range, against lowa State
- Posted a team high 17 points against Oklahoma
- Had 19 points and four assists at Texas
- Scored 11 points at Kansas
- Had nine points and seven assists in the win at Iowa State
- Had 15 points at Florida, including three 3-point field goals
- Scored 20 points, including eight points in the final 58 seconds, in the win at Texas Tech
- Had seven points, five rebounds, two assists, one block and three steals at Oklahoma
- Scored a career-high 18 points with three assists in the win at TCU
- Posted 14 points, including the go-ahead basket, in the double-overtime win at Kansas State
- Scored 12 points at Virginia Tech
- Had nine points and five assists against Eastern Kentucky
- Scored 11 points with four assists against Marshall
- Had 10 points and four assists against UL Monroe
- Registered a career-high 10 assists against Stetson

West Virginia (2014-15)

- Appeared in 34 games as a sophomore
- Averaged 4.1 points per contest
- Shot 46.9 percent from the field
- Averaged 12.9 minutes per game
- Had 28 assists and 38 steals
- Had six points and four rebounds against Maryland in the NCAA Tournament
- Scored nine points against Buffalo in the NCAA Tournament, including a late 3 to help seal the win
- Had eight points with three assists against Oklahoma State
- Scored a season-high 13 points at Kansas

							Phillip,	Tarik												
			Total		3-Point		F-Throw	s		Rebo	ounds								Scori	ng
Season	gp-gs	min/avg	fg-fga	pct	fg-fga	pct	ft-fta	pct	off	def	tot	avg	pf	fo	ast	to	blk	stl	pts	avg
2014-15	34-0	439/12.9	45-96	.469	6-28	.214	42-61	.689	21	30	51	1.5	49	0	28	33	2	38	138	4.1
2015-16	35-0	782/22.3	93-223	.417	36-88	.409	103-146	.705	24	63	87	2.5	87	3	98	71	9	53	325	9.3
2016-17	11-6	228/20.7	33-66	.500	10-25	.400	13-24	.542	6	29	35	3.2	15	0	32	12	0	22	89	8.1
TOTAL	80-6	1449/18.1	171-385	.444	52-141	.369	158-231	.684	51	122	173	2.2	151	3	158	116	11	113	552	6.9







Logan Routt Highs

	269	ison
Minute	es 5	two times
Points	4	UMKC/12-17
Rebou	inds 3	two times
Assists	; 1	Western Carolina/12-7
Turno	vers 1	two times
Blocks	1	New Hampshire/11-20
Steals	0	
FGM	1	three times
FGA	2	Manhattan/11-28
FG%	1.000 (1-1)	two times
3FGM	0	
3FGA	0	
3FG%	.000	
FTM	2	UMKC/12-17
FTA	2	three times
FT%	1.000 (2-2)	UMKC/12-17

• Has appeared in eight career games

West Virginia (2016-17)

- Had one points in two minutes of action against Radford
- Scored four points with three rebounds and two blocks in three minutes vs. UMKC
- Played five minutes against Western Carolina
- Scored three points and grabbed three rebounds in five minutes of action vs. Manhattan
- Played three minutes against Illinois in the NIT Season Tip-Off
- Scored his first collegiate basket against New Hampshire
- Played three minutes in his first collegiate game vs. Mississippi Valley State

West Virginia (2015-16)

• Sat out his freshman season from competition

In High School

- Tallied 1,089 career points at Cameron High
- Scored 493 points as a senior
 - Averaged 20 points, four assists, 14 rebounds and six blocks per game
 - Set school records for blocks in a season (146) and career (325)
 - Shot 66 percent from the field
 - Had 22 double-doubles and three triple-doubles
 Mason-Dixon Co-Player of the Year

 - Named an OVAC All-Star and North-South All-Star
 - All-State Class A First Team
 - All-USA Today Team Second Team selection
 - Played for coach Chad ClutterPlayed AAU basketball for the West Virginia Reign
 - Was a three-year starter at quarterback
 - Captain who was named honorable mention all-state
 - Recorded 13 wins as a starter
 - Played baseball for three years in high school
 - Earned OVAC First-Team honors
- Was OVAC Player of the Year Runner-Up
- Had eight career home runs and hit .380 as a junior
- Earned third team all-state honors


							Routt, L	ogan												
			Total		3-Point		F-Throw	s		Rebo	unds								Scori	ng
Season	gp-gs	min/avg	fg-fga	pct	fg-fga	pct	ft-fta	pct	off	def	tot	avg	pf	fo	ast	to	blk	stl	pts	avg
2016-17	8-0	26/3.3	3-4	.750	0-0	.000	4-6	.667	7	4	11	1.4	6	0	1	2	3	0	10	1.3
TOTAL	8-0	26/3.3	3-4	.750	0-0	.000	4-6	.667	7	4	11	14	6	0	1	2	3	0	10	1.3



BRANDON WATKINS

6-9 | 225 | F | Sr.

Grady HS Decatur, Ga.



Brandon Watkins Highs

	Sea	ason	Car	eer
Minute	s 22	Temple/11-25	25	Marshall/12-14-13
Points	12	UMKC/12-17	14	Kansas State/2-11-
Rebour	nds 10	VMI/12-10	11	Marshall/12-14-13
Assists	1	four times	2	two times
Turnov	ers 1	five times	4	Marshall/12-14-14
Blocks	2	two times	5	Texas/1-13-14
Steals	2	three times	2	six times
FGM	4	three times	6	two times
FGA	9	Miss. Valley St.	/11-14 11	Texas/3-13-14
FG%	1.000 (4-4)	UMKC/12-17	1.000 (4-4)	UMKC/12-17-16
3FGM	0		0	
3FGA	0		0	
3FG%	.000		.000	
FTM	5	VMI/12-10	5	VMI/12-10-16
FTA	7	VMI/12-10	7	VMI/12-10-16
FT%	.800 (4-5)	UMKC/12-17	2-2 (1.000)	three times

• Has played in 88 career games, making one start

West Virginia (2016-17)

- Had seven points and five rebounds in 11 minutes of action vs. Radford
- Posted a season high 12 points on 4 of 4 shooting in 10 minutes against UMKC
- Registered his first double-double of the season with 11 points and 10 rebounds against VMI

-15

- Scored six points with three rebounds and two steals at Virginia
- Posted seven points with two steals against Manhattan
- Scored six points on 3-of-3 shooting from the field against Illinois in the NIT Season Tip-Off
- Had eight points, seven rebounds and two blocks against Mississippi Valley State
 Scored nine points and grabbed eight rebounds in 12 minutes against Mount St. Mary's

West Virginia (2015-16)

- Played in 23 contests
- Scored 14 points and grabbed 24 rebounds
- Blocked six shots
- Missed the first six games recovering from off-season knee surgery
- Scored two points at Florida
- Had two points and two rebounds against Oklahoma State
- Grabbed five rebounds and had two blocks in the win at TCU
- Scored six points with six rebounds in his first game back against Kennesaw State

West Virginia (2014-15)

- Named to the Academic All-Big 12 Men's Basketball Second Team
- Played in 23 games before a knee injury sidelined him for the remainder of the season
- Averaged 1.9 points and 1.4 rebounds per game
- Blocked 14 shots
- Finished with a career-high 14 points and nine rebounds in 17 minutes in the win over Kansas State
- Had two blocks at Oklahoma
- Scored two points against Texas Tech
- Had four points and four rebounds at Texas Tech
- Finished with six points and eight rebounds in seven minutes at TCU
- Missed the first seven games due to illness
- Returned for the LSU game and finished with two points and two blocks

West Virginia (2013-14)

- Played in 32 games, making one start
- Averaged 11.3 minutes per game
- Averaged 2.7 points and 2.8 rebounds per contest
- Shot 45.2 percent from the field
- Led West Virginia in blocks with 24
- Team highs of 10 points and seven rebounds against Texas in Big 12 Championship
- Scored four points against TCU
- Grabbed five rebounds against lowa State
- Had six rebounds, five blocks and four points against Texas
- Finished with five points and eight rebounds at Texas Tech
- Made his first career start vs. William & Mary, finished with two points and four rebounds
- Had eight rebounds, three blocks and two steals in 16 minutes against Purdue
- Named Most Outstanding Player of the Chesapeake Energy Capital Classic
- First career double-double with 12 points and 11 rebounds against Marshall

							Watkins, B	rando	n											
			Total		3-Point		F-Throws	s		Rebo	ounds								Scori	ng
Season	gp-gs	min/avg	fg-fga	pct	fg-fga	pct	ft-fta	pct	off	def	tot	avg	pf	fo	ast	to	blk	stl	pts	avg
2013-14	32-1	361/11.3	38-84	.452	0-0	.000	9-25	.360	38	51	89	2.8	78	3	10	10	24	11	85	2.7
2014-15	23-0	154/6.7	19-41	.463	0-0	.000	6-14	.429	21	12	33	1.4	27	0	4	15	14	5	44	1.9
2015-16	23-0	125/5.4	6-18	.333	0-0	.000	2-6	.333	10	14	24	1.0	30	0	4	10	6	1	14	0.6
2016-17	10-0	139/13.9	31-47	.660	0-0	.000	12-23	.522	19	27	46	4.6	13	0	4	5	8	10	74	7.4
TOTAL	88-1	779/8.9	94-190	.495	0-0	.000	29-68	.426	88	104	192	2.2	148	3	22	40	52	27	217	2.5







Lamont West Highs Season

		260	13011
Minut	es	18	New Hampshire/11-20
Points	<i>.</i>	13	New Hampshire/11-20
Rebou	unds	8	Mount St. Mary's/11-11
Assist	s	3	New Hampshire/11-20
Turno	vers	2	UMKC/12-17
Blocks		1	five times
Steals		1	six times
FGM		5	New Hampshire/11-20
FGA		8	two times
FG%	.750 (2	3-4)	Virginia/12-3
3FGM		2	three times
3FGA		5	UMKC/12-17
3FG%	.667 (2-3)	two times
FTM		6	Manhattan/11-28
FTA		8	Manhattan/11-28
FT%	1.000 (4	4-4)	Miss. Valley St./11-14

• Has played in 11 career games

West Virginia (2016-17)

- Finished with 10 points in 12 minutes against UMKC
- Had seven points in nine minutes against VMI
- Scored eight points, including two 3 pointers, in nine minutes at Virginia
- Had six points on 6 of 8 shooting from the free throw line against Manhattan
- Scored seven points in nine minutes against Illinois in the NIT Season Tip-Off
- Had 13 points on 5-of-8 shooting and three assists in 18 minutes against New Hampshire
- Scored 12 points in nine minutes against Mississippi Valley State
- Scored seven points and grabbed eight rebounds vs. Mount St. Mary's in his first collegiate game

West Virginia (2015-16)

• Sat out his first season from competition

In High School

Averaged 17.8 points, 7.7 rebounds, 1.4 assists and 2.6 blocks per game at Miller Grove High in Lithonia, Georgia

- Shot 59 percent from the field and 73 percent from the free throw line
- Led Miller Grove to a 27-4 record and a 14-0 mark in Region 6-AAAAA, falling shy of the Class AAAAA state championship
- Had double doubles with 11 points and 12 rebounds against Druid Hills and 14 points and 10 rebounds against Southwest DeKalb
- Played for coach Sharman White
- Earned a spot on the 2015 DeKalb County Boys' All-Star team
- Earned Class AAAAA Georgia All-State Honorable Mention honors

Previously attended Withrow High in Cincinnati, the same school as current Mountaineer Devin
Williams

(V) @WVUHoops #HailWV

							West, La	mont												
			Total		3-Point		F-Throw	s		Rebo	unds								Scorii	ng
Season	gp-gs	min/avg	fg-fga	pct	fg-fga	pct	ft-fta	pct	off	def	tot	avg	pf	fo	ast	to	blk	stl	pts	avg
2016-17	11-0	125/11.4	25-56	.446	9-27	.333	20-27	.741	12	15	27	2.5	19	0	9	4	5	6	79	7.2
TOTAL	11-0	125/11.4	25-56	.446	9-27	.333	20-27	.741	12	15	27	2.5	19	0	9	4	5	6	79	7.2



Game #1

No. 20/18 West Virginia 87, Mount St. Mary's 59 Nov. 11, 2016 • WVU Coliseum

Morgantown, W.Va.

	unt St. Mary's 59 • 0-1		Total	3-Ptr		Rel	bound	is							
**	Plaver		EG-EGA	FG-FGA	FT-FTA	Off	Def	Tot	PF	трl	А	то	Blk	Stil	Min
05	Wray, Chris	f	2-3	0-0	1-2	2	1	3	3	5	1	3	0	1	19
01	Sallah, Mawdo	c	0-2	0-0	1-2	1	1	2	4	1	0	0	0	ò	14
00	Robinson, Junior	g	1-10	1-6	2-2	1	2	3	2	5	3	1	1	2	32
23	Alexander, Greg	g	5-11	4-9	1-2	0	1	1	0	15	0	0	2	2	30
55	Long, Elijah	g	5-10	0-2	4-4	0	5	5	3	14	4	8	0	0	28
04	Nwandu, Khalid	a	0-2	0-0	3-6	0	2	2	3	3	0	3	1	ő	14
10	Wilson, Miles		4-8	1-2	2-2	2	2	4	4	11	0	3	1	ŏ	21
11	Miller, Will		1-4	1-4	0-0	0	1	1	1	3	1	2	0	1	18
12	Glover, Charles		0-1	0-1	0-0	0	0	0	0	0	1	1	0	ó	7
20	Gurdon, Sean		0-0	0-0	0-0	0	1	1	0	ő	0	0	0	0	2
25	Thurston, Bryce		1-1	0-0	0-0	0	1	1	0	2	0	0	0	ő	4
64	Gomes, Ryan		0-2	0-0	0-0	1	3	4	5	0	0	0	0	ŏ	11
	Team		02	00	00	4	1	5	0	- V	0	0		Ŭ	
	Totals		19-54	7-24	14-20	11	21	32	25	59	10	21	5	6	200
										001					
	FG % 1st Half: 7-28 25.05			-26 46.3			19-54		5.2%						Deadba
	FG % 1st Half: 4-15 26.75			-9 33.3			7-24		9.2%					н	teboun 3
	FT % 1st Half: 6-8 75.05	% 2r	nd half: 8	-12 66.3	7% Gai	me: '	14-20	7)	0.0%						3
**	Player Adrian Nathan			FG-FGA		Off 1		Tot 2	PF	12 12	A 2	TO 2	Blk	Stl	Mir
11	Adrian, Nathan	f	4-6	1-2	4-5	1	2	3	3	13	3	2	0	0	22
23	Ahmad, Esa	f	4-10	0-0	0-0	1	2	3	1	8	2	1	0	0	21
45	Macon, Elijah	с	2-3	0-0	1-4	1	2	3	1	5	1	1	3	1	17
02	Carter, Jevon	g	4-8	1-5	1-2	0	2	2	1	10	2	1	0	0	27
12	Phillip, Tarik	9	3-5	1-2	2-2	0	3	3	2	9	2	3	0	1	15
00	Myers, Teyvon		3-7	0-1	2-3	0	1	1	1	8	1	0	0	1	20
03	Bolden, James		2-5	2-4	0-0	1	1	2	2	6	0	0	0	0	14
13	Long, James		0-0	0-0	0-0	0	0	0	1	0	0	0	0	0	3
14	Harler, Chase		0-4	0-0	1-2	0	2	2	2	1	0	1	0	0	14
15	West, Lamont		3-8	1-3	0-0	5	3	8	4	7	0	1	1	1	14
20	Watkins, Brandon		4-5	0-0	1-5	- 4	4	8	1	9	1	1	0	1	12
25	Bender, Maciej		0-1	0-1	0-0	1	0	1	0	0	0	1	1	1	9
	Konate, Sagaba		3-5	0-0	5-6	2	4	6	2	11	0	1	2	0	12
50						3	0	3						6	200
50	Team														
50	Totals		32-67	6-18	17-29	19	26	45	21	87	12	13	7	9	200
		% 2r	32-67			19 me: 3			21 7.8%	87	12	13	1		
31	Totals FG % 1st Half: 17-31 54.89 FG % 1st Half: 1-7 14.39	% 2r	nd half: 15	-36 41.3 -11 45.5	7% Gai 5% Gai	me: 3		4	7.8% 3.3%	87	12	13	1		Deadba
3	Totals FG % 1st Half: 17-31 54.85	% 2r	nd half: 15 nd half: 5	-36 41.3	7% Gai 5% Gai	me: 3	32-67 6-18	4	7.8%	87	12	13	/		Deadba
31	Totals FG % 1st Half: 17-31 54.89 FG % 1st Half: 1-7 14.39 FT % 1st Half: 8-14 57.19	% 2r % 2r	nd half: 15 nd half: 5 nd half: 9	-36 41.3 -11 45.5	7% Gai 5% Gai	me: 3 me:	32-67 6-18	4	7.8% 3.3%	87	12	13	/		Deadba
I 3I Offic	Totals FG % 1st Half: 17-31 54.85 FG % 1st Half: 1-7 14.35 FT % 1st Half: 8-14 57.15 ials: Ray Natili, Gerry Pollard, 1	% 2r % 2r °ommy	nd half: 15 nd half: 5 nd half: 9 Short	-36 41.1 -11 45.5 -15 60.0	7% Gai 5% Gai	me: 3 me:	32-67 6-18	4	7.8% 3.3%	87	12	13	/		Deadba
I 3I Offic Tech	Totals FG % 1st Half: 17-31 54.8% FG % 1st Half: 1-7 14.3% FT % 1st Half: 8-14 57.1% ials: Ray Natili, Gerry Pollard, 7 nical fouls: Mount St. Mary's-N	% 2r % 2r °ommy	nd half: 15 nd half: 5 nd half: 9 Short	-36 41.1 -11 45.5 -15 60.0	7% Gai 5% Gai	me: 3 me:	32-67 6-18	4	7.8% 3.3%	87	12	13	1		Deadba
I 3I Offic Tech Atter	Totals FG % 1st Half: 17-31 54.85 FG % 1st Half: 1-7 14.35 FT % 1st Half: 8-14 57.15 ials: Ray Natili, Gerry Pollard, 1	% 2r % 2r fommy one. W	hd half: 15 hd half: 5 hd half: 9 Short lest Virginia	-36 41.3 -11 45.9 -15 60.0	7% Gai 5% Gai	me: 3 me:	32-67 6-18	4	7.8% 3.3%	87	12	13	/		Deadba
Offic Tech Atter Gom	Totals 56 % 1st Half: 17-31 54.8' FG % 1st Half: 1-7 14.3' 57.1' FT % 1st Half: 8-14 57.1' ials: Ray Natili, Gerry Pollard, 1, incial fouls: Norty-SN ials: Ray Natili, Gerry Pollard, 1, ials: Ray Natili, Gerry Pollard, 1, incial fouls: Norty-SN ials: Carton St. Marys-N idance: 10510 es (MSM) fouled out with 2:24	% 2r % 2r fommy one. W remaini	nd half: 15 nd half: 5 nd half: 9 Short lest Virginia ing in the g	i-36 41.: -11 45.! -15 60.I i-None. ame.	7% Gai 5% Gai	me: 3 me:	32-67 6-18	4	7.8% 3.3% 8.6%	1				R	Deadba
Offic Tech Gom	Totals FG % 1st Hall: 17-31 54.8; FG % 1st Hall: 1-7 14.3; FT % 1st Hall: 8-14 57.1; ials: Ray Natili, Genry Pollard, 7 inical fouls: Mount St. Mary's-N idance: 10510	% 2r % 2r fommy one. W	nd half: 15 nd half: 5 nd half: 9 Short est Virginia ing in the g	-36 41.3 -11 45.9 -15 60.0	7% Gai 5% Gai	me: 3 me:	32-67 6-18	435	7.8% 3.3%	87 0	Ŧ	2nd	Fi	E R	Deadba

Last FG - MOUNT 2nd-04:10, WVU 2nd-01:30. Largest lead - MOUNT None, WVU by 30 2nd-00:33. MOUNT led for 00:00 WVU led for 37:45. Game was:

Recap

West Virginia forced 21 turnovers that turned into 26 points and that powered the 20th-ranked Mountaineers to a season-opening 87-59 victory over Mount St. Mary's at the WVU Coliseum.

A curious crowd of 10,510 got their first look at the newly renovated concourse area to the 46-year-old arena, and then watched the same old Bob Huggins' Mountaineers run away with another non-conference home victory.

"Generally when you miss free throws the way we missed free throws, and you are as careless with the ball the way we were today, you're not really ready to play," said Huggins. "We just weren't very good.'

Nathan Adrian led a balanced stat sheet with 13 points on fourof six shooting, freshman Sagaba Knonate came off the bench to contribute 11 points and six rebounds and Jevon Carter added 10.

"I was really encouraged with Sags. I thought Sags played really well; protects the basket, he rebounds the ball, he catches the ball so I was happy with him," said Huggins.

Eleven different players had double-digit minutes, no starter played more than Carter's 27 and eight different guys scored seven points or more

West Virginia (1-0) shot 47.8 percent from the floor, hit 17 of 29 from the free throw line, made six of 18 from 3 and never trailed in the game, leading by 19 at halftime and reaching its biggest margin of 29 at the end of the game.

The Mountaineers grabbed 19 offensive rebounds, blocked seven shots - three coming from junior forward Elijah Macon - and made six steals

Mount St. Mary's (0-1) got 15 points from Greg Alexander, 14 from Elijah Long and 11 from Miles Wilson.

West Virginia had a 45-32 edge on the glass in a game that featured a foul a minute - a combined 46 in 40 minutes of action.

"I was extremely disappointed in the second half with the pressure when they just kept driving down and shooting layups," said Huggins. "That hasn't happened in two years and now all of a sudden with this group it's happening."

Notebook

The Mountaineers now own a 93-15 all-time record in season openers, including a 99-9 record in home openers.

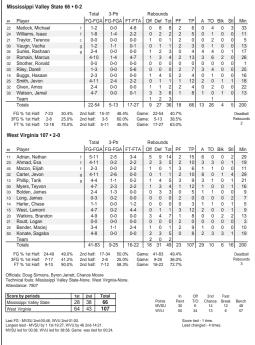
The crowd of 10,510 was the fifth time in Coliseum history that WVU had a crowd of 10,000 or more in the month of November.

Tarik Phillip made his first career start as a Mountaineer.

Game #2

No. 19/19 West Virginia 107, Mississippi Valley State 66 Nov. 14, 2016 • WVU Coliseum

Morgantown, W.Va.



Recap

Score tied - 0 times. Lead changed - 0 tim

Nathan Adrian scored 15 points and grabbed 14 rebounds to lead 19th-ranked West Virginia to a 107-66 victory over Mississippi Valley State at the WVU Coliseum.

The Delta Devils led briefly 3-2 on an Isaac Williams 3 but the Mountaineers had this one in hand by the 15-minute mark of the first half, leading 21-7.

"I thought we came out and played with a lot of energy and played pretty well early and in the second half we decided we were done for the day." said West Virginia coach Bob Huggins.

At halftime, the margin swelled to 64-28 and for a while it looked like West Virginia might challenge the Coliseum record for points scored, that coming against Alaska Fairbanks on November 25, 1994 when the Mountaineers put 132 on the Nanocks, but WVU hit a lull at the six-minute mark and remained stuck on 96 points for more than three minutes.

"I understand it's hard to play when you're up by 40 at halftime or whatever it was, but all we talked about at halftime was get better," said Huggins. "And we talked about was where they were entering the ball, how they were entering the ball, how we can do a better job, can we work on this in the second half? But we didn't."

Tevvon Mvers eventually scored the team's 100th point with 2:22 left

Huggins once again substituted liberally, particularly in the second half and usually following mistakes, with all 13 players dressed getting significant minutes.

In the season opening blowout win against Mount St. Mary's, 11 different players got into the scoring column. This time, it was 12, with WVU also getting double digit efforts from Myers and Lamont West (12 each) and 10 from Esa Ahmad and Jevon Carter.

"I know I'm playing a lot of people and I'm playing a lot of combinations and our deal was we are going to play more people than anybody else and be fresher than everybody else and we gave up nine layups and a tip in in the second half," noted Huggins. 'That's uncalled for and it didn't happen in the first half when we were chasing them down.

Mississippi Valley State committed 26 turnovers which translated into 34 points for the Mountaineers

An announced crowd of 7.807 attended the game.

Notebook

The Mountaineers had 64 points at halftime, five points shy of the school record for first half points set against Alaska-Fairbanks in 1994

Game #3

No. 19/19 West Virginia 100, New Hampshire 41 Nov. 20. 2016 • WVU Coliseum

Morgantown, W.Va. • NIT Season Tip-Off

				Total FG-EGA	3-Ptr	FT-FTA		boun Def		PF	TP		-	Blk	Sti	Min
n¢.	Player											A	TO			
2	Iba Camara		f	5-12	0-0	0-1	1	11	12	2	10	1	7	2	1	31
1	Tanner Leissner		f	2-8	0-2	4-4	2	9	11	3	8	1	1	0	2	39
0	Jaleen Smith		g	0-3	0-1	0-0	0	2	2	5	0	4	5	0	0	27
15	Daniel Dion		g	3-8	2-7	2-3	0	1	1	3	10	1	5	0	1	40
1	Jordan Reed		g	1-2	1-2	0-0	0	0	0	1	3	0	2	0	0	12
4	Keon Burns			0-3	0-3	0-0	0	0	0	1	0	1	4	0	0	15
0	John Ogwuche			1-1	0-0	2-2	2	2	4	0	4	0	0	0	0	14
4	Kijana Love			2-5	1-3	0-0	0	0	0	3	5	0	8	0	0	13
2	David Watkins			0-4	0-3	1-2	0	2	2	0	1	0	2	0	0	9
	Team						3	1	4							
	Totals			14-46	4-21	9-12	8	28	36	18	41	8	34	2	4	200
	FG % 1st Half: 7-22	31.8%	2	nd half: 7	-24 29.	2% Ga	me:	14-46	3	0.4%						Deadball
	FG % 1st Half: 2-10	20.0%			-11 18.		me:	4-21		9.0%					F	Rebound
	FT % 1st Half: 4-4	100.0%	21	nd half:	5-8 62.	5% Ga	me:	9-12	7	5.0%						1
	st Virginia 100 • 3-0															
ve	st virginia 100 • 3-0			Total	3-Ptr			boun								
	-					FT-FTA				PF						
8	Player							Def			TP	A	TO	Blk	Stl	Min
1	Adrian, Nathan		f	5-13	2-5	0-0	5	2	7	0	12	4	0	0	0	26
3	Ahmad, Esa		f	4-8	1-4	5-7	3	5	8	1	14	2	1	0	2	25
0	Konate, Sagaba		f	1-2	0-0	0-2	1	1	2	2	2	0	0	1	3	16
2	Carter, Jevon		g	5-10	2-6	0-0	0	3	3	1	12	3	3	1	5	29
2	Phillip, Tarik		g	3-6	0-2	4-6	0	5	5	1	10	4	1	0	2	27
0	Myers, Teyvon			5-8	1-2	0-1	0	3	3	1	11	2	1	0	1	16
3	Bolden, James			2-3	2-3	0-0	0	0	0	0	6	2	1	0	0	7
3	Long, James			2-3	2-2	0-0	0	0	0	0	6	2	1	0	3	8
4	Harler, Chase			3-5	3-5	0-0	0	1	1	3	9	2	1	0	2	14
5	West, Lamont			5-8	2-3	1-2	0	2	2	1	13	3	0	0	1	18
1	Routt, Logan			1-1	0-0	0-0	1	1	2	2	2	0	0	1	0	4
!5	Bender, Maciej			1-1	0-0	1-2	0	1	1	4	3	0	1	1	0	10
_	Team						0	2	2				1			
	Totals			37-68	15-32	11-20	10	26	36	16	100	24	11	4	19	200
	FG % 1st Half: 18-32	56.3%	2	nd half: 1	9-36 52.	8% Ga	me:	37-68	5	4.4%						Deadball
3	FG % 1st Half: 5-13	38.5%		nd half: 1	0-19 52.	6% Ga	me:	15-32	- 4	6.9%					F	Rebound
	FT % 1st Half: 5-8	62.5%	21	nd half: 6	-12 50.	0% Ga	me:	11-20	5	5.0%						2
	ials: Bert Smith, Garv Ma	avwoll k	(avin I	Mathie												
	nical fouls: New Hampsl				-None.											
	ndance: 8842															
tter	h (UNH) fouled out with	7:39 rer	nainin	g in the ga	me.											
tter			1st	2nd T	otal					In	0	"	2nd	Fa	101	
mit								Point	5	Pain			Chance			Bench
tter mit	re by periods		20													
tter mit Sco	re by periods / Hampshire at Virginia		20 46		41			UNH		10	7		6	1	2	10 50

Recap

Bob Huggins said after the first two games that he wanted a full 40 minutes from his 19th-ranked WVU men's basketball team.

He got it against New Hampshire.

West Virginia smothered the Wildcats with a suffocating full-court press and some accurate 3-point shooting to roll to a 100-41 victory at the WVU Coliseum in the opening game of the NIT Season Tip Off in front of 8.842.

"I thought our rotations were really good, it's a hard matchup for them - they're a half-court team that likes to run a lot of sets and Bill (Herrion) does a great job of coaching them," said West Virginia coach Bob Huggins, now six wins shy of becoming just the ninth coach in NCAA Division I history to achieve 800 career victories. "That pressure keeps mounting and mounting and mounting and I like what we did today.

West Virginia (3-0) used a 24-4 run early in the first half to build an insurmountable 46-20 halftime lead. In the second half, the Mountaineers kept their foot on the pedal as Huggins used every player he had available

Six different players reached double figures, led by sophomore forward Esa Ahmad's career-high-tying 14 points.

"We've been on him pretty good kind of revving the motor up a little more and I thought he played a lot harder today," said Huggins. "When he's running the floor and getting a full head of steam he's probably going to finish it over most people."

Freshman forward Lamont West contributed 13, Jevon Carter and Nathan Adrian 12 each, 11 by Teyvon Myers and 10 from Tarik Phillip.

The backups even got into the act, freshman guard Chase Harler scoring nine, backup guards James Long and Beetle Bolden contributing six each and freshman center Logan Routt recording a late tip in basket for his first career points as a Mountaineer

Overall, WVU's bench outscored UNH's 50-10.

The only unresolved matter was if West Virginia was going to set a school record for forced turnovers established in 2014 with 36 against VMI.

New Hampshire finished two shy of that with 34. West Virginia shot 54.4 percent overall, and 46.8 percent from 3, making 15 of 32.

Notebook

West Virginia scored 100 or more points in back-to-back games for the first time since the second and third games of the 1997-98 season.



Game #4

No. 19/17 West Virginia 89, Illinois 57 Nov. 24, 2016 • Barclays Center

Brooklyn, N.Y. • NIT Season Tip-Off

	nois 57 • 4-2														
			Total	3-Ptr		Re	boun	ds .							
	Player		FG-FGA	FG-FGA	FT-FTA	Off	Def	Tot	PF	TP	A	то	Blk	Stl	Mir
43	Finke, Michael	f	5-10	2-4	1-2	3	1	4	2	13	1	3	0	1	27
22	Morgan, Maverick	с	1-3	0-0	0-0	1	1	2	2	2	0	1	0	0	14
01	Tate, Javlon	g	1-5	0-0	1-2	2	4	6	2	3	4	3	0	0	23
13	Abrams, Tracy	g	2-6	0-2	0-0	0	1	1	3	4	1	1	0	0	23
21	Hill, Malcolm	g	2-8	1-5	2-4	2	2	- 4	2	7	0	3	0	0	28
00	Williams, D.J.		0-6	0-1	0-0	1	1	2	2	0	1	1	0	0	14
03	Lucas, Te'Jon		1-1	0-0	2-3	0	1	1	2	- 4	1	3	0	1	16
05	Coleman-Lands, Jalen		1-5	0-3	0-1	0	2	2	4	2	2	2	1	0	18
12	Black, Leron		2-4	0-0	2-2	2	7	9	4	6	0	3	0	0	16
23	Jordan, Aaron		1-2	1-2	1-2	0	0	0	0	- 4	0	0	0	0	5
33	Thorne Jr., Mike		6-6	0-0	0-1	3	4	7	1	12	0	0	0	0	16
	Team					2	0	2				4			
	Totals		22-56	4-17	9-17	16	24	40	24	57	10	24	1	2	200
	FG % 1st Half: 11-25 44.0%	2	d half: 1	1-31 35	5% Go	me: :	22-56	3	3%						Deadha
	FG % 1st Half: 3-10 30.0%			1-7 14			4-17		3.5%						Rebour
	FT % 1st Half: 4-8 50.0%	21	d half:	5-9 55.0	6% Ga	me:	9-17	5	2.9%						1
We	st Virginia 89 • 4-0		Total	3-Ptr		Rei	houn	-le							
	8				FT-FTA				PF	тр		-		0.1	
11	Player		FG-FGA					Tot				TO	Blk	Stl	Mir
11	Adrian, Nathan	f	4-7	0-0	5-8	2	6	8	2	13	3	0	0	1	22
23	Ahmad, Esa	f	3-6	0-0	3-7	3	2	5	1	9	2	0	0	0	20
45	Macon, Elijah	f	3-4	0-0	3-3	4	2	6	0	9	0	0	0	0	12
02	Carter, Jevon	g	4-8	2-5	0-0	0	6	6	1	10	5	2	0	6	28
12	Phillip, Tarik	g	3-9	0-2	1-2	0	2	2	2	7	0	0	0	2	23
00	Myers, Teyvon		3-9	0-0	2-4	2	0	2	2	8	1	0	0	1	20
03	Bolden, James		1-3	1-3	0-0	0	1	1	1	3	0	0	0	0	5
04	Miles Jr., Daxter		3-6	2-5	0-0	0	0	0	4	8	2	0	0	3	17
13	Long, James		0-0	0-0	0-0	0	1	1	2	0	0	0	0	1	6
14	Harler, Chase West Lamont		2-5	1-4	2-2	1	1	2	2	7	1	1	1	0	9
15			2-5	0-0	0-0	0	2	2	0		1	0	1	1	13
20	Watkins, Brandon Routt, Logan		3-3	0-0	0-0	0	2	2	0	6	1	1	0	0	13
21	Bender, Maciei		2-4	0-0	0-0	3	1	4	0	4	0	0	0	0	8
20	Konate, Sagaba		2-4	0-0	1-4	4	0	4	1	-4	0	1	1	0	9
50	Team		2-0	0-0	1-4	0	1	1		5	0			0	3
-			33,72	6.19	17-30				10	89	15	6	3	15	200
	Totals EG % 1st Half: 18-39 46.2%	21	33-72	6-19 5-33 45	17-30	19 me: 3	25 33-72	44	19 5.8%	89	15	6	3	15	20 Dead
	FG % 1st Half: 3-11 27.3%			3-8 37.			6-19		1.6%					F	Rebour
3				-16 501		me: '	17-30	51	5.7%						9
3	FT % 1st Half: 9-14 64.3%	21	id half: 8	-10 30.5	0.0 00			0							
3 Offic Teck Atte	FT % 1st Half: 9-14 64.3% ials: Pat Driscoll, Brian O'Conne inical fouls: Illinois-Abrams, Trac indance: 2451	II, Lan	nar Simpso	in	0.0 00			5							
3 Offic Teck Atte 201	FT % 1st Half: 9-14 64.3% ials: Pat Driscoll, Brian O'Conne inical fouls: Illinois-Abrams, Trac indance: 2451 3 NIT Season Tip-Off - Game 2	II, Lan ;y. We	har Simpso st Virginia-	n None.						0		2000	F		
3 Offic Teck Atte 201	FT % 1st Half: 9-14 64.3% ials: Pat Driscoll, Brian O'Conne nnical fouls: Illinois-Abrams, Trac ndance: 2451 3 NIT Season Tip-Off - Game 2 re by periods	II, Lan	ar Simpso st Virginia 2nd T	in			Point		In Paint	0		2nd Chano	Fa Bre	ist sak	Bench

Last FG - ILL 2nd-00:20, WVU 2nd-01:10. Largest lead - ILL by 3 1st-18:34, WVU by 39 2nd-04:42. ILL led for 00:54. WVU led for 37:29. Game was tied for 01:37.

Recap

It was a "Press Virginia" infomercial for West Virginia during the NIT Season Tip-Off at the Barclays Center in Brooklyn, New York.

The 19th-ranked Mountaineers smothered Illinois with their suffocating full-court pressure defense to run away with an 89-57 victorv

"It feels good to win any time," said West Virginia coach Bob Huggins of the victory, WVU's first at Barclays Center following two losses here.

Nathan Adrian hit his season average with 13 points and Jevon Carter contributed 10 in a well-balanced WVU attack that saw nine different players score at least six points.

All 11 players who got into the game for West Virginia in the first half scored as it built a 19-point halftime lead. After a Maverick Morgan follow-up basket gave Illinois a 9-7 lead, West Virginia scored the next eight points and the used an 18-2 run to build a 25-11 lead.

Daxter Miles Jr., making his first appearance of the season, knocked down back-to-back 3s, and Brandon Watkins came off the bench to score a couple of close ones to key the run.

Miles played 17 minutes coming off the bench and finished with 8 points and two assists.

West Virginia's lead swelled to 18 on two Lamont West free throws, but a six-minute dry spell allowed the Illini to make it a single-digit game with 4:50 left in the half when Michael Finke got his 3 to go down

Miles ended the drought with a driving layup, and then WVU turned up its defensive pressure to get another quick basket on a breakaway dunk by freshman Maciej Bender.

Watkins hit a short jumper, Ahmad got another basket on a follow and West finished a strong first half by following Myers' miss just ahead of the buzzer.

It took Illinois four minutes to score to begin the second half and by that time West Virginia's lead was 31.

West Virginia's biggest lead was 39 points following a Bender follow-up basket with 4:42.

The Mountaineers finished the game shooting 45.8 percent and if not for missed free throws, the margin could have been far worse. WVU was just 17 of 30 from the charity stripe.

Illinois committed 24 turnovers and handled the basketball today like it was on fire, the Mountaineers scoring 34 points off those turnovers

Notebook

West Virginia and Illinois met for the first time in 50 years.

WVU picked up its first victory in the Bardays Center.

Game #5

Temple 81, No. 19/17 West Virginia 77 Nov. 25, 2016 • Barclays Center

Brooklun. N.Y. • NIT Season Tip-Off

Temple 81 • 4-2 Nebounds PF P A TO Bik Sti 1 11 12 3 22 2 5 1 2 1 3 4 6 0 0 0 1 2 3 0 18 3 3 1 2 2 1 3 4 6 0 0 0 1 1 3 1 2 2 2 2 3 1 3 1 2 2 3 1 4 6 2 2 3 1 4 5 2 3 1 4 5 2 3 1 4 5 3 15 3 8 1 1 0 1 0 1 0 3 3 3 1 2 1 1 0 1 0 3 3 3 1 1 0 1 Player Enechionyia, Obi Williams, Mark Moore II, Alani FG-FG 8-13 2-6 4-10 G-FGA 5-7 0-0 2-5 0-1 Min 38 18 37 31 37 26 13 1-2 2-2 8-8 4-4 2-4 4-4 0-0 Alston Jr., Shizz Dingle, Daniel Rose, Quinton Aflakpui, Ernest 2-6 5-9 4-8 0-0 3-5 0-1 0-0 Team Totals 25-52 10-19 21-24 16 200 FG % 1st Half: 16-29 55.2% 3FG % 1st Half: 6-9 66.7% FT % 1st Half: 7-8 87.5% 2nd half: 9-23 39.1% 2nd half: 4-10 40.0% 2nd half: 14-16 87.5% Game: 25-52 48.1% Game: 10-19 52.6% Game: 21-24 87.5% Deadball Rebounds West Virginia 77 • 4-1 Player Adrian, Nathan Ahmad, Esa Macon, Elijah Cartler, Jevon Phillip, Tarik Myers, Teyvon Miles Jr., Daxter West, Lamont Watkins, Brando Konate Sagaba Min 32 30 12 24 29 22 20 6 22 3 02 12 00 04 15 Konate, Sagaba Team Totals 200 3 % 1st Half: 10-31 32.3% 2nd half: 19-36 52.8% Game: 29-67 43.3% 3 % 1st Half: 3-11 27.3% 2nd half: 5-9 55.6% Game: 8-20 40.0% 1 % 1st Half: 2-3 66.7% 2nd half: 9-15 60.0% Game: 11-18 61.1% Deadball Rebounds Officials: Ed Cotext, Pat Dricot, Lann Singson Technical Kuts: Tengle-knore, West Virginia-TEAM. Attendance: 3713 2016 NIT Season Tip-CIT Marci Ostanandig Pager: Ob Exectionya (TU) Ad wate Danger and Maccin HII (UI), Dwayne Bacon (PSU), Esa Alem Baniel Dinger (TU) Score b. Temple West Virginia TU 2nd TU 2nd re by periods

Off T/O 25 19 Fast Break Benct 6 12 6 22 Chance 11 13

Score tied - 3 times. Lead changed - 3 time

Recap

Score tied - 3 times.

Last FG - TU 2nd-03:40, WVU 2nd-01:09. Largest lead - TU by 20 1st-01:09, WVU by 7 1st-18:33. TU led for 33:27. WVU led for 05:00. Game was ied for 01:09

West Virginia nearly overcame a 20-point first half deficit, but the Mountaineers couldn't make the critical plays down the stretch to pull out the victory.

Temple got late free throws free throws from Alani Moore III and Obi Enechionya to hold off 19th-ranked WVU 81-77 to win the NIT Season Tip-Off played at Bardays Center in Brooklyn, New York.

It looked like the Owls might run away and hide with this one, Enechionya scoring 18 of his game high 22 points in the first half as Temple built a 45-25 halftime lead. But West Virginia (4-1) came out with much more energy at the start of the second half, trimmed Temple's lead to eight, 60-52 with 11:51 to go, and then to three, 60-57, on an Esa Ahmad 3

Another 3, this one by Daxter Miles Jr. from NBA range, pulled WVU to within two, 62-60, and Teyvon Myers tied the game at 62 on a driving lavup

Tarik Phillip gave West Virginia its first lead of the second half, 65-64, hitting the first of two free throws and Ahmad gave West Virginia a brief three-point advantage with a basket in close.

After Enechionya answered with a 3 - his first field goal of the second half - the Mountaineers turned the ball over on back-to-back possessions leading to four straight Temple free throws.

Quinton Rose and Myers traded field goals and then Daniel Dingle's layup gave Temple a four-point lead with 3:09 to go. Ahmad scored inside and was fouled on the play but he couldn't complete the traditional three-point play.

After Dingle got one of two to go down, Myers scored again to make it a one-point game. Here, Temple called timeout and Enenchionya got a good look from the left elbow, but his shot came up short

Ahmad was unable to grab the rebound. Miles Jr. fouled Moore near midcourt and he knocked down both free throws with 14.1 seconds left.

Huggins used his final timeout between Moore's free throw attempts to draw up a last-second play, but the best West Virginia could get to try and tie the game was a heavily contested step-in shot by Myers that was blocked from the wing.

Enenchionya was fouled on the rebound and made the game's final point with 0.7 seconds remaining.

Temple won the game at the free throw line (21 of 24) and from behind the 3-point arc (10 of 19).

Notebook

WVU and Temple, former members of the Atlantic 10 Conference. met for the first time since the 1998 NCAA Tournament.

Game #6

No. 25/19 West Virginia 108, Manhattan 61 Nov. 28, 2016 • WVU Coliseum

Morgantown, W.Va. • NIT Season Tip-Off

				Total	3-Ptr			boun							1	
22	Player				FG-FGA			Def			TP		TO		Stl	Min
04	Waterman, Zane		f	2-4	2-3	2-2	0	5	5	2	8	1	11	0	1	19
15	Ismail, Ahmed		с	2-2	0-0	0-0	1	2	3	4	4	1	1	0	0	12
03	Turner, Zavier		g	1-3	1-1	2-2	0	2	2	2	5	3	8	1	0	16
11	Walker Jr., Aaron		g	1-3	0-1	0-0	0	1	1	5	2	0	- 4	0	0	16
22	Capuano, Thomas		g	2-10	1-6	2-2	0	1	1	1	7	3	2	0	0	25
00	Council, Na'Quan			3-10	0-5	3-4	1	1	2	1	9	0	1	0	4	16
01	Ojo, Ak			0-1	0-0	0-0	1	1	2	2	0	0	0	2	0	7
05	Wilson, Tyler Peart Zavier			0-3	0-1	1-2	0	2	2	3		2	4	2	0	23
12	Peart, Zavier Crawford, Calvin			5-6 1-2	0-0	1-3	5	2	1	4	11	0	1	2	0	19
14 35	Ehrnvall Oliver			1-2	1-3	0-0	3	1	1	3	2	0	2	0	0	14
35 52	Usilo, Samson			4-10	1-3	0-0	3	4	3	2	9	0	2	1	0	
52	Team			4-10	1-1	0-4	4	4	5	2	9	0	2	1	0	22
-	Totals		_	22-57	6-22	11-19	4	23	5 41	30	61	10	40	6	5	200
									41	30	61	10	40	ю	5	200
	FG % 1st Half: 9-21	42.9%		d half: 13			me: 2			8.6%						Neadba
- 3	3FG % 1st Half: 2-5	40.0%			-17 23.5		ne:			7.3%					R	eboun 4
	FT % 1st Half: 7-9	77.8%	21	d half: 4	-10 40.0	0% Gar	me: 1	11-19	5	7.9%						4
W	est Virginia 108 • 5-	1		Total	3-Ptr		Del	boun	da							
	-				FG-FGA				Tot	PF	тр					
13	Player												TO		Stl	Min
11	Adrian, Nathan		f	5-11	0-1	5-5	5	2	7	0	15	5	0	0	2	23
23	Ahmad, Esa		f	7-7	1-1	4-6	0	0	0	0	19	2	2	1	5	18
45	Macon, Elijah		f	1-1	0-0	1-2	0	0	0	3	3	1	0	0	1	6
02	Carter, Jevon		g	1-7	1-4	3-4	1	3	- 4	1	6	4	0	1	1	20
12	Phillip, Tarik		g	1-4	1-3	0-0	0	2	2	0	3	2	1	0	2	15
00	Myers, Teyvon			1-2	1-1	3-4 1-2	1	2	3	0	6	2	1	0	0	12
03 04	Bolden, James Miles Jr., Daxter			2-3 4-6	0-1	2-2	2	2	4	0	5 11	2	3	0	2	11
	Long, James			4-b 3-4	2-3	2-2	1	2	3	1	10	2	1	0	2	16
13 14	Harler, Chase			3-4	1-2	2-3 0-1	0	1	1	0	10	2	0	0	0	12
	West Lamont			0-4	0-1	6-8	0	1	1	1	6	2	0	0	0	17
	Watkins, Brandon			3-6	0-0	1-2	2	1	3	3	7	1	1	1	2	13
				1-2	0-0	1-2	2	1	3	2	3	0	1	0	0	5
20											4	2	0	0	0	11
20 21	Routt, Logan Rondor, Maciai			2.5	0.0	0.0	- 1		- 41							13
20 21 25	Bender, Maciej			2-5	0-0	0-0	1	0	1	1		0		2		
20 21 25	Bender, Maciej Konate, Sagaba			2-5 3-8	0-0 0-0	0-0 1-2	1	03	1 4 4	4	4	0	1	2	0	13
20 21 25	Bender, Maciej			3-8	0-0	1-2	1	3	4	4	7			2	Ť	
20 21 25	Bender, Maciej Konate, Sagaba Team Totals			3-8 35-74	0-0 8-18	1-2 30-43	1 3 19	3 1 21	4 4 40	4		0 24	1		18	200
20 21 25 50	Bender, Maciej Konate, Sagaba Team Totals FG % 1st Half: 21-43	48.8%		3-8 35-74 d half: 14	0-0 8-18	1-2 30-43 2% Gar	1 3 19 me: 3	3 1 21 35-74	4 4 40 4	4	7		1		18	200 Neadba
15 20 21 25 50	Bender, Maciej Konate, Sagaba Team Totals	48.8% 55.6% 65.0%	21	3-8 35-74 d half: 14	0-0 8-18 1-31 45.2 3-9 33.3	1-2 30-43 2% Gar 3% Gar	1 3 19	3 1 21 35-74 8-18	4 40 40 4	4	7		1		18	200 Neadba
20 21 25 50	Bender, Maciej Konate, Sagaba Team Totals FG % 1st Half: 21-43 3FG % 1st Half: 5-9	55.6% 65.0% er Ayers, A	2n 2n ndr	3-8 35-74 d half: 14 d half: 3 d half: 17 ew Walton	0-0 8-18 1-31 45.2 3-9 33.3 7-23 73.9	1-2 30-43 2% Gar 3% Gar 3% Gar	1 3 19 me: 3 me:	3 1 21 35-74 8-18	4 40 40 4	4 17 7.3% 4.4%	7		1		18	200 Neadba
20 21 25 50 26 50	Bender, Maciej Konate, Sagaba Team Totals FG % 1st Half: 21-43 FG % 1st Half: 5-9 FT % 1st Half: 13-20 cials: Gary Maxwell, Rog	55.6% 65.0% er Ayers, A Valker Jr.,	2n 2n ndr Aar	3-8 35-74 d half: 14 d half: 3 d half: 17 ew Walton on. West V	0-0 8-18 1-31 45.2 3-9 33.3 7-23 73.9 /irginia-Non	1-2 30-43 2% Gar 3% Gar 3% Gar	1 3 19 me: 3 me:	3 1 21 35-74 8-18	4 40 40 4	4 17 7.3% 4.4%	7		1		18	200 Neadba
20 21 25 50 26 50	Bender, Maciej Konate, Sagaba Team Totals FG % 1st Half: 21-43 3FG % 1st Half: 5-9 FT % 1st Half: 13-20 cials: Gary Maxwell, Rog hnical fouls: Manhattan- indance: 8190	55.6% 65.0% er Ayers, A Valker Jr.,	2n 2n ndr Aar nain	3-8 35-74 d half: 14 d half: 3 d half: 17 ew Walton on. West V	0-0 8-18 1-31 45.2 3-9 33.3 7-23 73.9 /irginia-Non	1-2 30-43 2% Gar 3% Gar 3% Gar	1 3 19 me: 3 me:	3 1 21 35-74 8-18 30-43	4 40 4 4 6	4 17 7.3% 4.4% 3.8%	7	24	1 11 2nd	5 Fa	18 R	200 Neadba eboun 10
20 21 25 50 Offi Fec Atte Na	Bender, Maciej Konate, Sagaba Team Totals FG % 1st Half: 21-43 FG % 1st Half: 5-9 FT % 1st Half: 5-9 FT % 1st Half: 13-20 cials: Gary Maxwell, Rog hnical fouls: Manhattan- Indance: 8190 ker (MAN) fouled out with	55.6% 65.0% er Ayers, A Valker Jr., h 12:45 ren	2n 2n ndr Aar nain	3-8 35-74 d half: 14 d half: 3 d half: 17 ew Walton on. West V ing in the g	0-0 8-18 1-31 45.2 3-9 33.3 7-23 73.9 /irginia-Non game.	1-2 30-43 2% Gar 3% Gar 3% Gar	1 3 19 me: 3 me:	3 1 21 35-74 8-18	4 40 4 6	4 17 7.3% 4.4% 9.8%	7	24	1	5 Fa	18 R sak	200 Neadba

Recap

Last FG - MAN 2nd-00:15, WVU 2nd-01:22. Largest lead - MAN None, WVU by 49 2nd-02:14. MAN led for 00:00. WVU led for 38:42. Game was tied for 01:01.

Esa Ahmad made all seven of his field goal attempts to lead 25th-ranked West Virginia with 19 points as the Mountaineers cruised to a 108-61 victory over Manhattan at the WVU Coliseum.

Score tied - 0 times. Lead changed - 0 times

An announced crowd of 8,190 got to see coach Bob Huggins' entire roster for a good portion of the second half after West Virginia built a 60-27 halftime lead.

"I thought we played pretty hard and we took better care of the ball for the most part," said Huggins.

The Mountaineer defense forced Manhattan into committing a record 40 turnovers, the Jaspers spreading their miscues across the board

Nathan Adrian scored 15 points, Daxter Miles Jr. contributed 11 and James Long came off the bench to score 10 in just eight minutes of action

"James Long he's given so much to our program," said Huggins. "He gets other guys in the gym and he's got such a great work ethic so it was great to be able to get him in a little bit in the first half and play as much as he did in the second half"

All 15 players who got into the game scored and 62 of the team's 108 points came from the bench.

Ahmad, coming off a 19-point performance to Temple, continued his strong play. He has made 15 of his last 20 field goal attempts in career-high-duplicating performances.

"He gets better all the time, we've just got pushing up those expectations and try to keep that motor running that way all the time," said Huggins. "We all know he's a talented guy and I really think he's got a great advantage in this league being a 6-foot-7 three-man because there aren't very many of them."

WVU shot 47.3 percent for the game and also hit 30 of 43 from the free throw line for 69.8 percent, an improvement over the 60.5 percent the team was shooting coming into tonight's game Manhattan got 11 points from Xavier Peart.

Notebook

- WVU's 40 forced turnovers were the most by any Division I team since 2007.
- The previous school record for turnovers in a game was set by VMI with 36 in 2014.
- WVU had 60 or more points in the first half for the 12th time in school history. It is the first time WVU has scored 60 or more points in the first half in two games in the same season.
- Manhattan is now 0-3 in the WVU Coliseum.

(V) @WVUHoops #HailWV

1 WVUMensBasketball



Game #7

No. 25/19 West Virginia 66, No. 6/6 Virginia 59 Dec. 3. 2016 • John Paul Jones Arena

Charlottesville, Va.

We	st Virginia 66 • 6-1														
	-		Total	3-Ptr			boun	ds							
aa	Player		FG-FGA	FG-FGA	FT-FTA	Off	Def		PF	TP	Α	TO	Blk	Sti	Min
11	Adrian, Nathan	f	3-7	0-4	4-4	2	3	5	1	10	4	0	0	2	33
23	Ahmad, Esa	f	2-7	1-2	4-4	3	4	7	3	9	0	3	0	1	34
45	Macon, Elijah	f	1-2	0-0	0-0	1	0	1	1	2	0	0	0	0	15
02	Carter, Jevon	g	3-9	0-4	5-5	0	2	2	3	11	5	2	1	3	35
04	Miles Jr., Daxter	g	3-3	1-1	0-0	0	1	1	2	7	0	1	0	0	11
00	Myers, Teyvon		2-8	0-0	2-2	0	0	0	0	6	2	2	0	1	20
12	Phillip, Tarik		3-7	0-1	1-4	1	1	2	3	7	2	0	0	1	23
15	West, Lamont		3-4	2-3	0-0	0	2	2	0	8	0	0	0	0	9
20	Watkins, Brandon		3-4	0-0	0-0	0	3	3	2	6	0	0	0	2	19
50	Konate, Sagaba		0-0	0-0	0-0	0	1	1	1	0	0	0	0	0	1
	Team					1	3	4							
	Totals		23-51	4-15	16-19	8	20	28	16	66	13	8	1	10	200
	FG % 1st Half: 11-30 36.7%	6 21	nd half: 12	2-21 57.	1% Ga	me: :	23-51	4	5.1%						Deadball
	FG % 1st Half: 1-8 12.5%			3-7 42.			4-15		6.7%					Ē	Rebounds
	FT % 1st Half: 1-1 100.09	% 2r	nd half: 15	i-18 83.	3% Ga	me:	16-19	8	4.2%						2,1
	-inia 57 - 7 4														
VI	ginia 57 • 7-1					-									
			Total	3-Ptr			boun								
a#	Player				FT-FTA		Def			TP	Α	TO	Blk	Sti	
21	Wilkins, Isaiah	f	3-5	1-1	0-2	2	6	8	0	7	1	2	1	0	26
33	Salt, Jack	с	2-2	0-0	2-3	1	2	3	2	6	1	0	1	0	19
00	Hall, Devon	g	2-3	0-0	0-0	0	1	1	5	4	2	2	0	0	21
32	Perrantes, London	g	2-10	1-7	1-1	1	3	4	2	6	7	3	1	0	37
51	Thompson, Darius	g	5-10	3-6	1-2	0	1	1	2	14	1	3	0	2	32
04	Shayok, Marial		3-8	0-1	3-4	2	2	4	1	9	0	2	0	1	18
05	Guy, Kyle		3-4	1-2	0-0	0	2	2	2	7	0	1	0	0	9
11	Jerome, Ty		1-3	0-2	0-0	0	0	0	1	2	0	0	0	0	10
25	Diakite, Mamadi		1-2	0-0	0-1	1	2	3	1	2	1	0	0	1	17
31	Reuter, Jarred		0-1	0-0	0-0	0	0	0	1	0	0	1	0	0	11
	Team					0	2	2							_
	Totals		22-48	6-19	7-13	7	21	28	17	57	13	14	3	4	200
	FG % 1st Half: 9-21 42.99	% 2r	nd half: 13	-27 48.	1% Ga	me: :	22-48	4	5.8%						Deadball
3	FG % 1st Half: 2-6 33.39	% 2r	nd half: 4	-13 30.	8% Ga	me:	6-19	3	1.6%					F	Rebounds
	FT % 1st Half: 5-10 50.09	% 2r	nd half: 2	2-3 66.	7% Ga	me:	7-13	5	3.8%						4
Offic	ials: Roger Ayers, James Breed	dian D	oua Sirmon												
	nical fouls: West Virginia-None			15											
Atter	ndance: 14623	-													
	J: Daxter Miles Jr. ejected at 2:4		lagrant 2 F	bul											
UVA	: Devon Hall fouled out at 00:14	4.3 (II)													
Sco	re by periods	1st	2nd T	otal					In	0		2nd		ist	
	st Virginia	24	42	66			Point		Paint	Τ/	0 0	hance		sak	Bench
Virg		25	32	57			WVU VA		26 14	1		8		4	27 20
		· · ·		_			*/		14						~

Recap

Last FG - WVU 2nd-00:31, VA 2nd-00:08. Largest lead - WVU by 9 2nd-00:15, VA by 11 1st-12:07.

West Virginia used a 7-0 run late in the game to upset sixth-ranked Virginia, 66-57, at John Paul Jones Arena in Charlottesville, Virginia.

The win snapped Virginia's 24-game home winning streak, the sixth-longest home winning streak in the country.

WVU turned the ball over just eight times to Virginia's 14.

WVU used the 3-ball to beat Virginia - a big one coming from Esa Ahmad with 1:30 remaining to give West Virginia a 58-55 lead. Prior to that, freshman forward Lamont West hit two big 3s, the second coming with 4:36 left to give the Mountaineers a 52-49 lead.

Following Ahmad's 3 from the corner. Tarik Phillip made a driving layup to put West Virginia ahead by five, 60-55.

Jevon Carter then blocked London Perrantes' 3-point try at the other end, Nathan Adrian grabbed the rebound and he was fouled by Devon Hall with 27 seconds left and Adrian made both free throws. On the next trip down the floor, Perrantes couldn't get another 3 to go down, Ahmad grabbed the rebound, was fouled by Hall, and hit two more free throws to make it a three-possession game with 15 seconds left.

Virginia (7-1) had an 11-point lead midway through the first half, 17-6, before West Virginia began finding some openings in Virginia's Pack Line defense.

A traditional three-point play from Carter reduced Virginia's lead to six, and then three straight baskets from Brandon Watkins, Daxter Miles Jr. and Ahmad pulled WVU to within one, 23-22.

A flagrant foul 2 called on Miles, causing him to be ejected from the game with 2:42 left in the first half, momentarily slowed the Mountaineers' momentum, but Teyvon Myers came in and responded with a short jumper to give WVU its first lead of the game, 24-23, with 27 seconds left in the half.

West Virginia shot 45.1 percent from the floor and made 16 of 19 from the free throw line in the victory. Virginia came into the game ranked No. 1 in the country in scoring defense giving up an average of just 44.1 points per game.

Notebook

- It was West Virginia's first victory over a ranked non-conference opponent since beating No. 8 Maryland, 69-59, in a 2015 NCAA Tournament game played in Columbus, Ohio, and the first regular-season non-conference road victory against a ranked team since beating 15th-ranked Ohio State, 76-48, in Columbus on December 27, 2008
- It was also the first true non-conference road win over a top 10-ranked team since the Mountaineers defeated fifth-ranked Kentucky, 77-70, on December 20, 1957 - 59 years ago.
- WVU played in Charlottesvile for the first time since 1975.

Game #8

No. 15/16 West Virginia 90, Western Carolina 37 Dec. 7, 2016 • Charleston Civic Center

Charleston, W.Va.

Western Carolina 37 • 3-6 Total 3-Ptr 266 0-1 0-0 1-1 0-4 0-0 2-6 0-1 0-0 1-1 0-4 0-0 2-5 0-2 2-2 2-5 0-2 2-2 2-6 0-1 0-0 2-6 0-1 0-0 2-7 0-2 2-2 2-7 1-1 0-0 0-1 0-1 0-0 1-1 0-1 0-2 1-2 1-1 1-2 2-8 2-4 0-2 0-2 0-0 0-0 0-2 0-0 0-0 0-2 0-0 0-0 0-2 0-0 0-0 0-2 0-0 0-0 3-4 0-0 0-0 3-4 0-0 0-0 Player Gosselin, Marc Brooks, Chritendez Pughsley, Elijah Mutombo, Habouba Santh, Mauricen MoMillan, Jason McMillan, Jason MoMillan, Jashey Deloach, Jesse Williams, Ashley Schler, Devonte Min 24 16 22 22 23 6 9 01 11 13 00 03 21 22 24 32 33 35 44 Rhoades, Kyl Deloach, Jes Williams, Ash Fuller, Devon Steger, Onno Olcay, Yalim Sledd, Adam 13 18 14 16 Team 13-50 4-18 7-10 200 Deadbal



22	Player		FG-FGA	FG-FGA	FT-FTA	Off	Def	Tot	PF	TP	Α	TO	Blk	Stl	Min
11	Adrian, Nathan	f	1-3	0-1	0-0	1	0	1	2	2	4	1	0	1	17
23	Ahmad, Esa	f	4-9	0-0	6-8	6	2	8	1	14	3	1	1	1	19
45	Macon, Elijah	f	3-4	0-0	3-5	1	2	3	1	9	0	1	0	0	13
02	Carter, Jevon	g	5-9	1-4	2-2	0	1	1	1	13	2	5	0	6	19
04	Miles Jr., Daxter	9	2-4	2-4	1-2	0	2	2	1	7	3	0	1	- 1	16
00	Myers, Teyvon		3-4	2-3	2-2	0	1	1	1	10	1	2	0	3	14
03	Bolden, James		2-5	1-4	0-0	0	0	0	0	5	- 1	0	0	0	10
12	Phillip, Tarik		3-5	2-3	0-0	0	3	3	0	8	5	1	0	5	17
13	Long, James		0-3	0-3	0-0	0	0	0	2	0	0	0	0	1	12
14	Harler, Chase		0-1	0-1	1-2	1	0	1	2	1	0	0	0	0	10
15	West, Lamont		2-5	0-3	3-4	1	2	3	1	7	2	0	1	1	17
20	Watkins, Brandon		2-3	0-0	0-0	0	3	3	1	- 4	1	0	1	0	9
21	Routt, Logan		0-0	0-0	0-0	1	- 1	2	0	0	1	0	0	0	
25	Bender, Maciej		1-1	0-0	3-4	0	1	1	0	5	1	1	0	0	9
50	Konate, Sagaba		2-5	0-0	1-2	0	- 4	- 4	0	5	0	1	- 4	2	13
	Team					2	1	3							
	Totals		30-61	8-26	22-31	13	23	36	13	90	24	13	8	21	200
	FG % 1st Half: 17-33 51.5%			-28 46.			30-61		9.2%						Deadball
	FG % 1st Half: 7-14 50.0%				3% Gai		8-26		0.8%					R	ebounds
	FT % 1st Half: 5-7 71.4%	2r	nd half: 17	-24 70.	8% Gai	me: :	22-31	7	1.0%						4.1

 3FG % 1st Half:
 7-14
 50.0%
 2nd half:
 1-12
 8.3%
 Game:
 8-26
 30.8%

 FT % 1st Half:
 5-7
 71.4%
 2nd half:
 17-24
 70.8%
 Game:
 22-31
 71.0%

Officials: Tom O'Nelli, Antinio Petty, Jeb Hartness Technical foulis: Western Carolina-Parks, Deriece. West Virginia-None Altendance: 8384 Flagrant 1 foul called on Deriece Parks (WCU)

Sosselin (WCU) fouled out	with 11:45 rem	aining	n the game.
Score by periods	1st	2nd	Total
Vestern Carolina	12		
Nest Virginia	46	44	90

Last FG - WCU 2nd-01:39, WVU 2nd-02:08. Largest lead - WCU None, WVU by 60 2nd-08:23.

Recap

Western Carolina, without starting point guard Devin Peterson, was swarmed by 15th-ranked West Virginia in Charleston, the Mountaineers cruising to a 90-37 victory.

Esa Ahmad led four double-figure scorers with 14 points. Jevon Carter contributed 13, Elijah Macon had a season-high 11 and Teyvon Myers scored 10 for the Mountaineers

A crowd of 8,384 watched West Virginia score the first seven points and limit the Catamounts to only two field goals during the game's first 10 minutes to build a 25-point lead.

The margin swelled to 28, then 31, and finally 34 at halftime on two 3s by Teyvon Myers and another 3 by Daxter Miles Jr. ahead of the horn.

Eleven different players got into the game and the Mountaineers made half their 3-point field goal attempts (7 of 14) in the first half. Thirteen different players scored.

The West Virginia reserves played a good portion of the second half.

"I think the biggest thing that came out of the second half is we played a lot of guys a lot of minutes," said Huggins. "You get a guy like Magic (Maciej Bender). He plays nine minutes and we needed to play him some minutes. Sags (Sagaba Knonate) gets 13. We have six freshmen so if we're planning on playing those guys then we need to try and get them ready and that's the only way we can get them ready.

"It's just hard when you have five of them out there because you can't run anything," added Huggins.

Western Carolina shot just 26 percent from the field, turned the ball over 34 times and didn't have a player score more than six points.

"It's hard for them just because we don't let people run offense," said Huggins. "We make people play. (Western Carolina coach) Larry Hunter is a good coach and he runs really good sets, we just let people get into it. I think everybody gets to the point where they see other people turn it and you want to take care of the ball. The best thing

Notebook

The last time the leading scorer from an opposing team had six points or less was by Maryland on Dec. 14, 1946.

to do is throw it backwards and it's hard to run offense when you're

constantly throwing the ball backwards."

- The last WVU opponent to score 37 or less points in a game was The Citadel on Dec. 20, 2006. WVU won that game 63-36.
- WVU finished with a 37-0 advantage on points off turnovers.
- The Mountaineers are now 66-20 in the Charleston Civic Center and 74-22 all-time in games played in Charleston.

Game #9

No. 15/16 West Virginia 90, VMI 55 Dec. 10, 2016 • WVU Coliseum

Moraantown, W.Va.

VM	ll 55 • 1-7															
				Total	3-Ptr		Re	boun	ds							
	Player			FG-FGA	FG-FGA	FT-FTA	Off	Def	Tot	PF	TP	Α	TO	Blk	Stl	Min
05	Fred Iruafemi		f	2-3	0-0	0-0	2	0	2	5	4	2	2	2	0	19
15	Trey Chapman		f	3-11	0-2	1-3	2	1	3	3	7	0	2	1	0	29
01	Keith Smith		g	1-4	1-2	2-2	0	2	2	5	5	5	3	0	1	30
03	Adrian Rich		g	1-7	0-2	0-0	0	1	1	3	2	2	3	0	0	24
35	Julian Eleby		9	3-7	3-7	0-2	2	3	5	1	9	0	1	0	2	20
00	Austin Vereen			1-3	1-3	0-0	0	3	3	1	3	0	0	1	0	10
02	Garrett Gilkeson			0-3	0-2	0-0	0	2	2	3	0	1	- 4	1	1	16
04	Chuchu Enechionyia			0-0	0-0	1-2	1	1	2	3	1	1	1	0	0	5
21	Armani Branch			0-1	0-1	0-0	0	1	1	0	0	0	2	0	0	5
22	QJ Peterson			5-10	3-6	4-6	2	1	3	4	17	1	3	0	1	24
24	Will Miller			2-3	0-0	1-1	2	0	2	3	5	2	1	1	1	14
25	Tyler Creammer			1-2	0-0	0-0	0	0	0	1	2	0	0	0	0	4
	Team						2	1	3							
	Totals			19-54	8-25	9-16	13	16	29	32	55	14	22	6	6	200
	FG % 1st Half: 10-28	35.7%	20	d half: 9	-26 34	6% Gai	no.	19-54	3	5.2%						Nadhall
3	FG % 1st Half: 4-15	26.7%			-10 40	0% Gar	me:	8-25		2 0%					F	ebounds
	FT % 1st Half: 1-5	20.0%			-11 72.	7% Gar		9-16	5	6.3%						3
We	st Virginia 90 • 8-1															
				Total	3-Ptr		Re	boun	ds							
20	Player			FG-FGA	FG-FGA	FT-FTA	Off	Def	Tot	PF	TP	Α	TO	Blk	Stl	Min
11	Adrian, Nathan		f	1-6	0-2	0-0	3	3	6	1	2	3	1	0	1	26
23	Ahmad, Esa		f	3-11	1-2	5-8	3	- 4	7	2	12	1	1	0	1	19
45	Macon, Elijah		f	3-6	0-0	2-4	3	3	6	2	8	1	1	0	0	17
02	Carter, Jevon		g	1-2	0-0	2-2	2	2	- 4	2	- 4	7	0	1	2	27
04	Miles Jr., Daxter		9	6-9	5-6	3-6	1	1	2	2	20	3	2	0	0	19



Last FG - VMI 2nd-00:45, WVU 2nd-01:08 Largest lead - VMI None, WVU by 38 2nd VMI led for 00:00 WVI I led for 20:45

Recap

re by periods

West Virginia's full-court pressure defense eventually wore down VMI and the 15th-ranked Mountaineers cruised to their eighth victory of the season, 90-55, at the WVU Coliseum.

The win against 1-7 VMI was never in doubt, but the Keydets did hang around longer than most people expected.

VMI trailed by just five, 22-17 with 7:36 remaining in the first half and then by six with 4:34 left. Then, early in the second half the Keydets got a conventional three-point play from Will Miller to pull within 12.

The Mountaineers (8-1) were slow closing out on defense, allowing VMI to convert eight 3s, permitted the much smaller Keydets to grab 13 offensive rebounds, missed several layups and was just 26 of 42 from the free throw line.

But eventually, the constant pressure got to VMI as West Virginia's lead swelled to 20 at the 10-minute mark, and then to 30 with 6:34 to go.

WVU's biggest lead was 38 with 3:16 remaining.

Guard Daxter Miles Jr. made 5 of 6 from 3 and finished with a game high 20 points. The junior became the first Mountaineer player to eclipse the 20-point barrier in 2016-17.

Esa Ahmad recovered from a poor first half to finish with12, and senior forward Brandon Watkins came off the bench to give the Mountaineers a big boost with 11 points and 10 rebounds in just 17 minutes of action. That was his second career double-double

Those three players combined to score 21 points, grab 18 rebounds and block four shots.

Freshman guard James "Beetle" Bolden finished with 9 points on three 3s, getting some extended work with the ones, including a second half start.

West Virginia once again dominated all of the specialty statistics, including a 27-3 advantage in points off of turnovers, a 34-9 edge in

- second chance points and a 44-28 advantage in points off the bench. Twelve different Mountaineer players got into the scoring column. Q.J. Peterson led VMI with 17 points.
 - The Keydets turned the ball over 22 times.

Notebook

.

- WVU and VMI met for the 50th time in school history. WVU leads the all-time series 45-5.
 - West Virginia improved to 21-1 all-time against VMI in games played in Morgantown.

GAME 12 - NORTHERN KENTUCKY







Game #10

No. 12/13 West Virginia 112, UMKC 67 Dec. 17, 2016 ● WVU Coliseum

Morgantown, W.Va.

			Total	3-Ptr		Re	boun	ds							
22	Player		FG-FGA	FG-FGA	FT-FTA	Off	Def	Tot	PF	TP	A	то	Blk	Stl	Min
03	Steward, Kyle	f	4-5	1-2	0-0	0	2	2	0	9	1	1	0	0	18
54	Tillman, Darnell	с	3-3	0-0	0-0	3	5	8	2	6	0	0	0	0	19
02	Ross, Isaiah	g	4-12	4-11	0-0	0	0	0	2	12	2	3	0	2	22
04	Boyd, LaVell	9	5-11	3-8	1-2	1	3	4	3	14	3	7	0	1	29
10	Robinson, Broderick	g	1-4	1-2	1-3	0	2	2	1	4	3	2	0	0	23
00	Bishop, Xavier		3-4	0-0	6-7	0	3	3	1	12	- 4	5	0	1	26
01	King, Dashawn		0-0	0-0	0-0	0	2	2	5	0	0	- 4	0	0	5
05	Giles, Jordan		0-1	0-0	0-0	1	1	2	1	0	0	1	0	0	10
11	Leach, Grant		1-2	0-1	0-0	0	0	0	2	2	0	0	0	0	8
22	Clark, Duane		0-2	0-0	0-2	1	0	1	3	0	2	1	0	0	18
25	Newbill, Broderick		3-5	0-1	0-0	1	1	2	4	6	0	2	1	1	11
30	Leek, Aleer		1-2	0-1	0-0	1	2	3	0	2	0	1	0	0	9
32	Ross, Broderick		0-3	0-2	0-0	0	0	0	0	0	0	0	0	0	2
	Team		25-54	0.00	8-14	2	25	6 35	0.4	07	15	27	1		200
	Iotais		25-54	9-28	8-14	10	25	35	24	67	15	27	1	5	200
	FG % 1st Half: 10-21 47.6% FG % 1st Half: 4-11 36.4%	21	d half: 5	-33 45. 17 29.	4% Gar	ne:	25-54 9-28	3	6.3% 2.1%						Deadbai ebound
	FT % 1st Half: 0-3 0.0%	2r	d half: 8	11 72.	7% Gar	ne:	8-14	5	7.1%						3
	Player		Total FG-FGA	3-Ptr FG-FGA	FT-FTA		boun Def		PF	трl	A	то	Blk	Sti	Min
11	Adrian, Nathan	f	5-10	1-5	2-3	2	1	3	1	13	2	1	1	1	25
23	Ahmad Esa	f	5-8	0-1	2-2	1	2	3	0	12	0	1	1	2	20
	Macon, Elijah	f	3-6	0-0	2-5	4	3	7	0	8	0	0	0	0	15
45															
45 02	Carter, Jevon	a	3-7	2-5	2-2	0	3	3	1	10	6	2	0	3	22
		g	3-7 5-11	2-5 2-6	2-2 0-1	0	3	3	1	10 12	6	2	0	3	22
02	Carter, Jevon	9 9						1		12 10					
02 04	Carter, Jevon Miles Jr., Daxter Myers, Teyvon Bolden, James		5-11 4-6 1-2	2-6 1-1 0-1	0-1 1-1 0-0	1 0 0	0 2 0	1 2 0	2 3 4	12 10 2	3 1 0	0 0 0	0	4 0 1	18 19 13
02 04 00	Carter, Jevon Miles Jr., Daxter Myers, Teyvon Bolden, James Phillip, Tarik		5-11 4-6 1-2 2-6	2-6 1-1 0-1 1-4	0-1 1-1 0-0 0-0	1 0 0	0 2 0 2 2	1 2 0 3	2 3 4 0	12 10 2 5	3 1 0 5	000000000000000000000000000000000000000	0 0 0 0 0	4 0 1 3	18 19 13 19
02 04 00 03	Carter, Jevon Miles Jr., Daxter Myers, Teyvon Bolden, James Phillip, Tarik Long, James		5-11 4-6 1-2 2-6 2-3	2-6 1-1 0-1 1-4 2-2	0-1 1-1 0-0 0-0 0-0	1 0 0 1	0 2 0 2 0 2 0 0	1 2 0 3 0	2 3 4 0	12 10 2 5 6	3 1 0 5 0	000000000000000000000000000000000000000	0 0 0 0 0 0 0 0 0	4 0 1 3 0	18 19 13 19 8
02 04 00 03 12 13 14	Carter, Jevon Miles Jr., Daxter Myers, Teyvon Bolden, James Phillip, Tarik Long, James Harler, Chase		5-11 4-6 1-2 2-6 2-3 2-4	2-6 1-1 0-1 1-4 2-2 0-1	0-1 1-1 0-0 0-0 0-0 0-0	1 0 1 0 0	0 2 0 2 0 0 0 0 0 0	1 2 0 3 0 0	2 3 4 0 0	12 10 2 5 6 4	3 1 0 5 0 2	000000000000000000000000000000000000000	0 0 0 0 0 0 0 0 0 0 0	4 0 1 3 0	18 19 13 19 8 5
02 04 00 03 12 13 14 15	Carter, Jevon Miles Jr., Daxter Myers, Teyvon Bolden, James Phillip, Tarik Long, James Harler, Chase West, Lamont		5-11 4-6 1-2 2-6 2-3 2-4 3-6	2-6 1-1 0-1 1-4 2-2 0-1 2-5	0-1 1-1 0-0 0-0 0-0 0-0 2-4	1 0 1 0 1 0 2	0 2 0 2 0 0 3	1 2 0 3 0 0 5	2 3 4 0 0 0 3	12 10 2 5 6 4 10	3 1 0 5 0 2 0	0 0 0 0 0 0 2	000000000000000000000000000000000000000	4 0 1 3 0 1	18 19 13 19 8 5 12
02 04 00 03 12 13 14 15 20	Carter, Jevon Miles Jr., Daxter Myers, Teyvon Bolden, James Philip, Tarik Long, James Harler, Chase West, Lamont Watkins, Brandon		5-11 4-6 1-2 2-6 2-3 2-4 3-6 4-4	2-6 1-1 0-1 1-4 2-2 0-1 2-5 0-0	0-1 1-1 0-0 0-0 0-0 0-0 2-4 4-5	1 0 1 0 1 0 2 2	0 2 0 2 0 0 3 0 0	1 2 0 3 0 0 5 2	2 3 4 0 0 0 3 1	12 10 2 5 6 4 10 12	3 1 0 5 0 2 0 0	0 0 0 0 0 2 1	000000000000000000000000000000000000000	4 0 1 3 0 1 1 0	18 19 13 19 8 5 12 10
02 04 00 03 12 13 14 15 20 21	Carter, Jevon Miles Jr., Daxter Myers, Teyvon Bolden, James Phillip, Tarik Long, James Harler, Chase West, Lamont Watkins, Brandon Routt, Logan		5-11 4-6 1-2 2-6 2-3 2-4 3-6 4-4 1-1	2-6 1-1 0-1 1-4 2-2 0-1 2-5 0-0 0-0	0-1 1-1 0-0 0-0 0-0 0-0 0-0 2-4 4-5 2-2	1 0 1 0 2 2 3	0 2 0 2 0 0 3 0 0 0 0 0 0 0 0 0 0 0 0 0	1 2 0 3 0 5 2 3	2 3 4 0 0 3 1 0	12 10 2 5 6 4 10 12 4	3 1 0 5 0 2 0 0 0 0	0 0 0 0 0 2 1	000000000000000000000000000000000000000	4 0 1 3 0 1 1 0 0	18 19 13 19 8 5 12 10 3
02 04 00 03 12 13 14 15 20 21 25	Carter, Jevon Miles Jr., Daxter Myers, Teyvon Bolden, James Phillip, Tarik Long, James Harler, Chase West, Lamont West, Lamont Watkins, Brandon Routt, Logan Bender, Maciej		5-11 4-6 1-2 2-6 2-3 2-4 3-6 4-4 1-1 0-2	2-6 1-1 0-1 1-4 2-2 0-1 2-5 0-0 0-0 0-0 0-1	0-1 1-1 0-0 0-0 0-0 0-0 0-0 2-4 4-5 2-2 0-0	1 0 1 0 2 2 3 0	0 2 0 2 0 0 3 0 0 3 0 0 4	1 2 0 3 0 5 2 3 4	2 3 4 0 0 3 1 0 0	12 10 2 5 6 4 10 12 4 0	3 1 0 5 0 2 0 0 0 0 0 0	0 0 0 0 2 1 0 0	0 0 0 0 0 0 1 0 2 0	4 0 1 3 0 1 1 0 0 0 0	18 19 13 19 8 5 12 10 3 5
02 04 00 03 12 13 14 15 20 21	Carter, Javion Miles Jr., Daxter Myters, Teyvon Bolden, James Phillip, Tarik Long, James Harler, Chase West, Lamont Watkins, Brandon Routt, Logan Bender, Maciej Konate, Sagaba		5-11 4-6 1-2 2-6 2-3 2-4 3-6 4-4 1-1	2-6 1-1 0-1 1-4 2-2 0-1 2-5 0-0 0-0	0-1 1-1 0-0 0-0 0-0 0-0 0-0 2-4 4-5 2-2	1 0 1 0 2 2 3 0 0	0 2 0 2 0 0 3 0 0 4 1	1 2 0 3 0 0 5 2 3 4 1	2 3 4 0 0 3 1 0	12 10 2 5 6 4 10 12 4	3 1 0 5 0 2 0 0 0 0	0 0 0 0 0 2 1	000000000000000000000000000000000000000	4 0 1 3 0 1 1 0 0	18 19 13 19 8 5 12 10 3
02 04 00 03 12 13 14 15	Carter, Jevon Miles Jr., Daxter Myers, Teyvon Bolden, James Phillip, Tarik Long, James Harler, Chase West, Lamont		5-11 4-6 1-2 2-6 2-3 2-4 3-6	2-6 1-1 0-1 1-4 2-2 0-1 2-5	0-1 1-1 0-0 0-0 0-0 0-0 2-4	1 0 1 0 1 0 2	0 2 0 2 0 0 3	1 2 0 3 0 0 5	2 3 4 0 0 0 3	12 10 2 5 6 4 10	3 1 0 5 0 2 0	0 0 0 0 0 0 2	000000000000000000000000000000000000000	4 0 1 3 0 1	
02 04 00 03 12 13 14 15 20 21 25	Carter, Jevon Miles Jr., Daxter Myers, Teyvon Bolden, James Phillip, Tarik Long, James Harler, Chase West, Lamont West, Lamont Watkins, Brandon Routt, Logan Bender, Maciej		5-11 4-6 1-2 2-6 2-3 2-4 3-6 4-4 1-1 0-2	2-6 1-1 0-1 1-4 2-2 0-1 2-5 0-0 0-0 0-0 0-1	0-1 1-1 0-0 0-0 0-0 0-0 0-0 2-4 4-5 2-2 0-0	1 0 1 0 2 2 3 0	0 2 0 2 0 0 3 0 0 3 0 0 4	1 2 0 3 0 5 2 3 4	2 3 4 0 0 3 1 0 0 2	12 10 2 5 6 4 10 12 4 0	3 1 0 5 0 2 0 0 0 0 0 0 0 2	0 0 0 0 2 1 0 0	0 0 0 0 0 0 1 0 2 0	4 0 1 3 0 1 1 0 0 0 0	18 19 13 19 8 5 12 10 3 5 6
02 04 00 03 12 13 14 15 20 21 25 50	Carter, Javon Miles Jr., Daxter Myers, Teyvon Bolden, James Philip, Tarik Long, James Harler, Chase West, Lamont Watkins, Brandon Routt, Logan Bender, Maciej Konate, Sagaba Team Totals	9	5-11 4-6 1-2 2-6 2-3 2-4 3-6 4-4 1-1 0-2 1-1 41-77	2-6 1-1 0-1 1-4 2-2 0-1 2-5 0-0 0-0 0-1 0-0 0-1 0-0 11-32	0-1 1-1 0-0 0-0 0-0 0-0 0-0 2-4 4-5 2-2 0-0 2-2 19-27	1 0 1 0 2 2 3 0 0 2 18	0 2 0 2 0 0 3 0 0 4 1 1 22	1 2 0 3 0 5 2 3 4 1 3 40	2 3 4 0 0 3 1 0 0 2 17	12 10 2 5 6 4 10 12 4 0 4	3 1 0 5 0 2 0 0 0 0 0 0 0 2	0 0 0 0 2 1 0 0 0	000000000000000000000000000000000000000	4 0 1 3 0 1 1 0 0 0 0 0 0	18 19 13 19 8 5 12 10 3 5 6 200
02 04 00 03 12 13 14 15 20 21 25 50	Carter, Jevon Miles Jr., Davter Myes, T., Pavon Bolden, James Phillip, Jark Lang, James Harler, Chasa West, Lamort West, Lamort West, Lamort West, Lamort Millio, Sagaba Team Totals	9 2r	5-11 4-6 1-2 2-6 2-3 2-4 3-6 4-4 1-1 0-2 1-1 41-77 d half: 15	2-6 1-1 0-1 1-4 2-2 0-1 2-5 0-0 0-0 0-1 0-0 11-32 +37 51.	0-1 1-1 0-0 0-0 0-0 0-0 0-0 2-4 4-5 2-2 0-0 2-2 19-27 4% Gai	1 0 1 0 2 2 3 0 0 2 18 me:	0 2 0 2 0 0 3 0 0 4 1 1 22 41-77	1 2 0 3 0 0 5 2 3 4 1 3 40 5	2 3 4 0 0 3 1 0 0 2 17 3.2%	12 10 2 5 6 4 10 12 4 0 4	3 1 0 5 0 2 0 0 0 0 0 0 0 2	0 0 0 0 2 1 0 0 0	000000000000000000000000000000000000000	4 0 1 3 0 1 1 0 0 0 0 0 0	18 19 13 19 8 5 12 10 3 5 6 200 200
02 04 00 03 12 13 14 15 20 21 25 50	Carter, Jevon Miles Jr., Davter Myes, T., Pavon Bolden, James Phillip, Jark Lang, James Harler, Chase West, Lamort West, Lamort West, Lamort Washine, Brandon Ronate, Sagaba Team Totals For Kisthalt: 22-40 55.0%	9 2r 2r	5-11 4-6 1-2 2-6 2-3 2-4 3-6 4-4 1-1 0-2 1-1 41-77 d half: 15	2-6 1-1 0-1 1-4 2-2 0-1 2-5 0-0 0-0 0-0 0-1 0-0 11-32 +37 51 14 28.0	0-1 1-1 0-0 0-0 0-0 0-0 2-4 4-5 2-2 0-0 2-2 19-27 4% Gai	1 0 1 0 2 2 3 0 0 2 18	0 2 0 2 0 0 3 0 0 4 1 1 22 41-77 11-32	1 2 0 3 0 0 5 2 3 4 1 3 4 40 5 3	2 3 4 0 0 3 1 0 0 2 17	12 10 2 5 6 4 10 12 4 0 4	3 1 0 5 0 2 0 0 0 0 0 0 0 2	0 0 0 0 2 1 0 0 0	000000000000000000000000000000000000000	4 0 1 3 0 1 1 0 0 0 0 0 0	18 19 13 19 8 5 12 10 3 5 6 200
02 04 00 13 14 15 20 21 25 50	Carter, Jevon Mies Jr., Daxter Myess, Feyvon Boldon, Jamos Philip, Tarak Long, Jamos West, Lamont West, Lamont West, Lamont West, Lamont West, Lamont West, Lamont West, Lamont West, Lamont Rout, Logan Bender, Maciej Konate, Sagaba Totals Bender, Maciej Konate, Sagaba Totals Co % Isti-lat. 7:18 38.9%	9 2r 2r 2r	5-11 4-6 1-2 2-6 2-3 2-4 3-6 4-4 1-1 0-2 1-1 1-1 41-77 d half: 15 d half: 14 d half: 14	2-6 1-1 0-1 1-4 2-2 0-1 2-5 0-0 0-0 0-0 0-1 0-0 11-32 +37 51 14 28.0	0-1 1-1 0-0 0-0 0-0 0-0 2-4 4-5 2-2 0-0 2-2 19-27 4% Gai	1 0 0 1 0 2 2 3 0 0 2 2 3 0 0 2 18 me: me:	0 2 0 2 0 0 3 0 0 4 1 1 22 41-77 11-32	1 2 0 3 0 0 5 2 3 4 1 3 4 40 5 3	2 3 4 0 0 3 1 0 0 2 17 3.2% 4.4%	12 10 2 5 6 4 10 12 4 0 4	3 1 0 5 0 2 0 0 0 0 0 0 0 2	0 0 0 0 2 1 0 0 0	000000000000000000000000000000000000000	4 0 1 3 0 1 1 0 0 0 0 0 0	18 19 13 19 8 5 12 10 3 5 6 200 200 200
02 04 00 12 13 14 15 20 21 25 50 3 0ffiel	Carter, Jevon Miles Jr., Davis Myess, Feyvon Bolden, James Phillip, Tarik Long, James Hafrer, Chase Watsins, Brandon Rout, Logan Bender, Maciel Totals FG % ist Haft: 27-40 FG % ist Haft: 7-18 Construct: 55.0% FG % ist Haft: 7-18 Mais: Dub Edation: Chase Brider, Haft: 5-4	9 2r 2r 2r 2r 2r 0 r	5-11 4-6 1-2 2-6 2-3 2-4 3-6 4-4 1-1 0-2 1-1 1-1 41-77 d half: 15 d half: 14 d half: 14 gliano	2-6 1-1 0-1 1-4 2-2 0-1 2-5 0-0 0-0 0-0 0-1 0-0 11-32 +37 51 14 28.0	0-1 1-1 0-0 0-0 0-0 0-0 2-4 4-5 2-2 0-0 2-2 19-27 4% Gai	1 0 0 1 0 2 2 3 0 0 2 2 3 0 0 2 18 me: me:	0 2 0 2 0 0 3 0 0 4 1 1 22 41-77 11-32	1 2 0 3 0 0 5 2 3 4 1 3 4 40 5 3	2 3 4 0 0 3 1 0 0 2 17 3.2% 4.4%	12 10 2 5 6 4 10 12 4 0 4	3 1 0 5 0 2 0 0 0 0 0 0 0 2	0 0 0 0 2 1 0 0 0	000000000000000000000000000000000000000	4 0 1 3 0 1 1 0 0 0 0 0 0	18 19 13 19 8 5 12 10 3 5 6 200 200 200
02 04 00 03 12 13 14 15 20 21 25 50 3 0ffie Ted	Carter, Jevion Miles JL, Daxer Myess, Flyvon Bolden, James Phillip, Tarak Long, James Haller, Ohanes Watkins, Brandon Rout, Logan Bender, Maciej Konate, Sagaba Team Totals Fór % tst Hait: 7:18 Str % tst Hait: 7:48 Fór % tst Hait: 7:48 Rott Kethall, Hitter Marking Marking Landon Andread Restard	9 2r 2r 2r 2r 2r 0 r	5-11 4-6 1-2 2-6 2-3 2-4 3-6 4-4 1-1 0-2 1-1 1-1 41-77 d half: 15 d half: 14 d half: 14 gliano	2-6 1-1 0-1 1-4 2-2 0-1 2-5 0-0 0-0 0-0 0-1 0-0 11-32 +37 51 14 28.0	0-1 1-1 0-0 0-0 0-0 0-0 2-4 4-5 2-2 0-0 2-2 19-27 4% Gai	1 0 0 1 0 2 2 3 0 0 2 2 3 0 0 2 18 me: me:	0 2 0 2 0 0 3 0 0 4 1 1 22 41-77 11-32	1 2 0 3 0 0 5 2 3 4 1 3 4 40 5 3	2 3 4 0 0 3 1 0 0 2 17 3.2% 4.4%	12 10 2 5 6 4 10 12 4 0 4	3 1 0 5 0 2 0 0 0 0 0 0 0 2	0 0 0 0 2 1 0 0 0	000000000000000000000000000000000000000	4 0 1 3 0 1 1 0 0 0 0 0 0	18 19 13 19 8 5 12 10 3 5 6 200 200 200
02 04 00 03 12 13 14 15 20 21 25 50 3 0ffic Ted Atte	Carter, Jevon Miles Jr., Davis Myess, Feyvon Bolden, James Phillip, Tarik Long, James Hafrer, Chase Watsins, Brandon Rout, Logan Bender, Maciel Totals FG % ist Haft: 27-40 FG % ist Haft: 7-18 Construct: 55.0% FG % ist Haft: 7-18 Mais: Dub Edation: Chase Brider, Haft: 5-4	g 2r 2r 2r 2r gini	5-11 4-6 1-2 2-6 2-3 2-4 3-6 4-4 1-1 0-2 1-1 4 4 1-77 d half: 15 d half: 14 d half: 14 gliano a-None.	2-6 1-1 0-1 1-4 2-2 0-1 2-5 0-0 0-0 0-0 0-1 0-0 11-32 +37 51 14 28 +19 73	0-1 1-1 0-0 0-0 0-0 0-0 2-4 4-5 2-2 0-0 2-2 19-27 4% Gai	1 0 0 1 0 2 2 3 0 0 2 2 3 0 0 2 18 me: me:	0 2 0 2 0 0 3 0 0 4 1 1 22 41-77 11-32	1 2 0 3 0 0 5 2 3 4 1 3 4 40 5 3	2 3 4 0 0 3 1 0 0 2 17 3.2% 4.4%	12 10 2 5 6 4 10 12 4 0 4	3 1 0 5 0 2 0 0 0 0 0 0 0 2	0 0 0 0 2 1 0 0 0	000000000000000000000000000000000000000	4 0 1 3 0 1 1 0 0 0 0 0 0	18 19 13 19 8 5 12 10 3 5 6 200 200 200
02 04 00 03 12 13 14 15 20 21 25 50 3 0 ffil Ced King Sco	Carter, Jevon Miles Jr., Daxter Myes, F., Payon Bolden, James Phillip, Tarik Long, James Harler, Chase Wesk, Lamoton Washin, Bandon Bender, Maciel Konte, Sagaba Totals Bender, Maciel Kontel, Sagaba Totals FG % tst Hait: 7-16 St % tst Hait: 5-8 FG % tst Hait: 5-8 Kontel, SMC-Yone, West U UMMC) Toule out with 16:03 ren	g g 2r 2r 2r gini st	5-11 4-6 1-2 2-6 2-3 2-4 3-6 4-4 1-1 0-2 1-1 41-77 d half: 15 d half: 14 d half: 14 gliano s-None. mg in the gi	2-6 1-1 0-1 1-4 2-2 0-1 2-5 0-0 0-0 0-1 0-0 11-32 1-37 51. 1-4 28. 1-4 28. 1-4 2.5 0-0 0-1 0-0 1-32 1-32 1-4 2.5 0-0 0-1 0-1 0-1 0-1 0-0 1-4 0-1 0-0 1-4 0-1 0-1 0-1 0-1 0-0 0-0	0-1 1-1 0-0 0-0 0-0 0-0 2-4 4-5 2-2 0-0 2-2 19-27 4% Gai	1 0 0 1 0 2 2 3 0 0 2 2 3 0 0 2 18 me: me:	0 2 0 2 0 0 3 0 0 4 1 1 22 41-777 11-322 19-27	1 2 0 3 0 5 2 3 4 1 3 40 5 3 7	2 3 4 0 0 3 1 0 0 2 17 17 3.2% 4.4% 0.4%	12 10 2 5 6 4 10 12 4 0 12 4 0 4 112	3 1 0 5 0 2 0 0 0 0 0 2 2 21	0 0 0 0 2 1 0 0 0 0 7	0 0 0 0 0 0 0 0 0 0 0 0 0 5	4 0 1 3 0 1 1 1 0 0 0 0 0 0 0 0 0 0 0 0 0	18 19 13 19 8 5 12 10 3 5 6 200 200 Deadbat 1
02 04 00 03 12 13 14 15 20 21 25 50 3 0 0ffie Ced Atte King	Carter, Jevon Miles Jr., Daxter Myes, F., Payon Bolden, James Phillip, Tarik Long, James Harler, Chase Wesk, Lamoton Washin, Bandon Bender, Maciel Konte, Sagaba Totals Bender, Maciel Kontel, Sagaba Totals FG % tst Hait: 7-16 St % tst Hait: 5-8 FG % tst Hait: 5-8 Kontel, SMC-Yone, West U UMMC) Toule out with 16:03 ren	g 2r 2r 2r gini naini	5-11 4-6 1-2 2-6 2-3 2-4 3-6 4-4 1-1 0-2 1-1 41-77 d half: 15 d half: 14 d half: 14 gliano s-None. mg in the gi	2-6 1-1 0-1 1-4 2-2 0-1 2-5 0-0 0-0 0-1 0-0 0-1 11-32 +37 51. -14 28. -19 73. ame.	0-1 1-1 0-0 0-0 0-0 0-0 2-4 4-5 2-2 0-0 2-2 19-27 4% Gai	1 0 0 1 0 2 2 3 0 0 2 2 3 0 0 2 18 me: me:	0 2 0 2 0 0 3 0 0 4 1 1 22 41-77 11-32	1 2 0 3 0 0 5 2 3 4 1 3 40 5 3 7	2 3 4 0 0 3 1 0 0 2 17 3.2% 4.4% 0.4%	12 10 2 5 6 4 10 12 4 0 4 112	3 1 0 5 0 2 0 0 0 0 0 2 2 0 0 0 0 2 2 2 1	000000000000000000000000000000000000000	0 0 0 0 0 0 0 0 0 0 0 0 0 5	4 0 1 3 0 1 1 0 0 0 0 0 0 0 0 0 0 0 0 0 0	18 19 13 19 8 5 12 10 3 5 6 200 200

Last PG - UMKC 2nd-05:03, WV0 2nd-00:31. Largest lead - UMKC by 1 1st-17:39, WVU by 45 2nd-01:18. UMKC led for 00:25. WVU led for 37:37. Game was tied for 01:58

Recap

West Virginia's Bob Huggins became just the 10th coach in NCAA Division I history to win his 800th career win against UMKC, 112-67.

Score tied - 2 times.

Huggins now joins a college basketball who's who of coaches that includes Mike Krzyzewski, Bob Knight, Jim Boeheim, Dean Smith, Adolph Rupp, Jim Calhoun, Jim Phelan, Eddie Sutton and Rollie Massimino.

Now he is one of them and he got there by winning at places such as Walsh College, Akron, Cincinnati, Kansas State and now West Virginia - not exactly the blue bloods of college basketball.

Afterward, West Virginia University conducted an on-court celebration of Huggins' 35-year coaching career involving WVU director of athletics Shane Lyons, Huggins' family and his current and former players.

Also, special video messages from former players, assistant coaches, rival coaches, celebrities, national media members and his family played on the video board during the ceremony.

As for the game, the Mountaineers used a 24-0 run early in the first half to take control of the contest. The lead was 32 at halftime and eventually swelled to 43 points at the conclusion of the game with mostly third-stringers on the floor.

The way the players Huggins had in the game then consisting mostly of freshmen demonstrates why he has won so many games in what will one day lead to his induction into the Naismith Hall of Fame.

With the Mountaineers leading by 40 points, freshman guard Beetle Bolden hustled for a loose basketball that was rolling toward midcourt, dove for it and deflected the ball in Chase Harler's direction.

Harler grabbed the basketball and set sail to the rim for a breakaway dunk. Those among the 8,800 that were left in the arena stood up and applauded the fantastic hustle play.

Seven different players reached double figures, led by Nathan Adrian's 13 points.

The Mountaineers shot 53.2 percent from the floor (41 of 77) and forced UMKC into committing 27 turnovers.

UMKC guard LaVell Boyd led all scorers with 14 points.

Notebook

- UMKC was the 171st different team to play a game against WVU in the Coliseum (non-exhibition).
- WVU is now 135-36 against teams making their first appearance in the Coliseum.
- WVU is now 2-0 against teams from the Western Athletic Conference (WAC). The other WAC team WVU faced was New Mexico State in 2007 in Newark, New Jersey.

Game #11

No. 11/12 West Virginia 84, Radford 57

Dec. 20, 2016 • WVU Coliseum Morgantown, W.Va.

Rodford E7 + 4 7

Player Polite Jr., Ed		Total FG-FG/	3-Ptr			boun								
Polite Jr., Ed		FG-FG/	FG-EGA	CT.CTA										
				L PUTA	Uff	Det	Tot	PF	TP	A	TO	Blk	Stl	Mi
	f	2-5	0-1	1-3	3	2	5	3	5	4	6	0	2	2
Phillips, Randy	c	2-2	0-0	0-2	1	5	6	3	4	0	5	0	2	2
Bradford, Christian	9	0-3	0-1	5-5	1	2	3	3	5	4	3	0	1	3
Hicks, Donald	9	2-5	0-1	2-5	1	0	1	3	6	0	5	0	1	24
Cousin, Justin	g	4-7	4-6	0-0	0	0	0	0	12	0	4	0	0	23
Tanner, Caleb		3-9	2-5	2-2	0	2	2	2	10	0	1	0	0	2
Holland, Devonnte		0-3	0-0	1-4	0	1	- 1	2	1	0	1	0	0	1
Rodriguez, Brian		0-1	0-1	0-0	0	0	0	0	0	0	0	0	0	
Christy, Sterling		1-3	1-2	0-0	3	7		1		2	1	0		1
Lutete, Christian		3-5		0-0	1	1				0		0		18
Bolstad, Darius		0-3	0-0	4-4	1	2	3	4	4	0	0	1	0	
Team					- 4	3	7							
Totals		17-46	8-19	15-25	15	25	40	23	57	10	29	1	6	20
G % 1st Half 8-22 3	64% 2	nd half:	-24 37	5% Ga	ne [.]	17-46	3	7 0%						Dearth
G % 1st Half: 4-10 4	0.0% 2	nd half:	4-9 44.	4% Ga	ne:	8-19							F	ebour
FT % 1st Half: 2-5 4	0.0% 2	nd half: 1	3-20 65.	0% Ga	ne: ·	15-25	6	0.0%						4
Player		Total	3-Ptr	FT-FTA				PF	тр	A	то	Blk	Sti	Mi
														2
														2
														1
														3
														1
	9													
														1
		5-7	2-3	1-2	0	4	4	0	13	5	2	0	2	1
		0-1	0-1	0-0	1	0	1	Ő	0	Ő	0	Ő	0	
Harler, Chase		1-3	0-1	0-0	0	0	0	0	2	0	0	0	0	1
West, Lamont		1-2	0-0	0-1	1	0	1	1	2	1	0	1	0	
Watkins, Brandon		3-4	0-0	1-3	2	3	5	3	7	0	1	1	1	1
Routt, Logan		0-0	0-0	1-2	0	1	- 1	0	1	0	0	0	0	
Bender, Maciej		1-4	0-1	1-2	2	2	- 4	1		0	0	2	0	1
Konate, Sagaba		1-2	0-0	1-2		0	0	1	3	0	1	1	0	1
Team						1			_					
Totals		32-65	5-14	15-31	17	20	37	18	84	14	10	6	11	20
														Deadb
													F	tebour 7
FT % 1st Half: 10-17 5	8.8% 2	nd half:	5-14 35.	7% Ga	ne:	15-31	41	3.4%						'
FT % 1st Half: 10-17 5 als: Kelly Self, Michael Ste	8.8% 2 phens, Ro	nd half: ger Ayers											F	tel
re by periods	1st							In			2nd			
ford	22	35	57				5							Benc 25
t Virginia	53	31	84			WVII		8 46			15			25
G - RAD 2nd-00:43. WVU 2n	4.00.44								ore tie					
	Holland, Devontie Holland, Devontie Rodriguez, Brain Christy, Starting Lidete, Christian Bolatad, Durius Tomas Adrian, Nathan Abron, Elsia Macon, Elsia Bolden, James Bolden, James Bolden, James Bender, Maciej Totals Si St Hall 2034 Si St Halla Si St Halla	Holland, Devonitie Holland, Devonitie Christy, Sterring Lutete, Christian Boblad, Darus Traisin Adrian, Nathan Filt Halt Adrian, Nathan Adrian, Nathan Catter, Liveoniter Bolden, James Harder, Chase Vest, Lamont on Borden, James Bender, Maciej Konato, Sapab Teater Bender, Maciej Totals Totals Teator, Satort-Nore, Wert Vigitandi et Kattor, Stathatt Sis Haltat Solon, Sapab Teator, Satort-Nore, Wert Vigitandi et Kattor, Stathatt Totals Et periods Teator Et periods Teator Satort-Sapenone	Holland, Devonne 0-3 Modiguez, Pintar 0-1 Christy, Sterling 1-3 Liteles, Christian 3-5 Bolstad, Durius 0-3 Totas 1-7-46 Statistical 2-2 Statistical 2-64 Totas 1-7-46 Statistical 2-64 Statistical 2-64 Statistical 2-64 Adrian, Nathan (F-67-62 Abacon, Eligh (F-76-62 Adrian, Nathanon (F-67-62 Adrian, Nathan	Holland, Devonitie 0.3 0.0 Christy, Sterling 1-3 1-2 Christy, Sterling 1-3 1-2 Liste, Christing 3-5 1-2 Dablad, Darus 0-3 0-0 Totals 1-3 1-2 Totals 1-3 1-2 Statt Nati 0-3 0-0 Totals 1-7.46 8-19 Statt Nati 0-3 0-4 Statt Nati 2-2 3.6% 2-4 Statt Nati 2-3 4.0% 2-4 Addrin, Nation 1-4 8-12 2-5 Adrian, Nation 1 4-8 1-2 Adrian, Nation 1 4-0 0-1 Dedden, James 0-3 0-1 0-1 Dodden, James 0-3 0-1 0-1	Holland, Devonte 0.3 0.0 1.4 Holland, Devonte 0.3 0.0 1.4 Ordinguz, Biring 1.3 1.2 0.0 Christy, Stering 1.3 1.2 0.0 Boland, Durius 0.3 0.0 4.4 Totals 117.46 8-19 15.25 Totals 1.2 2.6% Car Totals 5.2 2.6% Car Totals 5.2 4.0% 2.04 Car Totals 5.2 4.0% 2.04 Car Car FT % ta Hait 2.5 4.0% 2.04 Hait 5.2 Car Adrian, Natan (6.8 1.2 4.1 Anad, Esa 1.2 4.8 Macon, Eljan 1 7 0.0 0.0 Car Anad, Esa 1.2 4.8 Macon, Eljan 1 7 0.0 0.0 0.0 0.0 0.0 0.0 0.0 0.0 0.0 <td>Holland, Devontie 0.3 0.0 1.4 0 Christy, Sterring 1.3 1.2 0.0 1.4 0 Christy, Sterring 1.3 1.2 0.0 1.4 0.0 Christy, Sterring 1.3 1.2 0.0 1.4 0.1 Totals 0.3 0.0 4.4 1.5 1.52.5 1.5 Totals 0.74.6 8.19 1.52.5 1.5 0.0 1.7 Totals 0.74.6 8.10 1.52.5 1.5 0.0 1.5 1.6 1.6 1.5 1.5 1.5 1.5 1.5 1.5 1.5 1.5 1.5 1.5 1.5<</td> <td>Holland, Devonitie 0.3 0.0 1.4 0.1 0.0 1.4 0.1 0.0</td> <td>Holland, Devonte 0.3 0.0 1.4 0 1 Modiguez, Brain 0.1 0.1 0.1 0.0</td> <td>Holland, Devonte 0.3 0.0 1.4 0 1 1 2 Christy, Stering 1.3 1.2 0.0 3 0.0 1.4 0 1 1 2 Christy, Stering 1.3 1.2 0.0 3 7 10 1 1 2 0.0 3 7 10 1 2 2 4 1 2 2 4 1 2 3 4 1 2 3 4 1 3 1 2 3 4 1 3 1 2 3 4 1 3 1 4 3 3 4 1 3 4 1 3 4 1 3 4 1 3 4 3 3 4 1 4 3 3 4 1 4 4 3 3 1 4 4 4 1 4 4 4</td> <td>$\begin{array}{c c c c c c c c c c c c c c c c c c c$</td> <td></td> <td></td> <td></td> <td></td>	Holland, Devontie 0.3 0.0 1.4 0 Christy, Sterring 1.3 1.2 0.0 1.4 0 Christy, Sterring 1.3 1.2 0.0 1.4 0.0 Christy, Sterring 1.3 1.2 0.0 1.4 0.1 Totals 0.3 0.0 4.4 1.5 1.52.5 1.5 Totals 0.74.6 8.19 1.52.5 1.5 0.0 1.7 Totals 0.74.6 8.10 1.52.5 1.5 0.0 1.5 1.6 1.6 1.5 1.5 1.5 1.5 1.5 1.5 1.5 1.5 1.5 1.5 1.5<	Holland, Devonitie 0.3 0.0 1.4 0.1 0.0 1.4 0.1 0.0	Holland, Devonte 0.3 0.0 1.4 0 1 Modiguez, Brain 0.1 0.1 0.1 0.0	Holland, Devonte 0.3 0.0 1.4 0 1 1 2 Christy, Stering 1.3 1.2 0.0 3 0.0 1.4 0 1 1 2 Christy, Stering 1.3 1.2 0.0 3 7 10 1 1 2 0.0 3 7 10 1 2 2 4 1 2 2 4 1 2 3 4 1 2 3 4 1 3 1 2 3 4 1 3 1 2 3 4 1 3 1 4 3 3 4 1 3 4 1 3 4 1 3 4 1 3 4 3 3 4 1 4 3 3 4 1 4 4 3 3 1 4 4 4 1 4 4 4	$\begin{array}{c c c c c c c c c c c c c c c c c c c $				

Recap

Esa Ahmad scored 17 points in 24 minutes of action to power 11th-ranked West Virginia to an 84-57 victory over Radford at the WVU Coliseum.

West Virginia (10-1) used a 23-0 run to build a 32 point first-half lead, the Highlanders nearly having more turnovers than points scored (22 points to 21 turnovers) at the break.

WVU shot 58.8 percent from the floor, including 60 percent from 3 in the first half, but those numbers fell off considerably in the second half as Huggins continued to use different players.

"The guys that we started, I thought they went out and were walking around so I took them out and put some other guys in and they weren't a whole lot better," said Huggins. "The game has a way of getting even with you when you approach it the wrong way. We went on that big run and we thought the game was over and kind of quit playing."

Radford (4·7) actually outscored West Virginia in the second half, 35-31, grabbed two more rebounds than the much taller Mountaineers, led by Sterling Christy's game-high 10 boards, and overall the Highlanders had a 40-37 edge on the glass for the game.

"I don't know if it was effort or a lack of focus." said Huggins. "We boxed out and stood and then went and got it. We made an effort to block out sometimes."

West Virginia's big advantages were in points in the paint (46-8) and points off of turnovers (41-10). Bench scoring, which has been a staple all season for the Mountaineers, was just plus-eight (33-25).

Jevon Carter contributed 15 and Tarik Phillip led the reserves with 13.

Overall, West Virginia shot 49.2 percent from the floor but just 48.4 percent from the free throw line.

"When you miss free throws, when you fumble the ball - which we fumbled countless balls, when you miss layups you're not ready to play, explained Huggins.

Radford was worse, hitting just 42.1 percent of its free throw tries. Justin Cousin scored 12 and Caleb Tanner scored 10 for Radford,

which is coached by Mike Jones, who spent one year on John Beilein's WVU coaching staff in 2003.

An announced crowd of 8,311 watched the game.

Notebook

 West Virginia improved to 6-0 all-time against Radford. Five of those meetings have come in Morgantown.





2016-17 Mountaineer Basketball West Virginia Combined Team Statistics (as of Dec 22, 2016) All games



RECORD:	OVERALL	HOME	AWAY	NEUTRAL
ALL GAMES	10-1	7-0	1-0	2-1
CONFERENCE	0-0	0-0	0-0	0-0
NON-CONFERENCE	10-1	7-0	1-0	2-1

					Total		3-Poii	nt	F-Thro			nds										
##	Player	gp-gs	min	avg	fg-fga	fg%	3fg-fga	3fg%	ft-fta	ft%	off	def	tot	avg	pf	dq	а	to	blk	stl	pts	avg
23	Ahmad, Esa	11-11	249	22.6	50-98	.510	6-16	.375	37-56	.661	27	29	56	5.1	18	0	19	15	4	14	143	13.0
11	Adrian, Nathan	11-11	279	25.4	41-95	.432	8-33	.242	27-36	.750	35	32	67	6.1	17	0	40	11	1	13	117	10.6
02	Carter, Jevon	11-11	290	26.4	37-83	.446	14-44	.318	19-23	.826	4	30	34	3.1	18	0	49	18	5	35	107	9.7
04	Miles Jr., Daxter	8-5	135	16.9	27-50	.540	14-28	.500	8-16	.500	6	7	13	1.6	14	0	16	6	1	13	76	9.5
00	Myers, Teyvon	11-0	182	16.5	35-72	.486	8-13	.615	19-25	.760	6	12	18	1.6	16	0	12	12	1	10	97	8.8
12	Phillip, Tarik	11-6	228	20.7	33-66	.500	10-25	.400	13-24	.542	6	29	35	3.2	15	0	32	12	0	22	89	8.1
20	Watkins, Brandon	10-0	139	13.9	31-47	.660	0-0	.000	12-23	.522	19	27	46	4.6	13	0	4	5	8	10	74	7.4
15	West, Lamont	11-0	125	11.4	25-56	.446	9-27	.333	20-27	.741	12	15	27	2.5	19	0	9	4	5	6	79	7.2
45	Macon, Elijah	10-10	129	12.9	20-39	.513	0-0	.000	16-27	.593	16	15	31	3.1	14	0	5	5	3	4	56	5.6
03	Bolden, James	9-0	93	10.3	15-33	.455	10-25	.400	1-4	.250	5	9	14	1.6	11	0	4	5	1	4	41	4.6
50	Konate, Sagaba	11-1	106	9.6	18-39	.462	0-0	.000	11-21	.524	11	18	29	2.6	16	0	4	11	16	6	47	4.3
25	Bender, Maciej	9-0	78	8.7	10-22	.455	1-4	.250	8-14	.571	8	10	18	2.0	9	0	4	3	4	1	29	3.2
14	Harler, Chase	9-0	78	8.7	8-25	.320	4-10	.400	3-7	.429	1	5	6	0.7	9	0	7	3	0	5	23	2.6
13	Long, James	9-0	63	7.0	7-17	.412	6-13	.462	2-3	.667	1	1	2	0.2	6	0	3	2	0	7	22	2.4
21	Routt, Logan	8-0	26	3.3	3-4	.750	0-0	.000	4-6	.667	7	4	11	1.4	6	0	1	2	3	0	10	1.3
	Team										20	15	35		2			3				
	Total	11	2200		360-746	.483	90-238	.378	200-312	.641	184	258	442	40.2	203	0	209	117	52	150	1010	91.8
	Opponents	11	2200		220-571	.385	71-225	.316	127-197	.645	131	255	386	35.1	252	8	129	290	41	55	638	58.0

TEAM STATISTICS	WVU	OPP		Date	Opponent		Score	Att.
SCORING	1010	638	_	11/11/16	MOUNT ST. MARY'S	W	87-59	10510
Points per game	91.8	58.0		11/14/16	MISSISSIPPI VALLEY STATE	W	107-66	7807
Scoring margin	+33.8	-	-	+ 11/20/16	NEW HAMPSHIRE	W	100-41	8842
FIELD GOALS-ATT	360-746	220-571	/	^ 11/24/16	vs Illinois	W	89-57	2451
Field goal pct	.483	.385	/	^ 11/25/16	vs Temple	L	77-81	3713
3 POINT FG-ATT	90-238	71-225	-	+ 11/28/16	MANHATTAN	W	108-61	8190
3-point FG pct	.378	.316		12/03/16	at Virginia	W	66-57	14623
3-pt FG made per game	8.2	6.5	#	# 12/07/16	vs Western Carolina	W	90-37	8384
FREE THROWS-ATT	200-312	127-197		12/10/16	VMI	W	90-55	9023
Free throw pct	.641	.645		12/17/16	UMKC	W	112-67	8800
F-Throws made per game	18.2	11.5		12/20/16	RADFORD	W	84-57	8311
REBOUNDS	442	386						
Rebounds per game	40.2	35.1		+ NIT Season	Tip-Off, Morgantown, W.Va.			
Rebounding margin	+5.1	-			Tip-Off, Brooklyn, N.Y.			
ASSISTS	209	129	7	# Charleston, \	N.Va.			
Assists per game	19.0	11.7	لا	* = Conference	e game			
TURNOVERS	117	290			-			
Turnovers per game	10.6	26.4						
Turnover margin	+15.7	-						
Assist/turnover ratio	1.8	0.4						
STEALS	150	55						
Steals per game	13.6	5.0						
BLOCKS	52	41						
Blocks per game	4.7	3.7						
ATTENDANCE	61483	29171						
Home games-Avg/Game	7-8783	1-14623						
Neutral site-Avg/Game	-	3-4849						

Score by Periods	1st	2nd	Totals
West Virginia	503	507	1010
Opponents	281	357	638



2016-17 Mountaineer Basketball West Virginia Team Game-by-Game (as of Dec 22, 2016) All games



TEAM STATISTICS

				Total		3-Point	ers	Free thr	ows		Rebou	nds								
Opponent	Date	Score		fg-fga	pct	3fg-fga	pct	ft-fta	pct	off	def	tot	avg	pf	а	t/o	blk	stl	pts	avg
MOUNT ST. MARY'S	11/11/16	87-59	W	32-67	.478	6-18	.333	17-29	.586	19	26	45	45.0	21	12	13	7	6	87	87.0
MISSISSIPPI VALLEY STA	11/14/16	107-66	W	41-83	.494	9-25	.360	16-22	.727	18	31	49	47.0	23	29	10	6	16	107	97.0
NEW HAMPSHIRE	11/20/16	100-41	W	37-68	.544	15-32	.469	11-20	.550	10	26	36	43.3	16	24	11	4	19	100	98.0
vs Illinois	11/24/16	89-57	W	33-72	.458	6-19	.316	17-30	.567	19	25	44	43.5	19	15	6	3	15	89	95.8
vs Temple	11/25/16	77-81	L	29-67	.433	8-20	.400	11-18	.611	20	18	38	42.4	23	14	16	1	8	77	92.0
MANHATTAN	11/28/16	108-61	W	35-74	.473	8-18	.444	30-43	.698	19	21	40	42.0	17	24	11	5	18	108	94.7
at Virginia	12/03/16	66-57	W	23-51	.451	4-15	.267	16-19	.842	8	20	28	40.0	16	13	8	1	10	66	90.6
vs Western Carolina	12/07/16	90-37	W	30-61	.492	8-26	.308	22-31	.710	13	23	36	39.5	13	24	13	8	21	90	90.5
VMI	12/10/16	90-55	W	27-61	.443	10-19	.526	26-42	.619	23	26	49	40.6	20	19	12	6	10	90	90.4
UMKC	12/17/16	112-67	W	41-77	.532	11-32	.344	19-27	.704	18	22	40	40.5	17	21	7	5	16	112	92.6
RADFORD	12/20/16	84-57	W	32-65	.492	5-14	.357	15-31	.484	17	20	37	40.2	18	14	10	6	11	84	91.8
West Virginia		1010		360-746	.483	90-238	.378	200-312	.641	184	258	442	40.2	203	209	117	52	150	1010	91.8
Opponents		638		220-571	.385	71-225	.316	127-197	.645	131	255	386	35.1	252	129	290	41	55	638	58.0

Games played: 11 Points/game: 91.8 FG Pct: 48.3 3FG Pct: 37.8 FT Pct: 64.1

Rebounds/game: 40.2 Assists/game: 19.0 Turnovers/game: 10.6 Assist/turnover ratio: 1.8 Steals/game: 13.6 Blocks/game: 4.7



2016-17 Mountaineer Basketball West Virginia Opponent Game-by-Game (as of Dec 22, 2016) All games



OPPONENT STATISTICS

				Total		3-Point	ers	Free thre	ows		Rebou	nds								
Opponent	Date	Score		fg-fga	pct	3fg-fga	pct	ft-fta	pct	off	def	tot	avg	pf	а	t/o	blk	stl	pts	avg
MOUNT ST. MARY'S	11/11/16	87-59	W	19-54	.352	7-24	.292	14-20	.700	11	21	32	32.0	25	10	21	5	6	59	59.0
MISSISSIPPI VALLEY STA	11/14/16	107-66	W	22-54	.407	5-13	.385	17-27	.630	9	27	36	34.0	18	13	26	4	5	66	62.5
NEW HAMPSHIRE	11/20/16	100-41	W	14-46	.304	4-21	.190	9-12	.750	8	28	36	34.7	18	8	34	2	4	41	55.3
vs Illinois	11/24/16	89-57	W	22-56	.393	4-17	.235	9-17	.529	16	24	40	36.0	24	10	24	1	2	57	55.8
vs Temple	11/25/16	77-81	L	25-52	.481	10-19	.526	21-24	.875	10	23	33	35.4	16	16	19	10	7	81	60.8
MANHATTAN	11/28/16	108-61	W	22-57	.386	6-22	.273	11-19	.579	18	23	41	36.3	30	10	40	6	5	61	60.8
at Virginia	12/03/16	66-57	W	22-48	.458	6-19	.316	7-13	.538	7	21	28	35.1	17	13	14	3	4	57	60.3
vs Western Carolina	12/07/16	90-37	W	13-50	.260	4-18	.222	7-10	.700	14	22	36	35.2	25	10	34	2	5	37	57.4
VMI	12/10/16	90-55	W	19-54	.352	8-25	.320	9-16	.563	13	16	29	34.6	32	14	22	6	6	55	57.1
UMKC	12/17/16	112-67	W	25-54	.463	9-28	.321	8-14	.571	10	25	35	34.6	24	15	27	1	5	67	58.1
RADFORD	12/20/16	84-57	W	17-46	.370	8-19	.421	15-25	.600	15	25	40	35.1	23	10	29	1	6	57	58.0
Opponents		638		220-571	.385	71-225	.316	127-197	.645	131	255	386	35.1	252	129	290	41	55	638	58.0
West Virginia		1010		360-746	.483	90-238	.378	200-312	.641	184	258	442	40.2	203	209	117	52	150	1010	91.8

Games played: 11 Points/game: 58.0 FG Pct: 38.5 3FG Pct: 31.6 FT Pct: 64.5 Rebounds/game: 35.1 Assists/game: 11.7 Turnovers/game: 26.4 Assist/turnover ratio: 0.4 Steals/game: 5.0 Blocks/game: 3.7



2016-17 Mountaineer Basketball West Virginia Points-Rebounds-Assists (as of Dec 22, 2016) All games



				00	02	03	04	11	12	13
Opponent	Date	Score		MYERS, TEYV	CARTER, JEV	BOLDEN, JAM	MILES JR.,	ADRIAN,NAT	PHILLIP,TA	LONG, JAMES
MOUNT ST. MARY'S	11/11/16	87-59	W	8-1-1	10-2-2	6-2-0	DNP	13-3-3	9-3-2	0-0-0
MISSISSIPPI VALLEY STAT	11/14/16	107-66	W	12-4-1	10-1-8	5-3-1	DNP	15-14-6	9-5-3	0-0-0
NEW HAMPSHIRE	11/20/16	100-41	W	11-3-2	12-3-3	6-0-2	DNP	12-7-4	10-5-4	6-0-2
vs Illinois	11/24/16	89-57	W	8-2-1	10-6-5	3-1-0	8-0-2	13-8-3	7-2-0	0-0-0
vs Temple	11/25/16	77-81	L	15-1-0	6-4-2	DNP	3-2-3	13-7-4	13-3-1	DNP
MANHATTAN	11/28/16	108-61	W	6-3-2	6-4-4	5-4-0	11-3-2	15-7-5	3-2-2	10-0-1
at Virginia	12/03/16	66-57	W	6-0-2	11-2-5	DNP	7-1-0	10-5-4	7-2-2	DNP
vs Western Carolina	12/07/16	90-37	W	10-1-1	13-1-2	5-0-1	7-2-3	2-1-4	8-3-5	0-0-0
VMI	12/10/16	90-55	W	9-0-1	4-4-7	9-2-0	20-2-3	2-6-3	5-3-3	0-1-0
UMKC	12/17/16	112-67	W	10-2-1	10-3-6	2-0-0	12-1-3	13-3-2	5-3-5	6-0-0
RADFORD	12/20/16	84-57	W	2-1-0	15-4-5	0-2-0	8-2-0	9-6-2	13-4-5	0-1-0
				14	15	20	21	23	25	45
Opponent	Date	Score		14 HARLER,CHA	15 WEST,LAMON	20 WATKINS,BR	21 ROUTT,LOGA	23 AHMAD,ESA	25 BENDER,MAC	45 MACON,ELIJ
Opponent MOUNT ST. MARY'S	Date 11/11/16	87-59	W							
	11/11/16		W	HARLER,CHA	WEST,LAMON	WATKINS,BR	ROUTT,LOGA	AHMAD,ESA	BENDER,MAC	MACON,ELIJ
MOUNT ST. MARY'S	11/11/16	87-59		HARLER,CHA 1-2-0	WEST,LAMON 7-8-0	WATKINS,BR 9-8-1	ROUTT,LOGA DNP	AHMAD,ESA 8-3-2	BENDER,MAC 0-1-0	MACON,ELIJ 5-3-1
MOUNT ST. MARY'S MISSISSIPPI VALLEY STAT	11/11/16 11/14/16	87-59 107-66	W	HARLER,CHA 1-2-0 3-0-1	WEST,LAMON 7-8-0 12-1-2	WATKINS,BR 9-8-1 8-7-0	ROUTT,LOGA DNP 0-0-0	AHMAD,ESA 8-3-2 10-5-3	BENDER,MAC 0-1-0 9-1-1	MACON,ELIJ 5-3-1 6-1-1
MOUNT ST. MARY'S MISSISSIPPI VALLEY STAT NEW HAMPSHIRE	11/11/16 11/14/16 11/20/16	87-59 107-66 100-41	W W	HARLER,CHA 1-2-0 3-0-1 9-1-2	WEST,LAMON 7-8-0 12-1-2 13-2-3	WATKINS,BR 9-8-1 8-7-0 DNP	ROUTT,LOGA DNP 0-0-0 2-2-0	AHMAD,ESA 8-3-2 10-5-3 14-8-2	BENDER,MAC 0-1-0 9-1-1 3-1-0	MACON,ELIJ 5-3-1 6-1-1 DNP
MOUNT ST. MARY'S MISSISSIPPI VALLEY STAT NEW HAMPSHIRE vs Illinois	11/11/16 11/14/16 11/20/16 11/24/16	87-59 107-66 100-41 89-57	W W W	HARLER,CHA 1-2-0 3-0-1 9-1-2 0-1-0	WEST,LAMON 7-8-0 12-1-2 13-2-3 7-2-1	WATKINS,BR 9-8-1 8-7-0 DNP 6-2-1	ROUTT,LOGA DNP 0-0-0 2-2-0 0-0-0	AHMAD,ESA 8-3-2 10-5-3 14-8-2 9-5-2	BENDER,MAC 0-1-0 9-1-1 3-1-0 4-4-0	MACON,ELIJ 5-3-1 6-1-1 DNP 9-6-0
MOUNT ST. MARY'S MISSISSIPPI VALLEY STAT NEW HAMPSHIRE vs Illinois vs Temple	11/11/16 11/14/16 11/20/16 11/24/16 11/25/16	87-59 107-66 100-41 89-57 77-81	W W W L	HARLER,CHA 1-2-0 3-0-1 9-1-2 0-1-0 DNP	WEST,LAMON 7-8-0 12-1-2 13-2-3 7-2-1 0-1-0	WATKINS,BR 9-8-1 8-7-0 DNP 6-2-1 4-3-0	ROUTT,LOGA DNP 0-0-0 2-2-0 0-0-0 DNP	AHMAD,ESA 8-3-2 10-5-3 14-8-2 9-5-2 19-6-3	BENDER,MAC 0-1-0 9-1-1 3-1-0 4-4-0 DNP	MACON,ELIJ 5-3-1 6-1-1 DNP 9-6-0 4-3-1
MOUNT ST. MARY'S MISSISSIPPI VALLEY STAT NEW HAMPSHIRE vs Illinois vs Temple MANHATTAN	11/11/16 11/14/16 11/20/16 11/24/16 11/25/16 11/28/16	87-59 107-66 100-41 89-57 77-81 108-61	W W L W	HARLER,CHA 1-2-0 3-0-1 9-1-2 0-1-0 DNP 3-1-2	WEST,LAMON 7-8-0 12-1-2 13-2-3 7-2-1 0-1-0 6-1-0	WATKINS,BR 9-8-1 8-7-0 DNP 6-2-1 4-3-0 7-3-1	ROUTT,LOGA DNP 0-0-0 2-2-0 0-0-0 DNP 3-3-0	AHMAD,ESA 8-3-2 10-5-3 14-8-2 9-5-2 19-6-3 19-0-2	BENDER,MAC 0-1-0 9-1-1 3-1-0 4-4-0 DNP 4-1-2	MACON,ELIJ 5-3-1 6-1-1 DNP 9-6-0 4-3-1 3-0-1
MOUNT ST. MARY'S MISSISSIPPI VALLEY STAT NEW HAMPSHIRE vs Illinois vs Temple MANHATTAN at Virginia	11/11/16 11/14/16 11/20/16 11/24/16 11/25/16 11/28/16 12/03/16	87-59 107-66 100-41 89-57 77-81 108-61 66-57	W W L W	HARLER,CHA 1-2-0 3-0-1 9-1-2 0-1-0 DNP 3-1-2 DNP	WEST,LAMON 7-8-0 12-1-2 13-2-3 7-2-1 0-1-0 6-1-0 8-2-0	WATKINS,BR 9-8-1 8-7-0 DNP 6-2-1 4-3-0 7-3-1 6-3-0	ROUTT,LOGA DNP 0-0-0 2-2-0 0-0-0 DNP 3-3-0 DNP	AHMAD,ESA 8-3-2 10-5-3 14-8-2 9-5-2 19-6-3 19-0-2 9-7-0	BENDER,MAC 0-1-0 9-1-1 3-1-0 4-4-0 DNP 4-1-2 DNP	MACON,ELIJ 5-3-1 6-1-1 DNP 9-6-0 4-3-1 3-0-1 2-1-0
MOUNT ST. MARY'S MISSISSIPPI VALLEY STAT NEW HAMPSHIRE vs Illinois vs Temple MANHATTAN at Virginia vs Western Carolina	11/11/16 11/14/16 11/20/16 11/24/16 11/25/16 11/28/16 12/03/16 12/07/16	87-59 107-66 100-41 89-57 77-81 108-61 66-57 90-37	W W L W W	HARLER,CHA 1-2-0 3-0-1 9-1-2 0-1-0 DNP 3-1-2 DNP 1-1-0	WEST,LAMON 7-8-0 12-1-2 13-2-3 7-2-1 0-1-0 6-1-0 8-2-0 7-3-2	WATKINS,BR 9-8-1 8-7-0 DNP 6-2-1 4-3-0 7-3-1 6-3-0 4-3-1	ROUTT,LOGA DNP 0-0-0 2-2-0 0-0-0 DNP 3-3-0 DNP 0-0-2-1	AHMAD,ESA 8-3-2 10-5-3 14-8-2 9-5-2 19-6-3 19-0-2 9-7-0 14-8-3	BENDER,MAC 0-1-0 9-1-1 3-1-0 4-4-0 DNP 4-1-2 DNP 5-1-1	MACON,ELIJ 5-3-1 6-1-1 DNP 9-6-0 4-3-1 3-0-1 2-1-0 9-3-0

				50
Opponent	Date	Score		KONATE,SAG
MOUNT ST. MARY'S	11/11/16	87-59	W	11-6-0
MISSISSIPPI VALLEY STAT	11/14/16	107-66	W	8-5-2
NEW HAMPSHIRE	11/20/16	100-41	W	2-2-0
vs Illinois	11/24/16	89-57	W	5-4-0
vs Temple	11/25/16	77-81	L	0-0-0
MANHATTAN	11/28/16	108-61	W	7-4-0
at Virginia	12/03/16	66-57	W	0-1-0
vs Western Carolina	12/07/16	90-37	W	5-4-0
VMI	12/10/16	90-55	W	2-2-0
UMKC	12/17/16	112-67	W	4-1-2
RADFORD	12/20/16	84-57	W	3-0-0