

BASKETBALL

WVU ATHLETIC COMMUNICATIONS PO Box 877 | Morgantown, WV 26507-0877 304.293.2821

Mississippi Valley State

Delta Devils (0-1)

VVVVUSPORTS.com

2016-17 Schedule/Results

	010 11 0011	oudio, ii	oourto
Date	Opponent	Television	Time/Results
NII	Mount St. Mary's	ROOT SPORTS	W/87-59
N14	Mississippi Valley State	ROOT SPORTS	7:00 p.m.
N20	New Hampshire &	ROOT SPORTS	1:00 p.m.
N24	vs. Illinois ^	ESPN2 or ESPNU	2:30 p.m.
N25	vs. Florida St. or Temple ^	ESPN2 or ESPNU	12:30/3:00 p.m.
N28	Manhattan &	ROOT SPORTS	7:00 p.m.
D3	at Virginia	ESPNU	2:00 p.m.
D7	vs. Western Carolina #	ROOT SPORTS	7:00 p.m.
D10	VMI	ROOT SPORTS	2:00 p.m.
D17	UMKC	ROOT SPORTS	2:00 p.m.
D20	Radford	Nextar	7:00 p.m.
D23	Northern Kentucky	ROOT SPORTS	4:00 p.m.
D30	at Oklahoma State *	ESPN2	4:00 p.m.
J3	at Texas Tech *	ESPNEWS	9:15 p.m.
J7	TCU *	ESPNU	1:00 p.m.
J10	Baylor *	ESPN2	7:00 p.m.
J14	at Texas *	ESPN or ESPN2	4:00 p.m.
J18	Oklahoma *	ESPN2	7:00 p.m.
J21	at Kansas State *	ESPN2	6:00 p.m.
J24	Kansas *	ESPN2	7:00 p.m.
J28	Texas A&M \$	ESPN	Noon
J31	at Iowa State *	ESPN2	9:00 p.m.
F4	Oklahoma State *	ESPNU	5:00 p.m.
F8	at Oklahoma *	ESPN2	9:00 p.m.
FII	Kansas State *	ESPN or ESPN2	Noon
F13	at Kansas *	ESPN	9:00 p.m.
FI8	Texas Tech *	ESPN or ESPN2	2:00 p.m.
F20	Texas *	ESPN	9:00 p.m.
F25	at TCU *	ESPN or ESPN2	Noon/2:00 p.m.
F27	at Baylor *	ESPNU	7:00 p.m.
М3	lowa State *	ESPN2	7:00 p.m.
M8-11	Phillips 66 Big 12 Champ.	ESPN/ESPN2/ESPN	IU TBA

- & NIT Season Tip-Off, Morgantown, W.Va.
- NIT Season Tip-Off, Bardays Center, Brooklyn, N.Y.
- # Charleston W.Va.
- s SEC/Big Challenge
- All Times Fastern
- **WVU Athletic Communications**

Asst. Athletic Director/Com	municationsBryan Messerly
Email	bryan.messerly@mail.wvu.edu
Phone	304-293-2821
Twitter	@wvusidmess/@wvuhoops
Web	WVUsports.com

Follow the Mountaineers on ...





y @WVUHoops #HailWV



@WVUHoops



Game 2 - Mississippi Valley State

DATE: Monday, November 14, 2016

LOCATION: WVU Coliseum (14,000) in Morgantown, W.Va.

TIPOFF: 7:00 p.m. ET SERIES: West Virginia leads 1-0

 $\textbf{TV:} \ \mathsf{ROOT} \ \mathsf{SPORTS} \ (\mathsf{Rob} \ \mathsf{King.} \ \mathsf{Warren} \ \mathsf{Baker} \ \& \ \mathsf{Robby} \ \mathsf{Incmikoski})$

RADIO: Mountaineer Sports Network from IMG (Tony Caridi and Jay Jacobs)

OFFICIALS: Announced on game day



No. 20/18 West Virginia Mountaineers (1-0)

No. 20 West Virginia, Mississippi Valley State Meet For Second Time

- · Following Monday's game, WVU's next four games will be in the NIT Season Tip-Off, starting with New Hampshire at the Coliseum on Sunday at 1 p.m. The Mountaineers will travel to Brooklyn, N.Y., over Thanksgiving to face Illinois and Florida State or Temple. WVU will close out the NIT Season Tip-Off at home against Manhattan on Nov. 28.
- Bob Huggins is in ninth place all-time on the NCAA Division I winningest coaches list. His record now stands at 792-321 in his 35th season as a head coach. Huggins needs 14 wins to tie Eddie Sutton for eighth place all-time.
- Huggins is the third-winningest active Division I coach behind Mike Krzyzewski and Jim Boeheim.
- Bob Huggins has 27 20-win seasons and 16 25-win seasons in 34 seasons as a head coach.
- Bob Huggins has wins over 34 ranked teams at WVU, including 12 wins over Top 10 teams.
- West Virginia is 104-30 in the WVU Coliseum under Bob Huggins, including a 55-26 mark in league games.
- WVU is 513-150 (.775) all-time at the WVU Coliseum and 145-36 at the WVU Coliseum in the last 13 seasons.
- WVU's average margin of victory at home last year was +22.4. WVU averaged 83.3 points per game at home last year.
- Under Bob Huggins in the WVU Coliseum, WVU is averaging 78.1 ppg while holding its opponents to 62.2 ppg.
- West Virginia is 91-25 in non-conference regular season games under Bob Huggins, including a 49-4 mark at home.
- West Virginia is 83-6 at home against non-conference teams in the last 14 years, including 64 of its last 68.
- West Virginia is 122-31 against non-conference teams in regular season games in the last 13 seasons.
- WVU has won 107 of its last 135 non-conference games and 112 of its last 141 non-league contests (includes postseason).
- West Virginia has won 137 of its last 168 games against unranked teams, including 70 of its last 79 at the Coliseum.
- West Virginia made its 27th appearance in the NCAA Championship last season, dating back to 1955.
- WVU finished in second place in the Big 12 Conference regular season and postseason tournament.
- Last season, WVU made its seventh NCAA apperance in the last nine years and ninth appearance in the last 12 seasons.
- WVU has made 12 postseason appearances in the last 13 years, including the NCAA Final Four in 2010.
- WVU's 26 wins tied for the fifth-most victories in a single season.
- WVU led the country last year with its bench averaging 33.3 ppg.
- WVU's bench has scored 30 or more in 22 of the last 28 games, including 42 points against Mount St. Mary's in the season
- WVU shot 40 percent or better in 25 games last season, including eight games of 50 percent or higher.
- WVU forced 30 or more turnovers in three games last season. WVU had at least seven steals in all but six games and forced 14 or more turnovers in all but five games.
- The Mountaineers have been ranked 61 weeks in the AP poll under Bob Huggins, including 25 weeks in the AP Top 10. Huggins has had WVU ranked more weeks than any other coach in school history. Fred Schaus (1954-60) had WVU ranked for 60 weeks during his career.
- Dating back to last year, WVU has been ranked for 17 consecutive weeks in the AP poll and 34 of the last 37 weeks in the AP rankings.
- West Virginia has been ranked 81 weeks since Jan. 3, 2005 in the AP poll, and 194 weeks total in school history.
- The Mountaineers have won 42 of their last 43 games when holding opponents to 69 points or less.
- WVU outrebounded its opponents on the offensive glass 575 to 312 in 2014-15 and 558 to 306 last season.
- West Virginia has made at least one 3-point field goal in 559 consecutive games.
- West Virginia has allowed its opponent to shoot 50 percent or better only 54 times under Bob Huggins (312 games).
- WVU is 163-30 under Huggins when holding opponents to 69 points or less. WVU has won 52 of its last 54 and 108 of its last 119 games when holding opponents under 69 points.
- West Virginia is 55-3 under Bob Huggins when shooting 50 percent or better from the field.
- West Virginia is 156-27 under Bob Huggins when leading at halftime.
- West Virginia is 164-16 under Bob Huggins when leading by 10 or more points in a game.
- West Virginia is 138-10 under Bob Huggins when posting a higher shooting percentage than its opponent.
- The Mountaineers are 147-26 under Bob Huggins when scoring 70 or more points in a game.
- West Virginia is 151-35 under Bob Huggins when outrebounding its opponent.
- WVU is 3-0 all-time on Nov. 14 and 97-26 all-time in the month of November.

Bob Huggins

- Huggins is WVU's 21st head basketball coach.
- Huggins is a Morgantown native and a 1977 graduate of West Virginia University.
- Huggins has won 792 games in 35 seasons as a head coach.
- Huggins ranks third in total victories among active Division I head coaches.
- Huggins ranks ninth among the NCAA's all-time winningest coaches.
- Huggins' teams have participated in postseason play in 30 of 34 seasons, including 22 NCAA Tournaments.
- His squads have won 20 or more games in all but seven of his 34 campaigns, including 30 or more twice.
- Huggins averages 23.3 victories a season.
- Huggins has made two NCAA Final Fours and four NCAA Elite Eight appearances.
- Huggins has been named national coach of the year six
- Huggins' teams have finished in the Top 10 final rankings nine times.
- Huggins has coached 12 All-Americans and 64 allconference selections.
- Huggins has coached 18 NBA draft picks, including six first round selections and four lottery picks.
- Huggins has won 13 conference regular season titles.
- Huggins has won 10 conference tournament titles.

Year

1977-78

1978-79

1979-80

1980-81

1981-82

1982-83

1983-84

1984-85

1985-86

1986-87

1987-88

1988-89

1989-90

1990-91

1991-92

1992-93

1993-94

1994-95

1995-96

1996-97

1997-98

1998-99

1999-00

2000-01

2001-02

2002-03

2003-04

2004-05

2006-07

2007-08

2008-09

2009-10

2010-11

2011-12

2012-13

2013-14

2014-15

2015-16

2016-17

Overall

School

UCF

West Virginia

Ohio State (NIT)

Walsh College

Akron (NCAA)

Akron (NIT)

Akron (NIT)

Cincinnati (NIT)

Cincinnati (NIT)

Cincinnati (NCAA)

Kansas State (NIT)

West Virginia (NCAA)

West Virginia (NIT)

West Virginia (NCAA)

West Virginia (NCAA)

West Virginia

West Virginia

35th Season

Akron

Ohio State (NCAA)

Walsh College (NAIA)

Walsh College (NAIA)

Huggins has led West Virginia to seven NCAA Tournament

Year-Bv-Year

Position

Grad. Assistant

Assistant Coach

Assistant Coach

Head Coach

Assistant Coach

Record

12-16

19-12

21-8

14-16

23-9

34-1

15-13

12-14

22-8

21-9

21-7

21-8

20-14

18-12

29-5

27-5

22-10

23-11

28-5

26-8

27-6

27-6

29-4

25-10

31-4

17-12

25-7

25-8

23-12

26-11

23-12

31-7

21-12

19-14

13-19

17-16

25-10

26-9

792-321

By The Numbers

- 2 Appearances in the NCAA Final Four (1992, 2010)
- 3 Times earning the Ray Meyer Award as the Conference USA Coach of the Year (1997-98, 1998-99, 1999-00); also named the Conference USA Coach of the Decade
- 4 Appearances in the NCAA Elite Eight (1992, 1993, 1996, 2010)
- **5** Conference Players of the Year (Danny Fortson 1996 and 1997; Kenyon Martin 2000; Steve Logan 2001 and 2002)
- **6** Times named National Coach of the Year (1991-92 Hoop Scoop, 1992-93 Playboy, 1997-98 Basketball Times, 1999-2000 The Sporting News, 2001-02 ESPN.com, 2014-15 Jim Phelan Award)
- **7** Number of NCAA appearances at West Virginia (2008, 2009, 2010, 2011, 2012, 2015, 2016)
- 9 Top-10 final poll rankings
- 10 Conference tournament titles
- 12 Number of All-Americans in coaching tenure (Bobby Brannan 1998, Da'Sean Butler 2010, Danny Fortson 1995-1997, DerMarr Johnson 2000, Kevin Jones 2012, Steve Logan 2001-2002, Kenyon Martin 1999-2000, Pete Mickeal 2010, Ruben Patterson 1998, Juwan Staten 2015, Nick Van Exel 1993, Dontonio Wingfield - 1994)
- 13 Conference regular season titles
- 14 Consecutive NCAA Tournament appearances at Cincinnati (1992-2005
- 18 NBA Draft picks, including six first round selections and four lottery picks (Marcel Boyce 1987; Corie Blount and Nick Van Exel 1993; Dontonio Wingfield 1994; Danny Fortson 1997; Ruben Patterson 1998; Melvin Levett 1999; Kenyon Martin, Dermarr Johnson and Pete Mickeal 2000; Kenny Satterfield 2001; Steve Logan 2002; Jason Maxiell 2005; James White 2006; Joe Alexander 2008; Bill Walker 2008; Da Sean Butler and Devin Ebanks 2010)
- 22 NCAA Tournament appearances
- 27 Number of 20-win seasons in his 34 years as a head coach, including 16 seasons of 25 wins or more
- 30 Postseason appearances; 22 NCAA appearances, six NIT appearances (two at Akron; two at Cincinnati; one at Kansas State; one at West Virginia) and two NAIA
- 64 All-Conference selections in Division I (43 at Cincinnati; three at Akron; two at Kansas State; 16 at West Virginia)

WINNINGEST ALL-TIME DIVISION I MEN'S BASKETBALL COACHES

	Coach	Wins
1.	Mike Krzyzewski	1,045
2.	Bob Knight	902
3.	Jim Boeheim	889
4.	Dean Smith	879
5.	Adolph Rupp	876
6.	Jim Calhoun	873
7.	Jim Phelan	830
8.	Eddie Sutton	806
9.	Bob Huggins	792
10.	Lefty Driesell	786
11.	Roy Williams	784
12.	Lute Olson	780
13.	Lou Henson	779
14.	Rollie Massimino	763
15.	Ed Diddle	759
16.	Henry Iba	755
17.	Bo Ryan	747
18.	Phog Allen	746
18.	Rick Pitino	746
20.	John Chaney	741

Milestone Wins

1 - at Oberlin (11/22/80)	91-59
50 - vs. Mercyhurst (1/6/83)	65-56
100 - vs. Tennessee Tech (2/10/86)	79-69
150 - vs. Stephen F. Austin (12/3/88)	102-77
200 - vs. Xavier (1/30/91)	69-56
250 - vs. DePaul (1/30/93)	80-54
300 - at Dayton (Ì/26/95)	81-60
350 - vs. DePaul (2/1/97)	90-53
400 - vs. UNC Wilmington (12/30/98)	81-52
450 - vs. Youngstown State (12/20/00)	74-65
500 - vs. Boston University (3/15/02)	90-52
550 - vs. Jackson State (12/20/04)	95-43
600 - at Canisius (12/22/07)	77-54
650 - vs. Marquette (12/29/09)	63-62
700 - vs. Missouri State (12/22/11)	70-68
750 - vs. NC State (12/20)14)	83-69

By School School Tenure Lost Pct. 71 .732 3 years 26 5 years 97 46 678 Cincinnati 16 years 399 127 .759

23

202

12

110

.657

.646

Coaching Honors

2014-15 Season

Big 12 Coach of the Year

Walsh

Akron

Kansas State

West Virginia

National Coach of the Year (Jim Phelan Award) West Virginia State Sportswriters Coach of the Year NABC District 8 Coach of the Year

1 year

10 years

2009-10 Season

West Virginia State Sportswriters Coach of the Year Big East Tournament Champions

2008-09 Season

West Virginia State Sportswriters Coach of the Year 2007-08 Season

West Virginia State Sportswriters Coach of the Year **2006-07 Season**

USBWA District VI Coach of the Year

Big 12 Coach of the Year by the Kansas City Star

2004-05 Season

Conference USA Coach of the Decade

2003-04 Season

Conference USA Regular Season Champions Conference USA Tournament Champions

2001-02 Season

Conference USA Regular Season Champions Conference USA Tournament Champions National Coach of the Year (ESPN.com)

2000-01 Season Conference USA Regular Season Champions

1999-00 Season

Conference USA Regular Season Champions Conference USA Coach of the Year

Ohio College Coach of the Year National Coach of the Year (The Sporting News)

1998-99 Season

Conference USA Regular Season Champions Conference USA Coach of the Year

1997-98 Season

Conference USA Regular Season Champions Conference USA Tournament Champions Conference USA Coach of the Year

National Coach of the Year (Basketball Times) 1996-97 Season

Conference USA Regular Season Champions

1995-96 Season Conference USA Regular Season Champions

Conference USA Tournament Champions Mideast Coach of the Year (Basketball Times) Ohio College Coach of the Year

1994-95 Season

Great Midwest Tournament Champions

1993-94 Season

Great Midwest Tournament Champions

1992-93 Season

Great Midwest Conference Season Champions **Great Midwest Tournament Champions** Great Midwest Conference Coach of the Year National Coach of the Year (Playboy)

1991-92 Season

Great Midwest Conference Season Champions Great Midwest Tournament Champions Great Midwest Conference Coach of the Year District 4 Coach of the Year (USBWA) Ohio College Coach of the Year

Midwest Coach of the Year (Basketball Times) National Co-Coach of the Year (Hoop Scoop)

1989-90 Season

Metro Conference Coach of the Year

1985-86 Season

Ohio Valley Conference Champions Ohio Valley Coach of the Year

1984-85 Śeason

Ohio Valley Coach of the Year 1982-83 Season

Mid-Ohio Conference Champions NAIA District Champions

Mid-Ohio Conference Coach of the Year NAIA District 22, NAIA Area 6 Coach of the Year

1981-82 Season

Mid-Ohio Conference Champions Mid-Ohio Conference Coach of the Year NAIA District 22 Coach of the Year











Probable Mountaineer Starters

No.	Name	Pos.	Ht.	Wt.	CI.	Statistics	Notes
11	Nathan Adrian	F	6-9	235	Sr.	13.0 ppg, 3.0 rpg	Has made 104 career starts
23	Esa Ahmad	F	6-8	225	So.	8.0 ppg, 3.0 rpg	Has started every game he has played in
45	Elijah Macon	F	6-9	240	Jr.	5.0 ppg, 3.0 rpg	Shot 52.6 percent from the field last season
2	Jevon Carter	G	6-2	200	Jr.	10.0 ppg, 2.0 rpg	Preseason All-Big 12 Honorable Mention
12	Tarik Phillip	G	6-3	195	Sr.	9.0 ppg, 3.0 rpg	Had 98 assists and 53 steals off bench last year

Mountaineers Off The Bench

No.	Name	Pos.	Ht.	Wt.	CI.	Statistics	Notes
50	Sagaba Konate	F	6-8	250	Fr.	11.0 ppg, 6.0 rpg	Pennsylvania Class A State Player of the Year
20	Brandon Watkins	F	6-9	225	Sr.	9.0 ppg, 8.0 rpg	Had nine points, eight boards in the opener
0	Teyvon Myers	G	6-2	185	Sr.	8.0 ppg, 1.0 rpg	Started four games last season
15	Lamont West	F	6-8	215	r-Fr.	7.0 ppg, 8.0 rpg	Redshirted last season
3	James Bolden	G	6-0	160	r-Fr.	6.0 ppg, 2.0 rpg	Returning from ACL injury
14	Chase Harler	G	6-3	200	Fr.	1.0 ppg, 2.0 rpg	Two-time W.Va. State Player of the Year
25	Maciej Bender	F	6-10	240	Fr.	0.0 ppg, 1.0 rpg	Played for Poland in U20 European Champ.
13	James Long	G	5-11	180	Sr.	0.0 ppg, 0.0 rpg	Walk-on from West Virginia
4	Daxter Miles Jr.	G	6-3	200	Jr.	0.0 ppg, 0.0 rpg	Preseason All-Big 12 Honorable Mention
21	Logan Routt	F	6-11	250	r-Fr.	0.0 ppg, 0.0 rpg	Redshirted last season

Probable Mississippi Valley State Starters

No.	Name	Pos.	Ht.	Wt.	CI.	Statistics
22	Michael Matlock	F	6-6	221	Sr.	4.0 ppg, 4.0 rpg
21	Terence Taylor	F	6-9	217	Sr.	0.0 ppg, 3.0 rpg
1	Marcus Romain	G	6-2	174	Sr.	16.0 ppg, 2.0 rpg
24	Isaac Williams	G	6-4	181	Sr.	9.0 ppg, 2.0 rpg
5	Rashaan Surles	G	6-4	175	Sr.	0.0 ppg, 1.0 rpg

Scouting Mississippi Valley State

- Mississippi Valley State is 0-1 following a 94-63 season-opening loss at Northwestern on Friday.
- Last season, Mississippi Valley State was 8-27 and 6-12 in the Southwestern Athletic Conference.
- Andre Payne, a graduate of Alabama A&M, is in his third season at Mississippi Valley State, where he holds a 14-53

Series Record Against Mississippi Valley State

- This will be the second meeting between West Virginia and Mississippi Valley State.
- The two teams met at the Coliseum on Jan. 2, 1993 with WVU winning 88-71.
- Bob Huggins is 1-O against Mississippi Valley State. His No. 1-ranked Cincinnati Bearcats defeated Mississippi Valley State, 74-48 on Dec. 11, 1999.
- WVU is 5-0 all-time against current members of the Southwestern Athletic Conference: Alabama A&M (2-0), Alcorn State (1-0), Mississippi Valley State (1-0) and Prairie View (1-0).

WVU Basketball Tradition

- This is the 108th season and 114th year overall for West Virginia basketball, which began in 1903.
- The Mountaineers own a 1,703-1,059 all-time record in intercollegiate basketball competition, ranking the Mountaineers 23rd in wins among all Division I schools.
- WVU has earned 27 NCAA berths and 16 NIT trips since 1941, and has finished in the Top 25 19 times, including an amazing nine straight years from 1955-63.
- In the past 12 years, WVU has reached the NCAA Sweet 16 in 2015, NIT First Round in 2014, NCAA Second Round in 2012, NCAA Third Round in 2011, the NCAA Final Four in 2010, made the NCAA Tournament in 2009, reached the NCAA Sweet 16 in 2008, won the NIT in 2007, reached the NCAA Sweet 16 in 2006 and made it to the NCAA Elite Eight in 2005.
- In 1958, the Mountaineers finished the regular season ranked No. 1 in both polls and in 1959, West Virginia, led by All-America guard Jerry West, lost in the NCAA finals to California.
- West Virginia has had 11 first team All-Americans, headlined by West, who went on to become one of basketball's all-time greats with the NBA's Los Angeles Lakers.
- Most recently, Juwan Staten was named to the Lute Olson All-America team in 2015, Da'Sean Butler earned All-America first team honors in 2010 by John Wooden and Basketball Times and Kevin Jones earned All-America first team honors in
- Besides West, some of basketball's biggest names have been affiliated with the Old Gold & Blue, including former Lakers coach and general manager Fred Schaus, former NBA President of Basketball Operations Rod Thorn and former Utah Jazz broadcaster and NBA Hall of Famer "Hot Rod" Hundley.
- West Virginia has played in four different home venues: the ROTC Armory (1903-15), The Ark (1916-27), Stansbury Hall (1928-69) and the WVU Coliseum (1970-present). When the WVU Coliseum was closed due to asbestos removal during the 1999-2000 season, WVU played home games in Charleston, Wheeling and Fairmont.

When West Virginia ...

Plays a home game: 1-0 Plays a road game: 0-0 Plays a game at a neutral site: 0-0 Plays a Big 12 game: 0-0 Plays a non-conference game: 1-0

Plays on Sunday: 0-0 Plays on Monday: 0-0 Plays on Tuesday: 0-0 Plays on Wednesday: 0-0 Plays on Thursday: 0-0 Plays on Friday: 1-0 Plays on Saturday: 0-0

Wears white uniforms: 1-0 Wears blue uniforms: 0-0 Wears gold uniforms: 0-0 Wears black uniforms: 0-0

Wins the tipoff: 1-0 Is ahead at halftime: 1-0 Is behind at halftime: 0-0 Is tied at halftime: 0-0 Plays an overtime game: 0-0 Leads by 10 or more points: 1-0 Trails by 10 or more points: 0-0 Leads entering the final minute: 1-0 Is behind entering the final minute: 0-0 Is tied entering the final minute: 0-0

Shoots 50% or better from the field: 0-0 Shoots less than 50% from the field: 1-0 Allows the opponent to shoot 50% or better: 0-0 Holds the opponent to less than 50%: 1-0 Outshoots the opponent: 1-0

Outrebounds the opponent: 1-0 Is outrebounded by the opponent: 0-0 Has the same number of rebounds as the opponent: 0-0 Outscores the opponent in bench scoring: 1-0 Is outscored by the opponent's bench: 0-0 Scores the same as the opponent's bench: 0-0

Shoots more free throws than the opponent: 1-0 Shoots fewer free throws than the opponent: 0-0 Shoots the same number of free throws as the opponent: 0-0 Commits more fouls than the opponent: 0-0 Commits fewer fouls than the opponent: 1-0 Commits the same number of fouls as the opponent: 0-0 Has more turnovers than the opponent: 0-0 Has fewer turnovers than the opponent: 1-0 Has the same number of turnovers as the opponent: 0-0

Scores less than 60 points: 0-0 Scores 60-69 points: 0-0 Scores 70-79 points: 0-0 Scores 80 or more points: 1-0 Allows the opponent less than 60 points: 1-0 Allows the opponent 60-69 points: 0-0 Allows the opponent 70-79 points: 0-0 Allows the opponent more than 80 points: 0-0

West Virginia In Its 1 Win/O Losses

WVU's field goal percentage: 47.8/ WVU's free throw percentage: 58.6/ WVU's 3-point field goal percentage: 33.3/ WVU's free throw attempts/game: 29.0/ WVU's offensive rebounds/game: 19.0/ WVU's rebounds/game: 45.0 WVU's rebound margin/game: +13.0/ WVU's assists/game: 12.0 WVU's turnovers/game: 13.0/ WVU's points/game: 87.0/ Opponent's field goal percentage: 35.2/ Opponent's points/game: 59.0 Opponent's turnovers/game: 21.0/

Wins are first, followed by losses


Opponent's free throw attempts/game: 20.0,











Record Book						
Career WVU Wins Player Gale Catlett Bob Huggins Francis Stadsvold Fred Schaus John Beillein George King Lee Patton Red Brown Bucky Waters	Years 1979-2002 2008- 1920-33 1955-60 2003-07 1961-65 1946-50 1951-54 1966-69	Wins 439 202 149 146 104 102 91 72 69				

Pronunciation Guide First Names

Lijai	uii Lie juii
Esa	É-sa
Jevon	Je-vohn
Lamont	luh-MAANT
Maciej	MAH-chai
Sagaba	
Tarik	TUH-reek
Last Names	
Ahmad	AAh-muhd

For Openers

- WVU now owns a 93-15 all-time record in season openers, including a 99-9 record in home openers.
- The last time WVU dropped a season-opening home game was against Robert Morris to start the 1989-90 season.

Winning Non-Conference Mark

- West Virginia has posted a winning non-conference mark for 24 consecutive seasons.
- West Virginia is 122-31 against non-conference teams in regular season games in the last 13 seasons.
- The last time WVU did not post a winning non-league record was 1990-91, when WVU went 4-4 outside of
- WVU is 91-25 in non-conference games under Bob Huggins.
- WVU has finished with one loss during non-conference play in seven different seasons. They were: 1981-82 when West Virginia went 11-1 out of the Atlantic 10, 1957-58 when WVU lost only to Duke in going 11-1, 1996-97 when the Mountaineers were 7-1, losing the season opener at Minnesota, 2004-05 when WVU went 10-1 outside the Big East, 2006-07 when the Mountaineers went 12-1 with their only loss to Arkansas, 2009-10 when WVU was 11-1 with its only loss at Purdue and 2014-15 when the Mountaineers had a one point home loss to LSU, finishing 12-1.
- WVU has had one perfect non-conference regular season, 10-0, in 1997-98.

Non-Conference Records Since 1990 (Regular season games only)				
Year	Conference	Record		
1990-91	Atlantic 10	4-4		
1991-92	Atlantic 10	7-4		
1992-93	Atlantic 10	8-3		
1993-94	Atlantic 10	8-2		
1995-96	Big East	5-3		
1996-97	Big East	7-1		
1997-98	Big East	10-0		
	Big East			
1999-00	Big East	8-3		
2000-01	Big East	9-2		
2001-02	Big East	7-5		
2002-03	Big East	9-3		
2003-04	Big East	8-3		
2004-05	Big East	10-1		
2005-06	Big East	9-4		
2006-07	Big East	12-1		
2007-08	Big East	11-2		
2008-09	Big East	11-2		
2009-10	Big East	11-1		
2010-11	Big East	9-3		
2011-12	Big East	10-3		
2012-13	Big 12	7-6		
2013-14	Big 12	8-5		
	Big 12			
2015-16	Big 12	11-2		
2016-17	Big 12	1-0		

In The Rankings

- West Virginia is ranked No. 20 in the Associated Press poll and No. 18 in the latest USA Today Coaches poll.
- The Mountaineers were ranked as high as No. 6 in the AP poll and No. 7 in the USA Today poll on Jan. 18 last season and finished No. 8 in the Associated Press poll.
- The Mountaineers have been ranked 61 weeks in the AP poll under Bob Huggins, including 25 weeks in the AP Top 10.
- West Virginia has been ranked 81 weeks since Jan. 3, 2005 in the AP poll, and 194 weeks total in school history.
- WVU was ranked in every USA Today poll last season and cracked the AP rankings on Nov. 30 at No. 20. WVU has been ranked in 38 consecutive USA Today polls and 17 straight weeks in the AP poll.
- WVU was No. 6 in the final AP poll in 2010, its highest final ranking since a No. 5 ranking in 1959-60, and finished No.
- In 2010, WVU was ranked in the Top 10 for nine straight weeks the most consecutive weeks in the Top 10 since 1960.

Against Ranked Teams

- The Kansas game marked the 291st time in school history WVU played a team ranked in the AP Top 25.
- Bob Huggins has 34 wins over ranked teams at WVU: No. 1 Kansas, No. 6 Oklahoma, No. 13 Iowa State, No. 15 Baylor, No. 17 Iowa State and No. 19 Baylor (2015-16), No. 8 Kansas, No. 12 Maryland, No. 17 UConn, No. 18 Oklahoma and No. 22 Oklahoma State (2014-15), No. 8 Kansas, No. 21 Oklahoma and No. 11 Iowa State (2013-14), No. 9 Georgetown (2011-12), No. 8 Notre Dame, No. 8 Purdue, No. 11 Louisville, No. 13 Georgetown and No. 16 UConn (2010-11), No. 2 Kentucky, No. 9 Villanova, No. 15 Ole Miss, No. 19 Georgetown, No. 21 Ohio St., No. 22 Georgetown and No. 22 Pitt (2009-10), No. 2 Pitt, No. 12 Georgetown, No. 13 Villanova and No. 15 Ohio St. (2008-09) and No. 9 Duke, No. 10 Marquette and No. 15 UConn (2007-
- WVU owns 90 wins over AP-ranked teams.
- Since 1995, the Mountaineers have played 178 nationally ranked teams. The school has played 291 total games against nationally-ranked competition. That means more than 60 percent of the games against the best teams in the country have come during the last 22 seasons.
- WVU has played 129 ranked teams since the start of the 2004-05 season, winning 48 of those games.
- Bob Huggins has faced 82 ranked teams during the regular season in nine years, the most in school history. Gale Catlett faced 66 ranked teams during the regular season in 24 years, while John Beilein faced 34 ranked teams during regular season play in five years.



Konate

Routt







uh-LIE-iuh

. Kuh-NUH-teh

Route



Preseason Bits

- West Virginia was predicted to finish second in the Big 12 Conference preseason coaches' poll.
- Last year, the Mountaineers were predicted to finish sixth and finished second in the Big 12 regular season and conference tournament.
- In 11 of the last 14 seasons, the Mountaineers have finished higher than or equal to their preseason prediction.
- Junior guards Daxter Miles Jr. and Jevon Carter were named to the Preseason All-Big 12 Honorable Mention Team.

Academic Success

- Thirty-four of the last 35 seniors on the WVU men's basketball team have graduated on time or early since 2004.
- This year, Jevon Carter is a nominee for the Allstate NABC Good Works Team.
- In 2016, Jevon Carter and Daxter Miles Jr. were named to the Academic All-Big 12 Men's Basketball First Team. Nathan
 Adrian was named to the second team. Adrian earned first-team honors in 2015. Elijah Macon and Brandon Watkins were
 second-team honorees in 2015.
- Three members of the 2010-11 team earned their bachelor's and master's degrees while playing at WVU under Huggins:
 Joe Mazzulla, Cam Thoroughman and Jonnie West.
- Nathan Adrian and James Long are currently pursuing master's degrees at WVU.
- Last year, WVU had 13 players on the Garrett Ford Academic Honor Roll with a 3.0 GPA or better.
- In 2010, 2011 and 2016, WVU men's basketball was also recognized nationally for ranking in the top 10 percent nationally among men's basketball programs for the Academic Progress Rate (APR).
- In May 2016, WVU was recognized by the NCAA for a perfect four-year APR score of 1,000.

More Team Assists

- Bob Huggins has posted 38 conference road victories in nine seasons at WVU, including six Big 12 road wins last season
 and four Big 12 road wins two years ago.
- West Virginia is 93-69 under Bob Huggins in conference regular season games.
- Bob Huggins is 48-39 in Big 12 Conference games. He is 38-33 at WVU, and was 10-6 at Kansas State in 2006-07.
- Bob Huggins has made 22 Division I NCAA Tournament appearances.
- West Virginia made its 27th appearance in the NCAA Championship in 2015-16.
- WVU has reached the Sweet 16 in six of its last 11 NCAA appearances: (2015, 2010, 2008, 2006, 2005 and 1998).
- West Virginia's basketball staff has 65 years of Division I head coaching experience.

Player Assists

- **Nathan Adrian:** Has appeared in 104 career games with 39 starts ... had 39 3-point field goals in 2013-14, tied for the sixth most by a WVU freshman in school history ... shot 16-for-31 from 3 in the last 16 games of 2015-16 ... team-high 13 points against Mount St. Mary's in the season opener ... pursuing a master's degree in sport management.
- Esa Ahmad: Has started every game he has played in (35 starts) ... named Player of the Year for the Northeast Lakes
 District and by the Associated Press for Division I in Ohio for two consecutive years ... 14 points against TCU last year.
- Maciej Bender: Signed with WVU during the November 2015 signing period ... Pplayed for Poland at the U20 European
 Championships in 2016 .. was invited to the Poland Senior National Team training camp and was the youngest player
 invited to the camp.
- James Bolden: Three-time selection to the Kentucky All-State Basketball Team ... suffered a torn ACL in September 2015
 and missed entire freshman season ... scored six points against Mount St. Mary's in his first collegiate game.
- Jevon Carter: Big 12 All-Defensive Team (15 & 16) ... 2016 Preseason All-Big 12 Honorable Mention ... Academic All-Big 12 Men's Basketball First Team ... started all 35 games at point guard as a sophomore ... led the team with 114 assists and 59 steals ... finished fourth in the Big 12 in steals per game.
- Chase Harler: Signed with West Virginia during the 2015 November signing period ... Two-time West Virginia Gatorade Boys Basketball Player of the Year ... Three-time West Virginia First Team All-State selection.
- Sagaba Konate: Signed with West Virginia during the 2015 November signing period ... Pennsylvania Class A State
 Player of the Year ... came to the United States prior to his junior year of high school ... scored 11 points and had six
 rebounds against Mount St. Mary's in his first collegiate game.
- James Long: Transfer from Wofford ... West Virginia native ... season-high three points vs. Virginia Tech in 2014-15.
- Elijah Macon: Career-high 18 points against Stetson ... first career double-double with 13 points and 10 rebounds against Bethune-Cookman ... shot 52.6 percent from the field last year ... has made three career starts.
- Daxter Miles Jr.: 31 games in double figures, including a career-high 23 points at Kansas as a freshman ... has started 65 of 67 games ... 2016 Preseason All-Big 12 Honorable Mention ... Academic All-Big 12 Men's Basketball First Team ... ranked 11th in the Big 12 in steals per game.
- **Teyvon Myers:** Leading scorer in junior college at 25.0 points per game on 45.4 percent shooting in 2014-15 ... started four games last season ... scored eight points in the opener against Mount St. Mary's.
- Tarik Phillip: Had a career-high 10 assists against Stetson last year ... has 98 assists and 53 steals off the bench ... had
 20 points at Texas Tech, including scoring eight points in the final 58 seconds ... career-high 22 points vs. lowa State (6of-8 from 3) ... eighth in the Big 12 in steals per game and 14th in the league in free throw percentage ... made first
 career start against Mount St. Mary's.
- Logan Routt: Tallied 1,089 career points at Cameron High ... All-State Class A First Team ... was a three-year starter at QB
 ... redshirted last season.
- Brandon Watkins: Has appeared in 79 career games, making one start ... has battled injuries during his WVU career ...
 career-high 14 points vs. K-State (2015) ... missed first six games last season recovering from ACL surgery ... scored nine
 points and had eight rebounds against Mount St. Mary's in season opener.
- Lamont West: Averaged 17.8 pts and 7.7 rbs as a HS senior ... Class AAAAA Georgia All-State Honorable Mention honors ...
 redshirted last season ... scored seven points and had eight rebounds in his first collegiate game against Mount St.



Player	Years	Points
Jerry West	1958-60	2,309
Rod Hundley	1955-57	2,180
Da'Sean Butler	2007-10	2,095
Wil Robinson	1970-72	1,850
Kevin Jones	2009-12	1,822
Greg Jones	1980-83	1,797
Rod Thorn	1961-63	1.785
Kevin Pittsnogle	2003-06	1.708
Lowes Moore	1976-80	1.696
Ron Williams	1966-68	1.687
Chris Brooks	1988-91	1.661
Pervires Greene	1991-94	1.655
Damian Owens	1995-98	1.616
Darryl Bryant	2009-12	1.590
Warren Baker	1973-76	1,556
Mark Workman	1950-52	1,553
Lester Rowe	1982-85	1,524
Dale Blanev	1982-86	1,524
Darryl Prue	1986-89	1,520
Alex Ruoff	2006-09	1,420
Ricky Robinson	1991-94	1,420
Russel Todd	1980-83	1,350
Tracy Shelton	1989-93	1,316
Maurice Robinson	1975-78	1,307
Steve Berger	1987-90	1,262
Juwan Staten	2013-15	1,260
Chris Leonard	1989-92	1,235
Marcus Goree	1997-00	1,183
Marsalis Basey	1991-94	1,168
Seldon Jefferson	1995-97	1,168
Chris Moss	1999-02	1,167
Jim McCormick	1961-63	1,156
Mike Boyd	1991-94	1,136
Devin Williams	2014-16	1,134
Eddie Becker	1952-54	1,127
Bob Smith	1957-59	1,127
Bob Hummell	1968-70	1,117
Herbie Brooks	1986-89	1,105
Tom Lowry	1962-64	1,104
Lloyd Sharrar	1956-58	1,101
Tyrone Sally	2002-05	1,092
Lionel Armstead	1999-02	1,083
Dave Reaser	1966-68	1,071
Johannes Herber	2003-06	1,069
Drew Schifino	2002-04	1,048
Lee Patrone	1959-61	1,028
Tony Robertson	1976-77	1,026
Fred Schaus	1947-49	1,009
Patrick Beilein	2003-06	1,001
Leland Byrd	1944-48	1.000

Latest NCAA Statistics

Scoring Offense Scoring Defense Assists

Field Goal Percentage Field Goal Percentage Defense

3-Point Field Goals Per Game

3-Point Field Goal Percentage 3-Point Field Goal Percentage Defense

Blocked Shots Steals

Turnovers Per Game Turnover Margin

Assist Turnover Ratio Free Throw Attempts

Free Throw Attempts Free Thows Made

Free Throw Percentage Total Steals Offensive Rebounds

Turnovers Forced

Steals

Rebounds Per Game

Offensive Rebounds Per Game

Free Throws Made





Associated Press Poll

Rank	Team	Points	Previous
1	Duke	1,612	19
2	Kentucky	1,479	10
3	Kansas	1,476	1
4	Villanova	1,465	6
5	Oregon	1,343	5
6	North Carolina	1,314	3
7	Xavier	1,167	9
8	Virginia	1,149	4
9	Wisconsin	1,135	NR
10	Arizona	1,004	17
11	Indiana	917	14
12	Michigan State	903	2
13	Louisville	755	16
14	Gonzaga	699	NR
15	Purdue	672	12
16	UCLA	540	NR
17	Saint Mary's	512	NR
18	Connecticut	504	NR
19	Syracuse	464	NR
20	West Virginia	360	8
21	Texas	250	NR
22	Creighton	231	NR
23	Rhode Island	199	NR
24	Iowa State	168	22
25	Maryland	144	18

USA Today Coaches Poll

	on loudy	oudones	I UII
Rank	Team	Points	Previous
1	Duke	792	18
2	Kansas	721	3
3	Villanova	700	1
4	Kentucky	695	16
5	Oregon	620	6
6	North Carolina	614	2
7	Virginia	596	5
8	Xavier	552	11
9	Michigan State	544	7
10	Wisconsin	487	23
11	Arizona	468	22
12	Indiana	435	9
13	Gonzaga	371	21
14	Louisville	367	NR
15	Purdue	324	19
16	Connecticut	239	NR
17	Syracuse	224	10
18	West Virginia	204	14
19	Saint Mary's	203	NR
20	UCLA	185	NR
21	Maryland	153	12
22	Texas	124	NR
23	Creighton	113	NR
24	Rhode Island	85	NR
25	Cincinnati	75	NR

Tracking The Mountaineers

HUUM	ng ino mo	untunioono
Date	Associated Press	USA Today Coaches
Processon	20	19

Speciality Stats (per game)

	WVU	Opponent
Points off Turnovers	26.0	11.0
Second Chance Points	20.0	8.0
Points in the Paint	34.0	22.0
Fast Break Points	8.0	8.0
Bench Points	42.0	19.0

Carter, Miles Jr. Earn All-Big 12 Honors

- Junior guards Jevon Carter and Daxter Miles Jr. were named to the Preseason All-Big 12 Honorable Mention team. The
 two Mountaineers were two of the 10 Big 12 Conference players earning preseason recognition.
- Carter started all 35 games a year ago and finished fourth in the Big 12 in steals and 11th in assists.
- Carter earned a spot on the All-Big 12 Defensive Team as a freshman and as a sophomore.
- Miles Jr. averaged 9.4 points per game, with 40 made 3-point field goals.
- He finished 11th in the Big 12 in steals per game a year ago.

WVU To Open 2017-18 Season in Germany

- West Virginia will open its 2017-18 basketball season in Germany against Texas A&M at Ramstein Air Base.
- The event is part of the Armed Forces Classic a series of Division I men's basketball college games that are televised from United States military bases around Veteran's Day as a morale event for service members.
- WVU and Texas A&M will meet on Nov. 10, 2017, and it will be televised by ESPN.

WVU Coliseum Renovations

- The 46-year-old WVU Coliseum received a 23 million dollar facelift in 2016.
- The concession stands doubled from 21 points of sale in the past to 40 points of sale.
- The concourse level is adorned with new graphics, more color and easily recognizable signage to help fans to get to their seating locations more rapidly.
- Twelve new Daktronics LED boards have been added inside the inner bowl to add more color to the arena.
- Forty-three high definition television monitors have been added throughout the concourse.
- There have been 140 more toilets and three restrooms added in the concouse.
- As part of a private gift of 1.3 million, WVU's locker room and hallway received a signifant makover.
- Phase two of the Coliseum project will involve seating improvements to the arena's interior and will start at the condusion of the 2016-17 basketball season.







The Last Time ...

Team Scoring

West Virginia scored 100 or more points:

100 vs. UL Monroe (12/13/15)

West Virginia scored 90 or more points:

90 vs. Texas Tech (3/2/16)

West Virginia scored 50 or less points:

49 vs. Texas (1/20/16)

West Virginia scored 40 or less points:

39 vs. Kentucky (3/26/15)

West Virginia shot 60 percent or better from the floor:

61.0 (36-of-59) vs. Auburn (12/5/07)

West Virginia shot 50 percent or better from the floor:

55.6 (30-of-54) vs. TCU (3/10/16)

West Virginia shot 70 percent or better from 3-point range:

70.0 (7-of-10) at TCU (2/9/13)

West Virginia made 40 or more field goals:

42 vs. VMI (11/26/14)

West Virginia made 45 or more field goals:

45 vs. Maryland Eastern Shore (11/27/07)

West Virginia made 10 or more 3-pointers:

10 vs. Oklahoma (3/11/16)

West Virginia made 15 or more 3-pointers:

15 vs. UL Monroe (12/13/15)

West Virginia made 30 or more free throws:

33 vs. Kansas (1/12/16)

Opponent scored 90 or more points:

91 by Kansas (3/2/13)

Opponent scored 100 or more points:

105 by Wake Forest (3/19/05)

Opponent scored less than 50 points:

50 by San Diego State (11/27/15)

Opponent scored less than 40 points:

39 by Duquesne (12/9/09)

Opponent shot 60 percent or better from the floor:

62.8 (27-of-43) by Virginia (12/8/15)

Opponent shot 50 percent or better from the floor:

52.1 (25-of-48) by Kansas (3/12/16)

Opponent shot under 25 percent from the floor:

25.0 (13-of-52) by Bethune-Cookman (11/23/15)

Opponent shot 60 percent or better from 3-point range:

60.0 (9-of-15) by Kansas (3/12/16)

Opponent made 40 or more field goals:

40 by Massachusetts (1/27/95)

Oppponent made 45 or more field goals:

46 by Notre Dame (1/25/78)

Opponent made 10 or more 3-pointers:

11 by Oklahoma (3/11/16)

Opponent made 15 or more 3-pointers:

15 by Villanova (1/8/06)

Opponent made 30 or more free throws:

32 by Texas Tech (1/23/16)

Team Rebounding

West Virginia had 50 or more rebounds:

50 vs. TCU (2/13/16)

West Virginia had 60 or more rebounds

62 vs. Loyola (12/2/13)

Opponent had 50 or more rebounds:

51 by Kentucky (3/27/10)

Other Statistics

West Virginia had 20 or more assists:

22 vs. Texas Tech (3/2/16)

West Virginia had 25 or more assists:

26 vs. Stetson (11/20/15)

Virginia had 10 or more steals:

14 vs. Kansas (3/12/16)

West Virginia had 15 or more steals:

15 vs. TCU (2/13/16)

Virginia had five or more blocked shots:

7 vs. Mount St. Mary's (11/11/16)

Virginia had 10 or more blocked shots:

10 vs. Oakland (12/19/12)

West Virginia had 20 or more turnovers:

20 vs. Kansas (3/12/16)

Opponent had 20 or more assists:

22 by Iowa State (2/26/14)

Opponent had 25 or more assists:

29 by Kansas (3/2/13)

Opponent had 10 or more steals:

16 by Stephen F. Austin (3/18/16)

Opponent had 15 or more steals:

16 by Georgetown (1/12/03)

Opponent had five or more blocked shots:

5 by Mount St. Mary's (11/11/16)

Opponent had 10 or more blocked shots:

10 by San Diego State (11/27/15)

Opponent had 25 or more turnovers:

26 by TCU (2/13/16)

National Rankings

West Virginia beat a Top 25 team at home:

West Virginia 97, No. 17 Iowa State 87 (2/22/16)

West Virginia beat a Top 10 team at home:

West Virginia 74, No. 1 Kansas 63 (1/12/16)

West Virginia beat a Top 5 team at home:

West Virginia 74, No. 1 Kansas 63 (1/12/16)

West Virginia beat a No. 1 team at home:

West Virginia 74, No. 1 Kansas 63 (1/12/16) West Virginia beat a Top 25 team away from home:

West Virginia 69, No. 6 Oklahoma 67 (3/11/16)

West Virginia beat a Top 10 team away from home:

West Virginia 69, No. 6 Oklahoma 67 (3/11/16) West Virginia beat a No. 1 team away from home:

West Virginia 94, No. 1 Duke 90 (2/27/66), Charleston, W.Va.

West Virginia was ranked in the AP Top 25:

No. 20 on October 31, 2016

West Virginia was ranked in the AP Top 15:

No. 8 on March 14, 2016

West Virginia was ranked in the AP Top 5:

No. 5 on Feb. 8, 2010

West Virginia was ranked No. 1 by AP:

March 11, 1958

Played An Overtime Game:

West Virginia 87, Kansas State 83 (1/2/16)

Played A Double-Overtime Game:

West Virginia 87, Kansas State 83 (1/2/16)

Pitt 98, West Virginia 95 (2/12/10)

Played A Triple-Overtime Game:

The Last Time ...

Individual Scoring

West Virginia player scored 30 or more points:

31 by Devin Williams vs. Kansas (3/12/16)

West Virginia player scored 35 or more points:

35 by Juwan Staten vs. Kansas State (2/1/14)

West Virginia player scored 40 or more points: 43 by Da'Sean Butler vs. Villanova (2/13/09)

Virginia player made 15 or more field goals:

15 by Damian Owens vs. Dayton (11/30/97)

West Virginia player made five or more 3-pointers:

6 by Jevon Carter vs. Oklahoma (3/11/16)

West Virginia player made 10 or more free throws:

14 by Jaysean Paige vs. Kansas (1/12/16)

Opponent player scored 30 or more points:

33 by Thomas Walkup of Stephen F. Austin (3/18/16)

Opponent player scored 35 or more points;

41 by Andrew Wiggins of Kansas (3/8/14)

Opponent player scored 40 or more points:

41 by Andrew Wiggins of Kansas (3/8/14)

Opponent player scored 50 or more points: 55 by Austin Carr of Notre Dame (2/21/70)

Opponent player made 10 or more field goals:

10 by Kendrick Ray of Kennesaw State (12/5/15)

Opponent player made five or more 3-pointers:

5 by Devonte' Graham of Kansas (3/12/16) Opponent player made 10 or more free throws:

19 by Thomas Walkup of Stephen F. Austin (3/18/16)

Individual Reboundina

West Virginia player had 10 or more rebounds:

17 by Devin Williams vs. Stephen F. Austin (3/18/16)

West Virginia player had 15 or more rebounds:

17 by Devin Williams vs. Stephen F. Austin (3/18/16)

West Virginia player had 20 or more rebounds:

20 by Maurice Robinson vs. City College of NY (12/7/77) Opponent player had 10 or more rebounds:

10 by Taurean Prince of Baylor (3/5/16)

Opponent player had 15 or more rebounds:

16 by Landen Lucas of Kansas (2/9/16) Opponent player had 20 or more rebounds:

20 by Gerald Jordan of Pitt (1/6/96)

Other Statistics

West Virginia player had 10 or more assists:

10 by Tarik Phillip vs. Stetson (11/20/15)

West Virginia player had five or more steals: 5 by Jaysean Paige vs. Kansas (1/12/16)

West Virginia player had five or more blocked shots:

5 by Brandon Watkins vs. Texas (1/13/14)

Opponent player had 10 or more assists: 10 by Monte Morris of Iowa State (2/2/16)

Opponent player had five or more steals:

5 by Andrew Wiggins of Kansas (3/8/14)

Opponent player had five or more blocks: 6 by Khadeem Lattin of Oklahoma (2/20/16)

Three WVU players scored 20 points in the same game: Eron Harris (28), Juwan Staten (24) and Devin Williams (22)

vs. Kansas (3/8/14) Two WVU players grabbed 10 rebounds in the same game: Devin Williams (15) and Jonathan Holton (11) at Oklahoma

State (2/27/16)

Seven WVU players scored double figures in the same game: Daxter Miles Jr. (14), Jaysean Paige (14), Elijah Macon (13), Devin Williams (12), Jonathan Holton (11), Jevon Carter (11) and

Teyvon Myers (10) vs. Bethune-Cookman (11/23/15)

Six WVU players scored double figures in the same game: Jaysean Paige (20), Tarik Phillip (18), Jonathan Holton (15), Daxter Miles Jr. (14), Devin Williams (13) and Jevon Carter (13)

at TCU (1/4/16) Five WVU players scored double figures in the same game:

Jevon Carter (21), Daxter Miles Jr. (18), Jaysean Paige (14), Devin Williams (12) and Tarik Phillip (10) vs. UL Monroe







Media Information

Mountaineer Sports Network from IMG

The Mountaineer Sports Network from IMG will provide live radio coverage via satellite on more than 30 stations statewide and throughout the East. The broadcasts can also be heard live on the Internet at WVUsports.com. Tony Caridi will handle the play-by-play, joined by analyst Jay Jacobs. Also, WVUsports.com will archive sound from Coach Huggins' weekly press conferences, features and other information about Mountaineer basketball.

Media Services

Updated game notes and statistics will be available on the Internet at WVUsports.com. Game notes will be posted on the web no later than 5 p.m. the day before the game.

Interview Schedule

Contact the WVU Athletic Communications Office for the monthly interview schedule.

Big 12 Teleconference

The first installment of the Big 12 teleconference begins on Dec. 12. Other dates remaining are Jan. 5, Jan. 12, Jan. 19, Jan. 26, Feb. 2, Feb. 9, Feb. 16, Feb. 23, March 6 and March 13. Coach Huggins' time is 11:32 a.m. Contact the Big 12 Conference to access the call.

Postgame Procedures

The WVU locker room is closed to the media. Per Big 12 regulations, following a 10-minute cooling off period, the visiting coach will address the media in the interview room. Coach Huggins will address the media in the interview room, following his postgame radio show.

Mountaineer players are available in the interview area during Coach Huggins' radio show.

Big12Sports.com

The Big 12 Conference maintains its website at Big12Sports.com. It also maintains a presence on Facebook (facebook.com/Big 12), Twitter (@Big12Conference) and YouTube (youtube.com/Big12Conference).

2016-17 Radio Affiliates

Market	Station	Frequency
Beckley	WAXS-FM	94.1
Bluefield	WHAJ-FM	104.5
Charleston	WMXE-FM	100.9
Clarksburg	WPDX-FM	104.9
Cumberland, Md.	WCBC-AM	1270
Fairmont	WRLF-FM	94.3
Fairmont	WTCS-AM	1490
Fisher	WELD-FM	101.7
Hinton	WMTD-FM	102.3
Huntington	WWQB-FM	102.3
Keyser	WCBC-FM	107.1
Kingwood	WKMM-FM	96.7
Logan	WVOW-AM	1290
Logan	WVOW-FM	101.9
Martinsburg	WEPM-AM	1340
Morgantown	WZST-FM	100.9
Mullens	WKQR-FM	92.7
New Martinsville	WETZ-AM	1330
New Martinsville	WYMJ-FM	99.5
Parkersburg	WADC-AM	1050
Petersburg	WQWV-FM	103.1
Ripley	WCEF-FM	98.3
Ronceverte	WRON-FM	103.1
Spencer	WVRC-AM	1400
Spencer	WVRC-FM	104.7
St. Mary's	WJAW-AM	630
Summersville	WKQV-FM	105.5
Sutton	WDBS-FM	97.1
Weirton	WEIR-AM	1430
Wheeling	WBBD-AM	1400



sports · entertainment · media

West Virginia 2016-17 Roster

Numerical

No.	Player	Pos.	Ht.	Wt.	CI.	Hometown (High School/Last School)
0	Teyvon Myers	G	6-2	185	Sr.	Brooklyn, N.Y. (Grover Cleveland HS [Calif.]/Williston State College)
2	Jevon Carter	G	6-2	200	Jr.	Maywood, III. (Proviso East HS)
3	James Bolden	G	6-0	160	r-Fr.	Covington, Ky. (Holmes HS)
4	Daxter Miles Jr.	G	6-3	200	Jr.	Baltimore, Md. (Dunbar HS/Notre Dame Prep [Mass.])
11	Nathan Adrian	F	6-9	235	Sr.	Morgantown, W.Va. (Morgantown HS)
12	Tarik Phillip	G	6-3	195	Sr.	Brooklyn, N.Y. (Queen City Prep [N.C.]/Independence CC)
13	James Long	G	5-11	180	Sr.	Charleston, W.Va. (Woodberry Forest School/Wofford)
14	Chase Harler	G	6-3	200	Fr.	Moundsville, W.Va. (Wheeling Central HS)
15	Lamont West	F	6-8	215	r-Fr.	Cincinnati, Ohio (Miller Grove HS [Ga.])
20	Brandon Watkins	F	6-9	225	Sr.	Decatur, Ga. (Grady HS)
21	Logan Routt	F	6-11	250	r-Fr.	Cameron, W.Va. (Cameron HS)
23	Esa Ahmad	F	6-8	225	So.	Cleveland, Ohio (Shaker Heights HS)
25	Maciej Bender	F	6-10	240	Fr.	Warsaw, Poland (Mountain Mission School)
45	Elijah Macon	F	6-9	240	Jr.	Columbus, Ohio (Huntington Prep/Brewster Academy)
50	Sagaba Konate	F	6-8	250	Fr.	Bamako, Mali (Kennedy Catholic HS)

Head Coach: Bob Huggins (West Virginia, '77), 10th Season at WVU, 35th Overall Associate Head Coach: Larry Harrison (Pitt, '78), 10th Season at WVU Assistant Coach: Ron Everhart (Virginia Tech, '85), Fifth Season at WVU Assistant Coach: Erik Martin (Cincinnati, '93), 10th Season at WVU Assistant to the Head Coach: Billy Hahn (Maryland, '75), 10th Season at WVU Coordinator of Basketball Operations: Josh Eilert (Kansas State, '04), 10th Season at WVU Coordinator of Player Development: Jay Kuntz (West Virginia, '12), Second Season at WVU Graduate Assistant: Richard Romeo III (West Virginia, '16), First Season at WVU

Tale of the Tape

	WVU	MVS
GAMES PLAYED	1	1
SCORING	87	63
points per game	87.0	63.0
scoring margin	+28.0	-31.0
FIELD GOALS-ATT	32-67	22-59
field goal pct	.478	.373
3 POINT FG-ATT	6-18	5-14
3-point FG pct	.333	.357
3-point FG made per game	6.0	5.0
FIELD GOALS-ATT (OPPONENT)	19-54	32-64
field goal pct	.352	.500
3 POINT FG-ATT (OPPONENT)	7-24	11-26
3-point FG pct	.292	.423
3-point FG made per game	7.0	11.0
FREE THROWS-ATT	17-29	14-29
free throw pct	.486	.483
REBOUNDS	45	32
rebounds per game	45.0	32.0
rebounding margin	+13.0	-18.0
ASSISTS	12	11
assists per game	12.0	11.0
TURNOVERS	13	12
turnovers per game	13.0	12.0
turnover margin	+8.0	-1.0
assist/turnover ratio	0.9	1.0
STEALS	6	9
steals per game	6.0	9.0
BLOCKS	7	4
blocks per game	7.0	4.0
STREAK	WI	LI

ORE BY PERIODS	lst	2nd	Total
West Virginia	43	44	87
Mount St. Mary's	28	35	63

WVU In The Big 12 (Final 2015-16)

Scoring Offense (4th)	
Scoring Defense (1st)	66.6
Scoring Margin (2nd)	
Free Throw Percentage (9th)	67.0
Field Goal Percentage (5th)	45.2
Field Goal Percentage Defense (6th)	42.8
3-Point Field Goal Percentage (8th)	32.9
3-Point Field Goal Percentage Defense (3rd)	33.2
Rebounding (1st)	39.2
Rebounding Defense (2nd)	30.7
Rebounding Margin (1st)	+8.4
Blocked Shots (10th)	2.53
Assists (4th)	
Steals (lst)	
Turnover Margin (1st)	
Assist/Turnover Ratio (7th)	1.05
Offensive Rebounds (lst)	
3-Point Field Goals Made (7th)	
Scoring	
Jaysean Paige (7th)	13.9
Devin Williams (8th)	13.3
Rebounding	
Devin Williams (2nd)	9.3
Jonathan Holton (5th)	7.7
Field Goal Percentage	
Jaysean Paige (I2th)	46.6
Devin Williams (13th)	45./
Assists	2.20
Jevon Carter (11th)	3.29
Jevon Carter (4th)	1.71
Tarik Phillip (7th)	
Jaysean Paige (9th)	
Daxter Miles Jr. (11th)	
Assist-to-Turnover Ratio	ر ۳.۱
Jevon Carter (8th)	21
Offensive Rebounds	
Jonathan Holton (2nd)	3.73
Devin Williams (3rd)	
Defensive Rebounds	
Devin Williams (2nd)	5.85













Nathan Adrian Highs

		2ea	son			Lareer						
Minute	S	22	Mount :	St. Mar	y's/11-11	34	TCU/3-1-14					
Points		13	Mount :	St. Mar	y's/11-11	16	William & Mary/12-29-13					
Rebour	nds	3	Mount :	St. Mar	y's/11-11	9	two times					
Assists		3	Mount :	St. Mar	y's/11-11	5	Baylor/3-12-15					
Turnov	ers	2	Mount :	St. Mar	y's/11-11	4	LSU/12-4-14					
Blocks		0				3	Georgia Southern/11-21-13					
Steals		0				3	seven times					
FGM		4	Mount :	St. Mar	y's/11-11	6	two times					
FGA		6	Mount :	St. Mar	y's/11-11	11	TCU/3-1-14					
FG%	.667 (4	-6)	Mount :	St. Mar	y's/11-111.0	000 (4-4)	Mount St. Mary's/11-8-13					
3FGM		1	Mount :	St. Mar	y's/11-11	4	two times					
3FGA		2	Mount :	St. Mar	y's/11-11	9	Texas/2-15-14					
3FG%	.500 (1	l-2)	Mount :	St. Mar	y's/11-111.0	000 (3-3)	Mount St. Mary's/11-8-13					
FTM		4	Mount :	St. Mar	y's/11-11	4	two times					
FTA		5	Mount :	St. Mar	y's/11-11	6	Marshall/12-17-15					
FT%	.800 (4	-5)	Mount :	St. Mar	y's/11-111.0	000 (4-4)	two times					

• Has appeared in 104 career games, with 39 starts

West Virginia (2016-17)

• Team-high 13 points in the opener against Mount St. Mary's

West Virginia (2015-16)

- Named to the Academic All-Big 12 Men's Basketball Second Team
- Appeared in all 35 games, starting 16 contests
- Averaged 4.5 points and 3.1 rebounds per game
- Averaged 18.1 minutes per contest
- Shot 48.8 percent from the field and 40.7 percent from 3-point range
- Had 32 assists, seven blocks and 28 steals
- Had four games in double figures
- Had a season-high 13 points on 6-of-8 shooting with three assists and two steals vs. Texas Tech
- Scored seven points in 18 minutes at Oklahoma State
- Had nine points against Iowa State
- Scored five points and grabbed six rebounds against Oklahoma
- Had eight points and four rebounds at Texas
- Scored eight points, including 3-of-3 from the field and 2-of-2 from 3-point range, at Kansas
- \bullet Had 11 points and nine rebounds in the win over Baylor
- \bullet Finished with 10 points on 4-of-5 shooting from the field against Florida
- \bullet Made his first start of the season vs. Kansas State, finishing with a season-high 10 points
- Had five points, two rebounds and two steals at Oklahoma
- Scored eight points with six rebounds against Marshall
- Grabbed six offensive rebounds with four assists against UL Monroe

West Virginia (2014-15)

- Named to the Academic All-Big 12 Men's Basketball First Team
- Appeared in all 35 games, starting four contests
- Averaged 2.8 points and 2.5 steals per contest
- Averaged 15.4 minutes per game
- \bullet Recorded 34 assists, 14 blocks and 28 steals
- Had a career-best five assists against Baylor in the Big 12 Championship

West Virginia (2013-14)

- Named to Academic All-Big 12 Rookie Team
- Appeared in all 33 contests, starting 18 contests
- Averaged 5.4 points and 2.9 rebounds per game
- Averaged 18.9 minutes per game
- Shot 41.6 percent from the field and 35.8 percent from 3-point range
- Finished with 39 3-point field goals, tied for the sixth most by a WVU freshman in school history
- Had 20 blocks, 30 steals and 24 assists
- Posted six games in double figures, including his first collegiate game when he finished with 11 points
- Scored 11 points in his first collegiate start against Mount St. Mary's. Shot 4-of-4 from the field, including 3-of-3 from 3-point range

						Adrian, Nathan														
			Total		3-Point		F-Throws		Rebounds		Rebounds								Scori	ng
Season	gp-gs	min/avg	fg-fga	pct	fg-fga	pct	ft-fta	pct	off	def	tot	avg	pf	fo	ast	to	blk	stl	pts	avg
2013-14	33-18	625/18.9	64-154	.416	39-109	.358	12-18	.667	47	50	97	2.9	93	5	24	15	20	30	179	5.4
2014-15	35-4	539/15.4	35-114	.307	11-62	.177	17-26	.654	51	37	88	2.5	83	2	34	26	14	28	98	2.8
2015-16	35-16	635/18.1	60-123	.488	22-54	.407	17-30	.567	53	56	109	3.1	103	3	32	28	7	28	159	4.5
2016-17	1-1	22/22.0	4-6	.667	1-2	.500	4-5	.800	1	2	3	3.0	3	0	3	2	0	0	13	13.0
TOTAL	104-39	1821/17.5	163-397	.411	73-227	.322	50-79	.633	152	145	297	2.9	282	10	93	71	41	86	449	4.3









Esa Ahmad Highs

	Sea	ison	Car	eer					
Minute	es 21	Mount St. Mary's/11-11	31	San Diego St./11-27-15					
Points	8	Mount St. Mary's/11-11	14	TCU/2-13-16					
Rebou	nds 3	Mount St. Mary's/11-11	8	Stetson/11-20-15					
Assists	2	Mount St. Mary's/11-11	4	four times					
Turnov	ers 1	Mount St. Mary's/11-11	5	two times					
Blocks	0		2	five times					
Steals	0		3	three times					
FGM	4	Mount St. Mary's/11-11	5	Stetson/11-20-15					
FGA	10	Mount St. Mary's/11-11	10	Mount St. Mary's/11-11-16					
FG%	.400 (4-10)	Mount St. Mary's/11-111.00	00 (1-1)	Texas/1-20-16					
3FGM	0		2	Stephen F. Austin/3-18-16					
3FGA	0		3	Kansas State/1-2-16					
3FG%	.000	1.000	(2-2)	Stephen F. Austin/3-18-16					
FTM	0		6	two times					
FTA	0		8	Richmond/11-26-15					
FT%	.000	1.000	(6-6)	TCU/2-13-16					

• Has appeared in 35 career games, starting all 35 of those contests

West Virginia (2016-17)

• Scored eight points in the season opener against Mount St. Mary's

West Virginia (2015-16)

- Started all 34 games he played in
- Averaged 4.9 points and 2.7 rebounds per contest
- Averaged 18.1 minutes per contest
- Shot 44.6 percent from the field
- Had 50 assists, 19 blocks and 28 steals
- Scored 10 points against Stephen F. Austin in the NCAA Tournament
- Had six points against Kansas in the Big 12 Championship
- Scored five points against TCU in the Big 12 Championship
- Finished with eight points and two blocks at Baylor
- Had six points, four rebounds, two assists and two blocks against Texas Tech
- Scored six points and grabbed six rebounds at Texas
- Posted a season-high 14 points with five rebounds against TCU
- Scored nine points on 4-of-5 shooting at lowa State
- Missed the home game against Kansas State with a knee sprain
- Scored four points at Texas Tech
- Had five points, four rebounds and two blocks against Oklahoma
- Scored five points with four assists against Oklahoma State
- Finished with seven points against Eastern Kentucky
- Scored eight points with five rebounds and four assists against Bethune-Cookman
- Scored II points with eight rebounds and four assists against Stetson
- Started his first collegiate game against Northern Kentucky, finished with seven points

- Led his team to the Northeast Ohio Conference Valley Division and a regional final appearance
- Averaged 26.5 points, 11.5 rebounds, 3.5 assists, 2.0 blocks and 2.0 steals as a junior
- Hit the 30-point mark four times, including a 37-point performance in his final game
- Named Player of the Year for the Northeast Lakes District and by the Associated Press for Division I in Ohio for two consecutive years
- Named Player of the Year by Cleveland.com two years in a row
- Named to the Associated Press Division I All-Ohio Boys Basketball First Team for two consecutive
- Named to the Associated Press Division I All-Ohio Boys Basketball Second Team as a sophomore
- Has participated in the Nike Global Challenge, the LeBron James Skills Academy, the Kevin Durant Skills Academy and the NBA Top 100 camp
- Played for coach Danny Young
- Scored 32 points against Bedford and 37 points against Euclid to lead the Raiders to the district title
- Ranked in the Top 45 in the Class of 2015 by ESPN.com
- Played AAU basketball for the All-Ohio Red

						Animau, Esa														
			Total		3-Point	3-Point F-Throws		Rebounds										Scori	ng	
Season	gp-gs	min/avg	fg-fga	pct	fg-fga	pct	ft-fta	pct	off	def	tot	avg	pf	fo	ast	to	blk	stl	pts	avg
2015-16	34-34	617/18.1	54-121	.446	4-18	.222	53-85	.624	37	54	91	2.7	61	0	50	48	19	28	165	4.9
2016-17	1-1	21/21.0	4-10	.400	0-0	.000	0-0	.000	1	2	3	3.0	1	0	2	1	0	0	8	8.0
TOTAL	35-35	638/18.2	58-131	.443	4-18	.222	53-85	.624	38	56	94	2.7	62	0	52	49	19	28	173	4.9









MACIEJ BENDER 6-10 | 240 | F | Fr.

Mountain Mission School Warsaw, Poland



Maciej Bender HighsSeason

	260	13011
Minute	s 9	Mount St. Mary's/11-11
Points	0	
Rebou	nds 1	Mount St. Mary's/11-11
Assists	0	
Turnov	ers 1	Mount St. Mary's/11-11
Blocks	1	Mount St. Mary's/11-11
Steals	1	Mount St. Mary's/11-11
FGM	0	
FGA	1	Mount St. Mary's/11-11
FG%	.000 (0-1)	Mount St. Mary's/11-11
3FGM	0	Mount St. Mary's/11-11
3FGA	1	Mount St. Mary's/11-11
3FG%	.000 (0-1)	Mount St. Mary's/11-11
FTM	0	
FTA	0	
FT%	.000	

• Has appeared in one career game

West Virginia (2016-17)

· Saw nine minutes of action in his first collegiate game

- Signed with WVU during the November signing period
- Played for Poland at the U2O European Championships Division B group in Chalkida, Greece in the
- Was invited to the Poland Senior National Team training camp and was the youngest player from Poland invited to the camp
- Had nine points and 10 rebounds against Russia
- Double-double with 11 points and 10 rebounds against Iceland
- Had seven points and nine rebounds against Belarus
- Averaged 8.3 points and 7.7 rebounds during the U20 European Championships
- Attended Mountain Mission School in Grundy, Virginia
- Averaged 10.8 points and 7.0 rebounds per game as a senior
- Scored 390 points while shooting 51 percent from the field
- Played for coach Pawel Mrozik at Mountain Mission
- Averaged 12.5 points, 7.5 rebounds and 1.1 blocks per game as a junior
- Played on Poland's U18/19 team at the 2015 European Championships
- Averaged 7.4 points and 3.7 rebounds per game, shooting 51.2 percent from the field • Played AAU basketball for the West Virginia Wildcats Select


							Bender, I	viacie												
			Total		3-Point		F-Throw	s		Rebo	unds	- 1							Scori	ng
Season	gp-gs	min/avg	fg-fga	pct	fg-fga	pct	ft-fta	pct	off	def	tot	avg	pf	fo	ast	to	blk	stl	pts	avg
2016-17	1-0	9/9.0	0-1	.000	0-1	.000	0-0	.000	1	0	1	1.0	0	0	0	1	1	1	0	0.0
TOTAL	1-0	9/9.0	0-1	.000	0-1	.000	0-0	.000	1	0	1	1.0	0	0	0	1	1	1	0	0.0











James Bolden Highs Season Season

Minute	s 14	Mount St. Mary's/II-II
Points	6	Mount St. Mary's/11-11
Rebour	nds 2	Mount St. Mary's/11-11
Assists	0	
Turnov	ers O	
Blocks	0	
Steals	0	
FGM	2	Mount St. Mary's/11-11
FGA	5	Mount St. Mary's/11-11
FG%	.400 (2-5)	Mount St. Mary's/11-11
3FGM	2	Mount St. Mary's/11-11
3FGA	4	Mount St. Mary's/11-11
3FG%	.500 (2-4)	Mount St. Mary's/11-11
FTM	0	
FTA	0	
FT%	.000	

• Has appeared in one career game

West Virginia (2016-17)

• Scored six points in his first collegiate game on 2-of-4 from 3-point range

West Virginia (2015-16)

• Sat out in 2015-16 after tearing the ACL in his right knee in September 2015

High School

- Averaged 19.2 points, 4.8 rebounds and 3.9 assists per game and led Holmes High to a third straight Ninth Region finals appearance
- Shot 46.3 percent from the floor, including 33.8 percent on 3-pointers (69 of 204)
- Finished career with 2,024 points, 464 rebounds, 402 assists and 227 steals
- Averaged 20.8 points, 3.9 rebounds, 3.4 assists and 1.8 steals as a junior
- Led his team to the finals of the Ninth Region tournament, falling to eventual state champion Covington Catholic
- Shot 35.2 percent from 3-point range and 82 percent at the free throw line
- One of three juniors to make the Louisville Courier-Journal's All-State First Team and one of two sophomores to make the first team in 2013. Made All-State First Team as a senior
- Named to the Lexington Herald-Leader's Boys All-State Basketball First Team as a senior, junior and sophomore
- Two-time Player of the Year by the Northern Kentucky Boys' Basketball Coaches Association and the Cincinnati Enquirer
- Three-time selection to the Kentucky All-State Basketball Team
- Averaged 18.5 points, 4.0 assists, 4.6 rebounds and 2.6 steals as a sophomore
- Shot 42 percent from 3-point line and 80 percent from the foul line as a sophomore
- Holmes High finished the 2012-13 season with a 32-3 record and a spot in Kentucky's Sweet 16 round
- Played for coach Mark Listerman
- Played AAU basketball for the Kentucky Travelers

							Bolden, J	lames												
			Total		3-Point	:	F-Throw	s		Rebo	unds								Scorii	ng
Season	gp-gs	min/avg	fg-fga	pct	fg-fga	pct	ft-fta	pct	off	def	tot	avg	pf	fo	ast	to	blk	stl	pts	avg
2016-17	1-0	14/14.0	2-5	.400	2-4	.500	0-0	.000	1	1	2	2.0	2	0	0	0	0	0	6	6.0
TOTAL	1-0	14/14.0	2-5	.400	2-4	.500	0-0	.000	1	1	2	2.0	2	0	0	0	0	0	6	6.0









JEVON CARTER

6-2 | 200 | G | Jr.

Proviso East HS Maywood, III.



Jevon Carter Highs

		sea:	son			La	reer
Minutes	s i	27	Mount S	t. Mary's/11-1	1	38	Baylor/2-28-15
Points		10	Mount S	t. Mary's/11-1	1	28	VMI/11-26-14
Rebour	nds	2	Mount S	t. Mary's/11-1	1	7	Oklahoma/1-13-15
Assists		2	Mount S	t. Mary's/11-1	1	8	two times
Turnov	ers	1	Mount S	t. Mary's/11-1	1	5	four times
Blocks		0				3	Stephen F. Austin/3-18-16
Steals		0				6	two times
FGM		3	Mount S	t. Mary's/11-1	1	12	VMI/11-26-14
FGA		5	Mount S	t. Mary's/11-1	1	16	Baylor/2-28-15
FG%	.600 (3-	5)	Mount S	t. Mary's/11-1	1.857 (12-14)	VMI/11-26-14
3FGM		1	Mount S	t. Mary's/11-1	1	7	Baylor/2-28-15
3FGA		5	Mount S	t. Mary's/11-1	1	13	Baylor/2-28-15
3FG%	.200 (1-	5)	Mount S	t. Mary's/11-1	11.000	(2-2)	Kansas/1-12-16
FTM		1	Mount S	t. Mary's/11-1	1	7	N. Kentucky/11-13-15
FTA		2	Mount S	t. Mary's/11-1	1	7	two times
FT%	.500 (1	2)	Mount S	t. Mary's/11-1	11.000	(7-7)	N. Kentucky/11-13-15

• Has appeared in 71 games, starting 40 contests

West Virginia (2016-17)

• Scored 10 points in the season opener against Mount St. Mary's

West Virginia (2015-16)

- Named to the All-Big 12 Defensive Team
- Named to the Academic All-Big 12 Men's Basketball First Team
- Started all 35 contests at point guard
- Averaged 9.5 points and 2.9 rebounds per game
- Led the team with 114 assists and 59 steals
- Was 11th in the Big 12 in assists per game
- Finished fourth in the Big 12 in steals per game (1.69)
- Was eighth in the Big 12 in assist-to-turnover ratio
- Led the team with a 27.7 minutes per game average
- Hit a team-high 44 3-point field goals
- \bullet Posted a season-high 26 points on 6-of-9 shooting from 3 in the Big 12 Championship win over OU
- Scored 15 points against TCU in the Big 12 Championship
- Finished with a career-high eight assists and seven points in the home win vs. Baylor
- Scored 13 points with five assists and four rebounds at TCU
- Named Most Outstanding Player of the Chesapeake Energy Capital Classic
- \bullet Scored 21 points with three assists and five steals against UL Monroe
- Named to the all-tournament team at the Las Vegas Invitational
- \bullet Scored 13 points against Richmond and 12 points vs. San Diego St. in the Las Vegas Invitational
- Started the season opener vs. N. Kentucky, finishing with 24 points, six assists and five steals

West Virginia (2014-15)

- Named to the All-Big 12 Defensive Team
- Named to the Academic All-Big 12 Rookie Team
- Appeared in all 35 games, starting four contests
- Averaged 8.1 points and 2.3 rebounds per game
- Was second on the team with 62 assists
- Led the Mountaineers in steals with 67
- Set the WVU freshman record for steals (67)
- 67 steals tied for the eighth most in a season in school history
- Averaged 23.8 minutes per game
- Led WVU with 48 3-point field goals
- 11 games in double figures
- Had six steals in the NCAA Tournament against Maryland
- Made his first career start at Baylor and finished with a game-high 25 points
- Was 7-of-13 from 3-point range at Baylor, marking the 15th time a WVU player had 7 or more 3s in a game
- Had eight points vs. TCU, including the two game winning free throws with 0.9 seconds left in OT
- Became the 11th different player in school history to have six assists and six steals in a game
 Named the Eddie Barrett Most Outstanding Player of the Chesapeake Energy Capital Classic
- Second 39 points on 12-of-14 shooting in 17 minutes against VMI
- Scored 28 points on 12-of-14 shooting in 17 minutes against VMI
- With 28 points, he was three points shy of tying the school record for points in a game by a WVU freshman

							Carter, J	CAOII												
			Total		3-Point		F-Throw	s		Rebo	unds								Scori	ng
Season	gp-gs	min/avg	fg-fga	pct	fg-fga	pct	ft-fta	pct	off	def	tot	avg	pf	fo	ast	to	blk	stl	pts	avg
2014-15	35-4	832/23.8	95-264	.360	48-153	.314	47-61	.770	39	43	82	2.3	67	0	62	41	3	67	285	8.1
2015-16	35-35	970/27.7	111-290	.383	44-144	.306	67-90	.744	25	75	100	2.9	85	0	114	58	10	59	333	9.5
2016-17	1-1	27/27.0	4-8	.500	1-5	.200	1-2	.500	0	2	2	2.0	1	0	2	1	0	0	10	10.0
TOTAL	71-40	1829/25.8	210-562	.374	93-302	.308	115-153	.752	64	120	184	2.6	153	0	178	100	13	126	628	8.8

Cartor Joyon







CHASE HARLER 6-3 | 200 | G | Fr.

Wheeling Central Catholic HS Moundsville, W.Va.



Chase Harler Highs

	250	23011
Minute	s 14	Mount St. Mary's/11-11
Points	1	Mount St. Mary's/11-11
Rebou	nds 2	Mount St. Mary's/11-11
Assists	0	
Turnov	ers 1	Mount St. Mary's/11-11
Blocks	0	
Steals	0	
FGM	0	
FGA	4	Mount St. Mary's/11-11
FG%	.000 (0-4)	Mount St. Mary's/11-11
3FGM	0	
3FGA	0	
3FG%	.000	
FTM	1	Mount St. Mary's/11-11
FTA	2	Mount St. Mary's/11-11
FT%	.500 (1-2)	Mount St. Mary's/11-11

• Has appeared in one career game

West Virginia (2016-17)

• Scored one free throw against Mount St. Mary's in his collegiate debut

High School

- Came to West Virginia from Wheeling Central HS
- Signed with the Mountaineers during the November signing period
- Two-time West Virginia Gatorade Boys Basketball Player of the Year
- Averaged 24.4 points, 6.7 rebounds, 2.4 assists and 1.4 blocks per game as a senior
- USA Today American Family Insurance All-USA West Virginia Player of the Year
- Three-time West Virginia First Team All-State selection
- Led Wheeling Central to the Class A W.Va. state championship finals
- Helped the Maroon Knights to the 2014 championship and a runner-up finish in 2015
- Appeared in the North-South Boys Basketball game
- Captain of the Class A All-State Team
- Three-time selection to the All-OVAC First Team
- Played for coach Mel Stephens
- Set the school record for career points in his junior year
- Averaged 24.5 points, 6.0 rebounds, 4.0 assists and 1.7 blocks per game as a junior
- Played AAU basketball with the West Virginia Wildcats Select
- Averaged 22 points, seven rebounds and four assists on Wheeling Central's Class A state championship winning team as a sophomore

Harler, Chase	
riarior, Oriaso	

			Total		3-Point	:	F-Throw	s		Rebo	unds								Scorii	ng
Season	gp-gs	min/avg	fg-fga	pct	fg-fga	pct	ft-fta	pct	off	def	tot	avg	pf	fo	ast	to	blk	stl	pts	avg
2016-17	1-0	14/14.0	0-4	.000	0-0	.000	1-2	.500	0	2	2	2.0	2	0	0	1	0	0	1	1.0
TOTAL	1-0	14/14.0	0-4	.000	0-0	.000	1-2	.500	0	2	2	2.0	2	0	0	1	0	0	1	1.0









SAGABA KONATE

6-8 | 250 | F | Fr.

Kennedy Catholic HS Bamako, Mali



Sagaba Konate Highs Season

	500	13011
Minute	es 12	Mount St. Mary's/11-11
Points	11	Mount St. Mary's/11-11
Rebou	nds 6	Mount St. Mary's/11-11
Assists	0	
Turnov	ers 1	Mount St. Mary's/11-11
Blocks	2	Mount St. Mary's/11-11
Steals	0	
FGM	3	Mount St. Mary's/11-11
FGA	5	Mount St. Mary's/11-11
FG%	.600 (3-5)	Mount St. Mary's/11-11
3FGM	0	
3FGA	0	
3FG%	.000	
FTM	5	Mount St. Mary's/11-11
FTA	6	Mount St. Mary's/11-11
FT%	.833 (5-6)	Mount St. Mary's/11-11

• Has appeared in one career game

West Virginia (2016-17)

• Scored 11 points and grabbed six rebounds in his first collegiate game against Mount St. Mary's

- Signed with West Virginia during the November signing period
- Came to West Virginia from Kennedy Catholic HS in Hermitage, Pennsylvania
- Led Kennedy Catholic to its first Pennsylvania state championship in 15 years in 2016
- Scored 17 points, grabbed 22 rebounds and blocked two shots in the finals against MC&S
- Averaged 15.5 points, 11.1 rebounds and 2.2 blocks per game as a senior
- Pennsylvania Class A State Player of the Year
- Scored 27 points and grabbed 27 rebounds against Lincoln Park Charter
- Had 14 points and 15 rebounds against Constitution
- Averaged 16.3 points, 10.5 rebounds and 2.9 blocks per game as a junior
- Played for coach Rick Mancino
- Helped lead Kennedy Catholic to a 24-5 record as a junior
- Came to the United States prior to his junior year
- Played AAU Basketball for the Penn Ohio Athletic Club

							Konate, S	agaba	1										
			Total		3-Point		F-Throw	s		Rebo	unds								Scoring
Season	gp-gs	min/avg	fg-fga	pct	fg-fga	pct	ft-fta	pct	off	def	tot	avg	pf	fo	ast	to	blk	stl	pts avg
2016-17	1-0	12/12.0	3-5	.600	0-0	.000	5-6	.833	2	4	6	6.0	2	0	0	1	2	0	11 11.0
TOTAL	1-0	12/12.0	3-5	.600	0-0	.000	5-6	.833	2	4	6	6.0	2	0	0	1	2	0	11 11.0











James Long Highs

	Sea	ason	Ca	reer
Minutes	3	Mount St. Mary's/11-11	5	VMI/11-26-14
Points	0		3	Virginia Tech/12-30-14
Rebounds	0		1	Coll. of Charleston/11-29-14
Assists	0		0	
Turnovers	0		0	
Blocks	0		0	
Steals	0		0	
FGM	0		1	three times
FGA	0		2	Wofford/12-22-14
FG%	.000	1.000	(1-1)	three times
3FGM	0		1	Virginia Tech/12-30-14
3FGA	0		1	three times
3FG%	.000	1.000	(1-1)	Virginia Tech/12-30-14
FTM	0		0	
FTA	0		0	
FT%	.000).	000	

• Has appeared in 11 games at WVU

West Virginia (2016-17)

• Played three minutes in the opener against Mount St. Mary's

West Virginia (2015-16)

• Did not see game action

West Virginia (2014-15)

- Saw action in 10 games
- Scored three points on 1-of-1 from 3-point range against Virginia Tech
- Saw three minutes of action against Wofford
- Played one minute at Northern Kentucky
- Had two points with a rebound against College of Charleston
- Scored two points against VMI in five minutes of action
- Played two minutes vs. George Mason
- Played two minutes against Lafayette

West Virginia (2013-14)

• Sat out due to NCAA transfer rules

Wofford

- Played in seven games at Wofford during the 2012-13 season
- Went 1-of-2 from the free throw line against Elon

High Schoo


- Played three seasons at Woodberry Forest School in Virginia
- Scored 1,300 points in his career
- Named All-Conference as a senior, averaging 18.0 points and four assists per game
- Averaged 16.0 points per game as a junior, earning All-Conference honors
- As a sophomore, averaged 15.0 points per game and was named All-Conference
- Also ran cross country during his sophomore year as his team captured the state championship
- Spent freshman year at Hargrave Military Academy, where he played football and basketball

							Long, Ja	ames												
			Total		3-Point		F-Throw	rs		Rebo	unds	- 1							Scorin	ng
Season	gp-gs	min/avg	fg-fga	pct	fg-fga	pct	ft-fta	pct	off	def	tot	avg	pf	fo	ast	to	blk	stl	pts	avg
2014-15	10-0	21/2.1	3-6	.500	1-3	.333	0-0	.000	1	1	2	0.2	2	0	0	0	0	0	7	0.7
2016-17	1-0	3/3.0	0-0	.000	0-0	.000	0-0	.000	0	0	0	0.0	1	0	0	0	0	0	0	0.0
TOTAL	11-0	24/2.2	3-6	.500	1-3	.333	0-0	.000	1	1	2	0.2	3	0	0	0	0	0	7	0.6









Elijah Macon Highs

	2	ea	son	cai	reer
Minute	S	17	Mount St. Mary's/11-11	24	two times
Points		5	Mount St. Mary's/11-11	18	Stetson/11-20-15
Rebour	nds	3	Mount St. Mary's/11-11	10	Bethune-Cookman/11-23-15
Assists		1	Mount St. Mary's/11-11	3	Baylor/2-28-15
Turnov	ers	1	Mount St. Mary's/11-11	4	Virginia/12-8-15
Blocks		3	Mount St. Mary's/11-11	3	three times
Steals		1	Mount St. Mary's/11-11	2	three times
FGM		2	Mount St. Mary's/11-11	8	Stetson/11-20-15
FGA		3	Mount St. Mary's/11-11	8	five times
FG%	.667 (2-	3)	Mount St. Mary's/11-111.	.000 (8-8)	Stetson/11-20-15
3FGM		0		0	
3FGA		0		0	
3FG%	.00	0		.000	
FTM		1	Mount St. Mary's/11-11	5	Wofford/12-22-14
FTA		4	Mount St. Mary's/11-11	8	Baylor/2-7-15
FT%	.250 (1-	4)	Mount St. Mary's/11-111.	000 (5-5)	Wofford/12-22-14

• Has played in 69 games at WVU, starting three contests

West Virginia (2016-17)

• Started and scored five points in the opener against Mount St. Mary's

West Virginia (2015-16)

- Played in all 35 games, starting one contest
- Averaged 4.5 points and 3.0 rebounds per game
- Shot 52.6 percent from the field
- Had 16 blocks and 12 steals
- Averaged 13.2 minutes per contest
- Scored six points against Kansas in the Big 12 Championship
- Made his first start of the season against Texas Tech and finished with eight points
- Scored four points at Kansas
- Grabbed seven rebounds against Kansas State
- · Scored eight points against Texas
- Had nine points and grabbed four rebounds at Oklahoma
- \bullet Scored nine points with five rebounds in the win at Kansas State
- Scored nine points at Virginia Tech
- Scored 12 points against Marshall
- Had eight points and five rebounds against UL Monroe
- Scored five points with two blocks against Richmond
- \bullet First career double-double with 13 points and 10 rebounds against Bethune-Cookman
- \bullet Scored a career-high 18 points (8-of-8 from the field) with seven rebounds against Stetson

West Virginia (2014-15)

- Named to the Academic All-Big 12 Men's Basketball Second Team
- Played in 34 games, starting one contest
- Averaged 4.3 points and 2.7 rebounds per game
- Averaged 13.1 minutes per contest
- Shot 45.8 percent from the field
- Had 25 assists, 16 blocks and 10 steals
- Team wore RMP patch on their uniforms in memory of his mother, Renai Payne, who passed away on Nov. 16 after a courageous battle with cancer
- \bullet Had four points and five rebounds against Baylor in the Big 12 Championship
- \bullet Scored eight points with four rebounds against Oklahoma State
- Scored nine points and had five rebounds at Baylor
- · Scored seven points with two assists and two steals against Baylor
- Made his first career start at Oklahoma, finished with eight points
- Scored nine points in nine minutes against Oklahoma
- First game in double figures (11 points) against Wofford
- Had six points with seven rebounds and two blocks against UConn in Puerto Rico Tip-Off Champ.
- Scored nine points against George Mason
- Scored five points against Monmouth in his first game as a Mountaineer

West Virginia (2013-14)

Sat out from competition

							Macon, I	Liijah												
			Total		3-Point		F-Throw	s		Rebo	unds								Scori	ng
Season	gp-gs	min/avg	fg-fga	pct	fg-fga	pct	ft-fta	pct	off	def	tot	avg	pf	fo	ast	to	blk	stl	pts	avg
2014-15	33-1	433/13.1	55-120	.458	0-0	.000	31-60	.517	42	46	88	2.7	63	1	25	41	16	10	141	4.3
2015-16	35-1	462/13.2	60-114	.526	0-0	.000	37-80	.463	43	62	105	3.0	68	3	18	33	16	12	157	4.5
2016-17	1-1	17/17.0	2-3	.667	0-0	.000	1-4	.250	1	2	3	3.0	1	0	1	1	3	1	5	5.0
TOTAL	69-3	912/13.2	117-237	.494	0-0	.000	69-144	.479	86	110	196	2.8	132	4	44	75	35	23	303	4.4







DAXTER MILES JR.

6-3 | 200 | G | Jr.Notre Dame Prep

Dunbar HS Baltimore, Md.



Daxter Miles Jr. HighsSeason Career

Points 23 Kansas/3-3-15 Rehounds 6 two times 5 Baylor/2-28-15 ∆ssists Turnovers 4 Kansas/3-3-15 Blocks 1 four times Steals 6 San Diego St./11-27-15 FGM 8 two times FGΔ 15 Kansas/3-3-15 FG% 1.000 (2-2) Oklahoma State/2-21-15 3FGM two times 3FGA 10 Texas Tech/3-2-16 1.000 (2-2) Oklahoma State/2-21-15 FTM two times 8 two times 1.000 (3-3) two times FT%

• Has played in 67 games, starting 65 of those contests

West Virginia (2015-16)

- Named to the Academic All-Big 12 Men's Basketball First Team
- Averaged 9.4 points and 2.1 rebounds per game
- Averaged 24.9 minutes per contest
- Shot 42.7 percent from the field
- Made 40 3-point field goals
- Had 43 assists and 46 steals
- Ranked 11th in the Big 12 in steals per game (1.44)
- Had 10 points at Baylor
- Scored 15 points on 5-of-10 shooting from 3-point range against Texas Tech
- Missed the Texas and Oklahoma games with a strained right hamstring
- Had a season-high 20 points, including 4-of-5 from 3-point range, in the home win vs. Baylor
- Scored 11 points at Texas Tech and at Iowa State
- Missed the first game of his career against Oklahoma State with a sore ankle
- Scored 14 points, including 3-of-5 from 3-point range, at TCU
- Finished with 10 points at Kansas State
- Scored 12 points against Eastern Kentucky
- Had 14 points and five steals against Marshall
- Scored 18 points on 4-of-7 shooting from 3 against UL Monroe
- Scored 18 points with four steals against Kennesaw State
- Named to the all-tournament team at the Las Vegas Invitational
- Scored 14 points and had six steals in the win over San Diego State
- Had 14 points against Bethune Cookman
- Scored 13 points against Stetson
- \bullet Had 11 points and five rebounds against James Madison in Charleston
- Scored 19 points with three assists and four steals in the opener against Northern Kentucky

West Virginia (2014-15)

- Started all 35 games as a true freshman
- Named to the Academic All-Big 12 Rookie Team
- Averaged 7.3 points and 2.3 rebounds per game
- Averaged 20.5 minutes per contest
- Hit 41 3-point field goals
- Had 34 assists and 38 steals
- Recorded double figures in 15 games
- Scored 12 points against Maryland in the NCAA Tournament
- \bullet Had 10 points against Buffalo in the NCAA Tournament
- Had 11 points against Baylor in the Big 12 Championship
- Scored 15 points against Oklahoma State
- Had a career-high 23 points at Kansas
- Scored 11 points and had five assists at Baylor
- Had 12 points to go with five steals and three assists in the win over Texas
- Scored 12 points with three steals against Texas Tech
- \bullet Scored 10 points, including the game-tying basket at the end of regulation against TCU
- Finished with 12 points at Texas Tech
- Scored 13 points against LSU
- \bullet Scored 10 points in the win over UConn in the Puerto Rico Tip-Off championship
- Started his first collegiate game vs. Monmouth, finished with three points

					IVIIICS JT., Dakter															
			Total		3-Point		F-Throw	s		Rebo	unds	1							Scori	ng
Season	gp-gs	min/avg	fg-fga	pct	fg-fga	pct	ft-fta	pct	off	def	tot	avg	pf	fo	ast	to	blk	stl	pts	avg
2014-15	35-35	718/20.5	93-228	.408	41-115	.357	28-53	.528	40	40	80	2.3	89	1	34	25	2	38	255	7.3
2015-16	32-30	797/24.9	106-248	.427	40-132	.303	50-83	.602	24	44	68	2.1	85	1	43	43	2	46	302	9.4
TOTAL	67-65	1515/22.6	199-476	.418	81-247	.328	78-136	.574	64	84	148	2.2	174	2	77	68	4	84	557	8.3

Miles Ir Dayter










TEYVON MYERS

6-2 | 185 | G | Sr.

Williston State College Grover Cleveland HS Brooklyn, N.Y.



Teyvon Myers Highs

	S	ea	son		Care	er
Minutes	5 2	0	Mount St.	Mary's/11-11	20	Mount St. Mary's/11-11-16
Points		8	Mount St.	Mary's/11-11	10	Bethune-Cookman/11-23-15
Rebour	nds	1	Mount St.	Mary's/11-11	3	Kansas State/1-26-16
Assists		1	Mount St.	Mary's/11-11	3	Texas Tech/1-23-16
Turnove	ers	0			2	three times
Blocks		0			0	
Steals		1	Mount St.	Mary's/11-11	2	UL Monroe/12-13-15
FGM		3	Mount St.	Mary's/11-11	3	Mount St. Mary's/11-11-16
FGA				Mary's/11-11		Mount St. Mary's/11-11-16
FG%	.429 (3-	7)	Mount St.	Mary's/11-111.000) (2-2)	two times
3FGM		0			2	Bethune-Cookman/11-23-15
3FGA		1			5	Bethune-Cookman/11-23-15
3FG%	.000 (0	-1)	Mount St.	Mary's/11-111.000) (1-1)	two times
FTM		2	Mount St.	Mary's/11-11	4	two times
FTA		3	Mount St.	Mary's/11-11	4	two times
FT%	.667 (2-	3)	Mount St.	Mary's/11-111.000	0 (4-4)	two times

• Has played in 30 games at WVU, starting four contests

West Virginia (2016-17)

• Scored eight points in the season opener against Mount St. Mary's

West Virginia (2015-16)

- Averaged 2.4 points and 0.8 rebounds per game
- Averaged 8.6 minutes per game
- Had 15 assists and seven steals
- Hit nine 3-point field goals
- Finished with seven points in the win at Oklahoma State
- Started and finished with two points against lowa State
- Started and scored two points against Oklahoma
- Made his first collegiate start at Texas and finished with six points
- Scored two points at Kansas and against TCU
- Was 2-of-2 from the field for five points in the win at lowa State
- Scored seven points with three rebounds in eight minutes against Kansas State
- Finished with three assists in five minutes at Texas Tech
- Had four points playing a season-high 18 minutes against Oklahoma State
- Scored four points at Kansas State
- Had five points against Eastern Kentucky
- Scored five points against UL Monroe
- Had 10 points against Bethune-Cookman
- Scored three points against Stetson

Prior to West Virginia

- \bullet Previously attended Williston State College in Williston, North Dakota
- Leading scorer in junior college at 25.0 points per game on 45.4 percent shooting in 2014-15
- Shot 36.7 percent (77-of-210) from 3-point range and 85.2 percent (195-of-229) from the free throw line
- Averaged 4.0 rebounds and 3.4 assists per game, and recorded 46 steals in 30 games
- Reached double figures in every game and had a season-high 55 points against North Dakota State College of Science
- Had 22 games of 20 points or more and seven games with 30 or more points
- Played for coach Cory Fehringer at Williston
- Started 28 of 38 contests and led Williston to a school-record 25 regular season wins and a national ranking of No. 14
- Region 13 Division I NJCAA All-Region Team
- Honorable Mention All-American by NJCAA
- Previously attended Allan Hancock College in Santa Maria, California
- Averaged 26.5 points per game
- Shot 44.1 percent from the field, 37.0 percent from 3-point range and 84.0 percent from the free throw line
- Attended Grover Cleveland High in Reseda, California and Boys & Girls High School in New York City
- Shot 87.5 percent from the field
- Averaged 2.6 points and 1.7 rebounds per game
- Had season-ending right knee surgery on Jan. 12 to heal a ruptured prepatellar bursa

							Myers, To	eyvon												
			Total	- 1	3-Point	:	F-Throw	s		Rebo	unds								Scorin	ng
Season	gp-gs	min/avg	fg-fga	pct	fg-fga	pct	ft-fta	pct	off	def	tot	avg	pf	fo	ast	to	blk	stl	pts	avg
2015-16	29-4	249/8.6	21-59	.356	9-29	.310	18-23	.783	4	18	22	0.8	23	0	15	16	0	7	69	2.4
2016-17	1-0	20/20.0	3-7	.429	0-1	.000	2-3	.667	0	1	1	1.0	1	0	1	0	0	1	8	8.0
TOTAL	30-4	269/9.0	24-66	.364	9-30	.300	20-26	.769	4	19	23	0.8	24	0	16	16	0	8	77	2.6











Tarik Phillip Highs

		Sea	son			Cai	reer
Minute	es es	15	Mount St	. Mary's/11-1	1 :	34	Oklahoma/2-20-16
Points		9	Mount St	. Mary's/11-1	1 .	22	Iowa State/2-22-16
Rebou	nds	3	Mount St	. Mary's/11-1	1	5	four times
Assists		2	Mount St	. Mary's/11-1	1	10	Stetson/11-20-15
Turnov	ers/	3	Mount St	. Mary's/11-1	1	6	Stephen F. Austin/3-18-1
Blocks		0				3	TCU/3-10-16
Steals		1	Mount St	. Mary's/11-1	1	5	Kansas State/2-11-15
FGM		3	Mount St	. Mary's/11-1	1	6	three times
FGA		5	Mount St	. Mary's/11-1	1	11	Texas/2-16-16
FG%	.600 (3	-5)	Mount St	. Mary's/11-1	11.000 (2-2)	four times
3FGM		1	Mount St	. Mary's/11-1	1	6	Iowa State/2-22-16
3FGA		2	Mount St	. Mary's/11-1	1	8	Iowa State/2-22-16
3FG%	.500 (1	-2)	Mount St	. Mary's/11-1	11.000 (2-2)	Marshall/12-17-15
FTM		2	Mount St	. Mary's/11-1	1	8	two times
FTA		2	Mount St	. Mary's/11-1	1	9	three times
FT%	1.000 (2	-2)	Mount St	. Mary's/11-1	11.000 ((8-8	LSU/12-4-14

• Has appeared in 70 games at WVU, making one career start

West Virginia (2016-17)

• Made first career start against Mount St. Mary's and finished with nine points

West Virginia (2015-16)

- Appeared in all 35 contests
- Averaged 9.3 points and 2.5 rebounds per game
- Shot 41.7 percent from the field and 40.9 percent from 3-point range
- Shot 70.5 percent from the free throw line with a team-leading 103 made free throws
- Had 98 assists and 53 steals
- Averaged 22.3 minutes per game off the bench
- Was eighth in the Big 12 in steals per game (1.51)
- Finished 14th in the Big 12 in free throw percentage
- Finished with 13 points and three blocks against TCU in the Big 12 Championship
- Scored 11 points at Baylor
- Had 13 points against Texas Tech
- Scored a career-high 22 points, including 6-of-8 from 3-point range, against lowa State
- Posted a team-high 17 points against Oklahoma
- Had 19 points and four assists at Texas
- Scored 11 points at Kansas
- Had nine points and seven assists in the win at lowa State
- Had 15 points at Florida, including three 3-point field goals
- \bullet Scored 20 points, including eight points in the final 58 seconds, in the win at Texas Tech
- \bullet Had seven points, five rebounds, two assists, one block and three steals at Oklahoma
- Scored a career-high 18 points with three assists in the win at TCU
- \bullet Posted 14 points, including the go-ahead basket, in the double-overtime win at Kansas State
- Scored 12 points at Virginia Tech
- Had nine points and five assists against Eastern Kentucky
- Scored 11 points with four assists against Marshall
- Had 10 points and four assists against UL Monroe
- Scored five points in games against Richmond and San Diego State in Las Vegas
- Registered a career-high 10 assists against Stetson

West Virginia (2014-15)

- Appeared in 34 games as a sophomore
- Averaged 4.1 points per contest
- Shot 46.9 percent from the field
- Averaged 12.9 minutes per game
- Had 28 assists and 38 steals
- Had six points and four rebounds against Maryland in the NCAA Tournament
- Scored nine points against Buffalo in the NCAA Tournament, including a late 3 to help seal the win
- Had eight points with three assists against Oklahoma State
- Scored a season-high 13 points at Kansas

							Phillip,	Tarik												
		1	Total		3-Point		F-Throw	ıs		Rebo	unds								Scorir	ng
Season	gp-gs	min/avg	fg-fga	pct	fg-fga	pct	ft-fta	pct	off	def	tot	avg	pf	fo	ast	to	blk	stl	pts	avg
2014-15	34-0	439/12.9	45-96	.469	6-28	.214	42-61	.689	21	30	51	1.5	49	0	28	33	2	38	138	4.1
2015-16	35-0	782/22.3	93-223	.417	36-88	.409	103-146	.705	24	63	87	2.5	87	3	98	71	9	53	325	9.3
2016-17	1-1	15/15.0	3-5	.600	1-2	.500	2-2	1.000	0	3	3	3.0	2	0	2	3	0	1	9	9.0
TOTAL	70-1	1236/17.7	141-324	.435	43-118	.364	147-209	.703	45	96	141	2.0	138	3	128	107	11	92	472	6.7









Logan Routt HighsSeason

Points Rebounds Assists Turnovers Blocks Steals FGM

FG% 3FGM 3FGA

3FG% FTM

West Virginia (2015-16)

• Sat out his freshman season from competition

- Tallied 1,089 career points at Cameron High
- Scored 493 points as a senior
- Averaged 20 points, four assists, 14 rebounds and six blocks per game
- Set school records for blocks in a season (146) and career (325)
- Shot 66 percent from the field
- Had 22 double-doubles and three triple-doubles
- Mason-Dixon Co-Player of the Year
- Named an OVAC All-Star and North-South All-Star
- All-State Class A First Team
- All-USA Today Team Second Team selection
- Played for coach Chad Clutter
- Played AAU basketball for the West Virginia Reign
- Was a three-year starter at quarterback
- Captain who was named honorable mention all-state
- Recorded 13 wins as a starter
- Played baseball for three years in high school
- Earned OVAC First-Team honors
- Was OVAC Player of the Year Runner-Up
- Had eight career home runs and hit .380 as a junior
- Earned third team all-state honors









Brandon Watkins Highs

	2	ea	son		Care	er
Minute:	s 12	2	Mount St.	Mary's/11-11	25	Marshall/12-14-13
Points	ç	9	Mount St.	Mary's/11-11	14	Kansas State/2-11-15
Rebour	nds 8	3	Mount St.	Mary's/11-11	11	Marshall/12-14-13
Assists		1	Mount St.	Mary's/11-11	2	two times
Turnov	ers	1	Mount St.	Mary's/11-11	4	Marshall/12-14-14
Blocks	()			5	Texas/1-13-14
Steals		1	Mount St.	Mary's/11-11	2	three times
FGM	4	4	Mount St.	Mary's/11-11	6	two times
FGA		5	Mount St.	Mary's/11-11	11	Texas/3-13-14
FG%	.800 (4-5	j)	Mount St.	Mary's/11-111.	000 (3-3)	Kansas/2-8-14
3FGM	()			0	
3FGA	()			0	
3FG%	.000)			.000	
FTM		1	Mount St.	Mary's/11-11	2	five times
FTA		5	Mount St.	Mary's/11-11	5	Mount St. Mary's/11-11-16
FT%	.200 (1-5	j)	Mount St.	Mary's/11-112	-2 (1.000)	three times

• Has played in 79 career games, making one start

West Virginia (2016-17)

• Scored nine points and grabbed eight rebounds in 12 minutes against Mount St. Mary's

West Virginia (2015-16)

- Played in 23 contests
- Scored 14 points and grabbed 24 rebounds
- Blocked six shots
- \bullet Missed the first six games recovering from off-season knee surgery
- Scored two points at Florida
- Had two points and two rebounds against Oklahoma State
- Grabbed five rebounds and had two blocks in the win at TCU
- · Scored six points with six rebounds in his first game back against Kennesaw State

West Virginia (2014-15)

- Named to the Academic All-Big 12 Men's Basketball Second Team
- Played in 23 games before a knee injury sidelined him for the remainder of the season
- Averaged 1.9 points and 1.4 rebounds per game
- Blocked 14 shots
- Finished with a career-high 14 points and nine rebounds in 17 minutes in the win over Kansas State
- Had two blocks at Oklahoma
- Scored two points against Texas Tech
- Had four points and four rebounds at Texas Tech
- Finished with six points and eight rebounds in seven minutes at TCU
- Had five points against Marshall
- Scored two points at Northern Kentucky
- Missed the first seven games due to illness
- Returned for the LSU game and finished with two points and two blocks

West Virginia (2013-14)

- Played in 32 games, making one start
- Averaged 11.3 minutes per game
- Averaged 2.7 points and 2.8 rebounds per contest
- Shot 45.2 percent from the field
- Led West Virginia in blocks with 24
- Team-highs of 10 points and seven rebounds against Texas in Big 12 Championship
- Scored four points against TCU
- Grabbed five rebounds against lowa State
- Had six rebounds, five blocks and four points against Texas
- Finished with five points and eight rebounds at Texas Tech
- \bullet Made his first career start vs. William & Mary, finished with two points and four rebounds
- \bullet Had eight rebounds, three blocks and two steals in 16 minutes against Purdue
- Named Most Outstanding Player of the Chesapeake Energy Capital Classic
- First career double double with 12 points and 11 rebounds against Marshall

							Watkins, B	rando	n											
			Total		3-Point		F-Throw	s		Rebo	unds								Scorii	ng
Season	gp-gs	min/avg	fg-fga	pct	fg-fga	pct	ft-fta	pct	off	def	tot	avg	pf	fo	ast	to	blk	stl	pts	avg
2013-14	32-1	361/11.3	38-84	.452	0-0	.000	9-25	.360	38	51	89	2.8	78	3	10	10	24	11	85	2.7
2014-15	23-0	154/6.7	19-41	.463	0-0	.000	6-14	.429	21	12	33	1.4	27	0	4	15	14	5	44	1.9
2015-16	23-0	125/5.4	6-18	.333	0-0	.000	2-6	.333	10	14	24	1.0	30	0	4	10	6	1	14	0.6
2016-17	1-0	12/12.0	4-5	.800	0-0	.000	1-5	.200	4	4	8	8.0	1	0	1	1	0	1	9	9.0
TOTAL	79-1	652/8.3	67-148	.453	0-0	.000	18-50	.360	73	81	154	1.9	136	3	19	36	44	18	152	1.9











Lamont West Highs

 Steals
 1
 Mount St. Marys/il-11

 FGM
 3
 Mount St. Marys/il-11

 FG%
 8
 Mount St. Marys/il-11

 FG%
 .375 (3-8)
 Mount St. Marys/il-11

 3FGM
 1
 Mount St. Marys/il-11

 3FGA
 3
 Mount St. Marys/il-11

 3FG%
 .333 (1-3)
 Mount St. Marys/il-11

FTM 0 FTA 0 FT% .000

• Has played in one career game

West Virginia (2016-17)

• Scored seven points and grabbed eight rebounds vs. Mount St. Mary's in his first collegiate game

West Virginia (2015-16)

• Sat out his first season from competition

In High School

- Averaged 17.8 points, 7.7 rebounds, 1.4 assists and 2.6 blocks per game at Miller Grove High in Lithonia, Georgia
- Shot 59 percent from the field and 73 percent from the free throw line
- Led Miller Grove to a 27-4 record and a 14-0 mark in Region 6-AAAAA, falling shy of the Class AAAAA state championship
- Had double-doubles with 11 points and 12 rebounds against Druid Hills and 14 points and 10 rebounds against Southwest DeKalb
- \bullet Played for coach Sharman White
- Earned a spot on the 2015 DeKalb County Boys' All-Star team
- Earned Class AAAAA Georgia All-State Honorable Mention honors
- Previously attended Withrow High in Cincinnati, the same school as current Mountaineer Devin Williams

							West, La	mont												
			Total		3-Point		F-Throw	s		Rebo	unds								Scori	ng
Season	gp-gs	min/avg	fg-fga	pct	fg-fga	pct	ft-fta	pct	off	def	tot	avg	pf	fo	ast	to	blk	stl	pts	avg
2016-17	1-0	14/14.0	3-8	.375	1-3	.333	0-0	.000	5	3	8	8.0	4	0	0	1	1	1	7	7.0
TOTAL	1-0	14/14.0	3-8	.375	1-3	.333	0-0	.000	5	3	8	8.0	4	0	0	1	1	1	7	7.0









Game #1

No. 20/18 West Virginia 87, Mount St. Mary's 59 Nov. 11, 2016 • WVU Coliseum

Moraantown. W.Va.

Mount St. Mary's 59 • 0-1

			Total	3-Ptr	Ptr Rebounds										
22	Player		FG-FGA	FG-FGA	FT-FTA	Off	Def	Tot	PF	TP	Α	TO	Blk	Stl	Min
05	Wray, Chris	f	2-3	0-0	1-2	2	- 1	3	3	5	- 1	3	0	1	19
01	Sallah, Mawdo	c	0-2	0-0	1-2	- 1	- 1	2	4	- 1	0	0	0	0	14
00	Robinson, Junior	9	1-10	1-6	2-2	- 1	2	3	2	5	3	- 1	- 1	2	32
23	Alexander, Greg	9	5-11	4-9	1-2	0	- 1	- 1	0	15	0	0	2	2	30
55	Long, Elijah	g	5-10	0-2	4-4	0	5	5	3	14	4	8	0	0	28
04	Nwandu, Khalid		0-2	0-0	3-6	0	2	2	3	3	0	3	- 1	0	14
10	Wilson, Miles		4-8	1-2	2-2	2	2	4	4	11	0	3	- 1	0	21
11	Miller, Will		1-4	1-4	0-0	0	- 1	- 1	- 1	3	- 1	2	0	1	18
12	Glover, Charles		0-1	0-1	0-0	0	0	0	0	0	- 1	- 1	0	0	7
20	Gurdon, Sean		0-0	0-0	0-0	0	- 1	- 1	0	0	0	0	0	0	2
25	Thurston, Bryce		1-1	0-0	0-0	0	- 1	- 1	0	2	0	0	0	0	4
54	Gomes, Ryan		0-2	0-0	0-0	- 1	3	- 4	5	0	0	0	0	0	11
	Team					4	- 1	5							
	Totals		19-54	7-24	14-20	11	21	32	25	59	10	21	5	6	200
	FG % 1st Half: 7-28 FG % 1st Half: 4-15 FT % 1st Half: 6-8	26.7% 2r	nd half: 3	1-26 46. 1-9 33. -12 66.	3% Ga	me:	19-54 7-24 14-20	2	5.2% 9.2% 0.0%						Deadball debounds 3

West Virginia 87 • 1-0

| Total | 3-Pt | Rebounds | February | Febru

Officials: Ray Natili, Gerry Pollard, Tommy Short Technical fouls: Mount St. Mary's-None. West Virginia-None. Attendance: 10510 Gomes (MSM) fouled out with 2:24 remaining in the game.

Score by periods	1st	2nd	Total
Mount St. Mary's	24	35	59
West Virginia	43	44	87

asst FG - MOUNT 2nd-04:10, WVU 2nd-01:30. argest lead - MOUNT None, WVU by 30 2nd-00:33.

Score tied - 0 times.

Recap

West Virginia forced 21 turnovers that turned into 26 points and that powered the 20th-ranked Mountaineers to a season-opening 87-59 victory over Mount St. Mary's at the WVU Coliseum.

A curious crowd of 10,510 got their first look at the newly renovated concourse area to the 46-year-old arena, and then watched the same old Bob Huggins' Mountaineers run away with another non-conference home victory.

"Generally when you miss free throws the way we missed free throws, and you are as careless with the ball the way we were today, you're not really ready to play," said Huggins. "We just weren't very good."

Nathan Adrian led a balanced stat sheet with 13 points on fourof-six shooting, freshman Sagaba Knonate came off the bench to contribute 11 points and six rebounds and Jevon Carter added 10.

"I was really encouraged with Sags. I thought Sags played really well; protects the basket, he rebounds the ball, he catches the ball so I was happy with him," said Huggins.

Eleven different players had double-digit minutes, no starter played more than Carter's 27 and eight different guys scored seven points or

West Virginia (I-O) shot 47.8 percent from the floor, hit 17 of 29 from the free throw line, made six of 18 from 3 and never trailed in the game, leading by 19 at halftime and reaching its biggest margin of 29 at the end of the game.

The Mountaineers grabbed 19 offensive rebounds, blocked seven shots - three coming from junior forward Elijah Macon - and made six steals.

Mount St. Mary's (0-1) got 15 points from Greg Alexander, 14 from Elijah Long and 11 from Miles Wilson.

West Virginia had a 45-32 edge on the glass in a game that featured a foul a minute - a combined 46 in 40 minutes of action.

"I was extremely disappointed in the second half with the pressure when they just kept driving down and shooting layups," said Huggins. "That hasn't happened in two years and now all of a sudden with this group it's happening."

Notebook

- The Mountaineers now own a 93·15 all-time record in season openers, including a 99·9 record in home openers.
- The crowd of 10,510 was the fifth time in Coliseum history that WVU had a crowd of 10,000 or more in the month of November.
- Tarik Phillip made his first career start as a Mountaineer.











2015-16 Mountaineer Basketball West Virginia Combined Team Statistics (as of Nov 11, 2016) All games



RECORD:	OVERALL	HOME	AWAY	NEUTRAL
ALL GAMES	1-0	1-0	0-0	0-0
CONFERENCE	0-0	0-0	0-0	0-0
NON-CONFERENCE	1-0	1-0	0-0	0-0

					Total		3-Poi	nt	F-Thro	WC	ı	Rebou	nds									
##	Player	gp-gs	min	avg	fg-fga	fg%	3fg-fga	3fg%	ft-fta	ft%	off	def	tot	avg	pf	dq	a	to	blk	stl	pts	avg
11	Adrian, Nathan	1-1	22	22.0	4-6	.667	1-2	.500	4-5	.800	1	2	3	3.0	3	0	3	2	0	0	13	13.0
50	Konate, Sagaba	1-0	12	12.0	3-5	.600	0-0	.000	5-6	.833	2	4	6	6.0	2	0	0	1	2	0	11	11.0
02	Carter, Jevon	1-1	27	27.0	4-8	.500	1-5	.200	1-2	.500	0	2	2	2.0	1	0	2	1	0	0	10	10.0
12	Phillip, Tarik	1-1	15	15.0	3-5	.600	1-2	.500	2-2	1.000	0	3	3	3.0	2	0	2	3	0	1	9	9.0
20	Watkins, Brandon	1-0	12	12.0	4-5	.800	0-0	.000	1-5	.200	4	4	8	8.0	1	0	1	1	0	1	9	9.0
23	Ahmad, Esa	1-1	21	21.0	4-10	.400	0-0	.000	0-0	.000	1	2	3	3.0	1	0	2	1	0	0	8	8.0
00	Myers, Teyvon	1-0	20	20.0	3-7	.429	0-1	.000	2-3	.667	0	1	1	1.0	1	0	1	0	0	1	8	8.0
15	West, Lamont	1-0	14	14.0	3-8	.375	1-3	.333	0-0	.000	5	3	8	8.0	4	0	0	1	1	1	7	7.0
03	Bolden, James	1-0	14	14.0	2-5	.400	2-4	.500	0-0	.000	1	1	2	2.0	2	0	0	0	0	0	6	6.0
45	Macon, Elijah	1-1	17	17.0	2-3	.667	0-0	.000	1-4	.250	1	2	3	3.0	1	0	1	1	3	1	5	5.0
14	Harler, Chase	1-0	14	14.0	0-4	.000	0-0	.000	1-2	.500	0	2	2	2.0	2	0	0	1	0	0	1	1.0
13	Long, James	1-0	3	3.0	0-0	.000	0-0	.000	0-0	.000	0	0	0	0.0	1	0	0	0	0	0	0	0.0
25	Bender, Maciej	1-0	9	9.0	0-1	.000	0-1	.000	0-0	.000	1	0	1	1.0	0	0	0	1	1	1	0	0.0
	Team										3	0	3									
	Total	1	200		32-67	.478	6-18	.333	17-29	.586	19	26	45	45.0	21	0	12	13	7	6	87	87.0
	Opponents	1	200		19-54	.352	7-24	.292	14-20	.700	11	21	32	32.0	25	1	10	21	5	6	59	59.0

TEAM STATISTICS	WVU	OPP
SCORING	87	59
Points per game	87.0	59.0
Scoring margin	+28.0	-
FIELD ĞOALŠ-ATT	32-67	19-54
Field goal pct	.478	.352
3 POINT FĠ-ATT	6-18	7-24
3-point FG pct	.333	.292
3-pt FG made per game	6.0	7.0
FREE THROWS-ATT	17-29	14-20
Free throw pct	.586	.700
F-Throws made per game	17.0	14.0
REBOUNDS	45	32
Rebounds per game	45.0	32.0
Rebounding margin	+13.0	-
ASSISTS	12	10
Assists per game	12.0	10.0
TURNOVERS	13	21
Turnovers per game	13.0	21.0
Turnover margin	+8.0	-
Assist/turnover ratio	0.9	0.5
STEALS	6	6
Steals per game	6.0	6.0
BLOCKS	7	5
Blocks per game	7.0	5.0
ATTENDANCE	10510	0
Home games-Avg/Game	1-10510	0-0
Neutral site-Avg/Game	-	0-0

Score by Periods	1st	2nd	Totals
West Virginia	43	44	87
Opponents	24	35	59

Date	Opponent		Score	Att.
11/11/16	MOUNT ST. MARY'S	W	87-59	10510

^{* -} Conference game