

BASKETBALL

WVU ATHLETIC COMMUNICATIONS PO Box 877 | Morgantown, WV 26507-0877 304.293.2821

THE MOUN

Mount St. Marv's

Mountaineers (0-0)

VVVVUS. S.T.S.com

2016-17 Schedule/Results

Date	Opponent	Television	Time/Results
NII	Mount St. Mary's	ROOT SPORTS	7:00 p.m.
N14	Mississippi Valley State	ROOT SPORTS	7:00 p.m.
N20	New Hampshire &	ROOT SPORTS	1:00 p.m.
N24	vs. Illinois ^	ESPN2 or ESPNU	2:30 p.m.
N25	vs. Florida St. or Temple ^	ESPN2 or ESPNU	12:30/3:00 p.m.
N28	Manhattan &	ROOT SPORTS	7:00 p.m.
D3	at Virginia	ESPNU	2:00 p.m.
D7	vs. Western Carolina #	ROOT SPORTS	7:00 p.m.
D10	VMI	ROOT SPORTS	2:00 p.m.
D17	UMKC	ROOT SPORTS	2:00 p.m.
D20	Radford	Nextar	7:00 p.m.
D23	Northern Kentucky	ROOT SPORTS	4:00 p.m.
D30	at Oklahoma State *	ESPN2	4:00 p.m.
J3	at Texas Tech *	ESPNEWS	9:15 p.m.
J7	TCU *	ESPNU	1:00 p.m.
J10	Baylor *	ESPN2	7:00 p.m.
J14	at Texas *	ESPN or ESPN2	4:00 p.m.
J18	Oklahoma *	ESPN2	7:00 p.m.
J21	at Kansas State *	ESPN2	6:00 p.m.
J24	Kansas *	ESPN2	7:00 p.m.
J28	Texas A&M \$	ESPN	Noon
J31	at Iowa State *	ESPN2	9:00 p.m.
F4	Oklahoma State *	ESPNU	5:00 p.m.
F8	at Oklahoma *	ESPN2	9:00 p.m.
FII	Kansas State *	ESPN or ESPN2	Noon
F13	at Kansas *	ESPN	9:00 p.m.
F18	Texas Tech *	ESPN or ESPN2	2:00 p.m.
F20	Texas *	ESPN	9:00 p.m.
F25	at TCU *	ESPN or ESPN2	Noon/2:00 p.m.
F27	at Baylor *	ESPNU	7:00 p.m.
M3	lowa State *	ESPN2	7:00 p.m.
M8-11	Phillips 66 Big 12 Champ.	ESPN/ESPN2/ESPN	IU TBA

- & NIT Season Tip-Off, Morgantown, W.Va.
- NIT Season Tip-Off, Bardays Center, Brooklyn, N.Y.
- # Charleston W.Va.
- s SEC/Big Challenge
- All Times Fastern

WVU Athletic Communications

Asst. Athletic Director/Com	municationsBryan Messerly
Email	bryan.messerly@mail.wvu.edu
Phone	304-293-2821
Twitter	@wvusidmess/@wvuhoops
Web	WVUsports.com

Follow the Mountaineers on ... W<mark>VVVUSPORTS</mark>









@WVUHoops



Game 1 - Mount St. Mary's

DATE: Friday, November 11, 2016

LOCATION: WVU Coliseum (14,000) in Morgantown, W.Va.

TIPOFF: 7:00 p.m. ET SERIES: West Virginia leads 4-0

TV: ROOT SPORTS (Rob King, Warren Baker & Robby Incmikoski) RADIO: Mountaineer Sports Network from IMG (Tony Caridi and Jay Jacobs)

OFFICIALS: Announced on game day



No. 20/18 West Virginia Mountaineers (0-0)

Bob Huggins Begins 35th Season as a Head Coach in 2016-17

- West Virginia returns four starters and eight letterwinners from last year's 26-win team.
- WVU's returning players who started games in 2015-16: Jevon Carter (35 starts), Esa Ahmad (34 starts), Daxter Miles Jr. (30 starts), Nathan Adrian (16 starts), Teyvon Myers (four starts) and Elijah Macon (one start).
- Freshmen Maciej Bender, Chase Harler and Sagaba Konate join the Mountaineers in 2016-17. James "Beetle" Bolden, Logan Routt and Lamont West will join the lineup after redshirting last season as freshmen.
- The Mountaineers own a 92-15 all-time record in season openers, including a 98-9 record in home openers.
- West Virginia made its 27th appearance in the NCAA Championship last season, dating back to 1955.
- WVU finished in second place in the Big 12 Conference regular season and postseason tournament.
- Last season, WVU made its seventh NCAA apperance in the last nine years and ninth appearance in the last 12 seasons.
- WVU has made 11 NCAA postseason appearances in the last 12 years, including the NCAA Final Four in 2010.
- WVU's 26 wins tied for the fifth-most victories in a single season.
- Bob Huggins is in ninth place all-time on the NCAA Division I winningest coaches list. His record now stands at 791-321 entering his 35th season as a head coach. Huggins needs 15 wins to tie Eddie Sutton for eighth place all-time.
- Huggins is the third-winningest active Division I coach behind Mike Krzyzewski and Jim Boeheim.
- Bob Huggins has 27 20-win seasons and 16 25-win seasons in 34 seasons as a head coach.
- Bob Huggins has wins over 34 ranked teams at WVU, including 12 wins over Top 10 teams.
- West Virginia is 103-30 in the WVU Coliseum under Bob Huggins, including a 55-26 mark in league games.
- WVU is 512-150 (.775) all-time at the WVU Coliseum and 144-36 at the WVU Coliseum in the last 12 seasons.
- WVU's average margin of victory at home last year was +22.4. WVU averaged 83.3 points per game at home last year.
- Under Bob Huggins in the WVU Coliseum, WVU is averaging 77.9 ppg while holding its opponents to 62.4 ppg. West Virginia is 90-25 in non-conference regular season games under Bob Huggins, including a 48-4 mark at home.
- West Virginia is 82-6 at home against non-conference teams in the last 13 years, including 63 of its last 67.
- West Virginia is 121-31 against non-conference teams in regular season games in the last 12 seasons.
- WVU has won 106 of its last 134 non-conference games and 111 of its last 140 non-league contests (includes postseason).
- West Virginia has won 136 of its last 167 games against unranked teams, including 69 of its last 78 at the Coliseum.
- WVU led the country last year with its bench averaging 33.3 ppg. WVU's bench has scored 30 or more in 21 of the last 27
- WVU shot 40 percent or better in 25 games last season, including eight games of 50 percent or higher.
- WVU forced 30 or more turnovers in three games last season. WVU had at least seven steals in all but six games and forced 14 or more turnovers in all but five games.
- The Mountaineers have been ranked 61 weeks in the AP poll under Bob Huggins, including 25 weeks in the AP Top 10. Huggins has had WVU ranked more weeks than any other coach in school history. Fred Schaus (1954-60) had WVU ranked for 60 weeks during his career.
- Dating back to last year, WVU has been ranked for 17 consecutive weeks in the AP poll and 34 of the last 37 weeks in the AP rankings.
- West Virginia has been ranked 81 weeks since Jan. 3, 2005 in the AP poll, and 194 weeks total in school history.
- The Mountaineers have won 41 of their last 42 games when holding opponents to 69 points or less.
- WVU outrebounded its opponents on the offensive glass 575 to 312 in 2014-15 and 558 to 306 last season.
- West Virginia has made at least one 3-point field goal in 558 consecutive games.
- West Virginia has allowed its opponent to shoot 50 percent or better only 54 times under Bob Huggins (311 games).
- WVU is 162-30 under Huggins when holding opponents to 69 points or less. WVU has won 51 of its last 53 and 107 of its last 118 games when holding opponents under 69 points.
- West Virginia is 55-3 under Bob Huggins when shooting 50 percent or better from the field.
- West Virginia is 155-27 under Bob Huggins when leading at halftime.
- West Virginia is 163-16 under Bob Huggins when leading by 10 or more points in a game.
- West Virginia is 137-10 under Bob Huggins when posting a higher shooting percentage than its opponent.
- The Mountaineers are 146-26 under Bob Huggins when scoring 70 or more points in a game.
- West Virginia is 150-35 under Bob Huggins when outrebounding its opponent.
- WVU is 1-0 all-time on Nov. 11 and 96-26 all-time in the month of November.

Bob Huggins

- Huggins is WVU's 21st head basketball coach.
- Huggins is a Morgantown native and a 1977 graduate of West Virginia University.
- Huggins has won 791 games in 34 seasons as a head coach.
- Huggins ranks third in total victories among active Division I head coaches.
- Huggins ranks ninth among the NCAA's all-time winningest coaches.
- Huggins' teams have participated in postseason play in 30 of 34 seasons, including 22 NCAA Tournaments.
- His squads have won 20 or more games in all but seven of his 34 campaigns, including 30 or more twice.
- Huggins averages 23.3 victories a season.
- Huggins has made two NCAA Final Fours and four NCAA Elite Eight appearances.
- Huggins has been named national coach of the year six
- Huggins' teams have finished in the Top 10 final rankings nine times.
- Huggins has coached 12 All-Americans and 64 allconference selections.
- Huggins has coached 18 NBA draft picks, including six first round selections and four lottery picks.
- Huggins has won 13 conference regular season titles.
- Huggins has won 10 conference tournament titles.

Year

1977-78

1978-79

1979-80

1980-81

1981-82

1982-83

1983-84

1984-85

1985-86

1986-87

1987-88

1988-89

1989-90

1990-91

1991-92

1992-93

1993-94

1994-95

1995-96

1996-97

1997-98

1998-99

1999-00

2000-01

2001-02

2002-03

2003-04

2004-05

2006-07

2007-08

2008-09

2009-10

2010-11

2011-12

2012-13

2013-14

2014-15

2015-16

2016-17

Overall

School

UCF

West Virginia

Ohio State (NIT)

Walsh College

Akron (NCAA)

Akron (NIT)

Akron (NIT)

Cincinnati (NIT)

Cincinnati (NIT)

Cincinnati (NCAA)

Kansas State (NIT)

West Virginia (NCAA)

West Virginia (NIT)

West Virginia (NCAA)

West Virginia (NCAA)

West Virginia

West Virginia

35th Season

Akron

Ohio State (NCAA)

Walsh College (NAIA)

Walsh College (NAIA)

Huggins has led West Virginia to seven NCAA Tournament

Year-Bv-Year

Position

Grad. Assistant

Assistant Coach

Assistant Coach

Head Coach

Assistant Coach

Record

12-16

19-12

21-8

14-16

23-9

34-1

15-13

12-14

22-8

21-9

21-7

21-8

20-14

18-12

29-5

27-5

22-10

23-11

28-5

26-8

27-6

27-6

29-4

25-10

31-4

17-12

25-7

25-8

23-12

26-11

23-12

31-7

21-12

19-14

13-19

17-16

25-10

26-9

0-0

791-321

By The Numbers

- 2 Appearances in the NCAA Final Four (1992, 2010)
- 3 Times earning the Ray Meyer Award as the Conference USA Coach of the Year (1997-98, 1998-99, 1999-00); also named the Conference USA Coach of the Decade
- 4 Appearances in the NCAA Elite Eight (1992, 1993, 1996, 2010)
- **5** Conference Players of the Year (Danny Fortson 1996 and 1997; Kenyon Martin 2000; Steve Logan 2001 and 2002)
- **6** Times named National Coach of the Year (1991-92 Hoop Scoop, 1992-93 Playboy, 1997-98 Basketball Times, 1999-2000 The Sporting News, 2001-02 ESPN.com, 2014-15 Jim Phelan Award)
- **7** Number of NCAA appearances at West Virginia (2008, 2009, 2010, 2011, 2012, 2015, 2016)
- 9 Top-10 final poll rankings
- 10 Conference tournament titles
- 12 Number of All-Americans in coaching tenure (Bobby Brannan 1998, Da'Sean Butler 2010, Danny Fortson 1995-1997, DerMarr Johnson 2000, Kevin Jones 2012, Steve Logan 2001-2002, Kenyon Martin 1999-2000, Pete Mickeal 2010, Ruben Patterson 1998, Juwan Staten 2015, Nick Van Exel 1993, Dontonio Wingfield - 1994)
- 13 Conference regular season titles
- 14 Consecutive NCAA Tournament appearances at Cincinnati (1992-2005
- 18 NBA Draft picks, including six first round selections and four lottery picks (Marcel Boyce 1987; Corie Blount and Nick Van Exel 1993; Dontonio Wingfield 1994; Danny Fortson 1997; Ruben Patterson 1998; Melvin Levett 1999; Kenyon Martin, Dermarr Johnson and Pete Mickeal 2000; Kenny Satterfield 2001; Steve Logan 2002; Jason Maxiell 2005; James White 2006; Joe Alexander 2008; Bill Walker 2008; Da Sean Butler and Devin Ebanks 2010)
- 22 NCAA Tournament appearances
- 27 Number of 20-win seasons in his 34 years as a head coach, including 16 seasons of 25 wins or more
- 30 Postseason appearances; 22 NCAA appearances, six NIT appearances (two at Akron; two at Cincinnati; one at Kansas State; one at West Virginia) and two NAIA
- 64 All-Conference selections in Division I (43 at Cincinnati; three at Akron; two at Kansas State; 16 at West Virginia)

WINNINGEST ALL-TIME DIVISION I MEN'S BASKETBALL COACHES

	SILLI DALL COACHES	
	Coach	Wins
1.	Mike Krzyzewski	1,043
2.	Bob Knight	902
3.	Jim Boeheim	888
4.	Dean Smith	879
5.	Adolph Rupp	876
6.	Jim Calhoun	873
7.	Jim Phelan	830
8.	Eddie Sutton	806
9.	Bob Huggins	791
10.	Lefty Driesell	786
11.	Roy Williams	783
12.	Lute Olson	780
13.	Lou Henson	779
14.	Rollie Massimino	763
15.	Ed Diddle	759
16.	Henry Iba	755
17.	Bo Ryan	747
18.	Phog Allen	746
19.	Rick Pitino	745
20.	John Chaney	741

Milestone Wins

1 - at Oberlin (11/22/80)	91-59
50 - vs. Mercyhurst (1/6/83)	65-56
100 - vs. Tennessee Tech (2/10/86)	79-69
150 - vs. Stephen F. Austin (12/3/88)	102-77
200 - vs. Xavier (1/30/91)	69-56
250 - vs. DePaul (1/30/93)	80-54
300 - at Dayton (Ì/26/95)	81-60
350 - vs. DePaul (2/1/97)	90-53
400 - vs. UNC Wilmington (12/30/98)	81-52
450 - vs. Youngstown State (12/20/00)	74-65
500 - vs. Boston University (3/15/02)	90-52
550 - vs. Jackson State (12/20/04)	95-43
600 - at Canisius (12/22/07)	77-54
650 - vs. Marquette (12/29/09)	63-62
700 - vs. Missouri State (12/22/11)	70-68
750 - vs. NC State (12/20/14)	83-69

Bv School School Tenure Lost Pct. 71 .732 3 years 26 5 years 97 46 678 Cincinnati 16 years 399 127 .759 Kansas State 1 year 23 12 .657

201

110

.646

Coaching Honors

10 years

2014-15 Season

Big 12 Coach of the Year

West Virginia

Walsh

Akron

National Coach of the Year (Jim Phelan Award) West Virginia State Sportswriters Coach of the Year NABC District 8 Coach of the Year

2009-10 Season

West Virginia State Sportswriters Coach of the Year Big East Tournament Champions

2008-09 Season

West Virginia State Sportswriters Coach of the Year 2007-08 Season

West Virginia State Sportswriters Coach of the Year **2006-07 Season**

USBWA District VI Coach of the Year

Big 12 Coach of the Year by the Kansas City Star

2004-05 Season

Conference USA Coach of the Decade

2003-04 Season

Conference USA Regular Season Champions Conference USA Tournament Champions

2001-02 Season

Conference USA Regular Season Champions Conference USA Tournament Champions National Coach of the Year (ESPN.com)

2000-01 Season Conference USA Regular Season Champions

1999-00 Season

Conference USA Regular Season Champions Conference USA Coach of the Year

Ohio College Coach of the Year National Coach of the Year (The Sporting News)

1998-99 Season Conference USA Regular Season Champions

Conference USA Coach of the Year

1997-98 Season

Conference USA Regular Season Champions Conference USA Tournament Champions Conference USA Coach of the Year

National Coach of the Year (Basketball Times) 1996-97 Season

Conference USA Regular Season Champions

1995-96 Season

Conference USA Regular Season Champions Conference USA Tournament Champions Mideast Coach of the Year (Basketball Times) Ohio College Coach of the Year

1994-95 Season

Great Midwest Tournament Champions

1993-94 Season

Great Midwest Tournament Champions

1992-93 Season

Great Midwest Conference Season Champions **Great Midwest Tournament Champions** Great Midwest Conference Coach of the Year National Coach of the Year (Playboy)

1991-92 Season

Great Midwest Conference Season Champions Great Midwest Tournament Champions Great Midwest Conference Coach of the Year District 4 Coach of the Year (USBWA)

Ohio College Coach of the Year Midwest Coach of the Year (Basketball Times) National Co-Coach of the Year (Hoop Scoop)

1989-90 Season Metro Conference Coach of the Year

1985-86 Season

Ohio Valley Conference Champions

Ohio Valley Coach of the Year

1984-85 Śeason

Ohio Valley Coach of the Year 1982-83 Season

Mid-Ohio Conference Champions NAIA District Champions

Mid-Ohio Conference Coach of the Year NAIA District 22, NAIA Area 6 Coach of the Year

1981-82 Season

Mid-Ohio Conference Champions Mid-Ohio Conference Coach of the Year NAIA District 22 Coach of the Year









Probable Mountaineer Starters

No.	Name	Pos.	Ht.	Wt.	CI.	2015-16 Stats	Notes
11	Nathan Adrian	F	6-9	235	Sr.	4.5 ppg, 3.1 rpg	Led WVU with 26 points in exhibition win
23	Esa Ahmad	F	6-8	225	So.	4.9 ppg, 2.7 rpg	Started all 34 games he played in as a freshman
45	Elijah Macon	F	6-9	240	Jr.	4.5 ppg, 3.0 rpg	Shot 52.6 percent from the field last season
2	Jevon Carter	G	6-2	200	Jr.	9.5 ppg, 2.9 rpg	Preseason All-Big 12 Honorable Mention
4	Daxter Miles Jr.	G	6-3	200	Jr.	9.4 ppg, 2.1 rpg	Preseason All-Big 12 Honorable Mention

Mountaineers Off The Bench

No.	Name	Pos.	Ht.	Wt.	CI.	2015-16 Stats	Notes
0	Teyvon Myers	G	6-2	185	Sr.	2.4 ppg, 0.8 rpg	Started four games last season
3	James Bolden	G	6-0	160	r-Fr.	0.0 ppg, 0.0 rpg	Returning from ACL injury
12	Tarik Phillip	G	6-3	195	Sr.	9.3 ppg, 2.5 rpg	Had 98 assists and 53 steals off bench last year
13	James Long	G	5-11	180	Sr.	0.0 ppg, 0.0 rpg	Walk-on from West Virginia
14	Chase Harler	G	6-3	200	Fr.	First Year	Two-time W.Va. State Player of the Year
15	Lamont West	F	6-8	215	r-Fr.	0.0 ppg, 0.0 rpg	Redshirted last season
20	Brandon Watkins	F	6-9	225	Sr.	0.6 ppg, 1.0 rpg	Has played in 78 career games
21	Logan Routt	F	6-11	250	r-Fr.	0.0 ppg, 0.0 rpg	Redshirted last season
25	Maciej Bender	F	6-10	240	Fr.	First Year	Played for Poland in U20 European Champ.
50	Sagaba Konate	F	6-8	250	Fr.	First Year	Pennsylvania Class A State Player of the Year

Probable Mount St. Mary's Starters

No.	Name	Pos.	Ht.	Wt.	CI.	2015-16 Statistics
1	Mawdo Sallah	F	6-9	235	So.	First Year
5	Chris Wray	F	6-8	200	Jr.	7.1 ppg, 5.0 rpg
0	Junior Robinson	G	5-5	165	Jr.	14.6 ppg, 1.8 rpg
23	Greg Alexander	G	6-4	215	Jr.	First Year
55	Elijah Long	G	6-0	180	So.	7.4 ppg, 2.9 rpg

Scouting Mount St. Mary's

- Mount St. Mary's was 14-19 overall and 10-8 in the Northeast Conference in 2015-16.
- The Mountaineers reached the NEC Tournament semifinals where they lost to Fairleigh Dickinson, 80-75.
- Mount St. Mary's defeated Hood College, 89-65, in exhibition action earlier this month. Senior Will Miller came off the bench to hit seven 3-pointers to lead the Mountaineers.
- Jamion Christian (Mount St. Mary's, 2004) in his in fifth season as head coach at MSM. He is 63-65 overall and 0-1 against West Virginia.

Series Record Against Mount St. Mary's

- This will be the fifth meeting between WVU and Mount St. Mary's with WVU holding a 4-0 series record.
- All four games have been in Morgantown and since 1988. The two teams last met in the season opener of the 2013-14 season on Nov. 8, 2013. Nathan Adrian had 11 points and Brandon Watkins had 10 points to lead WVU to a 77-62 win.
- Bob Huggins is 1-0 against Mount St. Mary's.
- WVU is 34-5 all-time against current members of the Northeast Conference: Fairleigh Dickinson (I-O), LIU Brooklyn (4-I), Mount St. Mary's (4-O), Robert Morris (19-2), St. Francis N.Y. (3-O) and St. Francis Pa. (3-2).

WVU Basketball Tradition

- This is the 108th season and 114th year overall for West Virginia basketball, which began in 1903.
- The Mountaineers own a 1,702-1,059 all-time record in intercollegiate basketball competition, ranking the Mountaineers 23rd in wins among all Division I schools.
- WVU has earned 27 NCAA berths and 16 NIT trips since 1941, and has finished in the Top 25 19 times, including an
 amazing nine straight years from 1955-63.
- In the past 12 years, WVU has reached the NCAA Sweet 16 in 2015, NIT First Round in 2014, NCAA Second Round in 2012, NCAA Third Round in 2011, the NCAA Final Four in 2010, made the NCAA Tournament in 2009, reached the NCAA Sweet 16 in 2008, won the NIT in 2007, reached the NCAA Sweet 16 in 2006 and made it to the NCAA Elite Eight in 2005.
- In 1958, the Mountaineers finished the regular season ranked No. 1 in both polls and in 1959, West Virginia, led by All-America guard Jerry West, lost in the NCAA finals to California.
- West Virginia has had II first team All-Americans, headlined by West, who went on to become one of basketball's all-time greats with the NBA's Los Angeles Lakers.
- Most recently, Juwan Staten was named to the Lute Olson All-America team in 2015, Da'Sean Butler earned All-America
 first team honors in 2010 by John Wooden and Basketball Times and Kevin Jones earned All-America first team honors in
 2012 by John Wooden.
- Besides West, some of basketball's biggest names have been affiliated with the Old Gold & Blue, including former
 Lakers coach and general manager Fred Schaus, former NBA President of Basketball Operations Rod Thorn and former
 Utah Jazz broadcaster and NBA Hall of Famer "Hot Rod" Hundley.
- West Virginia has played in four different home venues: the ROTC Armory (1903-15), The Ark (1916-27), Stansbury Hall (1928-69) and the WVU Coliseum (1970-present). When the WVU Coliseum was dosed due to asbestos removal during the 1999-2000 season, WVU played home games in Charleston, Wheeling and Fairmont.

When West Virginia ...

Plays a home game: 0·0 Plays a road game: 0·0 Plays a game at a neutral site: 0·0 Plays a Big 12 game: 0·0 Plays a non-conference game: 0·0

Plays on Sunday: 0-0 Plays on Monday: 0-0 Plays on Tuesday: 0-0 Plays on Wednesday: 0-0 Plays on Thursday: 0-0 Plays on Saturday: 0-0 Plays on Saturday: 0-0

Wears white uniforms: 0-0 Wears blue uniforms: 0-0 Wears gold uniforms: 0-0 Wears black uniforms: 0-0

Wins the tipoff: 0-0
Is ahead at halftime: 0-0
Is behind at halftime: 0-0
Is tied at halftime: 0-0
Plays an overtime game: 0-0
Leads by 10 or more points: 0-0
Trails by 10 or more points: 0-0
Leads entering the final minute: 0-0
Is behind entering the final minute: 0-0
Is tied entering the final minute: 0-0

Shoots 50% or better from the field: 0·0 Shoots less than 50% from the field: 0·0 Allows the opponent to shoot 50% or better: 0·0 Holds the opponent to less than 50%: 0·0 Outshoots the opponent: 0·0

Outrebounds the opponent: 0-0 Is outrebounded by the opponent: 0-0 Has the same number of rebounds as the opponent: 0-0 Outscores the opponent in bench scoring: 0-0 Is outscored by the opponent's bench: 0-0 Scores the same as the opponent's bench: 0-0

Shoots more free throws than the opponent: 0-0
Shoots fewer free throws than the opponent: 0-0
Shoots the same number of free throws as the opponent: 0-0
Commits more fouls than the opponent: 0-0
Commits fewer fouls than the opponent: 0-0
Commits the same number of fouls as the opponent: 0-0
Has more turnovers than the opponent: 0-0
Has fewer turnovers than the opponent: 0-0
Has the same number of turnovers as the opponent: 0-0

Scores less than 60 points: 0·0
Scores 60·69 points: 0·0
Scores 70·79 points: 0·0
Scores 80 or more points: 0·0
Allows the opponent less than 60 points: 0·0
Allows the opponent 60·69 points: 0·0
Allows the opponent 70·79 points: 0·0
Allows the opponent more than 80 points: 0·0

West Virginia In Its 0 Wins/0 Losses

WVU's field goal percentage:
WVU's 3-point field goal percentage:
WVU's 3-point field goal percentage:
WVU's free throw attempts/game:
WVU's rehounds/game:
WVU's rebound margin/game:
WVU's rebound margin/game:
WVU's sunovers/game:
WVU's points/game:
Opponent's field goal percentage:
Opponent's points/game:
Opponent's turnovers/game:

Opponent's free throw attempts/game:
Wins are first, followed by losses









Double-Figure Scoring Games/2016-17 Career Double-Figure Scoring Games Daxter Miles Jr Jevon Carter Nathan Adriar Brandon Watkins Flijah Macon Teyvon Myers. 20-Point Games/2016-17 **Career 20-Point Games** Jevon Carter Daxter Miles In Tarik Phillip. **Double-Figure Rebounding Games/2016-17** Career Double-Figure Rebounding Games **Brandon Watkins** Elijah Macon... Double-Doubles/2016-17 Career Double-Doubles Brandon Watkins. Eliiah Macon

Record Book					
Career WVU Wins Player Gale Catlett Bob Huggins Francis Stadsvold Fred Schaus John Beilein George King Lee Patton Red Brown Bucky Waters	Years 1979-2002 2008- 1920-33 1955-60 2003-07 1961-65 1946-50 1951-54 1966-69	Wins 439 201 149 146 104 102 91 72 69			

Pronunciation Guide

FIRST Names	
Elijah	uh-LIE-juh
Esa	
Jevon	Je-vohn
Lamont	Iuh-MAANT
Maciej	MAH-chai
Sagaba	SAG-uh-buh
Tarik	TUH-reek
Last Names	

ad	AAh-muhd
nte	Kuh-NUH-teh
t	Route

For Openers

- WVU owns a 92-15 all-time record in season openers, including a 98-9 record in home openers.
- The last time WVU dropped a season-opening home game was against Robert Morris to start the 1989-90 season.

Winning Non-Conference Mark

- West Virginia has posted a winning non-conference mark for 24 consecutive seasons.
- West Virginia is 121-31 against non-conference teams in regular season games in the last 12 seasons.
- The last time WVU did not post a winning non-league record was 1990-91, when WVU went 4-4 outside of
- WVU is 90-25 in non-conference games under Bob Huggins.
- WVU has finished with one loss during non-conference play in seven different seasons. They were: 1981-82 when West Virginia went 11-1 out of the Atlantic 10, 1957-58 when WVU lost only to Duke in going 11-1, 1996-97 when the Mountaineers were 7-1, losing the season opener at Minnesota, 2004-05 when WVU went 10-1 outside the Big East, 2006-07 when the Mountaineers went 12-1 with their only loss to Arkansas, 2009-10 when WVU was 11-1 with its only loss at Purdue and 2014-15 when the Mountaineers had a one point home loss to LSU, finishing 12-1.
- WVU has had one perfect non-conference regular season, 10-0, in 1997-98.

Non-Conference Records Since 1990 (Regular season games only)				
Year	Conference	Record		
1990-91	Atlantic 10	4-4		
1991-92	Atlantic 10	7-4		
	Atlantic 10			
1993-94	Atlantic 10	8-2		
1995-96	Big East	5-3		
1996-97	Big East	7-1		
1997-98	Big East	10-0		
	Big East			
1999-00	Big East	8-3		
2000-01	Big East	9-2		
2001-02	Big East	7-5		
2002-03	Big East	9-3		
2003-04	Big East	8-3		
2004-05	Big East	10-1		
2005-06	Big East	9-4		
2006-07	Big East	12-1		
2007-08	Big East	11-2		
2008-09	Big East	11-2		
2009-10	Big East	11-1		
2010-11	Big East	9-3		
2011-12	Big East	10-3		
2012-13	Big 12	7-6		
2013-14	Big 12	8-5		
	Big 12			
	Big 12			
	Big 12			

In The Rankings

- West Virginia is ranked No. 20 in the Associated Press poll and No. 18 in the latest USA Today Coaches poll.
- The Mountaineers were ranked as high as No. 6 in the AP poll and No. 7 in the USA Today poll on Jan. 18 last season and finished No. 8 in the Associated Press poll.
- The Mountaineers have been ranked 61 weeks in the AP poll under Bob Huggins, including 25 weeks in the AP Top 10.
- West Virginia has been ranked 81 weeks since Jan. 3, 2005 in the AP poll, and 194 weeks total in school history.
- WVU was ranked in every USA Today poll last season and cracked the AP rankings on Nov. 30 at No. 20. WVU has been ranked in 38 consecutive USA Today polls and 17 straight weeks in the AP poll.
- WVU was No. 6 in the final AP poll in 2010, its highest final ranking since a No. 5 ranking in 1959-60, and finished No.
- In 2010, WVU was ranked in the Top 10 for nine straight weeks the most consecutive weeks in the Top 10 since 1960.

Against Ranked Teams

- The Kansas game marked the 291st time in school history WVU played a team ranked in the AP Top 25.
- Bob Huggins has 34 wins over ranked teams at WVU: No. 1 Kansas, No. 6 Oklahoma, No. 13 Iowa State, No. 15 Baylor, No. 17 Iowa State and No. 19 Baylor (2015-16), No. 8 Kansas, No. 12 Maryland, No. 17 UConn, No. 18 Oklahoma and No. 22 Oklahoma State (2014-15), No. 8 Kansas, No. 21 Oklahoma and No. 11 Iowa State (2013-14), No. 9 Georgetown (2011-12), No. 8 Notre Dame, No. 8 Purdue, No. 11 Louisville, No. 13 Georgetown and No. 16 UConn (2010-11), No. 2 Kentucky, No. 9 Villanova, No. 15 Ole Miss, No. 19 Georgetown, No. 21 Ohio St., No. 22 Georgetown and No. 22 Pitt (2009-10), No. 2 Pitt, No. 12 Georgetown, No. 13 Villanova and No. 15 Ohio St. (2008-09) and No. 9 Duke, No. 10 Marquette and No. 15 UConn (2007-
- WVU owns 90 wins over AP-ranked teams.
- Since 1995, the Mountaineers have played 178 nationally ranked teams. The school has played 291 total games against nationally-ranked competition. That means more than 60 percent of the games against the best teams in the country have come during the last 22 seasons.
- WVU has played 129 ranked teams since the start of the 2004-05 season, winning 48 of those games.
- Bob Huggins has faced 82 ranked teams during the regular season in nine years, the most in school history. Gale Catlett faced 66 ranked teams during the regular season in 24 years, while John Beilein faced 34 ranked teams during regular season play in five years.



Ahma

Kona

Routt









Preseason Bits

- West Virginia was predicted to finish second in the Big 12 Conference preseason coaches' poll.
- Last year, the Mountaineers were predicted to finish sixth and finished second in the Big 12 regular season and conference tournament.
- In 11 of the last 14 seasons, the Mountaineers have finished higher than or equal to their preseason prediction.
- Junior guards Daxter Miles Jr. and Jevon Carter were named to the Preseason All-Big 12 Honorable Mention Team.

Academic Success

- Thirty-four of the last 35 seniors on the WVU men's basketball team have graduated on time or early since 2004.
- This year, Jevon Carter is a nominee for the Allstate NABC Good Works Team.
- In 2016, Jevon Carter and Daxter Miles Jr. were named to the Academic All-Big 12 Men's Basketball First Team. Nathan
 Adrian was named to the second team. Adrian earned first-team honors in 2015. Elijah Macon and Brandon Watkins were
 second-team honorees in 2015.
- Three members of the 2010·11 team earned their bachelor's and master's degrees while playing at WVU under Huggins:
 Joe Mazzulla, Cam Thoroughman and Jonnie West.
- Nathan Adrian and James Long are currently pursuing master's degrees at WVU.
- Last year, WVU had 13 players on the Garrett Ford Academic Honor Roll with a 3.0 GPA or better.
- In 2010, 2011 and 2016, WVU men's basketball was also recognized nationally for ranking in the top 10 percent nationally among men's basketball programs for the Academic Progress Rate (APR).
- In May 2016, WVU was recognized by the NCAA for a perfect four-year APR score of 1,000.

More Team Assists

- Bob Huggins has posted 38 conference road victories in nine seasons at WVU, including six Big 12 road wins last season and four Big 12 road wins two years ago.
- West Virginia is 93-69 under Bob Huggins in conference regular season games.
- Bob Huggins is 48-39 in Big 12 Conference games. He is 38-33 at WVU, and was 10-6 at Kansas State in 2006-07.
- Bob Huggins has made 22 Division I NCAA Tournament appearances.
- West Virginia made its 27th appearance in the NCAA Championship in 2015-16.
- WVU has reached the Sweet 16 in six of its last 11 NCAA appearances: (2015, 2010, 2008, 2006, 2005 and 1998).
- West Virginia's basketball staff has 65 years of Division I head coaching experience.

Player Assists

- Nathan Adrian: Has appeared in 103 career games with 38 starts ... had 39 3-point field goals in 2013-14, tied for the
 sixth most by a WVU freshman in school history ... shooting 16-for-31 from 3 in the last 16 games of 2015-16 ... season-high
 13 points against Texas Tech last season ... pursuing a master's degree in sport management.
- Esa Ahmad: Has started every game he has played in (34 starts) ... named Player of the Year for the Northeast Lakes
 District and by the Associated Press for Division I in Ohio for two consecutive years ... season-high 14 points against TCU.
- Maciej Bender: Signed with WVU during the November 2015 signing period ... Pplayed for Poland at the U20 European
 Championships in 2016 .. was invited to the Poland Senior National Team training camp and was the youngest player
 invited to the camp.
- James Bolden: Three-time selection to the Kentucky All-State Basketball Team ... suffered a torn ACL in September 2015 and missed entire freshman season.
- Jevon Carter: Big 12 All-Defensive Team (15 & '16) ... 2016 Preseason All-Big 12 Honorable Mention ... Academic All-Big 12 Men's Basketball First Team ... started all 35 games at point guard as a sophomore ... led the team with 114 assists and 59 steals ... finished four in the Big 12 in steals per game.
- Chase Harler: Signed with West Virginia during the 2015 November signing period ... Two-time West Virginia Gatorade
 Boys Basketball Player of the Year ... Three-time West Virginia First Team All-State selection.
- Sagaba Konate: Signed with West Virginia during the 2015 November signing period ... Pennsylvania Class A State Player of the Year ... came to the United States prior to his junior year of high school.
- James Long: Transfer from Wofford ... West Virginia native ... season-high three points vs. Virginia Tech in 2014-15.
- Elijah Macon: Career-high 18 points against Stetson ... first career double-double with 13 points and 10 rebounds against Bethune-Cookman ... shot 52.6 percent from the field last year ... has made two career starts.
- Daxter Miles Jr.: 31 games in double figures, including a career-high 23 points at Kansas as a freshman ... has started 65 of 67 games ... 2016 Preseason All-Big 12 Honorable Mention ... Academic All-Big 12 Men's Basketball First Team ... ranked 11th in the Big 12 in steals per game.
- **Teyvon Myers:** Leading scorer in junior college at 25.0 points per game on 45.4 percent shooting in 2014-15 ... started four games last season
- Tarik Phillip: Had a career-high 10 assists against Stetson last year ... has 98 assists and 53 steals off the bench ... had
 20 points at Texas Tech, including scoring eight points in the final 58 seconds ... career-high 22 points vs. lowa State (6of-8 from 3) ... eighth in the Big 12 in steals per game and 14th in the league in free throw percentage.
- Logan Routt: Tallied 1,089 career points at Cameron High ... All-State Class A First Team ... was a three-year starter at QB
 ... redshirted last season.
- Brandon Watkins: Has appeared in 78 career games, making one start ... has battled injuries during his WVU career ...
 career-high 14 points vs. K-State (2015) ... missed first six games last season recovering from ACL surgery.
- Lamont West: Averaged 17.8 pts and 7.7 rbs as a HS senior ... Class AAAAA Georgia All-State Honorable Mention honors ...
 redshirted last season.

WVU's 1,000 Point Scorers

Player	Years	Points
Jerry West	1958-60	2,309
Rod Hundley	1955-57	2,180
Da'Sean Butler	2007-10	2,095
Wil Robinson	1970-72	1,850
Kevin Jones	2009-12	1,822
Greg Jones	1980-83	1,797
Rod Thorn	1961-63	1,785
Kevin Pittsnogle	2003-06	1,708
Lowes Moore	1976-80	1,696
Ron Williams	1966-68	1,687
Chris Brooks	1988-91	1,661
Pervires Greene	1991-94	1,655
Damian Owens	1995-98	1,616
Darryl Bryant	2009-12	1,590
Warren Baker	1973-76	1,556
Mark Workman	1950-52	1,553
Lester Rowe	1982-85	1,524
Dale Blaney	1982-86	1,520
Darryl Prue	1986-89	1,426
Alex Ruoff	2006-09	1,420
Ricky Robinson	1991-94	1,373
Russel Todd	1980-83	1,350
Tracy Shelton	1989-93	1,316
Maurice Robinson	1975-78	1,307
Steve Berger	1987-90	1,262
Juwan Staten	2013-15	1,260
Chris Leonard	1989-92	1,235
Marcus Goree	1997-00	1,183
Marsalis Basey	1991-94	1,168
Seldon Jefferson	1995-97	1,168
Chris Moss	1999-02	1,167
Jim McCormick	1961-63	1,156
Mike Boyd	1991-94	1,136
Devin Williams	2014-16	1,134
Eddie Becker	1952-54	1,127
Bob Smith	1957-59	1,127
Bob Hummell	1968-70	1,117
Herbie Brooks	1986-89	1,105
Tom Lowry	1962-64	1,104
Lloyd Sharrar	1956-58	1,101
Tyrone Sally	2002-05	1,092
Lionel Armstead	1999-02	1,083
Dave Reaser	1966-68	1,071
Johannes Herber	2003-06	1,069
Drew Schifino	2002-04	1,048
Lee Patrone	1959-61	1,028
Tony Robertson	1976-77	1,026
Fred Schaus	1947-49	1,009
Patrick Beilein	2003-06	1,001
Leland Byrd	1944-48	1,000

Latest NCAA Statistics

Scoring Offense Scoring Defense Assists

Field Goal Percentage
Field Goal Percentage Defense

3-Point Field Goals Per Game 3-Point Field Goal Percentage

3-Point Field Goal Percentage Defense Blocked Shots

Steals Turnovers Per Game

Turnover Margin Assist Turnover Ratio Free Throw Attempts

Free Thows Made
Free Throw Percentage

Total Steals
Offensive Rebounds
Turnovers Forced

Steals

Rebounds Per Game

Offensive Rebounds Per Game

Free Throws Made









Associated Press Poll

Rank	Team	Points	Previous
1	Duke	1,612	19
2	Kentucky	1,479	10
3	Kansas	1,476	1
4	Villanova	1,465	6
5	Oregon	1,343	5
6	North Carolina	1,314	3
7	Xavier	1,167	9
8	Virginia	1,149	4
9	Wisconsin	1,135	NR
10	Arizona	1,004	17
11	Indiana	917	14
12	Michigan State	903	2
13	Louisville	755	16
14	Gonzaga	699	NR
15	Purdue	672	12
16	UCLA	540	NR
17	Saint Mary's	512	NR
18	Connecticut	504	NR
19	Syracuse	464	NR
20	West Virginia	360	8
21	Texas	250	NR
22	Creighton	231	NR
23	Rhode Island	199	NR
24	Iowa State	168	22
25	Maryland	144	18

USA Today Coaches Poll

		,	
Rank	Team	Points	Previous
1	Duke	792	18
2	Kansas	721	3
3	Villanova	700	1
4	Kentucky	695	16
5	Oregon	620	6
6	North Carolina	614	2
7	Virginia	596	5
8	Xavier	552	11
9	Michigan State	544	7
10	Wisconsin	487	23
11	Arizona	468	22
12	Indiana	435	9
13	Gonzaga	371	21
14	Louisville	367	NR
15	Purdue	324	19
16	Connecticut	239	NR
17	Syracuse	224	10
18	West Virginia	204	14
19	Saint Mary's	203	NR
20	UCLA	185	NR
21	Maryland	153	12
22	Texas	124	NR
23	Creighton	113	NR
24	Rhode Island	85	NR
25	Cincinnati	75	NR

Date

Tracking The Mountaineers
Date Associated Press USA Today Coaches
Preseason 20 18

Speciality Stats (per game)

Opponent

Points off Turnovers Second Chance Points Points in the Paint Fast Break Points Bench Points











The Last Time ...

Team Scoring

West Virginia scored 100 or more points:

100 vs. UL Monroe (12/13/15)

West Virginia scored 90 or more points:

90 vs. Texas Tech (3/2/16)

West Virginia scored 50 or less points:

49 vs. Texas (1/20/16)

West Virginia scored 40 or less points:

39 vs. Kentucky (3/26/15)

West Virginia shot 60 percent or better from the floor:

61.0 (36-of-59) vs. Auburn (12/5/07)

West Virginia shot 50 percent or better from the floor:

55.6 (30-of-54) vs. TCU (3/10/16)

West Virginia shot 70 percent or better from 3-point range: 70.0 (7-of-10) at TCU (2/9/13)

West Virginia made 40 or more field goals:

42 vs. VMI (11/26/14)

West Virginia made 45 or more field goals:

45 vs. Maryland Eastern Shore (11/27/07)

West Virginia made 10 or more 3-pointers:

10 vs. Oklahoma (3/11/16)

West Virginia made 15 or more 3-pointers:

15 vs. UL Monroe (12/13/15)

West Virginia made 30 or more free throws:

33 vs. Kansas (1/12/16)

Opponent scored 90 or more points:

91 by Kansas (3/2/13)

Opponent scored 100 or more points:

105 by Wake Forest (3/19/05)

Opponent scored less than 50 points:

50 by San Diego State (11/27/15)

Opponent scored less than 40 points:

39 by Duquesne (12/9/09)

Opponent shot 60 percent or better from the floor:

62.8 (27-of-43) by Virginia (12/8/15)

Opponent shot 50 percent or better from the floor:

52.1 (25-of-48) by Kansas (3/12/16)

Opponent shot under 25 percent from the floor:

25.0 (13-of-52) by Bethune-Cookman (11/23/15)

Opponent shot 60 percent or better from 3-point range:

60.0 (9-of-15) by Kansas (3/12/16)

Opponent made 40 or more field goals:

40 by Massachusetts (1/27/95)

Oppponent made 45 or more field goals:

46 by Notre Dame (1/25/78)

Opponent made 10 or more 3-pointers:

11 by Oklahoma (3/11/16)

Opponent made 15 or more 3-pointers:

15 by Villanova (1/8/06)

Opponent made 30 or more free throws:

32 by Texas Tech (1/23/16)

Team Rebounding

West Virginia had 50 or more rebounds:

50 vs. TCU (2/13/16)

West Virginia had 60 or more rebounds

62 vs. Loyola (12/2/13)

Opponent had 50 or more rebounds:

51 by Kentucky (3/27/10)

Other Statistics

West Virginia had 20 or more assists:

22 vs. Texas Tech (3/2/16)

West Virginia had 25 or more assists:

26 vs. Stetson (11/20/15)

14 vs. Kansas (3/12/16)

West Virginia had 15 or more steals:

15 vs. TCU (2/13/16)

Virginia had five or more blocked shots:

7 vs. Stephen F. Austin (3/18/16)

Virginia had 10 or more steals:

Virginia had 10 or more blocked shots: 10 vs. Oakland (12/19/12)

West Virginia had 20 or more turnovers:

20 vs. Kansas (3/12/16)

Opponent had 20 or more assists:

22 by Iowa State (2/26/14)

Opponent had 25 or more assists:

29 by Kansas (3/2/13)

Opponent had 10 or more steals:

16 by Stephen F. Austin (3/18/16)

Opponent had 15 or more steals:

16 by Georgetown (1/12/03)

Opponent had five or more blocked shots:

6 by Oklahoma (3/11/16)

Opponent had 10 or more blocked shots:

10 by San Diego State (11/27/15)

Opponent had 25 or more turnovers:

26 by TCU (2/13/16)

National Rankings

West Virginia beat a Top 25 team at home:

West Virginia 97, No. 17 Iowa State 87 (2/22/16)

West Virginia beat a Top 10 team at home:

West Virginia 74, No. 1 Kansas 63 (1/12/16)

West Virginia beat a Top 5 team at home:

West Virginia 74, No. 1 Kansas 63 (1/12/16)

West Virginia beat a No. 1 team at home:

West Virginia 74, No. 1 Kansas 63 (1/12/16) West Virginia beat a Top 25 team away from home:

West Virginia 69, No. 6 Oklahoma 67 (3/11/16)

West Virginia beat a Top 10 team away from home:

West Virginia 69, No. 6 Oklahoma 67 (3/11/16)

West Virginia beat a No. 1 team away from home:

West Virginia 94, No. 1 Duke 90 (2/27/66), Charleston, W.Va.

West Virginia was ranked in the AP Top 25:

No. 8 on March 14, 2016

West Virginia was ranked in the AP Top 15:

No. 8 on March 14, 2016

West Virginia was ranked in the AP Top 5:

No. 5 on Feb. 8, 2010

West Virginia was ranked No. 1 by AP:

March 11, 1958

Played An Overtime Game:

West Virginia 87, Kansas State 83 (1/2/16)

Played A Double-Overtime Game:

West Virginia 87, Kansas State 83 (1/2/16)

Pitt 98, West Virginia 95 (2/12/10)

Played A Triple-Overtime Game:

The Last Time ...

Individual Scoring

West Virginia player scored 30 or more points:

31 by Devin Williams vs. Kansas (3/12/16)

West Virginia player scored 35 or more points:

35 by Juwan Staten vs. Kansas State (2/1/14)

West Virginia player scored 40 or more points:

43 by Da'Sean Butler vs. Villanova (2/13/09) Virginia player made 15 or more field goals:

15 by Damian Owens vs. Dayton (11/30/97)

West Virginia player made five or more 3-pointers:

6 by Jevon Carter vs. Oklahoma (3/11/16)

West Virginia player made 10 or more free throws:

14 by Jaysean Paige vs. Kansas (1/12/16)

Opponent player scored 30 or more points:

33 by Thomas Walkup of Stephen F. Austin (3/18/16)

Opponent player scored 35 or more points;

41 by Andrew Wiggins of Kansas (3/8/14)

Opponent player scored 40 or more points:

41 by Andrew Wiggins of Kansas (3/8/14)

Opponent player scored 50 or more points:

55 by Austin Carr of Notre Dame (2/21/70)

Opponent player made 10 or more field goals:

10 by Kendrick Ray of Kennesaw State (12/5/15) Opponent player made five or more 3-pointers:

5 by Devonte' Graham of Kansas (3/12/16)

Opponent player made 10 or more free throws: 19 by Thomas Walkup of Stephen F. Austin (3/18/16)

Individual Reboundina West Virginia player had 10 or more rebounds:

17 by Devin Williams vs. Stephen F. Austin (3/18/16)

West Virginia player had 15 or more rebounds:

17 by Devin Williams vs. Stephen F. Austin (3/18/16)

West Virginia player had 20 or more rebounds:

20 by Maurice Robinson vs. City College of NY (12/7/77) Opponent player had 10 or more rebounds:

10 by Taurean Prince of Baylor (3/5/16)

Opponent player had 15 or more rebounds:

16 by Landen Lucas of Kansas (2/9/16) Opponent player had 20 or more rebounds:

20 by Gerald Jordan of Pitt (1/6/96)

Other Statistics

West Virginia player had 10 or more assists:

10 by Tarik Phillip vs. Stetson (11/20/15)

West Virginia player had five or more steals:

5 by Jaysean Paige vs. Kansas (1/12/16) West Virginia player had five or more blocked shots:

5 by Brandon Watkins vs. Texas (1/13/14)

Opponent player had 10 or more assists: 10 by Monte Morris of Iowa State (2/2/16)

Opponent player had five or more steals:

5 by Andrew Wiggins of Kansas (3/8/14)

Opponent player had five or more blocks: 6 by Khadeem Lattin of Oklahoma (2/20/16)

Three WVU players scored 20 points in the same game: Eron Harris (28), Juwan Staten (24) and Devin Williams (22)

vs. Kansas (3/8/14) Two WVU players grabbed 10 rebounds in the same game: Devin Williams (15) and Jonathan Holton (11) at Oklahoma

State (2/27/16)

Seven WVU players scored double figures in the same game: Daxter Miles Jr. (14), Jaysean Paige (14), Elijah Macon (13), Devin Williams (12), Jonathan Holton (11), Jevon Carter (11) and

Teyvon Myers (10) vs. Bethune-Cookman (11/23/15) Six WVU players scored double figures in the same game:

Jaysean Paige (20), Tarik Phillip (18), Jonathan Holton (15), Daxter Miles Jr. (14), Devin Williams (13) and Jevon Carter (13)

at TCU (1/4/16) Five WVU players scored double figures in the same game:

Jevon Carter (21), Daxter Miles Jr. (18), Jaysean Paige (14), Devin Williams (12) and Tarik Phillip (10) vs. UL Monroe







Media Information

Mountaineer Sports Network from IMG

The Mountaineer Sports Network from IMG will provide live radio coverage via satellite on more than 30 stations statewide and throughout the East. The broadcasts can also be heard live on the Internet at WVUsports.com. Tony Caridi will handle the play-by-play, joined by analyst Jay Jacobs. Also, WVUsports.com will archive sound from Coach Huggins' weekly press conferences, features and other information about Mountaineer basketball

Media Services

Updated game notes and statistics will be available on the Internet at WVUsports.com. Game notes will be posted on the web no later than 5 p.m. the day before the game.

Interview Schedule

Contact the WVU Athletic Communications Office for the monthly interview schedule.

Big 12 Teleconference

The first installment of the Big 12 teleconference begins on Dec. 12. Other dates remaining are Jan. 5, Jan. 12, Jan. 19, Jan. 26, Feb. 2, Feb. 9, Feb. 16, Feb. 23, March 6 and March 13. Coach Huggins' time is 11:32 a.m. Contact the Big 12 Conference to access the call.

Postgame Procedures

The WVU locker room is closed to the media. Per Big 12 regulations, following a 10-minute cooling off period, the visiting coach will address the media in the interview room. Coach Huggins will address the media in the interview room, following his postgame radio show.

Mountaineer players are available in the interview area during Coach Huggins' radio show.

Big12Sports.com

The Big 12 Conference maintains its website at Big12Sports.com. It also maintains a presence on Facebook (facebook.com/Big 12), Twitter (@Big12Conference) and YouTube (youtube.com/Big12Conference).

2016-17 Radio Affiliates

Market	Station	Frequen
Beckley	WAXS-FM	94.1
Bluefield	WHAJ-FM	104.5
Charleston	WMXE-FM	100.9
Clarksburg	WPDX-FM	104.9
Cumberland, Md.	WCBC-AM	1270
Fairmont	WRLF-FM	94.3
Fairmont	WTCS-AM	1490
Fisher	WELD-FM	101.7
Hinton	WMTD-FM	102.3
Huntington	WWQB-FM	102.3
Keyser	WCBC-FM	107.1
Kingwood	WKMM-FM	96.7
Logan	WVOW-AM	1290
Logan	WVOW-FM	101.9
Martinsburg	WEPM-AM	1340
Morgantown	WZST-FM	100.9
Mullens	WKQR-FM	92.7
New Martinsville	WETZ-AM	1330
New Martinsville	WYMJ-FM	99.5
Parkersburg	WADC-AM	1050
Petersburg	WQWV-FM	103.1
Ripley	WCEF-FM	98.3
Ronceverte	WRON-FM	103.1
Spencer	WVRC-AM	1400
Spencer	WVRC-FM	104.7
St. Mary's	WJAW-AM	630
Summersville	WKQV-FM	105.5
Sutton	WDBS-FM	97.1
Weirton	WEIR-AM	1430
Wheeling	WBBD-AM	1400



sports · entertainment · media

West Virginia 2016-17 Roster

Numerical

No.	Player	Pos.	Ht. W	t. Cl.	Hometown (High School/Last School)
0	Teyvon Myers	G	6-2 18	5 Sr.	Brooklyn, N.Y. (Grover Cleveland HS [Calif.]/Williston State College)
2	Jevon Carter	G	6-2 20	0 Jr.	Maywood, III. (Proviso East HS)
3	James Bolden	G	6-0 16	O r-Fr.	Covington, Ky. (Holmes HS)
4	Daxter Miles Jr.	G	6-3 20	0 Jr.	Baltimore, Md. (Dunbar HS/Notre Dame Prep [Mass.])
11	Nathan Adrian	F	6-9 23	5 Sr.	Morgantown, W.Va. (Morgantown HS)
12	Tarik Phillip	G	6-3 19	5 Sr.	Brooklyn, N.Y. (Queen City Prep [N.C.]/Independence CC)
13	James Long	G	5-11 18	0 Sr.	Charleston, W.Va. (Woodberry Forest School/Wofford)
14	Chase Harler	G	6-3 20	0 Fr.	Moundsville, W.Va. (Wheeling Central HS)
15	Lamont West	F	6-8 21	5 r-Fr.	Cincinnati, Ohio (Miller Grove HS [Ga.])
20	Brandon Watkins	F	6-9 22	5 Sr.	Decatur, Ga. (Grady HS)
21	Logan Routt	F	6-11 25	O r-Fr.	Cameron, W.Va. (Cameron HS)
23	Esa Ahmad	F	6-8 22	5 So.	Cleveland, Ohio (Shaker Heights HS)
25	Maciej Bender	F	6-10 24	0 Fr.	Warsaw, Poland (Mountain Mission School)
45	Elijah Macon	F	6-9 24	0 Jr.	Columbus, Ohio (Huntington Prep/Brewster Academy)
50	Sagaba Konate	F	6-8 25	O Fr.	Bamako, Mali (Kennedy Catholic HS)

Head Coach: Bob Huggins (West Virginia, '77), 10th Season at WVU, 35th Overall Associate Head Coach: Larry Harrison (Pitt, '78), 10th Season at WVU Assistant Coach: Ron Everhart (Virginia Tech, '85), Fifth Season at WVU Assistant Coach: Erik Martin (Cincinnati, '93), 10th Season at WVU Assistant to the Head Coach: Billy Hahn (Maryland, '75), 10th Season at WVU Coordinator of Basketball Operations: Josh Eilert (Kansas State, '04), 10th Season at WVU Coordinator of Player Development: Jay Kuntz (West Virginia, 12), Second Season at WVU Graduate Assistant: Richard Romeo III (West Virginia, 16), First Season at WVU

Tale of the Tape

GAMES PLAYED

SCORING

points per game scoring margin

FIELD GOALS-ATT

field goal pct

3 POINT FG-ATT

3-point FG pct

3-point FG made per game FIELD GOALS-ATT (OPPONENT)

field goal pct

3 POINT FG-ATT (OPPONENT)

3-point FG pct

3-point FG made per game

FREE THROWS-ATT

free throw pct

REBOUNDS

rebounds per game rebounding margin

ASSISTS

assists per game

TURNOVERS

turnovers per game turnover margin assist/turnover ratio

STEALS

steals per game

BLOCKS

blocks per game

STREAK

SCORE BY PERIODS

2nd Total

West Virginia

WVU In The Big 12 (Final 2015-16)

Scoring Offense (4th)	79.2
Scoring Defense (1st)	66.6
Scoring Margin (2nd)	
Free Throw Percentage (9th)	67.0
Field Goal Percentage (5th)	45.2
Field Goal Percentage Defense (6th)	42.8
3-Point Field Goal Percentage (8th)	32.9
3-Point Field Goal Percentage Defense (3rd)	
Rebounding (1st)	
Rebounding Defense (2nd)	30.7
Rebounding Margin (1st)	+8.4
Blocked Shots (10th)	2.53
Assists (4th)	14.76
Steals (lst)	9.94
Turnover Margin (1st)	+4.15
Assist/Turnover Ratio (7th)	
Offensive Rebounds (1st)	
3-Point Field Goals Made (7th)	
Scoring	
Jaysean Paige (7th)	13.9
Devin Williams (8th)	13.3
Rebounding	
Devin Williams (2nd)	
Jonathan Holton (5th)	7.7
Field Goal Percentage	
Jaysean Paige (I2th)	
Devin Williams (13th)	45.7
Assists	2.20
Jevon Carter (11th)	3.29
Jevon Carter (4th)	171
Tarik Phillip (7th)	
Jaysean Paige (9th)	
Daxter Miles Jr. (11th)	
Assist-to-Turnover Ratio	
Jevon Carter (8th)	21
Offensive Rebounds	
Jonathan Holton (2nd)	3.73
Devin Williams (3rd)	
Defensive Rebounds	
Devin Williams (2nd)	5.85











Nathan Adrian Highs

	260	12011	Ldi	career							
Minutes	32	Baylor/2-6	34	TCU/3-1-14							
Points	13	Texas Tech/3-2	16	William & Mary/12-29-13							
Rebounds	9	Baylor/2-6	9	two times							
Assists	4	UL Monroe/12-13	5	Baylor/3-12-15							
Turnovers	3	two times	4	LSU/12-4-14							
Blocks	2	Baylor/3-5	3	Georgia Southern/11-21-13							
Steals	3	two times	3	seven times							
FGM	4	three times	6	two times							
FGA	9	Baylor/2-6	11	TCU/3-1-14							
FG% 1.00	O (3-3)	Kansas/2-9	1.000 (4-4)	Mount St. Mary's/11-8-13							
3FGM	2	four times	4	two times							
3FGA	4	Texas/2-16	9	Texas/2-15-14							
3FG% 1.00	0 (2-2)	three times	1.000 (3-3)	Mount St. Mary's/11-8-13							
FTM	4	N. Kentucky/11-13	4	Northern Kentucky/11-13-15							
FTA	6	Marshall/12-17	6	Marshall/12-17-15							
FT% 1.00	0 (4-4)	N. Kentucky/11-13	1.000 (4-4)	two times							

• Has appeared in 103 career games, with 38 starts

West Virginia (2015-16)

- Named to the Academic All-Big 12 Men's Basketball Second Team
- Appeared in all 35 games, starting 16 contests
- Averaged 4.5 points and 3.1 rebounds per game
- Averaged 18.1 minutes per contest
- Shot 48.8 percent from the field and 40.7 percent from 3-point range
- Had 32 assists, seven blocks and 28 steals
- Had four games in double figures
- Had a season-high 13 points on 6-of-8 shooting with three assists and two steals vs. Texas Tech
- Scored seven points in 18 minutes at Oklahoma State
- Had nine points against Iowa State
- Scored five points and grabbed six rebounds against Oklahoma
- Had eight points and four rebounds at Texas
- Scored eight points, including 3-of-3 from the field and 2-of-2 from 3-point range, at Kansas
- Had 11 points and nine rebounds in the win over Baylor
- Finished with 10 points on 4-of-5 shooting from the field against Florida
- Made his first start of the season vs. Kansas State, finishing with a season-high 10 points
- \bullet Had five points, two rebounds and two steals at Oklahoma
- Scored eight points with six rebounds against Marshall
- Grabbed six offensive rebounds with four assists against UL Monroe
- Had five points and six rebounds against Kennesaw State
- Scored five points and grabbed three rebounds against San Diego State
- Scored six points and grabbed five rebounds against Stetson

West Virginia (2014-15)

- Named to the Academic All-Big 12 Men's Basketball First Team
- Appeared in all 35 games, starting four contests
- Averaged 2.8 points and 2.5 steals per contest
- Averaged 15.4 minutes per game
- Recorded 34 assists, 14 blocks and 28 steals
- Had a career-best five assists against Baylor in the Big 12 Championship

West Virginia (2013-14)

- Named to Academic All-Big 12 Rookie Team
- Appeared in all 33 contests, starting 18 contests
- Averaged 5.4 points and 2.9 rebounds per game
- Averaged 18.9 minutes per game
- Shot 41.6 percent from the field and 35.8 percent from 3-point range
- Finished with 39 3-point field goals, tied for the sixth most by a WVU freshman in school history
- Had 20 blocks, 30 steals and 24 assists
- Posted six games in double figures, including his first collegiate game when he finished with 11 points
- Scored 11 points in his first collegiate start against Mount St. Mary's. Shot 4-of-4 from the field, including 3-of-3 from 3-point range

						Adrian, Nathan														
		- 1	Total		3-Point	3-Point F-Throws		Rebounds										Scori	ng	
Season	gp-gs	min/avg	fg-fga	pct	fg-fga	pct	ft-fta	pct	off	def	tot	avg	pf	fo	ast	to	blk	stl	pts	avg
2013-14	33-18	625/18.9	64-154	.416	39-109	.358	12-18	.667	47	50	97	2.9	93	5	24	15	20	30	179	5.4
2014-15	35-4	539/15.4	35-114	.307	11-62	.177	17-26	.654	51	37	88	2.5	83	2	34	26	14	28	98	2.8
2015-16	35-16	635/18.1	60-123	.488	22-54	.407	17-30	.567	53	56	109	3.1	103	3	32	28	7	28	159	4.5
TOTAL	103-38	1799/17.5	159-391	.407	72-225	.320	46-74	.622	151	143	294	2.9	279	10	90	69	41	86	436	4.2











Esa Ahmad Highs

Seasor

San Diego St./11-27 Minutes Points TCU/2-13 Stetson/11-20 Rebounds Assists four times two times Turnovers Blocks five times Steals three times FGM Stetson/11-20 FGA five times FG% 1.000 (1-1) Texas/1-20 Stephen F. Austin/3-18 3FGM Kansas State/1-2 3FG% 1.000 (2-2) Stephen F. Austin/3-18 FTM two times FΤΔ Richmond/11-26 1.000 (6-6) TCU/2-13

• Has appeared in 34 career games, starting all 34 of those contests

West Virginia (2015-16

- Started all 34 games he played in
- Averaged 4.9 points and 2.7 rebounds per contest
- Averaged 18.1 minutes per contest
- Shot 44.6 percent from the field
- Had 50 assists, 19 blocks and 28 steals
- Scored 10 points against Stephen F. Austin in the NCAA Tournament
- Had six points against Kansas in the Big 12 Championship
- Scored five points against TCU in the Big 12 Championship
- Finished with eight points and two blocks at Baylor
- Had six points, four rebounds, two assists and two blocks against Texas Tech
- Scored six points and grabbed six rebounds at Texas
- Posted a season-high 14 points with five rebounds against TCU
- Scored nine points on 4-of-5 shooting at lowa State
- \bullet Missed the home game against Kansas State with a knee sprain
- Scored four points at Texas Tech
- \bullet Had five points, four rebounds and two blocks against Oklahoma
- Scored five points with four assists against Oklahoma State
- Finished with seven points against Eastern Kentucky
- Scored eight points with five rebounds and four assists against Bethune-Cookman
- Scored II points with eight rebounds and four assists against Stetson
- Started his first collegiate game against Northern Kentucky, finished with seven points

High Schoo

- Led his team to the Northeast Ohio Conference Valley Division and a regional final appearance
- Averaged 26.5 points, 11.5 rebounds, 3.5 assists, 2.0 blocks and 2.0 steals as a junior
- Hit the 30-point mark four times, including a 37-point performance in his final game
- Named Player of the Year for the Northeast Lakes District and by the Associated Press for Division I in Ohio for two consecutive years
- \bullet Named Player of the Year by Cleveland.com two years in a row
- Named to the Associated Press Division I All-Ohio Boys Basketball First Team for two consecutive years
- Named to the Associated Press Division I All-Ohio Boys Basketball Second Team as a sophomore
- Has participated in the Nike Global Challenge, the LeBron James Skills Academy, the Kevin Durant Skills Academy and the NBA Top 100 camp
- Played for coach Danny Young
- Scored 32 points against Bedford and 37 points against Euclid to lead the Raiders to the district title as a junior
- Ranked in the Top 45 in the Class of 2015 by ESPN.com
- Played AAU basketball for the All-Ohio Red

						Ahmad, Esa														
		1	Total		3-Point		F-Throws Rebounds				unds								Scori	ng
Season	gp-gs	min/avg	fg-fga	pct	fg-fga	pct	ft-fta	pct	off	def	tot	avg	pf	fo	ast	to	blk	stl	pts	avg
2015-16	34-34	617/18.1	54-121	.446	4-18	.222	53-85	.624	37	54	91	2.7	61	0	50	48	19	28	165	4.9
TOTAL	34-34	617/18.1	54-121	.446	4-18	.222	53-85	.624	37	54	91	2.7	61	0	50	48	19	28	165	4.9









Maciej Bender Highs Season Minutes Points

MACIEJ BENDER 6-10 | 240 | F | Fr.

Mountain Mission School Warsaw, Poland



Points
Rebounds
Assists
Turnovers
Blocks
Steals
FGM
FGA
FG%
3FGM

3FGA 3FG% FTM


High Schoo

- Signed with WVU during the November signing period
- Played for Poland at the U20 European Championships Division B group in Chalkida, Greece in the summer of 2016
- Was invited to the Poland Senior National Team training camp and was the youngest player from Poland invited to the camp
- Had nine points and 10 rebounds against Russia
- Double-double with 11 points and 10 rebounds against keland
- Had seven points and nine rebounds against Belarus
- Averaged 8.3 points and 7.7 rebounds during the U2O European Championships
- Attended Mountain Mission School in Grundy, Virginia
- Averaged 10.8 points and 7.0 rebounds per game as a senior
- Scored 390 points while shooting 51 percent from the field
- Played for coach Pawel Mrozik at Mountain Mission
- Averaged 12.5 points, 7.5 rebounds and 1.1 blocks per game as a junior
- Played on Poland's U18/19 team at the 2015 European Championships
- Averaged 7.4 points and 3.7 rebounds per game, shooting 51.2 percent from the field
- Played AAU basketball for the West Virginia Wildcats Select









James Bolden Highs Season

Minutes Points

Rebounds Assists

Turnovers Blocks

Steals

FGM

FGA

FG% 3FGM

3FGA

3FG% FTM

FTA

West Virginia (2015-16)

• Sat out in 2015-16 after tearing the ACL in his right knee in September 2015

- Averaged 19.2 points, 4.8 rebounds and 3.9 assists per game and led Holmes High to a third straight Ninth Region finals appearance
- Shot 46.3 percent from the floor, including 33.8 percent on 3-pointers (69 of 204)
- Finished career with 2,024 points, 464 rebounds, 402 assists and 227 steals
- Averaged 20.8 points, 3.9 rebounds, 3.4 assists and 1.8 steals as a junior
- Led his team to the finals of the Ninth Region tournament, falling to eventual state champion Covington Catholic
- Shot 35.2 percent from 3-point range and 82 percent at the free throw line
- One of three juniors to make the Louisville Courier-Journal's All-State First Team and one of two sophomores to make the first team in 2013. Made All-State First Team as a senior
- Named to the Lexington Herald-Leader's Boys All-State Basketball First Team as a senior, junior and
- Two-time Player of the Year by the Northern Kentucky Boys' Basketball Coaches Association and the Cincinnati Enquirer
- Three-time selection to the Kentucky All-State Basketball Team
- Averaged 18.5 points, 4.0 assists, 4.6 rebounds and 2.6 steals as a sophomore
- Shot 42 percent from 3-point line and 80 percent from the foul line as a sophomore
- Holmes High finished the 2012-13 season with a 32-3 record and a spot in Kentucky's Sweet 16 round
- Played for coach Mark Listerman
- Played AAU basketball for the Kentucky Travelers







JEVON CARTER

6-2 | 200 | G | Jr.

Proviso East HS Maywood, III.



Jevon Carter Highs

	366	13011	Cu	1661
Minutes	36	two times	38	Baylor/2-28-15
Points	26	Oklahoma/3-11	28	VMI/11-26-14
Rebound	ds 6	Oklahoma/1-16	7	Oklahoma/1-13-15
Assists	8	two times	8	two times
Turnover	rs 5	two times	5	four times
Blocks	3	Stephen F. Austin	/3-18 3	Stephen F. Austin/3-18-16
Steals	5	two times	6	two times
FGM	8	two times	12	VMI/11-26-14
FGA	14	UL Monroe/12-13	16	Baylor/2-28-15
FG% .8	00 (8-10)	Virginia Tech/12-30	0.857 (12-14)	VMI/11-26-14
3FGM	6	Oklahoma/3-11	7	Baylor/2-28-15
3FGA	9	two times	13	Baylor/2-28-15
3FG% 1.0	000 (2-2)	Kansas/1-12	1.000 (2-2)	Kansas/1-12-16
FTM	7	N. Kentucky/11-13	7	N. Kentucky/11-13-15
FTA	7	two times	7	two times
FT% 1.0	000 (7-7)	N. Kentucky/11-13	1.000 (7-7)	N. Kentucky/11-13-15

• Has appeared in 70 games, starting 39 contests

West Virginia (2015-16)

- Named to the All-Big 12 Defensive Team
- Named to the Academic All-Big 12 Men's Basketball First Team
- Started all 35 contests at point guard
- Averaged 9.5 points and 2.9 rebounds per game
- Led the team with 114 assists and 59 steals
- Was 11th in the Big 12 in assists per game
- Finished fourth in the Big 12 in steals per game (1.69)
- Was eighth in the Big 12 in assist-to-turnover ratio
- Led the team with a 27.7 minutes per game average
- Hit a team-high 44 3-point field goals
- Posted a season-high 26 points on 6-of-9 shooting from 3 in the Big 12 Championship win over OU
- Scored 15 points against TCU in the Big 12 Championship
- Finished with a career-high eight assists and seven points in the home win vs. Baylor
- Scored 13 points with five assists and four rebounds at TCU
- Posted a game-high 18 points on 8-of-10 shooting at Virginia Tech
- Scored 15 points with five rebounds and three assists against Marshall
- Named Most Outstanding Player of the Chesapeake Energy Capital Classic
 County 21 and the Chesapeake Energy Capital Classic
- Scored 21 points with three assists and five steals against UL Monroe • Named to the all-tournament team at the Las Vegas Invitational
- Scored 13 points against Richmond and 12 points vs. San Diego St. in the Las Vegas Invitational
- Had 11 points and four steals vs. Bethune-Cookman
- Scored 19 points against James Madison in Charleston
- Started the season opener vs. N. Kentucky, finishing with 24 points, six assists and five steals

West Virginia (2014-15)

- Named to the All-Big 12 Defensive Team
- Named to the Academic All-Big 12 Rookie Team
- Appeared in all 35 games, starting four contests
- Averaged 8.1 points and 2.3 rebounds per game
- Was second on the team with 62 assists
- Led the Mountaineers in steals with 67
- Set the WVU freshman record for steals (67)
- 67 steals tied for the eighth most in a season in school history
- Averaged 23.8 minutes per game
- Led WVU with 48 3-point field goals
- 11 games in double figures
- Had six steals in the NCAA Tournament against Maryland
- Made his first career start at Baylor and finished with a game-high 25 points
- Was 7-of-13 from 3-point range at Baylor, marking the 15th time a WVU player had 7 or more 3s in a game
- \bullet Had eight points vs. TCU, including the two game winning free throws with 0.9 seconds left in OT
- Became the 11th different player in school history to have six assists and six steals in a game
 Named the Eddic Parent Most Outstanding Player of the Checapacke Energy Capital Classics
- Named the Eddie Barrett Most Outstanding Player of the Chesapeake Energy Capital Classic
- \bullet Scored 28 points on 12-of-14 shooting in 17 minutes against VMI
- With 28 points, he was three points shy of tying the school record for points in a game by a WVU freshman

					Carter, Jevon															
			Total	- 1	3-Point	3-Point		3-Point F-Throws		Rebounds									Scori	ng
Season	gp-gs	min/avg	fg-fga	pct	fg-fga	pct	ft-fta	pct	off	def	tot	avg	pf	fo	ast	to	blk	stl	pts	avg
2014-15	35-4	832/23.8	95-264	.360	48-153	.314	47-61	.770	39	43	82	2.3	67	0	62	41	3	67	285	8.1
2015-16	35-35	970/27.7	111-290	.383	44-144	.306	67-90	.744	25	75	100	2.9	85	0	114	58	10	59	333	9.5
TOTAL	70-39	1802/25.7	206-554	.372	92-297	.310	114-151	.755	64	118	182	2.6	152	0	176	99	13	126	618	8.8









Chase Harler Highs

Seasor

Points
Rebounds
Assists
Turnovers
Blocks
Steals
FGM
FGA
FG%
3FGM
3FGA
3FGA
3FGA
FTM
FTA

Minutes

High School

- Came to West Virginia from Wheeling Central HS
- Signed with the Mountaineers during the November signing period
- Two-time West Virginia Gatorade Boys Basketball Player of the Year
- Averaged 24.4 points, 6.7 rebounds, 2.4 assists and 1.4 blocks per game as a senior
- USA Today American Family Insurance All-USA West Virginia Player of the Year
- Three-time West Virginia First Team All-State selection
- Led Wheeling Central to the Class A W.Va. state championship finals
- \bullet Helped the Maroon Knights to the 2014 championship and a runner-up finish in 2015
- Appeared in the North-South Boys Basketball game
- Captain of the Class A All-State Team
- Three-time selection to the All-OVAC First Team
- Played for coach Mel Stephens
- Set the school record for career points in his junior year
- Averaged 24.5 points, 6.0 rebounds, 4.0 assists and 1.7 blocks per game as a junior
- Played AAU basketball with the West Virginia Wildcats Select
- Averaged 22 points, seven rebounds and four assists on Wheeling Central's Class A state championship winning team as a sophomore



CHASE HARLER

6-3 | 200 | G | Fr.

Wheeling Central Catholic HS

Moundsville, W.Va.









SAGABA KONATE

6-8 | 250 | F | Fr.

Kennedy Catholic HS Bamako, Mali



Sagaba Konate Highs

eason

Minutes
Points
Rebounds
Assists
Turnovers
Blocks
Steals
FGM
FGA
FG%
3FGM
3FGA
3FGM
3FGA
3FGM
FTM

High Schoo

- Signed with West Virginia during the November signing period
- Came to West Virginia from Kennedy Catholic HS in Hermitage, Pennsylvania
- Led Kennedy Catholic to its first Pennsylvania state championship in 15 years in 2016
- \bullet Scored 17 points, grabbed 22 rebounds and blocked two shots in the finals against MC&S
- Averaged 15.5 points, 11.1 rebounds and 2.2 blocks per game as a senior
- Pennsylvania Class A State Player of the Year
- Scored 27 points and grabbed 27 rebounds against Lincoln Park Charter
- Had 14 points and 15 rebounds against Constitution
- Averaged 16.3 points, 10.5 rebounds and 2.9 blocks per game as a junior
- Played for coach Rick Mancino
- Helped lead Kennedy Catholic to a 24-5 record as a junior
- Came to the United States prior to his junior year
- Played AAU Basketball for the Penn Ohio Athletic Club









James Long Highs

Minutes 5 VM/I1-26-14 Points 3 Virginia Tech/12-30-14 Rebounds 1 Coll. of Charleston/I1-29-14 Assists 0
Rebounds 1 Coll. of Charleston/11-29-14
Assists 0
Turnovers 0
Blocks 0
Steals 0
FGM 1 three times
FGA 2 Wofford/12-22-14
FG% 1.000 (1-1) three times
3FGM 1 Virginia Tech/12-30-14
3FGA 1 three times
3FG% 1.000 (1-1) Virginia Tech/12-30-14
FTM 0
FTA 0
FT% .000

• Has appeared in 10 games at WVU

West Virginia (2015-16)

• Did not see game action

West Virginia (2014-15)

- Saw action in 10 games
- Scored three points on 1-of-1 from 3-point range against Virginia Tech
- Saw three minutes of action against Wofford
- Played one minute at Northern Kentucky
- Had two points with a rebound against College of Charleston
- Scored two points against VMI in five minutes of action
- Played two minutes vs. George Mason
- Played two minutes against Lafayette

West Virginia (2013-14)

• Sat out due to NCAA transfer rules

Wofford

- Played in seven games at Wofford during the 2012-13 season
- Went 1-of-2 from the free throw line against Elon

High Schoo

- Played three seasons at Woodberry Forest School in Virginia
- Scored 1,300 points in his career
- Named All-Conference as a senior, averaging 18.0 points and four assists per game
- Averaged 16.0 points per game as a junior, earning All-Conference honors
- As a sophomore, averaged 15.0 points per game and was named All-Conference
- \bullet Also ran cross country during his sophomore year as his team captured the state championship
- Spent freshman year at Hargrave Military Academy, where he played football and basketball

						Long, James														
			Total	1	3-Point	Point F-Throws Rebounds					unds	1						- 1	Scori	na
Season	gp-gs	min/avg	fg-fga	pct	fg-fga	pct	ft-fta	pct	off	def	tot	avg	pf	fo	ast	to	blk	stl	pts	avg
2014-15	10-0	21/2.1	3-6	.500	1-3	.333	0-0	.000	1	1	2	0.2	2	0	0	0	0	0	7	0.7
TOTAL	10-0	21/2.1	3-6	.500	1-3	.333	0-0	.000	1	1	2	0.2	2	0	0	0	0	0	7	0.7











Elijah Macon Highs

	269	ISON	La	reer
Minutes	24	Kansas State/1-2	24	two times
Points	18	Stetson/11-20	18	Stetson/11-20-15
Rebounds	10	Bethune-Cookmai	n/11-23 10	Bethune-Cookman/11-23-15
Assists	2	two times	3	Baylor/2-28-15
Turnovers	4	Virginia/12-8	4	Virginia/12-8-15
Blocks	3	Virginia Tech/12-30	3	two times
Steals	1	seven times	2	three times
FGM	8	Stetson/11-20	8	Stetson/11-20-15
FGA	8	three times	8	five times
FG% 1.000 (8-8)	Stetson/11-20	1.000 (8-8)	Stetson/11-20-15
3FGM	0		0	
3FGA	0		0	
3FG% .0	000		.000	
FTM	3	three times	5	Wofford/12-22-14
FTA	7	Texas/1-20	8	Baylor/2-7-15
FT% 1.000	(2-2)	three times	1.000 (5-5)	Wofford/12-22-14

• Has played in 68 games at WVU, starting two contests

West Virginia (2015-16)

- Played in all 35 games, starting one contest
- Averaged 4.5 points and 3.0 rebounds per game
- Shot 52.6 percent from the field
- Had 16 blocks and 12 steals
- Averaged 13.2 minutes per contest
- Scored six points against Kansas in the Big 12 Championship
- Made his first start of the season against Texas Tech and finished with eight points
- Scored four points at Kansas
- Grabbed seven rebounds against Kansas State
- · Scored eight points against Texas
- Had nine points and grabbed four rebounds at Oklahoma
- Scored nine points with five rebounds in the win at Kansas State
- Scored nine points at Virginia Tech
- Scored 12 points against Marshall
- Had eight points and five rebounds against UL Monroe
- Scored five points with two blocks against Richmond
- First career double-double with 13 points and 10 rebounds against Bethune-Cookman
- Scored a career-high 18 points (8-of-8 from the field) with seven rebounds against Stetson
- Scored six points against James Madison in Charleston
- \bullet Had seven points in six minutes against Northern Kentucky

West Virginia (2014-15)

- Named to the Academic All-Big 12 Men's Basketball Second Team
- Played in 34 games, starting one contest
- Averaged 4.3 points and 2.7 rebounds per game
- Averaged 13.1 minutes per contest
- Shot 45.8 percent from the field
- Had 25 assists, 16 blocks and 10 steals

 To the state of the stat
- Team wore RMP patch on their uniforms in memory of his mother, Renai Payne, who passed away on Nov. 16 after a courageous battle with cancer
- \bullet Had four points and five rebounds against Baylor in the Big 12 Championship
- \bullet Scored eight points with four rebounds against Oklahoma State
- Scored nine points and had five rebounds at Baylor
- \bullet Scored seven points with two assists and two steals against Baylor
- Made his first career start at Oklahoma, finished with eight points
- Scored nine points in nine minutes against Oklahoma
- First game in double figures (11 points) against Wofford
- Had six points with seven rebounds and two blocks against UConn in Puerto Rico Tip-Off Champ.
- Scored nine points against George Mason
- Missed the Lafayette game due to family medical issues
- Scored five points against Monmouth in his first game as a Mountaineer

West Virginia (2013-14)

Sat out from competition

							Macon, I	Elijan												
			Total		3-Point		F-Throw	s		Rebo	unds	- 1							Scorii	ng
Season	gp-gs	min/avg	fg-fga	pct	fg-fga	pct	ft-fta	pct	off	def	tot	avg	pf	fo	ast	to	blk	stl	pts	avg
2014-15	33-1	433/13.1	55-120	.458	0-0	.000	31-60	.517	42	46	88	2.7	63	1	25	41	16	10	141	4.3
2015-16	35-1	462/13.2	60-114	.526	0-0	.000	37-80	.463	43	62	105	3.0	68	3	18	33	16	12	157	4.5
TOTAL	68-2	895/13.2	115-234	.491	0-0	.000	68-140	.486	85	108	193	2.8	131	4	43	74	32	22	298	4.4

Mason Ellich











Notre Dame Prep Dunbar HS

Baltimore, Md.



Daxter Miles Jr. Highs

	269	ason	La	ireer
Minute	es 34	Texas Tech/1-23	42	Kansas/3-3-15
Points	20	Baylor/2-6	23	Kansas/3-3-15
Rebou	ınds 5	three times	6	two times
Assists	3	four times	5	Baylor/2-28-15
Turno	vers 3	five times	4	Kansas/3-3-15
Blocks	1	two times	1	four times
Steals	6	San Diego St./11-2	7 6	San Diego St./11-27-15
FGM	8	N. Kentucky/11-13	8	two times
FGA	14	Kennesaw State/	12-5 15	Kansas/3-3-15
FG%	.750 (6-8)	Baylor/2-6	1.000 (2-2)	Oklahoma State/2-21-15
3FGM	5	Texas Tech/3-2	5	two times
3FGA	10	Texas Tech/3-2	10	Texas Tech/3-2-16
3FG%	.800 (4-5)	Baylor/2-6	1.000 (2-2)	Oklahoma State/2-21-15
FTM	4	two times	4	two times
FTA	8	two times	8	two times
FT%	1.000 (3-3)	two times	1.000 (3-3)	two times

• Has played in 67 games, starting 65 of those contests

West Virginia (2015-16)

- Named to the Academic All-Big 12 Men's Basketball First Team
- Averaged 9.4 points and 2.1 rebounds per game
- Averaged 24.9 minutes per contest
- Shot 42.7 percent from the field
- Made 40 3-point field goals
- Had 43 assists and 46 steals
- Ranked 11th in the Big 12 in steals per game (1.44)
- Had 10 points at Baylor
- Scored 15 points on 5-of-10 shooting from 3-point range against Texas Tech
- Missed the Texas and Oklahoma games with a strained right hamstring
- Had a season-high 20 points, including 4-of-5 from 3-point range, in the home win vs. Baylor
- Scored 11 points at Texas Tech and at Iowa State
- Missed the first game of his career against Oklahoma State with a sore ankle
- Scored 14 points, including 3-of-5 from 3-point range, at TCU
- Finished with 10 points at Kansas State
- Scored 12 points against Eastern Kentucky
- \bullet Had 14 points and five steals against Marshall
- Scored 18 points on 4-of-7 shooting from 3 against UL Monroe
- Scored 18 points with four steals against Kennesaw State
- Named to the all-tournament team at the Las Vegas Invitational
- Scored 14 points and had six steals in the win over San Diego State
- Had 14 points against Bethune-Cookman
- Scored 13 points against Stetson
- \bullet Had 11 points and five rebounds against James Madison in Charleston
- Scored 19 points with three assists and four steals in the opener against Northern Kentucky

West Virginia (2014-15)

- Started all 35 games as a true freshman
- Named to the Academic All-Big 12 Rookie Team
- Averaged 7.3 points and 2.3 rebounds per game
- Averaged 20.5 minutes per contest
- Hit 41 3-point field goals
- Had 34 assists and 38 steals
- Recorded double figures in 15 games
- Scored 12 points against Maryland in the NCAA Tournament
- \bullet Had 10 points against Buffalo in the NCAA Tournament
- Had 11 points against Baylor in the Big 12 Championship
- Scored 15 points against Oklahoma State
- Had a career-high 23 points at Kansas
- Scored 11 points and had five assists at Baylor
- Had 12 points to go with five steals and three assists in the win over Texas
- Scored 12 points with three steals against Texas Tech
- Scored 10 points, including the game-tying basket at the end of regulation against TCU
- Finished with 12 points at Texas Tech
- Scored 13 points against LSU
- Scored 10 points in the win over UConn in the Puerto Rico Tip-Off championship
- Started his first collegiate game vs. Monmouth, finished with three points

							IVIII CO JI .,	Danic												
			Total		3-Point		F-Throw	s		Rebo	unds							-	Scori	ng
Season	gp-gs	min/avg	fg-fga	pct	fg-fga	pct	ft-fta	pct	off	def	tot	avg	pf	fo	ast	to	blk	stl	pts	avg
2014-15	35-35	718/20.5	93-228	.408	41-115	.357	28-53	.528	40	40	80	2.3	89	1	34	25	2	38	255	7.3
2015-16	32-30	797/24.9	106-248	.427	40-132	.303	50-83	.602	24	44	68	2.1	85	1	43	43	2	46	302	9.4
TOTAL	67-65	1515/22.6	199-476	.418	81-247	.328	78-136	.574	64	84	148	2.2	174	2	77	68	4	84	557	8.3

Miles Ir Dayter










TEYVON MYERS

6-2 | 185 | G | Sr.

Williston State College Grover Cleveland HS Brooklyn, N.Y.



Teyvon Myers Highs

Minutes Texas/2-16 Points Bethune-Cookman/11-23 Rebounds Kansas State/1-26 Texas Tech/1-23 Assists Turnovers three times Blocks Steals UL Monroe/12-13 FGM seven times FGA three times FG% 1.000 (2-2) two times Bethune-Cookman/11-23 3FGM 3FGA Bethune-Cookman/11-23 two times FTM two times

two times FT% 1.000 (4-4) two times

• Has played in 29 games at WVU, starting four contests

West Virginia (2015-16)

- Averaged 2.4 points and 0.8 rebounds per game
- Averaged 8.6 minutes per game
- Had 15 assists and seven steals
- Hit nine 3-point field goals
- Finished with seven points in the win at Oklahoma State
- Started and finished with two points against lowa State
- Started and scored two points against Oklahoma
- Made his first collegiate start at Texas and finished with six points
- Scored two points at Kansas and against TCU
- Was 2-of-2 from the field for five points in the win at lowa State
- Scored seven points with three rebounds in eight minutes against Kansas State
- Finished with three assists in five minutes at Texas Tech
- Had four points playing a season-high 18 minutes against Oklahoma State
- · Scored four points at Kansas State
- Had five points against Eastern Kentucky
- Scored five points against UL Monroe
- Had 10 points against Bethune-Cookman
- Scored three points against Stetson

Prior to West Virginia

- Previously attended Williston State College in Williston, North Dakota
- Leading scorer in junior college at 25.0 points per game on 45.4 percent shooting in 2014-15
- Shot 36.7 percent (77-of-210) from 3-point range and 85.2 percent (195-of-229) from the free throw
- Averaged 4.0 rebounds and 3.4 assists per game, and recorded 46 steals in 30 games
- Reached double figures in every game and had a season-high 55 points against North Dakota State College of Science
- Had 22 games of 20 points or more and seven games with 30 or more points
- Played for coach Cory Fehringer at Williston
- Started 28 of 38 contests and led Williston to a school-record 25 regular season wins and a national ranking of No. 14
- Region 13 Division I NJCAA All-Region Team
- Honorable Mention All-American by NJCAA
- Previously attended Allan Hancock College in Santa Maria, California
- Averaged 26.5 points per game
- Shot 44.1 percent from the field, 37.0 percent from 3-point range and 84.0 percent from the free
- Attended Grover Cleveland High in Reseda, California and Boys & Girls High School in New York City
- Shot 87.5 percent from the field
- Averaged 2.6 points and 1.7 rebounds per game
- Had season-ending right knee surgery on Jan. 12 to heal a ruptured prepatellar bursa

							Myers, I	eyvon												
			Total	1	3-Point	:	F-Throw	s		Rebo	unds								Scori	ng
Season	gp-gs	min/avg	fg-fga	pct	fg-fga	pct	ft-fta	pct	off	def	tot	avg	pf	fo	ast	to	blk	stl	pts	avg
2015-16	29-4	249/8.6	21-59	.356	9-29	.310	18-23	.783	4	18	22	0.8	23	0	15	16	0	7	69	2.4
TOTAL	29-4	249/8.6	21-59	.356	9-29	.310	18-23	.783	4	18	22	0.8	23	0	15	16	0	7	69	2.4







TARIK PHILLIP 6-3 | 195 | G | Sr. Independence CC Queen City Prep (N.C.) Brooklyn, N.Y.

Tarik Phillip Highs

	269	ison	La	reer
Minutes	34	Oklahoma/2-20	34	Oklahoma/2-20-16
Points	22	Iowa State/2-22	22	Iowa State/2-22-16
Rebounds	5	three times	5	four times
Assists	10	Stetson/11-20	10	Stetson/11-20-15
Turnovers	6	Stephen F. Austir	n/3-18 6	Stephen F. Austin/3-18-16
Blocks	3	TCU/3-10	3	TCU/3-10-16
Steals	4	two times	5	Kansas State/2-11-15
FGM	6	three times	6	three times
FGA	11	Texas/2-16	11	Texas/2-16-16
FG% 1.000	(2-2)	TCU/1-4	1.000 (2-2)	four times
3FGM	6	Iowa State/2-22	6	Iowa State/2-22-16
3FGA	8	Iowa State/2-22	8	Iowa State/2-22-16
3FG% 1.000	(2-2)	Marshall/12-17	1.000 (2-2)	Marshall/12-17-15
FTM	8	Texas Tech/1-23	8	two times
FTA	9	three times	9	three times
FT% 1.000	(4-4)	two times	1.000 (8-8)	LSU/12-4

• Has appeared in 69 games at WVU

West Virginia (2015-16)

- Appeared in all 35 contests
- Averaged 9.3 points and 2.5 rebounds per game
- Shot 41.7 percent from the field and 40.9 percent from 3-point range
- Shot 70.5 percent from the free throw line with a team-leading 103 made free throws
- Had 98 assists and 53 steals
- Averaged 22.3 minutes per game off the bench
- Was eighth in the Big 12 in steals per game (1.51)
- Finished 14th in the Big 12 in free throw percentage
- Finished with 13 points and three blocks against TCU in the Big 12 Championship
- Scored 11 points at Baylor
- Had 13 points against Texas Tech
- Scored a career-high 22 points, including 6-of-8 from 3-point range, against lowa State
- Posted a team-high 17 points against Oklahoma
- Had 19 points and four assists at Texas
- Scored II points at Kansas
- Had nine points and seven assists in the win at Iowa State
- Had 15 points at Florida, including three 3-point field goals
- Scored 20 points, including eight points in the final 58 seconds, in the win at Texas Tech
- Had seven points, five rebounds, two assists, one block and three steals at Oklahoma
- Scored a career-high 18 points with three assists in the win at TCU
- Posted 14 points, including the go-ahead basket, in the double-overtime win at Kansas State
- Scored 12 points at Virginia Tech
- Had nine points and five assists against Eastern Kentucky
- Scored 11 points with four assists against Marshall
- Had 10 points and four assists against UL Monroe
- Scored five points in games against Richmond and San Diego State in Las Vegas
- Registered a career-high 10 assists against Stetson

West Virginia (2014-15)

- Appeared in 34 games as a sophomore
- Averaged 4.1 points per contest
- Shot 46.9 percent from the field
- Averaged 12.9 minutes per game
- Had 28 assists and 38 steals
- Had six points and four rebounds against Maryland in the NCAA Tournament
- Scored nine points against Buffalo in the NCAA Tournament, including a late 3 to help seal the win
- Had eight points with three assists against Oklahoma State
- · Scored a season-high 13 points at Kansas

							Phillip,	ıarık												
			Total		3-Point		F-Throw	s		Rebo	unds								Scorii	ng
Season	gp-gs	min/avg	fg-fga	pct	fg-fga	pct	ft-fta	pct	off	def	tot	avg	pf	fo	ast	to	blk	stl	pts	avg
2014-15	34-0	439/12.9	45-96	.469	6-28	.214	42-61	.689	21	30	51	1.5	49	0	28	33	2	38	138	4.1
2015-16	35-0	782/22.3	93-223	.417	36-88	.409	103-146	.705	24	63	87	2.5	87	3	98	71	9	53	325	9.3
TOTAL	69-0	1221/17.7	138-319	.433	42-116	.362	145-207	.700	45	93	138	2.0	136	3	126	104	11	91	463	6.7











Logan Routt HighsSeason

Points Rebounds Assists Turnovers Blocks Steals

FGM FG%

3FGM 3FGA 3FG% FTM

West Virginia (2015-16)

• Sat out his freshman season from competition


- Tallied 1,089 career points at Cameron High
- Scored 493 points as a senior
- Averaged 20 points, four assists, 14 rebounds and six blocks per game
- Set school records for blocks in a season (146) and career (325)
- Shot 66 percent from the field
- Had 22 double-doubles and three triple-doubles
- Mason-Dixon Co-Player of the Year
- Named an OVAC All-Star and North-South All-Star
- All-State Class A First Team
- All-USA Today Team Second Team selection
- Played for coach Chad Clutter
- Played AAU basketball for the West Virginia Reign
- Was a three-year starter at quarterback
- Captain who was named honorable mention all-state
- Recorded 13 wins as a starter
- Played baseball for three years in high school
- Earned OVAC First-Team honors
- Was OVAC Player of the Year Runner-Up
- Had eight career home runs and hit .380 as a junior
- Earned third team all-state honors











Brandon Watkins Highs

	Sea	ason	Car	eer
Minute	es 17	two times	25	Marshall/12-14-13
Points	6	Kennesaw St./12-5	14	Kansas State/2-11-15
Rebou	ınds 6	Kennesaw St./12-5	- 11	Marshall/12-14-13
Assists	1	four times	2	two times
Turno	vers 2	TCU/1-4	4	Marshall/12-14-14
Blocks	2	TCU/1-4	5	Texas/1-13-14
Steals	1	TCU/1-4	2	three times
FGM	3	Kennesaw St./12-5	6	two times
FGA	4	Kennesaw St./12-5	- 11	Texas/3-13-14
FG%	1.000 (1-1)	three times	1.000 (3-3)	Kansas/2-8-14
3FGM	0		0	
3FGA	0		0	
3FG%	.000		.000	
FTM	2	Florida/1-30	2	five times
FTA	2	two times	4	TCU/1-4-14
FT%	1.000 (2-2)	Florida/1-30	2-2 (1.000)	three times

• Has played in 78 career games, making one start

West Virginia (2015-16)

- Played in 23 contests
- Scored 14 points and grabbed 24 rebounds
- Blocked six shots
- Missed the first six games recovering from off-season knee surgery
- Scored two points at Florida
- Had two points and two rebounds against Oklahoma State
- Grabbed five rebounds and had two blocks in the win at TCU
- · Scored six points with six rebounds in his first game back against Kennesaw State

West Virginia (2014-15)

- Named to the Academic All-Big 12 Men's Basketball Second Team
- Played in 23 games before a knee injury sidelined him for the remainder of the season
- Averaged 1.9 points and 1.4 rebounds per game
- Blocked 14 shots
- Finished with a career-high 14 points and nine rebounds in 17 minutes in the win over Kansas State
- Had two blocks at Oklahoma
- Scored two points against Texas Tech
- Had four points and four rebounds at Texas Tech
- Finished with six points and eight rebounds in seven minutes at TCU
- Had five points against Marshall
- Scored two points at Northern Kentucky
- Missed the first seven games due to illness
- Returned for the LSU game and finished with two points and two blocks

West Virginia (2013-14)

- Played in 32 games, making one start
- Averaged 11.3 minutes per game
- Averaged 2.7 points and 2.8 rebounds per contest
- Shot 45.2 percent from the field
- Led West Virginia in blocks with 24
- Team-highs of 10 points and seven rebounds against Texas in Big 12 Championship
- Scored four points against TCU
- Grabbed five rebounds against lowa State
- Had six rebounds, five blocks and four points against Texas
- Finished with five points and eight rebounds at Texas Tech
- Made his first career start vs. William & Mary, finished with two points and four rebounds
- Had eight rebounds, three blocks and two steals in 16 minutes against Purdue
- Named Most Outstanding Player of the Chesapeake Energy Capital Classic
- First career double-double with 12 points and 11 rebounds against Marshall

						1	Watkins, B	rando	n											
			Total		3-Point		F-Throw	s		Rebo	unds								Scori	ng
Season	gp-gs	min/avg	fg-fga	pct	fg-fga	pct	ft-fta	pct	off	def	tot	avg	pf	fo	ast	to	blk	stl	pts	avg
2013-14	32-1	361/11.3	38-84	.452	0-0	.000	9-25	.360	38	51	89	2.8	78	3	10	10	24	11	85	2.7
2014-15	23-0	154/6.7	19-41	.463	0-0	.000	6-14	.429	21	12	33	1.4	27	0	4	15	14	5	44	1.9
2015-16	23-0	125/5.4	6-18	.333	0-0	.000	2-6	.333	10	14	24	1.0	30	0	4	10	6	1	14	0.6
TOTAL	78-1	640/8.2	63-143	.441	0-0	.000	17-45	.378	69	77	146	1.9	135	3	18	35	44	17	143	1.8













Lamont West Highs

Seasor

Points Rebounds Assists Turnovers Blocks Steals FGM FGA FG% 3FGM 3FGA 3FG% FTM

Minutes

West Virginia (2015-16)

• Sat out his first season from competition

In High Schoo

- Averaged 17.8 points, 7.7 rebounds, 1.4 assists and 2.6 blocks per game at Miller Grove High in Lithonia, Georgia
- Shot 59 percent from the field and 73 percent from the free throw line
- Led Miller Grove to a 27-4 record and a 14-0 mark in Region 6-AAAAA, falling shy of the Class AAAAA state championship
- Had double-doubles with 11 points and 12 rebounds against Druid Hills and 14 points and 10 rebounds against Southwest DeKalb
- Played for coach Sharman White
- Earned a spot on the 2015 DeKalb County Boys' All-Star team
- Earned Class AAAAA Georgia All-State Honorable Mention honors
- Previously attended Withrow High in Cincinnati, the same school as current Mountaineer Devin Williams







Official Basketball Box Score -- Game Totals -- Final Statistics WVU Tech vs West Virginia 10-29-16 6:00 p.m. at King Coal/Beckley Arena, Beckley, W.Va

WVU Tech 56

		Total	3-Ptr		Rel	oour	ıds			1				
##	Player	FG-FGA	FG-FGA	FT-FTA	Off	Def	Tot	PF	TP	Α	TO	Blk	Stl	Min
01	Kincaid, Ra'Shaud *	1-5	0-3	0-0	0	0	0	4	2	1	5	0	0	23
03	Arrey, Junior *	4-9	0-2	5-8	0	0	0	1	13	1	1	0	2	34
05	Boone, Elisha *	0-2	0-0	0-0	0	1	1	1	0	0	3	0	0	4
24	Atkins, Ryan *	7-16	0-2	3-7	1	5	6	2	17	2	8	0	1	31
44	Gnagbo, Patrick *	1-1	0-0	0-0	1	0	1	4	2	0	0	0	0	13
02	Fox, Will	1-2	0-1	0-0	0	2	2	0	2	2	1	0	1	15
11	Banks, Kievonn	1-3	0-0	4-7	0	5	5	3	6	0	4	0	1	27
14	Schoolcraft, Cole	1-3	0-1	1-2	1	3	4	3	3	3	4	0	1	21
21	Garcia, Enson	3-5	1-2	2-3	0	2	2	4	9	3	3	0	0	20
33	Daniels, Brent	1-3	0-1	0-0	0	1	1	3	2	0	4	0	0	12
	Team				3	1	4							
	Totals	20-49	1-12	15-27	6	20	26	25	56	12	33	0	6	200

FG % 1st Half: 9-26 34.6% 2nd half: 11-23 47.8% Game: 20-49 40.8% Deadball 3FG % 1st Half: 0-9 0.0% 2nd half: 1-3 33.3% Game: 1-12 8.3% Rebounds FT % 1st Half: 5-8 62.5% 2nd half: 10-19 52.6% Game: 15-27 55.6% 7

West Virginia 131

			Total	3-Ptr	9	Rel	bour	ıds							
##	Player		FG-FGA	FG-FGA	FT-FTA	Off	Def	Tot	PF	TP	A	TO	Blk	Stl	Min
02	Carter, Jevon	*	4-7	1-3	2-2	1	3	4	0	11	4	1	1	5	22
04	Miles Jr., Daxter	*	3-8	1-5	2-2	1	0	1	1	9	2	0	0	3	17
11	Adrian, Nathan	*	10-12	3-5	3-3	3	2	5	0	26	5	0	0	4	15
23	Ahmad, Esa	*	5-7	0-0	4-4	0	3	3	2	14	2	1	0	1	15
45	Macon, Elijah	*	1-1	0-0	0-0	1	0	1	2	2	2	0	0	0	9
00	Myers, Teyvon		3-6	0-1	1-2	2	0	2	1	7	3	0	0	0	13
03	Bolden, James		2-7	1-6	0-0	1	1	2	2	5	2	0	0	2	13
12	Phillip, Tarik		2-4	1-2	2-2	0	3	3	2	7	4	1	0	1	13
13	Long, James		3-6	3-6	0-0	0	0	0	1	9	0	0	0	0	15
14	Harler, Chase		2-6	0-3	0-0	0	0	0	1	4	2	0	0	1	14
15	West, Lamont		7-11	3-5	0-4	1	5	6	2	17	1	0	2	0	14
20	Watkins, Brandon		2-2	0-0	2-2	2	2	4	1	6	2	0	1	2	12
25	Bender, Maciej		1-2	0-1	3-6	4	2	6	3	5	1	2	0	1	15
50	Konate, Sagaba		4-6	0-0	1-2	4	6	10	4	9	0	5	3	1	13
	Team					1	1	2							
	Totals		49-85	13-37	20-29	21	28	49	22	131	30	10	7	21	200

FG % 1st Half: 24-41 58.5% 2nd half: 25-44 56.8% Game: 49-85 57.6% Deadball 3FG % 1st Half: 5-15 33.3% 2nd half: 8-22 36.4% Game: 13-37 35.1% Rebounds FT % 1st Half: 9-13 69.2% 2nd half: 11-16 68.8% Game: 20-29 69.0%

Officials: Bert Smith, Jeb Hartness, Craig Murley Technical fouls: WVU Tech-None. West Virginia-None.

Attendance: 3205

Score by periods	1st	2nd	Total
WVU Tech	23	33	56
West Virginia	62	69	131

Off In 2nd Fast **Points** Paint T/O Chance Break Bench WVUT 36 9 4 16 22 WVU 56 51 28 24 69