

BASKETBALL

WVU ATHLETIC COMMUNICATIONS PO Box 877 | Morgantown, WV 26507-0877 304.293.2821

WVVUSPORTS.com

2016-17 Schedule/Results

Date	Opponent	Television	Time/Results
N11	Mount St. Mary's	ROOT SPORTS	W/87-59
N14	Mississippi Valley State	ROOT SPORTS	W/107-66
N20	New Hampshire &	ROOT SPORTS	W/100-41
N24	vs. Illinois ^	ESPNU	W/89-57
N25	vs. Temple ^	ESPN2	L/77-81
N28	Manhattan &	ROOT SPORTS	W/108-61
D3	at Virginia	ESPNU	W/66-57
D7	vs. Western Carolina #	ROOT SPORTS	W/90-37
D10	VMI	ROOT SPORTS	W/90-55
D17	UMKC	ROOT SPORTS	W/112-67
D20	Radford	Nextar	W/84-57
D23	Northern Kentucky	ROOT SPORTS	W/92-61
D30	at Oklahoma State *	ESPN2	W/92-75
J3	at Texas Tech *	ESPNEWS	L/76-77 OT
J7	TCU *	ESPNU	W/82-70
J10	Baylor *	ESPN2	W/89-68
J14	at Texas *	ESPN2	W/74-72
J18	Oklahoma *	ESPN2	L/87-89 OT
J21	at Kansas State *	ESPN2	L/75-79
J24	Kansas *	ESPN	W/85-69
J28	Texas A&M \$	ESPN	W/81-77
J31	at Iowa State *	ESPN2	W/85-72
F4	Oklahoma State *	ESPNU	L/75-82
F8	at Oklahoma *	ESPN2	W/61-50
FII	Kansas State *	ESPN	W/85-66
F13	at Kansas *	ESPN	L/80-84 OT
F18	Texas Tech *	ESPN2	W/83-74 20T
F20	Texas *	ESPN	W/77-62
F25	at TCU *	ESPN	W/61-60
F27	at Baylor *	ESPNU	L/62-71
M3	lowa State *	ESPN2	7:00 p.m.
M8-11	Phillips 66 Big 12 Champ.	ESPN/ESPN2/ESPNU	TBA

& NIT Season Tip-Off, Morgantown, W.Va. NIT Season Tip Off, Barclays Center, Brooklyn, N.Y.

- # Charleston W Va
- s SEC/Big Challenge
- Big 12 Conference game
- All Times Fastern

WVU Athletic Communications

Asst. Athletic Director/Comr	municationsBryan Messerly
Email	bryan.messerly@mail.wvu.edu
Phone	
Twitter	@wvusidmess/@wvuhoops
Web	WVUsports.com





Game 31 - Iowa State

DATE: Friday, March 3, 2017 LOCATION: WVU Coliseum (14,000) in Morgantown, W.Va. TIPOFF: 7:00 p.m. ET SERIES: Iowa State leads 5-4 TV: ESPN2 (Jon Sciambi and Mark Plansky)



No. 12/13 West Virginia Mountaineers (23-7, 11-6)

No. 24/24 Iowa State RADIO: Mountaineer Sports Network from IMG (Tony Caridi & Jay Jacobs) Sirius/XM 84 OFFICIALS: Announced on game day Cyclones (20-9, 12-5)

No. 10 WVU Wraps Up Regular Season Against No. 24 Iowa State

- Friday is Senior Night for Nathan Adrian, James Long, Teyvon Myers, Tarik Phillip and Brandon Watkins. Head student manager Tyler Cheng and student athletic trainer Daniel Hepner will also be recognized.
- WVU will earn a No. 2 seed with a win over lowa State in next week's Phillips 66 Big 12 Championship. If WVU falls to the Cyclones, WVU will either be a No. 3 or No. 4 seed, depending on Baylor's game at Texas on Saturday.
- . WVU is 32-22 in March under Bob Huggins, and WVU is 47-29 in its last 76 games in the month of March.
- WVU has recorded its 31st 20-win season in school history. Bob Huggins now has 28 20-win seasons in 35 years as a head coach. He has led WVU to seven 20-win seasons in his 10 years as a head coach at WVU.
- Bob Huggins became the 10th NCAA Division I head coach to win 800 games on Dec. 17 against UMKC.
- Bob Huggins is in ninth place all-time on the NCAA Division I winningest coaches list. His record now stands at 814-328. Huggins trails Rollie Massimino by two wins and Jim Phelan by 16 wins.
- Huggins is the third-winningest active Division I coach behind Mike Krzyzewski and Jim Boeheim.
- Last season, WVU won 13 Big 12 games and 11 two years ago. WVU is 35-18 in the Big 12 in the last two-plus seasons.
- West Virginia is 104-75 under Bob Huggins in conference regular season games (Big 12 and Big East).
- . Bob Huggins is 60-45 in Big 12 Conference games. He is 50-39 at WVU, and was 10-6 at Kansas State in 2006-07.
- West Virginia is 118-32 at the WVU Coliseum under Bob Huggins, including a 61-28 mark in league games.
- WVU is 527-152 (.781) all-time at the WVU Coliseum and 159-38 at the WVU Coliseum in the last 13 seasons.
- Bob Huggins has wins over 37 ranked teams at WVU, including 14 wins over Top 10 teams and three over No. 1.
- WVU became the first team since Indiana in 2011-12 to beat No. 1 and No. 2 in the same season.
- WVU is the fourth team in AP history to beat an AP No. 1 and AP No. 2 by least 15 points each in a single season. .
- ٠ WVU's 21-point win over No. 1 Baylor was the eighth-largest margin victory ever against a No. 1-ranked AP team.
- WVU is 6-3 in its last nine games vs. AP Top 25 teams, with two wins over No. 1, one vs. No. 2 and two wins over No. 6.
- Jevon Carter became West Virginia's 51st 1,000-point scorer on Monday. He has scored 111 points and has grabbed 45 rebounds over the last six games, shooting 50 percent or better in four of those six games.
- WVU has had seven different players lead the team in scoring in Big 12 games this season.
- WVU leads the country in turnover margin (9.2), turnovers forced (21.4) and steals (10.9). WVU ranks third in scoring margin (17.2), fourth in offensive rebounds (14.4), 14th in assists (17.0) and 16th in scoring offense (83.7).
- WVU's plus/minus leaders are Tarik Phillip (+350), Jevon Carter (+349) and Nathan Adrian (+317).
- WVU is averaging 41.2 deflections per game, while averaging 35.4 deflections in Big 12 Conference games.
- The Mountaineers forced a school record 40 turnovers against Manhattan on Nov. 28.
- All but eight Mountaineer opponents have had at least 18 miscues this year, including three with more than 30.
- Baylor's 29 turnovers were the most forced by WVU in a league game in 24 years (30 vs. St. Bonaventure in 1992).
- The Mountaineers are forcing their opponents to turn it over on 28.5 percent of their possessions, tops in the country.
- WVU has nearly forced more turnovers (643) than its opponents have made field goals (666).
- WVU has attempted 347 more shots than its opponents this season 1,916 to 1,569.
- WVU finished in second place in the Big 12 Conference regular season and postseason tournament last season.
- The Mountaineers have been ranked 77 weeks in the AP poll under Bob Huggins, including 31 weeks in the AP Top 10. Huggins has had WVU ranked more weeks than any other coach in school history.
- Dating back to last year, WVU has been ranked for 33 consecutive weeks in the AP poll and 50 of the last 53 weeks in • the AP rankings. WVU has been ranked 53 consecutive weeks in the USA Today Coaches poll.
- The Mountaineers have won 58 of their last 59 games when holding opponents to 69 points or less. •
- WVU is 179-30 under Huggins when holding opponents to 69 points or less. WVU has won 68 of its last 70 and 124 of its last 135 games when holding opponents under 69 points.
- West Virginia has made at least one 3-point field goal in 588 consecutive games.
- West Virginia has allowed its opponent to shoot 50 percent or better only 57 times under Bob Huggins (341 games). •
- West Virginia is 60-3 under Bob Huggins when shooting 50 percent or better from the field.
- West Virginia is 174-32 under Bob Huggins when leading at halftime. •

.

- West Virginia is 182-19 under Bob Huggins when leading by 10 or more points in a game.
- West Virginia is 154-11 under Bob Huggins when posting a higher shooting percentage than its opponent.
 - The Mountaineers are 166-32 under Bob Huggins when scoring 70 or more points in a game.
- West Virginia is 163-40 under Bob Huggins when outrebounding its opponent.
- WVU is 22-12 all-time on March 3 and 214-159 all-time in the month of March.

Bob Huggins

- Huggins is WVU's 21st head basketball coach. .
- Huggins is a Morgantown native and a 1977 graduate of • West Virginia University.
- Huggins has won 814 games in 35 seasons as a head . coach.
- Huggins ranks third in total victories among active . Division I head coaches.
- Huggins ranks ninth among the NCAA's all time winningest coaches.
- Huggins' teams have participated in postseason play in 30 of 34 seasons, including 22 NCAA Tournaments.
- His squads have won 20 or more games in all but seven of his 35 campaigns, including 30 or more twice.
- Huggins averages 23.3 victories a season. .
- Huggins has made two NCAA Final Fours and four NCAA Elite Eight appearances.
- Huggins has been named national coach of the year six times
- Huggins' teams have finished in the Top 10 final rankings . nine times.
- Huggins has coached 12 All-Americans and 64 allconference selections.
- Huggins has coached 18 NBA draft picks, including six first . round selections and four lottery picks.
- Huggins has won 13 conference regular season titles.
- Huggins has won 10 conference tournament titles.
- Huggins has led West Virginia to seven NCAA Tournament appearances.

Year-Bv-Year

	I'uli D	<i>ioui</i>	
Year	School	Position	Record
1977-78	West Virginia	Grad. Assistant	12-16
1978-79	Ohio State (NIT)	Assistant Coach	19-12
1979-80	Ohio State (NCAA)	Assistant Coach	21-8
1980-81	Walsh College	Head Coach	14-16
1981-82	Walsh College (NAIA)	Head Coach	23-9
1982-83	Walsh College (NAIA)	Head Coach	34-1
1983-84	UCF	Assistant Coach	15-13
1984-85	Akron	Head Coach	12-14
1985-86	Akron (NCAA)	Head Coach	22-8
1986-87	Akron (NIT)	Head Coach	21-9
1987-88	Akron	Head Coach	21-7
1988-89	Akron (NIT)	Head Coach	21-8
1989-90	Cincinnati (NIT)	Head Coach	20-14
1990-91	Cincinnati (NIT)	Head Coach	18-12
1991-92	Cincinnati (NCAA)	Head Coach	29-5
1992-93	Cincinnati (NCAA)	Head Coach	27-5
1993-94	Cincinnati (NCAA)	Head Coach	22-10
1994-95	Cincinnati (NCAA)	Head Coach	23-11
1995-96	Cincinnati (NCAA)	Head Coach	28-5
1996-97	Cincinnati (NCAA)	Head Coach	26-8
1997-98	Cincinnati (NCAA)	Head Coach	27-6
1998-99	Cincinnati (NCAA)	Head Coach	27-6
1999-00	Cincinnati (NCAA)	Head Coach	29-4
2000-01	Cincinnati (NCAA)	Head Coach	25-10
2001-02	Cincinnati (NCAA)	Head Coach	31-4
2002-03	Cincinnati (NCAA)	Head Coach	17-12
2003-04	Cincinnati (NCAA)	Head Coach	25-7
2004-05	Cincinnati (NCAA)	Head Coach	25-8
2006-07	Kansas State (NIT)	Head Coach	23-12
2007-08	West Virginia (NCAA)	Head Coach	26-11
2008-09	West Virginia (NCAA)	Head Coach	23-12
2009-10	West Virginia (NCAA)	Head Coach	31-7
2010-11	West Virginia (NCAA)	Head Coach	21-12
2011-12	West Virginia (NCAA)	Head Coach	19-14
2012-13	West Virginia	Head Coach	13-19
2013-14	West Virginia (NIT)	Head Coach	17-16
2014-15	West Virginia (NCAA)	Head Coach	25-10
2015-16	West Virginia (NCAA)	Head Coach	26-9
2016-17	West Virginia	Head Coach	23-7
Overall	35th Season		814-327

Bv The Numbers

2 - Appearances in the NCAA Final Four (1992, 2010)

3 - Times earning the Ray Meyer Award as the Conference USA Coach of the Year (1997-98, 1998-99, 1999-00); also named the Conference USA Coach of the Decade

4 - Appearances in the NCAA Elite Eight (1992, 1993, 1996, 2010)

5 - Conference Players of the Year (Danny Fortson - 1996 and 1997; Kenyon Martin - 2000; Steve Logan 2001 and 2002)

6 - Times named National Coach of the Year (1991-92 - Hoop Scoop, 1992-93 - Playboy, 1997-98 - Basketball Times, 1999-2000 - The Sporting News, 2001-02 - ESPN.com, 2014-15 - Jim Phelan Award)

7 - Number of NCAA appearances at West Virginia (2008, 2009, 2010, 2011, 2012, 2015, 2016)

9 - Top-10 final poll rankings

10 - Conference tournament titles

12 - Number of All-Americans in coaching tenure (Bobby Brannan - 1998, Da'Sean Butler - 2010, Danny Fortson 1995-1997, DerMarr Johnson - 2000, Kevin Jones - 2012, Steve Logan - 2001-2002, Kenyon Martin - 1999-2000, Pete Mickeal - 2000, Ruben Patterson - 1998, Juwan Staten - 2015, Nick Van Exel - 1993, Dontonio Wingfield · 1994)

13 - Conference regular season titles

14 - Consecutive NCAA Tournament appearances at Cincinnati (1992-2005

18 - NBA Draft picks, including six first round selections and four lottery picks (Marcel Boyce - 1987; Corie Blount and Nick Van Exel - 1993; Dontonio Wingfield - 1994; Danny Fortson - 1997; Ruben Patterson - 1998; Melyin Levett - 1999; Kenyon Martin, DerMarr Johnson and Pete Mickeal - 2000; Kenny Satterfield - 2001; Steve Logan - 2002; Jason Maxiell - 2005; James White - 2006; Joe Alexander - 2008; Bill Walker - 2008; Da Sean Butler and Devin Ebanks - 2010)

22 - NCAA Tournament appearances

28 - Number of 20-win seasons in his 35 years as a head coach, including 16 seasons of 25 wins or more

30 - Postseason appearances; 22 NCAA appearances, six NIT appearances (two at Akron; two at Cincinnati; one at Kansas State; one at West Virginia) and two NAIA

64 - All-Conference selections in Division I (43 at Cincinnati; three at Akron; two at Kansas State; 16 at West Virginia)

	EST ALL-TIME DIVISION I	
	Coach	Wins
1.	Mike Krzyzewski	1,066
2.		902
3.	Jim Boeheim	901
4.	Dean Smith	879
5.	Adolph Rupp	876
6.	Jim Calhoun	873
7.	Jim Phelan	830
8.	Rollie Massimino	816
9.	Bob Huggins	814
10.	Roy Williams	808
11.	Eddie Sutton	806
12.	Lefty Driesell	786
13.	Lute Olson	780
14.	Lou Henson	779
15.	Rick Pitino	768
16.	Ed Diddle	759
17.	Henry Iba	755
18.	Bo Ryan	747
19.	Phog Allen	746
20.	John Chaney	741

Milestone Wins

91-59

65-56

79-69 102-77

69-56

80-54 81-60

90-53

81-52 74-65

90-52

95-43 77-54

63-62

70-68

83-69

112-67

1 - at Oberlin (11/22/80)
50 - vs. Mercyhurst (1/6/83) 100 - vs. Tennessee Tech (2/10/86)
150 - vs. Stephen F. Austin (12/3/88)
200 - vs. Xavier (1/30/91)
250 - vs. DePaul (1/30/93)
300 - at Dayton (Ì/26/95)
350 - vs. DePaul (2/1/97)
400 - vs. UNC Wilmington (12/30/98)
450 - vs. Youngstown State (12/20/00)
500 - vs. Boston University (3/15/02)
550 - vs. Jackson State (12/20/04)
600 - at Canisius (12/22/07)
650 - vs. Marquette (12/29/09)
700 - vs. Missouri State (12/22/11)
750 - vs. NC State (12/20/14) 800 - vs. UMKC (12/17/16)
000 VS. UIVINC (IZ/11/10)

R	v Sc	ho	nl
Ð	/ 06	Πυ	U

School	Tenure	Won	Lost	Pct.	
Walsh	3 years	71	26	.732	
Akron	5 years	97	46	.678	
Cincinnati	16 years	399	127	.759	
Kansas State	1 year	23	12	.657	
West Virginia	10 years	224	117	.660	

Coaching Honors

2014-15 Season Big 12 Coach of the Year National Coach of the Year (Jim Phelan Award) West Virginia State Sportswriters Coach of the Year NABC District 8 Coach of the Year 2009-10 Season West Virginia State Sportswriters Coach of the Year Big East Tournament Champions 2008-09 Season West Virginia State Sportswriters Coach of the Year 2007-08 Season West Virginia State Sportswriters Coach of the Year 2006-07 Season USBWA District VI Coach of the Year Big 12 Coach of the Year by the Kansas City Star 2004-05 Season Conference USA Coach of the Decade 2003-04 Season Conference USA Regular Season Champions Conference USA Tournament Champions 2001-02 Season Conference USA Regular Season Champions Conference USA Tournament Champions National Coach of the Year (ESPN.com) 2000-01 Season Conference USA Regular Season Champions 1999-00 Season Conference USA Regular Season Champions Conference USA Coach of the Year Ohio College Coach of the Year National Coach of the Year (The Sporting News) 1998-99 Season Conference USA Regular Season Champions Conference USA Coach of the Year 1997-98 Season Conference USA Regular Season Champions Conference USA Tournament Champions Conference USA Coach of the Year National Coach of the Year (Basketball Times) 1996-97 Season Conference USA Regular Season Champions 1995-96 Season Conference USA Regular Season Champions Conference USA Tournament Champions Mideast Coach of the Year (Basketball Times) Ohio College Coach of the Year 1994-95 Season Great Midwest Tournament Champions 1993-94 Season Great Midwest Tournament Champions 1992-93 Season Great Midwest Conference Season Champions Great Midwest Tournament Champions Great Midwest Conference Coach of the Year National Coach of the Year (Playboy) 1991-92 Season Great Midwest Conference Season Champions Great Midwest Tournament Champions Great Midwest Conference Coach of the Year District 4 Coach of the Year (USBWA) Ohio College Coach of the Year Midwest Coach of the Year (Basketball Times) National Co-Coach of the Year (Hoop Scoop) 1989-90 Season Metro Conference Coach of the Year 1985-86 Season Ohio Valley Conference Champions Ohio Valley Coach of the Year 1984-85 Season Ohio Valley Coach of the Year 1982-83 Season Mid-Ohio Conference Champions NAIA District Champions Mid-Ohio Conference Coach of the Year NAIA District 22, NAIA Area 6 Coach of the Year 1981-82 Season

Mid-Ohio Conference Champions Mid-Ohio Conference Coach of the Year

NAIA District 22 Coach of the Year





Probable Mountaineer Starters

No.	Name	Pos.	Ht.	Wt.	Cl.	Statistics
11	Nathan Adrian	F	6-9	235	Sr.	10.1 ppg, 6.0 rpg
45	Elijah Macon	F	6-9	240	Jr.	5.8 ppg, 3.5 rpg
4	Daxter Miles Jr.	G	6-3	200	Jr.	8.6 ppg, 2.0 rpg
2	Jevon Carter	G	6-2	200	Jr.	12.9 ppg, 4.9 rpg
12	Tarik Phillip	G	6-3	195	Sr.	9.4 ppg, 2.8 rpg

Mountaineers Off The Rench

moun	unieers off the b	CIILII				
No.	Name	Pos.	Ht.	Wt.	CI.	Statistics
23	Esa Ahmad	F	6-8	225	So.	11.7 rpg, 4.1 rpg
0	Teyvon Myers	G	6-2	185	Sr.	6.3 ppg, 1.3 rpg
15	Lamont West	F	6-8	215	r-Fr.	6.2 ppg, 2.0 rpg
20	Brandon Watkins	F	6-9	225	Sr.	5.0 ppg, 3.1 rpg
50	Sagaba Konate	F	6-8	250	Fr.	4.5 ppg, 2.8 rpg
3	James Bolden	G	6-0	160	r-Fr.	4.1 ppg, 1.0 rpg
25	Maciej Bender	F	6-10	240	Fr.	1.8 ppg, 1.4 rpg
13	James Long	G	5-11	180	Sr.	1.8 ppg, 0.3 rpg
14	Chase Harler	G	6-3	200	Fr.	1.4 ppg, 0.4 rpg
21	Logan Routt	F	6-11	250	r-Fr.	1.1 ppg, 1.1 rpg

Notes

133 games played - eighth most in school history Averaging 11.5 points, 5.8 boards in last 4 games Scored 11 points against Texas Tech Became WVU's 51st 1,000 point scorer on Monday Leads WVU with a +/- of +350 this season

Notes Career-high 27 points in win over No. 2 Kansas Career-high 16 points at Texas Career high 23 points vs. Texas on Feb. 20 Shooting 59.6 percent from the field 41 blocks most ever by a WVU freshman Scored 17 points in 10 minutes at Oklahoma Played for Poland in U20 European Champ. Career best 10 points against Manhattan Two-time W.Va. State Player of the Year Had four points against UMKC

Probable Iowa State Starters

No.	Name	Pos.	Ht.	Wt.	CI.	Statistics
33	Solomon Young	F	6-8	240	Fr.	4.5 ppg, 3.1 rpg
11	Monte Morris	G	6-3	175	Sr.	16.1 ppg, 4.6 rpg
15	Naz Mitrou-Long	G	6-4	203	Sr.	15.8 ppg, 4.7 rpg
21	Matt Thomas	G	6-5	193	Sr.	12.0 ppg, 4.0 rpg
30	Deonte Burton	G	6-5	250	Sr.	14.3 ppg, 6.4 rpg

Scouting Iowa State

- lowa State is 20-9 overall and 12-5 in the Big 12 following an 86-83 win over Oklahoma State on Tuesday in Ames.
- The Cyclones have won their last six games and seven of their last eight contests.
- lowa State is 5-5 on the road this season, including a 5-3 mark in Big 12 road games.
- Steve Prohm is in his second season at Iowa State with a 43-21 record. He is 147-50 in six years overall. •

Series Record Against Iowa State

- lowa State holds a 5-4 series advantage against West Virginia.
- The Mountaineers have won the last three in the series -- 85-72 at Iowa State on Jan. 31 this season, 97-87 in Morgantown last year and 81-76 in Ames last year.
- WVU's other win in the series was on Feb. 10, 2014. The Mountaineers posted a 102-77 victory over the 11th-ranked Cyclones in Morgantown. WVU has not scored more than 100 points in a conference game since then.
- All nine meetings have come since WVU joined the Big 12 in 2012. .
- The Mountaineers are 2-2 against Iowa State at the WVU Coliseum.
- Bob Huggins is 8-6 all-time against Iowa State (2-1 at Cincinnati, 2-0 at Kansas State and 4-5 at West Virginia).

WVU Basketball Tradition

- This is the 108th season and 114th year overall for West Virginia basketball, which began in 1903.
- The Mountaineers own a 1,725-1,066 all-time record in intercollegiate basketball competition, ranking the Mountaineers 23rd in wins among all Division I schools.
- WVU has earned 27 NCAA berths and 16 NIT trips since 1941, and has finished in the Top 25 19 times, including an amazing nine straight years from 1955-63.
- In the past 12 years, WVU has reached the NCAA Sweet 16 in 2015, NIT First Round in 2014, NCAA Second Round in 2012, NCAA Third Round in 2011, the NCAA Final Four in 2010, made the NCAA Tournament in 2009, reached the NCAA Sweet 16 in 2008, won the NIT in 2007, reached the NCAA Sweet 16 in 2006 and made it to the NCAA Elite Eight in 2005.
- In 1958, the Mountaineers finished the regular season ranked No. 1 in both polls and in 1959, West Virginia, led by All-America guard Jerry West, lost in the NCAA finals to California.
- West Virginia has had 11 first team All-Americans, headlined by West, who went on to become one of basketball's all-time greats with the NBA's Los Angeles Lakers.
- Most recently, Juwan Staten was named to the Lute Olson All-America team in 2015, Da'Sean Butler earned All-America first team honors in 2010 by John Wooden and Basketball Times and Kevin Jones earned All-America first team honors in 2012 by John Wooden.
- Besides West, some of basketball's biggest names have been affiliated with the Old Gold & Blue, including former Lakers coach and general manager Fred Schaus, former NBA President of Basketball Operations Rod Thorn and former Utah Jazz broadcaster and NBA Hall of Famer "Hot Rod" Hundley.
- West Virginia has played in four different home venues: the ROTC Armory (1903-15), The Ark (1916-27), Stansbury Hall (1928-69) and the WVU Coliseum (1970-present). When the WVU Coliseum was closed due to asbestos removal during the 1999-2000 season, WVU played home games in Charleston, Wheeling and Fairmont.

When West Virginia ...

Plays a home game: 15-2 Plays a road game: 6-4 Plays a game at a neutral site: 2-1 Plays a Big 12 game: 11-6 Plays a non-conference game: 12-1

Plays on Sunday: 1-0 Plays on Monday: 3-2 Plays on Tuesday: 4-1 Plays on Wednesday: 2-1 Plays on Thursday: 1-0 Plays on Friday: 3-1 Plays on Saturday: 9-2

Wears white uniforms: 12-4 Wears blue uniforms: 6-3 Wears gold uniforms: 5-0 Wears black uniforms: 0-0

Wins the tipoff: 9-5 Is ahead at halftime: 19-5 Is behind at halftime: 3-2 Is tied at halftime: 1-0 Plays an overtime game: 1-3 Leads by 10 or more points: 19-3 Trails by 10 or more points: 2-4 Leads entering the final minute: 23-2 Is behind entering the final minute: 0-5 Is tied entering the final minute: 0-0

Shoots 50% or better from the field: 5-0 Shoots less than 50% from the field: 18-7 Allows the opponent to shoot 50% or better: 0-3 Holds the opponent to less than 50%: 23-4 Outshoots the opponent: 17-1

Outrebounds the opponent: 13-5 Is outrebounded by the opponent: 7-2 Has the same number of rebounds as the opponent: 3-0 Outscores the opponent in bench scoring: 21-5 Is outscored by the opponent's bench: 2-2 Scores the same as the opponent's bench: 0-0

Shoots more free throws than the opponent: 15-2 Shoots fewer free throws than the opponent: 7-5 Shoots the same number of free throws as the opponent: 1-0 Commits more fouls than the opponent: 6-6 Commits fewer fouls than the opponent: 16-1 Commits the same number of fouls as the opponent: 1-0 Has more turnovers than the opponent: 0-4 Has fewer turnovers than the opponent: 23-3 Has the same number of turnovers as the opponent: 0-0

Scores less than 60 points: 0-0 Scores 60-69 points: 3-1 Scores 70-79 points: 2-4 Scores 80 or more points: 18-2 Allows the opponent less than 60 points: 8-0 Allows the opponent 60-69 points: 9-0 Allows the opponent 70-79 points: 6-3 Allows the opponent more than 80 points: 0-4

West Virginia In Its 23 Wins/7 Losses

WVU's field goal percentage: 47.3/43.2 WVU's free throw percentage: 68.1/69.0 WVU's 3-point field goal percentage: 36.4/34.0 WVU's free throw attempts/game: 25.5/22.6 WVU's offensive rebounds/game: 14.8/13.1 WVU's rebounds/game: 37.9/33.4 WVU's rebound margin/game: +3.3/-2.1 WVU's assists/game: 17.8/14.4 WVU's turnovers/game: 11.5/14.9 WVU's points/game: 86.1/76.0 Opponent's field goal percentage: 40.7/48.1 Opponent's points/game: 62.3/80.4 Opponent's turnovers/game: 23.1/16.0 Opponent's free throw attempts/game: 20.6/30.1

Wins are first, followed by losses





Last Year at Home

No. 14/12 West Virginia 97, No. 17/17 Iowa State 87 Feb. 22, 2016 • WVU Coliseum Moraantown, W.Va.

u 12 11	Player														
-			FG-FGA	FG-FGA	FT-FTA	Off	Def	Tot	PF	TP	Α	то	Blk	Stl	Mir
1	Nader, Abdel	f	7-16	5-10	4-4	2	5	7	2	23	2	4	0	1	38
	Niang, Georges	f	5-7	0-0	4-4	1	4	5	5	14	5	3	1	2	3
1	Morris, Monte	9	6-10	1-3	0-1	1	3	4	3	13	4	4	0	2	4
1	Thomas, Matt	g	4-11	4-10	2-2	0	3	3	3	14	1	2	0	1	3
0	Burton, Deonte	g	5-10	1-1	2-5	1	1	2	3	13	4	2	0	2	2
1	McKay, Jameel		4-6	0-0	2-2	1	4	5	5	10	0	0	2	0	2
13	Cooke, Hallice		0-1	0-0	0-0	0	0	0	0	0	0	0	0	0	0-
3	Ashton, Jordan		0-0	0-0	0-0	0	1	1	0	0	0	0	0	0	
	Team					2	0	2						-	
	Totals		31-61	11-24	14-18	8	21	29	21	87	16	15	3	8	20
			nd half: 16 nd half: 5	-35 45. -14 35		me: 3 me: 1			0.8% 5.8%						Deadt
				-14 35.		ne: 1			5.6% 7.8%						1
Ves	st Virginia 97 • 21-7/1	0-5													
			Total	3-Ptr		Rei	ooun	ds							
	Player		FG-FGA	FG-FGA	FT-FTA	Off	Def	Tot	PF	TP	А	то	Blk	Stil	Mi
1	Adrian, Nathan	f	3-6	1-3	2-4	3	0	3	3	9	2	2	0	0	2
3	Ahmad, Esa	6	1-2	0-0	0-2	0	1	1	1	2	1	1	1	0	-
	Williams, Devin		6-13	0-0	1-4	6	3	9	0	13	0	1	0	1	2
0	Myers, Tevvon	g	0-2	0-0	2-2	0	1	1	1	2	1	1	0	0	1
2	Carter, Jevon	9	1-4	0-2	0-0	1	4	5	3	2	3	0	0	1	2
1	Holton, Jonathan	9	3-7	0-2	1-1	5	5	10	2	7	0	1	0	1	2
4	Miles Jr., Daxter		1-2	1-2	0-0	0	0	0	2	3	3	1	0	2	1
	Paige, Jaysean		12-21	1-6	9-9	1	3	4	1	34	2	3	1	0	3
2	Phillip, Tarik		6-10	6-8	4-5	0	3	3	1	22	6	1	1	2	2
5	Macon, Elijah		1-2	0-0	1-2	0	2	2	0	3	1	0	1	0	1
0	Team		1-2	0-0	1-2	2	3	5	0	3		0		0	
_	Totals		34-69	9-23	20-29	18	25	43	14	97	19	11	4	7	20
						10	2.5	40	14	51	13		4	1	20
			nd half: 14			me: 3			9.3%						Deadt
				-9 44.			9-23		9.1%					R	tebou 6
1	T % 1st Half: 4-8 5	0.0% 2	nd half: 16	-21 76.	2% Gai	me: 2	20-29	68	9.0%						0
ffici	als: Doug Sirmons, Don Da	ilv. Bert S	mith												
	nical fouls: Iowa State-Niar	ig, George	s. West Vir	ginia-Carte	r, Jevon.										
	dance: 10683														
	Time: 9:05 End Time: 11:0 (ISU) fouled out with 0:43		og in the ge	m.o.											
	y (ISU) fouled out with 0:2														
	,,,														
lcor	e by periods	1st		otal					In	0		2nd	Fa		
owa	State	41		37			Point ISI I	s	Paint 38	T/C 9		Chanc 11	e Bra		Bend 10
	Virginia	49	48 9	97			WVII		40	9		22			69

Recap

West Virginia got a pair of career high scoring performances from bench players to knock off 17th-ranked Iowa State, 97-87, at the WVU Coliseum on ESPN's Big Monday.

Jaysean Paige scored 34 points and Tarik Phillip added 22, all six of his field goal attempts coming from three, to lead the 14th ranked Mountaineers to a season sweep of lowa State.

"It's a lot easier to get into pressure after you make shots," said West Virginia coach Bob Huggins, who tied Lefty Driesell and Cliff Ellis for ninth place in NCAA history with his 786th career victory. "I thought we moved the ball better, Tarik making shots really helped when we were struggling and Jaysean is back to where he's got a little bounce where he can finish a little better at the rim."

The Mountaineers' first big spurt happened with 4:25 remaining in the first half when Iowa State was leading, 35-34. West Virginia scored 15 of the game's next 19 points, 11 of those coming from Paige, to build its lead to 11 with 22 seconds left in the half.

The second big run began with 5:44 left in the game and the Mountaineers ahead by just two points following Abdel Nader's three.

Junior forward Devin Williams began the flurry with an easy basket off a pretty pass from Phillip, Paige scored on a driving layup and then Williams got two more when he rebounded Paige's missed three and scored dose to the basket.

Nader and Phillip exchanged threes and Jameel McKay threw down a dunk in transition off a nice feed from Georges Niang, but that was all Iowa State could score until Matt Thomas' three with 38 seconds left and West Virginia leading by 13.

Monte Morris, Nader, and Morris once again missed great looks at the basket when the Cyclones were trying to catch up with West Virginia late in the game.

Paige hit 12-of-21 shots, several of those coming on drives to the basket in the half court. The senior also made all nine of his free throws

Williams added 13 and nearly had another double-double with nine rebounds

Jonathan Holton pulled down 10 rebounds for West Virginia.

Notebook

- Paige's 34 points off the bench are a school record, edipsing Chris Leonard's 32 bench points scored in a game against St. Bonaventure on January 6, 1990.
- West Virginia's reserves outscored Iowa State's 69-10 the 69 points the second-most ever by the Mountaineers, falling two shy of the 71 points West Virginia's bench produced in a game against Wisconsin-Superior in 1981

Last Year at Iowa State

No. 14/12 West Virginia 81, No. 13/14 Iowa State 76 Feb. 2, 2016 • Hilton Coliseum

Ames. Iowa

r, Jevon J.r., Daxter n, Nathan id, Esa ms, Devin s, Teyvon , Jaysean o, Tarik ns, Brandon n, Elijah s t Halt: 13-30 t Halt: 0-4 t Halt: 7-9 e 76 • 16-6 , f	43.3% 0.0% 77.8%	2n	0-2 5-9 2-3 4-5 5-12 2-2 10-17 1-6 0-1 1-5 30-62 d half: 17	FG-FGA 0-1 0-3 1-2 0-0 0-0 1-1 1-2 1-2 0-0 0-0 0-0 4-11	0-0 1-2 0-0 1-2 7-7 0-0 2-2 6-9 0-0 0-0 0-0 17-22	Off 1 3 1 0 6 0 3 1 0 0 2 17	Def 0 2 3 12 0 3 2 0 1 0 1 0 26	1 5 4 3 18 0 6 3 0 1 2	PF 3 2 4 3 2 0 3 1 0 1	TP 0 11 5 9 17 5 23 9 0 2	A 0 1 0 2 1 0 7 0 0	TO 4 1 3 2 0 2 2 0 1	Bik 0 1 1 0 0 0 0 0 0 0	Sti 2 1 2 0 0 1 2 0 0 0	Mir 23 19 23 28 30 11 23 31 4 8
Jr., Daxter n, Nathan Id, Esa ms, Devin s, Teyvon , Jaysean b, Tarik ns, Brandon n, Elijah s t Half: 13-30 t Half: 7-9	0.0%	• • •	5-9 2-3 4-5 5-12 2-2 10-17 1-6 0-1 1-5 30-62 d half: 17	0-3 1-2 0-0 0-0 1-1 1-2 1-2 1-2 0-0 0-0 0-0 4-11	1-2 0-0 1-2 7-7 0-0 2-2 6-9 0-0 0-0 0-0 17-22	3 1 0 6 0 3 1 0 0 2	2 3 12 0 3 2 0 1 0	5 4 3 18 0 6 3 0 1 2	2 4 3 2 0 3 1 0	11 5 9 17 5 23 9 0	0 1 0 2 1 0 7 0	1 0 3 2 0 2 2 0	0 1 1 0 0 0 0 0 0	2 1 2 0 0 1 2 0	19 23 28 30 11 23 31 4
n, Nathan Id, Esa ms, Devin s, Teyvon , Jaysean o, Tarik ns, Brandon n, Elijah s t Half: 13-30 t Half: 7-9	0.0%	• •	2-3 4-5 5-12 2-2 10-17 1-6 0-1 1-5 30-62 ad half: 17	1-2 0-0 1-1 1-2 1-2 0-0 0-0 0-0 4-11	0-0 1-2 7-7 0-0 2-2 6-9 0-0 0-0 0-0 17-22	1 0 6 0 3 1 0 0 2	3 12 0 3 2 0 1 0	4 3 18 0 6 3 0 1 2	4 3 2 0 3 1 0	5 9 17 5 23 9 0	1 0 2 1 0 7 0	0 3 2 0 2 2 0	1 1 0 0 0 0 0 0	1 2 0 1 2 0	23 28 30 11 23 31
id, Esa ms, Devin s, Teyvon , Jaysean o, Tarik ns, Brandon n, Elijah s at Half: 13-30 at Half: 13-30 at Half: 7-9	0.0%	* * 2n 2n	4-5 5-12 2-2 10-17 1-6 0-1 1-5 30-62 d half: 17	0-0 0-0 1-1 1-2 1-2 0-0 0-0 0-0 4-11	1-2 7-7 0-0 2-2 6-9 0-0 0-0 0-0 17-22	0 6 0 3 1 0 0 2	3 12 0 3 2 0 1 0	3 18 0 6 3 0 1 2	3 2 0 3 1 0	9 17 5 23 9 0	0 2 1 0 7 0	3 2 0 2 2 0	1 0 0 0 0	2 0 0 1 2 0	28 30 11 23 31
ms, Devin s, Teyvon o, Jaysean o, Tarik ns, Brandon n, Elijah s t Half: 13-30 t Half: 0-4 t Half: 7-9	0.0%	* 2n 2n	5-12 2-2 10-17 1-6 0-1 1-5 30-62 d half: 17	0-0 1-1 1-2 1-2 0-0 0-0 0-0 4-11	7-7 0-0 2-2 6-9 0-0 0-0 17-22	6 0 3 1 0 0 2	12 0 3 2 0 1 0	18 0 6 3 0 1 2	2 0 3 1 0	17 5 23 9 0	2 1 0 7 0	2 0 2 2 0	0 0 0 0 0 0 0 0	0 0 1 2 0	30 11 23 31 4
s, Teyvon , Jaysean o, Tarik ns, Brandon n, Elijah s ti Half: 13-30 ti Half: 0-4 ti Half: 7-9	0.0%	2n 2n	2-2 10-17 1-6 0-1 1-5 30-62 d half: 17	1-1 1-2 1-2 0-0 0-0 4-11	0-0 2-2 6-9 0-0 0-0 17-22	0 3 1 0 0 2	0 3 2 0 1	0 6 3 0 1 2	0 3 1 0	5 23 9 0	1 0 7 0	0 2 2 0	0 0 0 0 0	0 1 2 0	11 23 31
, Jaysean b, Tarik ns, Brandon n, Elijah s t Half: 13-30 t Half: 0-4 t Half: 7-9	0.0%	2n	10-17 1-6 0-1 1-5 30-62 id half: 17	1-2 1-2 0-0 0-0 4-11	2-2 6-9 0-0 0-0 17-22	3 1 0 2	3 2 0 1 0	6 3 0 1 2	3 1 0	23 9 0	0 7 0	2 2 0	0 0 0	1 2 0	23
b, Tarik ns, Brandon n, Elijah s at Half: 13-30 at Half: 0-4 at Half: 7-9	0.0%	2n	1-6 0-1 1-5 30-62 d half: 17	1-2 0-0 0-0 4-11	6-9 0-0 0-0 17-22	1 0 0 2	2 0 1 0	3 0 1 2	1	9	7	2	0	2	31
ns, Brandon n, Elijah s t Half: 13-30 t Half: 0-4 t Half: 7-9	0.0%	2n	0-1 1-5 30-62 d half: 17	0-0 0-0 4-11	0+0 0+0 17-22	0 0 2	0 1 0	0 1 2	0	0	0	0	0	0	4
n, Elijah s at Half: 13-30 at Half: 0-4 at Half: 7-9	0.0%	2n	1-5 30-62	0-0 4-11	0+0	0	1	1							
t Half: 13-30 t Half: 0-4 t Half: 7-9	0.0%	2n	30-62 d half: 17	4-11	17-22	2	0	2	1	2	0	1	0	0	
s it Half: 13-30 it Half: 0-4 it Half: 7-9	0.0%	2n	id half: 17												
t Half: 13-30 t Half: 0-4 t Half: 7-9	0.0%	2n	id half: 17			17	26								
t Half: 0-4 t Half: 7-9	0.0%	2n		-32 53				43	19	81	17	15	2	10	200
t Half: 0-4 t Half: 7-9	0.0%	2n				ne: :	30-62	,41	1.4%						leadh
	77.8%			1-7 57.			4-11		5.4%						ebour
e 76 • 16-6,		20	d half: 10	-13 76.	9% Ga	ne: '	17-22	7	.3%						2
. Iomool				FG-FGA			Def		PF	TP	A	TO	Blk	Stl	Min
y, Jameel			3-5	0-0	1-4	4	0	4	4	7	0	4	2	0	30
r. Abdel		•	7-12	3-5	2-5	0	5	5	3	19	1	0	0	0	38
s. Monte			3-10	1-4	2-2	1	2	3	4	9	10	0	1	3	39
as. Matt			3-9	3-6	2-2	1	2	3	3	11	2	2	0	3	37
. Georges			8-16	3-6	1-2	0	2	2	3	20	1	8	0	0	33
e. Hallice			0-0	0-0	0-0	0	0	0	0	0	0	0	0	o	1
n. Jordan			1-1	1-1	0-0	0	0	0	0	3	0	0	0	0	5
n. Deonte			2-3	0-0	3-4	0	6	6	3	7	1	2	2	1	16
1						2	1	3							
6			27-56	11-22	11-19	8	18	26	20	76	15	16	5	7	200
t Half: 13-26	50.0%	2n	d half: 14	, I-30 46.1	7% Gai	ne: 1	27-56	41	1.2%						Deadb
t Half: 6-11														R	ebour
t Half: 5-6	83.3%	2n	id half: 6-	-13 46.3	2% Gai	ne: ·	11-19	57	.9%						3
	s, Monte as, Matt , Georges e, Hallice n, Jordan n, Deonte t Half: 13-26 t Half: 6-11 t Half: 5-6	, Monte as, Matt , Georges a, Hallice n, Jordan n, Deonte tHalt: 13-26 50.0% tHalt: 54.5% tHalt: 54.5% tHalt: 54.6%	s, Monte - as, Matt - , Georges - a, Hallice - n, Jordan - n, Deonte - s t Halt: 13-26 50.0% 2r t Halt: 6-11 54.5% 2r t Halt: 5-6 83.3% 2r	s, Monte - 3-10 as, Matt - 3-9 a, Georges - 8-16 b, Hallice - 0-0 r, Jordan - 1-1 n, Deonte - 2-3 c - 27-56 Half 13-26 50.0% 2/7-56 Half 13-26 50.0% 2/2 nd half: 5	Nonte - 3-10 1-4 3.9 3.6 3.6 3.6 Georges 8-16 3.6 0.0 Nation 1.1 1.1 1.1 n, Doctan 1.2 0.0 0.0 n, Jordan 1.1 1.4 1.4 1.3 2.756 11.22 0.0 1.4 1.4 1.4 1.4 1.4 1.4 1.5 5.05, 20 data 1.4.3 4.6 1.4 1.4 1.4 1.4 1.4 1.4 1.4	Monte - 3-10 1-4 2-2 as, Matt 3-9 3-6 2-2 Georges - 8-16 3-6 2-2 Georges - 8-16 3-6 2-2 Jandice 0-0 0-0 0-0 0-0 n, Jordan 1-1 1-1 0-0 3-4 pente 2-36 11-22 11-19 14 13-26 500% 22d hait 5-13 45.7% Hellt 54 3-26 201-84 5-14 45.7% Gardination	Nonte - 3-10 1-4 2-2 1 as, Matt 3-9 3-6 2-2 1 Georges 8-16 3-6 2-2 1 J, Hallice 0-0 0-0 0-0 0 0 n, Jordan 1-1 1-1 0 0 2 0 2 attribution 2-3 0-0 3-4 0 2 2 1 1 2 httl: 5-10 2-3 0-0 3-4 0 2 2 1 1 2 1 1 2 1 1 2 1 1 2 1 1 2 1 1 3 1 1 3 3 1 1 3 3 1 1 3 1 1 1 1 1 1 1 1 1 1 1 1 1 1 1 1 1 1 1	Nonte - 3-10 1-4 2-2 1 2 Georges - 3-9 5-6 2-2 1 2 Georges - 8-16 3-6 1-2 0 2 1 2 Nonto - 1-1 1-1 2 0 </td <td>Nonce - 3-10 1-4 2-2 1 2 3 2 2 1 2 3 3 5 2-2 1 2 3 3 5 2-2 1 2 3 3 5 2-2 1 2 3 3 5 2-2 1 2 3 3 5 5 5 5 5 5 5 5 5 5 6 3 6 2-2 1 2 3 3 6 6 6 6 6 6 7 6 7 7 6 7 7 6 7 7 6 7 7 6 7 <th7< th=""> 7 <th7< th=""> <th7< th=""></th7<></th7<></th7<></td> <td>$\begin{array}{c c c c c c c c c c c c c c c c c c c$</td> <td>$\begin{array}{c c c c c c c c c c c c c c c c c c c$</td> <td>$\begin{array}{c c c c c c c c c c c c c c c c c c c$</td> <td>$\begin{array}{c c c c c c c c c c c c c c c c c c c$</td> <td>$\begin{array}{c c c c c c c c c c c c c c c c c c c$</td> <td>$\begin{array}{c c c c c c c c c c c c c c c c c c c$</td>	Nonce - 3-10 1-4 2-2 1 2 3 2 2 1 2 3 3 5 2-2 1 2 3 3 5 2-2 1 2 3 3 5 2-2 1 2 3 3 5 2-2 1 2 3 3 5 5 5 5 5 5 5 5 5 5 6 3 6 2-2 1 2 3 3 6 6 6 6 6 6 7 6 7 7 6 7 7 6 7 7 6 7 7 6 7 <th7< th=""> 7 <th7< th=""> <th7< th=""></th7<></th7<></th7<>	$ \begin{array}{c c c c c c c c c c c c c c c c c c c $	$ \begin{array}{c c c c c c c c c c c c c c c c c c c $	$ \begin{array}{c c c c c c c c c c c c c c c c c c c $	$ \begin{array}{c c c c c c c c c c c c c c c c c c c $	$ \begin{array}{c c c c c c c c c c c c c c c c c c c $	$ \begin{array}{c c c c c c c c c c c c c c c c c c c $

Last PG - WV0 2nd-01:05, ISO 2nd-00:04. Largest lead - WVU by 7 2nd-00:09, ISU by 15 1st-09:31. WVU led for 10:18. ISU led for 26:30. Game was tied for 02:47.

Recap

Devin Williams scored 17 points and pulled down a career-high 18 rebounds to lead 14th-ranked West Virginia to an 81-76 victory over 13thranked Iowa State at Hilton Coliseum in Ames, Iowa.

The win was West Virginia's first-ever at Hilton and only the second against lowa State since joining the Big 12 four years ago. And Williams was a big reason why.

Midway through the second half Williams had as many rebounds as the entire Iowa State team, and the Mountaineers, playing their second game without suspended forward Jonathan Holton, outrebounded lowa State 43-26 with 17 of those boards coming on the offensive glass - six from Williams

Williams wasn't the only player who made big contributions.

Jaysean Paige scored a game-high 23 on 10-of-17 shooting, Daxter Miles Jr. tallied 11 and freshman Esa Ahmad had the most effective offensive game of his young career by scoring nine points on four-offive shooting, two of his field goals coming on thunderous baseline dunks

Perhaps the biggest shot of the night came from Nathan Adrian with 3:14 left in the game when lowa State was leading by five. 70-65. following a Monte Morris basket. Adrian took a pass from Tarik Phillip and nailed a wide open three on the wing to pull the Mountaineers to within two.

Another triple, this one coming from beyond the top of the key from Paige with 1:07 left, gave West Virginia a 75-74 lead.

At the other end, Morris left his jumper in the lane short, Williams pulled down the miss and Jameel McKay fouled him with 41 seconds left. Williams made both free throws to put West Virginia ahead by three

Again, Iowa State came down and got a good look at the basket but Georges Niang was unable to connect. Paige grabbed the rebound, got the ball to Phillip, who was fouled with 22 seconds left.

Phillip missed the front end of the one-and-one, but a hustling Williams tipped the basketball back to Phillip, who was immediately fouled by Morris with 19 seconds remaining.

This time Phillip made both free throws and then Williams hit two more following another Morris miss.

Notebook

- The victory was West Virginia's first road win this season against a ranked team and the first since knocking off 23rd-ranked Oklahoma State in February 2015 at Gallagher-Iba Arena.
- Devin Williams is the first Mountaineer to grab 18 rebounds since Kevin Jones had 18 vs. Kent State in 2011.
- lowa State had won 32 of its last 34 games at Hilton Coliseum (both losses were to Baylor).

Two Years Ago at Home

No. 17/16 Iowa State 74, No. 14/14 West Virginia 72 Jan. 10, 2015 • WVU Coliseum

Moraantown, W.Va.

-																
Iowa State	• 74 • 12-2/2-	0														
				Total	3-Ptr		Re	boun	ds							
## Player				FG-FGA	FG-FGA	FT-FTA	Off	Def	Tot	PF	TP	A	то	Blk	Stl	Min
22 Hogue	e, Dustin		f	4-5	1-1	2-3	0	5	5	5	11	3	1	0	0	31
31 Niang	Georges		f	6-12	2-2	2-4	1	4	5	4	16	1	2	0	0	32
11 Morris	, Monté		g	2-6	1-3	4-4	1	0	1	5	9	6	1	0	1	32
13 Dejea	n-Jones, Bryo	e	g	2-4	0-2	2-4	2	4	6	3	6	1	4	0	0	23
15 Long,	Naz		g	1-6	0-5	1-2	0	3	3	3	3	3	3	0	0	20
01 McKa	y, Jameel			3-3	0-0	0-2	2	5	7	3	6	0	3	5	0	18
02 Nader	, Abdel			6-11	1-3	6-6	3	4	7	2	19	0	2	1	0	26
21 Thoma	as, Matt			1-3	1-1	1-2	0	2	2	2	4	0	2	0	0	18
Team							0	4	4							
Totals				25-50	6-17	18-27	9	31	40	27	74	14	18	6	1	200
3FG % 1s FT % 1s		44.0% 25.0% 72.7%	21		I-25 56. I-9 44. I-16 62.	4% Ga		25-50 6-17 18-27	3	0.0% 5.3% 6.7%						Deadball ebounds 6
moor mg				Total	3-Ptr		Ro	houn	de							
## Plaver					FG-FGA	ET.ETA		Def		PF	тр	A	то	Blk	Sti	Min
	n, Jonathan		f	1-5	0-2	2-2	3	0	3	3	4	1	1	2	0	20
	ns. Devin		f	5-9	0-2	4-4	6	9	15	3	14	2	3	0	1	34
	ns, Devin 1. Juwan		g	7-17	1-3	8-12	1	2	3	0	23	4	1	0	2	33
	Jr., Daxter		9	1-5	1-3	0-12	1	0	1	1	3	0	0	0	1	16
	ie. Garv			3-9	2-6	1-4	0	1	1	3	9	0	2	0	1	24
	, Jaysean		g	2-9	2-6	4-4	2	1	3	5	10	0	1	0	1	13
	. Jevon			1-7	0-3	0-0	2	1	4	1	2	3	0	0	1	27
	r. Chase			1-3	1-3	0-0	0	0	0	0	- 2	0	0	0	0	3
	n, Nathan			0-2	0-2	0-0	0	3	3	3	0	0	0	1	1	11
12 Phillip				1-2	0-2	2-2	0	1	1	3	4	0	0	0	1	13
	ns. Brandon			0-0	0-0	0-0	0	0	0	1	4	0	1	0	0	2
	n. Eliiah			0-0	0-0	0-0	0	0	0	0	0	0	0	0	0	4
Team	i, Elijali			0.0	0.0	0.0	3	1	4	0	0	0	0	0	0	4
Totals			-	22-68	7-29	21-28	19	19	38	23	72	10	9	3	9	200
3FG % 1s FT % 1s	t Half: 3-6	36.1% 20.0% 50.0%	2r 2r	nd half: 9 nd half: 4 nd half: 18	-32 28. -14 28.	1% Ga 6% Ga	me:	22-68 7-29 21-28	3	2.4% 4.1% 5.0%			-	-		Deadball ebounds 3
Technical fou Attendance: Start Time: 8: Paige (WVU) Morris (ISU) 1 Hogue (ISU)	11 End Time: 10 fouled out with 0 fouled out with 0 fouled out with 0	0:28 2:00 left in :54.9 left in 1:21.7 left i	the the th	ginia-None e game. e game. ie game.												
Score by pe	riods	1:			otal					In	0		2nd	Fa		
Iowa State		3.			74			Point ISU	s	Paint 32	T/ 1		hanc 13	e Bre		Bench 29
West Virginia	3	3	2	40	72			WVU		32 18	1.		21			29 19
Last FG - ISU 2nd-00.29, WVU 2nd-00.55. Score ted. = 8 times. Largest last. = SU by 8 1 = 12.40, WVU by 3 2nd-18.48, Last chargest = 6 times. EXB of largest 2.40, WVU by 3 2nd-18.48, Last chargest = 6 times.																

Recap

Abdel Nader came off the bench to score 19 points and Georges Niang added 16 to lead 17th ranked lowa State to a 74-72 victory over 14th-ranked West Virginia at the WVU Coliseum.

West Virginia (14-2, 2-1) shot just 28.1 percent from the floor in the second half and 32.4 percent overall for the game, and during one key stretch late in the game was just 1 of 10 from the floor. However, the Mountaineers still managed to hang around because of their defense and free throw shooting.

West Virginia was 21 of 28 from the line and forced 18 Cyclone turnovers, but the Mountaineers were unable to cash in on those miscues scoring just 14 points.

Nader's 19 and a combined 10 points from Jameel McKay and Matt Thomas gave lowa State a 10-point advantage from its bench.

lowa State (12-2, 2-0) nearly led throughout, and the Cyclones had a couple of opportunities in the second half to blow it open, but the Mountaineers continued to hang around.

Trailing by eight with 10:35 to go, West Virginia scored seven in a row to pull within one, 53-52, with 8:25 remaining following a pair of Juwan Staten free throws

The Mountaineers tied it at 55 with 7:37 left, tied it again at 57 with 6:17 remaining, and took a one-point lead 14 seconds later when Gary Browne made one of two from the line. But McKay answered with a close one and two Nader free throws pushed the lowa State lead back to three, 61-58. Following a Staten layup, Nader nailed a big 3 at the other end to put the Cyclones up four, and then hit two more free throws to give Iowa State a six-point lead with 3:28 remaining.

Chase Connor came off the bench to bang in a 3 to reduce the deficit to three, 66-63, and the Mountaineers whittled Iowa State's lead down to one after Staten's three-point play made it 69-68 with 55 seconds left.

Browne came up with a steal on the inbound pass to give the Mountaineers the ball and Bob Huggins called timeout to draw up a play, but Staten stumbled while attempting to go to the rim, lost the ball near the baseline where Jonathan Holton picked it up, but was unable to convert a close one.

Naz Long did make his close one at the other end to put lowa State ahead by three with 29 seconds remaining. Two Holton free throws made it a one-point game before free throws by Nader and Long iced it for the Cyclones.



Double-Figure Scoring Games/2016-17

Double light Scoling Julies/Lolo II	
Jevon Carter23	
Esa Ahmad	
Nathan Adrian16	
Tarik Phillip13	
Daxter Miles Jr	
Teyvon Myers7	
Lamont West6	
Elijah Macon5	
Sagaba Konate	
Brandon Watkins	
James Bolden	
James Long	

Career Double-Figure Scoring Games

Jevon Carter	48
Daxter Miles Jr	40
Tarik Phillip	
Nathan Adrian	27
Esa Ahmad	
Elijah Macon	9
Teyvon Myers	8
Brandon Watkins	7
Lamont West	6
Sagaba Konate	3
James Bolden	1
James Long	1

20-Point Games/2016-17

Daxter Miles Jr	3
Jevon Carter	3
Nathan Adrian	.2
Esa Ahmad	.2
Lamont West	
Tarik Phillip	

Career 20-Point Games

Jevon Carter	3
Daxter Miles Jr	5
Tarik Phillip	3
Nathan Adrian	,
Fsa Ahmad	5
Lamont West	5

Double-Figure Rebounding Games/2016-17

Jevon Carter	
Nathan Adrian	
Brandon Watkins	
Elijah Macon	

Career Double-Figure Rebounding Games

Jevon Carter	
Brandon Watkins	
Nathan Adrian	. 2
Elijah Macon	. 2
-,	

Double-Doubles/2016-17

Career Double-Doubles	
Elijah Macon	
Brandon Watkins	
Nation Adian	
Nathan Adrian	
Jevon Carter	

levon Carter

2000	
Brar	ndon Watkins
Natl	han Adrian
	h Macon
Liiju	TT Mdcort

Pronunciation Guide

Thornanico	
Elijah Esa	uh-LIE-juh
Esa	É-sa
Jevon	Je-vohn
Lamont	luh-MAANT
Maciej	MAH-chai
Sagaba Tarik	
Last Names	
Ahmad	AAh-muhd

Ahmad	AAh-muho
Konate	Kuh-NUH-teh
Routt	Route

Winning Non-Conference Mark

- West Virginia finished with a winning non-conference mark for the 25th consecutive season.
- West Virginia is 133-32 against non-conference teams in regular season games in the last 13 seasons.
 - The last time WVU did not post a winning non-league record was 1990-91, when WVU went 4-4 outside of conference.
 - WVU is 102-26 in non-conference games under Bob Huggins.
 - WVU has finished with one loss during non-conference play in eight different seasons. They were: 1981-82 when West Virginia went 11-1 out of the Atlantic 10, 1957-58 when WVU lost only to Duke in going 11-1, 1996-97 when the Mountaineers were 7-1, losing the season opener at Minnesota, 2004-05 when WVU went 10-1 outside the Big East, 2006-07 when the Mountaineers went 12-1 with their only loss to Arkansas, 2009-10 when WVU was 11-1 with its only loss at Purdue, 2014-15 when the Mountaineers had a one point home loss to LSU, finishing 12-1 and in 2016-17 when WVU finished 12-1 with a four-point loss to Temple in Brooklyn, New York.
 - WVU has had one perfect non-conference regular season, 10-0, in 1997-98.

Year	Non-Conference Records Since 1990 (Regular season games only) Conference	Record
1990-91	Atlantic 10	
	Atlantic 10	
	Atlantic 10	
1993-94		8-2
1995-96	Big East	
	Big East	
	Big East	
1998-99	Big East	6-4
	Big East	
2000-01	Big East	
2001-02	Big East	
2002-03	Big East	
2003-04	Big East	
2004-05	Big East	
2005-06	Big East	9-4
2006-07	Big East	
2007-08	Big East	11-2
2008-09	Big East	11-2
2009-10	Big East	
2010-11	Big East	
2011-12	Big East	10-3
2012-13	Big 12	7-6
2013-14	Big 12	8-5
2014-15	Big 12	12-1
2015-16	Big 12	11-2
2016-17	Big 12	

In The Rankings

- West Virginia is ranked No. 10 in the Associated Press poll and No. 10 in the latest USA Today Coaches poll.
- The Mountaineers began the season No. 20 in the AP poll and No. 18 in the USA Today Coaches poll.
- West Virginia has been ranked as high as No. 7 (three times in the AP poll) in both polls this season.
- The Mountaineers were ranked as high as No. 6 in the AP poll and No. 7 in the USA Today poll on Jan. 18 last season and finished No. 8 in the Associated Press poll.
- The Mountaineers have been ranked 77 weeks in the AP poll under Bob Huggins, including 31 weeks in the AP Top 10.
- West Virginia has been ranked 97 weeks since Jan. 3, 2005 in the AP poll, and 211 weeks total in school history.
- WVU has been ranked in 53 consecutive USA Today polls and for 33 straight weeks in the AP poll.
- WVU was No. 6 in the final AP poll in 2010, its highest final ranking since a No. 5 ranking in 1959-60.
- In 2010, WVU was ranked in the Top 10 for nine straight weeks the most consecutive weeks in the Top 10 since 1960.

Against Ranked Teams

- The lowa State game will mark the 297th time in school history WVU will play a team ranked in the AP Top 25.
- Bob Huggins has 37 wins over ranked teams at WVU: No. 1 Baylor, No. 2 Kansas (No. 1 in USA Today Coaches Poll), No. 6 Virginia (2016-17), No. 1 Kansas, No. 6 Oklahoma, No. 13 Iowa State, No. 15 Baylor, No. 17 Iowa State and No. 19 Baylor (2015-16), No. 8 Kansas, No. 12 Maryland, No. 17 UConn, No. 18 Oklahoma and No. 22 Oklahoma State (2014-15), No. 8 Kansas, No. 21 Oklahoma and No. 11 Iowa State (2013-14), No. 9 Georgetown (2011-12), No. 8 Notre Dame, No. 8 Purdue, No. 11 Louisville, No. 13 Georgetown and No. 16 UConn (2010-11), No. 2 Kentucky, No. 9 Villanova, No. 15 Ole Miss, No. 19 Georgetown, No. 21 Ohio St., No. 22 Georgetown and No. 22 Pitt (2009-10), No. 2 Pitt, No. 12 Georgetown, No. 13 Villanova and No. 15 Ohio St. (2008-09) and No. 9 Duke, No. 10 Marquette and No. 15 UConn (2007-08).
- WVU's 21-point win over No. 1 Baylor was the largest loss in AP poll history by a team in its first-ever game as No. 1.
- WVU's win at No. 6 Virginia this season was its first non-conference road win over a Top 10 team since winning at No. 5 Kentucky on Dec. 20, 1957.
- WVU became the fourth team in the AP poll to beat an AP No. 1 and No. 2 team by at least 15 points each in a season.
- This season, West Virginia becamse the first team since Indiana in 2011-12 to beat No. 1 and No. 2 in the same season.
- This season marks the first time WVU has defeated three AP Top 10 teams in the same season, and the first time WVU has ever beaten three AP Top 6 teams in the same year.
- WVU owns 93 wins over AP-ranked teams.
- Since 1995, the Mountaineers have played 183 nationally ranked teams. The school has played 296 total games
 against nationally-ranked competition. That means more than 61 percent of the games against the best teams
 in the country have come during the last 23 seasons.
- WVU has played 134 ranked teams since the start of the 2004-05 season, winning 51 of those games.
- Bob Huggins has faced 87 ranked teams during the regular season in 10 years, the most in school history. Gale
 Catlett faced 66 ranked teams during the regular season in 24 years, while John Beilein faced 34 ranked teams during
 regular season play in five years.





Preseason Bits

- West Virginia was predicted to finish second in the Big 12 Conference preseason coaches' poll.
- Last year, the Mountaineers were predicted to finish sixth and finished second in the Big 12 regular season and conference tournament.
- In 11 of the last 14 seasons, the Mountaineers have finished higher than or equal to their preseason prediction.
- Junior guards Daxter Miles Jr. and Jevon Carter were named to the Preseason All-Big 12 Honorable Mention Team.

Academic Success

- Thirty-four of the last 35 seniors on the WVU men's basketball team have graduated on time or early since 2004.
- Jevon Carter has been named to the CoSIDA Academic All-District II First Team in 2016-17.
- In 2017, Nathan Adrian, Carter and James Long were named to the Academic All-Big 12 Men's Basketball First Team. James Bolden, Daxter Miles Jr. and Lamont West were named to the second team.
- In 2016, Carter and Miles Jr. were named to the Academic All-Big 12 Men's Basketball First Team. Adrian was named to the second team. Adrian earned first-team honors in 2015. Elijah Macon and Brandon Watkins were second-team honorees in 2015.
- Three members of the 2010-11 team earned their bachelor's and master's degrees while playing at WVU under Huggins: Joe Mazzulla, Cam Thoroughman and Jonnie West.
- Nathan Adrian and James Long are currently pursuing master's degrees at WVU.
- Last year, WVU had 13 players on the Garrett Ford Academic Honor Roll with a 3.0 GPA or better.
- In 2010, 2011 and 2016, WVU men's basketball was also recognized nationally for ranking in the top 10 percent nationally among men's basketball programs for the Academic Progress Rate (APR).
- In May 2016, WVU was recognized by the NCAA for a perfect four year APR score of 1,000.

Player Assists

- Nathan Adrian: Has appeared in 133 career games with 68 starts ... 22 points in win over No. 1 Baylor ... first career double-double with 15 points and 14 rebounds vs. Miss. Valley St. ... career-high 23 points and 11 rebounds at Iowa State ... fifth in the Big 12 in offensive rebounds ... pursuing a master's degree in sport management ... has played in the most career games on the team.
- Esa Ahmad: Has started every game he has played (61 starts) ... named Player of the Year for Division I in Ohio for two consecutive years ... posted a career-high 27 points in the win over Kansas ... shooting 49.6 percent from the field.
- Maciej Bender: Signed with WVU during the November 2015 signing period ... played for Poland at the U20 European Championships in 2016 .. was invited to the Poland Senior National Team training camp and was the youngest player invited to the camp ... had nine points against Miss. Valley State.
- James Bolden: Three-time selection to the Kentucky All-State Basketball Team ... suffered a torn ACL in September 2015
 and missed entire freshman season ... scored six points against Mount St. Mary's in his first collegiate game ... scored 17
 points in 10 minutes at Oklahoma ... scored eight points in five minutes at lowa State.
- Jevon Carter: Big 12 All-Defensive Team (15 & '16) ... 2016 Preseason All-Big 12 Honorable Mention ... Academic All-Big 12 Men's Basketball First Team ... two double-doubles this season ... leads the Big 12 in steals this season ... fifth all-time in school history with 210 steals ... ranks seventh nationally in steals per game ... Naismith Player of the Week on Jan. 16 ... CoSIDA Academic All-District II ... 49th in school history with 1,005 points.
- Chase Harler: Signed with West Virginia during the 2015 November signing period ... two-time West Virginia Gatorade Boys Basketball Player of the Year ... three-time West Virginia First Team All-State selection ... nine points vs. New Hampshire
- Sagaba Konate: Pennsylvania Class A State Player of the Year ... came to the United States prior to his junior year of high school ... scored 11 points and had six rebounds against Mount St. Mary's in his first collegiate game ... made first collegiate start against New Hampshire ... had 12 points in 13 minutes of action at Oklahoma State ... season-best 13 points vs. TCU ... had five blocks at Oklahoma ... has set the school record for blocks by a WVU freshman with 41.
- James Long: Transfer from Wofford ... West Virginia native ... career-high 10 points against Manhattan.
- Elijah Macon: Career-high 18 points against Stetson ... double-double with 17 points and 12 rebounds against Texas Tech ... shooting 59.8 percent from the field ... has made 22 career starts.
- Daxter Miles Jr.: 40 games in double figures, including a career-high 23 points at Kansas as a freshman ... has started 85 of 93 games ... 2016 Preseason All-Big 12 Honorable Mention ... Academic All-Big 12 Men's Basketball First Team ... ranked 11th in the Big 12 in steals per game last season ... game-high 22 points at Oklahoma State ... has three games of 20 points or more this season.
- **Teyvon Myers:** Leading scorer in junior college at 25.0 points per game on 45.4 percent shooting in 2014-15 ... started four games last season ... scored a career-high 16 points at Texas ... averaging 6.3 points per game this season.
- Tarik Phillip: Had a career-high 10 assists against Stetson last year ... career-high 22 points vs. lowa State (6-of-8 from 3) ... made first career start against Mount St. Mary's ... started the first six games of the season and has made 11 for his career ... scored a season-high 20 points at Kansas State ... 18 points and six steals at Kansas.
- Logan Routt: Tallied 1,089 career points at Carneron High ... All-State Class A First Team ... was a three-year starter at QB ... redshirted last season ... played in his first collegiate game against Mississippi Valley State ... four points vs. UMKC.
- Brandon Watkins: Has appeared in 107 career games, making nine starts ... has battled injuries during his WVU career ... career-high 14 points vs. K-State (2015) ... missed first six games last season recovering from ACL surgery ... scored nine points and had eight rebounds against Mount St. Mary's in season opener ... second career double-double with 11 points and 10 rebounds against VMI ... season-high 12 points vs. UMKC ... shooting 59.6 percent from the field.
- Lamont West: Redshirted last season ... scored seven points and had eight rebounds in his first collegiate game against Mount St. Mary's ... scored a career-high 21 points on 6-of-12 shooting from 3 against Oklahoma State ... scored eight points, all in the second half, at Virginia ... scored a career-high 23 points on 6-of-8 shooting from 3 against Texas ... had 10 points at Texas Tech ... shooting 82.6 percent from the free throw line.

WVU's	1,000	Point	Scorers
Disvor		Vearc	Pointe

Player	Years	Points
Jerry West Rod Hundley	1958-60	2,309
Rod Hundley	1955-57	2,180
Da'Sean Butler	2007-10	2,095
Wil Robinson	1970-72	1,850
Kevin Jones	2009-12	1,822
Greg Jones	1980-83	1,797
Rod Thorn	1961-63	1,785
Kevin Pittsnogle	2003-06	1,708
Rod Thorn Kevin Pittsnogle Lowes Moore Ron Williams	1976-80	1,696
Ron Williams	1966-68	1,687
Chris Brooks	1988-91	1,661
Pervires Greene	1991-94	1,655
Damian Owens	1995-98	1,616
Darryl Bryant	2009-12 1973-76 1950-52	1,590
Warren Baker	1973-76	1,556
Mark Workman	1950-52	1,553
Lester Rowe	1982-85	1,524
Dale Blaney	1982-86	1,520
Darryl Prue	1986-89	1,426
Alex Ruoff	2006-09	1,420
Ricky Robinson	1991-94	1,373
Russel Todd	1991-94 1980-83 1989-93	1,350
Tracy Shelton		1,316
Maurice Robinson	1975-78	1,307
Steve Berger	1987-90	1,262
Juwan Staten	2013-15	1,260
Chris Leonard	1989-92	1,235
Marcus Goree	1997-00	1,183
Marsalis Basey	1991-94	1,168
Seldon Jefferson	1995-97	1,168
Chris Moss	1999-02	1,167
Jim McCormick	1961-63	1,156
Mike Boyd	1991-94	1,136
Devin Williams	2014-16	1,134
Eddie Becker	1952-54	1,127
Bob Smith	1957-59	1,127
Bob Hummell	1968-70	1,117
Herbie Brooks	1986-89 1962-64	1,105
Tom Lowry	1962-64	1,104
Lloyd Sharrar Tyrone Sally Lionel Armstead	1956-58	1,101
Tyrone Sally	2002-05	1,092
Lionel Armstead	1999-02	1,083
		1,071
Johannes Herber		1,069
Drew Schifino	2002-04	1,048
Lee Patrone	2002-04 1959-61 1976-77 1947-49 2015-	1,028
Tony Robertson	1976-77	1,026
Fred Schaus	1947-49	1,009
Jevon Carter	2015-	1,005
Patrick Beilein	2003-06	1,001
Leland Byrd	1944-48	1,000

Latest NCAA Statistics

Scoring Offense	16th
Scoring Defense	
Assists	
Field Goal Percentage	78th
Field Goal Percentage Defense	
3-Point Field Goals Per Game	158th
3-Point Field Goal Percentage	142nd
3-Point Field Goal Percentage Defense	199th
Blocked Shots	
Steals	1st
Turnovers Per Game	94th
Turnover Margin	1st
Assist Turnover Ratio	
Free Throw Attempts	16th
Free Thows Made	37th
Free Throw Percentage	
Total Steals	lst
Offensive Rebounds	4th
Turnovers Forced	
Steals	
Jevon Carter	7th
Tarik Phillip	
Assist Turnover Ratio	
Jevon Carter	86th
Offensive Rebounds Per Game	
Nathan Adrian	93rd
Blocked Shots Per Game	
Sagaba Konate	121st
Assists Per Game	

	-
3141	Γ.
	5

Jevon Carter

.. 161st

Associated Press Poll

Rank	Team	Points	Previous
1	Kansas	1,618	3
2	Villanova	1,487	2
3	UCLA	1,474	5
4	Gonzaga	1,419	1
5	North Carolina	1,381	8
6	Oregon	1,343	6
7	Arizona	1,223	4
8	Louisville	1,176	7
9	Kentucky	1,119	11
10	West Virginia	1,041	12
11	Baylor	923	9
12	Florida	807	13
13	Butler	795	22
14	SMU	738	17
15	Florida State	722	19
16	Purdue	651	14
17	Duke	622	10
18	Cincinnati	504	15
19	Notre Dame	482	21
20	Saint Mary's	445	20
21	Wichita State	250	25
22	Wisconsin	206	16
23	Virginia	194	18
24	Iowa State	168	NR
25	Miami	123	NR

USA Today Coaches Poll

Rank	Team	Points	Previous
1	Kansas	790	3
2	UCLA	730	5
3	Villanova	730	2
4	Gonzaga	686	1
5	North Carolina	663	8
6	Oregon	653	7
7	Louisville	600	6
8	Arizona	585	4
9	Kentucky	578	10
10	West Virginia	478	13
11	Baylor	461	9
12	Florida	382	12
13	Notre Dame	334	17
14	Duke	315	11
15	Butler	314	22
16	Purdue	299	14
17	Florida State	290	20
18	Saint Mary's	273	18
19	SMU	269	21
20	Cincinnati	210	16
21	Wisconsin	185	15
22	Wichita State	140	NR
23	Virginia	138	19
24	Iowa State	57	NR
25	Miami	48	NR

Tracking The Mountaineers

Date	Associated Press	USA Today Coaches
Preseason	20	18
November 14	19	19
November 21	19	17
November 28	25	19
December 5	15	16
December 12	12	13
December 19	11	12
December 26	11	12
January 2	7	7
January 9	10	9
January 16	7	8
January 23	18	18
January 30	7	12
February 6	13	14
February 13	9	12
February 20	12	13
February 27	10	10

Speciality Stats (per game)

	WVU	Opponent
Points off Turnovers	25.9	10.5
Second Chance Points	14.5	11.1
Points in the Paint	34.5	25.2
Fast Break Points	5.9	6.0
Bench Points	33.9	20.2

More Team Assists

•

•

- West Virginia is 156-36 in its last 192 games against unranked teams, including 82 of its last 93 at the WVU Coliseum.
- Bob Huggins has posted 43 conference road victories in 10 seasons at WVU, including five Big 12 road wins this season, six Big 12 road wins last season and four Big 12 road wins two years ago.
 - Bob Huggins has won 105 out of his 224 games at WVU away from home.
- The Mountaineers have won 75 of their last 106 conference games at the WVU Coliseum.
- Under Bob Huggins at the WVU Coliseum, WVU is averaging 81.2 ppg while holding its opponents to 63.1 ppg.
 - West Virginia is 102-26 in non-conference regular season games under Bob Huggins, including a 57-4 mark at home.
- West Virginia is 91-6 at home against non-conference teams in the last 14 years, including 72 of its last 76.
- West Virginia is 133-32 against non-conference teams in regular season games in the last 14 seasons.
- WVU has won 118 of its last 147 non-conference games and 123 of its last 153 non-league contests (includes postseason).
- Bob Huggins has made 22 Division I NCAA Tournament appearances.
- West Virginia made its 27th appearance in the NCAA Championship in 2015-16.
- Last season, WVU made its seventh NCAA apperance in the last nine years and ninth appearance in the last 12 years.
- WVU has made 12 postseason appearances in the last 13 years, including the NCAA Final Four in 2010.
- WVU has reached the Sweet 16 in six of its last 11 NCAA appearances: (2015, 2010, 2008, 2006, 2005 and 1998).
- West Virginia's basketball staff has 65 years of Division I head coaching experience.

Carter, Miles Jr. Earn All-Big 12 Honors

- Junior guards Jevon Carter and Daxter Miles Jr. were named to the Preseason All-Big 12 Honorable Mention team. The two Mountaineers were two of the 10 Big 12 Conference players earning preseason recognition.
- Carter started all 35 games a year ago and finished fourth in the Big 12 in steals and 11th in assists.
- Carter earned a spot on the All-Big 12 Defensive Team as a freshman and as a sophomore.
- Miles Jr. averaged 9.4 points per game, with 40 made 3-point field goals.
- He finished 11th in the Big 12 in steals per game a year ago.

Press Virginia

•

- Press Virginia is back in full swing for the Mountaineers for the third season in a row.
- West Virginia forced a school record 40 turnovers against Manhattan.
- All but eight Mountaineer opponents have had at least 18 miscues this year, induding three with more than 30.
- WVU has 15 or more steals eight times this season.
- The Mountaineers are forcing their opponents to turn it over on 28.5 percent of their possessions, tops in the country.
- In 2014-15, the Mountaineers led the country in forced turnovers, steals and offensive rebounds. Last season, West Virginia led the country in forced turnovers.
- WVU outrebounded its opponents on the offensive glass 575 to 312 in 2014-15 and 558 to 306 last season.
- WVU forced 30 or more turnovers in three games last season. WVU had at least seven steals in all but six games and forced 14 or more turnovers in all but five games.

WVU To Open 2017-18 Season in Germany

- West Virginia will open its 2017-18 basketball season in Germany against Texas A&M at Ramstein Air Base.
- The event is part of the Armed Forces Classic a series of Division I men's basketball college games that are televised from United States military bases around Veteran's Day as a morale event for service members.
- WVU and Texas A&M will meet on Nov. 10, 2017, and it will be televised by ESPN.

WVU Coliseum Renovations

- The 46-year-old WVU Coliseum received a S23-million facelift in 2016.
- The concession stands doubled from 21 points of sale in the past to 40 points of sale.
- The concourse level is adorned with new graphics, more color and easily recognizable signage to help fans to get to their seating locations more rapidly.
- Twelve new Daktronics LED boards have been added inside the inner bowl to add more color to the arena.
- Forty-three high definition television monitors have been added throughout the concourse.
- There have been 140 more toilets and three restrooms added in the concouse.
- As part of a private gift of \$1.3 million, WVU's locker room and hallway received a signifant makover.
- Phase two of the Coliseum project will involve seating improvements to the arena's interior and will start at the condusion of the 2016-17 basketball season.

Huggins Announces Recruiting Class

- Coach Bob Huggins inked five student-athletes to letters of intent during the November signing period.
 Teddy Allon a 6-foot-5 wing from Mesa Arizona currently attends Boys Town High in Omaha Nebraska
 - Teddy Allen, a 6-foot-5 wing from Mesa, Arizona, currently attends Boys Town High in Omaha, Nebraska.
- Derek Culver, a 6-foot-10 forward from Boardman, Ohio, currenty attends Warren G. Harding High.
- Wesley Harris, a 6-foot-8 forward from Jackson, Mississippi, currently attends Lawson State Community College in Birmingham, Alabama. He attended high school at Callaway High.
- D'Angelo Hunter, a 6-foot-7 wing from Louisville, Kentucky, currently attends Navarro College in Corsicana, Texas. He attended high school at Pleasure Ridge Park High.
- Brandon Knapper, a 6-foot-1 guard from South Charleston, West Virginia, currently attends Hargrave Military Academy in Chatham, Virginia. He attended high school at South Charleston High.





Record Book

Season 3-Point FG Ma Season 2007 2006 2005 2008 2014 2010 2010 2004 2009 2015 2017	1de 3 FGM 371 337 319 264 258 257 236 231 227 225
Season 3-Point FG Pe Season 1985 1983 1990 1989 2014 2007 1992 2005 2004 2005 2004 2017	rcentage 3FG% 44.35 44.19 40.46 38.17 38.05 37.51 36.60 36.05 35.98 35.81
Season Team Steal A Season 1998 1953 2017 2015 1991 1997 2016 1989 1952 1989 1952 1994	SPG 12.33 11.50 11.93 10.74 10.32 9.97 9.80 9.39 9.11 9.03
Season Team Steals Season 1998 2015 2016 2017 1991 1997 1953 2007 1989 2005	Steals 407 376 343 328 320 309 299 295 291 280
Season Blocks Season 2008 2009 2010 1994 2011 2017 1993 2005 1992 2007	Blocks 188 176 159 155 142 136 134 130 130 128 126

Concon Storic		
Season Steals Player	Season	Steals
Damian Owens	1998	97
Greg Jones	1983	90 84
Jevon Carter Elton Scott	2017 1999	64 79
Jarrod West	1998	77
Greg Jones	1981	72 72
Alex Ruoff Steve Berger	2007 1989	68
Darryl Prue	1988	67
Jevon Carter	2015	67
Darryl Prue Damian Owens	1987 1997	65 65
Mike Boyd	1991	63
Mike Gansey	2006	62
Jevon Carter Tarik Phillip	2016 2017	59 58
Season Steals - Juni	or Class	
Player	Season	Steals
Jevon Carter	2017	84
Steve Berger Darryl Prue	1989 1988	68 67
Damian Owens	1997	65
Greg Jones	1982	58
Season Steals Per G		
Player	Season	SPG
Damian Owens Greg Jones	1998 1983	3.03 2.90
Jevon Carter	2017	2.80
Elton Scott	1999	2.72
Jarrod West	1998 1989	2.33 2.19
Steve Berger Greg Jones	1981	2.19
Mike Boyd	1991	2.10
Darryl Prue Damian Owens	1987 1997	2.10 2.10
Darnian Owens	ופכו	2.10
Season Blocks Player	Season	Blocks
D'or Fisher	2004	124
John Flowers	2011	74
Marcus Goree	2000	70
D'or Fisher Wellington Smith	2005 2008	66 60
Phil Wilson	1993	58
Phil Wilson	1994	54
Joe Alexander Wellington Smith	2008 2009	54 53
Tim Kearney	1983	49
Phil Wilson	1992	47
Aaric Murray Darrell Pinckney	2013 1987	47 45
Tim Kearney	1984	41
Sagaba Konate	2017	41
Pervires Greene Marcus Goree	1994 1999	40 40
Marcus Ouree	1999	40
Career Offensive Rel		
Player Kevin Jones	Years 2009-12	Off. Reb. 450
Chris Brooks	1988-91	320
Pervires Greene	1991-94	304
Ricky Robinson Devin Williams	1991-94 2014-16	304 299
Chris Moss	1999-02	292
Marcus Goree	1997-00	284
Da'Sean Butler Damian Owens	2007-10 1995-98	270 266
Nathan Adrian	2014-	200
Darryl Prue	1986-89	230
Wellington Smith Jonathan Holton	2007-10 2014-16	222 218
Brent Solheim	1995-98	206
Brent Solheim John Flowers	1995-98 2008-11	206 195
John Flowers Devin Ebanks	2008-11 2009-10	195
John Flowers Devin Ebanks Career Games Player Player	2008-11 2009-10 d Years	195 192 GP
John Flowers Devin Ebanks Career Games Player Player Da'Sean Butler	2008-11 2009-10 d Years 2007-10	195 192 GP 146
John Flowers Devin Ebanks Career Games Player Player	2008-11 2009-10 d Years	195 192 GP
John Flowers Devin Ebanks Career Games Player Player Da'Sean Butler Joe Mazzulla John Flowers Darris Nichols	2008-11 2009-10 d Years 2007-10 2007-11 2008-11 2005-08	195 192 146 145 142 141
John Flowers Devin Ebanks Career Games Player Player Da'sean Butler Joe Mazzulla John Flowers Darris Nichols Wellington Smith	2008-11 2009-10 Years 2007-10 2007-11 2008-11 2005-08 2007-10	195 192 146 145 142 141 140
John Flowers Devin Ebanks Career Games Player Player DaSean Butler Joe Mazzulla John Flowers Darris Nichols Wellington Smith Kevin Jones Darryl Bryant	2008-11 2009-10 d Years 2007-10 2007-10 2008-11 2005-08 2007-10 2009-12 2009-12	195 192 146 145 142 141 140 139 135
John Flowers Devin Ebanks Career Games Player Player Da'sean Butler Joe Mazzulla John Flowers Darris Nichols Wellington Smith Kevin Jones Darryl Bryant Nathan Adrian	2008-11 2009-10 d 2007-10 2007-10 2007-11 2008-11 2005-08 2007-10 2009-12 2009-12 2009-12 2014-17	195 192 146 145 145 142 141 140 139 135 133
John Flowers Devin Ebanks Career Games Player Player Da Sean Butler Joe Mazzulla John Flowers Darris Nichols Wellington Smith Kevin Jones Daryl Bryant Nathan Adrian Gary Browne	2008-11 2009-10 Years 2007-10 2007-11 2008-11 2008-11 2009-12 2009-12 2009-12 2009-12 2014-17 2012-15	195 192 146 145 142 141 140 139 135 133 129
John Flowers Devin Ebanks Career Games Player Player Da'sean Butler Joe Mazzulla John Flowers Darris Nichols Wellington Smith Kevin Jones Darryl Bryant Nathan Adrian	2008-11 2009-10 d 2007-10 2007-10 2007-11 2008-11 2005-08 2007-10 2009-12 2009-12 2009-12 2014-17	195 192 146 145 145 142 141 140 139 135 133
John Flowers Devin Ebanks Career Games Player Player Da'Sean Butler Joe Mazzulla John Flowers Darris Nichols Wellington Smith Kevin Jones Darryl Bryant Nathan Adrian Gary Browne Johannes Herber Patrick Beilein Kevin Pittsnogle	2008-11 2009-10 Years 2007-10 2007-11 2008-11 2008-11 2009-12 2009-12 2009-12 2012-15 2012-15 2003-06 2003-06	195 192 146 145 145 142 141 139 135 133 129 128 128 128
John Flowers Devin Ebanks Career Games Player Player DaSean Butler Joe Mazzulla John Flowers Daris Nichols Wellington Smith Kevin Jones Daryl Bryant Nathan Adrian Gary Browne Johannes Herber Patrick Beilein Kevin Pittsnogle J.D. Collins	2008-11 2009-10 d Years 2007-10 2007-11 2008-11 2008-11 2009-12 2009-12 2009-12 2012-15 2012-15 2003-06 2003-06 2003-06	195 192 146 145 142 141 140 139 135 133 139 135 133 129 128 128 128 128 128
John Flowers Devin Ebanks Career Games Player Player Da'Sean Butler Joe Mazzulla John Flowers Darris Nichols Wellington Smith Kevin Jones Darryl Bryant Nathan Adrian Gary Browne Johannes Herber Patrick Beilein Kevin Pittsnogle	2008-11 2009-10 Years 2007-10 2007-11 2008-11 2008-11 2009-12 2009-12 2009-12 2012-15 2012-15 2003-06 2003-06	195 192 146 145 145 142 141 139 135 133 129 128 128 128
John Flowers Devin Ebanks Career Games Player Player DaSean Butler Joe Mazzulla John Flowers Daris Nichols Wellington Smith Kevin Jones Daryl Bryant Nathan Adrian Gary Browne Johannes Herber Patrick Beilein Kevin Pittsnogle J.D. collins Daryl Prue Alex Ruoff Dale Blaney	2008-11 2009-10 d Years 2007-10 2007-11 2008-11 2009-11 2009-12 2009-12 2014-17 2012-15 2013-06 2003-06 2003-06 2003-06 2003-06 2003-06 2003-06 2003-06 2003-06 2003-06	195 192 GP 146 145 142 141 140 139 135 133 129 128 128 128 128 128 128 128 128 128 128
John Flowers Devin Ebanks Career Games Player Player Da'Sean Butler Joe Mazzulla John Flowers Darris Nichols Wellington Smith Kevin Jones Darryl Bryant Nathan Adrian Gary Browne Johannes Herber Patrick Beilein Kevin Pittsnogle J.D. Collins Darryl Prue Alex Ruoff	2008-11 2009-10 Years 2007-10 2007-11 2008-11 2009-12 2009-12 2009-12 2014-17 2012-15 2013-06 2003-06 2003-06 2003-06 2003-06 2003-06 2003-06	195 192 146 145 145 142 141 140 139 135 133 129 128 128 128 128 128 128 128 128 128 128

ITS IFS IFS IFS IFS IFS IFS IFS IF		3-F(261i 253i 2422 205 2000 197 187 186 169 145 139 135 133 133 133 133 133 133 137 19 111 100 103 93 89 3-F(695 675 675 675 615
3:06 3:06 3:06 9:02 9:92 9:92 9:92 9:92 9:92 9:92 9:92 9:92 9:92 9:92 9:92 9:92 9:93 5:06 5:97 5:06 5:97 5:06 5:97 5:08 5:506 5:98 5:99 12:205 0:11 8:14 ted 15:06 6:09 13:06 19:12 5:98 5:99 5:99 5:98 5:99 5:98 5:98 5:98 5:98 5:98 5:98 5:98 5:99 5:99 5:98 5:98 5:98 5:98 5:98 5:98 5:98 5:98 5:98 5:99		253 242 205 200 197 187 186 169 145 133 133 133 127 119 111 108 103 103 93 89 3-F(695 675 615
3:066 7:10 9:92 9:92 9:912 1:94 9:02 1:94 9:02 1:94 9:02 1:94 9:02 1:94 9:02 1:94 9:02 5:97 3:14 5:066 5:98 5:96 4: 1:205 0:11 1:314 ted 1:3:06 1:9:12 5:98 5:98 5:96 4: 1:205 0:11 1:314 ted 1:3:06 1:9:12 5:98 5:98 5:98 5:96 4: 1:205 0:11 1:314 ted 1:3:06 1:9:12 5:98 5:96 4: 7:10 7:10 7:10 7:10 7:90 2:99 2		242 205 2000 197 187 186 169 145 139 135 133 133 127 119 100 108 103 103 93 89 3-F((695 675 615
17:10 9:92 9:92 9:12 14:07 9:02 19:12 19:12 19:23 19:14 15:08 15:09		205 200 197 186 169 145 139 133 133 133 127 119 111 110 108 103 93 89 3-F(695 615
9-92 99-12 14-07 9-02 1-94 7-90 5- 9-93 8-06 5-97 3-14 5-08 5-98 5-96 5-98 5-96 5-98 5-98 5-98 5-98 5-98 5-98 5-98 5-98		2000 197 186 169 145 139 135 133 133 133 137 119 110 108 106 103 93 89 3-F(695 615
19-12 14-07 9-02 1-94 7-90 5- 9-93 13-06 5-97 3-14 5-08 5-97 3-14 5- 08 5-97 5-98 5-98 5-98 5-98 5-98 5-98 5-98 5-98		197 187 186 169 145 139 135 133 133 127 119 111 100 108 103 93 89 3-Ff 695 675 615
14-07 19-02 19-94 7-90 5 - 9-93 18-06 5 -97 18-06 5 -97 5 - 9-12 5 -98 5 -08 5 -08 5 -08 5 -08 5 -08 5 -08 5 -08 5 -09 5 -97 5 - 9-12 5 -98 5 -99 5 -91 1 -11 1 -12 5 -99 1 -12 5 -90 5 -90 		187 186 169 145 139 135 133 127 19 111 100 103 93 89 3-F (695 675 615
1-94 1-94 5- 9-93 8-06 5-97 5-06 5-5-06 5- 9-12 5-98 5-96 4- 2-05 5-11 8-12 5-98 5-96 5-99 5-96 5-99 5-99 5-992 5-992		1866 1699 1455 1399 1353 133 1277 119 110 108 106 103 93 89 3-Ff 695 675 615
1-94 1-94 5- 9-93 8-06 5-97 5-06 5-5-06 5- 9-12 5-98 5-96 4- 2-05 5-11 8-12 5-98 5-96 5-99 5-96 5-99 5-99 5-992 5-992		169 145 142 139 135 133 137 119 100 108 106 103 93 89 3-Ff 695 675 615
7-90 5 - 9-93 13-06 5-97 3-14 15-08 15-06 5 - 9-12 5-98 5 -98 5 -99 5 -99 5 -902 5 -922 5 -922		145 142 139 135 133 127 119 101 108 106 103 93 89 3-F(0 695 675 615
5- 9-93 3-06 5-97 3-14 15-08 15-08 15-08 15-08 15-08 15-08 15-08 15-08 15-08 15-08 15-08 15-08 15-08 15-08 16-09 13-06 19-12 1-1		142 139 135 133 127 119 111 100 108 103 103 93 89 3-Ff(695 675 615
9-93 33-06 5-97 3-14 15-08 55-06 5- 99-12 2-05 5-98 5- 98 5- 98 4- 22-05 5-11 3-14 ted 15- 16-09 33-06 19-12 17-10 19-12 9-92		135 133 127 119 110 108 106 103 93 89 3-Ff 695 675 615
13:06 5:97 3:14 15:08 15:08 15:06 5-97 19:12 5:98 4: 12:05 1:1 14:07 13:06 13:06 13:06 13:06 13:06 13:06 13:06 13:06 13:06 13:06 13:06 13:06 14:07 14:0		 133 133 127 119 110 108 106 103 93 89 3-Ff 695 675 615
3-14 15-08 15-06 5-08 5-98 5-96 4- 12-05 5-11 3-14 ted 13-06 13-07 14-07 19-12 13-07 19-12 12-		133 127 119 111 110 108 106 103 93 89 3-F(695 675 615
3-14 15-08 15-06 5-08 5-98 5-96 4- 12-05 5-11 3-14 ted 13-06 13-07 14-07 19-12 13-07 19-12 12-		127 119 111 100 108 106 103 103 93 89 3-F(695 675 615
15:06 5: 99:12 5:98 5:96 4: 12:05 0:11 3:14 fed 115 16:09 3:06 9:12 17:10 4:07 9:02 9:92		119 111 100 108 106 103 103 93 89 3-F(695 675 615
5- 99-12 5-98 5-96 4- 12-05 3-11 3-14 ted 115 16-09 13-06 13-06 13-06 13-06 13-06 13-06 13-06 13-06 13-06 19-12 7-10 9-02		 111 110 108 106 103 103 93 89 3-F(695 675 615
19-12 5-98 5-96 4 - 12-05 5-11 13-14 ted 13-06 19-12 17-10 14-07 9-02 9-92		110 108 106 103 103 93 89 3-F(695 675 615
5-98 5-96 4- 12-05 3-11 3-14 ted 17-10 13-06 13-06 13-06 13-06 13-06 13-06 13-06 13-06 13-06 13-06 13-06 13-06 13-07 9-92		108 106 103 93 89 3-F(695 675 615
5-96 4- 12-05 0-11 13-14 ted 15 16-09 13-06 13-06 13-06 13-06 13-06 19-12 17-10 14-07 9-02		106 103 103 93 89 3-F(695 675 615
4- 12-05 2-11 3-14 ted 115 16-09 13-06 13-06 13-06 13-06 19-12 17-10 14-07 9-02 9-92		103 103 93 89 3-F(695 675 615
12-05 -11 3-14 ted 115 16-09 13-06 13-06 19-12 17-10 19-12 17-10 14-07 19-02 19-92		103 93 89 3-F(695 675 615
12-05 -11 3-14 ted 115 16-09 13-06 13-06 19-12 17-10 19-12 17-10 14-07 19-02 19-92		93 89 3-F(695 675 615
3-14 ited 16-09 13-06 13-06 13-06 19-12 17-10 14-07 9-02 9-92		89 3-F(695 675 615
ted Its 16-09 13-06 13-06 13-06 19-12 17-10 14-07 9-02 9-92		3-F(695 675 615
ITS 16-09 13-06 13-06 19-12 17-10 14-07 9-02 9-92		695 675 615
ITS 16-09 13-06 13-06 19-12 17-10 14-07 9-02 9-92		695 675 615
16-09 13-06 13-06 19-12 17-10 14-07 9-02 9-92		695 675 615
13-06 13-06 19-12 17-10 14-07 9-02 9-92		675 615
13-06 19-12 17-10 14-07 9-02 9-92		615
19-12 17-10 14-07 9-02 9-92		
17-10 14-07 9-02 9-92		603
14-07 9-02 9-92		581
9-02 9-92		499
		493
-94		480
- P. F.		438
5-17		438
rs		Ste
0-83		251
5-98		244
5-89		230
6-89 7-90		214
5-		210
-94		205
6-09		189
-94		182
9-93		159
3-06		158
rs		SPO
		2.10
5-		2.0
		2.06
		1.86
		1.85
		1.82
		1.81
		1.75
		1.75
3-99		1.70
	7-90 55 1-94 16-09 1-94 9-93 13-06 15-98 55-98 55- 0-83 1-94 25-97 5-97 5-97 5-99 5-99 5-99 5-99 5-99	5- 1-94 16-09 1-94 9-93 13-06 5-98 5-98 5- 0-83 1-94 1-94 1-2 5-97 6-89 7-90 15-506



The Last Time ...

Team Scoring

West Virginia scored 100 or more points: 112 vs. UMKC (12/17/16) West Virginia scored 90 or more points: 92 at Oklahoma State (12/30/16) West Virginia scored 50 or less points: 49 vs. Texas (1/20/16) West Virginia scored 40 or less points: 39 vs. Kentucky (3/26/15) West Virginia shot 60 percent or better from the floor: 61.0 (36-of-59) vs. Auburn (12/5/07) West Virginia shot 50 percent or better from the floor: 50.0 (32-of-64) vs. Kansas State (2/11/17) West Virginia shot 70 percent or better from 3-point range: 70.0 (7-of-10) at TCU (2/9/13) West Virginia made 40 or more field goals: 41 vs. UMKC (12/17/16) West Virginia made 45 or more field goals: 45 vs. Maryland Eastern Shore (11/27/07) West Virginia made 10 or more 3-pointers: 10 vs. Texas (2/20/17) West Virginia made 15 or more 3-pointers: 15 vs. New Hampshire (11/20/16) West Virginia made 30 or more free throws: 30 vs. Manhattan (11/28/16) Opponent scored 90 or more points: 91 by Kansas (3/2/13) Opponent scored 100 or more points: 105 by Wake Forest (3/19/05) Opponent scored less than 50 points: 37 by Western Carolina (12/7/16) Opponent scored less than 40 points: 37 by Western Carolina (12/7/16) Opponent shot 60 percent or better from the floor: 62.5 (25-of-40) by Oklahoma State (2/4/17) Opponent shot 50 percent or better from the floor: 62.5 (25-of-40) by Oklahoma State (2/4/17) Opponent shot under 25 percent from the floor: 25.0 (13-of-52) by Bethune-Cookman (11/23/15) Opponent shot 60 percent or better from 3-point range: 60.0 (9-of-15) by Kansas (3/12/16) Opponent made 40 or more field goals: 40 by Massachusetts (1/27/95) Oppponent made 45 or more field goals: 46 by Notre Dame (1/25/78) Opponent made 10 or more 3-pointers: 10 by Iowa State (1/31/17) Opponent made 15 or more 3-pointers: 15 by Villanova (1/8/06) Opponent made 30 or more free throws: 33 by Kansas (2/13/17)

Team Rebounding

West Virginia had 50 or more rebounds: 50 vs. TCU (2/13/16) West Virginia had 60 or more rebounds 62 vs. Loyola (12/2/13) Opponent had 50 or more rebounds: 51 by Kentucky (3/27/10)

Other Statistics West Virginia had 20 or more assists: 20 vs. Texas (2/20/17) West Virginia had 25 or more assists: 29 vs. Mississippi Valley State (11/14/16) Virginia had 10 or more steals: West 12 at TCU (2/25/17) West Virginia had 15 or more steals: 15 vs. Baylor (1/10/17) West Virginia had five or more blocked shots: 5 at TCU (2/25/17) West Virginia had 10 or more blocked shots: 10 vs. Oakland (12/19/12) West Virginia had 20 or more turnovers: 20 vs. Kansas (3/12/16) Opponent had 20 or more assists: 22 by Iowa State (2/26/14) Opponent had 25 or more assists: 29 by Kansas (3/2/13) Opponent had 10 or more steals: 11 by Kansas (2/13/17) Opponent had 15 or more steals: 16 by Stephen F. Austin (3/18/16) Opponent had five or more blocked shots: 7 by Baylor (2/27/17) Opponent had 10 or more blocked shots: 10 by Temple (11/25/16) Opponent had 25 or more turnovers: 29 by Baylor (1/10/17) National Rankings

West Virginia beat a Top 25 team at home: West Virginia 85, No. 2 Kansas 69 (1/24/17) West Virginia beat a Top 10 team at home: West Virginia 85, No. 2 Kansas 69 (1/24/17) West Virginia beat a Top 5 team at home: West Virginia 85, No. 2 Kansas 69 (1/24/17) West Virginia beat a No. 1 team at home: West Virginia 89, No. 1 Baylor 68 (1/10/17) West Virginia beat a Top 25 team away from home: West Virginia 66, No. 6 Virginia 57 (12/3/16) West Virginia beat a Top 10 team away from home: West Virginia 66, No. 6 Virginia 57 (12/3/16) West Virginia beat a No. I team away from home: West Virginia 94, No. 1 Duke 90 (2/27/66), Charleston, W.Va. West Virginia was ranked in the AP Top 25: No. 10 on Feb. 27, 2017 West Virginia was ranked in the AP Top 15: No. 10 on Feb. 27, 2017 West Virginia was ranked in the AP Top 5: No. 5 on Feb. 8, 2010 West Virginia was ranked No. 1 by AP:

March 11, 1958

Played An Overtime Game: West Virginia 83, Texas Tech 74 (2/18/17)

Played A Double-Overtime Game: West Virginia 83, Texas Tech 74 (2/18/17) Played A Triple-Overtime Game: Pitt 98, West Virginia 95 (2/12/10)

The Last Time ...

Individual Scoring West Virginia player scored 30 or more points: 31 by Devin Williams vs. Kansas (3/12/16) West Virginia player scored 35 or more points: 35 by Juwan Staten vs. Kansas State (2/1/14) West Virginia player scored 40 or more points: 43 by Da'Sean Butler vs. Villanova (2/13/09) Virginia player made 15 or more field goals: 15 by Damian Owens vs. Dayton (11/30/97) West Virginia player made five or more 3-pointers: 6 by Lamont West vs. Texas (2/20/17) West Virginia player made 10 or more free throws: 10 by Tarik Phillip vs. Texas Tech (2/18/17) Opponent player scored 30 or more points: 33 by Thomas Walkup of Stephen F. Austin (3/18/16) Opponent player scored 35 or more points; 41 by Andrew Wiggins of Kansas (3/8/14) Opponent player scored 40 or more points: 41 by Andrew Wiggins of Kansas (3/8/14) Opponent player scored 50 or more points: 55 by Austin Carr of Notre Dame (2/21/70) Opponent player made 10 or more field goals: 10 by Kendrick Ray of Kennesaw State (12/5/15) Opponent player made five or more 3-pointers: 5 by Devonte' Graham of Kansas (2/13/17) Opponent player made 10 or more free throws: 11 by Johnathan Motley of Baylor (2/27/17)

Individual Rebounding

West Virginia player had 10 or more rebounds: 10 by Jevon Carter vs. Texas (2/20/17) West Virginia player had 15 or more rebounds: 17 by Devin Williams vs. Stephen F. Austin (3/18/16) West Virginia player had 20 or more rebounds: 20 by Maurice Robinson vs. City College of NY (12/7/77) Opponent player had 10 or more rebounds: 10 by Jo Lual-Acuil Jr. of Baylor (2/27/17) Opponent player had 15 or more rebounds: 18 by Tyler Davis of Texas A&M (1/28/17) Opponent player had 20 or more rebounds: 20 by Gerald Jordan of Pitt (1/6/96) **Other Statistics** West Virginia player had 10 or more assists: 10 by Tarik Phillip vs. Stetson (11/20/15) West Virginia player had five or more steals: 6 by Tarik Phillip at Kansas (2/13/17) West Virginia player had five or more blocked shots: 5 by Brandon Watkins vs. Texas (1/13/14) Opponent player had 10 or more assists: 10 by Deonte Burton of Iowa State (1/31/17) Opponent player had five or more steals: 5 by Josh Jackson of Kansas (2/13/17) Opponent player had five or more blocks:

5 by Obi Enechionyia of Temple (11/25/16) **Three WVU players scored 20 points in the same game:** Eron Harris (28), Juwan Staten (24) and Devin Williams (22) vs. Kansas (3/8/14)

Two WVU players grabbed 10 rebounds in the same game: Devin Williams (15) and Jonathan Holton (11) at Oklahoma State (2/27/16)

Seven WVU players scored double figures in the same game: Nathan Adrian (13), Esa Ahmad (12), Daxter Miles Jr. (12), Brandon Watkins (12), Jevon Carter (10), Teyvon Myers (10) and Lamont West (10) vs. UMKC (12/17/16)

Six WVU players scored double figures in the same game: Esa Ahmad (14), Lamont West (13), Nathan Adrian (12), Jevon Carter (12), Teyvon Myers (11) and Tarik Phillip (10) vs. New Hampshire (11/20/16)

Five WVU players scored double figures in the same game: Nathan Adrian (15), Teyvon Myers (12), Lamont West (12), Esa Ahmad (10 and Jevon Carter (10) vs. Mississippi Valley State (11/14/16)





ency

5

.9

.9

9

Media Information

2016-17 Radio Affiliates

Mountaineer Sports Network from IMG

The Mountaineer Sports Network from IMG will provide live radio coverage via satellite on more than 30 stations statewide and throughout the East. The broadcasts can also be heard live on the Internet at WVUsports.com. Tony Caridi will handle the play-by-play, joined by analyst Jay Jacobs. Also, WVUsports.com will archive sound from Coach Huggins' weekly press conferences, features and other information about Mountaineer basketball

Media Services

Updated game notes and statistics will be available on the Internet at WVUsports.com. Game notes will be posted on the web no later than 5 p.m. the day before the game.

Interview Schedule

Contact the WVU Athletic Communications Office for the monthly interview schedule.

Big 12 Teleconference

The first installment of the Big 12 teleconference began on Dec. 12. Other dates remaining are March 6 and March 13. Coach Huggins' time is 11:32 a.m. Contact the Big 12 Conference to access the call.

Postgame Procedures

The WVU locker room is closed to the media. Per Big 12 regulations, following a 10-minute cooling off period, the visiting coach will address the media in the interview room. Coach Huggins will address the media in the interview room, following his postgame radio show

Mountaineer players are available in the interview area during Coach Huggins' radio show.

Bigl2Sports.com

The Big 12 Conference maintains its website at Big12Sports.com. It also maintains a presence on Facebook (facebook.com/Big 12), Twitter (@Big12Conference) and YouTube (youtube.com/Big12Conference).

Loio II nadio Allina	nes	
Market	Station	Frequei
Beckley	WAXS-FM	94.1
Bluefield	WHAJ-FM	104.5
Charleston	WMXE-FM	100.9
Clarksburg	WPDX-FM	104.9
Cumberland, Md.	WCBC-AM	1270
Fairmont	WRLF-FM	94.3
Fairmont	WTCS-AM	1490
Fisher	WELD-FM	101.7
Hinton	WMTD-FM	102.3
Huntington	WWQB-FM	102.3
Keyser	WCBC-FM	107.1
Kingwood	WKMM-FM	96.7
Logan	WVOW-AM	1290
Logan	WVOW-FM	101.9
Martinsburg	WEPM-AM	1340
Morgantown	WZST-FM	100.9
Mullens	WKQR-FM	92.7
New Martinsville	WETZ-AM	1330
New Martinsville	WYMJ-FM	99.5
Parkersburg	WADC-AM	1050
Petersburg	WQWV-FM	103.1
Ripley	WCEF-FM	98.3
Roanoke, Va.	WFJX-AM	910
Ronceverte	WRON-FM	103.1
Spencer	WVRC-AM	1400
Spencer	WVRC-FM	104.7
St. Mary's	WJAW-AM	630
Summersville	WKQV-FM	105.5
Sutton	WDBS-FM	97.1
Weirton	WEIR-AM	1430
Wheeling	WBBD-AM	1400



sports · entertainment · media

				lowa State
GAMES PLAYED		30		29
SCORING			-	2337
points per game				80.6
		+17.	2	+9.2
FIELD GOALS-ATT		889-1	916	855-1842
field goal pct				.464
				286-719
				.398
				9.9
	ENT)			
				.427
,	NT)			225-645
			-	.349
	game			7.8
				341-492
			-	.693
			-	1022
			-	35.2
				-3.4
				463
			-	16.0
			-	291
				10.0
			-	+4.9
				1.6
			-	234
			-	8.1
				98
				3.4
STREAK		LI		W6
SCORE BY PERIODS	lst	2nd	от	Total
West Virginia	1211	1254	47	2512
	SCORING points per game scoring margin FIELD GOALS-ATT field goal pct 3 POINT FG-ATT 3 point FG pct 3 point FG made per FIELD GOALS-ATT (OPPONE 1 3 POINT FG-ATT (OPPONE 1 3 POINT FG-ATT FREE THROWS-ATT FREE THROWS-BE game turnovers per game turnovers per game streaks blocks per game STREAK SCORE BY PERIODS	SCORING points per game scoring margin FIELD GOALS-ATT field goal pct 3 POINT FG-ATT 3-point FG pct 3-point FG made per game FIELD GOALS-ATT (OPPONENT) field goal pct 3 POINT FG-ATT (OPPONENT) 3-point FG pct 3-point FG made per game FREE THROWS-ATT free throw pct REBOUNDS rebounds per game rebounding margin ASSISTS assists per game turnovers per game turnover margin assist/turnover ratio STEALS steals per game BLOCKS blocks per game	GAMES PLAYEDWVGAMES PLAYED30SCORING251.points per game83.scoring margin+17.FIELD GOALS-ATT889-1field goal pct.4663 POINT FG-ATT225-663-point FG pct.3563-point FG made per game7.5FIELD GOALS-ATT (OPPONENT)198-523-point FG pct.3523-point FG pct.3523-point FG pct.3523-point FG made per game666-19free throw pct.688FREE THROWS-ATT509-32free throw pct.688REBOUNDS1109rebounding margin*2.1ASSISTS5100assists per game12.3turnovers per game12.3turnover margin*9.2assist/turnover ratio1.4STEALS.326blocks per game.4.5STREAKL1SCORE BY PERIODS1st2001st2012st115102511512512314514516517517516.5517.5516.5517.5516.5517.5516.5517.5516.5517.5516.5517.5516.5517.5518.5	SCORING2512points per game83.7scoring margin+17.2FIELD GOALS-ATT889-1916field goal pct4643 POINT FG-ATT225-6283 point FG pct.3583 point FG made per game7.5FIELD GOALS-ATT (OPPONENT)666-1569field goal pct.4243 POINT FG-ATT (OPPONENT)198-5623 point FG pct.3523 point FG pct.3523 point FG pct.3523 point FG pct.66FREE THROWS-ATT509-745free throw pct.683REBOUNDS1105rebounds per game36.8rebounding margin+2.1ASSISTS510assists per game17.0TURNOVERS368turnovers per game12.3turnover margin+9.2assist/turnover ratio1.4STEALS328steals per game10.9BLOCKS134blocks per game4.5STREAKL1

Tale of the Tape

WVU In The Big 12 (Through February 28)

Scoring Offense (2nd)	027
Scoring Defense (2nd)	
Scoring Margin (Ist)	
Free Throw Percentage (8th)	
Field Goal Percentage (6th)	
Field Goal Percentage Defense (4th)	
3-Point Field Goal Percentage (6th)	
3-Point Field Goal Percentage Defense (5th)	
Rebounding (4th)	
Rebounding Defense (6th)	
Rebounding Margin (6th)	
Blocked Shots (6th)	
Assists (1st)	
Steals (1st)	
Turnover Margin (1st)	
Assist/Turnover Ratio (2nd)	
Offensive Rebounds (Ist)	14.4
3-Point Field Goals Made (4th)	
Scoring	
Jevon Carter (14th)	
Rebounding	
Nathan Adrian (13th)	6.0
Field Goal Percentage	
Esa Ahmad (8th)	
Assists	
Jevon Carter (8th)	4.0
Free Throw Percentage Tarik Phillip (13th)	72.0
steals	12.8
Jevon Carter (1st)	2.8
Tarik Phillip (3rd)	
Nathan Adrian (13th)	
3-Point FG Made	
Jevon Carter (11th)	
Blocked Shots	
Sagaba Konate (8th)	1.4
Assist-to-Turnover Ratio	
Jevon Carter (4th)	2.1
Offensive Rebounds	
Nathan Adrian (6th)	2.7

New orteal

West Virginia 2016-17 Roster

erical					
Player	Pos.	Ht.	Wt.	CI.	Hometown (High School/Last School)
Teyvon Myers	G	6-2	185	Sr.	Brooklyn, N.Y. (Grover Cleveland HS [Calif.]/Williston State College)
Jevon Carter	G	6-2	200	Jr.	Maywood, III. (Proviso East HS)
James Bolden	G	6-0	160	r-Fr.	Covington, Ky. (Holmes HS)
Daxter Miles Jr.	G	6-3	200	Jr.	Baltimore, Md. (Dunbar HS/Notre Dame Prep [Mass.])
Nathan Adrian	F	6-9	235	Sr.	Morgantown, W.Va. (Morgantown HS)
Tarik Phillip	G	6-3	195	Sr.	Brooklyn, N.Y. (Queen City Prep [N.C.]/Independence CC)
James Long	G	5-11	180	Sr.	Charleston, W.Va. (Woodberry Forest School/Wofford)
Chase Harler	G	6-3	200	Fr.	Moundsville, W.Va. (Wheeling Central HS)
Lamont West	F	6-8	215	r-Fr.	Cincinnati, Ohio (Miller Grove HS [Ga.])
Brandon Watkins	F	6-9	225	Sr.	Decatur, Ga. (Grady HS)
Logan Routt	F	6-11	250	r-Fr.	Cameron, W.Va. (Cameron HS)
Esa Ahmad	F	6-8	225	So.	Cleveland, Ohio (Shaker Heights HS)
Maciej Bender	F	6-10	240	Fr.	Warsaw, Poland (Mountain Mission School)
Elijah Macon	F	6-9	240	Jr.	Columbus, Ohio (Huntington Prep/Brewster Academy)
Sagaba Konate	F	6-8	250	Fr.	Bamako, Mali (Kennedy Catholic HS)
	Player Teyvon Myers Jevon Carter James Bolden Daxter Miles Jr. Nathan Adrian Tarik Phillip James Long Chase Harler Lamont West Brandon Watkins Logan Routt Esa Ahmad Maciej Bender Elijah Macon	Player Pos. Teyvon Myers G Jevon Carter G James Bolden G Daxter Miles Jr. G Nathan Adrian F Tarik Phillip G James Long G Chase Harler G Lamont West F Brandon Watkins F Logan Routt F Esa Ahmad F Maciej Bender F Elijah Macon F	PlayerPos. Ht.Teyvon MyersG6-2Jevon CarterG6-2James BoldenG6-0Daxter Miles Jr.G6-3Nathan AdrianF6-9Tarik PhillipG6-3James LongG5-11Chase HarlerG6-3Lamont WestF6-8Brandon WatkinsF6-9Logan RouttF6-10Elijah MaconF6-9	Player Pos. Ht. Wt. Teyvon Myers G 6-2 185 Jevon Carter G 6-2 200 James Bolden G 6-0 160 Daxter Miles Jr. G 6-3 200 Nathan Adrian F 6-9 235 Tarik Phillip G 6-3 195 James Long G 5-11 180 Chase Harler G 6-3 205 Lamont West F 6-8 215 Brandon Watkins F 6-9 225 Logan Routt F 6-11 240 Elijah Macon F 6-10 240	Player Pos. Ht. Wt. Cl. Teyvon Myers G 6-2 85 Sr. Jevon Carter G 6-2 200 Jr. James Bolden G 6-3 200 Jr. Daxter Miles Jr. G 6-3 200 Jr. Nathan Adrian F 6-9 25 Sr. Tarik Phillip G 6-3 100 Fr. James Long G 6-3 105 Sr. Lamont West F 6-8 215 Fr. Brandom Watkins F 6-9 255 Sr. Logan Routt F 6-8 255 Sr. Logan Routt F 6-8 255 So. Maciej Bender F 6-10 240 Fr. Elijah Macon F 6-9 240 Jr.

Head Coach: Bob Huggins (West Virginia, '77), 10th Season at WVU, 35th Overall Associate Head Coach: Larry Harrison (Pitt, '78), 10th Season at WVU Assistant Coach: Ron Everhart (Virginia Tech, '85), Fifth Season at WVU Assistant Coach: Erik Martin (Cincinnati, '93), 10th Season at WVU Assistant to the Head Coach: Billy Hahn (Maryland, '75), 10th Season at WVU Coordinator of Basketball Operations: Josh Eilert (Kansas State, '04), 10th Season at WVU Coordinator of Player Development: Jay Kuntz (West Virginia, 12), Second Season at WVU

Graduate Assistant: Richard Romeo III (West Virginia, 16), First Season at WVU



NATHAN ADRIAN 6-9 | 235 | F | Sr.

Morgantown HS Morgantown, W.Va.



Nathan Adrian Highs

			-	
	Sea	son	Car	eer
Minutes	47	Texas Tech/2-18	47	Texas Tech/2-18-17
Points	23	lowa State/1-31	23	lowa State/1-31-17
Rebounds	14	Miss. Valley St./11-14	1 14	Miss. Valley St./11-14-16
Assists	6	two times	6	two times
Turnovers	4	Kansas State/1-21	4	two times
Blocks	2	two times	3	Georgia Southern/11-21-13
Steals	4	Texas Tech/2-18	4	Texas Tech/2-18-17
FGM	7	two times	7	two times
FGA	13	two times	13	two times
FG% .700 (7-10)	two times	1.000 (4-4)	Mount St. Mary's/11-8-13
3FGM	3	two times	4	two times
3FGA	6	Oklahoma/1-18	9	Texas/2-15-14
3FG% 1.000	(3-3)	Kansas/1-24	1.000 (3-3)	two times
FTM	7	lowa State/1-31	7	lowa State/1-31-17
FTA	9	Baylor/1-10	9	Baylor/1-10-16
FT% 1.000	(5-5)	Manhattan/11-28	1.000 (5-5)	Manhattan/11-28-16

• Has appeared in 133 career games, with 68 starts

West Virginia (2016-17)

- Named to the Academic All Big 12 Men's Basketball First Team
- Had 13 points, eight rebounds and five assists at TCU
- Finished with 10 points, seven rebounds, six assists and two steals at Kansas
- Scored 13 points and grabbed seven rebounds at Oklahoma
- Posted his second career double-double with a career-high 23 points and 11 rebounds at Iowa State
- Had 11 points, including 3-of-3 shooting from 3, in the win over Kansas
 - Scored 14 points to go with seven rebounds against Oklahoma
- Posted a career-high 22 points with six rebounds and three steals in win against No. 1 Baylor
- Scored 10 points and had six rebounds in a career-high 40 minutes at Texas Tech
- Had nine points and seven rebounds in a career-high 36 minutes at Oklahoma State
- Finished with nine points, eight rebounds, three assists and three steals against Northern Kentucky
 Posted a team-high 13 points in the win over UMKC
- Finished with 10 points, five rebounds, four assists and two steals at Virginia
- Had 15 points, seven rebounds (five offensive) and five assists against Manhattan
- Posted 13 points with seven rebounds and four assists against Temple
- Team high 13 points to go with eight rebounds in the win over Illinois in the NIT Season Tip Off
- Scored 12 points with seven rebounds (five offensive) and four assists against New Hampshire
- First career double-double with 15 points, 14 rebounds, six assists against Mississippi Valley State
- Team-high 13 points in the opener against Mount St. Mary's

West Virginia (2015-16)

- Named to the Academic All Big 12 Men's Basketball Second Team
- Appeared in all 35 games, starting 16 contests
- Averaged 4.5 points and 3.1 rebounds per game
- Averaged 18.1 minutes per contest
- Shot 48.8 percent from the field and 40.7 percent from 3 point range
- Had 32 assists, seven blocks and 28 steals
- Had four games in double figures
- Had a season high 13 points on 6 of 8 shooting with three assists and two steals vs. Texas Tech

West Virginia (2014-15)

- Named to the Academic All Big 12 Men's Basketball First Team
- Appeared in all 35 games, starting four contests
- Averaged 2.8 points and 2.5 steals per contest
- Averaged 15.4 minutes per game
- Recorded 34 assists, 14 blocks and 28 steals
- Had a career best five assists against Baylor in the Big 12 Championship

West Virginia (2013-14)

- Named to Academic All-Big 12 Rookie Team
- Appeared in all 33 contests, starting 18 contests
- Averaged 5.4 points and 2.9 rebounds per game
- Averaged 18.9 minutes per game
- Shot 41.6 percent from the field and 35.8 percent from 3-point range
- Finished with 39 3-point field goals, tied for the sixth most by a WVU freshman in school history

(V) @WVUHoops #HailWV

- Had 20 blocks, 30 steals and 24 assists
- Posted six games in double figures

						Adrian, Nathan														
			Total		3-Point		F-Throw	s		Rebo	ounds								Scor	ing
Season	gp-gs	min/avg	fg-fga	pct	fg-fga	pct	ft-fta	pct	off	def	tot	avg	pf	fo	ast	to	blk	stl	pts	avg
2013-14	33-18	625/18.9	64-154	.416	39-109	.358	12-18	.667	47	50	97	2.9	93	5	24	15	20	30	179	5.4
2014-15	35-4	539/15.4	35-114	.307	11-62	.177	17-26	.654	51	37	88	2.5	83	2	34	26	14	28	98	2.8
2015-16	35-16	635/18.1	60-123	.488	22-54	.407	17-30	.567	53	56	109	3.1	103	3	32	28	7	28	159	4.5
2016-17	30-30	889/29.6	102-238	.429	31-95	.326	69-94	.734	82	99	181	6.0	63	0	90	45	9	41	304	10.1
TOTAL	133-68	2688/20.2	261-629	.415	103-320	.322	115-168	.685	233	242	475	3.6	342	10	180	114	50	127	740	5.6
1																				

▓◀╡[



ESA AHMAD

6-8 | 225 | F | So.

Shaker Heights HS Shaker Heights, Ohio



Esa Ahmad Highs

	Sea	ason	Car	eer
Minutes	34	Virginia/12-3	34	Virginia/12-3-16
Points	27	Kansas/1-24	27	Kansas/1-24-17
Rebounds	8	two times	8	three times
Assists	6	Texas A&M/1-28	6	Texas A&M/1-28-17
Turnovers	5	Texas/1-14	5	three times
Blocks	2	four times	2	nine times
Steals	5	Manhattan/11-28	5	Manhattan/11-28-16
FGM	10	Kansas/1-24	10	Kansas/1-24-17
FGA	17	Kansas/1-24	17	Kansas/1-24-17
FG% 1.000	(7-7)	Manhattan/11-28	1.000 (7-7)	Manhattan/11-28-16
3FGM	2	Texas A&M/1/28	2	two times
3FGA	4	two times	4	two times
3FG% 1.000	D (1-1)	three times	1.000 (2-2)	Stephen F. Austin/3-18-16
FTM	7	two times	7	two times
FTA	12	Texas A&M/1-28	12	Texas A&M/1-28-17
FT% 1.000	(7-7)	Kansas/2-13	1.000 (7-7)	Kansas/2-13-17

• Has appeared in 61 career games, starting all 61

West Virginia (2016-17)

- Scored a team high 20 points to go with seven rebounds at Kansas
- Scored 11 points on 5-of-6 shooting against Kansas State
- Had nine points at Oklahoma
- Scored 14 points at Iowa State
- Had 14 points and a career high six assists against Texas A&M
- Had his best game as a Mountaineer with a career high 27 points and five rebounds vs. Kansas
- Scored 16 points on 7-of-11 shooting with five rebounds and two steals against TCU
- Posted a team high 13 points at Texas Tech
- Had nine points at Oklahoma State
- Scored 12 points on 5-of-8 shooting against Northern Kentucky
- Finished with a game-high 17 points against Radford
- Scored 12 points with two steals against UMKC
- Finished with 12 points and grabbed seven rebounds against VMI
- Had 14 points and eight rebounds (six offensive) against Western Carolina
- Scored nine points and seven rebounds at Virginia, including a late 3-pointer to put WVU ahead
- Scored 19 points and a career-high five steals against Manhattan
- Posted 19 points on 8-of-13 shooting with six rebounds against Temple
- Scored nine points against Illinois in the NIT Season Tip-Off
- Had 14 points and eight rebounds against New Hampshire
- Had 10 points and five rebounds against Mississippi Valley State
- Scored eight points in the season opener against Mount St. Mary's

West Virginia (2015-16)

- Started all 34 games in which he played
- Averaged 4.9 points and 2.7 rebounds per contest
- Averaged 18.1 minutes per contest
- Shot 44.6 percent from the field
- Had 50 assists, 19 blocks and 28 steals
 Scored 10 points against Stephen F. Austin in the NCAA Tournament
- Finished with eight points and two blocks at Baylor
- Had six points, four rebounds, two assists and two blocks against Texas Tech
- Posted a season-high 14 points with five rebounds against TCU
- Scored eight points with five rebounds and four assists against Bethune Cookman
- Scored 11 points with eight rebounds and four assists against Stetson
- Started his first collegiate game against Northern Kentucky, finished with seven points

- Led his team to the Northeast Ohio Conference Valley Division and a regional final appearance
- Averaged 26.5 points, 11.5 rebounds, 3.5 assists, 2.0 blocks and 2.0 steals as a junior
- Named Player of the Year for the Northeast Lakes District and by the Associated Press for Division I in Ohio for two consecutive years
- Named Player of the Year by Cleveland.com two years in a row
- Named to the Associated Press Division I All-Ohio Boys Basketball First Team for two years
- Named to the Associated Press Division I All-Ohio Boys Basketball Second Team as a sophomore
- Ranked in the Top 45 in the Class of 2015 by ESPN.com

						Ahmad, Esa														
			Total		3-Point		F-Throw	s		Rebo	unds								Scori	ng
Season	gp-gs	min/avg	fg-fga	pct	fg-fga	pct	ft-fta	pct	off	def	tot	avg	pf	fo	ast	to	blk	stl	pts	avg
2015-16	34-34	617/18.1	54-121	.446	4-18	.222	53-85	.624	37	54	91	2.7	61	0	50	48	19	28	165	4.9
2016-17	27-27	650/24.1	111-224	.496	12-33	.364	81-120	.675	49	63	112	4.1	56	1	45	50	18	29	315	11.7
TOTAL	61-61	1267/20.8	165-345	.478	16-51	.314	134-205	.654	86	117	203	3.3	117	1	95	98	37	57	480	7.9



MACIEJ BENDER 6-10 | 240 | F | Fr.

Mountain Mission School Warsaw, Poland



Maciej Bender Highs

Season

17	Baylor/2-27
9	Miss. Valley St./11-14
4	four times
3	Texas/2-20
1	four times
2	three times
1	two times
3	Miss. Valley St./11-14
5	Manhattan/11-28
) (I-I)	two times
1	Miss. Valley St./11-14
1	five times
) (I-I)	Miss. Valley St./11-14
3	Western Carolina/12-7
4	two times
(3-4)	Western Carolina/12-7
	9 4 3 1 2 1 3 5 0 (1-1) 1 1 0 (1-1) 3 4

• Has appeared in 20 career games

West Virginia (2016-17)

- Scored two points and had two blocks at Baylor
- Had two blocks at TCU
- Played 10 minutes against Texas and finished with four rebounds and three assists
- Scored two points with a block and a steal against Oklahoma
- Finished with two points at Texas
- Scored three points with four rebounds and two blocks against Radford
- Had four rebounds in five minutes against UMKC
- Scored five points in nine minutes of action against Western Carolina
- Had four points and two assists against Manhattan
- \bullet Scored four points and grabbed four rebounds against Illinois in the NIT Season Tip-Off
- Scored nine points in 10 minutes against Mississippi Valley State
- Saw nine minutes of action in his first collegiate game against Mount St. Mary's

- Signed with WVU during the November signing period
- Played for Poland at the U20 European Championships Division B group in Chalkida, Greece in the summer of 2016
- Was invited to the Poland Senior National Team training camp and was the youngest player from
 Poland invited to the camp
- Had nine points and 10 rebounds against Russia
- Double-double with 11 points and 10 rebounds against Iceland
- Had seven points and nine rebounds against Belarus
- Averaged 8.3 points and 7.7 rebounds during the U20 European Championships
- Attended Mountain Mission School in Grundy, Virginia
- Averaged 10.8 points and 7.0 rebounds per game as a senior
- Scored 390 points while shooting 51 percent from the field
- Played for coach Pawel Mrozik at Mountain Mission
- Averaged 12.5 points, 7.5 rebounds and 1.1 blocks per game as a junior
- Played on Poland's U18/19 team at the 2015 European Championships
- Averaged 7.4 points and 3.7 rebounds per game, shooting 51.2 percent from the field
- Played AAU basketball for the West Virginia Wildcats Select

						Bender, Maciej														
			Total		3-Point		F-Throw	s		Rebo	unds								Scori	ng
Season	gp-gs	min/avg	fg-fga	pct	fg-fga	pct	ft-fta	pct	off	def	tot	avg	pf	fo	ast	to	blk	stl	pts	avg
2016-17 TOTAL	20-0 20-0	140/7.0 140/7.0	13-38 13-38	.342 .342	1-6 1-6	.167 .167	9-16 9-16	.563 .563	13 13	14 14	27 27	1.4 1.4	15 15	0 0	8 8	4 4	10 10	2 2	36 36	1.8 1.8





JAMES BOLDEN 6-0 | 160 | G | r-Fr.

Holmes HS Covington, Ky.



James Bolden Highs

		Jeu	2011
Minute	2S	14	two times
Points		17	Oklahoma/2-8
Rebou	Inds	4	Manhattan/11-28
Assists	5	2	two times
Turno	vers	3	Manhattan/11-28
Blocks		1	Radford/12-20
Steals		2	Manhattan/11-28
FGM		6	Oklahoma/2-8
FGA		11	Oklahoma/2-8
FG%	1.000 (1-1)	two times
3FGM		3	two times
3FGA		6	Oklahoma/2-8
3FG%	1.000 (2	-2)	Kansas State/2-11
FTM		2	two times
FTA		2	six times
FT%	1.000 (2	-2)	two times

• Has appeared in 21 career games

West Virginia (2016-17)

- Named to the Academic All-Big 12 Men's Basketball Second Team
- Had four points at Kansas
- Scored nine points in eight minutes against Kansas State
- Had a career-high 17 points in 10 minutes at Oklahoma
- Scored eight points, including 2-of-3 from 3, in five minutes at Iowa State
- Had three points against Texas A&M
- Scored three points in the win over No. 1 Baylor
- Finished with nine points on 3 of 5 shooting from 3 point range against VMI
- Scored five points against Western Carolina
- Had five points, four rebounds and two steals against Manhattan
- Scored six points on 2 of 3 shooting from 3 against New Hampshire
- Had five points against Mississippi Valley State
- Scored six points in his first collegiate game on 2-of-4 from 3-point range vs. Mount St. Mary's

West Virginia (2015-16)

• Sat out in 2015-16 after tearing the ACL in his right knee in September 2015

High School

- Averaged 19.2 points, 4.8 rebounds and 3.9 assists per game and led Holmes High to a third straight
 Ninth Region finals appearance
- Shot 46.3 percent from the floor, including 33.8 percent on 3-pointers (69 of 204)
- Finished career with 2,024 points, 464 rebounds, 402 assists and 227 steals
- Averaged 20.8 points, 3.9 rebounds, 3.4 assists and 1.8 steals as a junior
- Led his team to the finals of the Ninth Region tournament, falling to eventual state champion
 Covington Catholic
- Shot 35.2 percent from 3-point range and 82 percent at the free throw line
- One of three juniors to make the Louisville Courier Journal's All-State First Team and one of two
 - sophomores to make the first team in 2013. Made All-State First Team as a senior
 - Named to the Lexington Herald-Leader's Boys All-State Basketball First Team as a senior, junior and sophomore
 - Two-time Player of the Year by the Northern Kentucky Boys' Basketball Coaches Association and the Cincinnati Enquirer
 - Three-time selection to the Kentucky All-State Basketball Team
 - Averaged 18.5 points, 4.0 assists, 4.6 rebounds and 2.6 steals as a sophomore
 - Shot 42 percent from 3-point line and 80 percent from the foul line as a sophomore
 - Holmes High finished the 2012-13 season with a 32-3 record and a spot in Kentucky's Sweet 16 round

(V) @WVUHoops #HailWV

- Played for coach Mark Listerman
- Played AAU basketball for the Kentucky Travelers

							Bolden, J	ames												
Season	gp-gs	min/avg	Total fg-fga	pct	3-Point fg-fga	pct	F-Throws ft-fta	s pct	off	Rebou def	inds tot	avg	Df	fo	ast	to	blk	stl	Scori pts	ng avg
2016-17 TOTAL	21-0 21-0	145/6.9 145/6.9	30-65 30-65	.462	20-45 20-45	.444	7-12 7-12	.583	7	14 14	21	1.0 1.0	20 20	0	8	9	1	7	87 87	4.1



JEVON CARTER

6-2 | 200 | G | Jr.

Proviso East HS Maywood, III.



Jevon Carter Highs

9	Sea	son	Career						
Minutes 4	15	Texas Tech/2-18	45	Texas Tech/2-18-17					
Points 2	24	two times	28	VMI/11-26-14					
Rebounds	11	Oklahoma/1-18	11	Oklahoma/1-18-17					
Assists	9	Kansas/1-24	9	Kansas/1-24-17					
Turnovers	4	two times	5	four times					
Blocks	1	five times	3	Stephen F. Austin/3-18-16					
Steals	6	two times	6	four times					
FGM	9	two times	12	VMI/11-26-14					
FGA	18	Oklahoma/1-18	18	Oklahoma/1-18-17					
FG% 1.000 (5-	5)	Radford/12-20	1.000 (5-5)	Radford/12-20-16					
3FGM	4	Texas A&M/1-28	7	Baylor/2-28-15					
3FGA	9	Oklahoma/1-18	13	Baylor/2-28-15					
3FG% 1.000 (2·	2)	Kansas/2-13	1.000 (2-2)	two times					
FTM	6	Kansas State/1-21	7	N. Kentucky/11-13-15					
FTA	8	two times	8	two times					
FT% 1.000 (5-	5)	two times	1.000 (7-7)	N. Kentucky/11-13-15					

Has appeared in 100 games, starting 69

West Virginia (2016-17)

- Preseason All-Big 12 Honorable Mention
- Named to the Academic All-Big 12 Men's Basketball First Team
- Scored his 1,000 career point in his 100th career game at Baylor and finished with 18 points
- Scored a team high 15 points at TCU
- Had 24 points for the second game in a row against Texas along with 10 rebounds
- Scored a season-high 24 points in 45 minutes of action against Texas Tech
- Finished with 11 points at Kansas
- Scored a game high 19 points with nine rebounds against Kansas State
- Posted a game high 19 points to go with nine rebounds against Texas A&M
- Nearly had a triple-double with nine points, eight rebounds and nine assists vs. Kansas
- Second double double in as many games with 14 points and 10 rebounds at Kansas State
- First career double-double with 23 points, 11 rebounds and six assists against Oklahoma
- Naismith Men's Basketball Player of the Week on Jan. 16
- Posted 17 points for the second consecutive game at Texas
- Had 17 points, seven assists and five steals in the win over No. 1 Baylor
- Scored 13 points, including three 3 point field goals in the second half, against TCU
- Scored 11 points, with six assists and four steals in a career high 40 minutes at Texas Tech
- Finished with 15 points, six assists and four steals at Oklahoma State
- Had 11 points, seven rebounds, four assists and four steals against Northern Kentucky
- \bullet Scored 15 points on 5-of-5 shooting with five assists and three steals against Radford
- Had 10 points, six assists and three steals against UMKC
- Season-high 13 points and match his career best with six steals against Western Carolina
- Finished with a team high 11 points to go with five assists and three steals at Virginia
- Scored 10 points, had six rebounds and posted six steals in the NIT Season Tip-Off against Illinois
- Scored 12 points to go with five steals against New Hampshire
- Had 10 points, eight assists and four steals against Mississippi Valley State
- Scored 10 points in the season opener against Mount St. Mary's

West Virginia (2015-16)

- Named to the All-Big 12 Defensive Team
- Named to the Academic All-Big 12 Men's Basketball First Team
- Started all 35 contests at point guard
- Averaged 9.5 points and 2.9 rebounds per game
- Led the team with 114 assists and 59 steals
- Was 11th in the Big 12 in assists per game
- Finished fourth in the Big 12 in steals per game (1.69)
- Was eighth in the Big 12 in assist-to-turnover ratio
- Led the team with a 27.7 minutes per game average
- Hit a team-high 44 3-point field goals
- Named to the all-tournament team at the Las Vegas Invitational

West Virginia (2014-15)

- Named to the All-Big 12 Defensive Team
- Named to the Academic All-Big 12 Rookie Team
- Appeared in all 35 games, starting four contests
- Averaged 8.1 points and 2.3 rebounds per game
- Was second on the team with 62 assists
 Led the Mountaineers in steals with 67
- Led the Mountaineers in steals with 67
- Set the WVU freshman record for steals (67)

							Carter, J	evon												
			Total		3-Point	- 1	F-Throw	s		Rebo	unds								Scor	ing
Season	gp-gs	min/avg	fg-fga	pct	fg-fga	pct	ft-fta	pct	off	def	tot	avg	pf	fo	ast	to	blk	stl	pts	av
2014-15	35-4	832/23.8	95-264	.360	48-153	.314	47-61	.770	39	43	82	2.3	67	0	62	41	3	67	285	8.
2015-16	35-35	970/27.7	111-290	.383	44-144	.306	67-90	.744	25	75	100	2.9	85	0	114	58	10	59	333	9
2016-17	30-30	939/31.3	133-297	.448	50-141	.355	71-93	.763	28	118	146	4.9	76	0	119	56	6	84	387	12
TOTAL	100-69	2741/27.4	339-851	.398	142-438	.324	185-244	.758	92	236	328	3.3	228	0	295	155	19	210	1005	10.







CHASE HARLER

6-3 | 200 | G | Fr. Wheeling Central Catholic HS Moundsville, W.Va.



Chase Harler Highs

Season

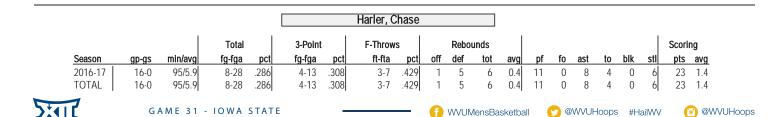
Minute	s 14	two times
Points	9	New Hampshire/11-20
Rebou	nds 2	Mount St. Mary's/11-11
Assists	2	three times
Turnov	ers 1	four times
Blocks	0	
Steals	2	New Hampshire/11-20
FGM	3	New Hampshire/11-20
FGA	5	New Hampshire/11-20
FG%	1.000 (1-1)	Miss. Valley St./11-14
3FGM	3	New Hampshire/11-20
3FGA	5	New Hampshire/11-20
3FG%	.600 (3-5)	New Hampshire/11-20
FTM	1	three times
FTA	2	three times
FT%	.500 (1-2)	three times

• Has appeared in 16 career games

West Virginia (2016-17)

- Saw two minutes of action at Baylor
- Played four minutes at TCU
- Saw two minutes of action against Texas
- Played three minutes at lowa State
- Scored two points against Radford
- Had four points in five minutes against UMKC
- \bullet Scored three points and had two assists against Manhattan
- Had nine points on 3-of-5 shooting from 3-point range against New Hampshire
- \bullet Scored first career basket against Mississippi Valley State and finished with three points
- \bullet Scored one free throw against Mount St. Mary's in his collegiate debut

- Came to West Virginia from Wheeling Central HS
- Signed with the Mountaineers during the November signing period
- Two-time West Virginia Gatorade Boys Basketball Player of the Year
- Averaged 24.4 points, 6.7 rebounds, 2.4 assists and 1.4 blocks per game as a senior
- USA Today American Family Insurance All-USA West Virginia Player of the Year
- Three-time West Virginia First Team All-State selection
- Led Wheeling Central to the Class A W.Va. state championship finals
- Helped the Maroon Knights to the 2014 championship and a runner-up finish in 2015
- Appeared in the North-South Boys Basketball game
- Captain of the Class A All-State Team
- Three-time selection to the All-OVAC First Team
- Played for coach Mel Stephens
- Set the school record for career points in his junior year
- Averaged 24.5 points, 6.0 rebounds, 4.0 assists and 1.7 blocks per game as a junior
- Played AAU basketball with the West Virginia Wildcats Select
- Averaged 22 points, seven rebounds and four assists on Wheeling Central's Class A state championship winning team as a sophomore



SAGABA KONATE

6-8 | 250 | F | Fr. Kennedy Catholic HS

Bamako, Mali



Sagaba Konate Highs

	Sea	ason
Minut	es 20	two times
Points	13	TCU/1-7
Rebou	inds 8	TCU/1-7
Assist	5 2	two times
Turno	vers 4	Kansas State/1-21
Blocks	5	Oklahoma/2-8
Steals	3	New Hampshire/11-20
FGM	5	two times
FGA	8	two times
FG%	1.000 (4-4)	Texas/2-20
3FGM	0	
3FGA	0	
3FG%	.000	
FTM	5	Mount St. Mary's/11-11
FTA	6	Mount St. Mary's/11-11
FT%	1.000 (2-2)	six times

• Has appeared in 30 career games

West Virginia (2016-17)

- Had four points at TCU
- Scored eight points on 4-of-4 shooting from the field against Texas
- Scored four points against Texas Tech
- Finished with six points and four rebounds against Kansas State
- Recorded five blocked shots at Oklahoma
- Had four points and four rebounds at lowa State
- Scored four points and grabbed four rebounds against Texas A&M
- Had eight points and four rebounds against Kansas
- Had four points and four rebounds at Kansas State
- Scored 13 points and grabbed eight rebounds (six offensive) with three blocks against TCU
- Had six points and four rebounds at Texas Tech
- Scored 12 points in 13 minutes at Oklahoma State
- Finished with six points (3-3 from field) and four blocks in eight minutes vs. Northern Kentucky
- Had three points and a block against Radford
- Finished with four points and two steals against UMKC
- Had five points, four rebounds, four blocks and two steals in 13 minutes vs. Western Carolina
- Had seven points, four rebounds and two blocks against Manhattan
- Scored five points and grabbed four steals against Illinois in the NIT Season Tip Off
- Made his first collegiate start and had three steals against New Hampshire
- Finished with eight points, five rebounds and three blocks against Mississippi Valley State
- Scored 11 points and grabbed six rebounds in his first collegiate game against Mount St. Mary's

- Signed with West Virginia during the November signing period
- Came to West Virginia from Kennedy Catholic HS in Hermitage, Pennsylvania
- Led Kennedy Catholic to its first Pennsylvania state championship in 15 years in 2016
- Scored 17 points, grabbed 22 rebounds and blocked two shots in the finals against MC&S
- Averaged 15.5 points, 11.1 rebounds and 2.2 blocks per game as a senior
- Pennsylvania Class A State Player of the Year
- Scored 27 points and grabbed 27 rebounds against Lincoln Park Charter
- Had 14 points and 15 rebounds against Constitution
- Averaged 16.3 points, 10.5 rebounds and 2.9 blocks per game as a junior
- Played for coach Rick Mancino
- Helped lead Kennedy Catholic to a 24-5 record as a junior
- Came to the United States prior to his junior year
- Played AAU Basketball for the Penn Ohio Athletic Club

							Konate, S													
			Total		3-Point	3-Point F-Throws			Rebo	unds								Scorii	ng	
Season	gp-gs	min/avg	fg-fga	pct	fg-fga	pct	ft-fta	pct	off	def	tot	avg	pf	fo	ast	to	blk	stl	pts	avg
2016-17	30-1	337/11.2	55-96	.573	0-0	.000	25-40	.625	40	44	84	2.8	60	0	9	26	41	11	135	4.5
TOTAL	30-1	337/11.2	55-96	.573	0-0	.000	25-40	.625	40	44	84	2.8	60	0	9	26	41	11	135	4.5







James Long Highs

Se	ason	Ca	reer
Minutes 12	Western Carolina/12-7	12	Western Carolina/12-7-16
Points 10	Manhattan/11-28	10	Manhattan/11-28-16
Rebounds 1	three times	1	four times
Assists 2	New Hampshire/11-20	2	New Hampshire/11-20-16
Turnovers 1	two times	1	two times
Blocks 0		0	
Steals 3	New Hampshire/11-20	3	New Hampshire/11-20-16
FGM 3	Manhattan/11-28	3	Manhattan/11-28-16
FGA 4	Manhattan/11-28	4	Manhattan/11-28-16
FG% .750 (3-4)	Manhattan/11-28 1.	000 (1-1)	three times
3FGM 2	three times	2	three times
3FGA 3	two times	3	two times
3FG% 1.000 (2-2)	two times 1.0	00 (2-2)	two times
FTM 2	Manhattan/11-28	2	Manhattan/11-28-16
FTA 3	Manhattan/11-28	3	Manhattan/11-28-16
FT% .667 (2·3)	Manhattan/11-28 .6	67 (2-3)	Manhattan/11-28-16

• Has appeared in 22 games at WVU

West Virginia (2016-17)

- Named to the Academic All-Big 12 Men's Basketball First Team
- Scored six points on 2-of-2 shooting from 3 against UMKC
- Had a career-best 10 points in eight minutes against Manhattan
- Scored six points on 2 of 2 from 3 to go with three steals against New Hampshire
- Had two steals in seven minutes against Mississippi Valley State
- Played three minutes in the opener against Mount St. Mary's

West Virginia (2015-16)

• Did not see game action

West Virginia (2014-15)

- Saw action in 10 games
- Scored three points on 1-of-1 from 3-point range against Virginia Tech
- Saw three minutes of action against Wofford
- Played one minute at Northern Kentucky
- Had two points with a rebound against College of Charleston
- Scored two points against VMI in five minutes of action
- Played two minutes vs. George Mason
- Played two minutes against Lafayette

West Virginia (2013-14)

• Sat out due to NCAA transfer rules

Wofford

- Played in seven games at Wofford during the 2012-13 season
- Went 1 of 2 from the free throw line against Elon

- Played three seasons at Woodberry Forest School in Virginia
- Scored 1,300 points in his career
- Named All Conference as a senior, averaging 18.0 points and four assists per game
- Averaged 16.0 points per game as a junior, earning All Conference honors
- As a sophomore, averaged 15.0 points per game and was named All Conference
- Also ran cross country during his sophomore year as his team captured the state championship
- Spent freshman year at Hargrave Military Academy, where he played football and basketball

							Long, Ja													
			Total		3-Point		F-Throw	s		Rebo	unds	- 1							Scori	ng
Season	gp-gs	min/avg	fg-fga	pct	fg-fga	pct	ft-fta	pct	off	def	tot	avg	pf	fo	ast	to	blk	stl	pts	avg
2014-15	10-0	21/2.1	3-6	.500	1-3	.333	0-0	.000	1	1	2	0.2	2	0	0	0	0	0	7	0.7
2016-17	12-0	70/5.8	7-18	.389	6-14	.429	2-3	.667	1	2	3	0.3	7	0	3	2	0	8	22	1.8
TOTAL	22-0	91/4.1	10-24	.417	7-17	.412	2-3	.667	2	3	5	0.2	9	0	3	2	0	8	29	1.3



ELIJAH MACON

RGINIA

6-9 | 240 | F | Jr. Brewster Academy Huntington Prep Columbus, Ohio

Elijah Macon Highs

-	Sea	ison		Care	er
Minutes	33	Texas Tech/2-18	3	3 T	exas Tech/2-18-17
Points	17	Texas Tech/2-18	18	3 S	tetson/11-20-15
Rebound	ds 12	Texas Tech/2-18	1	2 Т	exas Tech/2-18-17
Assists	2	two times		3 B	aylor/2-28-15
Turnove	rs 4	Kansas/2-13	4	4 tv	wo times
Blocks	3	Mount St. Mary's/	11-11	3 th	nree times
Steals	1	five times		2 tł	nree times
FGM	7	Texas Tech/2-18	8	3 S	tetson/11-20-15
FGA	8	two times	8	B s	even times
FG% 1.	000 (4-4)	Texas/2-20	1.000 (8-8	I) S	tetson/11-20-15
3FGM	0		(C	
3FGA	0		(C	
3FG%	.000		.000	C	
FTM	5	Western Carolina	12-7	5 tı	wo times
FTA	7	Western Carolina	12-7 8	3 B	aylor/2-7-15
FT% 1.	000 (3-3)	Illinois/11-24	1.000 (5-5	i) V	/offord/12-22-14

• Has played in 96 games, starting 23

West Virginia (2016-17)

- Scored 11 points at Baylor
- Had eight points at TCU
- Scored 10 points on 4-of-4 shooting from the field against Texas
- \bullet Double-double with 17 points (7-of 8 from field) and 12 rebounds against Texas Tech
- Finished with eight points and eight rebounds at Kansas
- Scored eight points against Kansas State
- Had six points and five rebounds against Oklahoma State
- Scored seven points and had five rebounds against Kansas
- Recorded a season-high 13 points in 19 minutes against Oklahoma
- Scored six points with four rebounds in the win over No. 1 Baylor
- Had eight points and seven rebounds in 15 minutes against UMKC
- Scored eight points and had six rebounds against VMI
- Posted 11 points against Western Carolina
- Had nine points and six rebounds in 12 minutes in the NIT Season Tip Off against Illinois
- Scored six points against Mississippi Valley State
- Started and scored five points in the opener against Mount St. Mary's

West Virginia (2015-16)

- Played in all 35 games, starting one contest
- Averaged 4.5 points and 3.0 rebounds per game
- Shot 52.6 percent from the field
- Had 16 blocks and 12 steals
- Averaged 13.2 minutes per contest
- Scored six points against Kansas in the Big 12 Championship
- Made his first start of the season against Texas Tech and finished with eight points
- Scored four points at Kansas
- Grabbed seven rebounds against Kansas State
- Had nine points and grabbed four rebounds at Oklahoma
- Scored 12 points against Marshall
- First career double-double with 13 points and 10 rebounds against Bethune-Cookman
- Scored a career high 18 points (8 of 8 from the field) with seven rebounds against Stetson

West Virginia (2014-15)

- Named to the Academic All Big 12 Men's Basketball Second Team
- Played in 34 games, starting one contest
- Averaged 4.3 points and 2.7 rebounds per game
- Averaged 13.1 minutes per contest
- Shot 45.8 percent from the field
- Had 25 assists, 16 blocks and 10 steals
- Team wore RMP patch on their uniforms in memory of his mother, Renai Payne, who passed away
- on Nov. 16 after a courageous battle with cancer
- Scored nine points and had five rebounds at Baylor
- Made his first career start at Oklahoma, finished with eight points
- First game in double figures (11 points) against Wofford
- Scored five points against Monmouth in his first game as a Mountaineer

West Virginia (2013-14)

• Sat out from competition

							Macon,	Elijah												
		1	Total		3-Point		F-Throw	s		Rebo	ounds								Scori	ng
Season	gp-gs	min/avg	fg-fga	pct	fg-fga	pct	ft-fta	pct	off	def	tot	avg	pf	fo	ast	to	blk	stl	pts	avg
2014-15	33-1	433/13.1	55-120	.458	0-0	.000	31-60	.517	42	46	88	2.7	63	1	25	41	16	10	141	4.3
2015-16	35-1	462/13.2	60-114	.526	0-0	.000	37-80	.463	43	62	105	3.0	68	3	18	33	16	12	157	4.5
2016-17	28-21	399/14.3	64-107	.598	0-0	.000	35-58	.603	39	60	99	3.5	60	1	14	25	10	6	163	5.8
TOTAL	96-23	1294/13.5	179-341	.525	0-0	.000	103-198	.520	124	168	292	3.0	191	5	57	99	42	28	461	4.8







DAXTER MILES JR. 6-3 | 200 | G | Jr.

Notre Dame Prep Dunbar HS Baltimore, Md.



Daxter Miles Jr. Highs

	Sea	ison	Ca	reer
Minute	es 33	Texas Tech/2-18	42	Kansas/3-3-15
Points	22	two times	23	Kansas/3-3-15
Rebou	nds 7	TCU/I-7	7	TCU/1-7-17
Assists	3	10 times	5	Baylor/2-28-15
Turnov	/ers 3	two times	4	Kansas/3-3-15
Blocks	1	two times	1	six times
Steals	4	UMKC/12-17	6	San Diego St./11-27-15
FGM	9	two times	9	two times
FGA	19	TCU/1-7	19	TCU/1-7-17
FG%	1.000 (3-3)	Virginia/12-3	1.000 (3-3)	Virginia/12-3-16
3FGM	5	VMI/12-10	5	three times
3FGA	8	TCU/1-7	10	Texas Tech/3-2-16
3FG%	1.000 (1-1)	two times	1.000 (2-2)	Oklahoma State/2-21-15
FTM	3	four times	4	two times
FTA	6	VMI/12-10	8	two times
FT%	1.000 (2-2)	five times	1.000 (3-3)	two times

Has played in 93 games, starting 85

West Virginia (2016-17)

- Preseason All-Big 12 Honorable Mention • Named to the Academic All Big 12 Men's Basketball Second Team
- Scored seven points at Baylor
- Hit the game winning free throw at TCU with 4.7 seconds left
- Had 11 points in double overtime win against Texas Tech
- Scored nine points on three 3-point field goals at Iowa State
- Finished with 10 points, three assists and three steals against Texas A&M
- Had 10 points against Kansas
- Scored 11 points with six rebounds at Kansas State
- Matched a season best with 22 points to go with a career high seven rebounds vs. TCU
- Scored 22 points on 9 of 14 shooting at Oklahoma State
- Had nine points and three steals against Northern Kentucky
- Had 12 points, three assists and four steals against UMKC
- Scored 20 points on 5-of-6 shooting from 3-point range against VMI
- Finished with seven points on 3 of 3 shooting at Virginia
- Scored 11 points against Manhattan
- Had eight points, two assists and three steals in his first game of the season against Illinois

West Virginia (2015-16)

- Named to the Academic All-Big 12 Men's Basketball First Team
- Averaged 9.4 points and 2.1 rebounds per game
- Averaged 24.9 minutes per contest
- Shot 42.7 percent from the field
- Made 40 3-point field goals
- Had 43 assists and 46 steals
- Ranked 11th in the Big 12 in steals per game (1.44)
- Scored 15 points on 5-of-10 shooting from 3-point range against Texas Tech
- Missed the Texas and Oklahoma games with a strained right hamstring
- Had a season-high 20 points, including 4-of-5 from 3-point range, in the home win vs. Baylor
- Scored 11 points at Texas Tech and at Iowa State
 - Scored 14 points, including 3-of-5 from 3-point range, at TCU
 - Scored 12 points against Eastern Kentucky
 - Had 14 points and five steals against Marshall
 - Scored 18 points on 4-of-7 shooting from 3 against UL Monroe
 - Scored 18 points with four steals against Kennesaw State
 - Named to the all-tournament team at the Las Vegas Invitational
 - Scored 19 points with three assists and four steals in the opener against Northern Kentucky

West Virginia (2014-15)


- Started all 35 games as a true freshman
- Named to the Academic All Big 12 Rookie Team
- Averaged 7.3 points and 2.3 rebounds per game
- Averaged 20.5 minutes per contest
- Hit 41 3-point field goals
- Had 34 assists and 38 steals
- Recorded double figures in 15 games
- Scored 12 points against Maryland in the NCAA Tournament
- Had a career-high 23 points at Kansas
- Scored 10 points, including the game tying basket at the end of regulation against TCU

							Miles Jr.,	Daxte	ſ											
			Total		3-Point		F-Throw	s		Rebo	unds								Scori	ng
Season	gp-gs	min/avg	fg-fga	pct	fg-fga	pct	ft-fta	pct	off	def	tot	avg	pf	fo	ast	to	blk	stl	pts	avg
2014-15	35-35	718/20.5	93-228	.408	41-115	.357	28-53	.528	40	40	80	2.3	89	1	34	25	2	38	255	7.3
2015-16	32-30	797/24.9	106-248	.427	40-132	.303	50-83	.602	24	44	68	2.1	85	1	43	43	2	46	302	9.4
2016-17	26-20	538/20.7	83-177	.469	30-92	.326	28-49	.571	26	26	52	2.0	53	0	45	24	2	35	224	8.6
TOTAL	93-85	2053/22.1	282-653	.432	111-339	.327	106-185	.573	90	110	200	2.2	227	2	122	92	6	119	781	8.4



TEYVON MYERS

6-2 | 185 | G | Sr. Williston State College Grover Cleveland HS Brooklyn, N.Y.



Teyvon Myers Highs

Sea	ison	Car	eer
Minutes 24	Texas/1-14	24	Texas/1-14-17
Points 16	Texas/1-14	16	Texas/1-14-17
Rebounds 4	two times	4	two times
Assists 4	two times	4	two times
Turnovers 4	Kansas State/1-21	4	Kansas State/1-21-17
Blocks 1	VMI	1	VMI/12-10-16
Steals 3	two times	3	two times
FGM 7	Temple/11-25	7	Temple/11-25-16
FGA 11	Temple/11-25	11	Temple/11-25-16
FG% .750 (3-4)	West. Carolina/12-7	1.000 (2-2)	two times
3FGM 2	two times	2	three times
3FGA 3	three times	5	Bethune-Cookman/11-23-15
3FG% 1.000 (1-1)	four times	1.000 (1-1)	six times
FTM 7	Texas/1-14	7	Texas/1-14-17
FTA 10	Texas/1-14	10	Texas/1-14-17
FT% 1.000 (5-5)	N. Kentucky/12-23	1.000 (5-5)	N. Kentucky/12-23-16

• Has played in 59 games, starting four

West Virginia (2016-17)

- Scored six points at Baylor
- Scored eight points at TCU
- Had four points and four rebounds against Kansas State
- Scored eight points with three assists at Iowa State
- Had five points against Oklahoma
- Scored a career-high 16 points in 24 minutes in the win at Texas
- Scored five points with three assists at Texas Tech
- Finished with 13 points in 14 minutes of action against Northern Kentucky
- Had 10 points against UMKC
- Scored nine points against VMI
- Finished with 10 points and three steals against Western Carolina
- Scored six points with two assists at Virginia
- Posted 15 points on 7-of-11 shooting against Temple in the NIT Season Tip-Off
- Scored eight points against Illinois in the NIT Season Tip-Off
- Had 11 points of 5-of-8 shooting in 16 minutes against New Hampshire
- Scored II2 points against Mississippi Valley State
 Scored eight points in the season opener against Mount St. Mary's

West Virginia (2015-16)

- Averaged 2.4 points and 0.8 rebounds per game
- Averaged 8.6 minutes per game
- Had 15 assists and seven steals
- Hit nine 3-point field goals
- \bullet Finished with seven points in the win at Oklahoma State
- Started and finished with two points against lowa State
- Started and scored two points against Oklahoma
- Made his first collegiate start at Texas and finished with six points
- Scored two points at Kansas and against TCU
- Was 2-of-2 from the field for five points in the win at lowa State
- Scored seven points with three rebounds in eight minutes against Kansas State
- Finished with three assists in five minutes at Texas Tech
 - Had four points playing a season-high 18 minutes against Oklahoma State
 - Scored four points at Kansas State
 - Had five points against Eastern Kentucky
 - Scored five points against UL Monroe
 - Had 10 points against Bethune Cookman

Prior to West Virginia

- Previously attended Williston State College in Williston, North Dakota
- Leading scorer in junior college at 25.0 points per game on 45.4 percent shooting in 2014-15
- Averaged 4.0 rebounds and 3.4 assists per game, and recorded 46 steals in 30 games
- Reached double figures in every game and had a season-high 55 points against North Dakota State College of Science
- Had 22 games of 20 points or more and seven games with 30 or more points
- Started 28 of 38 contests and led Williston to a school-record 25 regular season wins and a national ranking of No. 14

							Myers, Te	eyvon												
			Total		3-Point		F-Throw	s		Rebo	unds								Scorii	ng
Season	gp-gs	min/avg	fg-fga	pct	fg-fga	pct	ft-fta	pct	off	def	tot	avg	pf	fo	ast	to	blk	stl	pts	av
2015-16	29-4	249/8.6	21-59	.356	9-29	.310	18-23	.783	4	18	22	0.8	23	0	15	16	0	7	69	2.
2016-17	30-0	416/13.9	69-158	.437	12-28	.429	40-56	.714	14	25	39	1.3	30	0	47	34	1	20	190	6
TOTAL	59-4	665/11.3	90-217	.415	21-57	.368	58-79	.734	18	43	61	1.0	53	0	62	50	1	27	259	4.





TARIK PHILLIP

6-3 | 195 | G | Sr.

Independence CC Queen City Prep (N.C.) Brooklyn, N.Y.



Tarik Phillip Highs Season

Career 41 Texas Tech/2-18 41 Texas Tech/2-18-17 Minutes 20 Kansas State/I-21 22 Iowa State/2-22-16 Points Oklahoma/1-18 7 Oklahoma/1-18-17 Rebounds 7 Assists 8 Oklahoma State/12-30 10 Stetson/11-20-15 Turnovers 4 two times 6 Stephen F. Austin/3-18-16 Blocks two times 3 TCU/3-10-16 2 Steals 6 Kansas/2-13 6 Kansas/2-13-17 FGM 7 two times two times FGA three times 11 four times 11 1.000 (4-4) Miss. Valley St./11-141.000 (2-2) four times FG% 3FGM two times 6 Iowa State/2-22-16 Texas Tech/2-18 3FGA 8 Iowa State/2-22-16 5 3FG% 1.000 (1-1) Miss. Valley St./11-141.000 (2-2) Marshall/12-17-15 10 Texas Tech/2-18 10 Texas Tech/2-18-17 FTM FTA Texas Tech/2-18 10 Texas Tech/2-18-17 10 FT% 1.000 (10-10) Texas Tech/2-18 1.000 (10-10) Texas Tech/2-18-17

• Has appeared in 99 games, making 13 career starts

West Virginia (2016-17)

- Finished with 12 points at Baylor
- Scored 15 points with six assists and four steals including 10 of 10 from the line vs. Texas Tech
- Finished with 18 points and six steals at Kansas
- Scored seven points with six assists against Kansas State
- Had 15 points and five assists against Oklahoma State
- Scored 15 points in 19 minutes at Iowa State
- Finished with eight points against Texas A&M
- Had 10 points against Kansas
- Scored a season-high 20 points in 24 minutes at Kansas State
- Had nine points and a career-high seven rebounds against Oklahoma
- Scored 12 points at Texas
- Had 11 points with two blocks in the win over No. 1 Baylor
- Scored nine points with two blocks at Texas Tech
- Dished out a season-high eight assists at Oklahoma State
- Posted a game-high 16 points on 7 of 11 shooting against Northern Kentucky
- \bullet Scored 13 points with five assists, four rebounds and two steals against Radford
- Finished with eight points, five assists and five steals against Western Carolina
- Had seven points and two assists at Virginia
- Scored 13 points against Temple in the NIT Season Tip-Off
- Had seven points and two steals against Illinois in the NIT Season Tip-Off
- \bullet Had 10 points, five rebounds, four assists and two steals against New Hampshire
- Scored nine points with five rebounds against Mississippi Valley State
- Made first career start against Mount St. Mary's and finished with nine points

West Virginia (2015-16)

- Appeared in all 35 contests
- Averaged 9.3 points and 2.5 rebounds per game
- Shot 41.7 percent from the field and 40.9 percent from 3-point range
- Shot 70.5 percent from the free throw line with a team-leading 103 made free throws
- Had 98 assists and 53 steals
- Averaged 22.3 minutes per game off the bench
- Was eighth in the Big 12 in steals per game (1.51)
- Finished 14th in the Big 12 in free throw percentage
- Scored a career-high 22 points, including 6-of-8 from 3-point range, against Iowa State
- Posted a team high 17 points against Oklahoma
- Had 19 points and four assists at Texas
- Had 15 points at Florida, including three 3-point field goals
- Scored 20 points, including eight points in the final 58 seconds, in the win at Texas Tech
- Scored 18 points with three assists in the win at TCU
- Posted 14 points, including the go ahead basket, in the double overtime win at Kansas State

West Virginia (2014-15)

- Appeared in 34 games as a sophomore
- Averaged 4.1 points per contest
- Shot 46.9 percent from the field
- Averaged 12.9 minutes per game
- Had 28 assists and 38 steals

							Phillip,	Tarik												
			Total		3-Point		F-Throw	s		Rebo	ounds								Scorii	ng
Season	gp-gs	min/avg	fg-fga	pct	fg-fga	pct	ft-fta	pct	off	def	tot	avg	pf	fo	ast	to	blk	stl	pts	avg
2014-15	34-0	439/12.9	45-96	.469	6-28	.214	42-61	.689	21	30	51	1.5	49	0	28	33	2	38	138	4.1
2015-16	35-0	782/22.3	93-223	.417	36-88	.409	103-146	.705	24	63	87	2.5	87	3	98	71	9	53	325	9.3
2016-17	30-13	719/24.0	90-220	.409	27-74	.365	75-103	.728	21	64	85	2.8	61	1	90	46	9	58	282	9.4
TOTAL	99-13	1940/19.6	228-539	.423	69-190	.363	220-310	.710	66	157	223	2.3	197	4	216	150	20	149	745	7.5







Logan Routt Highs

	269	ison
Minute	es 5	two times
Points	4	UMKC/12-17
Rebou	inds 3	two times
Assists	; 1	Western Carolina/12-7
Turno	vers 1	two times
Blocks	1	New Hampshire/11-20
Steals	0	
FGM	1	four times
FGA	2	Manhattan/11-28
FG%	1.000 (1-1)	three times
3FGM	0	
3FGA	0	
3FG%	.000	
FTM	2	UMKC/12-17
FTA	2	three times
FT%	1.000 (2-2)	UMKC/12-17

• Has appeared in 11 career games

West Virginia (2016-17)

- Scored two points against Kansas State
- Saw two minutes of action against Northern Kentucky
- Had one points in two minutes against Radford
- Scored four points with three rebounds and two blocks in three minutes vs. UMKC
- Played five minutes against Western Carolina
- Scored three points and grabbed three rebounds in five minutes vs. Manhattan
- Played three minutes against Illinois in the NIT Season Tip Off
- Scored his first collegiate basket against New Hampshire
- Played three minutes in his first collegiate game vs. Mississippi Valley State

West Virginia (2015-16)

• Sat out his freshman season from competition

In High School

- Tallied 1,089 career points at Cameron High
- Scored 493 points as a senior
- Averaged 20 points, four assists, 14 rebounds and six blocks per game
- Set school records for blocks in a season (146) and career (325)
- Shot 66 percent from the field
- Had 22 double-doubles and three triple-doubles
- Mason-Dixon Co-Player of the Year
- Named an OVAC All-Star and North-South All-Star
- All-State Class A First Team
- All-USA Today Team Second Team selection
- Played for coach Chad Clutter
- Played AAU basketball for the West Virginia Reign
- Was a three-year starter at quarterback
 Captain who was named honorable mention all-state
- Recorded 13 wins as a starter
- Played baseball for three years in high school
- Earned OVAC First-Team honors
- Was OVAC Player of the Year Runner-Up
- Had eight career home runs and hit .380 as a junior
- Earned third team all-state honors

							Routt, L	ogan												
			Total		3-Point		F-Throw	s		Rebo	unds								Scori	ng
Season	gp-gs	min/avg	fg-fga	pct	fg-fga	pct	ft-fta	pct	off	def	tot	avg	pf	fo	ast	to	blk	stl	pts	avg
2016-17	11-0	31/2.8	4-5	.800	0-0	.000	4-6	.667	8	4	12	1.1	6	0	1	2	3	0	12	1.1
TOTAL	11-0	31/2.8	4-5	.800	0-0	.000	4-6	.667	8	4	12	1.1	6	0	1	2	3	0	12	1.1






BRANDON WATKINS

6-9 | 225 | F | Sr.

Grady HS Decatur, Ga.



Brandon Watkins Highs

	Sea	ison	Ca	reer
Minutes	25	Oklahoma Sta	ate/12-30 25	two times
Points	12	UMKC/12-17	14	Kansas State/2-11-15
Rebounds	s 10	VMI/12-10	11	Marshall/12-14-13
Assists	2	Oklahoma/1-18	8 2	three times
Turnovers	2	six times	4	Marshall/12-14-14
Blocks	3	N. Kentucky/12	2-23 5	Texas/1-13-14
Steals	2	three times	2	six times
FGM	5	Baylor/1-10	6	two times
FGA	9	Miss. Valley St	./11-14 11	Texas/3-13-14
FG% 1.0	00 (4-4)	two times	1.000 (4-4)	two times
3FGM	0		0	
3FGA	0		0	
3FG%	.000		.000	
FTM	5	VMI/12-10	5	VMI/12-10-16
FTA	7	VMI/12-10	7	VMI/12-10-16
FT% 1.0	00 (2-2)	TCU/2-25	1.000 (2-2)	four times

• Has played in 107 career games, making nine starts

West Virginia (2016-17)

- Scored five points against Oklahoma State
- Had seven points against Texas A&M
- Scored 11 points in 12 minutes in the win over No. 1 Baylor
- Had eight points on 4 of 5 shooting from the field against TCU
- Scored eight points on 4-of-4 shooting at Texas Tech
- Started at Oklahoma State and finished with nine points and six rebounds
- Made his first start of the year, finishing with eight points, five rebounds and three blocks vs. NKU
- Had seven points and five rebounds in 11 minutes of action vs. Radford
- Posted a season high 12 points on 4 of 4 shooting in 10 minutes against UMKC
- Registered his first double-double of the season with 11 points and 10 rebounds against VMI
- Scored six points with three rebounds and two steals at Virginia
- Posted seven points with two steals against Manhattan
- Scored six points on 3-of-3 shooting from the field against Illinois in the NIT Season Tip-Off
- Had eight points, seven rebounds and two blocks against Mississippi Valley State
- Scored nine points and grabbed eight rebounds in 12 minutes against Mount St. Mary's

West Virginia (2015-16)

- Played in 23 contests
- Scored 14 points and grabbed 24 rebounds
- Blocked six shots
- Missed the first six games recovering from off season knee surgery
- Grabbed five rebounds and had two blocks in the win at TCU
- Scored six points with six rebounds in his first game back against Kennesaw State

West Virginia (2014-15)

- Named to the Academic All Big 12 Men's Basketball Second Team
- Played in 23 games before a knee injury sidelined him for the remainder of the season
- Averaged 1.9 points and 1.4 rebounds per game
- Blocked 14 shots
- Finished with a career-high 14 points and nine rebounds in 17 minutes in the win over Kansas State
- Finished with six points and eight rebounds in seven minutes at TCU
- Missed the first seven games due to illness
- Returned for the LSU game and finished with two points and two blocks

West Virginia (2013-14)

- Played in 32 games, making one start
- Averaged 11.3 minutes per game
- Averaged 2.7 points and 2.8 rebounds per contest
- Shot 45.2 percent from the field
- Led West Virginia in blocks with 24
- Team highs of 10 points and seven rebounds against Texas in Big 12 Championship
- Grabbed five rebounds against lowa State
- Had six rebounds, five blocks and four points against Texas
- Made his first career start vs. William & Mary, finished with two points and four rebounds
- Had eight rebounds, three blocks and two steals in 16 minutes against Purdue
- Named Most Outstanding Player of the Chesapeake Energy Capital Classic
- First career double-double with 12 points and 11 rebounds against Marshall

							Watkins, B	rando	n											
		1	Total		3-Point		F-Throws	s		Rebo	ounds								Scori	ng
Season	gp-gs	min/avg	fg-fga	pct	fg-fga	pct	ft-fta	pct	off	def	tot	avg	pf	fo	ast	to	blk	stl	pts	avg
2013-14	32-1	361/11.3	38-84	.452	0-0	.000	9-25	.360	38	51	89	2.8	78	3	10	10	24	11	85	2.7
2014-15	23-0	154/6.7	19-41	.463	0-0	.000	6-14	.429	21	12	33	1.4	27	0	4	15	14	5	44	1.9
2015-16	23-0	125/5.4	6-18	.333	0-0	.000	2-6	.333	10	14	24	1.0	30	0	4	10	6	1	14	0.6
2016-17	29-8	380/13.1	62-104	.596	0-0	.000	22-42	.524	33	57	90	3.1	52	1	8	20	16	12	146	5.0
TOTAL	107-9	1020/9.5	125-247	.506	0-0	.000	39-87	.448	102	134	236	2.2	187	4	26	55	60	29	289	2.7





Lamont West Highs

Season

Minut	es 2	7	Oklahoma State/2-4
Points	2	3	Texas/2-20
Rebou	inds 9	9	Kansas State/2-11
Assist	s .	3	New Hampshire/11-20
Turno	vers	2	UMKC/12-17
Blocks		1	eight times
Steals		1	nine times
FGM		7	Texas/2-20
FGA	1	2	Oklahoma State/2-4
FG%	1.000 (3-3	5)	Oklahoma State/12-30
3FGM	6	5	two times
3FGA	1	2	Oklahoma State/2-4
3FG%	1.000 (3-3	5)	Oklahoma State/12-30
FTM	6	5	Manhattan/11-28
FTA	8	3	Manhattan/11-28
FT%	1.000 (4-4	ł)	Miss. Valley St./11-14

• Has played in 30 career games

West Virginia (2016-17)

- Named to the Academic All-Big 12 Men's Basketball Second Team
- Scored four points at TCU and at Baylor
- Registered a career high 23 points on 6 of 8 shooting from 3 point range against Texas
- Scored three points against Texas Tech
- Had six points and a career-high nine rebounds against Kansas State
- Scored 21 points on 6 of 12 shooting from 3 point range against Oklahoma State
- Had three points against Kansas and Texas A&M
- Scored eight points at Kansas State
- Had three points at Texas
- Scored 10 points at Texas Tech
- Had nine points on 3-of-3 shooting from 3-point range at Oklahoma State
- Finished with 10 points in 12 minutes against UMKC
- Had seven points in nine minutes against VMI
- Scored eight points, including two 3-pointers, in nine minutes at Virginia
- Had six points on 6 of 8 shooting from the free throw line against Manhattan
- Scored seven points in nine minutes against Illinois in the NIT Season Tip-Off
- Had 13 points on 5 of 8 shooting and three assists in 18 minutes against New Hampshire
- Scored 12 points in nine minutes against Mississippi Valley State
- Scored seven points and grabbed eight rebounds vs. Mount St. Mary's in his first collegiate game

West Virginia (2015-16)

• Sat out his first season from competition

In High School

- Averaged 17.8 points, 7.7 rebounds, 1.4 assists and 2.6 blocks per game at Miller Grove High in Lithonia, Georgia
- Shot 59 percent from the field and 73 percent from the free throw line
- \bullet Led Miller Grove to a 27-4 record and a 14-0 mark in Region 6-AAAAA, falling shy of the Class AAAAA state championship
- Had double-doubles with 11 points and 12 rebounds against Druid Hills and 14 points and 10 rebounds against Southwest DeKalb
- Played for coach Sharman White
- Earned a spot on the 2015 DeKalb County Boys' All-Star team
- Earned Class AAAAA Georgia All-State Honorable Mention honors

• Previously attended Withrow High in Cincinnati, the same school as current Mountaineer Devin Williams

							West, La	mont												
			Total		3-Point		F-Throw	s		Rebo	unds								Scori	ng
Season	gp-gs	min/avg	fg-fga	pct	fg-fga	pct	ft-fta	pct	off	def	tot	avg	pf	fo	ast	to	blk	stl	pts	avg
2016-17	30-0	377/12.6	58-141	.411	32-87	.368	38-46	.826	22	39	61	2.0	53	0	15	9	8	9	186	6.2
TOTAL	30-0	377/12.6	58-141	.411	32-87	.368	38-46	.826	22	39	61	2.0	53	0	15	9	8	9	186	6.2





Game #1

No. 20/18 West Virginia 87, Mount St. Mary's 59 Nov. 11, 2016 • WVU Coliseum

Morgantown, W.Va.

	unt St. Mary's 59 • 0-1		Total	3-Ptr		Rel	bound	is							
**	Player		EG-EGA	FG-FGA	FT-FTA	Off	Def	Tot	PF	трl	А	то	Blk	Stil	Min
05	Wray, Chris	f	2-3	0-0	1-2	2	1	3	3	5	1	3	0	1	19
01	Sallah, Mawdo	c	0-2	0-0	1-2	1	1	2	4	1	0	0	0	ò	14
00	Robinson, Junior	g	1-10	1-6	2-2	1	2	3	2	5	3	1	1	2	32
23	Alexander, Greg	g	5-11	4-9	1-2	0	1	1	0	15	0	0	2	2	30
55	Long, Elijah	g	5-10	0-2	4-4	0	5	5	3	14	4	8	0	0	28
04	Nwandu, Khalid	a	0-2	0-0	3-6	0	2	2	3	3	0	3	1	ő	14
10	Wilson, Miles		4-8	1-2	2-2	2	2	4	4	11	0	3	1	ŏ	21
11	Miller, Will		1-4	1-4	0-0	0	1	1	1	3	1	2	0	1	18
12	Glover, Charles		0-1	0-1	0-0	0	0	0	0	0	1	1	0	ó	7
20	Gurdon, Sean		0-0	0-0	0-0	0	1	1	0	ő	0	0	0	0	2
25	Thurston, Bryce		1-1	0-0	0-0	0	1	1	0	2	0	0	0	ő	4
64	Gomes, Ryan		0-2	0-0	0-0	1	3	4	5	0	0	0	0	ŏ	11
	Team		02	00	00	4	1	5	0	- V	0	0		Ŭ	
	Totals		19-54	7-24	14-20	11	21	32	25	59	10	21	5	6	200
										001					
	FG % 1st Half: 7-28 25.05			-26 46.3			19-54		5.2%						Deadba
	FG % 1st Half: 4-15 26.75			-9 33.3			7-24		9.2%					н	teboun 3
	FT % 1st Half: 6-8 75.05	% 2r	nd half: 8	-12 66.3	7% Gai	me: '	14-20	7)	0.0%						3
**	Player Adrian Nathan			FG-FGA		Off 1		Tot 2	PF	12 12	A 2	TO 2	Blk	Stl	Mir
11	Adrian, Nathan	f	4-6	1-2	4-5	1	2	3	3	13	3	2	0	0	22
23	Ahmad, Esa	f	4-10	0-0	0-0	1	2	3	1	8	2	1	0	0	21
45	Macon, Elijah	с	2-3	0-0	1-4	1	2	3	1	5	1	1	3	1	17
02	Carter, Jevon	g	4-8	1-5	1-2	0	2	2	1	10	2	1	0	0	27
12	Phillip, Tarik	9	3-5	1-2	2-2	0	3	3	2	9	2	3	0	1	15
00	Myers, Teyvon		3-7	0-1	2-3	0	1	1	1	8	1	0	0	1	20
03	Bolden, James		2-5	2-4	0-0	1	1	2	2	6	0	0	0	0	14
13	Long, James		0-0	0-0	0-0	0	0	0	1	0	0	0	0	0	3
14	Harler, Chase		0-4	0-0	1-2	0	2	2	2	1	0	1	0	0	14
15	West, Lamont		3-8	1-3	0-0	5	3	8	4	7	0	1	1	1	14
20	Watkins, Brandon		4-5	0-0	1-5	- 4	4	8	1	9	1	1	0	1	12
25	Bender, Maciej		0-1	0-1	0-0	1	0	1	0	0	0	1	1	1	9
	Konate, Sagaba		3-5	0-0	5-6	2	4	6	2	11	0	1	2	0	12
50						3	0	3						6	200
50	Team														
50	Totals		32-67	6-18	17-29	19	26	45	21	87	12	13	7	9	200
		% 2r	32-67			19 me: 3			21 7.8%	87	12	13	1		
31	Totals FG % 1st Half: 17-31 54.89 FG % 1st Half: 1-7 14.39	% 2r	nd half: 15	-36 41.3 -11 45.5	7% Gai 5% Gai	me: 3		4	7.8% 3.3%	87	12	13	1		Deadba
3	Totals FG % 1st Half: 17-31 54.85	% 2r	nd half: 15 nd half: 5	-36 41.3	7% Gai 5% Gai	me: 3	32-67 6-18	4	7.8%	87	12	13	/		Deadba
31	Totals FG % 1st Half: 17-31 54.89 FG % 1st Half: 1-7 14.39 FT % 1st Half: 8-14 57.19	% 2r % 2r	nd half: 15 nd half: 5 nd half: 9	-36 41.3 -11 45.5	7% Gai 5% Gai	me: 3 me:	32-67 6-18	4	7.8% 3.3%	87	12	13	/		Deadba
I 3I Offic	Totals FG % 1st Half: 17-31 54.85 FG % 1st Half: 1-7 14.35 FT % 1st Half: 8-14 57.15 ials: Ray Natili, Gerry Pollard, 1	% 2r % 2r °ommy	nd half: 15 nd half: 5 nd half: 9 Short	-36 41.1 -11 45.5 -15 60.0	7% Gai 5% Gai	me: 3 me:	32-67 6-18	4	7.8% 3.3%	87	12	13	/		Deadba
I 3I Offic Tech	Totals FG % 1st Half: 17-31 54.8% FG % 1st Half: 1-7 14.3% FT % 1st Half: 8-14 57.1% ials: Ray Natili, Gerry Pollard, 7 nical fouls: Mount St. Mary's-N	% 2r % 2r °ommy	nd half: 15 nd half: 5 nd half: 9 Short	-36 41.1 -11 45.5 -15 60.0	7% Gai 5% Gai	me: 3 me:	32-67 6-18	4	7.8% 3.3%	87	12	13	1		Deadba
I 3I Offic Tech Atter	Totals FG % 1st Half: 17-31 54.85 FG % 1st Half: 1-7 14.35 FT % 1st Half: 8-14 57.15 ials: Ray Natili, Gerry Pollard, 1	% 2r % 2r fornmy one. W	hd half: 15 hd half: 5 hd half: 9 Short lest Virginia	-36 41.3 -11 45.9 -15 60.0	7% Gai 5% Gai	me: 3 me:	32-67 6-18	4	7.8% 3.3%	87	12	13	/		Deadba
Offic Tech Atter Gom	Totals 56 % 1st Half: 17-31 54.8' FG % 1st Half: 1-7 14.3' 57.1' FT % 1st Half: 8-14 57.1' ials: Ray Natili, Gerry Pollard, 1, incial fouls: Norty-SN ials: Ray Natili, Gerry Pollard, 1, ials: Ray Natili, Gerry Pollard, 1, incial fouls: Norty-SN ials: Carton St. Marys-N idance: 10510 es (MSM) fouled out with 2:24	% 2r % 2r fommy one. W remaini	nd half: 15 nd half: 5 nd half: 9 Short lest Virginia ing in the g	i-36 41.: -11 45.! -15 60.I i-None. ame.	7% Gai 5% Gai	me: 3 me:	32-67 6-18	4	7.8% 3.3% 8.6%	1				R	Deadba
Offic Tech Gom	Totals FG % 1st Hall: 17-31 54.8; FG % 1st Hall: 1-7 14.3; FT % 1st Hall: 8-14 57.1; ials: Ray Natili, Genry Pollard, 7 inical fouls: Mount St. Mary's-N idance: 10510	% 2r % 2r fornmy one. W	nd half: 15 nd half: 5 nd half: 9 Short est Virginia ing in the g	-36 41.3 -11 45.9 -15 60.0	7% Gai 5% Gai	me: 3 me:	32-67 6-18	435	7.8% 3.3%	87 0	Ŧ	2nd	Fi	E R	Deadba

Recap

Last FG - MOUNT 2nd-04:10, WVU 2nd-01:30. Largest lead - MOUNT None, WVU by 30 2nd-00:33. MOUNT led for 00:00 WVU led for 37:45 Game was

West Virginia forced 21 turnovers that turned into 26 points and that powered the 20th-ranked Mountaineers to a season-opening 87-59 victory over Mount St. Mary's at the WVU Coliseum.

A curious crowd of 10,510 got their first look at the newly renovated concourse area to the 46-year-old arena, and then watched the same old Bob Huggins' Mountaineers run away with another non-conference home victory.

"Generally when you miss free throws the way we missed free throws, and you are as careless with the ball the way we were today, you're not really ready to play," said Huggins. "We just weren't very good.'

Nathan Adrian led a balanced stat sheet with 13 points on fourof six shooting, freshman Sagaba Knonate came off the bench to contribute 11 points and six rebounds and Jevon Carter added 10.

"I was really encouraged with Sags. I thought Sags played really well; protects the basket, he rebounds the ball, he catches the ball so I was happy with him," said Huggins.

Eleven different players had double-digit minutes, no starter played more than Carter's 27 and eight different guys scored seven points or more

West Virginia (1-0) shot 47.8 percent from the floor, hit 17 of 29 from the free throw line, made six of 18 from 3 and never trailed in the game, leading by 19 at halftime and reaching its biggest margin of 29 at the end of the game.

The Mountaineers grabbed 19 offensive rebounds, blocked seven shots - three coming from junior forward Elijah Macon - and made six steals

Mount St. Mary's (0-1) got 15 points from Greg Alexander, 14 from Elijah Long and 11 from Miles Wilson.

West Virginia had a 45-32 edge on the glass in a game that featured a foul a minute - a combined 46 in 40 minutes of action.

"I was extremely disappointed in the second half with the pressure when they just kept driving down and shooting layups," said Huggins. "That hasn't happened in two years and now all of a sudden with this group it's happening."

Notebook

The Mountaineers now own a 93-15 all-time record in season openers, including a 99-9 record in home openers.

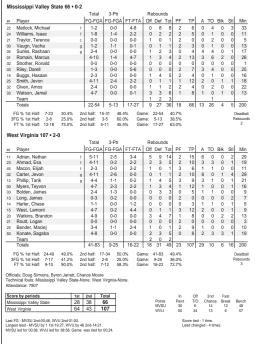
The crowd of 10,510 was the fifth time in Coliseum history that WVU had a crowd of 10,000 or more in the month of November.

Tarik Phillip made his first career start as a Mountaineer.

Game #2

No. 19/19 West Virginia 107, Mississippi Valley State 66 Nov. 14, 2016 • WVU Coliseum

Morgantown, W.Va.



Recap

Score tied - 0 times. Lead changed - 0 tim

Nathan Adrian scored 15 points and grabbed 14 rebounds to lead 19th-ranked West Virginia to a 107-66 victory over Mississippi Valley State at the WVU Coliseum.

The Delta Devils led briefly 3-2 on an Isaac Williams 3 but the Mountaineers had this one in hand by the 15-minute mark of the first half, leading 21-7.

"I thought we came out and played with a lot of energy and played pretty well early and in the second half we decided we were done for the day." said West Virginia coach Bob Huggins.

At halftime, the margin swelled to 64-28 and for a while it looked like West Virginia might challenge the Coliseum record for points scored, that coming against Alaska Fairbanks on November 25, 1994 when the Mountaineers put 132 on the Nanocks, but WVU hit a lull at the six-minute mark and remained stuck on 96 points for more than three minutes.

"I understand it's hard to play when you're up by 40 at halftime or whatever it was, but all we talked about at halftime was get better," said Huggins. "And we talked about was where they were entering the ball, how they were entering the ball, how we can do a better job, can we work on this in the second half? But we didn't."

Tevvon Mvers eventually scored the team's 100th point with 2:22 left

Huggins once again substituted liberally, particularly in the second half and usually following mistakes, with all 13 players dressed getting significant minutes.

In the season opening blowout win against Mount St. Mary's, 11 different players got into the scoring column. This time, it was 12, with WVU also getting double digit efforts from Myers and Lamont West (12 each) and 10 from Esa Ahmad and Jevon Carter.

"I know I'm playing a lot of people and I'm playing a lot of combinations and our deal was we are going to play more people than anybody else and be fresher than everybody else and we gave up nine layups and a tip in in the second half," noted Huggins. 'That's uncalled for and it didn't happen in the first half when we were chasing them down.

Mississippi Valley State committed 26 turnovers which translated into 34 points for the Mountaineers

An announced crowd of 7.807 attended the game.

Notebook

The Mountaineers had 64 points at halftime, five points shy of the school record for first half points set against Alaska-Fairbanks in 1994

Game #3

No. 19/19 West Virginia 100, New Hampshire 41 Nov. 20. 2016 • WVU Coliseum

Morgantown, W.Va. • NIT Season Tip-Off

				Total FG-FGA	3-Ptr	FT-FTA		boun Def		PF	TP	A	то	Blk	Sti	Min
¥	Player Iba Camara		-	5-12	0+0	0-1	1	11	100	2	10	A 1	7	2 2	51	31
2	Tanner Leissner		f	2-8	0-0	4-4	2	9	12			1	1	0	2	31
1	Jaleen Smith		f		0-2	4-4	2		11	3	8	4	1	0	2	39
10	Jaleen Smith Daniel Dion		g	0-3	2-7		0	2	2	3	0	4	5	0	1	40
15			g	3-8	2-7	2-3	0	1	1	3	10	1	2	0	1	40
1	Jordan Reed		g	1-2		0-0										
4	Keon Burns			0-3	0-3	0-0	0	0	0	1	0	1	4	0	0	15
0	John Ogwuche			1-1	0-0	2-2	2	2	4	0	4	0	0			14
4	Kijana Love			2-5	1-3	0-0	0	2	0		5	0	8	0	0	13
2	David Watkins			0-4	0-3	1-2	0		2	0	1	0	2	0	0	9
	Team		_		1.01	0.40	3	1	4	10				-		0.00
	Totals			14-46	4-21	9-12	8	28	36	18	41	8	34	2	4	200
	FG % 1st Half: 7-22 31	1.8%	2n	d half: 7	24 29.	2% Ga	me:	14-46	3	0.4%						Deadball
		0.0%			-11 18.			4-21		9.0%					F	Rebound
	FT % 1st Half: 4-4 100	0.0%	2n	d half: 5	-8 62.	5% Ga	me:	9-12	7	5.0%						1
No	st Virginia 100 • 3-0															
ve	st virginia 100 + 5+0			Total	3-Ptr			boun								
	B					FT-FTA		Doun		PF	TP	А	то	Blk	Sti	Min
8	Player		_													
1	Adrian, Nathan		f	5-13	2-5	0-0	5	2	7	0	12	4	0	0	0	26
3	Ahmad, Esa		f	4-8	1-4	5-7	3	5	8	1	14	2	1	0	2	25
0	Konate, Sagaba		f	1-2	0-0	0-2	1	1	2	2	2	0	0	1	3	16
2	Carter, Jevon		g	5-10	2-6	0-0	0	3	3	1	12	3	3	1	5	29
2	Phillip, Tarik		g	3-6	0-2	4-6	0	5	5	1	10	4	1	0	2	27
0	Myers, Teyvon			5-8	1-2	0-1	0	3	3	1	11	2	1	0	1	16
3	Bolden, James			2-3	2-3	0-0	0	0	0	0	6	2	1	0	0	7
3	Long, James			2-3	2-2	0-0	0	0	0	0	6	2	1	0	3	8
4	Harler, Chase			3-5	3-5	0-0	0	1	1	3	9	2	1	0	2	14
5	West, Lamont			5-8	2-3	1-2	0	2	2	1	13	3	0	0	1	18
1	Routt, Logan			1-1	0-0	0-0	1	1	2	2	2	0	0	1	0	4
	Bender, Maciej			1-1	0-0	1-2	0	1	1	4	3	0	1	1	0	10
5	Team		_				0	2	2				1			
5				37-68	15-32	11-20	10	26	36	16	100	24	11	4	19	200
5	Totals															Deadball
-		3.3%	2n	d half: 19	-36 52.	8% Ga	me:	37-68	5	4.4%						
3	FG % 1st Half: 18-32 56 FG % 1st Half: 5-13 38	3.5%		d half: 19 d half: 10	-19 52.	6% Ga		37-68 15-32	4	6.9%					F	
31	FG % 1st Half: 18-32 56 FG % 1st Half: 5-13 38		2n		-19 52	6% Ga	me:		4						F	2 2
3	FG % 1st Half: 18-32 56 FG % 1st Half: 5-13 38 FT % 1st Half: 5-8 62	8.5% 2.5%	2n 2n	d half: 10 d half: 6	-19 52.	6% Ga	me:	15-32	4	6.9%					F	
I 3I	FG % 1st Half: 18-32 56 FG % 1st Half: 5-13 38	8.5% 2.5% ell, Kev	2n 2n nin N	d half: 10 d half: 6 Aathis	-19 52. -12 50.	6% Ga	me:	15-32	4	6.9%					F	
I 3I ech tter	FG % 1st Half: 18-32 56 FG % 1st Half: 5-13 38 FT % 1st Half: 5-8 62 ials: Bert Smith, Gary Maxw mical fouls: New Hampshire ndance: 84/2	8.5% 2.5% ell, Kev -None.	2n 2n vin N We	d half: 10 d half: 6 Aathis st Virginia	-19 52: -12 50: None.	6% Ga	me:	15-32	4	6.9%					F	
3l offic ech	FG % 1st Half: 18-32 56 FG % 1st Half: 5-13 38 FT % 1st Half: 5-8 62 sials: Bert Smith, Gary Maxw nical fouls: New Hampshire	8.5% 2.5% ell, Kev -None.	2n 2n vin N We	d half: 10 d half: 6 Aathis st Virginia	-19 52: -12 50: None.	6% Ga	me:	15-32	4	6.9%					F	
I 3I Iffic ech mit	FG % 1st Half: 18-32 56 FG % 1st Half: 5-13 38 FT % 1st Half: 5-8 62 ials: Bert Smith, Gary Maxw mical touts: New Hampshire ndance: 8842 h (UNH) fouled out with 7:35	3.5% 2.5% ell, Kev -None. 9 remai	2n 2n vin N We ning	d half: 10 d half: 6 Mathis st Virginia I in the gar	I-19 52. -12 50. None. ne.	6% Ga	me:	15-32	4	6.9% 5.0%		4	244			
31 31 Iffic ech tter mit	CF % fist Half: 18-32 5E G % fist Half: 5-13 3E FT % fist Half: 5-8 62 ials: Bert Smith, Gary Maxwinical fouls: New Hampshire ndiance: 8842 h (UNH) fouled out with 7:35 re by periods	3.5% 2.5% ell, Kev -None. 9 remai	2n 2n vin N We ning	d half: 10 d half: 6 Aathis st Virginia in the gar 2nd T	-19 52: -12 50: None. ne.	6% Ga	me:	15-32	4	6.9%	0		2nd	Fa	ist	
31 31 ech tter mit Sco	FG % 1st Half: 18-32 56 FG % 1st Half: 5-13 38 FT % 1st Half: 5-8 62 ials: Bert Smith, Gary Maxw mical touts: New Hampshire ndance: 8842 h (UNH) fouled out with 7:35	3.5% 2.5% ell, Kev -None. 9 remai	2n 2n in N We ning st 0	d half: 10 d half: 6 Mathis st Virginia in the gar 2nd T 21	I-19 52. -12 50. None. ne.	6% Ga	me:	15-32 11-20	- 4 5	6.9% 5.0%		ö d			ist iak	2

Recap

Bob Huggins said after the first two games that he wanted a full 40 minutes from his 19th-ranked WVU men's basketball team.

He got it against New Hampshire.

West Virginia smothered the Wildcats with a suffocating full-court press and some accurate 3-point shooting to roll to a 100-41 victory at the WVU Coliseum in the opening game of the NIT Season Tip Off in front of 8.842.

"I thought our rotations were really good, it's a hard matchup for them - they're a half-court team that likes to run a lot of sets and Bill (Herrion) does a great job of coaching them," said West Virginia coach Bob Huggins, now six wins shy of becoming just the ninth coach in NCAA Division I history to achieve 800 career victories. "That pressure keeps mounting and mounting and mounting and I like what we did today.

West Virginia (3-0) used a 24-4 run early in the first half to build an insurmountable 46-20 halftime lead. In the second half, the Mountaineers kept their foot on the pedal as Huggins used every player he had available

Six different players reached double figures, led by sophomore forward Esa Ahmad's career-high-tying 14 points.

"We've been on him pretty good kind of revving the motor up a little more and I thought he played a lot harder today," said Huggins. "When he's running the floor and getting a full head of steam he's probably going to finish it over most people."

Freshman forward Lamont West contributed 13, Jevon Carter and Nathan Adrian 12 each, 11 by Teyvon Myers and 10 from Tarik Phillip.

The backups even got into the act, freshman guard Chase Harler scoring nine, backup guards James Long and Beetle Bolden contributing six each and freshman center Logan Routt recording a late tip in basket for his first career points as a Mountaineer

Overall, WVU's bench outscored UNH's 50-10.

The only unresolved matter was if West Virginia was going to set a school record for forced turnovers established in 2014 with 36 against VMI.

New Hampshire finished two shy of that with 34. West Virginia shot 54.4 percent overall, and 46.8 percent from 3, making 15 of 32.

Notebook

West Virginia scored 100 or more points in back-to-back games for the first time since the second and third games of the 1997-98 season.





Game #4

No. 19/17 West Virginia 89, Illinois 57 Nov. 24, 2016 • Barclays Center

Brooklyn, N.Y. • NIT Season Tip-Off

	nois 57 • 4-2														
			Total	3-Ptr		Re	boun	ds							
	Player		FG-FGA	FG-FGA	FT-FTA	Off	Def	Tot	PF	TP	А	то	Blk	Stl	Mir
43		f	5-10	2-4	1-2	3	1	4	2	13	1	3	0	1	27
22		c	1-3	0-0	0-0	1	1	2	2	2	0	1	0	0	14
01		g	1-5	0-0	1-2	2	4	6	2	3	4	3	Ő	0	23
13		g	2-6	0-2	0-0	0	1	1	3	4	1	1	0	0	23
21		9	2-8	1-5	2-4	2	2	4	2	7	0	3	0	0	28
00	Williams, D.J.	9	0-6	0-1	0-0	1	1	2	2	0	1	1	0	0	14
03	Lucas. Te'Jon		1.1	0-0	2-3	0	1	1	2	4	1	3	0	1	16
05	Coleman-Lands, Jalen		1-5	0-3	0-1	0	2	2	4	2	2	2	1	0	18
12	Black, Leron		2-4	0-0	2-2	2	7	9	4	6	0	3	0	0	16
23	Jordan, Aaron		1-2	1-2	1-2	0	0	ő	0	4	0	0	0	0	5
33	Thorne Jr., Mike		6-6	0-0	0-1	3	4	7	1	12	0	0	0	0	16
33	Team		0-0	0-0	0-1	2	0	2		12	0	4	0	0	10
-	Totals	-	22-56	4-17	9-17	16	24	40	24	57	10	24	1	2	200
										5/1	10	24		2	200
			d half: 11				22-56		9.3%						Deadba
3				1-7 14.			4-17		3.5%					F	Reboun
	FT % 1st Half: 4-8 50.0%	20	d half: 5	5-9 55.	6% Ga	me:	9-17	5	2.9%						1
w	st Virginia 89 • 4-0														
	or rigina oo 40		Total	3-Ptr		Del	houn								
72	Player	_	FG-FGA	FG-FGA	FT-FTA	Off	Def	Tot		TP	A	TO	Blk	Stl	Min
11	Adrian, Nathan	f	4-7	0-0	5-8	2	6	8	2	13	3	0	0	1	22
23		f	3-6	0-0	3-7	3	2	5	1	9	2	0	0	0	20
45	Macon, Elijah	f	3-4	0-0	3-3	4	2	6	0	9	0	0	0	0	12
02	Carter, Jevon	g	4-8	2-5	0-0	0	6	6	1	10	5	2	0	6	28
12		g	3-9	0-2	1-2	0	2	2	2	7	0	0	0	2	23
00	Myers, Teyvon		3-9	0-0	2-4	2	0	2	2	8	1	0	0	1	20
03	Bolden, James		1-3	1-3	0-0	0	1	1	1	3	0	0	0	0	5
04	Miles Jr., Daxter		3-6	2-5	0-0	0	0	0	4	8	2	0	0	3	17
13	Long, James		0-0	0-0	0-0	0	0	0	0	0	0	1	0	0	5
14	Harler, Chase		0-2	0-0	0-0	0	1	1	2	0	0	0	0	1	6
15	West, Lamont		2-5	1-4	2-2	1	1	2	3	7	1	1	1	0	g
20	Watkins, Brandon		3-3	0-0	0-0	0	2	2	0	6	1	0	1	1	13
	Routt, Logan		0-0	0-0	0-0	0	0	0	0	0	0	1	0	0	3
21			2-4	0-0	0-0	3	1	4	0	4	0	0	0	0	8
	Bender, Maciei														9
25			2-4	0-0	1-4	4	0	4	1	4	0	1	1	0	
25	Bender, Maciej											1	1	0	9
25	Bender, Maciej Konate, Sagaba					4	0	- 4				1	1	0 15	
25 50	Bender, Maciej Konate, Sagaba Team Totals	20	2-6	0-0 6-19	1-4	4 0 19	0	4 1 44	1	5	Ō			15	200
25 50	Bender, Maciej Konate, Sagaba Team Totals FG % 1st Half: 18-39 46.2%		2-6 33-72 d half: 15	0-0 6-19	1-4 17-30 5% Ga	4 0 19 me: 3	0 1 25	4 4 4 4	1	5	Ō			15	200 Deadba
25 50 3	Bender, Maciej Konate, Sagaba Team Totals FG % 1st Half: 18-39 46.2% FG % 1st Half: 3-11 27.3%	20	2-6 33-72 d half: 18 d half: 3	0-0 6-19 5-33 45.	1-4 17-30 5% Ga 5% Ga	4 0 19 me: 3	0 1 25 33-72 6-19	4 1 44 4 3	1 19 5.8%	5	Ō			15	200 Deadba
25 50 3	Bender, Maciej Konate, Sagaba Team Totals FG % 1st Half: 18-39 46.2% FG % 1st Half: 3-11 27.3% FT % 1st Half: 9-14 64.3%	2n 2n	2-6 33-72 d half: 15 d half: 3 d half: 8	0-0 6-19 5-33 45. 3-8 37. -16 50.	1-4 17-30 5% Ga 5% Ga	4 0 19 me: 3 me: 3	0 1 25 33-72 6-19	4 1 44 4 3	1 19 5.8% 1.6%	5	Ō			15	200 Deadba
25 50 3 Offic	Bender, Maciej Konate, Sagaba Team Totals FG % 1st Half: FG % 1st Half: 9-14 F% 1st Half: 9-14 F% 1st Half: 9-14 F% 1st Half: 9-14 64.3% Sials: Path	2n 2n am	2-6 33-72 d half: 15 d half: 3 d half: 8 ar Simpso	0-0 6-19 5-33 45. 3-8 37. -16 50. n	1-4 17-30 5% Ga 5% Ga	4 0 19 me: 3 me: 3	0 1 25 33-72 6-19	4 1 44 4 3	1 19 5.8% 1.6%	5	Ō			15	200 Deadba
3 Offic Tecl	Bender, Maciej Konate, Sagaba Team Totals FG % 1st Half: 18-39 FG % 1st Half: 3-11 27.3% FT % 1st Half: 9-14 FG % 1st Half: 0-14 Konstell, Brian O'Connell, Linical Kots: linica-Abrams, Tracy, V	2n 2n am	2-6 33-72 d half: 15 d half: 3 d half: 8 ar Simpso	0-0 6-19 5-33 45. 3-8 37. -16 50. n	1-4 17-30 5% Ga 5% Ga	4 0 19 me: 3 me: 3	0 1 25 33-72 6-19	4 1 44 4 3	1 19 5.8% 1.6%	5	Ō			15	200 Deadba
25 50 3 Offic Teck	Bender, Maciej Konate, Sagaba Team Totals For Song Half: 16 50% 17 50 18 40% 18 70% 19 40% 19 40% 19 40% 19 40% 19 40% 19 40% 19 40% 19 40% 19 40% 10 40%	2n 2n am	2-6 33-72 d half: 15 d half: 3 d half: 8 ar Simpso	0-0 6-19 5-33 45. 3-8 37. -16 50. n	1-4 17-30 5% Ga 5% Ga	4 0 19 me: 3 me: 3	0 1 25 33-72 6-19	4 1 44 4 3	1 19 5.8% 1.6%	5	Ō			15	200 Deadba
25 50 3 Offic Teck	Bender, Maciej Konate, Sagaba Team Totals FG % 1st Half: 18-39 FG % 1st Half: 3-11 27.3% FT % 1st Half: 9-14 FG % 1st Half: 0-14 Konstell, Brian O'Connell, Linical Kots: linica-Abrams, Tracy, V	2n 2n am	2-6 33-72 d half: 15 d half: 3 d half: 8 ar Simpso	0-0 6-19 5-33 45. 3-8 37. -16 50. n	1-4 17-30 5% Ga 5% Ga	4 0 19 me: 3 me: 3	0 1 25 33-72 6-19	4 1 44 4 3	1 19 5.8% 1.6%	5	Ō			15	200 Deadba
25 50 3 Offic Ted Atte 201	Bender, Maciej Konate, Sagaba Team Totals For Song Half: 16 50% 17 50 418 18 70% 18 70% 19 70% 19 70% 19 70% 19 70% 10 80% <td>2n 2n am Ve</td> <td>2-6 33-72 d half: 15 d half: 3 d half: 8 ar Simpso at Virginia-</td> <td>0-0 6-19 5-33 45. 3-8 37. -16 50. n</td> <td>1-4 17-30 5% Ga 5% Ga</td> <td>4 0 19 me: 3 me: 3</td> <td>0 1 25 33-72 6-19 17-30</td> <td>4 44 43 5</td> <td>1 19 5.8% 1.6% 5.7%</td> <td>5 89 0</td> <td>0 15</td> <td>6 2nd</td> <td>3</td> <td>15 F</td> <td>200 Deadba Reboun 9</td>	2n 2n am Ve	2-6 33-72 d half: 15 d half: 3 d half: 8 ar Simpso at Virginia-	0-0 6-19 5-33 45. 3-8 37. -16 50. n	1-4 17-30 5% Ga 5% Ga	4 0 19 me: 3 me: 3	0 1 25 33-72 6-19 17-30	4 44 43 5	1 19 5.8% 1.6% 5.7%	5 89 0	0 15	6 2nd	3	15 F	200 Deadba Reboun 9
25 50 3 Offic Ted Atte 201	Bender, Maciej Konate, Sagaba Team Totals FG % 1st Half. 18-39 Half. 18-39 Jais. Pat Dirscell, Brian O'Connell, L Inical dois: linen-Abrans, Tracy, V Indiance: 2451 SNIT Desson Tip-O'ff - Game 2 ve by periods 1st	2n 2n Ve	2-6 33-72 d half: 15 d half: 3 d half: 8 ar Simpso ar Simpso at Virginia-	0-0 6-19 5-33 45. 3-8 37. -16 50. n None.	1-4 17-30 5% Ga 5% Ga	4 0 19 me: 3 me: 3	0 1 25 33-72 6-19	4 44 43 5	1 19 5.8% 1.6% 5.7%	5	0 15	6	3 Fi	15 F	200 Deadba

Last FG - ILL 2nd-00:20, WVU 2nd-01:10. Largest lead - ILL by 3 1st-18:34, WVU by 39 2nd-04:42. ILL led for 00:54. WVU led for 37:29. Game was tied for 01:37.

Recap

It was a "Press Virginia" infomercial for West Virginia during the NIT Season Tip-Off at the Barclays Center in Brooklyn, New York.

The 19th-ranked Mountaineers smothered Illinois with their suffocating full-court pressure defense to run away with an 89-57 victorv

"It feels good to win any time," said West Virginia coach Bob Huggins of the victory, WVU's first at Barclays Center following two losses here.

Nathan Adrian hit his season average with 13 points and Jevon Carter contributed 10 in a well-balanced WVU attack that saw nine different players score at least six points.

All 11 players who got into the game for West Virginia in the first half scored as it built a 19-point halftime lead. After a Maverick Morgan follow-up basket gave Illinois a 9-7 lead, West Virginia scored the next eight points and the used an 18-2 run to build a 25-11 lead.

Daxter Miles Jr., making his first appearance of the season, knocked down back-to-back 3s, and Brandon Watkins came off the bench to score a couple of close ones to key the run.

Miles played 17 minutes coming off the bench and finished with 8 points and two assists.

West Virginia's lead swelled to 18 on two Lamont West free throws, but a six-minute dry spell allowed the Illini to make it a single-digit game with 4:50 left in the half when Michael Finke got his 3 to go down

Miles ended the drought with a driving layup, and then WVU turned up its defensive pressure to get another quick basket on a breakaway dunk by freshman Maciej Bender.

Watkins hit a short jumper, Ahmad got another basket on a follow and West finished a strong first half by following Myers' miss just ahead of the buzzer.

It took Illinois four minutes to score to begin the second half and by that time West Virginia's lead was 31.

West Virginia's biggest lead was 39 points following a Bender follow-up basket with 4:42.

The Mountaineers finished the game shooting 45.8 percent and if not for missed free throws, the margin could have been far worse. WVU was just 17 of 30 from the charity stripe.

Illinois committed 24 turnovers and handled the basketball today like it was on fire, the Mountaineers scoring 34 points off those turnovers

Notebook

West Virginia and Illinois met for the first time in 50 years.

WVU picked up its first victory in the Bardays Center.

Game #5

Temple 81, No. 19/17 West Virginia 77 Nov. 25, 2016 • Barclays Center

Brooklun. N.Y. • NIT Season Tip-Off

Temple 81 • 4-2 Rebounds PF TP A TO Bik S 0ff Def Tot PF TP A TO Bik S 1 11 12 3 22 2 2 5 2 1 3 4 6 0 0 0 1 2 3 0 18 3 1 0 3 3 4 8 6 2 2 1 4 5 3 15 3 8 1 0 0 0 2 12 2 4 1 2 2 4 0 0 0 0 0 Player Enechionyia, Obi Williams, Mark Moore II, Alani FG-FG 8-13 2-6 4-10 G-FGA 5-7 0-0 2-5 0-1 Bik Sti 5 1 0 0 1 2 2 3 1 1 0 0 Min 38 18 37 31 37 26 13 1-2 2-2 8-8 4-4 2-4 4-4 0-0 Alston Jr., Shizz Dingle, Daniel Rose, Quinton Aflakpui, Ernest 2-6 5-9 4-8 0-0 3-5 0-1 0-0 Team Totals 25-52 10-19 21-24 16 200 FG % 1st Half: 16-29 55.2% 3FG % 1st Half: 6-9 66.7% FT % 1st Half: 7-8 87.5% 2nd half: 9-23 39.1% 2nd half: 4-10 40.0% 2nd half: 14-16 87.5% Game: 25-52 48.1% Game: 10-19 52.6% Game: 21-24 87.5% Deadball Rebounds West Virginia 77 • 4-1 Player Adrian, Nathan Ahmad, Esa Macon, Elijah Cartler, Jevon Phillip, Tarik Myers, Teyvon Miles Jr., Daxter West, Lamont Watkins, Brando Konate Sagaba Min 32 30 12 24 29 22 20 6 22 3 02 12 00 04 15 Konate, Sagaba Team Totals 200 3 % 1st Half: 10-31 32.3% 2nd half: 19-36 52.8% Game: 29-67 43.3% 3 % 1st Half: 3-11 27.3% 2nd half: 5-9 55.6% Game: 8-20 40.0% f % 1st Half: 2-3 66.7% 2nd half: 9-15 60.0% Game: 11-18 61 1% Deadball Rebounds Officials: Ed Cotext, Pat Dricot, Lann Singson Technical Kuts: Tengle-knore, West Virginia-TEAM. Attendance: 3713 2016 NIT Season Tip-CIT Marci Ostanandig Pager: Ob Exectionya (TU) Ad water Dansen and Maccin HII (UI), Dwayne Bacon (PSU), Esa Alem Baniel Dinge (TU) Score b. Temple West Virginia TU 2nd TU 2nd re by periods Fast Break Benct 6 12 6 22

Off T/O 25 19 Chance 11 13

Score tied - 3 times. Lead changed - 3 time

Last FG - TU 2nd-03:40, WVU 2nd-01:09. Largest lead - TU by 20 1st-01:09, WVU by 7 1st-18:33. TU led for 33:27. WVU led for 05:00. Game was ied for 01:09

Recap

Score tied - 3 times.

West Virginia nearly overcame a 20-point first half deficit, but the Mountaineers couldn't make the critical plays down the stretch to pull out the victory.

Temple got late free throws free throws from Alani Moore III and Obi Enechionya to hold off 19th-ranked WVU 81-77 to win the NIT Season Tip-Off played at Bardays Center in Brooklyn, New York.

It looked like the Owls might run away and hide with this one, Enechionya scoring 18 of his game high 22 points in the first half as Temple built a 45-25 halftime lead. But West Virginia (4-1) came out with much more energy at the start of the second half, trimmed Temple's lead to eight, 60-52 with 11:51 to go, and then to three, 60-57, on an Esa Ahmad 3

Another 3, this one by Daxter Miles Jr. from NBA range, pulled WVU to within two, 62-60, and Teyvon Myers tied the game at 62 on a driving lavup

Tarik Phillip gave West Virginia its first lead of the second half, 65-64, hitting the first of two free throws and Ahmad gave West Virginia a brief three-point advantage with a basket in close.

After Enechionya answered with a 3 - his first field goal of the second half - the Mountaineers turned the ball over on back-to-back possessions leading to four straight Temple free throws.

Quinton Rose and Myers traded field goals and then Daniel Dingle's layup gave Temple a four-point lead with 3:09 to go. Ahmad scored inside and was fouled on the play but he couldn't complete the traditional three-point play.

After Dingle got one of two to go down, Myers scored again to make it a one-point game. Here, Temple called timeout and Enenchionya got a good look from the left elbow, but his shot came up short

Ahmad was unable to grab the rebound. Miles Jr. fouled Moore near midcourt and he knocked down both free throws with 14.1 seconds left.

Huggins used his final timeout between Moore's free throw attempts to draw up a last-second play, but the best West Virginia could get to try and tie the game was a heavily contested step-in shot by Myers that was blocked from the wing.

Enenchionya was fouled on the rebound and made the game's final point with 0.7 seconds remaining.

Temple won the game at the free throw line (21 of 24) and from behind the 3-point arc (10 of 19).

Notebook

WVU and Temple, former members of the Atlantic 10 Conference. met for the first time since the 1998 NCAA Tournament.

Game #6

No. 25/19 West Virginia 108, Manhattan 61 Nov. 28, 2016 • WVU Coliseum

Morgantown, W.Va. • NIT Season Tip-Off

	-		1	Total	3-Ptr FG-FGA			boun							اربعا	
55	Player		_						Tot		TP	Α	TO		Sti	Min
04	Waterman, Zane		f	2-4	2-3	2-2	0	5	5	2	8	1	11	0	1	19
15	Ismail, Ahmed		с	2-2	0-0	0-0	1	2	3	4	4	1	1	0	0	12
03	Turner, Zavier		g	1-3	1-1	2-2	0	2	2	2	5	3	8	1	0	16
11	Walker Jr., Aaron		g	1-3	0-1	0-0	0	1	1	5	2	0	- 4	0	0	16
22	Capuano, Thomas		g	2-10	1-6	2-2	0	1	1	1	7	3	2	0	0	25
00	Council, Na'Quan			3-10	0-5	3-4	1	1	2	1	9	0	1	0	- 4	16
01	Ojo, Ak		_	0-1	0-0	0-0	1	1	2	2	0	0	0	2	0	7
05	Wilson, Tyler			0-3	0-1	1-2	0	2	2	3	1	2	- 4	0	0	23
12	Peart, Zavier		_	5-6	0-0	1-3	5	2	7	4	11	0	1	2	0	19
14	Crawford, Calvin			1-2	0-1	0-0	0	1	1	3	2	0	3	0	0	14
35	Ehrnvall, Oliver		_	1-3	1-3	0-0	3	0	3	1	3	0	2	0	0	11
52	Usilo, Samson			4-10	1-1	0-4	3	4	7	2	9	0	2	1	0	22
	Team		_				4	1	5				1		_	
	Totals			22-57	6-22	11-19	18	23	41	30	61	10	40	6	5	200
	FG % 1st Half: 9-21	42.9%	2n	d half: 13	-36 36.1	1% Gar	ne: 2	22-57	3	3.6%					E	Deadba
3	FG % 1st Half: 2-5	40.0%	2n	d half: 4	17 23.5	5% Gar	ne:	6-22	2	7.3%					R	eboun
	FT % 1st Half: 7-9	77.8%	2n	d half: 4	10 40.0	0% Gar	me: 1	11-19	5	7.9%						4
	est Virginia 108 • 5-															
we	est virginia 108 • 5-	1														
				Total	3-Ptr			boun								
18	Player			FG-FGA	FG-FGA	FT-FTA	Off	Def	Tot	PF	TP	Α	TO	Blk	Stl	Min
11	Adrian, Nathan		f	5-11	0-1	5-5	5	2	7	0	15	5	0	0	2	23
23	Ahmad, Esa		f	7-7	1-1	4-6	0	0	0	0	19	2	2	1	5	18
45	Macon, Elijah		f	1-1	0-0	1-2	0	0	0	3	3	1	0	0	1	6
02	Carter, Jevon		g	1-7	1-4	3-4	1	3	4	1	6	4	0	1	1	20
12	Phillip, Tarik		g	1-4	1-3	0-0	0	2	2	0	3	2	1	0	2	15
00	Myers, Teyyon		1	1-2	1-1	3-4	1	2	3	0	6	2	1	0	0	12
03	Bolden, James			2-3	0-1	1-2	2	2	4	1	5	0	3	0	2	11
04	Miles Jr., Daxter			4-6	1-1	2-2	1	2	3	0	11	2	1	0	2	16
					2-3			0		1	10	1	0	0	1	8
13	Long, James			3-4		2-3	0		0							
	Long, James Harler, Chase			3-4	1-2	2-3 0-1	0	1	0	0	3	2	0	0	0	
14												2	0			12
14 15	Harler, Chase			1-4	1-2	0-1	0	1	1	0	3			0	0	12
14 15 20	Harler, Chase West, Lamont			1-4 0-4	1-2 0-1	0-1 6-8	0	1	1	0	3	0	0	0	0	12 17 13
14 15 20 21	Harler, Chase West, Lamont Watkins, Brandon			1-4 0-4 3-6	1-2 0-1 0-0	0-1 6-8 1-2	0 0 2	1	1 1 3	0 1 3	3 6 7 3 4	0	0	0 0 1	0 0 2	12 17 13
14 15 20 21 25	Harler, Chase West, Lamont Watkins, Brandon Routt, Logan Bender, Maciej Konate, Sagaba			1-4 0-4 3-6 1-2	1-2 0-1 0-0 0-0	0-1 6-8 1-2 1-2	0 0 2 2 1	1 1 1 1 0 3	1 3 3 1 4	0 1 3 2	3 6 7 3	0 1 0	0	0 0 1	0 0 2 0	12 17 13 5
14 15 20 21 25	Harler, Chase West, Lamont Watkins, Brandon Routt, Logan Bender, Maciej Konate, Sagaba Team			1-4 0-4 3-6 1-2 2-5 3-8	1-2 0-1 0-0 0-0 0-0 0-0	0-1 6-8 1-2 1-2 0-0 1-2	0 0 2 1 1 3	1 1 1 1 0 3 1	1 3 3 1 4 4	0 1 3 2 1 4	3 6 7 3 4 7	0 1 0 2 0	0 1 1 0	0 0 1 0 0 2	0 2 0 0	12 17 13 5 11
14 15 20 21 25	Harler, Chase West, Lamont Watkins, Brandon Routt, Logan Bender, Maciej Konate, Sagaba			1-4 0-4 3-6 1-2 2-5	1-2 0-1 0-0 0-0 0-0	0-1 6-8 1-2 1-2 0-0	0 0 2 2 1	1 1 1 1 0 3	1 3 3 1 4	0 1 3 2 1	3 6 7 3 4	0 1 0 2	0 1 1 0	0 0 1 0 0 0 0	0 2 0 0	12 17 13 5 11
14 15 20 21 25 50	Harler, Chase West, Lamont Watkins, Brandon Routt, Logan Bender, Maciej Konate, Sagaba Team Totals	48.8%	20	1-4 0-4 3-6 1-2 2-5 3-8 35-74	1-2 0-1 0-0 0-0 0-0 0-0 8-18	0-1 6-8 1-2 1-2 0-0 1-2 30-43	0 0 2 2 1 1 3 19	1 1 1 1 0 3 1 21	1 3 3 1 4 4 40	0 1 3 2 1 4 17	3 6 7 3 4 7	0 1 0 2 0	0 1 1 0	0 0 1 0 0 2	0 2 0 0 0	12 17 13 5 11 13 200
14 15 20 21 25 50	Harler, Chase West, Lamont Watkins, Brandon Routt, Logan Bender, Maciej Konate, Sagaba Team	48.8%		1-4 0-4 3-6 1-2 2-5 3-8 35-74 d half: 14	1-2 0-1 0-0 0-0 0-0 0-0 8-18	0-1 6-8 1-2 1-2 0-0 1-2 30-43 2% Gat	0 0 2 2 1 1 3 19 me: 3	1 1 1 1 0 3 1 21	1 3 3 1 4 4 40 40	0 1 3 2 1 4	3 6 7 3 4 7	0 1 0 2 0	0 1 1 0	0 0 1 0 0 2	0 2 0 0 0 18	12 17 13 5 11 13 200 200
14 15 20 21 25 50	Harler, Chase West, Lamont Watkins, Brandon Routt, Logan Bender, Maciej Konate, Sagaba Team Totals FG % 1st Half: 21-43		2n	1-4 0-4 3-6 1-2 2-5 3-8 35-74 d half: 14	1-2 0-1 0-0 0-0 0-0 8-18 -31 45,2 -9 33.3	0-1 6-8 1-2 1-2 0-0 1-2 30-43 2% Gar 3% Gar	0 0 2 2 1 1 3 19 me: 3	1 1 1 1 3 1 21 35-74 8-18	1 3 3 1 4 4 40 40 4	0 1 3 2 1 4 17 7.3%	3 6 7 3 4 7	0 1 0 2 0	0 1 1 0	0 0 1 0 0 2	0 2 0 0 0 18	12 17 13 5 11 13 200 200
14 15 20 21 25 50	Harfer, Chase West, Lamont Watkins, Brandon Routt, Logan Bender, Maciej Konate, Sagaba Team Totals FG % 1st Half: 21-43 FG % 1st Half: 5-9 FT % 1st Half: 13-20	55.6% 65.0%	2n 2n	1-4 0-4 3-6 1-2 2-5 3-8 35-74 d half: 14 d half: 13 d half: 17	1-2 0-1 0-0 0-0 0-0 8-18 -31 45,2 -9 33.3	0-1 6-8 1-2 1-2 0-0 1-2 30-43 2% Gar 3% Gar	0 0 2 1 1 3 19 me: 3 me: 3	1 1 1 1 3 1 21 35-74 8-18	1 3 3 1 4 4 40 40 4	0 1 3 2 1 4 17 7.3%	3 6 7 3 4 7	0 1 0 2 0	0 1 1 0	0 0 1 0 0 2	0 2 0 0 0 18	12 17 13 5 11 13 200 200
14 15 20 21 25 50 3	Harfer, Chase West, Lamont Watkins, Brandon Routt, Logan Bender, Maciej Konate, Sagaba Team Totals FG % 1st Half: 21-43 FG % 1st Half: 32-20 cials: Gary Maxwell, Rog	55.6% 65.0% er Ayers, Ar	2n 2n ndre	1-4 0-4 3-6 1-2 2-5 3-8 35-74 d half: 14 d half: 3 d half: 17 ew Walton	1-2 0-1 0-0 0-0 0-0 8-18 -31 45.2 -9 33.3 -23 73.5	0-1 6-8 1-2 1-2 0-0 1-2 30-43 2% Gar 3% Gar 3% Gar	0 0 2 1 1 3 19 me: 3 me: 3	1 1 1 1 3 1 21 35-74 8-18	1 3 3 1 4 4 40 40 4	0 1 3 2 1 4 17 7.3%	3 6 7 3 4 7	0 1 0 2 0	0 1 1 0	0 0 1 0 0 2	0 2 0 0 0 18	12 17 13 5 11 13 200 200
14 15 20 21 25 50 3 0ffii	Harfer, Chase West, Lamont Watkins, Brandon Routt, Logan Bender, Maciej Konate, Sagaba Team Totals FG % 1st Half: 21-43 FG % 1st Half: 5-9 FT % fat Half: 13-20 cials: Gary Maxwell, Rog hnical folds: Washtara-V	55.6% 65.0% er Ayers, Ar	2n 2n ndre	1-4 0-4 3-6 1-2 2-5 3-8 35-74 d half: 14 d half: 3 d half: 17 ew Walton	1-2 0-1 0-0 0-0 0-0 8-18 -31 45.2 -9 33.3 -23 73.5	0-1 6-8 1-2 1-2 0-0 1-2 30-43 2% Gar 3% Gar 3% Gar	0 0 2 1 1 3 19 me: 3 me: 3	1 1 1 1 3 1 21 35-74 8-18	1 3 3 1 4 4 40 40 4	0 1 3 2 1 4 17 7.3%	3 6 7 3 4 7	0 1 0 2 0	0 1 1 0	0 0 1 0 0 2	0 2 0 0 0 18	12 17 13 5 11 13 200 200
14 15 20 21 25 50 3 0ffic red	Harfer, Chase West, Lamont Watkins, Brandon Routt, Logan Bender, Maciej Konate, Sagaba Team Totals FG % 1st Half: 21-43 FG % 1st Half: 32-20 cials: Gary Maxwell, Rog	55.6% 65.0% er Ayers, Ar Valker Jr., A	2n 2n ndre Aare	1-4 0-4 3-6 1-2 2-5 3-8 35-74 d half: 14 d half: 17 ew Walton on. West V	1-2 0-1 0-0 0-0 0-0 0-0 -0 -0 -31 45,2 -3 3,3 -23 73,9 irginia-Non	0-1 6-8 1-2 1-2 0-0 1-2 30-43 2% Gar 3% Gar 3% Gar	0 0 2 1 1 3 19 me: 3 me: 3	1 1 1 1 3 1 21 35-74 8-18	1 3 3 1 4 4 40 40 4	0 1 3 2 1 4 17 7.3%	3 6 7 3 4 7	0 1 0 2 0	0 1 1 0	0 0 1 0 0 2	0 2 0 0 0 18	12 17 13 5 11 13 200 200
3 Offic Fect Nal	Harlier, Chase Wast, Larmont Wastikins, Brandon Routt, Logan Bender, Maciej Konate, Sagaba Totals FG % 1st Half: 21-43 FG % 1st Half: 21-43 FG % 1st Half: 13-20 ciclas: Gary Maxwell, Rog hnical fouls: Manhattar-) hnical fouls: Manhattar-) ker (MAN) fouled out with	55.6% 65.0% er Ayers, Ar Valker Jr., <i>I</i> h 12:45 rem	2n 2n ndre Aaro nain	1-4 0-4 3-6 1-2 2-5 3-8 35-74 d half: 14 d half: 17 ew Walton on. West V ing in the g	1-2 0-1 0-0 0-0 0-0 -0 -31 45,1 -9 33,3 -23 73,5 irginia-Non ame.	0-1 6-8 1-2 1-2 0-0 1-2 30-43 2% Gar 3% Gar 3% Gar	0 0 2 1 1 3 19 me: 3 me: 3	1 1 1 1 3 1 21 35-74 8-18	1 3 3 1 4 4 40 40 4	0 1 3 2 1 4 17 7.3% 4.4% 9.8%	3 6 7 3 4 7	0 1 0 2 0	0 1 1 1 0 1 1 1 1 1 1 1 1 1 1 1 1 1 1 1	001002	0 0 2 0 0 0 0 18	12 17 13 5 11 13 200 200
14 15 20 21 25 50 3 0ffit 7ed Val Sco	Harfer, Chase West, Lamont Watkins, Brandon Routt, Logan Bender, Maciej Konate, Sagaba Team Totals FG % 1st Half: 21-43 FG % 1st Half: 5-9 FG % 1st Half: 13-20 cials: Gary Maxwell, Rog- hnical fouls: Manhatta-/ hanhatta-/ tane. 8190	55.6% 65.0% er Ayers, Ar Valker Jr., A	2n 2n ndre Aaro Iain	1-4 0-4 3-6 1-2 2-5 3-8 35-74 d halt: 14 d halt: 17 ew Walton on. West V ing in the g 2nd Tr	1-2 0-1 0-0 0-0 0-0 0-0 -0 -0 -31 45,2 -3 3,3 -23 73,9 irginia-Non	0-1 6-8 1-2 1-2 0-0 1-2 30-43 2% Gar 3% Gar 3% Gar	0 0 2 1 1 3 19 me: 3 me: 3	1 1 1 1 3 1 21 35-74 8-18	1 3 3 1 4 4 40 40 6	0 1 3 2 1 4 17 7.3%	3 6 7 3 4 7 108	0 1 0 2 0 24	0 1 1 0	0 0 1 0 0 2 5	0 0 2 0 0 0 0 18	12 17 13 5 11 13 200 200

Recap

Last FG - MAN 2nd-00:15, WVU 2nd-01:22. Largest lead - MAN None, WVU by 49 2nd-02:14. MAN led for 00:00. WVU led for 38:42. Game was tied for 01:01.

Esa Ahmad made all seven of his field goal attempts to lead 25th-ranked West Virginia with 19 points as the Mountaineers cruised to a 108-61 victory over Manhattan at the WVU Coliseum.

Score tied - 0 times. Lead changed - 0 times

An announced crowd of 8,190 got to see coach Bob Huggins' entire roster for a good portion of the second half after West Virginia built a 60-27 halftime lead.

"I thought we played pretty hard and we took better care of the ball for the most part," said Huggins.

The Mountaineer defense forced Manhattan into committing a record 40 turnovers, the Jaspers spreading their miscues across the board

Nathan Adrian scored 15 points, Daxter Miles Jr. contributed 11 and James Long came off the bench to score 10 in just eight minutes of action

"James Long he's given so much to our program," said Huggins. "He gets other guys in the gym and he's got such a great work ethic so it was great to be able to get him in a little bit in the first half and play as much as he did in the second half"

All 15 players who got into the game scored and 62 of the team's 108 points came from the bench.

Ahmad, coming off a 19-point performance to Temple, continued his strong play. He has made 15 of his last 20 field goal attempts in career-high-duplicating performances.

"He gets better all the time, we've just got pushing up those expectations and try to keep that motor running that way all the time," said Huggins. "We all know he's a talented guy and I really think he's got a great advantage in this league being a 6-foot-7 three-man because there aren't very many of them."

WVU shot 47.3 percent for the game and also hit 30 of 43 from the free throw line for 69.8 percent, an improvement over the 60.5 percent the team was shooting coming into tonight's game Manhattan got 11 points from Xavier Peart.

Notebook

- WVU's 40 forced turnovers were the most by any Division I team since 2007.
- The previous school record for turnovers in a game was set by VMI with 36 in 2014.
- WVU had 60 or more points in the first half for the 12th time in school history. It is the first time WVU has scored 60 or more points in the first half in two games in the same season.
- Manhattan is now 0-3 in the WVU Coliseum.



Game #7

No. 25/19 West Virginia 66, No. 6/6 Virginia 57 Dec. 3, 2016 • John Paul Jones Arena

Charlottesville, Va.

We	st Virginia 66 • 6-1														
	5		Total	3-Ptr			boun								
88	Player		FG-FGA	FG-FGA	FT-FTA	Off	Def	Tot	PF	TP	A	то	Blk	Stl	Min
11	Adrian, Nathan	f	3-7	0-4	4-4	2	3	5	1	10	4	0	0	2	33
23	Ahmad, Esa	f	2-7	1-2	4-4	3	4	7	3	9	0	3	0	1	34
45	Macon, Elijah	f	1-2	0-0	0-0	1	0	1	1	2	0	0	0	0	15
02	Carter, Jevon	g	3-9	0-4	5-5	0	2	2	3	11	5	2	1	3	35
04	Miles Jr., Daxter	g	3-3	1-1	0-0	0	1	1	2	7	0	1	0	0	11
00	Myers, Teyvon		2-8	0-0	2-2	0	0	0	0	6	2	2	0	- 1	20
12	Phillip, Tarik		3-7	0-1	1-4	1	1	2	3	7	2	0	0	1	23
15	West, Lamont		3-4	2-3	0-0	0	2	2	0	8	0	0	0	0	9
20	Watkins, Brandon		3-4	0-0	0-0	0	3	3	2	6	0	0	0	2	19
50			0-0	0-0	0-0	0	1	1	1	0	0	0	0	0	1
	Team					1	3	4							
	Totals		23-51	4-15	16-19	8	20	28	16	66	13	8	1	10	200
	EG % 1st Half: 11-30 36 7%	20	d half 12	-21 57	1% Ga	me:	23.51		5 1%						Deadball
	FG % 1st Half: 1-8 12.5%			3-7 42.			4-15		6.7%						ebounds
	FT % 1st Half: 1-1 100.0%	2r	d half: 15	i-18 83.	3% Ga	me:	16-19	8	4.2%						2,1
VI	ginia 57 • 7-1					-									
			Total	3-Ptr			boun							. 1	
##	Player			FG-FGA			Def			TP	A	TO	Blk	Sti	Min
21	Wilkins, Isaiah	f	3-5	1-1	0-2	2	6	8	0	7	1	2	1	0	26
33	Salt, Jack	с	2-2	0-0	2-3	1	2	3	2	6	1	0	1	0	19
00	Hall, Devon	g	2-3	0-0	0-0	0	1	1	5	4	2	2	0	0	21
32	Perrantes, London	g	2-10	1-7	1-1	1	3	4	2	6		3	1	0	37
51	Thompson, Darius	g	5-10	3-6	1-2	0	1	1	2	14	1	3	0	2	32
04	Shayok, Marial		3-8	0-1	3-4	2	2	4	1	9	0	2	0	1	18
05	Guy, Kyle		3-4	1-2	0-0	0	2	2	2	7	0	1	0	0	9
11	Jerome, Ty		1-3	0-2	0-0	0	0	0	1	2	0	0	0	0	10
25	Diakite, Mamadi		1-2	0-0	0-1	1	2	3	1	2	1	0	0	1	17
31	Reuter, Jarred		0-1	0-0	0-0	0	0	0	1	0	0	1	0	0	11
	Team		00.40	0.40	7.10	0	2	2			10				000
	Totals		22-48	6-19	7-13	7	21	28	17	57	13	14	3	4	200
	FG % 1st Half: 9-21 42.9%	2r	d half: 13	3-27 48.	1% Ga	me: :	22-48	4	5.8%						Deadball
	FG % 1st Half: 2-6 33.3%			-13 30.			6-19		1.6%					F	ebounds
	FT % 1st Half: 5-10 50.0%	5 2r	id half: 2	2-3 66.	7% Ga	me:	7-13	5	3.8%						4
Offic	ials: Roger Ayers, James Breed	ing Dr	ua Sirmor	s											
Tech	nical fouls: West Virginia-None.														
	ndance: 14623														
	J: Daxter Miles Jr. ejected at 2:4 : Devon Hall fouled out at 00:14.		agrant 2 F	bul											
	re by periods	1st	2nd T	otal					In	c	ff	2nd	Fi	ist	
	st Virginia	24		66			Point		Paint	T)	0 0	Chano	e Bri	sak	Bench
Virg		25	32	57			WVU VA		26 14	1		8			27 20
							vA		14			/			20

Recap

Last FG - WVU 2nd-00:31, VA 2nd-00:08. Largest lead - WVU by 9 2nd-00:15, VA by 11 1st-12:07.

West Virginia used a 7-0 run late in the game to upset sixth-ranked Virginia, 66-57, at John Paul Jones Arena in Charlottesville, Virginia.

The win snapped Virginia's 24 game home winning streak, the sixth-longest home winning streak in the country.

WVU turned the ball over just eight times to Virginia's 14.

WVU used the 3-ball to beat Virginia - a big one coming from Esa Ahmad with 1:30 remaining to give West Virginia a 58-55 lead. Prior to that, freshman forward Lamont West hit two big 3s, the second coming with 4:36 left to give the Mountaineers a 52-49 lead.

Following Ahmad's 3 from the corner. Tarik Phillip made a driving layup to put West Virginia ahead by five, 60-55.

Jevon Carter then blocked London Perrantes' 3-point try at the other end, Nathan Adrian grabbed the rebound and he was fouled by Devon Hall with 27 seconds left and Adrian made both free throws. On the next trip down the floor, Perrantes couldn't get another 3 to go down, Ahmad grabbed the rebound, was fouled by Hall, and hit two more free throws to make it a three-possession game with 15 seconds left.

Virginia (7-1) had an 11-point lead midway through the first half, 17-6, before West Virginia began finding some openings in Virginia's Pack Line defense.

A traditional three-point play from Carter reduced Virginia's lead to six, and then three straight baskets from Brandon Watkins, Daxter Miles Jr. and Ahmad pulled WVU to within one, 23-22.

A flagrant foul 2 called on Miles, causing him to be ejected from the game with 2:42 left in the first half, momentarily slowed the Mountaineers' momentum, but Teyvon Myers came in and responded with a short jumper to give WVU its first lead of the game, 24-23, with 27 seconds left in the half.

West Virginia shot 45.1 percent from the floor and made 16 of 19 from the free throw line in the victory. Virginia came into the game ranked No. 1 in the country in scoring defense giving up an average of just 44.1 points per game.

Notebook

- It was West Virginia's first victory over a ranked non-conference opponent since beating No. 8 Maryland, 69-59, in a 2015 NCAA Tournament game played in Columbus, Ohio, and the first regular-season non-conference road victory against a ranked team since beating 15th-ranked Ohio State, 76-48, in Columbus on December 27, 2008
- It was also the first true non-conference road win over a top 10-ranked team since the Mountaineers defeated fifth-ranked Kentucky, 77-70, on December 20, 1957 - 59 years ago.
- WVU played in Charlottesvile for the first time since 1975.

Game #8

No. 15/16 West Virginia 90, Western Carolina 37 Dec. 7, 2016 • Charleston Civic Center

Charleston, W.Va.

We	stern Carolina 37 • 3-6														
			Total	3-Ptr		Reb	ound								
22	Player				FT-FTA		Def			TP	A	TO	Blk	Stl	Min
12	Gosselin, Marc	f	2-6	0-1	0-0	6	- 4	10	5	4	1	- 4	1	0	24
41	Brooks, Chrlendez	f	1-1	0-0	0-0	0	0	0	3	2	0	3	1	1	16
01	Pughsley, Elijah	g	0-5	0-4	0-0	0	1	1	3		2	5	0	0	22
11	Mutombo, Haboubacar	g	2-9	0-2	2-2	1	1	2	3	6	0	2	0	2	22
13	Parks, Deriece	g	1-6	1-5	0-0	0	2	2	2		1	7	0	1	23
00	Smith, Maurice		0-2	0-0	0-0	0	0	0	1	0	0	1	0	0	6 9 5 5 7
03	McMillan, Jason		0-1	0-1	0-0	0	0	0	0	0	0	2	0	0	9
21	Rhoades, Kyle		1-1	0-0	2-2	0	2	2	0	- 4	0	0	0	0	5
22	Deloach, Jesse		0-0	0-0	0-0	0	1	1	2	0	2	1	0	0	5
24	Williams, Ashley		0-3	0-0	1-2	1	0	1	0	1	1	1	0	0	
32	Fuller, Devonte		1-2	1-1	2-2	0	0	0	1	5	2	2	0	0	13
33	Steger, Onno		2-8	2-4	0-2	1	2	3	2	6	1	2	0	1	18
35	Olcay, Yalim		0-2	0-0	0-0	1	5	6	2		0	2	0	0	14
44	Sledd, Adam		3-4	0-0	0-0	1	1	2	1	6	0	2	0	0	16
_	Team					3	3	6							
	Totals		13-50	4-18	7-10	14	22	36	25	37	10	34	2	5	200
	FG % 1st Half: 5-25 20.0% FG % 1st Half: 2-12 16.7%	2n	d half: 2	-25 32. -6 33.	3% Gai	me: 4	3-50 1-18	2	6.0% 2.2%						Deadball Rebounds
	FT % 1st Half: 0-0 0.0%	2n	d half: 7	-10 70.	0% Gai	me: 1	7-10	7)	0.0%						2,1



22	Player		FG-FGA	FG-FGA	FT-FTA	Off	Def	Tot	PF	TP	Α	то	Blk	Sti	Min
11	Adrian, Nathan	f	1-3	0-1	0-0	1	0	1	2	2	4	1	0	1	17
23	Ahmad, Esa	f	4-9	0-0	6-8	6	2	8	1	14	3	1	1	1	19
45	Macon, Elijah	f	3-4	0-0	3-5	1	2	3	1	9	0	1	0	0	13
02	Carter, Jevon	g	5-9	1-4	2-2	0	1	1	1	13	2	- 5	0	6	19
04	Miles Jr., Daxter	9	2-4	2-4	1-2	0	2	2	1	- 7	3	0	1	1	16
00	Myers, Teyvon		3-4	2-3	2-2	0	1	1	1	10	1	2	0	3	14
03	Bolden, James		2-5	1-4	0-0	0	0	0	0	5	- 1	0	0	0	10
12	Phillip, Tarik		3-5	2-3	0-0	0	3	3	0	8	5	1	0	5	17
13	Long, James		0-3	0-3	0-0	0	0	0	2	0	0	0	0	1	12
14	Harler, Chase		0-1	0-1	1-2	1	0	1	2	1	0	0	0	0	10
15	West, Lamont		2-5	0-3	3-4	1	2	3	1	7	2	0	1	1	17
20	Watkins, Brandon		2-3	0-0	0-0	0	3	3	1	- 4	1	0	1	0	9
21	Routt, Logan		0-0	0-0	0-0	1	1	2	0	0	- 1	0	0	0	5
25	Bender, Maciej		1-1	0-0	3-4	0	1	1	0	5	1	1	0	0	9
50	Konate, Sagaba		2-5	0-0	1-2	0	4	4	0	5	0	1	- 4	2	13
	Team					2	1	3							
	Totals		30-61	8-26	22-31	13	23	36	13	90	24	13	8	21	200
	FG % 1st Half: 17-33 51.59	5 2n	d half: 13	-28 46.4	4% Gai	me: 3	0-61	4	9.2%					6	Deadball
3	FG % 1st Half: 7-14 50.09	6 2n	d half: 1-	12 8.3	3% Gai	me: i	8-26	3	0.8%					R	ebounds
	FT % 1et Holf: 5.7 71.49	5 2n	d half 17	-24 701	R96 G.G	me: 5	2.31	7	1.0%						4.1

3FG % 1st Half: 7-14 50.0% 2nd half: 1-12 8.3% Game: 8-26 30.8% FT % 1st Half: 5-7 71.4% 2nd half: 17-24 70.8% Game: 22-31 71.0%

als: Tom O'Neill, Antinio Petty, Jeb Hartness nical fouls: Western Carolina-Parks, Deriece. West Virginia-None dance: 8384 an1 1 foui called on Deriece Parks (WCU)

Gosselin (WCU) fouled out			in the gam
Score by periods			Total
Western Carolina	12		
West Virginia	46	44	90

Last FG - WCU 2nd-01:39, WVU 2nd-02:08 Largest lead - WCU None, WVU by 60 2nd-WCU led for 00:00. WVU led for 39:10. Gam

Recap

Score tied - 5 times.

Western Carolina, without starting point guard Devin Peterson, was swarmed by 15th-ranked West Virginia in Charleston, the Mountaineers cruising to a 90-37 victory.

Esa Ahmad led four double-figure scorers with 14 points. Jevon Carter contributed 13, Elijah Macon had a season-high 11 and Teyvon Myers scored 10 for the Mountaineers

A crowd of 8,384 watched West Virginia score the first seven points and limit the Catamounts to only two field goals during the game's first 10 minutes to build a 25-point lead.

The margin swelled to 28, then 31, and finally 34 at halftime on two 3s by Teyvon Myers and another 3 by Daxter Miles Jr. ahead of the horn.

Eleven different players got into the game and the Mountaineers made half their 3-point field goal attempts (7 of 14) in the first half. Thirteen different players scored.

The West Virginia reserves played a good portion of the second half.

"I think the biggest thing that came out of the second half is we played a lot of guys a lot of minutes," said Huggins. "You get a guy like Magic (Maciej Bender). He plays nine minutes and we needed to play him some minutes. Sags (Sagaba Knonate) gets 13. We have six freshmen so if we're planning on playing those guys then we need to try and get them ready and that's the only way we can get them ready.

"It's just hard when you have five of them out there because you can't run anything," added Huggins.

Western Carolina shot just 26 percent from the field, turned the ball over 34 times and didn't have a player score more than six points.

"It's hard for them just because we don't let people run offense," said Huggins. "We make people play. (Western Carolina coach) Larry Hunter is a good coach and he runs really good sets, we just let people get into it. I think everybody gets to the point where they see other

people turn it and you want to take care of the ball. The best thing to do is throw it backwards and it's hard to run offense when you're constantly throwing the ball backwards."

Notebook

- The last time the leading scorer from an opposing team had six points or less was by Maryland on Dec. 14, 1946.
- The last WVU opponent to score 37 or less points in a game was The Citadel on Dec. 20, 2006. WVU won that game 63-36.
- WVU finished with a 37-0 advantage on points off turnovers.
- The Mountaineers are now 66-20 in the Charleston Civic Center and 74-22 all-time in games played in Charleston.

Game #9

No. 15/16 West Virginia 90, VMI 55 Dec. 10, 2016 • WVU Coliseum

Moraantown, W.Va.

VM	ll 55 • 1-7															
				Total	3-Ptr		Re	boun	ds							
	Player			FG-FGA	FG-FGA	FT-FTA	Off	Def	Tot	PF	TP	Α	TO	Blk	Stl	Min
05	Fred Iruaferni		f	2-3	0-0	0-0	2	0	2	5	4	2	2	2	0	19
15	Trey Chapman		f	3-11	0-2	1-3	2	1	3	3	7	0	2	1	0	29
01	Keith Smith		g	1-4	1-2	2-2	0	2	2	5	5	5	3	0	1	30
03	Adrian Rich		g	1-7	0-2	0-0	0	1	1	3	2	2	3	0	0	24
35	Julian Eleby		g	3-7	3-7	0-2	2	3	5	1	9	0	1	0	2	20
00	Austin Vereen			1-3	1-3	0-0	0	3	3	1	3	0	0	1	0	10
02	Garrett Gilkeson			0-3	0-2	0-0	0	2	2	3	0	1	4	1	1	16
04	Chuchu Enechionyia			0-0	0-0	1-2	1	1	2	3	1	1	1	0	0	5
21	Armani Branch			0-1	0-1	0-0	0	1	1	0	0	0	2	0	0	5
22	QJ Peterson			5-10	3-6	4-6	2	1	3	4	17	1	3	0	1	24
24	Will Miller			2-3	0-0	1-1	2	0	2	3	5	2	1	1	1	14
25	Tyler Creammer			1-2	0-0	0-0	0	0	0	1	2	0	0	0	0	4
	Team						2	1	3							
	Totals			19-54	8-25	9-16	13	16	29	32	55	14	22	6	6	200
	FG % 1st Half: 10-28	35.7%	20	d half: 9	-26 34	R% (Go	me:	10.54	1 3	5 2%						Northall
	FG % 1st Half: 4-15	26.7%			-10 40			8-25		2.0%						ebounds
	FT % 1st Half: 1-5	20.0%	20	d half: 8	-11 72.			9-16	5	6.3%						3
We	st Virginia 90 • 8-1															
				Total	3-Ptr		Re	boun	ds							
22	Player			FG-FGA	FG-FGA	FT-FTA	Off	Def	Tot	PF	TP	Α	то	Blk	Stl	Min
11	Adrian, Nathan		f	1-6	0-2	0-0	3	3	6	1	2	3	1	0	1	26
23	Ahmad, Esa		f	3-11	1-2	5-8	3	4	7	2	12	1	1	0	1	19
	Marrie Frida			0.0	0.0	0.4				0						477

20	Player		FG-FGA	FG-FGA	FT-FTA	Off	Def	Tot	PF	TP	Α	то	Blk	Stl	Min
11	Adrian, Nathan	f	1-6	0-2	0-0	3	3	6	1	2	3	1	0	1	26
23	Ahmad, Esa	f	3-11	1-2	5-8	3	4	7	2	12	1	1	0	1	19
45	Macon, Elijah	f	3-6	0-0	2-4	3	3	6	2	8	1	1	0	0	17
02	Carter, Jevon	g	1-2	0-0	2-2	2	2	- 4	2	- 4	7	0	1	2	27
04	Miles Jr., Daxter	g	6-9	5-6	3-6	1	1	2	2	20	3	2	0	0	19
00	Myers, Teyvon		2-6	0-1	5-6	0	0	0	3	9	1	2	1	1	16
03	Bolden, James		3-5	3-5	0-2	1	1	2	1	9	0	0	0	1	13
12	Phillip, Tarik		2-4	0-1	1-2	1	2	3	2	5	3	3	0	3	20
13	Long, James		0-0	0-0	0-0	0	1	1	0	0	0	0	0	0	3
14	Harler, Chase		0-1	0-0	0-0	0	0	0	0	0	0	0	0	0	3
15	West, Lamont		2-4	1-2	2-2	1	0	1	1	7	0	0	0	1	9 17
20	Watkins, Brandon		3-5	0-0	5-7	5	5	10	1	11	0	0	2	0	17
21	Routt, Logan		0-0	0-0	0-0	0	0	0	0	0	0	0	0	0	1
25	Bender, Maciej		0-0	0-0	1-2	0	1	1	1	1	0	0	0	0	4
50	Konate, Sagaba		1-2	0-0	0-1	1	1	2	1	2	0	2	2	0	6
	Team					2	2	4	1						
_	Totals		27-61	10-19	26-42	23	26	49	20	90	19	12	6	10	200
	FG % 1st Half: 14-31			3-30 43.			27-61		4.3%						Deadball
	FG % 1st Half: 6-9			-10 40.			10-19		2.6%					P	Rebounds 11
	FT % 1st Half: 4-10	40.0% 21	nd half: 22	2-32 68.	8% Ga	me:	26-42	6	1.9%						
	ials: Tom Eades, Andrew														

cal fouls: VMI-None. West Virginia-TEAM

Attendance: 9023 ruafemi (VMI) fouled out with 6:34 remaining in the gam Smith (VMI) fouled out with 3:34 remaining in the game.

re by periods	1st	2nd	Total		In	Off	2nd	Fast	
	25	30	55	Points	Paint	T/O	Chance	Break	В
est Virginia	38	52	90	VMI WVU	18 26	3 27	9 34	0	
st FG - VMI 2nd-00:45, WVU 2nd-01: rgest lead - VMI None, WVU by 38 2n II led for 00:00, WVU led for 39:15. G	d-03:16		or 00:32.				0 times. red - 0 time	15.	

Recap

West Virginia's full-court pressure defense eventually wore down VMI and the 15th-ranked Mountaineers cruised to their eighth victory of the season, 90-55, at the WVU Coliseum.

The win against 1-7 VMI was never in doubt, but the Keydets did hang around longer than most people expected.

VMI trailed by just five, 22-17 with 7:36 remaining in the first half and then by six with 4:34 left. Then, early in the second half the Keydets got a conventional three-point play from Will Miller to pull within 12.

The Mountaineers (8-1) were slow closing out on defense, allowing VMI to convert eight 3s, permitted the much smaller Keydets to grab 13 offensive rebounds, missed several layups and was just 26 of 42 from the free throw line.

But eventually, the constant pressure got to VMI as West Virginia's lead swelled to 20 at the 10-minute mark, and then to 30 with 6:34 to Q0

WVU's biggest lead was 38 with 3:16 remaining.

Guard Daxter Miles Jr. made 5 of 6 from 3 and finished with a game high 20 points. The junior became the first Mountaineer player to eclipse the 20-point barrier in 2016-17.

Esa Ahmad recovered from a poor first half to finish with12, and senior forward Brandon Watkins came off the bench to give the Mountaineers a big boost with 11 points and 10 rebounds in just 17 minutes of action. That was his second career double-double

Those three players combined to score 21 points, grab 18 rebounds and block four shots.

Freshman guard James "Beetle" Bolden finished with 9 points on three 3s, getting some extended work with the ones, including a second half start.

West Virginia once again dominated all of the specialty statistics, including a 27-3 advantage in points off of turnovers, a 34-9 edge in

- second-chance points and a 44-28 advantage in points off the bench. Twelve different Mountaineer players got into the scoring column. Q.J. Peterson led VMI with 17 points.
 - The Keydets turned the ball over 22 times.

Notebook

.

- WVU and VMI met for the 50th time in school history. WVU leads the all-time series 45-5.
 - West Virginia improved to 21-1 all-time against VMI in games played in Morgantown.



Game #10

No. 12/13 West Virginia 112, UMKC 67 Dec. 17, 2016 • WVU Coliseum

Morgantown, W.Va.

				Total	3-Ptr			bound								
88	Player			FG-FGA	FG-FGA	FT-FTA	Off	Def	Tot	PF	TP	Α	TO	Blk	Stl	Min
33	Steward, Kyle		f	4-5	1-2	0-0	0	2	2	0	9	1	1	0	0	18
64	Tillman, Darnell		с	3-3	0-0	0-0	3	5	8	2	6	0	0	0	0	19
02	Ross, Isaiah		g	4-12	4-11	0-0	0	0	0	2	12	2	3	0	2	22
04	Boyd, LaVell		g	5-11	3-8	1-2	1	3	- 4	3	14	3	7	0	1	29
10	Robinson, Broderick		g	1-4	1-2	1-3	0	2	2	1	- 4	3	2	0	0	23
00	Bishop, Xavier			3-4	0-0	6-7	0	3	3	1	12	4	5	0	1	26
01	King, Dashawn			0-0	0-0	0-0	0	2	2	5	0	0	4	0	0	5
06	Giles, Jordan			0-1	0-0	0-0	1	1	2	1	0	0	1	0	0	10
11 22	Leach, Grant Clark, Duane			1-2 0-2	0-1	0-0	0	0	0	2	2	0	0	0	0	8
22 25	Newbill, Broderick			3-5	0-0	0-2	1	1	1	4	6	2	2	1	1	18
25 30	Leek. Aleer			3-5	0-1	0-0	1	2	2	4	2	0	1	0	0	9
30 32	Ross. Broderick			0-3	0-1	0-0	0	2	3	0	2	0	1	0	0	9
3Z	Team			0-3	0-2	0-0	2	4	6	0	"	0	0	0	0	2
-	Totals		-	25-54	9-28	8-14	10	25	35	24	67	15	27	1	5	200
											51					
	FG % 1st Half: 10-21	47.6%			5-33 45.			25-54		5.3%						Deadba
3	FG % 1st Half: 4-11 FT % 1st Half: 0-3	36.4%			-17 29. -11 72.			9-28 8-14		2.1% 7.1%					P	Rebound 3
		0.070	-			3a			5							
We	est Virginia 112 • 9-1															
				Total	3-Ptr		Ro	bound	łe							
	Player				IFG-FGA	FT-FTA			Tot	PF	TP	А	то	Blk	Sti	Min
1	Adrian, Nathan		f	5-10	1-5	2-3	2	1	3	1	13	2	1	1	1	25
a	Ahmad, Esa		f	5-8	0-1	2-2	1	2	3	0	12	0	1	1	2	20
45	Macon, Elijah		÷	3-6	0-0	2-2	4	3	7	0	8	0	0	0	0	15
+0 12	Carter, Jevon		g	3-7	2-5	2-3	0	3	3	1	10	6	2	0	3	22
14	Miles Jr., Daxter		9	5-11	2-6	0-1	1	0	1	2	12	3	0	0	4	18
20	Myers, Teyvon		9	4-6	1-1	1-1	Ó	2	2	3	10	1	ŏ	Ő	0	19
33	Bolden, James			1-2	0-1	0-0	ō	0	0	4	2	0	Ő	0	1	13
12	Phillip, Tarik			2-6	1-4	0-0	1	2	3	0	5	5	0	0	3	19
13	Long, James			2-3	2-2	0-0	0	0	0	0	6	0	0	0	0	8
14	Harler, Chase			2-4	0-1	0-0	0	0	0	0	4	2	0	0	1	5
15	West, Lamont			3-6	2-5	2-4	2	3	5	3	10	0	2	1	1	12
20	Watkins, Brandon			4-4	0-0	4-5	2	0	2	1	12	0	1	0	0	10
21	Routt, Logan			1-1	0-0	2-2	3	0	3	0	- 4	0	0	2	0	3
25	Bender, Maciej			0-2	0-1	0-0	0	4	- 4	0	0	0	0	0	0	5
50	Konate, Sagaba			1-1	0-0	2-2	0	1	1	2	- 4	2	0	0	0	6
	Team						2	1	3						_	
	Totals			41-77	11-32	19-27	18	22	40	17	112	21	7	5	16	200
	FG % 1st Half: 22-40	55.0%	2r	d half: 19	-37 51.	4% Ga	me: ·	41-77	5	3.2%						Deadbal
	FG % 1st Half: 7-18	38.9%	2r	d half: 4	-14 28.	6% Ga	me:	11-32	3	4.4%						Rebound
	FT % 1st Half: 5-8	62.5%	2r	nd half: 14	1-19 73.	7% Ga	me:	19-27	7	0.4%						1
	cials: Duke Edsall, Jeff Ma	line and the		-												
w.																
				anivoille.												
led.	hnical fouls: UMKC-None.	West VI	-													
Teci Atte			- naini	ng in the a	ame.											
Feci Atte Ging	hnical fouls: UMKC-None. ndance: 8800 g (UMKC) fouled out with 1	16:03 ren														
Teck Atte Ging Sco	hnical fouls: UMKC-None. ndance: 8800 g (UMKC) fouled out with 1 pre by periods	16:03 ren	lst	2nd T	otal					In	0		2nd	Fa		
Feci Atte Ging Sco UM	hnical fouls: UMKC-None. ndance: 8800 g (UMKC) fouled out with 1 pre by periods	16:03 ren		2nd T 43 (Points		In Paint 20	0 T/	ö c	2nd Chance 10		ak	Bench

Last FG - UMKC 2nd-05:03, WVU 2nd-00:31. Largest lead - UMKC by 1 1st-17:39, WVU by 45 2nd-01:18. UMKC led for 00:25. WVU led for 37:37. Game was tied for 01:58

Recap

West Virginia's Bob Huggins became just the 10th coach in NCAA Division I history to win his 800th career win against UMKC, 112-67.

Huggins now joins a college basketball who's who of coaches that includes Mike Krzyzewski, Bob Knight, Jim Boeheim, Dean Smith, Adolph Rupp, Jim Calhoun, Jim Phelan, Eddie Sutton and Rollie Massimino.

Now he is one of them and he got there by winning at places such as Walsh College, Akron, Cincinnati, Kansas State and now West Virginia - not exactly the blue bloods of college basketball.

Afterward, West Virginia University conducted an on-court celebration of Huggins' 35-year coaching career involving WVU director of athletics Shane Lyons, Huggins' family and his current and former players

Also, special video messages from former players, assistant coaches, rival coaches, celebrities, national media members and his family played on the video board during the ceremony.

As for the game, the Mountaineers used a 24-0 run early in the first half to take control of the contest. The lead was 32 at halftime and eventually swelled to 43 points at the conclusion of the game with mostly third-stringers on the floor.

The way the players Huggins had in the game then consisting mostly of freshmen demonstrates why he has won so many games in what will one day lead to his induction into the Naismith Hall of Fame.

With the Mountaineers leading by 40 points, freshman guard Beetle Bolden hustled for a loose basketball that was rolling toward midcourt, dove for it and deflected the ball in Chase Harler's direction.

Harler grabbed the basketball and set sail to the rim for a breakaway dunk. Those among the 8,800 that were left in the arena stood up and applauded the fantastic hustle play.

Seven different players reached double figures, led by Nathan Adrian's 13 points.

The Mountaineers shot 53.2 percent from the floor (41 of 77) and forced UMKC into committing 27 turnovers.

UMKC guard LaVell Boyd led all scorers with 14 points.

Notebook

- UMKC was the 171st different team to play a game against WVU in the Coliseum (non-exhibition).
- WVU is now 135-36 against teams making their first appearance in the Coliseum
- WVU is now 2-0 against teams from the Western Athletic Conference (WAC). The other WAC team WVU faced was New Mexico State in 2007 in Newark, New Jersey.

Game #11

No. 11/12 West Virginia 84, Radford 57 Dec. 20, 2016 • WVU Coliseum

Morgantown, W.Va.

Ra	dford 57 • 4-7															
				Total	3-Ptr		Re	bour	ds							
=	Player			FG-FGA	FG-FGA	FT-FTA	Off	Def	Tot	PF	TP	A	TO	Blk	Stl	Min
24	Polite Jr., Ed		f	2-5	0-1	1-3	3	2	5	3	5	4	6	0	2	26
32	Phillips, Randy		с	2-2	0-0	0-2	1	5	6	3	4	0	5	0	2	24
03	Bradford, Christian		g	0-3	0-1	5-5	1	2	3	3	5	- 4	3	0	1	30
05	Hicks, Donald		g	2-5	0-1	2-5	1	0	1	3	6	0	5	0	1	24
14	Cousin, Justin		g	4-7	4-6	0-0	0	0	0	0	12	0	4	0	0	23
10	Tanner, Caleb			3-9	2-5	2-2	0	2	2	2	10	0	1	0	0	20
15	Holland, Devonnte			0-3	0-0	1-4	0	1	1	2	1	0	1	0	0	10
20	Rodriguez, Brian			0-1	0-1	0-0	0	0	0	0	0	0	0	0	0	1
22	Christy, Sterling			1-3	1-2	0-0	3	7	10	1	3	2	1	0	0	17
25	Lutete, Christian			3-5	1-2	0-0	1	1	2	2	7	0	3	0	0	18
45	Bolstad, Darius			0-3	0-0	4-4	1	2	3	4	4	0	0	1	0	7
	Team						4	3	7							
	Totals			17-46	8-19	15-25	15	25	40	23	57	10	29	1	6	200
	FG % 1st Half: 8-22	36.4%	20	d half 9	-24 37	5% Ga	me:	17-4F	. 3	7 0%						Dearthal
	FG % 1st Half: 4-10	40.0%			-9 44.		me:	8-19		2.1%						ebound
	FT % 1st Half: 2-5	40.0%	21	d half: 13	-20 65.	0% Ga	me:	15-25	6	0.0%						4
We	est Virginia 84 • 10-	1														
				Total	3-Ptr		Re	bour	ds							
=	Player			FG-FGA	FG-FGA	FT-FTA	Off	Def	Tot	PF	TP	Α	TO	Blk	Stl	Min
11	Adrian, Nathan		f	4-8	1-2	0-1	4	2	6	1	9	2	3	0	1	24
23	Ahmad, Esa		f	6-8	1-2	4-8	2	2	4	3	17	1	0	0	0	24
45	Macon, Elijah		f	1-7	0-0	0-0	1	0	1	3	2	0	0	0	1	11
02	Carter, Jevon		g	5-5	1-1	4-6	0	4	4	1	15	5	1	0	3	30
04	Miles Jr., Daxter		g	3-7	0-2	2-4	2	0	2	1	8	0	1	0	2	18
00	Myers, Teyvon		1	1-4	0-0	0-0	1	0	1	1	2	0	1	0	1	7

03	Bolden, James		0-3	0-1	0-0	1	1	2	2	0	0	0	1	0	11
12	Phillip, Tarik		5-7	2-3	1-2	0	4	- 4	0	13	5	2	0	2	19
13	Long, James		0-1	0-1	0-0	1	0	1	0	0	0	0	0	0	9
14	Harler, Chase		1-3	0-1	0-0	0	0	0	0	2	0	0	0	0	9
15	West, Lamont		1-2	0-0	0-1	1	0	1	1	2	1	0	1	0	5
20	Watkins, Brandon		3-4	0-0	1-3	2	3	5	3	7	0	1	1	1	11
21	Routt, Logan		0-0	0-0	1-2	0	1	1	0	1	0	0	0	0	2
25	Bender, Maciej		1-4	0-1	1-2	2	2	4	1	3	0	0	2	0	12
50	Konate, Sagaba		1-2	0-0	1-2	0	0	0	1	3	0	1	1	0	8
	Team					0	1	1							
	Totals		32-65	5-14	15-31	17	20	37	18	84	14	10	6	11	200
	G % 1st Half: 20-34 58.89	6 21	nd half: 1	2-31 38	.7% Ga	me: 3	32-65	49	9.2%						Deadball
3	G % 1st Half: 3-5 60.09	6 21	nd half:	2-9 22	.2% Ga	me:	5-14	35	5.7%					F	ebounds
	FT % 1st Half: 10-17 58.89	6 21	nd half:	5-14 35	.7% Ga	me: 1	5-31	48	8.4%						7
Tech Atter	als: Kelly Self, Michael Stepher nical fouls: Radford-None. Wes idance: 8311														
Sco	re by periods	1st		Total					In	0		2nd	Fa		
Rad	ford	22	35	57			Points RAD		Paint 8	T/\ 10		hance 15	Bre		Bench 25
Wes	t Virginia	53	31	84			WVU		46	4		13	6		33

Recap

Last FG - RAD 2nd-00:43, WVU 2nd-02:44. Largest lead - RAD by 1 1st-17:24, WVU by 34 2nd-16:02. RAD led for 00:18. WVU led for 37:59. Game, was tied for 01:43.

Esa Ahmad scored 17 points in 24 minutes of action to power 11th-ranked West Virginia to an 84-57 victory over Radford at the WVU Coliseum

West Virginia (10-1) used a 23-0 run to build a 32 point first-half lead the Highlanders nearly having more turnovers than points scored (22 points to 21 turnovers) at the break.

WVU shot 58.8 percent from the floor, including 60 percent from 3 in the first half, but those numbers fell off considerably in the second half as Huggins continued to use different players.

"The guys that we started, I thought they went out and were walking around so I took them out and put some other guys in and they weren't a whole lot better," said Huggins. "The game has a way of getting even with you when you approach it the wrong way. We went on that big run and we thought the game was over and kind of quit playing.

Radford (4-7) actually outscored West Virginia in the second half, 35-31, grabbed two more rebounds than the much taller Mountaineers, led by Sterling Christy's game high 10 boards, and overall the Highlanders had a 40-37 edge on the glass for the game.

"I don't know if it was effort or a lack of focus," said Huggins. "We boxed out and stood and then went and got it. We made an effort to block out sometimes."

West Virginia's big advantages were in points in the paint (46-8) and points off of turnovers (41-10). Bench scoring, which has been a staple all season for the Mountaineers, was just plus-eight (33-25).

Jevon Carter contributed 15 and Tarik Phillip led the reserves with 13.

Overall, West Virginia shot 49.2 percent from the floor but just 48.4 percent from the free throw line.

"When you miss free throws, when you fumble the ball - which we fumbled countless balls, when you miss layups you're not ready to play, explained Huggins

Radford was worse, hitting just 42.1 percent of its free throw tries. Justin Cousin scored 12 and Caleb Tanner scored 10 for Radford,

which is coached by Mike Jones, who spent one year on John Beilein's WVU coaching staff in 2003.

An announced crowd of 8,311 watched the game.

Notebook

West Virginia improved to 6-0 all-time against Radford. Five of those meetings have come in Morgantown.

Game #12

No. 11/12 West Virginia 92, Northern Kentucky 61 Dec. 23, 2016 • WVU Coliseum

Moraantown. W.Va.

22	Plaver			FG-FGA	FG-FGA	FT-FTA	Off	Def	Tot	PF	TP	А	то	Blk	Sti	Min
01	Garnett, Jordan		f	4-8	0-1	1-2	4	3	7	3	9	1	4	0	0	26
23	Williams, Carson		f	4-8	0-0	4-6	2	4	6	1	12	1	2	0	0	31
34	McDonald, Drew		с	0-4	0-2	0-0	3	2	5	2	0	0	7	1	0	20
25	Murray, Cole		g	2-5	1-4	0-0	0	0	0	5	5	1	0	0	1	19
30	Holland II. Lavone		g	3-8	1-5	3-3	0	2	2	1	10	0	3	0	1	31
02	Maxwell, Brandon			0-1	0-1	0-0	0	0	0	0	0	0	1	0	0	e
03	Spellman, Blake			0-0	0-0	0-0	0	1	1	0	0	0	1	0	1	e
04	Garrett, Jeff			3-6	0-0	1-5	0	6	6	3	7	0	2	0	0	18
10	Cobbs, Tre			0-1	0-0	3-4	0	0	0	2	3	0	1	0	0	1
11	Faulkner, Mason			0-1	0-1	5-6	0	5	5	5	5	1	1	0	0	16
13	Gillis, Brennan			3-5	0-1	4-6	2	2	- 4	3	10	0	3	0	0	22
32	Walton, Dantez			0-1	0-1	0-0	0	0	0	2	0	0	0	0	0	- 4
	Team						2	1	3	1						
	Totals			19-48	2-16	21-32	13	26	39	28	61	4	25	1	3	200
	FG % 1st Half: 11-25	44.0%	2n	d half: 8	-23 34.	3% Ga	me: 1	19-48	3	9.6%						Deadb
	FG % 1st Half: 2-10	20.0%	2n	d half: 0			me:	2-16		2.5%						ebour
	FT % 1st Half: 5-9	55.6%	20	d half: 16	-23 69	5% Ga	me: 2	21-32	6	5.6%						4
	Plaver			FG-FGA				Def		PF	TP	A		Blk	Stl	Mir
88			_													
11	Adrian, Nathan		f	3-9	0-3	3-4	5	3	8	1	9	3	1	0	3	32
11 20	Watkins, Brandon		f	3-6	0-3 0-0	3-4 2-5	5 0	3 5	8 5	1	9 8	3	1	0	3	32 19
11 20 23	Watkins, Brandon Ahmad, Esa		f	3-6 5-8	0-3 0-0 0-1	3-4 2-5 2-4	5 0 0	3 5 2	8 5 2	1 3 2	9 8 12	3 0 1	1	0 3 1	3 0 1	32 19 25
11 20 23 02	Watkins, Brandon Ahmad, Esa Carter, Jevon		f f g	3-6 5-8 3-6	0-3 0-0 0-1 1-3	3-4 2-5 2-4 4-7	5 0 0 2	3 5 2 5	8 5 2 7	1 3 2 3	9 8 12 11	3 0 1 4	1 1 1 1 1	0 3 1 0	3 0 1 4	32 19 25 32
11 20 23 02 04	Watkins, Brandon Ahmad, Esa Carter, Jevon Miles Jr., Daxter		f	3-6 5-8 3-6 3-5	0-3 0-0 0-1 1-3 1-2	3-4 2-5 2-4 4-7 2-2	5 0 0 2 1	3 5 2 5 0	8 5 2 7 1	1 3 2 3 4	9 8 12 11 9	3 0 1 4 0	1 1 1 1 0	0 3 1 0 0	3 0 1 4 3	32 19 25 32 18
11 20 23 02 04 00	Watkins, Brandon Ahmad, Esa Carter, Jevon Miles Jr., Daxter Myers, Teyvon		f f g	3-6 5-8 3-6 3-5 4-8	0-3 0-0 0-1 1-3 1-2 0-1	3-4 2-5 2-4 4-7 2-2 5-5	5 0 0 2 1	3 5 2 5 0 0	8 5 2 7 1	1 3 2 3 4 2	9 8 12 11 9 13	3 0 1 4 0 2	1 1 1 0 0	0 3 1 0 0	3 0 1 4 3 1	32 19 25 32 18 14
11 20 23 02 04 00 03	Watkins, Brandon Ahmad, Esa Carter, Jevon Miles Jr., Daxter Myers, Teyvon Bolden, James		f f g	3-6 5-8 3-6 3-5 4-8 0-1	0-3 0-0 0-1 1-3 1-2 0-1 0-0	3-4 2-5 2-4 4-7 2-2 5-5 2-2	5 0 2 1 1 0	3 5 2 5 0 0 0	8 5 2 7 1 1	1 3 2 3 4 2 0	9 8 12 11 9 13 2	3 0 1 4 0 2 0	1 1 1 0 0 0	0 3 1 0 0 0	3 0 1 4 3 1	32 19 25 32 18 14 2
11 20 23 02 04 00 03 12	Watkins, Brandon Ahmad, Esa Carter, Jevon Miles Jr., Daxter Myers, Teyvon Bolden, James Phillip, Tarik		f f g	3-6 5-8 3-6 3-5 4-8 0-1 7-11	0-3 0-0 0-1 1-3 1-2 0-1 0-0 2-4	3-4 2-5 2-4 4-7 2-2 5-5 2-2 0-1	5 0 2 1 1 0 0	3 5 2 5 0 0 0 1	8 5 2 7 1 1 0	1 3 2 3 4 2 0 2	9 8 12 11 9 13 2 16	3 0 1 4 0 2 0 2	1 1 1 0 0 0 2	0 3 1 0 0 0 0 0	3 0 1 4 3 1 1 2	32 19 25 32 18 14 2 19
11 20 23 02 04 00 03 12 13	Watkins, Brandon Ahmad, Esa Carter, Jevon Miles Jr., Daxter Myers, Teyvon Bolden, James Phillip, Tarik Long, James		f f g	3-6 5-8 3-6 3-5 4-8 0-1 7-11 0-1	0-3 0-0 0-1 1-3 1-2 0-1 0-0 2-4 0-1	3-4 2-5 2-4 4-7 2-2 5-5 2-2 0-1 0-0	5 0 2 1 1 0 0 0	3 5 2 5 0 0 0 1	8 5 2 7 1 1 0 1	1 3 3 4 2 0 2 1	9 8 12 11 9 13 2 16 0	3 0 1 4 0 2 0 2 0	1 1 1 0 0 0 2 0	0 3 1 0 0 0 0 0 0 0	3 0 1 4 3 1 1 2 1	32 19 25 32 18 14 2 19 4
11 20 23 02 04 00 03 12 13 14	Watkins, Brandon Ahmad, Esa Carter, Jevon Miles Jr., Daxter Myers, Teyvon Bolden, James Phillip, Tarik Long, James Harler, Chase		f f g	3-6 5-8 3-6 3-5 4-8 0-1 7-11 0-1 0-0	0-3 0-0 0-1 1-3 1-2 0-1 0-0 2-4 0-1 0-0	3-4 2-5 2-4 4-7 2-2 5-5 2-2 0-1 0-0 0-0	5 0 2 1 1 0 0 0 0	3 5 2 5 0 0 0 1 1 1 0	8 5 2 7 1 1 0 1 1 0	1 3 2 3 4 2 0 2 1 0	9 8 12 11 9 13 2 16 0 0	3 0 1 4 0 2 0 2 0 0 0 0	1 1 1 0 0 0 2 0 0	0 3 1 0 0 0 0 0 0 0 0 0	3 0 1 4 3 1 1 2 1 1	32 19 25 32 18 14 29 19 4 3
11 20 23 02 04 00 03 12 13 14 15	Watkins, Brandon Ahmad, Esa Carter, Jevon Miles Jr., Daxter Myers, Teyvon Bolden, James Phillip, Tarik Long, James Harler, Chase West, Lamont		f f g	3-6 5-8 3-6 3-5 4-8 0-1 7-11 0-1	0-3 0-0 0-1 1-3 1-2 0-1 0-0 2-4 0-1	3-4 2-5 2-4 4-7 2-2 5-5 2-2 0-1 0-0	5 0 2 1 1 0 0 0	3 5 2 5 0 0 0 1	8 5 2 7 1 1 0 1	1 3 3 4 2 0 2 1	9 8 12 11 9 13 2 16 0	3 0 1 4 0 2 0 2 0	1 1 1 0 0 0 2 0	0 3 1 0 0 0 0 0 0 0	3 0 1 4 3 1 1 2 1	32 19 25 32 18 14 29 19 4 3 8
11 20 23 02 04 00 03 12 13 14	Watkins, Brandon Ahmad, Esa Carter, Jevon Miles Jr., Daxter Myers, Teyvon Bolden, James Phillip, Tarik Long, James Harler, Chase West, Lamont Routt, Logan		f f g	3-6 5-8 3-6 3-5 4-8 0-1 7-11 0-1 0-0 0-2	0-3 0-0 0-1 1-3 1-2 0-1 0-0 2-4 0-1 0-0 0-2	3-4 2-5 2-4 4-7 2-2 5-5 2-2 0-1 0-0 0-0 2-2	5 0 2 1 1 0 0 0 0 0 0	3 5 2 5 0 0 0 1 1 1 0 0	8 5 2 7 1 1 1 0 1 1 0 0	1 3 2 3 4 2 0 2 1 0 1	9 8 12 11 9 13 2 16 0 0 2	3 0 1 4 0 2 0 2 0 0 1	1 1 1 0 0 0 2 0 0 0 0 0 0	0 3 1 0 0 0 0 0 0 0 0 0 0 0	3 0 1 4 3 1 1 2 1 1 0	32 19 25 32 18 14 29 4 3 3 4 3 3 4 3 3 4 3 3 4 3 3 4 3 3 4 3 3 4 3 3 5 5 5 5
11 20 23 02 04 00 03 12 13 14 15 21	Watkins, Brandon Ahmad, Esa Carter, Jevon Miles Jr., Daxter Myers, Teyvon Bolden, James Phillip, Tarik Long, James Harler, Chase West, Lamont Routt, Logan Bender, Maciej		f f g	3-6 5-8 3-6 3-5 4-8 0-1 7-11 0-1 0-1 0-0 0-2 0-0	0-3 0-0 0-1 1-3 1-2 0-1 0-0 2-4 0-1 0-0 0-2 0-0	3-4 2-5 2-4 4-7 2-2 5-5 2-2 0-1 0-0 0-0 2-2 0-0	5 0 2 1 1 0 0 0 0 0 0 0 0	3 5 2 5 0 0 0 1 1 1 0 0 0	8 5 2 7 1 1 0 1 1 0 0 0	1 3 2 3 4 2 0 2 1 0 1 0	9 8 12 11 9 13 2 16 0 0 2 0	3 0 1 4 0 2 0 2 0 0 0 1 0	1 1 1 0 0 0 2 0 0 0 0 0 0 0 0	0 3 1 0 0 0 0 0 0 0 0 0 0 0 0	3 0 1 4 3 1 1 2 1 1 0 0	32 19 25 32 18 14 2 19 4 3 8 2 2 3
111 20 23 02 04 00 03 12 13 14 15 21 25	Watkins, Brandon Ahmad, Esa Carter, Jevon Miles Jr., Daxter Myers, Teyvon Bolden, James Phillip, Tarik Long, James Harler, Chase West, Lamont Routt, Logan Bender, Maciej Macon, Elijah		f f g	3-6 5-8 3-6 3-5 4-8 0-1 7-11 0-1 0-1 0-0 0-2 0-0 0-0 0-0	0-3 0-0 0-1 1-3 1-2 0-1 0-0 2-4 0-1 0-0 0-2 0-0 0-0 0-0	3-4 2-5 2-4 4-7 2-2 5-5 2-2 0-1 0-0 0-0 2-2 0-0 1-2	5 0 2 1 1 0 0 0 0 0 0 0 0 0 0 0	3 5 2 5 0 0 0 1 1 0 0 0 1	8 5 2 7 1 1 0 1 1 0 0 0 1	1 3 2 3 4 2 0 2 1 0 2 1 0 1 0 0	9 8 12 11 9 13 2 16 0 0 2 0 1	3 0 1 4 0 2 0 2 0 0 1 0 0 1 0 0	1 1 1 0 0 0 2 0 0 0 0 0 0 0 0 0 0	0 3 1 0 0 0 0 0 0 0 0 0 0 0 0 0 0	3 0 1 4 3 1 1 2 1 1 0 0 0	32 19 25 32 18 14 2 19 4 3 8 2 3 3 11
11 20 23 02 04 00 03 12 13 14 15 21 25 45	Watkins, Brandon Ahmad, Esa Carter, Jevon Miles Jr., Daxter Myers, Teyvon Bolden, James Phillip, Tarik Long, James Harler, Chase West, Lamont Routt, Logan Bender, Maciej		f f g	3-6 5-8 3-6 3-5 4-8 0-1 7-11 0-1 0-0 0-2 0-0 0-0 0-0 1-2	0-3 0-0 0-1 1-3 1-2 0-1 0-0 2-4 0-1 0-0 0-2 0-0 0-0 0-0 0-0	3-4 2-5 2-4 4-7 2-2 5-5 2-2 0-1 0-0 0-0 0-0 2-2 0-0 1-2 1-2	5 0 2 1 1 0 0 0 0 0 0 0 0 0 0 0 0 0	3 5 2 5 0 0 0 1 1 0 0 0 1 4	8 5 2 7 1 1 0 1 1 0 0 0 1 4	1 3 4 2 0 2 1 0 1 0 3	9 8 12 11 9 13 2 16 0 0 2 0 1 3	3 0 1 4 0 2 0 2 0 0 0 1 0 0 0 0 0 0 0	1 1 1 0 0 0 2 0 0 0 0 0 0 0 0 0 0 0 0 0	0 3 1 0 0 0 0 0 0 0 0 0 0 0 0 0 0 0 0 0	3 0 1 4 3 1 1 2 1 1 0 0 0 0 0	32 19 25 32 18 14 2 19 4 3 8 2 3 11
11 20 23 02 04 00 03 12 13 14 15 21 25 45	Watkins, Brandon Ahmad, Esa Carter, Jevon Miles Jr., Daxter Myers, Teyvon Bolden, James Phillip, Tarik Long, James Harler, Chase West, Lamont Routt, Logan Bender, Maciej Macon, Elijah Konate, Sagaba		f f g	3-6 5-8 3-6 3-5 4-8 0-1 7-11 0-1 0-0 0-2 0-0 0-0 0-0 1-2	0-3 0-0 0-1 1-3 1-2 0-1 0-0 2-4 0-1 0-0 0-2 0-0 0-0 0-0 0-0	3-4 2-5 2-4 4-7 2-2 5-5 2-2 0-1 0-0 0-0 0-0 2-2 0-0 1-2 1-2	5 0 2 1 1 0 0 0 0 0 0 0 0 0 0 1	3 5 2 5 0 0 0 0 1 1 1 0 0 0 1 4 1	8 5 2 7 1 1 1 0 1 1 0 0 0 0 1 4 2	1 3 4 2 0 2 1 0 1 0 3	9 8 12 11 9 13 2 16 0 0 2 0 1 3	3 0 1 4 0 2 0 2 0 0 0 1 0 0 0 0 0 0 0	1 1 1 0 0 0 2 0 0 0 0 0 0 0 0 0 0 0 0 0	0 3 1 0 0 0 0 0 0 0 0 0 0 0 0 0 0 0 0 0	3 0 1 4 3 1 1 2 1 1 0 0 0 0 0	32 19 25 32 18 14 2 19 4 3 8 2 3 11
11 20 23 02 04 00 03 12 13 14 15 21 25 45 50	Watkins, Brandon Ahmad, Esa Carter, Javon Miles Jr., Daxter Myers, Teyvon Bolden, James Phillip, Tarik Long, James Harler, Chase West, Lamont Routt, Logan Bender, Maciej Macon, Elijah Konate, Sagaba Team	42 4%	f f g g	3-6 5-8 3-6 3-5 4-8 0-1 7-11 0-1 0-0 0-2 0-0 0-0 0-0 1-2 3-3	0-3 0-0 0-1 1-3 1-2 0-1 0-0 2-4 0-1 0-0 0-2 0-0 0-0 0-0 0-0 0-0 0-0 4-17	3-4 2-5 2-4 4-7 2-2 5-5 2-2 0-0 0-0 0-0 2-2 0-0 1-2 1-2 0-0 24-36	5 0 2 1 1 0 0 0 0 0 0 0 0 0 0 1 1	3 5 2 5 0 0 0 0 1 1 0 0 0 1 4 1 2 3	8 5 2 7 1 1 0 1 1 0 0 0 0 1 4 2 1 34	1 3 2 3 4 2 0 2 1 0 0 1 0 0 3 2 2 4	9 8 12 11 9 13 2 16 0 2 0 2 0 1 3 6	3 0 1 4 0 2 0 2 0 0 0 1 0 0 0 0 0 0 0 0 0 0	1 1 1 1 1 0 0 0 0 0 0 0 0 0 0 0 0 0 0 0	0 3 1 0 0 0 0 0 0 0 0 0 0 0 0 0 0 0 0 0	3 0 1 4 3 1 1 1 2 1 1 1 0 0 0 0 0 0 0 17	32 19 25 32 18 14 29 9 4 3 8 8 20 3 11 8 200
11 20 23 02 04 00 03 12 13 14 15 21 25 45 50	Walkins, Brandon Ahmad, Esa Carter, Javon Miles Jr., Daxter Myers, Teyvon Bolden, James Philip, Tarik Long, James Harfer, Chase West, Lamont Rader, Maciej Macon, Elijah Konate, Sagaba Team Totals	42.4%	f f g g	3-6 5-8 3-6 3-5 4-8 0-1 7-11 0-1 0-0 0-0 0-0 0-0 0-0 0-0 0-0 1-2 3-3 3-3 3-2-62 d half: 18	0-3 0-0 0-1 1-3 1-2 0-1 0-0 2-4 0-1 0-0 0-2 0-0 0-0 0-0 0-0 0-0 0-0 4-17	3-4 2-5 2-4 4-7 2-2 5-5 2-2 0-0 0-0 2-2 0-0 1-2 1-2 0-0 1-2 1-2 0-0 24-36	5 0 2 1 1 1 0 0 0 0 0 0 0 0 0 0 0 1 1 1	3 5 2 5 0 0 0 1 1 1 0 0 0 1 1 4 1 2 3 2-62	8 5 2 7 1 1 1 0 1 1 1 0 0 0 1 1 4 2 1 34 5	1 3 4 2 0 2 1 0 1 0 3 2	9 8 12 11 9 13 2 16 0 2 0 2 0 1 3 6	3 0 1 4 0 2 0 2 0 0 0 1 0 0 0 0 0 0 0 0 0 0	1 1 1 1 1 0 0 0 0 0 0 0 0 0 0 0 0 0 0 0	0 3 1 0 0 0 0 0 0 0 0 0 0 0 0 0 0 0 0 0	3 0 1 4 3 1 1 1 2 1 1 1 2 1 1 1 0 0 0 0 0 0 0 1 7	32 19 25 32 32 18 14 2 19 4 3 5 8 8 2 2 3 3 11 18 200 200 200 200 200 200 200 200 200 20
11 20 23 02 04 00 03 12 13 14 15 21 25 45 50	Walkins, Brandon Ahmad, Esa Carter, Jevon Miles Jr., Daxter Myers, Teyvon Bolden, James Phillip, Tarik Long, James Harler, Chase West, Lancott Routt, Logan Bender, Maciej Macon, Elijah Konate, Sagaba <u>Team</u> Totals		f f g g	3-6 5-8 3-6 3-5 4-8 0-1 7-11 0-1 0-0 0-0 0-0 0-0 0-0 0-0 0-0 1-2 3-3 3-3 3-2-62 d half: 18	0-3 0-0 0-1 1-3 1-2 0-1 0-0 0-2 -4 0-0 0-0 0-0 0-0 0-0 0-0 0-0 0-0 0-0	3-4 2-5 2-4 4-7 2-2 5-5 2-2 0-1 0-0 0-0 2-2 0-0 1-2 1-2 1-2 0-0 24-36	5 0 2 1 1 1 0 0 0 0 0 0 0 0 0 0 0 0 0 0 0	3 5 2 5 0 0 0 0 1 1 1 0 0 0 1 1 4 1 0 23 32-62 4-17	8 5 2 7 1 1 1 0 1 1 1 0 0 0 1 1 4 2 1 34 5 2	1 3 2 3 4 4 2 0 2 1 0 1 0 0 3 2 2 2 4 1.6%	9 8 12 11 9 13 2 16 0 2 0 2 0 1 3 6	3 0 1 4 0 2 0 2 0 0 0 1 0 0 0 0 0 0 0 0 0 0	1 1 1 1 1 0 0 0 0 0 0 0 0 0 0 0 0 0 0 0	0 3 1 0 0 0 0 0 0 0 0 0 0 0 0 0 0 0 0 0	3 0 1 4 3 1 1 1 2 1 1 1 2 1 1 1 0 0 0 0 0 0 0 1 7	322 19 25 322 18 14 22 19 4 3 3 8 8 2 2 3 3 11 8
11 20 23 02 04 00 03 12 13 14 15 21 25 45 50	Walkins, Brandon Ahmad, Esa Carter, Javon Miles Jr., Daxter Myers, Teyvon Bolden, James Phillip, Tarik Long, James Harler, Chase West, Lamont Konato, Sagaba Totals Totals FG % tst Hait. 14-33 FG % tst Hait. 14-33	11.1% 58.3%	f f g g	3-6 5-8 3-5 4-8 0-1 0-1 0-0 0-2 0-0 0-0 1-2 3-3 3-3 32-62 d half: 18 d half: 17	0-3 0-0 0-1 1-3 1-2 0-1 0-0 0-0 0-0 0-0 0-0 0-0 0-0 0-0 0-0	3-4 2-5 2-4 4-7 2-2 5-5 2-2 0-1 0-0 0-0 2-2 0-0 1-2 1-2 1-2 0-0 24-36	5 0 2 1 1 1 0 0 0 0 0 0 0 0 0 0 0 0 0 0 0	3 5 2 5 0 0 0 0 1 1 1 0 0 0 1 1 4 1 0 23 32-62 4-17	8 5 2 7 1 1 1 0 1 1 1 0 0 0 1 1 4 2 1 34 5 2	1 3 2 3 4 2 0 2 1 0 1 0 0 3 2 2 24 1.6% 3.5%	9 8 12 11 9 13 2 16 0 2 0 2 0 1 3 6	3 0 1 4 0 2 0 2 0 0 0 1 0 0 0 0 0 0 0 0 0 0	1 1 1 1 1 0 0 0 0 0 0 0 0 0 0 0 0 0 0 0	0 3 1 0 0 0 0 0 0 0 0 0 0 0 0 0 0 0 0 0	3 0 1 4 3 1 1 1 2 1 1 1 2 1 1 1 0 0 0 0 0 0 0 1 7	32 19 25 32 32 18 14 2 19 4 3 5 8 8 2 2 3 3 11 18 200 200 200 200 200 200 200 200 200 20

urray (NKU) fouled out with 7:03 remaining in the game. aulkner (NKU) fouled out with 6:02 remaining in the game.

			8						
	1st	2nd	Total		In	Off	2nd	Fast	
	29	32	61	Points NKU	Paint 34	T/O 9	Chance	Break	Bench 25
	36	56	92	WVU	50	31	14	4	43
1, WVU 2nd-03: 1st-16:37, WVU	l by 31				Sco	ore tied -	4 times. jed - 3 time		

Recap

Score by periods

Last FG - NKU 2nd-03:1 Largest lead - NKU by 8

West Virginia

Tarik Phillip came off the bench to score a team-high 16 points to lead 11th-ranked West Virginia to 92-61 victory over Northern Kentucky at the WVU Coliseum.

West Virginia trailed by eight early in the game but was able to flip that around by halftime, leading by seven at the break.

"They did a good job of throwing the ball out of traps," said West Virginia coach Bob Huggins. "They probably did a best job distributing the ball out of traps than anybody's done all year. When you've got two against one you're supposed to really bother that guy but we didn't bother him much."

WVU used a 14-4 run to begin the second half to build its lead to 17, 48-31, at the first media stoppage and then got its margin to 20 points at the 10-minute mark.

Northern Kentucky (9-4) made a mini run to reduce West Virginia's lead to 15, 67-52, but senior Brandon Watkins answered with a pair of free throws to begin another 9-1 spurt to make it a 23-point contest.

Teyvon Myers added 13 off the bench and WVU got 12 from starting forward Esa Ahmad and 11 from starting guard Jevon Carter to improve to 11-1.

West Virginia shot 51.6 percent from the field for the game and forced 25 turnovers.

Northern Kentucky got 12 points from Carson Williams and 10 each from Lavone Holland II and Brennan Gillis.

Center Drew McDonald, the team's leading scorer averaging better than 17 points per game, failed to score.

"A hard earned win," said Huggins. "They do a good job. They've done a great job going into places and winning. They've got nine wins." An announced crowd of 10,197 watched the game.

Notebook

- The 31-point win was the eighth time the Mountaineers have won . by 27 points or more at the WVU Coliseum so far in 2016-17.
- WVU improved to 3-0 all-time against Northern Kentucky with a 2-0 record in Morgantown.
- West Virginia is now 17-3 against current members of the Horizon League



Game #13

No. 11/12 West Virginia 92, Oklahoma State 75 Dec. 30, 2016 • Gallagher-Iba Arena

Stillwater. Okla.

11			Total	3-Ptr			boun	ds							
	Player		FG-FGA	FG-FGA	FT-FTA	Off	Def	Tot	PF	TP	А	то	Blk	Stl	Min
10	Adrian, Nathan	f	2-7	0-2	5-6	6	2	8	4	9	3	2	2	0	36
	Watkins, Brandon	f	4-6	0-0	1-2	1	4	5	3	9	0	2	0	0	25
23	Ahmad, Esa	f	3-3	0-0	3-4	0	4	4	3	9	0	1	2	2	20
02	Carter, Jevon	g	5-10	2-4	3-3	0	3	3	4	15	6	1	0	4	24
	Miles Jr., Daxter	g	9-14	1-2	3-5	1	1	2	4	22	3	0	1	1	24
00	Myers, Teyvon		1-5	0-2	1-2	0	0	0	3	3	4	3	0	0	19
12	Phillip, Tarik		1-6	0-3	2-2	0	3	3	3	4	8	2	1	0	31
15	West, Lamont		3-3	3-3	0-0	0	2	2	2	9	0	0	0	0	8
50	Konate, Sagaba		5-6	0-0	2-2	2	1	3	3	12	0	1	0	1	13
	Team					3	0	3							
	Totals		33-60	6-16	20-26	13	20	33	29	92	24	12	6	8	200
E	G % 1st Half: 16-31 51.6%	20	d half: 17	-29 58.0		me: :	22 60	5	5.0%						Deadba
	G % 1st Half: 3-8 37.5%			-2.5 30.0		ne:			7.5%						teboun
F	T % 1st Half: 6-9 66.7%	2r	d half: 14	-17 82.4	4% Gai	me: :	20-26	7	6.9%						2,1
<u></u>	ahoma State 75 • 10-3. 0	4.00	. 40												
UKI	anoma State /5 • 10-3, 0	-1 DI													
			Total	3-Ptr			boun								
	Player			FG-FGA				Tot	PF	TP	Α	TO	Blk	Stl	Min
	Waters, Lindy	f	0-2	0-0	3-4	1	0	-1	1	3	2	1	0	1	19
23	Hammonds, Leyton	f													
			7-12	3-7	0-0	3	4	7	2	17	0	0	0	0	
14	N'Guessan, Lucas	c	1-1	0-0	0-0	0	1	1	3	2	0	0	0	0	5
14 01	N'Guessan, Lucas Evans, Jawun		1-1 3-9	0-0 0-2	0-0 9-14	0	1	1	3 3	2 15	0	0	0	0	5 32
14 01 13	N'Guessan, Lucas Evans, Jawun Forte, Phil	с	1-1 3-9 7-12	0-0 0-2 4-7	0-0 9-14 0-0	0 1 1	1 1 2	1 2 3	3 3 2	2 15 18	0 11 0	0 5 1	0 0 0	0	5 32 32
14 01 13 00	N'Guessan, Lucas Evans, Jawun Forte, Phil Averette, Brandon	c g	1-1 3-9 7-12 0-2	0-0 0-2 4-7 0-0	0-0 9-14 0-0 0-0	0 1 1 0	1 1 2 1	1 2 3 1	3 3 2 2	2 15 18 0	0 11 0 1	0 5 1 2	0 0 0 0 0	0 1 0	5 32 32 13
14 01 13 00 04	N'Guessan, Lucas Evans, Jawun Forte, Phil Averette, Brandon Dziagwa, Thomas	c g	1-1 3-9 7-12 0-2 0-2	0-0 0-2 4-7 0-0 0-1	0-0 9-14 0-0 0-0 0-0	0 1 1 0 0	1 1 2 1 0	1 2 3 1 0	3 2 2 0	2 15 18 0 0	0 11 0 1 0	0 5 1 2 1	0 0 0 0 0 0 0 0	0 0 1 0	5 32 32 13 3
14 01 13 00 04	N'Guessan, Lucas Evans, Jawun Forte, Phil Averette, Brandon	c g	1-1 3-9 7-12 0-2 0-2 1-1	0-0 0-2 4-7 0-0	0-0 9-14 0-0 0-0 0-0 2-3	0 1 1 0 0 2	1 1 2 1	1 2 3 1 0 3	3 2 2 0 0	2 15 18 0 0 4	0 11 0 1 0 0	0 5 1 2 1 2	0 0 0 0 0	0 1 0	5 32 32 13 3
14 01 13 00 04 12 24	N'Guessan, Lucas Evans, Jawun Forte, Phil Averette, Brandon Dziagwa, Thomas McGriff, Cameron Dillard, Davon	c g	1-1 3-9 7-12 0-2 0-2 1-1 0-1	0-0 0-2 4-7 0-0 0-1 0-0 0-1	0-0 9-14 0-0 0-0 0-0 2-3 0-2	0 1 1 0 0 2 0	1 1 2 1 0 1	1 2 3 1 0 3 1	3 2 2 0 0 0	2 15 18 0 0 4 0	0 11 0 1 0 0 0	0 5 1 2 1 2 1 2	000000000000000000000000000000000000000	0 1 0 0 0	5 32 32 13 3 11 4
14 01 13 00 04 12 24 30	N'Guessan, Lucas Evans, Jawun Forte, Phil Averette, Brandon Dziagwa, Thomas McGriff, Cameron Dillard, Davon Carroll, Jeffrey	c g	1-1 3-9 7-12 0-2 0-2 1-1 0-1 3-7	0-0 0-2 4-7 0-0 0-1 0-0 0-1 0-1	0-0 9-14 0-0 0-0 0-0 2-3 0-2 3-6	0 1 1 0 0 2 0 3	1 1 2 1 0 1 1 3	1 2 3 1 0 3 1 6	3 2 2 0 0 0 3	2 15 18 0 0 4 0 9	0 11 0 1 0 0 0 0	0 5 1 2 1 2 1 5	0 0 0 0 0 0 0 0 1	0 1 0 0 1 0 1 0 1 0 0 1 0 1 0 0 0 1 0	5 32 32 13 3 11 4 28
14 01 13 00 04 12 24 30 41	N'Guessan, Lucas Evans, Jawun Forte, Phil Averette, Brandon Dziagwa, Thomas McGriff, Cameron Dillard, Davon Carroll, Jeffrey Solomon, Mitchell	c g	1-1 3-9 7-12 0-2 0-2 1-1 0-1	0-0 0-2 4-7 0-0 0-1 0-0 0-1	0-0 9-14 0-0 0-0 0-0 2-3 0-2	0 1 1 0 2 0 3 1	1 1 2 1 0 1 1 3 2	1 2 3 1 0 3 1 6 3	3 2 2 0 0 0	2 15 18 0 0 4 0	0 11 0 1 0 0 0	0 5 1 2 1 2 1 5 0	000000000000000000000000000000000000000	0 1 0 0 0	5 32 32 13 3 11 4
14 01 13 00 04 12 24 30 41	N'Guessan, Lucas Evans, Jawun Forte, Phil Averette, Brandon Dziagwa, Thomas McGriff, Cameron Dillard, Davon Carroll, Jeffrey	c g	1-1 3-9 7-12 0-2 0-2 1-1 0-1 3-7	0-0 0-2 4-7 0-0 0-1 0-0 0-1 0-1	0-0 9-14 0-0 0-0 0-0 2-3 0-2 3-6	0 1 1 0 0 2 0 3	1 1 2 1 0 1 1 3	1 2 3 1 0 3 1 6	3 2 2 0 0 0 3	2 15 18 0 0 4 0 9	0 11 0 1 0 0 0 1 0	0 5 1 2 1 2 1 5	0 0 0 0 0 0 0 0 0	0 1 0 0 1 0 1 0 1 0 0 1 0 1 0 0 0 1 0	32 5 32 13 3 11 4 28 21 200

ast FG - WVU 2nd-00:18, OSU 2nd-00 argest lead - WVU by 22 2nd-02:45, OS		1st-18:	42.			e tied - 1 change	1 time. d - 1 tim
Oklahoma State	28	47	75	WVU DSU	50 30	26 13	11 10

Recap

Eleventh ranked West Virginia nearly led wire to wire in depositing Oklahoma State, 92-75, at sold-out Gallagher-Iba Arena in Stillwater, Oklahoma

It was the Big 12 opener for both teams.

With the exception Lucas NGuessan's dunk to begin the game. Oklahoma State spent the rest of the day simply trying to get the ball in bounds and across the midcourt line against "Press Virginia," which made eight steals and forced 19 turnovers that translated into 26 points.

This game's outcome was more a matter of some stellar outside shooting from guards Daxter Miles Jr. and Jevon Carter against Oklahoma State's more highly touted backcourt of Jawun Evans and Phil Forte

Miles' game-high 22 came on nine of 14 shooting, while Carter's 15 was the result of converting five out of 10 from the floor.

Forte led Oklahoma State with 18

Freshman forward Sagaba Konate came off the bench to contribute a season-high 12 points after taking junior Elijah Macon's spot in the rotation. Macon was a late scratch after suffering a knee injury in the win against Northern Kentucky.

Brandon Watkins earned his second straight start and contributed nine points and five rebounds.

Three other players - Nathan Adrian, Esa Ahmad and Lamont West - added nine points each as West Virginia shot a sizzling 55 percent from the floor.

The Mountaineers were also fairly accurate from the free throw line, converting a better-than-usual 76.9 percent from the charity stripe.

Following a Leyton Hammonds basket that reduced West Virginia's lead to 10-7, the Miles took control of the game with three straight layups to make it 16-7. Jevon Carter was fouled by Evans attempting a 3, and his three free throws expanded West Virginia's lead to 12, 19-7.

The margin mushroomed to 16 on a Konate stuff with 2:14 remaining before the Mountaineers settled for a 13-point advantage at the break.

On three occasions, Oklahoma State reduced its deficit to eight but each time West Virginia had answers.

The big response came following two Evans free throws when West Virginia scored seven straight points to push the margin back to 15. Another 3 from West with 12:03 remaining got the margin to 18, 61-43, which is about where it remained until Miles' driving layup with 4:21 left in the game made it 82-61, West Virginia.

Some late 3s from Forte kept the margin under 20.

Notebook

- The Mountaineers have now won five straight against the Cowboys dating back to the 2014-15 season.
- WVU has won its last four Big 12 openers, all on the road.

Game #14

Texas Tech 77, No. 7/7 West Virginia 76 OT

Jan. 3, 2017 • United Supermarkets Arena

Lubbock. Texas

				Total	3-Ptr		Re	boun	ds							
88	Player			FG-FGA	FG-FGA	FT-FTA	Off	Def	Tot	PF	TP	Α	то	Blk	Stl	Min
11	Adrian, Nathan		f	3-8	1-4	3-4	3	3	6	3	10	3	1	0	1	40
20	Watkins, Brandon		f	4-4	0-0	0-0	1	2	3	3	8	0	2	0	0	15
23	Ahmad, Esa		f	5-7	1-1	2-5	3	3	6	4	13	1	1	1	2	30
)2	Carter, Jevon		g	4-12	0-5	3-4	2	2	4	3	11	6	1	0	4	40
34	Miles Jr., Daxter		g	2-5	0-2	0-2	1	2	3	4	4	1	1	0	1	31
00	Myers, Teyvon			2-8	1-2	0-0	0	0	0	0	5	3	0	0	1	14
12	Phillip, Tarik			2-5	2-3	3-6	0	1	1	4	9	0	3	2	0	24
15	West, Lamont			3-6	2-4	2-2	1	2	3	2	10	0	1	0	0	16
15	Macon, Elijah			0-0	0-0	0-0	0	1	1	1	0	1	3	0	0	4
50	Konate, Sagaba			3-4	0-0	0-1	1	3	4	2	6	0	0	0	0	11
	Team						0	1	1				1			
	Totals			28-59	7-21	13-24	12	20	32	26	76	15	14	3	9	225
	FG % 1st Half: 16-34	47.1%			-21 52.		1-4		25.0		Game:	28-		47.5%		Deadball
	FG % 1st Half: 3-13	23.1%			I-6 50.		1-2		50.0%		Game:	7-2		33.3%		ebounds
	FT % 1st Half: 2-4	50.0%	2r	d half: 5	i-8 62.	5% OT:	6-13	2	50.0%	6	Game:	13-	24	54.2%		10

			l otal	3-Ptr		Re	boun	ds							
22	Player		FG-FGA	FG-FGA	FT-FTA	Off	Def	Tot	PF	TP	Α	то	Blk	Stl	Min
11	Smith, Zach	f	5-7	0-2	5-10	4	3	7	3	15	4	4	2	0	42
21	Livingston, Anthor	ny f	5-11	2-5	0-0	0	2	2	4	12	1	1	0	0	36
02	Thomas, Devon	g	2-6	0-0	1-2	0	3	3	1	5	3	1	1	0	40
05	Gray, Justin	g	4-4	0-0	1-2	0	1	1	5	9	0	1	0	0	18
12	Evans, Keenan	g	3-6	1-1	5-6	0	2	2	5	12	2	3	0	1	20
04	Millinghaus, Shad	ell	2-6	1-2	1-2	0	2	2	1	6	1	1	0	0	19
10	Stevenson, Niem		3-8	2-2	5-6	2	6	8	1	13	4	0	1	0	27
15	Ross, Aaron		1-1	1-1	2-2	0	0	0	3	5	1	0	0	0	11
22	Brandsma, Thoma	as	0-0	0-0	0-0	0	0	0	0	0	0	0	0	0	2
34	Temple, Matthew		0-0	0-0	0-0	1	0	1	2	0	0	1	0	0	10
	Team					1	2	3				1			
_	Totals		25-49	7-13	20-30	8	21	29	25	77	16	13	4	1	225
	FG % 1st Half: 11-21 FG % 1st Half: 3-6			1-22 50. 2-5 40.		3-6 2-2		50.01		Game: Game:	25-		51.0% 53.8%		Deadba
	FT % 1st Half: 9-12			-16 56.		2-2		00.01		Game:			66.7%		5
	ials: John Higgins, Kipp														

Technical fouls: We Attendance: 10013

Score by periods	1st	2nd	OT	Total]	In	Off
West Virginia	37	30	9	76	Points	Paint	T/O
Texas Tech	34	33	10	77	TTU	32 26	17 14
Last FG - WVU OT-00:33, TTU OT-00:0 Largest lead - WVU by 7 2nd-17:13, TTI WVU led for 17:58. TTU led for 19:51. G	J by 6 2			0.			ore tied id char

Recap

Anthony Livingston's 3-point field goal with six seconds left lifted Texas Tech to a 77-76 overtime victory over seventh-ranked West Virginia at United Supermarkets Arena in Lubbock. Texas.

West Virginia (12-2, 1-1) had trouble stopping Tech's dribble penetration and was also victimized by fouls, the Mountaineers sending the Red Raiders to the free throw line 30 times where they made 20. Meanwhile, WVU didn't help itself when it got to the foul line, West

Virginia converting just 13 out of 24 for 54.2 percent.

West Virginia's full-court pressure defense turned Tech over just 13 times - one fewer than the Mountaineers' 14 for the game.

The Red Raiders shot 51 percent from the field, including 53.8 percent from 3-point distance.

There were 21 lead changes with the game's biggest lead being seven points - that by West Virginia with 17:13 to go when Daxter Miles Jr. converted a driving layup off a feed from Nathan Adrian. But Texas Tech erased that within a span of five minutes when the Mountaineers went ice cold from the floor.

Texas Tech's scoreless spell came near the end of regulation after Justin Gray's layup with 2:20 left put the Red Raiders ahead by five.

Lamont West's two free throws reduced Tech's lead to three, and then Adrian banged in a 3 with seven seconds left to tie the game at 67.

Shadell Millinghaus tried to win it for Tech in regulation but his 3 was off the mark just ahead of the horn.

In overtime, missed free throws by Tarik Phillip, Miles Jr., Esa Ahmad and Adrian - six in all - kept Tech in position to get the upset.

Two Jevon Carter free throws pushed West Virginia's lead to three, 70-67, but two at the other end by Aaron Ross and then a turnaround jumper by Smith gave the lead back to Texas Tech, 71-70.

Ahmad followed with his two misses at the line before Phillip was able to get two to go down with 2:15 left, putting WVU back ahead, 72-71.

Stevenson answered with a 3 - his second - to make it 74-72. Then, Adrian could only get one of two to go down from the line before Phillip followed a Devon Thomas miss with a 3 to put West Virginia ahead, 76-74, with 33 seconds remaining

The Red Raiders came down and worked to get into position for a late shot, with Livingston taking it off a feed from Stevenson.

Carter had a chance to win the game for West Virginia at the other end but he couldn't get his 3 to go down with one second left.

Notebook

It is the first regular season win for the Red Raiders over the Mountaineers since they joined the Big 12 in 2012. Tech's only victory against West Virginia since then came in the first round of the 2013 Big 12 tournament when WVU finished 13-19.

Game #15

No. 7/7 West Virginia 82, TCU 70 Jan. 7, 2017 • WVU Coliseum

Moraantown, W.Va.

	y ,															
тс	U 70 • 12-3/1-2															
				Total	3-Ptr			boun								
88	Player			FG-FG	A FG-FGA	FT-FTA	Off	Def		PF	TP		TO	Blk		Min
10	Brodziansky, Vlad		f	5-6	0-0	4-4	4	2	6	2	14	1	0	0	0	26
15	Miller, JD		f	0-1	0-0	0-0	0	1	1	0	0	0	1	0	0	7
00	Fisher, Jaylen		g	3-5	2-2	0-0	1	3	4	1	8	4	6	0	1	31
25	Robinson, Alex		g	3-9	2-4	9-11	0	2	2	3	17	2	5	0	2	33
34	Williams, Kenrich		g	3-14	0-4	0-1	3	4	7	2	6	1	1	0	1	34
01	Bane, Desmond			3-7	0-2	2-3	0	4	4	2	8	1	0	0	0	22
02	Williams, Michael			2-3	1-1	2-2	0	0	0	0	7	1	3	0	1	15
11	Parrish, Brandon			3-5	0-1	0-0	1	3	4	0	6	3	0	0	0	18
32	Shepherd, Karviar			2-2	0-0	0-0	0	0	0	2	4	1	2	0	0	13
33	Washburn, Chris			0-0	0-0	0-0	0	0	0	2	0	0	0	0	0	1
	Team						2	3	5	1						
	Totals			24-52	5-14	17-21	11	22	33	15	70	14	18	0	5	200
3	FG % 1st Half: 1-6	41.7% 16.7% 77.8%	2r	nd half: nd half: nd half:	4-8 50	.0% Ga	me: 1 me: me: 1	5-14	3	6.2% 5.7% 1.0%						Deadba teboun 3
12	Player			Total FG-FG	3-Ptr A FG-FGA	FT-FTA		boun Def	ds Tot	PF	TP	А	то	Blk	Sti	Mir
11	Adrian, Nathan		f	1-6	0-2	2-3	3	6	9	2	4	5	1	0	2	34
20	Watkins, Brandon		f	4-5	0-0	0-1	1	0	1	3	8	1	0	2	1	18
23	Ahmad, Esa		f	7-11	0-0	2-2	2	3	5	3	16	2	2	0	2	29
02	Carter, Jevon		g	5-12	3-7	0-0	0	2	2	2	13	5	2	0	0	29
04	Miles Jr., Daxter		g	9-19	3-8	1-2	5	2	7	1	22	2	0	0	1	28
00	Myers, Teyvon			0-2	0-0	0-0	1	1	2	1	0	1	1	0	0	8
12	Phillip, Tarik			1-6	0-3	1-2	0	0	0	2	3	6	0	0	2	27
15	West, Lamont			1-4	1-3	0-0	1	0	1	2	3	0	1	0	0	5
45	Macon, Elijah			0-0	0-0	0-0	0	0	0	2	0	0	1	0	0	7
50	Konate, Sagaba			5-7	0-0	3-4	6	2	8	0	13	1	1	3	0	15
	Team						1	2	3							
	Totals			33-72	7-23	9-14	20	18	38	18	82	23	9	5	8	200
	FG % 1st Half: 15-34	44.1%	21	nd half:	18-38 47	4% Ga	me: :	33-72	4	5.8%						Deadba
3	FG % 1st Half: 3-10	30.0%	2r	nd half:	4-13 30	.8% Ga	me:	7-23	3	0.4%						teboun
	FT % 1st Half: 6-9	66.7%	2r	nd half:	3-5 60	.0% Ga	me:	9-14	6	4.3%						2
Offic	cials: Ray Natili, Rick Craw	ford. M	arque	s Pettiar	ew											
[ecl	hnical fouls: TCU-TEAM. V ndance: 12568															
Sco	ore by periods		1st	2nd	Total					In	0	ff	2nd	Fa	ist	
TCL			28	42	70			Poin		Paint	T/		Chance			Bench
	et Viralaia	-	30	43	82			TCU		40	9		18	4	1	33

				TCU			
West Virginia	39	43	82	WVU	44	28	19
Last FG - TCU OT-00:01, WVU OT-00:0	7.				Sci	ore tied - :	2 times.
Largest lead - TCU None, WVU by 15 2r	1d-02:15	5.			Lea	ad change	d - 0 tim
TCUI lad for 00:00 M0/U lad for 42:29 G	same w	as fied	for 02-22				

Recap

Daxter Miles Jr. scored 22 points and Jevon Carter banged in three critical 3s during a key stretch late in the second half to lead seventhranked West Virginia to an 82-70 victory over TCU inside the WVU Coliseum

In a battle of two 12-2 teams both looking to go 2-1 in Big 12 play. the game boiled down to the final 9:47 when West Virginia outscored the Horned Frogs 25-13.

TCU, which trailed by as many as 13 points in the first half, and then again by 11 with 13:12 remaining, used a 15-4 run to tie the game at 57 following a Desmond Bane layup with 9:47 to go.

But Miles answered with a layup and Sagaba Konate followed with a traditional three-point play when he was fouled by Vlad Brodziansky while scoring near the basket. Konate's free throw pushed West Virginia's advantage to 62-57.

Then three minutes later, Carter took control of the game with the Mountaineers leading by just four.

Following a missed jumper by TCU's Alex Robinson, Carter came down on the other end and drilled a 3 from the top of the key. The next time down the floor, following a basket by Bane, Carter drained another. This one put WVU ahead by eight, 71-63.

His third came with 2:52 left to put the Mountaineers ahead by nine, 74-65. Konate followed with another lav in and then a steal by Nathan Adrian led to Miles' 3 from the corner to make it a 15-point game with two minutes to go.

West Virginia (13-2, 2-1) used an 18-9 run over the remaining six minutes by holding the Horned Frogs to just three field goals during that stretch of time.

Overall, TCU committed 18 miscues leading to 28 West Virginia points - a deciding factor in the game.

Esa Ahmad added 16 points on seven of 11 shooting, while Carter and Konate contributed 13 points each. For Konate, who also grabbed eight rebounds coming off the bench, it was a season high in scoring for him.

Adrian, despite scoring just four points, was also a big contributor in the victory by grabbing a game-high nine rebounds, handing out five assists and making two steals. He played a team high 34 minutes.

Robinson led TCU with 17 points on three of nine shooting. Brodziansky added 14 on five-of-six shooting.

Overall, the Horned Frogs made 46.2 percent from the floor and were 17-of-21 from the free throw line - attempting seven more free throws and making eight more than the Mountaineers (nine of 14). An announced crowd of 12,568 watched the game.

Notebook

WVU improved to 10-0 all-time against TCU, including a 5-0 record against the Horned Frogs in Morgantown.





(Y) @WVUHoops #HailWV

@WVUHoops

Game #16

No. 10/9 West Virginia 89, No. 1/1 Baylor 68 Jan. 10, 2017 • WVU Coliseum

Morgantown, W.Va.

				Total	3-Ptr		Re	boun	ds							
==	Player			FG-FGA	FG-FGA	FT-FTA	Off	Def	Tot	PF	TP	Α	то	Blk	Sti	Min
00	Lual-Acuil Jr., Jo		f	4-5	0-0	2-5	- 4	8	12	1	10	0	4	0	0	28
05	Motley, Johnathan		f	3-10	0-0	2-4	3	2	5	3	8	2	3	3	0	26
20	Lecomte, Manu		g	2-6	1-4	2-2	0	- 4	- 4	3	7	2	5	1	1	29
24	Wainright, Ishmail		9	3-5	0-2	0-1	2	3	5	4	6	3	6	0	2	27
25	Freeman, Al		9	3-9	1-4	3-3	0	0	0	2	10	1	2	0	0	19
01	Mitchell, Wendell			3-7	1-3	0-0	0	1	1	2	7	1	3	0	1	18
03	Lindsey, Jake			2-5	0-0	0-0	1	1	2	3	- 4	3	3	0	2	27
21	Omot, Nuni			1-3	1-1	0-0	0	0	0	0	3	0	0	0	0	10
22	McClure, King			0-1	0-0	1-2	0	0	0	1	1	0	0	0	0	2
30	Davis, Jonathan			1-1	0-0	0-0	1	0	1	0	2	0	0	0	0	1
31	Maston, Terry			3-4	0-0	4-6	2	1	3	2	10	0	3	0	0	13
	Team						- 4	- 4	8							
	Totals			25-56	4-14	14-23	17	24	41	21	68	12	29	- 4	6	200
	FG % 1st Half: 12-24	50.0%	20	d half: 1	3-32 40.	6% Ga	me:	25.58		4.6%						Deadbal
	FG % 1st Half: 2-7	28.6%			2-7 28		me:	4-14		8.6%						tebound
	FT % 1st Half: 6-11	54.5%	20	d half: 8	-12 66.	7% Ga	me:	14-23	6	0.9%						4,2
We	st Virginia 89 • 14-	2/3-1														
				Total	3-Ptr		Re	boun	ds							
**	Player			EG-EGA	FG-FGA	FT-FTA	Off	Def	Tot	PF	TP	A	то	Blk	Sti	Min
11	Adrian, Nathan		f	7-10	2-4	6-9	1	5	6	3	22	2	3	0	3	30
20	Watkins, Brandon		f	5-6	0-0	1-2	2	2	4	4	11	0	0	0	0	12
20	Ahmad, Esa		f	4-10	0-0	0-0	2	1	3	2	8	1	1	2	3	29
23	Carter, Jevon			6-13	3-7	2-4	2	2	3	2	17	7	2	0	5	33
02	Miles Jr., Daxter		9	2-7	1-3	0-0	1	2	3	3	5	3	2	0	1	19
00	Myers, Tevvon		9	2-4	1-2	1-3	0	0	0	1	6	2	1	0	0	10
03	Bolden, James			1-1	1-1	0-0	0	0	0	1	3	0	0	0	0	2
12	Phillip, Tarik			3-8	1-2	4-4	1	1	2	1	11	2	2	2	2	22
13	Long, James			0-0	0-0	0-0	0	0	0	0	0	0	0	0	0	1
13	Harler, Chase			0-0	0-0	0-0	0	0	0	0	0	0	0	0	0	1
15	West, Lamont			0-0	0-0	0-0	0	0	0	0	0	1	1	0	0	9
21	Routt, Logan			0-2	0-0	0-0	0	0	0	0	0	0	0	0	0	1
25	Bender, Maciei			0-0	0-0	0-0	0	0	0	0	0	0	1	0	0	4
45	Macon, Elijah			3-5	0-0	0-0	1	3	4	1	6	1	0	0	0	16
50	Konate, Sagaba			0-2	0-0	0-0	0	2	2	2	0	1	1	2	1	11
	Team			02			5	2	7	~	Ŭ			-		
-	Totals			33-69	9-20	14-23	14	18	32	20	89	20	12	6	15	200
											001	20		0		
	FG % 1st Half: 15-36	41.7%			8-33 54.		me:			7.8%						Deadbal
3	FG % 1st Half: 4-11	36.4%			5-9 55.		me:	9-20		5.0%						tebound 5.1
	FT % 1st Half: 5-11	45.5%	20	id half: 9	-12 75.	076 Ga	ne:	14-23	6	0.9%						9,1
Offic	als: Doug Sirmons, Kel	lv Self Ke	ith K	imble												
	nical fouls: Baylor-None				Daxter: Kn	nate.										
	aba.					,										
Atte	ndance: 14632															
-	re by periods		1st	2nd 1	otal					In	0		2nd		194	
																0
Bay			32 39	36	68 89			Poin BU	ts	Paint 38	T/	0 0	2nd Chano 17	e Bri		Bench 27

L	ast FG - BU 2nd-00:08, WVU 2nd-00:22.
L	argest lead - BU None, WVU by 26 2nd-05:43.
F	BU led for 00:00. WVU led for 39:09. Game was tied for 00:51.

Recap

Baylor, which reached No. 1 in both major polls a day earlier for the first time in school history, ran into "Press" Virginia in Morgantown and the 10th-ranked Mountaineers ran away with a surprisingly easy 89-68 victory over the Bears.

It was the second consecutive year West Virginia has knocked off No. 1 at home in January. In 2015-16, it was top-ranked Kansas which succumbed to the Mountaineers, 74-63.

Nathan Adrian scored a career-high 22 points, grabbed six rebounds, made three steals and handed out two assists in a terrific allaround performance. The Morgantown High graduate made seven of 10 from the field, knocked down a pair of 3s and also hit six-of-nine from the free throw line in one of the best all-around efforts.

Carter, too, stepped up and played wonderfully by scoring 17, handing out seven assists and producing a game-high five steals. Carter hounded Baylor's guards the entire night and was a major reason why the Bears turned the ball over a staggering 29 times.

Eight of the 11 players who got into the game for Baylor had multiple turnovers, including six by forward Ishmail Wainright.

West Virginia (14-2, 3-1) led Baylor (15-1, 3-1) throughout, and the Mountaineers had plenty of chances to extend their lead in the first half. but the Bears stuck around by beating West Virginia on the glass. The rebounding disparity was 12 in the Baylor's favor, and that minimized to some extent the 16 turnovers they committed in the first 20 minutes of play.

The Mountaineers began the game strong and took an early 11-point lead before Baylor began chipping away, gradually reducing its deficit to four with 2:31 remaining.

In the second half, Baylor scored first on a Wainright layup but Watkins answered with a jumper. Another Watkins jumper pushed the lead to nine and soon it was 13 on a quick 7-0 spurt, capped by a pair of Esa Ahmad layups.

A Watkins dunk made it 57-43, and then a Tarik Phillip jumper with 9:36 remaining gave West Virginia a 15-point advantage. A Miles Jr. follow-up dunk pushed the margin to 21, but he was called for a technical foul for hanging on the rim, giving Baylor free throws at the other end.

West Virginia's biggest lead was 26 points, twice, before Huggins began emptying his bench.

A sellout crowd of 14,632 watched the game.

Notebook

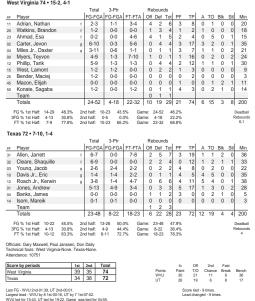
The victory over Baylor is the fifth time in school history West Virginia has defeated No. 1. The other instances were against North Carolina (1957), Duke (1966), UNLV (1983) and Kansas (2016).

Game #17

No. 10/9 West Virginia 74, Texas 72 Jan. 14, 2017 • Erwin Center

Austin. Texas

West Virginia 74 • 15-2, 4-1



Recap

Teyvon Myers scored a career high 16 points and Jevon Carter added 17 to lead 10th-ranked West Virginia to a 74-72 victory at the Erwin Center in Austin, Texas

Texas, with leading scorer Tevin Mack, had a six-point lead with 10:40 remaining in the game when Andrew Jones made one of his four 3-point baskets.

Two Myers free throws, and a Tarik Phillip traditional three-point play sliced the Texas lead to one in a matter 35 seconds. Another Phillip basket after he stole the ball from Kerwin Roach Jr. gave West Virginia a 54-53 lead

Another Jones 3 tied the game at 60 with 6:55 to go but that's when Carter took over. A Carter free throw and then a steal in the open court led to a short jumper and a three-point lead.

Two more Carter free throws, coming after a terrific Sagaba Konate block on Shaquille Cleare's turnaround jumper put West Virginia up by five, 65-60, with 3:52 left.

Another Carter jumper with 2:28 remaining answered Allen's jumper to make it 68-65. Carter scored again with 1:42 left after two Roach Jr. free throws.

A key play came with 43 seconds left when Nathan Adrian, battling a virus, managed to grab Phillip's missed 3 and was fouled by Allen. Adrian hit both free throws to put West Virginia ahead by four.

Two Carter free throws with 22 seconds left gave West Virginia enough room to hold on for a two-point road win.

After trailing for most of the first half, WVU used a 22-13 run over the remaining 7:09 of the half to take a five-point lead at halftime.

Phillip contributed 14, giving West Virginia 30 points from its two guards coming off the bench.

That made up for Daxter Miles Jr.'s struggles from the floor. The junior missed all six of his 3-point field goal tries and finished with seven

Adrian finished with eight points and six rebounds, but spent a good portion of the first half on the bench with foul trouble

Allen led everyone with 19 points on six of seven shooting. Jones finished with 17 before fouling out with 3:23 remaining.

Texas (7-10, 1-4) made eight 3s and shot 47.9 percent from the floor. The Longhorns committed 19 turnovers, but West Virginia was only able to score 21 points off those turnovers.

The Mountaineers were a frigid four of 18 from 3 against primarily a zone defense.

Notebook

West Virginia won for the second time in five tries in Austin. The first victory came in 2013, an overtime victory in WVU's first season in the Big 12.

Game #18 Oklahoma 89, No. 7/8 West Virginia 87 OT Jan. 18, 2017 • WVU Coliseum

Morgantown, W.Va.

Ok	lahoma 89 • 8-9/2-4														
			Total	3-Ptr			boun	ds							
22	Player		FG-FGA	FG-FGA	FT-FTA	Off	Def	Tot	PF	TP	Α	то	Blk	Stl	Min
12	Lattin, Khadeem	f	4-5	0-0	0-0	2	2	4	5	8	0	0	4	0	26
21	Buford, Dante	f	1-2	0-1	1-2	0	1	1	2	3	0	1	0	0	9
01	Odomes, Rashard	g	4-10	0-0	5-5	2	2	4	1	13	2	0	1	0	34
10	Woodard, Jordan	g	8-17	1-5	3-5	1	3	4	2	20	5	5	0	4	39
20	McGusty, Kameron	g	7-16	3-6	0-0	0	5	5	3	17	1	1	0	0	39
00	Strong-Moore, Darrion		0-2	0-2	0-0	0	1	1	0	0	0	1	0	0	5
03	James, Christian		1-4	0-2	0-0	0	3	3	2	2	2	1	0	0	17
04	McNeace, Jamuni		6-6	0-0	2-4	3	2	5	3	14	0	0	0	1	19
05	Freeman, Matt		0-0	0-0	0-0	0	1	1	1	0	0	0	0	1	5
11	Doolittle, Kristian		4-9	0-0	4-5	3	4	7	4	12	1	3	0	1	32
_	Team					3	3	6							
	Totals		35-71	4-16	15-21	14	27	41	23	89	11	12	5	7	225
	FG % 1st Half: 16-33 48.5%	2r	d half: 14	1-31 45.3	2% OT:	5-7		71.49	6	Game:	35-	71	49.3%		Deadball
	FG % 1st Half: 2-7 28.6%			2-8 25.		0-1		0.09		Game:	4-1		25.0%		tebounds
	FT % 1st Half: 3-4 75.0%	2r	id half: 10	0-15 66.	7% OT:	2-2	1	00.09	6	Game:	15-	21	71.4%		2,1
We	st Virginia 87 • 15-3/4-2														

		Total	3-Ptr		Re	boun	ds							
22	Player	FG-FGA	FG-FGA	FT-FTA	Off	Def	Tot	PF	TP	Α	то	Blk	Stl	Min
11	Adrian, Nathan	5-10	3-6	1-2	3	4	7	1	14	2	3	2	0	38
20	Watkins, Brandon	2-6	0-0	1-2	2	4	6	1	5	2	0	1	0	21
23	Ahmad, Esa	3-6	0-1	0-2	1	1	2	3	6	3	3	1	0	26
02	Carter, Jevon	9-18	2-9	3-5	3	8	11	4	23	6	4	0	2	36
04	Miles Jr., Daxter	2-4	1-3	3-4	1	1	2	2	8	2	1	0	1	23
00	Myers, Teyvon	2-5	0-0	1-2	1	0	1	1	5	2	0	0	0	14
12	Phillip, Tarik	2-8	1-3	4-6	3	4	7	1	9	0	2	1	1	23
15	West, Lamont	0-3	0-2	2-2	1	1	2	3	2	0	0	1	1	15
25	Bender, Maciej	1-3	0-1	0-0	0	0	0	0	2	0	0	1	1	5
45	Macon, Elijah	5-7	0-0	3-4	2	2	4	2	13	0	0	1	0	19
50	Konate, Sagaba	0-1	0-0	0-0	0	0	0	3	0	0	0	1	0	5
	Team				1	1	2							
	Totals	31-71	7-25	18-29	18	26	44	21	87	17	13	9	6	225

FG % 1st Half: 3FG % 1st Half: FT % 1st Half:	5-18	27.8%		2-5	40.0%	OT:	0-2	0.0%	Game:	7-25		Deadball Rebounds 5
---	------	-------	--	-----	-------	-----	-----	------	-------	------	--	---------------------------

Tom Eades, Mike Roberts, Roger Ayers fouls: Oklahoma-None, West Virginia-Nr Offici Tech Atten Lattir

core by periods	1st	2nd	OT	Total		In	Off	2nd	Fast
Oklahoma	37	40	12	89	Points	Paint	T/O 15	Chance 20	Break
West Virginia	34	43	10	87	OU	48 36	1D 15	20	8

Recap

Jordan Woodard's driving layup with 2.5 seconds left in overtime gave Oklahoma an 89-87 come-from-behind victory over seventh-ranked West Virginia at the WVU Coliseum.

Woodard, who led the Sooners with 20 points, missed a free throw with three seconds left that could have won it in regulation. But he sure made up for it in overtime.

With nine minutes remaining it looked like WVU was well on its way to a double-digit victory when Jevon Carter's driving layup gave it a 66-51 lead.

But then Oklahoma scored nine straight before Carter's basket ended the dry spell with seven minutes to go. A Woodard traditional three-point play a minute later got the OU deficit to three, and eventually Rashard Odomes tied it at 69 with 4:25 left.

But West Virginia rebuilt it to four twice 73-69 and 75-71 before Woodard took over the game by going right at and then past the Mountaineer defense. His driving basket with 2:10 to go pulled the Sooners to within two, and he tied it with 45 seconds remaining on another dribble-drive to the hoop.

Carter answered at the other end with 21 seconds left to give WVL a 77-75 lead, but once more, Oklahoma got the ball into Woodard's hands and he got close enough to the rim to get his short baseline jumper to go down. He was fouled by Esa Ahmad while doing so.

Woodard's free throw to win the game bounced off the rim and Adrian's desperation heave sailed out of bounds at the end regulation after Huggins had called timeout to draw up a play in case Woodard made his foul shot.

In overtime, West Virginia got the lead to four, 85-81, but couldn't hold onto it at the free throw line and also couldn't stop Woodard whenever had the ball

West Virginia simply couldn't convert free throws at crunch time, missing five of seven at one point and finished the overtime period just four out of nine. Overall, West Virginia missed 11 out of 29 for 62.1 percent.

With 2:02 left, Daxter Miles Jr. missed one of two; with 1:14 on the clock and West Virginia leading 86-85, Ahmad missed both attempts and then trailing 87-86, Carter rimmed out the first of two. His second one tied the game eight seconds left, but Woodard easily got to the basket to score the game's deciding bucket.

Oklahoma had little difficulty handling West Virginia's pressure, OU turning the ball over just 12 times - one less than WVU's 13.

Notebook

The loss spoiled an outstanding offensive night for Carter, who led West Virginia with a season-high 23 points. Adrian contributed 14 and Elijah Macon came off the bench to score a season-high 13.

(Y) @WVUHoops #HailWV



Game #19

Kansas State 79, No. 7/8 West Virginia 75 Jan. 21, 2017 • Bramlage Coliseum

Manhattan. Kansas

	st Virginia 75 • 15-4	(4-3)													
			Total	3-Ptr			boun	ds							
50	Player			FG-FGA			Def			TP	Α	TO	Blk	Stl	Min
11	Adrian, Nathan		f 3-6	1-4	2-2	1	4	5	4	9	3	4	0	2	29
20	Watkins, Brandon		f 0-2	0-0	0-0	0	0	0	5	0	0	2	0	0	11
23	Ahmad, Esa		f 1-6	0-0	1-1	1	1	2	3	3	2	2	1	0	21
02	Carter, Jevon		3-12	2-7	6-8	2	8	10	4	14	1	2	0	5	35
04	Miles Jr., Daxter		4-8	1-4	2-2	3	3	6	1	11	2	1	0	0	30
00	Myers, Teyvon		1-2	0-0	2-2	0	1	1	0	4	1	4	0	0	9
03	Bolden, James		0-0	0-0	0-0	0	0	0	1	0	0	0	0	0	1
12	Phillip, Tarik		7-11	3-4	3-4	2	1	3	3	20	1	2	0	0	24
15	West, Lamont		2-3	1-2	3-3	1	0	1	0	8	1	0	0	0	12
45	Macon, Elijah		0-1	0-0	2-2	2	1	3	5	2	0	2	1	0	9
50	Konate, Sagaba		2-4	0-0	0-0	1	3	4	4	4	0	4	0	0	19
	Team					1	1	2							
	Totals		23-55	8-21	21-24	14	23	37	30	75	11	23	2	7	200
31	FG % 1st Half: 12-26 FG % 1st Half: 5-10 FT % 1st Half: 9-10	50.0% 90.0%	2nd half: 1 2nd half: 3 2nd half: 1	3-11 27.	3% Ga	me:	23-55 8-21 21-24	3	1.8% 8.1% 7.5%						Deadbal Rebound 1,2
		. ,	Total	3-Ptr		Re	boun	ds							
22	Player		FG-FGA	FG-FGA	FT-FTA	Off	Def	Tot	PF	TP	Α	то	Blk	Stl	Min
04	Johnson, D.J.		f 5-7	0-0	4-10	4	4	8	4	14	1	0	0	2	31
32	Wade, Dean		5-10	2-5	1-1	2	3	5	0	13	3	0	0	2	36
03	Stokes, Kamau		4-12	1-4	6-8	0	2	2	3	15	3	3	0	3	36
05	Brown, Barry		5-10	2-3	3-4	0	2	2	3	15	2	1	0	2	29
25	Iwundu, Wesley		6-11	0-2	1-4	2	7	9	3	13	3	5	0	0	36
01	Ervin II. Carlbe		2-4	1-2	2-2	3	0	3	1	7	1	1	0	0	14
10	Maurice, Isaiah		1-1	0-0	0-0	1	0	1	3	2	0	1	0	0	7
20	Sneed, Xavier		0-1	0-1	0-2	0	0	0	2	0	1	2	1	3	11
	Team					0	1	1		-		3			
	Totals		28-56	6-17	17-31	12	19	31	19	79	14	16	1	12	200
3F I Offici Tech	FG % 1st Half: 14-30 FG % 1st Half: 3-11 FT % 1st Half: 5-12 ials: Gerry Pollard, Kelly nical fouls: West Virginia ridance: 12528	27.3% 41.7% Self, Chanc	2nd half: 2nd half: 1 e Moore		0% Ga 2% Ga		28-56 6-17 17-31	3	0.0% 5.3% 4.8%						Deadbal Rebound 5,1
muer	uance: 12528														
	re by periods	1st		otal					In	0		2nd		ist	
	t Virginia	38		75			Point WVI		Paint 28	T/I		Chance 15		sak a	Bench 38
Kan	sas State	36	43	79			KS		40	25		16		5	9
	G - WVU 2nd-00:08. KS 2									ore tie					

WVU 2nd-00:08, KS 2nd-00:23. ad - WVU by 12 1st-05:34, KS by 11 2nd-09:47. for 13:59. KS led for 24:41. Game was tied for 01:14

Recap

All five Kansas State starters scored double figures and the Wildcats overcame a 12-point first half deficit to defeat seventh-ranked West Virginia 79-75 at Bramlage Coliseum in Manhattan, Kansas.

Sophomore point guard Jamau Stokes matched Barry Brown for team scoring honors with 15 points.

D.J. Johnson added 14 while Wesley Iwandu and Dean Wade contributed 13 apiece.

West Virginia, now 15-4, 4-3, was unable to hold on to a doubledigit lead for the second straight game; WVU led Oklahoma by 15 points in the second half before falling, 89-87, in overtime.

"We haven't had that edge and we need to get that edge back," West Virginia coach Bob Huggins said.

- The defense once again struggled to get stops in the second half and West Virginia also turned the ball over a season-high 23 times.
- Three different players had four turnovers and six had at least two bobbles

After missing its first six shots of the game, West Virginia made seven of its next nine and eventually took a 12-point lead, which it enjoyed on three different occasions in the first half, before K-State scored 10 straight over the remaining 1:13 to reduce the Mountaineers' lead to two at halftime, 38-36.

The Wildcats took control of the game midway through the second half when they led by 11. But West Virginia responded by scoring 12 of the next 13 points over a three-minute span to retake the lead on Tarik Phillip's traditional three-point play with 5:07 left.

The two teams exchanged points before layups by Wesley Iwundu, Jamau Stokes and Iwandu put the Wildcats ahead, 73-68, with 2:18 to go.

Brown managed to take the ball away from Jevon Carter and was fouled by Carter, which led to a free throw to give K-State a six-point margin with 1:49 remaining.

Nathan Adrian's 3 seven seconds later cut it to three, 74-71, but two Brown free throws and a layup gave Kansas State enough room to collect its 15th victory of the year.

Kansas State shot a sizzling 54 percent in the second half, had a 25-15 advantage in points off turnovers and outscored the Mountaineers, 40-28, in the paint.

Phillip came off the bench to lead West Virginia with 20 points. West Virginia shot 41.8 percent for the game, but converted just 44 percent of its field goal attempts inside the 3-point line.

Notebook

West Virginia had its five game winning streak against the Wildcats snapped, including its two game winning streak at Bramlage Coliseum.

Game #20

No. 18/18 West Virginia 85, No. 2/1 Kansas 69 Jan. 24, 2017 • WVU Coliseum

Morgantown, W.Va.

				Total	3-Ptr		Rel	bound	ds							
a#	Player			FG-FGA	FG-FGA	FT-FTA	Off	Def	Tot	PF	TP	Α	то	Blk	Sti	Mir
33	Lucas, Landen		с	1-2	0-0	0-2	5	5	10	4	2	0	1	0	0	24
00	Mason III, Frank		g	6-16	3-7	0-0	2	2	4	3	15	2	3	0	2	3
04	Graham, Devonte'		g	6-10	3-7	2-3	0	3	3	2	17	3	4	0	0	34
10	Mykhailiuk, Svi		g	2-9	2-8	0-0	1	3	4	2	6	7	1	0	0	3
11	Jackson, Josh		g	7-12	4-4	4-8	1	3	4	5	22	4	3	0	0	3
02	Vick, Lagerald			2-5	1-3	0-0	0	1	1	1	5	0	0	0	1	1
15	Bragg Jr., Carlton			1-4	0-0	0-0	0	1	1	4	2	0	1	1	0	1
22	Coleby, Dwight			0-0	0-0	0-0	0	0	0	0	0	0	0	0	0	
44	Lightfoot, Mitch			0-1	0-0	0-2	1	0	1	1	0	0	0	1	0	
	Team						3	1	4							
	Totals			25-59	13-29	6-15	13	19	32	22	69	16	13	2	3	20
	FG % 1st Half: 13-31	41 9%	. 21	d half 1:	7-28 42	9% (Ga	me: 3	25-59	4	2 4%						Deadh
	FG % 1st Half: 7-16	43.8%			13 46.		me:			4.8%						Rebour
	FT % 1st Half: 2-4	50.0%	21	id half: 4	-11 36.	4% Ga	me:	6-15	- 4	0.0%						4
Ma	st Virginia 85 • 16-	A/E 2														
446	st virginia 65 * 164	#/3*3														
				Total	3-Ptr			bouni								
12	Player				FG-FGA				Tot	PF	TP	A	TO	Blk	Stl	Mi
11	Adrian, Nathan		f	4-6	3-3	0-0	2	3	5	2	11	2	2	1	1	2
23	Ahmad, Esa		f	10-17	0-1	7-9	2	3	5	1	27	2	0	0	1	3
45	Macon, Elijah		f	2-2	0-0	3-4	2	3	5	4	7	1	2	1	0	1
02	Carter, Jevon		g	3-8	3-7	0-0	2		8	3	9	9	1	0	2	3
04	Miles Jr., Daxter		g	3-7	1-4	3-4	0	2	2	0	10	3	0	0	1	2
00	Myers, Teyvon			0-2	0-0	0-0	0	1	1	0	0	1	1	0	0	
12	Phillip, Tarik			3-6	0-1	4-4	1		4			4	0	0		2
15	West, Lamont			1-4	1-4	0-0	0	1	1	1	3	0	0	0	1	1
20	Watkins, Brandon			0-3	0-0	0-0	2	1	3	1	0	0	1	0	0	1
25	Bender, Maciej			0-0	0-0	0-0	0	0	0	1	0	0	0	0	0	
50	Konate, Sagaba			3-5	0-0	2-2	2	2	4	2	8	0	1	2	0	2
	Team			00.00	0.00	10.00	0	1	1	10	0.5				- 0	0.01
	Totals			29-60	8-20	19-23	13	26	39	18	85	22	8	4	9	20
	FG % 1st Half: 13-30	43.3%		id half: 1			me: 3			8.3%						Deadb
	FG % 1st Half: 4-10	40.0%			-10 40.		me:			0.0%					F	Rebour 3
	FT % 1st Half: 8-9	88.9%	21	id half: 1	1-14 78.	5% Ga	me: '	19-23	8	2.6%						3
Offic	ials: John Higgins, Mich	ael Step	hens.	Kipp Kissir	nger											
	nical fouls: Kansas-Non	e. West	Virgin	ia-None.	-											
	ndance: 13694			1.14												
	son (KU) fouled out with	1:09 rei	mainir	g in the ga	ime.											
			1st	2nd T	otal					In	0	ff	2nd	Fa	ist	
Jack	re by periods															Rend
Jack			1st 35		69			Point	\$	Paint	Τ/		Chanc			
Jack Sco Kan		_		34	69 85			Point KU WVU	-	20 34	T/ 7		15 13		2	7 21

Recap

Esa Ahmad started the night off with an emphatic baseline tomahawk dunk and then continued to throw down dunks in leading the 18th-ranked Mountaineers to a resounding 85-69 victory over Kansas, ranked No. 1 in the Coaches' poll and No. 2 in the .AP poll.

From the outset, Ahmad and his teammates brought the crowd to their feet, particularly the final nine minutes of the game after Kansas briefly retook the lead, 59-58, on a Svi Mykhailiuk 3.

Ahmad came right back with that little curl play around the basket that was so successful all night, scoring once again against Jackson.

Following Ahmad's basket to put West Virginia back ahead, 60-59, Macon contributed one of two from the free throw line and then another freshman, West Virginia's Lamont West, banged in a big 3 from the corner to make it a five-point game with 7:56 remaining.

A Josh Jackson flying tomahawk reduced the lead to three, 64-61, with 7:11 to go before Ahmad answered once more with a pair of free throws.

Two more Macon free throws extended West Virginia's lead to seven, 68-61, and vet another Ahmad close one pushed the lead to nine

A Landen Lucus dunk - his only two points of the game - stopped the West Virginia spurt momentarily.

But Daxter Miles Jr., with the shot dock winding down to three, got a nifty shot from the baseline to go down, freshman Sagaba Konate followed with a thunderous dunk in transition and then Miles hit the dagger from the corner with 1:57 left.

That put WVU ahead by 12, and everyone in the building could sense the Kansas players waiving the white flag. Free throws by Tarik Phillip and Miles preceded a Jevon Carter 3 with 28 seconds remaining to give West Virginia its biggest lead of the game at 19, 85 66.

Nathan Adrian contributed 11 points, five rebounds, two assists, a block and a steal in 29 minutes of action, while Miles Jr. and Phillip added 10 each

Devonte' Graham, who burned West Virginia for 27 points in the 2016 Big 12 Championship game, scored 17 on six of 10 shooting.

Frank Mason III, averaging 20.1 points per game heading into the game, scored 15 but managed just six of 16 shooting.

Overall, Kansas shot 42.4 percent from the floor and just 40 percent from the free throw line (6 of 15).

Notebook

- WVU became the first team since Indiana in 2011-12 to beat No. 1 and No. 2 in the same season.
- WVU is the fourth team in AP history to beat an AP No. 1 and AP No. 2 by least 15 points each in a single season.
- It is also the first time Kansas has lost four consecutive games in the same arena since it joined the Big 12 in 1996.

Game #21 No. 18/18 West Virginia 81, Texas A&M 77

Jan. 28, 2017 • WVU Coliseum

Morgantown, W.Va. • SEC/Big 12 Challenge

Te:	xas A&M 77 • 11-9/3-5														
			Total	3-Ptr			boun	ds							
w.	Player		FG-FGA	FG-FGA	FT-FTA	Off	Def	Tot	PF	TP	Α	то	Blk	Sti	Min
44	Williams, Robert	f	3-12	0-1	2-3	4	6	10	2	8	2	0	2	0	32
0	Trocha-Morelos, Tonn	с	1-7	1-4	0-0	1	4	5	5	3	1	1	1	2	19
14	Davis, Tyler	с	7-10	0-0	5-6	9	9	18	3	19	1	6	4	2	36
33	Gilder, Admon	g	7-16	4-9	6-8	0	2	2	4	24	6	6	0	2	40
12	Collins, Chris	g	0-2	0-1	0-1	0	1	1	0	0	4	5	0	0	23
00	Eubanks, Kobie		0-0	0-0	0-0	0	0	0	0	0	0	0	0	0	0+
05	Hampton, JC		8-9	5-6	0-0	0	1	1	3	21	1	1	0	0	27
33	Carlton, Chase		0-0	0-0	0-0	0	1	1	3	0	0	2	0	0	12
42	Miller, Tavario		1-1	0-0	0-0	1	1	2	0	2	0	2	0	0	11
	Team					0	1	1							
	Totals		27-57	10-21	13-18	15	26	41	20	77	15	23	7	6	200
3	FG % 1st Half: 12-29 41.4 FG % 1st Half: 3-9 33.3 FT % 1st Half: 2-5 40.0 st Virginia 81 • 17-4/5-3	% 2r	nd half: 15 nd half: 7 nd half: 11	12 58	3% Ga	me: me: me:	10-21	4	7.4% 7.6% 2.2%						Deadba teboun: 1
	at virginia or - 17-465-5		Total	3-Ptr		De	houn								
	B1			FG-FGA			Def		PF	тр	А	то	Blk	Sti	Min
1.5	Player Adrian, Nathan		2-8	1-4	0-1	3	Der 3	10t 6	4	5	4 4	2		2	29
11	Adrian, Nathan Ahmad, Esa	f	3-11	2-4	6-12	3	1	4	4	5 14	6	3	0	1	29
23 15	Macon, Elijah		2-4	0-0	0-12	0	4	4	2	4	2	3	2	0	33
45 12	Carter, Jevon	f	6-10	4-5	3-4	2	7	9	1	19	2	2	0	2	34
)2)4	Miles Jr., Daxter	g	4-9	2-7	0-0	2	0	9	1	10	2	2	0	2	21
)4 30	Myers, Teyvon	9	2-4	0-0	0-0	0	0	0	0	4	1	2	0	1	11
30	Bolden, James		1-1	1-1	0-0	0	0	0	0	3	0	2	0	0	1
12	Phillip, Tarik		3-7	0-2	2-3	1	0	1	1	8	1	0	0	1	20
12	West Lamont		1-4	1-3	0-0	1	0	1	0	3	0	0	0	1	20
15 20	Watkins, Brandon		3-4	0-0	1-1	0	1	1	0	7	0	1	1	0	13
20	Bender, Maciei		0-1	0-0	0-0	1	0	1	0	0	0	0	0	0	2
25 50	Konate, Sagaba		2-2	0-0	0-0	3	1	4	3	4	0	0	1	0	15
00	Team		2.2	0-0	0.0	3	2	-4	3	-4	0	0		0	10
-	Totals		29-65	11-26	12-23	17	19	36	13	81	19	14	4	11	200
	FG % 1st Half: 18-31 58.1 FG % 1st Half: 7-11 63.6 FT % 1st Half: 2-6 33.3	% 2r	nd half: 11 nd half: 4 nd half: 10	-34 32 15 26	4% Ga 7% Ga			4	4.6% 2.3% 2.2%						Deadba Debound
'ecl Atte 'roc	ials: Tom O'Neill, Bert Smith, E nnical fouls: Texas A&M-None. ndance: 12836 iha-Morelos (TAM) fouled out w rre by periods as A&M	West V	lirginia-Non		me.		Point	5	In Paint	0		2nd Chanp		ist	Bench
	as A&M st Virginia	45		B1			TAM		20	1		17		4	23
vve	st virginia	C++ 1	30 4				WVU		16	2	5	9		4	29
arg	FG - TAMU 2nd-00:14, WVU 2nd- est lead - TAMU by 1 1st-16:37, W U led for 01:09. WVU led for 36:41	VU by 20		02:05.						ore tie ad chi			nes.		

Recap

The issues West Virginia had in recent losses against Oklahoma and Kansas State showed up once again against Texas A&M, but the 18th-ranked Mountaineers were able to overcome them to defeat the Aggies, 81-77, in the opening game of the SEC/Big 12 Challenge.

Poor decision making, defensive lapses and an inability to throw the basketball into the ocean from the free throw line in the second half almost caused a 13-point meltdown in the game's remaining 2:36, but Esa Ahmad finally managed to make two free throws with five seconds left and the Mountaineers leading by just two.

There were many moments when the 12.836 who showed to watch this one thought win No. 17 was in the bag:

* When the lead was 20 with 19:32 to go in the second half

* When Jevon Carter's 3 ended the team's long scoreless drought with 8:04 left to put the Mountaineers back up by 11

* When Carter hit another 3 with 2:36 remaining to make it a 13-point game

* When Ahmad got his free throw to go in with 1:09 left to once again get the lead to double digits

* And, finally, when Elijah Macon dunked the ball with 23 seconds left to make it a two-possession game.

But after Macon's breakaway dunk, Hampton's 3 nine seconds later reduced West Virginia's lead to 79-77 with 14 seconds left.

Ahmad was fouled by Tonny Morelos-Trocha with five seconds

showing on the clock and he was able to get both free throws to go in avoiding West Virginia's sixth and seventh misses from the line in the second half.

Overall, the Mountaineers hit 12 of their 23 free throw attempts, but missed seven after the break

WVU's poor free throw shooting almost canceled out the 23 turnovers it caused - most of those coming in the first half, including five from sophomore guard Chris Collins.

Gilder led everyone with 24. Davis finished with 19 points and 18 rebounds while Hampton came off the bench to score 21 - 16 of those coming in the second half.

Carter hit two critical second-half 3s for West Virginia and finished with 19. He also grabbed a team best nine boards.

Ahmad contributed 14 points - 10 of those coming in the first half while Daxter Miles Jr. added 10.

West Virginia (17-4) tried 26 3-point field goal attempts, hitting 11, while Texas A&M finished the afternoon 10 of 21 from behind the arc.

Notebook

The win gives West Virginia a 12-1 record outside of Big 12 play, and snaps the Mountaineers' six-game losing streak to SEC teams dating back to a victory over Vanderbilt in Puerto Rico in 2011.





Game #22

No. 7/12 West Virginia 85, Iowa State 72 Jan. 31, 2017 ● Hilton Coliseum

Ames. Iowa

Score by periods	1st	2nd	Total		In	Off	2nd	Fast	
West Virginia	44	41	85	Points	Paint	T/O	Chance	Break	Br
Iowa State	40	32	72	WVU ISU	34 18	23 6	14 9	6	
Last FG - WVU 2nd-01:31, ISU 2nd-00:3 Largest lead - WVU by 16 2nd-01:31, ISI WVU led for 35:15. ISU led for 00:26. Gr	U by 2						- 4 times. ged - 2 time	15.	

Recap

Nathan Adrian was West Virginia's perfect antidote for "Hilton Magic." The senior scored a career-high 23 points and grabbed 11 rebounds to lead the seventh-ranked Mountaineers to an 85-72 victory over lowa State at Hilton Coliseum.

Adrian made seven of his 10 field goal attempts, induding two of three from 3, knocked down seven of eight from the free throw line and his basket right before the first-half buzzer really gave the team a big boost going into the locker room leading by four, 44-40.

In the second half, West Virginia (18·4, 6·3) never trailed as the Mountaineers began taking control of the game at the halfway point. Adrian grabbed Esa Ahmad's miss and was fouled by Nazareth

Mitrou-Long while trying to follow. He made two free throws to put the Mountaineers up six, 56-50, and then his 3-pointer from the corner off a pretty feed from Ahmad got the lead to seven with 10:26 remaining.

Daxter Miles Jr. answered a Morris jumper with a 3 from the corner to expand the lead to nine, 64-55, and a Teyvon Myers steal led to two free throws and an II-point advantage.

A Sagaba Konate put back basket and Jevon Carter's driving layup pushed the lead to 15 with 5:42 to go. The widest margin was 16 points with 49 seconds remaining.

West Virginia knocked down its free throws, hitting 17 of 20, including 15 of 17 in the second half.

Tarik Phillip came off the bench to give the Mountaineers a big boost with 15, Ahmad contributed 14 and seldom-used freshman guard Beetle Bolden, who has scored just six points in eight prior Big 12 games, came off the bench and scored eight, including a pair of bankshot 3s. He also made a pretty drive to the basket for two.

Preseason Big 12 player of the year Monte Morris had a tough night with Carter mostly guarding him. Morris made just four of 14 from the floor, missing both 3-point attempts, never got to the free throw line and finished with just eight - eight below his season average.

Matt Thomas led lowa State (13-8, 5-4) with 19, but 13 of those came in the first half. The Cyclones shot just 29 percent from the field in the second half.

The loss was lowa State's second worst loss of the season. Iowa beat the Cyclones by 14 back on December 8.

A crowd of 14,384 watched the game.

Notebook

- West Virginia won for the second year in a row at lowa State. The Mountaineers are now 2-3 in Ames.
- West Virginia's 13-point win at lowa State was lowa State's first double-figure loss in regulation at home since 2010.

Game #23

Oklahoma State 82, No. 7/12 West Virginia 75 Feb. 4, 2017 • WVU Coliseum

Morgantown, W.Va.

			Total	3-Ptr		Re	boun	ds							
	Player		FG-FGA	FG-FGA	FT-FTA	Off	Def	Tot	PF	TP	А	то	Blk	Sti	Mir
23	Hammonds, Leyton	f	0-1	0-1	0-0	0	0	0	3	0	1	0	0	0	8
41	Solomon, Mitchell	f	2-5	0-0	1-2	2	4	6	2	5	4	1	0	0	32
01	Evans, Jawun	g	6-7	0-0	6-7	1	3	4	3	18	5	4	0	2	33
13	Forte, Phil	g	2-6	1-4	8-8	0	5	5	0	13	0	4	0	0	34
30	Carroll, Jeffrey	g	7-11	3-4	3-3	0	1	1	2	20	0	1	0	1	31
00	Averette, Brandon		1-2	1-1	2-2	0	2	2	1	5	1	2	0	1	13
12	McGriff, Cameron		2-3	0-0	3-3	2	0	2	4	7	0	2	0	0	14
14	N'Guessan, Lucas		0-0	0-0	0-0	0	0	0	1	0	0	1	0	0	1
21	Waters, Lindy		2-2	2-2	0-0	0	1	1	1	6	0	1	0	0	9
24	Dillard, Davon		3-3	1-1	1-2	1	4	5	3	8	1	3	0	0	25
	Team					2	2	4							
	Totals		25-40	8-13	24-27	8	22	30	20	82	12	19	0	4	200
	FG % 1st Half: 14-22 63.6	% 20	id half 11	-18 61	1% Ga	me:	25-40	6	2.5%						Deadha
3	FG % 1st Half: 6-8 75.0	% 2r	d half: 2	-5 40.0			8-13		1.5%					R	teboun
	FT % 1st Half: 6-7 85.7	% 20	d half 18	-20 90.0	0% Ga	me	24-27	8	8.9%						1

Tota 3.Pt
 Total
 3-Ptr

 FG-FGA
 FG-FGA

 2-5
 2-4

 0-3
 0-2

 2-2
 0-0

 4-10
 1-5

 2-6
 0-4

 2-4
 0-2

 0-0
 0-0

 5-8
 3-4

 6-12
 6-12

 2-3
 0-0

 1-1
 0-0
 Player Adrian, Nathan Ahmad, Esa Macon, Elijah Carter, Jevon Miles Jr., Daxter Myers, Teyvon Bolden, James Phillip, Tarik West, Lamont Watkins Brandri 37 14 20 28 17 11 3-4 2-2 0-0 0-1 0-0 0-0 2-2 3-4 1-2 0-0 0 1 2 3 0 03 12 23 27 16 4 s Br 3 Konate, Sagaba Team 26-54 12-33 200 2nd half: 10-28 2nd half: 6-20 2nd half: 5-8 1st Half: 16-26 1st Half: 6-13 1st Half: 6-7 61.5% 46.2% 85.7% 35.7% 30.0% 62.5% Game: 26-54 Game: 12-33

> Icialis: Paul Janssen, Kipp Kissinger, Jeb Hartness chrical fouls: Oklahoma State-None. West Virginia-TEAM. partness. 14226

Score by periods tst 2nd Total Oklahoma State 40 42 82 West Vignia 44 31 75 Last FG-OSU 2nd-0308, WU 2nd-0125. Largest lead - 05U by 11 stm1558, WU by 62 nd-1635. 05U big for 2022, WI list of ratio OSU big for 2022, WI list of ratio Ref 2nd-1636. Ref 2nd-1636. Ref 2nd-1635.

Recap

Oklahoma State shot a torrid 62.5 percent from the floor to knock off seventh-ranked West Virginia 82-75 at the WVU Coliseum.

After leading by four at halftime, 44-40, the tide began to turn for the Mountaineers midway through the second half when they settled for 3s against Oklahoma State's pack-line defense and the Cowboys were making them pay on the other end.

Then, Davon Dillard's soaring dunk gave the Cowboys a 61-57 lead with 8:44 remaining.

A key sequence came with 5:30 left and the game tied at 64. Jevon Carter stole the basketball underneath Oklahoma State's basket and fed it to freshman forward Lamont West, who took off from the foul line toward the basket.

West was called for an offensive foul and Bob Huggins, reacting to the play, slipped and fell in front of the bench. A technical foul was issued on the West Virginia coach, sending Phil Forte to the line where he made both free throws.

The four-point swing in momentum was accentuated four minutes later when Lindy Waters got a 3 to go down from the wing to make it, 74-69, Oklahoma State.

Two Juwan Evans free throws pushed the Cowboy margin to seven with 2:31 left.

Two quick scoring bursts, a Tarik Phillip 3 and then a Brandon Watkins dunk, made it a two-point game when Carter was called for a foul on Evans near the sideline. Evans made it a two-possession game when he hit two more free throws with 1:14 showing on the clock.

Despite its torrid shooting, Oklahoma State (I5-8, 4-6) won this game from the free throw line, hitting 24 of 27, and on the defensive end of the floor by forcing the Mountaineers to shoot mostly 3s - 20 out of the 28 second-half shots they took came from behind the arc.

WVU made 12 of them for the game (out of 33) - a dramatic departure from the first game back on December 30 when it scored a 17-point victory over the Cowboys in Stillwater.

Jeffrey Carroll led Oklahoma State with 20 points, including 13 of the team's first 15 points to start the game.

Evans finished with 18 and Forte contributed 13.

Lamont West scored a career-high 21, 15 of those coming in the first half on five 3s, while Phillip added 15.

West Virginia did not have a starter reach double figures.

A self-out crowd of 14,225 watched the home team get beat on the glass, 30-16.

Notebook

 West Virginia's 16 rebounds marked the second-lowest rebounding total in a game in school history.

Game #24

No. 13/14 West Virginia 61, Oklahoma 50 Feb. 8, 2017 • Lloyd Noble Center

Norman, Okla.

			Total	3-Ptr		Reb	oun	ds .							
22	Player		FG-FGA	FG-FGA	FT-FTA	Off				TP		TO	Blk	Stl	Mir
11	Adrian, Nathan	f	5-8	2-3	1-2	2	5	7	3	13	2	1	0	1	35
23	Ahmad, Esa	f	2-6	1-1	4-6	0	3	3	1	9	1	2	2	1	27
45	Macon, Elijah	f	2-4	0-0	0-0	1	2	3	2	4	0	1	0	0	14
02	Carter, Jevon	g	2-7	2-4	1-2	0	2	2	2	7	2	3	0	4	32
12	Phillip, Tarik	g	1-8	0-3	2-2	0	2	2	2	4	3	1	1	4	25
00	Myers, Teyvon		0-3	0-0	0-0	0	2	2	0	0	2	1	0	0	12
03	Bolden, James		6-11	3-6	2-2	1	1	2	3	17	1	1	0	1	10
15	West, Lamont		1-3	1-2	0-0	1	1	2	1	3	0	1	0	0	13
20	Watkins, Brandon		1-3	0-0	0-0	0	2	2	0	2	0	0	0	0	7
25	Bender, Maciej		0-0	0-0	0-0	0	0	0	2	0	0	0	0	0	5
50	Konate, Sagaba		0-1	0-0	2-2	3	1	4	1	2	1	2	5	1	20
	Team					2	1	3				1			
	Totals		20-54	9-19	12-16	10	22	32	17	61	12	14	8	12	200
	FG % 1st Half: 10-29 34.5%	21	d half: 10	-25 40 (1% Gai	me: 2	0-54	3	7 0%						Deadba
3	FG % 1st Half: 5-12 41.7%	2r	d half: 4	-7 57.	1% Gai		9-19		7.4%						eboun
	FT % 1st Half: 2-4 50.0%	2r	d half: 10	-12 83.3	3% Gai	me: 1	2-16	7	5.0%						3
~ .															
OK	lahoma 50 • 8-15, 2-9														
			Total	3-Ptr			oun								
22	Player			FG-FGA		Off		Tot		TP	Α	TO	Blk	Stl	Mir
11	Doolittle, Kristian	f	2-9	1-2	3-4	2	4	6	0	8	1	3	2	0	32
12	Lattin, Khadeem	f	2-2	0-0	5-8	5	9	14	3	9	0	1	2	1	32
01	Odomes, Rashard	g	1-3	0-0	0-0	0	3	3	2	2	1	2	0	2	19
10	Woodard, Jordan	g	2-11	0-5	2-2	0	1	1	2	6	1	5	0	3	34
															- 32
20	McGusty, Kameron	g	4-11	2-4	1-1	2	1	3	1	11	1	5	0	0	
20 00	Strong-Moore, Darrion	g	0-0	0-0	0-0	0	2	2	0	0	0	0	0	0	2
20 00 03	Strong-Moore, Darrion James, Christian	9	0-0 1-3	0-0 1-1	0-0	0	2	2	0	0	0	0	0	0	2
20 00 03 04	Strong-Moore,Darrion James, Christian McNeace, Jamuni	9	0-0 1-3 0-1	0-0 1-1 0-0	0-0 0-0 0-0	0 0 1	2 1 0	2 1 1	0 2 1	030	0	0300	0 0 1	0	29
20 00 03 04 05	Strong-Moore,Darrion James, Christian McNeace, Jamuni Freeman, Matt	9	0-0 1-3 0-1 0-1	0-0 1-1 0-0 0-0	0-0 0-0 0-0 0-0	0 0 1 0	2 1 0 1	2 1 1	0 2 1	0 3 0 0	0 0 0 0 0	030000000000000000000000000000000000000	0 0 1	0 0 0 1	200
20 00 03 04 05 13	Strong-Moore,Darrion James, Christian McNeace, Jamuni Freeman, Matt Shepherd, Jordan	9	0-0 1-3 0-1 0-1 4-7	0-0 1-1 0-0 0-0 2-2	0-0 0-0 0-0 0-0 1-2	0 0 1 0	2 1 0 1	2 1 1 1	0 2 1 1 3	0 3 0 0 11	0 0 0 0 3	030000000000000000000000000000000000000	0 0 1 1	0 0 1	2 9 8 3 24
20 00 03 04 05	Strong-Moore, Darrion James, Christian McNeace, Jamuni Freeman, Matt Shepherd, Jordan Buford, Dante	9	0-0 1-3 0-1 0-1	0-0 1-1 0-0 0-0	0-0 0-0 0-0 0-0	0 0 1 0 0 0	2 1 0 1 1 0	2 1 1 1 1 0	0 2 1	0 3 0 0	0 0 0 0 0	030000000000000000000000000000000000000	0 0 1	0 0 0 1	200
20 00 03 04 05 13	Strong-Moore, Darrion James, Christian McNeace, Jamuni Freeman, Matt Shepherd, Jordan Buford, Dante Team	9	0-0 1-3 0-1 0-1 4-7 0-0	0-0 1-1 0-0 0-0 2-2 0-0	0-0 0-0 0-0 0-0 1-2 0-0	0 0 1 0 0 0 2	2 1 0 1 1 0 2	2 1 1 1 1 0 4	0 2 1 1 3 2	0 3 0 0 11	000000000000000000000000000000000000000	0 3 0 0 0 1 3	0 1 1 1 0	0011100	2 9 8 3 24 5
20 00 03 04 05 13	Strong-Moore, Darrion James, Christian McNeace, Jamuni Freeman, Matt Shepherd, Jordan Buford, Dante	g	0-0 1-3 0-1 0-1 4-7	0-0 1-1 0-0 0-0 2-2	0-0 0-0 0-0 0-0 1-2	0 0 1 0 0 0	2 1 0 1 1 0	2 1 1 1 1 0	0 2 1 1 3	0 3 0 0 11	0 0 0 0 3	030000000000000000000000000000000000000	0 0 1 1	0 0 1	2 9 8 3 24
20 00 03 04 05 13 21	Strong-Moore, Darrion James, Christian McNeace, Jamuni Freeman, Matt Shepherd, Jordan Buford, Dante Team		0-0 1-3 0-1 0-1 4-7 0-0 16-48	0-0 1-1 0-0 0-0 2-2 0-0	0-0 0-0 0-0 1-2 0-0 12-17	0 0 1 0 0 0 2	2 1 0 1 1 0 2 25	2 1 1 1 1 0 4 37	0 2 1 1 3 2	0 3 0 0 11	000000000000000000000000000000000000000	0 3 0 0 0 1 3	0 1 1 1 0	0 0 1 1 0 8	2 9 8 3 24 5
20 00 03 04 05 13 21	Strong-Moore,Darrion James, Christian McNeace, Jamuni Freeman, Matt Shepherd, Jordan Buford, Dante Team Totals FG % 1st Halt 8-27 FG % 1st Halt 4-9 6% 1st Halt 4-9	2r 2r	0-0 1-3 0-1 0-1 4-7 0-0 16-48 d half: 8- d half: 2	0-0 1-1 0-0 0-0 2-2 0-0 6-14 21 38: -5 40.0	0-0 0-0 0-0 1-2 0-0 12-17 1% Gai % Gai	0 0 1 0 0 2 12 me: 1 me: 1	2 1 0 1 1 0 2 25 6-48 6-14	2 1 1 1 1 0 4 37 3 4	0 2 1 1 3 2 17 3.3% 2.9%	0 3 0 0 11	000000000000000000000000000000000000000	0 3 0 0 0 1 3	0 1 1 1 0	0 0 1 1 0 8	2 9 8 3 24 5 200 200
20 00 03 04 05 13 21	Strong-Moore,Darrion James, Christian McNeace, Jamuni Freeman, Matt Shepherd, Jordan Buford, Dante Team Totals FG % tst Halt. 8-27 28.6%	2r 2r	0-0 1-3 0-1 0-1 4-7 0-0 16-48 d half: 8-	0-0 1-1 0-0 0-0 2-2 0-0 6-14 21 38: -5 40.0	0-0 0-0 0-0 1-2 0-0 12-17 1% Gai % Gai	0 0 1 0 0 0 2 12 me: 1	2 1 0 1 1 0 2 25 6-48 6-14	2 1 1 1 1 0 4 37 3 4	0 2 1 1 3 2 17 3.3%	0 3 0 0 11	000000000000000000000000000000000000000	0 3 0 0 0 1 3	0 1 1 1 0	0 0 1 1 0 8	2 9 8 3 24 5 200
20 00 03 04 05 13 21	Strong-Moore, Darrion James, Christian McNeace, Jamuni Freeman, Matt Shepherd, Jordan Buford, Dante Team Totals F0% 1st Hatt. F0% 1st Hatt. 5-7 71.4%	2r 2r 2r	0-0 1-3 0-1 0-1 4-7 0-0 16-48 d half: 8- d half: 2 d half: 7-	0-0 1-1 0-0 0-0 2-2 0-0 6-14 21 38.: -5 40.0 10 70.0	0-0 0-0 0-0 1-2 0-0 12-17 1% Gai % Gai	0 0 1 0 0 2 12 me: 1 me: 1	2 1 0 1 1 0 2 25 6-48 6-14	2 1 1 1 1 0 4 37 3 4	0 2 1 1 3 2 17 3.3% 2.9%	0 3 0 0 11	000000000000000000000000000000000000000	0 3 0 0 0 1 3	0 1 1 1 0	0 0 1 1 0 8	2 9 8 3 24 5 200 200
20 00 03 04 05 13 21 3 Offic	Strong-Moore,Darrion James, Christian McNeace, Jamuni Freeman, Matt Shepherd, Jordan Buford, Dante Team Totals FG % 1st Halt 8-27 FG % 1st Halt 4-9 6% 1st Halt 4-9	2r 2r 2r Cha	0-0 1-3 0-1 0-1 4-7 0-0 16-48 d half: 8- d half: 2 d half: 7- nce Moore	0-0 1-1 0-0 0-0 2-2 0-0 6-14 21 38: -5 40.0 10 70.0	0-0 0-0 0-0 1-2 0-0 12-17 1% Gai % Gai	0 0 1 0 0 2 12 me: 1 me: 1	2 1 0 1 1 0 2 25 6-48 6-14	2 1 1 1 1 0 4 37 3 4	0 2 1 1 3 2 17 3.3% 2.9%	0 3 0 0 11	000000000000000000000000000000000000000	0 3 0 0 0 1 3	0 1 1 1 0	0 0 1 1 0 8	2 9 8 3 24 5 200 200
20 00 03 04 05 13 21 3 Offic Tech Atte	Strong-Maore, Darrison James, Christian McNeace, Jamuni Freeman, Matt Shepherd, Jordan Buford, Dante Team Totals F6% tstrate F6% tstrate F7% tstrate F7% tstrate State John Hogins, Bick Cambridon Inside: Vest Virgina-None. Conductor: Vest Virgina-None. Conductor:	2r 2r 2r Cha	0-0 1-3 0-1 0-1 4-7 0-0 16-48 d half: 8- d half: 2 d half: 7- nce Moore	0-0 1-1 0-0 0-0 2-2 0-0 6-14 21 38: -5 40.0 10 70.0	0-0 0-0 0-0 1-2 0-0 12-17 1% Gai % Gai	0 0 1 0 0 2 12 me: 1 me: 1	2 1 0 1 1 0 2 25 6-48 6-14	2 1 1 1 1 0 4 37 3 4	0 2 1 1 3 2 17 3.3% 2.9%	0 3 0 0 11	000000000000000000000000000000000000000	0 3 0 0 0 1 3	0 1 1 1 0	0 0 1 1 0 8	2 9 8 3 24 5 200 200
20 00 03 04 05 13 21 3 Offic Tech Atte	Strong-Moore, Darrion James, Christian McNeace, Jamuni Freeman, Matt Shepherd, Jordan Buford, Dante Team Totals F0% 1st Halt. 6% 1st Halt. 7% 1st Halt. 7% 1st Halt. 57 71.4% Istimuted for Winglini-None.	2r 2r 2r Cha	0-0 1-3 0-1 0-1 4-7 0-0 16-48 d half: 8- d half: 2 d half: 7- nce Moore	0-0 1-1 0-0 0-0 2-2 0-0 6-14 21 38: -5 40.0 10 70.0	0-0 0-0 0-0 1-2 0-0 12-17 1% Gai % Gai	0 0 1 0 0 2 12 me: 1 me: 1	2 1 0 1 1 0 2 25 6-48 6-14	2 1 1 1 1 0 4 37 3 4	0 2 1 1 3 2 17 3.3% 2.9%	0 3 0 0 11	000000000000000000000000000000000000000	0 3 0 0 0 1 3	0 1 1 1 0	0 0 1 1 0 8	2 9 8 3 24 5 200 200
20 00 03 04 05 13 21 3 Offic Tecl Atte Est.	Strong-Micore, Darrison James, Christian McNeace, Jamuni Freeman, Matt Shepherd, Jordan Budord, Dante Team 70tals 6% 114148 6% 114148 6.7 70tals 76% 114148 5.7 7.14% 344.3 7.14% 344.3 7.14% 344.3 7.14% 344.3 7.14% 344.3 7.14% 344.4% 7.14% 344.4% 345.2 346.4% 346.4% 347.4% 347.4% 348.4% 348.4% 349.4% 349.4% 349.4% 349.4% 349.4% 349.4% 349.4% 349.4% 349.4% 349.4% 349.4%	2r 2r 2r klat	0-0 1-3 0-1 0-1 4-7 0-0 16-48 d half: 8- d half: 7- nce Moore oma-None.	0-0 1-1 0-0 0-0 2-2 0-0 6-14 10 70.0	0-0 0-0 0-0 1-2 0-0 12-17 1% Gau	0 0 1 0 0 2 12 me: 1 me: 1	2 1 0 1 1 0 2 25 6-48 6-14	2 1 1 1 1 0 4 37 3 4	0 2 1 1 3 2 17 3.3% 2.9% 0.6%	0 3 0 0 11 0 50	00003077	0 3 0 0 0 1 3 23	0 0 1 1 1 1 0 7	0 0 1 1 0 8	2 9 8 3 24 5 200 200
20 00 03 04 05 13 21 3 0ffic Tech Atte Est.	Strong-Micore, Darrison James, Christian McNeace, Jamuni Freeman, Matt Buldord, Dante Team Totals C% 1st Halt. 6-27 C% 1st Halt. 6-27 C% 1st Halt. 6-27 Michael Not. Amendance. Rendinose. Totals Reventories Maneance. Amendance. Rendance. Rendance. Manedance. Rendance. Restriangle. <	2r 2r 2r Cha klał	0-0 1-3 0-1 0-1 4-7 0-0 16-48 d halt: 8- d halt: 7- nce Moore oma-None 2nd To	0-0 1-1 0-0 0-0 2-2 0-0 6-14 21 38: -5 40.4 10 70.0 stal	0-0 0-0 0-0 1-2 0-0 12-17 1% Gau	0 0 1 0 0 2 12 me: 1 me: 1	2 1 0 1 1 0 2 25 6-48 6-14 2-17	2 1 1 1 1 1 1 1 1 1 1 1 1 1 1 1 37 37 37 37 37	0 2 1 1 3 2 2.9% 2.9% 0.6%	0 3 0 0 11 0 50	0 0 0 0 3 0 7 7	0 3 0 0 0 0 1 3 23 21 2nd	0 0 1 1 1 1 0 7	0 0 0 1 1 1 0 8 8	2 9 8 3 24 5 200 Deadbi 8 boun 3
20 00 03 04 05 13 21 3 04 05 13 21 3 0 0ffic Tech Atte Est. Sco	Strong-Micore, Darrison James, Christian McNeace, Jamuni Freeman, Matt Shepherd, Jordan Buford, Danie Totals F0 % tst Hat. F0 % tst Hat. F0 % tst Hat. McNeace. F0 % tst Hat. McNeace. McNeace. McNeace. McNeace. McNeace. McNeace. McNeace. McNeace. McNeace. Mendance. Mendance. McNeace. Mendance. McNeace. McNeace. Mendance. McNeace.	2r 2r 2r klat	0-0 1-3 0-1 0-1 4-7 0-0 16-48 d half: 8- d half: 7- nce Moore oma-None. 2nd Tet 34 0	0-0 1-1 0-0 0-0 2-2 0-0 6-14 10 70.0	0-0 0-0 0-0 1-2 0-0 12-17 1% Gau	0 0 1 0 0 2 12 me: 1 me: 1	2 1 0 1 1 0 2 25 6-48 6-14 2-17	2 1 1 1 1 1 1 1 1 1 1 1 1 1 1 1 37 37 37 37 37	0 2 1 1 3 2 2 17 3.3% 2.9% 0.6%	0 3 0 0 11 0 50	0 0 0 0 3 0 7	0 3 0 0 0 1 3 23	0 0 1 1 1 1 1 0 7	0 0 0 1 1 1 0 8 8	2 9 8 3 24 5 200 Deadbtr 3

Recap

Freshman James "Beetle" Bolden scored a career-high 17 points - 15 of those coming in the first half - to lead 13th-ranked West Virginia to a 61-50 victory over struggling Oklahoma at the Lloyd Noble Center in Norman, Oklahoma.

Bolden scored more than half of West Virginia's first half points, including seven in a row at one point when Oklahoma jumped out to an early 11-2 lead.

A Nathan Adrian 3 briefly gave the Mountaineers their first lead of the game, 20-19, a Lamont West 3 gave West Virginia its second lead at 25-23 and then Bolden finished the half with a driving layup ahead of the horn to give WVU a 27-25 advantage.

The second half began like a siege with neither team able to get any points until Tarik Phillip finally ended the drought with a short jumper in the lane after nearly four minutes came off the dock.

West Virginia began to take control of the game at the midway point of the second half. Bolden hit two free throws - his only two points of the second half. Adrian followed with a drive to the basket and Esa Ahmad added a jumper to give the Mountaineers an eight-point advantage.

The lead swelled to 10 after another Adrian layup and grew to 13 when Jevon Carter got a 3 to go down with 6:40 remaining.

OU answered with a five-point play. Jordan Shephard made a 3 and West Virginia's Sagaba Konate was called for a foul away from the ball, sending Khadeem Lattin to the line, where he made both free throws.

But from there, Oklahoma could only manage to reduce its deficit to six twice for the remainder of the game.

While Bolden gave West Virginia a big offensive lift in the first half. Konate was the difference in the second half on the defensive end.

The freshman swatted away a season-high five shots and also grabbed four rebounds and scored two points on a pair of late free throws.

Oklahoma, which scored 48 points in the paint in the overtime victory in Morgantown back on January 18, only scored 18 close to the basket, mainly because of Konate's presence.

The only Sooner player to reach double figures was guard Kameron McGusty with 11. Oklahoma turned the ball over 23 times and shot just 33 percent for the game.

The Mountaineers didn't shoot it well either, hitting 20 of 54 for 37 percent. At the end of the first half, Bolden made six of 10 while the rest of the team was only four of 19.

Notebook

(Y) @WVUHoops #HailWV

The victory, before a crowd estimated at less than 5,000, was West Virginia's first-ever in Norman.



🔞 @WVUHoops

Game #25

No. 13/14 West Virginia 85, Kansas State 66 Feb. 11, 2017 • WVU Coliseum

Morgantown, W.Va.

Kansas State 66 • 16-9/5-7

## 20				Total	3-Ptr		Reb	oound	is .							
_	Player					FT-FTA		Def		PF	TP	А	то	Blk	Sti	Mir
∠U	Sneed, Xavier		f	4-8	2-5	0-0	1	0	1	4	10	1	2	0	0	21
25	Iwundu, Wesley		f	4-8	2-5	4-5	1	7	1	4	10	0	6	0	3	2
				4-7	0-2	4-5 3-4	2	6	8	2	14	2	1	0	0	2
32	Wade, Dean		f					2	8	4	12	1	4			
03	Stokes, Kamau		g	1-6	0-3	10-12	0							0	0	2
05	Brown, Barry		g	0-5	0-2	10-16	0	4	4	3	10	3	3	0	5	3
01	Ervin II, Carlbe			0-1		0-0										
10	Maurice, Isaiah			1-2	0-0	0-0	0	1	- 1	2	2	0	1	0	0	
11	Patrick, Brian			4-4	3-3	0-0	0	0	0			1	0	0	1	1
12	Schoen, Mason			0-1	0-0	0-0	0	0	0	0	0	0	0	0	0	
13	Winter, Zach						0	0	0		0	2		0	0	
24	McAtee, Pierson			0-0	0-0	0-0	0	0	0	0	0	0	0	0	0	
35	Budke, Austin			1-5	0-2	0-3	1	1	2	2	2	0	0	0	0	1
45	Kinnamon, Kade			0-0	0-0	0-0	0	0	0	1	0	0	0	0	0	
	Team						0	0	0		_				_	
	Totals			16-46	7-21	27-40	5	21	26	24	66	10	19	0	9	20
	FG % 1st Half: 9-26	34.6%	2n	d half: 7-	20 35.0	0% Gar	me: 1	16-46	3	4.8%					0	Dead
3	FG % 1st Half: 4-12	33.3%	2n	d half: 3	-9 33.3	3% Gar	ne:	7-21	3	3.3%					R	tebou
	FT % 1st Half: 12-18	66.7%	2n	d half: 15	-22 68.2	2% Gar	me: 2	27-40	6	7.5%						4
ra	Player					FT-FTA			Tot		TP	Α	то	Blk	Sti	Μ
11	Adrian, Nathan		f	3-5	0-1	1-3	0	5	5	4	7	0	2	0	1	1
23	Ahmad, Esa		f	5-6	0-0	1-1	0	1	- 1	3	11	3	3	1	0	1
45	Macon, Elijah		f	3-4	0-0	2-2	1	2	3	- 4	8	0	1	0	0	1
02	Carter, Jevon		g	6-11	2-4	5-5	1	8	9	2	19	2	- 4	0	2	3
12	Phillip, Tarik		g	2-12	0-1	3-4	3	1	- 4	3	7	6	- 4	0	2	3
00	Myers, Teyvon			2-6	0-0	0-0	1	3	- 4	1	- 4	3	2	0	0	1
	Bolden, James			3-5	2-2	1-2	0	2	2	0	9	0	0	0	0	
03				0-2	0-2	2-2	0	1	- 1	3	2	0	0	0	- 1	1
	Miles Jr., Daxter															
04	Miles Jr., Daxter Long, James			0-2	0-2	0-0	0	0	0	0	0	0	0	0	0	
04 13				0-0 0-1	0-0 0-1	0-0 0-0	0	0	0	0	0	0	0	0	0	
04 13 14	Long, James Harler, Chase West, Lamont			0-0 0-1 3-5	0-0 0-1 0-1	0-0 0-0 0-0	0 0 2	0 0 7	0	0 0 3	0 0 6	000000000000000000000000000000000000000	0	0 0 0	00000	1
04 13 14 15	Long, James Harler, Chase West, Lamont Watkins, Brandon			0-0 0-1 3-5 2-3	0-0 0-1 0-1 0-0	0-0 0-0 0-0 0-0	0 0 2 2	0 0 7 1	0 0 9 3	0 0 3 2	0 0 6 4	000000000000000000000000000000000000000	0 0 0 0 0	0 0 0 0	0 0 0 0	1
04 13 14 15 20	Long, James Harler, Chase West, Lamont Watkins, Brandon Routt, Logan			0-0 0-1 3-5 2-3 1-1	0-0 0-1 0-1 0-0 0-0	0-0 0-0 0-0 0-0 0-0	0 0 2 2 1	0 0 7 1	0 9 3	0 0 3 2 0	0 6 4 2	000000000000000000000000000000000000000	0 0 0 0 0 0 0 0 0	000000000000000000000000000000000000000	000000000000000000000000000000000000000	1
04 13 14 15 20 21 25	Long, James Harler, Chase West, Lamont Watkins, Brandon Routt, Logan Bender, Maciej			0-0 0-1 3-5 2-3 1-1 0-0	0-0 0-1 0-1 0-0 0-0 0-0	0-0 0-0 0-0 0-0 0-0 0-0	0 2 2 1 0	0 7 1 0	0 9 3 1	0 0 3 2 0	0 6 4 2 0	000000000000000000000000000000000000000	0 0 0 0 0 0 0 0 0 0	000000000000000000000000000000000000000	000000000000000000000000000000000000000	1
04 13 14 15 20 21 25	Long, James Harler, Chase West, Lamont Watkins, Brandon Routt, Logan Bender, Maciej Konate, Sagaba			0-0 0-1 3-5 2-3 1-1	0-0 0-1 0-1 0-0 0-0	0-0 0-0 0-0 0-0 0-0	0 2 2 1 0 2	0 7 1 0 1 2	0 9 3 1 1 4	0 3 2 0 1 3	0 6 4 2	000000000000000000000000000000000000000	000000000000000000000000000000000000000	000000000000000000000000000000000000000	000000000000000000000000000000000000000	1
04 13 14 15 20 21 25	Long, James Harler, Chase West, Lamont Watkins, Brandon Routt, Logan Bender, Maciej Konate, Sagaba Team			0-0 0-1 3-5 2-3 1-1 0-0 2-3	0-0 0-1 0-1 0-0 0-0 0-0 0-0 0-0	0-0 0-0 0-0 0-0 0-0 0-0 2-2	0 2 2 1 0 2 0	0 7 1 0 1 2 0	0 9 3 1 4 0	0 0 3 2 0 1 3 1	0 6 4 2 0 6	000000000000000000000000000000000000000	000000000000000000000000000000000000000	000000000000000000000000000000000000000	000000000000000000000000000000000000000	1
04 13 14 15 20 21 25	Long, James Harler, Chase West, Lamont Watkins, Brandon Routt, Logan Bender, Maciej Konate, Sagaba			0-0 0-1 3-5 2-3 1-1 0-0	0-0 0-1 0-1 0-0 0-0 0-0	0-0 0-0 0-0 0-0 0-0 0-0	0 2 2 1 0 2	0 7 1 0 1 2	0 9 3 1 1 4	0 3 2 0 1 3	0 6 4 2 0	000000000000000000000000000000000000000	000000000000000000000000000000000000000	000000000000000000000000000000000000000	000000000000000000000000000000000000000	1
04 13 14 15 20 21 25 50	Long, James Harler, Chase West, Lamont Watkins, Brandon Routt, Logan Bender, Maciej Konate, Sagaba Team Totals	40.0%	20	0-0 0-1 3-5 2-3 1-1 0-0 2-3 32-64	0-0 0-1 0-1 0-0 0-0 0-0 0-0 0-0 4-12	0-0 0-0 0-0 0-0 0-0 0-0 2-2 17-21	0 2 2 1 0 2 0 13	0 7 1 0 1 2 0 34	0 9 3 1 4 0 47	0 0 3 2 0 1 3 1 30	0 6 4 2 0 6	000000000000000000000000000000000000000	000000000000000000000000000000000000000	000000000000000000000000000000000000000	0 0 0 0 0 0	1
04 13 14 15 20 21 25 50	Long, James Harler, Chase West, Lamont Watkins, Brandon Routt, Logan Bender, Maciej Konate, Sagaba Team	40.0%		0-0 0-1 3-5 2-3 1-1 0-0 2-3 32-64 d half: 20	0-0 0-1 0-1 0-0 0-0 0-0 0-0 0-0	0-0 0-0 0-0 0-0 0-0 2-2 17-21 3% Gar	0 2 2 1 0 2 0 13 me: 3	0 7 1 0 1 2 0 34	0 9 3 1 1 4 0 47	0 0 3 2 0 1 3 1	0 6 4 2 0 6	000000000000000000000000000000000000000	0 0 0 0 0 0 1 1	000000000000000000000000000000000000000	000000000000000000000000000000000000000	1 1 20 Deadt
04 13 14 15 20 21 25 50	Long, James Harler, Chase West, Lamont Watkins, Brandon Routt, Logan Bender, Maciej Konate, Sagaba Team Totals FG % 1st Half: 12-30		2n	0-0 0-1 3-5 2-3 1-1 0-0 2-3 32-64 d half: 20 d half: 20	0-0 0-1 0-1 0-0 0-0 0-0 0-0 4-12 -34 58.8	0-0 0-0 0-0 0-0 2-2 17-21 3% Gar 0% Gar	0 2 2 1 0 2 0 13 me: 3	0 7 1 0 1 2 0 34 32-64 4-12	0 9 3 1 4 0 47 5 3	0 0 3 2 0 1 3 1 30 0.0%	0 6 4 2 0 6	000000000000000000000000000000000000000	0 0 0 0 0 0 1 1	000000000000000000000000000000000000000	000000000000000000000000000000000000000	1 1 20 Dead
3 Offic Tech	Long. James Harler, Chase Harler, Chase West, Lamont West, Lamont Nest, Logan Bender, Maciej Konate, Sagaba Team Totals FG % 1st Half: 12-30 FG % 1st Half: 2-7 FT % 1st Half: 8-10 ials: Don Daily, James F incial fublic Kanasa Stat	28.6% 80.0% Breeding, H	2n 2n Kerby	0-0 0-1 3-5 2-3 1-1 0-0 2-3 32-64 d half: 20 d half: 2 d half: 9- y Sitton	0-0 0-1 0-1 0-0 0-0 0-0 0-0 4-12 -34 58.8 -5 40.0 11 81.8	0-0 0-0 0-0 0-0 0-0 2-2 17-21 3% Gar 3% Gar 3% Gar	0 2 2 1 0 2 1 3 me: 3 me: 3	0 7 1 0 1 2 0 34 32-64 4-12	0 9 3 1 4 0 47 5 3	0 0 3 2 0 1 3 1 30 0.0% 3.3%	0 6 4 2 0 6	000000000000000000000000000000000000000	0 0 0 0 0 0 1 1	000000000000000000000000000000000000000	000000000000000000000000000000000000000	1 20 Deadt
04 13 14 15 20 21 25 50 3 Offic Tech	Long, James Harler, Chase West, Lamont Watkins, Brandon Routt, Logan Bender, Maciej Konate, Sagaba Team Totals FG % 1st Half: 12-30 FG % 1st Half: 2-7 F% 1st Half: 2-7 F% 1st Half: 8-10	28.6% 80.0% Breeding, H	2n 2n Kerby	0-0 0-1 3-5 2-3 1-1 0-0 2-3 32-64 d half: 20 d half: 2 d half: 9- y Sitton	0-0 0-1 0-1 0-0 0-0 0-0 0-0 4-12 -34 58.8 -5 40.0 11 81.8	0-0 0-0 0-0 0-0 0-0 2-2 17-21 3% Gar 3% Gar 3% Gar	0 2 2 1 0 2 1 3 me: 3 me: 3	0 7 1 0 1 2 0 34 32-64 4-12	0 9 3 1 4 0 47 5 3	0 0 3 2 0 1 3 1 30 0.0% 3.3%	0 6 4 2 0 6	000000000000000000000000000000000000000	0 0 0 0 0 0 1 1	000000000000000000000000000000000000000	000000000000000000000000000000000000000	1 20 Deadt
04 13 14 15 20 21 25 50 3 Offic Tech Atte	Long. James Harler, Chase Harler, Chase West, Lamont Watkins, Brandon Routt, Logan Bender, Maciej Konate, Sagaba Team Totals FG % 1st Half: 12-30 FG % 1st Half: 2-7 FT % 1st Half: 8-10 ials: Don Daily, James F incial fucils: Kanasa Stat	28.6% 80.0% Breeding, H te-None, W	2n 2n Kerbi /est	0-0 0-1 3-5 2-3 1-1 0-0 2-3 32-64 d half: 20 d half: 9- y Sitton Virginia-Ma 2nd To	0-0 0-1 0-1 0-0 0-0 0-0 0-0 -34 58.8-5 -5 4.0.0 11 81.8 xcon, Elijah	0-0 0-0 0-0 0-0 0-0 2-2 17-21 3% Gar 3% Gar 3% Gar	0 2 2 1 0 2 0 13 me: 1	0 0 7 1 0 1 2 0 34 32-64 4-12 17-21	0 9 3 1 4 0 47 5 3 8	0 0 3 2 0 1 3 1 30 0.0% 3.3% 1.0%	0 0 4 2 0 6 85	0 0 0 0 0 1 15	0 0 0 0 0 0 0 0 1 1 18	0 0 0 0 0 1 2	0 0 0 0 0 0 0 0 0 0 0 0 0 0 0 0 0 0 0	1 20 Deadt 2
04 13 14 15 20 21 25 50 3 0ffic Tech Atter Sco	Long, James Harler, Chase West, Lamont Wastins, Brandon Routt, Logan Routt, Logan Bender, Maciej Konate, Sagaba Totals FG % tst Halt: 12-30 FG % tst Halt: 2-7 FT % tst Halt: 2-7 FT % tst Halt: 8-10 sial: Don Daily, James E Atomal Jouis: Kanas Stat dance: 14074	28.6% 80.0% Breeding, H te-None. W	2n 2n Kerbj /est	0-0 0-1 3-5 2-3 1-1 0-0 2-3 32-64 d half: 20 d half: 9- y Sitton Virginia-Ma 2nd Te 32 (0-0 0-1 0-1 0-0 0-0 0-0 0-0 -34 58.8 -5 40.0 11 81.8 icon, Elijah	0-0 0-0 0-0 0-0 0-0 2-2 17-21 3% Gar 3% Gar 3% Gar	0 2 2 1 0 2 0 13 me: 1	0 7 1 0 1 2 0 34 32-64 4-12	0 9 3 1 4 0 47 5 3 8	0 0 3 2 0 1 3 3 3 0 0.0% 3.3% 1.0%	0 6 4 2 0 6 85	0 0 0 0 0 1 15	0 0 0 0 0 0 0 1 1 18	0 0 0 0 0 1 2	0 0 0 0 0 0 0 0 0 0 0 0 0 0 0 0 0 0 0	1 1 20 Deadt

Last FG - KS 2nd-00:33, WVU 2nd-00:55. Largest lead - KS by 8 1st-13:51, WVU by 22 2nd-00:43. KS led for 14:14. WVU led for 22:14. Game was tied for 03:32

Recap

Jevon Carter scored 19 points to lead 13th-ranked West Virginia to an 85-66, foul-marred Big 12 victory over Kansas State.

Score tied - 5 times.

The 14,074 saw a combined 54 fouls called on both teams, including two technicals issued to West Virginia.

K-State attempted 40 free throws but converted just 27 - several misses coming in one-and-one situations.

West Virginia was able to make up some of that by hitting 17 out of the 21 free throws it attempted.

K-State missed them from the floor, too, shooting 34.8 percent overall and enduring a five-minute field goal drought midway through the second half when West Virginia was finally able to take control of the game.

Leading by seven, 51-44, the Mountaineers got three consecutive layups from Lamont West, Elijah Macon and Teyvon Myers to build their lead to 13

Another drive to the basket, this one by Tarik Phillip, gave West Virginia a 16-point advantage with 4:48 remaining.

The lead swelled to 19, and then finally to 22 when both benches emptied.

Kansas State, playing without starting center D.J. Johnson, who sprained his ankle, jumped out to an early eight-point lead, and then overcame West Virginia's eight-point advantage to tie the game at halftime 34-34

Neither team shot the ball particularly well in the first half, but the Wildcats did get four 3s to go down and converted four more free throws than the Mountaineers did

However, K-State continued to shoot poorly in the second half while West Virginia found its shooting touch by spreading the floor and taking the basketball to the rim. The Mountaineers made 20 of 34 in the second half for 58.8 percent, mostly on drives to the basket or follow-up makes

WVU had a 21-rebound advantage on the glass, including 13 offensive boards, with Johnson sitting on the bench watching the game in street dothes. Freshman Lamont West and Carter led the way with nine rebounds each for West Virginia.

Esa Ahmad was the only other WVU player to reach double figures in points with 11,

Wesley Iwundu led Kansas State with 14. He also turned the ball over six times.

Notebook

West Virginia recorded its 31st 20-win season in school history. Bob Huggins now has 28 20-win seasons in 35 years as a head coach.

Game #26

No. 3/3 Kansas 84, No. 9/12 West Virginia 80 OT Feb. 13, 2017 • Allen Fieldhouse

Lawrence, Kansas

				Total	3-Ptr		Rel	boun	ds .							
22	Player			FG-FGA	FG-FGA	FT-FTA	Off	Def	Tot	PF	TP	Α	то	Blk		Mir
11	Adrian, Nathan		f	3-10	2-5	2-2	1	6	7	1	10	6	3	0	2	39
23	Ahmad, Esa		f	6-11	1-2	7-7	2	5	7	5	20	1	3	0	0	32
45	Macon, Elijah		f	4-5	0-0	0-0	2	6	8	3	8	0	4	1	0	2
02	Carter, Jevon		g	3-6	2-2	3-4	0	5	5	4	11	1	2	0	3	32
12	Phillip, Tarik		g	5-10	1-2	7-9	1	2	3	5	18	2	3	0	6	2
00	Myers, Teyvon			1-2	1-1	0-2	1	0	1	1	3	0	0	0	0	
03	Bolden, James			1-5	1-4	1-2	1	1	2	1	4	2	0	0	0	14
04	Miles Jr., Daxter			2-5	0-2	0-2	1	2	3	3	4	0	1	0	0	24
15	West, Lamont			0-4	0-3	0-0	1	0	1	4	0	0	0	0	0	16
20	Watkins, Brandon			0-1	0-0	0-0	0	1	1	2	0	0	2	1	0	
50	Konate, Sagaba			1-4	0-0	0-1	2	2	4	2	2	0	0	1	0	- 13
	Team						0	2	2				3			
	Totals			26-63	8-21	20-29	12	32	44	31	80	12	21	3	11	22
	FG % 1st Half: 15-32 8FG % 1st Half: 5-9 FT % 1st Half: 4-8 Insas 84 • 23-3.11-2	46.9% 55.6% 50.0% Big 12	2n		-21 38. 2-7 28.0 1-19 73.3	5% OT:	3-10 1-5 2-2		30.05 20.05 00.05	6	Game: Game: Game:	8-2	1	41.3° 38.1° 69.0°	56 F	
	3FG % 1st Half: 5-9	55.6% 50.0%	2n	d half: 2	-7 28.6	5% OT:	1-5 2-2		20.05	6	Game:	8-2	1	38.1	56 F	Rebou
Ka	FG % 1st Half: 5-9 FT % 1st Half: 4-8	55.6% 50.0%	2n	id half: 2 id half: 14 Total	-7 28.0 I-19 73.3	5% OT: 7% OT:	1-5 2-2 Rel	1 boun	20.05	6	Game:	8-2	1	38.1º 69.0º	56 F	Rebou 4
Ka	BFG % 1st Half: 5-9 FT % 1st Half: 4-8 Innsas 84 • 23-3,11-2	55.6% 50.0%	2n	id half: 2 id half: 14 Total	9-7 28.0 1-19 73.3 3-Ptr	5% OT: 7% OT:	1-5 2-2 Rel	1 boun	20.05 00.05 ds	6	Game: Game:	8-2	:1 29	38.1º 69.0º	% 8 %	Rebou 4 Mi
Ka ## 33	BFG % 1st Half: 5-9 FT % 1st Half: 4-8 Innsas 84 • 23-3,11-2 Player	55.6% 50.0%	2r 2r	d half: 2 d half: 14 Total FG-FGA	-7 28.0 -19 73.3 3-Ptr FG-FGA	5% OT: 7% OT: FT-FTA	1-5 2-2 Rel Off	1 boun Def	20.09 00.09 ds Tot	PF	Game: Game: TP	8-2 20-3	1 29 TO	38.1° 69.0° Blk	56 F	A Mi
Ka ## 33 00	BFG % 1st Half: 5-9 FT % 1st Half: 4-8 Insas 84 • 23-3,11-2 Player Lucas, Landen	55.6% 50.0%	2r 2r	d half: 2 d half: 14 Total FG-FGA 3-6	-7 28.0 -19 73.3 3-Ptr FG-FGA 0-0	3% OT: 7% OT: <u>FT-FTA</u> 2-7	1-5 2-2 Rel Off 5	1 Def 8 4 2	20.09 00.09 ds <u>Tot</u> 13 4 2	PF 4	Game: Game: TP 8	8-2 20-3 A 0	1 29 <u>TO</u>	38.1 69.0 Blk 2	5ti 2 1 2	Mi 3: 4
Ka ## 33 00 04	BFG % 1st Half: 5-9 FT % 1st Half: 4-8 Insas 84 • 23-3,11-2 Player Lucas, Landen Mason III, Frank	55.6% 50.0%	2n 2n 2n g	d half: 2 d half: 14 Total FG-FGA 3-6 3-13	-7 28.0 -19 73.3 3-Ptr FG-FGA 0-0 2-6	5% OT: 7% OT: FT-FTA 2-7 16-18	1-5 2-2 Rel Off 5 0	1 Doun Def 8 4	20.09 00.09 ds <u>Tot</u> 13 4	PF 4 3	Game: Game: TP 8 24	8-2 20-3 A 0 5	1 29 <u>TO</u> 1 3	38.1° 69.0° Blk 2 0	56 F	Mi 3: 4:
Ka ## 33 00 04 10	BFG % 1st Half: 5-9 FT % 1st Half: 4-8 Insas 84 • 23-3,11-2 Player Lucas, Landen Mason III, Frank Graham, Devonte'	55.6% 50.0%	2n 2n g g	d half: 2 d half: 14 Total FG-FGA 3-6 3-13 5-14	-7 28.0 -19 73.3 -19 73.3 -19 73.3 -19 73.3 	FT-FTA 2-7 16-18 3-4	1-5 2-2 Rel Off 5 0	1 Def 8 4 2 3 7	20.09 00.09 ds Tot 13 4 2 3 11	PF 4 3 1 5 3	Game: Game: TP 8 24 18 4 14	8-2 20-3 A 0 5 1 1 3	TO 1 3 2 2 6	38.1 69.0 Blk 2 0 1 0 0	Sti 2 1 2 0 5	Mi 3: 4: 4: 4: 2: 4:
Ka 33 00 04 10	BG % 1st Halt: 5-9 FT % 1st Halt: 4-8 Insas 84 • 23-3,11-2 Player Lucas, Landen Mason III, Frank Graham, Devonte' Mykhailiuk, Svi	55.6% 50.0%	2r 2r 2r 9 9 9	d half: 2 d half: 14 <u>FG-FGA</u> 3-6 3-13 5-14 1-4	3-Ptr FG-FGA 0-0 2-6 5-12 0-2	FT-FTA 2-7 16-18 3-4 2-2	1-5 2-2 Rel Off 5 0 0 0	1 Def 8 4 2 3 7 2	20.05 00.05 Tot 13 4 2 3 11 2	PF 4 3 1 5 3 5	Game: Game: TP 8 24 18 4 14 14	8-2 20-3 A 0 5 1 1 3 2	TO 1 3 2 6 1	38.1° 69.0° Blk 2 0 1 0	551 2 1 2 0 5 1	Mi 3: 4: 4: 4: 2: 4:
	FG % 1st Halt: 5-9 FT % 1st Halt: 4-8 Insas 84 • 23-3,11-2 Player Lucas, Landen Mason III, Frank Graham, Devonte' Mykhailiuk, Svi Jackson, Josh	55.6% 50.0%	2r 2r 2r 9 9 9	d half: 2 d half: 14 Total FG-FGA 3-6 3-13 5-14 1-4 4-13	3-Ptr FG-FGA 0-0 2-6 5-12 0-2 0-2 0-2	T-FTA 2-7 16-18 3-4 2-2 6-8	1-5 2-2 Rel Off 5 0 0 0 4 0 4 0	1 Def 8 4 2 3 7 2 0	20.09 00.09 ds Tot 13 4 2 3 11 2 1	PF 4 3 1 5 3 5 5	Game: Game: TP 8 24 18 4 14 14 14 0	8-2 20-3 A 0 5 1 1 3	TO 1 3 2 2 6	38.1 69.0 Blk 2 0 1 0 0	Stil 2 1 2 0 5 1 0	Mi 33 44 42 4 11 11
Ka 33 00 04 10 11 02	srG %, isi Hait. 5-3 FT % isi Hait. 4-8 msas 84 • 23-3,11-2 Player Lucas, Landen Mason III, Frank Graham, Devonte' Mykhailiuk, Svi Jackson, Josh Vick, Lagerald	55.6% 50.0%	2r 2r 2r 9 9 9	d half: 2 d half: 14 Total FG-FGA 3-6 3-13 5-14 1-4 4-13 4-8	3-Ptr FG-FGA 0-0 2-6 5-12 0-2 0-2 0-2 2-4	FT-FTA 2-7 16-18 3-4 2-2 6-8 4-5	1-5 2-2 Rel Off 5 0 0 0 4 0	1 Def 8 4 2 3 7 2	20.05 00.05 Tot 13 4 2 3 11 2	PF 4 3 1 5 3 5	Game: Game: TP 8 24 18 4 14 14	8-2 20-3 A 0 5 1 1 3 2	TO 1 3 2 6 1	38.1 69.0 8 8 8 1 0 0 0 0 0	551 2 1 2 0 5 1	Mi 33 44 42 4 11 11
Ka 33 00 04 10 11 02 15	srG % isi Hait: 5-3 FT % isi Hait: 4-8 Insas 84 • 23-3,11-2 Player Lucas, Landen Mason III, Frank Graham, Devonte' Mykhailiuk, Svi Jackson, Josh Vick, Lagerald Bragg Jr., Carlton	55.6% 50.0%	2r 2r 2r 9 9 9	d half: 2 d half: 14 Total FG-FGA 3-6 3-13 5-14 1-4 4-13 4-8 0-1	3-Ptr FG-FGA 0-0 2-6 5-12 0-2 0-2 2-4 0-0	FT-FTA 2-7 16-18 3-4 2-2 6-8 4-5 0-0	1-5 2-2 Rel Off 5 0 0 0 4 0 4 0	1 boun Def 8 4 2 3 7 2 0 0 2	20.09 00.09 ds Tot 13 4 2 3 11 2 1 1 2 1 3	PF 4 3 1 5 3 5 5	Game: Game: TP 8 24 18 4 14 14 14 0	8-2 20-3 0 5 1 1 3 2 0	TO 1 3 2 2 6 1 0	38.1° 69.0° Blk 2 0 1 0 0 0 0 0	Stil 2 1 2 0 5 1 0	Mi 3: 4: 4: 2: 4: 1:
Ka 33 00 04 10 11 02 15 22	srG %, fat Hait: 5-3 FT % fat Hait: 4-8 msas 84 • 23-3,11-2 Player Lucas, Landen Mason III, Frank Graham, Devonte' Mykhailiuk, Svi Jackson, Josh Vick, Lagerald Bragg Jr., Carton Coleby, Dwight	55.6% 50.0%	2r 2r 2r 9 9 9	d half: 2 d half: 14 FG-FGA 3-6 3-13 5-14 1-4 4-13 4-8 0-1 1-1 0-1	3-Ptr FG-FGA 0-0 2-6 5-12 0-2 2-4 0-0 0-0 0-0 0-0 0-0	FT-FTA 2-7 16-18 3-4 2-2 6-8 4-5 0-0 0-0 0-0 0-0	1-5 2-2 Rel Off 5 0 0 0 0 4 0 1 1 1 1 0	1 Def 8 4 2 3 7 2 0 0 2 2	20.05 00.05 ds Tot 13 4 2 3 11 2 1 1 3 2 2	PF 4 3 1 5 3 5 5 0 1	Game: Game: TP 8 24 18 4 14 14 14 0 2	8-2 20-3 1 1 3 2 0 0 0 0	TO 1 3 2 2 6 1 0 0	38.1 69.0 8 1 0 0 0 0 0 0 0 0 0	Stil 2 1 2 0 5 1 0 0 0	Mii 33 43 44 42 44 18 18 18
Ka 33 00 04 10 11 02 15 22	srö %; far Hait: 5-3 FT %; far Hait: 4-8 Insaas 84 • 23-3,11-2 Player Lucas, Landen Mason III, Frank Graham, Devonte' Mykhailiuk, Svi Jackson, Josh Vick, Lagerald Bragg Jr., Carlton Coleby, Dwight Lightfoot, Mitch	55.6% 50.0%	2r 2r 2r 9 9 9	d half: 2 d half: 14 Total FG-FGA 3-6 3-13 5-14 1-4 4-13 4-8 0-1 1-1	3-Ptr FG-FGA 0-0 2-6 5-12 0-2 0-2 2-4 0-0 0-0	FT-FTA 2-7 16-18 3-4 2-2 6-8 4-5 0-0 0-0	1-5 2-2 Rel Off 5 0 0 0 4 0 4 0 1 1	1 boun Def 8 4 2 3 7 2 0 0 2	20.09 00.09 ds Tot 13 4 2 3 11 2 1 1 2 1 3	PF 4 3 1 5 3 5 5 0	Game: Game: TP 8 24 18 4 14 14 14 0 2	8-2 20-3 1 1 3 2 0 0 0 0	TO 1 3 2 2 6 1 0 0	38.1 69.0 8 1 0 0 0 0 0 0 0 0 0	Stil 2 1 2 0 5 1 0 0 0	4 4 33 4 4 2 4 11 11
Ka 33 00 04 10 11 02 15 22	PT% startaat: 4-9 PT% startaat: 4-9 PT% startaat: 4-9 Ptayer Lucas, Landen Mason III, Frank Graham, Devalituk, Svi Jackson, Josh Vick, Lagerald Bragg Jr., Cartlon Coleby, Dwight Lightoot, Mitch Team Totals	55.6% 50.0% Big 12	2n 2n 9 9 9	d half: 2 d half: 14 Total FG-FGA 3-6 3-13 5-14 1-4 4-13 4-8 0-1 1-1 0-1 21-61	3-Ptr FG-FGA 0-0 2-6 5-12 0-2 2-4 0-0 0-0 2-4 0-0 0-0 0-0 0-0 0-0 0-0 0-0	FT-FTA 2-7 16-18 3-4 2-2 6-8 4-5 0-0 0-0 0-0 33-44	1-5 2-2 Rel Off 5 0 0 0 0 4 0 1 1 1 1 0	1 Def 8 4 2 3 7 2 0 0 2 2 30	20.09 00.09 ds Tot 13 4 2 3 11 2 1 3 2 42 42	PF 4 3 1 5 3 5 5 0 1 27	Game: Game: TP 8 24 18 4 14 14 14 0 2 0	8-2 20-3 20-3 1 1 3 2 0 0 0 0 12	TO 1 3 2 2 6 1 0 0 0 15	38.14 69.04 0 1 0 0 0 0 0 0 2 5	% Stil 2 1 2 0 5 1 0 0 0 11	4 Mi 3: 4: 4: 4: 22: 22:
Ka 10 11 12 15 22 44	srG % rist Hait: 5-3 FT % rist Hait: 4-8 nnsas 84 • 23-3,11-2 Player Lucas, Landen Mason III, Frank Graham, Devonte' Mykhailiuk, Svi Jackson, Josh Vick, Lagerald Bragg Jr., Carlton Coleby, Dwight Lightfoot, Mitch Team	55.6% 50.0%	2n 2n 2 9 9 9 9 9	d half: 2 d half: 14 Total FG-FGA 3-6 3-13 5-14 4-13 4-8 0-1 1-1 0-1 21-61 d half: 8-	3-Ptr FG-FGA 0-0 2-6 5-12 0-2 2-4 0-0 0-0 0-0 0-0 0-0	FT-FTA 2-7 16-18 3-4 2-2 6-8 4-5 0-0 0-0 0-0 33-44 2% OT:	1-5 2-2 Rel Off 5 0 0 0 4 0 1 1 1 1 1 2 2 2 2 2 2 2 2 2 2 2 2 2 2	1 boun Def 8 4 2 3 7 2 0 0 2 2 30	20.05 00.05 ds Tot 13 4 2 3 11 2 1 1 3 2 2	PF 4 3 1 5 5 5 0 1 27	Game: Game: TP 8 24 18 4 14 14 14 0 2 0 84	A 0 5 1 1 3 2 0 0 0 0 12 21-1	TO 1 3 2 2 6 1 0 0 0 15 51	38.1 69.0 1 0 0 0 0 0 0 0 2	% File Still 2 1 2 1 2 1 2 1 2 1 2 1 2 1 2 1 2 1 2	4 4 33 4 4 4 2 4 1 1

West Virginia-Phillip, Tarik. Kansas-N

iliuk fouled out with 1:15 remaining led out with 1:07 remaining in reg Ahmad fouled out with 15 seconds

Last FG - WVU OT-00:08, KU OT-02:14. Largest lead - WVU by 14 2nd-02:58, KU by 8 OT-02:14 WVU led for 34:47. KU lef for 08:30. Com

Recap

No. 3 Kansas used a 21-7 run over the remaining 2:20 to send the game to overtime, and then outscored ninth-ranked West Virginia 13-9 in the extra session to pull out a near-miraculous 84-80 victory at Allen Fieldhouse in Lawrence, Kansas.

Frank Mason III scored 24 points - 16 coming from the free throw line, and Devonte' Graham contributed 18 to help Kansas avoid back-toback losses at home for the first time since 1989.

Lawrence, was in control of the game leading by 14 points, 64-50, with three minutes remaining.

Then, they self-destructed when Kansas went to a full-court press after Mason's 3 pulled the Jayhawks to within nine, 64-55.

Two Daxter Miles Jr. missed free throws with 2:06 left opened the door for Graham to make it a six-point game, 64-58.

However, WVU still appeared to be in good shape with 1:07 to go when Tarik Phillip got two free throws to go down to make it 69-62.

But Graham's two free throws with 52 seconds left reduced West Virginia's lead to five. Here, Landon Lucas stole the inbound pass and followed Frank Mason's miss to make it a three-point game with 47 seconds left.

Esa Ahmad's two free throws briefly put West Virginia ahead, 71-66, but Graham came down and drilled another 3 with 36 seconds left to make it a two-point game, 71-69.

Another West Virginia turnover, this one by Phillip, led to two Mason free throws with 21 seconds to go.

He made both, knotting the score at 71.

Immediately in overtime, Graham nailed the fourth of his five 3s and another Phillip turnover led to Josh Jackson's driving layup and a five-point lead. That put West Virginia in chase-mode for the remainder of the game.

Graham hit his fifth triple to give Kansas an eight-point lead, 79-71, its biggest of the game.

A Teyvon Myers 3 and an Adrian layup got the deficit to two, 82-80, with seven seconds left, but Mason made two more free throws to put the game on ice.

West Virginia (20-6, 8-5) began the game on a 10-0 run, led by seven at halftime, and seemingly had things well under control as the clock hit the three minute mark when Phillip's driving layup made it 64-50.

Notebook

It was also the second time in three years that West Virginia has lost in overtime in Lawrence. In 2015, WVU led by as many as 18 points in the first half before falling, 76-69.

Game #27 No. 9/12 West Virginia 83, Texas Tech 74 20T

Feb. 18, 2017 • WVU Coliseum Morgantown, W.Va.

Tex	cas Tech 74 • 17-10/5-9														
			Total	3-Ptr		Reb	ound	ds							
82	Player		FG-FGA	FG-FGA	FT-FTA	Off	Def	Tot	PF	TP	А	то	Blk	Stl	Min
05	Gray, Justin	f	2-4	0-0	0-0	0	1	1	3	4	1	4	0	3	32
11	Smith, Zach	f	4-9	0-2	0-0	1	4	5	2	8	2	6	2	0	43
21	Livingston, Anthony	f	3-5	0-1	1-1	1	5	6	1	7	1	2	0	0	22
10	Stevenson, Niem	g	5-13	3-4	4-6	1	5	6	3	17	2	0	0	0	41
12	Evans, Keenan	g	9-16	2-4	8-8	1	3	4	3	28	4	3	0	1	45
02	Thomas, Devon		0-2	0-0	0-2	0	1	1	5	0	3	2	0	0	24
04	Millinghaus, Shadell		0-0	0-0	0-2	0	0	0	0	0	0	0	0	0	1
15	Ross, Aaron		4-7	2-5	0-0	0	3	3	4	10	1	1	0	0	33
22	Brandsma, Thomas		0-0	0-0	0-0	0	0	0	0	0	0	0	0	0	3
34	Temple, Matthew		0-0	0-0	0-0	0	0	0	1	0	0	1	1	0	6
	Team					1	3	4				1			
	Totals		27-56	7-16	13-19	5	25	30	22	74	14	20	3	4	250
	FG % 1st Half: 12-22 54.	5% 21	nd half: 13	-19 68	4% OT:	2-15		13.3%		Game:	27-	56	48.2%		Deadball
3	FG % 1st Half: 5-9 55.			-3 66.		0-4		0.0%		Game:	7-1	6	43.8%		tebounds
	FT % 1st Half: 4-10 40.	0% 2r	nd half: 3	B-3 100.	0% OT:	6-6	10	00.0%		Game:	13-	19	68.4%		3
We	st Virginia 83 • 21-6/9-	5													

			Total	3-Ptr		Rel	bour	ıds							
82	Player		FG-FGA	FG-FGA	FT-FTA	Off	Def	Tot	PF	TP	Α	то	Blk	Stl	Min
11	Adrian, Nathan	f	1-8	0-3	1-2	2	2	4	0	3	3	1	0	4	47
23	Ahmad, Esa	f	2-9	0-1	2-2	0	2	2	2	6	1	3	0	0	20
45	Macon, Elijah	f	7-8	0-0	3-4	4	8	12	1	17	1	2	0	0	33
02	Carter, Jevon	g	8-16	3-8	5-8	1	6	7	4	24	2	2	0	2	45
12	Phillip, Tarik	g	2-8	1-5	10-10	0	2	2	2	15	6	1	0	4	41
00	Myers, Teyvon		0-1	0-0	0-0	0	2	2	0	0	0	1	0	0	5
03	Bolden, James		0-2	0-2	0-0	0	0	0	1	0	0	2	0	0	3
04	Miles Jr., Daxter		5-8	1-4	0-2	3	1	4	3	11	0	1	0	1	33
15	West, Lamont		1-2	0-1	1-1	0	0	0	3	3	0	0	0	0	7
20	Watkins, Brandon		0-1	0-0	0-0	1	2	3	1	0	0	2	0	0	13
50	Konate, Sagaba		1-2	0-0	2-2	2	0	2	2	4	0	0	0	1	3
	Team					3	2	5							
_	Totals		27-65	5-24	24-31	16	27	43	19	83	13	15	0	12	250
3	FG % 1st Half: 10-25 40. FG % 1st Half: 4-11 36.	4% 2	nd half: 1		1% OT:	4-1 0-2		36.49	6	Game: Game:	27-	.4	41.5	56 F	Deadball Rebounds
	FT % 1st Half: 7-7 100.	0% 21	nd half: 6	-10 60.	0% OT:	11-1	4	78.65	16	Game:	24-	31	77.49	/6	-4

Officials: Gary Maxwell, Michael Stephens, Chance Moo echnical fouls: Texas Tech-None. West Virginia-None.

core by periods	1st	2nd	OT	OT2	Total		In	Off	2nd	Fast
exas Tech	33	31	6	4	74	Points TTU	Paint	T/O 10	Chance	Break
Vest Virginia	31	33	6	13	83	WVU	20 26	10	18	4
vest Virginia sst FG - TTU OT2-02:21. WVU (33	6	13	83	WVU			18 10 times	4

Recat

Chance Break Bench 6 8 13 14 10 16

West Virginia got season high scoring performances from Jevon Carter and Elijah Macon to outlast game Texas Tech 83-74 in double overtime at the WVU Coliseum.

Texas Tech got a difficult, contested 3-point shot from Keenan Evans with five seconds left to tie the game at 64 in regulation.

Following a West Virginia timeout, Carter's running jumper near the elbow drew the back of the iron to send the game into overtime.

The Mountaineers, which didn't convert a field goal during the final 5:42 of regulation, needed all six free throws they made in the first overtime to extend the game to a second extra session.

In the second overtime, Carter snapped West Virginia's 10-minute field goal drought with a driving layup off the opening tip. Macon, who scored 17 points and grabbed a game-high 12 rebounds, got a nifty baseline basket off the glass.

Then, Daxter Miles Jr. made the play of the game when he jumped above everyone to tip in Carter's miss with his left hand.

Miles got another massive put-back with 1:42 to go when he dunked Adrian's close one that wouldn't go down.

This time. West Virginia made its free throws down the stretch - all four coming from Tarik Phillip - to salt away its first overtime victory of the season.

West Virginia wasn't able to close this one out in regulation despite leading by six with 2:44 to go.

Two big missed free throws by Miles Jr. with 2:10 left opened the door for Tech to score a couple of quick baskets and put the pressure back on the Mountaineers. Another miss at the line, this one by Carter with 27 seconds left and West Virginia leading by three, opened the door for Tech to tie it.

The Red Raiders couldn't miss in regulation, shooting 54.5 percent in the first half and then 64.5 percent in the second. But in the two overtime periods Tech hit just two of 15 and missed all four of its 3-point field goal tries.

Carter led everyone with 24 points, hitting eight of 16 from the floor and adding five of eight from the line. His impressive stat line also included seven rebounds, a couple of assists and two steals.

Macon easily played his best game of the year, scoring 17 (one shy of his career high 18 scored against Stetson in 2015) while grabbing a game high 12 rebounds, a couple key ones coming at the defensive end in overtime

Notebook

West Virginia improved to 10-2 all-time against Texas Tech and 5-0 all-time against the Red Raiders in Morgantown.





The Mountaineers, looking to win for the first time ever in



Game #28 No. 12/13 West Virginia 77, Texas 62 Feb. 20, 2017 • WVU Coliseum

Moraantown, W.Va.

те	xas 62 • 10-18/4-11														
			Total	3-Ptr			boun								
22	Player			FG-FGA			Def			TP	Α		Blk		
31	Allen, Jarrett	f	7-9	0-0	3-6	2	5	7	2	17	1	4	2	1	37
32	Cleare, Shaquille	f	1-1	0-0	0-0	0	3	3	2	2	0	1	1	0	13
01	Jones, Andrew	g	3-9	1-3	4-4	2	1	3	3	11	4	1	0	1	33
10	Davis Jr., Eric	g	6-14	2-6	0-0	0	4	4	2	14	0	4	0	1	36
12	Roach Jr., Kerwin	g	3-8	0-1	7-8	1	4	5	1	13	3	4	0	2	33
03	Young, Jacob		1-2	0-1	0-0	1	0	1	2	2	0	1	0	0	6
04	Banks, James		0-1	0-0	1-2	0	5	5	0	1	0	0	4	0	22
05	Yancy, Kendal		1-4	0-1	0-0	0	1	1	2	2	1	0	0	1	18
14	Isom, Mareik		0-1	0-1	0-0	0	0	0	0	0	0	0	0	0	2
	Team					1	1	2	1						
3FC	Totals 5 % 1st Half: 11-26 42.3% 5 % 1st Half: 2-8 25.0%	2nd	i half: 1	3-13 -23 47.8 -5 20.0	96 Gan	7 ne: 2 ne:	24 22-49 3-13	31 44 23	15 .9% .1%	62	9	15	7		ebound
3FC F	Totals 3 % 1st Half: 11-26 42.3%	2nd 2nd	i half: 11 i half: 1 i half: 7	-23 47.8	' 1% Gan 1% Gan	7 ne: 2 ne: 1	24 22-49 3-13	31 23 23 75	15 .9% .1%	62	9	15	7		Deadba
3FC FT	Totals 5 % 1st Half: 11-26 42.3% 5 % 1st Half: 2-8 25.0% T % 1st Half: 8-11 72.7%	2nd 2nd	i half: 11 i half: 1 i half: 7 - 5 Total	-23 47.8 -5 20.0 -9 77.8	1% Gan 1% Gan 1% Gan	7 ne: 2 ne: 1 ne: 1	24 22-49 3-13 15-20	31 23 75 ds	15 .9% .1% .0%	62 TP	9 A		7 Blk	R	Deadba tebound 2
3FC F1 We	Totals 5 % 1st Half: 11-26 42.3% 5 % 1st Half: 2-8 25.0% 7 % 1st Half: 8-11 72.7% est Virginia 77 • 22-6/	2nd 2nd	i half: 11 i half: 1 i half: 7 - 5 Total	-23 47.8 -5 20.0 -9 77.8 3-Ptr	1% Gan 1% Gan 1% Gan	7 ne: 2 ne: 1 ne: 1	24 22-49 3-13 15-20	31 23 75 ds	15 .9% .1% .0%					R	Deadba tebound 2
3F0 F1 We	Totals 5 % 1st Half: 11-26 42.3% 5 % 1st Half: 2-8 25.0% 7 % 1st Half: 8-11 72.7% est Virginia 77 • 22-6/ Player	2nd 2nd /10	i half: 11 i half: 1 i half: 7 -5 Total FG-FGA	-23 47.8 -5 20.0 -9 77.8 3-Ptr FG-FGA	1% Gan 1% Gan 1% Gan	7 ne: 2 ne: 1 ne: 1 Rel Off	24 22-49 3-13 15-20 boun Def	31 244 23 75 ds Tot	15 .9% .1% .0%	ТР	A	TO	Bik	Sti	Deadba tebound 2 Min
3FC F1 We ## 11	Totals 3 % 1st Half: 11-26 42.3% 5% 1st Half: 2-8 25.0% 7% 1st Half: 8-11 72.7% est Virginia 77 • 22-6/ Player Adrian, Nathan	2nd 2nd 710	i half: 11 i half: 1 i half: 7 -5 Total FG-FGA 2-8	-23 47.8 -5 20.0 -9 77.8 3-Ptr FG-FGA 2-5	1% Gan 1% Gan 1% Gan FT-FTA 0-0	7 ne: 2 ne: 1 ne: 1 Rel Off	24 22-49 3-13 15-20 boun Def	31 23 23 75 ds Tot 2	15 .9% .1% .0% PF 2	TP 6	A	<u>T0</u>	Bik 1	Stl	2 2 Min 27
3FC F1 We ## 11 45 02	Totals 3 % 1st Half: 11-26 42.3% % 1st Half: 2-8 25.0% % 1st Half: 8-11 72.7% est Virginia 77 • 22-6/ Player Adrian, Nathan Macon, Elijah	2nd 2nd /10	i half: 11 i half: 1 i half: 7 -5 Total FG-FGA 2-8 4-4	-23 47.8 -5 20.0 -9 77.8 3-Ptr FG-FGA 2-5 0-0	% Gan % Gan % Gan <u>FT-FTA</u> 0-0 2-2	7 ne: 2 ne: 1 ne: 1 Rel Off 1	22-49 3-13 15-20 boun Def 1	31 23 75 ds Tot 2 2	15 .9% .1% .0% PF 2 4	TP 6 10	A 2 0	<u>TO</u> 1	Bik 1	Stl 2	Min 27 14
3FC F W 45 02 04	Totals 3 % 151 Half: 11-26 42.3% 3 % 151 Half: 2-8 25.0% 7 % 151 Half: 8-11 72.7% est Virginia 77 • 22-6/ Player Adrian, Nathan Macon, Elijah Carter, Jevon	2nd 2nd 710 f f g	1 half: 11 1 half: 1 1 half: 7 -5 Total FG-FGA 2-8 4-4 9-17	-23 47.8 -5 20.0 -9 77.8 3-Ptr FG-FGA 2-5 0-0 2-6	9% Gan 9%	7 ne: 2 ne: 1 Rel Off 1 1 0	22-49 3-13 15-20 boun <u>Def</u> 1 10	31 244 23 75 ds Tot 2 10	15 .9% .0% PF 2 4 2	TP 6 10 24	A 2 0 4	TO 1 0	Blk 1 0	Stl 2 0	Min 27 14 38
3FC F W 45 02 04 12	Totals 3 % 151 Half: 11-26 42.3% 3 % 151 Half: 2-8 25.0% 7 % 1st Half: 8-11 72.7% est Virginia 77 • 22-6/ Player Adrian, Nathan Macon, Elijah Carter, Jevon Miles Jr., Daxter Philip, Tarik	2nd 2nd 710 f f g g	1 half: 11 half: 1 half: 7 -5 Total FG-FGA 2-8 4-4 9-17 0-2	-23 47.8 -5 20.0 -9 77.8 3-Ptr FG-FGA 2-5 0-0 2-6 0-2	1% Gan 1% Gan 1% Gan 1% Gan 0-0 2-2 4-4 0-0 1-2	7 ne: 1 ne: 1 Ne: 1 0 1 0 1 0	22-49 3-13 15-20 boun Def 1 10 2	31 23 75 ds Tot 2 10 3	15 .9% .1% .0% PF 2 4 2 2	TP 6 10 24 0	A 2 0 4	TO 1 0 1 3	Blk 1 0 0	Stl 2 0 1 2	Min 27 14 38 13 29
3FC F1 We 111 45 02 04 12 00	Totals 3% ist Half: 11-26 42.3% 5% ist Half: 2-8 25.0% 7% ist Half: 8-11 72.7% est Virginia 77 • 22-6/ Player Adrian, Nathan Macon, Elijah Carter, Jevon Miles Jr., Daxter	2nd 2nd 710 f f g g	thalf: 11 thalf: 1 thalf: 7 -5 Total FG-FGA 2-8 4-4 9-17 0-2 0-5	-23 47.8 -5 20.0 -9 77.8 FG-FGA 2-5 0-0 2-6 0-2 0-1	1% Gan 1% Gan 1% Gan 1% Gan 0-0 2-2 4-4 0-0	7 ne: 2 ne: 1 Rel Off 1 1 0 1	24 22-49 3-13 15-20 boun Def 1 10 2 3	31 31 44 23 75 75 75 75 10 3 3	15 .9% .0% PF 2 4 2 2 2 2	TP 6 10 24 0 1	A 2 0 4 1	TO 1 0 1 3 4	Blk 1 0 0 1	Sti 2 0 1 2	2 2 Min 27 14 38 13
3FC F W 45 02 04 12 00 03	Totals 3% 1st Hail: 11-26 22.3% 3% 1st Hail: 2-8 22.5% 5% % 1st Hail: 8-11 72.7% 22.6% est Virginia 77 • 22-6/ Player Adrian, Nathan Macon, Elijah Adrian, Nathan Macon, Elijah Miles Jr., Jevon Matter Philip, Tarik Wyers, Teyvon Daxter Philip, Tarik	2nd 2nd 710 f f g g	thalf: 11 thalf: 1 thalf: 7 -5 Total FG-FGA 2-8 4-4 9-17 0-2 0-5 2-5	-23 47.8 -5 20.0 -9 77.8 3-Ptr FG-FGA 2-5 0-0 2-6 0-2 0-1 0-0	6% Gan 9% Gan 9% Gan 9% Gan 0-0 2-2 4-4 0-0 1-2 0-0	7 ne: 2 ne: 1 Rel Off 1 1 0 1 0 1	24 22-49 3-13 15-20 boun Def 1 1 10 2 3 0	31 44 23 75 ds <u>Tot</u> 2 10 3 3 1	15 .9% .1% .0% PF 2 4 2 2 2 2 0	TP 6 10 24 0 1 4	A 2 0 4 1 4 4	TO 1 0 1 3 4 1	Blk 1 0 0 1 0	Stil 2 0 1 2 1 0	Min 27 14 38 13 29 18
3FC F	Totals % 1st Haif: 11-26 42.3% % 1st Haif: 2-8 25.0%, % 1st Haif: 2-8 25.0%, sets Virginia 77 • 22-6/ Player Adrian, Nathan Macon, Eiljah Carter, Jevon Miles Jr., Daxter Philip, Tarik Myers, Teyvon Bolden, James	2nd 2nd 710 f f g g	d half: 11 half: 1 half: 7 -5 Total FG-FGA 2-8 4-4 9-17 0-2 0-5 2-5 0-1	-23 47.8 -5 20.0 -9 77.8 3-Ptr FG-FGA 2-5 0-0 2-6 0-2 0-1 0-0 0-1	6% Gan 9% Gan 9% Gan 9% Gan 9% Gan 9% 9% 9% 9% 9% 9% 9% 9% 9% 9% 9% 9% 9%	Rel 0ff 1 0 1 0 1 0	24 22-49 3-13 15-20 boun <u>Def</u> 1 10 2 3 0 0 0	31 44 23 75 ds Tot 2 10 3 3 1 0	15 .9% .1% .0% PF 2 4 2 2 2 2 0 0	TP 6 10 24 0 1 4 0	A 2 0 4 1 4 4 0	TO 1 0 1 3 4 1 0	Blk 1 0 0 0 1 0 0	Stil 2 0 1 2 1 0 0 0	Min 27 14 38 13 29 18 0+

14	Harler, Chase			0-0	0-0	0-0	0	0	0	0	0	0	0	0	0	2	
15	West, Lamont			7-10	6-8	3-3	1	3	4	1	23	2	0	1	0	23	
20	Watkins, Brando	n		0-1	0-0	1-2	1	0	1	2	1	0	0	0	0	11	
25	Bender, Maciej			0-4	0-1	0-0	2	2	4	0	0	3	0	1	0	10	
50	Konate, Sagaba			4-4	0-0	0-0	1	0	1	3	8	0	1	1	1	15	
	Team						1	0	1				1				
	Totals			28-61	10-24	11-13	10	22	32	18	77	20	12	5	7	200	
FC	5 % 1st Half: 15-36	41.7%	2nd	half: 13	-25 52.0	0% Gan	ne: 2	28-61	45	.9%						Deadball	
	5 % 1st Half: 7-13				11 27.3		ne: 1								R	ebound	i
	[% 1st Half 9-11	81.8%			-2 10		ne 1										

% 1st Half: % 1st Half:				
als: Joe DeR nical fouls: T				

Attendance. 10400			
Score by periods	1st	2nd	Total
Texas	32	30	62
West Virginia	46	31	77

Last FG - UT 2nd-04:47, WVU 2nd-02:19. Largest lead - UT by 10 1st-15:28, WVU by 20 2nd-09:33. UT led for 07:47. WVU led for 29:22. Game was tied for 01:53.

Recap

Jevon Carter matched his season-high with 24 points and Lamont West came off the bench to score 23 to lead 12th-ranked West Virginia to a 77-62 victory over Texas at the WVU Coliseum in Morgantown on ESPN's Big Monday..

The Mountaineers improved to 22-6 overall, but that was secondary to what happened near the end of the first half when West Virginia coach Bob Huggins went to his knees and grabbed his chest following a timeout.

A hushed silence fell over the 10,460 inside the arena as it took a moment for Huggins to be helped to his feet. He said afterward that he felt light headed and his heart defibrillator went off and it gave him a shock. After communicating with his personal doctor, who was at the game, he continued to coach without any issues.

"I was a little light headed and when the defibrillator goes off it feels like a horse kicks you," Huggins said on his postgame radio show. He said it happened to him once before, "And I didn't like it either time."

After a slow start, Huggins' team used a 21-3 run to turn an early 12-2 deficit into a 16-point advantage with 1:43 remaining in the first half. West was the catalyst, draining five of his seven 3-point attempts to score 20 by halftime.

At the game was Lamont's mother, Tonya, a former star player at Purdue in the mid-1990s. His mother was also here for the Oklahoma State game on February 4 when he scored a then-season-high 21 points.

"We ran a bunch of things for him," Huggins said. "When he made his first couple it was against the zone and they just didn't pay attention to him and then we tried to run some stuff to iso him on the side that Lamont was on and that worked. And then we ran some John Beilein 'football' for him and we ran some stuff we used to run for KJ (Kevin Jones) for him and he just kept making shots."

In the second half, Jevon Carter took over and scored 11 of his game high 24, matching the season high 24 he scored two nights prior against Texas Tech.

The junior guard also grabbed 10 rebounds, handed out four assists and made a steal in 38 minutes of work.

Junior forward Elijah Macon continued his outstanding work with 10 points and a pair of rebounds.

The Longhorns got 17 points and seven rebounds from freshman Jarrett Allen.

Notebook

West Virginia swept the season series against Texas for the second time since joining the Big 12. The other was the 2013 season, WVU's first season in the Big 12.

Game #29

No. 12/13 West Virginia 61, TCU 60 Feb. 25, 2017 • Schollmaier Arena

Fort Worth, Texas

				Total	3-Ptr			oun							اربعا	
\$\$	Player		_		FG-FGA						TP		TO		Stl	Min
11	Adrian, Nathan		f	5-11	1-2	2-2	4	4	8	1	13	5	2	0	1	38
45	Macon, Elijah		f	4-10	0-0	0-1	5	0	5	3	8	2	0	1	0	20
02	Carter, Jevon		g	6-16	2-5	1-2	1	4	5	4	15	3	1	1	3	37
04	Miles Jr., Daxter		g	1-2	0-1	1-2	0	1	1	1	3	1	1	0	1	21
12	Phillip, Tarik		g	0-8	0-1	4-4	0	3	3	3	4	3	3	0	3	25
00	Myers, Teyvon			4-6	0-1	0-1	1	1	2	0	8	0	1	0	3	13
14	Harler, Chase			0-1	0-1	0-0	0	0	0	1	0	0	1	0	0	4
15	West, Lamont			2-7	0-3	0-0	0	2	2	2	4	0	0	0	0	18
20	Watkins, Brandon			0-0	0-0	2-2	0	0	0	3	2	0	0	0	1	5
25	Bender, Maciej			0-2	0-0	0-0	1	0	1	1	0	0	0	2	0	7
50	Konate, Sagaba			2-2	0-0	0-1	2	0	2	1	4	0	1	1	0	12
	Team						3	4	7				1			
	Totals			24-65	3-14	10-15	17	19	36	20	61	14	11	5	12	200
																0
	FT % 1st Half: 5-7	71.4%	2n	id half: 5	5-8 62.5	5% Gai	me: 1	0-15	6	6.7%						
		71.4%	2n	id half: 5 Total	5-8 62.9 3-Ptr	5% Gai		0-15		8.7%						
тс		71.4%	2r	Total				oun	ds		тр	A	то	Blk	Sti	Mir
тС ##	U 60 • 17-12 (6-10)	71.4%	2r f	Total	3-Ptr		Ret	oun	ds		<u>тр</u> 11	<u>A</u>	<u>то</u>	Blk 4	Sti 0	
	U 60 • 17-12 (6-10) Player	71.4%	f	Total FG-FGA	3-Ptr FG-FGA	FT-FTA	Reb	ooun Def	ds Tot	PF						25
TC	U 60 • 17-12 (6-10) Player Brodziansky, Vlad	71.4%	f	Total FG-FGA 4-6	3-Ptr FG-FGA 1-1	FT-FTA 2-4	Reb Off	boun Def 4	ds Tot 5	PF 1	11	1	1	4	0	25 38
TC	U 60 • 17-12 (6-10) Player Brodziansky, Vlad Fisher, Jaylen	71.4%	f g g	Total FG-FGA 4-6 5-13	3-Ptr FG-FGA 1-1 3-6	FT-FTA 2-4 5-6	Reb Off 1 0	Def 4 2	ds Tot 5 2	PF 1 2	11 18	1	1	4	0	25 38 18
TC 10 00	J 60 • 17-12 (6-10) Player Brodziansky, Vlad Fisher, Jaylen Parrish, Brandon	71.4%	f	Total FG-FGA 4-6 5-13 1-4	3-Ptr FG-FGA 1-1 3-6 0-3	FT-FTA 2-4 5-6 1-2	Ret Off 1 0	Def 4 2 4	ds Tot 5 2 4	PF 1 2 3	11 18 3	1 4 0	1 6 1	4 1 1	0 2 0	25 38 18 36
10 11 25	U 60 • 17-12 (6-10) Player Brodziansky, Vlad Fisher, Jaylen Parrish, Brandon Robinson, Alex	71.4%	f 9 9	Total FG-FGA 4-6 5-13 1-4 4-10	3-Ptr FG-FGA 1-1 3-6 0-3 1-2	FT-FTA 2-4 5-6 1-2 2-4	Ret Off 1 0 2	Def 4 2 4 2	ds Tot 5 2 4 4	PF 1 2 3 3	11 18 3 11	1 4 0 3	1 6 1	4 1 1	0 2 0 1	25 38 18 36 32
10 11 25 34	J 60 • 17-12 (6-10) Player Brodziansky, Vlad Fisher, Jaylen Parrish, Brandon Robinson, Alex Williams, Kenrich	71.4%	f 9 9	Total FG-FGA 4-6 5-13 1-4 4-10 4-7	3-Ptr FG-FGA 1-1 3-6 0-3 1-2 1-2	FT-FTA 2-4 5-6 1-2 2-4 1-2	Ret Off 1 0 2 4	Def 4 2 4 2 6	ds Tot 5 2 4 4 10	PF 1 2 3 3 3	11 18 3 11 10	1 4 0 3 2	1 6 1 1 2	4 1 1 1 0	0 2 0 1 2	25 38 18 36 32 28
10 00 11 25 34 01	J 60 • 17-12 (6-10) Player Brodziansky, Vlad Fisher, Jaylen Parrish, Brandon Robinson, Alex Williams, Kenrich Bane, Desmond	71.4%	f 9 9	Total FG-FGA 4-6 5-13 1-4 4-10 4-7 2-5	3-Ptr FG-FGA 1-1 3-6 0-3 1-2 1-2 2-3	FT-FTA 2-4 5-6 1-2 2-4 1-2 0-0	Reb Off 1 0 2 4 1	Def 4 2 4 2 6 4	ds Tot 5 2 4 4 10 5	PF 1 2 3 3 3 1	11 18 3 11 10 6	1 4 0 3 2 2	1 6 1 1 2 5	4 1 1 1 0	0 2 0 1 2 1	Min 25 38 18 36 32 28 5 10
TC 10 10 11 25 34 01 02	J 60 • 17-12 (6-10) Player Brodziansky, Vlad Fisher, Jaylen Parrish, Brandon Robinson, Alex Williams, Kenrich Bane, Desmond Williams, Michael	71.4%	f 9 9	Total FG-FGA 4-6 5-13 1-4 4-10 4-7 2-5 0-0	3-Ptr FG-FGA 1-1 3-6 0-3 1-2 1-2 2-3 0-0	FT-FTA 2-4 5-6 1-2 2-4 1-2 0-0 0-0	Ret Off 1 0 2 4 1 0	Def 4 2 4 2 6 4 0	ds Tot 5 2 4 4 10 5 0	PF 1 2 3 3 3 1 0	11 18 3 11 10 6 0	1 4 0 3 2 2 1	1 6 1 1 2 5 0	4 1 1 0 1 0	0 2 0 1 2 1 0	25 38 18 36 32 28 5
TC 10 00 11 25 34 01 02 32	U 60 • 17-12 (6-10) Player Brodziansky, Vlad Fisher, Jaylen Parrish, Brandon Robinson, Alex Williams, Kenrich Bane, Desmond Williams, Michael Shepherd, Karviar	71.4%	f 9 9	Total FG-FGA 4-6 5-13 1-4 4-10 4-7 2-5 0-0 0-1	3-Ptr FG-FGA 1-1 3-6 0-3 1-2 1-2 2-3 0-0 0-0	FT-FTA 2-4 5-6 1-2 2-4 1-2 0-0 0-0 0-0 0-0	Ret Off 1 0 2 4 1 0 0 0	Def 4 2 4 2 6 4 0 4	ds <u>Tot</u> 5 2 4 4 10 5 0 4	PF 1 2 3 3 3 1 0 2	11 18 3 11 10 6 0	1 4 0 3 2 2 1 0	1 6 1 1 2 5 0 2	4 1 1 0 1 0 1	0 2 0 1 2 1 0 0	25 38 18 36 32 28 5 10
TC 10 00 11 25 34 01 02 32	U 60 • 17-12 (6-10) Player Brodziansky, Vlad Fisher, Jaylen Parrish, Brandon Robinson, Alex Williams, Kenrich Bane, Desmond Williams, Michael Shepherd, Karviar Washburn, Chris	71.4%	f 9 9	Total FG-FGA 4-6 5-13 1-4 4-10 4-7 2-5 0-0 0-1	3-Ptr FG-FGA 1-1 3-6 0-3 1-2 1-2 2-3 0-0 0-0	FT-FTA 2-4 5-6 1-2 2-4 1-2 0-0 0-0 0-0 0-0	Ret Off 1 0 2 4 1 0 0 1	Def 4 2 4 2 6 4 0 4 0 4 2	ds <u>Tot</u> 5 2 4 4 10 5 0 4 3	PF 1 2 3 3 3 1 0 2 3	11 18 3 11 10 6 0	1 4 0 3 2 2 1 0	1 6 1 2 5 0 2 1	4 1 1 0 1 0 1	0 2 0 1 2 1 0 0	25 38 18 36 32 28 5 10
10 00 11 25 34 01 02 32 33	U 60 • 17-12 (6-10) Player Brodziansky, Vlad Fisher, Jaylen Parrish, Brandon Robinson, Alex Williams, Kenrich Bane, Desmond Williams, Michael Shepherd, Karviar Washburn, Chris Team Totals		f 9 9 9	Total FG-FGA 4-6 5-13 1-4 4-10 4-7 2-5 0-0 0-1 0-0 20-46	3-Ptr FG-FGA 1-1 3-6 0-3 1-2 1-2 2-3 0-0 0-0 0-0 0-0 8-17	FT-FTA 2-4 5-6 1-2 2-4 1-2 0-0 0-0 0-0 0-0 1-2 12-20	Ret Off 1 0 2 4 1 0 0 1 0 1 0 9	Def 4 2 4 2 6 4 2 6 4 0 4 2 1 29	ds <u>Tot</u> 5 2 4 4 10 5 0 4 3 1 38	PF 1 2 3 3 1 0 2 3 18	11 18 3 11 10 6 0 0 1	1 4 0 3 2 2 1 0 1	1 6 1 2 5 0 2 1 2	4 1 1 0 1 0 1 0	0 2 0 1 2 1 0 0 0 0	25 38 36 32 28 5 10 8 200
TC 10 00 11 25 34 01 02 33 33	J 60 + 17-12 (6-10) Player Brodziansky, Vlad Fisher, Jaylen Parrish, Brandon Robinson, Alex Williams, Kenrich Bane, Desmon Milliams, Michael Shepherd, Karviar Team Totals C % tist Hait: 9-24	37.5%	f 9 9 9	Total <u>FG-FGA</u> 4-6 5-13 1-4 4-70 4-7 2-5 0-0 0-1 0-0 20-46 d half: 11	3-Ptr FG-FGA 1-1 3-6 0-3 1-2 1-2 2-3 0-0 0-0 0-0 0-0 8-17 1-2 50.0	FT-FTA 2-4 5-6 1-2 2-4 1-2 0-0 0-0 0-0 1-2 12-20 3% Gai	Ret Off 1 0 0 2 4 1 0 0 1 0 0 1 0 9 9	Def 4 2 4 2 6 4 2 6 4 0 4 2 1 29 20-46	ds <u>Tot</u> 5 2 4 4 10 5 0 4 3 1 38 4	PF 1 2 3 3 3 1 0 2 3 3 1 8 3.5%	11 18 3 11 10 6 0 0 1	1 4 0 3 2 2 1 0 1	1 6 1 2 5 0 2 1 2	4 1 1 0 1 0 1 0	0 2 0 1 2 1 0 0 0 0	25 38 18 32 28 5 10 8 200 200
TC 10 10 11 25 34 01 02 33 33 1 31 31	U 60 + 17-12 (6-10) Player Brodziansky, Vlad Fisher, Jaylen Parrish, Brandon Robinson, Alex Williams, Kenrich Bane, Desmond Williams, Michael Bane, Desmond Williams, Michael Shepherd, Karvia Shepherd, Kathal Shepherd, Kathal Shepherd, Shell Shepherd, Shell Shell Shell Shepherd, Shell Shel		f g g g 2n 2n 2n	Total <u>FG-FGA</u> 4-6 5-13 1-4 4-70 4-7 2-5 0-0 0-1 0-0 20-46 d half: 11	3-Ptr FG-FGA 1-1 3-6 0-3 1-2 1-2 2-3 0-0 0-0 0-0 0-0 8-17 -22 50.0 3-7 42.5	FT-FTA 2-4 5-6 1-2 2-4 1-2 0-0 0-0 0-0 1-2 12-20 3% Gai	Ret Off 1 0 0 2 4 1 0 0 1 0 0 1 0 9 9	00000 Def 4 2 4 2 6 4 2 6 4 0 4 2 1 29 20-466 8-17	ds <u>Tot</u> 5 2 4 4 10 5 0 4 3 8 4 4 4 4 4	PF 1 2 3 3 1 0 2 3 18	11 18 3 11 10 6 0 0 1	1 4 0 3 2 2 1 0 1	1 6 1 2 5 0 2 1 2	4 1 1 0 1 0 1 0	0 2 0 1 2 1 0 0 0 0	25 38 36 32 28 5 10 8 200

Recap

West Virginia

Last FG - WVU 2nd-03:36, TCU 2nd-02:08. Largest lead - WVU by 9 1st-09:11, TCU by 3 1st-00:03. WVU led for 27:15, TCU led for 05:49, Game wave text for 05:45.

Sometimes you lose pretty and sometimes you lose ugly. West Virginia got one of those never-ugly road wins over desperate TCU at Schollmaier Arena, 61-60.

The game came down to the final possession after Daxter Miles Jr. made one of two free throws with 4.8 seconds left to give the Mountaineers a one-point advantage.

Following a TCU timeout, the Horned Frogs got the ball up the floor to Desmond Bane on the right wing, but his game-winning, 3-point try was wide left as time expired.

WVU shot a depressing 37 percent from the floor, including 21.4 percent from 3, made 10 of 15 from the free throw line and it got hammered on the glass in the first half.

But where the Mountaineers made up the difference was off turnovers (19-10 scoring advantage), bench scoring (plus-11) and shot attempts (65-46) while grabbing 14 offensive rebounds in the second half when WVU was better off kicking it into the basket instead of shooting it.

West Virginia led by nine, 18-9, with 8:27 left in the first half after a Jevon Carter jumper, but poor shooting and turnovers enabled TCU to dose out the first half on an 8-0 run and take a 30-27 halftime lead when Bane got his 3-pointer from the wing to go down ahead of the horn

The second half was basically a back-and-forth affair with a total of 12 lead changes and eight ties.

TCU's biggest second-half lead was three, 40-37 with 15 minutes remaining before West Virginia edged back out in front, 45-43, on an Elijah Macon basket. The two teams exchanged baskets until the Mountaineers began to open some room with four minutes to go.

Nathan Adrian's layup put West Virginia ahead 58-55 with 3:45 to go. After TCU's Vladimir Brodziansky was unable to convert a one-andone, Tarik Phillip added two free throws at the other end to push the Mountaineers' lead to five, 60-55.

But Brodziansky answered with a 3 with 2:13 remaining and Jaylen Fisher's two free throws made it a one-point game with 50 seconds to go

Alex Robinson could have given TCU the lead with 10 seconds left, but he only got one of his two free throws to go down to tie the game at 60.

For the third straight game, Carter led West Virginia with 15 points, despite shooting just six of 16 from the floor. Adrian contributed 13 points and a team-best eight rebounds, while Macon had a solid eight points and five rebounds - all five boards coming on the offensive glass.

Notebook

West Virginia improved to 11-0 all-time against TCU with a 5-0 record in games at TCU.

Game #30

No. 11/11 Baylor 71, No. 10/10 West Virginia 62 Feb. 27, 2017 • Ferrell Center Waco, Texas

+ Virginia 62 • 23-7/11-6\#10/10

We	st Virginia 62 • 23-	7(11-6)#	10/	10												
				Total	3-Ptr		Re	boun	ds							
22	Player			FG-FGA	FG-FGA	FT-FTA	Off	Def	Tot	PF	TP	A	то	Blk	Stl	Min
11	Adrian, Nathan		f	1-5	0-3	0-0	0	1	1	4	2	2	1	1	0	16
45	Macon, Elijah		f	5-8	0-0	1-5	1	3	4	3	11	1	0	0	1	23
02	Carter, Jevon		g	6-14	2-4	4-4	4	5	9	4	18	1	2	0	3	38
04	Miles Jr., Daxter		g	2-3	1-2	2-2	0	0	0	3	7	3	2	0	0	17
12	Phillip, Tarik		g	4-11	0-1	4-4	3	0	3	2	12	3	1	0	2	31
00	Myers, Teyyon			2-4	0-1	2-2	0	0	0	2	6	3	0	0	1	15
03	Bolden, James			0-1	0-0	0-0	0	0	0	1	0	0	0	0	1	3
14	Harler, Chase			0-1	0-0	0-0	0	0	0	1	0	1	0	0	0	2
15	West, Lamont			1-7	0-3	2-2	0	2	2	3	4	0	0	0	0	22
20	Watkins, Brandon			0-1	0-0	0-0	0	1	1	2	0	0	2	0	0	9
				1-3	0-0	0-0	1	0	1	2	2	1	2	2	0	17
25	Bender, Maciej			0-1	0-0	0-0	0	2	2	3	2	0	0	2	0	7
50	Konate, Sagaba			0-1	0-0	0-0				3	0	0	0	0	0	/
_	Team						0	0	0							
	Totals			22-59	3-15	15-19	9	14	23	29	62	15	8	3	8	200
	FG % 1st Half: 10-28	35.7%	21	nd half: 12	-31 38.	7% Gai	me: :	22-59	3	7.3%						Deadball
	FG % 1st Half: 1-6	16.7%	2r	nd half: 2	-9 22.			3-15		0.0%						ebounds
	FT % 1st Half: 9-11	81.8%	2r	nd half: 6	-8 75.	0% Gar	me:	15-19	7	8.9%						2
Ba	ylor 71 • 24-6(11-6)	¥11/11														
				Total	3-Ptr		Re	boun	ds							
22	Player			FG-FGA	FG-FGA	FT-FTA	Off	Def	Tot	PF	TP	A	то	Blk	Stl	Min
00	Lual-Acuil Jr., Jo		f	5-7	0-0	1-2	3	7	10	4	11	0	1	1	0	33
05	Motley, Johnathan		f	6-12	0-1	11-11	3	5	8	3	23	2	2	3	0	35
03	Lindsey, Jake		9	1-4	0-0	4-5	0	1	1	2	6	4	2	0	1	27
22	McClure, King		g	1-2	0-1	2-2	1	0	1	0	4	0	1	0	0	16
24	Wainright, Ishmail		g	3-5	0-1	1-4	3	5	8	3	7	2	3	0	2	36
01	Mitchell, Wendell		a	1-5	0-1	2-3	0	2	2	2	4	2	3	1	0	19
21	Omot. Nuni			1-3	0-1	2-3	1	1	2	1	4	0	0	2	0	7
21	Freeman, Al			3-6	3-5	3-5	0	2	2	3	12	1	4	0	0	22
				0-2	0-0	0-0	2	2	2	1	0	0	2	0	0	5
31	Maston, Terry			0-2	0-0	0-0	2	6	2	1	0	0	2	U	0	S
_	Team			04.45	0.40	00.04				4.0						000
	Totals			21-45	3-10	26-34	14	29	43	19	71	11	18	7	3	200
	FG % 1st Half: 9-22	40.9%	2r	nd half: 12	-23 52.	2% Gai	me: :	21-45	4	6.7%						Deadball
3	FG % 1st Half: 1-4	25.0%	2r	nd half: 2	-6 33.	3% Gai	me:	3-10	3	0.0%					R	ebounds
	FT % 1st Half: 9-15	60.0%	2r	nd half: 17	-19 89.	5% Gai	me: 3	26-34	7	6.5%						4,1
0.0																
	ials: R- Ray Natili, U1- Ja inical fouls: West Virginia				issinger											
	ndance: 8203	s-inone. Di	syiu	I-I EAM.												
7410	1041100. 0200															
Sco	re by periods	1:	st	2nd T	otal					In	0		2nd		151	
Wes	st Virginia	3	0	32 (62			Point WVII		Paint	T/		Chance			Bench
Bay		2	8	43	71			RU		34 32	21		4	-		12 20
								DU		32	a		12			20
	FG - WVU 2nd-00:29, BU 2										core tie					
	est lead - WVU by 8 2nd-09:									Le	ad cha	anged	- 10 ti	mes		
	led for 18:11. BU led for 19															

Recap

Chance 12 9 Break Bench 4 18 4 7

> Eleventh-ranked Baylor used a 30-13 run over the remaining 8:33 to defeat 10th-ranked West Virginia, 71-62, before 8,203 fans at the Ferrell Center in Waco, Texas,

The Bears (24-6, 11-6), trailing 30-28 at halftime, overcame a halftime deficit to win on Senior Night for guard Ishmail Wainright.

West Virginia (23-7, 11-6) overcame an early nine-point deficit and led 49-41 with nine minutes remaining after Jevon Carter got a short jumper to go down.

But after Carter's basket, the Mountaineers hit a brick wall and looked more like a team that was playing the second leg of a long Texas road trip

The next two minutes saw the Bears wipe out West Virginia's lead on a couple of Johnathan Motley dunks and put-back basket by Jo Lual-Acuil Jr.

Motley's layup with 7:26 remaining made it a one-point game, 49-48, and the next time down the floor Baylor got three cracks at scoring before Motley was fouled by Nathan Adrian after grabbing Wendell Mitchell's missed 3

Motley made both free throws to give the Bears their first lead of the second half, 50-49 - an advantage they would never relinguish.

For the next 5 1/2 minutes, West Virginia's only field goals were made by Carter at 6:03 on a short jumper, at 2:27 from 3 (his 1,000th career point) and with 31 seconds remaining on a driving layup.

By then, Baylor's lead swelled to double digits.

West Virginia finished the game shooting just 37.3 percent the second straight sub-40-percent shooting performance for the Mountaineers.

Carter led West Virginia with 18 points, Tarik Phillip scored 12 and Elijah Macon added 11.

Baylor, which turned the ball over 29 times in the loss to West Virginia in Morgantown earlier in the year, turned it over 18 times but made up for it by destroying the Mountaineers on the glass, 43-23.

Carter, the team's point guard, grabbed nine rebounds while the rest of the team managed to pull down only 14 boards.

Motley led all scorers with 23 points while also grabbing eight boards. He was a perfect 11-for-11 from the free throw line.

Acuil Jr. scored 11 points and led the Bears with 10 rebounds.

Notebook

- WVU finished with five Big 12 road victories in 2016-17.
- WVU now has a 13-7 record in games played in Texas. All 20 of those games have been since West Virginia joined the Big 12 Conference.

1 WVUMensBasketball



in 7



2016-17 Mountaineer Basketball West Virginia Combined Team Statistics (as of Mar 02, 2017) All games



RECORD: OVERALL HOME AWAY NEUTRAL ALL GAMES 23-7 15-2 6-4 2-1 CONFERENCE 11-6 6-2 5-4 0-0 NON-CONFERENCE 12-1 9-0 1-0 2-1

					Total		3-Poir	nt	F-Thro	w		Rebou	nds									
##	Player	gp-gs	min	avg	fg-fga	fg%	3fg-fga	3fg%	ft-fta	ft%	off	def	tot	avg	pf	dq	а	to	blk	stl	pts	avg
02	Carter, Jevon	30-30	939	31.3	133-297	.448	50-141	.355	71-93	.763	28	118	146	4.9	76	0	119	56	6	84	387	12.9
23	Ahmad, Esa	27-27	650	24.1	111-224	.496	12-33	.364	81-120	.675	49	63	112	4.1	56	1	45	50	18	29	315	11.7
11	Adrian, Nathan	30-30	889	29.6	102-238	.429	31-95	.326	69-94	.734	82	99	181	6.0	63	0	90	45	9	41	304	10.1
12	Phillip, Tarik	30-13	719	24.0	90-220	.409	27-74	.365	75-103	.728	21	64	85	2.8	61	1	90	46	9	58	282	9.4
04	Miles Jr., Daxter	26-20	538	20.7	83-177	.469	30-92	.326	28-49	.571	26	26	52	2.0	53	0	45	24	2	35	224	8.6
00	Myers, Teyvon	30-0	416	13.9	69-158	.437	12-28	.429	40-56	.714	14	25	39	1.3	30	0	47	34	1	20	190	6.3
15	West, Lamont	30-0	377	12.6	58-141	.411	32-87	.368	38-46	.826	22	39	61	2.0	53	0	15	9	8	9	186	6.2
45	Macon, Elijah	28-21	399	14.3	64-107	.598	0-0	.000	35-58	.603	39	60	99	3.5	60	1	14	25	10	6	163	5.8
20	Watkins, Brandon	29-8	380	13.1	62-104	.596	0-0	.000	22-42	.524	33	57	90	3.1	52	1	8	20	16	12	146	5.0
50	Konate, Sagaba	30-1	337	11.2	55-96	.573	0-0	.000	25-40	.625	40	44	84	2.8	60	0	9	26	41	11	135	4.5
03	Bolden, James	21-0	145	6.9	30-65	.462	20-45	.444	7-12	.583	7	14	21	1.0	20	0	8	9	1	7	87	4.1
13	Long, James	12-0	70	5.8	7-18	.389	6-14	.429	2-3	.667	1	2	3	0.3	7	0	3	2	0	8	22	1.8
25	Bender, Maciej	20-0	140	7.0	13-38	.342	1-6	.167	9-16	.563	13	14	27	1.4	15	0	8	4	10	2	36	1.8
14	Harler, Chase	16-0	95	5.9	8-28	.286	4-13	.308	3-7	.429	1	5	6	0.4	11	0	8	4	0	6	23	1.4
21	Routt, Logan	11-0	31	2.8	4-5	.800	0-0	.000	4-6	.667	8	4	12	1.1	6	0	1	2	3	0	12	1.1
	Team										48	39	87		4			12				
	Total	30	6125		889-1916	.464	225-628	.358	509-745	.683	432	673	1105	36.8	627	4	510	368	134	328	2512	83.7
	Opponents	30	6125		666-1569	.424	198-562	.352	466-684	.681	338	705	1043	34.8	650	21	364	643	112	164	1996	66.5

TEAM STATISTICS	WVU	OPP		Date	Opponent		Score	Att.
SCORING	2512	1996		11/11/16	MOUNT ST. MARY'S	W	87-59	10510
Points per game	83.7	66.5		11/14/16	MISSISSIPPI VALLEY STATE	W	107-66	7807
Scoring margin	+17.2	-	+	11/20/16	NEW HAMPSHIRE	W	100-41	8842
FIELD GOALS-ATT	889-1916	666-1569	^	11/24/16	vs Illinois	W	89-57	2451
Field goal pct	.464	.424	^	11/25/16	vs Temple	L	77-81	3713
3 POINT FG-ATT	225-628	198-562	+	11/28/16	MANHATTAN	W	108-61	8190
3-point FG pct	.358	.352		12/03/16	at Virginia	W	66-57	14623
3-pt FG made per game	7.5	6.6	#	12/07/16	vs Western Carolina	W	90-37	8384
FREE THROWS-ATT	509-745	466-684		12/10/16	VMI	W	90-55	9023
Free throw pct	.683	.681		12/17/16	UMKC	W	112-67	8800
F-Throws made per game	17.0	15.5		12/20/16	RADFORD	W	84-57	8311
REBOUNDS	1105	1043		12/23/16	NORTHERN KENTUCKY	W	92-61	10197
Rebounds per game	36.8	34.8	*	12/30/16	at Oklahoma State	W	92-75	13611
Rebounding margin	+2.1	-	*	01/03/17	at Texas Tech	Lot	76-77	10013
ASSISTS	510	364	*	01/07/17	TCU	W	82-70	12568
Assists per game	17.0	12.1	*	01/10/17	BAYLOR	W	89-68	14632
TURNOVERS	368	643	*	01/14/17	at Texas	W	74-72	10751
Turnovers per game	12.3	21.4	*	01/18/17	OKLAHOMA	Lot	87-89	11895
Turnover margin	+9.2	-	*	01/21/17	at Kansas State	L	75-79	12528
Assist/turnover ratio	1.4	0.6	*	01/24/17	KANSAS	W	85-69	13694
STEALS	328	164	\$	01/28/17	TEXAS A&M	W	81-77	12836
Steals per game	10.9	5.5	*	01/31/17	at Iowa State	W	85-72	14384
BLOCKS	134	112	*	02/04/17	OKLAHOMA STATE	L	75-82	14225
Blocks per game	4.5	3.7	*	02/08/17	at Oklahoma	W	61-50	8608
ATTENDANCE	190214	130055	*	02/11/17	KANSAS STATE	W	85-66	14074
Home games-Avg/Game	17-11189	10-11551	*	02/13/17	at Kansas	Lot	80-84	16300
Neutral site-Avg/Game	-	3-4849	*	02/18/17	TEXAS TECH	Wo2	83-74	14150
			*	02/20/17	TEXAS	W	77-62	10460
Score by Periods 1st	2nd OT OT		*	02/25/17	at TCU	W	61-60	6486
5	1254 34 1		*	02/27/17	at Baylor	L	62-71	8203
Opponents 897	1054 41	4 1996			-			
			+	NIT Season	Tin-Off Morgantown W Va			

+ NIT Season Tip-Off, Morgantown, W.Va. ^ NIT Season Tip-Off, Brooklyn, N.Y.

Charleston, W.Va. \$ SEC/Big 12 Challenge * = Conference game



2016-17 Mountaineer Basketball West Virginia Combined Team Statistics (as of Feb 27, 2017) Conference games



RECORD:	OVERALL	HOME	AWAY	NEUTRAL
ALL GAMES	11-6	6-2	5-4	0-0
CONFERENCE	11-6	6-2	5-4	0-0
NON-CONFERENCE	0-0	0-0	0-0	0-0

					Total		3-Poir	nt	F-Thro	w		Rebou	inds									
##	Player	gp-gs	min	avg	fg-fga	fg%	3fg-fga	3fg%	ft-fta	ft%	off	def	tot	avg	pf	dq	а	to	blk	stl	pts	avg
02	Carter, Jevon	17-17	583	34.3	87-198	.439	31-89	.348	45-59	.763	20	76	96	5.6	54	0	64	35	1	43	250	14.7
23	Ahmad, Esa	14-14	343	24.5	53-107	.495	4-12	.333	36-48	.750	19	31	50	3.6	34	1	19	31	11	13	146	10.4
11	Adrian, Nathan	17-17	549	32.3	56-126	.444	22-55	.400	39-53	.736	39	61	100	5.9	41	0	43	31	8	23	173	10.2
12	Phillip, Tarik	17-7	452	26.6	47-136	.346	15-43	.349	60-75	.800	14	34	48	2.8	43	1	55	32	9	33	169	9.9
04	Miles Jr., Daxter	16-13	364	22.8	49-113	.434	13-55	.236	18-31	.581	19	19	38	2.4	34	0	26	15	1	16	129	8.1
45	Macon, Elijah	16-10	245	15.3	41-62	.661	0-0	.000	18-27	.667	23	37	60	3.8	42	1	7	17	7	2	100	6.3
15	West, Lamont	17-0	237	13.9	32-79	.405	22-55	.400	16-17	.941	9	24	33	1.9	33	0	5	5	3	2	102	6.0
50	Konate, Sagaba	17-0	208	12.2	32-52	.615	0-0	.000	14-19	.737	25	24	49	2.9	39	0	5	15	20	5	78	4.6
00	Myers, Teyvon	17-0	209	12.3	28-74	.378	4-14	.286	16-26	.615	7	13	20	1.2	12	0	32	20	0	8	76	4.5
03	Bolden, James	10-0	49	4.9	14-30	.467	9-19	.474	4-6	.667	2	5	7	0.7	9	0	4	4	0	2	41	4.1
20	Watkins, Brandon	17-7	209	12.3	25-47	.532	0-0	.000	7-13	.538	14	24	38	2.2	36	1	4	13	4	2	57	3.4
21	Routt, Logan	2-0	3	1.5	1-1	1.000	0-0	.000	0-0	.000	1	0	1	0.5	0	0	0	0	0	0	2	1.0
25	Bender, Maciej	9-0	57	6.3	3-15	.200	0-2	.000	0-0	.000	4	3	7	0.8	6	0	4	1	6	1	6	0.7
14	Harler, Chase	6-0	14	2.3	0-3	.000	0-3	.000	0-0	.000	0	0	0	0.0	2	0	1	1	0	0	0	0.0
13	Long, James	2-0	3	1.5	0-0	.000	0-0	.000	0-0	.000	0	0	0	0.0	0	0	0	0	0	0	0	0.0
	Team										24	22	46		2			9				
	Total	17	3525		468-1043	.449	120-347	.346	273-374	.730	220	373	593	34.9	387	4	269	229	70	150	1329	78.2
	Opponents	17	3525		400-893	.448	115-300	.383	305-437	.698	179	398	577	33.9	350	10	216	305	63	100	1220	71.8

TEAM STATISTICS	WVU	OPP	_	Date	Opponent		Score	Att.
SCORING	1329	1220	*	12/30/16	at Oklahoma State	W	92-75	13611
Points per game	78.2	71.8	*	01/03/17	at Texas Tech	Lot	76-77	10013
Scoring margin	+6.4	-	*	01/07/17	TCU	W	82-70	12568
FIELD GOALS-ATT	468-1043	400-893	*	01/10/17	BAYLOR	W	89-68	14632
Field goal pct	.449	.448	*	01/14/17	at Texas	W	74-72	10751
3 POINT FG-ATT	120-347	115-300	*	01/18/17	OKLAHOMA	Lot	87-89	11895
3-point FG pct	.346	.383	*	01/21/17	at Kansas State	L	75-79	12528
3-pt FG made per game	7.1	6.8	*	01/24/17	KANSAS	W	85-69	13694
FREE THROWS-ATT	273-374	305-437	*	01/31/17	at Iowa State	W	85-72	14384
Free throw pct	.730	.698	*	02/04/17	OKLAHOMA STATE	L	75-82	14225
F-Throws made per game	16.1	17.9	*	02/08/17	at Oklahoma	W	61-50	8608
REBOUNDS	593	577	*	02/11/17	KANSAS STATE	W	85-66	14074
Rebounds per game	34.9	33.9	*	02/13/17	at Kansas	Lot	80-84	16300
Rebounding margin	+0.9	-	*	02/18/17	TEXAS TECH	Wo2	83-74	14150
ASSISTS	269	216	*	02/20/17	TEXAS	W	77-62	10460
Assists per game	15.8	12.7	*	02/25/17	at TCU	W	61-60	6486
TURNOVERS	229	305	*	02/27/17	at Baylor	L	62-71	8203
Turnovers per game	13.5	17.9						
Turnover margin	+4.5	-	+	NIT Season	Tip-Off, Morgantown, W.Va.			
Assist/turnover ratio	1.2	0.7	^	NIT Season	Tip-Off, Brooklyn, N.Y.			
STEALS	150	100	#	⁴ Charleston, \	N.Va.			
Steals per game	8.8	5.9	\$	SEC/Big 12	Challenge			
BLOCKS	70	63		= Conference				
Blocks per game	4.1	3.7			-			
ATTENDANCE	105698	100884						
Home games-Avg/Game	8-13212	9-11209						
Neutral site-Avg/Game	-	0-0						

Score by Periods	1st	2nd	OT	OT2	Totals
West Virginia	627	655	34	13	1329
Opponents	558	617	41	4	1220



2016-17 Mountaineer Basketball West Virginia Season Schedule/Results & Leaders (as of Mar 02, 2017) All games



RECORD:	OVERALL	HOME	AWAY	NEUTRAL
ALL GAMES	23-7	15-2	6-4	2-1
CONFERENCE	11-6	6-2	5-4	0-0
NON-CONFERENCE	12-1	9-0	1-0	2-1

Date	Opponent		Score		Att.	High Points	High Rebounds
11/11/16	MOUNT ST. MARY'S	W	87-59		10510	(13)Adrian, Nathan	(8)Watkins, Brandon
							(8)West, Lamont
11/14/16	MISSISSIPPI VALLEY STATE	W	107-66		7807	(15)Adrian, Nathan	(14)Adrian, Nathan
11/20/16	+NEW HAMPSHIRE	W	100-41		8842	(14)Ahmad, Esa	(8)Ahmad, Esa
11/24/16	^vs Illinois	W	89-57		2451	(13)Adrian, Nathan	(8)Adrian, Nathan
11/25/16	^vs Temple		77-81	L	3713	(19)Ahmad, Esa	(7)Adrian, Nathan
11/28/16	+MANHATTAN	W	108-61		8190	(19)Ahmad, Esa	(7)Adrian, Nathan
12/03/16	at Virginia	W	66-57		14623	(11)Carter, Jevon	(7)Ahmad, Esa
12/07/16	#vs Western Carolina	W	90-37		8384	(14)Ahmad, Esa	(8)Ahmad, Esa
12/10/16	VMI	W	90-55		9023	(20)Miles Jr., Daxter	(10)Watkins, Brandon
12/17/16	UMKC	W	112-67		8800	(13)Adrian, Nathan	(7)Macon, Elijah
12/20/16	RADFORD	W	84-57		8311	(17)Ahmad, Esa	(6)Adrian, Nathan
12/23/16	NORTHERN KENTUCKY	W	92-61		10197	(16)Phillip, Tarik	(8)Adrian, Nathan
12/30/16	*at Oklahoma State	W	92-75		13611	(22)Miles Jr., Daxter	(8)Adrian, Nathan
01/03/17	*at Texas Tech		76-77	Lot	10013	(13)Ahmad, Esa	(6)Ahmad, Esa
							(6)Adrian, Nathan
01/07/17	*TCU	W	82-70		12568	(22)Miles Jr., Daxter	(9)Adrian, Nathan
01/10/17	*BAYLOR	W	89-68		14632	(22)Adrian, Nathan	(6)Adrian, Nathan
01/14/17	*at Texas	W	74-72		10751	(17)Carter, Jevon	(6)Adrian, Nathan
01/18/17	*OKLAHOMA		87-89	Lot	11895	(23)Carter, Jevon	(11)Carter, Jevon
01/21/17	*at Kansas State		75-79	L	12528	(20)Phillip, Tarik	(10)Carter, Jevon
01/24/17	*KANSAS	W	85-69		13694	(27)Ahmad, Esa	(8)Carter, Jevon
01/28/17	\$TEXAS A&M	W	81-77		12836	(19)Carter, Jevon	(9)Carter, Jevon
01/31/17	*at Iowa State	W	85-72		14384	(23)Adrian, Nathan	(11)Adrian, Nathan
02/04/17	*OKLAHOMA STATE		75-82	L	14225	(21)West, Lamont	(5)Macon, Elijah
02/08/17	*at Oklahoma	W	61-50		8608	(17)Bolden, James	(7)Adrian, Nathan
02/11/17	*KANSAS STATE	W	85-66		14074	(19)Carter, Jevon	(9)Carter, Jevon
							(9)West, Lamont
02/13/17	*at Kansas		80-84	Lot	16300	(20)Ahmad, Esa	(8)Macon, Elijah
02/18/17	*TEXAS TECH	Wo2	83-74		14150	(24)Carter, Jevon	(12)Macon, Elijah
02/20/17	*TEXAS	W	77-62		10460	(24)Carter, Jevon	(10)Carter, Jevon
02/25/17	*at TCU	W	61-60		6486	(15)Carter, Jevon	(8)Adrian, Nathan
02/27/17	*at Baylor		62-71	L	8203	(18)Carter, Jevon	(9)Carter, Jevon

+ NIT Season Tip-Off, Morgantown, W.Va.
^ NIT Season Tip-Off, Brooklyn, N.Y.
Charleston, W.Va.
\$ SEC/Big 12 Challenge
* = Conference game

Attendance Summary	Games	Attend	Avg/Game
Home	17	190214	11189
Away	10	115507	11551
Neutral	3	14548	4849
Total	30	320269	10676



2016-17 Mountaineer Basketball West Virginia Team Game-by-Game (as of Mar 02, 2017) All games



TEAM STATISTICS

				Total		3-Point	ers	Free thr	ows		Rebou	inds								
Opponent	Date	Score		fg-fga	pct	3fg-fga	pct	ft-fta	pct	off	def	tot	avg	pf	а	t/o	blk	stl	pts	avg
MOUNT ST. MARY'S	11/11/16	87-59	W	32-67	.478	6-18	.333	17-29	.586	19	26	45	45.0	21	12	13	7	6	87	87.0
MISSISSIPPI VALLEY STA	11/14/16	107-66	W	41-83	.494	9-25	.360	16-22	.727	18	31	49	47.0	23	29	10	6	16	107	97.0
NEW HAMPSHIRE	11/20/16	100-41	W	37-68	.544	15-32	.469	11-20	.550	10	26	36	43.3	16	24	11	4	19	100	98.0
vs Illinois	11/24/16	89-57	W	33-72	.458	6-19	.316	17-30	.567	19	25	44	43.5	19	15	6	3	15	89	95.8
vs Temple	11/25/16	77-81	L	29-67	.433	8-20	.400	11-18	.611	20	18	38	42.4	23	14	16	1	8	77	92.0
MANHATTAN	11/28/16	108-61	W	35-74	.473	8-18	.444	30-43	.698	19	21	40	42.0	17	24	11	5	18	108	94.7
at Virginia	12/03/16	66-57	W	23-51	.451	4-15	.267	16-19	.842	8	20	28	40.0	16	13	8	1	10	66	90.6
vs Western Carolina	12/07/16	90-37	W	30-61	.492	8-26	.308	22-31	.710	13	23	36	39.5	13	24	13	8	21	90	90.5
VMI	12/10/16	90-55	W	27-61	.443	10-19	.526	26-42	.619	23	26	49	40.6	20	19	12	6	10	90	90.4
UMKC	12/17/16	112-67	W	41-77	.532	11-32	.344	19-27	.704	18	22	40	40.5	17	21	7	5	16	112	92.6
RADFORD	12/20/16	84-57	W	32-65	.492	5-14	.357	15-31	.484	17	20	37	40.2	18	14	10	6	11	84	91.8
NORTHERN KENTUCKY	12/23/16	92-61	W	32-62	.516	4-17	.235	24-36	.667	11	23	34	39.7	24	13	8	8	17	92	91.8
at Oklahoma State	12/30/16	92-75	W	33-60	.550	6-16	.375	20-26	.769	13	20	33	39.2	29	24	12	6	8	92	91.8
at Texas Tech	01/03/17	76-77	Lot	28-59	.475	7-21	.333	13-24	.542	12	20	32	38.6	26	15	14	3	9	76	90.7
TCU	01/07/17	82-70	W	33-72	.458	7-23	.304	9-14	.643	20	18	38	38.6	18	23	9	5	8	82	90.1
BAYLOR	01/10/17	89-68	W	33-69	.478	9-20	.450	14-23	.609	14	18	32	38.2	20	20	12	6	15	89	90.1
at Texas	01/14/17	74-72	W	24-52	.462	4-18	.222	22-32	.688	10	19	29	37.6	21	6	15	3	8	74	89.1
OKLAHOMA	01/18/17	87-89	Lot	31-71	.437	7-25	.280	18-29	.621	18	26	44	38.0	21	17	13	9	6	87	89.0
at Kansas State	01/21/17	75-79	L	23-55	.418	8-21	.381	21-24	.875	14	23	37	37.9	30	11	23	2	7	75	88.3
KANSAS	01/24/17	85-69	W	29-60	.483	8-20	.400	19-23	.826	13	26	39	38.0	18	22	8	4	9	85	88.1
TEXAS A&M	01/28/17	81-77	W	29-65	.446	11-26	.423	12-23	.522	17	19	36	37.9	13	19	14	4	11	81	87.8
at Iowa State	01/31/17	85-72	W	29-60	.483	10-21	.476	17-20	.850	12	24	36	37.8	16	13	15	4	7	85	87.6
OKLAHOMA STATE	02/04/17	75-82	L	26-54	.481	12-33	.364	11-15	.733	7	9	16	36.9	24	17	9	2	5	75	87.1
at Oklahoma	02/08/17	61-50	W	20-54	.370	9-19	.474	12-16	.750	10	22	32	36.7	17	12	14	8	12	61	86.0
KANSAS STATE	02/11/17	85-66	W	32-64	.500	4-12	.333	17-21	.810	13	34	47	37.1	30	15	18	2	6	85	86.0
at Kansas	02/13/17	80-84	Lot	26-63	.413	8-21	.381	20-29	.690	12	32	44	37.3	31	12	21	3	11	80	85.7
TEXAS TECH	02/18/17	83-74	Wot	27-65	.415	5-24	.208	24-31	.774	16	27	43	37.6	19	13	15	0	12	83	85.6
TEXAS	02/20/17	77-62	W	28-61	.459	10-24	.417	11-13	.846	10	22	32	37.4	18	20	12	5	7	77	85.3
at TCU	02/25/17	61-60	W	24-65	.369	3-14	.214	10-15	.667	17	19	36	37.3	20	14	11	5	12	61	84.5
at Baylor	02/27/17	62-71	L	22-59	.373	3-15	.200	15-19	.789	9	14	23	36.8	29	15	8	3	8	62	83.7
West Virginia		2512		889-1916	.464	225-628	.358	509-745	.683	432	673	1105	36.8	627	510	368	134	328	2512	83.7
Opponents		1996		666-1569	.424	198-562	.352	466-684	.681	338	705	1043	34.8	650	364	643	112	164	1996	66.5

Games played: 30 Points/game: 83.7 FG Pct: 46.4 3FG Pct: 35.8 FT Pct: 68.3 Rebounds/game: 36.8 Assists/game: 17.0 Turnovers/game: 12.3 Assist/turnover ratio: 1.4 Steals/game: 10.9 Blocks/game: 4.5



2016-17 Mountaineer Basketball West Virginia Opponent Game-by-Game (as of Mar 02, 2017) All games



OPPONENT STATISTICS

				Total		3-Point	ers	Free thro	ows		Rebou	inds								
Opponent	Date	Score		fg-fga	pct	3fg-fga	pct	ft-fta	pct	off	def	tot	avg	pf	а	t/o	blk	stl	pts	avg
MOUNT ST. MARY'S	11/11/16	87-59	W	19-54	.352	7-24	.292	14-20	.700	11	21	32	32.0	25	10	21	5	6	59	59.0
MISSISSIPPI VALLEY STA	11/14/16	107-66	W	22-54	.407	5-13	.385	17-27	.630	9	27	36	34.0	18	13	26	4	5	66	62.5
NEW HAMPSHIRE	11/20/16	100-41	W	14-46	.304	4-21	.190	9-12	.750	8	28	36	34.7	18	8	34	2	4	41	55.3
vs Illinois	11/24/16	89-57	W	22-56	.393	4-17	.235	9-17	.529	16	24	40	36.0	24	10	24	1	2	57	55.8
vs Temple	11/25/16	77-81	L	25-52	.481	10-19	.526	21-24	.875	10	23	33	35.4	16	16	19	10	7	81	60.8
MANHATTAN	11/28/16	108-61	W	22-57	.386	6-22	.273	11-19	.579	18	23	41	36.3	30	10	40	6	5	61	60.8
at Virginia	12/03/16	66-57	W	22-48	.458	6-19	.316	7-13	.538	7	21	28	35.1	17	13	14	3	4	57	60.3
vs Western Carolina	12/07/16	90-37	W	13-50	.260	4-18	.222	7-10	.700	14	22	36	35.2	25	10	34	2	5	37	57.4
VMI	12/10/16	90-55	W	19-54	.352	8-25	.320	9-16	.563	13	16	29	34.6	32	14	22	6	6	55	57.1
UMKC	12/17/16	112-67	W	25-54	.463	9-28	.321	8-14	.571	10	25	35	34.6	24	15	27	1	5	67	58.1
RADFORD	12/20/16	84-57	W	17-46	.370	8-19	.421	15-25	.600	15	25	40	35.1	23	10	29	1	6	57	58.0
NORTHERN KENTUCKY	12/23/16	92-61	W	19-48	.396	2-16	.125	21-32	.656	13	26	39	35.4	28	4	25	1	3	61	58.2
at Oklahoma State	12/30/16	92-75	W	24-53	.453	7-19	.368	20-33	.606	14	18	32	35.2	20	15	19	3	3	75	59.5
at Texas Tech	01/03/17	76-77	Lot	25-49	.510	7-13	.538	20-30	.667	8	21	29	34.7	25	16	13	4	1	77	60.8
TCU	01/07/17	82-70	W	24-52	.462	5-14	.357	17-21	.810	11	22	33	34.6	15	14	18	0	5	70	61.4
BAYLOR	01/10/17	89-68	W	25-56	.446	4-14	.286	14-23	.609	17	24	41	35.0	21	12	29	4	6	68	61.8
at Texas	01/14/17	74-72	W	23-48	.479	8-22	.364	18-23	.783	6	22	28	34.6	23	12	19	4	4	72	62.4
OKLAHOMA	01/18/17	87-89	Lot	35-71	.493	4-16	.250	15-21	.714	14	27	41	34.9	23	11	12	5	7	89	63.9
at Kansas State	01/21/17	75-79	L	28-56	.500	6-17	.353	17-31	.548	12	19	31	34.7	19	14	16	1	12	79	64.7
KANSAS	01/24/17	85-69	W	25-59	.424	13-29	.448	6-15	.400	13	19	32	34.6	22	16	13	2	3	69	64.9
TEXAS A&M	01/28/17	81-77	W	27-57	.474	10-21	.476	13-18	.722	15	26	41	34.9	20	15	23	7	6	77	65.5
at Iowa State	01/31/17	85-72	W	23-58	.397	10-26	.385	16-19	.842	12	21	33	34.8	20	17	16	2	8	72	65.8
OKLAHOMA STATE	02/04/17	75-82	L	25-40	.625	8-13	.615	24-27	.889	8	22	30	34.6	20	12	19	0	4	82	66.5
at Oklahoma	02/08/17	61-50	W	16-48	.333	6-14	.429	12-17	.706	12	25	37	34.7	17	7	23	7	8	50	65.8
KANSAS STATE	02/11/17	85-66	W	16-46	.348	7-21	.333	27-40	.675	5	21	26	34.4	24	10	19	0	9	66	65.8
at Kansas	02/13/17	80-84	Lot	21-61	.344	9-26	.346	33-44	.750	12	30	42	34.7	27	12	15	5	11	84	66.5
TEXAS TECH	02/18/17	83-74	Wot	27-56	.482	7-16	.438	13-19	.684	5	25	30	34.5	22	14	20	3	4	74	66.8
TEXAS	02/20/17	77-62	W	22-49	.449	3-13	.231	15-20	.750	7	24	31	34.4	15	9	15	7	6	62	66.6
at TCU	02/25/17	61-60	W	20-46	.435	8-17	.471	12-20	.600	9	29	38	34.5	18	14	21	9	6	60	66.4
at Baylor	02/27/17	62-71	L	21-45	.467	3-10	.300	26-34	.765	14	29	43	34.8	19	11	18	7	3	71	66.5
Opponents		1996		666-1569	.424	198-562	.352	466-684	.681	338	705	1043	34.8	650	364	643	112	164	1996	66.5
West Virginia		2512		889-1916	.464	225-628	.358	509-745	.683	432	673	1105	36.8	627	510	368	134	328	2512	83.7

Games played: 30 Points/game: 66.5 FG Pct: 42.4 3FG Pct: 35.2 FT Pct: 68.1 Rebounds/game: 34.8 Assists/game: 12.1 Turnovers/game: 21.4 Assist/turnover ratio: 0.6 Steals/game: 5.5 Blocks/game: 3.7



2016-17 Mountaineer Basketball West Virginia Points-Rebounds-Assists (as of Mar 02, 2017) All games



				00	02	03	04	11	12	13
Opponent	Date	Score		MYERS, TEYV	CARTER, JEV	BOLDEN, JAM	MILES JR.,	ADRIAN,NAT	PHILLIP,TA	LONG, JAMES
MOUNT ST. MARY'S	11/11/16	87-59	W	8-1-1	10-2-2	6-2-0	DNP	13-3-3	9-3-2	0-0-0
MISSISSIPPI VALLEY STAT		107-66	W	12-4-1	10-1-8	5-3-1	DNP	15-14-6	9-5-3	0-0-0
NEW HAMPSHIRE	11/20/16	100-41	W	11-3-2	12-3-3	6-0-2	DNP	12-7-4	10-5-4	6-0-2
vs Illinois vs Temple	11/24/16 11/25/16	89-57 77-81	W	8-2-1 15-1-0	10-6-5 6-4-2	3-1-0 DNP	8-0-2 3-2-3	13-8-3 13-7-4	7-2-0 13-3-1	0-0-0 DNP
MANHATTAN	11/28/16	108-61	W	6-3-2	6-4-4	5-4-0	11-3-2	15-7-5	3-2-2	10-0-1
at Virginia	12/03/16	66-57	Ŵ	6-0-2	11-2-5	DNP	7-1-0	10-5-4	7-2-2	DNP
vs Western Carolina	12/07/16	90-37	W	10-1-1	13-1-2	5-0-1	7-2-3	2-1-4	8-3-5	0-0-0
VMI	12/10/16	90-55	W	9-0-1	4-4-7	9-2-0	20-2-3	2-6-3	5-3-3	0-1-0
UMKC	12/17/16	112-67	W	10-2-1	10-3-6	2-0-0	12-1-3	13-3-2	5-3-5	6-0-0
RADFORD	12/20/16	84-57	W	2-1-0	15-4-5	0-2-0	8-2-0	9-6-2	13-4-5	0-1-0
NORTHERN KENTUCKY at Oklahoma State	12/23/16	92-61 92-75	W	13-1-2	11-7-4	2-0-0 DNP	9-1-0	9-8-3 9-8-3	16-1-2	0-1-0 DNP
at Texas Tech	12/30/16 01/03/17	76-77	W	3-0-4 5-0-3	15-3-6 11-4-6	DNP	22-2-3 4-3-1	10-6-3	4-3-8 9-1-0	DNP
TCU	01/07/17	82-70	W	0-2-1	13-2-5	DNP	22-7-2	4-9-5	3-0-6	DNP
BAYLOR	01/10/17	89-68	W	6-0-2	17-3-7	3-0-0	5-1-3	22-6-2	11-2-2	0-0-0
at Texas	01/14/17	74-72	W	16-1-0	17-4-3	DNP	7-1-1	8-6-0	12-4-1	DNP
OKLAHOMA	01/18/17	87-89	L	5-1-2	23-11-6	DNP	8-2-2	14-7-2	9-7-0	DNP
at Kansas State	01/21/17	75-79	L	4-1-1	14-10-1	0-0-0	11-6-2	9-5-3	20-3-1	DNP
KANSAS	01/24/17	85-69	W	0-1-1	9-8-9	DNP	10-2-3	11-5-2	10-4-4	DNP
TEXAS A&M	01/28/17	81-77	W	4-0-1	19-9-2 4-1-4	3-0-0	10-0-3 9-2-3	5-6-4 23-11-0	8-1-1 15-3-1	DNP
at Iowa State OKLAHOMA STATE	01/31/17 02/04/17	85-72 75-82	W	8-2-3 4-0-3	4-1-4 9-3-2	8-1-0 0-0-1	9-2-3 4-0-1	9-3-3	15-3-1	DNP DNP
at Oklahoma	02/04/17	61-50	W	0-2-2	7-2-2	17-2-1	DNP	13-7-2	4-2-3	DNP
KANSAS STATE	02/11/17	85-66	Ŵ	4-4-3	19-9-2	9-2-0	2-1-0	7-5-0	7-4-6	0-0-0
at Kansas	02/13/17	80-84	L	3-1-0	11-5-1	4-2-2	4-3-0	10-7-6	18-3-2	DNP
TEXAS TECH	02/18/17	83-74	W	0-2-0	24-7-2	0-0-0	11-4-0	3-4-3	15-2-6	DNP
TEXAS	02/20/17	77-62	W	4-1-4	24-10-4	0-0-0	0-3-1	6-2-2	1-3-4	DNP
at TCU	02/25/17	61-60	W	8-2-0	15-5-3	DNP	3-1-1	13-8-5	4-3-3	DNP
at Baylor	02/27/17	62-71	L	6-0-3	18-9-1	0-0-0	7-0-3	2-1-2	12-3-3	DNP
				14	15	20	21	23	25	45
Opponent	Date	Score		HARLER,CHA	WEST,LAMON	20 WATKINS,BR	21 ROUTT,LOGA	AHMAD,ESA	25 BENDER,MAC	45 MACON,ELIJ
MOUNT ST. MARY'S	11/11/16	87-59	W	HARLER,CHA 1-2-0	WEST,LAMON 7-8-0	WATKINS,BR 9-8-1	ROUTT,LOGA DNP	AHMAD,ESA 8-3-2	BENDER,MAC 0-1-0	MACON,ELIJ 5-3-1
MOUNT ST. MARY'S MISSISSIPPI VALLEY STAT	11/11/16	87-59 107-66	W W	HARLER,CHA 1-2-0 3-0-1	WEST,LAMON 7-8-0 12-1-2	WATKINS,BR 9-8-1 8-7-0	ROUTT,LOGA DNP 0-0-0	AHMAD,ESA 8-3-2 10-5-3	BENDER,MAC 0-1-0 9-1-1	MACON,ELIJ 5-3-1 6-1-1
MOUNT ST. MARY'S MISSISSIPPI VALLEY STAT NEW HAMPSHIRE	11/11/16 11/14/16 11/20/16	87-59 107-66 100-41	W W W	HARLER,CHA 1-2-0 3-0-1 9-1-2	WEST,LAMON 7-8-0 12-1-2 13-2-3	WATKINS,BR 9-8-1 8-7-0 DNP	ROUTT,LOGA DNP 0-0-0 2-2-0	AHMAD,ESA 8-3-2 10-5-3 14-8-2	BENDER,MAC 0-1-0 9-1-1 3-1-0	MACON,ELIJ 5-3-1 6-1-1 DNP
MOUNT ST. MARY'S MISSISSIPPI VALLEY STAT NEW HAMPSHIRE vs Illinois	11/11/16 11/14/16 11/20/16 11/24/16	87-59 107-66 100-41 89-57	W W W	HARLER,CHA 1-2-0 3-0-1 9-1-2 0-1-0	WEST,LAMON 7-8-0 12-1-2 13-2-3 7-2-1	WATKINS,BR 9-8-1 8-7-0 DNP 6-2-1	ROUTT,LOGA DNP 0-0-0 2-2-0 0-0-0	AHMAD,ESA 8-3-2 10-5-3 14-8-2 9-5-2	BENDER,MAC 0-1-0 9-1-1 3-1-0 4-4-0	MACON,ELIJ 5-3-1 6-1-1 DNP 9-6-0
MOUNT ST. MARY'S MISSISSIPPI VALLEY STAT NEW HAMPSHIRE vs Illinois vs Temple	11/11/16 11/14/16 11/20/16 11/24/16 11/25/16	87-59 107-66 100-41 89-57 77-81	W W W L	HARLER,CHA 1-2-0 3-0-1 9-1-2 0-1-0 DNP	WEST,LAMON 7-8-0 12-1-2 13-2-3 7-2-1 0-1-0	WATKINS,BR 9-8-1 8-7-0 DNP 6-2-1 4-3-0	ROUTT,LOGA DNP 0-0-0 2-2-0 0-0-0 DNP	AHMAD,ESA 8-3-2 10-5-3 14-8-2 9-5-2 19-6-3	BENDER,MAC 0-1-0 9-1-1 3-1-0 4-4-0 DNP	MACON,ELIJ 5-3-1 6-1-1 DNP 9-6-0 4-3-1
MOUNT ST. MARY'S MISSISSIPPI VALLEY STAT NEW HAMPSHIRE vs Illinois vs Temple MANHATTAN	11/11/16 11/14/16 11/20/16 11/24/16 11/25/16 11/25/16 11/28/16	87-59 107-66 100-41 89-57 77-81 108-61	W W W L W	HARLER,CHA 1-2-0 3-0-1 9-1-2 0-1-0 DNP 3-1-2	WEST,LAMON 7-8-0 12-1-2 13-2-3 7-2-1 0-1-0 6-1-0	WATKINS,BR 9-8-1 8-7-0 DNP 6-2-1 4-3-0 7-3-1	ROUTT,LOGA DNP 0-0-0 2-2-0 0-0-0 DNP 3-3-0	AHMAD,ESA 8-3-2 10-5-3 14-8-2 9-5-2 19-6-3 19-0-2	BENDER,MAC 0-1-0 9-1-1 3-1-0 4-4-0 DNP 4-1-2	MACON,ELIJ 5-3-1 6-1-1 DNP 9-6-0 4-3-1 3-0-1
MOUNT ST. MARY'S MISSISSIPPI VALLEY STAT NEW HAMPSHIRE vs Illinois vs Temple MANHATTAN at Virginia	11/11/16 11/14/16 11/20/16 11/24/16 11/25/16 11/28/16 12/03/16	87-59 107-66 100-41 89-57 77-81 108-61 66-57	W W W L	HARLER,CHA 1-2-0 3-0-1 9-1-2 0-1-0 DNP	WEST,LAMON 7-8-0 12-1-2 13-2-3 7-2-1 0-1-0 6-1-0 8-2-0	WATKINS,BR 9-8-1 8-7-0 DNP 6-2-1 4-3-0 7-3-1 6-3-0	ROUTT,LOGA DNP 0-0-0 2-2-0 0-0-0 DNP 3-3-0 DNP	AHMAD,ESA 8-3-2 10-5-3 14-8-2 9-5-2 19-6-3 19-0-2 9-7-0	BENDER,MAC 0-1-0 9-1-1 3-1-0 4-4-0 DNP	MACON,ELIJ 5-3-1 6-1-1 DNP 9-6-0 4-3-1 3-0-1 2-1-0
MOUNT ST. MARY'S MISSISSIPPI VALLEY STAT NEW HAMPSHIRE vs Illinois vs Temple MANHATTAN	11/11/16 11/14/16 11/20/16 11/24/16 11/25/16 11/25/16 11/28/16	87-59 107-66 100-41 89-57 77-81 108-61	W W W L W	HARLER,CHA 1-2-0 3-0-1 9-1-2 0-1-0 DNP 3-1-2 DNP	WEST,LAMON 7-8-0 12-1-2 13-2-3 7-2-1 0-1-0 6-1-0 8-2-0 7-3-2 7-1-0	WATKINS,BR 9-8-1 8-7-0 DNP 6-2-1 4-3-0 7-3-1	ROUTT,LOGA DNP 0-0-0 2-2-0 0-0-0 DNP 3-3-0	AHMAD,ESA 8-3-2 10-5-3 14-8-2 9-5-2 19-6-3 19-0-2	BENDER,MAC 0-1-0 9-1-1 3-1-0 4-4-0 DNP 4-1-2 DNP	MACON,ELIJ 5-3-1 DNP 9-6-0 4-3-1 3-0-1
MOUNT ST. MARY'S MISSISSIPPI VALLEY STAT NEW HAMPSHIRE vs Illinois vs Temple MANHATTAN at Virginia vs Western Carolina VMI UMKC	11/11/16 11/14/16 11/20/16 11/24/16 11/25/16 11/28/16 12/03/16 12/07/16 12/10/16 12/17/16	87-59 107-66 100-41 89-57 77-81 108-61 66-57 90-37 90-55 112-67	W W W L W W	HARLER,CHA 1-2-0 3-0-1 9-1-2 0-1-0 DNP 3-1-2 DNP 1-1-0 0-0-0 4-0-2	WEST,LAMON 7-8-0 12-1-2 13-2-3 7-2-1 0-1-0 6-1-0 8-2-0 7-3-2 7-1-0 10-5-0	WATKINS,BR 9-8-1 8-7-0 DNP 6-2-1 4-3-0 7-3-1 6-3-0 4-3-1 11-10-0 12-2-0	ROUTT,LOGA DNP 0-0-0 2-2-0 0-0-0 DNP 3-3-0 DNP 0-2-1 0-0-0 4-3-0	AHMAD,ESA 8-3-2 10-5-3 14-8-2 9-5-2 19-6-3 19-0-2 9-7-0 14-8-3 12-7-1 12-3-0	BENDER,MAC 0-1-0 9-1-1 3-1-0 4-4-0 DNP 4-1-2 DNP 5-1-1 1-1-0 0-4-0	MACON,ELIJ 5-3-1 6-1-1 DNP 9-6-0 4-3-1 3-0-1 2-1-0 9-3-0 8-6-1 8-7-0
MOUNT ST. MARY'S MISSISSIPPI VALLEY STAT NEW HAMPSHIRE vs Illinois vs Temple MANHATTAN at Virginia vs Western Carolina VMI UMKC RADFORD	11/11/16 11/14/16 11/20/16 11/25/16 11/25/16 11/28/16 12/03/16 12/07/16 12/17/16 12/17/16	87-59 107-66 100-41 89-57 77-81 108-61 66-57 90-37 90-55 112-67 84-57	W W W U W W W W W W W	HARLER,CHA 1-2-0 3-0-1 9-1-2 0-1-0 DNP 3-1-2 DNP 1-1-0 0-0-0 4-0-2 2-0-0	WEST,LAMON 7-8-0 12-1-2 13-2-3 7-2-1 0-1-0 6-1-0 8-2-0 7-3-2 7-3-2 7-1-0 10-5-0 2-1-1	WATKINS,BR 9-8-1 8-7-0 DNP 6-2-1 4-3-0 7-3-1 6-3-0 4-3-1 11-10-0 12-2-0 7-5-0	ROUTT,LOGA DNP 0-0-0 2-2-0 DNP 3-3-0 DNP 0-2-1 0-0-0 4-3-0 1-1-0	AHMAD,ESA 8-3-2 10-5-3 14-8-2 9-5-2 19-6-3 19-0-2 9-7-0 14-8-3 12-7-1 12-3-0 17-4-1	BENDER,MAC 0-1-0 9-1-1 3-1-0 4-4-0 DNP 4-1-2 DNP 5-1-1 1-1-0 0-4-0 3-4-0	MACON,ELIJ 5-3-1 6-1-1 DNP 9-6-0 4-3-1 3-0-1 2-1-0 9-3-0 8-6-1 8-7-0 2-1-0
MOUNT ST. MARY'S MISSISSIPPI VALLEY STAT NEW HAMPSHIRE vs Illinois vs Temple MANHATTAN at Virginia vs Western Carolina VMI UMKC RADFORD NORTHERN KENTUCKY	11/11/16 11/14/16 11/20/16 11/25/16 11/25/16 11/28/16 12/03/16 12/07/16 12/17/16 12/17/16 12/20/16 12/23/16	87-59 107-66 100-41 89-57 77-81 108-61 66-57 90-37 90-55 112-67 84-57 92-61	W W W U W W W W W W W W	HARLER,CHA 1-2-0 3-0-1 9-1-2 0-1-0 DNP 3-1-2 DNP 1-1-0 0-0-0 4-0-2 2-0-0 0-0-0	WEST,LAMON 7-8-0 12-1-2 13-2-3 7-2-1 0-1-0 6-1-0 8-2-0 7-3-2 7-1-0 10-5-0 2-1-1 2-0-1	WATKINS,BR 9-8-1 8-7-0 DNP 6-2-1 4-3-0 7-3-1 6-3-0 4-3-1 11-10-0 12-2-0 7-5-0 8-5-0	ROUTT,LOGA DNP 0.00 2-2-0 DNP 3-3-0 DNP 0-2-1 0-0-0 4-3-0 1-1-0 0-0-0	AHMAD,ESA 8-3-2 10-5-3 14-8-2 9-5-2 19-6-3 19-0-2 9-7-0 14-8-3 12-7-1 12-3-0 17-4-1 12-2-1	BENDER,MAC 0-1-0 9-1-1 3-1-0 4-4-0 DNP 4-1-2 DNP 5-1-1 1-1-0 0-4-0 3-4-0 1-1-0	MACON,ELIJ 5-3-1 DNP 9-6-0 4-3-1 3-0-1 2-1-0 9-3-0 8-6-1 8-7-0 2-1-0 3-4-0
MOUNT ST. MARY'S MISSISSIPPI VALLEY STAT NEW HAMPSHIRE vs Illinois vs Temple MANHATTAN at Virginia vs Western Carolina VMI UMKC RADFORD NORTHERN KENTUCKY at Oklahoma State	11/11/16 11/14/16 11/20/16 11/24/16 11/25/16 11/28/16 12/03/16 12/07/16 12/10/16 12/17/16 12/20/16 12/23/16	87-59 107-66 100-41 89-57 77-81 108-61 66-57 90-37 90-55 112-67 84-57 92-61 92-75	W W W W W W W W W W W W	HARLER,CHA 1-2-0 3-0-1 9-1-2 0-1-0 DNP 3-1-2 DNP 1-1-0 0-0-0 4-0-2 2-0-0 0-0-0 DNP	WEST,LAMON 7-8-0 12-1-2 13.2-3 7-2-1 0-1-0 6-1-0 8-2-0 7-3-2 7-1-0 10-5-0 2-1-1 2-0-1 9-2-0	WATKINS,BR 9-8-1 8-7-0 DNP 6-2-1 4-3-0 7-3-1 6-3-0 4-3-1 11-10-0 12-2-0 7-5-0 8-5-0 9-5-0	ROUTT,LOGA DNP 0-0-0 2-2-0 DNP 3-3-0 DNP 0-2-1 0-0-0 4-3-0 1-1-0 0-0-0 DNP	AHMAD,ESA 8-3-2 10-5-3 14-8-2 9-5-2 19-6-3 19-0-2 9-7-0 14-8-3 12-7-1 12-3-0 17-4-1 12-2-1 9-4-0	BENDER,MAC 0-1-0 9-1-1 3-1-0 4-4-0 DNP 4-1-2 DNP 5-1-1 1-1-0 0-4-0 3-4-0 1-1-0 DNP	MACON,ELIJ 5-3-1 DNP 9-6-0 4-3-1 3-0-1 2-1-0 9-3-0 8-6-1 8-7-0 2-1-0 3-4-0 DNP
MOUNT ST. MARY'S MISSISSIPPI VALLEY STAT NEW HAMPSHIRE vs Illinois vs Temple MANHATTAN at Virginia vs Western Carolina VMI UMKC RADFORD NORTHERN KENTUCKY at Oklahoma State at Texas Tech	11/11/16 11/14/16 11/20/16 11/24/16 11/25/16 11/28/16 12/03/16 12/07/16 12/10/16 12/17/16 12/20/16 12/23/16 12/30/16 01/03/17	87-59 107-66 100-41 89-57 77-81 108-61 66-57 90-37 90-55 112-67 84-57 92-61 92-75 76-77	W W W W W W W W W W W W U U	HARLER,CHA 1-2-0 3-0-1 9-1-2 0-1-0 DNP 3-1-2 DNP 1-1-0 0-0-0 4-0-2 2-0-0 0-0-0 DNP DNP	WEST,LAMON 7-8-0 12-1-2 13.2-3 7-2-1 0-1-0 6-1-0 8-2-0 7-3-2 7-1-0 10-5-0 2-1-1 2-0-1 9-2-0 10-3-0	WATKINS,BR 9-8-1 8-7-0 DNP 6-2-1 4-3-0 7-3-1 6-3-0 4-3-1 11-10-0 12-2-0 7-5-0 8-5-0 9-5-0 8-3-0	ROUTT,LOGA DNP 0-0-0 2-2-0 DNP 3-3-0 DNP 0-2-1 0-0-0 4-3-0 1-1-0 0-0-0 DNP DNP	AHMAD,ESA 8-3-2 10-5-3 14-8-2 9-5-2 19-6-3 19-0-2 9-7-0 14-8-3 12-7-1 12-3-0 17-4-1 12-2-1 9-4-0 13-6-1	BENDER,MAC 0-1-0 9-1-1 3-1-0 4-4-0 DNP 4-1-2 DNP 5-1-1 1-1-0 0-4-0 3-4-0 1-1-0 DNP DNP	MACON,ELIJ 5-3-1 6-1-1 DNP 9-6-0 4-3-1 3-0-1 2-1-0 9-3-0 8-6-1 8-7-0 2-1-0 3-4-0 DNP 0-1-1
MOUNT ST. MARY'S MISSISSIPPI VALLEY STAT NEW HAMPSHIRE vs Illinois vs Temple MANHATTAN at Virginia vs Western Carolina VMI UMKC RADFORD NORTHERN KENTUCKY at Oklahoma State at Texas Tech TCU	11/11/16 11/14/16 11/20/16 11/24/16 11/25/16 11/28/16 12/03/16 12/07/16 12/10/16 12/20/16 12/23/16 12/23/16 01/03/17 01/07/17	87-59 107-66 100-41 89-57 77-81 108-61 66-57 90-37 90-55 112-67 84-57 92-61 92-75 76-77 82-70	W W W W W W W W W W W W W W W W W W	HARLER,CHA 1-2-0 3-0-1 9-1-2 0-1-0 DNP 3-1-2 DNP 1-1-0 0-0-0 4-0-2 2-0-0 0-0-0 DNP DNP DNP DNP	WEST,LAMON 7-8-0 12-1-2 13-2-3 7-2-1 0-1-0 6-1-0 8-2-0 7-3-2 7-3-2 7-1-0 10-5-0 2-1-1 2-0-1 9-2-0 10-3-0 3-1-0	WATKINS,BR 9-8-1 8-7-0 DNP 6-2-1 4-3-0 7-3-1 6-3-0 4-3-1 11-10-0 12-2-0 7-5-0 8-5-0 9-5-0 8-5-0 9-5-0 8-3-0 8-3-0 8-1-1	ROUTT,LOGA DNP 0-0-0 2-2-0 DNP 3-3-0 DNP 0-2-1 0-0-0 4-3-0 1-1-0 0-0-0 DNP DNP DNP DNP	AHMAD,ESA 8-3-2 10-5-3 14-8-2 9-5-2 19-6-3 19-0-2 9-7-0 14-8-3 12-7-1 12-3-0 17-4-1 12-2-1 9-4-0 13-6-1 16-5-2	BENDER,MAC 0-1-0 9-1-1 3-1-0 4-4-0 DNP 4-1-2 DNP 5-1-1 1-1-0 0-4-0 3-4-0 1-1-0 DNP DNP DNP DNP	MACON,ELIJ 5-3-1 6-1-1 DNP 9-6-0 4-3-1 3-0-1 2-1-0 9-3-0 8-6-1 8-7-0 2-1-0 3-4-0 DNP 0-1-1 0-0-0
MOUNT ST. MARY'S MISSISSIPPI VALLEY STAT NEW HAMPSHIRE vs Illinois vs Temple MANHATTAN at Virginia vs Western Carolina VMI UMKC RADFORD NORTHERN KENTUCKY at Oklahoma State at Texas Tech TCU BAYLOR	11/11/16 11/14/16 11/20/16 11/24/16 11/25/16 11/28/16 12/07/16 12/07/16 12/10/16 12/20/16 12/23/16 12/23/16 12/30/16 01/03/17 01/07/17 01/10/17	87-59 107-66 100-41 89-57 77-81 108-61 66-57 90-37 90-55 112-67 84-57 92-61 92-75 76-77 82-70 89-68	W W W W W W W W W W W W U U	HARLER,CHA 1-2-0 3-0-1 9-1-2 0-1-0 DNP 3-1-2 DNP 1-1-0 0-0-0 4-0-2 2-0-0 0-0-0 DNP DNP DNP DNP 0-0-0	WEST,LAMON 7-8-0 12-1-2 13-2-3 7-2-1 0-1-0 6-1-0 8-2-0 7-3-2 7-1-0 10-5-0 2-1-1 2-0-1 9-2-0 10-3-0 3-1-0 0-0-1	WATKINS,BR 9-8-1 8-7-0 DNP 6-2-1 4-3-0 7-3-1 6-3-0 4-3-1 11-10-0 12-2-0 7-5-0 8-5-0 9-5-0 8-5-0 9-5-0 8-3-0 8-3-1 8-1-1 11-4-0	ROUTT,LOGA DNP 0-0-0 2-2-0 DNP 3-3-0 DNP 0-2-1 0-0-0 4-3-0 1-1-0 0-0-0 DNP DNP DNP DNP DNP 0-0-0	AHMAD,ESA 8-3-2 10-5-3 14-8-2 9-5-2 19-6-3 19-0-2 9-7-0 14-8-3 12-7-1 12-3-0 17-4-1 12-2-1 9-4-0 13-6-1 16-5-2 8-3-1	BENDER,MAC 0-1-0 9-1-1 3-1-0 DNP 4-1-2 DNP 5-1-1 1-1-0 0-4-0 3-4-0 1-1-0 DNP DNP DNP DNP DNP 0-0-0	MACON,ELIJ 5-3-1 6-1-1 DNP 9-6-0 4-3-1 3-0-1 2-1-0 9-3-0 8-6-1 8-7-0 2-1-0 3-4-0 DNP 0-1-1 0-0-0 6-4-1
MOUNT ST. MARY'S MISSISSIPPI VALLEY STAT NEW HAMPSHIRE vs Illinois vs Temple MANHATTAN at Virginia vs Western Carolina VMI UMKC RADFORD NORTHERN KENTUCKY at Oklahoma State at Texas Tech TCU	11/11/16 11/20/16 11/20/16 11/25/16 11/28/16 12/03/16 12/10/16 12/10/16 12/20/16 12/20/16 12/23/16 12/30/16 01/03/17 01/07/17 01/10/17 01/14/17 01/18/17	87-59 107-66 100-41 89-57 77-81 108-61 66-57 90-37 90-55 112-67 84-57 92-61 92-75 76-77 82-70 89-68 74-72 87-89	W W W W W W W W W W W W W W W W W W	HARLER,CHA 1-2-0 3-0-1 9-1-2 0-1-0 DNP 3-1-2 DNP 1-1-0 0-0-0 4-0-2 2-0-0 0-0-0 DNP DNP DNP DNP	WEST,LAMON 7-8-0 12-1-2 13-2-3 7-2-1 0-1-0 6-1-0 8-2-0 7-3-2 7-3-2 7-3-2 7-3-2 7-3-2 7-3-2 7-3-2 7-3-2 7-3-2 7-3-2 7-3-2 7-3-2 7-3-2 7-3-2 7-3-2 7-3-2 10-5-0 2-1-1 9-2-0 10-3-0 3-1-0 0-0-1 3-2-0 2-2-0	WATKINS,BR 9-8-1 8-7-0 DNP 6-2-1 4-3-0 7-3-1 6-3-0 4-3-1 11-10-0 12-2-0 7-5-0 8-5-0 9-5-0 8-5-0 9-5-0 8-3-0 8-1-1 11-4-0 2-4-1 5-6-2	ROUTT,LOGA DNP 0-0-0 2-2-0 DNP 3-3-0 DNP 0-2-1 0-0-0 4-3-0 1-1-0 0-0-0 DNP DNP DNP DNP 0-0-0 DNP 0-0-0 DNP 0-0-0 DNP	AHMAD,ESA 8-3-2 10-5-3 14-8-2 9-5-2 19-6-3 19-0-2 9-7-0 14-8-3 12-7-1 12-3-0 17-4-1 12-3-0 17-4-1 12-2-1 9-4-0 13-6-1 16-5-2 8-3-1 4-5-0 6-2-3	BENDER,MAC 0-1-0 9-1-1 3-1-0 4-4-0 DNP 4-1-2 DNP 5-1-1 1-1-0 0-4-0 3-4-0 1-1-0 DNP DNP DNP DNP DNP 0-0-0 2-0-0 2-0-0	MACON,ELIJ 5-3-1 DNP 9-6-0 4-3-1 3-0-1 2-1-0 9-3-0 8-6-1 8-7-0 2-1-0 3-4-0 DNP 0-1-1 0-0-0 6-4-1 0-0-0 13-4-0
MOUNT ST. MARY'S MISSISSIPPI VALLEY STAT NEW HAMPSHIRE vs Illinois vs Temple MANHATTAN at Virginia vs Western Carolina VMI UMKC RADFORD NORTHERN KENTUCKY at Oklahoma State at Texas Tech TCU BAYLOR at Texas OKLAHOMA at Kansas State	11/11/16 11/20/16 11/20/16 11/25/16 11/28/16 12/03/16 12/07/16 12/17/16 12/20/16 12/23/16 12/30/16 01/03/17 01/07/17 01/10/17 01/18/17 01/18/17 01/21/17	87-59 107-66 100-41 89-57 77-81 108-61 66-57 90-37 90-55 112-67 84-57 92-61 92-75 76-77 82-70 89-68 74-72 87-89 75-79	W W W W W W W W W W W W W W U U U U U U	HARLER,CHA 1-2-0 3-0-1 9-1-2 0-1-0 DNP 3-1-2 DNP 1-1-0 0-0-0 4-0-2 2-0-0 0-0-0 DNP DNP DNP DNP DNP DNP DNP DNP	WEST,LAMON 7-8-0 12-1-2 13-2-3 7-2-1 0-1-0 6-1-0 8-2-0 7-3-2 7-3-2 7-3-2 7-3-2 7-3-2 7-1-0 10-5-0 2-1-1 2-0-1 9-2-0 10-3-0 3-1-0 0-0-1 3-2-0 2-2-0 8-1-1	WATKINS,BR 9-8-1 8-7-0 DNP 6-2-1 4-3-0 7-3-1 6-3-0 4-3-1 11-10-0 12-2-0 7-5-0 8-5-0 9-5-0 8-5-0 9-5-0 8-3-0 8-1-1 11-4-0 2-4-1 5-6-2 0-0-0	ROUTT,LOGA DNP 0-0-0 2-2-0 DNP 3-3-0 DNP 0-2-1 0-0-0 4-3-0 1-1-0 0-0-0 DNP DNP DNP DNP DNP DNP DNP DNP DNP DNP	AHMAD,ESA 8-3-2 10-5-3 14-8-2 9-5-2 19-6-3 19-0-2 9-7-0 14-8-3 12-7-1 12-3-0 17-4-1 12-2-1 9-4-0 13-6-1 16-5-2 8-3-1 4-5-0 6-2-3 3-2-2	BENDER,MAC 0-1-0 9-1-1 3-1-0 4-4-0 DNP 4-1-2 DNP 5-1-1 1-1-0 0-4-0 3-4-0 1-1-0 DNP DNP DNP DNP DNP 0-0-0 2-0-0 DNP	MACON,ELIJ 5-3-1 DNP 9-6-0 4-3-1 3-0-1 2-1-0 9-3-0 8-6-1 8-7-0 2-1-0 3-4-0 DNP 0-1-1 0-0-0 6-4-1 0-0-0 13-4-0 2-3-0
MOUNT ST. MARY'S MISSISSIPPI VALLEY STAT NEW HAMPSHIRE vs Illinois vs Temple MANHATTAN at Virginia vs Western Carolina VMI UMKC RADFORD NORTHERN KENTUCKY at Oklahoma State at Texas Tech TCU BAYLOR at Texas OKLAHOMA at Kansas State KANSAS	11/11/16 11/14/16 11/20/16 11/24/16 11/25/16 11/28/16 12/03/16 12/07/16 12/17/16 12/20/16 12/23/16 12/23/16 01/03/17 01/07/17 01/10/17 01/10/17 01/14/17 01/21/17 01/24/17	87-59 107-66 100-41 89-57 77-81 108-61 66-57 90-35 112-67 84-57 92-61 92-75 76-77 82-70 89-68 74-72 87-89 75-79 85-69	W W W W W W W W W W W W W U U U U U U U	HARLER,CHA 1-2-0 3-0-1 9-1-2 0-1-0 DNP 3-1-2 DNP 1-1-0 0-0-0 4-0-2 2-0-0 0-0-0 DNP DNP DNP DNP DNP DNP DNP DNP	WEST,LAMON 7-8-0 12-1-2 13:2-3 7-2-1 0-1-0 6-1-0 8-2-0 7-3-2 7-1-0 10-5-0 2-1-1 2-0-1 9-2-0 10-3-0 3-1-0 0-0-1 3-2-0 2-2-0 8-1-1 3-1-0	WATKINS,BR 9-8-1 8-7-0 DNP 6-2-1 4-3-0 7-3-1 6-3-0 4-3-1 11-10-0 12-2-0 7-5-0 8-5-0 9-5-0 8-5-0 9-5-0 8-3-0 8-1-1 11-4-0 2-4-1 5-6-2 0-0-0 0-3-0	ROUTT,LOGA DNP 0-0-0 2-2-0 DNP 3-3-0 DNP 0-2-1 0-0-0 4-3-0 1-1-0 0-0-0 DNP DNP DNP DNP DNP DNP DNP DNP DNP DNP	AHMAD,ESA 8-3-2 10-5-3 14-8-2 9-5-2 19-6-3 19-0-2 9-7-0 14-8-3 12-7-1 12-3-0 17-4-1 12-2-1 9-4-0 13-6-1 16-5-2 8-3-1 4-5-0 6-2-3 3-2-2 27-5-2	BENDER,MAC 0-1-0 9-1-1 3-1-0 4-4-0 DNP 4-1-2 DNP 5-1-1 1-1-0 0-4-0 3-4-0 3-4-0 1-1-0 DNP DNP DNP DNP DNP DNP 0-0-0 2-0-0 DNP 0-0-0 DNP	MACON,ELIJ 5-3-1 DNP 9-6-0 4-3-1 3-0-1 2-1-0 9-3-0 8-6-1 8-7-0 2-1-0 3-4-0 DNP 0-1-1 0-0-0 6-4-1 0-0-0 13-4-0 2-3-0 7-5-1
MOUNT ST. MARY'S MISSISSIPPI VALLEY STAT NEW HAMPSHIRE vs Illinois vs Temple MANHATTAN at Virginia vs Western Carolina VMI UMKC RADFORD NORTHERN KENTUCKY at Oklahoma State at Texas Tech TCU BAYLOR at Texas OKLAHOMA at Kansas State KANSAS TEXAS A&M	11/11/16 11/14/16 11/20/16 11/24/16 11/25/16 11/28/16 12/03/16 12/07/16 12/17/16 12/20/16 12/23/16 12/23/16 12/23/16 01/03/17 01/07/17 01/07/17 01/14/17 01/21/17 01/24/17 01/28/17	87-59 107-66 100-41 89-57 77-81 108-61 66-57 90-37 90-55 112-67 84-57 92-61 92-75 76-77 82-70 89-68 74-72 87-89 75-79 85-69 81-77	W W W U U W W W W W W U U U U U U U U U	HARLER,CHA 1-2-0 3-0-1 9-1-2 0-1-0 DNP 3-1-2 DNP 1-1-0 0-0-0 4-0-2 2-0-0 0-0-0 DNP DNP DNP DNP DNP DNP DNP DNP	WEST,LAMON 7-8-0 12-1-2 13.2-3 7-2-1 0-1-0 6-1-0 8-2-0 7-3-2 7-1-0 10-5-0 2-1-1 2-0-1 9-2-0 10-3-0 3-1-0 0-0-1 3-2-0 2-2-0 8-1-1 3-2-0 8-1-1 3-1-0 3-1-0	WATKINS,BR 9-8-1 8-7-0 DNP 6-2-1 4-3-0 7-3-1 6-3-0 4-3-1 11-10-0 12-2-0 7-5-0 8-5-0 9-5-0 8-5-0 9-5-0 8-3-0 8-1-1 11-4-0 2-4-1 5-6-2 0-0-0 0-3-0 7-1-0	ROUTT,LOGA DNP 0-0-0 2-2-0 DNP 3-3-0 DNP 0-2-1 0-0-0 4-3-0 1-1-0 0-0-0 DNP DNP DNP DNP DNP DNP DNP DNP DNP DNP	AHMAD,ESA 8-3-2 10-5-3 14-8-2 9-5-2 19-6-3 19-0-2 9-7-0 14-8-3 12-7-1 12-3-0 17-4-1 12-2-1 9-4-0 13-6-1 16-5-2 8-3-1 4-5-0 6-2-3 3-2-2 27-5-2 14-4-6	BENDER,MAC 0-1-0 9-1-1 3-1-0 4-4-0 DNP 4-1-2 DNP 5-1-1 1-1-0 0-4-0 3-4-0 3-4-0 1-1-0 DNP DNP DNP DNP DNP 0-0-0 2-0-0 2-0-0 2-0-0 DNP 0-0-0 0-0-0 0-1-0	MACON,ELIJ 5-3-1 DNP 9-6-0 4-3-1 3-0-1 2-1-0 9-3-0 8-6-1 8-7-0 2-1-0 3-4-0 DNP 0-1-1 0-0-0 6-4-1 0-0-0 1-3-4-0 2-3-0 7-5-1 4-4-2
MOUNT ST. MARY'S MISSISSIPPI VALLEY STAT NEW HAMPSHIRE vs Illinois vs Temple MANHATTAN at Virginia vs Western Carolina VMI UMKC RADFORD NORTHERN KENTUCKY at Oklahoma State at Texas Tech TCU BAYLOR at Texas OKLAHOMA at Kansas State KANSAS TEXAS A&M at Iowa State	11/11/16 11/14/16 11/20/16 11/24/16 11/25/16 11/28/16 12/03/16 12/07/16 12/10/16 12/20/16 12/20/16 12/23/16 12/20/16 12/23/16 01/03/17 01/07/17 01/14/17 01/24/17 01/28/17 01/28/17 01/31/17	87-59 107-66 100-41 89-57 77-81 108-61 66-57 90-35 112-67 82-75 76-77 82-70 89-68 74-72 87-89 75-79 85-69 81-77 85-72	W W W W W W W W W W W U U U U U U U U U	HARLER,CHA 1-2-0 3-0-1 9-1-2 0-1-0 DNP 3-1-2 DNP 1-1-0 0-0-0 4-0-2 2-0-0 0-0-0 DNP DNP DNP DNP DNP DNP DNP DNP	WEST,LAMON 7-8-0 12-1-2 13.2-3 7-2-1 0-1-0 6-1-0 8-2-0 7-3-2 7-1-0 10-5-0 2-1-1 2-1-1 2-0-1 9-2-0 10-3-0 3-1-0 0-0-1 3-2-0 8-1-1 3-2-0 8-1-1 3-1-0 3-1-0 0-1-0	WATKINS,BR 9-8-1 8-7-0 DNP 6-2-1 4-3-0 7-3-1 6-3-0 4-3-1 11-10-0 12-2-0 7-5-0 8-5-0 9-5-0 8-5-0 9-5-0 8-3-0 8-1-1 11-4-0 2-4-1 5-6-2 0-0-0 0-3-0 7-1-0 0-0-0	ROUTT,LOGA DNP 0-0-0 2-2-0 DNP 3-3-0 DNP 0-2-1 0-0-0 4-3-0 1-1-0 0-0-0 DNP DNP DNP DNP 0-0-0 DNP DNP 0-0-0 DNP 0-0-0 DNP 0-0-0 DNP 0-0-0 DNP 0-0-0 DNP 0-0-0 DNP 0-0-0 DNP 0-0-0 DNP 0-0-0 DNP 0-0-0 0 DNP 0-0-0 0 DNP 0-0-0 0 DNP 0-0-0 0 DNP 0-0-0 0 0 0 0 0 0 0 0 0 0 0 0 0 0 0 0	AHMAD,ESA 8-3-2 10-5-3 14-8-2 9-5-2 19-6-3 19-0-2 9-7-0 14-8-3 12-7-1 12-3-0 17-4-1 12-2-1 9-4-0 13-6-1 16-5-2 8-3-1 4-5-0 6-2-3 3-2-2 27-5-2 14-4-6 14-5-1	BENDER,MAC 0-1-0 9-1-1 3-1-0 4-4-0 DNP 4-1-2 DNP 5-1-1 1-1-0 0-4-0 3-4-0 3-4-0 1-1-0 DNP DNP DNP DNP 0-0-0 2-0-0 2-0-0 2-0-0 DNP 0-0-0 0-0-0 0-1-0 DNP	MACON,ELIJ 5-3-1 ONP 9-6-0 4-3-1 3-0-1 2-1-0 9-3-0 8-6-1 8-7-0 2-1-0 3-4-0 DNP 0-1-1 0-0-0 6-4-1 0-0-0 13-4-0 2-3-0 7-5-1 4-4-2 0-1-0
MOUNT ST. MARY'S MISSISSIPPI VALLEY STAT NEW HAMPSHIRE vs Illinois vs Temple MANHATTAN at Virginia vs Western Carolina VMI UMKC RADFORD NORTHERN KENTUCKY at Oklahoma State at Texas Tech TCU BAYLOR at Texas OKLAHOMA at Kansas State KANSAS TEXAS A&M at Iowa State OKLAHOMA STATE	11/11/16 11/14/16 11/20/16 11/24/16 11/25/16 11/28/16 12/03/16 12/07/16 12/17/16 12/17/16 12/20/16 12/23/16 12/23/16 12/23/16 01/03/17 01/07/17 01/07/17 01/18/17 01/24/17 01/28/17 01/21/17 01/21/17	87-59 107-66 100-41 89-57 77-81 108-61 66-57 90-35 90-55 112-67 84-57 92-61 92-75 76-77 82-70 89-68 74-72 87-89 75-79 85-69 81-77 85-72 75-82	W W W W W W W W W W W W W W W U U U U U	HARLER,CHA 1-2-0 3-0-1 9-1-2 0-1-0 DNP 3-1-2 DNP 1-1-0 0-0-0 4-0-2 2-0-0 0-0 DNP DNP DNP DNP DNP DNP DNP DNP	WEST,LAMON 7-8-0 12-1-2 13-2-3 7-2-1 0-1-0 6-1-0 8-2-0 7-3-2 7-1-0 10-5-0 2-1-1 2-0-1 9-2-0 10-3-0 3-1-0 0-0-1 3-2-0 8-1-1 3-1-0 3-1-0 0-1-0 2-1-0 10-10 2-10-1	WATKINS,BR 9-8-1 8-7-0 DNP 6-2-1 4-3-0 7-3-1 6-3-0 4-3-1 11-10-0 12-2-0 7-5-0 8-5-0 9-5-0 8-5-0 9-5-0 8-3-0 8-1-1 11-4-0 2-4-1 5-6-2 0-0-0 0-3-0 7-1-0 0-0-0 5-1-0	ROUTT,LOGA DNP 0-0-0 2-2-0 DNP 3-3-0 DNP 0-2-1 0-0-0 4-3-0 1-1-0 0-0-0 DNP DNP DNP DNP DNP DNP DNP DNP DNP DNP	AHMAD,ESA 8-3-2 10-5-3 14-8-2 9-5-2 19-6-3 19-0-2 9-7-0 14-8-3 12-7-1 12-3-0 17-4-1 12-2-1 9-4-0 13-6-1 16-5-2 8-3-1 4-5-0 6-2-3 3-2-2 27-5-2 14-4-6 14-5-1 0-0-1	BENDER,MAC 0-1-0 9-1-1 3-1-0 4-4-0 DNP 4-1-2 DNP 5-1-1 1-1-0 0-4-0 3-4-0 3-4-0 3-4-0 DNP DNP DNP DNP 0-0-0 2-0-0 2-0-0 2-0-0 DNP 0-0-0 0-1-0 DNP 0-1-0 DNP	MACON,ELIJ 5-3-1 6-1-1 DNP 9-6-0 4-3-1 3-0-1 2-1-0 9-3-0 8-6-1 8-7-0 2-1-0 3-4-0 DNP 0-1-1 0-0-0 6-4-1 0-0-0 13-4-0 2-3-0 7-5-1 4-4-2 0-1-0 6-5-0
MOUNT ST. MARY'S MISSISSIPPI VALLEY STAT NEW HAMPSHIRE vs Illinois vs Temple MANHATTAN at Virginia vs Western Carolina VMI UMKC RADFORD NORTHERN KENTUCKY at Oklahoma State at Texas Tech TCU BAYLOR at Texas OKLAHOMA at Kansas State KANSAS TEXAS A&M at Iowa State OKLAHOMA STATE at Oklahoma	11/11/16 11/20/16 11/24/16 11/25/16 11/28/16 12/03/16 12/10/16 12/10/16 12/10/16 12/20/16 12/23/16 12/30/16 01/03/17 01/01/17 01/21/17 01/21/17 01/24/17 01/24/17 02/04/17 02/04/17	87-59 107-66 100-41 89-57 77-81 108-61 90-37 90-55 112-67 84-57 92-61 92-75 76-77 82-70 89-68 74-72 87-89 75-79 85-69 81-77 85-72 75-72 75-82 61-50	W W W W W W W W W W W W W U L L L L L W W W	HARLER,CHA 1-2-0 3-0-1 9-1-2 0-1-0 DNP 3-1-2 DNP 1-1-0 0-0-0 4-0-2 2-0-0 0-0-0 DNP DNP DNP DNP DNP DNP DNP DNP	WEST,LAMON 7-8-0 12-1-2 13-2-3 7-2-1 0-1-0 6-1-0 8-2-0 7-3-2 7-1-0 10-5-0 2-1-1 2-0-1 9-20 10-3-0 3-1-0 0-0-1 3-2-0 2-2-0 8-1-1 3-2-0 8-1-1 3-1-0 3-1-0 0-1-0 2-10-1 3-2-0	WATKINS,BR 9-8-1 8-7-0 DNP 6-2-1 4-3-0 7-3-1 6-3-0 4-3-1 11-10-0 12-2-0 7-5-0 8-5-0 9-5-0 8-3-0 8-1-1 11-4-0 2-4-1 5-6-2 0-0-0 0-3-0 7-1-0 0-0-0 5-1-0 2-2-0	ROUTT,LOGA DNP 0-0-0 2-2-0 DNP 3-3-0 DNP 0-2-1 0-0-0 4-3-0 1-1-0 0-0-0 DNP DNP DNP DNP DNP DNP DNP DNP DNP DNP	AHMAD,ESA 8-3-2 10-5-3 14-8-2 9-5-2 19-6-3 19-0-2 9-7-0 14-8-3 12-7-1 12-3-0 17-4-1 12-2-1 9-4-0 13-6-1 16-5-2 8-3-1 4-5-0 6-2-3 3-2-2 27-5-2 14-4-6 14-5-1 0-0-1 9-3-1	BENDER,MAC 0-1-0 9-1-1 3-1-0 4-4-0 DNP 4-1-2 DNP 5-1-1 1-1-0 0-4-0 3-4-0 1-1-0 DNP DNP DNP DNP 0-0-0 2-0-0 2-0-0 2-0-0 DNP 0-0-0 DNP 0-1-0 DNP 0-1-0 DNP 0-1-0 DNP	MACON,ELIJ 5-3-1 6-1-1 DNP 9-6-0 4-3-1 3-0-1 2-1-0 9-3-0 8-6-1 8-7-0 2-1-0 3-4-0 DNP 0-1-1 0-0-0 6-4-1 0-0-0 13-4-0 2-3-0 7-5-1 4-4-2 0-1-0 6-5-0 4-3-0
MOUNT ST. MARY'S MISSISSIPPI VALLEY STAT NEW HAMPSHIRE vs Illinois vs Temple MANHATTAN at Virginia vs Western Carolina VMI UMKC RADFORD NORTHERN KENTUCKY at Oklahoma State at Texas Tech TCU BAYLOR at Texas OKLAHOMA at Kansas State KANSAS TEXAS A&M at Iowa State OKLAHOMA STATE	11/11/16 11/14/16 11/20/16 11/24/16 11/25/16 11/28/16 12/07/16 12/107/16 12/107/16 12/107/16 12/20/16 12/23/16 12/23/16 12/30/16 01/03/17 01/07/17 01/107/17 01/14/17 01/18/17 01/24/17 01/24/17 02/08/17 02/08/17 02/01/17	87-59 107-66 100-41 89-57 77-81 108-61 90-37 90-55 112-67 84-57 92-61 92-75 76-77 82-70 82-70 82-70 87-89 75-79 85-69 81-77 85-72 75-82 61-50 85-66	W W W W W W W W W W W W W W W U U U U U	HARLER,CHA 1-2-0 3-0-1 9-1-2 0-1-0 DNP 3-1-2 DNP 1-1-0 0-0-0 4-0-2 2-0-0 0-0 DNP DNP DNP DNP DNP DNP DNP DNP	WEST,LAMON 7-8-0 12-1-2 13:2-3 7-2-1 0-1-0 6-1-0 8-2-0 7-3-2 7-1-0 10-5-0 2-1-1 2-0-1 9-2-0 10-3-0 3-1-0 0-0-1 3-2-0 8-1-1 3-2-0 8-1-1 3-1-0 0-1-0 21-0-1 3-2-0 6-9-0 0-1-0	WATKINS,BR 9-8-1 8-7-0 DNP 6-2-1 4-3-0 7-3-1 6-3-0 4-3-1 11-10-0 12-2-0 7-5-0 8-5-0 9-5-0 8-3-0 8-3-0 8-1-1 11-4-0 2-4-1 5-6-2 0-0-0 0-3-0 7-1-0 0-0-0 5-1-0 2-2-0 4-3-0	ROUTT,LOGA DNP 0-0-0 2-2-0 DNP 3-3-0 DNP 0-2-1 0-0-0 4-3-0 1-1-0 0-0-0 DNP DNP DNP 0-0-0 DNP 0-0-0 DNP 0-0-0 DNP 0-0-0 DNP 0-0-0 DNP 0-0-0 DNP 0-0-0 DNP 0-0-0 DNP 0-0-0 DNP 0-0-0 DNP 0-0-0 DNP 0-0-0 0 DNP 0-0-0 0 DNP 0-0-0 0 DNP 0-0-0 0 DNP 0 DNP 0 DNP 0 DNP 0 DNP 0 0-0-0 0 0 0 0 0 0 0 0 0 0 0 0 0 0 0	AHMAD,ESA 8-3-2 10-5-3 14-8-2 9-5-2 19-6-3 19-0-2 9-7-0 14-8-3 12-7-1 12-3-0 17-4-1 12-2-1 9-4-0 13-6-1 16-5-2 8-3-1 4-5-0 6-2-3 3-2-2 27-5-2 14-4-6 14-5-1 0-0-1 9-3-1 11-1-3	BENDER,MAC 0-1-0 9-1-1 3-1-0 4-4-0 DNP 4-1-2 DNP 5-1-1 1-1-0 0-4-0 3-4-0 1-1-0 DNP DNP DNP DNP DNP 0-0-0 2-0-0 2-0-0 2-0-0 DNP 0-0-0 0-1-0 NP DNP 0-0-0 0-1-0 NP 0-0-0 0-1-0 NP 0-0-0 0-1-0 NP 0-0-0 0-1-0 NP 0-0-0 0-1-0 NP 0-0-0 0-1-0 NP 0-0-0 0-1-0 NP 0-0-0 0-1-0 NP 0-0-0 0-1-0 NP 0-0-0 0-1-0 NP 0-0-0 0-1-0 NP 0-0-0 0-1-0 NP 0-0-0 0-1-0 NP 0-0-0 0-1-0 0-1-0 0-1-0 0-1-0 0-1-0 0-1-0 0-1-0 0-0 0	MACON,ELU 5-3-1 DNP 9-6-0 4-3-1 3-0-1 2-1-0 9-3-0 8-6-1 8-7-0 2-1-0 3-4-0 DNP 0-1-1 0-0-0 6-4-1 0-0-0 13-4-0 2-3-0 7-5-1 4-4-2 0-1-0 6-5-0 4-3-0 8-3-0
MOUNT ST. MARY'S MISSISSIPPI VALLEY STAT NEW HAMPSHIRE vs Illinois vs Temple MANHATTAN at Virginia vs Western Carolina VMI UMKC RADFORD NORTHERN KENTUCKY at Oklahoma State at Texas Tech TCU BAYLOR at Texas OKLAHOMA at Kansas State KANSAS TEXAS A&M at Iowa State OKLAHOMA STATE at Oklahoma KANSAS STATE	11/11/16 11/14/16 11/20/16 11/25/16 11/28/16 12/03/16 12/07/16 12/10/16 12/10/16 12/20/16 12/23/16 12/23/16 12/30/16 01/03/17 01/01/17 01/14/17 01/18/17 01/24/17 01/24/17 01/28/17 02/08/17 02/13/17 02/13/17 02/13/17	87-59 107-66 100-41 89-57 77-81 108-61 66-57 90-37 90-55 112-67 84-57 92-61 92-75 76-77 82-70 89-68 74-72 87-89 75-79 85-69 81-77 85-72 75-82 61-50 80-84 83-74	W W W U W W W W W W W U U U U U U U U U	HARLER,CHA 1-2-0 3-0-1 9-1-2 0-1-0 DNP 3-1-2 DNP 1-1-0 0-0-0 4-0-2 2-0-0 0-0-0 DNP DNP DNP DNP DNP DNP DNP DNP	WEST,LAMON 7-8-0 12-1-2 13:2-3 7-2-1 0-1-0 6-1-0 8-2-0 7-3-2 7-1-0 10-5-0 2-1-1 2-0-1 9-2-0 10-3-0 3-1-0 0-0-1 3-2-0 8-1-1 3-2-0 8-1-1 3-1-0 0-1-0 21-0-1 3-2-0 6-9-0 0-1-0 3-0-0	WATKINS,BR 9-8-1 8-7-0 DNP 6-2-1 4-3-0 7-3-1 6-3-0 4-3-1 11-10-0 12-2-0 7-5-0 8-5-0 9-5-0 8-5-0 9-5-0 8-3-0 8-1-1 11-4-0 2-4-1 5-6-2 0-0-0 0-3-0 7-1-0 0-0-0 5-1-0 2-2-0 4-3-0 0-1-0 0-3-0	ROUTT,LOGA DNP 0-0-0 2-2-0 DNP 3-3-0 DNP 0-2-1 0-0-0 4-3-0 1-1-0 0-0-0 DNP DNP DNP DNP DNP DNP DNP DNP DNP DNP	AHMAD,ESA 8-3-2 10-5-3 14-8-2 9-5-2 19-6-3 19-0-2 9-7-0 14-8-3 12-7-1 12-3-0 17-4-1 12-2-1 9-4-0 13-6-1 16-5-2 8-3-1 4-5-0 6-2-3 3-2-2 27-5-2 14-4-6 14-5-1 0-0-1 9-3-1 11-1-3 20-7-1 6-2-1	BENDER,MAC 0-1-0 9-1-1 3-1-0 4-4-0 DNP 4-1-2 DNP 5-1-1 1-1-0 0-4-0 3-4-0 1-1-0 DNP DNP DNP DNP DNP DNP 0-0-0 2-0-0 DNP 0-0-0 DNP DNP DNP 0-0-0 DNP DNP DNP DNP DNP DNP DNP DNP	MACON,ELIJ 5-3-1 DNP 9-6-0 4-3-1 3-0-1 2-1-0 9-3-0 8-6-1 8-7-0 2-1-0 3-4-0 DNP 0-1-1 0-0-0 6-4-1 0-0-0 13-4-0 2-3-0 7-5-1 4-4-2 0-1-0 6-5-0 4-3-0 8-3-0 8-8-0 17-12-1
MOUNT ST. MARY'S MISSISSIPPI VALLEY STAT NEW HAMPSHIRE vs Illinois vs Temple MANHATTAN at Virginia vs Western Carolina VMI UMKC RADFORD NORTHERN KENTUCKY at Oklahoma State at Texas Tech TCU BAYLOR at Texas OKLAHOMA at Kansas State KANSAS TEXAS A&M at Iowa State OKLAHOMA STATE at Oklahoma KANSAS STATE at Kansas TEXAS TECH TEXAS TECH TEXAS	11/11/16 11/14/16 11/20/16 11/24/16 11/25/16 11/28/16 12/07/16 12/07/16 12/10/16 12/20/16 12/23/16 12/30/16 01/03/17 01/01/17 01/14/17 01/28/17 01/24/17 01/28/17 02/08/17 02/13/17 02/18/17 02/18/17 02/18/17	87-59 107-66 100-41 89-57 77-81 108-61 66-57 90-37 90-37 90-55 112-67 84-57 92-61 92-75 76-77 82-70 89-68 74-72 87-89 75-79 85-69 81-77 85-72 75-82 61-50 85-66 85-66 83-74 77-62	W W W W W W W W W W W W U L L W W W W U L U W W W U L W W W W	HARLER,CHA 1-2-0 3-0-1 9-1-2 0-1-0 DNP 3-1-2 DNP 1-1-0 0-0-0 4-0-2 2-0-0 0-0-0 DNP DNP DNP DNP DNP DNP DNP DNP	WEST,LAMON 7-8-0 12-1-2 13:2-3 7-2-1 0-1-0 6-1-0 8-2-0 7-3-2 7-1-0 10-5-0 2-1-1 2-0-1 9-2-0 10-3-0 3-1-0 0-0-1 3-2-0 8-1-1 3-2-0 8-1-1 3-1-0 0-1-0 21-0-1 3-2-0 6-9-0 0-1-0 3-00 23-4-2	WATKINS,BR 9-8-1 8-7-0 DNP 6-2-1 4-3-0 7-3-1 6-3-0 4-3-1 11-10-0 12-2-0 7-5-0 8-5-0 9-5-0 8-3-0 8-3-0 8-1-1 11-4-0 2-4-1 5-6-2 0-0-0 0-3-0 7-1-0 0-0-0 5-1-0 2-2-0 4-3-0 0-1-0 0-3-0 1-1-0	ROUTT,LOGA DNP 0-0-0 2-2-0 DNP 3-3-0 DNP 0-2-1 0-0-0 4-3-0 1-1-0 0-0-0 DNP DNP DNP DNP DNP DNP DNP DNP DNP DNP	AHMAD,ESA 8-3-2 10-5-3 14-8-2 9-5-2 19-6-3 19-0-2 9-7-0 14-8-3 12-7-1 12-3-0 17-4-1 12-2-1 9-4-0 13-6-1 16-5-2 8-3-1 4-5-0 6-2-3 3-2-2 27-5-2 14-4-6 14-5-1 0-0-1 9-3-1 11-1-3 20-7-1 6-2-1 DNP	BENDER,MAC 0-1-0 9-1-1 3-1-0 4-4-0 DNP 4-1-2 DNP 5-1-1 1-1-0 0-4-0 3-4-0 1-1-0 DNP DNP DNP DNP DNP DNP 0-0-0 2-0-0 DNP 0-0-0 DNP 0-0-0 DNP 0-0-0 DNP 0-0-0 DNP 0-0-0 DNP 0-0-0 DNP 0-0-0 DNP 0-1-0 DNP 0-1-0 DNP 0-0-0 DNP 0-1-0 DNP 0-1-0 DNP 0-0-0 DNP 0-1-0 DNP 0-1-0 DNP 0-0-0 DNP 0-1-0 DNP 0-1-0 DNP 0-0-0 DNP DNP DNP DNP DNP DNP DNP DNP	MACON,ELIJ 5-3-1 DNP 9-6-0 4-3-1 3-0-1 2-1-0 9-3-0 8-6-1 8-7-0 2-1-0 3-4-0 DNP 0-1-1 0-0-0 6-4-1 0-0-0 6-4-1 0-0-0 13-4-0 2-3-0 7-5-1 4-4-2 0-1-0 6-5-0 4-3-0 8-8-0 17-12-1 10-2-0
MOUNT ST. MARY'S MISSISSIPPI VALLEY STAT NEW HAMPSHIRE vs Illinois vs Temple MANHATTAN at Virginia vs Western Carolina VMI UMKC RADFORD NORTHERN KENTUCKY at Oklahoma State at Texas Tech TCU BAYLOR at Texas OKLAHOMA at Kansas State KANSAS TEXAS A&M at Iowa State OKLAHOMA STATE at Oklahoma KANSAS STATE at Kansas TEXAS TECH	11/11/16 11/14/16 11/20/16 11/25/16 11/28/16 12/03/16 12/07/16 12/10/16 12/10/16 12/20/16 12/23/16 12/23/16 12/30/16 01/03/17 01/01/17 01/14/17 01/18/17 01/24/17 01/24/17 01/28/17 02/08/17 02/13/17 02/13/17 02/13/17	87-59 107-66 100-41 89-57 77-81 108-61 66-57 90-37 90-55 112-67 84-57 92-61 92-75 76-77 82-70 89-68 74-72 87-89 75-79 85-69 81-77 85-72 75-82 61-50 80-84 83-74	W W W W W W W W W W W W U L L L W W W W	HARLER,CHA 1-2-0 3-0-1 9-1-2 0-1-0 DNP 3-1-2 DNP 1-1-0 0-0-0 4-0-2 2-0-0 0-0-0 DNP DNP DNP DNP DNP DNP DNP DNP	WEST,LAMON 7-8-0 12-1-2 13:2-3 7-2-1 0-1-0 6-1-0 8-2-0 7-3-2 7-1-0 10-5-0 2-1-1 2-0-1 9-2-0 10-3-0 3-1-0 0-0-1 3-2-0 8-1-1 3-2-0 8-1-1 3-1-0 0-1-0 21-0-1 3-2-0 6-9-0 0-1-0 3-0-0	WATKINS,BR 9-8-1 8-7-0 DNP 6-2-1 4-3-0 7-3-1 6-3-0 4-3-1 11-10-0 12-2-0 7-5-0 8-5-0 9-5-0 8-5-0 9-5-0 8-3-0 8-1-1 11-4-0 2-4-1 5-6-2 0-0-0 0-3-0 7-1-0 0-0-0 5-1-0 2-2-0 4-3-0 0-1-0 0-3-0	ROUTT,LOGA DNP 0-0-0 2-2-0 DNP 3-3-0 DNP 0-2-1 0-0-0 4-3-0 1-1-0 0-0-0 DNP DNP DNP DNP DNP DNP DNP DNP DNP DNP	AHMAD,ESA 8-3-2 10-5-3 14-8-2 9-5-2 19-6-3 19-0-2 9-7-0 14-8-3 12-7-1 12-3-0 17-4-1 12-2-1 9-4-0 13-6-1 16-5-2 8-3-1 4-5-0 6-2-3 3-2-2 27-5-2 14-4-6 14-5-1 0-0-1 9-3-1 11-1-3 20-7-1 6-2-1	BENDER,MAC 0-1-0 9-1-1 3-1-0 4-4-0 DNP 4-1-2 DNP 5-1-1 1-1-0 0-4-0 3-4-0 1-1-0 DNP DNP DNP DNP DNP DNP 0-0-0 2-0-0 DNP 0-0-0 DNP DNP DNP 0-0-0 DNP DNP DNP DNP DNP DNP DNP DNP	MACON,ELIJ 5-3-1 DNP 9-6-0 4-3-1 3-0-1 2-1-0 9-3-0 8-6-1 8-7-0 2-1-0 3-4-0 DNP 0-1-1 0-0-0 6-4-1 0-0-0 13-4-0 2-3-0 7-5-1 4-4-2 0-1-0 6-5-0 4-3-0 8-3-0 8-8-0 17-12-1



2016-17 Mountaineer Basketball West Virginia Points-Rebounds-Assists (as of Mar 02, 2017) All games



				50
Opponent	Date	Score		KONATE,SAG
MOUNT ST. MARY'S	11/11/16	87-59	W	11-6-0
MISSISSIPPI VALLEY STAT	11/14/16	107-66	W	8-5-2
NEW HAMPSHIRE	11/20/16	100-41	W	2-2-0
vs Illinois	11/24/16	89-57	W	5-4-0
vs Temple	11/25/16	77-81	L	0-0-0
MANHATTAN	11/28/16	108-61	W	7-4-0
at Virginia	12/03/16	66-57	W	0-1-0
vs Western Carolina	12/07/16	90-37	W	5-4-0
VMI	12/10/16	90-55	W	2-2-0
UMKC	12/17/16	112-67	W	4-1-2
RADFORD	12/20/16	84-57	W	3-0-0
NORTHERN KENTUCKY	12/23/16	92-61	W	6-2-0
at Oklahoma State	12/30/16	92-75	W	12-3-0
at Texas Tech	01/03/17	76-77	L	6-4-0
TCU	01/07/17	82-70	W	13-8-1
BAYLOR	01/10/17	89-68	W	0-2-1
at Texas	01/14/17	74-72	W	3-1-0
OKLAHOMA	01/18/17	87-89	L	0-0-0
at Kansas State	01/21/17	75-79	L	4-4-0
KANSAS	01/24/17	85-69	W	8-4-0
TEXAS A&M	01/28/17	81-77	W	4-4-0
at Iowa State	01/31/17	85-72	W	4-4-1
OKLAHOMA STATE	02/04/17	75-82	L	2-0-0
at Oklahoma	02/08/17	61-50	W	2-4-1
KANSAS STATE	02/11/17	85-66	W	6-4-1
at Kansas	02/13/17	80-84	L	2-4-0
TEXAS TECH	02/18/17	83-74	W	4-2-0
TEXAS	02/20/17	77-62	W	8-1-0
atTCU	02/25/17	61-60	W	4-2-0
at Baylor	02/27/17	62-71	L	0-2-0