

BASKETBALL

WVU ATHLETIC COMMUNICATIONS PO Box 877 | Morgantown, WV 26507-0877 304.293.2821

WVVUSPORTS.com

2016-17 Schedule/Results

Date	Opponent	Television	Time/Results
N11	Mount St. Mary's	ROOT SPORTS	W/87-59
N14	Mississippi Valley State	ROOT SPORTS	W/107-66
N20	New Hampshire &	ROOT SPORTS	W/100-41
N24	vs. Illinois ^	ESPNU	W/89-57
N25	vs. Temple ^	ESPN2	L/77-81
N28	Manhattan &	ROOT SPORTS	W/108-61
D3	at Virginia	ESPNU	W/66-57
D7	vs. Western Carolina #	ROOT SPORTS	W/90-37
D10	VMI	ROOT SPORTS	W/90-55
D17	UMKC	ROOT SPORTS	W/112-67
D20	Radford	Nextar	W/84-57
D23	Northern Kentucky	ROOT SPORTS	W/92-61
D30	at Oklahoma State *	ESPN2	W/92-75
J3	at Texas Tech *	ESPNEWS	L/76-77 OT
J7	TCU *	ESPNU	W/82-70
J10	Baylor *	ESPN2	W/89-68
J14	at Texas *	ESPN2	W/74-72
J18	Oklahoma *	ESPN2	L/87-89 OT
J21	at Kansas State *	ESPN2	L/75-79
J24	Kansas *	ESPN	W/85-69
J28	Texas A&M \$	ESPN	W/81-77
J31	at Iowa State *	ESPN2	9:00 p.m.
F4	Oklahoma State *	ESPNU	5:00 p.m.
F8	at Oklahoma *	ESPN2	9:00 p.m.
FII	Kansas State *	ESPN	Noon
F13	at Kansas *	ESPN	9:00 p.m.
F18	Texas Tech *	ESPN or ESPN2	2:00 p.m.
F20	Texas *	ESPN	9:00 p.m.
F25	at TCU *	ESPN or ESPN2	Noon/2:00 p.m.
F27	at Baylor *	ESPNU	7:00 p.m.
M3	lowa State *	ESPN2	7:00 p.m.
M8-11	Phillips 66 Big 12 Champ.	ESPN/ESPN2/ESPN	IU TBA

& NIT Season Tip-Off, Morgantown, W.Va. NIT Season Tip Off, Barclays Center, Brooklyn, N.Y.

- # Charleston W Va
- s SEC/Big Challenge
- Big 12 Conference game

窗 @WVUHoops

All Times Fastern

WVU Athletic Communications

Asst. Athletic Director/Comn	nunicationsBryan Messerly
Email	bryan.messerly@mail.wvu.edu
Phone	
Twitter	@wvusidmess/@wvuhoops
Web	WVUsports.com





Game 22 - Iowa State

DATE: Tuesday, January 31, 2017 LOCATION: Hilton Coliseum (14,384) in Ames, Iowa TIPOFF: 9:00 p.m. ET SERIES: Iowa State leads 5-3 TV: ESPN2 (Jon Sciambi and Miles Simon) RADIO: Mountaineer Sports Network from IMG (Tony Caridi & Jay Jacobs) OFFICIALS: Announced on game day



No. 7/12 West Virginia Mountaineers (17-4, 5-3)

No. 7 West Virginia Returns to Big 12 Conference Play at Iowa State

- Tonight's game will be broadcasted nationally by Compass Media Networks (Drew Bontadelli and Bill Herenda).
- Bob Huggins became the 10th NCAA Division I head coach to win 800 games on Dec. 17 against UMKC. ٠
 - Bob Huggins is in ninth place all-time on the NCAA Division I winningest coaches list. His record now stands at 808-325 in his 35th season as a head coach. Huggins trails Rollie Massimino by two wins and Jim Phelan by 22 wins.
- . Huggins is the third-winningest active Division I coach behind Mike Krzyzewski and Jim Boeheim.
- . West Virginia is 150-35 in its last 185 games against unranked teams, including 79 of its last 89 at the WVU Coliseum.
- Last season, WVU won 13 Big 12 games and 11 two years ago. WVU is 29-15 in the Big 12 in the last two-plus seasons.
- West Virginia is 98-72 under Bob Huggins in conference regular season games.
- Bob Huggins is 54-42 in Big 12 Conference games. He is 44-36 at WVU, and was 10-6 at Kansas State in 2006-07. .
 - Bob Huggins has posted 40 conference road victories in 10 seasons at WVU, including a wins at Oklahoma State and Texas this season, six Big 12 road wins last season and four Big 12 road wins two years ago.
- Bob Huggins has won 103 out of his 218 games at WVU away from home.
- Bob Huggins has wins over 37 ranked teams at WVU, including 14 wins over Top 10 teams and three over No. 1.
- WVU became the first team since Indiana in 2011-12 to beat No. 1 and No. 2 in the same season.
- WVU is the fourth team in AP history to beat an AP No. 1 and AP No. 2 by least 15 points each in a single season.
- WVU's 21-point win over No. 1 Baylor was the eighth largest margin victory ever against a No. 1-ranked AP team.
- WVU is 6-1 in its last seven games vs. AP Top 25 teams, with two wins over No. 1, one vs. No. 2 and two wins over No. 6.
- WVU leads the country in turnover margin (11.0), turnovers forced (22.7) and steals (11.8). WVU ranks second in scoring margin (22.3), third in offensive rebounds (15.5), sixth in assists (18.0) and eighth in scoring offense (87.8).
- . Jevon Carter leads the Big 12 in steals (fourth nationally), while Nathan Adrian ranks third in offensive rebounds.
- WVU's plus/minus leaders are Tarik Phillip (+334), Jevon Carter (+324) and Nathan Adrian (+306). •
- WVU is averaging 45.1 deflections per game, while averaging 36.9 deflections in Big 12 Conference games.
- The Mountaineers forced a school record 40 turnovers against Manhattan on Nov. 28.
- All but five Mountaineer opponents have had at least 18 miscues this year, including three with more than 30. WVU has had 15 or more steals eight times in 2016-17.
- Baylor's 29 turnovers were the most forced by WVU in a league game in 24 years (30 vs. St. Bonaventure in 1992).
- The Mountaineers are forcing their opponents to turn it over on 29.9 percent of their possessions, tops in the country.
- WVU is holding its opponents to 0.86 points per possession, ranking fourth in the country.
- WVU has forced more turnovers (477) than its opponents have made field goals (475).
- WVU has attempted 251 more shots than its opponents this season -- 1,371 to 1,120.
- WVU's bench has scored 30 or more in 35 of the last 48 games. This year's team is averaging 37.2 points from the bench.
- WVU has shot 43 percent or higher in every game this season, including four games of 50 percent or higher.
- WVU finished in second place in the Big 12 Conference regular season and postseason tournament last season.
- The Mountaineers have been ranked 73 weeks in the AP poll under Bob Huggins, induding 29 weeks in the AP Top 10. Huggins has had WVU ranked more weeks than any other coach in school history.
- Dating back to last year, WVU has been ranked for 29 consecutive weeks in the AP poll and 46 of the last 49 weeks in the AP rankings. WVU has been ranked 49 consecutive weeks in the USA Today Coaches poll.
- The Mountaineers have won 54 of their last 55 games when holding opponents to 69 points or less.
- WVU is 175-30 under Huggins when holding opponents to 69 points or less. WVU has won 64 of its last 66 and 120 of • its last 131 games when holding opponents under 69 points.
- West Virginia has made at least one 3-point field goal in 579 consecutive games.
- West Virginia has allowed its opponent to shoot 50 percent or better only 56 times under Bob Huggins (332 games).
- West Virginia is 59-3 under Bob Huggins when shooting 50 percent or better from the field.
- West Virginia is 171-29 under Bob Huggins when leading at halftime. . •
 - West Virginia is 178-18 under Bob Huggins when leading by 10 or more points in a game.
- West Virginia is 150-10 under Bob Huggins when posting a higher shooting percentage than its opponent. •
- ٠ The Mountaineers are 162-30 under Bob Huggins when scoring 70 or more points in a game.
- West Virginia is 159-39 under Bob Huggins when outrebounding its opponent.
- WVU is 17-15 all-time on Jan. 31 and 503-322 all-time in the month of January.

Iowa State Cyclones (13-7, 5-3)

•

•

.

big12sports.com

Bob Huggins

- Huggins is WVU's 21st head basketball coach. .
- Huggins is a Morgantown native and a 1977 graduate of • West Virginia University.
- Huggins has won 808 games in 35 seasons as a head . coach.
- Huggins ranks third in total victories among active . Division I head coaches.
- Huggins ranks ninth among the NCAA's all time winningest coaches.
- Huggins' teams have participated in postseason play in 30 of 34 seasons, including 22 NCAA Tournaments.
- His squads have won 20 or more games in all but seven of his 34 campaigns, including 30 or more twice.
- Huggins averages 23.3 victories a season. .
- Huggins has made two NCAA Final Fours and four NCAA Elite Eight appearances.
- Huggins has been named national coach of the year six times
- Huggins' teams have finished in the Top 10 final rankings . nine times.
- Huggins has coached 12 All-Americans and 64 allconference selections.
- Huggins has coached 18 NBA draft picks, including six first . round selections and four lottery picks.
- Huggins has won 13 conference regular season titles.
- Huggins has won 10 conference tournament titles.
- Huggins has led West Virginia to seven NCAA Tournament appearances.

Year-Bv-Year

1977-78West VirginiaGrad. Assistant121978-79Ohio State (NIT)Assistant Coach191979-80Ohio State (NCAA)Assistant Coach121980-81Walsh CollegeHead Coach121981-82Walsh College (NAIA)Head Coach121982-83Walsh College (NAIA)Head Coach121983-84UCFAssistant Coach121984-85AkronHead Coach121985-86Akron (NCAA)Head Coach121986-87Akron (NIT)Head Coach221986-88Akron (NIT)Head Coach221987-88Akron (NIT)Head Coach221987-90Cincinnati (NIT)Head Coach221989-90Cincinnati (NIT)Head Coach221990-91Cincinnati (NIT)Head Coach221992-93Cincinnati (NCAA)Head Coach221993-94Cincinnati (NCAA)Head Coach221994-95Cincinnati (NCAA)Head Coach221995-96Cincinnati (NCAA)Head Coach221995-97Cincinnati (NCAA)Head Coach222000-01Cincinnati (NCAA)Head Coach222009-02Cincinnati (NCAA)Head Coach222009-03Cincinnati (NCAA)Head Coach222009-04Cincinnati (NCAA)Head Coach222009-05Cincinnati (NCAA)Head Coach222009-06Cincinnati (NCAA) <t< th=""><th></th><th>ioui D</th><th><i>ioui</i></th><th></th></t<>		ioui D	<i>ioui</i>	
1978.79Ohio State (NIT)Assistant Coach1979.801979.80Ohio State (NCAA)Assistant Coach221980.81Walsh CollegeHead Coach221981.82Walsh College (NAIA)Head Coach221982.83Walsh College (NAIA)Head Coach221983.84UCFAssistant Coach221984.85AkronHead Coach221985.86Akron (NCAA)Head Coach221986.87Akron (NIT)Head Coach221987.88AkronHead Coach221987.88Akron (NIT)Head Coach221989.90Cincinnati (NIT)Head Coach221990.91Cincinnati (NIT)Head Coach221992.93Cincinnati (NCAA)Head Coach221993.94Cincinnati (NCAA)Head Coach221994.95Cincinnati (NCAA)Head Coach221994.95Cincinnati (NCAA)Head Coach221995.96Cincinnati (NCAA)Head Coach221997.98Cincinnati (NCAA)Head Coach222000-00Cincinnati (NCAA)Head Coach222001-02Cincinnati (NCAA)Head Coach222002-03Cincinnati (NCAA)Head Coach222004-05Cincinnati (NCAA)Head Coach222006-07Kansas State (NIT)Head Coach222006-07Kansas State (NIT)Head Coach222008-09West Virginia (NCAA) <th>Year</th> <th>School</th> <th>Position</th> <th>Record</th>	Year	School	Position	Record
1979-80Ohio State (NCAA)Assistant Coach21980-81Walsh CollegeHead Coach21981-82Walsh College (NAIA)Head Coach21982-83Walsh College (NAIA)Head Coach21983-84UCFAssistant Coach121984-85AkronHead Coach21985-86Akron (NCAA)Head Coach21986-87Akron (NIT)Head Coach21987-88Akron (NIT)Head Coach21987-88Akron (NIT)Head Coach21989-90Cincinnati (NIT)Head Coach21990-91Cincinnati (NIT)Head Coach21992-93Cincinnati (NCAA)Head Coach21993-94Cincinnati (NCAA)Head Coach21995-95Cincinnati (NCAA)Head Coach21995-96Cincinnati (NCAA)Head Coach21995-97Cincinnati (NCAA)Head Coach21996-97Cincinnati (NCAA)Head Coach2200-01Cincinnati (NCAA)Head Coach2200-02Cincinnati (NCAA)Head Coach2200-03Cincinnati (NCAA)Head Coach2200-04Cincinnati (NCAA)Head Coach2200-05Cincinnati (NCAA)Head Coach2200-06Cincinnati (NCAA)Head Coach2200-07Kansas State (NIT)Head Coach2200-08West Virginia (NCAA)Head Coach2	1977-78	West Virginia	Grad. Assistant	12-16
1980-81Walsh CollegeHead Coach141981-82Walsh College (NAIA)Head Coach21982-83Walsh College (NAIA)Head Coach21983-84UCFAssistant Coach121984-85AkronHead Coach21985-86Akron (NCAA)Head Coach21986-87Akron (NIT)Head Coach21987-88Akron (NIT)Head Coach21987-89Akron (NIT)Head Coach21989-90Cincinnati (NIT)Head Coach21990-91Cincinnati (NIT)Head Coach21992-93Cincinnati (NCAA)Head Coach21993-94Cincinnati (NCAA)Head Coach21995-95Cincinnati (NCAA)Head Coach21995-96Cincinnati (NCAA)Head Coach21995-97Cincinnati (NCAA)Head Coach21996-97Cincinnati (NCAA)Head Coach21997-98Cincinnati (NCAA)Head Coach22000-01Cincinnati (NCAA)Head Coach22001-02Cincinnati (NCAA)Head Coach22002-03Cincinnati (NCAA)Head Coach22003-04Cincinnati (NCAA)Head Coach22006-07Kansas State (NIT)Head Coach22007-08West Virginia (NCAA)Head Coach22008-09West Virginia (NCAA)Head Coach22009-10West Virginia (NCAA)Head Coach2	1978-79	Ohio State (NIT)	Assistant Coach	19-12
1981-82Walsh College (NAIA)Head Coach21982-83Walsh College (NAIA)Head Coach11983-84UCFAssistant Coach11984-85AkronHead Coach11985-86Akron (NCAA)Head Coach21986-87Akron (NIT)Head Coach21987-88AkronHead Coach21988-89Akron (NIT)Head Coach21989-90Cincinnati (NIT)Head Coach21999-91Cincinnati (NIT)Head Coach21999-92Cincinnati (NCAA)Head Coach21991-92Cincinnati (NCAA)Head Coach21992-93Cincinnati (NCAA)Head Coach21993-94Cincinnati (NCAA)Head Coach21995-95Cincinnati (NCAA)Head Coach21996-97Cincinnati (NCAA)Head Coach21996-97Cincinnati (NCAA)Head Coach21996-98Cincinnati (NCAA)Head Coach21996-99Cincinnati (NCAA)Head Coach22000-01Cincinnati (NCAA)Head Coach22000-02Cincinnati (NCAA)Head Coach22001-02Cincinnati (NCAA)Head Coach22003-04Cincinnati (NCAA)Head Coach22004-05Cincinnati (NCAA)Head Coach22006-07Kansas State (NIT)Head Coach22006-07Kansas State (NIT)Head Coach2 <t< th=""><td>1979-80</td><td>Ohio State (NCAA)</td><td>Assistant Coach</td><td>21-8</td></t<>	1979-80	Ohio State (NCAA)	Assistant Coach	21-8
1982-83Walsh College (NAIA)Head Coach1983-84UCFAssistant Coach121984-85AkronHead Coach121985-86Akron (NCAA)Head Coach121986-87Akron (NIT)Head Coach121987-88Akron (NIT)Head Coach121988-89Akron (NIT)Head Coach121989-90Cincinnati (NIT)Head Coach121990-91Cincinnati (NIT)Head Coach121992-93Cincinnati (NCAA)Head Coach121992-93Cincinnati (NCAA)Head Coach121993-94Cincinnati (NCAA)Head Coach121995-95Cincinnati (NCAA)Head Coach121995-96Cincinnati (NCAA)Head Coach121997-98Cincinnati (NCAA)Head Coach221998-99Cincinnati (NCAA)Head Coach221998-99Cincinnati (NCAA)Head Coach221999-00Cincinnati (NCAA)Head Coach222000-01Cincinnati (NCAA)Head Coach222001-02Cincinnati (NCAA)Head Coach222003-04Cincinnati (NCAA)Head Coach222004-05Cincinnati (NCAA)Head Coach222006-07Kansas State (NIT)Head Coach222006-07Kansas State (NIT)Head Coach222006-07West Virginia (NCAA)Head Coach222006-07West Virginia (NCAA)Head Coac	1980-81	Walsh College	Head Coach	14-16
1983:84UCFAssistant Coach1983:84UCFAssistant Coach1984:85AkronHead Coach1985:86Akron (NCAA)Head Coach1986:87Akron (NIT)Head Coach1987:88AkronHead Coach1988:89Akron (NIT)Head Coach1989:90Cincinnati (NIT)Head Coach1989:91Cincinnati (NIT)Head Coach1990:91Cincinnati (NCAA)Head Coach1991:92Cincinnati (NCAA)Head Coach1992:93Cincinnati (NCAA)Head Coach1994:95Cincinnati (NCAA)Head Coach1995:96Cincinnati (NCAA)Head Coach1996:97Cincinnati (NCAA)Head Coach1995:96Cincinnati (NCAA)Head Coach1996:97Cincinnati (NCAA)Head Coach1996:97Cincinnati (NCAA)Head Coach2000:01Cincinnati (NCAA)Head Coach2000:02Cincinnati (NCAA)Head Coach2000:03Cincinnati (NCAA)Head Coach2000:04Cincinnati (NCAA)Head Coach2000:05Cincinnati (NCAA)Head Coach2000:06Cincinnati (NCAA)Head Coach2000:07Kansas State (NIT)Head Coach2000:08West Virginia (NCAA)Head Coach2000:09West Virginia (NCAA)Head Coach2000:09West Virginia (NCAA)Head Coach2000:01West Virginia (NCAA)Head Coach2000:02Cincinnati (NCAA)Head C	1981-82	Walsh College (NAIA)	Head Coach	23-9
1984-85AkronHead CoachIII1984-85Akron (NCAA)Head Coach21985-86Akron (NIT)Head Coach21986-87Akron (NIT)Head Coach21987-88Akron (NIT)Head Coach21988-89Akron (NIT)Head Coach21989-90Cincinnati (NIT)Head Coach21990-91Cincinnati (NT)Head Coach21991-92Cincinnati (NCAA)Head Coach21992-93Cincinnati (NCAA)Head Coach21993-94Cincinnati (NCAA)Head Coach21994-95Cincinnati (NCAA)Head Coach21995-96Cincinnati (NCAA)Head Coach21995-97Cincinnati (NCAA)Head Coach21996-97Cincinnati (NCAA)Head Coach21997-98Cincinnati (NCAA)Head Coach22000-01Cincinnati (NCAA)Head Coach22000-02Cincinnati (NCAA)Head Coach22001-02Cincinnati (NCAA)Head Coach22003-04Cincinnati (NCAA)Head Coach22004-05Cincinnati (NCAA)Head Coach22006-07Kansas State (NIT)Head Coach22006-07Kansas State (NIT)Head Coach22006-07West Virginia (NCAA)Head Coach22007-08West Virginia (NCAA)Head Coach22008-09West Virginia (NCAA)Head Coach	1982-83	Walsh College (NAIA)	Head Coach	34-1
1985-86Akron (NCAA)Head Coach21985-86Akron (NIT)Head Coach21986-87Akron (NIT)Head Coach21987-88Akron (NIT)Head Coach21988-89Akron (NIT)Head Coach21989-90Cincinnati (NIT)Head Coach21990-91Cincinnati (NIT)Head Coach21991-92Cincinnati (NCAA)Head Coach21992-93Cincinnati (NCAA)Head Coach21993-94Cincinnati (NCAA)Head Coach21995-95Cincinnati (NCAA)Head Coach21995-96Cincinnati (NCAA)Head Coach21995-97Cincinnati (NCAA)Head Coach21996-97Cincinnati (NCAA)Head Coach21998-98Cincinnati (NCAA)Head Coach22000-01Cincinnati (NCAA)Head Coach22000-02Cincinnati (NCAA)Head Coach22001-02Cincinnati (NCAA)Head Coach22002-03Cincinnati (NCAA)Head Coach22003-04Cincinnati (NCAA)Head Coach22006-07Kansas State (NIT)Head Coach22006-07Kansas State (NIT)Head Coach22007-08West Virginia (NCAA)Head Coach22008-09West Virginia (NCAA)Head Coach22009-10West Virginia (NCAA)Head Coach22009-10West Virginia (NCAA)Head	1983-84	UCF	Assistant Coach	15-13
1986-87Akron (NIT)Head Coach1986-87Akron (NIT)Head Coach21987-88Akron (NIT)Head Coach21989-90Cincinnati (NIT)Head Coach21990-91Cincinnati (NIT)Head Coach21991-92Cincinnati (NCAA)Head Coach21992-93Cincinnati (NCAA)Head Coach21993-94Cincinnati (NCAA)Head Coach21994-95Cincinnati (NCAA)Head Coach21995-96Cincinnati (NCAA)Head Coach21996-97Cincinnati (NCAA)Head Coach21996-98Cincinnati (NCAA)Head Coach21997-98Cincinnati (NCAA)Head Coach21998-99Cincinnati (NCAA)Head Coach22000-01Cincinnati (NCAA)Head Coach22000-02Cincinnati (NCAA)Head Coach22001-02Cincinnati (NCAA)Head Coach22003-04Cincinnati (NCAA)Head Coach22004-05Cincinnati (NCAA)Head Coach22006-07Kansas State (NIT)Head Coach22006-07Kansas State (NIT)Head Coach22009-10West Virginia (NCAA)Head Coach22009-10West Virginia (NCAA)Head Coach22009-10West Virginia (NCAA)Head Coach22009-10West Virginia (NCAA)Head Coach22009-11West Virginia (NCAA)H	1984-85	Akron	Head Coach	12-14
1987-88AkronHead Coach21988-89Akron (NIT)Head Coach21989-90Cincinnati (NIT)Head Coach21990-91Cincinnati (NIT)Head Coach21991-92Cincinnati (NCAA)Head Coach21992-93Cincinnati (NCAA)Head Coach21993-94Cincinnati (NCAA)Head Coach21994-95Cincinnati (NCAA)Head Coach21995-96Cincinnati (NCAA)Head Coach21996-97Cincinnati (NCAA)Head Coach21996-98Cincinnati (NCAA)Head Coach21998-99Cincinnati (NCAA)Head Coach21998-99Cincinnati (NCAA)Head Coach21999-00Cincinnati (NCAA)Head Coach22000-01Cincinnati (NCAA)Head Coach22000-02Cincinnati (NCAA)Head Coach22001-02Cincinnati (NCAA)Head Coach22003-04Cincinnati (NCAA)Head Coach22006-07Kansas State (NIT)Head Coach22006-07Kansas State (NIT)Head Coach22007-08West Virginia (NCAA)Head Coach22009-10West Virginia (NCAA)Head Coach22009-10West Virginia (NCAA)Head Coach22009-10West Virginia (NCAA)Head Coach22009-11West Virginia (NCAA)Head Coach22011-12West Virginia (NC	1985-86	Akron (NCAA)	Head Coach	22-8
1988-89Akron (NIT)Head Coach201988-89Cincinnati (NIT)Head Coach201990-91Cincinnati (NIT)Head Coach201991-92Cincinnati (NCAA)Head Coach221992-93Cincinnati (NCAA)Head Coach221993-94Cincinnati (NCAA)Head Coach221994-95Cincinnati (NCAA)Head Coach221995-96Cincinnati (NCAA)Head Coach221995-96Cincinnati (NCAA)Head Coach221997-98Cincinnati (NCAA)Head Coach221998-99Cincinnati (NCAA)Head Coach221998-99Cincinnati (NCAA)Head Coach222000-01Cincinnati (NCAA)Head Coach222000-02Cincinnati (NCAA)Head Coach222001-02Cincinnati (NCAA)Head Coach222002-03Cincinnati (NCAA)Head Coach222003-04Cincinnati (NCAA)Head Coach222006-07Kansas State (NIT)Head Coach222008-09West Virginia (NCAA)Head Coach222008-09West Virginia (NCAA)Head Coach222009-10West Virginia (NCAA)Head Coach222011-12West Virginia (NCAA)Head Coach222011-12West Virginia (NCAA)Head Coach222014-15West Virginia (NCAA)Head Coach252015-16West Virginia (NCAA)Head Coach25 <td>1986-87</td> <td>Akron (NIT)</td> <td>Head Coach</td> <td>21-9</td>	1986-87	Akron (NIT)	Head Coach	21-9
1989-90Cincinnati (NIT)Head Coach201990-91Cincinnati (NIT)Head Coach211991-92Cincinnati (NCAA)Head Coach221992-93Cincinnati (NCAA)Head Coach221993-94Cincinnati (NCAA)Head Coach221994-95Cincinnati (NCAA)Head Coach221995-96Cincinnati (NCAA)Head Coach221995-96Cincinnati (NCAA)Head Coach221997-98Cincinnati (NCAA)Head Coach221998-99Cincinnati (NCAA)Head Coach221998-99Cincinnati (NCAA)Head Coach222000-01Cincinnati (NCAA)Head Coach222000-02Cincinnati (NCAA)Head Coach222001-02Cincinnati (NCAA)Head Coach222002-03Cincinnati (NCAA)Head Coach222003-04Cincinnati (NCAA)Head Coach222004-05Cincinnati (NCAA)Head Coach222007-08West Virginia (NCAA)Head Coach222008-09West Virginia (NCAA)Head Coach222008-09West Virginia (NCAA)Head Coach222008-09West Virginia (NCAA)Head Coach222010-11West Virginia (NCAA)Head Coach222011-12West Virginia (NCAA)Head Coach222012-13West Virginia (NCAA)Head Coach252015-16West Virginia (NCAA)Head Coach25<	1987-88	Akron	Head Coach	21-7
1990-91Cincinnati (NIT)Head Coach181991-92Cincinnati (NCAA)Head Coach21992-93Cincinnati (NCAA)Head Coach21993-94Cincinnati (NCAA)Head Coach21993-95Cincinnati (NCAA)Head Coach21995-96Cincinnati (NCAA)Head Coach21995-97Cincinnati (NCAA)Head Coach21997-98Cincinnati (NCAA)Head Coach21998-99Cincinnati (NCAA)Head Coach21999-00Cincinnati (NCAA)Head Coach22000-01Cincinnati (NCAA)Head Coach22001-02Cincinnati (NCAA)Head Coach22002-03Cincinnati (NCAA)Head Coach22003-04Cincinnati (NCAA)Head Coach22004-05Cincinnati (NCAA)Head Coach22007-08West Virginia (NCAA)Head Coach22008-09West Virginia (NCAA)Head Coach22008-09West Virginia (NCAA)Head Coach22008-10West Virginia (NCAA)Head Coach22010-11West Virginia (NCAA)Head Coach22011-12West Virginia (NCAA)Head Coach22012-13West Virginia (NCAA)Head Coach22013-14West Virginia (NCAA)Head Coach22014-15West Virginia (NCAA)Head Coach22015-16West Virginia (NCAA)Head Coach2	1988-89	Akron (NIT)	Head Coach	21-8
1991-92Cincinnati (NCAA)Head Coach21992-93Cincinnati (NCAA)Head Coach21993-94Cincinnati (NCAA)Head Coach21994-95Cincinnati (NCAA)Head Coach21995-96Cincinnati (NCAA)Head Coach21996-97Cincinnati (NCAA)Head Coach21997-98Cincinnati (NCAA)Head Coach21998-99Cincinnati (NCAA)Head Coach21999-00Cincinnati (NCAA)Head Coach22000-01Cincinnati (NCAA)Head Coach22001-02Cincinnati (NCAA)Head Coach22002-03Cincinnati (NCAA)Head Coach22003-04Cincinnati (NCAA)Head Coach22004-05Cincinnati (NCAA)Head Coach22006-07Kansas State (NIT)Head Coach22007-08West Virginia (NCAA)Head Coach22009-10West Virginia (NCAA)Head Coach22009-10West Virginia (NCAA)Head Coach22010-11West Virginia (NCAA)Head Coach22011-12West Virginia (NCAA)Head Coach22012-13West Virginia (NCAA)Head Coach22014-15West Virginia (NCAA)Head Coach22015-16West Virginia (NCAA)Head Coach22015-16West Virginia (NCAA)Head Coach22015-17West Virginia (NCAA)Head Coach2 <td>1989-90</td> <td>Cincinnati (NIT)</td> <td>Head Coach</td> <td>20-14</td>	1989-90	Cincinnati (NIT)	Head Coach	20-14
1992-93Cincinnati (NCAA)Head Coach21993-94Cincinnati (NCAA)Head Coach221994-95Cincinnati (NCAA)Head Coach221995-96Cincinnati (NCAA)Head Coach221996-97Cincinnati (NCAA)Head Coach221997-98Cincinnati (NCAA)Head Coach221998-99Cincinnati (NCAA)Head Coach221999-00Cincinnati (NCAA)Head Coach222000-01Cincinnati (NCAA)Head Coach252001-02Cincinnati (NCAA)Head Coach252002-03Cincinnati (NCAA)Head Coach262003-04Cincinnati (NCAA)Head Coach262004-05Cincinnati (NCAA)Head Coach262006-07Kansas State (NIT)Head Coach262008-09West Virginia (NCAA)Head Coach262009-10West Virginia (NCAA)Head Coach262010-11West Virginia (NCAA)Head Coach262012-13West Virginia (NCAA)Head Coach262013-14West Virginia (NCAA)Head Coach272013-15West Virginia (NCAA)Head Coach272015-16West Virginia (NCAA)Head Coach272016-17West Virginia (NCAA)Head Coach27	1990-91	Cincinnati (NIT)	Head Coach	18-12
1993-94Cincinnati (NCAA)Head Coach221994-95Cincinnati (NCAA)Head Coach21995-96Cincinnati (NCAA)Head Coach21996-97Cincinnati (NCAA)Head Coach21997-98Cincinnati (NCAA)Head Coach21998-99Cincinnati (NCAA)Head Coach21999-00Cincinnati (NCAA)Head Coach22000-01Cincinnati (NCAA)Head Coach22001-02Cincinnati (NCAA)Head Coach22002-03Cincinnati (NCAA)Head Coach22003-04Cincinnati (NCAA)Head Coach22006-07Kansas State (NIT)Head Coach22006-07Kansas State (NIT)Head Coach22008-09West Virginia (NCAA)Head Coach22009-10West Virginia (NCAA)Head Coach22010-11West Virginia (NCAA)Head Coach22012-13West Virginia (NCAA)Head Coach22013-14West Virginia (NCAA)Head Coach22013-15West Virginia (NCAA)Head Coach22013-16West Virginia (NCAA)Head Coach22016-17West Virginia (NCAA)Head Coach2	1991-92	Cincinnati (NCAA)	Head Coach	29-5
1994-95Cincinnati (NCAA)Head Coach21995-96Cincinnati (NCAA)Head Coach21996-97Cincinnati (NCAA)Head Coach21997-98Cincinnati (NCAA)Head Coach21998-99Cincinnati (NCAA)Head Coach21999-00Cincinnati (NCAA)Head Coach22000-01Cincinnati (NCAA)Head Coach22001-02Cincinnati (NCAA)Head Coach22002-03Cincinnati (NCAA)Head Coach22003-04Cincinnati (NCAA)Head Coach22006-07Kansas State (NIT)Head Coach22006-07Kansas State (NIT)Head Coach22008-09West Virginia (NCAA)Head Coach22009-10West Virginia (NCAA)Head Coach22009-10West Virginia (NCAA)Head Coach22010-11West Virginia (NCAA)Head Coach22012-13West Virginia (NCAA)Head Coach22013-14West Virginia (NCAA)Head Coach22013-15West Virginia (NCAA)Head Coach22015-16West Virginia (NCAA)Head Coach22016-17West VirginiaHead Coach22016-17West VirginiaHead Coach2	1992-93	Cincinnati (NCAA)	Head Coach	27-5
1995-96Cincinnati (NCAA)Head Coach21996-97Cincinnati (NCAA)Head Coach21997-98Cincinnati (NCAA)Head Coach21998-99Cincinnati (NCAA)Head Coach21999-00Cincinnati (NCAA)Head Coach22000-01Cincinnati (NCAA)Head Coach22001-02Cincinnati (NCAA)Head Coach22002-03Cincinnati (NCAA)Head Coach22003-04Cincinnati (NCAA)Head Coach22004-05Cincinnati (NCAA)Head Coach22006-07Kansas State (NIT)Head Coach22007-08West Virginia (NCAA)Head Coach22008-09West Virginia (NCAA)Head Coach22009-10West Virginia (NCAA)Head Coach22010-11West Virginia (NCAA)Head Coach22012-13West Virginia (NCAA)Head Coach22013-14West Virginia (NCAA)Head Coach22013-15West Virginia (NCAA)Head Coach22015-16West Virginia (NCAA)Head Coach22016-17West Virginia (NCAA)Head Coach2	1993-94	Cincinnati (NCAA)	Head Coach	22-10
1996-97Cincinnati (NCAA)Head Coach21997-98Cincinnati (NCAA)Head Coach21998-99Cincinnati (NCAA)Head Coach21999-00Cincinnati (NCAA)Head Coach22000-01Cincinnati (NCAA)Head Coach22001-02Cincinnati (NCAA)Head Coach22002-03Cincinnati (NCAA)Head Coach22003-04Cincinnati (NCAA)Head Coach22004-05Cincinnati (NCAA)Head Coach22006-07Kansas State (NIT)Head Coach22007-08West Virginia (NCAA)Head Coach22008-09West Virginia (NCAA)Head Coach22009-10West Virginia (NCAA)Head Coach22010-11West Virginia (NCAA)Head Coach22012-13West Virginia (NCAA)Head Coach22013-14West Virginia (NCAA)Head Coach22014-15West Virginia (NCAA)Head Coach22015-16West Virginia (NCAA)Head Coach22015-16West Virginia (NCAA)Head Coach22016-17West Virginia (NCAA)Head Coach2	1994-95	Cincinnati (NCAA)	Head Coach	23-11
1997-98Cincinnati (NCAA)Head Coach21998-99Cincinnati (NCAA)Head Coach21999-00Cincinnati (NCAA)Head Coach22000-01Cincinnati (NCAA)Head Coach22001-02Cincinnati (NCAA)Head Coach22002-03Cincinnati (NCAA)Head Coach22003-04Cincinnati (NCAA)Head Coach22004-05Cincinnati (NCAA)Head Coach22006-07Kansas State (NIT)Head Coach22007-08West Virginia (NCAA)Head Coach22008-09West Virginia (NCAA)Head Coach22008-09West Virginia (NCAA)Head Coach22009-10West Virginia (NCAA)Head Coach22010-11West Virginia (NCAA)Head Coach22011-12West Virginia (NCAA)Head Coach12012-13West Virginia (NCAA)Head Coach12013-14West Virginia (NCAA)Head Coach22014-15West Virginia (NCAA)Head Coach22015-16West Virginia (NCAA)Head Coach22016-17West Virginia (NCAA)Head Coach2	1995-96	Cincinnati (NCAA)	Head Coach	28-5
1998-99Cincinnati (NCAA)Head Coach21999-00Cincinnati (NCAA)Head Coach22000-01Cincinnati (NCAA)Head Coach22001-02Cincinnati (NCAA)Head Coach22002-03Cincinnati (NCAA)Head Coach22003-04Cincinnati (NCAA)Head Coach22004-05Cincinnati (NCAA)Head Coach22006-07Kansas State (NIT)Head Coach22008-09West Virginia (NCAA)Head Coach22008-09West Virginia (NCAA)Head Coach22008-09West Virginia (NCAA)Head Coach22009-10West Virginia (NCAA)Head Coach22010-11West Virginia (NCAA)Head Coach22011-12West Virginia (NCAA)Head Coach12012-13West Virginia (NCAA)Head Coach12013-14West Virginia (NCAA)Head Coach22014-15West Virginia (NCAA)Head Coach22015-16West Virginia (NCAA)Head Coach22016-17West Virginia (NCAA)Head Coach2	1996-97	Cincinnati (NCAA)	Head Coach	26-8
1999-00Cincinnati (NCAA)Head Coach22000-01Cincinnati (NCAA)Head Coach252001-02Cincinnati (NCAA)Head Coach252002-03Cincinnati (NCAA)Head Coach222003-04Cincinnati (NCAA)Head Coach222004-05Cincinnati (NCAA)Head Coach222006-07Kansas State (NIT)Head Coach222008-09West Virginia (NCAA)Head Coach222008-09West Virginia (NCAA)Head Coach222009-10West Virginia (NCAA)Head Coach222019-11West Virginia (NCAA)Head Coach222011-12West Virginia (NCAA)Head Coach132013-14West Virginia (NIT)Head Coach142014-15West Virginia (NCAA)Head Coach252015-16West Virginia (NCAA)Head Coach242016-17West Virginia (NCAA)Head Coach24	1997-98	Cincinnati (NCAA)	Head Coach	27-6
2000-01Cincinnati (NCAA)Head Coach252001-02Cincinnati (NCAA)Head Coach332002-03Cincinnati (NCAA)Head Coach332003-04Cincinnati (NCAA)Head Coach222004-05Cincinnati (NCAA)Head Coach222006-07Kansas State (NIT)Head Coach222007-08West Virginia (NCAA)Head Coach222008-09West Virginia (NCAA)Head Coach222009-10West Virginia (NCAA)Head Coach222010-11West Virginia (NCAA)Head Coach222011-12West Virginia (NCAA)Head Coach132013-14West Virginia (NCAA)Head Coach142014-15West Virginia (NCAA)Head Coach252015-16West Virginia (NCAA)Head Coach242016-17West Virginia (NCAA)Head Coach24	1998-99	Cincinnati (NCAA)	Head Coach	27-6
2001-02Cincinnati (NCAA)Head Coach2002-03Cincinnati (NCAA)Head Coach2003-04Cincinnati (NCAA)Head Coach2004-05Cincinnati (NCAA)Head Coach2006-07Kansas State (NIT)Head Coach2007-08West Virginia (NCAA)Head Coach2008-09West Virginia (NCAA)Head Coach2009-10West Virginia (NCAA)Head Coach2010-11West Virginia (NCAA)Head Coach2011-12West Virginia (NCAA)Head Coach2012-13West Virginia (NCAA)Head Coach2013-14West Virginia (NCAA)Head Coach2014-15West Virginia (NCAA)Head Coach2015-16West Virginia (NCAA)Head Coach2015-16West Virginia (NCAA)Head Coach2016-17West VirginiaHead Coach	1999-00	Cincinnati (NCAA)	Head Coach	29-4
2002-03Cincinnati (NCAA)Head Coach22003-04Cincinnati (NCAA)Head Coach22004-05Cincinnati (NCAA)Head Coach22006-07Kansas State (NIT)Head Coach22007-08West Virginia (NCAA)Head Coach22008-09West Virginia (NCAA)Head Coach22009-10West Virginia (NCAA)Head Coach22009-10West Virginia (NCAA)Head Coach22010-11West Virginia (NCAA)Head Coach22011-12West Virginia (NCAA)Head Coach12012-13West Virginia (NCAA)Head Coach12013-14West Virginia (NIT)Head Coach22015-16West Virginia (NCAA)Head Coach22015-16West Virginia (NCAA)Head Coach22016-17West VirginiaHead Coach2	2000-01	Cincinnati (NCAA)	Head Coach	25-10
2003-04Cincinnati (NCAA)Head Coach222004-05Cincinnati (NCAA)Head Coach222006-07Kansas State (NIT)Head Coach222007-08West Virginia (NCAA)Head Coach222008-09West Virginia (NCAA)Head Coach222009-10West Virginia (NCAA)Head Coach222010-11West Virginia (NCAA)Head Coach222010-12West Virginia (NCAA)Head Coach122012-13West Virginia (NCAA)Head Coach122013-14West Virginia (NIT)Head Coach122014-15West Virginia (NCAA)Head Coach222015-16West Virginia (NCAA)Head Coach242016-17West VirginiaHead Coach24	2001-02	Cincinnati (NCAA)	Head Coach	31-4
2004-05Cincinnati (NCAA)Head Coach22006-07Kansas State (NIT)Head Coach22007-08West Virginia (NCAA)Head Coach22008-09West Virginia (NCAA)Head Coach22009-10West Virginia (NCAA)Head Coach22010-11West Virginia (NCAA)Head Coach22010-12West Virginia (NCAA)Head Coach12012-13West Virginia (NCAA)Head Coach12013-14West Virginia (NIT)Head Coach12014-15West Virginia (NCAA)Head Coach22015-16West Virginia (NCAA)Head Coach22016-17West VirginiaHead Coach2	2002-03	Cincinnati (NCAA)	Head Coach	17-12
2006-07Kansas State (NIT)Head Coach222007-08West Virginia (NCAA)Head Coach22008-09West Virginia (NCAA)Head Coach22009-10West Virginia (NCAA)Head Coach22010-11West Virginia (NCAA)Head Coach22010-12West Virginia (NCAA)Head Coach12012-13West Virginia (NCAA)Head Coach12013-14West Virginia (NIT)Head Coach12014-15West Virginia (NCAA)Head Coach22015-16West Virginia (NCAA)Head Coach22016-17West VirginiaHead Coach1	2003-04	Cincinnati (NCAA)	Head Coach	25-7
2007-08West Virginia (NCAA)Head Coach22008-09West Virginia (NCAA)Head Coach22009-10West Virginia (NCAA)Head Coach22010-11West Virginia (NCAA)Head Coach22010-12West Virginia (NCAA)Head Coach192012-13West Virginia (NCAA)Head Coach192013-14West Virginia (NIT)Head Coach192014-15West Virginia (NCAA)Head Coach252015-16West Virginia (NCAA)Head Coach242016-17West VirginiaHead Coach24	2004-05	Cincinnati (NCAA)	Head Coach	25-8
2008-09West Virginia (NCAA)Head Coach222009-10West Virginia (NCAA)Head Coach222010-11West Virginia (NCAA)Head Coach222011-12West Virginia (NCAA)Head Coach122012-13West Virginia (NCAA)Head Coach122013-14West Virginia (NIT)Head Coach122014-15West Virginia (NCAA)Head Coach252015-16West Virginia (NCAA)Head Coach242016-17West VirginiaHead Coach14	2006-07	Kansas State (NIT)	Head Coach	23-12
2009-10West Virginia (NCAA)Head Coach2010-11West Virginia (NCAA)Head Coach22011-12West Virginia (NCAA)Head Coach192012-13West Virginia (NCAA)Head Coach192013-14West Virginia (NIT)Head Coach192014-15West Virginia (NCAA)Head Coach252015-16West Virginia (NCAA)Head Coach242016-17West VirginiaHead Coach19	2007-08	West Virginia (NCAA)	Head Coach	26-11
2010-11 West Virginia (NCAA) Head Coach 2 2011-12 West Virginia (NCAA) Head Coach 19 2012-13 West Virginia (NIT) Head Coach 19 2013-14 West Virginia (NIT) Head Coach 19 2014-15 West Virginia (NCAA) Head Coach 25 2015-16 West Virginia (NCAA) Head Coach 24 2016-17 West Virginia Head Coach 11	2008-09	West Virginia (NCAA)	Head Coach	23-12
2011-12 West Virginia (NCAA) Head Coach 19 2012-13 West Virginia (NIT) Head Coach 19 2013-14 West Virginia (NIT) Head Coach 17 2014-15 West Virginia (NCAA) Head Coach 25 2015-16 West Virginia (NCAA) Head Coach 20 2016-17 West Virginia Head Coach 11	2009-10	West Virginia (NCAA)	Head Coach	31-7
2012-13 West Virginia Head Coach 12 2013-14 West Virginia (NIT) Head Coach 17 2014-15 West Virginia (NCAA) Head Coach 25 2015-16 West Virginia (NCAA) Head Coach 21 2016-17 West Virginia Head Coach 11	2010-11	West Virginia (NCAA)	Head Coach	21-12
2013-14 West Virginia (NIT) Head Coach 17 2014-15 West Virginia (NCAA) Head Coach 25 2015-16 West Virginia (NCAA) Head Coach 21 2016-17 West Virginia Head Coach 11	2011-12	West Virginia (NCAA)	Head Coach	19-14
2014-15 West Virginia (NCAA) Head Coach 25 2015-16 West Virginia (NCAA) Head Coach 20 2016-17 West Virginia Head Coach 1	2012-13	West Virginia	Head Coach	13-19
2015-16 West Virginia (NCAA) Head Coach 20 2016-17 West Virginia Head Coach 1	2013-14	West Virginia (NIT)	Head Coach	17-16
2016-17 West Virginia Head Coach 1	2014-15	West Virginia (NCAA)	Head Coach	25-10
	2015-16	West Virginia (NCAA)	Head Coach	26-9
Overall 25th Season 000-3	2016-17	West Virginia	Head Coach	17-4
Overall 35th Season 000"	Overall	35th Season		808-325

Bv The Numbers

2 - Appearances in the NCAA Final Four (1992, 2010)

3 - Times earning the Ray Meyer Award as the Conference USA Coach of the Year (1997-98, 1998-99, 1999-00); also named the Conference USA Coach of the Decade

4 - Appearances in the NCAA Elite Eight (1992, 1993, 1996, 2010)

5 - Conference Players of the Year (Danny Fortson - 1996 and 1997; Kenyon Martin - 2000; Steve Logan 2001 and 2002)

6 - Times named National Coach of the Year (1991-92 - Hoop Scoop, 1992-93 - Playboy, 1997-98 - Basketball Times, 1999-2000 - The Sporting News, 2001-02 - ESPN.com, 2014-15 - Jim Phelan Award)

7 - Number of NCAA appearances at West Virginia (2008, 2009, 2010, 2011, 2012, 2015, 2016)

9 - Top-10 final poll rankings

10 - Conference tournament titles

12 - Number of All-Americans in coaching tenure (Bobby Brannan - 1998, Da'Sean Butler - 2010, Danny Fortson 1995-1997, DerMarr Johnson - 2000, Kevin Jones - 2012, Steve Logan - 2001-2002, Kenyon Martin - 1999-2000, Pete Mickeal - 2000, Ruben Patterson - 1998, Juwan Staten - 2015, Nick Van Exel - 1993, Dontonio Wingfield · 1994)

13 - Conference regular season titles

14 - Consecutive NCAA Tournament appearances at Cincinnati (1992-2005

18 - NBA Draft picks, including six first round selections and four lottery picks (Marcel Boyce - 1987; Corie Blount and Nick Van Exel - 1993; Dontonio Wingfield - 1994; Danny Fortson - 1997; Ruben Patterson - 1998; Melyin Levett - 1999; Kenyon Martin, DerMarr Johnson and Pete Mickeal - 2000; Kenny Satterfield - 2001; Steve Logan - 2002; Jason Maxiell - 2005; James White - 2006; Joe Alexander - 2008; Bill Walker - 2008; Da Sean Butler and Devin Ebanks - 2010)

22 - NCAA Tournament appearances

27 - Number of 20-win seasons in his 34 years as a head coach, including 16 seasons of 25 wins or more

30 - Postseason appearances; 22 NCAA appearances, six NIT appearances (two at Akron; two at Cincinnati; one at Kansas State; one at West Virginia) and two NAIA

64 - All-Conference selections in Division I (43 at Cincinnati; three at Akron; two at Kansas State; 16 at West Virginia)

	EST ALL-TIME DIVISION I Sketball coaches		
	Coach	Wins	
1.	Mike Krzyzewski	1,060	
2.		902	
3.	Jim Boeheim	897	
4.	Dean Smith	879	
5.	Adolph Rupp	876	
	Jim Calhoun	873	
7.	Jim Phelan	830	
8.	Rollie Massimino	810	
9.	Bob Huggins	808	
10.	Eddie Sutton	806	
11.	Roy Williams	801	
12.	Lefty Driesell	786	
13.	Lute Olson	780	
14.	Lou Henson	779	
15.	Rick Pitino	763	
16.	Ed Diddle	759	
17.	Henry Iba	755	
18.	Bo Ryan	747	
19.	Phog Allen	746	
20.	John Chaney	741	

Milestone Wins

91-59

65-56

79-69 102-77

69-56

80-54 81-60

90-53

81-52 74-65

90-52

95-43 77-54

63-62

70-68

83-69

112-67

1 at Obarlin (11/22/00)
1 - at Oberlin (11/22/80)
50 - vs. Mercyhurst (1/6/83)
100 - vs. Tennessee Tech (2/10/86)
150 - vs. Stephen F. Austin (12/3/88)
200 - vs. Xavier (1/30/91)
250 - vs. DePaul (1/30/93)
300 - at Dayton (1/26/95)
350 - vs. DePaul (2/1/97)
400 - vs. UNC Wilmington (12/30/98)
450 - vs. Youngstown State (12/20/00)
500 - vs. Boston University (3/15/02)
550 - vs. Jackson State (12/20/04)
600 - at Canisius (12/22/07)
650 - vs. Marguette (12/29/09)
700 - vs. Missouri State (12/22/11)
750 - vs. NC State (12/20/14)
800 - vs. UMKC (12/17/16)

Bv School

School	Tenure	Won	Lost	Pct.	
Walsh	3 years	71	26	.732	
Akron	5 years	97	46	.678	
Cincinnati	16 years	399	127	.759	
Kansas State	1 year	23	12	.657	
West Virginia	10 years	218	114	.657	

Coaching Honors

2014-15 Season Big 12 Coach of the Year National Coach of the Year (Jim Phelan Award) West Virginia State Sportswriters Coach of the Year NABC District 8 Coach of the Year 2009-10 Season West Virginia State Sportswriters Coach of the Year Big East Tournament Champions 2008-09 Season West Virginia State Sportswriters Coach of the Year 2007-08 Season West Virginia State Sportswriters Coach of the Year 2006-07 Season USBWA District VI Coach of the Year Big 12 Coach of the Year by the Kansas City Star 2004-05 Season Conference USA Coach of the Decade 2003-04 Season Conference USA Regular Season Champions Conference USA Tournament Champions 2001-02 Season Conference USA Regular Season Champions Conference USA Tournament Champions National Coach of the Year (ESPN.com) 2000-01 Season Conference USA Regular Season Champions 1999-00 Season Conference USA Regular Season Champions Conference USA Coach of the Year Ohio College Coach of the Year National Coach of the Year (The Sporting News) 1998-99 Season Conference USA Regular Season Champions Conference USA Coach of the Year 1997-98 Season Conference USA Regular Season Champions Conference USA Tournament Champions Conference USA Coach of the Year National Coach of the Year (Basketball Times) 1996-97 Season Conference USA Regular Season Champions 1995-96 Season Conference USA Regular Season Champions Conference USA Tournament Champions Mideast Coach of the Year (Basketball Times) Ohio College Coach of the Year 1994-95 Season Great Midwest Tournament Champions 1993-94 Season Great Midwest Tournament Champions 1992-93 Season Great Midwest Conference Season Champions Great Midwest Tournament Champions Great Midwest Conference Coach of the Year National Coach of the Year (Playboy) 1991-92 Season Great Midwest Conference Season Champions Great Midwest Tournament Champions Great Midwest Conference Coach of the Year District 4 Coach of the Year (USBWA) Ohio College Coach of the Year Midwest Coach of the Year (Basketball Times) National Co-Coach of the Year (Hoop Scoop) 1989-90 Season Metro Conference Coach of the Year 1985-86 Season Ohio Valley Conference Champions Ohio Valley Coach of the Year 1984-85 Season Ohio Valley Coach of the Year 1982-83 Season Mid-Ohio Conference Champions NAIA District Champions Mid-Ohio Conference Coach of the Year NAIA District 22, NAIA Area 6 Coach of the Year

1981-82 Season

Mid-Ohio Conference Champions Mid-Ohio Conference Coach of the Year

NAIA District 22 Coach of the Year



Ranks third in Big 12 in offensive rebounds

Scored 13 points against Oklahoma

Career-high 27 points in win over No. 2 Kansas

Led WVU in rebounds (9.5) in four straight games Has 36 assists to 13 turnovers this season

Notes

Probable Mountaineer Starters

No.	Name	Pos.	Ht.	Wt.	CI.	Statistics
11	Nathan Adrian	F	6-9	235	Sr.	10.4 ppg, 6.3 rpg
23	Esa Ahmad	F	6-8	225	So.	12.1 rpg, 4.5 rpg
45	Elijah Macon	F	6-9	240	Jr.	4.8 ppg, 2.9 rpg
2	Jevon Carter	G	6-2	200	Jr.	12.2 ppg, 4.5 rpg
4	Daxter Miles Jr.	G	6-3	200	Jr.	10.2 ppg, 2.1 rpg

Mountaineers Off The Bench

No.	Name	Pos.	Ht.	Wt.	CI.	Statistics
110.	Nume	105.	III.	w.	сі.	Statistics
12	Tarik Phillip	G	6-3	195	Sr.	9.1 ppg, 2.9 rpg
0	Teyvon Myers	G	6-2	185	Sr.	7.3 ppg, 1.2 rpg
20	Brandon Watkins	F	6-9	225	Sr.	6.6 ppg, 3.9 rpg
15	Lamont West	F	6-8	215	r-Fr.	5.8 ppg, 1.9 rpg
50	Sagaba Konate	F	6-8	250	Fr.	4.9 ppg, 2.9 rpg
3	James Bolden	G	6-0	160	r-Fr.	3.8 ppg, 1.1 rpg
25	Maciej Bender	F	6-10	240	Fr.	2.3 ppg, 1.3 rpg
14	Chase Harler	G	6-3	200	Fr.	2.1 ppg, 0.5 rpg
13	James Long	G	5-11	180	Sr.	2.0 ppg, 0.3 rpg
21	Logan Routt	F	6-11	250	r-Fr.	1.0 ppg, 1.1 rpg

Notes Leads WVU with a +/- of +334 this season Career-high 16 points at Texas Shooting 62.6 percent from the field Had 10 points at Texas Tech Season-high 13 points against TCU Returning from ACL injury Played for Poland in U20 European Champ. Two-time W.Va. State Player of the Year Career best 10 points against Manhattan Had four points against UMKC

Probable Iowa State Starters

No.	Name	Pos.	Ht.	Wt.	CI.	Statistics
5	Merrill Holden	F	6-8	224	Sr.	3.1 ppg, 2.7 rpg
11	Monte Morris	G	6-3	175	Sr.	16.4 ppg, 4.8 rpg
15	Naz Mitrou-Long	G	6-4	203	Sr.	15.3 ppg, 4.8 rpg
21	Matt Thomas	G	6-5	193	Sr.	11.9 ppg, 4.4 rpg
30	Deonte Burton	G	6-5	250	Sr.	13.7 ppg, 6.9 rpg

Scouting Iowa State

- lowa State is 13-7 overall and 5-3 in the Big 12. The Cyclones lost at Vanderbilt on Saturday, 84-78.
- The Cyclones have won their last two Big 12 games at Oklahoma in double overtime and home to Kansas State.
- lowa State is 8-2 at home this season, including a 3-1 home record in Big 12 contests.
- Steve Prohm is in his second season at Iowa State with a 36-19 record. He is 140-48 in six years overall.

Series Record Against Iowa State

- Iowa State holds a 5-3 series advantage against West Virginia.
- The first meeting in the series took place on Jan. 16, 2013 in Ames with the Cydones winning 69-67.
- WVU has won the last two meetings in the series -- 70-56 in Morgantown and 81-76 in Ames last season.
- WVU's other win in the series was on Feb. 10, 2014. The Mountaineers posted a 102-77 victory over the 11th-ranked Cyclones in Morgantown. WVU has not scored more than 100 points in a conference game since then.
- All eight meetings have come since WVU joined the Big 12 in 2012.
- Bob Huggins is 7-6 all-time against Iowa State (2-1 at Cincinnati, 2-0 at Kansas State and 3-5 at West Virginia).

WVU Basketball Tradition

- This is the 108th season and 114th year overall for West Virginia basketball, which began in 1903.
- The Mountaineers own a 1,719-1,063 all-time record in intercollegiate basketball competition, ranking the Mountaineers 23rd in wins among all Division I schools.
- WVU has earned 27 NCAA berths and 16 NIT trips since 1941, and has finished in the Top 25 19 times, including an
 amazing nine straight years from 1955-63.
- In the past 12 years, WVU has reached the NCAA Sweet 16 in 2015, NIT First Round in 2014, NCAA Second Round in 2012, NCAA Third Round in 2011, the NCAA Final Four in 2010, made the NCAA Tournament in 2009, reached the NCAA Sweet 16 in 2008, won the NIT in 2007, reached the NCAA Sweet 16 in 2006 and made it to the NCAA Elite Eight in 2005.
- In 1958, the Mountaineers finished the regular season ranked No. 1 in both polls and in 1959, West Virginia, led by All-America guard Jerry West, lost in the NCAA finals to California.
- West Virginia has had 11 first team All-Americans, headlined by West, who went on to become one of basketball's all-time greats with the NBA's Los Angeles Lakers.
- Most recently, Juwan Staten was named to the Lute Olson All-America team in 2015, Da'Sean Butler earned All-America first team honors in 2010 by John Wooden and *Basketball Times* and Kevin Jones earned All-America first team honors in 2012 by John Wooden.
- Besides West, some of basketball's biggest names have been affiliated with the Old Gold & Blue, including former Lakers coach and general manager Fred Schaus, former NBA President of Basketball Operations Rod Thorn and former Utah Jazz broadcaster and NBA Hall of Famer "Hot Rod" Hundley.
- West Virginia has played in four different home venues: the ROTC Armory (1903-15). The Ark (1916-27), Stansbury Hall (1928-69) and the WVU Coliseum (1970-present). When the WVU Coliseum was dosed due to asbestos removal during the 1999-2000 season, WVU played home games in Charleston, Wheeling and Fairmont.

When West Virginia ...

Plays a home game: 12-1 Plays a road game: 3-2 Plays a game at a neutral site: 2-1 Plays a Big 12 game: 5-3 Plays a non-conference game: 12-1

Plays on Sunday: 1-0 Plays on Monday: 2-0 Plays on Tuesday: 3-1 Plays on Wednesday: 1-1 Plays on Thursday: 1-0 Plays on Friday: 3-1 Plays on Saturday: 6-1

Wears white uniforms: 10-3 Wears blue uniforms: 3-1 Wears gold uniforms: 4-0 Wears black uniforms: 0-0

Wins the tipoff: 8-3 Is ahead at halftime: 16-2 Is behind at halftime: 1-2 Is tied at halftime: 0-0 Plays an overtime game: 0-2 Leads by 10 or more points: 15-2 Trails by 10 or more points: 15-2 Leads entering the final minute: 17-1 Is behind entering the final minute: 0-3 Is tied entering the final minute: 0-0

Shoots 50% or better from the field: 4-0 Shoots less than 50% from the field: 13-4 Allows the opponent to shoot 50% or better: 0-2 Holds the opponent to less than 50%: 17-2 Outshoots the opponent: 13-0

Outrebounds the opponent: 9-4 Is outrebounded by the opponent: 5-0 Has the same number of rebounds as the opponent: 3-0 Outscores the opponent in bench scoring: 15-4 Is outscored by the opponent's bench: 2-0 Scores the same as the opponent's bench: 0-0

Shoots more free throws than the opponent: 13-1 Shoots fewer free throws than the opponent: 3-3 Shoots the same number of free throws as the opponent: 1-0 Commits more fouls than the opponent: 3-3 Commits fewer fouls than the opponent: 14-1 Commits the same number of fouls as the opponent: 0-0 Has more turnovers than the opponent: 0-3 Has fewer turnovers than the opponent: 17-1 Has the same number of turnovers as the opponent: 0-0

Scores less than 60 points: 0-0 Scores 60-69 points: 1-0 Scores 70-79 points: 1-3 Scores 80 or more points: 15-1 Allows the opponent less than 60 points: 7-0 Allows the opponent 60-69 points: 6-0 Allows the opponent 70-79 points: 4-2 Allows the opponent more than 80 points: 0-2

West Virginia In Its 17 Wins/4 Losses

WVU's field goal percentage: 48.6/44.0 WVU's free throw percentage: 65.6/66.3 WVU's 3-point field goal percentage: 36.6/34.5 WVU's offensive rebounds/game: 27.7/23.8 WVU's rebounds/game: 37.9/37.8 WVU's rebound margin/game: -2.7/+4.3 WVU's unnovers/game: 10.5/16.5 WVU's points/game: 89.9/78.8 Opponent's field goal percentage: 40.6/49.6 Opponent's field goal percentage: 40.6/49.6 Opponent's turnovers/game: 61.7/81.5 Opponent's turnovers/game: 24.5/15.0 Opponent's free throw attempts/game: 19.9/26.5

Wins are first, followed by losses



Last Year at Home

No. 14/12 West Virginia 97, No. 17/17 Iowa State 87 Feb. 22, 2016 • WVU Coliseum Moraantown, W.Va.

			Total	3-Ptr		Re	bound	ds							
Player			FG-FGA	FG-FGA	FT-FTA	Off	Def	Tot	PF	TP	А	то	Blk	Sti	Min
2 Nader, Abdel		f	7-16	5-10	4-4	2	5	7	2	23	2	4	0	1	38
1 Niang, George	s	f	5-7	0-0	4-4	1	4	5	5	14	5	3	1	2	34
1 Morris, Monte		g	6-10	1-3	0-1	1	3	4	3	13	4	4	0	2	40
1 Thomas, Matt		g	4-11	4-10	2-2	0	3	3	3	14	1	2	0	1	39
 Burton, Deont 		g	5-10	1-1	2-5	1	1	2	3	13	4	2	0	2	26
McKay, James	1		4-6	0-0	2-2	1	4	5	5	10	0	0	2	0	20
3 Cooke, Hallice			0-1	0-0	0-0	0	0	0	0	0	0	0	0	0	0+
3 Ashton, Jorda			0-0	0-0	0-0	0	1	1	0	0	0	0	0	0	3
Team						2	0	2		-					
Totals			31-61	11-24	14-18	8	21	29	21	87	16	15	3	8	200
EG % 1st Half: 15	26 57 7%	~	• nd half: 16	- 3-35 45		me: :	-		0.8%						Deadba
3EG % 1st Half: 6-				-14 35		me:			0.0% 5.8%						Cebound
FT % 1st Half: 5				-11 81.		me:			7.8%						1
Vest Virginia 97	21-7/10-5														
			Total	3-Ptr			bound								
# Player			FG-FGA	FG-FGA	FT-FTA	Off	Def	Tot	PF	TP	A	TO	Blk	Stl	Min
1 Adrian, Nathai		f	3-6	1-3	2-4	3	0	3	3	9	2	2	0	0	21
3 Ahmad, Esa		f	1-2	0-0	0-2	0	1	1	1	2	1	1	1	0	7
 Williams, Devi 	1	с	6-13	0-0	1-4	6	3	9	0	13	0	1	0	1	24
 Myers, Teyvor 		g	0-2	0-0	2-2	0	1	1	1	2	1	1	0	0	13
2 Carter, Jevon		9	1-4	0-2	0-0	1	4	5	3	2	3	0	0	1	27
Holton, Jonath	an		3-7	0-2	1-1	5	5	10	2	7	0	1	0	1	22
4 Miles Jr., Daxt	er		1-2	1-2	0-0	0	0	0	2	3	3	1	0	2	13
6 Paige, Jaysea	1		12-21	1-6	9-9	1	3	4	1	34	2	3	1	0	34
2 Phillip, Tarik			6-10	6-8	4-5	0	3	3	1	22	6	1	1	2	27
5 Macon, Elijah			1-2	0-0	1-2	0	2	2	0	3	1	0	1	0	12
Team						2	3	5							
Totals			34-69	9-23	20-29	18	25	43	14	97	19	11	4	7	200
FG % 1st Half: 20	42 47 6%	~	• nd half: 1/	1-27 51:		me: :	24.00		9.3%						Deadba
3EG % 1st Half: 5-				1-27 51. 1-9 44			9-23		9.3%						Cebound
FT % 1st Half: 4			nd half: 16			me: :			9.0%						5
Officials: Doug Sirmons															
echnical fouls: lowa S tendance: 10683	ate-Niang, Ge	orge	s. west vir	ginia-Carte	ir, Jevon.										
	ne: 11:05														
tart Time: 9:05 End Ti liang (ISU) fouled out			ing in the g	ame.											
tart Time: 9:05 End Ti liang (ISU) fouled out		maini													
itart Time: 9:05 End Ti liang (ISU) fouled out fcKay (ISU) fouled out	with 0:23.1 ren		2nd T	otal					In	0	e	2nd	E:	101	
Start Time: 9:05 End Ti Hang (ISU) fouled out AcKay (ISU) fouled out Score by periods	with 0:23.1 ren	1st		otal 87			Points	\$	Paint	T)	0 0	Chano	e Bre	ak	Bench
itart Time: 9:05 End Ti liang (ISU) fouled out fcKay (ISU) fouled out	with 0:23.1 rer		46	otal 87 97			Points ISU WVU	\$			0 0			ak S	Bench 10 69

Largest lead - ISU by 6 1st-15:05, WVU by 13 2nd-00:44. ISU led for 12:18 WVI led for 23:42 Game was tied for 03:57

Recap

West Virginia got a pair of career-high scoring performances from bench players to knock off 17th-ranked lowa State, 97-87, at the WVU Coliseum on ESPN's Big Monday.

Jaysean Paige scored 34 points and Tarik Phillip added 22, all six of his field goal attempts coming from three, to lead the 14th-ranked Mountaineers to a season sweep of Iowa State.

"It's a lot easier to get into pressure after you make shots," said West Virginia coach Bob Huggins, who tied Lefty Driesell and Cliff Ellis for ninth place in NCAA history with his 786th career victory. "I thought we moved the ball better, Tarik making shots really helped when we were struggling and Jaysean is back to where he's got a little bounce where he can finish a little better at the rim."

The Mountaineers' first big spurt happened with 4:25 remaining in the first half when Iowa State was leading, 35-34. West Virginia scored 15 of the game's next 19 points, 11 of those coming from Paige, to build its lead to 11 with 22 seconds left in the half.

The second big run began with 5:44 left in the game and the Mountaineers ahead by just two points following Abdel Nader's three.

Junior forward Devin Williams began the flurry with an easy basket off a pretty pass from Phillip, Paige scored on a driving layup and then Williams got two more when he rebounded Paige's missed three and scored dose to the basket.

Nader and Phillip exchanged threes and Jameel McKay threw down a dunk in transition off a nice feed from Georges Niang, but that was all lowa State could score until Matt Thomas' three with 38 seconds left and West Virginia leading by 13.

Monte Morris, Nader, and Morris once again missed great looks at the basket when the Cyclones were trying to catch up with West Virginia late in the game.

Paige hit 12-of-21 shots, several of those coming on drives to the basket in the half court. The senior also made all nine of his free throws.

Williams added 13 and nearly had another double-double with nine rebounds.

Jonathan Holton pulled down 10 rebounds for West Virginia.

Notebook

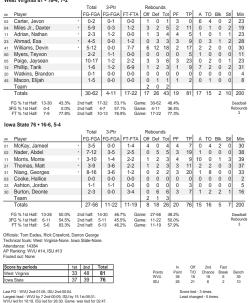
- Paige's 34 points off the bench are a school record, edipsing Chris Leonard's 32 bench points scored in a game against St. Bonaventure on January 6, 1990.
- West Virginia's reserves outscored lowa State's 69-10 the 69 points the second-most ever by the Mountaineers, falling two shy of the 71 points West Virginia's bench produced in a game against Wisconsin-Superior in 1981.

Last Year at ISU

No. 14/12 West Virginia 81, No. 13/14 Iowa State 76 Feb. 2, 2016 • Hilton Coliseum

Ames, Iowa

West Virginia 81 • 18-4, 7-2



Recap

Devin Williams scored 17 points and pulled down a career-high 18 rebounds to lead 14th-ranked West Virginia to an 81-76 victory over 13th-ranked lowa State at Hilton Coliseum in Ames, lowa.

The win was West Virginia's first-ever at Hilton and only the second against lowa State since joining the Big 12 four years ago. And Williams was a big reason why.

Midway through the second half Williams had as many rebounds as the entire lowa State team, and the Mountaineers, playing their second game without suspended forward Jonathan Holton, outrebounded lowa State 43-26 with 17 of those boards coming on the offensive glass - six from Williams.

Williams wasn't the only player who made big contributions.

Jaysean Paige scored a game-high 23 on 10-of-17 shooting, Daxter Miles Jr. tallied 11 and freshman Esa Ahmad had the most effective offensive game of his young career by scoring nine points on four-offive shooting, two of his field goals coming on thunderous baseline dunks.

Perhaps the biggest shot of the night came from Nathan Adrian with 3:14 left in the game when lowa State was leading by five, 70-65, following a Monte Morris basket. Adrian took a pass from Tarik Phillip and nailed a wide open three on the wing to pull the Mountaineers to within two.

Another triple, this one coming from beyond the top of the key from Paige with 1:07 left, gave West Virginia a 75-74 lead.

At the other end, Morris left his jumper in the lane short, Williams pulled down the miss and Jameel McKay fouled him with 41 seconds left. Williams made both free throws to put West Virginia ahead by three.

Again, lowa State came down and got a good look at the basket but Georges Niang was unable to connect. Paige grabbed the rebound, got the ball to Phillip, who was fouled with 22 seconds left.

Phillip missed the front end of the one-and-one, but a hustling Williams tipped the basketball back to Phillip, who was immediately fouled by Morris with 19 seconds remaining.

This time Phillip made both free throws and then Williams hit two more following another Morris miss.

Notebook

- The victory was West Virginia's first road win this season against a ranked team and the first since knocking off 23rd-ranked Oklahoma State in February 2015 at Gallagher-Iba Arena.
- Devin Williams is the first Mountaineer to grab 18 rebounds since Kevin Jones had 18 vs. Kent State in 2011.
- lowa State had won 32 of its last 34 games at Hilton Coliseum (both losses were to Baylor).

Two Years Ago at ISU

No. 14/14 Iowa State 79, No. 21/20 West Virginia 59 Feb. 14, 2015 • Hilton Coliseum

Ames, Iowa

West Virginia 59 • 19-6, 7-5 Big 12

	Discuss		FG-FGA										Blk	Sti	
ea.	Player	_				-		Tot		TP					Mir
01	Holton, Jonathan	•	1-1	0-0	2-3	2	1	3	5	4	0	3	0	0	16
03	Staten, Juwan	•	6-11	2-4	2-4	1	2	3	3	16	7	2	0	3	34
04	Miles Jr., Daxter		1-7	1-6	0-0	0	1	1	2	3	0	0	0	0	11
05	Williams, Devin	•	1-4	0-0	2-3	3	6	9	4	4	1	3	1	0	2
14	Browne, Gary	•	3-5	2-3	0-2	1	1	2	1	8	2	1	0	0	21
00	Paige, Jaysean		2-6	0-2	0-0	1	1	2	1	4	0	1	0	1	13
02	Carter, Jevon		1-6	0-4	0-0	0	2	2	1	2	1	3	0	1	2
10	Connor, Chase		3-6	3-6	0-0	0	0	0	1	9	0	1	0	2	10
11	Adrian, Nathan		2-4	1-2	0-0	1	3	4	2	5	0	0	0	0	14
12	Phillip, Tarik		0-1	0-0	0-0	0	0	0	1	0	0	2	0	1	7
13	Long, James		0-0	0-0	0-0	0	0	0	0	0	0	0	0	0	1
21	Williams, BillyDee		0-4	0-1	0-0	1	2	3	4	0	0	0	0	1	17
45	Macon, Elijah		2-3	0-0	0-0	0	0	0	1	- 4	0	3	0	0	10
	Team					0	2	2							
	Totals		22-58	9-28	6-12	10	21	31	26	59	11	19	1	9	200
3	FT % 1st Half: 2-5 40.0%	2n	d half: 4	1-7 57.	1% Ga	me:	6-12	5	0.0%						2
	FT % 1st Half: 2-5 40.0% va State 79 • 18-6, 8-4 Big 1	-			1% Ga			-	0.0%						2
lov	va State 79 • 18-6, 8-4 Big 1	-	Total	3-Ptr		Re	boun	ds		70		-	0.	oul	
lov	va State 79 • 18-6, 8-4 Big 1 Player	2	Total FG-FGA	3-Ptr FG-FGA	FT-FTA	Re Off	boun Def	ds Tot	PF	TP		то		Sti	Mir
lov ##	va State 79 • 18-6, 8-4 Big 1 Player McKay, Jameel	2	Total FG-FGA 2-4	3-Ptr FG-FGA 0-0	FT-FTA 8-9	Re Off 2	boun Def 6	ds Tot 8	PF 3	12	0	5	5	1	Mir 35
lov ## 01	va State 79 • 18-6, 8-4 Big 1 Player McKay, Jameel Morris, Monté	2	Total FG-FGA 2-4 6-8	3-Ptr FG-FGA 0-0 4-4	FT-FTA 8-9 3-4	Re Off 2 0	boun Def 6 3	ds Tot 8 3	PF 3 0	12 19	0	5	5 0	1	Mir 31
10v	va State 79 • 18-6, 8-4 Big 1 Player McKay, Jameel Morris, Monté Long, Naz	2	Total FG-FGA 2-4 6-8 0-2	3-Ptr FG-FGA 0-0 4-4 0-2	FT-FTA 8-9 3-4 0-0	Re Off 2 0	boun Def 6 3 0	ds Tot 8 3 0	PF 3 0 3	12 19 0	0 5 1	5 1 2	5 0 0	1 3 0	Mir 38 31
10v 111 115 22	va State 79 • 18-6, 8-4 Big 1 Player McKay, Jameel Morris, Monté Long, Naz Hogue, Dustin	2	Total FG-FGA 2-4 6-8 0-2 2-3	3-Ptr FG-FGA 0-0 4-4 0-2 0-1	FT-FTA 8-9 3-4 0-0 1-2	Re Off 2 0 0	boun Def 6 3 0 2	ds Tot 8 3 0 2	PF 3 0 3 3	12 19 0 5	0 5 1 2	5 1 2 1	5 0 0	1 3 0 1	Mir 38 38 12
10v 111 115 22 31	va State 79 • 18-6, 8-4 Big 1 Player McKay, Jameel Morris, Monté Long, Naz Hogue, Dustin Niang, Georges	2	Total FG-FGA 2-4 6-8 0-2 2-3 4-10	3-Ptr FG-FGA 0-0 4-4 0-2 0-1 0-3	FT-FTA 8-9 3-4 0-0 1-2 3-5	Re Off 2 0 0 0 0	boun Def 6 3 0 2 6	ds Tot 8 3 0 2 6	PF 3 0 3 3 4	12 19 0 5 11	0 5 1 2 2	5 1 2 1 3	5 0 0 0 0	1 3 0 1 0	Mir 35 38 12 18 33
10v 111 115 22 31 02	Va State 79 • 18-6, 8-4 Big 1 Player McKay, Jameel Morris, Monté Long, Naz Hogue, Dustin Nang, Georges Nader, Abdel	2	Total FG-FGA 2-4 6-8 0-2 2-3 4-10 6-11	3-Ptr FG-FGA 0-0 4-4 0-2 0-1 0-3 1-4	FT-FTA 8-9 3-4 0-0 1-2 3-5 3-4	Re Off 2 0 0 0 0 2	boun Def 6 3 0 2 6 5	ds Tot 8 3 0 2 6 7	PF 3 0 3 3 4 2	12 19 0 5 11 16	0 5 1 2 2 1	5 1 2 1 3 3	5 0 0 0 0 0	1 3 0 1 0	Mir 38 11 18 30 21
10v 111 115 22 31 02 03	Va State 79 • 18-6, 8-4 Big 1 Player McKay, Jameel Morris, Monté Long, Naz Hogue, Dustin Niang, Georges Nader, Abdel Custer, Clayton	2	Total FG-FGA 2-4 6-8 0-2 2-3 4-10 6-11 0-0	3-Ptr FG-FGA 0-0 4-4 0-2 0-1 0-3 1-4 0-0	FT-FTA 8-9 3-4 0-0 1-2 3-5 3-4 0-0	Re Off 2 0 0 0 0 2 0	boun Def 6 3 0 2 6 5 0	ds Tot 8 3 0 2 6 7 0	PF 3 0 3 3 4 2 0	12 19 0 5 11 16 0	0 5 1 2 2 1 0	5 1 2 1 3 3 0	5 0 0 0 0 0	1 3 0 1 0 0 0	Mir 38 11 18 33 21
10v 111 115 22 31 02 03 10	Na State 79 • 18-6, 8-4 Big 1 Player McKay, Jameel Morris, Monté Long, Naz Hogue, Dusin Nang, Georges Nader, Abdel Custer, Clayton Stensland, Daniel	2	Total FG-FGA 2-4 6-8 0-2 2-3 4-10 6-11 0-0 0-0	3-Ptr FG-FGA 0-0 4-4 0-2 0-1 0-3 1-4 0-0 0-0	FT-FTA 8-9 3-4 0-0 1-2 3-5 3-4 0-0 0-0	Re Off 2 0 0 0 0 0 2 0 0 0	boun Def 6 3 0 2 6 5 0 0 0	ds Tot 8 3 0 2 6 7 0 0	PF 3 0 3 3 4 2 0 0	12 19 0 5 11 16 0	0 5 1 2 2 1 0 0	5 1 2 1 3 3 0 0	5 0 0 0 0 0 0 0	1 3 0 1 0 0 0 0	Min 38 38 11 18 33 20
100 111 115 122 110 112	va State 79 • 18-6, 8-4 Big 1 Player McKay, Jameel Morris, Monté Long, Naz Hogue, Dustin Niang, Georges Nader, Abdel Custer, Clayton Stensland, Daniel Jackson, Kourtlin	2	Total FG-FGA 2-4 6-8 0-2 2-3 4-10 6-11 0-0 0-0 0-0 0-0	3-Ptr FG-FGA 0-0 4-4 0-2 0-1 0-3 1-4 0-0 0-0 0-0 0-0	FT-FTA 8-9 3-4 0-0 1-2 3-5 3-4 0-0 0-0 0-0 0-0	Re Off 2 0 0 0 0 2 0 0 0 0 0 0	boun Def 6 3 0 2 6 5 0 0 1	ds Tot 8 3 0 2 6 7 0 0 1	PF 3 0 3 3 4 2 0 0 0 0	12 19 0 5 11 16 0 0 0	0 5 1 2 2 1 0 0 0	5 1 2 1 3 3 0 0 0	5 0 0 0 0 0 0 0 0 0	1 3 0 1 0 0 0 0 0	Min 38 38 11 18 33 21
10v 111 15 22 31 10 12 13	Na State 79 • 18-6, 8-4 Big 1 Player McKay, Jameel Morris, Monté Long, Naz Hogué, Dustin Nang, Georges Nader, Abdel Custer, Clayton Stensland, Daniel Jackson, Kourtlin Dejean-Jones, Bryce	2	Total FG-FGA 2-4 6-8 0-2 2-3 4-10 6-11 0-0 0-0 0-0 0-0 4-4	3-Ptr FG-FGA 0-0 4-4 0-2 0-1 0-3 1-4 0-0 0-0 0-0 0-0 0-0	FT-FTA 8-9 3-4 0-0 1-2 3-5 3-4 0-0 0-0 0-0 0-0 0-0 2-4	Re Off 2 0 0 0 0 2 0 0 0 0 0 0 0 0 0	boun Def 6 3 0 2 6 5 0 0 1 3	ds Tot 8 3 0 2 6 7 0 0 1 3	PF 3 0 3 3 4 2 0 0 0 0 4	12 19 0 5 11 16 0 0 0 0	0 5 1 2 2 1 0 0 0 2	5 1 2 1 3 0 0 0 0 0	5 0 0 0 0 0 0 0 0 0 0 0	1 3 0 1 0 0 0 0 0 0 0	Min 38 12 18 30 21 21
10v 111 115 22 31 02 03 10 12 13 21	va State 79 • 18-6, 8-4 Big 1 Player McKay, Jameel Mcray, Morrá Long, Naz Hogue, Dustin Nang, Georges Nader, Abdel Custer, Clayton Stensland, Daniel Jackson, Kourtin Dejean-Jones, Bryce Thomas, Mat	2	Total FG-FGA 2-4 6-8 0-2 2-3 4-10 6-11 0-0 0-0 0-0 0-0 4-4 2-4	3-Ptr FG-FGA 0-0 4-4 0-2 0-1 0-3 1-4 0-0 0-0 0-0 0-0 0-0 1-2	FT-FTA 8-9 3-4 0-0 1-2 3-5 3-4 0-0 0-0 0-0 0-0 0-0 2-4 1-2	Re Off 2 0 0 0 0 2 0 0 0 0 0 0 0 0 0 0 0 0	boun Def 6 3 0 2 6 5 0 0 0 1 3 1	ds Tot 8 3 0 2 6 7 0 0 0 1 3 1	PF 3 0 3 3 4 2 0 0 0 0 4 0	12 19 0 5 11 16 0 0 0 0 10 6	0 5 1 2 2 1 0 0 0 2 1	5 1 2 1 3 3 0 0 0 0 0 1	5 0 0 0 0 0 0 0 0 0 0 0 0	1 3 0 1 0 0 0 0 0 0 0 0 0 0	Mir 35 38 12 18 33 21 1 1 1 1 1 25 12
10v 111 115 22 31 10 12 13 21 34	va State 79 • 18-6, 8-4 Big 1 Player Moris, Mené Moris, Mené Moris, Mené Moris, Mené Moris, Georges Nang, Georges Stensland, Daniel Jackson, Kourtin Dejean-Jones, Bryce Thomas, Mat Tasimpouris, G.	2	Total FG-FGA 2-4 6-8 0-2 2-3 4-10 6-11 0-0 0-0 0-0 4-4 2-4 0-0	3-Ptr FG-FGA 0-0 4-4 0-2 0-1 0-3 1-4 0-0 0-0 0-0 0-0 1-2 0-0	FT-FTA 8-9 3-4 0-0 1-2 3-5 3-4 0-0 0-0 0-0 0-0 2-4 1-2 0-0	Re Off 2 0 0 0 0 0 0 0 0 0 0 0 0 0 0 0 0 0 0	boun Def 6 3 0 2 6 5 0 0 1 3 1 0	ds Tot 8 3 0 2 6 7 0 0 1 3 1 0	PF 3 0 3 4 2 0 0 0 0 4 0 0 0	12 19 0 5 11 16 0 0 0 0 10 6 0	0 5 1 2 2 1 0 0 0 2 1 0	5 1 2 1 3 3 0 0 0 0 0 1 0	5 0 0 0 0 0 0 0 0 0 0 0 0 0	1 3 0 1 0 0 0 0 0 0 0 0 0 0 0 0 0	Mir 35 38 12 18 33 21 1 1 1 1 1 25 12
10v 111 115 22 31 02 03 10 12 13 21	va State 79 • 18-6, 8-4 Big 1 Player McKay, Jameel Moris, Monté Long, Naz Hogue, Dusin Nang, Georges Nang, Georges Nan	2	Total FG-FGA 2-4 6-8 0-2 2-3 4-10 6-11 0-0 0-0 0-0 0-0 4-4 2-4	3-Ptr FG-FGA 0-0 4-4 0-2 0-1 0-3 1-4 0-0 0-0 0-0 0-0 0-0 1-2	FT-FTA 8-9 3-4 0-0 1-2 3-5 3-4 0-0 0-0 0-0 0-0 0-0 2-4 1-2	Re Off 2 0 0 0 0 0 0 0 0 0 0 0 0 0 0 0 0 0 0	boun Def 6 3 0 2 6 5 0 0 1 3 1 0 0 0 0 0 1 3 1 0 0 0 0 0 0 0 0 0 0 0 0 0	ds Tot 8 3 0 2 6 7 0 0 1 3 1 0 0	PF 3 0 3 3 4 2 0 0 0 0 4 0	12 19 0 5 11 16 0 0 0 0 10 6	0 5 1 2 2 1 0 0 0 2 1	5 1 2 1 3 3 0 0 0 0 0 1	5 0 0 0 0 0 0 0 0 0 0 0 0	1 3 0 1 0 0 0 0 0 0 0 0 0 0	Mir 35 38 12 18 33 21 1 1 1 1 1 25 12 12
10v 111 115 22 31 10 12 13 21 34	va State 79 • 18-6, 8-4 Big 1 Player Moras, Monté Long, ND zalin Nang, Georges Nadar, Abdel Custer, Clayton Stendand, Daniel Jackson, Kourtlin Dejean-Jones, Bryce Thomas, Mat Tasimpouris, G. Edozie, Daniel Team	2	Total FG-FGA 2-4 6-8 0-2 2-3 4-10 6-11 0-0 0-0 0-0 4-4 2-4 0-0 0-0 0-0	3-Ptr FG-FGA 0-0 4-4 0-2 0-1 0-3 1-4 0-0 0-0 0-0 0-0 1-2 0-0 0-0 0-0	FT-FTA 8-9 3-4 0-0 1-2 3-5 3-4 0-0 0-0 0-0 2-4 1-2 0-0 0-0	Re Off 2 0 0 0 0 0 0 0 0 0 0 0 0 0 0 0 0 0 0	boun Def 6 3 0 2 6 5 0 0 1 3 1 0 0 3 1 0 0 3 1 0 0 1 3 1 0 0 0 0 0 0 0 0 0 0 0 0 0	ds Tot 8 3 0 2 6 7 0 0 1 3 1 0 0 4	PF 3 0 3 3 4 2 0 0 0 4 0 0 0 0 0 0 0 0 0 0 0 0 0	12 19 0 5 11 16 0 0 0 0 10 6 0 0	0 5 1 2 2 1 0 0 0 2 1 0 0 0	5 1 2 1 3 3 0 0 0 0 0 0 0 1 0 0	5 0 0 0 0 0 0 0 0 0 0 0 0 0 0	1 3 0 1 0 0 0 0 0 0 0 0 0 0 0 0	Mir 35 38 12 18 33 21 1 1 1 1 1 25 12 12 12
10v 111 115 22 31 10 12 13 21 34	va State 79 • 18-6, 8-4 Big 1 Player McKay, Jameel Moris, Monté Long, Naz Hogue, Dusin Nang, Georges Nang, Georges Nan	2	Total FG-FGA 2-4 6-8 0-2 2-3 4-10 6-11 0-0 0-0 0-0 4-4 2-4 0-0	3-Ptr FG-FGA 0-0 4-4 0-2 0-1 0-3 1-4 0-0 0-0 0-0 0-0 1-2 0-0	FT-FTA 8-9 3-4 0-0 1-2 3-5 3-4 0-0 0-0 0-0 0-0 2-4 1-2 0-0	Re Off 2 0 0 0 0 0 0 0 0 0 0 0 0 0 0 0 0 0 0	boun Def 6 3 0 2 6 5 0 0 1 3 1 0 0 0 0 0 1 3 1 0 0 0 0 0 0 0 0 0 0 0 0 0	ds Tot 8 3 0 2 6 7 0 0 1 3 1 0 0	PF 3 0 3 4 2 0 0 0 0 4 0 0 0	12 19 0 5 11 16 0 0 0 0 10 6 0	0 5 1 2 2 1 0 0 0 2 1 0	5 1 2 1 3 3 0 0 0 0 0 1 0	5 0 0 0 0 0 0 0 0 0 0 0 0 0	1 3 0 1 0 0 0 0 0 0 0 0 0 0 0 0 0	Min 38 31 12 18 33 22 21 21 12
10v 11 11 15 22 31 10 12 13 21 34 42	va State 79 • 18-6, 8-4 Big 1 Player Moras, Monté Long, ND zalin Nang, Georges Nadar, Abdel Custer, Clayton Stendand, Daniel Jackson, Kourtlin Dejean-Jones, Bryce Thomas, Mat Tasimpouris, G. Edozie, Daniel Team	2	Total FG-FGA 2-4 6-8 0-2 2-3 4-10 6-11 0-0 0-0 0-0 4-4 2-4 0-0 0-0 0-0	3-Ptr FG-FGA 0-0 4-4 0-2 0-1 0-3 1-4 0-0 0-0 1-2 0-0 0-0 1-2 0-0 0-0 6-16	FT-FTA 8-9 3-4 0-0 1-2 3-5 3-4 0-0 0-0 0-0 0-0 2-4 1-2 0-0 0-0 2-4 1-2 0-0 0-0 2-4 1-2 3-5 3-4 0-0 0-0 0-0 1-2 3-5 3-4 0-0 0-0 0-0 0-0 0-0 0-0 0-0 0	Re Off 2 0 0 0 0 0 0 0 0 0 0 0 0 0 0 0 0 0 0	boun Def 6 3 0 2 6 5 5 0 0 1 3 1 0 0 3 3 0	ds Tot 8 3 0 2 6 7 0 0 1 3 1 0 0 4 35	PF 3 0 3 3 4 2 0 0 0 4 0 0 0 0 0 0 0 0 0 0 0 0 0	12 19 0 5 11 16 0 0 0 0 10 6 0 0	0 5 1 2 2 1 0 0 0 2 1 0 0 0	5 1 2 1 3 3 0 0 0 0 0 0 0 1 0 0	5 0 0 0 0 0 0 0 0 0 0 0 0 0 0	1 3 0 1 0 0 0 0 0 0 0 0 0 0 0 0 0 0 0 0	Mir 35 38 12 18 33 21 1 1 1 1 1 25 12
10v 111 115 22 31 02 03 10 12 13 21 34 42	va State 79 • 18-6, 8-4 Big 1 Player McKay, Jameel Moris, Monté Long, Naz Hogue, Dusin Nang, Georges Nang, Georges Jackson, Kourtin Dejean-Jones, Blyce Thomas, Mat Tasimpouris, G. Edoze, Daniel Team Team	2 2 2 2	Total FG-FGA 2-4 6-8 0-2 2-3 4-10 6-11 0-0 0-0 0-0 4-4 2-4 0-0 0-0 26-46 d half: 13	3-Ptr FG-FGA 0-0 4-4 0-2 0-1 0-3 1-4 0-0 0-0 1-2 0-0 0-0 1-2 0-0 0-0 6-16	FT-FTA 8-9 3-4 0-0 1-2 3-5 3-4 0-0 0-0 0-0 2-4 1-2 0-0 0-0 2-4 1-2 0-0 0-0 2-4 1-2 0-0 0-0 2-4 1-2 0-0 0-0 2-4 0-0 0-0 2-4 0-0 0-0 2-4 0-0 0-0 0-0 0-0 0-0 0-0 0-0 0	Re Off 2 0 0 0 0 0 0 0 0 0 0 0 0 0 0 0 0 0 0	boun Def 6 3 0 2 6 5 5 0 0 1 3 1 0 0 3 3 0	ds Tot 8 3 0 2 6 7 0 0 0 1 3 1 0 0 4 35 5	PF 3 0 3 3 4 2 0 0 0 0 4 0 0 0 19	12 19 0 5 11 16 0 0 0 0 10 6 0 0	0 5 1 2 2 1 0 0 0 2 1 0 0 0	5 1 2 1 3 3 0 0 0 0 0 0 0 1 0 0	5 0 0 0 0 0 0 0 0 0 0 0 0 0 0	1 3 0 1 0 0 0 0 0 0 0 0 0 0 0 0 0 0 5	Mir 35 38 12 18 33 21 1 1 1 1 1 2 200

Officials: Gerry Pollard, Tom Eades, Mark Schnur Technical fouls: West Virginia-Staten, Juwan. Iowa State-Hogue, Dustir

ttendance: 14384 P Ranking: ISU #14, WVU #21 ouled Out: WVI #04 Hoter @ 4.10

by periods	1st	2nd	Total		In	Off	2nd	Fast
t Virginia	32	27	59	Points	Paint	T/O	Chance	Break
State	36	43	79	WVU	20 32	10 18	8	8 23

Largest lead - WVU by 4 1st-06:07, ISU by 20 2nd-00:23. WVU led for 02:15. ISU led for 34:21. Game was tied for 02:59.

Recap

No. 14 Iowa State limited No. 21 West Virginia to just 27 secondhalf points to defeat the Mountaineers 79-59 before 14,384 at Hilton Coliseum in Ames, Iowa.

In a battle of two second-place Big 12 teams, the Cyclones got 19 points from guard Monte Morris and 16 points off the bench from Abdul Nader.

lowa State (18-6, 8-4) shot 56.5 percent from the floor – 56.5 percent in the first half making 13 of 26 and 56.5 percent in the second half making the same number of shots.

"We just turn too many people loose to the goal," said West Virginia coach Bob Huggins. "And we don't have a guy back there who can make a play like they have. I guess we've got to go get someone who can make a play back there."

The Mountaineers (19:6, 7:5) turned the ball over 19 times - nine of those coming from their three bigs Devin Williams, Jonathan Holton and Elijah Macon. Williams got into early foul trouble and also jammed his shooting thumb.

"We haven't made shots all year. We've relied on turning people over and offensive rebounds and we got neither," said Huggins. "When you take quick shots we're not going to rebound it. When your bigs are out trying to make jump shots you're not going to rebound it and we didn't rebound it."

After shooting 44.8 percent in the first half and trailing by just four at the break, West Virginia went cold in the second half, hitting only 9 of 29 as the Cyclones built a double-digit lead. The Mountaineers managed to score just one basket over the first seven minutes of the second half as lowa State built its lead to 16.

Juwan Staten was the only West Virginia player to reach double figures with 16. Guard Chase Connor came off the bench to score nine points, all on 3s to produce one-third of the Mountaineers' second-half points.

"They shoot 30 free throws and we shoot 12 (lowa State made 21 compared to West Virginia's 6) and we're not going to win," said Huggins.

Earlier in the year, the Cyclones defeated West Virginia 74-72 in Morgantown back on January 10.

Notebook

 lowa State has now won 21 in a row and 14 straight against Big 12 teams at Hilton Coliseum.

(Y) @WVUHoops #HailWV



Double-Figure Scoring Games/2016-17

Jevon Carter	17
Esa Ahmad	13
Nathan Adrian	12
Tarik Phillip	8
Daxter Miles Jr	8
Teyvon Myers	7
Lamont West	
Sagaba Konate	3
Brandon Watkins	
Elijah Macon	2
James Long	1

Career Double-Figure Scoring Games

Jevon Carter	
Daxter Miles Jr	
Tarik Phillip	
Nathan Adrian	23
Esa Ahmad	15
Teyvon Myers	8
Brandon Watkins	
Elijah Macon	6
Lamont West	4
Sagaba Konate	
James Long	

20-Point Games/2016-17

Daxter Miles Jr
Nathan Adrian
Jevon Carter
Tarik Phillip
Esa Ahmad
LSU AIIITIUU

Career 20-Point Games

Jevon Carter	6
Daxter Miles Jr	5
Tarik Phillip	3
Nathan Adrian	1
Esa Ahmad	1
LSG Ammod	

Double-Figure Rebounding Games/2016-17

Jevon Carter..... Nathan Adrian..... Brandon Watkins.....

Career Double-Figure Rebounding Games

Brandon Watkins	2
Jevon Carter	. 2
Nathan Adrian	
Elijah Macon	1

Double-Doubles/2016-17

Jevon Carter	
Nathan Adrian	

Career Double-Doubles

Brandon Watkins	.2
Jevon Carter	2
Elijah Macon	1
Nathan Adrian	

Speciality Stats (per game)

	WVU	Opponer
Points off Turnovers	28.2	10.5
Second Chance Points	16.2	12.0
Points in the Paint	36.7	25.9
Fast Break Points	6.7	5.8
Bench Points	37.2	22.6

Winning Non-Conference Mark

- West Virginia finished with a winning non-conference mark for the 25th consecutive season.
- West Virginia is 133-32 against non-conference teams in regular season games in the last 13 seasons.
 - The last time WVU did not post a winning non-league record was 1990-91, when WVU went 4-4 outside of conference.
 - WVU is 102-26 in non-conference games under Bob Huggins.
 - WVU has finished with one loss during non-conference play in eight different seasons. They were: 1981-82 when West Virginia went 11-1 out of the Atlantic 10, 1957-58 when WVU lost only to Duke in going 11-1, 1996-97 when the Mountaineers were 7-1, losing the season opener at Minnesota, 2004-05 when WVU went 10-1 outside the Big East, 2006-07 when the Mountaineers went 12-1 with their only loss to Arkansas, 2009-10 when WVU was 11-1 with its only loss at Purdue, 2014-15 when the Mountaineers had a one point home loss to LSU, finishing 12-1 and in 2016-17 when WVU finished 12-1 with a four-point loss to Temple in Brooklyn, N.Y.
 - WVU has had one perfect non-conference regular season, 10-0, in 1997-98.

Year	Non-Conference Records Since 1990 (Regular season games only) Conference	Record
	Atlantic 10	4-4
1993-94		
1995-96	Big East	
1996-97	Big East	7-1
1997-98	Big East	
1998-99	Big East	6-4
1999-00	Big East	
2000-01	Big East	
2001-02	Big East	7-5
2002-03	Big East	
2003-04	Big East	8-3
2004-05	Big East	10-1
2005-06	Big East	
2006-07	Big East	12-1
2007-08	Big East	11-2
2008-09	Big East	11-2
2009-10	Big East	11-1
2010-11	Big East	9-3
2011-12	Big East	10-3
	Big 12	
2013-14	Big 12	8-5
	Big 12	
	Big 12	
2016-17	Big 12	12-1

In The Rankings

- West Virginia is ranked No. 7 in the Associated Press poll and No. 12 in the latest USA Today Coaches poll.
- The Mountaineers began the season No. 20 in the AP poll and No. 18 in the USA Today Coaches poll.
- West Virginia has been ranked as high as No. 7 (three times in the AP poll) in both polls this season.
- The Mountaineers were ranked as high as No. 6 in the AP poll and No. 7 in the USA Today poll on Jan. 18 last season and finished No. 8 in the Associated Press poll.
- The Mountaineers have been ranked 73 weeks in the AP poll under Bob Huggins, including 29 weeks in the AP Top 10.
- West Virginia has been ranked 93 weeks since Jan. 3, 2005 in the AP poll, and 206 weeks total in school history.
- WVU has been ranked in 49 consecutive USA Today polls and for 29 straight weeks in the AP poll.
- WVU was No. 6 in the final AP poll in 2010, its highest final ranking since a No. 5 ranking in 1959-60.
- In 2010, WVU was ranked in the Top 10 for nine straight weeks the most consecutive weeks in the Top 10 since 1960.

Against Ranked Teams

- The Kansas game marked the 294th time in school history WVU played a team ranked in the AP Top 25.
- Bob Huggins has 37 wins over ranked teams at WVU: No. 1 Baylor, No. 2 Kansas (No. 1 in USA Today Coaches Poll), No. 6 Virginia (2016-17), No. 1 Kansas, No. 6 Oklahoma, No. 13 Iowa State, No. 15 Baylor, No. 17 Iowa State and No. 19 Baylor (2015-16), No. 8 Kansas, No. 12 Maryland, No. 17 UConn, No. 18 Oklahoma and No. 22 Oklahoma State (2014-15), No. 8 Kansas, No. 21 Oklahoma and No. 11 Iowa State (2013-14), No. 9 Georgetown (2011-12), No. 8 Notre Dame, No. 8 Purdue, No. 11 Louisville, No. 13 Georgetown and No. 16 UConn (2010-11), No. 2 Kentucky, No. 9 Villanova, No. 15 Ole Miss, No. 19 Georgetown, No. 21 Ohio St., No. 22 Georgetown and No. 22 Pitt (2009-10), No. 2 Pitt, No. 12 Georgetown, No. 13 Villanova and No. 15 Olio St. (2008-09) and No. 9 Duke, No. 10 Marquette and No. 15 UConn (2007-08).
- WVU's 21-point win over No. 1 Baylor was the largest loss in AP poll history by a team in its first-ever game as No. 1.
- WVU's win at No. 6 Virginia this season was its first non-conference road win over a Top 10 team since winning at No. 5 Kentucky on Dec. 20, 1957.
- WVU became the fourth team in the AP poll to beat an AP No. 1 and No. 2 team by at least 15 points each in a season.
- This season, West Virginia becamse the first team since Indiana in 2011-12 to beat No. 1 and No. 2 in the same season.
- This season marks the first time WVU has defeated three AP Top 10 teams in the same season, and the first time WVU has ever beaten three AP Top 6 teams in the same year.
- WVU owns 93 wins over AP-ranked teams.
- Since 1995, the Mountaineers have played 181 nationally ranked teams. The school has played 294 total games
 against nationally-ranked competition. That means more than 61 percent of the games against the best teams
 in the country have come during the last 23 seasons.
- WVU has played 132 ranked teams since the start of the 2004-05 season, winning 51 of those games.
- Bob Huggins has faced 85 ranked teams during the regular season in 10 years, the most in school history. Gale Catlett faced 66 ranked teams during the regular season in 24 years, while John Beilein faced 34 ranked teams during regular season play in five years.





Preseason Bits

- West Virginia was predicted to finish second in the Big 12 Conference preseason coaches' poll.
- Last year, the Mountaineers were predicted to finish sixth and finished second in the Big 12 regular season and conference tournament.
- In 11 of the last 14 seasons, the Mountaineers have finished higher than or equal to their preseason prediction.
- Junior guards Daxter Miles Jr. and Jevon Carter were named to the Preseason All Big 12 Honorable Mention Team.

Academic Success

- Thirty-four of the last 35 seniors on the WVU men's basketball team have graduated on time or early since 2004.
- This year, Jevon Carter is a nominee for the Allstate NABC Good Works Team.
- In 2016, Carter and Daxter Miles Jr. were named to the Academic All-Big 12 Men's Basketball First Team. Nathan Adrian was named to the second team. Adrian earned first-team honors in 2015. Elijah Macon and Brandon Watkins were second-team honorees in 2015.
- Three members of the 2010-11 team earned their bachelor's and master's degrees while playing at WVU under Huggins: Joe Mazzulla, Cam Thoroughman and Jonnie West.
- Nathan Adrian and James Long are currently pursuing master's degrees at WVU.
- Last year, WVU had 13 players on the Garrett Ford Academic Honor Roll with a 3.0 GPA or better.
- In 2010, 2011 and 2016, WVU men's basketball was also recognized nationally for ranking in the top 10 percent nationally among men's basketball programs for the Academic Progress Rate (APR).
- In May 2016, WVU was recognized by the NCAA for a perfect four year APR score of 1,000.

Player Assists

- Nathan Adrian: Has appeared in 124 career games with 59 starts ... career-high 22 points in win over No. 1 Baylor ... first
 career double-double with 15 points and 14 rebounds vs. Miss. Valley St. ... third in the Big 12 in offensive rebounds ...
 pursuing a master's degree in sport management ... has played in the most career games on the team.
- Esa Ahmad: Has started every game he has played (55 starts) ... named Player of the Year for Division I in Ohio for two consecutive years ... posted a career-high 27 points in the win over Kansas ... shooting 50.8 percent from the field.
- Maciej Bender: Signed with WVU during the November 2015 signing period ... played for Poland at the U20 European Championships in 2016 .. was invited to the Poland Senior National Team training camp and was the youngest player invited to the camp ... had nine points against Miss. Valley State.
- James Bolden: Three-time selection to the Kentucky All-State Basketball Team ... suffered a torn ACL in September 2015
 and missed entire freshman season ... scored six points against Mount St. Mary's in his first collegiate game ... had nine
 points on three 3s against VMI.
- Jevon Carter: Big 12 All-Defensive Team (15 & 16) ... 2016 Preseason All-Big 12 Honorable Mention ... Academic All-Big 12 Men's Basketball First Team ... first-career double-double with 23 points and 11 rebounds against Oklahoma ... double-double at Kansas State ... leads the Big 12 in steals this season ... sixth all-time in school history with 190 steals ... ranks fourth nationally in steals per game ... Naismith Player of the Week on Jan. 16.
- **Chase Harler:** Signed with West Virginia during the 2015 November signing period ... two-time West Virginia Gatorade Boys Basketball Player of the Year ... three-time West Virginia First Team All-State selection ... nine points vs. New Hampshire
- Sagaba Konate: Pennsylvania Class A State Player of the Year ... came to the United States prior to his junior year of high school ... scored 11 points and had six rebounds against Mount St. Mary's in his first collegiate game ... made first collegiate start against New Hampshire ... had 12 points in 13 minutes of action at Oklahoma State ... season-best 13 points vs. TCU.
- James Long: Transfer from Wofford ... West Virginia native ... career-high 10 points against Manhattan.
- Elijah Macon: Career-high 18 points against Stetson ... first career double-double with 13 points and 10 rebounds against Bethune-Cookman ... shot 52.6 percent from the field last year ... has made 14 career starts.
- Daxter Miles Jr.: 39 games in double figures, including a career-high 23 points at Kansas as a freshman ... has started 78 of 83 games ... 2016 Preseason All-Big 12 Honorable Mention ... Academic All-Big 12 Men's Basketball First Team ... ranked 11th in the Big 12 in steals per game last season ... game-high 22 points at Oklahoma State ... has three games of 20 points or more this season.
- Teyvon Myers: Leading scorer in junior college at 25.0 points per game on 45.4 percent shooting in 2014-15 ... started four games last season ... scored a career-high 16 points at Texas ... averaging 7.3 points per game this season.
- Tarik Phillip: Had a career-high 10 assists against Stetson last year ... has 98 assists and 53 steals off the bench ... career-high 22 points vs. Iowa State (6-of-8 from 3) ... made first career start against Mount St. Mary's ... started the first six games of the season ... scored a season-high 20 points at Kansas State.
- Logan Routt: Tallied 1,089 career points at Cameron High ... All-State Class A First Team ... was a three-year starter at QB ... redshirted last season ... played in his first collegiate game against Mississippi Valley State ... four points vs. UMKC.
- Brandon Watkins: Has appeared in 98 career games, making nine starts ... has battled injuries during his WVU career ... career-high 14 points vs. K-State (2015) ... missed first six games last season recovering from ACL surgery ... scored nine points and had eight rebounds against Mount St. Mary's in season opener ... second career double-double with 11 points and 10 rebounds against VMI ... season-high 12 points vs. UMKC ... shooting 62.6 percent from the field.
- Lamont West: Redshirted last season ... scored seven points and had eight rebounds in his first collegiate game against Mount St. Mary's ... had 12 points against Mississippi Valley State and 13 points against New Hampshire ... scored eight points, all in the second half, at Virginia ... scored nine points on 3-of-3 from 3-point range at Oklahoma State ... had 10 points at Texas Tech ... shooting 80.6 percent from the free throw line.

WVU's 1,000 Point Scorers

WWU 5 1,000	Γυπι	JUUUU
Player	Years	Points
Jerry West	1958-60	2,309
Rod Hundley	1955-57	2,180
Da'Sean Butler	2007-10	2.095
Wil Robinson	1970-72	1.850
Kevin Jones	2009-12	1.822
Greg Jones	1980-83	1.797
Rod Thorn	1961-63	1.785
Kevin Pittsnogle	2003-06	1.708
Lowes Moore	1976-80	1.696
Ron Williams	1966-68	1.687
Chris Brooks	1988-91	1.661
Pervires Greene	1991-94	1.655
Damian Owens	1995-98	1.616
Darryl Bryant	2009-12	1.590
Warren Baker	1973-76	1,556
Mark Workman	1950-52	1.553
Lester Rowe	1982-85	1.524
Dale Blaney	1982-86	1.520
Darryl Prue	1986-89	1.426
Alex Ruoff	2006-09	1.420
Ricky Robinson	1991-94	1.373
Russel Todd	1980-83	1.350
Tracy Shelton	1989-93	1.316
Maurice Robinson	1975-78	1.307
Steve Berger	1987-90	1.262
Juwan Staten	2013-15	1.260
Chris Leonard	1989-92	1,235
Marcus Goree	1997-00	1.183
Marsalis Basev	1991-94	1,168
Seldon Jefferson	1995-97	1,168
Chris Moss	1999-02	1.167
Jim McCormick	1961-63	1.156
Mike Boyd	1991-94	1.136
Devin Williams	2014-16	1.134
Eddie Becker	1952-54	1.127
Bob Smith	1957-59	1,127
Bob Hummell	1968-70	1.117
Herbie Brooks	1986-89	1.105
Tom Lowry	1962-64	1.104
Lloyd Sharrar	1956-58	1,101
Tyrone Sally	2002-05	1.092
Lionel Armstead	1999-02	1.083
Dave Reaser	1966-68	1.071
Johannes Herber	2003-06	1.069
Drew Schifino	2002-04	1.048
Lee Patrone	1959-61	1.028
Tony Robertson	1976-77	1.026
Fred Schaus	1947-49	1.009
Patrick Beilein	2003-06	1.001
Leland Byrd	1944-48	1.000
		,,

Latest NCAA Statistics

Scoring Offense	8th
Scoring Defense	43rd
Assists	6th
Field Goal Percentage	38th
Field Goal Percentage Defense	
3-Point Field Goals Per Game	147th
3-Point Field Goal Percentage	123rd
3-Point Field Goal Percentage Defense	130th
Blocked Shots	
Steals	
Turnovers Per Game	40th
Turnover Margin	1st
Assist Turnover Ratio	7th
Free Throw Attempts	12th
Free Thows Made	47th
Free Throw Percentage	283rd
Total Steals	1st
Offensive Rebounds	3rd
Turnovers Forced	1st

Steals

Stears	
Jevon Carter	5th
Tarik Phillip	121st
Assist Turnover Ratio	
Jevon Carter	
Nathan Adrian	90th
Offensive Rebounds Per Game	
Nathan Adrian	
Blocked Shots Per Game	
Sagaba Konate	109th
Assists Per Game	
Jevon Carter	85th



Associated Press Poll

Rank	Team	Points	Previous
1	Gonzaga	1,594	3
2	Baylor	1,504	5
3	Kansas	1,503	2
4	Villanova	1,479	1
5	Arizona	1,387	7
6	Louisville	1,237	13
7	West Virginia	1,101	18
8	Kentucky	1,083	4
9	Virginia	1,061	12
10	Wisconsin	1,058	15
11	UCLA	993	8
12	North Carolina	965	9
13	Oregon	863	10
14	Cincinnati	756	19
15	Florida State	727	6
16	Butler	717	11
17	Maryland	518	22
18	Saint Mary's	409	21
19	South Carolina	384	23
20	Notre Dame	363	14
21	Duke	339	17
22	Creighton	307	16
23	Purdue	264	20
24	Florida	213	25
25	Northwestern	106	NR

USA Today Coaches Poll

Rank	Team	Points	Previous
1	Gonzaga	785	3
2	Kansas	749	1
3	Baylor	720	5
4	Villanova	719	2
5	Arizona	672	9
6	Kentucky	583	4
7	Louisville	525	14
8	UCLA	518	7
9	Wisconsin	509	15
10	North Carolina	499	6
11	Virginia	470	13
12	West Virginia	457	18
13	Oregon	451	10
14	Cincinnati	360	19
15	Butler	328	11
16	Florida State	321	8
17	Maryland	253	23
18	Notre Dame	228	12
19	Saint Mary's	214	21
20	South Carolina	191	24
21	Duke	165	17
22	Creighton	159	16
23	Florida	137	25
24	Purdue	106	20
25	Xavier	97	22

Tracking The Mountaineers

Date	Associated Press	USA Today Coaches
Preseason	20	18
November 14	19	19
November 21	19	17
November 28	25	19
December 5	15	16
December 12	12	13
December 19	11	12
December 26	11	12
January 2	7	7
January 9	10	9
January 16	7	8
January 23	18	18
January 30	7	12

Pronunciation Guide

First Names	
Elijah	uh-LIE-juł
Esa	É-sa
	Je-vohr
Lamont	luh-MAAN1
Maciei	MAH-cha
Sagaba	SAG-uh-buh
Tarik	
Last Names	
Ahmad	AAh-muhc
Konate	
Routt	Route

More Team Assists

•

•

•

- The Mountaineers have won 72 of their last 102 conference games at the WVU Coliseum.
- West Virginia is 102-26 in non-conference regular season games under Bob Huggins, including a 57-4 mark at home.
 - West Virginia is 91-6 at home against non-conference teams in the last 14 years, including 72 of its last 76.
- West Virginia is 133-32 against non-conference teams in regular season games in the last 14 seasons.
- WVU has won 118 of its last 147 non-conference games and 123 of its last 153 non-league contests (includes postseason).
- West Virginia is 115-31 at the WVU Coliseum under Bob Huggins, including a 59-27 mark in league games.
- WVU is 524-151 (.781) all-time at the WVU Coliseum and 156-37 at the WVU Coliseum in the last 13 seasons.
- Under Bob Huggins at the WVU Coliseum, WVU is averaging 81.0 ppg while holding its opponents to 62.4 ppg.
- Bob Huggins has made 22 Division I NCAA Tournament appearances.
- West Virginia made its 27th appearance in the NCAA Championship in 2015-16.
- Last season, WVU made its seventh NCAA apperance in the last nine years and ninth appearance in the last 12 years.
- WVU has made 12 postseason appearances in the last 13 years, including the NCAA Final Four in 2010.
- WVU has reached the Sweet 16 in six of its last 11 NCAA appearances: (2015, 2010, 2008, 2006, 2005 and 1998).
- West Virginia's basketball staff has 65 years of Division I head coaching experience.

Carter, Miles Jr. Earn All-Big 12 Honors

- Junior guards Jevon Carter and Daxter Miles Jr. were named to the Preseason All-Big 12 Honorable Mention team. The two Mountaineers were two of the 10 Big 12 Conference players earning preseason recognition.
- Carter started all 35 games a year ago and finished fourth in the Big 12 in steals and 11th in assists.
- Carter earned a spot on the All-Big 12 Defensive Team as a freshman and as a sophomore.
- Miles Jr. averaged 9.4 points per game, with 40 made 3-point field goals.
- He finished 11th in the Big 12 in steals per game a year ago.

Press Virginia

- Press Virginia is back in full swing for the Mountaineers for the third season in a row.
- West Virginia forced a school record 40 turnovers against Manhattan.
- All but five Mountaineer opponents have had at least 18 miscues this year, including three with more than 30.
- WVU has 15 or more steals eight times this season.
- The Mountaineers are forcing their opponents to turn it over on 29.9 percent of their possessions, tops in the country.
- In 2014-15, the Mountaineers led the country in forced turnovers, steals and offensive rebounds. Last season, West Virginia led the country in forced turnovers.
- WVU outrebounded its opponents on the offensive glass 575 to 312 in 2014-15 and 558 to 306 last season.
- WVU forced 30 or more turnovers in three games last season. WVU had at least seven steals in all but six games and forced 14 or more turnovers in all but five games.

WVU To Open 2017-18 Season in Germany

- West Virginia will open its 2017-18 basketball season in Germany against Texas A&M at Ramstein Air Base.
- The event is part of the Armed Forces Classic a series of Division I men's basketball college games that are televised from United States military bases around Veteran's Day as a morale event for service members.
- WVU and Texas A&M will meet on Nov. 10, 2017, and it will be televised by ESPN.

WVU Coliseum Renovations

- The 46-year-old WVU Coliseum received a \$23-million facelift in 2016.
- The concession stands doubled from 21 points of sale in the past to 40 points of sale.
- The concourse level is adorned with new graphics, more color and easily recognizable signage to help fans to get to their seating locations more rapidly.
- Twelve new Daktronics LED boards have been added inside the inner bowl to add more color to the arena.
- Forty-three high definition television monitors have been added throughout the concourse.
- There have been 140 more toilets and three restrooms added in the concouse.
- As part of a private gift of \$1.3 million, WVU's locker room and hallway received a signifant makover.
- Phase two of the Coliseum project will involve seating improvements to the arena's interior and will start at the conclusion of the 2016-17 basketball season.

Huggins Announces Recruiting Class

- Coach Bob Huggins inked five student-athletes to letters of intent during the November signing period.
- Teddy Allen, a 6-foot-5 wing from Mesa, Arizona, currently attends Boys Town High in Omaha, Nebraska.
- Derek Culver, a 6-foot-10 forward from Boardman, Ohio, currenty attends Warren G. Harding High.
- Wesley Harris, a 6-foot-8 forward from Jackson, Mississippi, currently attends Lawson State Community College in Birmingham, Alabama. He attended high school at Callaway High.
- D'Angelo Hunter, a 6-foot-7 wing from Louisville, Kentucky, currently attends Navarro College in Corsicana, Texas. He attended high school at Pleasure Ridge Park High.
- Brandon Knapper, a 6-foot-1 guard from South Charleston, West Virginia, currently attends Hargrave Military Academy in Chatham, Virginia. He attended high school at South Charleston High.





Record Book

Season Team Points Season 1960 1971 2017 1991 1967 1958 1972 1966 1961 1962 Season Team FG Per Season	PPG 89.52 88.68 87.76 87.32 87.21 86.89 86.75 86.54 86.11 85.40
1989	51.42
1983	49.31
1982	49.24
1991	49.00
1985	48.71
1984	48.25
1976	48.04
1986	48.03
1977	47.99
2017	47.77
1978	47.59
1997	47.43
1979	47.30
1999	47.07
1996	46.88
Season Team Steal A	Iverage
Season	SPG
1998	12.33
2017	11.80
1953	10.74
2015	10.32
1991	9.97
1997	9.80
2016	9.39
1989	9.39
1952	9.11
1994	9.03
Season Assist-to-Tuk	rnover Ratio
Player	Season
Darris Nichols	2006
Darris Nichols	2007
J.D. Collins	2006
Darris Nichols	2008
Juwan Staten	2014
Daxter Miles Jr.	2017
Johannes Herber	2006
Jevon Carter	2017
Dana Perno	1979
Jim Sottile	1952
Season Steals Player Damian Owens Greg Jones Elton Scott Jarrod West Greg Jones Alex Ruoff Steve Berger Darryl Prue Jevon Carter Darryl Prue Damian Owens Jevon Carter Mike Boyd Mike Gansey Jevon Carter	Season 1998 1983 1999 1988 2007 1989 1988 2015 1987 1987 1997 2017 1991 2006 2016
Season Steals Per Ge	ame
Player	Season
Jevon Carter	2017
Damian Owens	1998
Greg Jones	1983
Elton Scott	1999
Jarod West	1998
Steve Berger	1989
Greg Jones	1981
Mike Boyd	1991
Darryl Prue	1987
Damian Owens	1997

Career Offensive Rel		
Player	Years	Off. Reb.
Kevin Jones Chris Brooks	2009-12 1988-91	450 320
Pervires Greene	1991-94	304
Ricky Robinson	1991-94	304
Devin Williams	2014-16	299
Chris Moss Marcus Goree	1999-02 1997-00	292 284
Da'Sean Butler	2007-10	270
Damian Owens	1995-98	266
Darryl Prue	1986-89	230
Wellington Smith	2007-10 2014-16	222 218
Jonathan Holton Nathan Adrian	2014-16 2014-	210
Brent Solheim	1995-98	206
John Flowers	2008-11	195
Devin Ebanks	2009-10	192
Career 3-Point FG Ma	da	
Player	Years	3-FGM
Alex Ruoff	2006-09	261
Kevin Pittsnogle	2003-06	253
Patrick Beilein	2003-06	242
Da'Sean Butler Chris Leonard	2007-10 1989-92	205 200
Darryl Bryant	2009-12	197
Frank Young	2004-07	187
Lionel Armstead	1999-02	186
Marsalis Basey	1991-94	169
Steve Berger	1987-90	145
Tracy Shelton Johannes Herber	1989-93 2003-06	139 135
Seldon Jefferson	1995-97	133
Eron Harris	2013-14	133
Darris Nichols	2005-08	127
Jevon Carter	2015-	126
Mike Gansey Kevin Jones	2005-06 2009-12	119 110
Jarrod West	1995-98	108
Daxter Miles Jr.	2015-	106
Cyrus Jones	1995-96	106
Tyrone Sally	2002-05	103
Casey Mitchell Nathan Adrian	2010-11 2014-	93 92
Terry Henderson	2013-14	89
Career Steals		<i>a</i> . 1
Player	Years	Steals
Player Greg Jones	1980-83	251
Player Greg Jones Damian Owens		
Player Greg Jones	1980-83 1995-98 1986-89 1987-90	251 244
Player Greg Jones Damian Owens Darryl Prue Steve Berger Mike Boyd	1980-83 1995-98 1986-89 1987-90 1991-94	251 244 230 214 205
Player Greg Jones Damian Owens Darryl Prue Steve Berger Mike Boyd Jevon Carter	1980-83 1995-98 1986-89 1987-90 1991-94 2015-	251 244 230 214 205 190
Player Greg Jones Damian Owens Darryl Prue Steve Berger Mike Boyd Jevon Carter Alex Ruoff	1980-83 1995-98 1986-89 1987-90 1991-94 2015- 2006-09	251 244 230 214 205 190 189
Player Greg Jones Damian Owens Darryl Prue Steve Berger Mike Boyd Jevon Carter Alex Ruoff Marsalis Basey	1980-83 1995-98 1986-89 1987-90 1991-94 2015-	251 244 230 214 205 190 189 182
Player Greg Jones Damian Owens Darryl Prue Steve Berger Mike Boyd Jevon Carter Alex Ruoff	1980-83 1995-98 1986-89 1987-90 1991-94 2015- 2006-09 1991-94	251 244 230 214 205 190 189
Player Greg Jones Damian Owens Darryl Prue Steve Berger Mike Boyd Jevon Carter Alex Ruoff Marsalis Basey Tracy Shelton Johannes Herber	1980-83 1995-98 1986-89 1987-90 1991-94 2015- 2006-09 1991-94 1989-93 2003-06	251 244 230 214 205 190 189 182 159
Player Greg Jones Damian Owens Darryl Prue Steve Berger Mike Boyd Jevon Carter Alex Ruoff Marsalis Basey Tracy Shelton Johannes Herber Career Steals Per Gal	1980-83 1995-98 1986-89 1987-90 1991-94 2015- 2006-09 1991-94 1989-93 2003-06 me	251 244 230 214 205 190 189 182 159 158
Player Greg Jones Damian Owens Darryl Prue Steve Berger Mike Boyd Jevon Carter Alex Ruoff Marsalis Basey Tracy Shelton Johannes Herber Career Steals Per Gap Player	1980-83 1995-98 1986-89 1987-90 1991-94 2015- 2006-09 1991-94 1989-93 2003-06 me Years	251 244 230 214 205 190 189 182 159 158 SPG
Player Greg Jones Damian Owens Darryl Prue Steve Berger Mike Boyd Jevon Carter Alex Ruoff Marsalis Basey Tracy Shelton Johannes Herber Career Steals Per Gar Player Damian Owens	1980-83 1995-98 1986-89 1987-90 1991-94 2015- 2006-09 1991-94 1989-93 2003-06 me	251 244 230 214 205 190 189 182 159 158
Player Greg Jones Damian Owens Darryl Prue Steve Berger Mike Boyd Jevon Carter Alex Ruoff Marsalis Basey Tracy Shelton Johannes Herber Career Steals Per Gal Player Damian Owens Jevon Carter Greg Jones	1980.83 1995.98 1986.89 1987.90 1991.94 2 2015 - 2 205 - 2006.09 1991.94 1989.93 2003.06 me Years 1995.98 2 015 - 1980.83	251 244 230 190 189 182 159 158 SPG 2.10 2.09 2.06
Player Greg Jones Damian Owens Darryl Prue Steve Berger Mike Boyd Jevon Carter Alex Ruoff Marsalis Basey Tracy Shelton Johannes Herber Career Steals Per Gal Player Damian Owens Jevon Carter Greg Jones Mike Boyd	1980-83 1995-98 1986-89 1987-90 2015- 2006-09 1991-94 1989-93 2003-06 me Years 1995-98 2015- 1980-83 1991-94	251 244 230 214 205 190 189 182 159 158 SPG 2.10 2.09 2.06 1.86
Player Greg Jones Damian Owens Darryl Prue Steve Berger Mike Boyd Jevon Carter Alex Ruoff Marsalis Basey Tracy Shelton Johannes Herber Career Steals Per Gal Player Damian Owens Jevon Carter Greg Jones Mike Boyd Jonathan Hargett	1980-83 1995-98 1986-89 1987-90 1991-94 2015- 2006-09 1991-94 1989-93 2003-06 me Years 1995-98 2015- 1995-98 2015- 1992-94 2002	251 244 230 214 205 190 189 189 182 159 158 SPG 2.10 2.09 2.06 1.86 1.85
Player Greg Jones Damian Owens Darryl Prue Steve Berger Mike Boyd Jevon Carter Alex Ruoff Marsalis Basey Tracy Shelton Johannes Herber Career Steals Per Gai Player Damian Owens Jevon Carter Greg Jones Mike Boyd Jonathan Hargett Seldon Jefferson	1980.83 1995.98 1986.89 1987.90 2015- 2006.09 1991.94 1989.93 2003.06 me Years 1995.98 2015- 1980.83 1991.94 2012- 1980.83 1991.94 2002	251 244 230 214 205 190 189 182 159 158 SPG 2.10 2.09 2.06 1.85 1.85 1.82
Player Greg Jones Damian Owens Darryl Prue Steve Berger Mike Boyd Jevon Carter Alex Ruoff Marsalis Basey Tracy Shelton Johannes Herber Career Steals Per Gan Player Damian Owens Jevon Carter Greg Jones Mike Boyd Jonathan Hargett Seldon Jefferson Darryl Prue	1980-83 1995-98 1986-89 1987-90 2015- 2006-09 1991-94 1989-93 2003-06 me Years 1995-98 2015- 1980-83 1991-94 2002 1995-97 1995-97	251 244 230 214 205 190 189 189 182 159 158 SPG 2.10 2.09 2.06 1.86 1.85 1.82 1.81
Player Greg Jones Damian Owens Darryl Prue Steve Berger Mike Boyd Jevon Carter Alex Ruoff Marsalis Basey Tracy Shelton Johannes Herber Career Steals Per Gai Player Damian Owens Jevon Carter Greg Jones Mike Boyd Jonathan Hargett Seldon Jefferson	1980.83 1995.98 1986.89 1987.90 2015- 2006.09 1991.94 1989.93 2003.06 me Years 1995.98 2015- 1980.83 1991.94 2012- 1980.83 1991.94 2002	251 244 230 214 205 190 189 182 159 158 SPG 2.10 2.09 2.06 1.85 1.85 1.82
Player Greg Jones Damian Owens Darryl Prue Steve Berger Mike Boyd Jevon Carter Alex Ruoff Marsalis Basey Tracy Shelton Johannes Herber Career Steals Per Gal Player Damian Owens Jevon Carter Greg Jones Mike Boyd Jonathan Hargett Seldon Jefferson Darryl Prue Steve Berger	1980-83 1995-98 1986-89 1987-90 1991-94 2015- 2006-09 1991-94 1989-93 2003-06 me Years 1995-98 2015- 1995-98 2015- 1995-98 2015- 1995-97 1995-97 1986-89 1997-90	251 244 230 214 205 190 189 182 159 158 SPG 2.10 2.06 1.86 1.85 1.82 1.85 1.82 1.81 1.75
Player Greg Jones Damian Owens Darinal Owens Darryl Prue Steve Berger Mike Boyd Jevon Carter Alex Ruoff Marsalis Basey Tracy Shelton Johannes Herber Career Steals Per Gai Player Damian Owens Jevon Carter Greg Jones Mike Boyd Jonathan Hargett Seldon Jefferson Darryl Prue Steve Berger Mike Gansey Elton Scott	1980-83 1995-98 1986-89 1987-90 1991-94 2015- 2006-09 1991-94 1989-93 2003-06 me Years 1995-98 2015- 1980-83 1991-94 2002 1995-97 1986-89 1986-89 1987-90 2005-06 1998-99	251 244 230 214 205 190 189 182 159 158 SPG 2.10 2.09 2.06 1.85 1.85 1.82 1.82 1.82 1.82 1.82 1.82 1.82
Player Greg Jones Damian Owens Darinal Owens Darryl Prue Steve Berger Mike Boyd Jevon Carter Alex Ruoff Marsalis Basey Tracy Shelton Johannes Herber Career Steals Per Gar Player Damian Owens Jevon Carter Greg Jones Mike Boyd Jonathan Hargett Seldon Jefferson Darryl Prue Steve Berger Mike Gansey Elton Scott	1980-83 1995-98 1986-89 1987-90 1991-94 2015- 2006-09 1991-94 1989-93 2003-06 me Years 1995-98 2015- 1980-83 1991-94 2002 1995-97 1986-89 1986-89 1987-90 2005-06 1998-99	251 244 230 214 205 190 189 182 159 158 SPG 2.10 2.09 2.06 1.85 1.85 1.82 1.82 1.82 1.82 1.82 1.82 1.82
Player Greg Jones Damian Owens Damian Owens Darryl Prue Steve Berger Mike Boyd Jevon Carter Alex Ruoff Marsalis Basey Tracy Shelton Johannes Herber Career Steals Per Gal Player Damian Owens Jevon Carter Greg Jones Mike Boyd Jonathan Hargett Seldon Jefferson Darryl Prue Steve Berger Mike Gansey Elton Scott Career Games Player Player Da Sean Butler	1980-83 1995-98 1986-89 1987-90 2015- 2006-09 1991-94 1989-93 2003-06 me Years 1995-98 2015- 1980-83 1991-94 2002 1995-97	251 244 230 214 205 190 189 189 182 159 158 158 158 2.10 2.09 2.06 1.86 1.85 1.82 1.81 1.75 1.75 1.70
Player Greg Jones Damian Owens Darinal Owens Darryl Prue Steve Berger Mike Boyd Jevon Carter Alex Ruoff Marsalis Basey Tracy Shelton Johannes Herber Career Steals Per Gar Player Damian Owens Jevon Carter Greg Jones Mike Boyd Jonathan Hargett Seldon Jefferson Darryl Prue Steve Berger Mike Gansey Elton Scott Career Games Player Player Da'Sean Butter Joe Mazzulla	1980.83 1995.98 1987.90 1991.94 2 2015 - 2 2015 - 2006.09 1991.94 1989.93 2003.06 me Years 1995.98 2 2015 - 1980.83 1991.94 2002 1995.97 1986.89 1997.90 2005.06 1998.99 Years 2007.10 2007.10 2007.10 2007.10	251 244 230 214 205 190 189 182 159 158 SPG 2.10 2.09 2.06 1.85 1.85 1.85 1.85 1.82 1.81 1.82 1.81 1.75 1.75 1.70 GP 146 145
Player Greg Jones Damian Owens Darian Owens Darryl Prue Steve Berger Mike Boyd Jevon Carter Alex Ruoff Marsalis Basey Tracy Shelton Johannes Herber Career Steals Per Gar Player Damian Owens Jevon Carter Greg Jones Mike Boyd Jonathan Hargett Seldon Jefferson Daryl Prue Steve Berger Mike Gansey Elton Scott Career Games Player Dasean Butler Joe Mazzulla John Flowers	1980-83 1995-98 1986-89 1987-90 1991-94 2015- 2006-09 1991-94 1989-93 2003-06 Wears 1989-93 2003-06 Wears 1995-98 2015- 1980-83 1991-94 2002 1995-97 1986-89 1986-89 1986-89 1986-89 1986-89 1987-90 2005-06 1998-99 Years 2007-10 2007-10 2007-11 2008-11	251 244 230 214 205 190 189 182 159 158 159 158 2.10 2.09 2.06 1.86 1.85 1.82 1.82 1.81 1.75 1.70 GP 145 142
Player Greg Jones Damian Owens Darryl Prue Steve Berger Mike Boyd Jevon Carter Alex Ruoff Marsalis Basey Tracy Shelton Johannes Herber Career Steals Per Gal Player Damian Owens Jevon Carter Greg Jones Mike Boyd Jonathan Hargett Seldon Jefferson Darryl Prue Steve Berger Mike Gansey Elton Scott Career Games Player Player Da'Sean Butler Joe Mazzulla John Flowers Darris Nichols	1980-83 1995-98 1986-89 1987-90 2015- 2006-09 1991-94 1989-93 2003-06 TRE Years 1995-98 2015- 1980-83 1991-94 2002 1995-97 1995-97 1995-97 1995-97 1995-97 1995-97 1995-97 1995-97 1995-97 1995-97 1995-97 1995-97 1995-97 1995-97 1995-97 1995-98 2015- 1980-83 1997-90 2005-06 1998-99 Years 2007-10 2007-10 2007-10 2007-10 2005-08	251 244 230 214 205 190 189 182 159 158 SPG 2.10 2.09 2.06 1.85 1.85 1.85 1.85 1.82 1.81 1.82 1.81 1.75 1.75 1.70 GP 146 145
Player Greg Jones Damian Owens Darnian Owens Darryl Prue Steve Berger Mike Boyd Jevon Carter Alex Ruoff Marsalis Basey Tracy Shelton Johannes Herber Career Steals Per Gar Player Damian Owens Jevon Carter Greg Jones Mike Boyd Jonathan Hargett Seldon Jefferson Darryl Prue Steve Berger Mike Gansey Elton Scott Career Games Player Dasean Butler Joe Mazzulla John Flowers	1980-83 1995-98 1987-90 1991-94 2015- 2006-09 1991-94 1989-93 2003-06 Wears 1989-93 2003-06 Wears 1995-98 2015- 1980-83 1991-94 2002 1995-97 1986-89 1987-90 2005-06 1998-99 Years 2007-10 2	251 244 230 214 205 190 189 182 159 158 159 158 2.10 2.09 2.06 1.85 1.82 1.81 1.75 1.70 GP 145 145 145 142 141 142 141 140 139
Player Greg Jones Damian Owens Darryl Prue Steve Berger Mike Boyd Jevon Carter Alex Ruoff Marsalis Basey Tracy Shelton Johannes Herber Career Steals Per Gal Player Damian Owens Jevon Carter Greg Jones Mike Boyd Jonathan Hargett Seldon Jefferson Darryl Prue Steve Berger Mike Gansey Elton Scott Career Games Player Player Da'Sean Butler Joe Mazzulla John Flowers Darris Nichols Wellington Smith Kevin Jones Darryl Drues	1980-83 1995-98 1986-89 1987-90 2015- 2006-09 1991-94 1989-93 2003-06 TRE Years 1995-98 2015- 1980-83 1991-94 2002 1995-97 1986-89 1995-97 1986-89 1995-97 1986-89 1997-90 2005-06 1998-99 Years 2007-10 2007-10 2007-10 2005-08 2007-10 2009-12 2009-12	251 244 230 214 205 190 189 189 182 159 158 158 SPG 2.10 2.09 2.06 1.86 1.85 1.82 1.81 1.75 1.75 1.70 GP 142 141 142 141 140 139 135
Player Greg Jones Damian Owens Darinal Owens Darinal Owens Darryl Prue Steve Berger Alex Ruoff Marsalis Basey Tracy Shelton Johannes Herber Career Steals Per Gar Player Damian Owens Jevon Carter Greg Jones Mike Boyd Jonathan Hargett Seldon Jefferson Darryl Prue Steve Berger Mike Gansey Elton Scott Career Games Player Player DaSean Butter Joe Mazzulla John Flowers Darris Nichols Wellington Smith Kevin Jones Darryl Bryant Gary Bryant Gary Browne	1980-83 1995-98 1987-90 1991-94 2015 - 2006-09 1991-94 1989-93 2003-06 TRE Years 1995-98 2015 - 1980-83 1991-94 2002 1995-97 1986-89 1997-97 1986-89 1997-90 2005-06 1998-99 Years 2007-10 2007-10 2007-10 2007-10 2007-10 2007-10 2007-10 2007-10 2007-10 2007-10 2007-10 2007-10 2007-10 2007-12	251 244 230 214 205 190 189 182 159 158 2.10 2.09 2.06 1.85 1.85 1.85 1.85 1.82 1.85 1.85 1.85 1.85 1.85 1.85 1.82 1.81 1.75 1.75 1.70 GP 146 145 145 145 142 141 140 135 129
Player Greg Jones Damian Owens Damian Owens Darvil Prue Steve Berger Mike Boyd Jevon Carter Alex Ruoff Marsalis Basey Tracy Shelton Johannes Herber Career Steals Per Gai Player Damian Owens Jevon Carter Greg Jones Mike Boyd Jonathan Hargett Seldon Jefferson Daryl Prue Steve Berger Mike Gansey Elton Scott Career Games Player Player Da Sean Butler Joe Mazzulla John Flowers Daris Nichols Wellington Smith Kevin Jones Daryl Bryant Gary Browne Johannes Herber	1980-83 1995-98 1987-90 1991-94 2015- 2006-09 1991-94 1989-93 2003-06 me Years 1995-98 2015- 1980-83 1991-94 2002 1995-97 1986-89 1995-97 1986-89 1995-97 1986-89 1995-97 1986-89 1997-90 2002-06 1998-99 Years 2007-10 2007-10 2007-10 2007-10 2007-10 2009-12 2009-12 2003-06	251 244 230 214 205 190 189 182 159 158 SPG 2.10 2.09 2.06 1.85 1.85 1.82 1.81 1.75 1.70 GP 145 145 145 145 145 142 141 140 139 135 129 128
Player Greg Jones Damian Owens Darryl Prue Steve Berger Mike Boyd Jevon Carter Alex Ruoff Marsalis Basey Tracy Shelton Johannes Herber Career Steals Per Gal Player Damian Owens Jevon Carter Greg Jones Mike Boyd Jonathan Hargett Seldon Jefferson Darryl Prue Steve Berger Mike Gansey Elton Scott Career Games Player Dasean Butler Joe Mazzulla John Flowers Darris Nichols Wellington Smith Kevin Jones Darryl Bryant Gary Browne Johanes Herber Patrick Beilein	1980-83 1995-98 1986-89 1987-90 2015- 2006-09 1991-94 1989-93 2003-06 TRE Years 1995-98 2015- 1995-98 2015- 1995-98 2015- 1995-97 1986-83 1991-94 2002 1995-97 1986-89 1987-90 2005-06 1998-99 Years 2007-10 2007-10 2007-10 2007-10 2009-12 2009-12 2009-12 2003-06 2003-06	251 244 230 214 205 190 189 182 159 158 SPG 2.10 2.09 2.06 1.85 1.85 1.85 1.85 1.85 1.85 1.85 1.85
Player Greg Jones Damian Owens Damian Owens Darvil Prue Steve Berger Mike Boyd Jevon Carter Alex Ruoff Marsalis Basey Tracy Shelton Johannes Herber Career Steals Per Gai Player Damian Owens Jevon Carter Greg Jones Mike Boyd Jonathan Hargett Seldon Jefferson Daryl Prue Steve Berger Mike Gansey Elton Scott Career Games Player Player Da Sean Butler Joe Mazzulla John Flowers Daris Nichols Wellington Smith Kevin Jones Daryl Bryant Gary Browne Johannes Herber	1980-83 1995-98 1987-90 1991-94 2015- 2006-09 1991-94 1989-93 2003-06 me Years 1995-98 2015- 1980-83 1991-94 2002 1995-97 1986-89 1995-97 1986-89 1995-97 1986-89 1995-97 1986-89 1997-90 2002-06 1998-99 Years 2007-10 2007-10 2007-10 2007-10 2007-10 2009-12 2009-12 2002-15 2003-06	251 244 230 214 205 190 189 189 189 189 189 189 189 188 210 2.09 2.06 1.86 1.85 1.82 1.81 1.75 1.75 1.70 GP 142 141 142 141 140 139 135 128 128
Player Greg Jones Damian Owens Darryl Prue Steve Berger Mike Boyd Jevon Carter Alex Ruoff Marsalis Basey Tracy Shelton Johannes Herber Career Steals Per Gat Player Damian Owens Jevon Carter Greg Jones Mike Boyd Jonathan Hargett Seldon Jefferson Darryl Prue Steve Berger Mike Gansey Elton Scott Career Games Player DaSean Butler Joe Mazzulla John Flowers Darryl Bryant Gary Browne Johanes Herber Patrick Beilein Kevin Jones Darryl Bryant Gary Browne Johanes Herber Patrick Beilein Kevin Pittsnogle J.D. Collins	1980-83 1995-98 1986-89 1987-90 1991-94 2015- 2006-09 1991-94 1989-93 2003-06 TRE Years 1995-98 2015- 1995-98 2015- 1998-83 1991-94 2002 1995-97 1986-83 1997-90 2005-06 1998-99 Years 2007-10 2007-10 2007-10 2007-11 2008-11 2008-08 2007-10 2009-12 2009-12 2009-12 2009-12 2003-06 2003-	251 244 230 214 205 190 189 189 189 189 185 159 158 158 210 2.09 2.06 1.86 1.85 1.82 1.81 1.75 1.75 1.70 145 142 141 142 141 140 139 135 128 128 128 128 128 128 128 128 128 128
Player Greg Jones Damian Owens Damian Owens Darryl Prue Steve Berger Mike Boyd Jevon Carter Alex Ruoff Marsalis Basey Tracy Shelton Johannes Herber Career Steals Per Gal Player Damian Owens Jevon Carter Greg Jones Mike Boyd Jonathan Hargett Seldon Jefferson Darryl Prue Steve Berger Mike Gansey Elton Scott Career Games Played Player Da'Sean Butter Joe Mazzulla John Flowers Darris Nichols Wellington Smith Kevin Jones Darryl Bryant Gary Browne Johannes Herber Patrick Beilein Kevin Pittsnogle J.D. Collins Darryl Prue Alex Ruoff	1980.83 1995.98 1987.90 1987.90 1991.94 2015- 2006.09 1991.94 1989.93 2003.06 me Years 1995.98 2015- 1980.83 1991.94 2002 1995.97 1980.83 1991.94 2002 1995.97 1987.90 2005.06 1998.99 Years 2007.10 2007.11 2008.11 2009.20 2009.12 2001.15 2003.06 2003.06 2003.06 2003.06 2003.06 2003.06 2003.06 2003.06 2003.06 2003.06 2003.06 2003.06 2003.06 2003.06 2003.06 2003.06 2003.06 <	251 244 230 214 205 190 189 182 159 158 SPG 2.10 2.09 2.06 1.85 1.85 1.85 1.85 1.85 1.85 1.85 1.85
Player Greg Jones Damian Owens Damian Owens Dariyl Prue Steve Berger Mike Boyd Jevon Carter Alex Ruoff Marsalis Basey Tracy Shelton Johannes Herber Career Steals Per Gar Player Damian Owens Jevon Carter Greg Jones Mike Boyd Jonathan Hargett Seldon Jefferson Daryl Prue Steve Berger Mike Gansey Elton Scott Career Games Played Player Da'sean Butler Joe Mazzulla John Flowers Daris Nichols Wellington Smith Kevin Jones Daryl Bryant Gary Browne Johannes Herber Patrick Beilein Kevin Pitsongle JD. Collins Daryl Prue Alex Ruoff Nathan Adrian	1980.83 1995.98 1987.90 1997.94 2015- 2006.09 1991.94 1989.93 2003.06 me Years 1995.98 2015- 2015- 203.06 me Years 2002 1995.97 1995.97 1995.97 1995.97 1995.97 1995.97 1995.99 Years 2007-10 2007-11 2008-11 2007-10 2009-12 2007-10 2009-12 2009-12 2009-12 2009-12 2003-06 2003-06 2003-06 2003-06 2003-06 2003-06 2003-06 2003-06 2003-06 2003-06 2004-17	251 244 230 214 205 190 189 182 159 158 SPG 2.10 2.09 2.06 1.86 1.85 1.82 1.81 1.75 1.70 GP 145 145 145 145 145 142 141 140 139 135 129 128 128 128 128 128 128 128 128 128 128
Player Greg Jones Damian Owens Damian Owens Darryl Prue Steve Berger Mike Boyd Jevon Carter Alex Ruoff Marsalis Basey Tracy Shelton Johannes Herber Career Steals Per Gal Player Damian Owens Jevon Carter Greg Jones Mike Boyd Jonathan Hargett Seldon Jefferson Darryl Prue Steve Berger Mike Gansey Elton Scott Career Games Played Player DaSean Butter Joe Mazzulla John Flowers Darris Nichols Wellington Smith Kevin Jones Darryl Bryant Gary Browne Johannes Herber Patrick Beilein Kevin Pittsnogle J.D. Collins Darryl Prue Alex Ruoff	1980.83 1995.98 1987.90 1987.90 1991.94 2015- 2006.09 1991.94 1989.93 2003.06 me Years 1995.98 2015- 1980.83 1991.94 2002 1995.97 1980.83 1991.94 2002 1995.97 1987.90 2005.06 1998.99 Years 2007.10 2007.11 2008.11 2009.20 2009.12 2001.15 2003.06 2003.06 2003.06 2003.06 2003.06 2003.06 2003.06 2003.06 2003.06 2003.06 2003.06 2003.06 2003.06 2003.06 2003.06 2003.06 2003.06 <	251 244 230 214 205 190 189 182 159 158 SPG 2.10 2.09 2.06 1.85 1.85 1.85 1.85 1.85 1.85 1.85 1.85



A/T Ratio 3.92 3.44 2.91 2.83 2.80 2.77 2.74 2.74 2.75 2.55 2.54

SPG 3.03 2.90 2.72 2.33 2.19 2.18 2.10 2.10 2.10

The Last Time ...

Team Scoring

West Virginia scored 100 or more points: 112 vs. UMKC (12/17/16) West Virginia scored 90 or more points: 92 at Oklahoma State (12/30/16) West Virginia scored 50 or less points: 49 vs. Texas (1/20/16) West Virginia scored 40 or less points: 39 vs. Kentucky (3/26/15) West Virginia shot 60 percent or better from the floor: 61.0 (36-of-59) vs. Auburn (12/5/07) West Virginia shot 50 percent or better from the floor: 55.0 (33-of-60) at Oklahoma State (12/30/16) West Virginia shot 70 percent or better from 3-point range: 70.0 (7-of-10) at TCU (2/9/13) West Virginia made 40 or more field goals: 41 vs. UMKC (12/17/16) West Virginia made 45 or more field goals: 45 vs. Maryland Eastern Shore (11/27/07) West Virginia made 10 or more 3-pointers: 11 vs. Texas A&M (1/28/17) West Virginia made 15 or more 3-pointers: 15 vs. New Hampshire (11/20/16) West Virginia made 30 or more free throws: 30 vs. Manhattan (11/28/16) Opponent scored 90 or more points: 91 by Kansas (3/2/13) Opponent scored 100 or more points: 105 by Wake Forest (3/19/05) Opponent scored less than 50 points: 37 by Western Carolina (12/7/16) Opponent scored less than 40 points: 37 by Western Carolina (12/7/16) Opponent shot 60 percent or better from the floor: 62.8 (27-of-43) by Virginia (12/8/15) Opponent shot 50 percent or better from the floor: 50.0 (28-of-56) by Kansas State (1/21/17) Opponent shot under 25 percent from the floor: 25.0 (13-of-52) by Bethune-Cookman (11/23/15) Opponent shot 60 percent or better from 3-point range: 60.0 (9-of-15) by Kansas (3/12/16) Opponent made 40 or more field goals: 40 by Massachusetts (1/27/95) Oppponent made 45 or more field goals: 46 by Notre Dame (1/25/78) Opponent made 10 or more 3-pointers: 10 by Texas A&M (1/28/17) Opponent made 15 or more 3-pointers: 15 by Villanova (1/8/06) Opponent made 30 or more free throws: 32 by Texas Tech (1/23/16)

Team Rebounding

West Virginia had 50 or more rebounds: 50 vs. TCU (2/13/16) West Virginia had 60 or more rebounds 62 vs. Loyola (12/2/13) Opponent had 50 or more rebounds: 51 by Kentucky (3/27/10)

Other Statistics West Virginia had 20 or more assists: 22 vs. Kansas (1/24/17) West Virginia had 25 or more assists: 29 vs. Mississippi Valley State (11/14/16) Virginia had 10 or more steals: West 11 vs. Texas A&M (1/28/17) West Virginia had 15 or more steals: 15 vs. Baylor (1/10/17) West Virginia had five or more blocked shots: 9 vs. Oklahoma (1/18/17) West Virginia had 10 or more blocked shots: 10 vs. Oakland (12/19/12) West Virginia had 20 or more turnovers: 20 vs. Kansas (3/12/16) Opponent had 20 or more assists: 22 by Iowa State (2/26/14) Opponent had 25 or more assists: 29 by Kansas (3/2/13) Opponent had 10 or more steals: 12 by Kansas State (1/21/17) Opponent had 15 or more steals: 16 by Stephen F. Austin (3/18/16) Opponent had five or more blocked shots: 7 by Texas A&M (1/28/17) Opponent had 10 or more blocked shots: 10 by Temple (11/25/16) Opponent had 25 or more turnovers: 29 by Baylor (1/10/17) National Rankings

West Virginia beat a Top 25 team at home: West Virginia 85, No. 2 Kansas 69 (1/24/17) West Virginia beat a Top 10 team at home: West Virginia 85, No. 2 Kansas 69 (1/24/17) West Virginia beat a Top 5 team at home: West Virginia 85, No. 2 Kansas 69 (1/24/17) West Virginia beat a No. 1 team at home: West Virginia 89, No. 1 Baylor 68 (1/10/17) West Virginia beat a Top 25 team away from home: West Virginia 66, No. 6 Virginia 57 (12/3/16) West Virginia beat a Top 10 team away from home: West Virginia 66, No. 6 Virginia 57 (12/3/16) West Virginia beat a No. I team away from home: West Virginia 94, No. 1 Duke 90 (2/27/66), Charleston, W.Va. West Virginia was ranked in the AP Top 25: No. 7 on Jan. 30. 2017 West Virginia was ranked in the AP Top 15: No 7 on Jan 30 2017 West Virginia was ranked in the AP Top 5: No. 5 on Feb. 8, 2010 West Virginia was ranked No. 1 by AP:

Played An Overtime Game: Oklahoma 89, West Virginia 87 (1/18/17) Played A Double-Overtime Game: West Virginia 87, Kansas State 83 (1/2/16) Played A Triple-Overtime Game:

Pitt 98, West Virginia 95 (2/12/10)

March 11, 1958

The Last Time ...

Individual Scoring West Virginia player scored 30 or more points: 31 by Devin Williams vs. Kansas (3/12/16) West Virginia player scored 35 or more points: 35 by Juwan Staten vs. Kansas State (2/1/14) West Virginia player scored 40 or more points: 43 by Da'Sean Butler vs. Villanova (2/13/09) Virginia player made 15 or more field goals: 15 by Damian Owens vs. Dayton (11/30/97) West Virginia player made five or more 3-pointers: 5 by Daxter Miles Jr. vs. VMI (12/16/16) West Virginia player made 10 or more free throws: 14 by Jaysean Paige vs. Kansas (1/12/16) Opponent player scored 30 or more points: 33 by Thomas Walkup of Stephen F. Austin (3/18/16) Opponent player scored 35 or more points; 41 by Andrew Wiggins of Kansas (3/8/14) Opponent player scored 40 or more points: 41 by Andrew Wiggins of Kansas (3/8/14) Opponent player scored 50 or more points: 55 by Austin Carr of Notre Dame (2/21/70) Opponent player made 10 or more field goals: 10 by Kendrick Ray of Kennesaw State (12/5/15) Opponent player made five or more 3-pointers: 5 by Obi Enechionyia of Temple (11/25/16) Opponent player made 10 or more free throws: 19 by Thomas Walkup of Stephen F. Austin (3/18/16)

Individual Rebounding

West Virginia player had 10 or more rebounds: 10 by Jevon Carter vs. Kansas State (1/21/17)
West Virginia player had 15 or more rebounds: 17 by Devin Williams vs. Stephen F. Austin (3/18/16)
West Virginia player had 20 or more rebounds: 20 by Maurice Robinson vs. City College of NY (12/7/77)
Opponent player had 10 or more rebounds: 18 by Tyler Davis of Texas A&M (1/28/17)
Opponent player had 15 or more rebounds: 18 by Tyler Davis of Texas A&M (1/28/17)
Opponent player had 20 or more rebounds: 20 by Gerald Jordan of Pitt (1/6/96)
Other Statistics

West Virginia player had 10 or more assists: 10 by Tarik Phillip vs. Stetson (11/20/15) West Virginia player had five or more steals: 5 by Jevon Carter at Kansas State (1/21/17) West Virginia player had five or more blocked shots: 5 by Brandon Watkins vs. Texas (1/13/14) Opponent player had 10 or more assists: 11 by Juwan Evans of Oklahoma State (12/30/16) Opponent player had five or more steals: 5 by Andrew Wiggins of Kansas (3/8/14) Opponent player had five or more blocks: 5 by Obi Enechionyia of Temple (11/25/16) Three WVU players scored 20 points in the same game: Eron Harris (28), Juwan Staten (24) and Devin Williams (22) vs. Kansas (3/8/14) Two WVU players grabbed 10 rebounds in the same game: Devin Williams (15) and Jonathan Holton (11) at Oklahoma State (2/27/16) Seven WVU players scored double figures in the same game: Nathan Adrian (13), Esa Ahmad (12), Daxter Miles Jr. (12), Brandon Watkins (12), Jevon Carter (10), Teyvon Myers (10) and Lamont West (10) vs. UMKC (12/17/16) Six WVU players scored double figures in the same game:

Esa Ahmad (14), Lamont West (13), Nathan Adrian (12), Jevon Carter (12), Teyvon Myers (11) and Tarik Phillip (10) vs. New Hampshire (11/20/16) Five WVU players scored double figures in the same game:

Nathan Adrian (15). Teyvon Myers (12), Lamont West (12), Esa Ahmad (10 and Jevon Carter (10) vs. Mississippi Valley State (11/14/16)



tball 🛛 😏 @WVUHoops #HailWV

ency

5

.9

.9

2

9

9

3

.5

30

Media Information

2016-17 Radio Affiliates

Mountaineer Sports Network from IMG

The Mountaineer Sports Network from IMG will provide live radio coverage via satellite on more than 30 stations statewide and throughout the East. The broadcasts can also be heard live on the Internet at WVUsports.com. Tony Caridi will handle the play-by play, joined by analyst Jay Jacobs. Also, WVUsports.com will archive sound from Coach Huggins' weekly press conferences, features and other information about Mountaineer basketball.

Media Services

Updated game notes and statistics will be available on the Internet at WVUsports.com. Game notes will be posted on the web no later than 5 p.m. the day before the game.

Interview Schedule

Contact the WVU Athletic Communications Office for the monthly interview schedule.

Big 12 Teleconference

The first installment of the Big 12 teleconference began on Dec. 12. Other dates remaining are Feb. 2, Feb. 9, Feb. 16, Feb. 23, March 6 and March 13. Coach Huggins' time is 11:32 a.m. Contact the Big 12 Conference to access the call.

Postgame Procedures

The WVU locker room is closed to the media. Per Big 12 regulations, following a 10-minute cooling off period, the visiting coach will address the media in the interview room. Coach Huggins will address the media in the interview room, following his postgame radio show.

Mountaineer players are available in the interview area during Coach Huggins' radio show.

Bigl2Sports.com

The Big 12 Conference maintains its website at Big12Sports.com. It also maintains a presence on Facebook (facebook.com/Big 12), Twitter (@Big12Conference) and YouTube (youtube.com/Big12Conference).

	iles	
Market	Station	Frequ
Beckley	WAXS-FM	94
Bluefield	WHAJ-FM	104
Charleston	WMXE-FM	100
Clarksburg	WPDX-FM	104
Cumberland, Md.	WCBC-AM	127
Fairmont	WRLF-FM	94
Fairmont	WTCS-AM	149
Fisher	WELD-FM	101
Hinton	WMTD-FM	102
Huntington	WWQB-FM	102
Keyser	WCBC-FM	107
Kingwood	WKMM-FM	96
Logan	WVOW-AM	129
Logan	WVOW-FM	101
Martinsburg	WEPM-AM	134
Morgantown	WZST-FM	100
Mullens	WKQR-FM	92
New Martinsville	WETZ-AM	133
New Martinsville	WYMJ-FM	99
Parkersburg	WADC-AM	105
Petersburg	WQWV-FM	103
Ripley	WCEF-FM	98
Roanoke, Va.	WFJX-AM	91
Ronceverte	WRON-FM	103
Spencer	WVRC-AM	140
Spencer	WVRC-FM	104
St. Mary's	WJAW-AM	63
Summersville	WKQV-FM	105
Sutton	WDBS-FM	97
Weirton	WEIR-AM	143
Wheeling	WBBD-AM	140



sports · entertainment · media

		WV		lowa State
GAMES PLAYED		21	-	20
SCORING		184	3	1617
points per game		87.8	3	80.8
scoring margin		+22.	3	+11.8
FIELD GOALS-ATT		655-1	371	611-1330
field goal pct		.478	-	.459
3 POINT FG-ATT		161-4	45	183-498
3-point FG pct		.362	-	.367
3-point FG made per		7.7		9.2
FIELD GOALS-ATT (OPPON	ENT)	475-1		514-1245
field goal pct		.424		.413
3 POINT FG-ATT (OPPONE	NT)	137-4		159-469
3-point FG pct		.337		.339
3-point FG made per	game	6.5		8.0
FREE THROWS-ATT		372-5		212-326
free throw pct		.65		.650
REBOUNDS		796	-	764
rebounds per game		37.9		38.2
rebounding margin		+3.0		-0.9
ASSISTS		379		316
assists per game		18.0	-	15.8
TURNOVERS		245		202
turnovers per game		11.7		10.1
turnover margin		+11.0	-	+5.6
assist/turnover ratio		1.5		1.6
STEALS		248	-	170
steals per game		11.8		8.5
BLOCKS		102	•	68
blocks per game		4.9		3.4
STREAK		W2		LI
SCORE BY PERIODS	lst	2nd	от	Total
West Virginia	889	935	19	1843
lowa State	789	801	27	1617

Tale of the Tape

WVU In The Big 12 (Through January 29)

Scoring Offense (2nd)	
Scoring Defense (4th)	
Scoring Margin (1st)	
Free Throw Percentage (8th)	
Field Goal Percentage (5th)	
Field Goal Percentage Defense (7th)	
3-Point Field Goal Percentage (7th)	
3-Point Field Goal Percentage Defense (3rd)	
Rebounding (5th)	
Rebounding Defense (7th)	
Rebounding Margin (6th)	
Blocked Shots (3rd)	
Assists (1st)	
Steals (1st)	
Turnover Margin (1st)	
Assist/Turnover Ratio (2nd)	
Offensive Rebounds (1st)	
3-Point Field Goals Made (4th)	7.7
Scoring	
	12.2
Jevon Carter (18th)	12.2
Rebounding	
Rebounding Nathan Adrian (12th)	
Rebounding Nathan Adrian (12th) Field Goal Percentage	6.3
Rebounding Nathan Adrian (I2th) Field Goal Percentage Esa Ahmad (9th)	6.3
Rebounding Nathan Adrian (12th) Field Goal Percentage Esa Ahmad (9th)	6.3
Rebounding Nathan Adrian (12th) Field Goal Percentage Esa Ahmad (9th) Assists Jevon Carter (5th)	6.3
Rebounding Nathan Adrian (12th) Field Goal Percentage Esa Ahmad (9th) Assists Jevon Carter (5th) Free Throw Percentage	6.3
Rebounding Nathan Adrian (12th) Field Goal Percentage Esa Ahmad (9th) Assists Jevon Carter (5th)	6.3
Rebounding Nathan Adrian (12th) Field Goal Percentage Esa Ahmad (9th) Assists Jevon Carter (5th) Free Throw Percentage None Steals	6.3
Rebounding Nathan Adrian (12th) Field Goal Percentage Esa Ahmad (9th) Assists Jevon Carter (5th) Free Throw Percentage None	
Rebounding Nathan Adrian (12th) Field Goal Percentage Esa Ahmad (9th) Assists Jevon Carter (5th) Free Throw Percentage None Steals Jevon Carter (Ist) Tarik Phillip (7th) Blocked Shots	
Rebounding Nathan Adrian (12th) Field Goal Percentage Esa Ahmad (9th) Assists Jevon Carter (5th) Free Throw Percentage None Steals Jevon Carter (1st) Tarik Phillip (7th) Blocked Shots Sagaba Konate (8th)	
Rebounding Nathan Adrian (12th) Field Goal Percentage Esa Ahmad (9th) Assists Jevon Carter (5th) Free Throw Percentage None Steals Jevon Carter (1st) Tarik Phillip (7th) Blocked Shots Sagaba Konate (8th) Assist-to-Turnover Ratio	
Rebounding Nathan Adrian (12th) Field Goal Percentage Esa Ahmad (9th) Assists Jevon Carter (5th) Free Throw Percentage None Steals Jevon Carter (1st) Tarik Philip (7th) Blocked Shots Sagaba Konate (8th) Assist-to-Turnover Ratio Jevon Carter (3rd)	
Rebounding Nathan Adrian (12th) Field Goal Percentage Esa Ahmad (9th) Assists Jevon Carter (5th) Free Throw Percentage None Steals Jevon Carter (Ist) Tarik Phillip (7th) Blocked Shots Sagaba Konate (8th) Jevon Carter (3rd) Jevon Carter (3rd) Nathan Adrian (6th)	
Rebounding Nathan Adrian (12th) Field Goal Percentage Esa Ahmad (9th) Assists Jevon Carter (5th) Free Throw Percentage None Steals Jevon Carter (1st) Tarik Phillip (7th) Blocked Shots Sagaba Konate (8th) Assist-to-Turnover Ratio Jevon Carter (3d) Nathan Adrian (6th) Offensive Rebounds	
Rebounding Nathan Adrian (12th) Field Goal Percentage Esa Ahmad (9th) Assists Jevon Carter (5th) Free Throw Percentage None Steals Jevon Carter (Ist) Tarik Phillip (7th) Blocked Shots Sagaba Konate (8th) Jevon Carter (3rd) Jevon Carter (3rd) Nathan Adrian (6th)	

(Y) @WVUHoops #HailWV

West Virginia 2016-17 Roster

Nume	erical					
No.	Player	Pos.	Ht.	Wt.	CI.	Hometown (High School/Last School)
0	Teyvon Myers	G	6-2	185	Sr.	Brooklyn, N.Y. (Grover Cleveland HS [Calif.]/Williston State College)
2	Jevon Carter	G	6-2	200	Jr.	Maywood, III. (Proviso East HS)
3	James Bolden	G	6-0	160	r-Fr.	Covington, Ky. (Holmes HS)
4	Daxter Miles Jr.	G	6-3	200	Jr.	Baltimore, Md. (Dunbar HS/Notre Dame Prep [Mass.])
11	Nathan Adrian	F	6-9	235	Sr.	Morgantown, W.Va. (Morgantown HS)
12	Tarik Phillip	G	6-3	195	Sr.	Brooklyn, N.Y. (Queen City Prep [N.C.]/Independence CC)
13	James Long	G	5-11	180	Sr.	Charleston, W.Va. (Woodberry Forest School/Wofford)
14	Chase Harler	G	6-3	200	Fr.	Moundsville, W.Va. (Wheeling Central HS)
15	Lamont West	F	6-8	215	r-Fr.	Cincinnati, Ohio (Miller Grove HS [Ga.])
20	Brandon Watkins	F	6-9	225	Sr.	Decatur, Ga. (Grady HS)
21	Logan Routt	F	6-11	250	r-Fr.	Cameron, W.Va. (Cameron HS)
23	Esa Ahmad	F	6-8	225	So.	Cleveland, Ohio (Shaker Heights HS)
25	Maciej Bender	F	6-10	240	Fr.	Warsaw, Poland (Mountain Mission School)
45	Elijah Macon	F	6-9	240	Jr.	Columbus, Ohio (Huntington Prep/Brewster Academy)
50	Sagaba Konate	F	6-8	250	Fr.	Bamako, Mali (Kennedy Catholic HS)

Head Coach: Bob Huggins (West Virginia, '77), 10th Season at WVU, 35th Overall Associate Head Coach: Larry Harrison (Pitt, '78), 10th Season at WVU Assistant Coach: Ron Everhart (Virginia Tech, '85), Fifth Season at WVU Assistant Coach: Erik Martin (Cincinnati, '93), 10th Season at WVU Assistant to the Head Coach: Billy Hahn (Maryland, '75), 10th Season at WVU Coordinator of Basketball Operations: Josh Eilert (Kansas State, '04), 10th Season at WVU

Coordinator of Player Development: Jay Kuntz (West Virginia, 12), Second Season at WVU Graduate Assistant: Richard Romeo III (West Virginia, 16), First Season at WVU





Nathan Adrian Highs

	Sea	ison	Car	eer
Minutes	40	Texas Tech/1-3	40	Texas Tech/1-3-17
Points	22	Baylor/1-10	22	Baylor/1-10-17
Rebounds	14	Miss. Valley St./11-14	4 14	Miss. Valley St./11-14-16
Assists	6	Miss. Valley St./11-14	4 6	Miss. Valley St./11-14-16
Turnovers	4	Kansas State/1-21	4	two times
Blocks	2	two times	3	Georgia Southern/11-21-13
Steals	3	two times	3	nine times
FGM	7	Baylor/1-10	7	Baylor/1-10-17
FGA	13	two times	13	two times
FG% .700 (7	10)	Baylor/1-10	1.000 (4-4)	Mount St. Mary's/11-8-13
3FGM	3	two times	4	two times
3FGA	6	Oklahoma/1-18	9	Texas/2-15-14
3FG% 1.000 (2	3-3)	Kansas/1-24	1.000 (3-3)	two times
FTM	6	Baylor/1-10	6	Baylor/1-10
FTA	9	Baylor/1-10	9	Baylor/1-10-16
FT% 1.000 (5	ō-5)	Manhattan/11-28	1.000 (5-5)	Manhattan/11-28-16

• Has appeared in 124 career games, with 59 starts

West Virginia (2016-17)

- Had 11 points, including 3-of-3 shooting from 3, in the win over Kansas
- Scored 14 points to go with seven rebounds against Oklahoma
- Posted a career-high 22 points with six rebounds and three steals in win against No. 1 Baylor
- Scored 10 points and had six rebounds in a career-high 40 minutes at Texas Tech
- Had nine points and seven rebounds in a career high 36 minutes at Oklahoma State
- Finished with nine points, eight rebounds, three assists and three steals against Northern Kentucky
- Posted a team-high 13 points in the win over UMKC
- \bullet Finished with 10 points, five rebounds, four assists and two steals at Virginia
- Had 15 points, seven rebounds (five offensive) and five assists against Manhattan
- Posted 13 points with seven rebounds and four assists against Temple
- Team high 13 points to go with eight rebounds in the win over Illinois in the NIT Season Tip Off
- Scored 12 points with seven rebounds (five offensive) and four assists against New Hampshire
- First career double-double with 15 points, 14 rebounds, six assists against Mississippi Valley State
- Team high 13 points in the opener against Mount St. Mary's

West Virginia (2015-16)

- Named to the Academic All Big 12 Men's Basketball Second Team
- Appeared in all 35 games, starting 16 contests
- Averaged 4.5 points and 3.1 rebounds per game
- Averaged 18.1 minutes per contest
- Shot 48.8 percent from the field and 40.7 percent from 3-point range
- Had 32 assists, seven blocks and 28 steals
- Had four games in double figures
- Had a season-high 13 points on 6 of 8 shooting with three assists and two steals vs. Texas Tech
- Had 11 points and nine rebounds in the win over Baylor

West Virginia (2014-15)

- Named to the Academic All Big 12 Men's Basketball First Team
- Appeared in all 35 games, starting four contests
- Averaged 2.8 points and 2.5 steals per contest
- Averaged 15.4 minutes per game
- Recorded 34 assists, 14 blocks and 28 steals
- Had a career best five assists against Baylor in the Big 12 Championship

West Virginia (2013-14)

- Named to Academic All-Big 12 Rookie Team
- Appeared in all 33 contests, starting 18 contests
- Averaged 5.4 points and 2.9 rebounds per game
- Averaged 18.9 minutes per game
- Shot 41.6 percent from the field and 35.8 percent from 3 point range
- Finished with 39 3-point field goals, tied for the sixth most by a WVU freshman in school history
- Had 20 blocks, 30 steals and 24 assists
- Posted six games in double figures, including his first collegiate game when he finished with 11 points

			Adrian, Nathan																	
			Total		3-Point		F-Throw	s		Rebo	ounds								Scori	ng
Season	gp-gs	min/avg	fg-fga	pct	fg-fga	pct	ft-fta	pct	off	def	tot	avg	pf	fo	ast	to	blk	stl	pts	avg
2013-14	33-18	625/18.9	64-154	.416	39-109	.358	12-18	.667	47	50	97	2.9	93	5	24	15	20	30	179	5.4
2014-15	35-4	539/15.4	35-114	.307	11-62	.177	17-26	.654	51	37	88	2.5	83	2	34	26	14	28	98	2.8
2015-16	35-16	635/18.1	60-123	.488	22-54	.407	17-30	.567	53	56	109	3.1	103	3	32	28	7	28	159	4.5
2016-17	21-21	596/28.4	73-168	.435	20-66	.303	52-71	.732	66	67	133	6.3	44	0	67	31	6	27	218	10.4
TOTAL	124-59	2395/19.3	232-559	.415	92-291	.316	98-145	.676	217	210	427	3.4	323	10	157	100	47	113	654	5.3





ESA AHMAD

6-8 | 225 | F | So.

Shaker Heights HS Shaker Heights, Ohio



Esa Ahmad Highs

	Sea	ason	Car	eer
Minutes	34	Virginia/12-3	34	Virginia/12-3-16
Points	27	Kansas/1-24	27	Kansas/1-24-17
Rebounds	8	two times	8	three times
Assists	6	Texas A&M/1-28	6	Texas A&M/1-28-17
Turnovers	5	Texas/1-14	5	three times
Blocks	2	three times	2	eight times
Steals	5	Manhattan/11-28	5	Manhattan/11-28-16
FGM	10	Kansas/1-24	10	Kansas/1-24-17
FGA	17	Kansas/1-24	17	Kansas/1-24-17
FG% 1.000	(7-7)	Manhattan/11-28	1.000 (7-7)	Manhattan/11-28-16
3FGM	2	Texas A&M/1/28	2	two times
3FGA	4	two times	4	two times
3FG% 1.000) (1-1)	two times	1.000 (2-2)	Stephen F. Austin/3-18-16
FTM	7	Kansas/1-24	7	Kansas/1-24-17
FTA	12	Texas A&M/1-28	12	Texas A&M/1-28-17
FT% 1.000	(4-4)	Virginia/12-3	1.000 (6-6)	TCU/2-13-16

• Has appeared in 55 career games, starting all 55

West Virginia (2016-17)

- Had 14 points and a career high six assists against Texas A&M
- Had his best game as a Mountaineer with a career-high 27 points and five rebounds vs. Kansas
- Scored 16 points on 7 of 11 shooting with five rebounds and two steals against TCU
- Posted a team-high 13 points at Texas Tech
- Had nine points at Oklahoma State
- Scored 12 points on 5 of 8 shooting against Northern Kentucky
- Finished with a game-high 17 points against Radford
- Scored 12 points with two steals against UMKC
- Finished with 12 points and grabbed seven rebounds against VMI
- Had 14 points and eight rebounds (six offensive) against Western Carolina
- Scored nine points and seven rebounds at Virginia, including a late 3-pointer to put WVU ahead
- Scored 19 points and a career high five steals against Manhattan
- Posted 19 points on 8 of 13 shooting with six rebounds against Temple
- Scored nine points against Illinois in the NIT Season Tip-Off
- Had 14 points and eight rebounds against New Hampshire
- Had 10 points and five rebounds against Mississippi Valley State
- Scored eight points in the season opener against Mount St. Mary's

West Virginia (2015-16)

- Started all 34 games in which he played
- Averaged 4.9 points and 2.7 rebounds per contest
- Averaged 18.1 minutes per contest
- Shot 44.6 percent from the field
- Had 50 assists, 19 blocks and 28 steals
- Scored 10 points against Stephen F. Austin in the NCAA Tournament
- Had six points against Kansas in the Big 12 Championship
- Scored five points against TCU in the Big 12 Championship
- Finished with eight points and two blocks at Baylor
- Had six points, four rebounds, two assists and two blocks against Texas Tech
- Posted a season high 14 points with five rebounds against TCU
- Scored nine points on 4-of-5 shooting at Iowa State
- Missed the home game against Kansas State with a knee sprain
- Finished with seven points against Eastern Kentucky
- Scored eight points with five rebounds and four assists against Bethune Cookman
- Scored 11 points with eight rebounds and four assists against Stetson
- Started his first collegiate game against Northern Kentucky, finished with seven points

High School

- Led his team to the Northeast Ohio Conference Valley Division and a regional final appearance
- Averaged 26.5 points, 11.5 rebounds, 3.5 assists, 2.0 blocks and 2.0 steals as a junior
- Named Player of the Year for the Northeast Lakes District and by the Associated Press for Division I in Ohio for two consecutive years
- Named Player of the Year by Cleveland.com two years in a row
- Named to the Associated Press Division I All-Ohio Boys Basketball First Team for two years
- Named to the Associated Press Division I All-Ohio Boys Basketball Second Team as a sophomore

(V) @WVUHoops #HailWV

• Ranked in the Top 45 in the Class of 2015 by ESPN.com

							Ahmad,	Esa												
			Total	1	3-Point		F-Throw	s		Rebo	ounds								Scori	ng
Season	gp-gs	min/avg	fg-fga	pct	fg-fga	pct	ft-fta	pct	off	def	tot	avg	pf	fo	ast	to	blk	stl	pts	a١
2015-16	34-34	617/18.1	54-121	.446	4-18	.222	53-85	.624	37	54	91	2.7	61	0	50	48	19	28	165	4
2016-17	21-21	509/24.2	91-179	.508	9-25	.360	64-101	.634	45	49	94	4.5	43	0	37	34	14	27	255	12
TOTAL	55-55	1126/20.5	145-300	.483	13-43	.302	117-186	.629	82	103	185	3.4	104	0	87	82	33	55	420	7





MACIEJ BENDER 6-10 | 240 | F | Fr.

Mountain Mission School Warsaw, Poland



Maciej Bender Highs Season

Minute	s 12	Radford/12-20
Points	9	Miss. Valley St./11-14
Rebour	nds 4	three times
Assists	2	Manhattan/11-28
Turnov	ers 1	four times
Blocks	2	Radford/12-20
Steals	1	two times
FGM	3	Miss. Valley St./11-14
FGA	5	Manhattan/11-28
FG%	1.000 (1-1)	two times
3FGM	1	Miss. Valley St./11-14
3FGA	1	four times
3FG%	1.000 (1-1)	Miss. Valley St./11-14
FTM	3	Western Carolina/12-7
FTA	4	two times
ET %	750 (24)	Western Carolina/12 7

FT% .750 (3-4) Western Carolina/12-7

• Has appeared in 15 career games

West Virginia (2016-17)

- Scored two points with a block and a steal against Oklahoma
- Finished with two points at Texas
- Scored three points with four rebounds and two blocks against Radford
- Had four rebounds in five minutes against UMKC
- Scored five points in nine minutes of action against Western Carolina
- Had four points and two assists against Manhattan
- Scored four points and grabbed four rebounds against Illinois in the NIT Season Tip Off
- Scored nine points in 10 minutes against Mississippi Valley State
- Saw nine minutes of action in his first collegiate game against Mount St. Mary's

High School

- Signed with WVU during the November signing period
- Played for Poland at the U20 European Championships Division B group in Chalkida, Greece in the summer of 2016

• Was invited to the Poland Senior National Team training camp and was the youngest player from Poland invited to the camp

- Had nine points and 10 rebounds against Russia
- Double double with 11 points and 10 rebounds against Iceland
- Had seven points and nine rebounds against Belarus
- Averaged 8.3 points and 7.7 rebounds during the U20 European Championships
- Attended Mountain Mission School in Grundy, Virginia
- Averaged 10.8 points and 7.0 rebounds per game as a senior
- Scored 390 points while shooting 51 percent from the field
- Played for coach Pawel Mrozik at Mountain Mission
- Averaged 12.5 points, 7.5 rebounds and 1.1 blocks per game as a junior
- Played on Poland's U18/19 team at the 2015 European Championships
- Averaged 7.4 points and 3.7 rebounds per game, shooting 51.2 percent from the field
- Played AAU basketball for the West Virginia Wildcats Select

							Bender, I	Maciej												
			Total		3-Point		F-Throw	s		Rebo	unds								Scori	ng
Season	gp-gs	min/avg	fg-fga	pct	fg-fga	pct	ft-fta	pct	off	def	tot	avg	pf	fo	ast	to	blk	stl	pts	avg
2016-17 TOTAL	15-0 15-0	97/6.5 97/6.5	12-29 12-29	.414 .414	1-5 1-5	.200 .200	9-16 9-16	.563 .563	9 9	11 11	20 20	1.3 1.3	10 10	0 0	4 4	4 4	5 5	2 2	34 34	2.3 2.3





JAMES BOLDEN 6-0 | 160 | G | r-Fr.

Holmes HS Covington, Ky.



James Bolden Highs

Minute	es 14	Mount St. Mary's/11-11
Points	9	VMI/12-10
Rebou	inds 4	Manhattan/11-28
Assists	5 2	New Hampshire/11-20
Turno	vers 3	Manhattan/11-28
Blocks	1	Radford/12-20
Steals	2	Manhattan/11-28
FGM	3	VMI/12-10
FGA	5	three times
FG%	1.000 (1-1)	two times
3FGM	3	VMI/12-10
3FGA	5	VMI/12-10
3FG%	1.000 (1-1)	two times
FTM	2	Northern Kentucky/12-23
FTA	2	three times
FT%	1.000 (2-2)	Northern Kentucky/12-23
	· · · ·	,

• Has appeared in 13 career games

West Virginia (2016-17)

- Had three points against Texas A&M
- Scored three points in the win over No. 1 Baylor
- Finished with nine points on 3 of 5 shooting from 3 point range against VMI
- Scored five points against Western Carolina
- Had five points, four rebounds and two steals against Manhattan
- Scored six points on 2-of-3 shooting from 3 against New Hampshire
- Had five points against Mississippi Valley State
- Scored six points in his first collegiate game on 2 of 4 from 3 point range vs. Mount St. Mary's

West Virginia (2015-16)

• Sat out in 2015-16 after tearing the ACL in his right knee in September 2015

High School

Averaged 19.2 points, 4.8 rebounds and 3.9 assists per game and led Holmes High to a third straight
Ninth Region finals appearance

- Shot 46.3 percent from the floor, including 33.8 percent on 3-pointers (69 of 204)
- Finished career with 2,024 points, 464 rebounds, 402 assists and 227 steals
- Averaged 20.8 points, 3.9 rebounds, 3.4 assists and 1.8 steals as a junior
- Led his team to the finals of the Ninth Region tournament, falling to eventual state champion
 Covington Catholic
- Shot 35.2 percent from 3-point range and 82 percent at the free throw line
- One of three juniors to make the Louisville Courier-Journal's All-State First Team and one of two
- sophomores to make the first team in 2013. Made All-State First Team as a senior
- Named to the Lexington Herald-Leader's Boys All-State Basketball First Team as a senior, junior and sophomore
- Two-time Player of the Year by the Northern Kentucky Boys' Basketball Coaches Association and the Cincinnati Enquirer
- Three-time selection to the Kentucky All-State Basketball Team
- Averaged 18.5 points, 4.0 assists, 4.6 rebounds and 2.6 steals as a sophomore
- Shot 42 percent from 3-point line and 80 percent from the foul line as a sophomore
- Holmes High finished the 2012-13 season with a 32-3 record and a spot in Kentucky's Sweet 16 round

(V) @WVUHoops #HailWV

- Played for coach Mark Listerman
- Played AAU basketball for the Kentucky Travelers

							Bolden, J	ames												
			Total		3-Point		F-Throw:	I		Rebo									Scori	ng
Season	gp-gs	min/avg	fg-fga	pct	fg-fga	pct	ft-fta	pct	off	def	tot	avg	pf	fo	ast	to	blk	stl	pts	avg
2016-17 TOTAL	13-0 13-0	99/7.6 99/7.6	17-36 17-36	.472 .472	12-27 12-27	.444 .444	3-6 3-6	.500 .500	5	9 9	14 14	1.1 1 1	13 13	0	4	5	1 1	5	49 49	3.8 3.8



JEVON CARTER

6-2 | 200 | G | Jr.

Proviso East HS Maywood, III.



Jevon Carter Highs

	Sea	ison	Ca	reer
Minutes	40	Texas Tech/1-3	40	Texas Tech/1-3-17
Points	23	Oklahoma/1-18	28	VMI/11-26-14
Rebound	ds 11	Oklahoma/1-18	11	Oklahoma/1-18-17
Assists	9	Kansas/1-24	9	Kansas/1-24-17
Turnove	rs 4	Oklahoma/1-18	5	four times
Blocks	1	four times	3	Stephen F. Austin/3-18-16
Steals	6	two times	6	four times
FGM	9	Oklahoma/1-18	12	VMI/11-26-14
FGA	18	Oklahoma/1-18	18	Oklahoma/1-18-17
FG% 1.0	000 (5-5)	Radford/12-20	1.000 (5-5)	Radford/12-20-16
3FGM	4	Texas A&M/1-28	7	Baylor/2-28-15
3FGA	9	Oklahoma/1-18	13	Baylor/2-28-15
3FG%	1.000 (1-1)	Radford/12-20	1.000 (2-2)	Kansas/1-12-16
FTM	6	Kansas State/1-21	7	N. Kentucky/11-13-15
FTA	8	Kansas State/1-21	8	Kansas State/1-21-17
FT% 1.0	000 (5-5)	Virginia/12-3	1.000 (7-7)	N. Kentucky/11-13-15

• Has appeared in 91 games, starting 60

West Virginia (2016-17)

- Preseason All-Big 12 Honorable Mention
- Posted a game-high 19 points to go with nine rebounds against Texas A&M
- Nearly had a triple-double with nine points, eight rebounds and nine assists vs. Kansas
- Second double-double in as many games with 14 points and 10 rebounds at Kansas State
- First career double-double with 23 points, 11 rebounds and six assists against Oklahoma
- Naismith Men's Basketball Player of the Week on Jan. 16
- Posted 17 points for the second consecutive game at Texas
- Had 17 points, seven assists and five steals in the win over No. 1 Baylor
- Scored 13 points, including three 3-point field goals in the second half, against TCU
- \bullet Scored 11 points, with six assists and four steals in a career-high 40 minutes at Texas Tech
- Finished with 15 points, six assists and four steals at Oklahoma State
- Had 11 points, seven rebounds, four assists and four steals against Northern Kentucky
- Scored 15 points on 5-of-5 shooting with five assists and three steals against Radford
- Had 10 points, six assists and three steals against UMKC
- Season-high 13 points and match his career best with six steals against Western Carolina
- Finished with a team-high 11 points to go with five assists and three steals at Virginia
 - Scored 10 points, had six rebounds and posted six steals in the NIT Season Tip-Off against Illinois
 - Scored 12 points to go with five steals against New Hampshire
 - Had 10 points, eight assists and four steals against Mississippi Valley State
 - Scored 10 points in the season opener against Mount St. Mary's

West Virginia (2015-16)

- Named to the All-Big 12 Defensive Team
- Named to the Academic All-Big 12 Men's Basketball First Team
- Started all 35 contests at point guard
- Averaged 9.5 points and 2.9 rebounds per game
- Led the team with 114 assists and 59 steals
- Was 11th in the Big 12 in assists per game
- Finished fourth in the Big 12 in steals per game (1.69)
- Was eighth in the Big 12 in assist-to-turnover ratio
- Led the team with a 27.7 minutes per game average
- Hit a team-high 44 3-point field goals
- Named to the all tournament team at the Las Vegas Invitational

West Virginia (2014-15)

- Named to the All-Big 12 Defensive Team
- Named to the Academic All-Big 12 Rookie Team
- Appeared in all 35 games, starting four contests
- Averaged 8.1 points and 2.3 rebounds per game
- Was second on the team with 62 assists
- Led the Mountaineers in steals with 67
- Set the WVU freshman record for steals (67)
- 67 steals tied for the eighth most in a season in school history
- Led WVU with 48 3-point field goals
- 11 games in double figures
- Had eight points vs. TCU, including the two game winning free throws with 0.9 seconds left in OT

(V) @WVUHoops #HailWV

							Carter, J	evon												
			Total		3-Point		F-Throw	s		Rebo	ounds								Scori	ing
Season	gp-gs	min/avg	fg-fga	pct	fg-fga	pct	ft-fta	pct	off	def	tot	avg	pf	fo	ast	to	blk	stl	pts	avg
2014-15	35-4	832/23.8	95-264	.360	48-153	.314	47-61	.770	39	43	82	2.3	67	0	62	41	3	67	285	8.1
2015-16	35-35	970/27.7	111-290	.383	44-144	.306	67-90	.744	25	75	100	2.9	85	0	114	58	10	59	333	9.5
2016-17	21-21	622/29.6	87-194	.448	34-101	.337	48-64	.750	18	77	95	4.5	47	0	98	36	5	64	256	12.2
TOTAL	91-60	2424/26.6	293-748	.392	126-398	.317	162-215	.753	82	195	277	3.0	199	0	274	135	18	190	874	9.6

GAME 22 - IOWA STATE



CHASE HARLER

6-3 | 200 | G | Fr. Wheeling Central Catholic HS Moundsville, W.Va.



Chase Harler Highs

Season

Minute	s 14	two times
Points	9	New Hampshire/11-20
Rebour	nds 2	Mount St. Mary's/11-11
Assists	2	three times
Turnov	ers 1	three times
Blocks	0	
Steals	2	New Hampshire/11-20
FGM	3	New Hampshire/11-20
FGA	5	New Hampshire/11-20
FG%	1.000 (1-1)	Miss. Valley St./11-14
3FGM	3	New Hampshire/11-20
3FGA	5	New Hampshire/11-20
3FG%	.600 (3-5)	New Hampshire/11-20
FTM	1	three times
FTA	2	three times
FT%	.500 (1-2)	three times

• Has appeared in 11 career games

West Virginia (2016-17)

- Scored two points against Radford
- Had four points in five minutes against UMKC
- Scored three points and had two assists against Manhattan
- Had nine points on 3-of-5 shooting from 3-point range against New Hampshire
- Scored first career basket against Mississippi Valley State and finished with three points
- Scored one free throw against Mount St. Mary's in his collegiate debut

High School

- Came to West Virginia from Wheeling Central HS
- Signed with the Mountaineers during the November signing period
- Two-time West Virginia Gatorade Boys Basketball Player of the Year
- Averaged 24.4 points, 6.7 rebounds, 2.4 assists and 1.4 blocks per game as a senior
- USA Today American Family Insurance All-USA West Virginia Player of the Year
- Three-time West Virginia First Team All-State selection
- Led Wheeling Central to the Class A W.Va. state championship finals
- Helped the Maroon Knights to the 2014 championship and a runner-up finish in 2015
- Appeared in the North South Boys Basketball game
- Captain of the Class A All-State Team
- Three-time selection to the All-OVAC First Team
- Played for coach Mel Stephens
- Set the school record for career points in his junior year
- Averaged 24.5 points, 6.0 rebounds, 4.0 assists and 1.7 blocks per game as a junior
- Played AAU basketball with the West Virginia Wildcats Select
- Averaged 22 points, seven rebounds and four assists on Wheeling Central's Class A state championship winning team as a sophomore



SAGABA KONATE

6-8 | 250 | F | Fr. Kennedy Catholic HS

Bamako, Mali



Sagaba Konate Highs

	Sea	ason
Minute	es 20	Kansas/1-24
Points	13	TCU/1-7
Rebou	unds 8	TCU/1-7
Assists	s 2	two times
Turno	vers 4	Kansas State/1-21
Blocks	4	two times
Steals	3	New Hampshire/11-20
FGM	5	two times
FGA	8	two times
FG%	1.000 (3-3)	N. Kentucky/12-23
3FGM	0	
3FGA	0	
3FG%	.000	
FTM	5	Mount St. Mary's/11-11
FTA	6	Mount St. Mary's/11-11
FT%	1.000 (2-2)	three times

• Has appeared in 21 career games

West Virginia (2016-17)

- Scored four points and grabbed four rebounds against Texas A&M
- Had eight points and four rebounds against Kansas
- Had four points and four rebounds at Kansas State
- Scored 13 points and grabbed eight rebounds (six offensive) with three blocks against TCU
- \bullet Had six points and four rebounds at Texas Tech
- Scored 12 points in 13 minutes at Oklahoma State
- Finished with six points (3-3 from field) and four blocks in eight minutes vs. Northern Kentucky
- Had three points and a block against Radford
- \bullet Finished with four points and two steals against UMKC
- Had five points, four rebounds, four blocks and two steals in 13 minutes vs. Western Carolina
- Had seven points, four rebounds and two blocks against Manhattan
- Scored five points and grabbed four steals against Illinois in the NIT Season Tip-Off
- Made his first collegiate start and had three steals against New Hampshire
 Finished with eight points, five rebounds and three blocks against Mississippi Valley State
- Scored 11 points and grabbed six rebounds in his first collegiate game against Mount St. Mary's
 - טוכם זו אסווונג מוום פומטטכם זוג ובטסטוומג זוי ווא זווגר נסובפומני פמווים

High School

- Signed with West Virginia during the November signing period
- Came to West Virginia from Kennedy Catholic HS in Hermitage, Pennsylvania
- Led Kennedy Catholic to its first Pennsylvania state championship in 15 years in 2016
- Scored 17 points, grabbed 22 rebounds and blocked two shots in the finals against MC&S
- Averaged 15.5 points, 11.1 rebounds and 2.2 blocks per game as a senior
- Pennsylvania Class A State Player of the Year
- Scored 27 points and grabbed 27 rebounds against Lincoln Park Charter
- Had 14 points and 15 rebounds against Constitution
- Averaged 16.3 points, 10.5 rebounds and 2.9 blocks per game as a junior
- Played for coach Rick Mancino
- Helped lead Kennedy Catholic to a 24-5 record as a junior
- Came to the United States prior to his junior year
- Played AAU Basketball for the Penn Ohio Athletic Club

							Konate, S	agaba	1											
			Total		3-Point		F-Throw	s		Rebo	unds								Scori	ng
Season	gp-gs	min/avg	fg-fga	pct	fg-fga	pct	ft-fta	pct	off	def	tot	avg	pf	fo	ast	to	blk	stl	pts	avg
2016-17	21-1	237/11.3	42-75	.560	0-0	.000	19-32	.594	27	34	61	2.9	41	0	6	21	30	8	103	4.9
TOTAL	21-1	237/11.3	42-75	.560	0-0	.000	19-32	.594	27	34	61	2.9	41	0	6	21	30	8	103	4.9







James Long Highs

	Sea	ison	Cá	areer
Minutes	12	Western Carolina/	12-7 12	Western Carolina/12-7-16
Points	10	Manhattan/11-28	10	Manhattan/11-28-16
Rebound	ds 1	three times	1	four times
Assists	2	New Hampshire/1	l-20 2	New Hampshire/11-20-16
Turnover	rs 1	two times	1	two times
Blocks	0		0	
Steals	3	New Hampshire/1	I-20 3	New Hampshire/11-20-16
FGM	3	Manhattan/11-28	3	Manhattan/11-28-16
FGA	4	Manhattan/11-28	4	Manhattan/11-28-16
FG% .	750 (3-4)	Manhattan/11-28	1.000 (1-1)	three times
3FGM	2	three times	2	three times
3FGA	3	two times	3	two times
3FG% 1.0	000 (2-2)	two times	1.000 (2-2)	two times
FTM	2	Manhattan/11-28	2	Manhattan/11-28-16
FTA	3	Manhattan/11-28	3	Manhattan/11-28-16
FT% .	667 (2-3)	Manhattan/11-28	.667 (2-3)	Manhattan/11-28-16

• Has appeared in 21 games at WVU

West Virginia (2016-17)

- Scored six points on 2 of 2 shooting from 3 against UMKC
- Had a career best 10 points in eight minutes against Manhattan
- Scored six points on 2-of-2 from 3 to go with three steals against New Hampshire
- Had two steals in seven minutes against Mississippi Valley State
- Played three minutes in the opener against Mount St. Mary's

West Virginia (2015-16)

• Did not see game action

West Virginia (2014-15)

- Saw action in 10 games
- Scored three points on 1-of-1 from 3-point range against Virginia Tech
- Saw three minutes of action against Wofford
- Played one minute at Northern Kentucky
- Had two points with a rebound against College of Charleston
- Scored two points against VMI in five minutes of action
- Played two minutes vs. George Mason
- Played two minutes against Lafayette

West Virginia (2013-14)

• Sat out due to NCAA transfer rules

Wofford

- Played in seven games at Wofford during the 2012-13 season
- Went 1-of-2 from the free throw line against Elon

High School

- Played three seasons at Woodberry Forest School in Virginia
- Scored 1,300 points in his career
- Named All-Conference as a senior, averaging 18.0 points and four assists per game
- Averaged 16.0 points per game as a junior, earning All Conference honors
 - As a sophomore, averaged 15.0 points per game and was named All-Conference
 - Also ran cross country during his sophomore year as his team captured the state championship
 - Spent freshman year at Hargrave Military Academy, where he played football and basketball

							Long, Ja	ames												
			Total		3-Point		F-Throw	s		Rebou	inds								Scori	ng
Season	gp-gs	min/avg	fg-fga	pct	fg-fga	pct	ft-fta	pct	off	def	tot	avg	pf	fo	ast	to	blk	stl	pts	avg
2014-15	10-0	21/2.1	3-6	.500	1-3	.333	0-0	.000	1	1	2	0.2	2	0	0	0	0	0	7	0.7
2016-17	11-0	68/6.2	7-18	.389	6-14	.429	2-3	.667	1	2	3	0.3	7	0	3	2	0	8	22	2.0
TOTAL	21-0	89/4.2	10-24	.417	7-17	.412	2-3	.667	2	3	5	0.2	9	0	3	2	0	8	29	1.4







6-9 | 240 | F | Jr. **Brewster Academy** Huntington Prep Columbus, Ohio



• Has played in 87 games, starting 14

West Virginia (2016-17)

- Scored seven points and had five rebounds against Kansas
- Recorded a season-high 13 points in 19 minutes against Oklahoma
- Scored six points with four rebounds in the win over No. 1 Baylor
- Had eight points and seven rebounds in 15 minutes against UMKC
- Scored eight points and had six rebounds against VMI
- Posted 11 points against Western Carolina
- Had nine points and six rebounds in 12 minutes in the NIT Season Tip-Off against Illinois
- Scored six points against Mississippi Valley State
- Started and scored five points in the opener against Mount St. Mary's

West Virginia (2015-16)

- Played in all 35 games, starting one contest
- Averaged 4.5 points and 3.0 rebounds per game
- Shot 52.6 percent from the field
- Had 16 blocks and 12 steals
- Averaged 13.2 minutes per contest
 - Scored six points against Kansas in the Big 12 Championship
 - Made his first start of the season against Texas Tech and finished with eight points
 - Scored four points at Kansas
 - Grabbed seven rebounds against Kansas State
 - Scored eight points against Texas
 - Had nine points and grabbed four rebounds at Oklahoma
 - Scored nine points with five rebounds in the win at Kansas State
 - Scored nine points at Virginia Tech
 - Scored 12 points against Marshall
 - First career double-double with 13 points and 10 rebounds against Bethune-Cookman
 - Scored a career-high 18 points (8-of-8 from the field) with seven rebounds against Stetson

West Virginia (2014-15)

- Named to the Academic All-Big 12 Men's Basketball Second Team
- Played in 34 games, starting one contest
- Averaged 4.3 points and 2.7 rebounds per game
- Averaged 13.1 minutes per contest
- Shot 45.8 percent from the field
- Had 25 assists, 16 blocks and 10 steals
- Team wore RMP patch on their uniforms in memory of his mother, Renai Payne, who passed away on Nov. 16 after a courageous battle with cancer
- Scored eight points with four rebounds against Oklahoma State
- Scored nine points and had five rebounds at Baylor
- Made his first career start at Oklahoma, finished with eight points
- First game in double figures (11 points) against Wofford
- Had six points with seven rebounds and two blocks against UConn in Puerto Rico Tip-Off Champ.
- Scored nine points against George Mason
- Scored five points against Monmouth in his first game as a Mountaineer

West Virginia (2013-14)

Sat out from competition

							Macon, E	Elijah												
			Total		3-Point		F-Throws	s		Rebo	ounds								Scori	ng
Season	gp-gs	min/avg	fg-fga	pct	fg-fga	pct	ft-fta	pct	off	def	tot	avg	pf	fo	ast	to	blk	stl	pts	avg
2014-15	33-1	433/13.1	55-120	.458	0-0	.000	31-60	.517	42	46	88	2.7	63	1	25	41	16	10	141	4.3
2015-16	35-1	462/13.2	60-114	.526	0-0	.000	37-80	.463	43	62	105	3.0	68	3	18	33	16	12	157	4.5
2016-17	19-12	231/12.2	33-60	.550	0-0	.000	25-42	.595	23	33	56	2.9	34	1	10	17	8	5	91	4.8
TOTAL	87-14	1126/12.9	148-294	.503	0-0	.000	93-182	.511	108	141	249	2.9	165	5	53	91	40	27	389	4.5





RGINIA

DAXTER MILES JR. 6-3 | 200 | G | Jr.

Notre Dame Prep Dunbar HS Baltimore, Md.



Daxter Miles Jr. Highs

	Sea	ason	Ca	reer
Minutes	30	Kansas State/1-21	42	Kansas/3-3-15
Points	22	two times	23	Kansas/3-3-15
Rebounds	7	TCU/I-7	7	TCU/1-7-17
Assists	3	eight times	5	Baylor/2-28-15
Turnovers	3	Texas A&M/1-28	4	Kansas/3-3-15
Blocks	1	two times	1	six times
Steals	4	UMKC/12-17	6	San Diego St./11-27-15
FGM	9	two times	9	two times
FGA	19	TCU/1-7	19	TCU/1-7-17
FG% 1.00	IO (3-3)	Virginia/12-3	1.000 (3-3)	Virginia/12-3-16
3FGM	5	VMI/12-10	5	three times
3FGA	8	TCU/1-7	10	Texas Tech/3-2-16
3FG% 1.0	00 (1-1)	two times	1.000 (2-2)	Oklahoma State/2-21-15
FTM	3	four times	4	two times
FTA	6	VMI/12-10	8	two times
FT% 1.00	0 (2-2)	three times	1.000 (3-3)	two times

• Has played in 85 games, starting 80

West Virginia (2016-17)

- Preseason All-Big 12 Honorable Mention
- Finished with 10 points, three assists and three steals against Texas A&M
- Had 10 points against Kansas
- Scored 11 points with six rebounds at Kansas State
- Matched a season best with 22 points to go with a career high seven rebounds vs. TCU
- Scored 22 points on 9-of-14 shooting at Oklahoma State
- Had nine points and three steals against Northern Kentucky
- Had 12 points, three assists and four steals against UMKC
- Scored 20 points on 5-of-6 shooting from 3-point range against VMI
- Finished with seven points on 3 of 3 shooting at Virginia
- Scored 11 points against Manhattan
- Had eight points, two assists and three steals in his first game of the season against Illinois

West Virginia (2015-16)

- Named to the Academic All Big 12 Men's Basketball First Team
- Averaged 9.4 points and 2.1 rebounds per game
- Averaged 24.9 minutes per contest
- Shot 42.7 percent from the field
- Made 40 3 point field goals Had 43 assists and 46 steals
- Ranked 11th in the Big 12 in steals per game (1.44)
- Scored 15 points on 5 of 10 shooting from 3 point range against Texas Tech Missed the Texas and Oklahoma games with a strained right hamstring
- Had a season high 20 points, including 4 of 5 from 3 point range, in the home win vs. Baylor
- Scored 11 points at Texas Tech and at Iowa State
- Missed the first game of his career against Oklahoma State with a sore ankle
- Scored 14 points, including 3-of-5 from 3-point range, at TCU
- Scored 12 points against Eastern Kentucky
- Had 14 points and five steals against Marshall
- Scored 18 points on 4 of 7 shooting from 3 against UL Monroe
- Scored 18 points with four steals against Kennesaw State
 - Named to the all tournament team at the Las Vegas Invitational
 - Scored 19 points with three assists and four steals in the opener against Northern Kentucky

West Virginia (2014-15)

- Started all 35 games as a true freshman
- Named to the Academic All Big 12 Rookie Team
- Averaged 7.3 points and 2.3 rebounds per game
- Averaged 20.5 minutes per contest
- Hit 41 3-point field goals
- Had 34 assists and 38 steals
- Recorded double figures in 15 games
- Scored 12 points against Maryland in the NCAA Tournament
- Scored 15 points against Oklahoma State
- Had a career-high 23 points at Kansas
- Had 12 points to go with five steals and three assists in the win over Texas
- Scored 10 points, including the game-tying basket at the end of regulation against TCU

							Miles Jr.,	Daxte	ſ											
			Total		3-Point		F-Throw:	s		Rebo	unds								Scori	ng
Season	gp-gs	min/avg	fg-fga	pct	fg-fga	pct	ft-fta	pct	off	def	tot	avg	pf	fo	ast	to	blk	stl	pts	avg
2014-15	35-35	718/20.5	93-228	.408	41-115	.357	28-53	.528	40	40	80	2.3	89	1	34	25	2	38	255	7.3
2015-16	32-30	797/24.9	106-248	.427	40-132	.303	50-83	.602	24	44	68	2.1	85	1	43	43	2	46	302	9.4
2016-17	18-15	375/20.8	68-139	.489	25-69	.362	23-38	.605	19	19	38	2.1	37	0	36	13	2	27	184	10.2
TOTAL	85-80	1890/22.2	267-615	.434	106-316	.335	101-174	.580	83	103	186	2.2	211	2	113	81	6	111	741	8.7



TEYVON MYERS

6-2 | 185 | G | Sr. Williston State College Grover Cleveland HS Brooklyn, N.Y.



Teyvon Myers Highs

	Sea	ison	Car	eer
Minut	es 24	Texas/1-14	24	Texas/1-14-17
Points	16	Texas/1-14	16	Texas/1-14-17
Rebou	unds 4	Miss. Valley St./11-14	4	Miss. Valley St./11-14-16
Assist	s 4	Oklahoma State/12-30) 4	Oklahoma State/12-30-16
Turno	vers 4	Kansas State/1-21	4	Kansas State/1-21-17
Blocks	1	VMI/12-10	1	VMI/12-10-16
Steals	3	Western Carolina/12-7	3	Western Carolina/12-7-16
FGM	7	Temple/11-25	7	Temple/11-25-16
FGA	11	Temple/11-25	11	Temple/11-25-16
FG%	.750 (3-4)	West. Carolina/12-7 1.0	00 (2-2)	two times
3FGM	2	two times	2	three times
3FGA	3	three times	5	Bethune-Cookman/11-23-15
3FG%	1.000 (1-1)	three times 1.	000 (1-1)	five times
FTM	7	Texas/1-14	7	Texas/1-14-17
FTA	10	Texas/1-14	10	Texas/1-14-17
FT%	1.000 (5-5)	N. Kentucky/12-23 1.0	00 (5-5)	N. Kentucky/12-23-16

• Has played in 50 games, starting four

West Virginia (2016-17)

- Had five points against Oklahoma
- Scored a career-high 16 points in 24 minutes in the win at Texas
- Scored five points with three assists at Texas Tech
- Finished with 13 points in 14 minutes of action against Northern Kentucky
- Had 10 points against UMKC
- Scored nine points against VMI
- Finished with 10 points and three steals against Western Carolina
- Scored six points with two assists at Virginia
- Posted 15 points on 7 of 11 shooting against Temple in the NIT Season Tip Off
- Scored eight points against Illinois in the NIT Season Tip Off
- Had 11 points of 5-of-8 shooting in 16 minutes against New Hampshire
- Scored 112 points against Mississippi Valley State
- Scored eight points in the season opener against Mount St. Mary's

West Virginia (2015-16)

- Averaged 2.4 points and 0.8 rebounds per game
- Averaged 8.6 minutes per game
- Had 15 assists and seven steals
- Hit nine 3 point field goals
- \bullet Finished with seven points in the win at Oklahoma State
- Started and finished with two points against lowa State
- Started and scored two points against Oklahoma
- Made his first collegiate start at Texas and finished with six points
- Scored two points at Kansas and against TCU
- Was 2-of-2 from the field for five points in the win at Iowa State
- Scored seven points with three rebounds in eight minutes against Kansas State
- Finished with three assists in five minutes at Texas Tech
 - Had four points playing a season-high 18 minutes against Oklahoma State
 - Scored four points at Kansas State
 - Had five points against Eastern Kentucky
 - Scored five points against UL Monroe
 - Had 10 points against Bethune-Cookman
 - Scored three points against Stetson

Prior to West Virginia

- Previously attended Williston State College in Williston, North Dakota
- Leading scorer in junior college at 25.0 points per game on 45.4 percent shooting in 2014-15
- Shot 36.7 percent (77-of-210) from 3-point range and 85.2 percent (195-of-229) from the free throw line
- Averaged 4.0 rebounds and 3.4 assists per game, and recorded 46 steals in 30 games
- Reached double figures in every game and had a season high 55 points against North Dakota State
 College of Science
- Had 22 games of 20 points or more and seven games with 30 or more points
- Started 28 of 38 contests and led Williston to a school-record 25 regular season wins and a national ranking of No. 14
- Region 13 Division I NJCAA All-Region Team

							Myers, Te	eyvon												
			Total		3-Point		F-Throw	s		Rebo	unds								Scori	ng
Season	gp-gs	min/avg	fg-fga	pct	fg-fga	pct	ft-fta	pct	off	def	tot	avg	pf	fo	ast	to	blk	stl	pts	avg
2015-16	29-4	249/8.6	21-59	.356	9-29	.310	18-23	.783	4	18	22	0.8	23	0	15	16	0	7	69	2.4
2016-17	21-0	309/14.7	53-121	.438	11-23	.478	36-49	.735	10	15	25	1.2	25	0	29	26	1	15	153	7.3
TOTAL	50-4	558/11.2	74-180	.411	20-52	.385	54-72	.750	14	33	47	0.9	48	0	44	42	1	22	222	4.4



🔞 @WVUHoops

TARIK PHILLIP

6-3 | 195 | G | Sr.

Independence CC Queen City Prep (N.C.) Brooklyn, N.Y.



Tarik Phillip Highs

		ason		reer
utor	21	Oklahoma Stato/12-20	24	Oklah

Minutes	31	Oklahoma State/12-30	34	Oklahoma/2-20-16
Points	20	Kansas State/1-21	22	lowa State/2-22-16
Rebounds	7	Oklahoma/1-18	7	Oklahoma/1-18-17
Assists	8	Oklahoma State/12-30	10	Stetson/11-20-15
Turnovers	3	three times	6	Stephen F. Austin/3-18-16
Blocks	2	two times	3	TCU/3-10-16
Steals	5	Western Carolina/12-7	5	two times
FGM	7	two times	7	two times
FGA	11	two times	11	three times
FG% 1.000	(4-4)	Miss. Valley St./11-141.00	0 (2-2)	four times
3FGM	3	Kansas State/1-21	6	lowa State/2-22-16
3FGA	4	three times	8	lowa State/2-22-16
3FG% 1.000) (1-1)	Miss. Valley St./11-141.00	0 (2-2)	Marshall/12-17-15
FTM	4	four times	8	two times
FTA	6	three times	9	three times
FT% 1.000	(4-4)	two times 1.00	D (8-8) C	LSU/12-4-14

• Has appeared in 89 games, making six career starts

West Virginia (2016-17)

- Finished with eight points against Texas A&M
- Had 10 points against Kansas
- Scored a season high 20 points in 24 minutes at Kansas State
- Had nine points and a career high seven rebounds against Oklahoma
- Scored 12 points at Texas
- Had 11 points with two blocks in the win over No. 1 Baylor
- Scored nine points with two blocks at Texas Tech
- Dished out a season-high eight assists at Oklahoma State
- Posted a game-high 16 points on 7-of-11 shooting against Northern Kentucky
- Scored 13 points with five assists, four rebounds and two steals against Radford
 Finished with eight points, five assists and five steals against Western Carolina
- Finished with eight points, five assists and five st
- Had seven points and two assists at Virginia
- Scored 13 points against Temple in the NIT Season Tip-Off
- Had seven points and two steals against Illinois in the NIT Season Tip-Off
- Had 10 points, five rebounds, four assists and two steals against New Hampshire
- \bullet Scored nine points with five rebounds against Mississippi Valley State
- Made first career start against Mount St. Mary's and finished with nine points

West Virginia (2015-16)

- Appeared in all 35 contests
- Averaged 9.3 points and 2.5 rebounds per game
- Shot 41.7 percent from the field and 40.9 percent from 3-point range
- Shot 70.5 percent from the free throw line with a team-leading 103 made free throws
- Had 98 assists and 53 steals
- Averaged 22.3 minutes per game off the bench
- Was eighth in the Big 12 in steals per game (1.51)
- Finished 14th in the Big 12 in seeds per game (1.5)
- Finished with 13 points and three blocks against TCU in the Big 12 Championship
- Scored 11 points at Baylor
- Had 13 points against Texas Tech
- Scored a career-high 22 points, including 6-of-8 from 3-point range, against Iowa State
- Posted a team high 17 points against Oklahoma
 - Had 19 points and four assists at Texas
- Had 15 points at Florida, including three 3 point field goals
- Scored 20 points, including eight points in the final 58 seconds, in the win at Texas Tech
- Scored 18 points with three assists in the win at TCU
- Posted 14 points, including the go-ahead basket, in the double-overtime win at Kansas State
- Scored 11 points with four assists against Marshall
- Registered a career-high 10 assists against Stetson

West Virginia (2014-15)

- Appeared in 34 games as a sophomore
- Averaged 4.1 points per contest
- Shot 46.9 percent from the field
- Averaged 12.9 minutes per game
- Had 28 assists and 38 steals
- Had six points and four rebounds against Maryland in the NCAA Tournament

						Phillip, Tarik														
			Total		3-Point		F-Throw	s		Rebo	ounds								Scori	ng
Season	gp-gs	min/avg	fg-fga	pct	fg-fga	pct	ft-fta	pct	off	def	tot	avg	pf	fo	ast	to	blk	stl	pts	avg
2014-15	34-0	439/12.9	45-96	.469	6-28	.214	42-61	.689	21	30	51	1.5	49	0	28	33	2	38	138	4.1
2015-16	35-0	782/22.3	93-223	.417	36-88	.409	103-146	.705	24	63	87	2.5	87	3	98	71	9	53	325	9.3
2016-17	21-6	472/22.5	67-143	.469	20-53	.377	37-59	.627	14	47	61	2.9	37	0	57	26	6	34	191	9.1
TOTAL	90-6	1693/18.8	205-462	.444	62-169	.367	182-266	.684	59	140	199	2.2	173	3	183	130	17	125	654	7.3





Logan Routt Highs

	269	ison
Minute	es 5	two times
Points	4	UMKC/12-17
Rebou	nds 3	two times
Assists	1	Western Carolina/12-7
Turnov	vers 1	two times
Blocks	1	New Hampshire/11-20
Steals	0	
FGM	1	three times
FGA	2	Manhattan/11-28
FG%	1.000 (1-1)	two times
3FGM	0	
3FGA	0	
3FG%	.000	
FTM	2	UMKC/12-17
FTA	2	three times
FT%	1.000 (2-2)	UMKC/12-17

• Has appeared in 10 career games

West Virginia (2016-17)

- Saw two minutes of action against Northern Kentucky
- Had one points in two minutes against Radford
- Scored four points with three rebounds and two blocks in three minutes vs. UMKC
- Played five minutes against Western Carolina
- Scored three points and grabbed three rebounds in five minutes vs. Manhattan
- Played three minutes against Illinois in the NIT Season Tip Off
- Scored his first collegiate basket against New Hampshire
 - Played three minutes in his first collegiate game vs. Mississippi Valley State

West Virginia (2015-16)

• Sat out his freshman season from competition

In High School

- Tallied 1,089 career points at Cameron High
- Scored 493 points as a senior
- Averaged 20 points, four assists, 14 rebounds and six blocks per game
- Set school records for blocks in a season (146) and career (325)
- Shot 66 percent from the field
- Had 22 double doubles and three triple doubles
- Mason-Dixon Co-Player of the Year
 Named an OVAC All-Star and North-South All-Star
- All-State Class A First Team
- All-USA Today Team Second Team selection
 Played for coach Chad Clutter
- Played AAU basketball for the West Virginia Reign
- Was a three-year starter at quarterback
- Captain who was named honorable mention all-state
- Recorded 13 wins as a starter
- Played baseball for three years in high school
- Earned OVAC First-Team honors
- Was OVAC Player of the Year Runner-Up
- Had eight career home runs and hit .380 as a junior
- Earned third team all-state honors


							Routt, L	ogan												
			Total		3-Point		F-Throw	s		Rebo	unds								Scori	ng
Season	gp-gs	min/avg	fg-fga	pct	fg-fga	pct	ft-fta	pct	off	def	tot	avg	pf	fo	ast	to	blk	stl	pts	avg
2016-17	10-0	29/2.9	3-4	.750	0-0	.000	4-6	.667	7	4	11	1.1	6	0	1	2	3	0	10	1.0
TOTAL	10-0	29/2.9	3-4	.750	0-0	.000	4-6	.667	7	4	11	1.1	6	0	1	2	3	0	10	1.0



BRANDON WATKINS

6-9 | 225 | F | Sr.

Grady HS Decatur, Ga.



Brandon Watkins Highs

	Sea	ison	Car	eer
Minutes	25	Oklahoma State/I	2-30 25	two times
Points	12	UMKC/12-17	14	Kansas State/2-11-15
Rebound	ls 10	VMI/12-10	11	Marshall/12-14-13
Assists	2	Oklahoma/1-18	2	three times
Turnover	s 2	three times	4	Marshall/12-14-14
Blocks	3	N. Kentucky/12-23	5	Texas/1-13-14
Steals	2	three times	2	six times
FGM	5	Baylor/1-10	6	two times
FGA	9	Miss. Valley St./11-1	4 11	Texas/3-13-14
FG% 1.0	000 (4-4)	two times	1.000 (4-4)	two times
3FGM	0		0	
3FGA	0		0	
3FG%	.000		.000	
FTM	5	VMI/12-10	5	VMI/12-10-16
FTA	7	VMI/12-10	7	VMI/12-10-16
FT% 1	.000 (1-1)	Texas A&M/1-28	2-2 (1.000)	three times

• Has played in 98 career games, making nine starts

West Virginia (2016-17)

- Had seven points against Texas A&M
- Scored 11 points in 12 minutes in the win over No. 1 Baylor
- Had eight points on 4 of 5 shooting from the field against TCU
- Scored eight points on 4 of 4 shooting at Texas Tech
- Started at Oklahoma State and finished with nine points and six rebounds
- Made his first start of the year, finishing with eight points, five rebounds and three blocks vs. NKU
- Had seven points and five rebounds in 11 minutes of action vs. Radford
- Posted a season-high 12 points on 4-of-4 shooting in 10 minutes against UMKC
- Registered his first double-double of the season with 11 points and 10 rebounds against VMI
- · Scored six points with three rebounds and two steals at Virginia
- Posted seven points with two steals against Manhattan
- Scored six points on 3-of-3 shooting from the field against Illinois in the NIT Season Tip-Off
- Had eight points, seven rebounds and two blocks against Mississippi Valley State
- Scored nine points and grabbed eight rebounds in 12 minutes against Mount St. Mary's

West Virginia (2015-16)

- Played in 23 contests • Scored 14 points and grabbed 24 rebounds
- Blocked six shots
- Missed the first six games recovering from off-season knee surgery • Grabbed five rebounds and had two blocks in the win at TCU
- Scored six points with six rebounds in his first game back against Kennesaw State

West Virginia (2014-15)

- Named to the Academic All Big 12 Men's Basketball Second Team
- Played in 23 games before a knee injury sidelined him for the remainder of the season
- Averaged 1.9 points and 1.4 rebounds per game
- Blocked 14 shots
- Finished with a career-high 14 points and nine rebounds in 17 minutes in the win over Kansas State
- Finished with six points and eight rebounds in seven minutes at TCU
- Missed the first seven games due to illness
- Returned for the LSU game and finished with two points and two blocks

West Virginia (2013-14)

- Played in 32 games, making one start
- Averaged 11.3 minutes per game
- Averaged 2.7 points and 2.8 rebounds per contest
- Shot 45.2 percent from the field
- Led West Virginia in blocks with 24
- Team highs of 10 points and seven rebounds against Texas in Big 12 Championship
- Grabbed five rebounds against lowa State
- Had six rebounds, five blocks and four points against Texas
- Made his first career start vs. William & Mary, finished with two points and four rebounds
- Had eight rebounds, three blocks and two steals in 16 minutes against Purdue
- Named Most Outstanding Player of the Chesapeake Energy Capital Classic
- First career double double with 12 points and 11 rebounds against Marshall

						۷	Vatkins, B	rando	n											
			Total		3-Point		F-Throw:	s		Rebo	ounds								Scori	ng
Season	gp-gs	min/avg	fg-fga	pct	fg-fga	pct	ft-fta	pct	off	def	tot	avg	pf	fo	ast	to	blk	stl	pts	avg
2013-14	32-1	361/11.3	38-84	.452	0-0	.000	9-25	.360	38	51	89	2.8	78	3	10	10	24	11	85	2.7
2014-15	23-0	154/6.7	19-41	.463	0-0	.000	6-14	.429	21	12	33	1.4	27	0	4	15	14	5	44	1.9
2015-16	23-0	125/5.4	6-18	.333	0-0	.000	2-6	.333	10	14	24	1.0	30	0	4	10	6	1	14	0.6
2016-17	20-8	301/15.1	57-91	.626	0-0	.000	18-36	.500	29	49	78	3.9	37	1	8	14	15	11	132	6.6
TOTAL	98-9	941/9.6	120-234	.513	0-0	.000	35-81	.432	98	126	224	2.3	172	4	26	49	59	28	275	2.8









Lamont West Highs

	26	eason	
Minut	es 18	New Hampshire/11-20	
Points	s 13	New Hampshire/11-20	
Rebou	unds 8	Mount St. Mary's/11-11	
Assist	s 3	New Hampshire/11-20	
Turno	vers 2	UMKC/12-17	
Blocks	1	l six times	
Steals	1	I nine times	
FGM	5	New Hampshire/11-20	
FGA	8	two times	
FG%	1.000 (3-3)	Oklahoma State/12-30	
3FGM	3	Oklahoma State/12-30	
3FGA	5	UMKC/12-17	
3FG%	1.000 (3-3)	Oklahoma State/12-30	
FTM	6	Manhattan/11-28	
FTA	8	Manhattan/11-28	
FT%	1.000 (4-4)	Miss. Valley St./11-14	

• Has played in 21 career games

West Virginia (2016-17)

- Had three points against Kansas and Texas A&M
- Scored eight points at Kansas State
 - Had three points at Texas
 - Scored 10 points at Texas Tech
 - Had nine points on 3-of-3 shooting from 3-point range at Oklahoma State
 - Finished with 10 points in 12 minutes against UMKC
 - Had seven points in nine minutes against VMI
 - Scored eight points, including two 3-pointers, in nine minutes at Virginia
 - Had six points on 6 of 8 shooting from the free throw line against Manhattan
 - Scored seven points in nine minutes against Illinois in the NIT Season Tip-Off
 - Had 13 points on 5 of 8 shooting and three assists in 18 minutes against New Hampshire
 - Scored 12 points in nine minutes against Mississippi Valley State
 - Scored seven points and grabbed eight rebounds vs. Mount St. Mary's in his first collegiate game

West Virginia (2015-16)

• Sat out his first season from competition

In High School

• Averaged 17.8 points, 7.7 rebounds, 1.4 assists and 2.6 blocks per game at Miller Grove High in Lithonia, Georgia

- Shot 59 percent from the field and 73 percent from the free throw line
- Led Miller Grove to a 27-4 record and a 14-0 mark in Region 6-AAAAA, falling shy of the Class AAAAA state championship
- Had double-doubles with 11 points and 12 rebounds against Druid Hills and 14 points and 10 rebounds against Southwest DeKalb
- Played for coach Sharman White
- Earned a spot on the 2015 DeKalb County Boys' All-Star team
- Earned Class AAAAA Georgia All-State Honorable Mention honors

• Previously attended Withrow High in Cincinnati, the same school as current Mountaineer Devin Williams

(V) @WVUHoops #HailWV

							West, La	mont												
			Total		3-Point	unds								Scori	ng					
Season	gp-gs	min/avg	fg-fga	pct	fg-fga	pct	ft-fta	pct	off	def	tot	avg	pf	fo	ast	to	blk	stl	pts	avg
2016-17	21-0	223/10.6	37-89	.416	19-52	.365	29-36	.806	17	23	40	1.9	31	0	12	7	6	9	122	5.8
TOTAL	21-0	223/10.6	37-89	.416	19-52	.365	29-36	.806	17	23	40	1.9	31	0	12	7	6	9	122	5.8





Game #1

No. 20/18 West Virginia 87, Mount St. Mary's 59 Nov. 11, 2016 • WVU Coliseum

Morgantown, W.Va.

Мо															
	ount St. Mary's 59 • 0-1		Total	3-Ptr		Rel	hound	ic.							
==	Player		FG-FGA		FT-FTA		Def	· .	PF	тр	٨	то	Blk	Stil	Min
05	Wray, Chris	f	2-3	0-0	1-2	2	1	3	3	5	1	3	0	1	19
01	Sallah, Mawdo	c	0-2	0-0	1-2	1	1	2	4	1	0	0	0	o	14
00	Robinson, Junior		1-10	1-6	2-2	1	2	2	4	5	3	1	1	2	32
23	Alexander, Greg	9	5-11	4-9	1-2	0	1	1	0	15	0	0	2	2	30
55	Long, Elijah	9	5-10	0-2	4-4	0	5	5	3	14	4	8	0	0	28
04	Nwandu, Khalid	9	0-2	0-2	3-6	0	2	2	3	3	0	3	1	0	14
10	Wilson Miles		4-8	1-2	2-2	2	2	4	4	11	0	3	1	0	21
11	Miller, Will		1-4	1-4	0-0	0	1	1	1	3	1	2	0	1	18
12	Glover, Charles		0-1	0-1	0-0	0	0	0	0	0	1	1	0	ó	7
20	Gurdon, Sean		0-0	0-0	0-0	0	1	1	0	ő	0	0	0	0	2
25	Thurston, Bryce		1-1	0-0	0-0	0	1	1	0	2	0	0	0	ő	4
54	Gomes, Ryan		0-2	0-0	0-0	1	3	4	5	0	0	0	ŏ	ŏ	11
	Team					4	1	5						-	
	Totals		19-54	7-24	14-20	11	21	32	25	59	10	21	5	6	200
	EG % 1st Half: 7-28 25	- 00/ 0-	nd half: 12	-26 46:		ne: ·	19-54		5 2%						
				-26 46. -9 33.1			7-24		5.2% 9.2%						Deadba lebouro
				-12 66		ne: '			0.0%						3
\$\$	Player			FG-FGA		Off		Tot		TP	Α	то	Blk	Stl	Min
11	Adrian, Nathan	f	4-6	1-2	4-5	1	2	3	3	13	3	2	0	0	22
23	Ahmad, Esa	f	4-10	0-0	0-0	1	2	3	1	8	2	1	0	0	21
45	Macon, Elijah	c	2-3	0-0	1-4	1	2	3	1	5	1	1	3	1	17
02	Carter, Jevon	9	4-8	1-5	1-2	0	2	2	1	10	2	1	0	0	27
12	Phillip, Tarik	9	3-5	1-2	2-2	0	3	3	2	9	2	3	0	1	15
00	Myers, Teyvon		3-7	0-1	2-3	0	1	1	1	8	1	0	0	1	20
03	Bolden, James		2-5	2-4	0-0		1			6			0	0	14
	Long, James					1									
13	Under Oberei		0-0	0-0	0-0	0	0	0	1	0	0	0	0	0	3
14	Harler, Chase		0-4	0-0	0-0 1-2	0	0	0	1	0	0	0	0	0	14
14 15	West, Lamont		0-4 3-8	0-0 1-3	0-0 1-2 0-0	0 0 5	0 2 3	0 2 8	1 2 4	0 1 7	0	0	0	0	14 14
14 15 20	West, Lamont Watkins, Brandon		0-4 3-8 4-5	0-0 1-3 0-0	0-0 1-2 0-0 1-5	0 0 5 4	0 2 3 4	0 2 8 8	1 2 4	0 1 7 9	0 0 0 1	0 1 1 1	0 0 1 0	0 1 1	14 14 12
14 15 20 25	West, Lamont Watkins, Brandon Bender, Maciej		0-4 3-8 4-5 0-1	0-0 1-3 0-0 0-1	0-0 1-2 0-0 1-5 0-0	0 0 5 4 1	0 2 3 4 0	0 2 8 8	1 2 4 1 0	0 1 7 9 0	0 0 1 0	0 1 1 1	0 0 1 0	0 1 1	14 14 12 9
14 15 20 25	West, Lamont Watkins, Brandon Bender, Maciej Konate, Sagaba		0-4 3-8 4-5	0-0 1-3 0-0	0-0 1-2 0-0 1-5	0 0 5 4 1 2	0 2 3 4 0 4	0 2 8 8 1 6	1 2 4	0 1 7 9	0 0 0 1	0 1 1 1	0 0 1 0	0 1 1	14 14 12
14 15 20 25	West, Lamont Watkins, Brandon Bender, Maciej Konate, Sagaba Team		0-4 3-8 4-5 0-1 3-5	0-0 1-3 0-0 0-1 0-0	0-0 1-2 0-0 1-5 0-0 5-6	0 0 5 4 1 2 3	0 2 3 4 0 4 0 4 0	0 2 8 8 1 6 3	1 2 4 1 0 2	0 1 7 9 0 11	0 0 0 1 0 0 0 0 0 0 0 0 0 0 0 0 0 0 0 0	0 1 1 1 1	0 0 1 0 1 2	0 1 1 1 0	14 14 12 9 12
14 15 20 25 50	West, Lamont Watkins, Brandon Bender, Maciej Konate, Sagaba Team Totals		0-4 3-8 4-5 0-1 3-5 32-67	0-0 1-3 0-0 0-1 0-0 6-18	0-0 1-2 0-0 1-5 0-0 5-6 17-29	0 0 5 4 1 2 3 19	0 2 3 4 0 4 0 4 0 26	0 2 8 1 6 3 45	1 2 4 1 0 2 21	0 1 7 9 0	0 0 1 0	0 1 1 1	0 0 1 0	0 1 1 0 6	14 14 12 9 12 200
14 15 20 25 50	West, Lamont Watkins, Brandon Bender, Maciej Konate, Sagaba Team Totals FG % 1st Half: 17-31 54		0-4 3-8 4-5 0-1 3-5 32-67 ad half: 15	0-0 1-3 0-0 0-1 0-0 6-18 6-18	0-0 1-2 0-0 1-5 0-0 5-6 17-29 7% Gai	0 0 5 4 1 2 3 19 me: 3	0 2 3 4 0 4 0 26 32-67	0 2 8 1 6 3 45	1 2 4 1 0 2 21 7.8%	0 1 7 9 0 11	0 0 0 1 0 0 0 0 0 0 0 0 0 0 0 0 0 0 0 0	0 1 1 1 1	0 0 1 0 1 2	0 1 1 0 6	14 14 12 9 12 200 Deadba
14 15 20 25 50	West, Lamont Watkins, Brandon Bender, Maciej Konate, Sagaba Team Totals FG % 1st Half: 17-31 54 FG % 1st Half: 1-7 14	1.3% 2r	0-4 3-8 4-5 0-1 3-5 32-67 ad half: 15	0-0 1-3 0-0 0-1 0-0 6-18	0-0 1-2 0-0 1-5 0-0 5-6 17-29 7% Gai 5% Gai	0 0 5 4 1 2 3 19 me: 3 me: 3	0 2 3 4 0 4 0 4 0 26	0 2 8 1 6 3 45 45	1 2 4 1 0 2 21	0 1 7 9 0 11	0 0 0 1 0 0 0 0 0 0 0 0 0 0 0 0 0 0 0 0	0 1 1 1 1	0 0 1 0 1 2	0 1 1 0 6	14 14 12 9 12 200 Deadba
14 15 20 25 50	West, Lamont Watkins, Brandon Bender, Maciej Konate, Sagaba Team Totals FG % 1st Half: 17-31 FG % 1st Half: 1-7 14 FT % 1st Half: 8-14	1.3% 2r 7.1% 2r	0-4 3-8 4-5 0-1 3-5 32-67 ad half: 15 ad half: 5 ad half: 9	0-0 1-3 0-0 0-1 0-0 6-18 -36 41.3 -11 45.5	0-0 1-2 0-0 1-5 0-0 5-6 17-29 7% Gai 5% Gai	0 0 5 4 1 2 3 19 me: 3 me: 3	0 2 3 4 0 4 0 26 32-67 6-18	0 2 8 1 6 3 45 45	1 2 4 1 0 2 21 7.8% 3.3%	0 1 7 9 0 11	0 0 0 1 0 0 0 0 0 0 0 0 0 0 0 0 0 0 0 0	0 1 1 1 1	0 0 1 0 1 2	0 1 1 0 6	14 14 12 9 12 200 200
14 15 20 25 50 3 Offic	West, Lamont Watkins, Brandon Bender, Maciej Konate, Sagaba Team Totals FG % 1st Half: 17-31 54 FG % 1st Half: 17-7 14 FT % 1st Half: 8-14 55 ials: Ray Natili, Geny Pollan	1.3% 2r 7.1% 2r d, Tommy	0-4 3-8 4-5 0-1 3-5 32-67 ad half: 15 ad half: 5 ad half: 9 Short	0-0 1-3 0-0 0-1 0-0 6-18 6-18 6-18 6-18 11 45.5 11 45.5 15 60.0	0-0 1-2 0-0 1-5 0-0 5-6 17-29 7% Gai 5% Gai	0 0 5 4 1 2 3 19 me: 3 me: 3	0 2 3 4 0 4 0 26 32-67 6-18	0 2 8 1 6 3 45 45	1 2 4 1 0 2 21 7.8% 3.3%	0 1 7 9 0 11	0 0 0 1 0 0 0 0 0 0 0 0 0 0 0 0 0 0 0 0	0 1 1 1 1	0 0 1 0 1 2	0 1 1 0 6	14 14 12 9 12 200 Deadba
14 15 20 25 50 3 Offic Tech	West, Lamont Watkins, Brandon Bender, Maciej Konate, Sagaba Team Totals FG % 1st Half: 17-31 54 FG % 1st Half: 17-31 54 FG % 1st Half: 8-14 57 tials: Ray Natill, Gerry Pollan mical fouls: Mount St. Mary:	1.3% 2r 7.1% 2r d, Tommy	0-4 3-8 4-5 0-1 3-5 32-67 ad half: 15 ad half: 5 ad half: 9 Short	0-0 1-3 0-0 0-1 0-0 6-18 6-18 6-18 6-18 11 45.5 11 45.5 15 60.0	0-0 1-2 0-0 1-5 0-0 5-6 17-29 7% Gai 5% Gai	0 0 5 4 1 2 3 19 me: 3 me: 3	0 2 3 4 0 4 0 26 32-67 6-18	0 2 8 1 6 3 45 45	1 2 4 1 0 2 21 7.8% 3.3%	0 1 7 9 0 11	0 0 0 1 0 0 0 0 0 0 0 0 0 0 0 0 0 0 0 0	0 1 1 1 1	0 0 1 0 1 2	0 1 1 0 6	14 14 12 9 12 200 Deadba
14 15 20 25 50 3 Offic Tech Atter	West, Lamont Watkins, Brandon Bender, Maciej Konate, Sagaba Team Totals FG % 1st Half: 17-31 54 FG % 1st Half: 17-7 14 FT % 1st Half: 8-14 55 ials: Ray Natili, Geny Pollan	1.3% 2r 7.1% 2r d, Tommy s-None. W	0-4 3-8 4-5 0-1 3-5 32-67 ad half: 15 ad half: 5 dd half: 9 Short est Virginia	0-0 1-3 0-0 0-1 0-0 6-18 	0-0 1-2 0-0 1-5 0-0 5-6 17-29 7% Gai 5% Gai	0 0 5 4 1 2 3 19 me: 3 me: 3	0 2 3 4 0 4 0 26 32-67 6-18	0 2 8 1 6 3 45 45	1 2 4 1 0 2 21 7.8% 3.3%	0 1 7 9 0 11	0 0 0 1 0 0 0 0 0 0 0 0 0 0 0 0 0 0 0 0	0 1 1 1 1	0 0 1 0 1 2	0 1 1 0 6	14 14 12 9 12 200 Deadba
14 15 20 25 50 3 Offic Tech Atter Gorr	West, Lamont Watkins, Brandon Bender, Maciej Konate, Sagaba Team Totals FC % 1st Halt. 17-31 SFC % 1st Halt. 17-7 FC % 1st Halt. 1-7 Halt. Ray, Natl., Geny Pollaninical foods: Mount 5t. Maryn aniael Ray, Natl., Geny Pollaninical foods: Mount 5t. Maryn ess. (MSM) fouled out with 2:	1.3% 2r 7.1% 2r d, Tommy s-None. W 24 remaini	0-4 3-8 4-5 0-1 3-5 32-67 ad half: 5 ad half: 9 Short lest Virginia ng in the g	0-0 1-3 0-0 0-1 0-0 6-18 536 41.: 11 45.: 15 60.0 -None. ame.	0-0 1-2 0-0 1-5 0-0 5-6 17-29 7% Gai 5% Gai	0 0 5 4 1 2 3 19 me: 3 me: 3	0 2 3 4 0 4 0 26 32-67 6-18	0 2 8 1 6 3 45 45	1 2 4 1 0 2 21 7.8% 8.6%	0 1 7 9 0 11 87	000000000000000000000000000000000000000	011111111111111111111111111111111111111	00110112	0 1 1 1 0 6	14 14 12 9 12 200 200
14 15 20 25 50 3 Offic Tech Atter Gorr	West, Lamont Watkins, Brandon Bender, Maciej Konate, Sagaba Team Totals FG % 1st Half: 17.31 FG % 1st Half: 17.71 FT % 1st Half: 8-14 ST % 1st Half: 8-14 Statistic 8-14	1.3% 2r 7.1% 2r d, Tommy s-None. W	0-4 3-8 4-5 0-1 3-5 3-5 3-2-67 id half: 15 id half: 9 Short lest Virginia ing in the g 2nd Tr	0-0 1-3 0-0 0-1 0-0 6-18 	0-0 1-2 0-0 1-5 0-0 5-6 17-29 7% Gai 5% Gai	0 0 5 4 1 2 3 19 me: 3 me: 3	0 2 3 4 0 4 0 26 32-67 6-18	0 2 8 8 1 6 3 45 45 45	1 2 4 1 0 2 21 7.8% 3.3%	0 1 7 9 0 11	000011000	0 1 1 1 1	0 0 1 0 1 2 7	0 1 1 1 0 6	14 14 12 9 12 200 200

Recap

Last FG - MOUNT 2nd-04:10, WVU 2nd-01:30. Largest lead - MOUNT None, WVU by 30 2nd-00:33. MOUNT led for 00:00 WVU led for 37:45 Game was

West Virginia forced 21 turnovers that turned into 26 points and that powered the 20th-ranked Mountaineers to a season-opening 87-59 victory over Mount St. Mary's at the WVU Coliseum.

A curious crowd of 10,510 got their first look at the newly renovated concourse area to the 46-year-old arena, and then watched the same old Bob Huggins' Mountaineers run away with another non-conference home victory.

"Generally when you miss free throws the way we missed free throws, and you are as careless with the ball the way we were today, you're not really ready to play," said Huggins. "We just weren't very good.'

Nathan Adrian led a balanced stat sheet with 13 points on fourof six shooting, freshman Sagaba Knonate came off the bench to contribute 11 points and six rebounds and Jevon Carter added 10.

"I was really encouraged with Sags. I thought Sags played really well; protects the basket, he rebounds the ball, he catches the ball so I was happy with him," said Huggins.

Eleven different players had double-digit minutes, no starter played more than Carter's 27 and eight different guys scored seven points or more

West Virginia (1-0) shot 47.8 percent from the floor, hit 17 of 29 from the free throw line, made six of 18 from 3 and never trailed in the game, leading by 19 at halftime and reaching its biggest margin of 29 at the end of the game.

The Mountaineers grabbed 19 offensive rebounds, blocked seven shots - three coming from junior forward Elijah Macon - and made six steals

Mount St. Mary's (0-1) got 15 points from Greg Alexander, 14 from Elijah Long and 11 from Miles Wilson.

West Virginia had a 45-32 edge on the glass in a game that featured a foul a minute - a combined 46 in 40 minutes of action.

"I was extremely disappointed in the second half with the pressure when they just kept driving down and shooting layups," said Huggins. "That hasn't happened in two years and now all of a sudden with this group it's happening."

Notebook

The Mountaineers now own a 93-15 all-time record in season openers, including a 99-9 record in home openers.

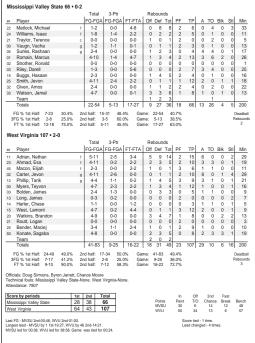
The crowd of 10,510 was the fifth time in Coliseum history that WVU had a crowd of 10,000 or more in the month of November.

Tarik Phillip made his first career start as a Mountaineer.

Game #2

No. 19/19 West Virginia 107, Mississippi Valley State 66 Nov. 14, 2016 • WVU Coliseum

Morgantown, W.Va.



Recap

Score tied - 0 times. Lead changed - 0 time

Nathan Adrian scored 15 points and grabbed 14 rebounds to lead 19th-ranked West Virginia to a 107-66 victory over Mississippi Valley State at the WVU Coliseum.

The Delta Devils led briefly 3-2 on an Isaac Williams 3 but the Mountaineers had this one in hand by the 15-minute mark of the first half, leading 21-7.

"I thought we came out and played with a lot of energy and played pretty well early and in the second half we decided we were done for the day." said West Virginia coach Bob Huggins.

At halftime, the margin swelled to 64-28 and for a while it looked like West Virginia might challenge the Coliseum record for points scored, that coming against Alaska Fairbanks on November 25, 1994 when the Mountaineers put 132 on the Nanocks, but WVU hit a lull at the six-minute mark and remained stuck on 96 points for more than three minutes.

"I understand it's hard to play when you're up by 40 at halftime or whatever it was, but all we talked about at halftime was get better," said Huggins. "And we talked about was where they were entering the ball, how they were entering the ball, how we can do a better job, can we work on this in the second half? But we didn't."

Tevvon Mvers eventually scored the team's 100th point with 2:22 left

Huggins once again substituted liberally, particularly in the second half and usually following mistakes, with all 13 players dressed getting significant minutes.

In the season opening blowout win against Mount St. Mary's, 11 different players got into the scoring column. This time, it was 12, with WVU also getting double digit efforts from Myers and Lamont West (12 each) and 10 from Esa Ahmad and Jevon Carter.

"I know I'm playing a lot of people and I'm playing a lot of combinations and our deal was we are going to play more people than anybody else and be fresher than everybody else and we gave up nine layups and a tip in in the second half," noted Huggins. 'That's uncalled for and it didn't happen in the first half when we were chasing them down.

Mississippi Valley State committed 26 turnovers which translated into 34 points for the Mountaineers

An announced crowd of 7.807 attended the game.

Notebook

The Mountaineers had 64 points at halftime, five points shy of the school record for first half points set against Alaska-Fairbanks in 1994

Game #3

No. 19/19 West Virginia 100, New Hampshire 41 Nov. 20. 2016 • WVU Coliseum

Morgantown, W.Va. • NIT Season Tip-Off

12 21 00 05	Player Iba Camara Tanner Leissner	f		FG-FGA			Def		PF	TP	A	TO	Blk	Sti	Min
21 00 05			5-12	0-0	0-1	1	11	12	2	10	1	7	2	1	31
00 05		f	2-8	0-2	4-4	2	9	11	3	8	1	1	0	2	39
05 11	Jaleen Smith		0-3	0-2	0-0	0	2	2	5	0	4	5	0	0	27
11	Daniel Dion	9	3-8	2-7	2-3	0	1	1	3	10	1	5	0	1	40
	Jordan Reed	9	1-2	1-2	0-0	0	0	0	1	3	0	2	0	0	12
	Keon Burns	g	0-3	0-3	0-0	0	0	0	1	0	1	4	0	0	15
	John Oawuche		1-1	0-0	2-2	2	2	4	0	4	0	4	0	0	14
	Kiiana Love		2-5	1-3	0-0	0	0	0	3	5	0	8	0	0	13
	David Watkins		0-4	0-3	1-2	0	2	2	0	1	0	2	0	0	9
	Team		0*4	0.3	1-2	3	1	4	0		0	4	0	0	9
	Totals		14-46	4-21	9-12	8	28	36	18	41	8	34	2	4	200
			1							4.1	0	54	2		
				-24 29.3			14-46		0.4%						Deadbal
				-11 18. 5-8 62.			4-21 9-12		9.0% 5.0%					к	ebound 1
	-1%15tHair: 4-4 100	0.0% 2	nd hair: t	-8 62.	5% Ga	me:	9-12		5.0%						
Nes	st Virginia 100 • 3-0														
	•		Total	3-Ptr		Re	boun	ds							
12	Player		EG-EGA	FG-FGA	ET-ETA	Off	Def	Tot	PF	TP	Α	то	Blk	Stil	Min
	Adrian, Nathan	f	5-13	2-5	0-0	5	2	7	0	12	4	0	0	0	26
	Ahmad, Esa	f	4-8	1-4	5-7	3	5	8	1	14	2	1	0	2	25
	Konate, Sagaba	f	1-2	0-0	0-2	1	1	2	2	2	0	0	1	3	16
	Carter, Jevon	9	5-10	2-6	0-0	0	3	3	1	12	3	3	1	5	29
	Phillip, Tarik	9	3-6	0-2	4-6	0	5	5	1	10	4	1	0	2	27
	Mvers, Tevvon	9	5-8	1-2	0-1	0	3	3	1	11	2	1	0	1	16
	Bolden, James		2-3	2-3	0-0	0	0	0	0	6	2	1	0	o	7
	Long, James		2-3	2-2	0-0	0	0	0	0	6	2	1	0	3	8
	Harler, Chase		3-5	3-5	0-0	0	1	1	3	9	2	1	0	2	14
	West, Lamont		5-8	2-3	1-2	0	2	2	1	13	3	0	0	1	18
	Routt, Logan		1-1	0-0	0-0	1	1	2	2	2	0	0	1	o	4
	Bender, Maciei		1-1	0-0	1-2	0	1	1	4	3	0	1	1	0	10
	Team			00	1.2	0	2	2		0	0	1		Ŭ	10
	Totals		37-68	15-32	11-20	10	26	36	16	100	24	11	4	19	200
										100	2.1				
			nd half: 19 nd half: 10				37-68 15-32		4.4% 6.9%						Deadbal
			nd half: 6				11-20		5.0%						2
	1 /2 104 1001. 0°0 04		nu null. U		Ja Ga		20	3	0.070						
	als: Bert Smith, Gary Maxw														
	nical fouls: New Hampshire dance: 8842	-None. W	est Virginia	None.											
	uance: 6642 n (UNH) fouled out with 7:39	remainir	a in the car	ne											
	. (a.c.), .c		.g i gui												
	e by periods	1st		otal					In	0		2nd		ast	
√ew	Hampshire	20		41			Point	\$	Paint 10	T/		Chano 6		eak 2	Bench 10
Nest	t Virginia	46	54 1	00			WVU		32	4		9		6	50

Recap

Bob Huggins said after the first two games that he wanted a full 40 minutes from his 19th-ranked WVU men's basketball team.

He got it against New Hampshire.

West Virginia smothered the Wildcats with a suffocating full-court press and some accurate 3-point shooting to roll to a 100-41 victory at the WVU Coliseum in the opening game of the NIT Season Tip Off in front of 8.842.

"I thought our rotations were really good, it's a hard matchup for them - they're a half-court team that likes to run a lot of sets and Bill (Herrion) does a great job of coaching them," said West Virginia coach Bob Huggins, now six wins shy of becoming just the ninth coach in NCAA Division I history to achieve 800 career victories. "That pressure keeps mounting and mounting and mounting and I like what we did today.

West Virginia (3-0) used a 24-4 run early in the first half to build an insurmountable 46-20 halftime lead. In the second half, the Mountaineers kept their foot on the pedal as Huggins used every player he had available

Six different players reached double figures, led by sophomore forward Esa Ahmad's career-high-tying 14 points.

"We've been on him pretty good kind of revving the motor up a little more and I thought he played a lot harder today," said Huggins. "When he's running the floor and getting a full head of steam he's probably going to finish it over most people."

Freshman forward Lamont West contributed 13, Jevon Carter and Nathan Adrian 12 each, 11 by Teyvon Myers and 10 from Tarik Phillip.

The backups even got into the act, freshman guard Chase Harler scoring nine, backup guards James Long and Beetle Bolden contributing six each and freshman center Logan Routt recording a late tip in basket for his first career points as a Mountaineer

Overall, WVU's bench outscored UNH's 50-10.

The only unresolved matter was if West Virginia was going to set a school record for forced turnovers established in 2014 with 36 against VMI.

New Hampshire finished two shy of that with 34. West Virginia shot 54.4 percent overall, and 46.8 percent from 3, making 15 of 32.

Notebook

West Virginia scored 100 or more points in back-to-back games for the first time since the second and third games of the 1997-98 season.





Game #4

No. 19/17 West Virginia 89, Illinois 57 Nov. 24, 2016 • Barclays Center

Brooklyn, N.Y. • NIT Season Tip-Off

	nois 57 • 4-2														
			Total	3-Ptr		Re	boun	ds .							
	Player		FG-FGA	FG-FGA	FT-FTA	Off	Def	Tot	PF	TP	A	то	Blk	Stl	Mir
43	Finke, Michael	f	5-10	2-4	1-2	3	1	4	2	13	1	3	0	1	27
22	Morgan, Maverick	с	1-3	0-0	0-0	1	1	2	2	2	0	1	0	0	14
01	Tate, Javlon	g	1-5	0-0	1-2	2	4	6	2	3	4	3	0	0	23
13	Abrams, Tracy	g	2-6	0-2	0-0	0	1	1	3	4	1	1	0	0	23
21	Hill, Malcolm	g	2-8	1-5	2-4	2	2	- 4	2	7	0	3	0	0	28
00	Williams, D.J.		0-6	0-1	0-0	1	1	2	2	0	1	1	0	0	14
03	Lucas, Te'Jon		1-1	0-0	2-3	0	1	- 1	2	- 4	1	3	0	1	16
05	Coleman-Lands, Jalen		1-5	0-3	0-1	0	2	2	4	2	2	2	1	0	18
12	Black, Leron		2-4	0-0	2-2	2	7	9	4	6	0	3	0	0	16
23	Jordan, Aaron		1-2	1-2	1-2	0	0	0	0	- 4	0	0	0	0	5
33	Thorne Jr., Mike		6-6	0-0	0-1	3	4	7	1	12	0	0	0	0	16
	Team					2	0	2				4			
	Totals		22-56	4-17	9-17	16	24	40	24	57	10	24	1	2	200
	FG % 1st Half: 11-25 44.0%	2	d half: 1	1-31 35	5% Go	me: :	22-56	3	3%						Deadha
	FG % 1st Half: 3-10 30.0%			1-7 14			4-17		3.5%						Rebour
	FT % 1st Half: 4-8 50.0%	21	d half:	5-9 55.0	6% Ga	me:	9-17	5	2.9%						1
We	st Virginia 89 • 4-0		Total	3-Ptr		Rei	houn	-le							
	8				FT-FTA				PF	тр		-		0.1	
11	Player		FG-FGA					Tot				TO	Blk	Stl	Mir
11	Adrian, Nathan	f	4-7	0-0	5-8	2	6	8	2	13	3	0	0	1	22
23	Ahmad, Esa	f	3-6	0-0	3-7	3	2	5	1	9	2	0	0	0	20
45	Macon, Elijah	f	3-4	0-0	3-3	4	2	6	0	9	0	0	0	0	12
02	Carter, Jevon	g	4-8	2-5	0-0	0	6	6	1	10	5	2	0	6	28
12	Phillip, Tarik	g	3-9	0-2	1-2	0	2	2	2	7	0	0	0	2	23
00	Myers, Teyvon		3-9	0-0	2-4	2	0	2	2	8	1	0	0	1	20
03	Bolden, James		1-3	1-3	0-0	0	1	1	1	3	0	0	0	0	5
04	Miles Jr., Daxter		3-6	2-5	0-0	0	0	0	4	8	2	0	0	3	17
13	Long, James		0-0	0-0	0-0	0	1	1	2	0	0	0	0	1	6
14	Harler, Chase West Lamont		2-5	1-4	2-2	1	1	2	2	7	1	1	1	0	9
15			2-5	0-0	0-0	0	2	2	0		1	0	1	1	13
20	Watkins, Brandon Routt, Logan		3-3	0-0	0-0	0	2	2	0	6	1	1	0	0	13
21	Bender, Maciei		2-4	0-0	0-0	3	1	4	0	4	0	0	0	0	8
20	Konate, Sagaba		2-4	0-0	1-4	4	0	4	1	-4	0	1	1	0	9
50	Team		2-0	0-0	1-4	0	1	1		5	0			0	3
-			33,72	6.19	17-30				10	89	15	6	3	15	200
	Totals EG % 1st Half: 18-39 46.2%	21	33-72	6-19 5-33 45	17-30	19 me: 3	25 33-72	44	19 5.8%	89	15	6	3	15	20 Dead
	FG % 1st Half: 3-11 27.3%			3-8 37.			6-19		1.6%					F	Rebour
3				-16 501		me: '	17-30	51	5.7%						9
3	FT % 1st Half: 9-14 64.3%	21	id half: 8	-10 30.5	0.0 00			0							
3 Offic Teck Atte	FT % 1st Half: 9-14 64.3% ials: Pat Driscoll, Brian O'Conne inical fouls: Illinois-Abrams, Trac indance: 2451	II, Lan	nar Simpso	in	0.0 00			5							
3 Offic Teck Atte 201	FT % 1st Half: 9-14 64.3% ials: Pat Driscoll, Brian O'Conne inical fouls: Illinois-Abrams, Trac indance: 2451 3 NIT Season Tip-Off - Game 2	II, Lan ;y. We	har Simpso st Virginia-	n None.						0		2000	F		
3 Offic Teck Atte 201	FT % 1st Half: 9-14 64.3% ials: Pat Driscoll, Brian O'Conne nnical fouls: Illinois-Abrams, Trac ndance: 2451 3 NIT Season Tip-Off - Game 2 re by periods	II, Lan	ar Simpso st Virginia 2nd T	in			Point		In Paint	0		2nd Chano	Fa Bre	ist sak	Bench

Last FG - ILL 2nd-00:20, WVU 2nd-01:10. Largest lead - ILL by 3 1st-18:34, WVU by 39 2nd-04:42. ILL led for 00:54. WVU led for 37:29. Game was tied for 01:37.

Recap

It was a "Press Virginia" infomercial for West Virginia during the NIT Season Tip-Off at the Barclays Center in Brooklyn, New York.

The 19th-ranked Mountaineers smothered Illinois with their suffocating full-court pressure defense to run away with an 89-57 victorv

"It feels good to win any time," said West Virginia coach Bob Huggins of the victory, WVU's first at Barclays Center following two losses here.

Nathan Adrian hit his season average with 13 points and Jevon Carter contributed 10 in a well-balanced WVU attack that saw nine different players score at least six points.

All 11 players who got into the game for West Virginia in the first half scored as it built a 19-point halftime lead. After a Maverick Morgan follow-up basket gave Illinois a 9-7 lead, West Virginia scored the next eight points and the used an 18-2 run to build a 25-11 lead.

Daxter Miles Jr., making his first appearance of the season, knocked down back-to-back 3s, and Brandon Watkins came off the bench to score a couple of close ones to key the run.

Miles played 17 minutes coming off the bench and finished with 8 points and two assists.

West Virginia's lead swelled to 18 on two Lamont West free throws, but a six-minute dry spell allowed the Illini to make it a single-digit game with 4:50 left in the half when Michael Finke got his 3 to go down

Miles ended the drought with a driving layup, and then WVU turned up its defensive pressure to get another quick basket on a breakaway dunk by freshman Maciej Bender.

Watkins hit a short jumper, Ahmad got another basket on a follow and West finished a strong first half by following Myers' miss just ahead of the buzzer.

It took Illinois four minutes to score to begin the second half and by that time West Virginia's lead was 31.

West Virginia's biggest lead was 39 points following a Bender follow-up basket with 4:42.

The Mountaineers finished the game shooting 45.8 percent and if not for missed free throws, the margin could have been far worse. WVU was just 17 of 30 from the charity stripe.

Illinois committed 24 turnovers and handled the basketball today like it was on fire, the Mountaineers scoring 34 points off those turnovers

Notebook

West Virginia and Illinois met for the first time in 50 years.

WVU picked up its first victory in the Bardays Center.

Game #5

Temple 81, No. 19/17 West Virginia 77 Nov. 25, 2016 • Barclays Center

Brooklun. N.Y. • NIT Season Tip-Off

Temple 81 • 4-2 Rebounds PF TP A TO Bik S 0ff Def Tot PF TP A TO Bik S 1 11 12 3 22 2 2 5 2 1 3 4 6 0 0 0 1 2 3 0 18 3 1 0 3 3 4 8 6 2 2 1 4 5 3 15 3 8 1 0 0 0 2 12 2 4 1 2 2 4 0 0 0 0 0 Player Enechionyia, Obi Williams, Mark Moore II, Alani FG-FG 8-13 2-6 4-10 G-FGA 5-7 0-0 2-5 0-1 Bik Sti 5 1 0 0 1 2 2 3 1 1 0 0 Min 38 18 37 31 37 26 13 1-2 2-2 8-8 4-4 2-4 4-4 0-0 Alston Jr., Shizz Dingle, Daniel Rose, Quinton Aflakpui, Ernest 2-6 5-9 4-8 0-0 3-5 0-1 0-0 Team Totals 25-52 10-19 21-24 16 200 FG % 1st Half: 16-29 55.2% 3FG % 1st Half: 6-9 66.7% FT % 1st Half: 7-8 87.5% 2nd half: 9-23 39.1% 2nd half: 4-10 40.0% 2nd half: 14-16 87.5% Game: 25-52 48.1% Game: 10-19 52.6% Game: 21-24 87.5% Deadball Rebounds West Virginia 77 • 4-1 Player Adrian, Nathan Ahmad, Esa Macon, Elijah Cartler, Jevon Phillip, Tarik Myers, Teyvon Miles Jr., Daxter West, Lamont Watkins, Brando Konate Sagaba Min 32 30 12 24 29 22 20 6 22 3 02 12 00 04 15 Konate, Sagaba Team Totals 200 3 % 1st Half: 10-31 32.3% 2nd half: 19-36 52.8% Game: 29-67 43.3% 3 % 1st Half: 3-11 27.3% 2nd half: 5-9 55.6% Game: 8-20 40.0% f % 1st Half: 2-3 66.7% 2nd half: 9-15 60.0% Game: 11-18 61 1% Deadball Rebounds Officials: Ed Cotext, Pat Dricot, Lann Singson Technical Kuts: Tengle-knore, West Virginia-TEAM. Attendance: 3713 2016 NIT Season Tip-CIT Marci Ostanandig Pager: Ob Exectionya (TU) Ad water Dansen and Maccin HII (UI), Dwayne Bacon (PSU), Esa Alem Baniel Dinge (TU) re by periods

Last FG - TU 2nd-03:40, WVU 2nd-01:09. Largest lead - TU by 20 1st-01:09, WVU by 7 1st-18:33. TU led for 33:27. WVU led for 05:00. Game was ied for 01:09

Score tied - 3 times.

West Virginia nearly overcame a 20-point first half deficit, but the Mountaineers couldn't make the critical plays down the stretch to pull out the victory.

Temple got late free throws free throws from Alani Moore III and Obi Enechionya to hold off 19th-ranked WVU 81-77 to win the NIT Season Tip-Off played at Bardays Center in Brooklyn, New York.

It looked like the Owls might run away and hide with this one, Enechionya scoring 18 of his game high 22 points in the first half as Temple built a 45-25 halftime lead. But West Virginia (4-1) came out with much more energy at the start of the second half, trimmed Temple's lead to eight, 60-52 with 11:51 to go, and then to three, 60-57, on an Esa Ahmad 3

Another 3, this one by Daxter Miles Jr. from NBA range, pulled WVU to within two, 62-60, and Teyvon Myers tied the game at 62 on a driving lavup

Tarik Phillip gave West Virginia its first lead of the second half, 65-64, hitting the first of two free throws and Ahmad gave West Virginia a brief three-point advantage with a basket in close.

After Enechionya answered with a 3 - his first field goal of the second half - the Mountaineers turned the ball over on back-to-back possessions leading to four straight Temple free throws.

Quinton Rose and Myers traded field goals and then Daniel Dingle's layup gave Temple a four-point lead with 3:09 to go. Ahmad scored inside and was fouled on the play but he couldn't complete the traditional three-point play.

After Dingle got one of two to go down, Myers scored again to make it a one-point game. Here, Temple called timeout and Enenchionya got a good look from the left elbow, but his shot came up short

Ahmad was unable to grab the rebound. Miles Jr. fouled Moore near midcourt and he knocked down both free throws with 14.1 seconds left.

Huggins used his final timeout between Moore's free throw attempts to draw up a last-second play, but the best West Virginia could get to try and tie the game was a heavily contested step-in shot by Myers that was blocked from the wing.

Enenchionya was fouled on the rebound and made the game's final point with 0.7 seconds remaining.

Temple won the game at the free throw line (21 of 24) and from behind the 3-point arc (10 of 19).

Notebook

WVU and Temple, former members of the Atlantic 10 Conference. met for the first time since the 1998 NCAA Tournament.

1 WVUMensBasketball

Game #6

No. 25/19 West Virginia 108, Manhattan 61 Nov. 28, 2016 • WVU Coliseum

Morgantown, W.Va. • NIT Season Tip-Off

10	Plaver			Total FG-FGA	3-Ptr FG-FGA	ET-ETA		Douni Dof	Tot	PF	TP	А	то	Blk	Stil	Min
04	Waterman, Zane		f	2-4	2-3	2-2	0	5	5	2	8	1	11	0	1	19
15	Ismail, Ahmed		c	2-2	0-0	0-0	1	2	3	4	4	1	1	0	0	12
03	Turner, Zavier		g	1-3	1-1	2-2	, o	2	2	2	5	3	8	1	0	16
11	Walker Jr., Aaron		9	1-3	0-1	0-0	0	1	1	5	2	0	4	0	0	16
22	Capuano, Thomas		9	2-10	1-6	2-2	0	1	1	1	7	3	2	0	ő	25
00	Council, Na'Quan			3-10	0-5	3-4	1	1	2	1		0	1	0	4	16
01	Oio, Ak			0-1	0-0	0-0	1	1	2	2	ō	0	0	2	0	7
05	Wilson, Tyler			0-3	0-1	1-2	0	2	2	3	1	2	4	0	0	23
12	Peart Zavier			5-6	0-0	1-3	5	2	7	4	11	0	1	2	0	19
14	Crawford, Calvin			1-2	0-1	0-0	Ō	1	1	3	2	Ő	3	0	Ő	14
35	Ehrnvall, Oliver			1-3	1-3	0-0	3	0	3	1	3	0	2	0	0	11
52	Usilo, Samson			4-10	1-1	0-4	3	4	7	2	9	0	2	1	0	22
	Team						4	1	5				1			
	Totals			22-57	6-22	11-19	18	23	41	30	61	10	40	6	5	200
	FG % 1st Half: 9-21	42.95	20	d half 1:	3-36 36	1% Ga	me: 2	2-57	3	8.6%						wadh:
3	FG % 1st Half: 2-5	40.05	21	d half: 4	-17 23.	5% Ga	me:	6-22	2	7.3%					R	eboun
	FT % 1st Half: 7-9	77.8%	5 2r	d half: 4	-10 40.	0% Ga	me: 1	1-19	5	7.9%						4
Ne	st Virginia 108 • 5	-1														
				Total	3-Ptr			ooun	ds							
ta .	Player				FG-FGA				Tot		TP	Α		Blk	Sti	Mir
11	Adrian, Nathan		f	5-11	0-1	5-5	5	2	7	0	15	5	0	0	2	23
23	Ahmad, Esa		f	7-7	1-1	4-6	0	0	0	0	19	2	2	1	5	18
45	Macon, Elijah		f	1-1	0-0	1-2	0	0	0	3	3	1	0	0	1	6
02	Carter, Jevon		g	1-7	1-4	3-4	1	3	4	1	6	4	0	1	1	20
12	Phillip, Tarik		g	1-4	1-3	0-0	0	2	2	0	3	2	1	0	2	15
00	Myers, Teyvon Bolden, James			1-2	1-1	3-4	1	2	3	0	6	2	1	0	0	12
03 04	Miles Jr., Daxter			2-3	1-1	2-2	1	2	4	0	11	2	3	0	2	11
04 13	Long, James			4-b 3-4	2-3	2-2	0	2	3	1	10	2	1	0	2	16
13 14	Harler, Chase			1-4	1-2	0-1	0	1	1	0	3	2	0	0	0	12
14 15	West, Lamont			0-4	0-1	6-8	0	1	1	1	6	2	0	0	0	17
15 20	Watkins, Brandon			3-6	0-0	1-2	2	1	3	3	7	1	1	1	2	13
20	Routt, Logan			1-2	0-0	1-2	2	1	3	2	3	0	1	0	0	5
25	Bender, Maciei			2-5	0-0	0-0	1	0	1	1	4	2	0	0	Ő	11
50	Konate, Sagaba			3-8	0-0	1-2	1	3	4	4	7	0	1	2	0	13
	Team			00		1.2	3	1	4		- 1			-	Ĭ	10
	Totals			35-74	8-18	30-43	19	21	40	17	108	24	11	5	18	200
	FG % 1st Half: 21-43	48.85	2	id half: 1-	4-31 45.:	2% Ga	me: 3	35-74	4	7.3%					ŗ	Neadb:
	FG % 1st Half: 5-9	55.6%			3-9 33.			8-18		4.4%						eboun
	FT % 1st Half: 13-20	65.0%	5 2r	d half: 1	7-23 73.	9% Ga	me: 3	30-43	6	9.8%						10
[ec]	ials: Gary Maxwell, Ro Inical fouls: Manhattan-				/irginia-Nor	ie.										
	er (MAN) fouled out wi	th 12:45	remair	ing in the	game.											
Sco	re by periods		1st		otal					In	Of		2nd	Fa		
	hattan		27	34	61			Point MAN	s	Paint 32	T/0		Chanc 17	e Bre		Bench 35
Mar	t Virginia		60	48 1	08			MAN WVII		32	10 4F		28		1	35
	a virginia		00													

Recap

Esa Ahmad made all seven of his field goal attempts to lead 25th-ranked West Virginia with 19 points as the Mountaineers cruised to a 108-61 victory over Manhattan at the WVU Coliseum.

An announced crowd of 8,190 got to see coach Bob Huggins' entire roster for a good portion of the second half after West Virginia built a 60-27 halftime lead.

"I thought we played pretty hard and we took better care of the ball for the most part," said Huggins.

The Mountaineer defense forced Manhattan into committing a record 40 turnovers, the Jaspers spreading their miscues across the board

Nathan Adrian scored 15 points, Daxter Miles Jr. contributed 11 and James Long came off the bench to score 10 in just eight minutes of action

"James Long he's given so much to our program," said Huggins. "He gets other guys in the gym and he's got such a great work ethic so it was great to be able to get him in a little bit in the first half and play as much as he did in the second half"

All 15 players who got into the game scored and 62 of the team's 108 points came from the bench.

Ahmad, coming off a 19-point performance to Temple, continued his strong play. He has made 15 of his last 20 field goal attempts in career-high-duplicating performances.

"He gets better all the time, we've just got pushing up those expectations and try to keep that motor running that way all the time," said Huggins. "We all know he's a talented guy and I really think he's got a great advantage in this league being a 6-foot-7 three-man because there aren't very many of them."

WVU shot 47.3 percent for the game and also hit 30 of 43 from the free throw line for 69.8 percent, an improvement over the 60.5 percent the team was shooting coming into tonight's game Manhattan got 11 points from Xavier Peart.

Notebook

- WVU's 40 forced turnovers were the most by any Division I team since 2007.
- The previous school record for turnovers in a game was set by VMI with 36 in 2014.
- WVU had 60 or more points in the first half for the 12th time in school history. It is the first time WVU has scored 60 or more points in the first half in two games in the same season.
- Manhattan is now 0-3 in the WVU Coliseum.



Off T/O 25 19 Fast Break Benct 6 12 6 22 Chance 11 13

Score tied - 3 times. Lead changed - 3 time

Score b. Temple West Virginia TU 2nd TU 2nd

Recap

Game #7

No. 25/19 West Virginia 66, No. 6/6 Virginia 57 Dec. 3, 2016 • John Paul Jones Arena

Charlottesville, Va.

We	st Virginia 66 • 6-1														
	-		Total	3-Ptr			boun	ds							
aa	Player		FG-FGA	FG-FGA	FT-FTA	Off	Def		PF	TP	Α	TO	Blk	Sti	Min
11	Adrian, Nathan	f	3-7	0-4	4-4	2	3	5	1	10	4	0	0	2	33
23	Ahmad, Esa	f	2-7	1-2	4-4	3	4	7	3	9	0	3	0	1	34
45	Macon, Elijah	f	1-2	0-0	0-0	1	0	1	1	2	0	0	0	0	15
02	Carter, Jevon	g	3-9	0-4	5-5	0	2	2	3	11	5	2	1	3	35
04	Miles Jr., Daxter	g	3-3	1-1	0-0	0	1	1	2	7	0	1	0	0	11
00	Myers, Teyvon		2-8	0-0	2-2	0	0	0	0	6	2	2	0	1	20
12	Phillip, Tarik		3-7	0-1	1-4	1	1	2	3	7	2	0	0	1	23
15	West, Lamont		3-4	2-3	0-0	0	2	2	0	8	0	0	0	0	9
20	Watkins, Brandon		3-4	0-0	0-0	0	3	3	2	6	0	0	0	2	19
50	Konate, Sagaba		0-0	0-0	0-0	0	1	1	1	0	0	0	0	0	1
	Team					1	3	4							
	Totals		23-51	4-15	16-19	8	20	28	16	66	13	8	1	10	200
	FG % 1st Half: 11-30 36.7%	6 21	nd half: 12	2-21 57.	1% Ga	me: :	23-51	4	5.1%						Deadball
	FG % 1st Half: 1-8 12.5%			3-7 42.			4-15		6.7%					Ē	Rebounds
	FT % 1st Half: 1-1 100.09	% 2r	nd half: 15	i-18 83.	3% Ga	me:	16-19	8	4.2%						2,1
	-inia 57 - 7 4														
VI	ginia 57 • 7-1					-									
			Total	3-Ptr			boun								
a#	Player				FT-FTA		Def			TP	Α	TO	Blk	Sti	
21	Wilkins, Isaiah	f	3-5	1-1	0-2	2	6	8	0	7	1	2	1	0	26
33	Salt, Jack	с	2-2	0-0	2-3	1	2	3	2	6	1	0	1	0	19
00	Hall, Devon	g	2-3	0-0	0-0	0	1	1	5	4	2	2	0	0	21
32	Perrantes, London	g	2-10	1-7	1-1	1	3	4	2	6	7	3	1	0	37
51	Thompson, Darius	g	5-10	3-6	1-2	0	1	1	2	14	1	3	0	2	32
04	Shayok, Marial		3-8	0-1	3-4	2	2	4	1	9	0	2	0	1	18
05	Guy, Kyle		3-4	1-2	0-0	0	2	2	2	7	0	1	0	0	9
11	Jerome, Ty		1-3	0-2	0-0	0	0	0	1	2	0	0	0	0	10
25	Diakite, Mamadi		1-2	0-0	0-1	1	2	3	1	2	1	0	0	1	17
31	Reuter, Jarred		0-1	0-0	0-0	0	0	0	1	0	0	1	0	0	11
	Team					0	2	2							_
	Totals		22-48	6-19	7-13	7	21	28	17	57	13	14	3	4	200
	FG % 1st Half: 9-21 42.99	% 2r	nd half: 13	-27 48.	1% Ga	me: :	22-48	4	5.8%						Deadball
3	FG % 1st Half: 2-6 33.39	% 2r	nd half: 4	-13 30.	8% Ga	me:	6-19	3	1.6%					F	Rebounds
	FT % 1st Half: 5-10 50.09	% 2r	nd half: 2	2-3 66.	7% Ga	me:	7-13	5	3.8%						4
Offic	ials: Roger Ayers, James Breed	dian D	oua Sirmon												
	nical fouls: West Virginia-None			15											
Atter	ndance: 14623	-													
	J: Daxter Miles Jr. ejected at 2:4		lagrant 2 F	bul											
UVA	: Devon Hall fouled out at 00:14	4.3 (II)													
Sco	re by periods	1st	2nd T	otal					In	0		2nd		ist	
	st Virginia	24	42	66			Point		Paint	Τ/	0 0	hance		sak	Bench
Virg		25	32	57			WVU VA		26 14	1		8		4	27 20
		· · ·		_			*/		14						~

Recap

Last FG - WVU 2nd-00:31, VA 2nd-00:08. Largest lead - WVU by 9 2nd-00:15, VA by 11 1st-12:07.

West Virginia used a 7-0 run late in the game to upset sixth-ranked Virginia, 66-57, at John Paul Jones Arena in Charlottesville, Virginia.

The win snapped Virginia's 24-game home winning streak, the sixth-longest home winning streak in the country.

WVU turned the ball over just eight times to Virginia's 14.

WVU used the 3-ball to beat Virginia - a big one coming from Esa Ahmad with 1:30 remaining to give West Virginia a 58-55 lead. Prior to that, freshman forward Lamont West hit two big 3s, the second coming with 4:36 left to give the Mountaineers a 52-49 lead.

Following Ahmad's 3 from the corner. Tarik Phillip made a driving layup to put West Virginia ahead by five, 60-55.

Jevon Carter then blocked London Perrantes' 3-point try at the other end, Nathan Adrian grabbed the rebound and he was fouled by Devon Hall with 27 seconds left and Adrian made both free throws. On the next trip down the floor, Perrantes couldn't get another 3 to go down, Ahmad grabbed the rebound, was fouled by Hall, and hit two more free throws to make it a three-possession game with 15 seconds left.

Virginia (7-1) had an 11-point lead midway through the first half, 17-6, before West Virginia began finding some openings in Virginia's Pack Line defense.

A traditional three-point play from Carter reduced Virginia's lead to six, and then three straight baskets from Brandon Watkins, Daxter Miles Jr. and Ahmad pulled WVU to within one, 23-22.

A flagrant foul 2 called on Miles, causing him to be ejected from the game with 2:42 left in the first half, momentarily slowed the Mountaineers' momentum, but Teyvon Myers came in and responded with a short jumper to give WVU its first lead of the game, 24-23, with 27 seconds left in the half.

West Virginia shot 45.1 percent from the floor and made 16 of 19 from the free throw line in the victory. Virginia came into the game ranked No. 1 in the country in scoring defense giving up an average of just 44.1 points per game.

Notebook

- It was West Virginia's first victory over a ranked non-conference opponent since beating No. 8 Maryland, 69-59, in a 2015 NCAA Tournament game played in Columbus, Ohio, and the first regular-season non-conference road victory against a ranked team since beating 15th-ranked Ohio State, 76-48, in Columbus on December 27, 2008
- It was also the first true non-conference road win over a top 10-ranked team since the Mountaineers defeated fifth-ranked Kentucky, 77-70, on December 20, 1957 - 59 years ago.
- WVU played in Charlottesvile for the first time since 1975.

Game #8

No. 15/16 West Virginia 90, Western Carolina 37 Dec. 7, 2016 • Charleston Civic Center

Charleston, W.Va.

Western Carolina 37 • 3-6 Total 3-Ptr 266 0-1 0-0 1-1 0-4 0-0 2-6 0-1 0-0 1-1 0-4 0-0 2-6 0-1 0-0 2-6 0-2 0-2 2-5 0-2 2-2 2-6 0-1 0-0 0-2 0-0 0-0 0-1 0-1 0-0 1-1 0-1 0-0 1-1 0-1 0-2 2-2 2-8 2-4 0-2 0-2 0-0 0-0 0-0 1-1 0-2 0-2 0-0 0-2 0-0 0-0 0-0 0-2 0-0 0-0 0-0 0-2 0-0 0-0 0-0 0-2 0-0 0-0 0-0 0-2 0-0 0-0 0-0 0-2 0-0 0-0 0-0 0-2 0-0 0-0</ Player Player Gosselin, Marc Gosselin, Marc Brocks, Chriendez Puysley, Elijah Mutorbo, Haboubac Smith, Maurice Smith, Maurice McMilan, Jason Smith, Maurice Strath, Achiey Fuller, Devorine Steger, Onno Stock, Yalim Sledd, Adam Team 200211



	•		Total	3-Ptr		Re	boun	ds							
22	Player		FG-FGA	FG-FGA	FT-FTA	Off	Def	Tot	PF	TP	Α	TO	Blk	Stl	Min
11	Adrian, Nathan	f	1-3	0-1	0-0	1	0	1	2	2	4	1	0	1	17
23	Ahmad, Esa	f	4-9	0-0	6-8	6	2	8	1	14	3	1	1	1	19
45	Macon, Elijah	f	3-4	0-0	3-5	1	2	3	1	9	0	1	0	0	13
02	Carter, Jevon	g	5-9	1-4	2-2	0	1	1	1	13	2	- 5	0	6	19
04	Miles Jr., Daxter	9	2-4	2-4	1-2	0	2	2	1	7	3	0	1	1	16
00	Myers, Teyvon		3-4	2-3	2-2	0	1	1	1	10	1	2	0	3	14
03	Bolden, James		2-5	1-4	0-0		0	0	0	5	1	0	0	0	10
12	Phillip, Tarik		3-5	2-3	0-0	0	3	3	0	8	5	1	0	- 5	17
13	Long, James		0-3	0-3	0-0	0	0	0	2	0	0	0	0	1	12
14	Harler, Chase		0-1	0-1	1-2	1	0	1	2	1	0	0	0	0	10
15	West, Lamont		2-5	0-3	3-4	1	2	3	1	7	2	0	1	1	17
20	Watkins, Brandon		2-3	0-0	0-0	0	3	3	1	- 4	1	0	1	0	9
21	Routt, Logan		0-0	0-0	0-0	1	- 1	2	0	0	- 1	0	0	0	5
25	Bender, Maciej		1-1	0-0	3-4	0	1	1	0	5	1	1	0	0	9
50	Konate, Sagaba		2-5	0-0	1-2	0	- 4	- 4	0	5	0	1	- 4	2	13
	Team					2	1	3							
	Totals		30-61	8-26	22-31	13	23	36	13	90	24	13	8	21	200
	FG % 1st Half: 17-33 51.5%	2r	d half: 13	-28 46.	4% Gai	ne:	30-61	4	9.2%					r	Deadball
	FG % 1st Half: 7-14 50.0%				3% Gai		8-26		0.8%						ebounds
	FT % 1et Half: 5-7 71.4%			-24 70			22.31		1.0%						4.1

FT % 1st Half: 7-14 50.0% 2nd half: 1-12 8.3% Game: 8-26 30.8% FT % 1st Half: 5-7 71.4% 2nd half: 17-24 70.8% Game: 22-31 71.0% is: Tom O'Neill, Antinio Petty, Jeb Hartness ical fouls: Western Carolina-Parks, Deriece. West Virginia-None

Sosselin (WCU) fouled out wi			in the game
Score by periods			Total
Western Carolina			37
Most Virginia	46	44	90

Last FG - WCU 2nd-01:39, WVU 2nd-02:08. Largest lead - WCU None WVU by 60 2nd-

Recap

Score tied - 5 times.

Western Carolina, without starting point guard Devin Peterson, was swarmed by 15th-ranked West Virginia in Charleston, the Mountaineers cruising to a 90-37 victory.

Esa Ahmad led four double-figure scorers with 14 points. Jevon Carter contributed 13, Elijah Macon had a season-high 11 and Teyvon Myers scored 10 for the Mountaineers

and limit the Catamounts to only two field goals during the game's first 10 minutes to build a 25-point lead.

The margin swelled to 28, then 31, and finally 34 at halftime on two 3s by Teyvon Myers and another 3 by Daxter Miles Jr. ahead of the horn.

Eleven different players got into the game and the Mountaineers made half their 3-point field goal attempts (7 of 14) in the first half. Thirteen different players scored.

The West Virginia reserves played a good portion of the second half.

"I think the biggest thing that came out of the second half is we played a lot of guys a lot of minutes," said Huggins. "You get a guy like Magic (Maciej Bender). He plays nine minutes and we needed to play him some minutes. Sags (Sagaba Knonate) gets 13. We have six freshmen so if we're planning on playing those guys then we need to try and get them ready and that's the only way we can get them ready.

"It's just hard when you have five of them out there because you can't run anything," added Huggins.

Western Carolina shot just 26 percent from the field, turned the ball over 34 times and didn't have a player score more than six points.

"It's hard for them just because we don't let people run offense," said Huggins, "We make people play, (Western Carolina coach) Larry Hunter is a good coach and he runs really good sets, we just let people get into it. I think everybody gets to the point where they see other people turn it and you want to take care of the ball. The best thing

Notebook

The last time the leading scorer from an opposing team had six points or less was by Maryland on Dec. 14, 1946.

to do is throw it backwards and it's hard to run offense when you're

constantly throwing the ball backwards."

- The last WVU opponent to score 37 or less points in a game was The Citadel on Dec. 20, 2006. WVU won that game 63-36.
- WVU finished with a 37-0 advantage on points off turnovers.
- The Mountaineers are now 66-20 in the Charleston Civic Center and 74-22 all-time in games played in Charleston.

Game #9

No. 15/16 West Virginia 90, VMI 55 Dec. 10, 2016 • WVU Coliseum

Moraantown, W.Va.

5 200

Deadbal

VM	l 55 • 1-7														
			Total	3-Ptr		Re	boun	ds							
	Player		FG-FGA	FG-FGA	FT-FTA	Off	Def	Tot	PF	TP	Α	TO	Blk	Stl	Min
05	Fred Iruafemi	f	2-3	0-0	0-0	2	0	2	5	4	2	2	2	0	19
15	Trey Chapman	f	3-11	0-2	1-3	2	1	3	3	7	0	2	1	0	29
01	Keith Smith	g	1-4	1-2	2-2	0	2	2	5	5	5	3	0	1	30
03	Adrian Rich	g	1-7	0-2	0-0	0	1	1	3	2	2	3	0	0	24
35	Julian Eleby	9	3-7	3-7	0-2	2	3	5	1	9	0	1	0	2	20
00	Austin Vereen		1-3	1-3	0-0	0	3	3	1	3	0	0	1	0	10
02	Garrett Gilkeson		0-3	0-2	0-0	0	2	2	3	0	1	- 4	1	1	16
04	Chuchu Enechionyia		0-0	0-0	1-2	1	1	2	3	1	1	1	0	0	5
21	Armani Branch		0-1	0-1	0-0	0	1	1	0	0	0	2	0	0	5
22	QJ Peterson		5-10	3-6	4-6	2	1	3	4	17	1	3	0	1	24
24	Will Miller		2-3	0-0	1-1	2	0	2	3	5	2	1	1	1	14
25	Tyler Creammer		1-2	0-0	0-0	0	0	0	1	2	0	0	0	0	4
	Team					2	1	3							
	Totals		19-54	8-25	9-16	13	16	29	32	55	14	22	6	6	200
	FG % 1st Half: 10-28 35 7	% 2n	d half 9	26 34	8% Ga	me:	19-54	3	5 2%						warhall
3	FG % 1st Half: 4-15 26.7	% 20	d half: 4	10 40.	0% Ga	me:	8-25	3	2.0%					F	ebounds
	FT % 1st Half: 1-5 20.0	1% 2n	d half: 8	11 72.	7% Ga	me:	9-16	5	6.3%						3
We	st Virginia 90 • 8-1														
			Total	3-Ptr		Re	boun	ds							
22	Player		FG-FGA	FG-FGA	FT-FTA	Off	Def	Tot	PF	TP	Α	TO	Blk	Stl	Min
11	Adrian, Nathan	f	1-6	0-2	0-0	3	3	6	1	2	3	1	0	1	26
23	Ahmad, Esa	f	3-11	1-2	5-8	3	4	7	2	12	1	1	0	1	19

22	Player		FG-FGA	FG-FGA	FT-FTA	Off	Def	Tot	PF	TP	Α	TO	Blk	Stl	Min
11	Adrian, Nathan	f	1-6	0-2	0-0	3	3	6	1	2	3	1	0	1	26
23	Ahmad, Esa	f	3-11	1-2	5-8	3	- 4	7	2	12	1	1	0	1	19
45	Macon, Elijah	f	3-6	0-0	2-4	3	3	6	2	8	1	1	0	0	17
02	Carter, Jevon	g	1-2	0-0	2-2	2	2	- 4	2	- 4	7	0	1	2	27
04	Miles Jr., Daxter	g	6-9	5-6	3-6	1	1	2	2	20	3	2	0	0	19
00	Myers, Teyvon		2-6	0-1	5-6	0	0	0	3	9	1	2	1	1	16
03	Bolden, James		3-5	3-5	0-2	1	1	2	1	9	0	0	0	1	13
12	Phillip, Tarik		2-4	0-1	1-2	1	2	3	2	5	3	3	0	3	20
13	Long, James		0-0	0-0	0-0	0	1	1	0	0	0	0	0	0	3
14	Harler, Chase		0-1	0-0	0-0	0	0	0	0	0	0	0	0	0	3
15	West, Lamont		2-4	1-2	2-2	1	0	1	1	7	0	0	0	1	9
20	Watkins, Brandon		3-5	0-0	5-7	5	5	10	1	11	0	0	2	0	17
21	Routt, Logan		0-0	0-0	0-0	0	0	0	0	0	0	0	0	0	1
25	Bender, Maciej		0-0	0-0	1-2	0	1	1	1	1	0	0	0	0	4
50	Konate, Sagaba		1-2	0-0	0-1	1	1	2	1	2	0	2	2	0	6
	Team					2	2	4	1						
	Totals		27-61	10-19	26-42	23	26	49	20	90	19	12	6	10	200
	FG % 1st Half: 14-31	45.2% 20	d half: 13	3-30 43.3	3% Ga	me:	27-61	4	4.3%						Deadball
3	FG % 1st Half: 6-9	66.7% 20	d half: 4	-10 40.	0% Ga	me:	10-19	5	2.6%					F	ebounds
	FT % 1st Half: 4-10	40.0% 20	d half: 22	2-32 68.	8% Ga	me:	26-42	6	1.9%						11
Offic	ials: Tom Eades, Andrev	v Walton, Kerl	by Sitton												

cal fouls: VMI-None. West Virginia-TEAM

Attendance: 9023 ruafemi (VMI) fouled out with 6:34 remaining in the gam Smith (VMI) fouled out with 3:34 remaining in the game.

1st	2nd	Total		In	Off	2nd	Fast	
25	30	55	Points	Paint	T/O	Chance	Break	
38	52	90	WVU	26	27	34	0	
				20 50 30 VMI	20 50 55 VMI 18	20 50 00 VMI 18 3	20 50 55 VMI 18 3 9	20 50 55 VMI 18 3 9 0

Recap

West Virginia's full-court pressure defense eventually wore down VMI and the 15th-ranked Mountaineers cruised to their eighth victory of the season, 90-55, at the WVU Coliseum.

The win against 1-7 VMI was never in doubt, but the Keydets did hang around longer than most people expected.

VMI trailed by just five, 22-17 with 7:36 remaining in the first half and then by six with 4:34 left. Then, early in the second half the Keydets got a conventional three-point play from Will Miller to pull within 12.

The Mountaineers (8-1) were slow dosing out on defense, allowing VMI to convert eight 3s, permitted the much smaller Keydets to grab 13 offensive rebounds, missed several layups and was just 26 of 42 from the free throw line.

But eventually, the constant pressure got to VMI as West Virginia's lead swelled to 20 at the 10-minute mark, and then to 30 with 6:34 to Q0

WVU's biggest lead was 38 with 3:16 remaining.

Guard Daxter Miles Jr. made 5 of 6 from 3 and finished with a game high 20 points. The junior became the first Mountaineer player to eclipse the 20-point barrier in 2016-17.

Esa Ahmad recovered from a poor first half to finish with12, and senior forward Brandon Watkins came off the bench to give the Mountaineers a big boost with 11 points and 10 rebounds in just 17 minutes of action. That was his second career double-double

Those three players combined to score 21 points, grab 18 rebounds and block four shots.

Freshman guard James "Beetle" Bolden finished with 9 points on three 3s, getting some extended work with the ones, including a second half start.

West Virginia once again dominated all of the specialty statistics, including a 27-3 advantage in points off of turnovers, a 34-9 edge in

- second chance points and a 44-28 advantage in points off the bench. Twelve different Mountaineer players got into the scoring column. Q.J. Peterson led VMI with 17 points.
 - The Keydets turned the ball over 22 times.

Notebook

.

- WVU and VMI met for the 50th time in school history. WVU leads the all-time series 45-5.
 - West Virginia improved to 21-1 all-time against VMI in games played in Morgantown.





A crowd of 8,384 watched West Virginia score the first seven points

Game #10

No. 12/13 West Virginia 112, UMKC 67 Dec. 17, 2016 • WVU Coliseum

Morgantown, W.Va.

				Total	3-Ptr			bound								
88	Player			FG-FGA	FG-FGA	FT-FTA	Off	Def	Tot	PF	TP	Α	TO	Blk	Stl	Min
33	Steward, Kyle		f	4-5	1-2	0-0	0	2	2	0	9	1	1	0	0	18
64	Tillman, Darnell		с	3-3	0-0	0-0	3	5	8	2	6	0	0	0	0	19
02	Ross, Isaiah		g	4-12	4-11	0-0	0	0	0	2	12	2	3	0	2	22
04	Boyd, LaVell		g	5-11	3-8	1-2	1	3	- 4	3	14	3	7	0	1	29
10	Robinson, Broderick		g	1-4	1-2	1-3	0	2	2	1	- 4	3	2	0	0	23
00	Bishop, Xavier			3-4	0-0	6-7	0	3	3	1	12	4	5	0	1	26
01	King, Dashawn			0-0	0-0	0-0	0	2	2	5	0	0	4	0	0	5
06	Giles, Jordan			0-1	0-0	0-0	1	1	2	1	0	0	1	0	0	10
11 22	Leach, Grant Clark, Duane			1-2 0-2	0-1	0-0	0	0	0	2	2	0	0	0	0	8
22 25	Newbill, Broderick			3-5	0-0	0-2	1	1	1	4	6	2	2	1	1	18
25 30	Leek. Aleer			3-5	0-1	0-0	1	2	2	4	2	0	1	0	0	9
30 32	Ross. Broderick			0-3	0-1	0-0	0	2	3	0	2	0	1	0	0	9
3Z	Team			0-3	0-2	0-0	2	4	6	0	"	0	0	0	0	2
-	Totals		-	25-54	9-28	8-14	10	25	35	24	67	15	27	1	5	200
											51					
	FG % 1st Half: 10-21	47.6%			5-33 45.			25-54		5.3%						Deadba
3	FG % 1st Half: 4-11 FT % 1st Half: 0-3	36.4%			-17 29. -11 72.			9-28 8-14		2.1% 7.1%					P	Rebound 3
		0.070	-			3a			5							
We	est Virginia 112 • 9-1															
				Total	3-Ptr		Ro	bound	łe							
	Player				IFG-FGA	FT-FTA			Tot	PF	TP	А	то	Blk	Sti	Min
1	Adrian, Nathan		f	5-10	1-5	2-3	2	1	3	1	13	2	1	1	1	25
a	Ahmad, Esa		f	5-8	0-1	2-2	1	2	3	0	12	0	1	1	2	20
45	Macon, Elijah		÷	3-6	0-0	2-2	4	3	7	0	8	0	0	0	0	15
+0 12	Carter, Jevon		g	3-7	2-5	2-3	0	3	3	1	10	6	2	0	3	22
14	Miles Jr., Daxter		9	5-11	2-6	0-1	1	0	1	2	12	3	0	0	4	18
20	Myers, Teyvon		9	4-6	1-1	1-1	Ó	2	2	3	10	1	ŏ	Ő	0	19
33	Bolden, James			1-2	0-1	0-0	ō	0	0	4	2	0	Ő	0	1	13
12	Phillip, Tarik			2-6	1-4	0-0	1	2	3	0	5	5	0	0	3	19
13	Long, James			2-3	2-2	0-0	0	0	0	0	6	0	0	0	0	8
14	Harler, Chase			2-4	0-1	0-0	0	0	0	0	4	2	0	0	1	5
15	West, Lamont			3-6	2-5	2-4	2	3	5	3	10	0	2	1	1	12
20	Watkins, Brandon			4-4	0-0	4-5	2	0	2	1	12	0	1	0	0	10
21	Routt, Logan			1-1	0-0	2-2	3	0	3	0	- 4	0	0	2	0	3
25	Bender, Maciej			0-2	0-1	0-0	0	4	- 4	0	0	0	0	0	0	5
50	Konate, Sagaba			1-1	0-0	2-2	0	1	1	2	- 4	2	0	0	0	6
	Team						2	1	3						_	
	Totals			41-77	11-32	19-27	18	22	40	17	112	21	7	5	16	200
	FG % 1st Half: 22-40	55.0%	2r	d half: 19	-37 51.	4% Ga	me: ·	41-77	5	3.2%						Deadbal
	FG % 1st Half: 7-18	38.9%	2r	d half: 4	-14 28.	6% Ga	me:	11-32	3	4.4%						Rebound
	FT % 1st Half: 5-8	62.5%	2r	nd half: 14	1-19 73.	7% Ga	me:	19-27	7	0.4%						1
	cials: Duke Edsall, Jeff Ma	line and the		-												
w.																
				anivoille.												
led.	hnical fouls: UMKC-None.	West VI	-													
Teci Atte			- naini	ng in the a	ame.											
Feci Atte Ging	hnical fouls: UMKC-None. ndance: 8800 g (UMKC) fouled out with 1	16:03 ren														
Teck Atte Ging Sco	hnical fouls: UMKC-None. ndance: 8800 g (UMKC) fouled out with 1 pre by periods	16:03 ren	lst	2nd T	otal					In	0		2nd	Fa		
Feci Atte Ging Sco UM	hnical fouls: UMKC-None. ndance: 8800 g (UMKC) fouled out with 1 pre by periods	16:03 ren		2nd T 43 (Points		In Paint 20	0 T/	ö c	2nd Chance 10		ak	Bench

Last FG - UMKC 2nd-05:03, WVU 2nd-00:31. Largest lead - UMKC by 1 1st-17:39, WVU by 45 2nd-01:18. UMKC led for 00:25. WVU led for 37:37. Game was tied for 01:58

Recap

West Virginia's Bob Huggins became just the 10th coach in NCAA Division I history to win his 800th career win against UMKC, 112-67.

Huggins now joins a college basketball who's who of coaches that includes Mike Krzyzewski, Bob Knight, Jim Boeheim, Dean Smith, Adolph Rupp, Jim Calhoun, Jim Phelan, Eddie Sutton and Rollie Massimino.

Now he is one of them and he got there by winning at places such as Walsh College, Akron, Cincinnati, Kansas State and now West Virginia - not exactly the blue bloods of college basketball.

Afterward, West Virginia University conducted an on-court celebration of Huggins' 35-year coaching career involving WVU director of athletics Shane Lyons, Huggins' family and his current and former players

Also, special video messages from former players, assistant coaches, rival coaches, celebrities, national media members and his family played on the video board during the ceremony.

As for the game, the Mountaineers used a 24-0 run early in the first half to take control of the contest. The lead was 32 at halftime and eventually swelled to 43 points at the conclusion of the game with mostly third-stringers on the floor.

The way the players Huggins had in the game then consisting mostly of freshmen demonstrates why he has won so many games in what will one day lead to his induction into the Naismith Hall of Fame.

With the Mountaineers leading by 40 points, freshman guard Beetle Bolden hustled for a loose basketball that was rolling toward midcourt, dove for it and deflected the ball in Chase Harler's direction.

Harler grabbed the basketball and set sail to the rim for a breakaway dunk. Those among the 8,800 that were left in the arena stood up and applauded the fantastic hustle play.

Seven different players reached double figures, led by Nathan Adrian's 13 points.

The Mountaineers shot 53.2 percent from the floor (41 of 77) and forced UMKC into committing 27 turnovers.

UMKC guard LaVell Boyd led all scorers with 14 points.

Notebook

- UMKC was the 171st different team to play a game against WVU in the Coliseum (non-exhibition).
- WVU is now 135-36 against teams making their first appearance in the Coliseum
- WVU is now 2-0 against teams from the Western Athletic Conference (WAC). The other WAC team WVU faced was New Mexico State in 2007 in Newark, New Jersey.

Game #11

No. 11/12 West Virginia 84, Radford 57 Dec. 20, 2016 • WVU Coliseum

Morgantown, W.Va.

Ra	dford 57 • 4-7															
				Total	3-Ptr		Re	bour	ds							
=	Player			FG-FGA	FG-FGA	FT-FTA	Off	Def	Tot	PF	TP	A	TO	Blk	Stl	Min
24	Polite Jr., Ed		f	2-5	0-1	1-3	3	2	5	3	5	4	6	0	2	26
32	Phillips, Randy		с	2-2	0-0	0-2	1	5	6	3	4	0	5	0	2	24
03	Bradford, Christian		g	0-3	0-1	5-5	1	2	3	3	5	- 4	3	0	1	30
05	Hicks, Donald		g	2-5	0-1	2-5	1	0	1	3	6	0	5	0	1	24
14	Cousin, Justin		g	4-7	4-6	0-0	0	0	0	0	12	0	4	0	0	23
10	Tanner, Caleb			3-9	2-5	2-2	0	2	2	2	10	0	1	0	0	20
15	Holland, Devonnte			0-3	0-0	1-4	0	1	1	2	1	0	1	0	0	10
20	Rodriguez, Brian			0-1	0-1	0-0	0	0	0	0	0	0	0	0	0	1
22	Christy, Sterling			1-3	1-2	0-0	3	7	10	1	3	2	1	0	0	17
25	Lutete, Christian			3-5	1-2	0-0	1	1	2	2	7	0	3	0	0	18
45	Bolstad, Darius			0-3	0-0	4-4	1	2	3	4	4	0	0	1	0	7
	Team						4	3	7							
	Totals			17-46	8-19	15-25	15	25	40	23	57	10	29	1	6	200
	FG % 1st Half: 8-22	36.4%	20	d half 9	-24 37	5% Ga	me:	17-4F	. 3	7 0%						Dearthal
	FG % 1st Half: 4-10	40.0%			-9 44.		me:	8-19		2.1%						ebound
	FT % 1st Half: 2-5	40.0%	21	d half: 13	-20 65.	0% Ga	me:	15-25	6	0.0%						4
We	est Virginia 84 • 10-	1														
				Total	3-Ptr		Re	bour	ds							
=	Player			FG-FGA	FG-FGA	FT-FTA	Off	Def	Tot	PF	TP	Α	TO	Blk	Stl	Min
11	Adrian, Nathan		f	4-8	1-2	0-1	4	2	6	1	9	2	3	0	1	24
23	Ahmad, Esa		f	6-8	1-2	4-8	2	2	4	3	17	1	0	0	0	24
45	Macon, Elijah		f	1-7	0-0	0-0	1	0	1	3	2	0	0	0	1	11
02	Carter, Jevon		g	5-5	1-1	4-6	0	4	4	1	15	5	1	0	3	30
04	Miles Jr., Daxter		g	3-7	0-2	2-4	2	0	2	1	8	0	1	0	2	18
00	Myers, Teyvon		1	1-4	0-0	0-0	1	0	1	1	2	0	1	0	1	7

03	Bolden, James		0-3	0-1		0-0	1	1	2	2	0	0	0	1	0	11
12	Phillip, Tarik		5-7	2-3		1-2	0	4	- 4	0	13	5	2	0	2	19
13	Long, James		0-1	0-1		0-0	1	0	1	0	0	0	0	0	0	9
14	Harler, Chase		1-3	0-1		0-0	0	0	0	0	2	0	0	0	0	9
15	West, Lamont		1-2	0-0		0-1	1	0	1	1	2	1	0	1	0	5
20	Watkins, Brandon		3-4	0-0		1-3	2	3	5	3	7	0	1	1	1	11
21	Routt, Logan		0-0	0-0		1-2	0	1	1	0	1	0	0	0	0	2
25	Bender, Maciej		1-4	0-1		1-2	2	2	- 4	1	3	0	0	2	0	12
50	Konate, Sagaba		1-2	0-0		1-2	0	0	0	1	3	0	1	1	0	8
	Team						0	1	1							
	Totals		32-65	5-14	1	15-31	17	20	37	18	84	14	10	6	11	200
	FG % 1st Half: 20-34 58.85	6 21	nd half:	12-31 3	38.7%	Ga	me: 3	32-65	4	9.2%						Deadball
31	FG % 1st Half: 3-5 60.01	6 21	nd half:	2-9 2	22.2%	Ga	me:	5-14	3	5.7%					F	ebounds
	FT % 1st Half: 10-17 58.85	6 21	nd half:	5-14 3	35.7%	Ga	me: 1	15-31	4	8.4%						7
Tech Atter	ials: Kelly Self, Michael Stephe nical fouls: Radford-None. We idance: 8311															
Sco	re by periods	1st		Total						In	0		2nd	Fa		
Rad	ford	22	35	57				Points RAD		Paint	T/\ 10		hance 15	Bre		Bench 25
Wes	t Virginia	53	31	84				WVU		46	4		13	è		33

Recap

Last FG - RAD 2nd-00:43, WVU 2nd-02:44. Largest lead - RAD by 1 1st-17:24, WVU by 34 2nd-16:02. RAD led for 00:18. WVU led for 37:59. Game, was tied for 01:43.

Esa Ahmad scored 17 points in 24 minutes of action to power 11th-ranked West Virginia to an 84-57 victory over Radford at the WVU Coliseum

West Virginia (10-1) used a 23-0 run to build a 32 point first-half lead the Highlanders nearly having more turnovers than points scored (22 points to 21 turnovers) at the break.

WVU shot 58.8 percent from the floor, including 60 percent from 3 in the first half, but those numbers fell off considerably in the second half as Huggins continued to use different players.

"The guys that we started, I thought they went out and were walking around so I took them out and put some other guys in and they weren't a whole lot better," said Huggins. "The game has a way of getting even with you when you approach it the wrong way. We went on that big run and we thought the game was over and kind of quit playing."

Radford (4-7) actually outscored West Virginia in the second half, 35-31, grabbed two more rebounds than the much taller Mountaineers, led by Sterling Christy's game high 10 boards, and overall the Highlanders had a 40-37 edge on the glass for the game.

"I don't know if it was effort or a lack of focus," said Huggins. "We boxed out and stood and then went and got it. We made an effort to block out sometimes."

West Virginia's big advantages were in points in the paint (46-8) and points off of turnovers (41-10). Bench scoring, which has been a staple all season for the Mountaineers, was just plus-eight (33-25).

13.

percent from the free throw line.

fumbled countless balls, when you miss layups you're not ready to play, explained Huggins

which is coached by Mike Jones, who spent one year on John Beilein's WVU coaching staff in 2003.

An announced crowd of 8,311 watched the game.

Notebook

West Virginia improved to 6-0 all-time against Radford. Five of those meetings have come in Morgantown.

Game #12

No. 11/12 West Virginia 92, Northern Kentucky 61 Dec. 23, 2016 • WVU Coliseum

Moraantown. W.Va.

22	Player			FG-FGA	FG-FGA	FT-FTA	Off	Def	Tot	PF	TP	Α	то	Blk	Stl	Mir
01	Garnett, Jordan		f	4-8	0-1	1-2	4	3	7	3	9	1	4	0	0	26
23	Williams, Carson		f	4-8	0-0	4-6	2	4	6	1	12	1	2	0	0	31
34	McDonald, Drew		с	0-4	0-2	0-0	3	2	5	2	0	0	7	1	0	20
25	Murray, Cole		g	2-5	1-4	0-0	0	0	0	5	5	1	0	0	1	19
30	Holland II, Lavone		g	3-8	1-5	3-3	0	2	2	1	10	0	3	0	1	31
02	Maxwell, Brandon			0-1	0-1	0-0	0	0	0	0	0	0	1	0	0	6
03	Spellman, Blake			0-0	0-0	0-0	0	1	1	0	0	0	1	0	1	6
04	Garrett, Jeff			3-6	0-0	1-5	0	6	6	3	7	0	2	0	0	18
10	Cobbs, Tre			0-1	0-0	3-4	0	0	0	2	3	0	1	0	0	1
11	Faulkner, Mason			0-1	0-1	5-6	0	5	5	5	5	1	1	0	0	16
13	Gillis, Brennan			3-5	0-1	4-6	2	2	- 4	3	10	0	3	0	0	22
32	Walton, Dantez			0-1	0-1	0-0	0	0	0	2	0	0	0	0	0	4
	Team						2	1	3	1						
	Totals			19-48	2-16	21-32	13	26	39	28	61	4	25	1	3	20
	FG % 1st Half: 11-25	44.0%	2n	d half: 8	-23 34.	8% Gar	me: 1	19-48	3	9.6%					C	leadb
3	FG % 1st Half: 2-10	20.0%	2n	d half: 0	-6 0.1	0% Gar	me:	2-16	13	2.5%					R	ebour
	FT % 1st Half: 5-9	55.6%	2n	d half: 16	-23 69.	5% Gar	me: 2	21-32	68	5.6%						4
22	Player			FG-FGA	FG-FGA	F I - F I A	I Off	Def	lot	PF	TP	A	TO	Blk	Stl	Mir
11	Adrian, Nathan		f	3-9	0-3	3-4	5	3	8	1	9	3	1	0	3	
20	Watkins, Brandon		f	3-6	0-0	2-5	0	5	5	3	8	0	1	3	0	19
20 23	Watkins, Brandon Ahmad, Esa		f	3-6 5-8	0-0 0-1	2-5 2-4	0	5 2	5 2	3	8 12	0	1	3	0	19
20 23 02	Watkins, Brandon Ahmad, Esa Carter, Jevon		f f g	3-6 5-8 3-6	0-0 0-1 1-3	2-5 2-4 4-7	0 0 2	5 2 5	5 2 7	3 2 3	8 12 11	0 1 4	1	3 1 0	0 1 4	19 25 32
20 23 02 04	Watkins, Brandon Ahmad, Esa Carter, Jevon Miles Jr., Daxter		f	3-6 5-8 3-6 3-5	0-0 0-1 1-3 1-2	2-5 2-4 4-7 2-2	0 0 2 1	5 2 5 0	5 2 7 1	3 2 3 4	8 12 11 9	0 1 4 0	1 1 1 0	3 1 0 0	0 1 4 3	19 25 32
20 23 02 04 00	Watkins, Brandon Ahmad, Esa Carter, Jevon Miles Jr., Daxter Myers, Teyvon		f f g	3-6 5-8 3-6 3-5 4-8	0-0 0-1 1-3 1-2 0-1	2-5 2-4 4-7 2-2 5-5	0 0 2 1 1	5 2 5 0	5 2 7 1	3 2 3 4 2	8 12 11 9 13	0 1 4 0 2	1 1 1 0 0	3 1 0 0	0 1 4 3 1	19 25 32 18 14
20 23 02 04 00 03	Watkins, Brandon Ahmad, Esa Carter, Jevon Miles Jr., Daxter Myers, Teyvon Bolden, James		f f g	3-6 5-8 3-6 3-5 4-8 0-1	0-0 0-1 1-3 1-2 0-1 0-0	2-5 2-4 4-7 2-2 5-5 2-2	0 0 2 1 1 0	5 2 5 0 0 0	5 2 7 1 1 0	3 2 3 4 2 0	8 12 11 9 13 2	0 1 4 0 2 0	1 1 0 0 0	3 1 0 0 0 0	0 1 4 3 1	19 25 32 18 14
20 23 02 04 00 03 12	Watkins, Brandon Ahmad, Esa Carter, Jevon Miles Jr., Daxter Myers, Teyvon Bolden, James Phillip, Tarik		f f g	3-6 5-8 3-6 3-5 4-8 0-1 7-11	0-0 0-1 1-3 1-2 0-1 0-0 2-4	2-5 2-4 4-7 2-2 5-5 2-2 0-1	0 0 2 1 1 0 0	5 2 5 0 0 0 1	5 2 7 1 1 0	3 2 3 4 2 0 2	8 12 11 9 13 2 16	0 1 4 0 2 0 2	1 1 1 0 0 0 2	3 1 0 0 0 0 0	0 1 4 3 1 1 2	19 25 32 18 14 29
20 23 02 04 00 03 12 13	Watkins, Brandon Ahmad, Esa Carter, Jevon Miles Jr., Daxter Myers, Teyvon Bolden, James Phillip, Tarik Long, James		f f g	3-6 5-8 3-6 3-5 4-8 0-1 7-11 0-1	0-0 0-1 1-3 1-2 0-1 0-0 2-4 0-1	2-5 2-4 4-7 2-2 5-5 2-2 0-1 0-0	0 0 2 1 1 0 0 0	5 2 5 0 0 0 1	5 2 7 1 1 0 1	3 2 3 4 2 0 2 1	8 12 11 9 13 2 16 0	0 1 4 0 2 0 2 0 2	1 1 0 0 0 2 0	3 1 0 0 0 0 0 0 0	0 1 4 3 1 1 2 1	19 25 32 18 14 29
20 23 02 04 00 03 12 13 14	Watkins, Brandon Ahmad, Esa Carter, Jevon Miles Jr., Daxter Myers, Teyvon Bolden, James Phillip, Tarik Long, James Harler, Chase		f f g	3-6 5-8 3-6 3-5 4-8 0-1 7-11 0-1 0-0	0-0 0-1 1-3 1-2 0-1 0-0 2-4 0-1 0-0	2-5 2-4 4-7 2-2 5-5 2-2 0-1 0-0 0-0	0 0 2 1 1 0 0 0 0	5 2 5 0 0 0 1 1 0	5 2 7 1 1 0 1 1 0	3 2 3 4 2 0 2 1 0	8 12 11 9 13 2 16 0 0	0 1 4 0 2 0 2 0 2 0 0 0	1 1 1 0 0 0 2 0 0 0	3 1 0 0 0 0 0 0 0 0 0 0	0 1 4 3 1 1 2 1 1	19 25 32 18 14 29 4 30 4 30 4 30 4 30 4 30 4 30 4 30 4 3
20 23 02 04 00 03 12 13 14 15	Watkins, Brandon Ahmad, Esa Carter, Jevon Miles Jr., Daxter Myers, Teyvon Bolden, James Phillip, Tarik Long, James Harler, Chase West, Lamont		f f g	3-6 5-8 3-6 3-5 4-8 0-1 7-11 0-1 0-1 0-0 0-2	0-0 0-1 1-3 1-2 0-1 0-0 2-4 0-1 0-0 0-2	2-5 2-4 4-7 2-2 5-5 2-2 0-1 0-0 0-0 2-2	0 0 2 1 1 0 0 0 0 0 0	5 2 5 0 0 1 1 0 0	5 2 7 1 1 0 1 1 0 0	3 2 3 4 2 0 2 1 0 1	8 12 11 9 13 2 16 0 0 2	0 1 4 0 2 0 2 0 2 0 1	1 1 0 0 0 2 0 0 0 0	3 1 0 0 0 0 0 0 0 0 0 0 0 0	0 1 4 3 1 1 2 1 1 0	19 25 32 18 14 29 4 33 4 3 8
20 23 02 04 00 03 12 13 14 15 21	Watkins, Brandon Ahmad, Esa Carter, Jevon Miles Jr., Daxter Myers, Teyvon Bolden, James Phillip, Tarik Long, James Harler, Chase West, Lamont Routt, Logan		f f g	3-6 5-8 3-6 3-5 4-8 0-1 7-11 0-1 0-1 0-0 0-2 0-0	0-0 0-1 1-3 1-2 0-1 0-0 2-4 0-1 0-0 0-2 0-0	2-5 2-4 4-7 2-2 5-5 2-2 0-1 0-0 0-0 2-2 0-0	0 0 2 1 1 0 0 0 0 0 0 0 0	5 2 5 0 0 1 1 0 0 0	5 2 7 1 1 0 1 1 0 0 0 0	3 2 3 4 2 0 2 1 0 1 0	8 12 11 9 13 2 16 0 0 2 0	0 1 4 0 2 0 2 0 0 1 0 1 0	1 1 0 0 0 2 0 0 0 0 0 0 0 0	3 1 0 0 0 0 0 0 0 0 0 0 0 0 0	0 1 4 3 1 1 2 1 1 0 0	19 25 32 18 14 2 19 4 33 4 2 33 4 4 33 4 4 33 4 4 33 4 33
20 23 02 04 00 03 12 13 14 15	Watkins, Brandon Ahmad, Esa Carter, Jevon Miles Jr., Daxter Myers, Teyvon Bolden, James Phillip, Tarik Long, James Harler, Chase West, Lamont Routt, Logan Bender, Maciej		f f g	3-6 5-8 3-6 3-5 4-8 0-1 7-11 0-1 0-1 0-0 0-2	0-0 0-1 1-3 1-2 0-1 0-0 2-4 0-1 0-0 0-2	2-5 2-4 4-7 2-2 5-5 2-2 0-1 0-0 0-0 2-2	0 0 2 1 1 0 0 0 0 0 0	5 2 5 0 0 1 1 0 0	5 2 7 1 1 0 1 1 0 0	3 2 3 4 2 0 2 1 0 1	8 12 11 9 13 2 16 0 0 2	0 1 4 0 2 0 2 0 2 0 1	1 1 0 0 0 2 0 0 0 0	3 1 0 0 0 0 0 0 0 0 0 0 0 0	0 1 4 3 1 1 2 1 1 0	19 25 32 18 14 29 4 3 3 4 3 3 5 3
20 23 02 04 00 03 12 13 14 15 21 25 45	Watkins, Brandon Ahmad, Esa Carter, Jevon Miles Jr., Daxter Myers, Teyvon Bolden, James Phillip, Tarik Long, James Harler, Chase West, Lamont Routt, Logan Bender, Maciej Macon, Elijah		f f g	3-6 5-8 3-6 3-5 4-8 0-1 7-11 0-1 0-0 0-2 0-0 0-0 0-0 1-2	0-0 0-1 1-3 1-2 0-1 0-0 2-4 0-1 0-0 0-2 0-0 0-0 0-0 0-0	2-5 2-4 4-7 2-2 5-5 2-2 0-1 0-0 0-0 2-2 0-0 1-2 1-2	0 0 2 1 1 0 0 0 0 0 0 0 0 0 0 0 0 0	5 2 5 0 0 1 1 0 0 0 1 4	5 2 7 1 1 0 1 1 0 0 0 1 4	3 2 3 4 2 0 2 1 0 1 0 1 0 3	8 12 11 9 13 2 16 0 0 2 0 1 3	0 1 4 0 2 0 2 0 0 1 0 0 1 0 0 0	1 1 1 0 0 0 2 0 0 0 0 0 0 0 0 0 0 2	3 1 0 0 0 0 0 0 0 0 0 0 0 0 0 0 0 0 0 0	0 1 4 3 1 1 2 1 1 0 0 0 0	19 25 32 18 14 29 25 25 26 25 25 25 25 25 25 25 25 25 25 25 25 25
20 23 02 04 00 03 12 13 14 15 21 25	Watkins, Brandon Ahmad, Esa Carter, Jevon Miles Jr., Daxter Myers, Teyvon Bolden, James Phillip, Tarik Long, James Harler, Chase West, Lamont Routt, Logan Bender, Maciej		f f g	3-6 5-8 3-6 3-5 4-8 0-1 7-11 0-1 0-1 0-0 0-2 0-0 0-0 0-0	0-0 0-1 1-3 1-2 0-1 0-0 2-4 0-1 0-0 0-2 0-0 0-0 0-0	2-5 2-4 4-7 2-2 5-5 2-2 0-1 0-0 0-0 2-2 0-0 1-2	0 0 2 1 1 0 0 0 0 0 0 0 0 0 0	5 2 5 0 0 1 1 0 0 0 1	5 2 7 1 1 0 1 1 0 0 0 1	3 2 3 4 2 0 2 1 0 1 0 1 0 0	8 12 11 9 13 2 16 0 0 2 0 1	0 1 4 0 2 0 2 0 0 1 0 1 0 0	1 1 0 0 2 0 0 0 0 0 0 0 0 0 0 0	3 1 0 0 0 0 0 0 0 0 0 0 0 0 0 0 0 0 0	0 1 4 3 1 1 2 1 1 0 0 0	322 19 25 32 18 14 22 19 4 3 3 8 8 22 3 3 11 8
20 23 02 04 00 03 12 13 14 15 21 25 45	Watkins, Brandon Ahmad, Esa Carter, Jevon Miles Jr., Daxter Myers, Teyvon Bolden, James Phillip, Tarik Long, James Harler, Chase West, Lamont Routt, Logan Bender, Maciej Macon, Elijah Konate, Sagaba		f f g	3-6 5-8 3-6 3-5 4-8 0-1 7-11 0-1 0-0 0-2 0-0 0-0 0-0 1-2	0-0 0-1 1-3 1-2 0-1 0-0 2-4 0-1 0-0 0-2 0-0 0-0 0-0 0-0	2-5 2-4 4-7 2-2 5-5 2-2 0-1 0-0 0-0 2-2 0-0 1-2 1-2	0 0 2 1 1 0 0 0 0 0 0 0 0 0 0 0 1	5 2 5 0 0 1 1 0 0 1 1 0 0 1 4 1	5 2 7 1 1 0 1 1 0 0 0 1 4 2	3 2 3 4 2 0 2 1 0 1 0 1 0 3	8 12 11 9 13 2 16 0 0 2 0 1 3	0 1 4 0 2 0 2 0 0 1 0 0 1 0 0 0	1 1 1 0 0 0 2 0 0 0 0 0 0 0 0 0 0 2	3 1 0 0 0 0 0 0 0 0 0 0 0 0 0 0 0 0 0 0	0 1 4 3 1 1 2 1 1 0 0 0 0	19 25 32 18 14 2 19 4 2 5 2 5 2 3 3 11 8
20 23 02 04 00 03 12 13 14 15 21 25 45 50	Walkins, Brandon Ahmad, Esa Carter, Javon Miles Jr., Daxter Myers, Teyvon Bolden, James Philip, Tarik Long, James Harfer, Chase West, Lamont Rader, Maciej Macon, Elijah Konate, Sagaba Team Totals	42.4%	f f g g	3-6 5-8 3-5 4-8 0-1 7-11 0-1 0-0 0-2 0-0 0-0 0-0 1-2 3-3 32-62	0-0 0-1 1-3 1-2 0-1 0-0 2-4 0-1 0-0 0-2 0-0 0-0 0-0 0-0 0-0 0-0 0-0 0-0	2-5 2-4 4-7 2-2 5-5 2-2 0-1 0-0 0-0 2-2 0-0 1-2 1-2 0-0 24-36	0 0 2 1 1 0 0 0 0 0 0 0 0 0 0 0 1 1 1 1 1 1 1 0 0 0 0 0 0 0 0 0 0 0 1 1 1 1 1 0 0 0 0 0 0 0 0 0 0 0 0 0	5 2 5 0 0 0 1 1 1 0 0 0 1 1 4 1 0 23	5 2 7 1 1 0 1 1 0 0 0 0 1 4 2 1 34	3 2 3 4 2 0 2 1 0 1 0 1 0 3 2 24	8 12 11 9 13 2 16 0 0 2 0 0 1 3 6	0 1 4 0 2 0 2 0 0 1 0 0 0 1 0 0 0 0 0 0 0 0	1 1 1 0 0 0 0 0 0 0 0 0 0 0 0 0 0 0 0 0	3 1 0 0 0 0 0 0 0 0 0 0 0 0 0 0 0 0 0 0	0 1 4 3 1 1 1 2 1 1 1 0 0 0 0 0 0 0 1 7	19 25 32 18 14 2 19 20 20
20 23 02 04 00 03 12 13 14 15 21 25 45 50	Watkins, Brandon Ahmad, Esa Carter, Javon Miles Jr., Daxter Myers, Teyvon Bolden, James Phillip, Tarik Long, James Harler, Chase West, Lamont Routt, Logan Bender, Maciej Macon, Elijah Konate, Sagaba Team	42.4%	f f g g	3-6 5-8 3-6 3-5 4-8 0-1 7-11 0-1 0-0 0-0 0-0 1-2 3-3 3-3 32-62 d half: 18	0-0 0-1 1-3 1-2 0-1 0-0 2-4 0-1 0-0 0-2 0-0 0-0 0-0 0-0 0-0 0-0 0-0 0-0	2-5 2-4 4-7 2-2 5-5 2-2 0-1 0-0 0-0 2-2 0-0 1-2 1-2 0-0 1-2 1-2 0-0 24-36	0 0 2 1 1 0 0 0 0 0 0 0 0 0 0 0 0 0 0 0	5 2 5 0 0 0 1 1 1 0 0 0 1 1 4 1 0 23	52711100111000011421345	3 2 3 4 2 0 2 1 0 1 0 3 2	8 12 11 9 13 2 16 0 0 2 0 0 1 3 6	0 1 4 0 2 0 2 0 0 1 0 0 0 1 0 0 0 0 0 0 0 0	1 1 1 0 0 0 0 0 0 0 0 0 0 0 0 0 0 0 0 0	3 1 0 0 0 0 0 0 0 0 0 0 0 0 0 0 0 0 0 0	0 1 4 3 1 1 1 2 1 1 1 0 0 0 0 0 0 0 0 0 1 7	19 25 32 32 18 14 29 19 4 20 3 20 200 Neadb
20 23 02 04 00 03 12 13 14 15 21 25 45 50	Walkins, Brandon Ahmad, Esa Carter, Jevon Miles Jr., Daxter Myers, Teyvon Bolden, James Phillip, Tarik Long, James Harler, Chase West, Lanont Routt, Logan Bender, Maciej Macon, Elijah Konate, Sagaba <u>Team</u> Totals		f f g g	3-6 5-8 3-6 3-5 4-8 0-1 7-11 0-1 0-0 0-0 0-0 1-2 3-3 3-3 32-62 d half: 18	0-0 0-1 1-3 1-2 0-1 0-0 2-4 0-1 0-0 0-2 0-0 0-0 0-0 0-0 0-0 0-0 0-0 0-0	2-5 2-4 4-7 2-2 5-5 2-2 0-1 0-0 0-0 2-2 0-0 1-2 1-2 1-2 0-0 1-2 1-2 1-2 0-0 1-2 1-2 6 3-3 6 aa 1% Gaa	0 0 2 1 1 0 0 0 0 0 0 0 0 0 0 0 0 0 0 0	5 2 5 0 0 0 0 1 1 0 0 0 1 1 4 1 0 23 32-62 4-17	5 2 7 1 1 0 1 1 0 0 0 1 1 4 2 1 34 5 2	3 2 3 4 2 0 2 1 0 1 0 1 0 0 3 2 2 4 1.6%	8 12 11 9 13 2 16 0 0 2 0 0 1 3 6	0 1 4 0 2 0 2 0 0 1 0 0 0 0 0 0 0 0 0 0 0 0 0	1 1 1 0 0 0 0 0 0 0 0 0 0 0 0 0 0 0 0 0	3 1 0 0 0 0 0 0 0 0 0 0 0 0 0 0 0 0 0 0	0 1 4 3 1 1 1 2 1 1 1 0 0 0 0 0 0 0 0 0 1 7	19 25 32 32 18 14 29 19 4 20 3 20 200 Neadb
20 23 02 04 00 03 12 13 14 15 21 25 45 50 3	Walkins, Brandon Ahmad, Esa Carter, Jevon Miles Jr., Daxter Myters, Teyvon Bolden, James Phillip, Tarik Long, James Harler, Chase West, Lamont Rader, Maciej Rader, Maciej	11.1% 58.3%	f f g g	3-6 5-8 3-5 4-8 0-1 0-1 0-0 0-2 0-0 0-0 1-2 3-3 3-3 32-62 d half: 18 d half: 17	0-0 0-1 1-3 1-2 0-1 0-0 0-2 -4 0-0 0-0 0-0 0-0 0-0 0-0 0-0 0-0 0-0	2-5 2-4 4-7 2-2 5-5 2-2 0-1 0-0 0-0 2-2 0-0 1-2 1-2 1-2 0-0 1-2 1-2 1-2 0-0 1-2 1-2 6 3-3 6 aa 1% Gaa	0 0 2 1 1 1 0 0 0 0 0 0 0 0 0 0 0 0 0 0	5 2 5 0 0 0 0 1 1 0 0 0 1 1 4 1 0 23 32-62 4-17	5 2 7 1 1 0 1 1 0 0 0 1 1 4 2 1 34 5 2	3 2 3 4 2 0 2 1 0 1 0 0 3 2 2 24 1.6% 3.5%	8 12 11 9 13 2 16 0 0 2 0 0 1 3 6	0 1 4 0 2 0 2 0 0 1 0 0 0 0 0 0 0 0 0 0 0 0 0	1 1 1 0 0 0 0 0 0 0 0 0 0 0 0 0 0 0 0 0	3 1 0 0 0 0 0 0 0 0 0 0 0 0 0 0 0 0 0 0	0 1 4 3 1 1 1 2 1 1 1 0 0 0 0 0 0 0 0 0 1 7	19 25 32 18 14 29 19 4 20 20 200 Neadb

urray (NKU) fouled out with 7:03 remaining in the game. aulkner (NKU) fouled out with 6:02 remaining in the gam

1st	2nd	Total		In	Off	2nd	Fast
 29	32	61	Points	Paint	T/O	Chance	Break
36	56	92	NKU WVU	34 50	9 31	14	4 10

Recap

Score by periods

Last FG - NKU 2nd-03:1 Largest lead - NKU by 8

West Virginia

Tarik Phillip came off the bench to score a team-high 16 points to lead 11th-ranked West Virginia to 92-61 victory over Northern Kentucky at the WVU Coliseum.

West Virginia trailed by eight early in the game but was able to flip that around by halftime, leading by seven at the break.

"They did a good job of throwing the ball out of traps," said West Virginia coach Bob Huggins. "They probably did a best job distributing the ball out of traps than anybody's done all year. When you've got two against one you're supposed to really bother that guy but we didn't bother him much."

WVU used a 14-4 run to begin the second half to build its lead to 17, 48-31, at the first media stoppage and then got its margin to 20 points at the 10-minute mark.

Northern Kentucky (9-4) made a mini run to reduce West Virginia's lead to 15, 67-52, but senior Brandon Watkins answered with a pair of free throws to begin another 9-1 spurt to make it a 23-point contest.

Teyvon Myers added 13 off the bench and WVU got 12 from starting forward Esa Ahmad and 11 from starting guard Jevon Carter to improve to 11-1.

- West Virginia shot 51.6 percent from the field for the game and forced 25 turnovers.
- Northern Kentucky got 12 points from Carson Williams and 10 each from Lavone Holland II and Brennan Gillis.
- Center Drew McDonald, the team's leading scorer averaging better than 17 points per game, failed to score.

"A hard-earned win," said Huggins. "They do a good job. They've done a great job going into places and winning. They've got nine wins." An announced crowd of 10,197 watched the game.

Notebook

- The 31-point win was the eighth time the Mountaineers have won . by 27 points or more at the WVU Coliseum so far in 2016-17.
- WVU improved to 3-0 all-time against Northern Kentucky with a 2-0 record in Morgantown.
- West Virginia is now 17-3 against current members of the Horizon League



GAME 22 - IOWA STATE

Jevon Carter contributed 15 and Tarik Phillip led the reserves with

Overall, West Virginia shot 49.2 percent from the floor but just 48.4

"When you miss free throws, when you fumble the ball - which we

Radford was worse, hitting just 42.1 percent of its free throw tries. Justin Cousin scored 12 and Caleb Tanner scored 10 for Radford,

Game #13

No. 11/12 West Virginia 92, Oklahoma State 75 Dec. 30, 2016 • Gallagher-Iba Arena

Stillwater. Okla.

11 Adrian, Nathan 1 2.7 0.2 5-6 6 2 8 4 9 3.2 2.0 32 wardalias, Brandon 1 4.4 6 0.0 3.4 0 4.4 3 0 0.2 0.0 3.2 2.0 0.2 2.0 2.2 2.2 2.2 2.2 2.2 2.2 2.2 2.2 2.2 2.2 2.2 2.2 2.2 2.2 2.2 2.2 2.2 3.0 1.1 2.4 4.8 2.1 0.0 0.3 3.4 1.6 0.0 3.0 3.0 0.0 0.2 2.2 1.0 3.0 0.0 0.0 0.2 1.0 <th></th> <th></th> <th></th> <th>Total</th> <th>3-Ptr</th> <th></th> <th>Rel</th> <th>boun</th> <th>ds</th> <th></th> <th></th> <th></th> <th></th> <th></th> <th></th> <th></th>				Total	3-Ptr		Rel	boun	ds													
Waters, Brandon i 4-6 0-0 1-2 1 4-5 3 0 2 0 2 0 2 0 2 0 2 0 2 0 2 0 2 0 2 0 2 0 2 0 2 0 2 0 2 2 0 2 2 0 2 2 2 2 3 0 3 3 4 1 1 2 2 2 3 1 1 2 2 2 3 3 4 3 0 1 1 2 2 2 1 1 1 2 2 1 1 1 2 1 <th>:=</th> <th>Plaver</th> <th></th> <th>FG-FGA</th> <th>FG-FGA</th> <th>FT-FTA</th> <th>Off</th> <th>Def</th> <th>Tot</th> <th>PF</th> <th>TP</th> <th>А</th> <th>то</th> <th>Blk</th> <th>Sti</th> <th>Min</th>	:=	Plaver		FG-FGA	FG-FGA	FT-FTA	Off	Def	Tot	PF	TP	А	то	Blk	Sti	Min						
20 Annal, Esa 1 3.3 0.0 3.4 0 4.4 3.8 0 1.2 2.3 3 1.5 0.2 1.1 2.4 2.2 3 0 1 2.4 2.2 3 0 1 2.4 2.0 0 3 3 3 0.0 1 2.2 2.0 0 3 3 3 0.0 1 2.3 0.0 0 2.2 2 0	11	Adrian, Nathan	f	2-7	0-2	5-6	6	2	8	4	9	3	2	2	0	36						
2 Cater. Jevon 0 5 10 2 4 3.3 1 15 0 1 2 4 10 4 22 3 0 1 12 22 1 1 2 2 1 1 2 2 1 1 2 2 1 1 2 2 2 1 1 2 2 2 1 1 2 2 2 2 2 2 1 1 1 1 2 2 1 1 1 1 2 2 1 1 3 3 3 0 0 1 1 3 3 3 0 0 0 0 1	20	Watkins, Brandon	f	4-6	0-0	1-2	1	4	5	3	9	0	2	0	0	25						
Miles, Lipoxitor 9 94.4 1.2 3.5 1 1 2 4.2 2.3 0 1 1 0 1 2 4.2 2.3 0 1 1 0 1 2 4.2 2.3 0 1 1 2 4.2 2 3 0 1 1 2 4.2 2 3 3 3 3 3 3 3 3 3 3 0 1	13	Ahmad, Esa	f	3-3	0-0	3-4	0	4		3	9	0	1	2	2	20						
Diamonda Total 1-5 0-2 1-2 0 0 0 3 3 4 3 0 1 12 Philip, Tark 1-6 0-3 2 2 0 3 3 4 3 0 1	12	Carter, Jevon	g	5-10	2-4	3-3	0	3	3	4	15	6	1	0	4	24						
2 Prime west_Larmont 1-6 0.3 2-2 0 3 3 3 4 8 2 1 0 0 Most_Larmont 3-3 3-3 3 4 8 2 1 0 0 2 2 9 0 0 0 0 1	14	Miles Jr., Daxter	g	9-14	1-2	3-5	1	1		4	22	3	0	1	1	24						
Is Water, Lumont 3-3 3-3 0-0 0 2 2 2 9 0	0	Myers, Teyvon		1-5	0-2	1-2	0				3	4	3	0	0	19						
O Konziko, Sagaba 5-6 0.0 2-2 2 1 3 12 0 1 13 Team 33.60 6.16 20.26 13.0 3 12 0 1 0.1 0.1 13 0 1 13 0 1 0.1	2	Phillip, Tarik		1-6	0-3	2-2	0	3		3	4	8	2	1	0	31						
Team Team <th< td=""><td>15</td><td>West, Lamont</td><td></td><td>3-3</td><td>3-3</td><td>0-0</td><td>0</td><td>2</td><td>2</td><td>2</td><td>9</td><td>0</td><td>0</td><td>0</td><td>0</td><td>8</td></th<>	15	West, Lamont		3-3	3-3	0-0	0	2	2	2	9	0	0	0	0	8						
Totals 33-60 6-66 20-26 13 20 32 24 12 6 8 200 FG % is 14 Haff. 16-31 51.0% 2nd haff. 17.29 86.0% Game. 33-60 65.0% 86.0% Game. 50.0% 16.0% 16.0% 75.0% 16.0% 75.0% 16.0% 75.0% 16.0% 75.0% 16.0% 75.0% 16.0% 75.0% 16.0% 75.0% 16.0% 75.0% 16.0% 75.0% 76.0%	50	Konate, Sagaba		5-6	0-0	2-2	2	1	3	3	12	0	1	0	1	13						
IT 35 + 11+41: 16-31: 51-56: 20-1441: 72-32: 51-56: 20-1441: 72-56: 20-145: 21-56: PT 35 + 11-41: 59 57.57: 20-1441: 10 51-57: <td< td=""><td></td><td>Team</td><td></td><td></td><td></td><td></td><td>3</td><td>0</td><td>3</td><td></td><td></td><td></td><td></td><td></td><td></td><td></td></td<>		Team					3	0	3													
Sife X is Hult: Sol 3 37.95 is 201 bit: Sol 37.95 is 201 bit: Sol 37.95 is 201 bit: Sol 37.95 is 201 bit: Presson		Totals		33-60	6-16	20-26	13	20	33	29	92	24	12	6	8	200						
PT% ta Huit 63 67.7% 20 that 14.17 02.4% Game 20.26 76.9% 21 Dblamma State 75 + 10-3, 0 + 18 ig 12 Total 3-Ptr Rebounds T 1 # Player F6-604 F6-F04 F1-F14 Off Det Tel PF TP A TO BK SM Margin 1 0 1 0 1 1 1 1 1 1 0 1 1 3 2 1 0 1 1 3 2 1 0 1 1 3 2 1 0 0 0 1 1 3 2 1 0 0 0 1 1 3 2 1 0 0 0 1 1 1 1 1 1 1 1 1 1 1 1 1 1 1 0 0 <																						
Barbons State 75 + 10-3, 01-10 Ejg 2 Tetal Barbons Player Refscal FerFAI Off Def Tot I Bit Marbons Image State 75 + 10-3, 01 - 10 I Refscal FerFAI Off Def Tot I Bit Marbons Image State 75 + 10-3, 01 Colspan="6">State 75 + 10-3, 01 State 75 + 10-3, 01 State 75 Image State 75 + 10-3, 01 Colspan="6">State 75 + 10-3, 01 State 75 State 75 <th colspan="6" s<="" td=""><td></td><td></td><td></td><td></td><td></td><td></td><td></td><td></td><td></td><td></td><td></td><td></td><td></td><td></td><td></td><td></td></th>	<td></td>																					
a Harmonds, Leyton i 7-12 3.7 0.0 3.4 7 2 17 0 1 1 2 1 1 0 1 <th1< th=""> <th1< <="" th=""><th></th><th>Plaver</th><th></th><th>FG-EGA</th><th>EG-EGA</th><th>ET-ETA</th><th>Off</th><th>Dof</th><th>Tot</th><th>DE</th><th>то</th><th>۸</th><th>τo</th><th>Blk</th><th>Sti</th><th>Mir</th></th1<></th1<>		Plaver		FG-EGA	EG-EGA	ET-ETA	Off	Dof	Tot	DE	то	۸	τo	Blk	Sti	Mir						
a Harmonds, Leyton i 7-12 3.7 0.0 3.4 7 2 17 0 1 1 2 1 1 0 1 <th1< th=""> <th1< <="" td=""><td></td><td></td><td></td><td></td><td></td><td></td><td></td><td></td><td></td><td></td><td></td><td></td><td></td><td></td><td></td><td></td></th1<></th1<>																						
IA NGuessan, Lucas c 1-1 0-0 0-0 1 1 3 2 0 0 5 14 NGuessan, Lucas c 1-1 0-0 0-1 1 1 3 2 0 0 0 5 13 Forte, Phil 1 2 3 15 16 1 0 3 3 0-2 0-0 0 1 1 2 3 15 16 1 1 3 3 0-2 0-0 0 0 1 2 0 1 3 3 1 3 1 1 1 3 3 0 0 0 0 0 0 0 0 0 1 3 3 0 0 0 1 1 3 3 1 1 0 0 0 1 1 3 1 1 0 0 1 1 3				0.2																		
III Evans, Jawum g 3-9 0.2 9-14 1 1 2 3 15 11 5 0 0 3 3 5 11 5 0 0 3 3 5 11 5 0 0 3 3 5 11 5 0 1 3 3 5 11 5 0 1 3 3 3 5 11 5 0 1 3 3 3 3 3 3 3 3 3 11 5 0 1 3 3 3 16 1 1 3 <th< td=""><td>1</td><td>Waters, Lindy</td><td></td><td></td><td>0-0</td><td>3-4</td><td>1</td><td>0</td><td>1</td><td>1</td><td>3</td><td>2</td><td>1</td><td>0</td><td>1</td><td>19</td></th<>	1	Waters, Lindy			0-0	3-4	1	0	1	1	3	2	1	0	1	19						
a Forte, Phil o 712 4.7 0.0 1 2 3 2 18 0 1 0 1 0 1 0 1 0 1 0 1 0 1 0 1 0 1 0 1 0 1 0 1 0 1 0 0 0 1 0 0 0 1 0 0 0 1 0 0 0 1 0 0 0 1 0 0 0 1 0 0 0 1 0 0 0 1 0 0 0 1 0 0 0 1 0 0 0 1 0 0 0 1 0 0 1 1 0 0 1 0 0 0 1 0 0 0 1 0 0 0 1 0 0 0	1	Waters, Lindy Hammonds, Leyton	f	7-12	0-0 3-7	3-4 0-0	1 3	0	1	1	3 17	2	1	0	1 0	19 32						
0. Avereite, Brandon 0-2 0-0 0-0 0 1 1 2 0 1 2 0 1 0 0 0 0 0 0 1 1 2 0 1 0 1 0 0 0 0 0 0 1 0 0 0 0 1 0 0 0 1 0 0 0 1 0 0 1 1 0 0 1 1 0 0 1 1 0 0 1 1 0 0 1 1 0 0 0 1 <td>11 13</td> <td>Waters, Lindy Hammonds, Leyton N'Guessan, Lucas</td> <td>f</td> <td>7-12 1-1</td> <td>0-0 3-7 0-0</td> <td>3-4 0-0 0-0</td> <td>1 3 0</td> <td>0 4 1</td> <td>1 7 1</td> <td>1 2 3</td> <td>3 17 2</td> <td>2 0 0</td> <td>1 0 0</td> <td>0 0 0</td> <td>1 0 0</td> <td>19 32 5</td>	11 13	Waters, Lindy Hammonds, Leyton N'Guessan, Lucas	f	7-12 1-1	0-0 3-7 0-0	3-4 0-0 0-0	1 3 0	0 4 1	1 7 1	1 2 3	3 17 2	2 0 0	1 0 0	0 0 0	1 0 0	19 32 5						
2 McGriff, Cameron 1-1 0-0 2-3 2 1 3 0 4 0 2 0 1 x Dilard, Davon 0-1 0-1 0-2 0 1 1 0 0 0 1 0 1 0 1 0 1 0 1 0 1 0 1 0 1 0 1 0 0 1 0 1 0 0 1 0 0 1 0 0 1 0 0 1 0 0 1 0 0 1 0 0 1 0 0 0 1 0 0 0 1 0 0 1 0 0 1 0 0 1 0 0 1 0 0 1 0 0 1 0 0 0 1 0 1 0 1 0 0	11 13 14	Waters, Lindy Hammonds, Leyton N'Guessan, Lucas Evans, Jawun	f c g	7-12 1-1 3-9	0-0 3-7 0-0 0-2	3-4 0-0 0-0 9-14	1 3 0 1	0 4 1	1 7 1 2	1 2 3 3	3 17 2 15	2 0 0 11	1 0 0 5	0 0 0	1 0 0	19 32 5 32						
Na Dillard, Davon 0-1 0-1 0-2 0 1 1 0 0 1 0.1 0.4 No Caroli, Jeffrey 3-7 0-1 3-6 3 3 6 3 9 1 5 1 0 2 No Solomon, Mitchell 2-4 -0 3-4 1 2 3 4 7 0 0 2 2 1 Team	21 23 14 01	Waters, Lindy Hammonds, Leyton N'Guessan, Lucas Evans, Jawun Forte, Phil	f c g	7-12 1-1 3-9 7-12	0-0 3-7 0-0 0-2 4-7	3-4 0-0 0-0 9-14 0-0	1 3 0 1	0 4 1 1 2	1 7 1 2 3	1 2 3 3 2	3 17 2 15 18	2 0 0 11 0	1 0 0 5	0 0 0 0	1 0 0 1	19 32 5 32 32						
30 Carroll, Jeffrey 3-7 0-1 3-6 3 3 6 3 9 1 5 1 0 28 11 Solomon, Mitchell 2-4 0-0 3-4 1 2 3 4 7 0 0 2 2 Team	21 23 14 01 13 00	Waters, Lindy Hammonds, Leyton N'Guessan, Lucas Evans, Jawun Forte, Phil Averette, Brandon	f c g	7-12 1-1 3-9 7-12 0-2	0-0 3-7 0-0 0-2 4-7 0-0	3-4 0-0 0-0 9-14 0-0 0-0	1 3 0 1 1 0	0 4 1 1 2 1	1 7 1 2 3 1 0	1 2 3 3 2 2	3 17 2 15 18 0	2 0 11 0 1	1 0 0 5 1 2	0 0 0 0 0	1 0 0 1	19 32 5 32 32 13						
Solomon, Mitchell 2-4 0-0 3-4 1 2 3 4 7 0 0 2 0 1 Team	11 13 14 13 13 10	Waters, Lindy Hammonds, Leyton N'Guessan, Lucas Evans, Jawun Forte, Phil Averette, Brandon Dziagwa, Thomas	f c g	7-12 1-1 3-9 7-12 0-2 0-2	0-0 3-7 0-0 0-2 4-7 0-0 0-1	3-4 0-0 0-0 9-14 0-0 0-0 0-0	1 3 0 1 1 0 0	0 4 1 1 2 1 0	1 7 1 2 3 1 0	1 2 3 2 2 0	3 17 2 15 18 0 0	2 0 11 0 1 0	1 0 5 1 2	0 0 0 0 0 0	1 0 0 1 0 0	19 32 5 32 32 13 3						
Team 2 2 4 1	21 23 14 13 13 20 24	Waters, Lindy Hammonds, Leyton N'Guessan, Lucas Evans, Jawun Forte, Phil Averette, Brandon Dziagwa, Thomas McGriff, Cameron	f c g	7-12 1-1 3-9 7-12 0-2 0-2 1-1	0-0 3-7 0-0 0-2 4-7 0-0 0-1 0-1 0-0	3-4 0-0 9-14 0-0 0-0 0-0 2-3	1 3 0 1 1 0 0 2	0 4 1 2 1 0 1	1 7 1 2 3 1 0 3	1 2 3 2 2 0 0	3 17 2 15 18 0 0 4	2 0 11 0 1 0 0	1 0 5 1 2 1 2	0 0 0 0 0 0 0 0	1 0 0 1 0 0 0	19 32 5 32 32						
	21 23 14 13 13 10 14 12 24	Waters, Lindy Hammonds, Leyton N'Guessan, Lucas Evans, Jawun Forte, Phil Averette, Brandon Dziagwa, Thomas McGriff, Cameron Dillard, Davon	f c g	7-12 1-1 3-9 7-12 0-2 0-2 1-1 0-1	0-0 3-7 0-0 0-2 4-7 0-0 0-1 0-0 0-1	3-4 0-0 0-0 9-14 0-0 0-0 0-0 2-3 0-2	1 3 0 1 1 0 0 2 0	0 4 1 2 1 0 1 1	1 7 1 2 3 1 0 3 1 6	1 2 3 2 2 0 0 0	3 17 2 15 18 0 0 4 0 9	2 0 11 0 1 0 0 0	1 0 5 1 2 1 2 1	0 0 0 0 0 0 0 0 0	1 0 0 1 0 0 0 0 1	19 32 5 32 32 13 3 11						
Totals 24-53 7-19 20-33 14 18 32 20 75 15 19 3 3 200	21 23 14 13 13 10 14 12 24 30	Waters, Lindy Hammonds, Leyton NGuessan, Lucas Evans, Jawun Forte, Phil Averette, Brandon Dziagwa, Thomas McGriff, Cameron Dillard, Davon Carroll, Jeffrey Solomon, Mitchell	f c g	7-12 1-1 3-9 7-12 0-2 0-2 1-1 0-1 3-7	0-0 3-7 0-0 0-2 4-7 0-0 0-1 0-0 0-1 0-1 0-1	3-4 0-0 0-0 9-14 0-0 0-0 0-0 2-3 0-2 3-6	1 3 0 1 1 1 0 0 2 0 3 1	0 4 1 2 1 0 1 1 3 2	1 7 1 2 3 1 0 3 1 6 3	1 2 3 2 2 0 0 0 0 3	3 17 2 15 18 0 0 4 0 9	2 0 11 0 1 0 0 0 0	1 0 5 1 2 1 2 1 5	0 0 0 0 0 0 0 0 0 0 1	1 0 0 1 0 0 0 1 0 0	19 32 5 32 32 13 3 11 4						
	21 23 14 13 13 10 14 12 24 30	Waters, Lindy Hammonds, Leyton NGuessan, Lucas Evans, Jawun Forte, Phil Averette, Brandon Dziagwa, Thomas McGriff, Cameron Dillard, Davon Carroll, Jeffrey Solomon, Mitchell	f c g	7-12 1-1 3-9 7-12 0-2 0-2 1-1 0-1 3-7 2-4	0-0 3-7 0-0 0-2 4-7 0-0 0-1 0-0 0-1 0-1 0-1 0-0	3-4 0-0 9-14 0-0 0-0 0-0 2-3 0-2 3-6 3-4	1 3 0 1 1 1 0 0 2 0 3 1	0 4 1 2 1 0 1 1 3 2 2	1 7 1 2 3 1 0 3 1 6 3 4	1 2 3 2 2 0 0 0 3 4	3 17 2 15 18 0 0 4 0 9 7	2 0 11 0 1 0 0 0 1 0	1 0 5 1 2 1 2 1 5 0 1	0 0 0 0 0 0 0 0 1 2	1 0 0 1 0 0 1 0 0 1 0 0	19 32 5 32 13 3 11 4 28 21						
	21 23 14 01 13 00 04 12 24 30	Waters, Lindy Hammonds, Leyton N'Guessan, Lucas Evans, Jawun Forte, Phil Averette, Brandon Dziagwa, Thomas McGriff, Cameron Dillard, Davon Carroli, Jeffrey Solomon, Mitchell Team Totals	f c g g	7-12 1-1 3-9 7-12 0-2 0-2 1-1 0-1 3-7 2-4 24-53	0-0 3-7 0-0 0-2 4-7 0-0 0-1 0-1 0-1 0-0 7-19	3-4 0-0 9-14 0-0 0-0 0-0 2-3 0-2 3-6 3-4 20-33	1 3 0 1 1 0 0 2 0 3 1 2 14	0 4 1 1 2 1 0 1 1 3 2 2 18	1 7 1 2 3 1 0 3 1 6 3 4 32	1 2 3 2 2 0 0 0 3 4 20	3 17 2 15 18 0 0 4 0 9 7	2 0 11 0 1 0 0 0 1 0	1 0 5 1 2 1 2 1 5 0 1	0 0 0 0 0 0 0 0 1 2	1 0 0 1 0 0 0 0 0 0 0 0 0 0 0 3	19 32 5 32 13 3 11 4 28 21 200						
3FG % 1st Half: 2-8 25.0% 2nd half: 5-11 45.5% Game: 7-19 36.8% Reboun	21 23 14 01 13 00 04 12 24 30 41	Waters, Lindy Hammonds, Leyton NGuessan, Lucas Evans, Jawun Forte, Phil Averette, Brandon Dziagwa, Thomas McGriff, Gameron Dilard, Davon Carroll, Jeffrey Solomon, Michell Team Totals FG % tst Hat: 1:27 40.7%	f c g g	7-12 1-1 3-9 7-12 0-2 0-2 1-1 0-1 3-7 2-4 24-53 d half: 13	0-0 3-7 0-0 0-2 4-7 0-0 0-1 0-1 0-1 0-1 0-1 0-1 0-0 7-19 -26 50.1 11 45.2	3.4 0-0 0-0 9-14 0-0 0-0 2-3 0-2 3-6 3-4 20-33 2% Gai 3% Gai	1 3 0 1 1 0 0 2 0 3 1 2 0 3 1 2 14 me: 3	0 4 1 2 1 0 1 1 3 2 2 18 24-53 7-19	1 7 1 2 3 1 0 3 1 6 3 1 6 3 4 32 4	1 2 3 2 2 0 0 0 3 4 20 5.3%	3 17 2 15 18 0 0 4 0 9 7	2 0 11 0 1 0 0 0 1 0	1 0 5 1 2 1 2 1 5 0 1	0 0 0 0 0 0 0 0 1 2	1 0 0 1 0 0 0 0 0 0 0 0 0 0 0 0 0 0 0 0	19 32 5 32 13 3 11 4 28 21 200 Deadbs reboun						
	21 23 14 01 13 00 04 12 24 30 41	Waters, Lindy Hammonds, Leyton NGuessan, Lucas Evans, Jawun Forte, Phil Averette, Brandon Dziagwa, Thomas McGriff, Gameron Dilard, Davon Carroll, Jeffrey Solomon, Michell Team Totals FG % tst Hat: 1:27 40.7%	f c g g g	7-12 1-1 3-9 7-12 0-2 0-2 1-1 0-1 3-7 2-4 24-53 d halt: 13 d halt: 13	0-0 3-7 0-0 0-2 4-7 0-0 0-1 0-1 0-1 0-1 0-1 0-1 0-0 7-19 -26 50.1 11 45.2	3.4 0-0 0-0 9-14 0-0 0-0 2-3 0-2 3-6 3-4 20-33 2% Gai 3% Gai	1 3 0 1 1 0 0 2 0 3 1 2 0 3 1 2 14 me: 3	0 4 1 2 1 0 1 1 3 2 2 18 24-53 7-19	1 7 1 2 3 1 0 3 1 6 3 4 32 4 32	1 2 3 2 2 0 0 0 3 4 20 5.3% 5.8%	3 17 2 15 18 0 0 4 0 9 7	2 0 11 0 1 0 0 0 1 0	1 0 5 1 2 1 2 1 5 0 1	0 0 0 0 0 0 0 0 1 2	1 0 0 1 0 0 0 0 0 0 0 0 0 0 0 0 0 0 0 0	19 32 5 32 13 3 11 4 28 21 200 Deadba						
3FG % 1st Half: 2-8 25.0% 2nd half: 5-11 45.5% Game: 7-19 36.8% Reboun FT % 1st Half: 4-7 57.1% 2nd half: 16-26 61.5% Game: 20-33 60.6% 7	21 23 14 01 13 00 04 12 24 30 41	Waters, Lindy Hammonds, Leyton NGuessan, Lucas Evans, Jawun Forte, Phil Averette, Brandon Dziagwa, Thomas MGolff, Cameron Dillard, Davon Carnoli, Jeffrey Solemon, Mitchell Totals Förk Isthalt: 11:27 Förk Isthalt: 42:200 Förk Isthalt: 45:71	f c g g g g	7-12 1-1 3-9 7-12 0-2 0-2 1-1 0-1 3-7 2-4 24-53 d half: 13 d half: 15 d half: 16	0-0 3-7 0-0 0-2 4-7 0-0 0-1 0-1 0-1 0-1 0-1 0-1 0-0 7-19 -26 50.1 11 45.2	3.4 0-0 0-0 9-14 0-0 0-0 2-3 0-2 3-6 3-4 20-33 2% Gai 3% Gai	1 3 0 1 1 0 0 2 0 3 1 2 0 3 1 2 14 me: 3	0 4 1 2 1 0 1 1 3 2 2 18 24-53 7-19	1 7 1 2 3 1 0 3 1 6 3 4 32 4 32	1 2 3 2 2 0 0 0 3 4 20 5.3% 5.8%	3 17 2 15 18 0 0 4 0 9 7	2 0 11 0 1 0 0 0 1 0	1 0 5 1 2 1 2 1 5 0 1	0 0 0 0 0 0 0 0 1 2	1 0 0 1 0 0 0 0 0 0 0 0 0 0 0 0 0 0 0 0	19 32 5 32 13 3 11 4 28 21 200 Deadbs reboun						
3FG % 1st Half: 2-8 25.0% 2nd half: 5-11 45.5% Game: 7-19 36.8% Reboun	21 23 14 01 13 00 04 12 24 30 41	Waters, Lindy Hammonds, Leyton NGuessan, Lucas Evans, Jawun Forte, Phil Averetite, Brandon Dziagwa, Thomas Möcliff, Cameron Dillard, Davon Carnoll, Jeffrey Solemon, Mitchell Team Totals F6 % tstriat: 1:27 F6 % tstriat: 2:4 25.0% F7 % tstriat: 2:4 25.0% F7 % tstriat: 2:5 7.5%	f c g g g 2r 2r 2r 2r 2r 2r 2r	7-12 1-1 3-9 7-12 0-2 0-2 1-1 0-1 3-7 2-4 24-53 d half: 15 d half: 16 eeorge	0-0 3-7 0-0 0-2 4-7 0-0 0-1 0-0 0-1 0-1 0-0 0-1 0-1	3.4 0-0 0-0 9-14 0-0 0-0 2-3 0-2 3-6 3-4 20-33 2% Gai 3% Gai	1 3 0 1 1 0 0 2 0 3 1 2 0 3 1 2 14 me: 3	0 4 1 2 1 0 1 1 3 2 2 18 24-53 7-19	1 7 1 2 3 1 0 3 1 6 3 4 32 4 32	1 2 3 2 2 0 0 0 3 4 20 5.3% 5.8%	3 17 2 15 18 0 0 4 0 9 7	2 0 11 0 1 0 0 0 1 0	1 0 5 1 2 1 2 1 5 0 1	0 0 0 0 0 0 0 0 1 2	1 0 0 1 0 0 0 0 0 0 0 0 0 0 0 0 0 0 0 0	19 32 5 32 13 3 11 4 28 21 200 Deadbs reboun						
3FG Kir Halft 2-8 25.0% 2nd halft 1-1 45.5% Game: 7-19 38.8% Reboun FT % 1st Halft 4-7 57.1% 2nd halft 16-26 61.5% Game: 20-33 60.8% 7 Mitclaits: Joo DeRosa, Don Daily, Darron George 54 54 61.6% 7	21 23 14 01 13 00 24 30 41 24 30 41	Waters, Lindy Harmonds, Leyton N'Guessan, Lucas Evans, Jawun Forte, Phil Averette, Brandon Dziagwa, Thomas MGGriff, Cameron Dillard, Davon Carnoll, Jeffrey Solomon, Mitchell Team Totals For % ts1Hat: 24 0.7% For % ts1Hat: 24 25.7% Griff % ts1Hat: 24 25.7%	f c g g g 2r 2r 2r 2r 2r 2r 2r	7-12 1-1 3-9 7-12 0-2 0-2 1-1 0-1 3-7 2-4 24-53 d half: 15 d half: 16 eeorge	0-0 3-7 0-0 0-2 4-7 0-0 0-1 0-0 0-1 0-1 0-0 0-1 0-1	3.4 0-0 0-0 9-14 0-0 0-0 2-3 0-2 3-6 3-4 20-33 2% Gai 3% Gai	1 3 0 1 1 0 0 2 0 3 1 2 0 3 1 2 14 me: 3	0 4 1 2 1 0 1 1 3 2 2 18 24-53 7-19	1 7 1 2 3 1 0 3 1 6 3 4 32 4 32	1 2 3 2 2 0 0 0 3 4 20 5.3% 5.8%	3 17 2 15 18 0 0 4 0 9 7	2 0 11 0 1 0 0 0 1 0	1 0 5 1 2 1 2 1 5 0 1	0 0 0 0 0 0 0 0 1 2	1 0 0 1 0 0 0 0 0 0 0 0 0 0 0 0 0 0 0 0	19 32 5 32 13 3 11 4 28 21 200 Deadba						
3FG % tat Halt 2-8 25,0% 2nd halt 5-11 45,5% Game: 7-13 36,8% Rebound FT% tat Halt 2-47 57,1% 2nd halt 16-26 61,5% Game: 20-33 60,6% 7 Mitiatic Joe Dekosa, Don Daily, Damon George Xitiatic X	21 23 14 01 13 00 04 12 24 30 41	Waters, Lindy Harmonds, Leyton NGuessan, Lucas Evans, Jawun Forte, Phil Averette, Brandon Dziagwa, Thomas McGriff, Cameron Dillard, Davon Carnoll, Jeffrey Solomon, Mitchell Team Totals FG's 1st Hat: 11.27 FG's 1st Hat: 24 Zoff's 1st Hat: 25 Totals FG's 1st Hat: 24 Solemon, Dan Daby, Dan microlar Data Totals Total Statis Mitchell Total Total	f c g g g g g zr 2r 2r 2r 2r 2r 0n G	7-12 1-1 3-9 7-12 0-2 1-1 0-1 3-7 2-4 24-53 dd half: 15 dd half: 15 dd half: 15 dd half: 15 dd half: 15 dd half: 16	0-0 3-7 0-0 0-2 4-7 0-0 0-1 0-0 0-1 0-0 7-19 1-26 50.0 -1 45.3 -26 61.3 -None.	3.4 0-0 0-0 9-14 0-0 0-0 2-3 0-2 3-6 3-4 20-33 2% Gai 3% Gai	1 3 0 1 1 0 0 2 0 3 1 2 0 3 1 2 14 me: 3	0 4 1 2 1 0 1 1 3 2 2 18 24-53 7-19	1 7 1 2 3 1 0 3 1 6 3 4 32 4 32	1 2 3 2 2 0 0 0 3 4 20 5.3% 5.8% 5.8% 5.6%	3 17 2 15 18 0 4 0 9 7 75	2 0 11 0 1 0 0 1 0 0 1 5	1 0 5 1 2 1 2 1 2 1 2 1 5 0 1 19	0 0 0 0 0 0 0 0 0 0 0 0 0 1 2 3	1 0 0 0 1 0 0 0 0 0 0 0 0 0 0 1 0 0 0 0	19 32 5 32 13 3 11 4 28 21 200 Deadbs reboun						
3FG % trie Halt 2-8 25.0% 2nd halt 5-11 45.5% Game: 7-9 36.8% Refour FT % trie Halt 7 7.1% and Halt 16-86 61.5% Game: 20-33 60.5% 7 Visialis Los DeRosa, Don Dally, Damor George extendial float: West Wright in None. Oktahoma State-None. 4 7 4 7 Visialis Los DeRosa, Don Dally, Damor George technical float: West Wright in None. Oktahoma State-None. 4 7 4 7	21 23 14 01 13 00 04 12 24 30 41 24 30 41	Waters, Lindy Hammonds, Leyton NGuessan, Lucas Evans, Jawun Forte, Phil Averette, Brandon Dziagwa, Thomas MGGiff, Cameron Dillard, Davon Carnoli, Jeffrey Solomon, Mitchell Totals Förk ist halt. 11.27 40.7% Förk ist halt. 11.27 40.7% Förk ist halt. 11.27 <td< td=""><td>f c g g g g g zr 2r 2r 2r 2r 2r 2r 2r 2r 2r 2r 2r 2r 2r</td><td>7-12 1-1 3-9 7-12 0-2 0-2 1-1 0-1 3-7 2-4 24-53 d half: 15 d half:</td><td>0-0 3-7 0-0 0-2 4-7 0-0 0-1 0-1 0-1 0-1 0-1 0-1 0-1</td><td>3.4 0-0 0-0 9-14 0-0 0-0 2-3 0-2 3-6 3-4 20-33 2% Gai 3% Gai</td><td>1 3 0 1 1 0 0 2 0 3 1 2 0 3 1 2 14 me: 3</td><td>0 4 1 2 1 0 1 1 3 2 2 1 8 24-53 7-19 20-33</td><td>1 7 1 2 3 1 0 3 1 6 3 4 32 4 3 6</td><td>1 2 3 2 2 0 0 0 0 3 4 20 5.3% 5.8% 0.6%</td><td>3 17 2 15 18 0 0 4 0 9 7 7 75</td><td>2 0 11 0 1 0 0 0 1 0 1 0 15</td><td>1 0 0 5 1 2 1 2 1 2 1 2 1 2 1 2 1 2 1 2 1 2 1</td><td>0 0 0 0 0 0 0 0 0 0 0 0 0 0 0 0 0 0 0</td><td>1 0 0 0 1 0 0 0 0 1 0 0 0 1 8 8 8 8</td><td>19 32 5 32 32 13 3 11 4 28 21 200 Deadba keboun 7 8 Bench</td></td<>	f c g g g g g zr 2r 2r 2r 2r 2r 2r 2r 2r 2r 2r 2r 2r 2r	7-12 1-1 3-9 7-12 0-2 0-2 1-1 0-1 3-7 2-4 24-53 d half: 15 d half:	0-0 3-7 0-0 0-2 4-7 0-0 0-1 0-1 0-1 0-1 0-1 0-1 0-1	3.4 0-0 0-0 9-14 0-0 0-0 2-3 0-2 3-6 3-4 20-33 2% Gai 3% Gai	1 3 0 1 1 0 0 2 0 3 1 2 0 3 1 2 14 me: 3	0 4 1 2 1 0 1 1 3 2 2 1 8 24-53 7-19 20-33	1 7 1 2 3 1 0 3 1 6 3 4 32 4 3 6	1 2 3 2 2 0 0 0 0 3 4 20 5.3% 5.8% 0.6%	3 17 2 15 18 0 0 4 0 9 7 7 75	2 0 11 0 1 0 0 0 1 0 1 0 15	1 0 0 5 1 2 1 2 1 2 1 2 1 2 1 2 1 2 1 2 1 2 1	0 0 0 0 0 0 0 0 0 0 0 0 0 0 0 0 0 0 0	1 0 0 0 1 0 0 0 0 1 0 0 0 1 8 8 8 8	19 32 5 32 32 13 3 11 4 28 21 200 Deadba keboun 7 8 Bench						

ast FG - WVU 2nd-00:18, OSU 2nd-00: argest lead - WVU by 22 2nd-02:45, OS		1st-18:	42.			re tied - d chang	1 time. jed - 1 tim
Oklahoma State	28	47	75	WVU OSU	50 30	26 13	11

Recap

Eleventh ranked West Virginia nearly led wire to wire in depositing Oklahoma State, 92-75, at sold-out Gallagher-Iba Arena in Stillwater, Oklahoma

It was the Big 12 opener for both teams.

With the exception Lucas NGuessan's dunk to begin the game. Oklahoma State spent the rest of the day simply trying to get the ball in bounds and across the midcourt line against "Press Virginia," which made eight steals and forced 19 turnovers that translated into 26 points.

This game's outcome was more a matter of some stellar outside shooting from guards Daxter Miles Jr. and Jevon Carter against Oklahoma State's more highly touted backcourt of Jawun Evans and Phil Forte

Miles' game-high 22 came on nine of 14 shooting, while Carter's 15 was the result of converting five out of 10 from the floor.

Forte led Oklahoma State with 18

Freshman forward Sagaba Konate came off the bench to contribute a season-high 12 points after taking junior Elijah Macon's spot in the rotation. Macon was a late scratch after suffering a knee injury in the win against Northern Kentucky.

Brandon Watkins earned his second straight start and contributed nine points and five rebounds.

Three other players - Nathan Adrian, Esa Ahmad and Lamont West - added nine points each as West Virginia shot a sizzling 55 percent from the floor.

The Mountaineers were also fairly accurate from the free throw line, converting a better-than-usual 76.9 percent from the charity stripe.

Following a Leyton Hammonds basket that reduced West Virginia's lead to 10-7, the Miles took control of the game with three straight layups to make it 16-7. Jevon Carter was fouled by Evans attempting a 3, and his three free throws expanded West Virginia's lead to 12, 19-7.

The margin mushroomed to 16 on a Konate stuff with 2:14 remaining before the Mountaineers settled for a 13-point advantage at the break

On three occasions, Oklahoma State reduced its deficit to eight but each time West Virginia had answers.

The big response came following two Evans free throws when West Virginia scored seven straight points to push the margin back to 15. Another 3 from West with 12:03 remaining got the margin to 18, 61-43, which is about where it remained until Miles' driving layup with 4:21 left in the game made it 82-61, West Virginia.

Some late 3s from Forte kept the margin under 20.

Notebook

- The Mountaineers have now won five straight against the Cowboys dating back to the 2014-15 season.
- WVU has won its last four Big 12 openers, all on the road.

Game #14

Texas Tech 77, No. 7/7 West Virginia 76 OT

Jan. 3, 2017 • United Supermarkets Arena Lubbock. Texas

We	st Virginia 76 • 12-	2 (1-1 B1	2)				_									
				Total	3-Ptr			boun								
22	Player			FG-FGA	FG-FGA	FT-FTA	Off	Def	Tot	PF	TP	Α	TO	Blk	Stl	Min
11	Adrian, Nathan		f	3-8	1-4	3-4	3	3	6	3	10	3	1	0	1	40
20	Watkins, Brandon		f	4-4	0-0	0-0	1	2	3	3	8	0	2	0	0	15
23	Ahmad, Esa		f	5-7	1-1	2-5	3	3	6	4	13	1	1	1	2	30
02	Carter, Jevon		g	4-12	0-5	3-4	2	2	4	3	11	6	1	0	4	40
04	Miles Jr., Daxter		g	2-5	0-2	0-2	1	2	3	4	4	1	1	0	1	31
00	Myers, Teyvon			2-8	1-2	0-0	0	0	0	0	5	3	0	0	1	14
12	Phillip, Tarik			2-5	2-3	3-6	0	1	1	4	9	0	3	2	0	24
15	West, Lamont			3-6	2-4	2-2	1	2	3	2	10	0	1	0	0	16
45	Macon, Elijah			0-0	0-0	0-0	0	1	1	1	0	1	3	0	0	4
50	Konate, Sagaba			3-4	0-0	0-1	1	3	4	2	6	0	0	0	0	11
	Team						0	1	1				1			
	Totals			28-59	7-21	13-24	12	20	32	26	76	15	14	3	9	225
	G % 1st Half: 16-34	47.1%			-21 52		1-4		25.0		Game:			47.5%		Deadba
	G % 1st Half: 3-13	23.1%			-6 50.		1-2		50.0%		Game:	7-2		33.3%		tebound
	FT % 1st Half: 2-4	50.0%	2r	nd half: 5	i-8 62.	5% OT:	6-1	2	50.0%	6	Game:	13-	24	54.2%		10

			Total	3-Ptr		Re	boun	ds							
22	Player		FG-FGA	FG-FGA	FT-FTA	Off	Def	Tot	PF	TP	Α	TO	Blk	Stl	Min
11	Smith, Zach	f	5-7	0-2	5-10	4	3	7	3	15	4	4	2	0	42
21	Livingston, Anthony	f	5-11	2-5	0-0	0	2	2	4	12	1	1	0	0	36
02	Thomas, Devon	g	2-6	0-0	1-2	0	3	3	1	5	3	1	1	0	40
05	Gray, Justin	g	4-4	0-0	1-2	0	1	1	5	9	0	1	0	0	18
12	Evans, Keenan	g	3-6	1-1	5-6	0	2	2	5	12	2	3	0	1	20
04	Millinghaus, Shadell		2-6	1-2	1-2	0	2	2	1	6	1	1	0	0	19
10	Stevenson, Niem		3-8	2-2	5-6	2	6	8	1	13	4	0	1	0	27
15	Ross, Aaron		1-1	1-1	2-2	0	0	0	3	5	1	0	0	0	11
22	Brandsma, Thomas		0-0	0-0	0-0	0	0	0	0	0	0	0	0	0	2
34	Temple, Matthew		0-0	0-0	0-0	1	0	1	2	0	0	1	0	0	10
_	Team					1	2	3				1			
_	Totals		25-49	7-13	20-30	8	21	29	25	77	16	13	4	1	225
	FG % 1st Half: 11-21 52.4 FG % 1st Half: 3-6 50.0			1-22 50. 2-5 40.		3-6 2-2		50.01		Game: Game:	25-		51.09 53.89		Deadbai
	FT % 1st Half: 9-12 75.0			-16 56.		2-2		00.0		Game:			66.79		5
	cials: John Higgins, Kipp Kissin														

Score by periods	1st	2nd	OT	Total]	In	Off
West Virginia	37	30	9	76	Point		T/O 17
Texas Tech	34	33	10	77	WVL TTU	26	14

Last FG - WVU O Largest lead - WV Recap

Anthony Livingston's 3-point field goal with six seconds left lifted Texas Tech to a 77-76 overtime victory over seventh-ranked West Virginia at United Supermarkets Arena in Lubbock. Texas.

West Virginia (12-2, 1-1) had trouble stopping Tech's dribble penetration and was also victimized by fouls, the Mountaineers sending the Red Raiders to the free throw line 30 times where they made 20. Meanwhile, WVU didn't help itself when it got to the foul line, West

Virginia converting just 13 out of 24 for 54.2 percent.

West Virginia's full-court pressure defense turned Tech over just 13 times - one fewer than the Mountaineers' 14 for the game.

The Red Raiders shot 51 percent from the field, including 53.8 percent from 3-point distance.

There were 21 lead changes with the game's biggest lead being seven points - that by West Virginia with 17:13 to go when Daxter Miles Jr. converted a driving layup off a feed from Nathan Adrian. But Texas Tech erased that within a span of five minutes when the Mountaineers went ice cold from the floor.

Texas Tech's scoreless spell came near the end of regulation after Justin Gray's layup with 2:20 left put the Red Raiders ahead by five.

Lamont West's two free throws reduced Tech's lead to three, and then Adrian banged in a 3 with seven seconds left to tie the game at 67.

Shadell Millinghaus tried to win it for Tech in regulation but his 3 was off the mark just ahead of the horn.

In overtime, missed free throws by Tarik Phillip, Miles Jr., Esa Ahmad and Adrian - six in all - kept Tech in position to get the upset.

Two Jevon Carter free throws pushed West Virginia's lead to three. 70-67, but two at the other end by Aaron Ross and then a turnaround jumper by Smith gave the lead back to Texas Tech, 71-70.

Ahmad followed with his two misses at the line before Phillip was able to get two to go down with 2:15 left, putting WVU back ahead, 72-71.

Stevenson answered with a 3 - his second - to make it 74-72. Then, Adrian could only get one of two to go down from the line before Phillip followed a Devon Thomas miss with a 3 to put West Virginia ahead, 76-74, with 33 seconds remaining

The Red Raiders came down and worked to get into position for a late shot, with Livingston taking it off a feed from Stevenson.

Carter had a chance to win the game for West Virginia at the other end but he couldn't get his 3 to go down with one second left.

Notebook

It is the first regular season win for the Red Raiders over the Mountaineers since they joined the Big 12 in 2012. Tech's only victory against West Virginia since then came in the first round of the 2013 Big 12 tournament when WVU finished 13-19.

Game #15

No. 7/7 West Virginia 82, TCU 70 Jan. 7, 2017 • WVU Coliseum

Moraantown. W.Va.

				Total	3-Ptr		Rol	houn	de							
	Plaver				FG-FGA	ET.ETA		Def		PF	тр	٨	то	Blk	Sti	Min
10	Brodziansky, Vlad		f	5-6	0-0	4-4	4	2	6	2	14	1	0	0	0	26
15	Miller, JD		f	0-1	0-0	0-0	0	1	1	0	0	0	1	0	0	7
00	Fisher, Jaylen		9	3-5	2-2	0-0	1	3	4	1	8	4	6	0	1	31
26	Robinson, Alex		g	3-9	2-4	9-11	0	2	2	3	17	2	5	0	2	33
24	Williams, Kenrich		g	3-14	0-4	0-1	3	4	7	2	6	1	1	0	1	34
01	Bane, Desmond			3-7	0-2	2-3	0	4	4	2	8	1	0	0	0	22
02	Williams, Michael			2-3	1-1	2-2	0	0	0	0	7	1	3	0	1	15
11	Parrish, Brandon			3-5	0-1	0-0	1	3	4	0	6	3	0	0	0	18
32	Shepherd, Karviar			2-2	0-0	0-0	0	0	0	2	4	1	2	0	0	13
33	Washburn, Chris			0-0	0-0	0-0	0	0	0	2	0	0	0	0	0	1
	Team						2	3	5	1	- 1					
	Totals			24-52	5-14	17-21	11	22	33	15	70	14	18	0	5	200
	FG % 1st Half: 1-6 FT % 1st Half: 7-9	16.7% 77.8%		nd half: 4 nd half: 10	1-8 50.0)-12 83.3		ne: ne: 1			5.7% 1.0%					F	3
		/2-1														
		/2-1		Total	3-Ptr			boun								
	Player	/2-1		FG-FGA	FG-FGA		Off	Def	Tot		TP			Blk	Stl	
11	Player Adrian, Nathan	/2-1	f	FG-FGA 1-6	FG-FGA 0-2	2-3	Off 3	Def 6	Tot 9	2	4	5	1	0	2	34
11	Player Adrian, Nathan Watkins, Brandon	<i>42</i> -1	f	FG-FGA 1-6 4-5	FG-FGA 0-2 0-0	2-3 0-1	Off 3	Def 6 0	Tot 9	2 3	4	5 1	1	0	2	34 18
11 20 23	Player Adrian, Nathan Watkins, Brandon Ahmad, Esa	/2-1		FG-FGA 1-6 4-5 7-11	FG-FGA 0-2 0-0 0-0	2-3 0-1 2-2	Off 3 1 2	Def 6 0 3	Tot 9 1 5	2 3 3	4 8 16	5 1 2	1 0 2	0 2 0	2 1 2	34 18 29
11 20 23 02	Player Adrian, Nathan Watkins, Brandon Ahmad, Esa Carter, Jevon	/2-1	f	FG-FGA 1-6 4-5 7-11 5-12	FG-FGA 0-2 0-0 0-0 3-7	2-3 0-1 2-2 0-0	Off 3 1 2 0	Def 6 0 3 2	Tot 9 1 5 2	2 3 3 2	4 8 16 13	5 1 2 5	1 0 2 2	0 2 0 0	2 1 2 0	34 18 29 29
11 20 23 02 04	Player Adrian, Nathan Watkins, Brandon Ahmad, Esa Carter, Jevon Miles Jr., Daxter	/2-1	f	FG-FGA 1-6 4-5 7-11 5-12 9-19	FG-FGA 0-2 0-0 0-0 3-7 3-8	2-3 0-1 2-2 0-0 1-2	Off 3 1 2 0 5	Def 6 0 3 2 2	Tot 9 1 5 2 7	2 3 3 2 1	4 8 16 13 22	5 1 2 5 2	1 0 2 2 0	0 2 0 0 0	2 1 2 0	34 18 29 29 28
111 20 23 02 04 00	Player Adrian, Nathan Watkins, Brandon Ahmad, Esa Carter, Jevon Miles Jr., Daxter Myers, Teyvon	<i>72</i> -1	f f g	FG-FGA 1-6 4-5 7-11 5-12 9-19 0-2	FG-FGA 0-2 0-0 0-0 3-7 3-8 0-0	2-3 0-1 2-2 0-0 1-2 0-0	Off 3 1 2 0 5 1	Def 6 0 3 2 2 2 1	Tot 9 1 5 2 7 2	2 3 3 2 1	4 8 16 13 22 0	5 1 2 5 2 1	1 0 2 2 0 1	0 2 0 0 0 0	2 1 2 0 1	34 18 29 29 28 8
111 20 23 02 04 00 12	Player Adrian, Nathan Watkins, Brandon Ahmad, Esa Carter, Jevon Miles Jr., Daxter Myers, Teyvon Phillip, Tarik	72-1	f f g	FG-FGA 1-6 4-5 7-11 5-12 9-19 0-2 1-6	FG-FGA 0-2 0-0 0-0 3-7 3-8 0-0 0-3	2-3 0-1 2-2 0-0 1-2 0-0 1-2	Off 3 1 2 0 5 1 0	Def 6 0 3 2 2 2 1 0	Tot 9 1 5 2 7 2 0	2 3 2 1 1 2	4 8 16 13 22 0 3	5 1 2 5 2 1 6	1 0 2 2 0 1	0 2 0 0 0 0 0	2 1 2 0 1 0 2	34 18 29 29 28 8 27
11 20 23 02 04 00 12 15	Player Adrian, Nathan Watkins, Brandon Ahmad, Esa Carter, Jevon Miles Jr., Daxter Myers, Teyvon Phillip, Tarik West, Lamont	72-1	f f g	FG-FGA 1-6 4-5 7-11 5-12 9-19 0-2 1-6 1-4	FG-FGA 0-2 0-0 0-0 3-7 3-8 0-0 0-3 1-3	2-3 0-1 2-2 0-0 1-2 0-0 1-2 0-0 1-2 0-0	Off 3 1 2 0 5 1 0 1 0	Def 6 0 3 2 2 2 1 0 0	Tot 9 1 5 2 7 2 0 1	2 3 2 1 1 2 2	4 8 16 13 22 0 3 3	5 1 2 5 2 1 6 0	1 0 2 2 0 1 0 1	0 2 0 0 0 0 0 0 0	2 1 2 0 1 0 2 0	34 18 29 29 28 8 27 5
111 20 23 02 04 00 12 15 45	Player Adrian, Nathan Watkins, Brandon Ahmad, Esa Carter, Jevon Miles Jr., Daxter Myers, Teyvon Phillip, Tarik West, Lamont Macon, Elijah	/2-1	f f g	FG-FGA 1-6 4-5 7-11 5-12 9-19 0-2 1-6 1-4 0-0	FG-FGA 0-2 0-0 0-0 3-7 3-8 0-0 0-3 1-3 0-0	2-3 0-1 2-2 0-0 1-2 0-0 1-2 0-0 0-0 0-0	Off 3 1 2 0 5 1 0 1 0 1 0	Def 6 0 3 2 2 2 1 0 0 0	Tot 9 1 5 2 7 2 0 1 0	2 3 2 1 1 2 2 2 2	4 8 16 13 22 0 3 3 0	5 1 2 5 2 1 6 0 0	1 0 2 0 1 0 1 1	0 2 0 0 0 0 0 0 0 0	2 1 2 0 1 0 2 0 0	Min 34 18 29 29 28 8 27 5 7
111 20 23 02 04 00 12 15 45	Piayer Adrian, Nathan Watkins, Brandon Ahmad, Esa Carter, Jevon Miles Jr., Daxter Myers, Teyvon Phillip, Tarik West, Lamont Macon, Elijah Konate, Sagaba	/2-1	f f g	FG-FGA 1-6 4-5 7-11 5-12 9-19 0-2 1-6 1-4	FG-FGA 0-2 0-0 0-0 3-7 3-8 0-0 0-3 1-3	2-3 0-1 2-2 0-0 1-2 0-0 1-2 0-0 1-2 0-0	Off 3 1 2 0 5 1 0 1 0 1 0 6	Def 6 0 3 2 2 1 0 0 0 2 2	Tot 9 1 5 2 7 2 0 1 0 8	2 3 2 1 1 2 2	4 8 16 13 22 0 3 3	5 1 2 5 2 1 6 0	1 0 2 2 0 1 0 1	0 2 0 0 0 0 0 0 0	2 1 2 0 1 0 2 0	34 18 29 29 28 8 27 5
111 20 23 02 04 00 12 15 45	Player Adrian, Nathan Watkins, Brandon Ahmad, Esa Carter, Jevon Miles Jr., Daxter Myers, Teyvon Phillip, Tarik West, Lamont Macon, Elijah Konate, Sagaba Team	/2-1	f f g	FG-FGA 1-6 4-5 7-11 5-12 9-19 0-2 1-6 1-4 0-0 5-7	FG-FGA 0-2 0-0 3-7 3-8 0-0 0-3 1-3 0-0 0-0 0-0	2-3 0-1 2-2 0-0 1-2 0-0 1-2 0-0 0-0 3-4	Off 3 1 2 0 5 1 0 1 0 1 0 6 1	Def 6 0 3 2 2 1 0 0 0 2 2 2 1 0 0 2 2 2 1 0 0 2 2 1 0 0 0 2 2 2 1 0 0 0 0 0 0 0 0 0 0 0 0 0	Tot 9 1 5 2 7 2 0 1 0 8 3	2 3 2 1 1 2 2 2 0	4 8 16 13 22 0 3 3 0 13	5 1 2 5 2 1 6 0 1	1 0 2 0 1 0 1 1 1	0 2 0 0 0 0 0 0 0 3	2 1 2 0 1 0 2 0 0 0	34 18 29 28 28 27 5 7 15
11 20 23 22 24 20 12 15 45 50 3	Player Adrian, Nathan Watkins, Brandon Ahmad, Esa Carter, Jevon Miles Jr., Daxler Myers, Teyvon Philip, Tarik West, Lamont Macon, Elijah Konate, Sagaba Team Totals FG % tar Hat: 15-34 FG % tar Hat: 5-40 FT % tar Hat: 6-9	44.1% 30.0% 66.7%	f f g g	FG-FGA 1-6 4-5 7-11 5-12 9-19 0-2 1-6 1-4 0-0 5-7 33-72 od half: 18 dd half: 3	FG-FGA 0-2 0-0 0-0 3-7 3-8 0-0 0-3 1-3 0-0 7-23 3-38 47 -13 30 3-5 60.0	2-3 0-1 2-2 0-0 1-2 0-0 1-2 0-0 1-2 0-0 3-4 9-14	Off 3 1 2 0 5 1 2 0 5 1 0 1 0 1 0 6 1 20 me: 3	Def 6 0 3 2 2 1 0 0 0 2 2 18	Tot 9 1 5 2 7 2 0 1 0 1 0 8 3 3 8 3 8 3 8	2 3 2 1 1 2 2 2 0	4 8 16 13 22 0 3 3 0	5 1 2 5 2 1 6 0 0	1 0 2 0 1 0 1 1	0 2 0 0 0 0 0 0 0 0	2 1 2 0 1 0 2 0 0 0 0 8	34 18 29 28 28 27 5 7 15 200 Deadb
111 20 23 02 04 00 12 15 45 50 3 00ffit Fed Atte	Player Adrian, Nathan Walkins, Brandon Ahmad, Esa Carler, Jevon Miles Jr., Daxler Myers, Teyvon Philip, Tarik West, Lamont Macon, Eijah Konate, Sagaba Team Totals Co % tar Hatt: 15-34 FG % tar Hatt: 15-34 FG % tar Hatt: 6-9 Jake: Ray Audi, Rck Craw- nical fock: TC/FEM. 1 dance: 12588	44.1% 30.0% 66.7% wford, M West Vir	f f g g g g g g larque rginia	FG-FGA 1-6 4-5 7-11 5-12 9-19 0-2 1-6 1-4 0-0 5-7 33-72 dhalt: 12 33-72 ss Pettigrev -None.	FG-FGA 0-2 0-0 0-0 3-7 3-8 0-0 0-3 1-3 1-3 0-0 0-0 0-0 7-23 3-38 47 1-3 30.1 3-5 60.0	2-3 0-1 2-2 0-0 1-2 0-0 1-2 0-0 1-2 0-0 3-4 9-14	Off 3 1 2 0 5 1 2 0 5 1 0 1 0 1 0 6 1 20 me: 3	Def 6 0 3 2 2 1 0 0 0 2 2 18 33-722 7-23	Tot 9 1 5 2 7 2 0 1 0 1 0 8 3 3 8 3 8 3 8	2 3 2 1 1 2 2 2 0 18 5.8% 0.4%	4 8 16 13 22 0 3 3 0 13 82	5 1 2 5 2 1 6 0 0 1 2 3	1 0 2 2 0 1 0 1 1 1 1 9	0 2 0 0 0 0 0 0 3 5	2 1 2 0 1 0 2 0 0 0 0 8 8	34 18 29 28 8 27 5 7 15 200 Deadba
111 20 23 02 04 00 12 15 45 50 3 00ffit Fed Atte	Pilger Adrian, Nathan Walkins, Brandon Ahmad, Esa Carter, Jevon Miles Jr., Daxter Myers, Tayvon Philip, Tarik West, Lamont Macon, Elijah Konate, Sagaba Team Macon, Elijah Konate, Sagaba Team Totals EG % ts Hati 15-30 FT % ts Hati 5-10 FT % ts Hat	44.1% 30.0% 66.7% wford, M	f f g g g	FG-FGA 1-6 4-5 7-11 5-12 9-19 0-2 1-6 1-7-11 5-7 33-72 nd halt: 4d halt: 33-72 nd halt: 2nd 1-7	FG-FGA 0-2 0-0 0-0 3-7 3-8 0-0 0-3 1-3 0-0 7-23 3-38 47 -13 30 3-5 60.0	2-3 0-1 2-2 0-0 1-2 0-0 1-2 0-0 1-2 0-0 3-4 9-14	Off 3 1 2 0 5 1 2 0 5 1 0 1 0 1 0 6 1 20 me: 3	Def 6 0 3 2 2 1 0 0 0 2 2 18 33-722 7-23	Tot 9 1 5 2 7 2 7 2 0 1 0 8 3 8 38 4 4 30 6	2 3 2 1 1 2 2 2 0 18 5.8% 0.4%	4 8 16 13 22 0 3 3 0 13	5 1 2 5 2 1 6 0 0 1 2 3	1 0 2 0 1 0 1 1 1	0 2 0 0 0 0 0 0 0 3 5	2 1 2 0 1 0 2 0 0 0 0 8 8	34 18 29 28 8 27 5 7 15 200 Deadb

44	28	19
	core tied - ad chang	
		Lead chang

Recap

- 14 times.

Daxter Miles Jr. scored 22 points and Jevon Carter banged in three critical 3s during a key stretch late in the second half to lead seventhranked West Virginia to an 82-70 victory over TCU inside the WVU Coliseum

In a battle of two 12-2 teams both looking to go 2-1 in Big 12 play. the game boiled down to the final 9:47 when West Virginia outscored the Horned Frogs 25-13.

TCU, which trailed by as many as 13 points in the first half, and then again by 11 with 13:12 remaining, used a 15-4 run to tie the game at 57 following a Desmond Bane layup with 9:47 to go.

But Miles answered with a layup and Sagaba Konate followed with a traditional three-point play when he was fouled by Vlad Brodziansky while scoring near the basket. Konate's free throw pushed West Virginia's advantage to 62-57.

Then three minutes later, Carter took control of the game with the Mountaineers leading by just four.

Following a missed jumper by TCU's Alex Robinson, Carter came down on the other end and drilled a 3 from the top of the key. The next time down the floor, following a basket by Bane, Carter drained another. This one put WVU ahead by eight, 71-63.

His third came with 2:52 left to put the Mountaineers ahead by nine. 74-65. Konate followed with another lav in and then a steal by Nathan Adrian led to Miles' 3 from the corner to make it a 15-point game with two minutes to go.

West Virginia (13-2, 2-1) used an 18-9 run over the remaining six minutes by holding the Horned Frogs to just three field goals during that stretch of time.

Overall, TCU committed 18 miscues leading to 28 West Virginia points - a deciding factor in the game.

Esa Ahmad added 16 points on seven of 11 shooting, while Carter and Konate contributed 13 points each. For Konate, who also grabbed eight rebounds coming off the bench, it was a season high in scoring for him.

Adrian, despite scoring just four points, was also a big contributor in the victory by grabbing a game-high nine rebounds, handing out five assists and making two steals. He played a team high 34 minutes.

Robinson led TCU with 17 points on three of nine shooting. Brodziansky added 14 on five-of-six shooting.

Overall, the Horned Frogs made 46.2 percent from the floor and were 17-of-21 from the free throw line - attempting seven more free throws and making eight more than the Mountaineers (nine of 14). An announced crowd of 12,568 watched the game.

Notebook

WVU improved to 10-0 all-time against TCU, including a 5-0 record against the Horned Frogs in Morgantown.





🕐 @WVUHoops #HailWV

@WVUHoops

Game #16

No. 10/9 West Virginia 89, No. 1/1 Baylor 68 Jan. 10, 2017 • WVU Coliseum

Morgantown, W.Va.

				Total	3-Ptr		Re	boun	ds							
==	Player			FG-FGA	FG-FGA	FT-FTA	Off	Def	Tot	PF	TP	Α	то	Blk	Sti	Min
00	Lual-Acuil Jr., Jo		f	4-5	0-0	2-5	- 4	8	12	1	10	0	4	0	0	28
05	Motley, Johnathan		f	3-10	0-0	2-4	3	2	5	3	8	2	3	3	0	26
20	Lecomte, Manu		g	2-6	1-4	2-2	0	- 4	- 4	3	7	2	5	1	1	29
24	Wainright, Ishmail		9	3-5	0-2	0-1	2	3	5	4	6	3	6	0	2	27
25	Freeman, Al		9	3-9	1-4	3-3	0	0	0	2	10	1	2	0	0	19
01	Mitchell, Wendell			3-7	1-3	0-0	0	1	1	2	7	1	3	0	1	18
03	Lindsey, Jake			2-5	0-0	0-0	1	1	2	3	- 4	3	3	0	2	27
21	Omot, Nuni			1-3	1-1	0-0	0	0	0	0	3	0	0	0	0	10
22	McClure, King			0-1	0-0	1-2	0	0	0	1	1	0	0	0	0	2
30	Davis, Jonathan			1-1	0-0	0-0	1	0	1	0	2	0	0	0	0	1
31	Maston, Terry			3-4	0-0	4-6	2	1	3	2	10	0	3	0	0	13
	Team						- 4	- 4	8							
	Totals			25-56	4-14	14-23	17	24	41	21	68	12	29	- 4	6	200
	FG % 1st Half: 12-24	50.0%	20	d half: 1	3-32 40.	6% Ga	me:	25.58		4.6%						Deadbal
	FG % 1st Half: 2-7	28.6%			2-7 28		me:	4-14		8.6%						tebound
	FT % 1st Half: 6-11	54.5%	20	d half: 8	-12 66.	7% Ga	me:	14-23	6	0.9%						4,2
We	st Virginia 89 • 14-	2/3-1														
				Total	3-Ptr		Re	boun	ds							
**	Player			EG-EGA	FG-FGA	FT-FTA	Off	Def	Tot	PF	TP	A	то	Blk	Sti	Min
11	Adrian, Nathan		f	7-10	2-4	6-9	1	5	6	3	22	2	3	0	3	30
20	Watkins, Brandon		f	5-6	0-0	1-2	2	2	4	4	11	0	0	0	0	12
20	Ahmad, Esa		f	4-10	0-0	0-0	2	1	3	2	8	1	1	2	3	29
23	Carter, Jevon			6-13	3-7	2-4	2	2	3	2	17	7	2	0	5	33
02	Miles Jr., Daxter		9	2-7	1-3	0-0	1	2	3	3	5	3	2	0	1	19
00	Myers, Tevvon		9	2-4	1-2	1-3	0	0	0	1	6	2	1	0	0	10
03	Bolden, James			1-1	1-1	0-0	0	0	0	1	3	0	0	0	0	2
12	Phillip, Tarik			3-8	1-2	4-4	1	1	2	1	11	2	2	2	2	22
13	Long, James			0-0	0-0	0-0	0	0	0	0	0	0	0	0	0	1
13	Harler, Chase			0-0	0-0	0-0	0	0	0	0	0	0	0	0	0	1
15	West, Lamont			0-0	0-0	0-0	0	0	0	0	0	1	1	0	0	9
21	Routt, Logan			0-2	0-0	0-0	0	0	0	0	0	0	0	0	0	1
25	Bender, Maciei			0-0	0-0	0-0	0	0	0	0	0	0	1	0	0	4
45	Macon, Elijah			3-5	0-0	0-0	1	3	4	1	6	1	0	0	0	16
50	Konate, Sagaba			0-2	0-0	0-0	0	2	2	2	0	1	1	2	1	11
	Team			02			5	2	7	~	Ŭ			-		
-	Totals			33-69	9-20	14-23	14	18	32	20	89	20	12	6	15	200
											001	20		0		
	FG % 1st Half: 15-36	41.7%			8-33 54.		me:			7.8%						Deadbal
3	FG % 1st Half: 4-11	36.4%			5-9 55.		me:	9-20		5.0%						tebound 5.1
	FT % 1st Half: 5-11	45.5%	20	id half: 9	-12 75.	076 Ga	ne:	14-23	6	0.9%						9,1
Offic	als: Doug Sirmons, Kel	lv Self Ke	ith K	imble												
	nical fouls: Baylor-None				Daxter: Kn	nate.										
	aba.					,										
Atte	ndance: 14632															
-	re by periods		1st	2nd 1	otal					In	0		2nd		194	
																0
Bay			32 39	36	68 89			Poin BU	ts	Paint 38	T/	0 0	2nd Chano 17	e Bri		Bench 27

L	ast FG - BU 2nd-00:08, WVU 2nd-00:22.
L	argest lead - BU None, WVU by 26 2nd-05:43.
F	BU led for 00:00. WVU led for 39:09. Game was tied for 00:51.

Recap

Baylor, which reached No. 1 in both major polls a day earlier for the first time in school history, ran into "Press" Virginia in Morgantown and the 10th-ranked Mountaineers ran away with a surprisingly easy 89-68 victory over the Bears.

It was the second consecutive year West Virginia has knocked off No. 1 at home in January. In 2015-16, it was top-ranked Kansas which succumbed to the Mountaineers, 74-63.

Nathan Adrian scored a career-high 22 points, grabbed six rebounds, made three steals and handed out two assists in a terrific allaround performance. The Morgantown High graduate made seven of 10 from the field, knocked down a pair of 3s and also hit six-of-nine from the free throw line in one of the best all-around efforts.

Carter, too, stepped up and played wonderfully by scoring 17, handing out seven assists and producing a game-high five steals. Carter hounded Baylor's guards the entire night and was a major reason why the Bears turned the ball over a staggering 29 times.

Eight of the 11 players who got into the game for Baylor had multiple turnovers, including six by forward Ishmail Wainright.

West Virginia (14-2, 3-1) led Baylor (15-1, 3-1) throughout, and the Mountaineers had plenty of chances to extend their lead in the first half. but the Bears stuck around by beating West Virginia on the glass. The rebounding disparity was 12 in the Baylor's favor, and that minimized to some extent the 16 turnovers they committed in the first 20 minutes of play.

The Mountaineers began the game strong and took an early 11-point lead before Baylor began chipping away, gradually reducing its deficit to four with 2:31 remaining.

In the second half, Baylor scored first on a Wainright layup but Watkins answered with a jumper. Another Watkins jumper pushed the lead to nine and soon it was 13 on a quick 7-0 spurt, capped by a pair of Esa Ahmad layups.

A Watkins dunk made it 57-43, and then a Tarik Phillip jumper with 9:36 remaining gave West Virginia a 15-point advantage. A Miles Jr. follow-up dunk pushed the margin to 21, but he was called for a technical foul for hanging on the rim, giving Baylor free throws at the other end.

West Virginia's biggest lead was 26 points, twice, before Huggins began emptying his bench.

A sellout crowd of 14,632 watched the game.

Notebook

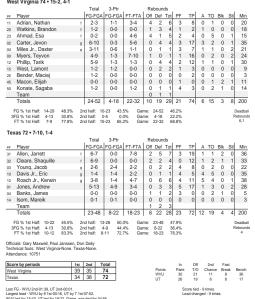
The victory over Baylor is the fifth time in school history West Virginia has defeated No. 1. The other instances were against North Carolina (1957), Duke (1966), UNLV (1983) and Kansas (2016).

Game #17

No. 10/9 West Virginia 74, Texas 72 Jan. 14, 2017 • Erwin Center

Austin. Texas

West Virginia 74 • 15-2, 4-1



Recap

Teyvon Myers scored a career high 16 points and Jevon Carter added 17 to lead 10th-ranked West Virginia to a 74-72 victory at the Erwin Center in Austin, Texas

Texas, with leading scorer Tevin Mack, had a six-point lead with 10:40 remaining in the game when Andrew Jones made one of his four 3-point baskets.

Two Myers free throws, and a Tarik Phillip traditional three-point play sliced the Texas lead to one in a matter 35 seconds. Another Phillip basket after he stole the ball from Kerwin Roach Jr. gave West Virginia a 54-53 lead

Another Jones 3 tied the game at 60 with 6:55 to go but that's when Carter took over. A Carter free throw and then a steal in the open court led to a short jumper and a three-point lead.

Two more Carter free throws, coming after a terrific Sagaba Konate block on Shaquille Cleare's turnaround jumper put West Virginia up by five, 65-60, with 3:52 left.

Another Carter jumper with 2:28 remaining answered Allen's jumper to make it 68-65. Carter scored again with 1:42 left after two Roach Jr. free throws.

A key play came with 43 seconds left when Nathan Adrian, battling a virus, managed to grab Phillip's missed 3 and was fouled by Allen. Adrian hit both free throws to put West Virginia ahead by four.

Two Carter free throws with 22 seconds left gave West Virginia enough room to hold on for a two-point road win.

After trailing for most of the first half, WVU used a 22-13 run over the remaining 7:09 of the half to take a five-point lead at halftime.

Phillip contributed 14, giving West Virginia 30 points from its two guards coming off the bench.

That made up for Daxter Miles Jr.'s struggles from the floor. The junior missed all six of his 3-point field goal tries and finished with seven

Adrian finished with eight points and six rebounds, but spent a good portion of the first half on the bench with foul trouble

Allen led everyone with 19 points on six of seven shooting. Jones finished with 17 before fouling out with 3:23 remaining.

Texas (7-10, 1-4) made eight 3s and shot 47.9 percent from the floor. The Longhorns committed 19 turnovers, but West Virginia was only able to score 21 points off those turnovers.

The Mountaineers were a frigid four of 18 from 3 against primarily a zone defense.

Notebook

West Virginia won for the second time in five tries in Austin. The first victory came in 2013, an overtime victory in WVU's first season in the Big 12.

Game #18 Oklahoma 89, No. 7/8 West Virginia 87 OT Jan. 18, 2017 • WVU Coliseum

Morgantown, W.Va.

Ok	lahoma 89 • 8-9/2-4														
			Total	3-Ptr		Re	boun	ds							
22	Player		FG-FGA	FG-FGA	FT-FTA	Off	Def	Tot	PF	TP	Α	TO	Blk	Stl	Min
12	Lattin, Khadeem	f	4-5	0-0	0-0	2	2	4	5	8	0	0	4	0	26
21	Buford, Dante	f	1-2	0-1	1-2	0	1	1	2	3	0	1	0	0	9
01	Odomes, Rashard	g	4-10	0-0	5-5	2	2	4	1	13	2	0	1	0	34
10	Woodard, Jordan	g	8-17	1-5	3-5	1	3	4	2	20	5	5	0	4	39
20	McGusty, Kameron	g	7-16	3-6	0-0	0	5	5	3	17	1	1	0	0	39
00	Strong-Moore, Darrion		0-2	0-2	0-0	0	1	1	0		0	1	0	0	5
03	James, Christian		1-4	0-2	0-0	0	3	3	2	2	2	1	0	0	17
04	McNeace, Jamuni		6-6	0-0	2-4	3	2	5	3	14	0	0	0	1	19
05	Freeman, Matt		0-0	0-0	0-0	0	1	1	1	0	0	0	0	1	5
11	Doolittle, Kristian		4-9	0-0	4-5	3	4	7	4	12	1	3	0	1	32
	Team					3	3	6							
	Totals		35-71	4-16	15-21	14	27	41	23	89	11	12	5	7	225
	FG % 1st Half: 16-33 48.5%	2r	d half: 14	-31 45.3	2% OT:	5-7		71.49	6	Game:	35-	71	49.3%		Deadball
	FG % 1st Half: 2-7 28.6%			-8 25.		0-1		0.09		Game:	4-1		25.0%		tebounds
	FT % 1st Half: 3-4 75.0%	2r	id half: 10	-15 66.	7% OT:	2-2	1	00.09	6	Game:	15-	21	71.4%		2,1
We	est Virginia 87 • 15-3/4-2														

			Total	3-Ptr		Re	boun	ds							
a.	Player		FG-FGA	FG-FGA	FT-FTA	Off	Def	Tot	PF	TP	A	то	Blk	Stl	Min
1	Adrian, Nathan	f	5-10	3-6	1-2	3	4	7	1	14	2	3	2	0	38
10	Watkins, Brandon	f	2-6	0-0	1-2	2	4	6	1	5	2	0	1	0	21
3	Ahmad, Esa	f	3-6	0-1	0-2	1	1	2	3	6	3	3	1	0	26
)2	Carter, Jevon	g	9-18	2-9	3-5	3	8	11	4	23	6	4	0	2	36
14	Miles Jr., Daxter	g	2-4	1-3	3-4	1	1	2	2	8	2	1	0	1	23
10	Myers, Teyvon		2-5	0-0	1-2	1	0	1	1	5	2	0	0	0	14
12	Phillip, Tarik		2-8	1-3	4-6	3	4	7	1	9	0	2	1	1	23
15	West, Lamont		0-3	0-2	2-2	1	1	2	3	2	0	0	1	1	15
25	Bender, Maciej		1-3	0-1	0-0	0	0	0	0	2	0	0	1	1	5
15	Macon, Elijah		5-7	0-0	3-4	2	2	4	2	13	0	0	1	0	19
50	Konate, Sagaba		0-1	0-0	0-0	0	0	0	3	0	0	0	1	0	5
	Team					1	1	2							
	Totals		31-71	7-25	18-29	18	26	44	21	87	17	13	9	6	225

FG % 1st Half: 12-37 32.4% 3FG % 1st Half: 5-18 27.8% FT % 1st Half: 5-5 100.0%	2nd half:	2-5	40.0%	OT:	0-2	0.0%	Game: 7-25	28.0%	Rebounds

Officials: Tom Eades, Mike Roberts Technical fouls: Oklahoma-None, V Attendance: 11895 Lattin (OU) fouled out with 2:58 rem	Vest Vi	rginia-	None.							
Score by periods	1st	2nd	OT	Total		In	Off	2nd	Fast	
Oklahoma	37	40	12	89	Points	Paint 48	T/O 15	Chance 20	Break	Bench
West Virginia	34	43	10	87	WVU	48	15 15	20	8	28 31
Last FG - OU OT-00:04, WVU OT-02:58 Largest lead - OU by 5 1st-09:36, WVU OU led for 17:33. WVU led for 23:09. G	by 15 2).				11 times. ped - 12 tim	ies.	

Recap

Jordan Woodard's driving layup with 2.5 seconds left in overtime gave Oklahoma an 89-87 come-from-behind victory over seventh-ranked West Virginia at the WVU Coliseum.

Woodard, who led the Sooners with 20 points, missed a free throw with three seconds left that could have won it in regulation. But he sure made up for it in overtime.

With nine minutes remaining it looked like WVU was well on its way to a double-digit victory when Jevon Carter's driving layup gave it a 66-51 lead.

But then Oklahoma scored nine straight before Carter's basket ended the dry spell with seven minutes to go. A Woodard traditional three-point play a minute later got the OU deficit to three, and eventually Rashard Odomes tied it at 69 with 4:25 left.

But West Virginia rebuilt it to four twice 73-69 and 75-71 before Woodard took over the game by going right at and then past the Mountaineer defense. His driving basket with 2:10 to go pulled the Sooners to within two, and he tied it with 45 seconds remaining on another dribble-drive to the hoop.

Carter answered at the other end with 21 seconds left to give WVL a 77-75 lead, but once more, Oklahoma got the ball into Woodard's hands and he got close enough to the rim to get his short baseline jumper to go down. He was fouled by Esa Ahmad while doing so.

Woodard's free throw to win the game bounced off the rim and Adrian's desperation heave sailed out of bounds at the end regulation after Huggins had called timeout to draw up a play in case Woodard made his foul shot.

In overtime, West Virginia got the lead to four, 85-81, but couldn't hold onto it at the free throw line and also couldn't stop Woodard whenever had the ball

West Virginia simply couldn't convert free throws at crunch time, missing five of seven at one point and finished the overtime period just four out of nine. Overall, West Virginia missed 11 out of 29 for 62.1 percent.

With 2:02 left, Daxter Miles Jr. missed one of two; with 1:14 on the clock and West Virginia leading 86-85, Ahmad missed both attempts and then trailing 87-86, Carter rimmed out the first of two. His second one tied the game eight seconds left, but Woodard easily got to the basket to score the game's deciding bucket.

Oklahoma had little difficulty handling West Virginia's pressure, OU turning the ball over just 12 times - one less than WVU's 13.

Notebook

The loss spoiled an outstanding offensive night for Carter, who led West Virginia with a season-high 23 points. Adrian contributed 14 and Elijah Macon came off the bench to score a season-high 13.



Game #19

Kansas State 79, No. 7/8 West Virginia 75 Jan. 21, 2017 • Bramlage Coliseum

Manhattan. Kansas

				Total	3-Ptr		Re	boun	ds							
	Player			FG-FGA	FG-FGA	FT-FTA	Off	Def	Tot	PF	TP	А	то	Blk	Stl	Min
11	Adrian, Nathan		f	3-6	1-4	2-2	1	4	5	4	9	3	4	0	2	29
20	Watkins, Brandon		f	0-2	0-0	0-0	0	0	0	5	0	0	2	0	0	11
23	Ahmad, Esa		f	1-6	0-0	1-1	1	1	2	3	3	2	2	1	0	21
02	Carter, Jevon		g	3-12	2-7	6-8	2	8	10	4	14	1	2	0	5	35
04	Miles Jr., Daxter		g	4-8	1-4	2-2	3	3	6	1	11	2	1	0	0	30
00	Myers, Teyvon			1-2	0-0	2-2	0	1	1	0	4	1	4	0	0	g
03	Bolden, James			0-0	0-0	0-0	0	0	0	1	0	0	0	0	0	1
12	Phillip, Tarik			7-11	3-4	3-4	2	1	3	3	20	1	2	0	0	24
15	West, Lamont			2-3	1-2	3-3	1	0	1	0	8	1	0	0	0	12
45	Macon, Elijah			0-1	0-0	2-2	2	1	3	5	2	0	2	1	0	9
50	Konate, Sagaba			2-4	0-0	0-0	1	3	4	4	4	0	4	0	0	19
	Team						1	1	2							
	Totals			23-55	8-21	21-24	14	23	37	30	75	11	23	2	7	200
	FT % 1st Half: 9-10	90.0%		d half: 12	-14 85.		me:			7.5%						1,2
	nsas State 79 • 15-4			T	0.00											
Kaı			-	Total	3-Ptr			boun		DC	ᆔ		то	DII	cul	Ma
Kai	Player		-	FG-FGA	FG-FGA	FT-FTA	Off	Def	Tot		TP	A	TO	Bik	Sti	
Kai	Player Johnson, D.J.		f	FG-FGA 5-7	FG-FGA 0+0	4-10	Off 4	Def 4	Tot 8	4	14	1	0	0	2	31
Kai 10 04 32	Player Johnson, D.J. Wade, Dean		f f	FG-FGA 5-7 5-10	FG-FGA 0+0 2+5	4-10 1-1	Off 4 2	Def 4 3	Tot 8 5	4	14 13	1	0	0	2	31 36
Kai 104 32 03	Player Johnson, D.J. Wade, Dean Stokes, Kamau		f f g	FG-FGA 5-7 5-10 4-12	FG-FGA 0-0 2-5 1-4	4-10 1-1 6-8	Off 4 2 0	Def 4 3 2	Tot 8 5 2	4 0 3	14 13 15	1 3 3	0 0 3	000000000000000000000000000000000000000	2 2 3	31 36 36
Kai 04 32 03 05	Player Johnson, D.J. Wade, Dean Stokes, Kamau Brown, Barry		f f g g	FG-FGA 5-7 5-10 4-12 5-10	FG-FGA 0-0 2-5 1-4 2-3	4-10 1-1 6-8 3-4	Off 4 2 0	Def 4 3 2 2	Tot 8 5 2 2	4 0 3 3	14 13 15 15	1 3 3 2	0 0 3 1	0 0 0	2 2 3 2	31 36 36 29
Kai 04 32 03 05 25	Player Johnson, D.J. Wade, Dean Stokes, Kamau Brown, Barry Iwundu, Wesley		f f g	FG-FGA 5-7 5-10 4-12 5-10 6-11	FG-FGA 0-0 2-5 1-4 2-3 0-2	4-10 1-1 6-8 3-4 1-4	Off 4 2 0 0 2	Def 4 3 2 2 7	Tot 8 5 2 2 9	4 0 3 3 3	14 13 15 15 13	1 3 3 2 3	0 0 3 1 5	0 0 0 0	2 2 3 2 0	31 36 36 29 36
Kai 104 132 103 105 125 01	Player Johnson, D.J. Wade, Dean Stokes, Kamau Brown, Barry Iwundu, Wesley Ervin II, Carlbe		f f g g	FG-FGA 5-7 5-10 4-12 5-10 6-11 2-4	FG-FGA 0-0 2-5 1-4 2-3 0-2 1-2	4-10 1-1 6-8 3-4 1-4 2-2	Off 4 2 0 0 2 3	Def 4 3 2 2 7 0	Tot 8 5 2 2 9 3	4 0 3 3 3 1	14 13 15 15 13 7	1 3 2 3 1	0 0 3 1 5 1	0 0 0 0 0	2 2 3 2 0 0	36 36 29 36 14
Kar 04 32 03 05 25 01 10	Player Johnson, D.J. Wade, Dean Stokes, Kamau Brown, Barry Iwundu, Wesley Ervin II, Carlbe Maurice, Isaiah		f f g g	FG-FGA 5-7 5-10 4-12 5-10 6-11	FG-FGA 0-0 2-5 1-4 2-3 0-2	4-10 1-1 6-8 3-4 1-4	Off 4 2 0 0 2	Def 4 3 2 2 7	Tot 8 5 2 2 9	4 0 3 3 3	14 13 15 15 13	1 3 3 2 3	0 0 3 1 5	0 0 0 0	2 2 3 2 0	31 36 36 29 36
Kai 04 03 05 05 01 10	Player Johnson, D.J. Wade, Dean Stokes, Kamau Brown, Barry Iwundu, Wesley Ervin II, Carlbe Maurice, Isaiah Sneed, Xavier		f f g g	FG-FGA 5-7 5-10 4-12 5-10 6-11 2-4 1-1	FG-FGA 0-0 2-5 1-4 2-3 0-2 1-2 0-0	4-10 1-1 6-8 3-4 1-4 2-2 0-0	Off 4 2 0 0 2 3 1	Def 4 3 2 2 7 0 0	Tot 8 5 2 2 9 3 1	4 0 3 3 3 1 3	14 13 15 15 13 7 2	1 3 2 3 1 0	0 3 1 5 1 1 2	0 0 0 0 0 0	2 2 3 2 0 0 0	31 36 36 29 36 14 7
Kai 04 32 03 05 25 01 10	Player Johnson, D.J. Wade, Dean Stokes, Kamau Brown, Barry Iwundu, Wesley Ervin II, Carlbe Maurice, Isaiah		f f g g	FG-FGA 5-7 5-10 4-12 5-10 6-11 2-4 1-1	FG-FGA 0-0 2-5 1-4 2-3 0-2 1-2 0-0	4-10 1-1 6-8 3-4 1-4 2-2 0-0	Off 4 2 0 0 2 3 1 0	Def 4 3 2 2 7 0 0 0 0	Tot 8 5 2 9 3 1 0	4 0 3 3 3 1 3 2	14 13 15 15 13 7 2	1 3 2 3 1 0	0 0 3 1 5 1	0 0 0 0 0 0	2 2 3 2 0 0 0	31 36 36 29 36 14 7 11
Kai 104 32 03 05 25 01 10 20 01 10 30 05 10 05 01 10 05 05 01 05 05 05 05 05 05 05 05 05 05	Player Johnson, D.J. Wade, Dean Stokes, Kamau Brown, Barry Iwundu, Wesley Ervin II, Carlbe Maurice, Isaiah Sneed, Xavier Team	4(4-3) 46.7% 27.3% 41.7% Self, Chan	f g g g 2ni 2ni 2ni 2ni 2ni 2ni	FG-FGA 5-7 5-10 4-12 5-10 6-11 2-4 1-1 0-1 28-56 d half: 14 d half: 13 d half: 12 Woore	FG-FGA 0-0 2-5 1-4 2-3 0-2 1-2 0-0 0-1 6-17 -26 53, -6 50, -19 63,	4-10 1-1 6-8 3-4 1-4 2-2 0-0 0-2 17-31 3% Gar 2% Gar	Off 4 2 0 2 3 1 0 0 0 12 me:	Def 4 3 2 7 0 0 0 1 19 28-56 6-17	Tot 8 5 2 9 3 1 0 1 31 5 3	4 0 3 3 3 1 3 2	14 13 15 15 13 7 2 0	1 3 2 3 1 0 1	0 0 3 1 5 1 1 2 3	0 0 0 0 0 0 1	2 2 3 2 0 0 0 3 12	31 36 29 36 14 7 11
Kai 10 10 20 01 10 20 05 25 01 10 20 01 10 20 01 10 20 01 10 20 01 10 20 01 10 20 01 10 20 01 01 05 05 05 05 05 05 05 05 05 05	Player Johnson, D.J. Wade, Dean Stokes, Kamau Brown, Barry Invundu, Wesley Ervin II, Carlbe Maurice, Isalah Sneed, Xavier Team Team Sneed, Xavier Team Totals FG % 1st Hait: 5-12 Totals FG % 1st Hait: 5-12 Totals	4 (4-3) 46.7% 27.3% 41.7% Self, Chan a-None. Ka	f f g g g g 2ni 2ni 2ni 2ni 2ni 2ni 2ni 2ni	FG-FGA 5-7 5-10 4-12 5-10 6-11 2-4 1-1 0-1 28-56 d half: 14 d half: 3 d half: 12 Woore is State-lw	FG-FGA 0-0 2-5 1-4 2-3 0-2 1-2 0-0 0-1 6-17 6-17 6-17 -26 53.1 -6 50.0 -19 63.3 -19 63.3	4-10 1-1 6-8 3-4 1-4 2-2 0-0 0-2 17-31 3% Gar 2% Gar	Off 4 2 0 0 2 3 1 0 0 2 3 1 1 0 0 12 me: me:	Def 4 3 2 7 0 0 0 1 19 28-56 6-17	Tot 8 5 2 9 3 1 0 1 31 5 3	4 0 3 3 1 3 2 19 0.0% 5.3% 4.8%	14 13 15 15 13 7 2 0 79	1 3 3 2 3 1 0 1 14	0 0 3 1 5 1 1 2 3 16	0 0 0 0 0 0 1	2 2 3 2 0 0 0 3 12	31 36 29 36 14 7 11 200
Kai 10 04 32 05 25 01 10 20 01 10 30 05 10 05 10 05 10 05 10 05 05 05 05 05 05 05 05 05 0	Player Johnson, D.J. Wade, Dean Stokes, Kamau Brown, Barry Iwundu, Wesley Ervin II, Carlbe Maurice, Isaiah Sneed, Xavier Team Totals FG % 1st Hait: 3-11 FT % 1st Hait: 3-12 aiar: Garry Pollard, Kely	4(4-3) 46.7% 27.3% 41.7% Self, Chan	f g g g 2ni 2ni 2ni 2ni 2ni 2ni 2ni 2ni	FG-FGA 5-7 5-10 4-12 5-10 6-11 2-4 1-1 0-1 28-56 d half: 14 d half: 12 Woore is State-Iw 2nd To	FG-FGA 0-0 2-5 1-4 2-3 0-2 1-2 0-0 0-1 6-17 -26 53, -6 50, -19 63,	4-10 1-1 6-8 3-4 1-4 2-2 0-0 0-2 17-31 3% Gar 2% Gar	Off 4 2 0 0 2 3 1 0 0 2 3 1 1 0 0 12 me: me:	Def 4 3 2 7 0 0 0 1 19 28-56 6-17	Tot 8 5 2 9 3 1 0 1 31 5 5	4 0 3 3 1 3 2 19 0.0% 5.3%	14 13 15 15 13 7 2 0	1 3 2 3 1 0 1 14	0 0 3 1 5 1 1 2 3	0 0 0 0 0 1 1	2 2 3 2 0 0 0 3 12 F	31 36 29 36 14 7 11 200

WVU 2nd-00:08, KS 2nd-00:23. ad - WVU by 12 1st-05:34, KS by 11 2nd-09:47. for 13:59. KS led for 24:41. Game was tied for 01:14

Recap

All five Kansas State starters scored double figures and the Wildcats overcame a 12-point first half deficit to defeat seventh-ranked West Virginia 79-75 at Bramlage Coliseum in Manhattan, Kansas.

Sophomore point guard Jamau Stokes matched Barry Brown for team scoring honors with 15 points.

D.J. Johnson added 14 while Wesley Iwandu and Dean Wade contributed 13 apiece

West Virginia, now 15-4, 4-3, was unable to hold on to a doubledigit lead for the second straight game; WVU led Oklahoma by 15 points in the second half before falling, 89-87, in overtime.

"We haven't had that edge and we need to get that edge back," West Virginia coach Bob Huggins said.

- The defense once again struggled to get stops in the second half and West Virginia also turned the ball over a season-high 23 times.
- Three different players had four turnovers and six had at least two bobbles

After missing its first six shots of the game, West Virginia made seven of its next nine and eventually took a 12-point lead, which it enjoyed on three different occasions in the first half, before K-State scored 10 straight over the remaining 1:13 to reduce the Mountaineers' lead to two at halftime, 38-36.

The Wildcats took control of the game midway through the second half when they led by 11. But West Virginia responded by scoring 12 of the next 13 points over a three-minute span to retake the lead on Tarik Phillip's traditional three-point play with 5:07 left.

The two teams exchanged points before layups by Wesley Iwundu, Jamau Stokes and Iwandu put the Wildcats ahead, 73-68, with 2:18 to go.

Brown managed to take the ball away from Jevon Carter and was fouled by Carter, which led to a free throw to give K-State a six-point margin with 1:49 remaining.

Nathan Adrian's 3 seven seconds later cut it to three, 74-71, but two Brown free throws and a layup gave Kansas State enough room to collect its 15th victory of the year.

Kansas State shot a sizzling 54 percent in the second half, had a 25-15 advantage in points off turnovers and outscored the Mountaineers, 40-28, in the paint.

Phillip came off the bench to lead West Virginia with 20 points. West Virginia shot 41.8 percent for the game, but converted just 44 percent of its field goal attempts inside the 3-point line.

Notebook

West Virginia had its five game winning streak against the Wildcats snapped, including its two game winning streak at Bramlage Coliseum.

Game #20

No. 18/18 West Virginia 85, No. 2/1 Kansas 69 Jan. 24, 2017 • WVU Coliseum

Morgantown, W.Va.

				Total	3-Ptr		Rel	bound	ds							
a#	Player			FG-FGA	FG-FGA	FT-FTA	Off	Def	Tot	PF	TP	Α	то	Blk	Sti	Mir
33	Lucas, Landen		с	1-2	0-0	0-2	5	5	10	4	2	0	1	0	0	24
00	Mason III, Frank		g	6-16	3-7	0-0	2	2	4	3	15	2	3	0	2	3
04	Graham, Devonte'		g	6-10	3-7	2-3	0	3	3	2	17	3	4	0	0	34
10	Mykhailiuk, Svi		g	2-9	2-8	0-0	1	3	4	2	6	7	1	0	0	3
11	Jackson, Josh		9	7-12	4-4	4-8	1	3	4	5	22	4	3	0	0	3
02	Vick, Lagerald			2-5	1-3	0-0	0	1	1	1	5	0	0	0	1	1
15	Bragg Jr., Carlton			1-4	0-0	0-0	0	1	1	4	2	0	1	1	0	1
22	Coleby, Dwight			0-0	0-0	0-0	0	0	0	0	0	0	0	0	0	
44	Lightfoot, Mitch			0-1	0-0	0-2	1	0	1	1	0	0	0	1	0	
	Team						3	1	4							
	Totals			25-59	13-29	6-15	13	19	32	22	69	16	13	2	3	20
	FG % 1st Half: 13-31	41 9%	. 21	d half 1:	7-28 42	9% (Ga	me: 3	25-59	4	2 4%						Deadh
																Rebour
															4	
Ma	ot Virginia 95 + 16	A/E 2														
West Virginia 85 • 16-4/5-3																
				Total	3-Ptr											
12	Player				FG-FGA				Tot	PF	TP	A	TO	Blk	Stl	Mi
11	Adrian, Nathan		f	4-6	3-3	0-0	2	3	5	2	11	2	2	1	1	2
23	Ahmad, Esa		f	10-17	0-1	7-9	2	3	5	1	27	2	0	0	1	3
45	Macon, Elijah		f	2-2	0-0	3-4	2	3	5	4	7	1	2	1	0	1
02	Carter, Jevon		g	3-8	3-7	0-0	2		8	3	9	9	1	0	2	3
04	Miles Jr., Daxter		g	3-7	1-4	3-4	0	2	2	0	10	3	0	0	1	2
00	Myers, Teyvon			0-2	0-0	0-0	0	1	1	0	0	1	1	0	0	
12	Phillip, Tarik			3-6	0-1	4-4	1		4			4	0	0		2
15	West, Lamont			1-4	1-4	0-0	0	1	1	1	3	0	0	0	1	1
20	Watkins, Brandon			0-3	0-0	0-0	2	1	3	1	0	0	1	0	0	1
25	Bender, Maciej			0-0	0-0	0-0	0	0	0	1	0	0	0	0	0	
50	Konate, Sagaba			3-5	0-0	2-2	2	2	4	2	8	0	1	2	0	2
	Team			00.00	0.00	10.00	0	1	1	10	0.5				- 0	0.01
	Totals			29-60	8-20	19-23	13	26	39	18	85	22	8	4	9	20
	FG % 1st Half: 13-30	43.3%		id half: 1			me: 3			8.3%						Deadb
	FG % 1st Half: 4-10	40.0%			-10 40.		me:			0.0%					F	Rebour 3
	FT % 1st Half: 8-9	88.9%	21	id half: 1	1-14 78.	5% Ga	me: '	19-23	8	2.6%						3
Offic	ials: John Higgins, Mich	ael Step	hens.	Kipp Kissir	nger											
	nical fouls: Kansas-Non	e. West	Virgin	ia-None.	-											
	ndance: 13694			1.14												
	son (KU) fouled out with	1:09 rei	mainir	g in the ga	ime.											
			1st	2nd T	otal					In	0	ff	2nd	Fa	ist	
Jack	re by periods															Rend
Jack			1st 35		69			Point	\$	Paint	Τ/		Chanc			
Jack Sco Kan		_		34	69 85			Point KU WVU	-	20 34	T/ 7		15 13		2	7 21

Recap

Esa Ahmad started the night off with an emphatic baseline tomahawk dunk and then continued to throw down dunks in leading the 18th-ranked Mountaineers to a resounding 85-69 victory over Kansas, ranked No. 1 in the Coaches' poll and No. 2 in the .AP poll.

From the outset, Ahmad and his teammates brought the crowd to their feet, particularly the final nine minutes of the game after Kansas briefly retook the lead, 59-58, on a Svi Mykhailiuk 3.

Ahmad came right back with that little curl play around the basket that was so successful all night, scoring once again against Jackson.

Following Ahmad's basket to put West Virginia back ahead, 60-59, Macon contributed one of two from the free throw line and then another freshman, West Virginia's Lamont West, banged in a big 3 from the corner to make it a five-point game with 7:56 remaining.

A Josh Jackson flying tomahawk reduced the lead to three, 64-61, with 7:11 to go before Ahmad answered once more with a pair of free throws.

Two more Macon free throws extended West Virginia's lead to seven, 68-61, and vet another Ahmad close one pushed the lead to nine

A Landen Lucus dunk - his only two points of the game - stopped the West Virginia spurt momentarily.

But Daxter Miles Jr., with the shot dock winding down to three, got a nifty shot from the baseline to go down, freshman Sagaba Konate followed with a thunderous dunk in transition and then Miles hit the dagger from the corner with 1:57 left.

That put WVU ahead by 12, and everyone in the building could sense the Kansas players waiving the white flag. Free throws by Tarik Phillip and Miles preceded a Jevon Carter 3 with 28 seconds remaining to give West Virginia its biggest lead of the game at 19, 85 66.

Nathan Adrian contributed 11 points, five rebounds, two assists. a block and a steal in 29 minutes of action, while Miles Jr. and Phillip added 10 each

Devonte' Graham, who burned West Virginia for 27 points in the 2016 Big 12 Championship game, scored 17 on six of 10 shooting.

Frank Mason III, averaging 20.1 points per game heading into the game, scored 15 but managed just six of 16 shooting.

Overall, Kansas shot 42.4 percent from the floor and just 40 percent from the free throw line (6 of 15).

Notebook

- WVU became the first team since Indiana in 2011-12 to beat No. 1 and No. 2 in the same season.
- WVU is the fourth team in AP history to beat an AP No. 1 and AP No. 2 by least 15 points each in a single season.
- It is also the first time Kansas has lost four consecutive games in the same arena since it joined the Big 12 in 1996.

Game #21 No. 18/18 West Virginia 81, Texas A&M 77

Jan. 28, 2017 • WVU Coliseum

Morgantown, W.Va. • SEC/Big 12 Challenge

Ie.	xas A&M 77 • 11-9/3-5														
			Total	3-Ptr		Reb	ounc	ds .							
	Player		FG-FGA	FG-FGA	FT-FTA	Off	Def	Tot	PF	TP	Α	то	Blk	Sti	Min
44	Williams, Robert	f	3-12	0-1	2-3	4	6	10	2	8	2	0	2	0	32
10	Trocha-Morelos, Tonn	c	1-7	1-4	0-0	1	4	5	5	3	1	1	1	2	19
34	Davis, Tyler	c	7-10	0-0	5-6	9	9	18	3	19	1	6	4	2	36
03	Gilder, Admon	9	7-16	4-9	6-8	0	2	2	4	24	6	6	0	2	40
12	Collins, Chris	g	0-2	0-1	0-1	0	1	1	0	0	4	5	0	0	23
00	Eubanks, Kobie		0-0	0-0	0-0	0	0	0	0	0	0	0	0	0	0+
05	Hampton, JC		8-9	5-6	0-0	0	1	1	3	21	1	1	0	0	27
33	Carlton, Chase		0-0	0-0	0-0	0	1	1	3	0	0	2	0	0	12
42	Miller, Tavario		1-1	0-0	0-0	1	1	2	0	2	0	2	0	0	11
	Team					0	1	1							
	Totals		27-57	10-21	13-18	15	26	41	20	77	15	23	7	6	200
	FG % 1et Holf: 12-20 41 4	≈ 2	nd half 14	5-28 53	6% Ga	me: 3	7.57	47	496						Deadba
FG % 1st Halt: 12-29 41.4% 2nd halt: 15-28 53.6% Game: 27-57 47.4% Deadball 3FG % 1st Halt: 3-9 33.3% 2nd halt: 7-12 58.3% Game: 10-21 47.6% Rebounds FT % 1st Halt: 3-5 40, 60 cm 21 34.8 72.2% 1															
3FG % 1st Half: 3-9 33.3% 2nd half: 7-12 58.3% Game: 10-21 47.6% Rebounds															
FT % 1st Half: 2-5 40.0% 2nd half: 11-13 84.6% Game: 13-18 72.2% 1															
	iac +irginia 01 • 17=4/3=3		Total	2.04		Del									
West Virginia 81 • 17-4/5-3 Total 3-Ptr Rebounds # Plaver FG-FGA FT-FTA Off Def Tot PF TO Bik Stil Min															
22	Player			FG-FGA	0-1				4	1P 5	A 4	TO	Blk		Min
11	Adrian, Nathan Ahmad, Esa	f	2-8	2-4	0-1 6-12	3	3	6 4	4	5 14	4	2	0	2	29
23	Anmad, Esa Macon, Elijah	f	2-4	2-4	0-12	0	4	4	2	14	6 2	3	2	1	33
45	Carter, Jevon	f	6-10	4-5	3-4	2	7	9	1	19	2	2	0	2	34
02	Miles Jr., Daxter	g	4-9	4+5 2-7	0-0	2	0	0	1	10	2	2	0	2	21
04	Myers, Teyvon	9	2-4	0-0	0-0	0	0	0	0	4	1	2	0	1	11
00	Bolden, James		1-1	1-1	0-0	0	0	0	0	4	0	2	0	0	1
12	Phillip, Tarik		3-7	0-2	2-3	1	0	1	1	8	1	0	0	1	20
12	West, Lamont		1-4	1-3	0-0	1	0	1	0	3	0	0	0	1	20
20	Watkins, Brandon		3-4	0-0	1-1	0	1	1	0	7	0	1	1	0	13
20	Bender, Maciei		0-1	0-0	0-0	1	0	1	0	ó	0	0	0	0	2
25 50	Konate, Sagaba		2-2	0-0	0-0	3	1	4	3	4	0	0	1	0	15
50	Team		2.2	0.0	0.0	3	2	5	3	4	0	0		0	10
-	Totals		29-65	11-26	12-23	17		36	13	81	19	14	4	11	200
						·				01	13	14	-		
	FG % 1st Half: 18-31 58.1 FG % 1st Half: 7-11 63.6		nd half: 1 ⁻ nd half: 4	-34 32. -15 26.		me: 2 me: 1	9-65		1.6%						Deadba
3	FG % 1st Half: 7-11 63.6 FT % 1st Half: 2-6 33.3		nd half: 4 nd half: 10			me: 1 me: 1			2%						4
					ou										
	tials: Tom O'Neill, Bert Smith, B nnical fouls: Texas A&M-None.			-											
	nical touis: Texas A&M-None. ndance: 12836	west 1	nginia-Nor	e.											
	ha-Morelos (TAM) fouled out v	vith 0:0	4.4 remainir	ng in the ga	me.										
		1		-											
Troc		1st		otal			Points		In Paint	Of T/I		2nd Chance		ast bak	Bench
Troc	re by periods	20													
Troc Scc Tex	as A&M	29		77			TAML	J	20	11		17		4	23
Troc Scc Tex		29 45		81			TAML WVU	J	20 16	11		17 9		4	23 29
Troc Scc Tex We	as A&M	45						J	16		5	9			

Recap

The issues West Virginia had in recent losses against Oklahoma and Kansas State showed up once again against Texas A&M, but the 18th-ranked Mountaineers were able to overcome them to defeat the Aggies, 81-77, in the opening game of the SEC/Big 12 Challenge.

Poor decision making, defensive lapses and an inability to throw the basketball into the ocean from the free throw line in the second half almost caused a 13-point meltdown in the game's remaining 2:36, but Esa Ahmad finally managed to make two free throws with five seconds left and the Mountaineers leading by just two.

There were many moments when the 12.836 who showed to watch this one thought win No. 17 was in the bag:

* When the lead was 20 with 19:32 to go in the second half

* When Jevon Carter's 3 ended the team's long scoreless drought with 8:04 left to put the Mountaineers back up by 11

* When Carter hit another 3 with 2:36 remaining to make it a 13-point game

* When Ahmad got his free throw to go in with 1:09 left to once again get the lead to double digits

* And, finally, when Elijah Macon dunked the ball with 23 seconds left to make it a two-possession game.

But after Macon's breakaway dunk, Hampton's 3 nine seconds later reduced West Virginia's lead to 79-77 with 14 seconds left.

Ahmad was fouled by Tonny Morelos-Trocha with five seconds

showing on the clock and he was able to get both free throws to go in avoiding West Virginia's sixth and seventh misses from the line in the second half.

Overall, the Mountaineers hit 12 of their 23 free throw attempts, but missed seven after the break

WVU's poor free throw shooting almost canceled out the 23 turnovers it caused - most of those coming in the first half, including five from sophomore guard Chris Collins.

Gilder led everyone with 24. Davis finished with 19 points and 18 rebounds while Hampton came off the bench to score 21 - 16 of those coming in the second half.

Carter hit two critical second-half 3s for West Virginia and finished with 19. He also grabbed a team best nine boards.

Ahmad contributed 14 points - 10 of those coming in the first half while Daxter Miles Jr. added 10.

West Virginia (17-4) tried 26 3-point field goal attempts, hitting 11, while Texas A&M finished the afternoon 10 of 21 from behind the arc.

Notebook

The win gives West Virginia a 12-1 record outside of Big 12 play, and snaps the Mountaineers' six-game losing streak to SEC teams dating back to a victory over Vanderbilt in Puerto Rico in 2011.





@WVUHoops



2016-17 Mountaineer Basketball West Virginia Combined Team Statistics (as of Jan 30, 2017) All games



RECORD:	OVERALL	HOME	AWAY	NEUTRAL
ALL GAMES	17-4	12-1	3-2	2-1
CONFERENCE	5-3	3-1	2-2	0-0
NON-CONFERENCE	12-1	9-0	1-0	2-1

					Total		3-Poir	nt	F-Thro	w		Rebou	inds									
##	Player	gp-gs	min	avg	fg-fga	fg%	3fg-fga	3fg%	ft-fta	ft%	off	def	tot	avg	pf	dq	а	to	blk	stl	pts	avg
02	Carter, Jevon	21-21	622	29.6	87-194	.448	34-101	.337	48-64	.750	18	77	95	4.5	47	0	98	36	5	64	256	12.2
23	Ahmad, Esa	21-21	509	24.2	91-179	.508	9-25	.360	64-101	.634	45	49	94	4.5	43	0	37	34	14	27	255	12.1
11	Adrian, Nathan	21-21	596	28.4	73-168	.435	20-66	.303	52-71	.732	66	67	133	6.3	44	0	67	31	6	27	218	10.4
04	Miles Jr., Daxter	18-15	375	20.8	68-139	.489	25-69	.362	23-38	.605	19	19	38	2.1	37	0	36	13	2	27	184	10.2
12	Phillip, Tarik	21-6	472	22.5	67-143	.469	20-53	.377	37-59	.627	14	47	61	2.9	37	0	57	26	6	34	191	9.1
00	Myers, Teyvon	21-0	309	14.7	53-121	.438	11-23	.478	36-49	.735	10	15	25	1.2	25	0	29	26	1	15	153	7.3
20	Watkins, Brandon	20-8	301	15.1	57-91	.626	0-0	.000	18-36	.500	29	49	78	3.9	37	1	8	14	15	11	132	6.6
15	West, Lamont	21-0	223	10.6	37-89	.416	19-52	.365	29-36	.806	17	23	40	1.9	31	0	12	7	6	9	122	5.8
50	Konate, Sagaba	21-1	237	11.3	42-75	.560	0-0	.000	19-32	.594	27	34	61	2.9	41	0	6	21	30	8	103	4.9
45	Macon, Elijah	19-12	231	12.2	33-60	.550	0-0	.000	25-42	.595	23	33	56	2.9	34	1	10	17	8	5	91	4.8
03	Bolden, James	13-0	99	7.6	17-36	.472	12-27	.444	3-6	.500	5	9	14	1.1	13	0	4	5	1	5	49	3.8
25	Bender, Maciej	15-0	97	6.5	12-29	.414	1-5	.200	9-16	.563	9	11	20	1.3	10	0	4	4	5	2	34	2.3
14	Harler, Chase	11-0	82	7.5	8-25	.320	4-10	.400	3-7	.429	1	5	6	0.5	9	0	7	3	0	6	23	2.1
13	Long, James	11-0	68	6.2	7-18	.389	6-14	.429	2-3	.667	1	2	3	0.3	7	0	3	2	0	8	22	2.0
21	Routt, Logan	10-0	29	2.9	3-4	.750	0-0	.000	4-6	.667	7	4	11	1.1	6	0	1	2	3	0	10	1.0
	Team										35	26	61		2			4				
	Total	21	4250		655-1371	.478	161-445	.362	372-566	.657	326	470	796	37.9	423	2	379	245	102	248	1843	87.8
	Opponents	21	4250		475-1120	.424	137-406	.337	288-444	.649	254	479	733	34.9	468	16	258	477	72	105	1375	65.5

TEAM STATISTICS	WVU	OPP	_	Date	Opponent		Score	Att.
SCORING	1843	1375		11/11/16	MOUNT ST. MARY'S	W	87-59	10510
Points per game	87.8	65.5		11/14/16	MISSISSIPPI VALLEY STATE	W	107-66	7807
Scoring margin	+22.3	-	+	11/20/16	NEW HAMPSHIRE	W	100-41	8842
FIELD GOALS-ATT	655-1371	475-1120	^	11/24/16	vs Illinois	W	89-57	2451
Field goal pct	.478	.424	^	11/25/16	vs Temple	L	77-81	3713
3 POINT FG-ATT	161-445	137-406	+	11/28/16	MANHATTAN	W	108-61	8190
3-point FG pct	.362	.337		12/03/16	at Virginia	W	66-57	14623
3-pt FG made per game	7.7	6.5	#	12/07/16	vs Western Carolina	W	90-37	8384
FREE THROWS-ATT	372-566	288-444		12/10/16	VMI	W	90-55	9023
Free throw pct	.657	.649		12/17/16	UMKC	W	112-67	8800
F-Throws made per game	17.7	13.7		12/20/16	RADFORD	W	84-57	8311
REBOUNDS	796	733		12/23/16	NORTHERN KENTUCKY	W	92-61	10197
Rebounds per game	37.9	34.9	*	12/30/16	at Oklahoma State	W	92-75	13611
Rebounding margin	+3.0	-	*	01/03/17	at Texas Tech	Lot	76-77	10013
ASSISTS	379	258	*	01/07/17	TCU	W	82-70	12568
Assists per game	18.0	12.3	*	01/10/17	BAYLOR	W	89-68	14632
TURNOVERS	245	477	*	01/14/17	at Texas	W	74-72	10751
Turnovers per game	11.7	22.7	*	01/18/17	OKLAHOMA	Lot	87-89	11895
Turnover margin	+11.0	-	*	01/21/17	at Kansas State	L	75-79	12528
Assist/turnover ratio	1.5	0.5	*	01/24/17	KANSAS	W	85-69	13694
STEALS	248	105	\$	01/28/17	TEXAS A&M	W	81-77	12836
Steals per game	11.8	5.0						
BLOCKS	102	72	+	NIT Season	Tip-Off, Morgantown, W.Va.			
Blocks per game	4.9	3.4			Tip-Off, Brooklyn, N.Y.			
ATTENDANCE	137305	76074	#	Charleston, \	N.Va.			
Home games-Avg/Game	13-10562	5-12305	\$	SEC/Big 12	Challenge			
Neutral site-Avg/Game	-	3-4849		= Conference				
Score by Periods 1st	2nd OT To	otals			-			

Score by Periods	1st	2nd	ОТ	Totals
West Virginia	889	935	19	1843
Opponents	603	750	22	1375



2016-17 Mountaineer Basketball West Virginia Season Box Score (as of Jan 30, 2017) All games



RECORD:	OVERALL	HOME	AWAY	NEUTRAL
ALL GAMES	17-4	12-1	3-2	2-1
CONFERENCE	5-3	3-1	2-2	0-0
NON-CONFERENCE	12-1	9-0	1-0	2-1

					Total		3-Poir	nt	F-Thro	w	Rebounds											
##	Player	gp-gs	min	avg	fg-fga	fg%	3fg-fga	3fg%	ft-fta	ft%	off	def	tot	avg	pf	dq	а	to	blk	stl	pts	avg
02	Carter, Jevon	21-21			87-194	.448		.337	48-64	.750	18	77	95	4.5	47	0	98	36	5	64	256	12.2
	Conference-Only	8-8			41-95	.432		.306	22-30	.733	10	35	45	5.6	25	0	43	15	0	23	119	14.9
23	Ahmad, Esa	21-21			91-179	.508	9-25	.360	64-101	.634	45	49	94	4.5	43	0	37	34	14	27	255	12.1
	Conference-Only	8-8	202	25.3	33-62	.532	1-4	.250	19-29	.655	15	17	32	4.0	21	0	11	15	7	11	86	10.8
11	Adrian, Nathan	21-21		28.4	73-168	.435	20-66	.303	52-71	.732	66	67	133	6.3	44	0	67	31	6	27	218	10.4
	Conference-Only	8-8	256	32.0	27-56	.482	11-26	.423	22-30	.733	23	29	52	6.5	22	0	20	17	5	9	87	10.9
04	Miles Jr., Daxter	18-15	375	20.8	68-139	.489	25-69	.362	23-38	.605	19	19	38	2.1	37	0	36	13	2	27	184	10.2
	Conference-Only	8-8	201	25.1	34-75	.453	8-32	.250	13-20	.650	12	12	24	3.0	18	0	17	4	1	8	89	11.1
12	Phillip, Tarik	21-6	472	22.5	67-143	.469	20-53	.377	37-59	.627	14	47	61	2.9	37	0	57	26	6	34	191	9.1
	Conference-Only	8-0	205	25.6	24-59	.407	8-22	.364	22-31	.710	7	17	24	3.0	19	0	22	12	6	9	78	9.8
00	Myers, Teyvon	21-0	309	14.7	53-121	.438	11-23	.478	36-49	.735	10	15	25	1.2	25	0	29	26	1	15	153	7.3
	Conference-Only	8-0	102	12.8	12-37	.324	3-9	.333	12-19	.632	3	3	6	0.8	7	0	14	12	0	3	39	4.9
20	Watkins, Brandon	20-8	301	15.1	57-91	.626	0-0	.000	18-36	.500	29	49	78	3.9	37	1	8	14	15	11	132	6.6
	Conference-Only	8-7	130	16.3	20-34	.588	0-0	.000	3-7	.429	10	16	26	3.3	21	1	4	7	3	1	43	5.4
15	West, Lamont	21-0	223	10.6	37-89	.416	19-52	.365	29-36	.806	17	23	40	1.9	31	0	12	7	6	9	122	5.8
	Conference-Only	8-0	83	10.4	11-27	.407	9-20	.450	7-7	1.000	4	8	12	1.5	11	0	2	3	1	2	38	4.8
50	Konate, Sagaba	21-1	237	11.3	42-75	.560	0-0	.000	19-32	.594	27	34	61	2.9	41	0	6	21	30	8	103	4.9
	Conference-Only	8-0	108	13.5	19-31	.613	0-0	.000	8-11	.727	12	14	26	3.3	20	0	2	10	9	2	46	5.8
45	Macon, Elijah	19-12	231	12.2	33-60	.550	0-0	.000	25-42	.595	23	33	56	2.9	34	1	10	17	8	5	91	4.8
	Conference-Only	7-1	77	11.0	10-15	.667	0-0	.000	8-11	.727	7	10	17	2.4	16	1	3	9	5	1	28	4.0
03	Bolden, James	13-0	99	7.6	17-36	.472	12-27	.444	3-6	.500	5	9	14	1.1	13	0	4	5	1	5	49	3.8
	Conference-Only	2-0	3	1.5	1-1	1.000	1-1	1.000	0-0	.000	0	0	0	0.0	2	0	0	0	0	0	3	1.5
25	Bender, Maciej	15-0	97	6.5	12-29	.414	1-5	.200	9-16	.563	9	11	20	1.3	10	0	4	4	5	2	34	2.3
	Conference-Only	4-0	14	3.5	2-6	.333	0-1	.000	0-0	.000	0	0	0	0.0	1	0	0	1	1	1	4	1.0
14	Harler, Chase	11-0	82	7.5	8-25	.320	4-10	.400	3-7	.429	1	5	6	0.5	9	0	7	3	0	6	23	2.1
	Conference-Only	1-0	1	1.0	0-0	.000	0-0	.000	0-0	.000	0	0	0	0.0	0	0	0	0	0	0	0	0.0
13	Long, James	11-0	68	6.2	7-18	.389	6-14	.429	2-3	.667	1	2	3	0.3	7	0	3	2	0	8	22	2.0
	Conference-Only	1-0	1	1.0	0-0	.000	0-0	.000	0-0	.000	0	0	0	0.0	0	0	0	0	0	0	0	0.0
21	Routt, Logan	10-0	29	2.9	3-4	.750	0-0	.000	4-6	.667	7	4	11	1.1	6	0	1	2	3	0	10	1.0
	Conference-Only	1-0	1	1.0	0-0	.000	0-0	.000	0-0	.000	0	0	0	0.0	0	0	0	0	0	0	0	0.0
	Team										35	26	61		2			4				
	Team										11	9	20					1				
	Total	21	4250		655-1371	.478	161-445	.362	372-566	.657	326	470	796	37.9	423	2	379	245	102	248	1843	87.8
	Conference-Only	8	1650		234-498	.470	56-164	.341	136-195	.697	114	170	284	35.5	183	2	138	106	38	70	660	82.5
	Opponents	21	4250		475-1120	.424	137-406	.337	288-444	.649	254	479	733	34.9	468	16	258	477	72	105	1375	65.5
	Conference-Only	8	1650		209-444	.471	54-144	.375	127-197	.645	95	172	267	33.4	168	5	110	139	23	41	599	74.9
13	Harler, Chase Conference-Only Long, James Conference-Only Routt, Logan Conference-Only Team Team Total Conference-Only Opponents	11-0 1-0 1-0 10-0 1-0 21 8 21	82 1 68 1 29 1 4250 1650 4250	7.5 1.0 6.2 1.0 2.9 1.0	8-25 0-0 7-18 0-0 3-4 0-0 655-1371 234-498 475-1120	.320 .000 .389 .000 .750 .000 .478 .470 .424	4-10 0-0 6-14 0-0 0-0 0-0 161-445 56-164 137-406	.400 .000 .429 .000 .000 .000 .000 .362 .341 .337	3-7 0-0 2-3 0-0 4-6 0-0 372-566 136-195 288-444	.429 .000 .667 .000 .667 .000 .657 .697 .649	1 0 1 0 7 0 35 11 326 114 254	5 0 2 0 4 0 26 9 470 170 479	6 0 3 0 11 0 61 20 796 284 733	0.5 0.0 0.3 0.0 1.1 0.0 37.9 35.5 34.9	9 0 7 0 6 0 2 2 423 183 468	0 0 0 0 0 0 0 0 2 2 16	7 0 3 0 1 0 379 138 258	3 0 2 0 2 0 4 1 245 106 477	0 0 0 3 0 102 38 72	6 0 8 0 0 0 0 248 70 105	23 0 22 0 10 0 1843 660 1375	8

Score by Periods	1st	2nd	ОТ	Totals
West Virginia	889	935	19	1843
Opponents	603	750	22	1375



2016-17 Mountaineer Basketball West Virginia Team Game-by-Game (as of Jan 30, 2017) All games



TEAM STATISTICS

				Total		3-Pointe	ers	Free thr	ows		Rebou	nds								
Opponent	Date	Score		fg-fga	pct	3fg-fga	pct	ft-fta	pct	off	def	tot	avg	pf	а	t/o	blk	stl	pts	avg
MOUNT ST. MARY'S	11/11/16	87-59	W	32-67	.478	6-18	.333	17-29	.586	19	26	45	45.0	21	12	13	7	6	87	87.0
MISSISSIPPI VALLEY STA	11/14/16	107-66	W	41-83	.494	9-25	.360	16-22	.727	18	31	49	47.0	23	29	10	6	16	107	97.0
NEW HAMPSHIRE	11/20/16	100-41	W	37-68	.544	15-32	.469	11-20	.550	10	26	36	43.3	16	24	11	4	19	100	98.0
vs Illinois	11/24/16	89-57	W	33-72	.458	6-19	.316	17-30	.567	19	25	44	43.5	19	15	6	3	15	89	95.8
vs Temple	11/25/16	77-81	L	29-67	.433	8-20	.400	11-18	.611	20	18	38	42.4	23	14	16	1	8	77	92.0
MANHATTAN	11/28/16	108-61	W	35-74	.473	8-18	.444	30-43	.698	19	21	40	42.0	17	24	11	5	18	108	94.7
at Virginia	12/03/16	66-57	W	23-51	.451	4-15	.267	16-19	.842	8	20	28	40.0	16	13	8	1	10	66	90.6
vs Western Carolina	12/07/16	90-37	W	30-61	.492	8-26	.308	22-31	.710	13	23	36	39.5	13	24	13	8	21	90	90.5
VMI	12/10/16	90-55	W	27-61	.443	10-19	.526	26-42	.619	23	26	49	40.6	20	19	12	6	10	90	90.4
UMKC	12/17/16	112-67	W	41-77	.532	11-32	.344	19-27	.704	18	22	40	40.5	17	21	7	5	16	112	92.6
RADFORD	12/20/16	84-57	W	32-65	.492	5-14	.357	15-31	.484	17	20	37	40.2	18	14	10	6	11	84	91.8
NORTHERN KENTUCKY	12/23/16	92-61	W	32-62	.516	4-17	.235	24-36	.667	11	23	34	39.7	24	13	8	8	17	92	91.8
at Oklahoma State	12/30/16	92-75	W	33-60	.550	6-16	.375	20-26	.769	13	20	33	39.2	29	24	12	6	8	92	91.8
at Texas Tech	01/03/17	76-77	Lot	28-59	.475	7-21	.333	13-24	.542	12	20	32	38.6	26	15	14	3	9	76	90.7
TCU	01/07/17	82-70	W	33-72	.458	7-23	.304	9-14	.643	20	18	38	38.6	18	23	9	5	8	82	90.1
BAYLOR	01/10/17	89-68	W	33-69	.478	9-20	.450	14-23	.609	14	18	32	38.2	20	20	12	6	15	89	90.1
at Texas	01/14/17	74-72	W	24-52	.462	4-18	.222	22-32	.688	10	19	29	37.6	21	6	15	3	8	74	89.1
OKLAHOMA	01/18/17	87-89	Lot	31-71	.437	7-25	.280	18-29	.621	18	26	44	38.0	21	17	13	9	6	87	89.0
at Kansas State	01/21/17	75-79	L	23-55	.418	8-21	.381	21-24	.875	14	23	37	37.9	30	11	23	2	7	75	88.3
KANSAS	01/24/17	85-69	W	29-60	.483	8-20	.400	19-23	.826	13	26	39	38.0	18	22	8	4	9	85	88.1
TEXAS A&M	01/28/17	81-77	W	29-65	.446	11-26	.423	12-23	.522	17	19	36	37.9	13	19	14	4	11	81	87.8
West Virginia		1843		655-1371	.478	161-445	.362	372-566	.657	326	470	796	37.9	423	379	245	102	248	1843	87.8
Opponents		1375		475-1120	.424	137-406	.337	288-444	.649	254	479	733	34.9	468	258	477	72	105	1375	65.5

Games played: 21 Points/game: 87.8 FG Pct: 47.8 3FG Pct: 36.2 FT Pct: 65.7 Rebounds/game: 37.9 Assists/game: 18.0 Turnovers/game: 11.7 Assist/turnover ratio: 1.5 Steals/game: 11.8 Blocks/game: 4.9



2016-17 Mountaineer Basketball West Virginia Opponent Game-by-Game (as of Jan 30, 2017) All games



OPPONENT STATISTICS

				Total		3-Point	ers	Free thre	ows		Rebou	nds								
Opponent	Date	Score		fg-fga	pct	3fg-fga	pct	ft-fta	pct	off	def	tot	avg	pf	а	t/o	blk	stl	pts	avg
MOUNT ST. MARY'S	11/11/16	87-59	W	19-54	.352	7-24	.292	14-20	.700	11	21	32	32.0	25	10	21	5	6	59	59.0
MISSISSIPPI VALLEY STA	11/14/16	107-66	W	22-54	.407	5-13	.385	17-27	.630	9	27	36	34.0	18	13	26	4	5	66	62.5
NEW HAMPSHIRE	11/20/16	100-41	W	14-46	.304	4-21	.190	9-12	.750	8	28	36	34.7	18	8	34	2	4	41	55.3
vs Illinois	11/24/16	89-57	W	22-56	.393	4-17	.235	9-17	.529	16	24	40	36.0	24	10	24	1	2	57	55.8
vs Temple	11/25/16	77-81	L	25-52	.481	10-19	.526	21-24	.875	10	23	33	35.4	16	16	19	10	7	81	60.8
MANHATTAN	11/28/16	108-61	W	22-57	.386	6-22	.273	11-19	.579	18	23	41	36.3	30	10	40	6	5	61	60.8
at Virginia	12/03/16	66-57	W	22-48	.458	6-19	.316	7-13	.538	7	21	28	35.1	17	13	14	3	4	57	60.3
vs Western Carolina	12/07/16	90-37	W	13-50	.260	4-18	.222	7-10	.700	14	22	36	35.2	25	10	34	2	5	37	57.4
VMI	12/10/16	90-55	W	19-54	.352	8-25	.320	9-16	.563	13	16	29	34.6	32	14	22	6	6	55	57.1
UMKC	12/17/16	112-67	W	25-54	.463	9-28	.321	8-14	.571	10	25	35	34.6	24	15	27	1	5	67	58.1
RADFORD	12/20/16	84-57	W	17-46	.370	8-19	.421	15-25	.600	15	25	40	35.1	23	10	29	1	6	57	58.0
NORTHERN KENTUCKY	12/23/16	92-61	W	19-48	.396	2-16	.125	21-32	.656	13	26	39	35.4	28	4	25	1	3	61	58.2
at Oklahoma State	12/30/16	92-75	W	24-53	.453	7-19	.368	20-33	.606	14	18	32	35.2	20	15	19	3	3	75	59.5
at Texas Tech	01/03/17	76-77	Lot	25-49	.510	7-13	.538	20-30	.667	8	21	29	34.7	25	16	13	4	1	77	60.8
TCU	01/07/17	82-70	W	24-52	.462	5-14	.357	17-21	.810	11	22	33	34.6	15	14	18	0	5	70	61.4
BAYLOR	01/10/17	89-68	W	25-56	.446	4-14	.286	14-23	.609	17	24	41	35.0	21	12	29	4	6	68	61.8
at Texas	01/14/17	74-72	W	23-48	.479	8-22	.364	18-23	.783	6	22	28	34.6	23	12	19	4	4	72	62.4
OKLAHOMA	01/18/17	87-89	Lot	35-71	.493	4-16	.250	15-21	.714	14	27	41	34.9	23	11	12	5	7	89	63.9
at Kansas State	01/21/17	75-79	L	28-56	.500	6-17	.353	17-31	.548	12	19	31	34.7	19	14	16	1	12	79	64.7
KANSAS	01/24/17	85-69	W	25-59	.424	13-29	.448	6-15	.400	13	19	32	34.6	22	16	13	2	3	69	64.9
TEXAS A&M	01/28/17	81-77	W	27-57	.474	10-21	.476	13-18	.722	15	26	41	34.9	20	15	23	7	6	77	65.5
Opponents		1375		475-1120	.424	137-406	.337	288-444	.649	254	479	733	34.9	468	258	477	72	105	1375	65.5
West Virginia		1843		655-1371	.478	161-445	.362	372-566	.657	326	470	796	37.9	423	379	245	102	248	1843	87.8

Games played: 21 Points/game: 65.5 FG Pct: 42.4 3FG Pct: 33.7 FT Pct: 64.9 Rebounds/game: 34.9 Assists/game: 12.3 Turnovers/game: 22.7 Assist/turnover ratio: 0.5 Steals/game: 5.0 Blocks/game: 3.4



2016-17 Mountaineer Basketball West Virginia Points-Rebounds-Assists (as of Jan 30, 2017) All games



				00	02	03	04	11	12	13
Opponent	Date	Score		MYERS, TEYV	CARTER, JEV	BOLDEN, JAM	MILES JR.,	ADRIAN,NAT	PHILLIP,TA	LONG, JAMES
MOUNT ST. MARY'S	11/11/16	87-59	W	8-1-1	10-2-2	6-2-0	DNP	13-3-3	9-3-2	0-0-0
MISSISSIPPI VALLEY STAT			W	12-4-1	10-1-8	5-3-1	DNP	15-14-6	9-5-3	0-0-0
NEW HAMPSHIRE	11/20/16	100-41	W	11-3-2	12-3-3	6-0-2	DNP	12-7-4	10-5-4	6-0-2
vs Illinois	11/24/16	89-57	W	8-2-1	10-6-5	3-1-0	8-0-2	13-8-3	7-2-0	0-0-0
vs Temple	11/25/16	77-81	L	15-1-0	6-4-2	DNP	3-2-3	13-7-4	13-3-1	DNP
MANHATTAN	11/28/16	108-61	W	6-3-2	6-4-4	5-4-0	11-3-2	15-7-5	3-2-2	10-0-1
at Virginia	12/03/16	66-57	W	6-0-2	11-2-5	DNP	7-1-0	10-5-4	7-2-2	DNP
vs Western Carolina	12/07/16	90-37	W	10-1-1	13-1-2	5-0-1	7-2-3	2-1-4	8-3-5	0-0-0
VMI	12/10/16	90-55	W	9-0-1	4-4-7	9-2-0	20-2-3	2-6-3	5-3-3	0-1-0
UMKC	12/17/16	112-67	W	10-2-1	10-3-6	2-0-0	12-1-3	13-3-2	5-3-5	6-0-0
RADFORD	12/20/16	84-57	W	2-1-0	15-4-5	0-2-0	8-2-0	9-6-2	13-4-5	0-1-0
NORTHERN KENTUCKY	12/23/16	92-61	W	13-1-2	11-7-4	2-0-0	9-1-0	9-8-3	16-1-2	0-1-0
at Oklahoma State	12/30/16	92-75	W	3-0-4	15-3-6	DNP	22-2-3	9-8-3	4-3-8	DNP
at Texas Tech	01/03/17	76-77	L	5-0-3	11-4-6	DNP	4-3-1	10-6-3	9-1-0	DNP
TCU	01/07/17	82-70	W	0-2-1	13-2-5	DNP	22-7-2	4-9-5	3-0-6	DNP
BAYLOR	01/10/17	89-68	W	6-0-2	17-3-7	3-0-0	5-1-3	22-6-2	11-2-2	0-0-0
at Texas	01/14/17	74-72	W	16-1-0	17-4-3	DNP	7-1-1	8-6-0	12-4-1	DNP
OKLAHOMA	01/18/17	87-89	L	5-1-2	23-11-6	DNP	8-2-2	14-7-2	9-7-0	DNP
at Kansas State	01/21/17	75-79	L	4-1-1	14-10-1	0-0-0	11-6-2	9-5-3	20-3-1	DNP
KANSAS	01/24/17	85-69	W	0-1-1	9-8-9	DNP	10-2-3	11-5-2	10-4-4	DNP
TEXAS A&M	01/28/17	81-77	W	4-0-1	19-9-2	3-0-0	10-0-3	5-6-4	8-1-1	DNP
				14	15	20	01	22	05	45
				14	15	20	21	23	25	45
Opponent	Date	Score		HARLER,CHA	WEST,LAMON	WATKINS,BR	ROUTT,LOGA	AHMAD,ESA	BENDER,MAC	MACON,ELIJ
MOUNT ST. MARY'S	11/11/16	87-59	W	HARLER,CHA 1-2-0	WEST,LAMON 7-8-0	WATKINS,BR 9-8-1	ROUTT,LOGA DNP	AHMAD,ESA 8-3-2	BENDER,MAC 0-1-0	MACON,ELIJ 5-3-1
	11/11/16	87-59	W	HARLER,CHA 1-2-0 3-0-1	WEST,LAMON 7-8-0 12-1-2	WATKINS,BR 9-8-1 8-7-0	ROUTT,LOGA DNP 0-0-0	AHMAD,ESA 8-3-2 10-5-3	BENDER,MAC 0-1-0 9-1-1	MACON,ELIJ 5-3-1 6-1-1
MOUNT ST. MARY'S	11/11/16 11/14/16 11/20/16	87-59		HARLER,CHA 1-2-0	WEST,LAMON 7-8-0	WATKINS,BR 9-8-1	ROUTT,LOGA DNP 0-0-0 2-2-0	AHMAD,ESA 8-3-2 10-5-3 14-8-2	BENDER,MAC 0-1-0 9-1-1 3-1-0	MACON,ELIJ 5-3-1
MOUNT ST. MARY'S MISSISSIPPI VALLEY STAT	11/11/16 11/14/16	87-59 107-66	W	HARLER,CHA 1-2-0 3-0-1 9-1-2 0-1-0	WEST,LAMON 7-8-0 12-1-2 13-2-3 7-2-1	WATKINS,BR 9-8-1 8-7-0 DNP 6-2-1	ROUTT,LOGA DNP 0-0-0 2-2-0 0-0-0	AHMAD,ESA 8-3-2 10-5-3	BENDER,MAC 0-1-0 9-1-1 3-1-0 4-4-0	MACON,ELIJ 5-3-1 6-1-1
MOUNT ST. MARY'S MISSISSIPPI VALLEY STAT NEW HAMPSHIRE vs Illinois vs Temple	11/11/16 11/14/16 11/20/16	87-59 107-66 100-41	W W	HARLER,CHA 1-2-0 3-0-1 9-1-2	WEST,LAMON 7-8-0 12-1-2 13-2-3	WATKINS,BR 9-8-1 8-7-0 DNP	ROUTT,LOGA DNP 0-0-0 2-2-0	AHMAD,ESA 8-3-2 10-5-3 14-8-2	BENDER,MAC 0-1-0 9-1-1 3-1-0	MACON,ELIJ 5-3-1 6-1-1 DNP
MOUNT ST. MARY'S MISSISSIPPI VALLEY STAT NEW HAMPSHIRE vs Illinois vs Temple MANHATTAN	11/11/16 11/14/16 11/20/16 11/24/16	87-59 107-66 100-41 89-57	W W W	HARLER,CHA 1-2-0 3-0-1 9-1-2 0-1-0	WEST,LAMON 7-8-0 12-1-2 13-2-3 7-2-1	WATKINS,BR 9-8-1 8-7-0 DNP 6-2-1	ROUTT,LOGA DNP 0-0-0 2-2-0 0-0-0	AHMAD,ESA 8-3-2 10-5-3 14-8-2 9-5-2	BENDER,MAC 0-1-0 9-1-1 3-1-0 4-4-0	MACON,ELIJ 5-3-1 6-1-1 DNP 9-6-0
MOUNT ST. MARY'S MISSISSIPPI VALLEY STAT NEW HAMPSHIRE vs Illinois vs Temple	11/11/16 11/14/16 11/20/16 11/24/16 11/25/16	87-59 107-66 100-41 89-57 77-81	W W W L	HARLER,CHA 1-2-0 3-0-1 9-1-2 0-1-0 DNP	WEST,LAMON 7-8-0 12-1-2 13-2-3 7-2-1 0-1-0	WATKINS,BR 9-8-1 8-7-0 DNP 6-2-1 4-3-0	ROUTT,LOGA DNP 0-0-0 2-2-0 0-0-0 DNP	AHMAD,ESA 8-3-2 10-5-3 14-8-2 9-5-2 19-6-3	BENDER,MAC 0-1-0 9-1-1 3-1-0 4-4-0 DNP	MACON,ELIJ 5-3-1 6-1-1 DNP 9-6-0 4-3-1
MOUNT ST. MARY'S MISSISSIPPI VALLEY STAT NEW HAMPSHIRE vs Illinois vs Temple MANHATTAN	11/11/16 11/14/16 11/20/16 11/24/16 11/25/16 11/28/16	87-59 107-66 100-41 89-57 77-81 108-61	W W U L	HARLER,CHA 1-2-0 3-0-1 9-1-2 0-1-0 DNP 3-1-2	WEST,LAMON 7-8-0 12-1-2 13-2-3 7-2-1 0-1-0 6-1-0	WATKINS,BR 9-8-1 8-7-0 DNP 6-2-1 4-3-0 7-3-1	ROUTT,LOGA DNP 0-0-0 2-2-0 0-0-0 DNP 3-3-0	AHMAD,ESA 8-3-2 10-5-3 14-8-2 9-5-2 19-6-3 19-0-2	BENDER,MAC 0-1-0 9-1-1 3-1-0 4-4-0 DNP 4-1-2	MACON,ELIJ 5-3-1 6-1-1 DNP 9-6-0 4-3-1 3-0-1
MOUNT ST. MARY'S MISSISSIPPI VALLEY STAT NEW HAMPSHIRE vs Illinois vs Temple MANHATTAN at Virginia	11/11/16 11/14/16 11/20/16 11/24/16 11/25/16 11/28/16 12/03/16	87-59 107-66 100-41 89-57 77-81 108-61 66-57	W W L W	HARLER,CHA 1-2-0 3-0-1 9-1-2 0-1-0 DNP 3-1-2 DNP	WEST,LAMON 7-8-0 12-1-2 13-2-3 7-2-1 0-1-0 6-1-0 8-2-0	WATKINS,BR 9-8-1 8-7-0 DNP 6-2-1 4-3-0 7-3-1 6-3-0	ROUTT,LOGA DNP 0-0-0 2-2-0 0-0-0-0 DNP 3-3-0 DNP	AHMAD,ESA 8-3-2 10-5-3 14-8-2 9-5-2 19-6-3 19-0-2 9-7-0	BENDER,MAC 0-1-0 9-1-1 3-1-0 4-4-0 DNP 4-1-2 DNP	MACON,ELIJ 5-3-1 6-1-1 DNP 9-6-0 4-3-1 3-0-1 2-1-0
MOUNT ST. MARY'S MISSISSIPPI VALLEY STAT NEW HAMPSHIRE vs Illinois vs Temple MANHATTAN at Virginia vs Western Carolina	11/11/16 11/14/16 11/20/16 11/24/16 11/25/16 11/28/16 12/03/16 12/07/16	87-59 107-66 100-41 89-57 77-81 108-61 66-57 90-37	W W L W W	HARLER,CHA 1-2-0 3-0-1 9-1-2 0-1-0 DNP 3-1-2 DNP 1-1-0	WEST,LAMON 7-8-0 12-1-2 13-2-3 7-2-1 0-1-0 6-1-0 8-2-0 7-3-2	WATKINS,BR 9-8-1 8-7-0 DNP 6-2-1 4-3-0 7-3-1 6-3-0 4-3-1	ROUTT,LOGA DNP 0-0-0 2-2-0 0-0-0 DNP 3-3-0 DNP 0-2-1	AHMAD,ESA 8-3-2 10-5-3 14-8-2 9-5-2 19-6-3 19-0-2 9-7-0 14-8-3	BENDER,MAC 0-1-0 9-1-1 3-1-0 4-4-0 DNP 4-1-2 DNP 5-1-1	MACON,ELIJ 5-3-1 6-1-1 DNP 9-6-0 4-3-1 3-0-1 2-1-0 9-3-0
MOUNT ST. MARY'S MISSISSIPPI VALLEY STAT NEW HAMPSHIRE vs Illinois vs Temple MANHATTAN at Virginia vs Western Carolina VMI	11/11/16 11/14/16 11/20/16 11/24/16 11/25/16 11/28/16 12/03/16 12/07/16 12/10/16	87-59 107-66 100-41 89-57 77-81 108-61 66-57 90-37 90-55	W W L W W W	HARLER,CHA 1-2-0 3-0-1 9-1-2 0-1-0 DNP 3-1-2 DNP 1-1-0 0-0-0	WEST,LAMON 7-8-0 12-1-2 13-2-3 7-2-1 0-1-0 6-1-0 8-2-0 7-3-2 7-1-0	WATKINS,BR 9-8-1 8-7-0 DNP 6-2-1 4-3-0 7-3-1 6-3-0 4-3-1 11-10-0	ROUTT,LOGA DNP 0-0-0 2-2-0 0-0-0 DNP 3-3-0 DNP 0-2-1 0-0-0	AHMAD,ESA 8-3-2 10-5-3 14-8-2 9-5-2 19-6-3 19-0-2 9-7-0 14-8-3 12-7-1	BENDER,MAC 0-1-0 9-1-1 3-1-0 4-4-0 DNP 4-1-2 DNP 5-1-1 1-1-0	MACON,ELIJ 5-3-1 6-1-1 DNP 9-6-0 4-3-1 3-0-1 2-1-0 9-3-0 8-6-1
MOUNT ST. MARY'S MISSISSIPPI VALLEY STAT NEW HAMPSHIRE vs Illinois vs Temple MANHATTAN at Virginia vs Western Carolina VMI UMKC	11/11/16 11/20/16 11/20/16 11/24/16 11/25/16 11/28/16 12/03/16 12/07/16 12/10/16 12/17/16	87-59 107-66 100-41 89-57 77-81 108-61 66-57 90-37 90-37 90-55 112-67 84-57	W W L W W W W	HARLER,CHA 1-2-0 3-0-1 0-1-0 DNP 3-1-2 DNP 1-1-0 0-0-0 4-0-2	WEST,LAMON 7-8-0 12-1-2 13-2-3 7-2-1 0-1-0 6-1-0 8-2-0 7-3-2 7-3-2 7-1-0 10-5-0	WATKINS,BR 9-8-1 8-7-0 DNP 6-2-1 4-3-0 7-3-1 6-3-0 4-3-1 11-10-0 12-2-0	ROUTT,LOGA DNP 0-0-0 2-2-0 0-0-0 DNP 3-3-0 DNP 0-2-1 0-0-0 4-3-0	AHMAD,ESA 8-3-2 10-5-3 14-8-2 9-5-2 19-6-3 19-0-2 9-7-0 14-8-3 12-7-1 12-3-0	BENDER,MAC 0-1-0 9-1-1 3-1-0 4-4-0 DNP 4-1-2 DNP 5-1-1 1-1-0 0-4-0	MACON,ELIJ 5-3-1 6-1-1 DNP 9-6-0 4-3-1 3-0-1 2-1-0 9-3-0 8-6-1 8-7-0
MOUNT ST. MARY'S MISSISSIPPI VALLEY STAT NEW HAMPSHIRE vs Illinois vs Temple MANHATTAN at Virginia vs Western Carolina VMI UMKC RADFORD	11/11/16 11/20/16 11/20/16 11/25/16 11/25/16 11/28/16 12/03/16 12/07/16 12/10/16 12/17/16 12/20/16	87-59 107-66 100-41 89-57 77-81 108-61 66-57 90-37 90-55 112-67 84-57	W W L W W W W W W	HARLER,CHA 1-2-0 3-0-1 0-1-0 DNP 3-1-2 DNP 1-1-0 0-0-0 4-0-2 2-0-0	WEST,LAMON 7-8-0 12-1-2 13-2-3 7-2-1 0-1-0 6-1-0 8-2-0 7-3-2 7-3-2 7-1-0 10-5-0 2-1-1	WATKINS,BR 9-8-1 8-7-0 DNP 6-2-1 4-3-0 7-3-1 6-3-0 4-3-1 11-10-0 12-2-0 7-5-0	ROUTT,LOGA DNP 0-0-0 2-2-0 0-0-0 3-3-0 DNP 0-2-1 0-0-0 4-3-0 1-1-0	AHMAD,ESA 8-3-2 10-5-3 14-8-2 9-5-2 19-6-3 19-0-2 9-7-0 14-8-3 12-7-1 12-3-0 17-4-1	BENDER,MAC 0-1-0 9-1-1 3-1-0 4-4-0 DNP 4-1-2 DNP 5-1-1 1-1-0 0-4-0 3-4-0	MACON,ELIJ 5-3-1 6-1-1 DNP 9-6-0 4-3-1 3-0-1 2-1-0 9-3-0 8-6-1 8-7-0 2-1-0
MOUNT ST. MARY'S MISSISSIPPI VALLEY STAT NEW HAMPSHIRE vs Illinois vs Temple MANHATTAN at Virginia vs Western Carolina VMI UMKC RADFORD NORTHERN KENTUCKY	11/11/16 11/14/16 11/20/16 11/24/16 11/25/16 11/28/16 12/03/16 12/07/16 12/10/16 12/17/16 12/20/16 12/23/16	87-59 107-66 100-41 89-57 77-81 108-61 66-57 90-37 90-55 112-67 84-57 92-61	W W U W W W W W W W	HARLER,CHA 1-2-0 3-0-1 9-1-2 0-1-0 DNP 3-1-2 DNP 1-1-0 0-0-0 4-0-2 2-0-0 0-0-0	WEST,LAMON 7-8-0 12-1-2 13-2-3 7-2-1 0-1-0 6-1-0 8-2-0 7-3-2 7-3-2 7-1-0 10-5-0 2-1-1 2-0-1	WATKINS,BR 9-8-1 8-7-0 DNP 6-2-1 4-3-0 7-3-1 6-3-0 4-3-1 11-10-0 12-2-0 7-5-0 8-5-0	ROUTT,LOGA DNP 0-0-0 2-2-0 0-0-0 DNP 3-3-0 DNP 0-2-1 0-0-0 4-3-0 1-1-0 0-0-0	AHMAD,ESA 8-3-2 10-5-3 14-8-2 9-5-2 19-6-3 19-0-2 9-7-0 14-8-3 12-7-1 12-3-0 17-4-1 12-2-1	BENDER,MAC 0-1-0 9-1-1 3-1-0 4-4-0 DNP 4-1-2 DNP 5-1-1 1-1-0 0-4-0 3-4-0 1-1-0	MACON,ELIJ 5-3-1 0NP 9-6-0 4-3-1 3-0-1 2-1-0 9-3-0 8-6-1 8-7-0 2-1-0 3-4-0
MOUNT ST. MARY'S MISSISSIPPI VALLEY STAT NEW HAMPSHIRE vs Illinois vs Temple MANHATTAN at Virginia vs Western Carolina VMI UMKC RADFORD NORTHERN KENTUCKY at Oklahoma State	11/11/16 11/14/16 11/20/16 11/24/16 11/25/16 11/28/16 12/03/16 12/07/16 12/10/16 12/10/16 12/20/16 12/23/16 12/23/16	87-59 107-66 100-41 89-57 77-81 108-61 66-57 90-37 90-55 112-67 84-57 92-61 92-75	W W L W W W W W W W	HARLER,CHA 1-2-0 3-0-1 9-1-2 0-1-0 DNP 3-1-2 DNP 1-1-0 0-0-0 4-0-2 2-0-0 0-0-0 DNP DNP	WEST,LAMON 7-8-0 12-1-2 13-2-3 7-2-1 0-1-0 6-1-0 8-2-0 7-3-2 7-3-2 7-1-0 10-5-0 2-1-1 2-0-1 9-2-0	WATKINS,BR 9-8-1 8-7-0 DNP 6-2-1 4-3-0 7-3-1 6-3-0 4-3-1 11-10-0 12-2-0 7-5-0 8-5-0 9-5-0	ROUTT,LOGA DNP 0-0-0 2-2-0 0-0-0 DNP 3-3-0 DNP 0-2-1 0-0-0 4-3-0 1-1-0 0-0-0 DNP	AHMAD,ESA 8-3-2 10-5-3 14-8-2 9-5-2 19-6-3 19-0-2 9-7-0 14-8-3 12-7-1 12-3-0 17-4-1 12-2-1 9-4-0	BENDER,MAC 0-1-0 9-1-1 3-1-0 4-4-0 DNP 4-1-2 DNP 5-1-1 5-1-1 1-1-0 0-4-0 3-4-0 1-1-0 DNP	MACON,ELIJ 5-3-1 DNP 9-6-0 4-3-1 3-0-1 2-1-0 9-3-0 8-6-1 8-7-0 2-1-0 3-4-0 DNP
MOUNT ST. MARY'S MISSISSIPPI VALLEY STAT NEW HAMPSHIRE vs Illinois vs Temple MANHATTAN at Virginia vs Western Carolina VMI UMKC RADFORD NORTHERN KENTUCKY at Oklahoma State at Texas Tech TCU	11/11/16 11/20/16 11/20/16 11/25/16 11/28/16 12/03/16 12/07/16 12/17/16 12/20/16 12/23/16 12/30/16 01/03/17 01/07/17	87-59 107-66 100-41 89-57 77-81 108-61 66-57 90-37 90-55 112-67 84-57 92-61 92-75 76-77 82-70	W W U W W W W W W W U U	HARLER,CHA 1-2-0 3-0-1 0-1-2 DNP 3-1-2 DNP 1-1-0 0-0-0 4-0-2 2-0-0 0-0-0 DNP DNP DNP	WEST,LAMON 7-8-0 12-1-2 13-2-3 7-2-1 0-1-0 6-1-0 8-2-0 7-3-2 7-1-0 10-5-0 2-1-1 2-0-1 9-2-0 10-3-0 3-1-0	WATKINS,BR 9-8-1 8-7-0 DNP 6-2-1 4-3-0 7-3-1 6-3-0 4-3-1 11-10-0 12-2-0 7-5-0 8-5-0 9-5-0 8-3-0 8-3-0 8-3-1	ROUTT,LOGA DNP 0-0-0 2-2-0 0-0-0 DNP 0-2-1 0-0-0 4-3-0 1-1-0 0-0-0 DNP 0-0-0 4-3-0 1-1-0 DNP DNP DNP	AHMAD,ESA 8-3-2 10-5-3 14-8-2 9-5-2 19-6-3 19-0-2 9-7-0 14-8-3 12-7-1 12-3-0 17-4-1 12-2-1 9-4-0 13-6-1 16-5-2	BENDER,MAC 0-1-0 9-1-1 3-1-0 4-4-0 DNP 4-1-2 DNP 5-1-1 1-1-0 0-4-0 3-4-0 DNP DNP	MACON,ELIJ 5-3-1 6-1-1 DNP 9-6-0 4-3-1 3-0-1 2-1-0 9-3-0 8-6-1 8-7-0 2-1-0 3-4-0 DNP 0-1-1 0-0-0
MOUNT ST. MARY'S MISSISSIPPI VALLEY STAT NEW HAMPSHIRE vs Illinois vs Temple MANHATTAN at Virginia vs Western Carolina VMI UMKC RADFORD NORTHERN KENTUCKY at Oklahoma State at Texas Tech TCU BAYLOR	11/11/16 11/14/16 11/20/16 11/24/16 11/25/16 11/28/16 12/03/16 12/07/16 12/10/16 12/17/16 12/20/16 12/23/16 12/30/16 01/03/17	87-59 107-66 100-41 89-57 77-81 108-61 66-57 90-37 90-55 112-67 84-57 92-61 92-75 76-77 82-70 82-70 89-68	W W L W W W W W U U U	HARLER,CHA 1-2-0 3-0-1 0-1-2 DNP 3-1-2 DNP 1-1-0 0-0-0 4-0-2 2-0-0 0-0-0 DNP DNP DNP DNP	WEST,LAMON 7-8-0 12-1-2 13-2-3 7-2-1 0-1-0 6-1-0 8-2-0 7-3-2 7-1-0 10-5-0 2-1-1 2-0-1 9-2-0 10-3-0 3-1-0 0-0-1	WATKINS,BR 9-8-1 8-7-0 DNP 6-2-1 4-3-0 7-3-1 6-3-0 4-3-1 11-10-0 12-2-0 7-5-0 8-5-0 9-5-0 8-3-0 8-3-0 8-1-1 11-4-0	ROUTT,LOGA DNP 0-0-0 2-2-0 0-0-0 DNP 0-2-1 0-0-0 4-3-0 1-1-0 0-0-0 DNP 0-0-0	AHMAD,ESA 8-3-2 10-5-3 14-8-2 9-5-2 19-6-3 19-0-2 9-7-0 14-8-3 12-7-1 12-3-0 17-4-1 12-2-1 9-4-0 13-6-1 16-5-2 8-3-1	BENDER,MAC 0-1-0 9-1-1 3-1-0 4-4-0 DNP 4-1-2 DNP 5-1-1 1-1-0 0-4-0 3-4-0 1-1-0 DNP DNP 0-4-0 3-4-0 DNP DNP 0-10	MACON,ELIJ 5-3-1 6-1-1 DNP 9-6-0 4-3-1 3-0-1 2-1-0 9-3-0 8-6-1 8-7-0 2-1-0 3-4-0 DNP 0-1-1 0-0-0 6-4-1
MOUNT ST. MARY'S MISSISSIPPI VALLEY STAT NEW HAMPSHIRE vs Illinois vs Temple MANHATTAN at Virginia vs Western Carolina VMI UMKC RADFORD NORTHERN KENTUCKY at Oklahoma State at Texas Tech TCU BAYLOR at Texas	11/11/16 11/14/16 11/20/16 11/25/16 11/25/16 12/03/16 12/07/16 12/10/16 12/10/16 12/20/16 12/20/16 12/20/16 12/30/16 01/03/17 01/07/17 01/10/17 01/11/17	87-59 107-66 100-41 89-57 77-81 108-61 66-57 90-37 90-55 112-67 84-57 92-61 92-75 76-77 82-70 89-68 74-72	 W W W W W W W U W W 	HARLER,CHA 1-2-0 3-0-1 0-1-0 DNP 3-1-2 DNP 1-1-0 0-0-0 4-0-2 2-0-0 0-0-0 DNP DNP DNP 0-0-0 DNP 0-0-0 DNP	WEST,LAMON 7-8-0 12-1-2 13-2-3 7-2-1 0-1-0 6-1-0 8-2-0 7-3-2 7-1-0 10-5-0 2-1-1 2-0-1 9-2-0 10-3-0 3-1-0 0-0-1 3-2-0	WATKINS,BR 9-8-1 8-7-0 DNP 6-2-1 4-3-0 7-3-1 6-3-0 4-3-1 11-10-0 12-2-0 7-5-0 8-5-0 9-5-0 8-3-0 8-3-0 8-1-1 11-4-0 2-4-1	ROUTT,LOGA DNP 0-0-0 2-2-0 0-0-0 DNP 0-2-1 0-0-0 4-3-0 1-1-0 0-0-0 DNP 0-0-0 H 0-0-0 0-0-0 0-0-0 0-0-0 DNP 0-0-0 DNP 0-0-0 DNP 0-0-0 DNP 0NP 0NP <tr< td=""><td>AHMAD,ESA 8-3-2 10-5-3 14-8-2 9-5-2 19-6-3 19-0-2 9-7-0 14-8-3 12-7-1 12-3-0 17-4-1 12-2-1 9-4-0 13-6-1 16-5-2 8-3-1 4-5-0</td><td>BENDER,MAC 0-1-0 9-1-1 3-1-0 4-4-0 DNP 4-1-2 DNP 5-1-1 1-1-0 0-4-0 3-4-0 1-1-0 DNP DNP 0-4-0 3-4-0 1-1-0 DNP DNP DNP DNP 0-0-0 2-0-0</td><td>MACON,ELIJ 5-3-1 6-1-1 DNP 9-6-0 4-3-1 3-0-1 2-1-0 9-3-0 8-6-1 8-7-0 2-1-0 3-4-0 DNP 0-1-1 0-0-1 6-4-1 0-0-0</td></tr<>	AHMAD,ESA 8-3-2 10-5-3 14-8-2 9-5-2 19-6-3 19-0-2 9-7-0 14-8-3 12-7-1 12-3-0 17-4-1 12-2-1 9-4-0 13-6-1 16-5-2 8-3-1 4-5-0	BENDER,MAC 0-1-0 9-1-1 3-1-0 4-4-0 DNP 4-1-2 DNP 5-1-1 1-1-0 0-4-0 3-4-0 1-1-0 DNP DNP 0-4-0 3-4-0 1-1-0 DNP DNP DNP DNP 0-0-0 2-0-0	MACON,ELIJ 5-3-1 6-1-1 DNP 9-6-0 4-3-1 3-0-1 2-1-0 9-3-0 8-6-1 8-7-0 2-1-0 3-4-0 DNP 0-1-1 0-0-1 6-4-1 0-0-0
MOUNT ST. MARY'S MISSISSIPPI VALLEY STAT NEW HAMPSHIRE vs Illinois vs Temple MANHATTAN at Virginia vs Western Carolina VMI UMKC RADFORD NORTHERN KENTUCKY at Oklahoma State at Texas Tech TCU BAYLOR at Texas OKLAHOMA	11/11/16 11/20/16 11/20/16 11/25/16 11/25/16 12/03/16 12/07/16 12/10/16 12/10/16 12/20/16 12/23/16 12/23/16 12/30/16 01/03/17 01/07/17 01/10/17 01/11/17 01/18/17	87-59 107-66 100-41 89-57 77-81 108-61 66-57 90-37 90-55 112-67 84-57 92-61 92-75 76-77 82-70 89-68 74-72 87-89	W W U W W W W W U U U U U U U U U	HARLER,CHA 1-2-0 3-0-1 9-1-2 0-1-0 DNP 3-1-2 DNP 1-1-0 0-0-0 4-0-2 2-0-0 0-0-0 0-0-0 DNP DNP DNP 0-0-0 0-0-0 DNP 0-0-0 DNP 0-0-0 DNP 0-0-0 DNP 0-0-0 DNP 0-0-0 DNP 0-0-0 DNP 0-0-0 DNP	WEST,LAMON 7-8-0 12-1-2 13-2-3 7-2-1 0-1-0 6-1-0 8-2-0 7-3-2 7-1-0 10-5-0 2-1-1 2-0-1 9-2-0 10-3-0 3-1-0 0-0-1 3-2-0 2-2-0	WATKINS,BR 9-8-1 8-7-0 DNP 6-2-1 4-3-0 7-3-1 6-3-0 4-3-1 11-10-0 12-2-0 7-5-0 8-5-0 9-5-0 8-3-0 8-1-1 11-4-0 2-4-1 5-6-2	ROUTT,LOGA DNP 0-0-0 2-2-0 0-0-0 DNP 3-3-0 DNP 0-2-1 0-0-0 4-3-0 1-1-0 0-0-0 DNP DNP 0-0-0 DNP 0-0-0 DNP 0-0-0 DNP	AHMAD,ESA 8-3-2 10-5-3 14-8-2 9-5-2 19-6-3 19-0-2 9-7-0 14-8-3 12-7-1 12-3-0 17-4-1 12-2-1 9-4-0 13-6-1 16-5-2 8-3-1 4-5-0 6-2-3	BENDER,MAC 0-1-0 9-1-1 3-1-0 4-4-0 DNP 4-1-2 DNP 5-1-1 1-1-0 0-4-0 3-4-0 1-1-0 DNP DNP DNP 0-4-0 3-4-0 1-1-0 DNP DNP DNP 0-0-0 2-0-0 2-0-0	MACON,ELIJ 5-3-1 6-1-1 DNP 9-6-0 4-3-1 3-0-1 2-1-0 9-3-0 8-6-1 8-7-0 2-1-0 3-4-0 DNP 0-1-1 0-00 6-4-1 0-0-0 13-4-0
MOUNT ST. MARY'S MISSISSIPPI VALLEY STAT NEW HAMPSHIRE vs Illinois vs Temple MANHATTAN at Virginia vs Western Carolina VMI UMKC RADFORD NORTHERN KENTUCKY at Oklahoma State at Texas Tech TCU BAYLOR at Texas	11/11/16 11/14/16 11/20/16 11/25/16 11/25/16 12/03/16 12/07/16 12/10/16 12/10/16 12/20/16 12/20/16 12/20/16 12/30/16 01/03/17 01/07/17 01/10/17 01/11/17	87-59 107-66 100-41 89-57 77-81 108-61 66-57 90-37 90-55 112-67 84-57 92-61 92-75 76-77 82-70 89-68 74-72	W W U W W W W W U U U W W W W W	HARLER,CHA 1-2-0 3-0-1 0-1-0 DNP 3-1-2 DNP 1-1-0 0-0-0 4-0-2 2-0-0 0-0-0 DNP DNP DNP 0-0-0 DNP 0-0-0 DNP	WEST,LAMON 7-8-0 12-1-2 13-2-3 7-2-1 0-1-0 6-1-0 8-2-0 7-3-2 7-1-0 10-5-0 2-1-1 2-0-1 9-2-0 10-3-0 3-1-0 0-0-1 3-2-0	WATKINS,BR 9-8-1 8-7-0 DNP 6-2-1 4-3-0 7-3-1 6-3-0 4-3-1 11-10-0 12-2-0 7-5-0 8-5-0 9-5-0 8-3-0 8-3-0 8-1-1 11-4-0 2-4-1	ROUTT,LOGA DNP 0-0-0 2-2-0 0-0-0 DNP 0-2-1 0-0-0 4-3-0 1-1-0 0-0-0 DNP 0-0-0 H 0-0-0 0-0-0 0-0-0 0-0-0 DNP 0-0-0 DNP 0-0-0 DNP 0-0-0 DNP 0NP 0NP <tr< td=""><td>AHMAD,ESA 8-3-2 10-5-3 14-8-2 9-5-2 19-6-3 19-0-2 9-7-0 14-8-3 12-7-1 12-3-0 17-4-1 12-2-1 9-4-0 13-6-1 16-5-2 8-3-1 4-5-0</td><td>BENDER,MAC 0-1-0 9-1-1 3-1-0 4-4-0 DNP 4-1-2 DNP 5-1-1 1-1-0 0-4-0 3-4-0 1-1-0 DNP DNP 0-4-0 3-4-0 1-1-0 DNP DNP DNP DNP 0-0-0 2-0-0</td><td>MACON,ELIJ 5-3-1 6-1-1 DNP 9-6-0 4-3-1 3-0-1 2-1-0 9-3-0 8-6-1 8-7-0 2-1-0 3-4-0 DNP 0-1-1 0-0-1 6-4-1 0-0-0</td></tr<>	AHMAD,ESA 8-3-2 10-5-3 14-8-2 9-5-2 19-6-3 19-0-2 9-7-0 14-8-3 12-7-1 12-3-0 17-4-1 12-2-1 9-4-0 13-6-1 16-5-2 8-3-1 4-5-0	BENDER,MAC 0-1-0 9-1-1 3-1-0 4-4-0 DNP 4-1-2 DNP 5-1-1 1-1-0 0-4-0 3-4-0 1-1-0 DNP DNP 0-4-0 3-4-0 1-1-0 DNP DNP DNP DNP 0-0-0 2-0-0	MACON,ELIJ 5-3-1 6-1-1 DNP 9-6-0 4-3-1 3-0-1 2-1-0 9-3-0 8-6-1 8-7-0 2-1-0 3-4-0 DNP 0-1-1 0-0-1 6-4-1 0-0-0



2016-17 Mountaineer Basketball West Virginia Points-Rebounds-Assists (as of Jan 30, 2017) All games



				50
Opponent	Date	Score		KONATE, SAG
MOUNT ST. MARY'S	11/11/16	87-59	W	11-6-0
MISSISSIPPI VALLEY STAT	11/14/16	107-66	W	8-5-2
NEW HAMPSHIRE	11/20/16	100-41	W	2-2-0
vs Illinois	11/24/16	89-57	W	5-4-0
vs Temple	11/25/16	77-81	L	0-0-0
MANHATTAN	11/28/16	108-61	W	7-4-0
at Virginia	12/03/16	66-57	W	0-1-0
vs Western Carolina	12/07/16	90-37	W	5-4-0
VMI	12/10/16	90-55	W	2-2-0
UMKC	12/17/16	112-67	W	4-1-2
RADFORD	12/20/16	84-57	W	3-0-0
NORTHERN KENTUCKY	12/23/16	92-61	W	6-2-0
at Oklahoma State	12/30/16	92-75	W	12-3-0
at Texas Tech	01/03/17	76-77	L	6-4-0
TCU	01/07/17	82-70	W	13-8-1
BAYLOR	01/10/17	89-68	W	0-2-1
at Texas	01/14/17	74-72	W	3-1-0
OKLAHOMA	01/18/17	87-89	L	0-0-0
at Kansas State	01/21/17	75-79	L	4-4-0
KANSAS	01/24/17	85-69	W	8-4-0
TEXAS A&M	01/28/17	81-77	W	4-4-0