

BASKETBALL

WVU ATHLETIC COMMUNICATIONS PO Box 877 | Morgantown, WV 26507-0877 304.293.2821

WWWSPORTS.com

2016-17 Schedule/Results

Date	Opponent	Television	Time/Results
N11	Mount St. Mary's	ROOT SPORTS	W/87-59
N14	Mississippi Valley State	ROOT SPORTS	W/107-66
N20	New Hampshire &	ROOT SPORTS	W/100-41
N24	vs. Illinois ^	ESPNU	2:30 p.m.
N25	vs. Florida St. or Temple ^	ESPN2 or ESPNU	12:30/3:00 p.m.
N28	Manhattan &	ROOT SPORTS	7:00 p.m.
D3	at Virginia	ESPNU	2:00 p.m.
D7	vs. Western Carolina #	ROOT SPORTS	7:00 p.m.
D10	VMI	ROOT SPORTS	2:00 p.m.
D17	UMKC	ROOT SPORTS	2:00 p.m.
D20	Radford	Nextar	7:00 p.m.
D23	Northern Kentucky	ROOT SPORTS	4:00 p.m.
D30	at Oklahoma State *	ESPN2	4:00 p.m.
J3	at Texas Tech *	ESPNEWS	9:15 p.m.
J7	TCU *	ESPNU	1:00 p.m.
J10	Baylor *	ESPN2	7:00 p.m.
J14	at Texas *	ESPN or ESPN2	4:00 p.m.
J18	Oklahoma *	ESPN2	7:00 p.m.
J21	at Kansas State *	ESPN2	6:00 p.m.
J24	Kansas *	ESPN2	7:00 p.m.
J28	Texas A&M S	ESPN	Noon
J31	at Iowa State *	ESPN2	9:00 p.m.
F4	Oklahoma State *	ESPNU	5:00 p.m.
F8	at Oklahoma *	ESPN2	9:00 p.m.
FII	Kansas State *	ESPN or ESPN2	Noon
F13	at Kansas *	ESPN	9:00 p.m.
F18	Texas Tech *	ESPN or ESPN2	2:00 p.m.
F20	Texas *	ESPN	9:00 p.m.
F25	at TCU *	ESPN or ESPN2	Noon/2:00 p.m.
F27	at Baylor *	ESPNU	7:00 p.m.
M3	lowa State *	ESPN2	7:00 p.m.
M8-11	Phillips 66 Big 12 Champ.	ESPN/ESPN2/ESPN	U TBA

& NIT Season Tip-Off, Morgantown, W.Va. ^ NIT Season Tip-Off, Bardays Center, Brooklyn, N.Y.

- # Charleston W Va
- s SEC/Big Challenge
- * Big 12 Conference game
- All Times Eastern

WVU Athletic Communications

Asst. Athletic Director/Comn	nunicationsBryan Messerly
Email	bryan.messerly@mail.wvu.edu
Phone	
Twitter	@wvusidmess/@wvuhoops
Web	WVUsports.com





Game 4 - Illinois

DATE: Thursday, November 24, 2016 LOCATION: Bardays Center (18,103) in Brooklyn, N.Y. TIPOFF: 2:30 p.m. ET SERIES: Illinois leads 3:1 TV: ESPNU (Rich Hollenberg and Len Elmore)

TV: ESPNU (Rich Hollenberg and Len Elmore) RADIO: Mountaineer Sports Network from IMG (Tony Caridi & Jay Jacobs) - Sirius/XM 84 OFFICIALS: Announced on game day

No. 19/17 West Virginia Mountaineers (3-0)

Illinois Fighting Illini (4-1)

•

•

big12sports.com

No. 19/17 West Virginia Travels to New York for NIT Season Tip-Off

- West Virginia and Illinois will meet for the fifth time in school history and for the first time in 50 years.
- WVU is 246-164 all-time in tournaments. Last year, WVU won the Las Vegas Invitational and won the Puerto Rico Tip-Off in 2014.
- WVU was in the Preseason NIT in 1992 and in 1986. WVU lost at No. 4 Kentucky in 1992 and defeated No. 10 Auburn before losing to St. John's in the 1986 Preseason NIT in Hartford, Connecticut.
- Bob Huggins is in ninth place all-time on the NCAA Division I winningest coaches list. His record now stands at 794-321 in his 35th season as a head coach. Huggins needs 12 wins to tie Eddie Sutton for eighth place all-time.
- Huggins is the third-winningest active Division I coach behind Mike Krzyzewski and Jim Boeheim.
- Bob Huggins has 27 20-win seasons and 16 25-win seasons in 34 seasons as a head coach.
 - Bob Huggins has wins over 34 ranked teams at WVU, including 12 wins over Top 10 teams.
- WVU leads the country in steals per game (13.7), turnover margin (15.7) and turnovers forced (27.0).
- Jevon Carter leads the Big 12 Conference in steals, while Nathan Adrian leads the league in offensive rebounds.
- West Virginia is 106-30 in the WVU Coliseum under Bob Huggins, including a 55-26 mark in league games.
- WVU is 515-150 (.777) all-time at the WVU Coliseum and 147-36 at the WVU Coliseum in the last 13 seasons.
- WVU's average margin of victory at home last year was +22.4. WVU averaged 83.3 points per game at home last year.
- Under Bob Huggins in the WVU Coliseum, WVU is averaging 79.0 ppg while holding its opponents to 61.9 ppg.
- West Virginia is 93-25 in non-conference regular season games under Bob Huggins, including a 51-4 mark at home.
- West Virginia is 85-6 at home against non-conference teams in the last 14 years, including 66 of its last 70.
- West Virginia is 124-31 against non-conference teams in regular season games in the last 13 seasons.
- WVU has won 109 of its last 137 non-conference games and 114 of its last 143 non-league contests (includes postseason).
- West Virginia has won 139 of its last 170 games against unranked teams, including 72 of its last 81 at the Coliseum.
- West Virginia made its 27th appearance in the NCAA Championship last season, dating back to 1955.
- WVU finished in second place in the Big 12 Conference regular season and postseason tournament.
- Last season, WVU made its seventh NCAA apperance in the last nine years and ninth appearance in the last 12 seasons.
- WVU has made 12 postseason appearances in the last 13 years, including the NCAA Final Four in 2010.
- WVU led the country last year with its bench averaging 33.3 ppg.
- WVU's bench has scored 30 or more in 24 of the last 30 games. This year's team is averaging 49.7 points from the bench.
- WVU shot 40 percent or better in 25 games last season, including eight games of 50 percent or higher.
- WVU forced 30 or more turnovers in three games last season. WVU had at least seven steals in all but six games and forced 14 or more turnovers in all but five games.
- The Mountaineers have been ranked 63 weeks in the AP poll under Bob Huggins, including 25 weeks in the AP Top 10. Huggins has had WVU ranked more weeks than any other coach in school history. Fred Schaus (1954-60) had WVU ranked for 60 weeks during his career.
- Dating back to last year, WVU has been ranked for 19 consecutive weeks in the AP poll and 36 of the last 39 weeks in the AP rankings.
- West Virginia has been ranked 83 weeks since Jan. 3, 2005 in the AP poll, and 196 weeks total in school history.
- The Mountaineers have won 44 of their last 45 games when holding opponents to 69 points or less.
- WVU outrebounded its opponents on the offensive glass 575 to 312 in 2014-15 and 558 to 306 last season.
- This season, WVU has forced 81 turnovers and grabbed 47 offensive rebounds in three games.
- West Virginia has made at least one 3-point field goal in 561 consecutive games.
 - West Virginia has allowed its opponent to shoot 50 percent or better only 54 times under Bob Huggins (314 games).
- WVU is 165-30 under Huggins when holding opponents to 69 points or less. WVU has won 54 of its last 56 and 10 of its last 121 games when holding opponents under 69 points.
- West Virginia is 56-3 under Bob Huggins when shooting 50 percent or better from the field.
- West Virginia is 158-27 under Bob Huggins when leading at halftime.
- West Virginia is 166-16 under Bob Huggins when leading by 10 or more points in a game.
- West Virginia is 140-10 under Bob Huggins when posting a higher shooting percentage than its opponent.
 - The Mountaineers are 149-26 under Bob Huggins when scoring 70 or more points in a game.
 - West Virginia is 152-35 under Bob Huggins when outrebounding its opponent.
- WVU is 6-1 all-time on Nov. 24 and 99-26 all-time in the month of November.

Bob Huggins

- Huggins is WVU's 21st head basketball coach. .
- Huggins is a Morgantown native and a 1977 graduate of • West Virginia University.
- Huggins has won 794 games in 35 seasons as a head . coach.
- Huggins ranks third in total victories among active . Division I head coaches.
- Huggins ranks ninth among the NCAA's all time winningest coaches.
- Huggins' teams have participated in postseason play in 30 of 34 seasons, including 22 NCAA Tournaments.
- His squads have won 20 or more games in all but seven of his 34 campaigns, including 30 or more twice.
- Huggins averages 23.3 victories a season. .
- Huggins has made two NCAA Final Fours and four NCAA Elite Eight appearances.
- Huggins has been named national coach of the year six times
- Huggins' teams have finished in the Top 10 final rankings . nine times.
- Huggins has coached 12 All-Americans and 64 allconference selections.
- Huggins has coached 18 NBA draft picks, including six first . round selections and four lottery picks.
- Huggins has won 13 conference regular season titles.
- Huggins has won 10 conference tournament titles.
- Huggins has led West Virginia to seven NCAA Tournament appearances.

Year-Bv-Year

	ioui D	, ioui	
Year	School	Position	Record
1977-78	West Virginia	Grad. Assistant	12-16
1978-79	Ohio State (NIT)	Assistant Coach	19-12
1979-80	Ohio State (NCAA)	Assistant Coach	21-8
1980-81	Walsh College	Head Coach	14-16
1981-82	Walsh College (NAIA)	Head Coach	23-9
1982-83	Walsh College (NAIA)	Head Coach	34-1
1983-84	UCF	Assistant Coach	15-13
1984-85	Akron	Head Coach	12-14
1985-86	Akron (NCAA)	Head Coach	22-8
1986-87	Akron (NIT)	Head Coach	21-9
1987-88	Akron	Head Coach	21-7
1988-89	Akron (NIT)	Head Coach	21-8
1989-90	Cincinnati (NIT)	Head Coach	20-14
1990-91	Cincinnati (NIT)	Head Coach	18-12
1991-92	Cincinnati (NCAA)	Head Coach	29-5
1992-93	Cincinnati (NCAA)	Head Coach	27-5
1993-94	Cincinnati (NCAA)	Head Coach	22-10
1994-95	Cincinnati (NCAA)	Head Coach	23-11
1995-96	Cincinnati (NCAA)	Head Coach	28-5
1996-97	Cincinnati (NCAA)	Head Coach	26-8
1997-98	Cincinnati (NCAA)	Head Coach	27-6
1998-99	Cincinnati (NCAA)	Head Coach	27-6
1999-00	Cincinnati (NCAA)	Head Coach	29-4
2000-01	Cincinnati (NCAA)	Head Coach	25-10
2001-02	Cincinnati (NCAA)	Head Coach	31-4
2002-03	Cincinnati (NCAA)	Head Coach	17-12
2003-04	Cincinnati (NCAA)	Head Coach	25-7
2004-05	Cincinnati (NCAA)	Head Coach	25-8
2006-07	Kansas State (NIT)	Head Coach	23-12
2007-08	West Virginia (NCAA)	Head Coach	26-11
2008-09	West Virginia (NCAA)	Head Coach	23-12
2009-10	West Virginia (NCAA)	Head Coach	31-7
2010-11	West Virginia (NCAA)	Head Coach	21-12
2011-12	West Virginia (NCAA)	Head Coach	19-14
2012-13	West Virginia	Head Coach	13-19
2013-14	West Virginia (NIT)	Head Coach	17-16
2014-15	West Virginia (NCAA)	Head Coach	25-10
2015-16	West Virginia (NCAA)	Head Coach	26-9
2016-17	West Virginia	Head Coach	3-0
Overall	35th Season		794-321

Bv The Numbers

2 - Appearances in the NCAA Final Four (1992, 2010)

3 - Times earning the Ray Meyer Award as the Conference USA Coach of the Year (1997-98, 1998-99, 1999-00); also named the Conference USA Coach of the Decade

4 - Appearances in the NCAA Elite Eight (1992, 1993, 1996, 2010)

5 - Conference Players of the Year (Danny Fortson - 1996 and 1997; Kenyon Martin - 2000; Steve Logan 2001 and 2002)

6 - Times named National Coach of the Year (1991-92 - Hoop Scoop, 1992-93 - Playboy, 1997-98 - Basketball Times, 1999-2000 - The Sporting News, 2001-02 - ESPN.com, 2014-15 - Jim Phelan Award)

7 - Number of NCAA appearances at West Virginia (2008, 2009, 2010, 2011, 2012, 2015, 2016)

9 - Top-10 final poll rankings

10 - Conference tournament titles

12 - Number of All-Americans in coaching tenure (Bobby Brannan - 1998, Da'Sean Butler - 2010, Danny Fortson 1995-1997, DerMarr Johnson - 2000, Kevin Jones - 2012, Steve Logan - 2001-2002, Kenyon Martin - 1999-2000, Pete Mickeal - 2000, Ruben Patterson - 1998, Juwan Staten - 2015, Nick Van Exel - 1993, Dontonio Wingfield · 1994)

13 - Conference regular season titles

14 - Consecutive NCAA Tournament appearances at Cincinnati (1992-2005

18 - NBA Draft picks, including six first round selections and four lottery picks (Marcel Boyce - 1987; Corie Blount and Nick Van Exel - 1993; Dontonio Wingfield - 1994; Danny Fortson - 1997; Ruben Patterson - 1998; Melyin Levett - 1999; Kenyon Martin, DerMarr Johnson and Pete Mickeal - 2000; Kenny Satterfield - 2001; Steve Logan - 2002; Jason Maxiell - 2005; James White - 2006; Joe Alexander - 2008; Bill Walker - 2008; Da Sean Butler and Devin Ebanks - 2010)

22 - NCAA Tournament appearances

27 - Number of 20-win seasons in his 34 years as a head coach, including 16 seasons of 25 wins or more

30 - Postseason appearances; 22 NCAA appearances, six NIT appearances (two at Akron; two at Cincinnati; one at Kansas State; one at West Virginia) and two NAIA

64 - All-Conference selections in Division I (43 at Cincinnati; three at Akron; two at Kansas State; 16 at West Virginia)

WINNINGEST ALL-TIME DIVISION I Men's basketball coaches							
	Coach	Wins					
1.	Mike Krzyzewski	1.047					
2.		902					
3.	Jim Boeheim	891					
4.	Dean Smith	879					
5.	Adolph Rupp	876					
6.	Jim Calhoun	873					
7.	Jim Phelan	830					
8.	Eddie Sutton	806					
9.	Bob Huggins	794					
10.	Roy Williams	788					
11.	Lefty Driesell	786					
12.	Lute Olson	780					
13.	Lou Henson	779					
14.	Rollie Massimino	763					
15.	Ed Diddle	759					
16.	Henry Iba	755					
17.	Rick Pitino	748					
18.	Bo Ryan	747					
19.	Phog Allen	746					
20.	John Chaney	741					

Milestone Wins

91-59

65-56

79-69 102-77

69-56

80-54 81-60

90-53

81-52 74-65

90-52

95-43

77-54

63-62

70-68

83-69

1 - at Oberlin (11/22/80) 50 - vs. Mercyhurst (1/6/83) 100 - vs. Tennessee Tech (2/10/86) 150 - vs. Stephen F. Austin (12/3/88) 200 - vs. Xavier (1/30/91) 250 - vs. DePaul (1/30/93) 300 - at Dayton (1/26/95) 350 - vs. DePaul (2/1/97) 400 - vs. UNC Wilmington (12/30/98) 450 - vs. Youngstown State (12/20/00) 500 - vs. Boston University (3/15/02) 550 - vs. Jackson State (12/20/04) 600 - at Canisius (12/22/07) 650 - vs. Marguette (12/29/09) 700 - ws. Marguette (12/29/09)

R	v School	ī

School	Tenure	Won	Lost	Pct.	
Walsh	3 years	71	26	.732	
Akron	5 years	97	46	.678	
Cincinnati	16 years	399	127	.759	
Kansas State	1 year	23	12	.657	
West Virginia	10 years	204	110	.650	

Coaching Honors

2014-15 Season Big 12 Coach of the Year National Coach of the Year (Jim Phelan Award) West Virginia State Sportswriters Coach of the Year NABC District 8 Coach of the Year 2009-10 Season West Virginia State Sportswriters Coach of the Year Big East Tournament Champions 2008-09 Season West Virginia State Sportswriters Coach of the Year 2007-08 Season West Virginia State Sportswriters Coach of the Year 2006-07 Season USBWA District VI Coach of the Year Big 12 Coach of the Year by the Kansas City Star 2004-05 Season Conference USA Coach of the Decade 2003-04 Season Conference USA Regular Season Champions Conference USA Tournament Champions 2001-02 Season Conference USA Regular Season Champions Conference USA Tournament Champions National Coach of the Year (ESPN.com) 2000-01 Season Conference USA Regular Season Champions 1999-00 Season Conference USA Regular Season Champions Conference USA Coach of the Year Ohio College Coach of the Year National Coach of the Year (The Sporting News) 1998-99 Season Conference USA Regular Season Champions Conference USA Coach of the Year 1997-98 Season Conference USA Regular Season Champions Conference USA Tournament Champions Conference USA Coach of the Year National Coach of the Year (Basketball Times) 1996-97 Season Conference USA Regular Season Champions 1995-96 Season Conference USA Regular Season Champions Conference USA Tournament Champions Mideast Coach of the Year (Basketball Times) Ohio College Coach of the Year 1994-95 Season Great Midwest Tournament Champions 1993-94 Season Great Midwest Tournament Champions 1992-93 Season Great Midwest Conference Season Champions Great Midwest Tournament Champions Great Midwest Conference Coach of the Year National Coach of the Year (Playboy) 1991-92 Season Great Midwest Conference Season Champions Great Midwest Tournament Champions Great Midwest Conference Coach of the Year District 4 Coach of the Year (USBWA) Ohio College Coach of the Year Midwest Coach of the Year (Basketball Times) National Co-Coach of the Year (Hoop Scoop) 1989-90 Season Metro Conference Coach of the Year 1985-86 Season Ohio Valley Conference Champions Ohio Valley Coach of the Year 1984-85 Season Ohio Valley Coach of the Year 1982-83 Season Mid-Ohio Conference Champions NAIA District Champions Mid-Ohio Conference Coach of the Year NAIA District 22, NAIA Area 6 Coach of the Year

1981-82 Season

Mid-Ohio Conference Champions Mid-Ohio Conference Coach of the Year

NAIA District 22 Coach of the Year

(Y) @WVUHoops #HailWV



First career double-double vs. Miss. Valley St.

Pennsylvania Class A State Player of the Year

Has started every game he has played in

Preseason All-Big 12 Honorable Mention Had 98 assists and 53 steals off bench last year

Notes

Probable Mountaineer Starters

No.	Name	Pos.	Ht.	Wt.	CI.	Statistics
11	Nathan Adrian	F	6-9	235	Sr.	13.3 ppg, 8.0 rpg
23	Esa Ahmad	F	6-8	225	So.	10.7 ppg, 5.3 rpg
50	Sagaba Konate	F	6-8	250	Fr.	7.0 ppg, 4.3 rpg
2	Jevon Carter	G	6-2	200	Jr.	10.7 ppg, 2.0 rpg
12	Tarik Phillip	G	6-3	195	Sr.	9.3 ppg, 4.3 rpg

Mountaineers Off The Bench

No.	Name	Pos.	Ht.	Wt.	CI.	Statistics	
15	Lamont West	F	6-8	215	r-Fr.	10.7 ppg, 3.7 rpg	
0	Teyvon Myers	G	6-2	185	Sr.	10.3 ppg, 2.7 rpg	
20	Brandon Watkins	F	6-9	225	Sr.	8.5 ppg, 7.5 rpg	
3	James Bolden	G	6-0	160	r-Fr.	5.7 ppg, 1.7 rpg	
45	Elijah Macon	F	6-9	240	Jr.	5.5 ppg, 2.0 rpg	
14	Chase Harler	G	6-3	200	Fr.	4.3 ppg, 1.0 rpg	
25	Maciej Bender	F	6-10	240	Fr.	4.0 ppg, 1.0 rpg	
13	James Long	G	5-11	180	Sr.	2.0 ppg, 0.0 rpg	
21	Logan Routt	F	6-11	250	r-Fr.	1.0 ppg, 1.0 rpg	
4	Daxter Miles Jr.	G	6-3	200	Jr.	0.0 ppg, 0.0 rpg	

Notes Redshirted last season Career-high 12 points vs. Miss. Valley State Had nine points, eight boards in the opener Returning from ACL injury Shot 52.6 percent from the field last season Two-time W.Va. State Player of the Year Played for Poland in U20 European Champ. Walk-on from West Virginia Redshirted last season

Preseason All-Big 12 Honorable Mention

Probable Illinois Starters

No.	Name	Pos.	Ht.	Wt.	CI.	Statistics
43	Michael Finke	F	6-10	230	So.	12.4 ppg, 7.4 rpg
22	Maverick Morgan	С	6-10	245	Sr.	10.4 ppg, 2.4 rpg
1	Jaylon Tate	G	6-3	170	Sr.	6.6 ppg, 1.6 rpg
13	Tracy Abrams	G	6-2	185	Sr.	12.8 ppg, 3.2 rpg
21	Malcolm Hill	G	6-6	225	Sr.	20.6 ppg, 7.8 rpg

Scouting Illinois

- Illinois is 4-1 overall following a 84-80 overtime loss at home to Winthrop on Monday.
- The Fighting Illini have wins over Southeast Missouri (81-62), Northern Kentucky (79-64), McKendree (112-65) and Detroit Mercy (89-69).
- John Groce is 81-62 in his fifth season at Illinois. His career record stands at 166-118 in his ninth year as a head coach.

Series Record Against Illinois

- This will be the fifth meeting between West Virginia and Illinois, and the first meeting in 50 years.
- The last game was played on Dec. 10, 1966, a 90-88 WVU win in Morgantown.
- The other three meetings were Illinois wins: 96-86 at Illinois on Dec. 11, 1965, 92-86 in the Los Angeles Classic on Dec. 26, 1963 and 92-74 on Dec. 29, 1962 in the Holiday Festival in New York.
- Bob Huggins is 0-2 all-time against Illinois. Huggins' Cincinnati team lost to Illinois in the second round of the 2004 NCAA Tournament, 92-68, then fell to No. 1 Illinois the following season in the finals of the Las Vegas Holiday Classic, 67-45.
- WVU is 151-123 all-time against current members of the Big Ten Conference.
- WVU is 0-2 in the Bardays Center. WVU fell to Michigan in 2012 and Stephen F. Austin in last year's NCAA Tournament.

WVU Basketball Tradition

- This is the 108th season and 114th year overall for West Virginia basketball, which began in 1903.
- The Mountaineers own a 1,705-1,059 all-time record in intercollegiate basketball competition, ranking the Mountaineers 23rd in wins among all Division I schools.
- WVU has earned 27 NCAA berths and 16 NIT trips since 1941, and has finished in the Top 25 19 times, including an amazing nine straight years from 1955-63.
- In the past 12 years, WVU has reached the NCAA Sweet 16 in 2015, NIT First Round in 2014, NCAA Second Round in 2012, NCAA Third Round in 2011, the NCAA Final Four in 2010, made the NCAA Tournament in 2009, reached the NCAA Sweet 16 in 2008, won the NIT in 2007, reached the NCAA Sweet 16 in 2006 and made it to the NCAA Elite Eight in 2005.
- In 1958, the Mountaineers finished the regular season ranked No. 1 in both polls and in 1959, West Virginia, led by All-America guard Jerry West, lost in the NCAA finals to California.
- West Virginia has had 11 first team All-Americans, headlined by West, who went on to become one of basketball's all-time greats with the NBA's Los Angeles Lakers.
- Most recently, Juwan Staten was named to the Lute Olson All-America team in 2015, Da'Sean Butler earned All-America first team honors in 2010 by John Wooden and *Basketball Times* and Kevin Jones earned All-America first team honors in 2012 by John Wooden.
- Besides West, some of basketball's biggest names have been affiliated with the Old Gold & Blue, including former Lakers coach and general manager Fred Schaus, former NBA President of Basketball Operations Rod Thorn and former Utah Jazz broadcaster and NBA Hall of Famer "Hot Rod" Hundley.
- West Virginia has played in four different home venues: the ROTC Armory (1903-15), The Ark (1916-27), Stansbury Hall (1928-69) and the WVU Coliseum (1970-present). When the WVU Coliseum was dosed due to asbestos removal during the 1999-2000 season, WVU played home games in Charleston, Wheeling and Fairmont.

When West Virginia ...

Plays a home game: 3-0 Plays a road game: 0-0 Plays a game at a neutral site: 0-0 Plays a Big 12 game: 0-0 Plays a non-conference game: 3-0

Plays on Sunday: 1-0 Plays on Monday: 1-0 Plays on Tuesday: 0-0 Plays on Wednesday: 0-0 Plays on Friday: 1-0 Plays on Friday: 1-0 Plays on Saturday: 0-0

Wears white uniforms: 3-0 Wears blue uniforms: 0-0 Wears gold uniforms: 0-0 Wears black uniforms: 0-0

Wins the tipoff: 2-0 Is ahead at halftime: 3-0 Is behind at halftime: 0-0 Is tied at halftime: 0-0 Plays an overtime game: 0-0 Leads by 10 or more points: 3-0 Trails by 10 or more points: 0-0 Leads entering the final minute: 3-0 Is behind entering the final minute: 0-0 Is tied entering the final minute: 0-0

Shoots 50% or better from the field: 1:0 Shoots less than 50% from the field: 2:0 Allows the opponent to shoot 50% or better: 0:0 Holds the opponent to less than 50%: 3:0 Outshoots the opponent: 3:0

Outrebounds the opponent: 2-0 Is outrebounded by the opponent: 0-0 Has the same number of rebounds as the opponent: 1-0 Outscores the opponent in bench scoring: 3-0 Is outscored by the opponent's bench: 0-0 Scores the same as the opponent's bench: 0-0

Shoots more free throws than the opponent: 2·0 Shoots fewer free throws than the opponent: 1·0 Shoots the same number of free throws as the opponent: 0·0 Commits more fouls than the opponent: 1·0 Commits fewer fouls than the opponent: 2·0 Has more turnovers than the opponent: 0·0 Has fewer turnovers than the opponent: 3·0 Has the same number of turnovers as the opponent: 0·0

Scores less than 60 points: 0-0 Scores 60-69 points: 0-0 Scores 70-79 points: 0-0 Scores 80 or more points: 3-0 Allows the opponent less than 60 points: 2-0 Allows the opponent 60-69 points: 1-0 Allows the opponent 70-79 points: 0-0 Allows the opponent more than 80 points: 0-0

West Virginia In Its 3 Wins/O Losses

WVU's field goal percentage: 50.5/ WVU's free throw percentage: 62.0/ WVU's 3 point field goal percentage: 40.0/ WVU's offensive rebounds/game: 23.7/ WVU's rebounds/game: 43.3/ WVU's rebound margin/game: 16.7/ WVU's rebound margin/game: 18.7/ WVU's rebound margin/game: 18.7/ WVU's peints/game: 21.7/ WVU's points/game: 21.7/ Opponent's field goal percentage: 35.7/ Opponent's field goal percentage: 35.7/ Opponent's turnovers/game: 25.3/ Opponent's free throw attempts/game: 19.7/

Wins are first, followed by losses



🞯 @WVUHoops

Double-Figure Scoring Games/2016-17

Nathan Adrian	3
Jevon Carter	3
Esa Ahmad	2
Teyvon Myers	2
Lamont West	2
Sagaba Konate	.1
Tarik Phillin	1

Career Double-Figure Scoring Games

Daxter Miles Jr	
Jevon Carter	
Tarik Phillip	
Nathan Adrian	
Brandon Watkins	
Elijah Macon	
Esa Ahmad	
Teyvon Myers	
Lamont West	
Sagaba Konate	
22200	

20-Point Games/2016-17

None

Career 20-Point Games

Jevon Carter	5
Daxter Miles Jr.	2
Tarik Phillip	-
	· •

Double-Figure Rebounding Games/2016-17

1	vuu	iu	 Au	nui		 ••••	•••	 ••••	••••	 	••••	 •••••
	-		-		i.							

cureer bouble righte nebounding oumes	
Nathan Adrian	
Brandon Watkins	

Double-Doubles/2016-17

Elijah Macon.

Nathan Adrian

Caroor Doublo-Doublos

Caleel Doable-Doables
Brandon Watkins
Elijah Macon
Nathan Adrian

Record Book

Career WVU Wins		
Player	Years	Wins
Gale Catlett	1979-2002	439
Bob Huggins	2008-	204
Francis Stadsvold	1920-33	149
Fred Schaus	1955-60	146
John Beilein	2003-07	104
George King	1961-65	102
Lee Patton	1946-50	91
Red Brown	1951-54	72
Bucky Waters	1966-69	69

Pronunciation Guide

riist indilles	
Elijah	uh-LIE-juh
Esa	É-sa
Jevon	Je-vohr
Lamont	luh-MAANT
Maciej	
Sagaba	
Tarik	
Last Namos	

Last Numes	
Ahmad	AAh-muhd
Konate	Kuh-NUH-teh
Routt	Route
nouttiment	

For Openers

- WVU now owns a 93-15 all-time record in season openers, including a 99-9 record in home openers.
- The last time WVU dropped a season-opening home game was against Robert Morris to start the 1989-90 season.

Winning Non-Conference Mark

- West Virginia has posted a winning non-conference mark for 24 consecutive seasons.
- West Virginia is 124-31 against non-conference teams in regular season games in the last 13 seasons.
- The last time WVU did not post a winning non-league record was 1990-91, when WVU went 4-4 outside of conference play.
- WVU is 93-25 in non-conference games under Bob Huggins.
- WVU has finished with one loss during non-conference play in seven different seasons. They were: 1981-82 when West Virginia went 11-1 out of the Atlantic 10, 1957-58 when WVU lost only to Duke in going 11-1, 1996-97 when the Mountainers were 7-1, losing the season opener at Minnesota, 2004-05 when WVU went 10-1 outside the Big East, 2006-07 when the Mountaineers went 12-1 with their only loss to Arkansas, 2009-10 when WVU was 11-1 with its only loss at Purdue and 2014-15 when the Mountaineers had a one point home loss to LSU, finishing 12-1.
- WVU has had one perfect non-conference regular season, 10-0, in 1997-98.

Year	Non-Conference Records Since 1990 (Regular season games only) Conference	Record
	Atlantic 10	
	Atlantic 10	
	Atlantic 10	
	Atlantic 10.	
	Big East	
	Big East	
	Big East	
	Big East	
	Big East	
	Big East	
	Big East	
	Big East	
	Big 12	

In The Rankings

- West Virginia is ranked No. 19 in the Associated Press poll and No. 17 in the latest USA Today Coaches poll.
- The Mountaineers began the season No. 20 in the AP poll and No. 18 in the USA Today Coaches poll.
- The Mountaineers were ranked as high as No. 6 in the AP poll and No. 7 in the USA Today poll on Jan. 18 last season and finished No. 8 in the Associated Press poll.
- The Mountaineers have been ranked 63 weeks in the AP poll under Bob Huggins, induding 25 weeks in the AP Top 10.
- West Virginia has been ranked 83 weeks since Jan. 3, 2005 in the AP poll, and 196 weeks total in school history.
- WVU has been ranked in 39 consecutive USA Today polls and 19 straight weeks in the AP poll.
- WVU was No. 6 in the final AP poll in 2010, its highest final ranking since a No. 5 ranking in 1959-60.
- In 2010, WVU was ranked in the Top 10 for nine straight weeks the most consecutive weeks in the Top 10 since 1960.

Against Ranked Teams

- The Kansas game marked the 291st time in school history WVU played a team ranked in the AP Top 25.
- Bob Huggins has 34 wins over ranked teams at WVU: No. 1 Kansas, No. 6 Oklahoma, No. 13 Iowa State, No. 15 Baylor, No. 17 Iowa State and No. 19 Baylor (2015-16), No. 8 Kansas, No. 12 Maryland, No. 17 UConn, No. 18 Oklahoma and No. 22 Oklahoma State (2014-15), No. 8 Kansas, No. 21 Oklahoma and No. 11 Iowa State (2013-14), No. 9 Georgetown (2011-12), No. 8 Notre Dame, No. 8 Purdue, No. 11 Louisville, No. 13 Georgetown and No. 16 UConn (2010-11), No. 2 Kentucky, No. 9 Villanova, No. 15 Ole Miss, No. 19 Georgetown, No. 21 Ohio St., No. 22 Georgetown and No. 22 Pitt (2009-10), No. 2 Pitt, No. 12 Georgetown, No. 13 Villanova and No. 15 Ohio St. (2008-09) and No. 9 Duke, No. 10 Marquette and No. 15 UConn (2007-08).
- WVU owns 90 wins over AP-ranked teams.
- Since 1995, the Mountaineers have played 178 nationally ranked teams. The school has played 291 total games
 against nationally-ranked competition. That means more than 60 percent of the games against the best teams
 in the country have come during the last 22 seasons.
- WVU has played 129 ranked teams since the start of the 2004-05 season, winning 48 of those games.
- Bob Huggins has faced 82 ranked teams during the regular season in nine years, the most in school history. Gale
 Catlett faced 66 ranked teams during the regular season in 24 years, while John Beilein faced 34 ranked teams during
 regular season play in five years.





Preseason Bits

- West Virginia was predicted to finish second in the Big 12 Conference preseason coaches' poll.
- Last year, the Mountaineers were predicted to finish sixth and finished second in the Big 12 regular season and conference tournament.
- In 11 of the last 14 seasons, the Mountaineers have finished higher than or equal to their preseason prediction.
- Junior guards Daxter Miles Jr. and Jevon Carter were named to the Preseason All-Big 12 Honorable Mention Team.

Academic Success

- Thirty-four of the last 35 seniors on the WVU men's basketball team have graduated on time or early since 2004.
- This year, Jevon Carter is a nominee for the Allstate NABC Good Works Team.
- In 2016, Jevon Carter and Daxter Miles Jr. were named to the Academic All-Big 12 Men's Basketball First Team. Nathan Adrian was named to the second team. Adrian earned first-team honors in 2015. Elijah Macon and Brandon Watkins were second-team honorees in 2015.
- Three members of the 2010-11 team earned their bachelor's and master's degrees while playing at WVU under Huggins: Joe Mazzulla, Cam Thoroughman and Jonnie West.
- Nathan Adrian and James Long are currently pursuing master's degrees at WVU.
- Last year, WVU had 13 players on the Garrett Ford Academic Honor Roll with a 3.0 GPA or better.
- In 2010, 2011 and 2016, WVU men's basketball was also recognized nationally for ranking in the top 10 percent nationally among men's basketball programs for the Academic Progress Rate (APR).
- In May 2016, WVU was recognized by the NCAA for a perfect four year APR score of 1,000.

More Team Assists

- Bob Huggins has posted 38 conference road victories in nine seasons at WVU, including six Big 12 road wins last season and four Big 12 road wins two years ago.
- West Virginia is 93-69 under Bob Huggins in conference regular season games.
- Bob Huggins is 48-39 in Big 12 Conference games. He is 38-33 at WVU, and was 10-6 at Kansas State in 2006-07.
- Bob Huggins has made 22 Division I NCAA Tournament appearances.
- West Virginia made its 27th appearance in the NCAA Championship in 2015-16.
- WVU has reached the Sweet 16 in six of its last 11 NCAA appearances: (2015, 2010, 2008, 2006, 2005 and 1998).
- West Virginia's basketball staff has 65 years of Division I head coaching experience.

Player Assists

- Nathan Adrian: Has appeared in 106 career games with 41 starts ... first career double-double with 15 points and 14 rebounds vs. Miss. Valley St. ... shot 16-for-31 from 3 in the last 16 games of 2015-16 ... team-high 13 points against Mount St. Mary's in the season opener ... pursuing a master's degree in sport management.
- **Esa Ahmad:** Has started every game he has played in (37 starts) ... named Player of the Year for the Northeast Lakes District and by the Associated Press for Division I in Ohio for two consecutive years ... 14 points vs. New Hampshire.
- **Maciej Bender:** Signed with WVU during the November 2015 signing period ... played for Poland at the U20 European Championships in 2016 .. was invited to the Poland Senior National Team training camp and was the youngest player invited to the camp ... had nine points against Miss. Valley State.
- James Bolden: Three-time selection to the Kentucky All-State Basketball Team ... suffered a torn ACL in September 2015 and missed entire freshman season ... scored six points against Mount St. Mary's in his first collegiate game.
- Jevon Carter: Big 12 All-Defensive Team (15 & 16) ... 2016 Preseason All-Big 12 Honorable Mention ... Academic All-Big 12 Men's Basketball First Team ... started all 35 games at point guard as a sophomore ... led the team with 114 assists and 59 steals ... finished fourth in the Big 12 in steals per game ... leads the Big 12 in steals this season.
- Chase Harler: Signed with West Virginia during the 2015 November signing period ... two-time West Virginia Gatorade Boys Basketball Player of the Year ... three-time West Virginia First Team All-State selection ... nine points vs. New Hamp.
- Sagaba Konate: Signed with West Virginia during the 2015 November signing period ... Pennsylvania Class A State Player of the Year ... came to the United States prior to his junior year of high school ... scored 11 points and had six rebounds against Mount St. Mary's in his first collegiate game ... made first collegiate start against New Hampshire.
- James Long: Transfer from Wofford ... West Virginia native ... scored six points vs. New Hampshire.
- Elijah Macon: Career-high 18 points against Stetson ... first career double-double with 13 points and 10 rebounds against Bethune-Cookman ... shot 52.6 percent from the field last year ... has made four career starts.
- Daxter Miles Jr.: 31 games in double figures, including a career-high 23 points at Kansas as a freshman ... has started 65 of 67 games ... 2016 Preseason All-Big 12 Honorable Mention ... Academic All-Big 12 Men's Basketball First Team ... ranked 11th in the Big 12 in steals per game.
- **Teyvon Myers:** Leading scorer in junior college at 25.0 points per game on 45.4 percent shooting in 2014-15 ... started four games last season ... scored a career-high 12 points against Mississippi Valley State.
- Tarik Phillip: Had a career high 10 assists against Stetson last year ... has 98 assists and 53 steals off the bench ... had 20 points at Texas Tech, including scoring eight points in the final 58 seconds ... career high 22 points vs. Iowa State (6 of 8 from 3) ... eighth in the Big 12 in steals per game and 14th in the league in free throw percentage ... made first career start against Mount St. Mary's.
- Logan Routt: Tallied 1,089 career points at Cameron High ... All-State Class A First Team ... was a three-year starter at QB ... redshirted last season ... played in his first collegiate game against Mississippi Valley State ... two points vs. UNH.
- Brandon Watkins: Has appeared in 80 career games, making one start ... has battled injuries during his WVU career ... career-high 14 points vs. K-State (2015) ... missed first six games last season recovering from ACL surgery ... scored nine points and had eight rebounds against Mount St. Mary's in season opener.
- Lamont West: Averaged 17.8 pts and 7.7 rbs as a HS senior ... Class AAAAA Georgia All-State Honorable Mention honors ... redshirted last season ... scored seven points and had eight rebounds in his first collegiate game against Mount St. Mary's ... had 12 points against Mississippi Valley State and 13 points against New Hampshire.

 ,		
Player	Years	Points
Jerry West	1958-60	2,309
Rod Hundley	1955-57	2,180
Da'Sean Butler	2007-10	2,095
Wil Robinson	1970-72	1,850
Kevin Jones	2009-12	1,822
Greg Jones	1980-83	1,797
Rod Thorn	1961-63	1,785
Kevin Pittsnogle	2003-06	1,708
Lowes Moore	1976-80	1,696
Ron Williams	1966-68	1,687
Chris Brooks	1988-91	1,661
Pervires Greene	1991-94	1,655
Damian Owens	1995-98	1,616
Darryl Bryant	2009-12	1,590
Warren Baker	1973-76	1,556
Mark Workman	1950-52	1,553
Lester Rowe	1982-85	1,524
Dale Blaney	1982-86	1,520
Darryl Prue	1986-89	1,426
Alex Ruoff	2006-09	1,420
Ricky Robinson	1991-94	1,373
Russel Todd	1980-83	1,350
Tracy Shelton	1989-93	1,316
Maurice Robinson	1975-78	1,307
Steve Berger	1987-90	1,262
Juwan Staten	2013-15	1,260
Chris Leonard	1989-92	1,235
Marcus Goree	1997-00	1,183
Marsalis Basey	1991-94	1,168
Seldon Jefferson	1995-97	1,168
Chris Moss	1999-02	1,167
Jim McCormick	1961-63	1,156
Mike Boyd	1991-94	1,136
Devin Williams	2014-16	1,134
Eddie Becker	1952-54	1,127
Bob Smith	1957-59	1,127
Bob Hummell	1968-70	1,117
Herbie Brooks	1986-89	1,105
Tom Lowry	1962-64	1,104
Lloyd Sharrar	1956-58	1,101
Tyrone Sally	2002-05	1.092
Lionel Armstead	1999-02	1.083
Dave Reaser	1966-68	1.071
Johannes Herber	2003-06	1.069
Drew Schifino	2002-04	1.048
Lee Patrone	1959-61	1.028
Tony Robertson	1976-77	1.026
Fred Schaus	1947-49	1.009
Patrick Beilein	2003-06	1.001
Leland Byrd	1944-48	1.000

WVU's 1,000 Point Scorers

Latest NCAA Statistics

Scoring Offense7th
Scoring Defense 11th
Assists8th
Scoring Offense 7th Scoring Defense 1lth Assists 8th Field Goal Percentage 45th
Field Goal Percentage Defense
3-Point Field Goals Per Game
3-Point Field Goal Percentage
3-Point Field Goal Percentage Defense
Blocked Shots
StealsIst
Turnovers Per Game
Turnover MarginIst
Assist Turnover Ratio9th
Free Throw Attempts211th
Free Thows Made232nd
Free Throw Percentage
Total Steals10th
Offensive Rebounds22nd
Total Steals

Steals

Stears	
Jevon Carter	9th
Rebounds Per Game	
Nathan Adrian	133rd
Assist Turnover Ratio	
Nathan Adrian	
Offensive Rebounds Per Game	
Nathan Adrian	
Blocked Shots Per Game	
Sagaba Konate	69th
Assists Per Game	
Jevon Carter	
Nathan Adrian	





Associated Press Poll

	Accounting	11000	
Rank	Team	Points	Previous
1	Kentucky	1,494	2
2	Villanova	1,469	3
3	Indiana	1,348	6
4	North Carolina	1,319	5
5	Kansas	1,284	7
6	Duke	1,253	1
7	Virginia	1,126	8
8	Arizona	1,066	10
9	Xavier	1,039	11
10	Louisville	893	12
11	Gonzaga	816	14
12	Creighton	716	22
12	Oregon	716	4
14	UCLA	681	16
15	Saint Mary's	665	17
16	Wisconsin	623	9
17	Syracuse	576	18
18	Purdue	571	15
19	West Virginia	466	19
20	Baylor	326	NR
21	lowa State	283	20
22	Texas	237	23
23	Rhode Island	198	21
24	Michigan State	184	13
25	Florida State	89	NR

USA Today Coaches Poll

Rank	Team	Points	Previous
1	Kentucky	754	2
2	Villanova	725	3
3	Duke	658	1
4	North Carolina	654	6
5	Indiana	650	5
6	Kansas	600	8
6	Virginia	600	7
8	Xavier	545	10
9	Arizona	530	9
10	Louisville	470	12
11	Gonzaga	409	14
12	Oregon	390	4
13	UCLA	318	16
14	Wisconsin	306	11
15	Saint Mary's	301	17
16	Syracuse	288	18
17	West Virginia	284	19
18	Creighton	280	20
19	Purdue	254	15
20	Michigan State	227	13
21	Texas	146	21
22	lowa State	134	23
23	Maryland	94	24
24	Michigan	79	NR
25	Rhode Island	70	22

Tracking The Mountaineers

Speciality Stats (per game)

	WVU	Opponent
Points off Turnovers	35.7	8.0
Second Chance Points	14.0	9.3
Points in the Paint	38.7	20.7
Fast Break Points	6.7	7.3
Bench Points	49.7	25.7

Carter, Miles Jr. Earn All-Big 12 Honors

- Junior guards Jevon Carter and Daxter Miles Jr. were named to the Preseason All-Big 12 Honorable Mention team. The two Mountaineers were two of the 10 Big 12 Conference players earning preseason recognition.
- Carter started all 35 games a year ago and finished fourth in the Big 12 in steals and 11th in assists.
- Carter earned a spot on the All-Big 12 Defensive Team as a freshman and as a sophomore.
- Miles Jr. averaged 9.4 points per game, with 40 made 3-point field goals.
- He finished 11th in the Big 12 in steals per game a year ago.

WVU To Open 2017-18 Season in Germany

- West Virginia will open its 2017-18 basketball season in Germany against Texas A&M at Ramstein Air Base.
 The event is part of the Armed Forces Classic a series of Division Linen's basketball college games that are
- The event is part of the Armed Forces Classic a series of Division I men's basketball college games that are televised from United States military bases around Veteran's Day as a morale event for service members.
- WVU and Texas A&M will meet on Nov. 10, 2017, and it will be televised by ESPN.

WVU Coliseum Renovations

- The 46-year-old WVU Coliseum received a 23 million dollar facelift in 2016.
- The concession stands doubled from 21 points of sale in the past to 40 points of sale.
- The concourse level is adorned with new graphics, more color and easily recognizable signage to help fans to get to their seating locations more rapidly.
- Twelve new Daktronics LED boards have been added inside the inner bowl to add more color to the arena.
- Forty-three high definition television monitors have been added throughout the concourse.
- There have been 140 more toilets and three restrooms added in the concouse.
- As part of a private gift of 1.3 million, WVU's locker room and hallway received a signifant makover.
- Phase two of the Coliseum project will involve seating improvements to the arena's interior and will start at the condusion of the 2016-17 basketball season.

Huggins Announces Recruiting Clas

- Coach Bob Huggins inked five student-athletes to letters of intent during the November signing period.
- Teddy Allen, a 6-foot-5 wing from Mesa, Arizona, currently attends Boys Town High in Omaha, Nebraska.
- Derek Culver, a 6-foot-10 forward from Boardman, Ohio, currenty attends Warren G. Harding High.
- Wesley Harris, a 6-foot 8 forward from Jackson, Mississippi, currently attends Lawson State Community College in Birmingham, Alabama. He attended high school at Callaway High.
- D'Angelo Hunter, a 6-foot-7 wing from Louisville, Kentucky, currently attends Navarro College in Corsicana, Texas. He attended high school at Pleasure Ridge Park High.
- Brandon Knapper, a 6-foot-1 guard from South Charleston, West Virginia, currently attends Hargrave Military Academy in Chatham, Virginia. He attended high school at South Charleston High.



The Last Time ...

Team Scoring

West Virginia scored 100 or more points: 100 vs. New Hampshire (11/20/16) West Virginia scored 90 or more points: 100 vs. New Hampshire (11/20/16) West Virginia scored 50 or less points: 49 vs. Texas (1/20/16) West Virginia scored 40 or less points: 39 vs. Kentucky (3/26/15) West Virginia shot 60 percent or better from the floor: 61.0 (36-of-59) vs. Auburn (12/5/07) West Virginia shot 50 percent or better from the floor: 54.4 (37-of-68) vs. New Hampshire (11/20/16) West Virginia shot 70 percent or better from 3-point range: 70.0 (7-of-10) at TCU (2/9/13) West Virginia made 40 or more field goals: 41 vs. Mississippi Valley State (11/14/16) West Virginia made 45 or more field goals: 45 vs. Maryland Eastern Shore (11/27/07) West Virginia made 10 or more 3-pointers: 15 vs. New Hampshire (11/20/16) West Virginia made 15 or more 3-pointers: 15 vs. New Hampshire (11/20/16) West Virginia made 30 or more free throws: 33 vs. Kansas (1/12/16) Opponent scored 90 or more points: 91 by Kansas (3/2/13) Opponent scored 100 or more points: 105 by Wake Forest (3/19/05) Opponent scored less than 50 points: 41 by New Hampshire (11/20/16) Opponent scored less than 40 points: 39 by Duquesne (12/9/09) Opponent shot 60 percent or better from the floor: 62.8 (27-of-43) by Virginia (12/8/15) Opponent shot 50 percent or better from the floor: 52.1 (25-of-48) by Kansas (3/12/16) Opponent shot under 25 percent from the floor: 25.0 (13-of-52) by Bethune-Cookman (11/23/15) Opponent shot 60 percent or better from 3-point range: 60.0 (9-of-15) by Kansas (3/12/16) Opponent made 40 or more field goals: 40 by Massachusetts (1/27/95) Oppponent made 45 or more field goals: 46 by Notre Dame (1/25/78) Opponent made 10 or more 3-pointers: 11 by Oklahoma (3/11/16) Opponent made 15 or more 3-pointers: 15 by Villanova (1/8/06) Opponent made 30 or more free throws: 32 by Texas Tech (1/23/16)

Team Rebounding

West Virginia had 50 or more rebounds: 50 vs. TCU (2/13/16) West Virginia had 60 or more rebounds 62 vs. Loyola (12/2/13) Opponent had 50 or more rebounds: 51 by Kentucky (3/27/10)

Other Statistics

West Virginia had 20 or more assists: 24 vs. New Hampshire (11/20/16) West Virginia had 25 or more assists: 29 vs. Mississippi Valley State (11/14/16) Virginia had 10 or more steals: West 19 vs. New Hampshire (11/20/16) West Virginia had 15 or more steals: 19 vs. New Hampshire (11/20/16) Virginia had five or more blocked shots: 6 vs. Mississippi Valley State (11/14/16) West Virginia had 10 or more blocked shots: 10 vs. Oakland (12/19/12) West Virginia had 20 or more turnovers: 20 vs. Kansas (3/12/16) Opponent had 20 or more assists: 22 by Iowa State (2/26/14) Opponent had 25 or more assists: 29 by Kansas (3/2/13) Opponent had 10 or more steals: 16 by Stephen F. Austin (3/18/16) Opponent had 15 or more steals: 16 by Georgetown (1/12/03) Opponent had five or more blocked shots: 5 by Mount St. Mary's (11/11/16)

Opponent had 10 or more blocked shots: 10 by San Diego State (11/27/15) Opponent had 25 or more turnovers: 34 vs. New Hampshire (11/20/16)

National Rankings

West Virginia beat a Top 25 team at home: West Virginia 97, No. 17 Iowa State 87 (2/22/16) West Virginia beat a Top 10 team at home: West Virginia 74, No. 1 Kansas 63 (1/12/16) West Virginia beat a Top 5 team at home: West Virginia 74, No. 1 Kansas 63 (1/12/16) West Virginia beat a No. 1 team at home: West Virginia 74, No. 1 Kansas 63 (1/12/16) West Virginia beat a Top 25 team away from home: West Virginia 69, No. 6 Oklahoma 67 (3/11/16) West Virginia beat a Top 10 team away from home: West Virginia 69, No. 6 Oklahoma 67 (3/11/16) West Virginia beat a No. I team away from home: West Virginia 94, No. 1 Duke 90 (2/27/66), Charleston, W.Va. West Virginia was ranked in the AP Top 25: No. 19 on November 21, 2016 West Virginia was ranked in the AP Top 15: No. 8 on March 14, 2016 West Virginia was ranked in the AP Top 5: No. 5 on Feb. 8, 2010 West Virginia was ranked No. 1 by AP: March 11, 1958

Played An Overtime Game: West Virginia 87, Kansas State 83 (1/2/16) Played A Double-Overtime Game: West Virginia 87, Kansas State 83 (1/2/16) Played A Triple-Overtime Game:

Pitt 98, West Virginia 95 (2/12/10)

The Last Time ...

Individual Scoring West Virginia player scored 30 or more points: 31 by Devin Williams vs. Kansas (3/12/16) West Virginia player scored 35 or more points: 35 by Juwan Staten vs. Kansas State (2/1/14) West Virginia player scored 40 or more points: 43 by Da'Sean Butler vs. Villanova (2/13/09) West Virginia player made 15 or more field goals: 15 by Damian Owens vs. Dayton (11/30/97) West Virginia player made five or more 3-pointers: 6 by Jevon Carter vs. Oklahoma (3/11/16) West Virginia player made 10 or more free throws: 14 by Jaysean Paige vs. Kansas (1/12/16) Opponent player scored 30 or more points: 33 by Thomas Walkup of Stephen F. Austin (3/18/16) Opponent player scored 35 or more points; 41 by Andrew Wiggins of Kansas (3/8/14) Opponent player scored 40 or more points: 41 by Andrew Wiggins of Kansas (3/8/14) Opponent player scored 50 or more points: 55 by Austin Carr of Notre Dame (2/21/70) Opponent player made 10 or more field goals: 10 by Kendrick Ray of Kennesaw State (12/5/15) Opponent player made five or more 3-pointers:

5 by Devonte' Graham of Kansas (3/12/16) **Opponent player made 10 or more free throws:** 19 by Thomas Walkup of Stephen F. Austin (3/18/16)

Individual Rebounding

West Virginia player had 10 or more rebounds: 14 by Nathan Adrian vs. Mississippi Valley State (11/14/16) West Virginia player had 15 or more rebounds: 17 by Devin Williams vs. Stephen F. Austin (3/18/16) West Virginia player had 20 or more rebounds: 20 by Maurice Robinson vs. City College of NY (12/7/77) Opponent player had 10 or more rebounds: 12 by Iba Camara of New Hampshire (11/20/16) Opponent player had 15 or more rebounds: 16 by Landen Lucas of Kansas (2/9/16) Opponent player had 20 or more rebounds: 20 by Gerald Jordan of Pitt (1/6/96) **Other Statistics** West Virginia player had 10 or more assists: 10 by Tarik Phillip vs. Stetson (11/20/15) West Virginia player had five or more steals: 5 by Jevon Carter vs. New Hampshire (11/20/16) West Virginia player had five or more blocked shots: 5 by Brandon Watkins vs. Texas (1/13/14) Opponent player had 10 or more assists: 10 by Monte Morris of Iowa State (2/2/16) Opponent player had five or more steals: 5 by Andrew Wiggins of Kansas (3/8/14) Opponent player had five or more blocks: 6 by Khadeem Lattin of Oklahoma (2/20/16) Three WVU players scored 20 points in the same game: Eron Harris (28), Juwan Staten (24) and Devin Williams (22) vs. Kansas (3/8/14) Two WVU players grabbed 10 rebounds in the same game: Devin Williams (15) and Jonathan Holton (11) at Oklahoma State (2/27/16) Seven WVU players scored double figures in the same game: Daxter Miles Jr. (14), Jaysean Paige (14), Elijah Macon (13), Devin Williams (12), Jonathan Holton (11), Jevon Carter (11) and Teyvon Myers (10) vs. Bethune-Cookman (11/23/15) Six WVU players scored double figures in the same game: Esa Ahmad (14), Lamont West (13), Nathan Adrian (12), Jevon Carter (12), Teyvon Myers (11) and Tarik Phillip (10) vs. New

Hampshire (11/20/16) Five WVU players scored double figures in the same game: Nathan Adrian (15), Teyvon Myers (12), Lamont West (12), Esa Ahmad (10 and Jevon Carter (10) vs. Mississippi Valley State (11/14/16)



tball 🛛 🕐 @WVUHoops #HailWV

uency

4.1

145

0.9

)4.9

270

4.3

490 01.7 02.3

02.3

67

290 21.9

340

0.9

050

03.1

83

100

04.7 530

15 5

97.1

430

100

Media Information

2016-17 Padia Affilia

Mountaineer Sports Network from IMG

The Mountaineer Sports Network from IMG will provide live radio coverage via satellite on more than 30 stations statewide and throughout the East. The broadcasts can also be heard live on the Internet at WVUsports.com. Tony Caridi will handle the play-by-play, joined by analyst Jay Jacobs. Also, WVUsports.com will archive sound from Coach Huggins' weekly press conferences. features and other information about Mountaineer basketball.

Media Services

Updated game notes and statistics will be available on the Internet at WVUsports.com. Game notes will be posted on the web no later than 5 p.m. the day before the game.

Interview Schedule

Contact the WVU Athletic Communications Office for the monthly interview schedule.

Big 12 Teleconference

The first installment of the Big 12 teleconference begins on Dec. 12. Other dates remaining are Jan. 5, Jan. 12, Jan. 19, Jan. 26, Feb. 2, Feb. 9, Feb. 16, Feb. 23, March 6 and March 13. Coach Huggins' time is 11:32 a.m. Contact the Big 12 Conference to access the call.

Postgame Procedures

The WVU locker room is closed to the media. Per Big 12 regulations, following a 10-minute cooling off period, the visiting coach will address the media in the interview room. Coach Huggins will address the media in the interview room, following his postgame radio show.

Mountaineer players are available in the interview area during Coach Huggins' radio show.

Big12Sports.com

Numorical

The Big 12 Conference maintains its website at Big12Sports.com. It also maintains a presence on Facebook (facebook.com/Big 12), Twitter (@Big12Conference) and YouTube (youtube.com/Big12Conference).

2016-17 Kaalo Affilio	nes	
Market	Station	Freq
Beckley	WAXS-FM	g
Bluefield	WHAJ-FM	10
Charleston	WMXE-FM	10
larksburg	WPDX-FM	10
Cumberland, Md.	WCBC-AM	12
airmont	WRLF-FM	9
airmont	WTCS-AM	14
Fisher	WELD-FM	10
Hinton	WMTD-FM	10
luntington	WWQB-FM	10
<eyser< td=""><td>WCBC-FM</td><td>10</td></eyser<>	WCBC-FM	10
Kingwood	WKMM-FM	9
ogan	WVOW-AM	12
ogan	WVOW-FM	10
Martinsburg	WEPM-AM	13
Morgantown	WZST-FM	10
Mullens	WKQR-FM	9
New Martinsville	WETZ-AM	13
New Martinsville	WYMJ-FM	9
Parkersburg	WADC-AM	10
Petersburg	WQWV-FM	10
Ripley	WCEF-FM	9
Ronceverte	WRON-FM	10
Spencer	WVRC-AM	14
Spencer	WVRC-FM	10
St. Mary's	WJAW-AM	6
Summersville	WKQV-FM	10
Sutton	WDBS-FM	ç
Weirton	WEIR-AM	14
Wheeling	WBBD-AM	14



sports · entertainment · media

Tale of the Tape

Iaic U			ipc					
		WV	U	Illinois				
GAMES PLAYED		3		5				
SCORING		294		441				
			-	88.2				
points per game		98.0						
scoring margin		+42.		+19.4				
FIELD GOALS-ATT		110-2		157-311				
field goal pct		.50	-	.505				
3 POINT FG-ATT		30-7	-	53-121				
3-point FG pct		.400		.438				
3-point FG made per g		10.0	-	10.6				
FIELD GOALS-ATT (OPPONE	NT)	55-19		123-304				
field goal pct		.35		.405				
3 POINT FG-ATT (OPPONEN	T)	16-5	8	41-125				
3-point FG pct		.276	.328					
3-point FG made per g	game	5.3		8.2				
FREE THROWS-ATT		44-7	71	74-109				
free throw pct		.620	C	.679				
REBOUNDS		130)	188				
rebounds per game		43.3	3	37.6				
rebounding margin		+8.7	7	+4.2				
ASSISTS		65		77				
assists per game		21.7	,	15.4				
TURNOVERS		34		68				
turnovers per game		11.3		13.6				
turnover margin		+15.	7	+3.2				
assist/turnover ratio		1.9		1.1				
STEALS		41		26				
steals per game		13.7	,	5.2				
BLOCKS		17		19				
blocks per game		5.7		3.8				
STREAK		W3		LI				
SCORE BY PERIODS	lst	2nd	ОТ	Total				
West Virginia	153	141		294				
Illinois	200	231	10	441				

WVU In The Big 12 (Through November 20)

Scoring Offense (3rd)	
Scoring Defense (1st)	
Scoring Margin (1st)	+42.7
Free Throw Percentage (10th)	62.0
Field Goal Percentage (6th)	
Field Goal Percentage Defense (4th)	
3-Point Field Goal Percentage (5th)	
3-Point Field Goal Percentage Defense (2nd)	
Rebounding (3rd)	
Rebounding Defense (6th)	
Rebounding Margin (5th)	+8.7
Blocked Shots (4th)	
Assists (2nd)	
Steals (1st)	
Turnover Margin (1st)	
Assist/Turnover Ratio (1st)	
Offensive Rebounds (1st)	
3-Point Field Goals Made (1st)	
Scoring	
Nathan Adrian (19th)	
Rebounding	
Nathan Adrian (4th)	
Assists	
Jevon Carter (10th)	4.3
Steals	
Jevon Carter (Ist)	
3-Point FG Percentage	500
James Bolden (9th)	

West Virginia 2016-17 Roster

num		-				
No.	Player	Pos.	Ht.	Wt.	CI.	Hometown (High School/Last School)
0	Teyvon Myers	G	6-2	185	Sr.	Brooklyn, N.Y. (Grover Cleveland HS [Calif.]/Williston State College
2	Jevon Carter	G	6-2	200	Jr.	Maywood, III. (Proviso East HS)
3	James Bolden	G	6-0	160	r-Fr.	Covington, Ky. (Holmes HS)
4	Daxter Miles Jr.	G	6-3	200	Jr.	Baltimore, Md. (Dunbar HS/Notre Dame Prep [Mass.])
11	Nathan Adrian	F	6-9	235	Sr.	Morgantown, W.Va. (Morgantown HS)
12	Tarik Phillip	G	6-3	195	Sr.	Brooklyn, N.Y. (Queen City Prep [N.C.]/Independence CC)
13	James Long	G	5-11	180	Sr.	Charleston, W.Va. (Woodberry Forest School/Wofford)
14	Chase Harler	G	6-3	200	Fr.	Moundsville, W.Va. (Wheeling Central HS)
15	Lamont West	F	6-8	215	r-Fr.	Cincinnati, Ohio (Miller Grove HS [Ga.])
20	Brandon Watkins	F	6-9	225	Sr.	Decatur, Ga. (Grady HS)
21	Logan Routt	F	6-11	250	r-Fr.	Cameron, W.Va. (Cameron HS)
23	Esa Ahmad	F	6-8	225	So.	Cleveland, Ohio (Shaker Heights HS)
25	Maciej Bender	F	6-10	240	Fr.	Warsaw, Poland (Mountain Mission School)
45	Elijah Macon	F	6-9	240	Jr.	Columbus, Ohio (Huntington Prep/Brewster Academy)
50	Sagaba Konate	F	6-8	250	Fr.	Bamako, Mali (Kennedy Catholic HS)

Head Coach: Bob Huggins (West Virginia, '77), 10th Season at WVU, 35th Overall Associate Head Coach: Larry Harrison (Pitt, '78), 10th Season at WVU Assistant Coach: Ron Everhart (Virginia Tech, '85), Fifth Season at WVU Assistant Coach: Erik Martin (Cincinnati, '93), 10th Season at WVU Assistant to the Head Coach: Billy Hahn (Maryland, '75), 10th Season at WVU Coordinator of Basketball Operations: Josh Eilert (Kansas State, '04), 10th Season at WVU

Coordinator of Player Development: Jay Kuntz (West Virginia, 12), Second Season at WVU Graduate Assistant: Richard Romeo III (West Virginia, 16), First Season at WVU

🚹 WVUMensBasketball

Blocked Shots

Sagaba Konate (5th).

Nathan Adrian (3rd).

Nathan Adrian (1st)...

Offensive Rebounds

Assist-to-Turnover Ratio

20

65

...3.7





Nathan Adrian Highs

S	ason	Care	er
Minutes 29	Miss. Valley St./11-14	34	TCU/3-1-14
Points 15	Miss. Valley St./11-14	16	William & Mary/12-29-13
Rebounds 14	Miss. Valley St./11-14	14	Miss. Valley St./11-14-16
Assists 6	Miss. Valley St./11-14	6	Miss. Valley St./11-14-16
Turnovers 2	Mount St. Mary's/11-11	4	LSU/12-4-14
Blocks C		3	Georgia Southern/11-21-13
Steals 2	Miss. Valley St./11-14	3	seven times
FGM 5	two times	6	two times
FGA 13	New Hampshire/11-20	13	New Hampshire/11-20-16
FG% .667 (4-6	Mount St. Mary's/11-111.000) (4·4)	Mount St. Mary's/11-8-13
3FGM 2	two times	4	two times
3FGA 5	two times	9	Texas/2-15-14
3FG% .500 (1-2	Mount St. Mary's/11-111.000) (3·3)	Mount St. Mary's/11-8-13
FTM 4	Mount St. Mary's/11-11	4	two times
FTA 5	Mount St. Mary's/11-11	6	Marshall/12-17-15
FT% .800 (4-5	Mount St. Marv's/11-111.000) (4-4)	two times

• Has appeared in 106 career games, with 41 starts

West Virginia (2016-17)

- Scored 12 points with seven rebounds (five offensive) and four assists against New Hampshire
- First career double-double with 15 points, 14 rebounds, six assists against Mississippi Valley State
- Team high 13 points in the opener against Mount St. Mary's

West Virginia (2015-16)

- Named to the Academic All-Big 12 Men's Basketball Second Team
- Appeared in all 35 games, starting 16 contests
- Averaged 4.5 points and 3.1 rebounds per game
- Averaged 18.1 minutes per contest
- Shot 48.8 percent from the field and 40.7 percent from 3-point range
- \bullet Had 32 assists, seven blocks and 28 steals
- Had four games in double figures
- Had a season-high 13 points on 6-of-8 shooting with three assists and two steals vs. Texas Tech
- Scored seven points in 18 minutes at Oklahoma State
- Had nine points against Iowa State
- Scored five points and grabbed six rebounds against Oklahoma
- \bullet Had eight points and four rebounds at Texas
- Scored eight points, including 3-of-3 from the field and 2-of-2 from 3-point range, at Kansas
- Had 11 points and nine rebounds in the win over Baylor
- Finished with 10 points on 4-of-5 shooting from the field against Florida
- Made his first start of the season vs. Kansas State, finishing with a season-high 10 points
- Had five points, two rebounds and two steals at Oklahoma
- Scored eight points with six rebounds against Marshall
- Grabbed six offensive rebounds with four assists against UL Monroe

West Virginia (2014-15)

- Named to the Academic All Big 12 Men's Basketball First Team
- Appeared in all 35 games, starting four contests
- Averaged 2.8 points and 2.5 steals per contest
- Averaged 15.4 minutes per game
- Recorded 34 assists, 14 blocks and 28 steals
- Had a career best five assists against Baylor in the Big 12 Championship

West Virginia (2013-14)

- Named to Academic All-Big 12 Rookie Team
- Appeared in all 33 contests, starting 18 contests
- Averaged 5.4 points and 2.9 rebounds per game
- Averaged 18.9 minutes per game
- Shot 41.6 percent from the field and 35.8 percent from 3-point range
- Finished with 39 3 point field goals, tied for the sixth most by a WVU freshman in school history
- Had 20 blocks, 30 steals and 24 assists
- Posted six games in double figures, including his first collegiate game when he finished with 11 points
- Scored 11 points in his first collegiate start against Mount St. Mary's. Shot 4-of-4 from the field, including 3-of-3 from 3-point range

							Adrian, N	athan												
			Total		3-Point		F-Throw	s		Rebo	ounds								Scori	ng
Season	gp-gs	min/avg	fg-fga	pct	fg-fga	pct	ft-fta	pct	off	def	tot	avg	pf	fo	ast	to	blk	stl	pts	avg
2013-14	33-18	625/18.9	64-154	.416	39-109	.358	12-18	.667	47	50	97	2.9	93	5	24	15	20	30	179	5.4
2014-15	35-4	539/15.4	35-114	.307	11-62	.177	17-26	.654	51	37	88	2.5	83	2	34	26	14	28	98	2.8
2015-16	35-16	635/18.1	60-123	.488	22-54	.407	17-30	.567	53	56	109	3.1	103	3	32	28	7	28	159	4.5
2016-17	3-3	77/25.7	14-30	.467	5-12	.417	7-9	.778	11	13	24	8.0	5	0	13	2	0	2	40	13.3
TOTAL	106-41	1876/17.7	173-421	.411	77-237	.325	53-83	.639	162	156	318	3.0	284	10	103	71	41	88	476	4.5





ESA AHMAD

6-8 | 225 | F | So.

Shaker Heights HS Shaker Heights, Ohio



Esa Ahmad Highs

	Se	ason	-	Care	er
Minutes	s 25	New	Hampshire/11-20	31	San Diego St./11-27-15
Points	14	New	Hampshire/11-20	14	two times
Rebour	nds 8	New	Hampshire/11-20	8	two times
Assists	3	Miss.	Valley St./11-14	4	four times
Turnov	ers 3	Miss.	Valley St./11-14	5	two times
Blocks	0			2	five times
Steals	2	New	Hampshire/11-20	3	three times
FGM	4	two	times	5	Stetson/11-20-15
FGA	11	Miss.	Valley St./11-14	11	Miss. Valley St./11-14-16
FG%	.500 (4-8)	New	Hampshire/11-201.00	00 (1-1)	Texas/1-20-16
3FGM	1	New	Hampshire/11-20	2	Stephen F. Austin/3-18-16
3FGA	4	New	Hampshire/11-20	4	New Hampshire/11-20-16
3FG%	.250 (1-4)	New	Hampshire/11-201.00	00 (2-2)	Stephen F. Austin/3-18-16
FTM	5	New	Hampshire/11-20	6	two times
FTA	7	New	Hampshire/11-20	8	Richmond/11-26-15
FT%	714 (5-7)	New	Hamnshire/11-201 00	00 (6-6	TCLI/2-13-16

FT% .714 (5-7) New Hampshire/11-201.000 (6-6) TCU/2-13-16

• Has appeared in 37 career games, starting all 37 of those contests

West Virginia (2016-17)

- Matched career bests in points (14) and rebounds (8) against New Hampshire
- \bullet Had 10 points and five rebounds against Mississippi Valley State
- Scored eight points in the season opener against Mount St. Mary's

West Virginia (2015-16)

- Started all 34 games he played in
- Averaged 4.9 points and 2.7 rebounds per contest
- Averaged 18.1 minutes per contest
- Shot 44.6 percent from the field
- Had 50 assists, 19 blocks and 28 steals
- Scored 10 points against Stephen F. Austin in the NCAA Tournament
- Had six points against Kansas in the Big 12 Championship
- Scored five points against TCU in the Big 12 Championship
- Finished with eight points and two blocks at Baylor
- Had six points, four rebounds, two assists and two blocks against Texas Tech
- Scored six points and grabbed six rebounds at Texas
- Posted a season high 14 points with five rebounds against TCU
- Scored nine points on 4-of-5 shooting at lowa State
- Missed the home game against Kansas State with a knee sprain
- Scored four points at Texas Tech
- Had five points, four rebounds and two blocks against Oklahoma
- Scored five points with four assists against Oklahoma State
- Finished with seven points against Eastern Kentucky
- Scored eight points with five rebounds and four assists against Bethune-Cookman
- Scored II points with eight rebounds and four assists against Stetson
- Started his first collegiate game against Northern Kentucky, finished with seven points

High School

- Led his team to the Northeast Ohio Conference Valley Division and a regional final appearance
- Averaged 26.5 points, 11.5 rebounds, 3.5 assists, 2.0 blocks and 2.0 steals as a junior
- Hit the 30-point mark four times, including a 37-point performance in his final game
 - Named Player of the Year for the Northeast Lakes District and by the Associated Press for Division I
 in Ohio for two consecutive years
 - Named Player of the Year by Cleveland.com two years in a row

Named to the Associated Press Division I All-Ohio Boys Basketball First Team for two consecutive years

- Named to the Associated Press Division I All-Ohio Boys Basketball Second Team as a sophomore
 Has participated in the Nike Global Challenge, the LeBron James Skills Academy, the Kevin Durant
- Skills Academy and the NBA Top 100 camp

 Scored 32 points against Bedford and 37 points against Euclid to lead the Raiders to the district title as a junior

- Ranked in the Top 45 in the Class of 2015 by ESPN.com
- Played AAU basketball for the All-Ohio Red

							Ahmad,	Esa												
			Total		3-Point		F-Throw	s		Rebo	ounds								Scori	ng
Season	gp-gs	min/avg	fg-fga	pct	fg-fga	pct	ft-fta	pct	off	def	tot	avg	pf	fo	ast	to	blk	stl	pts	avg
2015-16	34-34	617/18.1	54-121	.446	4-18	.222	53-85	.624	37	54	91	2.7	61	0	50	48	19	28	165	4.9
2016-17	3-3	65/21.7	12-29	.414	1-6	.167	7-9	.778	6	10	16	5.3	4	0	7	5	0	3	32	10.7
TOTAL	37-37	682/18.4	66-150	.440	5-24	.208	60-94	.638	43	64	107	2.9	65	0	57	53	19	31	197	5.3





MACIEJ BENDER 6-10 | 240 | F | Fr.

Mountain Mission School Warsaw, Poland



Maciej Bender Highs Season

Minute	s 10	two times
Points	9	Miss. Valley St./11-14
Rebou	nds 1	three times
Assists	1	Miss. Valley St./11-14
Turnov	ers 1	two times
Blocks	1	two times
Steals	1	Mount St. Mary's/11-11
FGM	3	Miss. Valley St./11-14
FGA	4	Miss. Valley St./11-14
FG%	1.000 (1-1)	New Hampshire/11-20
3FGM	1	Miss. Valley St./11-14
3FGA	1	two times
3FG%	1.000 (1-1)	Miss. Valley St./11-14
FTM	2	Miss. Valley St./11-14
FTA	4	Miss. Valley St./11-14
FT%	.500 (2-4)	Miss. Valley St./11-14

• Has appeared in three career games

West Virginia (2016-17)

- Scored nine points in 10 minutes against Mississippi Valley State
- Saw nine minutes of action in his first collegiate game against Mount St. Mary's

- Signed with WVU during the November signing period
- Played for Poland at the U20 European Championships Division B group in Chalkida, Greece in the summer of 2016
- Was invited to the Poland Senior National Team training camp and was the youngest player from Poland invited to the camp
- Had nine points and 10 rebounds against Russia
- Double double with 11 points and 10 rebounds against Iceland
- Had seven points and nine rebounds against Belarus
- Averaged 8.3 points and 7.7 rebounds during the U20 European Championships
- Attended Mountain Mission School in Grundy, Virginia
- Averaged 10.8 points and 7.0 rebounds per game as a senior
- Scored 390 points while shooting 51 percent from the field
- Played for coach Pawel Mrozik at Mountain Mission
- Averaged 12.5 points, 7.5 rebounds and 1.1 blocks per game as a junior
- Played on Poland's U18/19 team at the 2015 European Championships
- Averaged 7.4 points and 3.7 rebounds per game, shooting 51.2 percent from the field
- Played AAU basketball for the West Virginia Wildcats Select

							Bender, I	Maciej												
			Total		3-Point		F-Throw	s		Rebo	unds								Scori	ng
Season	gp-gs	min/avg	fg-fga	pct	fg-fga	pct	ft-fta	pct	off	def	tot	avg	pf	fo	ast	to	blk	stl	pts	avg
2016-17	3-0	29/9.7	4-6	.667	1-2	.500	3-6	.500	2	1	3	1.0	6	0	1	2	2	1	12	4.0
TOTAL	3-0	29/9.7	4-6	.667	1-2	.500	3-6	.500	2	1	3	1.0	6	0	1	2	2	1	12	4.0



JAMES BOLDEN 6-0 | 160 | G | r-Fr.

Holmes HS Covington, Ky.



James Bolden Highs

Minute	s 14	Mount St. Mary's/11-11
Points	6	two times
Rebou	nds 3	Miss. Valley St./11-14
Assists	2	New Hampshire/11-20
Turnov	ers 1	two times
Blocks	0	
Steals	0	
FGM	2	three times
FGA	5	Mount St. Mary's/11-11
FG%	.667 (2-3)	New Hampshire/11-20
3FGM	ź	two times
3FGA	4	Mount St. Mary's/11-11
3FG%	.667 (2-3)	New Hampshire/11-20
FTM	Ó	
FTA	0	
FT%	.000	

• Has appeared in three career games

West Virginia (2016-17)

- Scored six points on 2-of-3 shooting from 3 against New Hampshire
- Had five points against Mississippi Valley State
- Scored six points in his first collegiate game on 2-of-4 from 3-point range vs. Mount St. Mary's

West Virginia (2015-16)

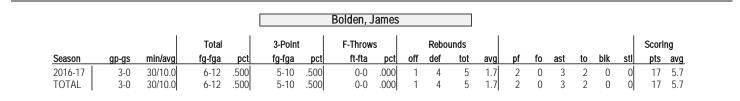
• Sat out in 2015-16 after tearing the ACL in his right knee in September 2015

High School

- Averaged 19.2 points, 4.8 rebounds and 3.9 assists per game and led Holmes High to a third straight Ninth Region finals appearance
- Shot 46.3 percent from the floor, including 33.8 percent on 3-pointers (69 of 204)
- Finished career with 2,024 points, 464 rebounds, 402 assists and 227 steals
- Averaged 20.8 points, 3.9 rebounds, 3.4 assists and 1.8 steals as a junior
- Led his team to the finals of the Ninth Region tournament, falling to eventual state champion Covington Catholic
- Shot 35.2 percent from 3-point range and 82 percent at the free throw line
- One of three juniors to make the Louisville Courier-Journal's All-State First Team and one of two
- sophomores to make the first team in 2013. Made All-State First Team as a senior
- Named to the Lexington Herald-Leader's Boys All-State Basketball First Team as a senior, junior and sophomore
- Two-time Player of the Year by the Northern Kentucky Boys' Basketball Coaches Association and the Cincinnati Enquirer
- Three-time selection to the Kentucky All-State Basketball Team
- Averaged 18.5 points, 4.0 assists, 4.6 rebounds and 2.6 steals as a sophomore
- Shot 42 percent from 3-point line and 80 percent from the foul line as a sophomore
- Holmes High finished the 2012-13 season with a 32-3 record and a spot in Kentucky's Sweet 16 round

(7) @WVUHoops #HailWV

- Played for coach Mark Listerman
- Played AAU basketball for the Kentucky Travelers



JEVON CARTER

6-2 | 200 | G | Jr.

Proviso East HS Maywood, III.



Jevon Carter Highs

		Sea	son	Ca	reer
Minute	s	29	two times	38	Baylor/2-28-15
Points		12	New Hampshire/11-20	28	VMI/11-26-14
Rebour	nds	3	New Hampshire/11-20	7	Oklahoma/1-13-15
Assists		8	Miss. Valley St./11-14	8	three times
Turnov	ers	3	New Hampshire/11-20	5	four times
Blocks		1	two times	3	Stephen F. Austin/3-18-16
Steals		5	New Hampshire/11-20	6	two times
FGM		5	New Hampshire/11-20	12	VMI/11-26-14
FGA		11	Miss. Valley St./11-14	16	Baylor/2-28-15
FG%	.600	3-5)	Mount St. Mary's/11-11.8	357 (12-14)	VMI/11-26-14
3FGM		2	two times	7	Baylor/2-28-15
3FGA		6	two times	13	Baylor/2-28-15
3FG%	.333 (2-6)	two times 1.0	00 (2-2)	Kansas/1-12-16
FTM		1	Mount St. Mary's/11-11	7	N. Kentucky/11-13-15
FTA		2	Mount St. Mary's/11-11	7	two times
FT%	.500	(1-2)	Mount St. Mary's/11-111.	000 (7-7)	N. Kentucky/11-13-15

• Has appeared in 73 games, starting 42 contests

West Virginia (2016-17)

- Scored 12 points to go with five steals against New Hampshire
- Had 10 points, eight assists and four steals against Mississippi Valley State
- Scored 10 points in the season opener against Mount St. Mary's

West Virginia (2015-16)

- Named to the All-Big 12 Defensive Team
- Named to the Academic All-Big 12 Men's Basketball First Team
- Started all 35 contests at point guard
- Averaged 9.5 points and 2.9 rebounds per game
- Led the team with 114 assists and 59 steals
- Was 11th in the Big 12 in assists per game
- Finished fourth in the Big 12 in steals per game (1.69)
- Was eighth in the Big 12 in assist-to-turnover ratio
- Led the team with a 27.7 minutes per game average
- Hit a team-high 44 3-point field goals
- Posted a season-high 26 points on 6-of-9 shooting from 3 in the Big 12 Championship win over OU
- Scored 15 points against TCU in the Big 12 Championship
- Finished with a career high eight assists and seven points in the home win vs. Baylor
- Scored 13 points with five assists and four rebounds at TCU
- Named Most Outstanding Player of the Chesapeake Energy Capital Classic
- Scored 21 points with three assists and five steals against UL Monroe
- Named to the all-tournament team at the Las Vegas Invitational
- Scored 13 points against Richmond and 12 points vs. San Diego St. in the Las Vegas Invitational
- Started the season opener vs. N. Kentucky, finishing with 24 points, six assists and five steals

West Virginia (2014-15)

- Named to the All Big 12 Defensive Team
- Named to the Academic All-Big 12 Rookie Team
- Appeared in all 35 games, starting four contests
- Averaged 8.1 points and 2.3 rebounds per game
- Was second on the team with 62 assists
- Led the Mountaineers in steals with 67
- Set the WVU freshman record for steals (67)
- 67 steals tied for the eighth most in a season in school history
- Led WVU with 48 3-point field goals
- 11 games in double figures
- Had six steals in the NCAA Tournament against Maryland
- Made his first career start at Baylor and finished with a game-high 25 points
- Was 7-of-13 from 3-point range at Baylor, marking the 15th time a WVU player had 7 or more 3s in a game
- Had eight points vs. TCU, including the two game winning free throws with 0.9 seconds left in OT
- Became the 11th different player in school history to have six assists and six steals in a game
- Named the Eddie Barrett Most Outstanding Player of the Chesapeake Energy Capital Classic
- Scored 28 points on 12-of-14 shooting in 17 minutes against VMI
- With 28 points, he was three points shy of tying the school record for points in a game by a WVU freshman

(V) @WVUHoops #HailWV

							Carter, J	evon												
			Total		3-Point		F-Throw	s		Rebo	ounds								Scori	ng
Season	gp-gs	min/avg	fg-fga	pct	fg-fga	pct	ft-fta	pct	off	def	tot	avg	pf	fo	ast	to	blk	stl	pts	avç
2014-15	35-4	832/23.8	95-264	.360	48-153	.314	47-61	.770	39	43	82	2.3	67	0	62	41	3	67	285	8.1
2015-16	35-35	970/27.7	111-290	.383	44-144	.306	67-90	.744	25	75	100	2.9	85	0	114	58	10	59	333	9.5
2016-17	3-3	85/28.3	13-29	.448	5-17	.294	1-2	.500	0	6	6	2.0	4	0	13	4	2	9	32	10.7
TOTAL	73-42	1887/25.8	219-583	.376	97-314	.309	115-153	.752	64	124	188	2.6	156	0	189	103	15	135	650	8.9





CHASE HARLER

6-3 | 200 | G | Fr. Wheeling Central Catholic HS Moundsville, W.Va.



Chase Harler Highs

Season

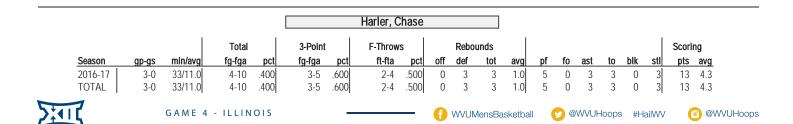
Minute	s 14	two times
Points	9	New Hampshire/11-20
Reboui	nds 2	Mount St. Mary's/11-11
Assists	2	New Hampshire/11-20
Turnov	ers 1	three times
Blocks	0	
Steals	2	New Hampshire/11-20
FGM	3	New Hampshire/11-20
FGA	5	New Hampshire/11-20
FG%	1.000 (1-1)	Miss. Valley St./11-14
3FGM	3	New Hampshire/11-20
3FGA	5	New Hampshire/11-20
3FG%	.600 (3-5)	New Hampshire/11-20
FTM	1	two times
FTA	2	two times
FT%	.500 (1-2)	two times

• Has appeared in three career games

West Virginia (2016-17)

- Had nine points on 3-of-5 shooting from 3-point range against New Hampshire
- Scored first career basket against Mississippi Valley State and finished with three points
- Scored one free throw against Mount St. Mary's in his collegiate debut

- Came to West Virginia from Wheeling Central HS
- Signed with the Mountaineers during the November signing period
- Two-time West Virginia Gatorade Boys Basketball Player of the Year
- Averaged 24.4 points, 6.7 rebounds, 2.4 assists and 1.4 blocks per game as a senior
- USA Today American Family Insurance All-USA West Virginia Player of the Year
- Three-time West Virginia First Team All-State selection
- Led Wheeling Central to the Class A W.Va. state championship finals
- Helped the Maroon Knights to the 2014 championship and a runner-up finish in 2015
- Appeared in the North South Boys Basketball game
- Captain of the Class A All-State Team
- Three-time selection to the All-OVAC First Team
- Played for coach Mel Stephens
- Set the school record for career points in his junior year
- Averaged 24.5 points, 6.0 rebounds, 4.0 assists and 1.7 blocks per game as a junior
- Played AAU basketball with the West Virginia Wildcats Select
- Averaged 22 points, seven rebounds and four assists on Wheeling Central's Class A state championship winning team as a sophomore



SAGABA KONATE

6-8 | 250 | F | Fr. Kennedy Catholic HS

Bamako, Mali



Sagaba Konate Highs

Season

Minute	s 19	Miss. Valley St./11-14
Points	11	Mount St. Mary's/11-11
Rebou	nds 6	Mount St. Mary's/11-11
Assists	2	Miss. Valley St./11-14
Turnov	ers 3	Miss. Valley St./11-14
Blocks	3	Miss. Valley St./11-14
Steals	3	New Hampshire/11-20
FGM	4	Miss. Valley St./11-14
FGA	8	Miss. Valley St./11-14
FG%	.600 (3-5)	Mount St. Mary's/11-11
3FGM	0	
3FGA	0	
3FG%	.000	
FTM	5	Mount St. Mary's/11-11
FTA	6	Mount St. Mary's/11-11
FT%	.833 (5-6)	Mount St. Mary's/11-11

• Has appeared in three career games

West Virginia (2016-17)

- Made his first collegiate start and had three steals against New Hampshire
- Finished with eight points, five rebounds and three blocks against Mississippi Valley State
- Scored 11 points and grabbed six rebounds in his first collegiate game against Mount St. Mary's

- Signed with West Virginia during the November signing period
- Came to West Virginia from Kennedy Catholic HS in Hermitage, Pennsylvania
- Led Kennedy Catholic to its first Pennsylvania state championship in 15 years in 2016
- Scored 17 points, grabbed 22 rebounds and blocked two shots in the finals against MC&S
- Averaged 15.5 points, 11.1 rebounds and 2.2 blocks per game as a senior
- Pennsylvania Class A State Player of the Year
- Scored 27 points and grabbed 27 rebounds against Lincoln Park Charter
- Had 14 points and 15 rebounds against Constitution
- Averaged 16.3 points, 10.5 rebounds and 2.9 blocks per game as a junior
- Played for coach Rick Mancino
- Helped lead Kennedy Catholic to a 24-5 record as a junior
- Came to the United States prior to his junior year
- Played AAU Basketball for the Penn Ohio Athletic Club

							Konate, S	agaba	1											
			Total		3-Point		F-Throw	s		Rebo	unds								Scori	ng
Season	gp-gs	min/avg	fg-fga	pct	fg-fga	pct	ft-fta	pct	off	def	tot	avg	pf	fo	ast	to	blk	stl	pts	avg
2016-17	3-1	47/15.7	8-15	.533	0-0	.000	5-8	.625	5	8	13	4.3	4	0	2	4	6	4	21	7.0
TOTAL	3-1	47/15.7	8-15	.533	0-0	.000	5-8	.625	5	8	13	4.3	4	0	2	4	6	4	21	7.0







James Long Highs

Sei	ason C	areer
Minutes 8	New Hampshire/11-20 8	New Hampshire/11-20-16
Points 6	New Hampshire/11-20 6	New Hampshire/11-20-16
Rebounds 0	. 1	Coll. of Charleston/11-29-14
Assists 2	New Hampshire/11-20 2	New Hampshire/11-20-16
Turnovers 1	New Hampshire/11-20 1	New Hampshire/11-20-16
Blocks 0	0	
Steals 3	New Hampshire/11-20 3	New Hampshire/11-20-16
FGM 2	New Hampshire/11-20 2	New Hampshire/11-20-16
FGA 3	two times 3	two times
FG% .667 (2-3)	New Hampshire/11-201.000 (1-	 three times
3FGM 2	New Hampshire/11-20 2	New Hampshire/11-20-16
3FGA 2	two times 2	two times
3FG% 1.000 (2-2)	New Hamsphire/11-201.000 (2	-2)New Hampshire/11-20-16
FTM 0	0	
FTA O	0	
FT% .000	.000	

• Has appeared in 13 games at WVU

West Virginia (2016-17)

- Scored a career best six points on 2 of 2 from 3 to go with three steals against New Hampshire
- Had two steals in seven minutes against Mississippi Valley State
- Played three minutes in the opener against Mount St. Mary's

West Virginia (2015-16)

• Did not see game action

West Virginia (2014-15)

- Saw action in 10 games
- Scored three points on 1-of-1 from 3-point range against Virginia Tech
- Saw three minutes of action against Wofford
- Played one minute at Northern Kentucky
- Had two points with a rebound against College of Charleston
- Scored two points against VMI in five minutes of action
- Played two minutes vs. George Mason
- Played two minutes against Lafayette

West Virginia (2013-14)

Sat out due to NCAA transfer rules


Wofford

- Played in seven games at Wofford during the 2012-13 season
- Went 1-of-2 from the free throw line against Elon

- Played three seasons at Woodberry Forest School in Virginia
- Scored 1,300 points in his career
- Named All-Conference as a senior, averaging 18.0 points and four assists per game
- Averaged 16.0 points per game as a junior, earning All Conference honors
- As a sophomore, averaged 15.0 points per game and was named All-Conference
- Also ran cross country during his sophomore year as his team captured the state championship
- Spent freshman year at Hargrave Military Academy, where he played football and basketball

							Long, Ja	ames												
			Total		3-Point		F-Throw	s		Rebo	unds								Scori	ng
Season	gp-gs	min/avg	fg-fga	pct	fg-fga	pct	ft-fta	pct	off	def	tot	avg	pf	fo	ast	to	blk	stl	pts	avg
2014-15	10-0	21/2.1	3-6	.500	1-3	.333	0-0	.000	1	1	2	0.2	2	0	0	0	0	0	7	0.7
2016-17	3-0	18/6.0	2-6	.333	2-4	.500	0-0	.000	0	0	0	0.0	3	0	2	1	0	5	6	2.0
TOTAL	13-0	39/3.0	5-12	.417	3-7	.429	0-0	.000	1	1	2	0.2	5	0	2	1	0	5	13	1.0





Elijah Macon Highs

Sea	ison	Са	reer
Minutes 17	Mount St. Mary's/11-11	24	two times
Points 6	Miss. Valley St./11-14	18	Stetson/11-20-15
Rebounds 3	Mount St. Mary's/11-11	10	Bethune-Cookman/11-23-15
Assists 1	two times	3	Baylor/2-28-15
Turnovers 1	two times	4	Virginia/12-8-15
Blocks 3	Mount St. Mary's/11-11	3	three times
Steals 1	Mount St. Mary's/11-11	2	three times
FGM 2	two times	8	Stetson/11-20-15
FGA 3	two times	8	five times
FG% .667 (2·3)	two times 1.000 (8	8)	Stetson/11-20-15
3FGM 0		0	
3FGA O		0	
3FG% .000	.00	00	
FTM 2	Miss. Valley St./11-14	5	Wofford/12-22-14
FTA 4	Mount St. Mary's/11-11	8	Baylor/2-7-15
FT% 1.000 (2-2)	Miss. Valley St./11-14 1.000 (5	5-5)	Wofford/12-22-14

• Has played in 70 games at WVU, starting four contests

West Virginia (2016-17)

- Scored six points against Mississippi Valley State
- Started and scored five points in the opener against Mount St. Mary's

West Virginia (2015-16)

- Played in all 35 games, starting one contest
- Averaged 4.5 points and 3.0 rebounds per game
- Shot 52.6 percent from the field
- Had 16 blocks and 12 steals
- Averaged 13.2 minutes per contest
- Scored six points against Kansas in the Big 12 Championship
- Made his first start of the season against Texas Tech and finished with eight points
- Scored four points at Kansas
- Grabbed seven rebounds against Kansas State
- Scored eight points against Texas
- Had nine points and grabbed four rebounds at Oklahoma
- \bullet Scored nine points with five rebounds in the win at Kansas State
- Scored nine points at Virginia Tech
- Scored 12 points against Marshall
- \bullet Had eight points and five rebounds against UL Monroe
- Scored five points with two blocks against Richmond
- First career double-double with 13 points and 10 rebounds against Bethune-Cookman
- Scored a career-high 18 points (8-of-8 from the field) with seven rebounds against Stetson

West Virginia (2014-15)

- Named to the Academic All Big 12 Men's Basketball Second Team
- Played in 34 games, starting one contest
- Averaged 4.3 points and 2.7 rebounds per game
- Averaged 13.1 minutes per contest
- Shot 45.8 percent from the field
- Had 25 assists, 16 blocks and 10 steals
- Team wore RMP patch on their uniforms in memory of his mother, Renai Payne, who passed away on Nov. 16 after a courageous battle with cancer
- Had four points and five rebounds against Baylor in the Big 12 Championship
- Scored eight points with four rebounds against Oklahoma State
- Scored nine points and had five rebounds at Baylor
- Scored seven points with two assists and two steals against Baylor
- Made his first career start at Oklahoma, finished with eight points
- Scored nine points in nine minutes against Oklahoma
- First game in double figures (11 points) against Wofford
- Had six points with seven rebounds and two blocks against UConn in Puerto Rico Tip Off Champ.
- Scored nine points against George Mason
- Scored five points against Monmouth in his first game as a Mountaineer

West Virginia (2013-14)

• Sat out from competition

							Macon, I	Elijah												
			Total		3-Point		F-Throw	s		Rebo	unds								Scori	ng
Season	gp-gs	min/avg	fg-fga	pct	fg-fga	pct	ft-fta	pct	off	def	tot	avg	pf	fo	ast	to	blk	stl	pts	avg
2014-15	33-1	433/13.1	55-120	.458	0-0	.000	31-60	.517	42	46	88	2.7	63	1	25	41	16	10	141	4.3
2015-16	35-1	462/13.2	60-114	.526	0-0	.000	37-80	.463	43	62	105	3.0	68	3	18	33	16	12	157	4.5
2016-17	2-2	28/14.0	4-6	.667	0-0	.000	3-6	.500	2	2	4	2.0	4	0	2	2	3	1	11	5.5
TOTAL	70-4	923/13.2	119-240	.496	0-0	.000	71-146	.486	87	110	197	2.8	135	4	45	76	35	23	309	4.4







DAXTER MILES JR. 6-3 | 200 | G | Jr.

Notre Dame Prep Dunbar HS Baltimore, Md.



Daxter Miles Jr. Highs

	Season	Ca	reer
Minutes		42	Kansas/3-3-15
Points		23	Kansas/3-3-15
Rebounds		6	two times
Assists		5	Baylor/2-28-15
Turnovers		4	Kansas/3-3-15
Blocks		1	four times
Steals		6	San Diego St./11-27-15
FGM		8	two times
FGA		15	Kansas/3-3-15
FG%		1.000 (2-2)	Oklahoma State/2-21-15
3FGM		5	two times
3FGA		10	Texas Tech/3-2-16
3FG%		1.000 (2-2)	Oklahoma State/2-21-15
FTM		4	two times
FTA		8	two times
FT%		1.000 (3-3)	two times

• Has played in 67 games, starting 65 of those contests

West Virginia (2015-16)

- Named to the Academic All-Big 12 Men's Basketball First Team
- Averaged 9.4 points and 2.1 rebounds per game
- Averaged 24.9 minutes per contest
- Shot 42.7 percent from the field
- Made 40 3-point field goals
- Had 43 assists and 46 steals
- Ranked 11th in the Big 12 in steals per game (1.44)
- Had 10 points at Baylor
- Scored 15 points on 5-of-10 shooting from 3-point range against Texas Tech
- Missed the Texas and Oklahoma games with a strained right hamstring
- Had a season-high 20 points, including 4-of-5 from 3-point range, in the home win vs. Baylor
- Scored 11 points at Texas Tech and at Iowa State
- Missed the first game of his career against Oklahoma State with a sore ankle
- Scored 14 points, including 3-of-5 from 3-point range, at TCU
- Finished with 10 points at Kansas State
- Scored 12 points against Eastern Kentucky
- Had 14 points and five steals against Marshall
- Scored 18 points on 4-of-7 shooting from 3 against UL Monroe
- Scored 18 points with four steals against Kennesaw State
- Named to the all-tournament team at the Las Vegas Invitational
- \bullet Scored 14 points and had six steals in the win over San Diego State
- Had 14 points against Bethune-Cookman
- Scored 13 points against Stetson
- Had 11 points and five rebounds against James Madison in Charleston
- Scored 19 points with three assists and four steals in the opener against Northern Kentucky

West Virginia (2014-15)

- Started all 35 games as a true freshman
- Named to the Academic All-Big 12 Rookie Team
- Averaged 7.3 points and 2.3 rebounds per game
- Averaged 20.5 minutes per contest
- Hit 41 3-point field goals
- Had 34 assists and 38 steals
- Recorded double figures in 15 games
- Scored 12 points against Maryland in the NCAA Tournament
- Had 10 points against Buffalo in the NCAA Tournament
- Had 11 points against Baylor in the Big 12 Championship
- Scored 15 points against Oklahoma State
- Had a career-high 23 points at Kansas
- Scored 11 points and had five assists at Baylor
- Had 12 points to go with five steals and three assists in the win over Texas
- Scored 12 points with three steals against Texas Tech
- Scored 10 points, including the game tying basket at the end of regulation against TCU

(V) @WVUHoops #HailWV

- Finished with 12 points at Texas Tech
- Scored 13 points against LSU
- Scored 10 points in the win over UConn in the Puerto Rico Tip-Off championship
- Started his first collegiate game vs. Monmouth, finished with three points


							Miles Jr.,	Daxte	r											
			Total		3-Point		F-Throw	s		Rebo	unds								Scori	ng
Season	gp-gs	min/avg	fg-fga	pct	fg-fga	pct	ft-fta	pct	off	def	tot	avg	pf	fo	ast	to	blk	stl	pts	avg
2014-15	35-35	718/20.5	93-228	.408	41-115	.357	28-53	.528	40	40	80	2.3	89	1	34	25	2	38	255	7.3
2015-16	32-30	797/24.9	106-248	.427	40-132	.303	50-83	.602	24	44	68	2.1	85	1	43	43	2	46	302	9.4
TOTAL	67-65	1515/22.6	199-476	.418	81-247	.328	78-136	.574	64	84	148	2.2	174	2	77	68	4	84	557	8.3





TEYVON MYERS

6-2 | 185 | G | Sr. Williston State College Grover Cleveland HS Brooklyn, N.Y.



Teyvon Myers Highs

Sea	ason C	Career
Minutes 20	Mount St. Mary's/11-11 2	20 Mount St. Mary's/11-11-16
Points 12	Miss. Valley St./11-14 1	12 Miss. Valley St./11-14-16
Rebounds 4	Miss. Valley St./11-14	4 Miss. Valley St./11-14-16
Assists 2	New Hampshire/11-20	3 Texas Tech/I-23-16
Turnovers 1	New Hampshire/11-20	2 three times
Blocks 0		0
Steals 1	three times	2 UL Monroe/12-13-15
FGM 5	New Hampshire/11-20	5 New Hampshire/11-20-16
FGA 8		8 New Hampshire/11-20-16
FG% .625 (5-8)	New Hampshire/11-20 1.000	0 (2-2) two times
3FGM 2	Miss. Valley St./11-14	2 two times
3FGA 3	Miss. Valley St./11-14	5 Bethune-Cookman/II-23-15
3FG% .667 (2-3)	Miss. Valley St./11-14 1.000 (1-	I-I) two times
FTM 2	two times	4 two times
FTA 3		4 two times
FT% 1.000 (2-2)	Miss. Valley St./11-141.000 (4-	-4) two times

• Has played in 32 games at WVU, starting four contests

West Virginia (2016-17)

- Had 11 points of 5 of 8 shooting in 16 minutes against New Hampshire
- Scored a career-best 12 points against Mississippi Valley State
- \bullet Scored eight points in the season opener against Mount St. Mary's

West Virginia (2015-16)

- Averaged 2.4 points and 0.8 rebounds per game
- Averaged 8.6 minutes per game
- \bullet Had 15 assists and seven steals
- Hit nine 3-point field goals
- Finished with seven points in the win at Oklahoma State
- Started and finished with two points against lowa State
- Started and scored two points against Oklahoma
- Made his first collegiate start at Texas and finished with six points
- Scored two points at Kansas and against TCU
- Was 2-of-2 from the field for five points in the win at Iowa State
- Scored seven points with three rebounds in eight minutes against Kansas State
- Finished with three assists in five minutes at Texas Tech
- Had four points playing a season-high 18 minutes against Oklahoma State
- Scored four points at Kansas State
- Had five points against Eastern Kentucky
- Scored five points against UL Monroe
- Had 10 points against Bethune-Cookman
- Scored three points against Stetson

Prior to West Virginia

- Previously attended Williston State College in Williston, North Dakota
- Leading scorer in junior college at 25.0 points per game on 45.4 percent shooting in 2014-15
- Shot 36.7 percent (77-of-210) from 3-point range and 85.2 percent (195-of-229) from the free throw line
- Averaged 4.0 rebounds and 3.4 assists per game, and recorded 46 steals in 30 games
- Reached double figures in every game and had a season-high 55 points against North Dakota State
 College of Science
- Had 22 games of 20 points or more and seven games with 30 or more points
- Played for coach Cory Fehringer at Williston
- Started 28 of 38 contests and led Williston to a school-record 25 regular season wins and a national ranking of No. 14
- Region 13 Division I NJCAA All-Region Team
- Honorable Mention All-American by NJCAA
- Previously attended Allan Hancock College in Santa Maria, California
- Averaged 26.5 points per game
- Shot 44.1 percent from the field, 37.0 percent from 3 point range and 84.0 percent from the free throw line
- Attended Grover Cleveland High in Reseda, California and Boys & Girls High School in New York City
- Shot 87.5 percent from the field
- Averaged 2.6 points and 1.7 rebounds per game
- Had season ending right knee surgery on Jan. 12 to heal a ruptured prepatellar bursa

							Myers, Te	eyvon												
			Total		3-Point		F-Throw	s		Rebo	unds								Scori	ing
Season	gp-gs	min/avg	fg-fga	pct	fg-fga	pct	ft-fta	pct	off	def	tot	avg	pf	fo	ast	to	blk	stl	pts	av
2015-16	29-4	249/8.6	21-59	.356	9-29	.310	18-23	.783	4	18	22	0.8	23	0	15	16	0	7	69	2.
2016-17	3-0	52/17.3	12-22	.545	3-6	.500	4-6	.667	1	7	8	2.7	3	0	4	1	0	3	31	10
TOTAL	32-4	301/9.4	33-81	.407	12-35	.343	22-29	.759	5	25	30	0.9	26	0	19	17	0	10	100	3.





TARIK PHILLIP

6-3 | 195 | G | Sr.

Independence CC Queen City Prep (N.C.) Brooklyn, N.Y.



Tarik Phillip Highs

S	eason	Ca	reer
Minutes 2	7 New Hampshire/11-20	34	Oklahoma/2-20-16
Points 10	New Hampshire/11-20	22	lowa State/2-22-16
Rebounds	5 two times	5	six times
Assists	4 New Hampshire/11-20	10	Stetson/11-20-15
Turnovers	3 Mount St. Mary's/11-11	6	Stephen F. Austin/3-18-16
Blocks ()	3	TCU/3-10-16
Steals	2 New Hampshire/11-20	5	Kansas State/2-11-15
FGM	4 Miss. Valley St./11-14	6	three times
FGA 6	5 New Hampshire/11-20	11	Texas/2-16-16
FG% 1.000 (4-4	Miss. Valley St./11-141.00	00 (2-2)	four times
3FGM	1 two times	6	lowa State/2-22-16
3FGA	2 two times	8	lowa State/2-22-16
3FG% 1.000 (1-	I) Miss. Valley St./11-141.00	00 (2-2)	Marshall/12-17-15
FTM ·	4 New Hampshire/11-20	8	two times
FTA 6	5 New Hampshire/11-20	9	three times
FT% 1.000 (2-2	 Mount St. Mary's/11-111.0 	000 (8-8) LSU/12-4-14

• Has appeared in 72 games at WVU, making three career starts

West Virginia (2016-17)

- Had 10 points, five rebounds, four assists and two steals against New Hampshire
- Scored nine points with five rebounds against Mississippi Valley State
 - Made first career start against Mount St. Mary's and finished with nine points

West Virginia (2015-16)

- Appeared in all 35 contests
- Averaged 9.3 points and 2.5 rebounds per game
- Shot 41.7 percent from the field and 40.9 percent from 3-point range
- Shot 70.5 percent from the free throw line with a team-leading 103 made free throws
- Had 98 assists and 53 steals
- Averaged 22.3 minutes per game off the bench
- Was eighth in the Big 12 in steals per game (1.51)
- Finished 14th in the Big 12 in free throw percentage
- Finished with 13 points and three blocks against TCU in the Big 12 Championship
- Scored 11 points at Baylor
- Had 13 points against Texas Tech
- Scored a career high 22 points, including 6 of 8 from 3 point range, against lowa State
- Posted a team-high 17 points against Oklahoma
 - Had 19 points and four assists at Texas
- Scored 11 points at Kansas
- Had nine points and seven assists in the win at Iowa State
- Had 15 points at Florida, including three 3-point field goals
- Scored 20 points, including eight points in the final 58 seconds, in the win at Texas Tech
- Had seven points, five rebounds, two assists, one block and three steals at Oklahoma
- Scored a career-high 18 points with three assists in the win at TCU
- Posted 14 points, including the go-ahead basket, in the double-overtime win at Kansas State
- Scored 12 points at Virginia Tech
- Had nine points and five assists against Eastern Kentucky
- Scored 11 points with four assists against Marshall
- Had 10 points and four assists against UL Monroe
- Scored five points in games against Richmond and San Diego State in Las Vegas
- Registered a career-high 10 assists against Stetson

West Virginia (2014-15)

- Appeared in 34 games as a sophomore
- Averaged 4.1 points per contest
- Shot 46.9 percent from the field
- Averaged 12.9 minutes per game
- Had 28 assists and 38 steals
- Had six points and four rebounds against Maryland in the NCAA Tournament
- Scored nine points against Buffalo in the NCAA Tournament, including a late 3 to help seal the win
- \bullet Had eight points with three assists against Oklahoma State
- Scored a season-high 13 points at Kansas

							Phillip,	Tarik												
			Total		3-Point		F-Throw	s		Rebo	ounds								Scori	ng
Season	gp-gs	min/avg	fg-fga	pct	fg-fga	pct	ft-fta	pct	off	def	tot	avg	pf	fo	ast	to	blk	stl	pts	avg
2014-15	34-0	439/12.9	45-96	.469	6-28	.214	42-61	.689	21	30	51	1.5	49	0	28	33	2	38	138	4.1
2015-16	35-0	782/22.3	93-223	.417	36-88	.409	103-146	.705	24	63	87	2.5	87	3	98	71	9	53	325	9.3
2016-17	3-3	63/21.0	10-15	.667	2-5	.400	6-10	.600	1	12	13	4.3	6	0	9	5	0	4	28	9.3
TOTAL	72-3	1284/17.8	148-334	.443	44-121	.364	151-217	.696	46	105	151	2.1	142	3	135	109	11	95	491	6.8









Logan Routt Highs

	Sea	ason
Minute	s 4	New Hampshire/11-20
Points	2	New Hampshire/11-20
Rebour	nds 2	New Hampshire/11-20
Assists	0	
Turnov	ers O	
Blocks	1	New Hampshire/11-20
Steals	0	
FGM	1	New Hampshire/11-20
FGA	1	New Hampshire/11-20
FG%	1.000 (1-1)	New Hampshire/11-20
3FGM	0	
3FGA	0	
3FG%	.000	
FTM	0	
FTA	0	
FT%	.000	

• Has appeared in two career games

West Virginia (2016-17)

- Scored his first collegiate basket against New Hampshire
- Played three minutes in his first collegiate game vs. Mississippi Valley State

West Virginia (2015-16)

• Sat out his freshman season from competition

In High School

- Tallied 1,089 career points at Cameron High
- Scored 493 points as a senior
- Averaged 20 points, four assists, 14 rebounds and six blocks per game
- Set school records for blocks in a season (146) and career (325)
- Shot 66 percent from the field
- Had 22 double-doubles and three triple-doubles
- Mason-Dixon Co-Player of the Year
 - Named an OVAC All-Star and North-South All-Star
 - All-State Class A First Team
- All-USA Today Team Second Team selection
- Played for coach Chad Clutter
- Played AAU basketball for the West Virginia Reign
- Was a three-year starter at quarterback
- Captain who was named honorable mention all-state
- Recorded 13 wins as a starter
- Played baseball for three years in high school
- Earned OVAC First-Team honors
- Was OVAC Player of the Year Runner-Up
- Had eight career home runs and hit .380 as a junior
- Earned third team all-state honors

							Routt, L	ogan												
			Total		3-Point		F-Throw	s		Rebo	unds								Scori	ng
Season	gp-gs	min/avg	fg-fga	pct	fg-fga	pct	ft-fta	pct	off	def	tot	avg	pf	fo	ast	to	blk	stl	pts	avg
2016-17	2-0	7/3.5	1-1	1.000	0-0	.000	0-0	.000	1	1	2	1.0	4	0	0	0	1	0	2	1.0
TOTAL	2-0	7/3.5	1-1	1.000	0-0	.000	0-0	.000	1	1	2	1.0	4	0	0	0	1	0	2	1.0






BRANDON WATKINS

6-9 | 225 | F | Sr.

Grady HS Decatur, Ga.



Brandon Watkins Highs

	Sea	ison	Care	er
Minute	s 13	Miss. Valley St./11-14	25	Marshall/12-14-13
Points	9	Mount St. Mary's/11-11	14	Kansas State/2-11-15
Rebour	nds 8	Mount St. Mary's/11-11	11	Marshall/12-14-13
Assists	1	Mount St. Mary's/11-11	2	two times
Turnov	ers 1	Mount St. Mary's/11-11	4	Marshall/12-14-14
Blocks	2	Miss. Valley St./11-14	5	Texas/1-13-14
Steals	2	Miss. Valley St./11-14	2	four times
FGM	4	two times	6	two times
FGA	9	Miss. Valley St./11-14	11	Texas/3-13-14
FG%	.800 (4-5)	Mount St. Mary's/11-111.0	00 (3-3)	Kansas/2-8-14
3FGM	0		0	
3FGA	0		0	
3FG%	.000		.000	
FTM	1	Mount St. Mary's/11-11	2	five times
FTA	5	Mount St. Mary's/11-11	5	Mount St. Mary's/11-11-16
FT%	.200 (1-5)	Mount St. Mary's/11-112-2	2 (1.000)	three times

• Has played in 80 career games, making one start

West Virginia (2016-17)

- Had eight points, seven rebounds and two blocks against Mississippi Valley State
- Scored nine points and grabbed eight rebounds in 12 minutes against Mount St. Mary's

West Virginia (2015-16)

- Played in 23 contests
- Scored 14 points and grabbed 24 rebounds
 Blocked six shots
- BIOCKED SIX STIOLS
 - Missed the first six games recovering from off-season knee surgery
 - Scored two points at Florida
- Had two points and two rebounds against Oklahoma State
- Grabbed five rebounds and had two blocks in the win at TCU
- Scored six points with six rebounds in his first game back against Kennesaw State

West Virginia (2014-15)

- Named to the Academic All-Big 12 Men's Basketball Second Team
- Played in 23 games before a knee injury sidelined him for the remainder of the season
- Averaged 1.9 points and 1.4 rebounds per game
- Blocked 14 shots
- Finished with a career-high 14 points and nine rebounds in 17 minutes in the win over Kansas State
- Had two blocks at Oklahoma
- Scored two points against Texas Tech
- Had four points and four rebounds at Texas Tech
- Finished with six points and eight rebounds in seven minutes at TCU
- Had five points against Marshall
- Scored two points at Northern Kentucky
- Missed the first seven games due to illness
- Returned for the LSU game and finished with two points and two blocks

West Virginia (2013-14)

- Played in 32 games, making one start
- Averaged 11.3 minutes per game
 - Averaged 2.7 points and 2.8 rebounds per contest
 - Shot 45.2 percent from the field
 - Led West Virginia in blocks with 24
- Team highs of 10 points and seven rebounds against Texas in Big 12 Championship
- Scored four points against TCU
- Grabbed five rebounds against lowa State
- Had six rebounds, five blocks and four points against Texas
- Finished with five points and eight rebounds at Texas Tech
- Made his first career start vs. William & Mary, finished with two points and four rebounds
- Had eight rebounds, three blocks and two steals in 16 minutes against Purdue
- Named Most Outstanding Player of the Chesapeake Energy Capital Classic
- First career double double with 12 points and 11 rebounds against Marshall

							Watkins, B	rando	n											
			Total		3-Point		F-Throw:	s		Rebo	ounds								Scorir	ng
Season	gp-gs	min/avg	fg-fga	pct	fg-fga	pct	ft-fta	pct	off	def	tot	avg	pf	fo	ast	to	blk	stl	pts	avg
2013-14	32-1	361/11.3	38-84	.452	0-0	.000	9-25	.360	38	51	89	2.8	78	3	10	10	24	11	85	2.7
2014-15	23-0	154/6.7	19-41	.463	0-0	.000	6-14	.429	21	12	33	1.4	27	0	4	15	14	5	44	1.9
2015-16	23-0	125/5.4	6-18	.333	0-0	.000	2-6	.333	10	14	24	1.0	30	0	4	10	6	1	14	0.6
2016-17	2-0	25/12.5	8-14	.571	0-0	.000	1-5	.200	7	8	15	7.5	2	0	1	1	2	3	17	8.5
TOTAL	80-1	665/8.3	71-157	.452	0-0	.000	18-50	.360	76	85	161	2.0	137	3	19	36	46	20	160	2.0









Lamont West Highs

		JEC	13011
Minute	2S	18	New Hampshire/11-20
Points		13	New Hampshire/11-20
Rebou	inds	8	Mount St. Mary's/11-11
Assists	5	3	New Hampshire/11-20
Turno	vers	1	Mount St. Mary's/11-11
Blocks		1	Mount St. Mary's/11-11
Steals		1	three times
FGM		5	New Hampshire/11-20
FGA		8	two times
FG%	.625 (5-8)	New Hampshire/11-20
3FGM		2	New Hampshire/11-20
3FGA		3	two times
3FG%	.667 (2-3)	New Hampshire/11-20
FTM		4	Miss. Valley St./11-14
FTA		4	Miss. Valley St./11-14
FT%	1.000 (4-4)	Miss. Valley St./11-14

• Has played in three career games

West Virginia (2016-17)

- Had 13 points on 5 of 8 shooting and three assists in 18 minutes against New Hampshire
- Scored 12 points in nine minutes against Mississippi Valley State
 - Scored seven points and grabbed eight rebounds vs. Mount St. Mary's in his first collegiate game

West Virginia (2015-16)

Sat out his first season from competition

In High School

- Averaged 17.8 points, 7.7 rebounds, 1.4 assists and 2.6 blocks per game at Miller Grove High in Lithonia, Georgia
- Shot 59 percent from the field and 73 percent from the free throw line
- Led Miller Grove to a 27-4 record and a 14-0 mark in Region 6-AAAAA, falling shy of the Class AAAAA state championship
- Had double-doubles with 11 points and 12 rebounds against Druid Hills and 14 points and 10 rebounds against Southwest DeKalb
- Played for coach Sharman White
- Earned a spot on the 2015 DeKalb County Boys' All-Star team
- Earned Class AAAAA Georgia All-State Honorable Mention honors

 Previously attended Withrow High in Cincinnati, the same school as current Mountaineer Devin Williams

							West, La	mont											
			Total		3-Point		F-Throw	s		Rebo	unds								Scoring
Season	gp-gs	min/avg	fg-fga	pct	fg-fga	pct	ft-fta	pct	off	def	tot	avg	pf	fo	ast	to	blk	stl	pts avo
2016-17	3-0	41/13.7	12-23	.522	3-8	.375	5-6	.833	5	6	11	3.7	8	0	5	1	1	3	32 10.7
TOTAL	3-0	41/13.7	12-23	.522	3-8	.375	5-6	.833	5	6	11	3.7	8	0	5	1	1	3	32 10.7





(7) @WVUHoops #HailWV

Game #1

No. 20/18 West Virginia 87, Mount St. Mary's 59 Nov. 11, 2016 • WVU Coliseum

Morgantown, W.Va.

	unt St. Mary's 59 • 0-1		Total	3-Ptr		Rel	bound	is							
**	Player		EG-EGA	FG-FGA	FT-FTA	Off	Def	Tot	PF	трl	А	то	Blk	Stil	Min
05	Wray, Chris	f	2-3	0-0	1-2	2	1	3	3	5	1	3	0	1	19
01	Sallah, Mawdo	c	0-2	0-0	1-2	1	1	2	4	1	0	0	0	ò	14
00	Robinson, Junior	g	1-10	1-6	2-2	1	2	3	2	5	3	1	1	2	32
23	Alexander, Greg	g	5-11	4-9	1-2	0	1	1	0	15	0	0	2	2	30
55	Long, Elijah	g	5-10	0-2	4-4	0	5	5	3	14	4	8	0	0	28
04	Nwandu, Khalid	a	0-2	0-0	3-6	0	2	2	3	3	0	3	1	ő	14
10	Wilson, Miles		4-8	1-2	2-2	2	2	4	4	11	0	3	1	ŏ	21
11	Miller, Will		1-4	1-4	0-0	0	1	1	1	3	1	2	0	1	18
12	Glover, Charles		0-1	0-1	0-0	0	0	0	0	0	1	1	0	Ó	7
20	Gurdon, Sean		0-0	0-0	0-0	0	1	1	0	ő	0	0	0	0	2
25	Thurston, Bryce		1-1	0-0	0-0	0	1	1	0	2	0	0	0	ő	4
64	Gomes, Ryan		0-2	0-0	0-0	1	3	4	5	0	0	0	0	ŏ	11
	Team		02	00	00	4	1	5	0	- V	0	0		Ŭ	
	Totals		19-54	7-24	14-20	11	21	32	25	59	10	21	5	6	200
										001					
	FG % 1st Half: 7-28 25.05			-26 46.3			19-54		5.2%						Deadba
				-9 33.3			7-24		9.2%					н	teboun 3
	FT % 1st Half: 6-8 75.05	% 2r	nd half: 8	-12 66.3	7% Gai	me: '	14-20	7)	0.0%						3
**	Player Adrian Nathan														
11	Adrian, Nathan	f	4-6	1-2	4-5	1				13	3	2	0	0	22
23	Ahmad, Esa	f													
45	Macon, Elijah	с													
02	Carter, Jevon	g													
12	Phillip, Tarik	9													
00	Myers, Teyvon														
03	Bolden, James														
13	Long, James														
14	Harler, Chase														
15	West, Lamont														
20															
25	Bender, Maciej														
			3-5	0-0	5-6				2	11	0	1	2	0	12
50															000
50	Team														
50	Totals		32-67	6-18	17-29	19	26	45	21	87	12	13		9	200
	Totals	% 2r								87	12	13	1		
31	Totals FG % 1st Half: 17-31 54.89 FG % 1st Half: 1-7 14.39	% 2r	nd half: 15	-36 41.3 -11 45.5	7% Gai 5% Gai	me: 3	32-67	4	7.8% 3.3%	87	12	13	1		Deadba
3	Totals FG % 1st Half: 17-31 54.89 FG % 1st Half: 1-7 14.39	% 2r	nd half: 15 nd half: 5	-36 41.3 -11 45.5	7% Gai 5% Gai	me: 3 me:	32-67 6-18	4	7.8% 3.3%	87	12	13	/		Deadba
31	Totals FG % 1st Half: 17-31 54.89 FG % 1st Half: 1-7 14.39 FT % 1st Half: 8-14 57.19	% 2r % 2r	nd half: 15 nd half: 5 nd half: 9	-36 41.3 -11 45.5	7% Gai 5% Gai	me: 3 me:	32-67 6-18	4	7.8% 3.3%	87	12	13	/		Deadba
I 3I Offic	Totals FG % 1st Half: 17-31 54.85 FG % 1st Half: 1-7 14.35 FT % 1st Half: 8-14 57.15 ials: Ray Natili, Gerry Pollard, 1	% 2r % 2r °ommy	nd half: 15 nd half: 5 nd half: 9 Short	-36 41.1 -11 45.5 -15 60.0	7% Gai 5% Gai	me: 3 me:	32-67 6-18	4	7.8% 3.3%	87	12	13	/		Deadba
I 3I Offic Tech	Totals FG % 1st Half: 17-31 54.8% FG % 1st Half: 1-7 14.3% FT % 1st Half: 8-14 57.1% ials: Ray Natili, Gerry Pollard, 7 nical fouls: Mount St. Mary's-N	% 2r % 2r °ommy	nd half: 15 nd half: 5 nd half: 9 Short	-36 41.1 -11 45.5 -15 60.0	7% Gai 5% Gai	me: 3 me:	32-67 6-18	4	7.8% 3.3%	87	12	13	1		Deadba
I 3I Offic Tech Atter	Totals FG % 1st Hall: 17-31 54.8; FG % 1st Hall: 1-7 14.3; FT % 1st Hall: 8-14 57.1; ials: Ray Natili, Genry Pollard, 7 inical fouls: Mount St. Mary's-N idance: 10510	% 2r % 2r fornmy one. W	hd half: 15 hd half: 5 hd half: 9 Short lest Virginia	-36 41.3 -11 45.9 -15 60.0	7% Gai 5% Gai	me: 3 me:	32-67 6-18	4	7.8% 3.3%	87	12	13	/		Deadba
Offic Tech Atter Gom	Totals 56 % 1st Half: 17-31 54.8% FG % 1st Half: 1-7 14.3% 57 FT % 1st Half: 8-14 57.1% 14.3% inals: Ray Natili, Gerry Pollard, 1 nicial fouls: Mount St. Marys-N Nidance: 10510 es (MSM) fouled out with 2:24	Total 3-Ptr Rebunds Total 2-3 0-0 1 2 3 1 5 1 1 3 0 17 Total 2-3 0-0 1 2 2 1 0 2 2 1 1 0 1 2 1 0 0 10 0 Total 3-5 1-2 2 2 0 3 1 2 9 2 3 0 1 15 1 1 0 1 0 2 10 0 10 0 10 10 Total 3-5 1-2 2 2 0 3 1 2 9 2 3 0 1 15 1 0 1 0 1 0 10 0 10 0 10 10 10 Total 3-5 1-2 0 2 2 1 1 1 0 1 0 0 0 0 0 0 10 0 10													
Offic Tech Gom	Totals FG % 1st Hall: 17-31 54.8; FG % 1st Hall: 1-7 14.3; FT % 1st Hall: 8-14 57.1; ials: Ray Natili, Genry Pollard, 7 inical fouls: Mount St. Mary's-N idance: 10510	:4-15 26.7% 27 :6-8 75.0% 27 :87 • 1-0 87 10 han 1 1 ah 5 5 on 0 0 bhan 1 0 ah 1 0 ah 1 0 se 0 0			7% Gai 5% Gai	me: 3 me:	32-67 6-18 17-29	435	7.8% 3.3% 8.6% In	0	Ŧ	2nd	Fi	E R	Deadba teboun: 7,1

Recap

Last FG - MOUNT 2nd-04:10, WVU 2nd-01:30. Largest lead - MOUNT None, WVU by 30 2nd-00:33. MOUNT led for 00:00 WVU led for 37:45. Game was:

West Virginia forced 21 turnovers that turned into 26 points and that powered the 20th-ranked Mountaineers to a season-opening 87-59 victory over Mount St. Mary's at the WVU Coliseum.

A curious crowd of 10,510 got their first look at the newly renovated concourse area to the 46-year-old arena, and then watched the same old Bob Huggins' Mountaineers run away with another non-conference home victory.

"Generally when you miss free throws the way we missed free throws, and you are as careless with the ball the way we were today, you're not really ready to play," said Huggins. "We just weren't very good.'

Nathan Adrian led a balanced stat sheet with 13 points on fourof six shooting, freshman Sagaba Knonate came off the bench to contribute 11 points and six rebounds and Jevon Carter added 10.

"I was really encouraged with Sags. I thought Sags played really well; protects the basket, he rebounds the ball, he catches the ball so I was happy with him," said Huggins.

Eleven different players had double-digit minutes, no starter played more than Carter's 27 and eight different guys scored seven points or more

West Virginia (1-0) shot 47.8 percent from the floor, hit 17 of 29 from the free throw line, made six of 18 from 3 and never trailed in the game, leading by 19 at halftime and reaching its biggest margin of 29 at the end of the game.

The Mountaineers grabbed 19 offensive rebounds, blocked seven shots - three coming from junior forward Elijah Macon - and made six steals

Mount St. Mary's (0-1) got 15 points from Greg Alexander, 14 from Elijah Long and 11 from Miles Wilson.

West Virginia had a 45-32 edge on the glass in a game that featured a foul a minute - a combined 46 in 40 minutes of action.

"I was extremely disappointed in the second half with the pressure when they just kept driving down and shooting layups," said Huggins. "That hasn't happened in two years and now all of a sudden with this group it's happening."

Notebook

The Mountaineers now own a 93-15 all-time record in season openers, including a 99-9 record in home openers.

The crowd of 10,510 was the fifth time in Coliseum history that WVU had a crowd of 10,000 or more in the month of November.

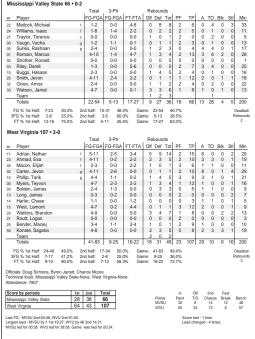
Tarik Phillip made his first career start as a Mountaineer.

Game #2

No. 19/19 West Virginia 107, Mississippi Valley State 66 Nov. 14, 2016 • WVU Coliseum

Morgantown, W.Va.

Mississippi Valley State 66 • 0-2



Recap

Score tied - 0 times. Lead changed - 0 times

Nathan Adrian scored 15 points and grabbed 14 rebounds to lead 19th-ranked West Virginia to a 107-66 victory over Mississippi Valley State at the WVU Coliseum.

The Delta Devils led briefly 3-2 on an Isaac Williams 3 but the Mountaineers had this one in hand by the 15-minute mark of the first half, leading 21-7.

"I thought we came out and played with a lot of energy and played pretty well early and in the second half we decided we were done for the day." said West Virginia coach Bob Huggins.

At halftime, the margin swelled to 64-28 and for a while it looked like West Virginia might challenge the Coliseum record for points scored, that coming against Alaska Fairbanks on November 25, 1994 when the Mountaineers put 132 on the Nanocks, but WVU hit a lull at the six-minute mark and remained stuck on 96 points for more than three minutes.

"I understand it's hard to play when you're up by 40 at halftime or whatever it was, but all we talked about at halftime was get better," said Huggins. "And we talked about was where they were entering the ball, how they were entering the ball, how we can do a better job, can we work on this in the second half? But we didn't."

Tevvon Mvers eventually scored the team's 100th point with 2:22 left

Huggins once again substituted liberally, particularly in the second half and usually following mistakes, with all 13 players dressed getting significant minutes.

In the season opening blowout win against Mount St. Mary's, 11 different players got into the scoring column. This time, it was 12, with WVU also getting double digit efforts from Myers and Lamont West (12 each) and 10 from Esa Ahmad and Jevon Carter.

"I know I'm playing a lot of people and I'm playing a lot of combinations and our deal was we are going to play more people than anybody else and be fresher than everybody else and we gave up nine layups and a tip in in the second half," noted Huggins. 'That's uncalled for and it didn't happen in the first half when we were chasing them down.

Mississippi Valley State committed 26 turnovers which translated into 34 points for the Mountaineers

An announced crowd of 7.807 attended the game.

Notebook

The Mountaineers had 64 points at halftime, five points shy of the school record for first half points set against Alaska-Fairbanks in 1994

Game #3

No. 19/19 West Virginia 100, New Hampshire 41 Nov. 20. 2016 • WVU Coliseum

Morgantown, W.Va. • NIT Season Tip-Off

10	Plaver		Total	3-Ptr FG-FGA	CT.CTA		boun Def		PF	TP	A	то	DIF	Sti	Min
12	Iba Camara		5-12	0+0	0-1	1	11	12	2	10	1	7	2	1	31
2	Tanner Leissner		2-8	0-0	4-4	2	9	11	2	8	1	1	0	2	39
21	Jaleen Smith			0+2	0-0	2	2	2	5	0	4	5	0	2	27
00 05	Daniel Dion			2-7	2-3	0	1	2	3	10	4	5	0	1	40
35 11	Jordan Reed			1-2	0-0	0	0	0	3	3	0	2	0	0	40
1	Keon Burns		0-3	0-3	0-0	0	0	0	1	0	1	4	0	0	12
0	John Oawuche		1-1	0-3	2-2	2	2	4	0	4	0	4	0	0	15
-	Kiiana Love		2-5	1-3	0-0	2	0	4	3	4	0	8	0	0	14
4	David Watkins		0-4	0-3	1-2	0	2	2	0	0 1	0	2	0	0	9
2	Team		0+4	0-3	1-2	3	1	4	0		0	2	0	0	9
	Totals		14-46	4-21	9-12	8	28	36	18	41	8	34	2	4	200
	Totais		14-40	4-21	9-12	0	28	30	10	41	0	34	2	4	200
				-24 29.			14-46		0.4%						Deadball
				2-11 18.		me:	4-21		9.0%					F	tebound
	FT % 1st Half: 4-4 10	00.0%	2nd half:	5-8 62.	5% Ga	me:	9-12	75	5.0%						1
Ne	st Virginia 100 • 3-0														
	ot thighna roo o o		Total	3-Ptr		Po	boun	de							
	Plaver			FG-FGA				Tot	PF	TP	A	то	Blk	Sti	Min
-				2-5	0-0	5	2	7	0	12	4	0	0	0	26
1	Adrian, Nathan			1-4	5-7	3	5	8	1	14	4	1	0	2	20
3	Ahmad, Esa			0-0	0-2	3	5	2	2	14	2	0	1	2	25
0 2	Konate, Sagaba			2-6	0-2	0	3	2	1	12	3	3	1	5	29
	Carter, Jevon			2+6	0-0 4-6	0	3	3	1	12	3	3	1	2	29
2	Phillip, Tarik		3-6	1-2	0-1	0	3	3	1	11	4	1	0	1	16
	Myers, Teyvon Bolden, James		2-3	2-3	0-1	0	0	0	0	6	2	1	0	0	7
13			2-3	2-3	0-0	0	0	0	0	6	2	1	0	3	8
3	Long, James		3-5	3-5	0-0	0	1	1	3	9	2	1	0	2	14
4	Harler, Chase		3-5	2-3	1-2	0	2	2	3	13	2	1	0	2	14
5	West, Lamont		5-8	2-3	1-2	0	2	2	2	13	3	0	1	1	18
1	Routt, Logan		1-1	0-0	1-2	1	1	2	2	2	0	1	1	0	4
5	Bender, Maciej		1-1	0-0	1-2	0	2	2	4	3	0		1	0	10
_	Team					-						1			
	Totals		37-68	15-32	11-20	10	26	36	16	100	24	11	4	19	200
	FG % 1st Half: 18-32	56.3%	2nd half: 1	9-36 52.	8% Ga	me:	37-68	5	4.4%						Deadbal
			2nd half: 1				15-32		5.9%					F	ebound
	FT % 1st Half: 5-8 (32.5%	2nd half: 6	6-12 50.	0% Ga	me:	11-20	5	5.0%						2
ffic	ials: Bert Smith, Gary Max	well. Kevir	Mathis												
ech	nnical fouls: New Hampshir			-None.											
	ndance: 8842														
	h (UNH) fouled out with 7:	39 remaini	ng in the ga	me.											
	re by periods	1st	2nd 1	otal					In	c	eff	2nd	Fa	ist	
	/ Hampshire	20		41			Point	\$	Pain	: T)	0 0	Chance	Bre	eak	Bench
Sco							UNH		10		7	6		2	10
Sco Vev	st Virginia	46	54 .	100			WVU		32	4		9	- 7		50

Recap

Bob Huggins said after the first two games that he wanted a full 40 minutes from his 19th-ranked WVU men's basketball team.

He got it against New Hampshire.

West Virginia smothered the Wildcats with a suffocating full-court press and some accurate 3-point shooting to roll to a 100-41 victory at the WVU Coliseum in the opening game of the NIT Season Tip Off in front of 8.842.

"I thought our rotations were really good, it's a hard matchup for them - they're a half-court team that likes to run a lot of sets and Bill (Herrion) does a great job of coaching them," said West Virginia coach Bob Huggins, now six wins shy of becoming just the ninth coach in NCAA Division I history to achieve 800 career victories. "That pressure keeps mounting and mounting and mounting and I like what we did today.

West Virginia (3-0) used a 24-4 run early in the first half to build an insurmountable 46-20 halftime lead. In the second half, the Mountaineers kept their foot on the pedal as Huggins used every player he had available

Six different players reached double figures, led by sophomore forward Esa Ahmad's career-high-tying 14 points.

"We've been on him pretty good kind of revving the motor up a little more and I thought he played a lot harder today," said Huggins. "When he's running the floor and getting a full head of steam he's probably going to finish it over most people."

Freshman forward Lamont West contributed 13, Jevon Carter and Nathan Adrian 12 each, 11 by Teyvon Myers and 10 from Tarik Phillip.

The backups even got into the act, freshman guard Chase Harler scoring nine, backup guards James Long and Beetle Bolden contributing six each and freshman center Logan Routt recording a late tip in basket for his first career points as a Mountaineer

Overall, WVU's bench outscored UNH's 50-10.

The only unresolved matter was if West Virginia was going to set a school record for forced turnovers established in 2014 with 36 against VMI.

New Hampshire finished two shy of that with 34. West Virginia shot 54.4 percent overall, and 46.8 percent from 3, making 15 of 32.

Notebook

West Virginia scored 100 or more points in back-to-back games for the first time since the second and third games of the 1997-98 season.



@WVUHoops



2016-17 Mountaineer Basketball West Virginia Combined Team Statistics (as of Nov 20, 2016) All games



RECORD: OVERALL HOME AWAY NEUTRAL ALL GAMES 3-0 3-0 0-0 0-0 CONFERENCE 0-0 0-0 0-0 0-0 NON-CONFERENCE 3-0 0-0 3-0 0-0

					Total		3-Poi	nt	F-Thr	OW	F	Rebou	inds									
##	Player	gp-gs	min	avg	fg-fga	fg%	3fg-fga	3fg%	ft-fta	ft%	off	def	tot	avg	pf	dq	а	to	blk	stl	pts	avg
11	Adrian, Nathan	3-3	77	25.7	14-30	.467	5-12	.417	7-9	.778	11	13	24	8.0	5	0	13	2	0	2	40	13.3
02	Carter, Jevon	3-3	85	28.3	13-29	.448	5-17	.294	1-2	.500	0	6	6	2.0	4	0	13	4	2	9	32	10.7
23	Ahmad, Esa	3-3	65	21.7	12-29	.414	1-6	.167	7-9	.778	6	10	16	5.3	4	0	7	5	0	3	32	10.7
15	West, Lamont	3-0	41	13.7	12-23	.522	3-8	.375	5-6	.833	5	6	11	3.7	8	0	5	1	1	3	32	10.7
00	Myers, Teyvon	3-0	52	17.3	12-22	.545	3-6	.500	4-6	.667	1	7	8	2.7	3	0	4	1	0	3	31	10.3
12	Phillip, Tarik	3-3	63	21.0	10-15	.667	2-5	.400	6-10	.600	1	12	13	4.3	6	0	9	5	0	4	28	9.3
20	Watkins, Brandon	2-0	25	12.5	8-14	.571	0-0	.000	1-5	.200	7	8	15	7.5	2	0	1	1	2	3	17	8.5
50	Konate, Sagaba	3-1	47	15.7	8-15	.533	0-0	.000	5-8	.625	5	8	13	4.3	4	0	2	4	6	4	21	7.0
03	Bolden, James	3-0	30	10.0	6-12	.500	5-10	.500	0-0	.000	1	4	5	1.7	2	0	3	2	0	0	17	5.7
45	Macon, Elijah	2-2	28	14.0	4-6	.667	0-0	.000	3-6	.500	2	2	4	2.0	4	0	2	2	3	1	11	5.5
14	Harler, Chase	3-0	33	11.0	4-10	.400	3-5	.600	2-4	.500	0	3	3	1.0	5	0	3	3	0	3	13	4.3
25	Bender, Maciej	3-0	29	9.7	4-6	.667	1-2	.500	3-6	.500	2	1	3	1.0	6	0	1	2	2	1	12	4.0
13	Long, James	3-0	18	6.0	2-6	.333	2-4	.500	0-0	.000	0	0	0	0.0	3	0	2	1	0	5	6	2.0
21	Routt, Logan	2-0	7	3.5	1-1	1.000	0-0	.000	0-0	.000	1	1	2	1.0	4	0	0	0	1	0	2	1.0
	Team										5	2	7					1				
	Total	3	600		110-218	.505	30-75	.400	44-71	.620	47	83	130	43.3	60	0	65	34	17	41	294	98.0
	Opponents	3	600		55-154	.357	16-58	.276	40-59	.678	28	76	104	34.7	61	2	31	81	11	15	166	55.3

TEAM STATISTICS	WVU	OPP	Date	Opponent		Score	Att.
SCORING	294	166	11/11/16	MOUNT ST. MARY'S	W	87-59	10510
Points per game	98.0	55.3	11/14/16	MISSISSIPPI VALLEY STATE	W	107-66	7807
Scoring margin	+42.7	-	+ 11/20/16	NEW HAMPSHIRE	W	100-41	8842
FIELD GOALS-ATT	110-218	55-154					
Field gool not	ГОГ	257					

+ NIT Season Tip-Off, Morgantown, W.Va.

* = Conference game

SCORING			294	166
Points per game			98.0	55.3
Scoring margin			+42.7	-
FIELD GOALS-ATT			110-218	55-154
Field goal pct			.505	.357
3 POINT FG-ATT			30-75	16-58
3-point FG pct			.400	.276
3-pt FG made per game	<u> </u>		10.0	5.3
FREE THROWS-ATT			44-71	40-59
Free throw pct			.620	.678
F-Throws made per gar	ne		14.7	13.3
REBOUNDS			130	104
Rebounds per game			43.3	34.7
Rebounding margin			+8.7	-
ASSISTS			65	31
Assists per game			21.7	10.3
TURNOVERS			34	81
Turnovers per game			11.3	27.0
Turnover margin			+15.7	-
Assist/turnover ratio			1.9	0.4
STEALS			41	15
Steals per game			13.7	5.0
BLOCKS			17	11
Blocks per game			5.7	3.7
ATTENDANCE			27159	0
Home games-Avg/Gam	ie		3-9053	0-0
Neutral site-Avg/Game			-	0-0
Score by Periods	1st	2nd	Totals	
West Virginia	153	141	294	
Opponents	72	94	166	



2016-17 Mountaineer Basketball West Virginia Points-Rebounds-Assists (as of Nov 22, 2016) All games



				00	02	03	11	12	13	14
Opponent	Date	Score		MYERS, TEYV	CARTER, JEV	BOLDEN, JAM	ADRIAN,NAT	PHILLIP,TA	LONG, JAMES	HARLER,CHA
MOUNT ST. MARY'S	11/11/16	87-59	W	8-1-1	10-2-2	6-2-0	13-3-3	9-3-2	0-0-0	1-2-0
MISSISSIPPI VALLEY STAT	Г 11/14/16	107-66	W	12-4-1	10-1-8	5-3-1	15-14-6	9-5-3	0-0-0	3-0-1
NEW HAMPSHIRE	11/20/16	100-41	W	11-3-2	12-3-3	6-0-2	12-7-4	10-5-4	6-0-2	9-1-2
				45		04	00	05	45	50
				15	20	21	23	25	45	50
Opponent	Date	Score		15 WEST,LAMON	20 WATKINS,BR	21 ROUTT,LOGA	23 AHMAD,ESA	25 BENDER,MAC	45 MACON,ELIJ	50 KONATE,SAG
Opponent MOUNT ST. MARY'S	Date 11/11/16	Score 87-59	W							
	11/11/16			WEST,LAMON	WATKINS,BR	ROUTT,LOGA	AHMAD,ESA	BENDER,MAC	MACON,ELIJ	KONATE, SAG