

BASKETBALL

WVU ATHLETIC COMMUNICATIONS PO Box 877 | Morgantown, WV 26507-0877 304.293.2821

WVUSPORTS.com

2016-17 Schedule/Results

		cuare, m	
Date	Opponent	Television	Time/Results
N11	Mount St. Mary's	ROOT SPORTS	W/87-59
N14	Mississippi Valley State	ROOT SPORTS	W/107-66
N20	New Hampshire &	ROOT SPORTS	W/100-41
N24	vs. Illinois ^	ESPNU	W/89-57
N25	vs. Temple ^	ESPN2	L/77-81
N28	Manhattan &	ROOT SPORTS	W/108-61
D3	at Virginia	ESPNU	W/66-57
D7	vs. Western Carolina #	ROOT SPORTS	W/90-37
D10	VMI	ROOT SPORTS	W/90-55
D17	UMKC	ROOT SPORTS	W/112-67
D20	Radford	Nextar	W/84-57
D23	Northern Kentucky	ROOT SPORTS	W/92-61
D30	at Oklahoma State *	ESPN2	W/92-75
J3	at Texas Tech *	ESPNEWS	L/76-77 OT
J7	TCU *	ESPNU	W/82-70
J10	Baylor *	ESPN2	7:00 p.m.
J14	at Texas *	ESPN2	4:00 p.m.
J18	Oklahoma *	ESPN2	7:00 p.m.
J21	at Kansas State *	ESPN2	6:00 p.m.
J24	Kansas *	ESPN2	7:00 p.m.
J28	Texas A&M \$	ESPN	Noon
J31	at Iowa State *	ESPN2	9:00 p.m.
F4	Oklahoma State *	ESPNU	5:00 p.m.
F8	at Oklahoma *	ESPN2	9:00 p.m.
F11	Kansas State *	ESPN or ESPN2	Noon
F13	at Kansas *	ESPN	9:00 p.m.
F18	Texas Tech *	ESPN or ESPN2	2:00 p.m.
F20	Texas *	ESPN	9:00 p.m.
F25	at TCU *	ESPN or ESPN2	Noon/2:00 p.m.
F27	at Baylor *	ESPNU	7:00 p.m.
M3	lowa State *	ESPN2	7:00 p.m.
M8-11	Phillips 66 Big 12 Champ.	ESPN/ESPN2/ESPN	U TBA

& NIT Season Tip Off, Morgantown, W.Va. NIT Season Tip Off, Barclays Center, Brooklyn, N.Y.

- # Charleston W Va
- s SEC/Big Challenge
- Big 12 Conference game
- All Times Fastern

WVU Athletic Communications

Asst. Athletic Director/Cor	nmunicationsBryan Messerly
Email	bryan.messerly@mail.wvu.edu
Phone	
Twitter	@wvusidmess/@wvuhoops
Web	



big12sports.com



Bears (15-0, 3-0)

Game 16 - Baylor

DATE: Saturday, January 10, 2017 LOCATION: WVU Coliseum (14,000) in Morgantown, W.Va. TIPOFF: 7:00 p.m. ET SERIES: Baylor leads 7-3 TV: ESPN2 (Jon Sciambi and Miles Simon)



RADIO: Mountaineer Sports Network from IMG (Tony Caridi & Jay Jacobs) Sirius 83, XM 199 No. 10/9 West Virginia **OFFICIALS:** Announced on game day Mountaineers (13-2, 2-1)

No. 10 West Virginia Welcomes No. 1 Baylor to the Coliseum

- WVU is 4-8 all-time against AP-No. 1 teams. WVU's last win over an AP-No. 1 team was against Kansas on Jan. 12, 2016, 74-63 in Morgantown. Baylor is the seventh AP-No. 1 to visit Morgantown and second in as many years.
- This will be the fifth time WVU has hosted a game when both teams are ranked in the AP Top 10. The last was No. 3 Oklahoma and No. 10 West Virginia last season. WVU is 6-13 in games when both teams are ranked in the top 10.
- . Last season, WVU won 13 Big 12 games and 11 two years ago. WVU is 26-13 in the Big 12 in the last two-plus seasons.
- West Virginia is 112-30 at the WVU Coliseum under Bob Huggins, induding a 56-26 mark in league games.
- WVU is 521-150 (.780) all-time at the WVU Coliseum and 153-36 at the WVU Coliseum in the last 13 seasons.
- Under Bob Huggins at the WVU Coliseum, WVU is averaging 80.7 ppg while holding its opponents to 61.6 ppg.
- The Mountaineers have won 70 of their last 99 conference games at the WVU Coliseum. .
- Bob Huggins became the 10th NCAA Division I head coach to win 800 games on Dec. 17 against UMKC. .
- Bob Huggins is in 10th place all-time on the NCAA Division I winningest coaches list. His record now stands at 804-323 in his 35th season as a head coach. Huggins trails Eddie Sutton by two wins for ninth place all-time.
- Huggins is the third-winningest active Division I coach behind Mike Krzyzewski and Jim Boeheim.
- West Virginia is 148-33 in its last 181 games against unranked teams, including 78 of its last 87 at the Coliseum.
- West Virginia is 95-70 under Bob Huggins in conference regular season games.
- Bob Huggins is 51-40 in Big 12 Conference games. He is 41-34 at WVU, and was 10-6 at Kansas State in 2006-07.
- WVU's win at No. 6 Virginia was its first over a Top 10 team in a true non-conference road game since winning at No. 5 Kentucky on Dec. 20, 1957.
- WVU leads the country in scoring margin (28.7), turnover margin (13.7), turnovers forced (24.3) and steals (12.8). WVU ranks . third in offensive rebounds (16.0), third in assists (18.9), fourth in scoring offense (90.1), and 15th in scoring defense (61.4).
- Jevon Carter leads the Big 12 Conference in steals, while Nathan Adrian ranks second in offensive rebounds.
- The Mountaineers forced a school record 40 turnovers against Manhattan on Nov. 28.
- All but two Mountaineer opponents have had at least 18 miscues this year, including three with more than 30. WVU has had 15 or more steals seven times in 2016-17.
- The Mountaineers are forcing their opponents to turn it over on 32.0 percent of their possessions, tops in the country.
- WVU is holding its opponents to 0.80 points per possession, tops in the country.
- WVU has forced more turnovers (365) than its opponents have made field goals (312).
- WVU has taken 226 more shots than its opponents this season 999 to 773.
- WVU's bench has scored 30 or more in 32 of the last 42 games. This year's team is averaging 40.0 points from the bench.
- The Mountaineers' bench scored 62 points against Manhattan on Nov. 28.
- WVU has shot 43 percent or higher in every game this season, including four games of 50 percent or higher.
- West Virginia made its 27th appearance in the NCAA Championship last season, dating back to 1955.
- WVU finished in second place in the Big 12 Conference regular season and postseason tournament.
- The Mountaineers have been ranked 70 weeks in the AP poll under Bob Huggins, including 27 weeks in the AP Top 10. Huggins has had WVU ranked more weeks than any other coach in school history. Fred Schaus (1954-60) had WVU ranked for 60 weeks during his career.
- Dating back to last year, WVU has been ranked for 26 consecutive weeks in the AP poll and 43 of the last 46 weeks in the AP rankings. WVU has been ranked 46 consecutive weeks in the USA Today Coaches poll.
- The Mountaineers have won 52 of their last 53 games when holding opponents to 69 points or less.
- West Virginia has made at least one 3-point field goal in 573 consecutive games. •
 - West Virginia has allowed its opponent to shoot 50 percent or better only 55 times under Bob Huggins (326 games).
- WVU is 173-30 under Huggins when holding opponents to 69 points or less. WVU has won 62 of its last 64 and 118 of its last 129 games when holding opponents under 69 points.
- West Virginia is 59-3 under Bob Huggins when shooting 50 percent or better from the field.
- West Virginia is 167-28 under Bob Huggins when leading at halftime. .
- West Virginia is 175-16 under Bob Huggins when leading by 10 or more points in a game. •
- ٠ West Virginia is 148-10 under Bob Huggins when posting a higher shooting percentage than its opponent.
 - The Mountaineers are 158-28 under Bob Huggins when scoring 70 or more points in a game.
 - West Virginia is 157-37 under Bob Huggins when outrebounding its opponent.
- WVU is 18-12 all-time on Jan. 10 and 499-320 all-time in the month of January.

Bob Huggins

- Huggins is WVU's 21st head basketball coach. .
- Huggins is a Morgantown native and a 1977 graduate of • West Virginia University.
- Huggins has won 804 games in 35 seasons as a head . coach.
- Huggins ranks third in total victories among active . Division I head coaches.
- Huggins ranks 10th among the NCAA's all time • winningest coaches.
- Huggins' teams have participated in postseason play in 30 of 34 seasons, including 22 NCAA Tournaments.
- His squads have won 20 or more games in all but seven of his 34 campaigns, including 30 or more twice.
- Huggins averages 23.3 victories a season. .
- Huggins has made two NCAA Final Fours and four NCAA Elite Eight appearances.
- Huggins has been named national coach of the year six times
- Huggins' teams have finished in the Top 10 final rankings . nine times.
- Huggins has coached 12 All-Americans and 64 allconference selections.
- Huggins has coached 18 NBA draft picks, including six first . round selections and four lottery picks.
- Huggins has won 13 conference regular season titles.
- Huggins has won 10 conference tournament titles.
- Huggins has led West Virginia to seven NCAA Tournament appearances.

Year-Bv-Year

	ioui D	, ioui	
Year	School	Position	Record
1977-78	West Virginia	Grad. Assistant	12-16
1978-79	Ohio State (NIT)	Assistant Coach	19-12
1979-80	Ohio State (NCAA)	Assistant Coach	21-8
1980-81	Walsh College	Head Coach	14-16
1981-82	Walsh College (NAIA)	Head Coach	23-9
1982-83	Walsh College (NAIA)	Head Coach	34-1
1983-84	UCF	Assistant Coach	15-13
1984-85	Akron	Head Coach	12-14
1985-86	Akron (NCAA)	Head Coach	22-8
1986-87	Akron (NIT)	Head Coach	21-9
1987-88	Akron	Head Coach	21-7
1988-89	Akron (NIT)	Head Coach	21-8
1989-90	Cincinnati (NIT)	Head Coach	20-14
1990-91	Cincinnati (NIT)	Head Coach	18-12
1991-92	Cincinnati (NCAA)	Head Coach	29-5
1992-93	Cincinnati (NCAA)	Head Coach	27-5
1993-94	Cincinnati (NCAA)	Head Coach	22-10
1994-95	Cincinnati (NCAA)	Head Coach	23-11
1995-96	Cincinnati (NCAA)	Head Coach	28-5
1996-97	Cincinnati (NCAA)	Head Coach	26-8
1997-98	Cincinnati (NCAA)	Head Coach	27-6
1998-99	Cincinnati (NCAA)	Head Coach	27-6
1999-00	Cincinnati (NCAA)	Head Coach	29-4
2000-01	Cincinnati (NCAA)	Head Coach	25-10
2001-02	Cincinnati (NCAA)	Head Coach	31-4
2002-03	Cincinnati (NCAA)	Head Coach	17-12
2003-04	Cincinnati (NCAA)	Head Coach	25-7
2004-05	Cincinnati (NCAA)	Head Coach	25-8
2006-07	Kansas State (NIT)	Head Coach	23-12
2007-08	West Virginia (NCAA)	Head Coach	26-11
2008-09	West Virginia (NCAA)	Head Coach	23-12
2009-10	West Virginia (NCAA)	Head Coach	31-7
2010-11	West Virginia (NCAA)	Head Coach	21-12
2011-12	West Virginia (NCAA)	Head Coach	19-14
2012-13	West Virginia	Head Coach	13-19
2013-14	West Virginia (NIT)	Head Coach	17-16
2014-15	West Virginia (NCAA)	Head Coach	25-10
2015-16	West Virginia (NCAA)	Head Coach	26-9
2016-17	West Virginia	Head Coach	13-2
Overall	35th Season		804-323

Bv The Numbers

2 - Appearances in the NCAA Final Four (1992, 2010)

3 - Times earning the Ray Meyer Award as the Conference USA Coach of the Year (1997-98, 1998-99, 1999-00); also named the Conference USA Coach of the Decade

4 - Appearances in the NCAA Elite Eight (1992, 1993, 1996, 2010)

5 - Conference Players of the Year (Danny Fortson - 1996 and 1997; Kenyon Martin - 2000; Steve Logan 2001 and 2002)

6 - Times named National Coach of the Year (1991-92 - Hoop Scoop, 1992-93 - Playboy, 1997-98 - Basketball Times, 1999-2000 - The Sporting News, 2001-02 - ESPN.com, 2014-15 - Jim Phelan Award)

7 - Number of NCAA appearances at West Virginia (2008, 2009, 2010, 2011, 2012, 2015, 2016)

9 - Top-10 final poll rankings

10 - Conference tournament titles

12 - Number of All-Americans in coaching tenure (Bobby Brannan - 1998, Da'Sean Butler - 2010, Danny Fortson 1995-1997, DerMarr Johnson - 2000, Kevin Jones - 2012, Steve Logan - 2001-2002, Kenyon Martin - 1999-2000, Pete Mickeal - 2000, Ruben Patterson - 1998, Juwan Staten - 2015, Nick Van Exel - 1993, Dontonio Wingfield · 1994)

13 - Conference regular season titles

14 - Consecutive NCAA Tournament appearances at Cincinnati (1992-2005

18 - NBA Draft picks, including six first round selections and four lottery picks (Marcel Boyce - 1987; Corie Blount and Nick Van Exel - 1993; Dontonio Wingfield - 1994; Danny Fortson - 1997; Ruben Patterson - 1998; Melyin Levett - 1999; Kenyon Martin, DerMarr Johnson and Pete Mickeal - 2000; Kenny Satterfield - 2001; Steve Logan - 2002; Jason Maxiell - 2005; James White - 2006; Joe Alexander - 2008; Bill Walker - 2008; Da Sean Butler and Devin Ebanks - 2010)

22 - NCAA Tournament appearances

27 - Number of 20-win seasons in his 34 years as a head coach, including 16 seasons of 25 wins or more

30 - Postseason appearances; 22 NCAA appearances, six NIT appearances (two at Akron; two at Cincinnati; one at Kansas State; one at West Virginia) and two NAIA

64 - All-Conference selections in Division I (43 at Cincinnati; three at Akron; two at Kansas State; 16 at West Virginia)

	EST ALL-TIME DIVISION I	
	Coach	Wins
1.	Mike Krzyzewski	1.057
2.		902
3.	Jim Boeheim	893
4.	Dean Smith	879
	Adolph Rupp	876
	Jim Calhoun	873
7.	Jim Phelan	830
8.	Rollie Massimino	808
9.	Eddie Sutton	806
10.	Bob Huggins	804
11.	Roy Williams	794
12.	Lefty Driesell	786
13.	Lute Olson	780
14.	Lou Henson	779
15.	Ed Diddle	759
16.	Rick Pitino	757
17.	Henry Iba	755
18.	Bo Ryan	747
19.	Phog Allen	746
20.	John Chaney	741

Milestone Wins

91-59

65-56

79-69 102-77

69-56

80-54 81-60

90-53

81-52 74-65

90-52

95-43 77-54

63-62

70-68

83-69

112-67

1 - at Oberlin (11/22/80)
50 - vs. Mercyhurst (1/6/83) 100 - vs. Tennessee Tech (2/10/86)
150 - vs. Stephen F. Austin (12/3/88)
200 - vs. Xavier (1/30/91)
250 - vs. DePaul (1/30/93)
300 - at Dayton (1/26/95)
350 - vs. DePaul (2/1/97)
400 - vs. UNC Wilmington (12/30/98)
450 - vs. Youngstown State (12/20/00)
500 - vs. Boston University (3/15/02)
550 - vs. Jackson State (12/20/04) 600 - at Canisius (12/22/07)
650 - vs. Marguette (12/22/09)
700 - vs. Missouri State (12/22/11)
750 - vs. NC State (12/20/14)
800 - vs. UMKC (12/17/16)

Bv School

School	Tenure	Won	Lost	Pct.	
Walsh	3 years	71	26	.732	
Akron	5 years	97	46	.678	
Cincinnati	16 years	399	127	.759	
Kansas State	1 year	23	12	.657	
West Virginia	10 years	214	112	.657	

Coaching Honors

2014-15 Season Big 12 Coach of the Year National Coach of the Year (Jim Phelan Award) West Virginia State Sportswriters Coach of the Year NABC District 8 Coach of the Year 2009-10 Season West Virginia State Sportswriters Coach of the Year Big East Tournament Champions 2008-09 Season West Virginia State Sportswriters Coach of the Year 2007-08 Season West Virginia State Sportswriters Coach of the Year 2006-07 Season USBWA District VI Coach of the Year Big 12 Coach of the Year by the Kansas City Star 2004-05 Season Conference USA Coach of the Decade 2003-04 Season Conference USA Regular Season Champions Conference USA Tournament Champions 2001-02 Season Conference USA Regular Season Champions Conference USA Tournament Champions National Coach of the Year (ESPN.com) 2000-01 Season Conference USA Regular Season Champions 1999-00 Season Conference USA Regular Season Champions Conference USA Coach of the Year Ohio College Coach of the Year National Coach of the Year (The Sporting News) 1998-99 Season Conference USA Regular Season Champions Conference USA Coach of the Year 1997-98 Season Conference USA Regular Season Champions Conference USA Tournament Champions Conference USA Coach of the Year National Coach of the Year (Basketball Times) 1996-97 Season Conference USA Regular Season Champions 1995-96 Season Conference USA Regular Season Champions Conference USA Tournament Champions Mideast Coach of the Year (Basketball Times) Ohio College Coach of the Year 1994-95 Season Great Midwest Tournament Champions 1993-94 Season Great Midwest Tournament Champions 1992-93 Season Great Midwest Conference Season Champions Great Midwest Tournament Champions Great Midwest Conference Coach of the Year National Coach of the Year (Playboy) 1991-92 Season Great Midwest Conference Season Champions Great Midwest Tournament Champions Great Midwest Conference Coach of the Year District 4 Coach of the Year (USBWA) Ohio College Coach of the Year Midwest Coach of the Year (Basketball Times) National Co-Coach of the Year (Hoop Scoop) 1989-90 Season Metro Conference Coach of the Year 1985-86 Season Ohio Valley Conference Champions Ohio Valley Coach of the Year 1984-85 Season Ohio Valley Coach of the Year 1982-83 Season Mid-Ohio Conference Champions NAIA District Champions Mid-Ohio Conference Coach of the Year NAIA District 22, NAIA Area 6 Coach of the Year 1981-82 Season

Mid-Ohio Conference Champions Mid-Ohio Conference Coach of the Year

NAIA District 22 Coach of the Year

🕐 @WVUHoops #HailWV



Shooting 67.6 percent from the field

Averaging 16.0 points in Big 12 games

Ranks 20th in NCAA in assist-to-turnover ratio

Has started every game in which he has played

Ranks fourth in the nation in steals per game (3.1)

Notes

Probable Mountaineer Starters

No.	Name	Pos.	Ht.	Wt.	CI.	Statistics
11	Nathan Adrian	F	6-9	235	Sr.	9.9 ppg, 6.5 rpg
23	Esa Ahmad	F	6-8	225	So.	12.9 rpg, 4.9 rpg
20	Brandon Watkins	F	6-9	225	Sr.	7.5 ppg, 4.3 rpg
2	Jevon Carter	G	6-2	200	Jr.	10.5 ppg, 3.3 rpg
4	Daxter Miles Jr.	G	6-3	200	Jr.	11.1 ppg, 2.2 rpg

Mountaineers Off The Reach

mouii	mountaineers off the bench										
No.	Name	Pos.	Ht.	Wt.	CI.	Statistics					
12	Tarik Phillip	G	6-3	195	Sr.	8.1 ppg, 2.7 rpg					
0	Teyvon Myers	G	6-2	185	Sr.	7.9 ppg, 1.4 rpg					
15	Lamont West	F	6-8	215	r-Fr.	6.9 ppg, 2.2 rpg					
50	Sagaba Konate	F	6-8	250	Fr.	5.6 ppg, 3.1 rpg					
45	Elijah Macon	F	6-9	240	Jr.	4.5 ppg, 2.8 rpg					
3	James Bolden	G	6-0	160	r-Fr.	4.3 ppg, 1.4 rpg					
25	Maciej Bender	F	6-10	240	Fr.	3.0 ppg, 1.9 rpg					
14	Chase Harler	G	6-3	200	Fr.	2.3 ppg, 0.6 rpg					
13	James Long	G	5-11	180	Sr.	2.2 ppg, 0.3 rpg					
21	Logan Routt	F	6-11	250	r-Fr.	1.1 ppg, 1.2 rpg					

Notes Had 98 assists and 53 steals off bench last year Career-high 15 points vs. Temple Averaging 7.3 points in Big 12 games Season-high 13 points against TCU Returned from knee injury at Texas Tech Returning from ACL injury Played for Poland in U2O European Champ. Two-time W.Va. State Player of the Year Career best 10 points against Manhattan Had four points against UMKC

Probable Baylor Starters

No.	Name	Pos.	Ht.	Wt.	CI.	Statistics
0	Jo Lual-Acuil Jr.	F	7-0	220	Jr.	10.8 ppg, 7.1 rpg
5	Johnathan Motley	F	6-10	230	Jr.	15.8 ppg, 9.4 rpg
20	Manu Lecomte	G	5-11	175	Jr.	11.8 ppg, 1.5 rpg
24	lshmail Wainright	G	6-5	235	Sr.	5.5 ppg, 5.4 rpg
25	Al Freeman	G	6-3	200	Jr.	11.1 ppg, 2.6 rpg

Scouting Baylor

- Baylor is 15-0 and 3-0 in the Big 12 following a 61-57 win over Oklahoma State on Saturday.
- The Bears are 1-0 on the road and 3-0 on neutral courts this season. The Bears' Big 12 road win was a 76-50 victory at Oklahoma on Dec. 30.
- Scott Drew, a 1993 graduate of Butler, is 265-172 in his 14th season at Baylor. He is 285-183 in his 15th season overall.

Series Record Against Baylor

- Baylor holds a 7-3 series advantage over West Virginia.
- The Mountaineers have won the last two in the series -- 69-58 in Waco and 80-69 in Morgantown last season.
- West Virginia's third victory in the series was a 66-64 victory at Baylor on Jan. 28, 2014.
- The first meeting took place in the finals of the 2011 Las Vegas Classic. WVU fell in overtime, 83-81, on Dec. 23, 2011.
- Baylor is 3-1 against West Virginia in the WVU Coliseum.
- Bob Huggins is 4-7 all-time against Baylor. Huggins' K-State team defeated Baylor, 69-60, on Jan. 17, 2007, in Manhattan, Kansas. He is 3-7 against Baylor at WVU.

WVU Basketball Tradition

- This is the 108th season and 114th year overall for West Virginia basketball, which began in 1903.
- The Mountaineers own a 1,715-1,061 all-time record in intercollegiate basketball competition, ranking the Mountaineers 23rd in wins among all Division I schools.
- WVU has earned 27 NCAA berths and 16 NIT trips since 1941, and has finished in the Top 25 19 times, including an
 amazing nine straight years from 1955-63.
- In the past 12 years, WVU has reached the NCAA Sweet 16 in 2015, NIT First Round in 2014, NCAA Second Round in 2012, NCAA Third Round in 2011, the NCAA Final Four in 2010, made the NCAA Tournament in 2009, reached the NCAA Sweet 16 in 2008, won the NIT in 2007, reached the NCAA Sweet 16 in 2006 and made it to the NCAA Elite Eight in 2005.
- In 1958, the Mountaineers finished the regular season ranked No. 1 in both polls and in 1959, West Virginia, led by All-America guard Jerry West, lost in the NCAA finals to California.
- West Virginia has had 11 first team All-Americans, headlined by West, who went on to become one of basketball's all-time greats with the NBA's Los Angeles Lakers.
- Most recently, Juwan Staten was named to the Lute Olson All-America team in 2015, Da'Sean Butler earned All-America first team honors in 2010 by John Wooden and *Basketball Times* and Kevin Jones earned All-America first team honors in 2012 by John Wooden.
- Besides West, some of basketball's biggest names have been affiliated with the Old Gold & Blue, including former Lakers coach and general manager Fred Schaus, former NBA President of Basketball Operations Rod Thorn and former Utah Jazz broadcaster and NBA Hall of Famer "Hot Rod" Hundley.
- West Virginia has played in four different home venues: the ROTC Armory (1903-15). The Ark (1916-27), Stansbury Hall (1928-69) and the WVU Coliseum (1970-present). When the WVU Coliseum was dosed due to asbestos removal during the 1999-2000 season, WVU played home games in Charleston, Wheeling and Fairmont.

When West Virginia ...

Plays a home game: 9-0 Plays a road game: 2-1 Plays a game at a neutral site: 2-1 Plays a Big 12 game: 2-1 Plays a non-conference game: 11-1

Plays on Sunday: 1-0 Plays on Monday: 2-0 Plays on Tuesday: 1-1 Plays on Wednesday: 1-0 Plays on Thursday: 1-0 Plays on Friday: 3-1 Plays on Saturday: 4-0

Wears white uniforms: 9-1 Wears blue uniforms: 2-1 Wears gold uniforms: 2-0 Wears black uniforms: 0-0

Wins the tipoff: 8-1 Is ahead at halftime: 12-1 Is behind at halftime: 1-1 Is tied at halftime: 0-0 Plays an overtime game: 0-1 Leads by 10 or more points: 12-0 Trails by 10 or more points: 1-1 Leads entering the final minute: 13-0 Is behind entering the final minute: 0-2 Is tied entering the final minute: 0-0

Shoots 50% or better from the field: 4-0 Shoots less than 50% from the field: 9-2 Allows the opponent to shoot 50% or better: 0-1 Holds the opponent to less than 50%: 13-1 Outshoots the opponent: 11-0

Outrebounds the opponent: 7-2 Is outrebounded by the opponent: 3-0 Has the same number of rebounds as the opponent: 3-0 Outscores the opponent in bench scoring: 12-2 Is outscored by the opponent's bench: 1-0 Scores the same as the opponent's bench: 0-0

Shoots more free throws than the opponent: 10-0 Shoots fewer free throws than the opponent: 3-2 Shoots the same number of free throws as the opponent: 0-0 Commits more fouls than the opponent: 3-2 Commits fewer fouls than the opponent: 10-0 Has more turnovers than the opponent: 0-1 Has fewer turnovers than the opponent: 13-1 Has the same number of turnovers as the opponent: 0-0

Scores less than 60 points: 0-0 Scores 60-69 points: 1-0 Scores 70-79 points: 0-2 Scores 80 or more points: 12-0 Allows the opponent less than 60 points: 7-0 Allows the opponent 60-69 points: 2-1 Allows the opponent more than 80 points: 0-1

West Virginia In Its 13 Wins/2 Losses

WVU's field goal percentage: 49.1/45.2 WVU's free throw percentage: 65.4/57.1 WVU's 3-point field goal percentage: 36.1/36.6 WVU's free throw attempts/game: 28.5/21.0 WVU's rebounds/game: 39.2/35.0 WVU's rebound margin/game: +0.0/+4.0 WVU's unovers/game: 19.6/14.5 WVU's points/game: 92.2/76.5 Opponent's field goal percentage: 39.0/49.5 Opponent's timovers/game: 28.7/79.0 Opponent's timovers/game: 28.7/79.0 Opponent's free throw attempts/game: 19.9/27.0

Wins are first, followed by losses



Last Year at Baylor

No. 10/9 West Virginia 69, No. 19/17 Baylor 58 March 5. 2016 • Ferrell Center

Waco. Texas

	st Virginia 69 • 24-7	(13-5)#	10/	9												
				Total	3-Ptr			ooun								
a#	Player			FG-FGA	FG-FGA	FT-FTA	Off	Def	Tot	PF	TP	A	TO	Blk	Stl	Mir
11	Adrian, Nathan		f	1-2	0-1	0-0	1	1	2	4	2	0	0	2	1	23
23	Ahmad, Esa		f	2-3	0-0	4-5	1	2	3	1	8	0	1	2	0	20
41	Williams, Devin		f	1-9	0-0	4-5	2	9	11	2	6	1	2	0	1	30
02	Carter, Jevon		g	3-6	0-1	2-2	0	3	3	1	8	8	0	1	3	3
04	Miles Jr., Daxter		9	4-6	1-3	1-2	2	1	3	2	10	0	3	0	0	24
00	Myers, Tevvon			0-0	0-0	0-0	0	0	0	1	0	0	1	0	0	
01	Holton, Jonathan			3-3	0-0	2-2	0	3	3	1	8	0	1	0	0	10
05	Paige, Jaysean			4-10	2-3	4-4	3	0	3	4	14	0	3	0	1	2
12	Phillip, Tarik			2-4	1-1	6-9	0	2	2	4	11	3	0	0	ò	19
20	Watkins, Brandon			0-0	0-0	0-0	0	0	0	1	0	0	0	0	0	
45	Macon, Elijah			1-3	0-0	0-0	0	0	0	3	2	2	1	0	0	9
+5	Team			10		00	1	1	2		~	~	1		Ŭ	
-	Totals			21-46	4-9	23-29	10	22	32	24	69	14	13	5	6	200
											03	14	15	5	- 1	
	FG % 1st Half: 9-23 FG % 1st Half: 2-6	39.1% 33.3%		id half: 12 id half: 2	2-23 52.2			21-46		5.7% 4.4%						Deadb
	FT % 1st Half: 10-12	83.3%		id half: 13			ne: 2			9.3%						3
10	Player Cothorn Rico		,		FG-FGA				Tot	PF	TP	A	TO 2	Blk	Stl	Mi
02	Gathers, Rico	-	f	2-7	0-0	1-2	3	0	3	5	5	2	2	1	0	24
21	Prince, Taurean		f	5-17	3-7	6-14	2	8	10	3	19	0	3	1	1	33
11	Medford, Lester		g	2-4	1-3	0-0	0	2	2	1	5	2	3	0	0	36
24	Wainright, Ishmail		g	3-6	1-3	2-2	3	2	5	4	9	2	2	1	0	33
25	Freeman, Al		g	2-7	0-2											29
						2-2	1	0	1	4	6	1	1	0	2	
	Lindsev, Jake			2-3	0+2	2-2 0-0	1	0	1	4	6	1	1	0	2	
03	Lindsey, Jake Motley, Johnathan			2-3 0-2												10
03 05	Motley, Johnathan				0-0	0-0	0	1	1	2	4	2	3	0	0	10
03 05 13	Motley, Johnathan Heard, John			0-2	0-0	0-0 0-0	0	1	1	2	4	2	3	0	0	10 14 0+
03 05 13 22	Motley, Johnathan Heard, John McClure, King			0-2 0-0 0-2	0+0 0+0 0+0 0+2	0-0 0-0 0-0 1-2	0 2 0	1 2 0	1 4 0	2 2 0	4 0 0	2 0 0	3 0 0	0 1 0	0 0 0 0 0	10 14 0+ 12
03 05 13 22 31	Motley, Johnathan Heard, John McClure, King Maston, Terry			0-2 0-0 0-2 2-3	0-0 0-0 0-0 0-2 0-0	0+0 0+0 0+0 1+2 2+2	0 2 0 0	1 2 0 0 2	1 4 0 3	2 2 0 3 0	4 0 0 1 6	2 0 0 1	3 0 0 1	0 1 0 0	0 0 0 0 0 0 0	10 14 0+ 12
03 05 13 22 31	Motley, Johnathan Heard, John McClure, King			0-2 0-0 0-2	0+0 0+0 0+0 0+2	0-0 0-0 0-0 1-2	0 2 0 0 0	1 2 0	1 4 0	2 2 0 3	4 0 0	2 0 0	3 0 0	0 1 0 0 0	0 0 0 0 0	10 14 0+ 12
03 05 13 22 31	Motley, Johnathan Heard, John McClure, King Maston, Terry Mills, Austin			0-2 0-0 0-2 2-3	0-0 0-0 0-0 0-2 0-0	0+0 0+0 0+0 1+2 2+2	0 2 0 0 1	1 2 0 0 2 0	1 4 0 0 3 0	2 2 0 3 0	4 0 0 1 6	2 0 0 1	3 0 0 1	0 1 0 0	0 0 0 0 0 0 0	25 10 14 04 12 8 11
03 05 13 22 31 33	Motley, Johnathan Heard, John McClure, King Maston, Terry Mills, Austin Team Totals			0-2 0-0 0-2 2-3 1-1 19-52	0-0 0-0 0-2 0-0 1-1 6-18	0-0 0-0 1-2 2-2 0-0 14-24	0 2 0 0 1 0 4 16	1 2 0 2 0 1 18	1 4 0 3 0 5 34	2 2 0 3 0 0 24	4 0 0 1 6 3	2 0 1 0 0	3 0 1 1 0	0 1 0 1 0 1 0 0 1 0	000000000000000000000000000000000000000	10 14 0+ 12 8 1
03 05 13 22 31 33	Motley, Johnathan Heard, John McClure, King Maston, Terry Mills, Austin Team Totals FG % 1st Half: 9-29	31.0%		0-2 0-0 0-2 2-3 1-1 19-52 d half: 10	0-0 0-0 0-2 0-0 1-1 6-18 0-23 43.5	0-0 0-0 1-2 2-2 0-0 14-24 5% Gar	0 2 0 1 0 4 16 me: 1	1 2 0 2 0 1 18	1 4 0 3 0 5 34	2 2 0 3 0 0 24 6.5%	4 0 0 1 6 3	2 0 1 0 0	3 0 1 1 0	0 1 0 1 0 1 0 0 1 0	000000000000000000000000000000000000000	11 14 04 11 11 12 12 12 12 12 12 12 12 12 12 12
03 05 13 22 31 33	Motley, Johnathan Heard, John McClure, King Maston, Terry Mills, Austin Team Totals	31.0% 0.0% 60.0%	21	0-2 0-0 0-2 2-3 1-1 19-52 d half: 10 d half: 6	0-0 0-0 0-2 0-0 1-1 6-18 0-23 43.5	0-0 0-0 1-2 2-2 0-0 14-24 5% Gar 5% Gar	0 2 0 1 0 4 16 me: 1	1 2 0 2 0 1 18 9-52 6-18	1 4 0 3 0 5 34 3 3	2 2 0 3 0 0 24	4 0 0 1 6 3	2 0 1 0 0	3 0 1 1 0	0 1 0 1 0 1 0 0 1 0	000000000000000000000000000000000000000	10 14 0+ 12 8 200 Deadb
03 05 13 22 31 33	Motley, Johnathan Heard, John McClure, King Maston, Terry Mills, Austin Team Totals FG % 1st Half: 9-29 FG % 1st Half: 9-15	0.0%	2r 2r	0-2 0-0 0-2 2-3 1-1 19-52 id half: 10 id half: 5	0-0 0-0 0-2 0-0 1-1 6-18 0-23 43.1 -12 50.1	0-0 0-0 1-2 2-2 0-0 14-24 5% Gar 5% Gar	0 2 0 1 0 4 16 ne: 1 ne: 1	1 2 0 2 0 1 18 9-52 6-18	1 4 0 3 0 5 34 3 3	2 2 0 3 0 0 24 6.5% 3.3%	4 0 0 1 6 3	2 0 1 0 0	3 0 1 1 0	0 1 0 1 0 1 0 0 1 0	000000000000000000000000000000000000000	10 14 0+ 12 8 1 200
03 05 13 22 31 33 3 3 2 3 3 3	Motley, Johnathan Heard, John McClure, King Maston, Terry Mills, Austin Team Totals FG % 1st Half: 9-29 FG % 1st Half: 9-15 Fi % 1st Half: 9-15 ials: Tom Eades, Darron	0.0% 60.0% George,	2r 2r 2r Kipp	0-2 0-0 0-2 2-3 1-1 19-52 id half: 10 id half: 6 id half: 5 Kissinger	0-0 0-0 0-2 0-0 1-1 6-18 0-23 43.1 -12 50.1	0-0 0-0 1-2 2-2 0-0 14-24 5% Gar 5% Gar	0 2 0 1 0 4 16 ne: 1 ne: 1	1 2 0 2 0 1 18 9-52 6-18	1 4 0 3 0 5 34 3 3	2 2 0 3 0 0 24 6.5% 3.3%	4 0 0 1 6 3	2 0 1 0 0	3 0 1 1 0	0 1 0 1 0 1 0 0 1 0	000000000000000000000000000000000000000	10 14 0+ 12 8 1 200
03 05 13 22 31 33 33 20 ffic Fech	Motley, Johnathan Heard, John McClure, King Maston, Terry Mills, Austin Team Totals FG % 1st Half: 9-29 FG % 1st Half: 9-16 FT % 1st Half: 9-15 iails: Tom Eades, Darron inical fouls: West Virginia	0.0% 60.0% George,	2r 2r 2r Kipp	0-2 0-0 0-2 2-3 1-1 19-52 id half: 10 id half: 6 id half: 5 Kissinger	0-0 0-0 0-2 0-0 1-1 6-18 0-23 43.1 -12 50.1	0-0 0-0 1-2 2-2 0-0 14-24 5% Gar 5% Gar	0 2 0 1 0 4 16 ne: 1 ne: 1	1 2 0 2 0 1 18 9-52 6-18	1 4 0 3 0 5 34 3 3	2 2 0 3 0 0 24 6.5% 3.3%	4 0 0 1 6 3	2 0 1 0 0	3 0 1 1 0	0 1 0 1 0 1 0 0 1 0	000000000000000000000000000000000000000	11 14 04 12 12 12 12 12 12 12 12 12 12 12 12 12
03 05 13 22 31 33 33 3 0ffic Fech Atter	Motley, Johnathan Heard, John McClure, King Maston, Terry Mills, Austin Team Totals FG % 1st Half: 9-29 FG % 1st Half: 9-15 Fi % 1st Half: 9-15 ials: Tom Eades, Darron	0.0% 60.0% George, None. B	2r 2r 2r Kipp	0-2 0-0 0-2 2-3 1-1 19-52 id half: 10 id half: 6 id half: 5 Kissinger	0-0 0-0 0-2 0-0 1-1 6-18 0-23 43.1 -12 50.1	0-0 0-0 1-2 2-2 0-0 14-24 5% Gar 5% Gar	0 2 0 1 0 4 16 ne: 1 ne: 1	1 2 0 2 0 1 18 9-52 6-18	1 4 0 3 0 5 34 3 3	2 2 0 3 0 0 24 6.5% 3.3%	4 0 0 1 6 3	2 0 1 0 0	3 0 1 1 0	0 1 0 1 0 1 0 0 1 0	000000000000000000000000000000000000000	11 14 04 12 12 12 12 12 12 12 12 12 12 12 12 12
03 05 13 22 31 33 33 33 30 20ffic Fech Foul	Motley, Johnathan Heard, John McClure, King Maston, Terry Mills, Austin Team Totals FG % 1st Halt: 9-29 FG % 1st Halt: 9-29 FG % 1st Halt: 9-15 Jais: Tom Eades, Darron nical fouls: West Virginia nance: 7629 ed Out: Baylor: #2 Gathest	0.0% 60.0% George, I None. B rs 1:52	2r 2r Kipp aylo	0-2 0-0 0-2 2-3 1-1 19-52 d half: 10 d half: 6 d half: 5 Kissinger r-None.	0-0 0-0 0-2 0-0 1-1 6-18 0-23 43: -12 50. 55.	0-0 0-0 1-2 2-2 0-0 14-24 5% Gar 5% Gar	0 2 0 1 0 4 16 ne: 1 ne: 1	1 2 0 2 0 1 18 9-52 6-18	1 4 0 3 0 5 34 3 3	2 2 0 3 0 0 24 6.5% 3.3%	4 0 0 1 6 3	2 0 0 1 0 0 10	3 0 1 1 0	0 1 0 1 0 1 0 0 1 0	0 0 0 0 0 0	10 14 0+ 12 8 1 200
03 05 13 22 31 33 3 0ffic Tech Atter Foul	Motley, Johnathan Heard, John McClure, King Maston, Terry Mills, Austin Team Totals EG % 1st Half: 9-29 G % 1st Half: 9-29 G % 1st Half: 9-6 F % 1st Half: 9-15 ials: Tom Eades, Darron nical fouls: West Virginia dance: 7629	0.0% 60.0% George, I None. B rs 1:52	2r 2r Xipp	0-2 0-0 0-2 2-3 1-1 19-52 dd half: 10 dd half: 5 Kissinger r-None.	0-0 0-0 0-2 0-0 1-1 6-18 0-23 43.1 -12 50.1	0-0 0-0 1-2 2-2 0-0 14-24 5% Gar 5% Gar	0 2 0 1 0 4 16 ne: 1 ne: 1	1 2 0 2 0 1 18 9-52 6-18	1 4 0 3 0 5 34 3 3 5	2 2 0 3 0 0 0 24 6.5% 3.3% 8.3%	4 0 0 1 6 3 58	2 0 0 1 0 0 1 0 0	3 0 0 1 1 0 16	0 1 0 0 1 0 5	0 0 0 0 0 0 0 0 0 0 0 0 0 0 0 0 0 0 0	10 14 0+ 12 8 1 200

Last FG - WVU 2nd-03:26, BU 2nd-00:26. Largest lead - WVU by 16 2nd-11:56, BU by 3 1st-04:46. WVU led for 28:32. BU led for 04:39. Game was tied for 06:48

Recap

No. 10 WVU got its usual 14 points off the bench from senior Jaysean Paige and 11 more from super-sub Tarik Phillip to defeat No. 19 Baylor, 69-58, in Waco, Texas.

Score tied - 6 times. Lead changed - 3 times

It was West Virginia's 13th victory in conference play in 2015-16 - the most by a Mountaineer team since its Final Four season in 2010 when they won 13 games as members of the Big East Conference.

WVU overcame a sluggish start to build a 16-point lead midway through the second half, using an 11-2 run after intermission to take control of the game.

Baylor (21-10, 10-8) finally made its first 3 with 11:38 remaining when Ishmail Wainwright got one to go down, and four more followed during a five-minute flurry that saw the Bears whittle West Virginia's lead down to five with six minutes to go after a pair of Al Freeman free throws.

Then, Daxter Miles Jr., who finished with 10, was able to slip free underneath West Virginia's basket on an inbounds play and Jevon Carter got him the basketball to make it a seven-point game.

"The play Dax made on the out-of-bounds play was huge," said Huggins. "There was seven seconds left on the shot clock when he scores that one."

The next time down the floor, it was Carter's turn to score, answering Freeman's jumper, and then Miles Jr. made another big layup with 4:12 remaining to keep West Virginia's lead at eight.

"It seemed like every time they made a run we either made a steal or came up with a loose ball," said Huggins.

Freshman Esa Ahmad got a short jumper to go down to put the Mountaineers ahead by double digits again, 61-51, and from there it became a free throw game. WVU made 79.3 percent of them.

Taurean Prince led Baylor with 19 points, but needed 17 shot attempts to get those 19.

Jevon Carter also played an outstanding all-around game, scoring eight points, handing out eight assists and making three steals with zero turnovers

West Virginia shot 45.7 percent from the floor and forced 16 Baylor turnovers. The Bears' 58 points were the fewest scored at the Ferrell Center in 2015-16.

Notebook

The win was the 1,700th all-time victory for West Virginia, ranking the Mountaineers 23rd all-time

West Virginia improved to 11-5 all time in games played in Texas.

Last Year at Home

No. 14/12 West Virginia 80, No. 15/13 Baylor 69 Feb. 6, 2016 • WVU Coliseum

Morgantown, W.Va.

Ba	ylor 69 • 17-6/6-4															
				Total	3-Ptr		Re	boun	ds							
22	Player			FG-FGA	FG-FGA	FT-FTA	Off	Def	Tot	PF	TP	Α	TO	Blk	Stl	Min
02	Gathers, Rico		f	1-9	0-0	3-4	5	2	7	1	5	0	0	0	1	25
21	Prince, Taurean		f	5-17	0-5	0-0	4	4	8	3	10	1	3	0	0	29
11	Medford, Lester		g	2-11	0-5	5-7	2	1	3	4	9	3	1	0	2	29
24	Wainright, Ishmail		g	4-5	2-2	1-2	2	2	4	4	11	1	2	0	3	27
25	Freeman, Al		g	3-8	0-2	0-1	2	4	6	3	6	0	2	0	0	22
03	Lindsey, Jake			2-2	0-0	0-1	0	1	1	5	4	3	1	0	0	19
05	Motley, Johnathan			1-1	0-0	1-2	0	2	2	2	3	1	1	3	0	17
22	McClure, King			2-4	2-2	5-7	0	0	0	4	11	1	0	0	1	24
31	Maston, Terry			4-5	0-0	2-2	1	4	5	1	10	0	0	0	0	8
	Team						1	4	5							
	Totals			24-62	4-16	17-26	17	24	41	27	69	10	10	3	7	200
3FG % 1tt Halt 1-4 25.0% 2nd halt 3-12 25.0% Game: 4-16 25.0% Rebounds FT% 1tt Halt 4-8 50.0% 2nd halt 13-18 72.2% Game: 17-26 65.4% 5 West Virginia 80 • 19-4/8-2 5 5 5 5 5																
				Total	3-Ptr		Re	boun	ds							
	Player			FG-FGA	FG-FGA	FT-FTA	Off	Def	Tot	PF	TP	A	то	Blk	Stl	Min
11	Adrian, Nathan		f	4-9	1-2	2-2	2	7	9	3	11	2	0	0	1	32
23	Ahmad, Esa		f	0-2	0-0	0-1	0	0	0	2	0	3	1	1	0	16
41	Williams, Devin		c	6-12	0-0	4-6	2	5	7	2	16	2	1	0	1	35
02	Carter, Jevon		g	2-7	0-3	3-4	2	1	3	3	7	8	2	0	1	34
04	Miles Jr., Daxter		g	6-8	4-5	4-8	0	4	4	2	20	2	2	1	1	30
00	Myers, Teyyon			0-0	0-0	0-0	0	0	0	0	0	0	0	0	0	1
05	Paige, Javsean			6-11	1-2	4-4	1	2	3	4	17	2	1	0	0	20
12	Phillip, Tarik			2-3	1-2	2-3	0	3	3	3	7	1	0	0	0	19
20	Watkins, Brandon			0-0	0-0	0-0	ō	0	0	1	0	0	1	0	0	4
45	Macon, Elijah			1-3	0-0	0-0	2	3	5	1	2	0	0	1	0	9
	Team						0	0	0				-			
_	Totals			27-55	7-14	19-28	9	25	34	21	80	20	8	3	4	200
	FG % 1st Half: 14-29	48.3%	20	d half: 13	3-26 50	na: Ga	me'	27-55		9 1%						Deartha
	FG % 1st Half: 4-10	40.0%			3-4 75.			7-14		0.0%						Rebound
	FT % 1st Half: 6-7	85.7%	21	d half: 13	3-21 61.	9% Ga	me:	19-28	6	7.9%						4
FT % tst Half F-7 85.7% 2xd half 13.21 61.9% Game: 19.28 67.9% 4 Technical boxte: Baylox-Mastion, Terry, West Virginia None. Mandamore: 1039 50.00																

Score by periods 1st 2nd Total 29 40 **69** 38 42 **80**

est Virginia

Recan

Last FG - BU 2nd-00:23, WVU 2nd-01:17. Largest lead - BU by 4 1st-16:36, WVU by 19 2nd-09:29. BU led for 02:56. WVU led for 31:36. Game was tied for Score tied - 8 times. Daxter Miles Jr. scored 20 points and Jaysean Paige contributed

17 off the bench to give 14th ranked West Virginia an 80-69 victory over 15th-ranked Baylor at the WVU Coliseum.

Off T/O 9 8 2nd Chance 11 6

"It's good to have 19 wins at this stage in the season and it's even better to be 8-2 in the best conference in America," said West Virginia coach Bob Huggins

The Bears shot 38 percent for the game - nine percentage points below their season average - and their two best players, Taurean Prince and Rico Gathers, made a combined six of 26 from the floor.

Meanwhile, Devin Williams scored 16 points mostly around the basket, and Nathan Adrian contributed 11 points and a team-high nine rebounds while making his fourth consecutive start in place of suspended forward Jonathan Holton.

A key stretch occurred after Prince's layup with 6:03 left in the first half tied the game at 23. Following two Williams free throws, the Mountaineers got threes from Paige, Miles Jr. and Tarik Phillip during a three-minute stretch to build their lead to eight, 36-28. Free throws by Adrian with 30 seconds remaining gave West Virginia a 38-29 lead at the break.

In the second half, the lead got to 11, 12, 14, 15 and eventually to as many as 19 when Williams banged in a jumper with 9:29 left.

The Bears used a 15-4 run over the next four minutes to get West Virginia's lead down to eight, 68-60, with 3:03 left, and it was a sevenpoint game at 1:05 when Wainright got his second three to go down from the top of the key. But free throws from Miles Jr, Phillip and Paige were able to close out the game.

West Virginia shot 49.1 percent from the floor and turned the ball over just eight times - seven below its season average. Baylor also had a seven-rebound advantage, 41-34, but the Bears got a number of those late when West Virginia was protecting its lead and didn't want to foul.

"We played well," said Huggins. "I thought our interior passing was very good. We spent a lot more time than normal on zone offense. Getting people open is not the problem, but getting to the ball to them is because of their length. They do a great job of playing passing lanes and I thought our interior passing was good.

"Until the end of the game I thought we ran really good offense and I thought we shared the ball," said Huggins.

A crowd of 14,069 watched West Virginia produce its second straight win over a top 15-ranked team.

Notebook

West Virginia recorded its second straight win over a top-15 ranked team for just the second time in school history. The other was in 1957 when WVU defeated No. 5 Kentucky and No. 1 North Carolina in back-to-back games.

Two Years Ago at Home No. 19/19 Baylor 87, No. 15/12 West Virginia 69

Feb. 7, 2015 • WVU Coliseum

Morgantown, W.Va.

Baylor 87 • 18-5/6-4 3-Pt
 FG-FGA
 FG-FGA
 FT-FTA
 Off
 Def
 Total

 5-7
 1-2
 4-4
 1
 5
 6

 5-6
 0-0
 7-10
 6
 11
 17
 Player O'Neale, Royce Gathers, Rico TO BIK Min 35 29 17 28 25 1 18 16 26 1 15 17 4 Motley, Johnathar Chery, Kenny Medford, Lester 2-7 3-8 2-2 0-0 5-11 1-3 4-6 0-0 1-1 0-0 0-0 1-4 1-1 2-5 0-0 1-3 0-0 0-0 0-0 0-0 2 2 3 2 0 5 5 3 0 0 0 0 7 11 7 0 15 2 11 0 2 0 3-5 4-4 2-3 0-0 3-6 0-0 2-3 0-0 0-0 0-0 0-0 4 0 4 4 0 4 1 01 Chery, Kenny 11 Medford, Lester 12 Prince, Taurean 24 Wainright, Ishmail 25 Freeman, Al 21 Maston, T.J. 31 Maston, T.J. 33 Mills, Austin 45 Deng, Deng Team Totals 1 0 0 1 0 0 3 4 0 1 1 2 0 0 1 28-51 6-15 25-35 200 FG % 1st Half: 16-27 59.3% 3FG % 1st Half: 5-12 41.7% FT % 1st Half: 9-13 69.2% 2nd half: 12-24 50.0% 2nd half: 1-3 33.3% 2nd half: 16-22 72.7% Game: 28-51 54.9% Game: 6-15 40.0% Game: 25-35 71.4% West Virginia 69 • 18-5/6-4 FG-FGA FG-FGA FT-FTA Off Def Tot Player A TO Blk Stl 22 Holton, Jonathan Williams, Devin Staten, Juwan Miles Jr., Daxter 3 3 6 5 10 15 01 05 03 04 1-7 8-16 2-7 3-7 0-2 0-3 5-12 1-2 0-2 2-2 0-0 0-2 0-1 0-0 2-3 0-1 0-3 1-3 0-2 0-3 3-7 1-2 0-0 1-1 0-0 0-0 0-0 0-0 0-0 0-0 0-0 0-0 4-6 2-2 3-4 0-1 0-0 0-0 1-2 2-2 0-0 0-0 0-0 0-0 0-0 3-8 2 20 6 10 0 13 3 12 31 28 16 12 13 25 12 13 12 13 12 1 5 2 1 6 1 0 1 2 0 0 1 0 0 0 1 0 0 0 0 0 0 2 0 2 1 1 1 0 3 1 4 2 0 Miles Jr., Daxter Browne, Gary Paige, Jaysean Carter, Jevon Connor, Chase Adrian, Nathan Phillip, Tarik Long, James Watkins, Brando Williams, BillyDe 0 2 13 20 21 23 45 Hughes, Tyrone Macon, Elijah 1 Team 24-66 6-23 15.25 3 24 200 FG % 1st Half: 10-29 34.5% 2nd half: 14-37 37.8% 3FG % 1st Half: 3-10 30.0% 2nd half: 3-13 23.1% FT % 1st Half: 7-13 53.8% 2nd half: 8-12 66.7% Game: 24-66 36.4% Game: 6-23 26.1% Game: 15-25 60.0% ials: Rick Crawford, Roger Ayers, Larry Spaulding cal fours: Bayour-route, vreat angle for the second half. start: 12:02 Game End: 2:08 r (WVU) fouled out with 6:18 left in the second half. (BU) fouled out with 0:50.2 left in the second half.
 1st
 2nd
 Total

 46
 41
 87

 30
 39
 69
 Score by periods Break 10 2 Chance 15 16 Score tied - 1 time.

Last FG - BU 2nd-00:27, WVU 2nd-01:23. Largest lead - BU by 26 2nd-04:22, WVU by 2 1st-19:45

Recap

Rico Gathers scored 17 points and grabbed 17 rebounds to power 19th-ranked Baylor to 87-69 victory over No. 15 West Virginia at the WVU

10-point lead at the 16-minute mark and getting their margin to 20 before the third media timeout.

West Virginia's offense didn't have an answer for Baylor's 2-3 zone defense and the Mountaineer defense couldn't handle Gathers in the paint or Royce O'Neale and Taurean Prince on the wings. Both finished the game with 15 points, while guards Kenny Chery and Al Freeman added 11 each

It was a similar deal with Baylor, the Bears' wings getting through West Virginia's press and finding wide open shooters on the wings. Five of Baylor's six 3s came in the first half when the Bears built their big lead.

In the second half, Baylor was content to spread the floor, run dock and drive to the basket where the Bears made several uncontested layups late in the shot clock.

"The press got bad when the game kind of got away from us," said West Virginia coach Bob Huggins. "We turned them over 19 times and that's a team that has a lot of skilled guys with the ball. The problem is we turned it over 16 times and 11 by our bigs."

Meanwhile, West Virginia again struggled to make shots from everywhere on the floor, going 6 of 23 from 3 and also missing 11 of its 18 layup attempts. Overall, West Virginia shot 36.4 percent while also missing 10 of its 25 free throw attempts.

Devin Williams led the Mountaineers with 20 points and 15 rebounds while Jevon Carter contributed 13 points and Daxter Miles Jr. finished with 10. All 13 of Carter's points came in the first half while nine of Miles' 10 points came in the second half.

Baylor shot 54.9 percent for the game, matched West Virginia's 11 steals, and finished with an eight-rebound edge on the glass.

"Fifty-five percent shooting to 36 percent shooting and you don't really rebound it and you turn it over equal to what they turn it over then you're not going to win," said Huggins. "If we have two turnovers and we outrebound them by eight we've got a chance."

Notebook

٠

Baylor has won all three trips to the Coliseum since the Mountaineers joined the Big 12. The last two have been double-digit victories for the Bears.

🕐 @WVUHoops #HailWV



Coliseum.

The Bears (18-5, 6-4) jumped all over West Virginia, building a

Double-Figure Scoring Games/2016-17

levon Carter	
Esa Ahmad	
Nathan Adrian9	
Teyvon Myers6	
Daxter Miles Jr5	
Farik Phillip4	
_amont West4	
Sagaba Konate3	
Brandon Watkins	
lames Long	
Ilijah Maron 1	

Career Double-Figure Scoring Games

Jevon Carter	
Daxter Miles Jr	
Tarik Phillip	22
Nathan Adrian	
Esa Ahmad	13
Teyvon Myers	7
Brandon Watkins	6
Elijah Macon	5
Lamont West	4
Sagaba Konate	3
James Long	1

20-Point Games/2016-17

Daxter Miles Jr.....

Career 20-Point Games

Jevon Carter	
Daxter Miles Jr	
Tarik Phillip	

Double-Figure Rebounding Games/2016-17

Nathan Adrian.... Brandon Watkins

Career	Double-Fi	gure Rebo	unding Go	imes
Due et al.e.e.	Add and the second			

DIGI IUULT WALKILIS	
Nathan Adrian	
Elijah Macon	

Double-Doubles/2016-17

N	l	Ð	tł	1	а	r	1	ŀ	ł	C		1	ð	I	٦	١.			 	 	 	
c					4.	_	-		۱	٨	i	_	÷	Ŀ		-	_					

Career Double-Doubles

BIC		OU	VV	d	LKI
Elij	ah	Ma	acc	n	
Na	tha	n	Ad	ria	an

Record Book

Career WVU Wins

Player	Years	Win
Gale Catlett	1979-2002	439
Bob Huggins	2008-	214
Francis Stadsvold	1920-33	149
Fred Schaus	1955-60	146
John Beilein	2003-07	104
George King	1961-65	102
Lee Patton	1946-50	91
Red Brown	1951-54	72
Bucky Waters	1966-69	69
Career Steals		
Player	Years	Stea
Greg Jones	1980-83	251
Damian Owens	1995-98	244
Darryl Prue	1986-89	230
Stove Berger	1097.00	214

Steve Berger	1987-90	214
Mike Boyd	1991-94	205
Alex Ruoff	2006-09	189
Marsalis Basey	1991-94	182
Jevon Carter	2015-	173
Tracy Shelton	1989-93	159
Johannes Herber	2003-06	158
J.D. Collins	2003-06	156
Da'Sean Butler	2007-10	154

Speciality Stats (per game)

	WVU	Opponent
Points off Turnovers	31.3	9.2
Second Chance Points	16.7	10.8
Points in the Paint	39.6	23.5
Fast Break Points	6.9	5.5
Bench Points	40.0	24.2

For Openers

- WVU owns a 93-15 all-time record in season openers, including a 99-9 record in home openers.
- The last time WVU dropped a season-opening home game was against Robert Morris to start the 1989-90 season.

Winning Non-Conference Mark

- West Virginia is guaranteed a winning non-conference mark for the 25th consecutive season.
- West Virginia is 132-32 against non-conference teams in regular season games in the last 13 seasons.
- The last time WVU did not post a winning non-league record was 1990-91, when WVU went 4-4 outside of conference play.
- WVU is 101-26 in non-conference games under Bob Huggins.
- WVU has finished with one loss during non-conference play in seven different seasons. They were: 1981-82 when West Virginia went 11-1 out of the Atlantic 10, 1957-58 when WVU lost only to Duke in going 11-1, 1996-97 when the Mountainers were 7-1, losing the season opener at Minnesota, 2004-05 when WVU went 10-1 outside the Big East, 2006-07 when the Mountaineers went 12-1 with their only loss to Arkansas, 2009-10 when WVU was 11-1 with its only loss at Purdue and 2014-15 when the Mountaineers had a one point home loss to LSU, finishing 12-1.
- WVU has had one perfect non-conference regular season, 10-0, in 1997-98.

Year	Non-Conference Records Since 1990 (Regular season game: Conference	Record
1990-91	Atlantic 10	
1991-92	Atlantic 10	
1992-93		
1993-94	Atlantic 10	
1995-96	Big East	
1996-97	Big East	
1997-98	Big East	
1998-99	Big East	6-4
1999-00	Big East	
2000-01	Big East	
2001-02	Big East	
2002-03	Big East	
2003-04	Big East	
2004-05	Big East	
2005-06	Big East	
2006-07	Big East	
2007-08	Big East	
2008-09	Big East	
2009-10	Big East	
2010-11	Big East	
2011-12	Big East	
2012-13	Big 12	
2013-14	Big 12	
	Big 12	
	Big 12	
	Big 12	

In The Rankings

- West Virginia is ranked No. 10 in the Associated Press poll and No. 9 in the latest USA Today Coaches poll.
- The Mountaineers began the season No. 20 in the AP poll and No. 18 in the USA Today Coaches poll.
- The Mountaineers were ranked as high as No. 6 in the AP poll and No. 7 in the USA Today poll on Jan. 18 last season and finished No. 8 in the Associated Press poll.
- The Mountaineers have been ranked 70 weeks in the AP poll under Bob Huggins, including 27 weeks in the AP Top 10.
- West Virginia has been ranked 90 weeks since Jan. 3, 2005 in the AP poll, and 203 weeks total in school history.
- WVU has been ranked in 46 consecutive USA Today polls and for 26 straight weeks in the AP poll.
- WVU was No. 6 in the final AP poll in 2010, its highest final ranking since a No. 5 ranking in 1959-60.
- In 2010, WVU was ranked in the Top 10 for nine straight weeks the most consecutive weeks in the Top 10 since 1960.

Against Ranked Teams

- The Baylor game will mark the 293rd time in school history WVU will play a team ranked in the AP Top 25.
- Bob Huggins has 35 wins over ranked teams at WVU: No. 6 Virginia (2016-17), No. 1 Kansas, No. 6 Oklahoma, No. 13 Iowa State, No. 15 Baylor, No. 17 Iowa State and No. 19 Baylor (2015-16), No. 8 Kansas, No. 12 Maryland, No. 17 UConn, No. 18 Oklahoma and No. 22 Oklahoma State (2014-15), No. 8 Kansas, No. 21 Oklahoma and No. 17 UConn, No. 18 Oklahoma and No. 22 Oklahoma State (2014-15), No. 8 Kansas, No. 21 Oklahoma and No. 11 Iowa State (2013-14), No. 9 Georgetown (2011-12), No. 8 Notre Dame, No. 8 Purdue, No. 11 Louisville, No. 13 Georgetown and No. 16 UConn (2010-11), No. 2 Kentucky, No. 9 Villanova, No. 15 Ole Miss, No. 19 Georgetown, No. 21 Ohio St., No. 22 Georgetown and No. 22 Pitt (2009-10), No. 2 Pitt, No. 12 Georgetown, No. 13 Villanova and No. 15 Ohio St. (2008-09) and No. 9 Duke, No. 10 Marquette and No. 15 UConn (2007-08).
- WVU's win at No. 6 Virginia this season was its first non-conference road win over a Top 10 team since winning at No. 5 Kentucky on Dec. 20, 1957.
- WVU owns 91 wins over AP-ranked teams.
- Since 1995, the Mountaineers have played 179 nationally ranked teams. The school has played 292 total games
 against nationally-ranked competition. That means more than 60 percent of the games against the best teams
 in the country have come during the last 23 seasons.
- WVU has played 130 ranked teams since the start of the 2004-05 season, winning 49 of those games.
- Bob Huggins has faced 83 ranked teams during the regular season in 10 years, the most in school history. Gale
 Catlett faced 66 ranked teams during the regular season in 24 years, while John Beilein faced 34 ranked teams during
 regular season play in five years.



alc



Preseason Bits

- West Virginia was predicted to finish second in the Big 12 Conference preseason coaches' poll.
- Last year, the Mountaineers were predicted to finish sixth and finished second in the Big 12 regular season and conference tournament.
- In 11 of the last 14 seasons, the Mountaineers have finished higher than or equal to their preseason prediction.
- Junior guards Daxter Miles Jr. and Jevon Carter were named to the Preseason All-Big 12 Honorable Mention Team.

Academic Success

- Thirty-four of the last 35 seniors on the WVU men's basketball team have graduated on time or early since 2004.
- This year, Jevon Carter is a nominee for the Allstate NABC Good Works Team.
- In 2016, Carter and Daxter Miles Jr. were named to the Academic All-Big 12 Men's Basketball First Team. Nathan Adrian was named to the second team. Adrian earned first-team honors in 2015. Elijah Macon and Brandon Watkins were second-team honorees in 2015.
- Three members of the 2010-11 team earned their bachelor's and master's degrees while playing at WVU under Huggins: Joe Mazzulla, Cam Thoroughman and Jonnie West.
- Nathan Adrian and James Long are currently pursuing master's degrees at WVU.
- Last year, WVU had 13 players on the Garrett Ford Academic Honor Roll with a 3.0 GPA or better.
- In 2010, 2011 and 2016, WVU men's basketball was also recognized nationally for ranking in the top 10 percent nationally among men's basketball programs for the Academic Progress Rate (APR).
- In May 2016, WVU was recognized by the NCAA for a perfect four year APR score of 1,000.

Player Assists

- Nathan Adrian: Has appeared in 118 career games with 53 starts ... first career double-double with 15 points and 14 rebounds vs. Miss. Valley St. ... second in the Big 12 in offensive rebounds ... leads WVU in rebounding ... pursuing a master's degree in sport management ... has played in the most career games on the team.
- Esa Ahmad: Has started every game he has played (49 starts) ... named Player of the Year for Division I in Ohio for two consecutive years ... career bests of 19 points against Temple and Manhattan ... leads WVU in scoring at 12.9 points per game.
- Maciej Bender: Signed with WVU during the November 2015 signing period ... played for Poland at the U20 European Championships in 2016 .. was invited to the Poland Senior National Team training camp and was the youngest player invited to the camp ... had nine points against Miss. Valley State.
- James Bolden: Three-time selection to the Kentucky All-State Basketball Team ... suffered a torn ACL in September 2015 and missed entire freshman season ... scored six points against Mount St. Mary's in his first collegiate game ... had nine points on three 3s against VMI.
- Jevon Carter: Big 12 All-Defensive Team (15 & '16) ... 2016 Preseason All-Big 12 Honorable Mention ... Academic All-Big 12 Men's Basketball First Team ... started all 35 games at point guard as a sophomore ... led the team with 114 assists and 59 steals ... finished fourth in the Big 12 in steals per game ... leads the Big 12 in steals this season ... eighth all-time in school history with 173 steals ... ranks third nationally in steals per game.
- **Chase Harler:** Signed with West Virginia during the 2015 November signing period ... two-time West Virginia Gatorad Boys Basketball Player of the Year ... three-time West Virginia First Team All-State selection ... nine points vs. New Hamphire
- Sagaba Konate: Pennsylvania Class A State Player of the Year ... came to the United States prior to his junior year of high school ... scored 11 points and had six rebounds against Mount St. Mary's in his first collegiate game ... made first collegiate start against New Hampshire ... had 12 points in 13 minutes of action at Oklahoma State ... season-best 13 points vs. TCU.
- James Long: Transfer from Wofford ... West Virginia native ... career-high 10 points against Manhattan.
- Elijah Macon: Career-high 18 points against Stetson ... first career double-double with 13 points and 10 rebounds against Bethune-Cookman ... shot 52.6 percent from the field last year ... has made 12 career starts.
- Daxter Miles Jr.: 36 games in double figures, including a career-high 23 points at Kansas as a freshman ... has started 72 of 77 games ... 2016 Preseason All-Big 12 Honorable Mention ... Academic All-Big 12 Men's Basketball First Team ... ranked 11th in the Big 12 in steals per game last season ... game-high 22 points at Oklahoma State ... has three games of 20 points or more this season, the only WVU player to score 20 or more in a game.
- Teyvon Myers: Leading scorer in junior college at 25.0 points per game on 45.4 percent shooting in 2014-15 ... started four games last season ... scored a career-high 15 points against Temple ... averaging 8.1 points per game this season.
- Tarik Phillip: Had a career-high 10 assists against Stetson last year ... has 98 assists and 53 steals off the bench ... had 20 points at Texas Tech, including scoring eight points in the final 58 seconds ... career-high 22 points vs. lowa State (6-of-8 from 3) ... made first career start against Mount St. Mary's ... started the first six games of the season.
- Logan Routt: Tallied 1,089 career points at Cameron High ... All-State Class A First Team ... was a three-year starter at QB ... redshirted last season ... played in his first collegiate game against Mississippi Valley State ... four points vs. UMKC.
- Brandon Watkins: Has appeared in 92 career games, making five starts ... has battled injuries during his WVU career ... career-high 14 points vs. K-State (2015) ... missed first six games last season recovering from ACL surgery ... scored nine points and had eight rebounds against Mount St. Mary's in season opener ... second career double-double with 11 points and 10 rebounds against VMI ... season-high 12 points vs. UMKC.
- Lamont West: Redshirted last season ... scored seven points and had eight rebounds in his first collegiate game against Mount St. Mary's ... had 12 points against Mississippi Valley State and 13 points against New Hampshire ... scored eight points, all in the second half, at Virginia ... scored nine points on 3-of-3 from 3-point range at Oklahoma State ... had 10 points at Texas Tech.

WVU's 1,000 Point Scorers

WWU 3 1,000	Γυπι	JUUI GI J
Player	Years	Points
Jerry West	1958-60	2,309
Rod Hundley	1955-57	2,180
Da'Sean Butler	2007-10	2,095
Wil Robinson	1970-72	1.850
Kevin Jones	2009-12	1.822
Greg Jones	1980-83	1.797
Rod Thorn	1961-63	1,785
Kevin Pittsnogle	2003-06	1.708
Lowes Moore	1976-80	1.696
Ron Williams	1966-68	1.687
Chris Brooks	1988-91	1.661
Pervires Greene	1991-94	1.655
Damian Owens	1995-98	1.616
Darryl Bryant	2009-12	1.590
Warren Baker	1973-76	1.556
Mark Workman	1950-52	1.553
Lester Rowe	1982-85	1.524
Dale Blanev	1982-86	1.520
Darryl Prue	1986-89	1.426
Alex Ruoff	2006-09	1.420
Ricky Robinson	1991-94	1.373
Russel Todd	1980-83	1.350
Tracy Shelton	1989-93	1.316
Maurice Robinson	1975-78	1.307
Steve Berger	1987-90	1.262
Juwan Staten	2013-15	1.260
Chris Leonard	1989-92	1.235
Marcus Goree	1997-00	1.183
Marsalis Basev	1991-94	1.168
Seldon Jefferson	1995-97	1.168
Chris Moss	1999-02	1.167
Jim McCormick	1961-63	1.156
Mike Boyd	1991-94	1.136
Devin Williams	2014-16	1.134
Eddie Becker	1952-54	1.127
Bob Smith	1957-59	1.127
Bob Hummell	1968-70	1,117
Herbie Brooks	1986-89	1.105
Tom Lowry	1962-64	1.104
Lloyd Sharrar	1956-58	1.101
Tyrone Sally	2002-05	1.092
Lionel Armstead	1999-02	1.083
Dave Reaser	1966-68	1.071
Johannes Herber	2003-06	1.069
Drew Schifino	2003-00	1.048
Lee Patrone	1959-61	1.028
Tony Robertson	1976-77	1.026
Fred Schaus	1976-77	1.009
Patrick Beilein	2003-06	1.009
Leland Byrd	1944-48	1.000
Leidhu byru	1544.40	1,000

Latest NCAA Statistics

C	
Scoring Offense	4th
Scoring Defense	15th
Scoring Defense	3rd
Field Goal Percentage	28th
Field Goal Percentage Defense	62nd
3-Point Field Goals Per Game	164th
3-Point Field Goal Percentage	138th
3-Point Field Goal Percentage Defense	85th
Blocked Shots	48th
Steals	1st
Turnovers Per Game	13th
Turnover Margin	1st
Assist Turnover Ratio	3rd
Free Throw Attempts	23rd
Free Thows Made	64th
Free Throw Percentage Total Steals	299th
Total Steals	1st
Offensive Rebounds	3rd
Turnovers Forced	1st

Steals

Steals	
Jevon Carter	
Tarik Phillip	
Assist Turnover Ratio	
Nathan Adrian	
Jevon Carter	
Offensive Rebounds Per Game	
Nathan Adrian	27th
Blocked Shots Per Game	
Sagaba Konate	
Assists Per Game	
Jevon Carter	
Nathan Adrian	241st



Associated Press Poll

	mooonatoa		
Rank	Team	Points	Previous
1	Baylor	1,608	2
2	Kansas	1,517	3
3	Villanova	1,499	1
4	UCLA	1,433	4
5	Gonzaga	1,366	5
6	Kentucky	1,327	6
7	Duke	1,173	8
8	Creighton	1,111	10
9	Florida State	1,071	12
10	West Virginia	972	7
11	North Carolina	902	14
12	Butler	880	18
13	Oregon	869	15
14	Louisville	744	9
15	Xavier	651	16
16	Arizona	634	17
17	Purdue	584	20
18	Wisconsin	581	13
19	Virginia	580	11
20	Notre Dame	468	23
21	Saint Mary's	377	19
22	Cincinnati	256	22
23	Florida	252	24
24	Minnesota	167	NR
25	Kansas State	20	NR
25	USC	20	25

USA Today Coaches Poll

Rank	Team	Points	Previous
1	Baylor	783	3
2	Kansas	756	2
3	Villanova	727	1
4	UCLA	691	5
5	Gonzaga	690	4
6	Kentucky	651	6
7	Duke	557	8
8	Creighton	517	10
9	West Virginia	484	7
10	Florida State	472	13
11	Oregon	421	14
12	North Carolina	408	16
13	Butler	395	18
14	Xavier	373	15
15	Louisville	372	9
16	Arizona	332	17
17	Wisconsin	311	11
18	Virginia	308	12
19	Purdue	254	20
20	Notre Dame	228	21
21	Saint Mary's	220	19
22	Cincinnati	145	22
23	Florida	123	24
24	Minnesota	46	NR
25	USC	30	NR

Tracking The Mountaineers

Date	Associated Press	USA Today Coaches
Preseason	20	18
November 14	19	19
November 21	19	17
November 28	25	19
December 5	15	16
December 12	12	13
December 19	11	12
December 26	11	12
January 2	7	7
January 9	10	9

Pronunciation Guide

riist indilles	
Elijah Esa	uh-LIE-juh
Esa	É-sa
Jevon	Je-vohn
Lamont	luh-MAANT
Maciej	MAH-chai
Sagaba Tarik	SAG-uh-buh
Tarik	TUH-reek
Last Names	
Ahmad	AAh-muhd
Konate	Kuh-NUH-teh
Routt	Route

More Team Assists

•

- Bob Huggins has posted 39 conference road victories in 10 seasons at WVU, including a win at Oklahoma State on Dec. 30, six Big 12 road wins last season and four Big 12 road wins two years ago.
- Bob Huggins has won 102 out of his 214 games at WVU away from home.
 - Bob Huggins has wins over 35 ranked teams at WVU, including 12 wins over Top 10 teams.
- West Virginia is 101-26 in non-conference regular season games under Bob Huggins, including a 56-4 mark at home.
- West Virginia is 90-6 at home against non-conference teams in the last 14 years, including 71 of its last 75.
- West Virginia is 132-32 against non-conference teams in regular season games in the last 14 seasons.
- WVU has won 117 of its last 146 non-conference games and 122 of its last 152 non-league contests (includes postseason).
- Bob Huggins has made 22 Division I NCAA Tournament appearances.
- West Virginia made its 27th appearance in the NCAA Championship in 2015-16.
- Last season, WVU made its seventh NCAA apperance in the last nine years and ninth appearance in the last 12 years.
- WVU has made 12 postseason appearances in the last 13 years, including the NCAA Final Four in 2010.
- WVU has reached the Sweet 16 in six of its last 11 NCAA appearances: (2015, 2010, 2008, 2006, 2005 and 1998).
- West Virginia's basketball staff has 65 years of Division I head coaching experience.

Carter, Miles Jr. Earn All-Big 12 Honors

- Junior guards Jevon Carter and Daxter Miles Jr. were named to the Preseason All-Big 12 Honorable Mention team. The two Mountaineers were two of the 10 Big 12 Conference players earning preseason recognition.
- Carter started all 35 games a year ago and finished fourth in the Big 12 in steals and 11th in assists.
- Carter earned a spot on the All-Big 12 Defensive Team as a freshman and as a sophomore.
- Miles Jr. averaged 9.4 points per game, with 40 made 3-point field goals.
- He finished 11th in the Big 12 in steals per game a year ago.

Press Virginia

•

.

- Press Virginia is back in full swing for the Mountaineers for the third season in a row.
- The Mountaineers currently lead the country in scoring margin, steals and forced turnover, s and ranks sixth in offensive rebounds.
- West Virginia forced a school record 40 turnovers against Manhattan.
 - All but two Mountaineer opponents have had at least 18 miscues this year, including three with more than 30.
- WVU has 15 or more steals seven times this season.
- The Mountaineers are forcing their opponents to turn it over on 32.0 percent of their possessions, tops in the country.
- In 2014-15, the Mountaineers led the country in forced turnovers, steals and offensive rebounds. Last season, West Virginia led the country in forced turnovers.
- WVU outrebounded its opponents on the offensive glass 575 to 312 in 2014-15 and 558 to 306 last season.
- WVU forced 30 or more turnovers in three games last season. WVU had at least seven steals in all but six games and forced 14 or more turnovers in all but five games.

WVU To Open 2017-18 Season in Germany

- West Virginia will open its 2017-18 basketball season in Germany against Texas A&M at Ramstein Air Base.
- The event is part of the Armed Forces Classic a series of Division I men's basketball college games that are televised from United States military bases around Veteran's Day as a morale event for service members.
- WVU and Texas A&M will meet on Nov. 10, 2017, and it will be televised by ESPN.

WVU Coliseum Renovations

- The 46-year-old WVU Coliseum received a \$23-million facelift in 2016.
- The concession stands doubled from 21 points of sale in the past to 40 points of sale.
- The concourse level is adorned with new graphics, more color and easily recognizable signage to help fans to get to their seating locations more rapidly.
- Twelve new Daktronics LED boards have been added inside the inner bowl to add more color to the arena.
- Forty-three high definition television monitors have been added throughout the concourse.
- There have been 140 more toilets and three restrooms added in the concouse.
- As part of a private gift of \$1.3 million, WVU's locker room and hallway received a signifant makover.
- Phase two of the Coliseum project will involve seating improvements to the arena's interior and will start at the conclusion of the 2016-17 basketball season.

Huggins Announces Recruiting Class

- Coach Bob Huggins inked five student-athletes to letters of intent during the November signing period.
 - Teddy Allen, a 6-foot-5 wing from Mesa, Arizona, currently attends Boys Town High in Omaha, Nebraska.
- Derek Culver, a 6-foot-10 forward from Boardman, Ohio, currenty attends Warren G. Harding High.
- Wesley Harris, a 6-foot-8 forward from Jackson, Mississippi, currently attends Lawson State Community College in Birmingham, Alabama. He attended high school at Callaway High.
- D'Angelo Hunter, a 6-foot-7 wing from Louisville, Kentucky, currently attends Navarro College in Corsicana, Texas. He attended high school at Pleasure Ridge Park High.
- Brandon Knapper, a 6-foot-1 guard from South Charleston, West Virginia, currently attends Hargrave Military Academy in Chatham, Virginia. He attended high school at South Charleston High.





The Last Time ...

Team Scoring

West Virginia scored 100 or more points: 112 vs. UMKC (12/17/16) West Virginia scored 90 or more points: 92 at Oklahoma State (12/30/16) West Virginia scored 50 or less points: 49 vs. Texas (1/20/16) West Virginia scored 40 or less points: 39 vs. Kentucky (3/26/15) West Virginia shot 60 percent or better from the floor: 61.0 (36-of-59) vs. Auburn (12/5/07) West Virginia shot 50 percent or better from the floor: 55.0 (33-of-60) at Oklahoma State (12/30/16) West Virginia shot 70 percent or better from 3-point range: 70.0 (7-of-10) at TCU (2/9/13) West Virginia made 40 or more field goals: 41 vs. UMKC (12/17/16) West Virginia made 45 or more field goals: 45 vs. Maryland Eastern Shore (11/27/07) West Virginia made 10 or more 3-pointers: 11 vs. UMKC (12/17/16) West Virginia made 15 or more 3-pointers: 15 vs. New Hampshire (11/20/16) West Virginia made 30 or more free throws: 30 vs. Manhattan (11/28/16) Opponent scored 90 or more points: 91 by Kansas (3/2/13) Opponent scored 100 or more points: 105 by Wake Forest (3/19/05) Opponent scored less than 50 points: 37 by Western Carolina (12/7/16) Opponent scored less than 40 points: 37 by Western Carolina (12/7/16) Opponent shot 60 percent or better from the floor: 62.8 (27-of-43) by Virginia (12/8/15) Opponent shot 50 percent or better from the floor: 51.0 (25-of-49) by Texas Tech (1/3/17) Opponent shot under 25 percent from the floor: 25.0 (13-of-52) by Bethune-Cookman (11/23/15) Opponent shot 60 percent or better from 3-point range: 60.0 (9-of-15) by Kansas (3/12/16) Opponent made 40 or more field goals: 40 by Massachusetts (1/27/95) Oppponent made 45 or more field goals: 46 by Notre Dame (1/25/78) Opponent made 10 or more 3-pointers: 10 by Temple (11/25/16) Opponent made 15 or more 3-pointers: 15 by Villanova (1/8/06) Opponent made 30 or more free throws: 32 by Texas Tech (1/23/16)

Team Rebounding

West Virginia had 50 or more rebounds: 50 vs. TCU (2/13/16) West Virginia had 60 or more rebounds 62 vs. Loyola (12/2/13) Opponent had 50 or more rebounds: 51 by Kentucky (3/27/10)

Other Statistics West Virginia had 20 or more assists: 23 vs. TCU (1/7/17) West Virginia had 25 or more assists: 29 vs. Mississippi Valley State (11/14/16) Virginia had 10 or more steals: West 17 vs. Northern Kentucky (12/23/16) West Virginia had 15 or more steals: 17 vs. Northern Kentucky (12/23/16) Virginia had five or more blocked shots: 5 vs. TCU (1/7/17) West Virginia had 10 or more blocked shots: 10 vs. Oakland (12/19/12) West Virginia had 20 or more turnovers: 20 vs. Kansas (3/12/16) Opponent had 20 or more assists: 22 by Iowa State (2/26/14) Opponent had 25 or more assists: 29 by Kansas (3/2/13) Opponent had 10 or more steals: 16 by Stephen F. Austin (3/18/16) Opponent had 15 or more steals: 16 by Georgetown (1/12/03) Opponent had five or more blocked shots: 6 by VMI (12/10/16) Opponent had 10 or more blocked shots: 10 by Temple (11/25/16) Opponent had 25 or more turnovers: 25 by Northern Kentucky (12/23/16) National Rankings West Virginia beat a Top 25 team at home:

West Virginia 97, No. 17 Iowa State 87 (2/22/16) West Virginia beat a Top 10 team at home: West Virginia 74, No. 1 Kansas 63 (1/12/16) West Virginia beat a Top 5 team at home: West Virginia 74, No. 1 Kansas 63 (1/12/16) West Virginia beat a No. 1 team at home: West Virginia 74, No. 1 Kansas 63 (1/12/16) West Virginia beat a Top 25 team away from home: West Virginia 66, No. 6 Virginia 57 (12/3/16) West Virginia beat a Top 10 team away from home: West Virginia 66, No. 6 Virginia 57 (12/3/16) West Virginia beat a No. I team away from home: West Virginia 94, No. 1 Duke 90 (2/27/66), Charleston, W.Va. West Virginia was ranked in the AP Top 25: No. 10 on Jan. 9, 2017 West Virginia was ranked in the AP Top 15: No 10 on Jan 9 2017 West Virginia was ranked in the AP Top 5: No. 5 on Feb. 8, 2010

West Virginia was ranked No. 1 by AP: March 11, 1958

Played An Overtime Game: Texas Tech 77, West Virginia 76 (1/3/17)

Played A Double-Overtime Game: West Virginia 87, Kansas State 83 (1/2/16) Played A Triple-Overtime Game:

Pitt 98, West Virginia 95 (2/12/10)

The Last Time ...

Individual Scoring West Virginia player scored 30 or more points: 31 by Devin Williams vs. Kansas (3/12/16) West Virginia player scored 35 or more points: 35 by Juwan Staten vs. Kansas State (2/1/14) West Virginia player scored 40 or more points: 43 by Da'Sean Butler vs. Villanova (2/13/09) West Virginia player made 15 or more field goals: 15 by Damian Owens vs. Dayton (11/30/97) West Virginia player made five or more 3-pointers: 5 by Daxter Miles Jr. vs. VMI (12/16/16) West Virginia player made 10 or more free throws: 14 by Jaysean Paige vs. Kansas (1/12/16) Opponent player scored 30 or more points: 33 by Thomas Walkup of Stephen F. Austin (3/18/16) Opponent player scored 35 or more points; 41 by Andrew Wiggins of Kansas (3/8/14) Opponent player scored 40 or more points: 41 by Andrew Wiggins of Kansas (3/8/14) Opponent player scored 50 or more points: 55 by Austin Carr of Notre Dame (2/21/70) Opponent player made 10 or more field goals: 10 by Kendrick Ray of Kennesaw State (12/5/15) Opponent player made five or more 3-pointers: 5 by Obi Enechionyia of Temple (11/25/16) Opponent player made 10 or more free throws: 19 by Thomas Walkup of Stephen F. Austin (3/18/16) Individual Reboundina

West Virginia player had 10 or more rebounds: 10 by Brandon Watkins vs. VMI (12/10/16) West Virginia player had 15 or more rebounds: 17 by Devin Williams vs. Stephen F. Austin (3/18/16) West Virginia player had 20 or more rebounds: 20 by Maurice Robinson vs. City College of NY (12/7/77) Opponent player had 10 or more rebounds: 10 by Sterling Christy of Radford (12/20/16) Opponent player had 15 or more rebounds: 16 by Landen Lucas of Kansas (2/9/16) Opponent player had 20 or more rebounds: 20 by Gerald Jordan of Pitt (1/6/96) **Other Statistics** West Virginia player had 10 or more assists: 10 by Tarik Phillip vs. Stetson (11/20/15) West Virginia player had five or more steals: 6 by Jevon Carter vs. Western Carolina (12/7/16) West Virginia player had five or more blocked shots: 5 by Brandon Watkins vs. Texas (1/13/14) Opponent player had 10 or more assists: 11 by Juwan Evans of Oklahoma State (12/30/16) Opponent player had five or more steals: 5 by Andrew Wiggins of Kansas (3/8/14) Opponent player had five or more blocks: 5 by Obi Enechionyia of Temple (11/25/16) Three WVU players scored 20 points in the same game: Eron Harris (28), Juwan Staten (24) and Devin Williams (22) vs. Kansas (3/8/14) Two WVU players grabbed 10 rebounds in the same game: Devin Williams (15) and Jonathan Holton (11) at Oklahoma State (2/27/16) Seven WVU players scored double figures in the same game: Nathan Adrian (13), Esa Ahmad (12), Daxter Miles Jr. (12), Brandon Watkins (12), Jevon Carter (10), Teyvon Myers (10) and Lamont West (10) vs. UMKC (12/17/16) Six WVU players scored double figures in the same game: Esa Ahmad (14), Lamont West (13), Nathan Adrian (12), Jevon Carter (12), Teyvon Myers (11) and Tarik Phillip (10) vs. New

Carter (12), Teyvon Myers (II) and Tarik Phillip (IU) vs. New Hampshire (II/20/16)
Five WVU players scored double figures in the same game: Nathan Adrian (15), Teyvon Myers (12), Lamont West (12), Esa Ahmad (10 and Jevon Carter (10) vs. Mississippi Valley State

(11/14/16)



Media Information

Mountaineer Sports Network from IMG

The Mountaineer Sports Network from IMG will provide live radio coverage via satellite on more than 30 stations statewide and throughout the East. The broadcasts can also be heard live on the Internet at WVUsports.com. Tony Caridi will handle the play-by-play, joined by analyst Jay Jacobs. Also, WVUsports.com will archive sound from Coach Huggins' weekly press conferences, features and other information about Mountaineer basketball

Media Services

Updated game notes and statistics will be available on the Internet at WVUsports.com. Game notes will be posted on the web no later than 5 p.m. the day before the game.

Interview Schedule

Contact the WVU Athletic Communications Office for the monthly interview schedule.

Big 12 Teleconference

The first installment of the Big 12 teleconference began on Dec. 12. Other dates remaining are Jan. 12, Jan. 19, Jan. 26, Feb. 2, Feb. 9, Feb. 16, Feb. 23, March 6 and March 13. Coach Huggins' time is 11:32 a.m. Contact the Big 12 Conference to access the call.

Postgame Procedures

The WVU locker room is closed to the media. Per Big 12 regulations, following a 10-minute cooling off period, the visiting coach will address the media in the interview room. Coach Huggins will address the media in the interview room, following his postgame radio show.

Mountaineer players are available in the interview area during Coach Huggins' radio show.

Big12Sports.com

The Big 12 Conference maintains its website at Big12Sports.com. It also maintains a presence on Facebook (facebook.com/Big 12), Twitter (@Big12Conference) and YouTube (youtube.com/Big12Conference).

2016-17 Radio Affilia	ites	
Market	Station	Frequency
Beckley	WAXS-FM	94.1
Bluefield	WHAJ-FM	104.5
Charleston	WMXE-FM	100.9
Iarksburg	WPDX-FM	104.9
Cumberland, Md.	WCBC-AM	1270
airmont	WRLF-FM	94.3
airmont	WTCS-AM	1490
Fisher	WELD-FM	101.7
Hinton	WMTD-FM	102.3
Huntington	WWQB-FM	102.3
<eyser< td=""><td>WCBC-FM</td><td>107.1</td></eyser<>	WCBC-FM	107.1
Kingwood	WKMM-FM	96.7
ogan	WVOW-AM	1290
logan	WVOW-FM	101.9
Martinsburg	WEPM-AM	1340
Morgantown	WZST-FM	100.9
Mullens	WKQR-FM	92.7
New Martinsville	WETZ-AM	1330
New Martinsville	WYMJ-FM	99.5
Parkersburg	WADC-AM	1050
Petersburg	WQWV-FM	103.1
Ripley	WCEF-FM	98.3
Ronceverte	WRON-FM	103.1
Spencer	WVRC-AM	1400
Spencer	WVRC-FM	104.7
St. Mary's	WJAW-AM	630
Summersville	WKQV-FM	105.5
Sutton	WDBS-FM	97.1
Weirton	WEIR-AM	1430
Wheeling	WBBD-AM	1400



sports · entertainment · media

Tale of the Tape

		WV	U	Baylor
GAMES PLAYED		15		15
SCORING		135	2	1157
points per game		90.	1	77.1
scoring margin		+28.	7	+18.9
FIELD GOALS-ATT		486-9	99	414-833
field goal pct		.486	5	.497
3 POINT FG-ATT		114-3	15	99-266
3-point FG pct		.362	2	.372
3-point FG made per g	ame	7.6		6.6
FIELD GOALS-ATT (OPPONE		312-7	73	321-861
field goal pct		.404	4	.373
3 POINT FG-ATT (OPPONEN	T)	92-2	87	97-313
3-point FG pct	,	.32		.310
3-point FG made per g	ame	6.1		6.5
FREE THROWS-ATT	,	266-4	412	230-315
free throw pct		.646	5	.730
REBOUNDS		579)	577
rebounds per game		38.6	5	38.5
rebounding margin		+4.0)	+8.2
ASSISTS		284	1	261
assists per game		18.9	9	17.4
TURNOVERS		160)	180
turnovers per game		10.7	7	12.0
turnover margin		+13.	7	+0.9
assist/turnover ratio		1.8		1.5
STEALS		192	2	86
steals per game		12.8	3	5.7
BLOCKS		74		89
blocks per game		4.9		5.9
STREAK		WI		W15
SCORE BY PERIODS	lst	2nd	ОТ	Total
West Virginia	656	687	9	1352
Baylor	540	617		1157

WVU In The Big 12 (Through January 9)

Scoring Offense (lst)	
Scoring Defense (3rd)	
Scoring Margin (1st)	+28.7
Free Throw Percentage (8th)	64.6
Field Goal Percentage (5th)	
Field Goal Percentage Defense (6th)	
3-Point Field Goal Percentage (8th)	
3-Point Field Goal Percentage Defense (3rd)	
Rebounding (4th)	
Rebounding Defense (6th)	
Rebounding Margin (5th)	
Blocked Shots (5th)	
Assists (1st)	
Steals (lst)	
Turnover Margin (1st)	
Assist/Turnover Ratio (1st)	
Offensive Rebounds (1st)	
3-Point Field Goals Made (4th)	7.6
Scoring	
Esa Ahmad (13th)	
Rebounding	
Nathan Adrian (10th)	6.5
Field Goal Percentage Esa Ahmad (6th)	
	55.1
Assists	
Jevon Carter (6th)	
Nathan Adrian (12th)	3.6
Free Throw Percentage	
Nathan Adrian (7th)	75.5
Steals	
Jevon Carter (1st)	
Tarik Phillip (5th)	
Blocked Shots	15
Sagaba Konate (7th)	
Assist-to-Turnover Ratio	25
Nathan Adrian (4th)	

West Virginia 2016-17 Roster

Num	erical					
No.	Player	Pos	. Ht.	Wt.	CI.	Hometown (High School/Last School)
0	Teyvon Myers	G	6-2	185	Sr.	Brooklyn, N.Y. (Grover Cleveland HS [Calif.]/Williston State College)
2	Jevon Carter	G	6-2	200	Jr.	Maywood, III. (Proviso East HS)
3	James Bolden	G	6-0	160	r-Fr.	Covington, Ky. (Holmes HS)
4	Daxter Miles Jr.	G	6-3	200	Jr.	Baltimore, Md. (Dunbar HS/Notre Dame Prep [Mass.])
11	Nathan Adrian	F	6-9	235	Sr.	Morgantown, W.Va. (Morgantown HS)
12	Tarik Phillip	G	6-3	195	Sr.	Brooklyn, N.Y. (Queen City Prep [N.C.]/Independence CC)
13	James Long	G	5-11	180	Sr.	Charleston, W.Va. (Woodberry Forest School/Wofford)
14	Chase Harler	G	6-3	200	Fr.	Moundsville, W.Va. (Wheeling Central HS)
15	Lamont West	F	6-8	215	r-Fr.	Cincinnati, Ohio (Miller Grove HS [Ga.])
20	Brandon Watkins	F	6-9	225	Sr.	Decatur, Ga. (Grady HS)
21	Logan Routt	F	6-11	250	r-Fr.	Cameron, W.Va. (Cameron HS)
23	Esa Ahmad	F	6-8	225	So.	Cleveland, Ohio (Shaker Heights HS)
25	Maciej Bender	F	6-10	240	Fr.	Warsaw, Poland (Mountain Mission School)
45	Elijah Macon	F	6-9	240	Jr.	Columbus, Ohio (Huntington Prep/Brewster Academy)
50	Sagaba Konate	F	6-8	250	Fr.	Bamako, Mali (Kennedy Catholic HS)

Head Coach: Bob Huggins (West Virginia, '77), 10th Season at WVU, 35th Overall Associate Head Coach: Larry Harrison (Pitt, '78), 10th Season at WVU Assistant Coach: Ron Everhart (Virginia Tech, '85), Fifth Season at WVU Assistant Coach: Erik Martin (Cincinnati, '93), 10th Season at WVU Assistant to the Head Coach: Billy Hahn (Maryland, '75), 10th Season at WVU Coordinator of Basketball Operations: Josh Eilert (Kansas State, '04), 10th Season at WVU

Coordinator of Player Development: Jay Kuntz (West Virginia, 12), Second Season at WVU Graduate Assistant: Richard Romeo III (West Virginia, 16), First Season at WVU



Jevon Carter (5th)

Offensive Rebounds Nathan Adrian (2nd)..

30

.... 3.5



Nathan Adrian Highs

	Sea	ason	Care	eer			
Minute	es 40	Texas Tech/1-3	40	Texas Tech/1-3-17			
Points	15	two times	16	William & Mary/12-29-13			
Rebou	inds 14	Miss. Valley St./11-1	4 14	Miss. Valley St./11-14-16			
Assists	5 6	Miss. Valley St./11-1	4 6	Miss. Valley St./11-14-16			
Turno	vers 3	two times	4	LSU/12-4-14			
Blocks	2	Oklahoma State/1	2-30 3	Georgia Southern/11-21-13			
Steals	3	N. Kentucky/12-23	3	eight times			
FGM	5	four times	6	two times			
FGA	13	two times	13	two times			
FG%	.667 (4-6)	Mount St. Mary's/1	1-111.000 (4-4)	Mount St. Mary's/11-8-13			
3FGM	2	two times	4	two times			
3FGA	5	three times	9	Texas/2-15-14			
3FG%	.500 (1-2)	two times	1.000 (3-3)	Mount St. Mary's/11-8-13			
FTM	5	three times	5	three times			
FTA	8	Illinois/11-24	8	Illinois/11-24-16			
FT%	1.000 (5-5)	Manhattan/11-28	1.000 (5-5)	Manhattan/11-28-16			

• Has appeared in 118 career games, with 53 starts

West Virginia (2016-17)

- Scored 10 points and had six rebounds in a career-high 40 minutes at Texas Tech
- Had nine points and seven rebounds in a career-high 36 minutes at Oklahoma State
- Finished with nine points, eight rebounds, three assists and three steals against Northern Kentucky
- Posted a team-high 13 points in the win over UMKC
- Finished with 10 points, five rebounds, four assists and two steals at Virginia
- Had 15 points, seven rebounds (five offensive) and five assists against Manhattan
- Posted 13 points with seven rebounds and four assists against Temple
- Team high 13 points to go with eight rebounds in the win over Illinois in the NIT Season Tip Off
- Scored 12 points with seven rebounds (five offensive) and four assists against New Hampshire
- First career double-double with 15 points, 14 rebounds, six assists against Mississippi Valley State
- Team-high 13 points in the opener against Mount St. Mary's

West Virginia (2015-16)

- Named to the Academic All Big 12 Men's Basketball Second Team
- Appeared in all 35 games, starting 16 contests
- Averaged 4.5 points and 3.1 rebounds per game
- Averaged 18.1 minutes per contest
- Shot 48.8 percent from the field and 40.7 percent from 3-point range
- Had 32 assists, seven blocks and 28 steals
- Had four games in double figures
- Had a season-high 13 points on 6-of-8 shooting with three assists and two steals vs. Texas Tech
- Scored eight points, including 3-of-3 from the field and 2-of-2 from 3-point range, at Kansas
- Had 11 points and nine rebounds in the win over Baylor
- Finished with 10 points on 4 of 5 shooting from the field against Florida
- Made his first start of the season vs. Kansas State, finishing with a season high 10 points

West Virginia (2014-15)

- Named to the Academic All Big 12 Men's Basketball First Team
- Appeared in all 35 games, starting four contests
- Averaged 2.8 points and 2.5 steals per contest
- Averaged 15.4 minutes per game
- Recorded 34 assists, 14 blocks and 28 steals
- Had a career best five assists against Baylor in the Big 12 Championship

West Virginia (2013-14)

- Named to Academic All-Big 12 Rookie Team
- Appeared in all 33 contests, starting 18 contests
- Averaged 5.4 points and 2.9 rebounds per game
- Averaged 18.9 minutes per game
- Shot 41.6 percent from the field and 35.8 percent from 3 point range
- Finished with 39 3 point field goals, tied for the sixth most by a WVU freshman in school history
- Had 20 blocks, 30 steals and 24 assists
- Posted six games in double figures, including his first collegiate game when he finished with 11 points
- Scored 11 points in his first collegiate start against Mount St. Mary's. Shot 4-of-4 from the field, including 3-of-3 from 3-point range

						Adrian, Nathan														
			Total		3-Point		F-Throw:	s		Rebo	unds								Scori	ng
Season	gp-gs	min/avg	fg-fga	pct	fg-fga	pct	ft-fta	pct	off	def	tot	avg	pf	fo	ast	to	blk	stl	pts	avg
2013-14	33-18	625/18.9	64-154	.416	39-109	.358	12-18	.667	47	50	97	2.9	93	5	24	15	20	30	179	5.4
2014-15	35-4	539/15.4	35-114	.307	11-62	.177	17-26	.654	51	37	88	2.5	83	2	34	26	14	28	98	2.8
2015-16	35-16	635/18.1	60-123	.488	22-54	.407	17-30	.567	53	56	109	3.1	103	3	32	28	7	28	159	4.5
2016-17	15-15	421/28.1	50-125	.400	9-44	.205	40-53	.755	52	46	98	6.5	27	0	54	16	3	19	149	9.9
TOTAL	118-53	2220/18.8	209-516	.405	81-269	.301	86-127	.677	203	189	392	3.3	306	10	144	85	44	105	585	5.0



ESA AHMAD

6-8 | 225 | F | So.

Shaker Heights HS Shaker Heights, Ohio



Esa Ahmad Highs

2	reer			
Minutes 3	34	Virginia/12-3	34	Virginia/12-3-16
Points	19	two times	19	two times
Rebounds	8	two times	8	three times
Assists	3	three times	4	four times
Turnovers	3	two times	5	two times
Blocks	2	Oklahoma State/1	2-30 2	six times
Steals	5	Manhattan/11-28	5	Manhattan/11-28-16
FGM	8	Temple/11-25	8	Temple/11-25-16
FGA	13	Temple/11-25	13	Temple/11-25-16
FG% 1.000 (7-	7)	Manhattan/11-28	1.000 (7-7)	Manhattan/11-28-16
3FGM	1	seven times	2	Stephen F. Austin/3-18-16
3FGA	4	New Hampshire/1	I-20 4	New Hampshire/11-20-16
3FG% 1.000 (1	-1)	two times	1.000 (2-2)	Stephen F. Austin/3-18-16
FTM	6	Western Carolina/	12-7 6	three times
FTA	8	three times	8	four times
FT% 1.000 (4-	4)	Virginia/12-3	1.000 (6-6)	TCU/2-13-16

• Has appeared in 49 career games, starting all 49 of those contests

West Virginia (2016-17)

- Scored 16 points on 7 of 11 shooting with five rebounds and two steals against TCU
- Posted a team-high 13 points at Texas Tech
- Had nine points at Oklahoma State
- Scored 12 points on 5-of-8 shooting against Northern Kentucky
- Finished with a game high 17 points against Radford
- Scored 12 points with two steals against UMKC
- Finished with 12 points and grabbed seven rebounds against VMI
- Had 14 points and eight rebounds (six offensive) against Western Carolina
- Scored nine points and seven rebounds at Virginia, including a late 3 pointer to put WVU ahead
- Matched his career best with 19 points and a career-high five steals against Manhattan
- Posted 19 points on 8-of-13 shooting with six rebounds against Temple
- Scored nine points against Illinois in the NIT Season Tip Off
- Had 14 points and eight rebounds against New Hampshire
- Had 10 points and five rebounds against Mississippi Valley State
- Scored eight points in the season opener against Mount St. Mary's

West Virginia (2015-16)

- Started all 34 games in which he played
- Averaged 4.9 points and 2.7 rebounds per contest
- Averaged 18.1 minutes per contest
- Shot 44.6 percent from the field
- Had 50 assists, 19 blocks and 28 steals
- Scored 10 points against Stephen F. Austin in the NCAA Tournament
- Had six points against Kansas in the Big 12 Championship
- Scored five points against TCU in the Big 12 Championship
- Finished with eight points and two blocks at Baylor
- Had six points, four rebounds, two assists and two blocks against Texas Tech
- Posted a season high 14 points with five rebounds against TCU
- Scored nine points on 4-of-5 shooting at Iowa State
- Missed the home game against Kansas State with a knee sprain
- Finished with seven points against Eastern Kentucky
- Scored eight points with five rebounds and four assists against Bethune Cookman
- Scored 11 points with eight rebounds and four assists against Stetson
- Started his first collegiate game against Northern Kentucky, finished with seven points

- Led his team to the Northeast Ohio Conference Valley Division and a regional final appearance
- Averaged 26.5 points, 11.5 rebounds, 3.5 assists, 2.0 blocks and 2.0 steals as a junior
- Named Player of the Year for the Northeast Lakes District and by the Associated Press for Division I in Ohio for two consecutive years
- Named Player of the Year by Cleveland.com two years in a row
- Named to the Associated Press Division I All-Ohio Boys Basketball First Team for two years
- Named to the Associated Press Division I All-Ohio Boys Basketball Second Team as a sophomore
 Has participated in the Nike Global Challenge, the LeBron James Skills Academy, the Kevin Durant Skills Academy and the NBA Top 100 camp
- Ranked in the Top 45 in the Class of 2015 by ESPN.com

							Ahmad,	Esa												
			Total		3-Point		F-Throw	rs		Rebo	ounds								Scori	ng
Season	gp-gs	min/avg	fg-fga	pct	fg-fga	pct	ft-fta	pct	off	def	tot	avg	pf	fo	ast	to	blk	stl	pts	avg
2015-16	34-34	617/18.1	54-121	.446	4-18	.222	53-85	.624	37	54	91	2.7	61	0	50	48	19	28	165	4.9
2016-17	15-15	353/23.5	70-127	.551	7-18	.389	46-71	.648	32	41	73	4.9	30	0	23	20	8	21	193	12.9
TOTAL	49-49	970/19.8	124-248	.500	11-36	.306	99-156	.635	69	95	164	3.3	91	0	73	68	27	49	358	7.3





MACIEJ BENDER 6-10 | 240 | F | Fr.

Mountain Mission School Warsaw, Poland



Maciej Bender Highs Season

Minute	s 12	Radford/12-20
Points	9	Miss. Valley St./11-14
Rebour	nds 4	three times
Assists	2	Manhattan/11-28
Turnov	ers 1	three times
Blocks	2	Radford/12-20
Steals	1	Mount St. Mary's/11-11
FGM	3	Miss. Valley St./11-14
FGA	5	Manhattan/11-28
FG%	1.000 (1-1)	two times
3FGM	1	Miss. Valley St./11-14
3FGA	1	four times
3FG%	1.000 (1-1)	Miss. Valley St./11-14
FTM	3	Western Carolina/12-7
FTA	4	two times
ET%	750 (2-4)	Wostorn Carolina/12-7

FT% .750 (3-4) Western Carolina/12-7

• Has appeared in 10 career games

West Virginia (2016-17)

- Scored three points with four rebounds and two blocks against Radford
- Had four rebounds in five minutes against UMKC
- Scored five points in nine minutes of action against Western Carolina
- Had four points and two assists against Manhattan
- Scored four points and grabbed four rebounds against Illinois in the NIT Season Tip Off
- Scored nine points in 10 minutes against Mississippi Valley State
- Saw nine minutes of action in his first collegiate game against Mount St. Mary's

High School

- Signed with WVU during the November signing period
- Played for Poland at the U20 European Championships Division B group in Chalkida, Greece in the summer of 2016
- Was invited to the Poland Senior National Team training camp and was the youngest player from Poland invited to the camp
- Had nine points and 10 rebounds against Russia
- Double double with 11 points and 10 rebounds against Iceland
- Had seven points and nine rebounds against Belarus
- Averaged 8.3 points and 7.7 rebounds during the U20 European Championships
- Attended Mountain Mission School in Grundy, Virginia
- Averaged 10.8 points and 7.0 rebounds per game as a senior
- Scored 390 points while shooting 51 percent from the field
- Played for coach Pawel Mrozik at Mountain Mission
- Averaged 12.5 points, 7.5 rebounds and 1.1 blocks per game as a junior
- Played on Poland's U18/19 team at the 2015 European Championships
- Averaged 7.4 points and 3.7 rebounds per game, shooting 51.2 percent from the field
- Played AAU basketball for the West Virginia Wildcats Select

							Bender, I	Maciej												
			Total		3-Point		F-Throw	s		Rebo	unds								Scorii	ng
Season	gp-gs	min/avg	fg-fga	pct	fg-fga	pct	ft-fta	pct	off	def	tot	avg	pf	fo	ast	to	blk	stl	pts	avg
2016-17	10-0	81/8.1	10-22	.455	1-4	.250	9-16	.563	8	11	19	1.9	9	0	4	3	4	1	30	3.0
TOTAL	10-0	81/8.1	10-22	.455	1-4	.250	9-16	.563	8	11	19	1.9	9	0	4	3	4	1	30	3.0





(7) @WVUHoops #HailWV

JAMES BOLDEN 6-0 | 160 | G | r-Fr.

Holmes HS Covington, Ky.



James Bolden Highs

Minute	25	14	Mount St. Mary's/11-11
Points		9	VMI/12-10
Rebou	inds	4	Manhattan/11-28
Assists	5	2	New Hampshire/11-20
Turno	vers	3	Manhattan/11-28
Blocks		1	Radford/12-20
Steals		2	Manhattan/11-28
FGM		3	VMI/12-10
FGA		5	three times
FG%	.667 (2	(-3	two times
3FGM		3	VMI/12-10
3FGA		5	VMI/12-10
3FG%	.667 (2	(-3	New Hampshire/11-20
FTM		ź	Northern Kentucky/12-23
FTA		2	three times
FT%	1.000 (2	-2)	Northern Kentucky/12-23

• Has appeared in 10 career games

West Virginia (2016-17)

- Finished with nine points on 3-of-5 shooting from 3-point range against VMI
- Scored five points against Western Carolina
- Had five points, four rebounds and two steals against Manhattan
- Scored six points on 2-of-3 shooting from 3 against New Hampshire
- Had five points against Mississippi Valley State
- Scored six points in his first collegiate game on 2-of-4 from 3-point range vs. Mount St. Mary's

West Virginia (2015-16)

• Sat out in 2015-16 after tearing the ACL in his right knee in September 2015

High School

Averaged 19.2 points, 4.8 rebounds and 3.9 assists per game and led Holmes High to a third straight
Ninth Region finals appearance

- Shot 46.3 percent from the floor, including 33.8 percent on 3-pointers (69 of 204)
- Finished career with 2,024 points, 464 rebounds, 402 assists and 227 steals
- Averaged 20.8 points, 3.9 rebounds, 3.4 assists and 1.8 steals as a junior

Led his team to the finals of the Ninth Region tournament, falling to eventual state champion
Covington Catholic

- Shot 35.2 percent from 3-point range and 82 percent at the free throw line
- One of three juniors to make the Louisville Courier-Journal's All-State First Team and one of two sophomores to make the first team in 2013. Made All-State First Team as a senior

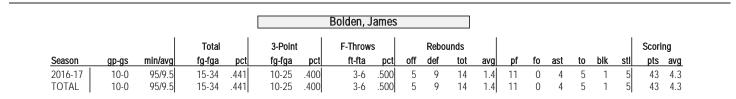
Named to the Lexington Herald-Leader's Boys All-State Basketball First Team as a senior, junior and sophomore

 Two-time Player of the Year by the Northern Kentucky Boys' Basketball Coaches Association and the Cincinnati Enquirer

- Three-time selection to the Kentucky All-State Basketball Team
- Averaged 18.5 points, 4.0 assists, 4.6 rebounds and 2.6 steals as a sophomore
 - Shot 42 percent from 3-point line and 80 percent from the foul line as a sophomore
 - Holmes High finished the 2012-13 season with a 32-3 record and a spot in Kentucky's Sweet 16 round

(7) @WVUHoops #HailWV

- Played for coach Mark Listerman
- Played AAU basketball for the Kentucky Travelers





JEVON CARTER

6-2 | 200 | G | Jr.

Proviso East HS Maywood, III.



Jevon Carter Highs

ison	Ca	reer
Texas Tech/1-3	40	Texas Tech/1-3-17
two times	28	VMI/11-26-14
N. Kentucky/12-23	7	two times
Miss. Valley St./11-14	8	three times
New Hampshire/11-20	5	four times
four times	3	Stephen F. Austin/3-18-16
two times	6	four times
five times	12	VMI/11-26-14
two times	16	Baylor/2-28-15
Radford/12-20 1.0	00 (5-5)	Radford/12-20-16
TCU/1-7	7	Baylor/2-28-15
TCU/1-7	13	Baylor/2-28-15
Radford/12-20 1.0	00 (2-2)	Kansas/1-12-16
Virginia/12-3	7	N. Kentucky/11-13-15
N. Kentucky/12-23	7	three times
Virginia/12-3 1.0	00 (7-7)	N. Kentucky/11-13-15
	Texas Tech/I-3 two times N. Kentucky/I2-23 Miss. Valley SL/II-14 New Hampshire/II-20 four times two times five times two times Radford/I2-20 1.0 TCU/I-7 Radford/I2-20 1.0 Virginia/I2-3 N. Kentucky/I2-23	Texas Tech/I-3 40 two times 28 N. Kentucky/I2:23 7 Miss. Valley St.11-14 8 New Hampshire/II-20 5 four times 3 two times 16 Radford/I2:20 1.000 (5-5) TCU/I-7 7 TCU/I-7 13 Radford/I2:20 1.000 (2:2) Virginia/I2:3 7 N. Kentucky/I2:23 7

• Has appeared in 85 games, starting 54 contests

West Virginia (2016-17)

- Preseason All Big 12 Honorable Mention
- Scored 13 points, including three 3-point field goals in the second half, against TCU
- Scored 11 points, with six assists and four steals in a career-high 40 minutes at Texas Tech
- Finished with 15 points, six assists and four steals at Oklahoma State
- Had 11 points, seven rebounds, four assists and four steals against Northern Kentucky
- Scored 15 points on 5-of-5 shooting with five assists and three steals against Radford
- Had 10 points, six assists and three steals against UMKC
- Season high 13 points and match his career best with six steals against Western Carolina
- Finished with a team-high 11 points to go with five assists and three steals at Virginia
- Scored 10 points, had six rebounds and posted six steals in the NIT Season Tip-Off against Illinois
- Scored 12 points to go with five steals against New Hampshire
- Had 10 points, eight assists and four steals against Mississippi Valley State
- Scored 10 points in the season opener against Mount St. Mary's

West Virginia (2015-16)

- Named to the All-Big 12 Defensive Team
- Named to the Academic All-Big 12 Men's Basketball First Team
- Started all 35 contests at point guard
- Averaged 9.5 points and 2.9 rebounds per game
- Led the team with 114 assists and 59 steals
- Was 11th in the Big 12 in assists per game
- Finished fourth in the Big 12 in steals per game (1.69)
- Was eighth in the Big 12 in assist to turnover ratio
- Led the team with a 27.7 minutes per game average
- Hit a team high 44 3 point field goals
- Posted a season high 26 points on 6-of-9 shooting from 3 in the Big 12 Championship win over OU
- Finished with a career-high eight assists and seven points in the home win vs. Baylor
- Named Most Outstanding Player of the Chesapeake Energy Capital Classic
- Named to the all-tournament team at the Las Vegas Invitational

West Virginia (2014-15)

- Named to the All Big 12 Defensive Team
- Named to the Academic All-Big 12 Rookie Team
- Appeared in all 35 games, starting four contests
- Averaged 8.1 points and 2.3 rebounds per game
- Was second on the team with 62 assists
- Led the Mountaineers in steals with 67
- Set the WVU freshman record for steals (67)
- 67 steals tied for the eighth most in a season in school history
- Led WVU with 48 3-point field goals
- 11 games in double figures
- Was 7-of-13 from 3 at Baylor, marking the 15th time a WVU player had 7 or more 3s in a game
- Had eight points vs. TCU, including the two game winning free throws with 0.9 seconds left in OT
- Named the Eddie Barrett Most Outstanding Player of the Chesapeake Energy Capital Classic
- Scored 28 points on 12-of-14 shooting in 17 minutes against VMI
- With 28 points, he was three points shy of tying the school record for points in a game by a WVU freshman

							Carter, J	evon												
			Total		3-Point		F-Throw	s		Rebo	unds								Scori	ing
Season	gp-gs	min/avg	fg-fga	pct	fg-fga	pct	ft-fta	pct	off	def	tot	avg	pf	fo	ast	to	blk	stl	pts	av
2014-15	35-4	832/23.8	95-264	.360	48-153	.314	47-61	.770	39	43	82	2.3	67	0	62	41	3	67	285	8.
2015-16	35-35	970/27.7	111-290	.383	44-144	.306	67-90	.744	25	75	100	2.9	85	0	114	58	10	59	333	9.
2016-17	15-15	415/27.7	54-123	.439	20-63	.317	29-37	.784	8	42	50	3.3	30	0	70	23	5	47	157	10.
TOTAL	85-54	2217/26.1	260-677	.384	112-360	.311	143-188	.761	72	160	232	2.7	182	0	246	122	18	173	775	9.





CHASE HARLER

6-3 | 200 | G | Fr. Wheeling Central Catholic HS Moundsville, W.Va.



Chase Harler Highs

Season

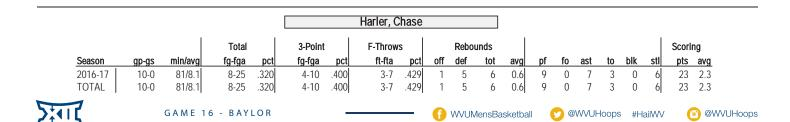
Minute	s 14	two times
Points	9	New Hampshire/11-20
Reboui	nds 2	Mount St. Mary's/11-11
Assists	2	three times
Turnov	ers 1	three times
Blocks	0	
Steals	2	New Hampshire/11-20
FGM	3	New Hampshire/11-20
FGA	5	New Hampshire/11-20
FG%	1.000 (1-1)	Miss. Valley St./11-14
3FGM	3	New Hampshire/11-20
3FGA	5	New Hampshire/11-20
3FG%	.600 (3-5)	New Hampshire/11-20
FTM	1	three times
FTA	2	three times
FT%	.500 (1-2)	three times

• Has appeared in 10 career games

West Virginia (2016-17)

- Scored two points against Radford
- Had four points in five minutes against UMKC
- Scored three points and had two assists against Manhattan
- Had nine points on 3-of-5 shooting from 3-point range against New Hampshire
- Scored first career basket against Mississippi Valley State and finished with three points
- Scored one free throw against Mount St. Mary's in his collegiate debut

- Came to West Virginia from Wheeling Central HS
- \bullet Signed with the Mountaineers during the November signing period
- Two-time West Virginia Gatorade Boys Basketball Player of the Year
- Averaged 24.4 points, 6.7 rebounds, 2.4 assists and 1.4 blocks per game as a senior
- USA Today American Family Insurance All-USA West Virginia Player of the Year
- Three-time West Virginia First Team All-State selection
- Led Wheeling Central to the Class A W.Va. state championship finals
- Helped the Maroon Knights to the 2014 championship and a runner-up finish in 2015
- Appeared in the North-South Boys Basketball game
- Captain of the Class A All-State Team
- Three-time selection to the All-OVAC First Team
- Played for coach Mel Stephens
- Set the school record for career points in his junior year
- Averaged 24.5 points, 6.0 rebounds, 4.0 assists and 1.7 blocks per game as a junior
- Played AAU basketball with the West Virginia Wildcats Select
- Averaged 22 points, seven rebounds and four assists on Wheeling Central's Class A state championship winning team as a sophomore



SAGABA KONATE

6-8 | 250 | F | Fr. Kennedy Catholic HS

Bamako, Mali



Sagaba Konate Highs

	Sea	ason
Minut	es 19	Miss. Valley St./11-14
Points	13	TCU/I-7
Rebou	Inds 8	TCU/I-7
Assist	s 2	two times
Turno	vers 3	Miss. Valley St./11-14
Blocks	4	two times
Steals	3	New Hampshire/11-20
FGM	5	two times
FGA	8	two times
FG%	1.000 (3-3)	N. Kentucky/12-23
3FGM	0	
3FGA	0	
3FG%	.000	
FTM	5	Mount St. Mary's/11-11
FTA	6	Mount St. Mary's/11-11
FT%	1.000 (2-2)	two times

• Has appeared in 14 career games

West Virginia (2016-17)

- Scored 13 points and grabbed eight rebounds (six offensive) with three blocks against TCU
- Had six points and four rebounds at Texas Tech
- Scored 12 points in 13 minutes at Oklahoma State
- Finished with six points (3-3 from field) and four blocks in eight minutes vs. Northern Kentucky
- Had three points and a block against Radford
- Finished with four points and two steals against UMKC
- Had five points, four rebounds, four blocks and two steals in 13 minutes vs. Western Carolina
- Had seven points, four rebounds and two blocks against Manhattan
- Scored five points and grabbed four steals against Illinois in the NIT Season Tip Off
- Made his first collegiate start and had three steals against New Hampshire
- Finished with eight points, five rebounds and three blocks against Mississippi Valley State
- Scored 11 points and grabbed six rebounds in his first collegiate game against Mount St. Mary's

- Signed with West Virginia during the November signing period
- Came to West Virginia from Kennedy Catholic HS in Hermitage, Pennsylvania
- Led Kennedy Catholic to its first Pennsylvania state championship in 15 years in 2016
- Scored 17 points, grabbed 22 rebounds and blocked two shots in the finals against MC&S
- Averaged 15.5 points, 11.1 rebounds and 2.2 blocks per game as a senior
- Pennsylvania Class A State Player of the Year
- Scored 27 points and grabbed 27 rebounds against Lincoln Park Charter
- Had 14 points and 15 rebounds against Constitution
- Averaged 16.3 points, 10.5 rebounds and 2.9 blocks per game as a junior
- Played for coach Rick Mancino
- Helped lead Kennedy Catholic to a 24-5 record as a junior
- Came to the United States prior to his junior year
- Played AAU Basketball for the Penn Ohio Athletic Club

						Konate, Sagaba														
			Total		3-Point		F-Throw	s		Rebo	unds								Scori	ng
Season	gp-gs	min/avg	fg-fga	pct	fg-fga	pct	ft-fta	pct	off	def	tot	avg	pf	fo	ast	to	blk	stl	pts	avg
2016-17	15-1	153/10.2	34-59	.576	0-0	.000	16-28	.571	21	25	46	3.1	23	0	5	13	23	7	84	5.6
TOTAL	15-1	153/10.2	34-59	.576	0-0	.000	16-28	.571	21	25	46	3.1	23	0	5	13	23	7	84	5.6







James Long Highs

	Sea	ison	Cá	areer
Minutes	12	Western Carolina/	12-7 12	Western Carolina/12-7-16
Points	10	Manhattan/11-28	10	Manhattan/11-28-16
Rebound	ds 1	three times	1	four times
Assists	2	New Hampshire/1	l-20 2	New Hampshire/11-20-16
Turnover	rs 1	two times	1	two times
Blocks	0		0	
Steals	3	New Hampshire/1	I-20 3	New Hampshire/11-20-16
FGM	3	Manhattan/11-28	3	Manhattan/11-28-16
FGA	4	Manhattan/11-28	4	Manhattan/11-28-16
FG% .	750 (3-4)	Manhattan/11-28	1.000 (1-1)	three times
3FGM	2	three times	2	three times
3FGA	3	two times	3	two times
3FG% 1.0	000 (2-2)	two times	1.000 (2-2)	two times
FTM	2	Manhattan/11-28	2	Manhattan/11-28-16
FTA	3	Manhattan/11-28	3	Manhattan/11-28-16
FT% .	667 (2-3)	Manhattan/11-28	.667 (2-3)	Manhattan/11-28-16

• Has appeared in 20 games at WVU

West Virginia (2016-17)

- Scored six points on 2 of 2 shooting from 3 against UMKC
- Had a career best 10 points in eight minutes against Manhattan
- Scored six points on 2 of 2 from 3 to go with three steals against New Hampshire
- Had two steals in seven minutes against Mississippi Valley State
- Played three minutes in the opener against Mount St. Mary's

West Virginia (2015-16)

• Did not see game action

West Virginia (2014-15)

- Saw action in 10 games
- Scored three points on 1-of-1 from 3-point range against Virginia Tech
- Saw three minutes of action against Wofford
- Played one minute at Northern Kentucky
- Had two points with a rebound against College of Charleston
- Scored two points against VMI in five minutes of action
- Played two minutes vs. George Mason
- Played two minutes against Lafayette

West Virginia (2013-14)

• Sat out due to NCAA transfer rules

Wofford

- Played in seven games at Wofford during the 2012-13 season
- Went 1-of-2 from the free throw line against Elon

- Played three seasons at Woodberry Forest School in Virginia
- Scored 1,300 points in his career
- Named All-Conference as a senior, averaging 18.0 points and four assists per game
- Averaged 16.0 points per game as a junior, earning All Conference honors
 - As a sophomore, averaged 15.0 points per game and was named All-Conference
 - Also ran cross country during his sophomore year as his team captured the state championship
 - Spent freshman year at Hargrave Military Academy, where he played football and basketball

						Long, James														
			Total		3-Point		F-Throw	s		Rebo	unds								Scori	ng
Season	gp-gs	min/avg	fg-fga	pct	fg-fga	pct	ft-fta	pct	off	def	tot	avg	pf	fo	ast	to	blk	stl	pts	avg
2014-15	10-0	21/2.1	3-6	.500	1-3	.333	0-0	.000	1	1	2	0.2	2	0	0	0	0	0	7	0.7
2016-17	10-0	67/6.7	7-18	.389	6-14	.429	2-3	.667	1	2	3	0.3	7	0	3	2	0	8	22	2.2
TOTAL	20-0	88/4.4	10-24	.417	7-17	.412	2-3	.667	2	3	5	0.3	9	0	3	2	0	8	29	1.5





Brewster Academy Huntington Prep



Eliiah Macon Highs

Sea	ason 🖌 Ca	areer
Minutes 17	two times 24	two times
Points 11	Western Carolina/12-7 18	Stetson/11-20-15
Rebounds 7	UMKC/12-17 10	Bethune-Cookman/11-23-15
Assists 1	five times 3	Baylor/2-28-15
Turnovers 3	Texas Tech/I-3 4	Virginia/12-8-15
Blocks 3	Mount St. Mary's/II-II 3	three times
Steals 1	four times 2	three times
FGM 3	four times 8	Stetson/11-20-15
FGA 7	Radford/12-20 8	five times
FG% 1.000 (1-1)	Manhattan/11-28 1.000 (8-8)	Stetson/11-20-15
3FGM 0	0	
3FGA O	0	
3FG% .000	.000	
FTM 5	Western Carolina/12-7 5	two times
FTA 7	Western Carolina/12-7 8	Baylor/2-7-15
FT% 1.000 (3-3)	Illinois/11-24 1.000 (5-5)	Wofford/12-22-14

• Has played in 81 games, starting 12 contests

West Virginia (2016-17)

- Had eight points and seven rebounds in 15 minutes against UMKC
- Scored eight points and had six rebounds against VMI
- Posted a season-high 11 points against Western Carolina
- Had nine points and six rebounds in 12 minutes in the NIT Season Tip-Off against Illinois
- Scored six points against Mississippi Valley State
- Started and scored five points in the opener against Mount St. Mary's

West Virginia (2015-16)

- Played in all 35 games, starting one contest
- Averaged 4.5 points and 3.0 rebounds per game
- Shot 52.6 percent from the field
- Had 16 blocks and 12 steals
- Averaged 13.2 minutes per contest
- Scored six points against Kansas in the Big 12 Championship
- Made his first start of the season against Texas Tech and finished with eight points
- Scored four points at Kansas
- Grabbed seven rebounds against Kansas State
- Scored eight points against Texas
- Had nine points and grabbed four rebounds at Oklahoma
- Scored nine points with five rebounds in the win at Kansas State
- Scored nine points at Virginia Tech
- Scored 12 points against Marshall
- Had eight points and five rebounds against UL Monroe
- Scored five points with two blocks against Richmond
- First career double-double with 13 points and 10 rebounds against Bethune-Cookman
- Scored a career-high 18 points (8-of-8 from the field) with seven rebounds against Stetson

West Virginia (2014-15)

- Named to the Academic All-Big 12 Men's Basketball Second Team
- Played in 34 games, starting one contest
- Averaged 4.3 points and 2.7 rebounds per game
- Averaged 13.1 minutes per contest
- Shot 45.8 percent from the field
- Had 25 assists, 16 blocks and 10 steals
- Team wore RMP patch on their uniforms in memory of his mother, Renai Payne, who passed away on Nov. 16 after a courageous battle with cancer
- Scored eight points with four rebounds against Oklahoma State
- · Scored nine points and had five rebounds at Baylor
- Made his first career start at Oklahoma, finished with eight points
- Scored nine points in nine minutes against Oklahoma
- First game in double figures (11 points) against Wofford
- Had six points with seven rebounds and two blocks against UConn in Puerto Rico Tip Off Champ.
- Scored nine points against George Mason
- Scored five points against Monmouth in his first game as a Mountaineer

West Virginia (2013-14)

Sat out from competition

							Macon, E	Elijah												
			Total		3-Point		F-Throw:	s		Rebo	ounds								Scori	ng
Season	gp-gs	min/avg	fg-fga	pct	fg-fga	pct	ft-fta	pct	off	def	tot	avg	pf	fo	ast	to	blk	stl	pts	avg
2014-15	33-1	433/13.1	55-120	.458	0-0	.000	31-60	.517	42	46	88	2.7	63	1	25	41	16	10	141	4.3
2015-16	35-1	462/13.2	60-114	.526	0-0	.000	37-80	.463	43	62	105	3.0	68	3	18	33	16	12	157	4.5
2016-17	13-10	151/11.6	21-41	.512	0-0	.000	17-29	.586	16	20	36	2.8	20	0	6	11	3	4	59	4.5
TOTAL	81-12	1046/12.9	136-275	.495	0-0	.000	85-169	.503	101	128	229	2.8	151	4	49	85	35	26	357	4.4





DAXTER MILES JR. 6-3 | 200 | G | Jr.

Notre Dame Prep Dunbar HS Baltimore, Md.



Daxter Miles Jr. Highs

	Sea	ason	Ca	reer
Minute	es 28	TCU/1-7	42	Kansas/3-3-15
Points	22	two times	23	Kansas/3-3-15
Rebou	nds 7	TCU/1-7	7	TCU/1-7-17
Assists	3	five times	5	Baylor/2-28-15
Turnov	/ers 2	VMI/12-10	4	Kansas/3-3-15
Blocks	1	two times	1	six times
Steals	4	UMKC/12-17	6	San Diego St./11-27-15
FGM	9	two times	9	two times
FGA	19	TCU/1-7	19	TCU/1-7-17
FG%	1.000 (3-3)	Virginia/12-3	1.000 (3-3)	Virginia/12-3-16
3FGM	5	VMI/12-10	5	three times
3FGA	8	TCU/1-7	10	Texas Tech/3-2-16
3FG%	1.000 (1-1)	two times	1.000 (2-2)	Oklahoma State/2-21-15
FTM	3	two times	4	two times
FTA	6	VMI/12-10	8	two times
FT%	1.000 (2-2)	two times	1.000 (3-3)	two times

• Has played in 79 games, starting 74 of those contests

West Virginia (2016-17)

- Preseason All-Big 12 Honorable Mention
- Matched a season best with 22 points to go with a career-high seven rebounds vs. TCU
- Scored 22 points on 9 of 14 shooting at Oklahoma State
- Had nine points and three steals against Northern Kentucky
- Had 12 points, three assists and four steals against UMKC
- Scored 20 points on 5-of-6 shooting from 3-point range against VMI
- Finished with seven points on 3-of-3 shooting at Virginia
- Scored 11 points against Manhattan
- Had eight points, two assists and three steals in his first game of the season against Illinois

West Virginia (2015-16)

- Named to the Academic All Big 12 Men's Basketball First Team
- Averaged 9.4 points and 2.1 rebounds per game
- Averaged 24.9 minutes per contest
- Shot 42.7 percent from the field
- Made 40 3-point field goals
- Had 43 assists and 46 steals
- Ranked 11th in the Big 12 in steals per game (1.44)
- Scored 15 points on 5-of-10 shooting from 3-point range against Texas Tech
- Missed the Texas and Oklahoma games with a strained right hamstring
- Had a season-high 20 points, including 4-of-5 from 3-point range, in the home win vs. Baylor
- Scored 11 points at Texas Tech and at Iowa State
- Missed the first game of his career against Oklahoma State with a sore ankle
- Scored 14 points, including 3-of-5 from 3-point range, at TCU
- Scored 12 points against Eastern Kentucky
- Had 14 points and five steals against Marshall
- Scored 18 points on 4-of-7 shooting from 3 against UL Monroe
- Scored 18 points with four steals against Kennesaw State
- Named to the all-tournament team at the Las Vegas Invitational
- Scored 14 points and had six steals in the win over San Diego State
- Had 14 points against Bethune-Cookman
- Scored 13 points against Stetson
- Scored 19 points with three assists and four steals in the opener against Northern Kentucky

West Virginia (2014-15)

- Started all 35 games as a true freshman
- Named to the Academic All Big 12 Rookie Team
- Averaged 7.3 points and 2.3 rebounds per game
- Averaged 20.5 minutes per contest
- Hit 41 3-point field goals
- Had 34 assists and 38 steals
- Recorded double figures in 15 games
- Scored 12 points against Maryland in the NCAA Tournament
- Scored 15 points against Oklahoma State
- Had a career high 23 points at Kansas
- Had 12 points to go with five steals and three assists in the win over Texas
- Scored 10 points, including the game-tying basket at the end of regulation against TCU


							Miles Jr., I	Daxte												
			Total		3-Point		F-Throw:	s		Rebo	ounds								Scori	ng
Season	gp-gs	min/avg	fg-fga	pct	fg-fga	pct	ft-fta	pct	off	def	tot	avg	pf	fo	ast	to	blk	stl	pts	avg
2014-15	35-35	718/20.5	93-228	.408	41-115	.357	28-53	.528	40	40	80	2.3	89	1	34	25	2	38	255	7.3
2015-16	32-30	797/24.9	106-248	.427	40-132	.303	50-83	.602	24	44	68	2.1	85	1	43	43	2	46	302	9.4
2016-17	12-9	236/19.7	50-93	.538	19-42	.452	14-27	.519	14	12	26	2.2	27	0	22	7	2	19	133	11.1
TOTAL	79-74	1751/22.2	249-569	.438	100-289	.346	92-163	.564	78	96	174	2.2	201	2	99	75	6	103	690	8.7



TEYVON MYERS

6-2 | 185 | G | Sr. Williston State College Grover Cleveland HS

Brooklyn, N.Y.



Teyvon Myers Highs

Se	ason Ca	reer
Minutes 22	Temple/11-25 22	Temple/11-25-16
Points 15	Temple/11-25 15	Temple/11-25-16
Rebounds 4	Miss. Valley St./11-14 4	Miss. Valley St./11-14-16
Assists 4	Oklahoma State/12-30 4	Oklahoma State/12-30-16
Turnovers 3	two times 3	two times
Blocks 1	VMI/12-10 1	VMI/12-10-16
Steals 3	Western Carolina/12-7 3	Western Carolina/12-7-16
FGM 7	Temple/11-25 7	Temple/11-25-16
FGA 11	Temple/11-25 11	Temple/11-25-16
FG% .750 (3-4)	West. Carolina/12-7 1.000 (2-2)	two times
3FGM 2	two times 2	three times
3FGA 3	two times 5	Bethune-Cookman/11-23-15
3FG% 1.000 (1·1)	three times 1.000 (1-1)	five times
FTM 5	two times 5	two times
FTA 6	VMI/12-10 6	VMI/12-10-16
FT% 1.000 (5-5)	N. Kentucky/12-23 1.000 (5-5)	N. Kentucky/12-23-16

• Has played in 44 games, starting four contests

West Virginia (2016-17)

- Scored five points with three assists at Texas Tech
- Finished with 13 points in 14 minutes of action against Northern Kentucky
- Had 10 points against UMKC
- Scored nine points against VMI
- Finished with 10 points and three steals against Western Carolina
- Scored six points with two assists at Virginia
- Posted a career high 15 points on 7 of 11 shooting against Temple in the NIT Season Tip Off
- Scored eight points against Illinois in the NIT Season Tip-Off
- Had 11 points of 5-of-8 shooting in 16 minutes against New Hampshire
- Scored a career-best 12 points against Mississippi Valley State
- Scored eight points in the season opener against Mount St. Mary's

West Virginia (2015-16)

- Averaged 2.4 points and 0.8 rebounds per game
- Averaged 8.6 minutes per game
- Had 15 assists and seven steals
- Hit nine 3-point field goals
- Finished with seven points in the win at Oklahoma State
- Started and finished with two points against lowa State
- Started and scored two points against Oklahoma
- Made his first collegiate start at Texas and finished with six points
- Scored two points at Kansas and against TCU
- Was 2-of-2 from the field for five points in the win at Iowa State
- Scored seven points with three rebounds in eight minutes against Kansas State
- Finished with three assists in five minutes at Texas Tech
- Had four points playing a season high 18 minutes against Oklahoma State
- Scored four points at Kansas State
- Had five points against Eastern Kentucky
- Scored five points against UL Monroe
- Had 10 points against Bethune Cookman
- Scored three points against Stetson

Prior to West Virginia

- Previously attended Williston State College in Williston, North Dakota
- Leading scorer in junior college at 25.0 points per game on 45.4 percent shooting in 2014-15
 Shot 36.7 percent (77-of-210) from 3-point range and 85.2 percent (195-of-229) from the free throw
- line

 Averaged 4.0 rebounds and 3.4 assists per game, and recorded 46 steals in 30 games

Reached double figures in every game and had a season-high 55 points against North Dakota State
College of Science

- Had 22 games of 20 points or more and seven games with 30 or more points
- Started 28 of 38 contests and led Williston to a school-record 25 regular season wins and a national ranking of No. 14
- Region 13 Division I NJCAA All-Region Team
- Honorable Mention All-American by NJCAA
- Previously attended Allan Hancock College in Santa Maria, California

							Myers, Te	eyvon												
			Total		3-Point		F-Throw	s		Rebo	unds								Scori	ng
Season	gp-gs	min/avg	fg-fga	pct	fg-fga	pct	ft-fta	pct	off	def	tot	avg	pf	fo	ast	to	blk	stl	pts	avg
2015-16	29-4	249/8.6	21-59	.356	9-29	.310	18-23	.783	4	18	22	0.8	23	0	15	16	0	7	69	2.
2016-17	15-0	237/15.8	42-95	.442	9-18	.500	25-32	.781	8	13	21	1.4	22	0	22	16	1	12	118	7.
TOTAL	44-4	486/11.0	63-154	.409	18-47	.383	43-55	.782	12	31	43	1.0	45	0	37	32	1	19	187	4.





TARIK PHILLIP

6-3 | 195 | G | Sr.

Independence CC Queen City Prep (N.C.) Brooklyn, N.Y.



Tarik Phillip Highs

ΙάΠΛΙΙ	mine myn.		
Sea	ason	Ca	reer
Minutes 31	Oklahoma State/12-30	34	Oklahoma/2-20-16
Points 16	N. Kentucky/12-23	22	lowa State/2-22-16
Rebounds 5	two times	5	six times
Assists 8	Oklahoma State/12-30	10	Stetson/11-20-15
Turnovers 3	three times	6	Stephen F. Austin/3-18-16
Blocks 2	Texas Tech/1-3	3	TCU/3-10-16
Steals 5	Western Carolina/12-7	5	two times
FGM 7	N. Kentucky/12-23	7	N. Kentucky/12-23-16
FGA 11	N. Kentucky/12-23	11	two times
FG% 1.000 (4-4)	Miss. Valley St./11-141.000 (2-2)	four times
3FGM 2	five times	6	lowa State/2-22-16
3FGA 4	two times	8	lowa State/2-22-16
3FG% 1.000 (1-1)	Miss. Valley St./11-141.000 (2-2)	Marshall/12-17-15
FTM 4	New Hampshire/11-20	8	two times
FTA 6	two times	9	three times
FT% 1.000 (2-2)	two times 1.000 (8	3-8)	LSU/12-4-14

• Has appeared in 84 games, making six career starts

West Virginia (2016-17)

- Scored nine points with two blocks at Texas Tech
- Dished out a season-high eight assists at Oklahoma State
- Posted a game high 16 points on 7-of-11 shooting against Northern Kentucky
- Scored 13 points with five assists, four rebounds and two steals against Radford
- Finished with eight points, five assists and five steals against Western Carolina
- Had seven points and two assists at Virginia
- Scored 13 points against Temple in the NIT Season Tip-Off
- Had seven points and two steals against Illinois in the NIT Season Tip-Off
- Had 10 points, five rebounds, four assists and two steals against New Hampshire
- Scored nine points with five rebounds against Mississippi Valley State
- Made first career start against Mount St. Mary's and finished with nine points

West Virginia (2015-16)

- Appeared in all 35 contests
- Averaged 9.3 points and 2.5 rebounds per game
- Shot 41.7 percent from the field and 40.9 percent from 3 point range
- Shot 70.5 percent from the free throw line with a team-leading 103 made free throws
- Had 98 assists and 53 steals
- Averaged 22.3 minutes per game off the bench
- Was eighth in the Big 12 in steals per game (1.51)
- Finished 14th in the Big 12 in free throw percentage
- Finished with 13 points and three blocks against TCU in the Big 12 Championship
- Scored 11 points at Baylor
- Had 13 points against Texas Tech
- Scored a career-high 22 points, including 6-of-8 from 3-point range, against Iowa State
- Posted a team high 17 points against Oklahoma
- Had 19 points and four assists at Texas
- Scored 11 points at Kansas
- Had 15 points at Florida, including three 3-point field goals
- Scored 20 points, including eight points in the final 58 seconds, in the win at Texas Tech
- Scored a career-high 18 points with three assists in the win at TCU
- Posted 14 points, including the go-ahead basket, in the double-overtime win at Kansas State
- Scored 12 points at Virginia Tech
- Had nine points and five assists against Eastern Kentucky
- Scored 11 points with four assists against Marshall
- Had 10 points and four assists against UL Monroe
- Registered a career high 10 assists against Stetson

West Virginia (2014-15)

- Appeared in 34 games as a sophomore
- Averaged 4.1 points per contest
- Shot 46.9 percent from the field
- Averaged 12.9 minutes per game
- Had 28 assists and 38 steals
- Had six points and four rebounds against Maryland in the NCAA Tournament
- Scored nine points against Buffalo in the NCAA Tournament, including a late 3 to help seal the win
- Scored a season-high 13 points at Kansas

							Phillip,	Farik												
			Total		3-Point		F-Throw	s		Rebo	ounds								Scori	ng
Season	gp-gs	min/avg	fg-fga	pct	fg-fga	pct	ft-fta	pct	off	def	tot	avg	pf	fo	ast	to	blk	stl	pts	avg
2014-15	34-0	439/12.9	45-96	.469	6-28	.214	42-61	.689	21	30	51	1.5	49	0	28	33	2	38	138	4.1
2015-16	35-0	782/22.3	93-223	.417	36-88	.409	103-146	.705	24	63	87	2.5	87	3	98	71	9	53	325	9.3
2016-17	15-6	329/21.9	44-94	.468	14-38	.368	19-35	.543	6	34	40	2.7	26	0	48	19	3	26	121	8.1
TOTAL	84-6	1550/18.5	182-413	.441	56-154	.364	164-242	.678	51	127	178	2.1	162	3	174	123	14	117	584	7.0







Logan Routt Highs

	26	ason
Minute	es 5	two times
Points	4	UMKC/12-17
Rebou	inds 3	two times
Assists	5 1	Western Carolina/12-7
Turno	vers 1	two times
Blocks	1	New Hampshire/11-20
Steals	0	
FGM	1	three times
FGA	2	Manhattan/11-28
FG%	1.000 (1-1)	two times
3FGM	0	
3FGA	0	
3FG%	.000	
FTM	2	UMKC/12-17
FTA	2	three times
FT%	1.000 (2-2)	UMKC/12-17

• Has appeared in nine career games

West Virginia (2016-17)

- Saw two minutes of action against Northern Kentucky
- Had one points in two minutes against Radford
- Scored four points with three rebounds and two blocks in three minutes vs. UMKC
- Played five minutes against Western Carolina
- Scored three points and grabbed three rebounds in five minutes vs. Manhattan
- Played three minutes against Illinois in the NIT Season Tip Off
- Scored his first collegiate basket against New Hampshire
 - Played three minutes in his first collegiate game vs. Mississippi Valley State

West Virginia (2015-16)

• Sat out his freshman season from competition

In High School

- Tallied 1,089 career points at Cameron High
- Scored 493 points as a senior
- Averaged 20 points, four assists, 14 rebounds and six blocks per game
- Set school records for blocks in a season (146) and career (325)
- Shot 66 percent from the field
- Had 22 double doubles and three triple doubles
- Mason Dixon Co Player of the Year
 Named an OVAC All-Star and North South All-Star
- All-State Class A First Team
- All-USA Today Team Second Team selection
- Played for coach Chad Clutter
- Played AAU basketball for the West Virginia Reign
- Was a three-year starter at guarterback
- Captain who was named honorable mention all-state
- Recorded 13 wins as a starter
- Played baseball for three years in high school
- Earned OVAC First-Team honors
- Was OVAC Player of the Year Runner-Up
- Had eight career home runs and hit .380 as a junior
- Earned third team all-state honors


							Routt, L	ogan												
			Total		3-Point		F-Throw	s		Rebo	unds								Scorii	ng
Season	gp-gs	min/avg	fg-fga	pct	fg-fga	pct	ft-fta	pct	off	def	tot	avg	pf	fo	ast	to	blk	stl	pts	avg
2016-17	9-0	28/3.1	3-4	.750	0-0	.000	4-6	.667	7	4	11	1.2	6	0	1	2	3	0	10	1.1
TOTAL	9-0	28/3.1	3-4	.750	0-0	.000	4-6	.667	7	4	11	1.2	6	0	1	2	3	0	10	1.1



BRANDON WATKINS

6-9 | 225 | F | Sr.

Grady HS Decatur, Ga.



Brandon Watkins Highs

	Sea	ison	Car	eer
Minute	is 25	Oklahoma State/	12-30 25	two times
Points	12	UMKC/12-17	14	Kansas State/2-11-
Rebou	nds 10	VMI/12-10	11	Marshall/12-14-13
Assists	1	five times	2	two times
Turnov	ers 2	two times	4	Marshall/12-14-14
Blocks	3	N. Kentucky/12-23	5	Texas/1-13-14
Steals	2	three times	2	six times
FGM	4	six times	6	two times
FGA	9	Miss. Valley St./11-	14 11	Texas/3-13-14
FG%	1.000 (4-4)	two times	1.000 (4-4)	two times
3FGM	0		0	
3FGA	0		0	
3FG%	.000		.000	
FTM	5	VMI/12-10	5	VMI/12-10-16
FTA	7	VMI/12-10	7	VMI/12-10-16
FT%	.800 (4-5)	UMKC/12-17	2-2 (1.000)	three times

• Has played in 92 career games, making five starts

West Virginia (2016-17)

- Had eight points on 4-of-5 shooting from the field against TCU
- Scored eight points on 4-of-4 shooting at Texas Tech
- Started at Oklahoma State and finished with nine points and six rebounds
- Made his first start of the year, finishing with eight points, five rebounds and three blocks vs. NKU

-15

- Had seven points and five rebounds in 11 minutes of action vs. Radford
- Posted a season-high 12 points on 4-of-4 shooting in 10 minutes against UMKC
- Registered his first double double of the season with 11 points and 10 rebounds against VMI
- Scored six points with three rebounds and two steals at Virginia
- Posted seven points with two steals against Manhattan
- \bullet Scored six points on 3-of-3 shooting from the field against Illinois in the NIT Season Tip-Off
- Had eight points, seven rebounds and two blocks against Mississippi Valley State
- Scored nine points and grabbed eight rebounds in 12 minutes against Mount St. Mary's

West Virginia (2015-16)

- Played in 23 contests
 Scored 14 points and grabbed 24 rebounds
- Blocked six shots
- Missed the first six games recovering from off-season knee surgery
- Scored two points at Florida
- Had two points and two rebounds against Oklahoma State
- Grabbed five rebounds and had two blocks in the win at TCU
- Scored six points with six rebounds in his first game back against Kennesaw State

West Virginia (2014-15)

- Named to the Academic All Big 12 Men's Basketball Second Team
- Played in 23 games before a knee injury sidelined him for the remainder of the season
- Averaged 1.9 points and 1.4 rebounds per game
- Blocked 14 shots
- Finished with a career-high 14 points and nine rebounds in 17 minutes in the win over Kansas State
- Had two blocks at Oklahoma
- Scored two points against Texas Tech
- Had four points and four rebounds at Texas Tech
- Finished with six points and eight rebounds in seven minutes at TCU
- Missed the first seven games due to illness
- Returned for the LSU game and finished with two points and two blocks

West Virginia (2013-14)

- Played in 32 games, making one start
- Averaged 11.3 minutes per game
- Averaged 2.7 points and 2.8 rebounds per contest
- Shot 45.2 percent from the field
- Led West Virginia in blocks with 24
- Team highs of 10 points and seven rebounds against Texas in Big 12 Championship
- Grabbed five rebounds against lowa State
- Had six rebounds, five blocks and four points against Texas
- Made his first career start vs. William & Mary, finished with two points and four rebounds
- Had eight rebounds, three blocks and two steals in 16 minutes against Purdue

						١	Vatkins, B	rando	n											
			Total		3-Point		F-Throw	s		Rebo	ounds								Scori	ng
Season	gp-gs	min/avg	fg-fga	pct	fg-fga	pct	ft-fta	pct	off	def	tot	avg	pf	fo	ast	to	blk	stl	pts	avg
2013-14	32-1	361/11.3	38-84	.452	0-0	.000	9-25	.360	38	51	89	2.8	78	3	10	10	24	11	85	2.7
2014-15	23-0	154/6.7	19-41	.463	0-0	.000	6-14	.429	21	12	33	1.4	27	0	4	15	14	5	44	1.9
2015-16	23-0	125/5.4	6-18	.333	0-0	.000	2-6	.333	10	14	24	1.0	30	0	4	10	6	1	14	0.6
2016-17	14-4	216/15.4	46-68	.676	0-0	.000	15-31	.484	22	38	60	4.3	25	0	5	10	13	11	107	7.6
TOTAL	92-5	856/9.3	109-211	.517	0-0	.000	32-76	.421	91	115	206	2.2	160	3	23	45	57	28	250	2.7







Lamont West Highs

		500	5011
Minute	25	18	New Hampshire/11-20
Points		13	New Hampshire/11-20
Rebou	nds	8	Mount St. Mary's/11-11
Assists		3	New Hampshire/11-20
Turnov	/ers	2	UMKC/12-17
Blocks		1	five times
Steals		1	six times
FGM		5	New Hampshire/11-20
FGA		8	two times
FG%	1.000	3-3)	Oklahoma State/12-30
3FGM		3	Oklahoma State/12-30
3FGA		5	UMKC/12-17
3FG%	1.000	3-3)	Oklahoma State/12-30
FTM		6	Manhattan/11-28
FTA		8	Manhattan/11-28
FT%	1.000 (4-4)	Miss. Valley St./11-14

• Has played in 15 career games

West Virginia (2016-17)

- Scored 10 points at Texas Tech
- Had nine points on 3 of 3 shooting from 3 point range at Oklahoma State
- Finished with 10 points in 12 minutes against UMKC
- Had seven points in nine minutes against VMI
- Scored eight points, including two 3 pointers, in nine minutes at Virginia
- Had six points on 6 of 8 shooting from the free throw line against Manhattan
- Scored seven points in nine minutes against Illinois in the NIT Season Tip-Off
- Had 13 points on 5 of 8 shooting and three assists in 18 minutes against New Hampshire
- Scored 12 points in nine minutes against Mississippi Valley State
- Scored seven points and grabbed eight rebounds vs. Mount St. Mary's in his first collegiate game

West Virginia (2015-16)

• Sat out his first season from competition

In High School

- Averaged 17.8 points, 7.7 rebounds, 1.4 assists and 2.6 blocks per game at Miller Grove High in Lithonia, Georgia
- Shot 59 percent from the field and 73 percent from the free throw line
- Led Miller Grove to a 27-4 record and a 14-0 mark in Region 6-AAAAA, falling shy of the Class AAAAA state championship
- Had double-doubles with 11 points and 12 rebounds against Druid Hills and 14 points and 10 rebounds against Southwest DeKalb
- Played for coach Sharman White
- Earned a spot on the 2015 DeKalb County Boys' All-Star team
- Earned Class AAAAA Georgia All-State Honorable Mention honors
- Previously attended Withrow High in Cincinnati, the same school as current Mountaineer Devin
 Williams

							West, La	mont												
			Total		3-Point		F-Throw	s		Rebo	unds								Scori	ng
Season	gp-gs	min/avg	fg-fga	pct	fg-fga	pct	ft-fta	pct	off	def	tot	avg	pf	fo	ast	to	blk	stl	pts	avg
2016-17	15-0	162/10.8	32-71	.451	15-39	.385	24-31	.774	14	19	33	2.2	26	0	10	6	5	6	103	6.9
TOTAL	15-0	162/10.8	32-71	.451	15-39	.385	24-31	.774	14	19	33	2.2	26	0	10	6	5	6	103	6.9





Game #1

No. 20/18 West Virginia 87, Mount St. Mary's 59 Nov. 11, 2016 • WVU Coliseum

Morgantown, W.Va.

			Total	3-Ptr		Rel	ound	İs							
	Player		FG-FGA	FG-FGA	FT-FTA	Off	Def	Tot	PF	TP	Α	то	Blk	Stl	Min
05	Wray, Chris	f	2-3	0-0	1-2	2	1	3	3	5	1	3	0	1	19
01	Sallah, Mawdo	с	0-2	0-0	1-2	1	1	2	4	1	0	0	0	0	14
00	Robinson, Junior	g	1-10	1-6	2-2	1	2	3	2	5	3	1	1	2	32
23	Alexander, Greg	g	5-11	4-9	1-2	0	1	1	0	15	0	0	2	2	30
55	Long, Elijah	g	5-10	0-2	4-4	0	5	5	3	14	- 4	8	0	0	28
04	Nwandu, Khalid		0-2	0-0	3-6	0	2	2	3	3	0	3	1	0	14
10	Wilson, Miles		4-8	1-2	2-2	2	2	- 4	4	11	0	3	1	0	21
11	Miller, Will		1-4	1-4	0-0	0	1	1	1	3	1	2	0	1	18
12	Glover, Charles		0-1	0-1	0-0	0	0	0	0	0	1	1	0	0	7
20	Gurdon, Sean		0-0	0-0	0-0	0	1	1	0	0	0	0	0	0	2
25	Thurston, Bryce		1-1	0-0	0-0	0	1	1	0	2	0	0	0	0	- 4
54	Gomes, Ryan		0-2	0-0	0-0	1	3	4	5	0	0	0	0	0	11
	Team					- 4	1	5							
	Totals		19-54	7-24	14-20	11	21	32	25	59	10	21	5	6	200
3	FG % 1st Half: 7-28 25.09 FG % 1st Half: 4-15 26.79 FT % 1st Half: 6-8 75.09	6 2n	d half: 3	-26 46. -9 33. -12 66.	3% Gai		9-54 7-24 4-20	2	5.2% 9.2% 0.0%						Deadba teboun 3
We	st Virginia 87 • 1-0		Total	3-Ptr		Rel	ounc	ds .							
22	Player		FG-FGA	FG-FGA	FT-FTA	Off	Def	Tot	PF	TP	А	то	Blk	Stl	Min
11	Adrian, Nathan	f	4-6	1-2	4-5	1	2	3	3	13	3	2	0	0	22
23	Ahmad, Esa	f	4-10	0-0	0-0	1	2	3	1	8	2	1	0	0	21
45	Macon, Elijah	c	2-3	0-0	1-4	1	2	3	1	5	1	1	3	1	17
02	Carter, Jevon	g	4-8	1-5	1-2	0	2	2	1	10	2	1	0	0	27
12	Phillip, Tarik	g	3-5	1-2	2-2	Ő	3	3	2	9	2	3	Ő	1	15
00	Myers, Teyyon		3-7	0-1	2-3	0	1	1	1	8	1	0	0	1	20
03	Bolden, James		2-5	2-4	0-0	1	1	2	2	6	0	0	0	0	14
13	Long, James		0-0	0-0	0-0	0	0	0	1	0	0	0	0	0	3
14	Harler, Chase		0-4	0-0	1-2	0	2	2	2	1	0	1	0	0	14
15	West, Lamont		3-8	1-3	0-0	5	3	8	4	7	0	1	1	1	14
20	Watkins, Brandon		4-5	0-0	1-5	- 4	4	8	1	9	1	1	0	1	12
						1						1	1	1	9
	Bender, Maciej		0-1	0-1	0-0	1	0	1	0	0	0				
25	Bender, Maciej Konate, Sagaba		0-1 3-5	0-1	5-6	1	4	1	0	0	0	1	2	0	
25	Konate, Sagaba Team		3-5	0-0	5-6	2 3	4	6 3	2	11	0	1	2		12
25	Konate, Sagaba					2	4	6						0	12
25 50 I 31 Offic Tech Atter	Konate, Sagaba Team Totals FG % 1st Half: 17-31 54.89 FG % 1st Half: 1-7 14.39 FT % 1st Half: 8-14 57.19 ials: Rey Natili, Genry Pollard, T inical fouls: Mount St. Marys-N dance: 10510	6 2r 6 2r ommy one. W	3-5 32-67 d half: 15 d half: 5 d half: 9 Short est Virginia	0-0 6-18 5-36 41.3 -11 45.9 -15 60.0	5-6 17-29 7% Gai 5% Gai	2 3 19 ne: 3 ne: 3	4 0 26	6 3 45 4 3	2	11	0	1	2	6	12 200 Deadb
25 50 31 Offic Tech Atter Gom	Konate, Sagaba Team Totals EG % 1st Halt: 17-31 54.89 EG % 1st Halt: 17-7 14.39 FT % 1st Halt: 8-14 57-131 ials: Ray Natili, Gerry Pollard, T nincial fouls: Mount St. Mary's-N dance: 10510 ese (MSM) fouled out with 2-24	6 2n 6 2n ommy one. W remaini	3-5 32-67 id half: 15 id half: 5 id half: 9 Short est Virginia ng in the g	0-0 6-18 5-36 41.3 -11 45.5 -15 60.0 I-None. ame.	5-6 17-29 7% Gai 5% Gai	2 3 19 ne: 3 ne: 3	4 0 26 26 2-67 6-18	6 3 45 4 3	2 21 7.8% 3.3% 8.6%	87	0	1	7	6	12 200 Deadb Rebour
25 50 1 31 Offic Tech Atter Gom	Konate, Sagaba Team Totals FG % 1st Half: 17-31 54.89 FG % 1st Half: 1-7 14.39 FT % 1st Half: 8-14 57.19 ials: Rey Natili, Genry Pollard, T inical fouls: Mount St. Marys-N dance: 10510	6 2r 6 2r ommy one. W	3-5 32-67 id half: 15 id half: 9 Short est Virginia ng in the g 2nd Tr	0-0 6-18 5-36 41.3 -11 45.9 -15 60.0	5-6 17-29 7% Gai 5% Gai	2 3 19 ne: 3 ne: 3	4 0 26 26 2-67 6-18	6 3 45 4 3 5	2 21 7.8% 3.3%	11	0 12	1	2 7	6 F	12 200 Deadba

Recap

Last FG - MOUNT 2nd-04:10, WVU 2nd-01:30. Largest lead - MOUNT None, WVU by 30 2nd-00:33. MOUNT led for 00:00 WVU led for 37:45. Game was:

West Virginia forced 21 turnovers that turned into 26 points and that powered the 20th-ranked Mountaineers to a season-opening 87-59 victory over Mount St. Mary's at the WVU Coliseum.

A curious crowd of 10,510 got their first look at the newly renovated concourse area to the 46-year-old arena, and then watched the same old Bob Huggins' Mountaineers run away with another non-conference home victory.

"Generally when you miss free throws the way we missed free throws, and you are as careless with the ball the way we were today, you're not really ready to play," said Huggins. "We just weren't very good.'

Nathan Adrian led a balanced stat sheet with 13 points on fourof six shooting, freshman Sagaba Knonate came off the bench to contribute 11 points and six rebounds and Jevon Carter added 10.

"I was really encouraged with Sags. I thought Sags played really well; protects the basket, he rebounds the ball, he catches the ball so I was happy with him," said Huggins.

Eleven different players had double-digit minutes, no starter played more than Carter's 27 and eight different guys scored seven points or more

West Virginia (1-0) shot 47.8 percent from the floor, hit 17 of 29 from the free throw line, made six of 18 from 3 and never trailed in the game, leading by 19 at halftime and reaching its biggest margin of 29 at the end of the game.

The Mountaineers grabbed 19 offensive rebounds, blocked seven shots - three coming from junior forward Elijah Macon - and made six steals

Mount St. Mary's (0-1) got 15 points from Greg Alexander, 14 from Elijah Long and 11 from Miles Wilson.

West Virginia had a 45-32 edge on the glass in a game that featured a foul a minute - a combined 46 in 40 minutes of action.

"I was extremely disappointed in the second half with the pressure when they just kept driving down and shooting layups," said Huggins. "That hasn't happened in two years and now all of a sudden with this group it's happening."

Notebook

The Mountaineers now own a 93-15 all-time record in season openers, including a 99-9 record in home openers.

The crowd of 10,510 was the fifth time in Coliseum history that WVU had a crowd of 10,000 or more in the month of November.

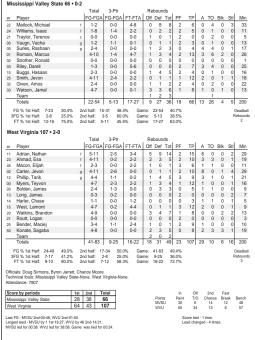
Tarik Phillip made his first career start as a Mountaineer.

Game #2

No. 19/19 West Virginia 107, Mississippi Valley State 66 Nov. 14, 2016 • WVU Coliseum

Morgantown, W.Va.

Mississippi Valley State 66 • 0-2



Recap

Score tied - 0 times. Lead changed - 0 time

Nathan Adrian scored 15 points and grabbed 14 rebounds to lead 19th-ranked West Virginia to a 107-66 victory over Mississippi Valley State at the WVU Coliseum.

The Delta Devils led briefly 3-2 on an Isaac Williams 3 but the Mountaineers had this one in hand by the 15-minute mark of the first half, leading 21-7.

"I thought we came out and played with a lot of energy and played pretty well early and in the second half we decided we were done for the day." said West Virginia coach Bob Huggins.

At halftime, the margin swelled to 64-28 and for a while it looked like West Virginia might challenge the Coliseum record for points scored, that coming against Alaska Fairbanks on November 25, 1994 when the Mountaineers put 132 on the Nanocks, but WVU hit a lull at the six-minute mark and remained stuck on 96 points for more than three minutes.

"I understand it's hard to play when you're up by 40 at halftime or whatever it was, but all we talked about at halftime was get better," said Huggins. "And we talked about was where they were entering the ball, how they were entering the ball, how we can do a better job, can we work on this in the second half? But we didn't."

Tevvon Mvers eventually scored the team's 100th point with 2:22 left

Huggins once again substituted liberally, particularly in the second half and usually following mistakes, with all 13 players dressed getting significant minutes.

In the season opening blowout win against Mount St. Mary's, 11 different players got into the scoring column. This time, it was 12, with WVU also getting double digit efforts from Myers and Lamont West (12 each) and 10 from Esa Ahmad and Jevon Carter.

"I know I'm playing a lot of people and I'm playing a lot of combinations and our deal was we are going to play more people than anybody else and be fresher than everybody else and we gave up nine layups and a tip in in the second half," noted Huggins. 'That's uncalled for and it didn't happen in the first half when we were chasing them down.

Mississippi Valley State committed 26 turnovers which translated into 34 points for the Mountaineers.

An announced crowd of 7.807 attended the game.

Notebook

The Mountaineers had 64 points at halftime, five points shy of the school record for first half points set against Alaska-Fairbanks in 1994

Game #3

No. 19/19 West Virginia 100, New Hampshire 41 Nov. 20. 2016 • WVU Coliseum

Morgantown, W.Va. • NIT Season Tip-Off

	-			Total	3-Ptr	FT-FTA		boun				L			a.d	
r#	Player			FG-FGA				Def			TP	A		Blk	Stl	Min
12	Iba Camara		f	5-12	0-0	0-1	1	11	12	2	10	1	7	2	1	31
21	Tanner Leissner		f	2-8	0-2	4-4	2	9	11	3	8	1	1	0	2	39
00	Jaleen Smith		g	0-3	0-1	0-0	0	2	2	5	0	4	5	0	0	27
05	Daniel Dion		g	3-8	2-7	2-3	0	1	1	3	10	1	5	0	1	40
11	Jordan Reed		g	1-2	1-2	0-0	0	0	0	1	3	0	2	0	0	12
04	Keon Burns			0-3	0-3	0-0	0	0	0	1	0	1	4	0	0	15
10	John Ogwuche			1-1	0-0	2-2	2	2	4	0	4	0	0	0	0	14
14	Kijana Love			2-5	1-3	0-0	0	0	0	3	5	0	8	0	0	13
22	David Watkins			0-4	0-3	1-2	0	2	2	0	1	0	2	0	0	9
	Team						3	1	4						_	
	Totals			14-46	4-21	9-12	8	28	36	18	41	8	34	2	4	200
F	G % 1st Half: 7-22	31.8%	21	id half: 7	-24 29.3	2% Ga	me:	14-46	3	0.4%					1	Deadba
		20.0%			-11 18.		me:	4-21		9.0%					F	ebound
	FT % 1st Half: 4-4 1	00.0%	2r	id half: 5	5-8 62.5	5% Ga	me:	9-12	7	5.0%						1
w.,	st Virginia 100 • 3-0															
we	st virginia 100 • 3-0				3-Ptr		-									
	-			Total	3-Ptr FG-FGA			boun				i .				
12	Player								Tot		TP	A		Blk	Stl	Min
11	Adrian, Nathan		f	5-13	2-5	0-0	5	2	7	0	12	4	0	0	0	26
23	Ahmad, Esa		f	4-8	1-4	5-7	3	5	8	1	14	2	1	0	2	25
50	Konate, Sagaba		f	1-2	0-0	0-2	1	1	2	2	2	0	0	1	3	16
02	Carter, Jevon		g	5-10	2-6	0-0	0	3	3	1	12	3	3	1	5	29
12	Phillip, Tarik		g	3-6	0-2	4-6	0	5	5	1	10	4	1	0	2	27
00	Myers, Teyvon			5-8	1-2	0-1	0	3	3	1	11	2	1	0	1	16
03	Bolden, James			2-3	2-3	0-0	0	0	0	0	6	2	1	0	0	7
13	Long, James			2-3	2-2	0-0	0	0	0	0	6	2	1	0	3	8
14	Harler, Chase			3-5	3-5	0-0	0	1	1	3	9	2	1	0	2	14
15	West, Lamont			5-8	2-3	1-2	0	2	2	1	13	3	0	0	1	18
21	Routt, Logan			1-1	0-0	0-0	1	1	2	2	2	0	0	1	0	4
25	Bender, Maciej			1-1	0-0	1-2	0	1	1	4	3	0	1	1	0	10
	Team						0	2	2				1			
	Totals			37-68	15-32	11-20	10	26	36	16	100	24	11	4	19	200
5	G % 1st Half: 18-32	56.3%	20	id half 19	-36 52	8% Go	me'	37-68	5	4 4%						Deadba
		38.5%		id half: 10				15-32		6.9%						ebound
	FT % 1st Half: 5-8	62.5%	20	id half: 6	-12 50.0	0% Ga	me:	11-20	5	5.0%						2
	als: Bert Smith, Gary Max		_		-12 30.3	0.6 0a	ne.	11-20	0.	0.076						
lech	nical fouls: New Hampshi				None.											
Atten	dance: 8842															
	h (UNH) fouled out with 7:	:39 rem	aining	g in the gar	ne.											
Smit		_	1st	2nd T	otal					In	0	eff.	2nd	Fa	st	
	re by periods							Point		Paint			Chance			
Sco	re by periods		20	21	41											Bench
Sco New	re by periods Hampshire t Virginia		20 46		41			UNH	2	10 32	- 1/ - 7 - 4	7	6 9	b Bre		10 50

Recap

Bob Huggins said after the first two games that he wanted a full 40 minutes from his 19th-ranked WVU men's basketball team.

He got it against New Hampshire.

West Virginia smothered the Wildcats with a suffocating full-court press and some accurate 3-point shooting to roll to a 100-41 victory at the WVU Coliseum in the opening game of the NIT Season Tip Off in front of 8.842.

"I thought our rotations were really good, it's a hard matchup for them - they're a half-court team that likes to run a lot of sets and Bill (Herrion) does a great job of coaching them," said West Virginia coach Bob Huggins, now six wins shy of becoming just the ninth coach in NCAA Division I history to achieve 800 career victories. "That pressure keeps mounting and mounting and mounting and I like what we did today.

West Virginia (3-0) used a 24-4 run early in the first half to build an insurmountable 46-20 halftime lead. In the second half, the Mountaineers kept their foot on the pedal as Huggins used every player he had available

Six different players reached double figures, led by sophomore forward Esa Ahmad's career-high-tying 14 points.

"We've been on him pretty good kind of revving the motor up a little more and I thought he played a lot harder today," said Huggins. "When he's running the floor and getting a full head of steam he's probably going to finish it over most people."

Freshman forward Lamont West contributed 13, Jevon Carter and Nathan Adrian 12 each, 11 by Teyvon Myers and 10 from Tarik Phillip.

The backups even got into the act, freshman guard Chase Harler scoring nine, backup guards James Long and Beetle Bolden contributing six each and freshman center Logan Routt recording a late tip in basket for his first career points as a Mountaineer

Overall, WVU's bench outscored UNH's 50-10.

(Y) @WVUHoops #HailWV

The only unresolved matter was if West Virginia was going to set a school record for forced turnovers established in 2014 with 36 against VMI.

New Hampshire finished two shy of that with 34. West Virginia shot 54.4 percent overall, and 46.8 percent from 3, making 15 of 32.

Notebook

West Virginia scored 100 or more points in back-to-back games for the first time since the second and third games of the 1997-98 season.



Game #4

No. 19/17 West Virginia 89, Illinois 57 Nov. 24, 2016 • Barclays Center

Brooklyn, N.Y. • NIT Season Tip-Off

	nois 57 • 4-2														
			Total	3-Ptr		Re	boun	ds .							
	Player		FG-FGA	FG-FGA	FT-FTA	Off	Def	Tot	PF	TP	A	то	Blk	Stl	Mir
43	Finke, Michael	f	5-10	2-4	1-2	3	1	4	2	13	1	3	0	1	27
22	Morgan, Maverick	с	1-3	0-0	0-0	1	1	2	2	2	0	1	0	0	14
01	Tate, Javlon	g	1-5	0-0	1-2	2	4	6	2	3	4	3	0	0	23
13	Abrams, Tracy	g	2-6	0-2	0-0	0	1	1	3	4	1	1	0	0	23
21	Hill, Malcolm	g	2-8	1-5	2-4	2	2	- 4	2	7	0	3	0	0	28
00	Williams, D.J.		0-6	0-1	0-0	1	1	2	2	0	1	1	0	0	14
03	Lucas, Te'Jon		1-1	0-0	2-3	0	1	- 1	2	- 4	1	3	0	1	16
05	Coleman-Lands, Jalen		1-5	0-3	0-1	0	2	2	4	2	2	2	1	0	18
12	Black, Leron		2-4	0-0	2-2	2	7	9	4	6	0	3	0	0	16
23	Jordan, Aaron		1-2	1-2	1-2	0	0	0	0	- 4	0	0	0	0	5
33	Thorne Jr., Mike		6-6	0-0	0-1	3	4	7	1	12	0	0	0	0	16
	Team					2	0	2				4			
	Totals		22-56	4-17	9-17	16	24	40	24	57	10	24	1	2	200
	FG % 1st Half: 11-25 44.0%	2	d half: 1	1-31 35	5% Go	me: :	22-56	3	3%						Deadha
	FG % 1st Half: 3-10 30.0%			1-7 14			4-17		3.5%						Rebour
	FT % 1st Half: 4-8 50.0%	21	d half:	5-9 55.0	6% Ga	me:	9-17	5	2.9%						1
We	st Virginia 89 • 4-0		Total	3-Ptr		Rei	houn	-le							
	8				FT-FTA				PF	тр		-		0.1	
11	Player		FG-FGA					Tot				TO	Blk	Stl	Mir
11	Adrian, Nathan	f	4-7	0-0	5-8	2	6	8	2	13	3	0	0	1	22
23	Ahmad, Esa	f	3-6	0-0	3-7	3	2	5	1	9	2	0	0	0	20
45	Macon, Elijah	f	3-4	0-0	3-3	4	2	6	0	9	0	0	0	0	12
02	Carter, Jevon	g	4-8	2-5	0-0	0	6	6	1	10	5	2	0	6	28
12	Phillip, Tarik	g	3-9	0-2	1-2	0	2	2	2	7	0	0	0	2	23
00	Myers, Teyvon		3-9	0-0	2-4	2	0	2	2	8	1	0	0	1	20
03	Bolden, James		1-3	1-3	0-0	0	1	1	1	3	0	0	0	0	5
04	Miles Jr., Daxter		3-6	2-5	0-0	0	0	0	4	8	2	0	0	3	17
13	Long, James		0-0	0-0	0-0	0	1	1	2	0	0	0	0	1	6
14	Harler, Chase West Lamont		2-5	1-4	2-2	1	1	2	2	7	1	1	1	1	9
15			2-5	0-0	0-0	0	2	2	0		1	0	1	1	13
20	Watkins, Brandon Routt, Logan		3-3	0-0	0-0	0	2	2	0	6	1	1	0	0	13
21	Bender, Maciei		2-4	0-0	0-0	3	1	4	0	4	0	0	0	0	8
20	Konate, Sagaba		2-4	0-0	1-4	4	0	4	1	-4	0	1	1	0	9
50	Team		2-0	0-0	1-4	0	1	1		5	0			0	3
-			33,72	6.19	17-30				10	89	15	6	3	15	200
	Totals EG % 1st Half: 18-39 46.2%	21	33-72	6-19 5-33 45	17-30	19 me: 3	25 33-72	44	19 5.8%	89	15	6	3	15	20 Dead
	FG % 1st Half: 3-11 27.3%			3-8 37.			6-19		1.6%					F	Rebour
3				-16 501		me: '	17-30	51	5.7%						9
3	FT % 1st Half: 9-14 64.3%	21	id half: 8	-10 30.5	0.0 00			0							
3 Offic Teck Atte	FT % 1st Half: 9-14 64.3% ials: Pat Driscoll, Brian O'Conne inical fouls: Illinois-Abrams, Trac indance: 2451	II, Lan	nar Simpso	in	0.0 00			5							
3 Offic Teck Atte 201	FT % 1st Half: 9-14 64.3% ials: Pat Driscoll, Brian O'Conne inical fouls: Illinois-Abrams, Trac indance: 2451 3 NIT Season Tip-Off - Game 2	II, Lan ;y. We	har Simpso st Virginia-	n None.						0	u.	2000	F		
3 Offic Teck Atte 201	FT % 1st Half: 9-14 64.3% ials: Pat Driscoll, Brian O'Conne nnical fouls: Illinois-Abrams, Trac ndance: 2451 3 NIT Season Tip-Off - Game 2 re by periods	II, Lan	ar Simpso st Virginia 2nd T	in			Point		In Paint	0		2nd Chano	Fa Bre	ist sak	Bench

Last FG - ILL 2nd-00:20, WVU 2nd-01:10. Largest lead - ILL by 3 1st-18:34, WVU by 39 2nd-04:42. ILL led for 00:54. WVU led for 37:29. Game was tied for 01:37.

Recap

It was a "Press Virginia" infomercial for West Virginia during the NIT Season Tip-Off at the Barclays Center in Brooklyn, New York.

The 19th-ranked Mountaineers smothered Illinois with their suffocating full-court pressure defense to run away with an 89-57 victorv

"It feels good to win any time," said West Virginia coach Bob Huggins of the victory, WVU's first at Barclays Center following two losses here.

Nathan Adrian hit his season average with 13 points and Jevon Carter contributed 10 in a well-balanced WVU attack that saw nine different players score at least six points.

All 11 players who got into the game for West Virginia in the first half scored as it built a 19-point halftime lead. After a Maverick Morgan follow-up basket gave Illinois a 9-7 lead, West Virginia scored the next eight points and the used an 18-2 run to build a 25-11 lead.

Daxter Miles Jr., making his first appearance of the season, knocked down back-to-back 3s, and Brandon Watkins came off the bench to score a couple of close ones to key the run.

Miles played 17 minutes coming off the bench and finished with 8 points and two assists.

West Virginia's lead swelled to 18 on two Lamont West free throws, but a six-minute dry spell allowed the Illini to make it a single-digit game with 4:50 left in the half when Michael Finke got his 3 to go down

Miles ended the drought with a driving layup, and then WVU turned up its defensive pressure to get another quick basket on a breakaway dunk by freshman Maciej Bender.

Watkins hit a short jumper, Ahmad got another basket on a follow and West finished a strong first half by following Myers' miss just ahead of the buzzer.

It took Illinois four minutes to score to begin the second half and by that time West Virginia's lead was 31.

West Virginia's biggest lead was 39 points following a Bender follow-up basket with 4:42.

The Mountaineers finished the game shooting 45.8 percent and if not for missed free throws, the margin could have been far worse. WVU was just 17 of 30 from the charity stripe.

Illinois committed 24 turnovers and handled the basketball today like it was on fire, the Mountaineers scoring 34 points off those turnovers

Notebook

West Virginia and Illinois met for the first time in 50 years.

WVU picked up its first victory in the Bardays Center.

Game #5

Temple 81, No. 19/17 West Virginia 77 Nov. 25, 2016 • Barclays Center

Brooklun. N.Y. • NIT Season Tip-Off

Temple 81 • 4-2 Rebounds PF TP A TO Bik S 0ff Def Tot PF TP A TO Bik S 1 11 12 3 22 2 2 5 1 1 3 22 2 2 5 1 1 3 0 18 3 1 0 3 3 4 8 6 2 2 1 4 5 3 15 3 8 1 0 0 0 2 12 2 4 1 2 2 4 0 0 0 0 0 Player Enechionyia, Obi Williams, Mark Moore II, Alani FG-FG 8-13 2-6 4-10 G-FGA 5-7 0-0 2-5 0-1 Bik Sti 5 1 0 0 1 2 2 3 1 1 0 0 Min 38 18 37 31 37 26 13 1-2 2-2 8-8 4-4 2-4 4-4 0-0 Alston Jr., Shizz Dingle, Daniel Rose, Quinton Aflakpui, Ernest 2-6 5-9 4-8 0-0 3-5 0-1 0-0 Team Totals 25-52 10-19 21-24 16 200 FG % 1st Half: 16-29 55.2% 3FG % 1st Half: 6-9 66.7% FT % 1st Half: 7-8 87.5% 2nd half: 9-23 39.1% 2nd half: 4-10 40.0% 2nd half: 14-16 87.5% Game: 25-52 48.1% Game: 10-19 52.6% Game: 21-24 87.5% Deadball Rebounds West Virginia 77 • 4-1 Player Adrian, Nathan Ahmad, Esa Macon, Elijah Cartler, Jevon Phillip, Tarik Myers, Teyvon Miles Jr., Daxter West, Lamont Watkins, Brando Konate Sagaba Min 32 30 12 24 29 22 20 6 22 3 02 12 00 04 15 Konate, Sagaba Team Totals 200 3 % 1st Half: 10-31 32.3% 2nd half: 19-36 52.8% Game: 29-67 43.3% 3 % 1st Half: 3-11 27.3% 2nd half: 5-9 55.6% Game: 8-20 40.0% 1 % 1st Half: 2-3 66.7% 2nd half: 9-15 60.0% Game: 11-18 61.1% Deadball Rebounds Officials: Ed Cotext, Pat Dricot, Lann Singson Technical Kuts: Tengle-knore, West Virginia-TEAM. Attendance: 3713 2016 NIT Season Tip-CIT Marci Ostanandig Pager: Ob Exectionya (TU) Ad wate Danger and Maccin HII (UI), Dwayne Bacon (PSU, Esa Alm Banel Dinger (TU) Score b. Temple West Virginia TU 2nd TU 2nd re by periods

Last FG - TU 2nd-03:40, WVU 2nd-01:09. Largest lead - TU by 20 1st-01:09, WVU by 7 1st-18:33. TU led for 33:27. WVU led for 05:00. Game was ied for 01:09

Recap

Score tied - 3 times.

West Virginia nearly overcame a 20-point first half deficit, but the Mountaineers couldn't make the critical plays down the stretch to pull out the victory.

Temple got late free throws free throws from Alani Moore III and Obi Enechionya to hold off 19th-ranked WVU 81-77 to win the NIT Season Tip-Off played at Bardays Center in Brooklyn, New York.

It looked like the Owls might run away and hide with this one, Enechionya scoring 18 of his game high 22 points in the first half as Temple built a 45-25 halftime lead. But West Virginia (4-1) came out with much more energy at the start of the second half, trimmed Temple's lead to eight, 60-52 with 11:51 to go, and then to three, 60-57, on an Esa Ahmad 3

Another 3, this one by Daxter Miles Jr. from NBA range, pulled WVU to within two, 62-60, and Teyvon Myers tied the game at 62 on a driving lavup

Tarik Phillip gave West Virginia its first lead of the second half, 65-64, hitting the first of two free throws and Ahmad gave West Virginia a brief three-point advantage with a basket in close.

After Enechionya answered with a 3 - his first field goal of the second half - the Mountaineers turned the ball over on back-to-back possessions leading to four straight Temple free throws.

Quinton Rose and Myers traded field goals and then Daniel Dingle's layup gave Temple a four-point lead with 3:09 to go. Ahmad scored inside and was fouled on the play but he couldn't complete the traditional three-point play.

After Dingle got one of two to go down, Myers scored again to make it a one-point game. Here, Temple called timeout and Enenchionya got a good look from the left elbow, but his shot came up short

Ahmad was unable to grab the rebound. Miles Jr. fouled Moore near midcourt and he knocked down both free throws with 14.1 seconds left.

Huggins used his final timeout between Moore's free throw attempts to draw up a last-second play, but the best West Virginia could get to try and tie the game was a heavily contested step in shot by Myers that was blocked from the wing.

Enenchionya was fouled on the rebound and made the game's final point with 0.7 seconds remaining.

Temple won the game at the free throw line (21 of 24) and from behind the 3-point arc (10 of 19).

Notebook

. WVU and Temple, former members of the Atlantic 10 Conference. met for the first time since the 1998 NCAA Tournament.

Game #6

No. 25/19 West Virginia 108, Manhattan 61 Nov. 28, 2016 • WVU Coliseum

Morgantown, W.Va. • NIT Season Tip-Off

	-			Total	3-Ptr FG-FGA			boun							اريد	
22	Player								Tot		TP	Α	TO		Sti	Min
04	Waterman, Zane		f	2-4	2-3	2-2	0	5	5	2	8	1	11	0	- 1	19
15	Ismail, Ahmed		с	2-2	0-0	0-0	1	2	3	4	- 4	1	1	0	0	12
03	Turner, Zavier		g	1-3	1-1	2-2	0	2	2	2	5	3	8	1	0	16
11	Walker Jr., Aaron		g	1-3	0-1	0-0	0	1	1	5	2	0	4	0	0	16
22	Capuano, Thomas		g	2-10	1-6	2-2	0	1	1	1	7	3	2	0	0	25
00	Council, Na'Quan			3-10	0-5	3-4	1	1	2	2	9	0	1	0	4	16
01	Ojo, Ak			0-1	0-0	0-0	1	2		2	1	2	0	2	0	
05	Wilson, Tyler			0-3	0-1	1-2	0	2	2	3	11	2	4		0	23
12 14	Peart, Zavier Crawford, Calvin			5-6 1-2	0-0	1-3 0-0	5	2	1	4	2	0	3	2	0	19
14 35	Ehrnvall, Oliver			1-2	1-3	0-0	3	1	1	3	2	0	2	0	0	14
35 52				4-10	1-3	0-0	3	4	7	2	9	0	2	1	0	22
52	Team			4-10	1-1	0-4	4	4	5	2	9	0	2	1	0	22
-	Totals		_	22-57	6-22	11-19	4	23	5 41	30	61	10	40	6	5	200
										30	01	10	40	0	51	200
	FG % 1st Half: 9-21	42.9%		d half: 13			me: 3			8.6%						Deadba
3	3FG % 1st Half: 2-5	40.0%			-17 23.5		ne:			7.3%					R	eboun 4
	FT % 1st Half: 7-9	77.8%	2n	d half: 4	-10 40.0	0% Gar	ne: ·	11-19	5	7.9%						4
м.	est Virginia 108 • 5-	4														
	est virginia 106 + 5+				3-Ptr		-									
				Total				boun							1	
na -	Player			FG-FGA	FG-FGA	FT-FTA		Def	Tot		TP		TO		Stl	Min
11	Adrian, Nathan		f	5-11	0-1	5-5	5	2	7	0	15	5	0	0	2	23
23	Ahmad, Esa		f	7-7	1-1	4-6	0	0	0	0	19	2	2	1	5	18
45	Macon, Elijah		f	1-1	0-0	1-2	0	0	0	3	3	1	0	0	1	6
02	Carter, Jevon		g	1-7	1-4	3-4	1	3	- 4	1	6	- 4	0	1	1	20
12	Phillip, Tarik		g	1-4	1-3	0-0	0	2	2	0	3	2	1	0	2	15
00	Myers, Teyvon			1-2	1-1	3-4	1	2	3	0	6	2	1	0	0	12
03	Bolden, James			2-3	0-1	1-2	2	2	- 4	1	5	0	3	0	2	11
04	Miles Jr., Daxter			4-6	1-1	2-2	1	2	3	0	11	2	1	0	2	16
13	Long, James			3-4	2-3	2-3	0	0	0	1	10	1	0	0	1	8
14	Harler, Chase			1-4	1-2	0-1	0	1	1	0	3	2	0	0	0	12
15	West, Lamont			0-4	0-1	6-8	0	1	- 1	1	6	0	0	0	0	17
	Watkins, Brandon			3-6	0-0	1-2	2	1	3	3	7	1	1	1	2	13
	Routt, Logan			1-2	0-0	1-2	2	1	3	2	3	0	1	0	0	5
21				2-5	0-0	0-0	1	0	1	1	4	2	0	0	0	11
21 25	Bender, Maciej						1	3	- 4	4	7	0	1	2	0	13
21 25	Konate, Sagaba			3-8	0-0	1-2										
21 25	Konate, Sagaba Team						3	1	4	17	108	24	11	6	10	200
21 25	Konate, Sagaba			35-74	8-18	30-43	3 19	1	4 40	17	108	24	11	5	18	200
21 25 50	Konate, Sagaba Team Totals FG % 1st Half: 21-43	48.8%		35-74 d half: 14	8-18	30-43 2% Gar	19 ne: 3	21 35-74	40	7.3%	108	24	11	5		Deadba
21 25 50	Konate, Sagaba Team Totals FG % 1st Half: 21-43 3FG % 1st Half: 5-9	55.6%	20	35-74 d half: 14 d half: 3	8-18 4-31 45.2 3-9 33.3	30-43 2% Gar 3% Gar	19 ne: : ne: :	21 35-74 8-18	40	7.3% 4.4%	108	24	11	5		Deadba
21 25 50	Konate, Sagaba Team Totals FG % 1st Half: 21-43		20	35-74 d half: 14	8-18 4-31 45.2 3-9 33.3	30-43 2% Gar 3% Gar	19 ne: 3	21 35-74 8-18	40	7.3%	108	24	11	5		Deadba
	Konate, Sagaba Team Totals FG % 1st Half: 21-43 ¥FG % 1st Half: 5-9 FT % 1st Half: 13-20	55.6% 65.0%	2n 2n	35-74 d half: 14 d half: 3 d half: 17	8-18 4-31 45.2 3-9 33.3 7-23 73.9	30-43 2% Gar 3% Gar	19 ne: : ne: :	21 35-74 8-18	40	7.3% 4.4%	108	24	11	5		Deadba
21 25 50	Konate, Sagaba Team Totals FG % 1st Half: 21-43 3FG % 1st Half: 5-9	55.6% 65.0% er Ayers, a	2n 2n Andr	35-74 d half: 14 d half: 3 d half: 13 ew Walton	8-18 4-31 45.2 3-9 33.3 7-23 73.9	30-43 2% Gar 3% Gar 9% Gar	19 ne: : ne: :	21 35-74 8-18	40	7.3% 4.4%	108	24	11	5		200 Deadba tebourn 10
21 25 50 2ffi Fec Atte	Konate, Sagaba Team Totals FG % 1st Half: 21-43 3FG % 1st Half: 5-9 FT % 1st Half: 13-20 cials: Gary Maxwell, Rog- hnical fouls: Manhattan-V indance: 8190	55.6% 65.0% er Ayers, A Valker Jr.	2n 2n Andr Aar	35-74 d half: 14 d half: 3 d half: 17 ew Walton on. West V	8-18 4-31 45.2 3-9 33.3 7-23 73.9 /irginia-Non	30-43 2% Gar 3% Gar 9% Gar	19 ne: : ne: :	21 35-74 8-18	40	7.3% 4.4%	108	24	11	5		Deadba
21 25 50 2ffi Fec Atte	Konate, Sagaba Team Totals FG % 1st Half: 21-43 3FG % 1st Half: 5-9 FT % 1st Half: 13-20 cials: Gary Maxwell, Rog thrical fouls: Manhattan-V	55.6% 65.0% er Ayers, A Valker Jr.	2n 2n Andr Aar	35-74 d half: 14 d half: 3 d half: 17 ew Walton on. West V	8-18 4-31 45.2 3-9 33.3 7-23 73.9 /irginia-Non	30-43 2% Gar 3% Gar 9% Gar	19 ne: : ne: :	21 35-74 8-18	40	7.3% 4.4%	108	24	11	5		Deadba
21 25 50 Offi Fec Atte	Konate, Sagaba Team Totals FG % 1st Half: 21-43 3FG % 1st Half: 5-9 FT % 1st Half: 13-20 cials: Gary Maxwell, Rog hnical fouls: Manhatan-V endance: 8190 ker (MAN) fouled out with	55.6% 65.0% er Ayers, i Valker Jr., h 12:45 re	2n 2n Andr Aar main	35-74 d half: 14 d half: 3 d half: 17 ew Walton on. West \ ing in the p	8-18 4-31 45.2 3-9 33.3 7-23 73.9 /irginia-Non game.	30-43 2% Gar 3% Gar 9% Gar	19 ne: : ne: :	21 35-74 8-18	40	7.3% 4.4% 9.8%				-	R	Deadba
21 25 50 Offi Fec Atte Wal	Konate, Sagaba Team Totals FG % 1st Half: 21-43 \$FG % 1st Half: 5-9 FT % 1st Half: 13-20 cials: Gary Maxwell, Rog hnical fouls: Manhattan-V indiance: 8190 ker (MAN) fouled out with ore by periods	55.6% 65.0% er Ayers, i Valker Jr., h 12:45 re	2n 2n Andro Aar main	35-74 d half: 14 d half: 3 d half: 17 ew Walton on. West V ing in the p 2nd T	8-18 4-31 45.2 3-9 33.3 7-23 73.9 /irginia-Non game.	30-43 2% Gar 3% Gar 9% Gar	19 ne: : ne: :	21 35-74 8-18 30-43	40 4 6	7.3% 4.4% 9.8%	0	f	2nd	Fa	ER	Deadba eboun 10
21 25 50 Offi Tec Val Sci Ma	Konate, Sagaba Team Totals FG % 1st Half: 21-43 3FG % 1st Half: 5-9 FT % 1st Half: 13-20 cials: Gary Maxwell, Rog hnical fouls: Manhatan-V endance: 8190 ker (MAN) fouled out with	55.6% 65.0% er Ayers, A Valker Jr., h 12:45 re	2n 2n Andr Aar main	35-74 d half: 14 d half: 3 d half: 1 ew Walton on. West \ ing in the 2nd T 34	8-18 4-31 45.2 3-9 33.3 7-23 73.9 /irginia-Non game.	30-43 2% Gar 3% Gar 9% Gar	19 ne: : ne: :	21 35-74 8-18	40 4 6	7.3% 4.4% 9.8%		f o		Fa	ER	Deadba beboun

Esa Ahmad made all seven of his field goal attempts to lead 25th-ranked West Virginia with 19 points as the Mountaineers cruised to a 108-61 victory over Manhattan at the WVU Coliseum.

An announced crowd of 8,190 got to see coach Bob Huggins' entire roster for a good portion of the second half after West Virginia built a 60-27 halftime lead

"I thought we played pretty hard and we took better care of the ball for the most part," said Huggins.

The Mountaineer defense forced Manhattan into committing a record 40 turnovers, the Jaspers spreading their miscues across the board

Nathan Adrian scored 15 points, Daxter Miles Jr. contributed 11 and James Long came off the bench to score 10 in just eight minutes of action

"James Long he's given so much to our program," said Huggins. "He gets other guys in the gym and he's got such a great work ethic so it was great to be able to get him in a little bit in the first half and play as much as he did in the second half"

All 15 players who got into the game scored and 62 of the team's 108 points came from the bench.

Ahmad, coming off a 19-point performance to Temple, continued his strong play. He has made 15 of his last 20 field goal attempts in career-high-duplicating performances.

"He gets better all the time, we've just got pushing up those expectations and try to keep that motor running that way all the time," said Huggins. "We all know he's a talented guy and I really think he's got a great advantage in this league being a 6-foot-7 three-man because there aren't very many of them."

WVU shot 47.3 percent for the game and also hit 30 of 43 from the free throw line for 69.8 percent, an improvement over the 60.5 percent the team was shooting coming into tonight's game

Manhattan got 11 points from Xavier Peart.

Notebook

- WVU's 40 forced turnovers were the most by any Division I team since 2007.
- The previous school record for turnovers in a game was set by VMI with 36 in 2014.
- WVU had 60 or more points in the first half for the 12th time in school history. It is the first time WVU has scored 60 or more points in the first half in two games in the same season.
- Manhattan is now 0-3 in the WVU Coliseum.





Off T/O 25 19 Fast Break Benct 6 12 6 22 Chance 11 13 Score tied - 3 times. Lead changed - 3 time

Last FG - MAN 2nd-00:15, WVU 2nd-01:22. Largest lead - MAN None, WVU by 49 2nd-02:14. MAN led for 00:00. WVU led for 38:42. Game was tied for 01:01. Score tied - 0 times. Lead changed - 0 times

Recap

Game #7

No. 25/19 West Virginia 66, No. 6/6 Virginia 57 Dec. 3, 2016 • John Paul Jones Arena

Charlottesville, Va.

We	st Virginia 66 • 6-1														
	5		Total	3-Ptr			boun								
88	Player		FG-FGA	FG-FGA	FT-FTA	Off	Def	Tot	PF	TP	A	то	Blk	Stl	Min
11	Adrian, Nathan	f	3-7	0-4	4-4	2	3	5	1	10	4	0	0	2	33
23	Ahmad, Esa	f	2-7	1-2	4-4	3	4	7	3	9	0	3	0	1	34
45	Macon, Elijah	f	1-2	0-0	0-0	1	0	1	1	2	0	0	0	0	15
02	Carter, Jevon	g	3-9	0-4	5-5	0	2	2	3	11	5	2	1	3	35
04	Miles Jr., Daxter	g	3-3	1-1	0-0	0	1	1	2	7	0	1	0	0	11
00	Myers, Teyvon		2-8	0-0	2-2	0	0	0	0	6	2	2	0	- 1	20
12	Phillip, Tarik		3-7	0-1	1-4	1	1	2	3	7	2	0	0	1	23
15	West, Lamont		3-4	2-3	0-0	0	2	2	0	8	0	0	0	0	9
20	Watkins, Brandon		3-4	0-0	0-0	0	3	3	2	6	0	0	0	2	19
50			0-0	0-0	0-0	0	1	1	1	0	0	0	0	0	1
	Team					1	3	4							
	Totals		23-51	4-15	16-19	8	20	28	16	66	13	8	1	10	200
	EG % 1st Half: 11-30 36 7%	20	d half 12	-21 57	1% Ga	me:	23.51		5 1%						Deadball
	FG % 1st Half: 1-8 12.5%			3-7 42.			4-15		6.7%						ebounds
	FT % 1st Half: 1-1 100.0%	2r	d half: 15	i-18 83.	3% Ga	me:	16-19	8	4.2%						2,1
VI	ginia 57 • 7-1					-									
			Total	3-Ptr			boun							. 1	
##	Player			FG-FGA			Def			TP	A	TO	Blk	Stl	Min
21	Wilkins, Isaiah	f	3-5	1-1	0-2	2	6	8	0	7	1	2	1	0	26
33	Salt, Jack	с	2-2	0-0	2-3	1	2	3	2	6	1	0	1	0	19
00	Hall, Devon	g	2-3	0-0	0-0	0	1	1	5	4	2	2	0	0	21
32	Perrantes, London	g	2-10	1-7	1-1	1	3	4	2	6		3	1	0	37
51	Thompson, Darius	g	5-10	3-6	1-2	0	1	1	2	14	1	3	0	2	32
04	Shayok, Marial		3-8	0-1	3-4	2	2	4	1	9	0	2	0	1	18
05	Guy, Kyle		3-4	1-2	0-0	0	2	2	2	7	0	1	0	0	9
11	Jerome, Ty		1-3	0-2	0-0	0	0	0	1	2	0	0	0	0	10
25	Diakite, Mamadi		1-2	0-0	0-1	1	2	3	1	2	1	0	0	1	17
31	Reuter, Jarred		0-1	0-0	0-0	0	0	0	1	0	0	1	0	0	11
	Team		00.40	0.40	7.10	0	2	2			10				000
	Totals		22-48	6-19	7-13	7	21	28	17	57	13	14	3	4	200
	FG % 1st Half: 9-21 42.9%	2r	d half: 13	3-27 48.	1% Ga	me: :	22-48	4	5.8%						Deadball
	FG % 1st Half: 2-6 33.3%			-13 30.			6-19		1.6%					F	ebounds
	FT % 1st Half: 5-10 50.0%	5 2r	id half: 2	2-3 66.	7% Ga	me:	7-13	5	3.8%						4
Offic	ials: Roger Ayers, James Breed	ing Dr	ua Sirmor	s											
Tech	nical fouls: West Virginia-None.														
	ndance: 14623														
	J: Daxter Miles Jr. ejected at 2:4 : Devon Hall fouled out at 00:14.		agrant 2 F	bul											
	re by periods	1st	2nd T	otal					In	c	ff	2nd	Fi	ist	
	st Virginia	24		66			Point		Paint	T)	0 0	Chano	e Bri	sak	Bench
Virg		25	32	57			WVU VA		26 14	1		8			27 20
							vA		14			/			20

Recap

Last FG - WVU 2nd-00:31, VA 2nd-00:08. Largest lead - WVU by 9 2nd-00:15, VA by 11 1st-12:07.

West Virginia used a 7-0 run late in the game to upset sixth-ranked Virginia, 66-57, at John Paul Jones Arena in Charlottesville, Virginia.

The win snapped Virginia's 24-game home winning streak, the sixth-longest home winning streak in the country.

WVU turned the ball over just eight times to Virginia's 14.

WVU used the 3-ball to beat Virginia - a big one coming from Esa Ahmad with 1:30 remaining to give West Virginia a 58-55 lead. Prior to that, freshman forward Lamont West hit two big 3s, the second coming with 4:36 left to give the Mountaineers a 52-49 lead.

Following Ahmad's 3 from the corner. Tarik Phillip made a driving layup to put West Virginia ahead by five, 60-55.

Jevon Carter then blocked London Perrantes' 3-point try at the other end, Nathan Adrian grabbed the rebound and he was fouled by Devon Hall with 27 seconds left and Adrian made both free throws. On the next trip down the floor, Perrantes couldn't get another 3 to go down, Ahmad grabbed the rebound, was fouled by Hall, and hit two more free throws to make it a three-possession game with 15 seconds left.

Virginia (7-1) had an 11-point lead midway through the first half, 17-6, before West Virginia began finding some openings in Virginia's Pack Line defense.

A traditional three-point play from Carter reduced Virginia's lead to six, and then three straight baskets from Brandon Watkins, Daxter Miles Jr. and Ahmad pulled WVU to within one, 23-22.

A flagrant foul 2 called on Miles, causing him to be ejected from the game with 2:42 left in the first half, momentarily slowed the Mountaineers' momentum, but Teyvon Myers came in and responded with a short jumper to give WVU its first lead of the game, 24-23, with 27 seconds left in the half.

West Virginia shot 45.1 percent from the floor and made 16 of 19 from the free throw line in the victory. Virginia came into the game ranked No. 1 in the country in scoring defense giving up an average of just 44.1 points per game.

Notebook

- It was West Virginia's first victory over a ranked non-conference opponent since beating No. 8 Maryland, 69-59, in a 2015 NCAA Tournament game played in Columbus, Ohio, and the first regular-season non-conference road victory against a ranked team since beating 15th-ranked Ohio State, 76-48, in Columbus on December 27, 2008
- It was also the first true non-conference road win over a top 10-ranked team since the Mountaineers defeated fifth-ranked Kentucky, 77-70, on December 20, 1957 - 59 years ago.
- WVU played in Charlottesvile for the first time since 1975.

Game #8

No. 15/16 West Virginia 90, Western Carolina 37 Dec. 7, 2016 • Charleston Civic Center

Charleston, W.Va.

Western Carolina 37 • 3-6 Total 3-Pir 26 0-1 0.0 1-1 0.4 0.0 26 0-1 0.0 1-1 0.4 0.0 26 0-1 0.0 26 0-1 0.0 29 0.2 0.2 0-2 0.0 0.0 0-1 0-1 0.0 1-1 0.0 0.2 0-2 0.0 0.0 1-1 0.0 0.2 0-2 0.0 0.0 0-1 0.1 1.2 2-2 2.8 2.4 0.2 0-2 0.0 0.0 0.1 1-1 0.2 0.2 0.2 0.2 0-2 0.0 0.3 0.0 0.3 Player Player Gosselin, Marc Gosselin, Marc Brocks, Chriendez Puydsley, Elijah Mutorbo, Haboubar Mutorbo, Haboubar Smith, Maurice Smith, Maurice Mekhan, Jason Smith, Maurice Singh, Maurice 16 22 22 23 6 200211 Team 13-50 4-18 7-10 5 200 Deadball Rebound: 2.1



22	Player		FG-FGA	FG-FGA	FI-FIA	Ott	Det	l ot	PF	IP	A	10	Blk	Sti	Min
11	Adrian, Nathan	f	1-3	0-1	0-0	1	0	1	2	2	4	1	0	1	17
23	Ahmad, Esa	f	4-9	0-0	6-8	6	2	8	1	14	3	1	1	1	19
45	Macon, Elijah	f	3-4	0-0	3-5	1	2	3	1	9	0	1	0	0	13
02	Carter, Jevon	g	5-9	1-4	2-2	0	1	1	1	13	2	5	0	6	19
04	Miles Jr., Daxter	g	2-4	2-4	1-2	0	2	2	1	7	- 3	0	1	1	16
00	Myers, Teyvon		3-4	2-3	2-2	0	1	1	1	10	1	2	0	3	14
03	Bolden, James		2-5	1-4	0-0	0	0	0	0	5	- 1	0	0	0	10
12	Phillip, Tarik		3-5	2-3	0-0	0	3	3	0	8	5	1	0	5	17
13	Long, James		0-3	0-3	0-0	0	0	0	2	0	0	0	0	1	12
14	Harler, Chase		0-1	0-1	1-2	1	0	1	2	1	0	0	0	0	10
15	West, Lamont		2-5	0-3	3-4	1	2	3	1	7	2	0	1	1	17
20	Watkins, Brandon		2-3	0-0	0-0	0	3	3	1	- 4	1	0	1	0	9
21	Routt, Logan		0-0	0-0	0-0	1	1	2	0	0	- 1	0	0	0	5
25	Bender, Maciej		1-1	0-0	3-4	0	1	1	0	5	1	1	0	0	9
50	Konate, Sagaba		2-5	0-0	1-2	0	- 4	- 4	0	5	0	1	- 4	2	13
	Team					2	1	3							
	Totals		30-61	8-26	22-31	13	23	36	13	90	24	13	8	21	200
	FG % 1st Half: 17-33 51.			-28 46.			30-61		9.2%					6	Deadball
	FG % 1st Half: 7-14 50.						8-26		0.8%					R	ebounds
	FT % 1st Half: 5-7 71.	4% 2r	nd half: 17	-24 70.	8% Gai	me: :	22-31	7	1.0%						4.1

 3FG % 1st Half:
 7-14
 50.0%
 2nd half:
 1-12
 8.3%
 Game:
 8-26
 30.8%

 FT % 1st Half:
 5-7
 71.4%
 2nd half:
 17-24
 70.8%
 Game:
 22-31
 71.0%
 als: Tom O'Neill, Antinio Petty, Jeb Hartness nical fouls: Western Carolina-Parks, Deriece. West Virginia-None dance: 8384

Sosselin (WCU) fouled out			in the game.
Score by periods			Total
Western Carolina			37
West Virginia	46	44	90

Last FG - WCU 2nd-01:39, WVU 2nd-02:08. Largest lead - WCU None, WVU by 60 2nd-WCU led for 00:00. WVU led for 39:10. Gam

Recap

Western Carolina, without starting point guard Devin Peterson, was swarmed by 15th-ranked West Virginia in Charleston, the Mountaineers cruising to a 90-37 victory.

Esa Ahmad led four double-figure scorers with 14 points. Jevon Carter contributed 13, Elijah Macon had a season-high 11 and Teyvon Myers scored 10 for the Mountaineers

A crowd of 8,384 watched West Virginia score the first seven points and limit the Catamounts to only two field goals during the game's first 10 minutes to build a 25-point lead.

The margin swelled to 28, then 31, and finally 34 at halftime on two 3s by Teyvon Myers and another 3 by Daxter Miles Jr. ahead of the horn.

Eleven different players got into the game and the Mountaineers made half their 3-point field goal attempts (7 of 14) in the first half. Thirteen different players scored.

The West Virginia reserves played a good portion of the second half.

"I think the biggest thing that came out of the second half is we played a lot of guys a lot of minutes," said Huggins. "You get a guy like Magic (Maciej Bender). He plays nine minutes and we needed to play him some minutes. Sags (Sagaba Knonate) gets 13. We have six freshmen so if we're planning on playing those guys then we need to try and get them ready and that's the only way we can get them ready.

"It's just hard when you have five of them out there because you can't run anything," added Huggins.

Western Carolina shot just 26 percent from the field, turned the ball over 34 times and didn't have a player score more than six points.

"It's hard for them just because we don't let people run offense," said Huggins, "We make people play, (Western Carolina coach) Larry Hunter is a good coach and he runs really good sets, we just let people

get into it. I think everybody gets to the point where they see other people turn it and you want to take care of the ball. The best thing to do is throw it backwards and it's hard to run offense when you're constantly throwing the ball backwards."

Notebook

- The last time the leading scorer from an opposing team had six points or less was by Maryland on Dec. 14, 1946.
- The last WVU opponent to score 37 or less points in a game was The Citadel on Dec. 20, 2006. WVU won that game 63-36.
- WVU finished with a 37-0 advantage on points off turnovers.
- The Mountaineers are now 66-20 in the Charleston Civic Center and 74-22 all-time in games played in Charleston.

Game #9

No. 15/16 West Virginia 90, VMI 55 Dec. 10, 2016 • WVU Coliseum

Moraantown, W.Va.

VN	ll 55 • 1-7															
				Total	3-Ptr		Re	boun	ds							
=	Player			FG-FGA	FG-FGA	FT-FTA	Off	Def	Tot	PF	TP	Α	TO	Blk	Stl	Min
05	Fred Iruaferni		f	2-3	0-0	0-0	2	0	2	5	4	2	2	2	0	19
15	Trey Chapman		f	3-11	0-2	1-3	2	1	3	3	7	0	2	1	0	29
01	Keith Smith		g	1-4	1-2	2-2	0	2	2	5	5	5	3	0	1	30
03	Adrian Rich		g	1-7	0-2	0-0	0	1	1	3	2	2	3	0	0	24
35	Julian Eleby		g	3-7	3-7	0-2	2	3	5	1	9	0	1	0	2	20
00	Austin Vereen			1-3	1-3	0-0	0	3	3	1	3	0	0	1	0	10
02	Garrett Gilkeson			0-3	0-2	0-0	0	2	2	3	0	1	4	1	1	16
04	Chuchu Enechionvia			0-0	0-0	1-2	1	1	2	3	1	1	1	0	0	5
21	Armani Branch			0-1	0-1	0-0	0	1	1	0	0	0	2	0	0	5
22	QJ Peterson			5-10	3-6	4-6	2	1	3	4	17	1	3	0	1	24
24	Will Miller			2-3	0-0	1-1	2	0	2	3	5	2	1	1	1	14
25	Tyler Creammer			1-2	0-0	0-0	0	0	0	1	2	0	0	0	0	4
	Team						2	1	3							
_	Totals			19-54	8-25	9-16	13	16	29	32	55	14	22	6	6	200
	FG % 1st Half: 10-28	35.7%	20	id half: 9	-26 34.	6% Ga	me: ·	19-54	3	5.2%					6	Deadball
3	FG % 1st Half: 4-15	26.7%	20	d half: 4	-10 40.	0% Ga	me:	8-25	3	2.0%					R	ebound
	FT % 1st Half: 1-5	20.0%	21	d half: 8	-11 72.	7% Ga	me:	9-16	5	6.3%						3
We	st Virginia 90 • 8-1															
				Total	3-Ptr		Re	boun	ds							
22	Player			FG-FGA	FG-FGA	FT-FTA	Off	Def	Tot	PF	TP	Α	TO	Blk	Stl	Min
11	Adrian, Nathan		f	1-6	0-2	0-0	3	3	6	1	2	3	1	0	1	26
23	Ahmad, Esa		f	3-11	1-2	5-8	3	4	7	2	12	1	1	0	1	19

			- TOTAL				boun								
22	Player		FG-FGA	FG-FGA	FT-FTA	Off	Def	Tot	PF	TP	Α	TO	Blk	Stl	Min
11	Adrian, Nathan	f	1-6	0-2	0-0	3	3	6	1	2	3	1	0	1	26
23	Ahmad, Esa	f	3-11	1-2	5-8	3	4	7	2	12	1	1	0	1	19
45	Macon, Elijah	f	3-6	0-0	2-4	3	3	6	2	8	1	1	0	0	17
02	Carter, Jevon	g	1-2	0-0	2-2	2	2	- 4	2	- 4	7	0	1	2	27
04	Miles Jr., Daxter	g	6-9	5-6	3-6	1	1	2	2	20	3	2	0	0	19
00	Myers, Teyvon		2-6	0-1	5-6	0	0	0	3	9	1	2	1	1	16
03	Bolden, James		3-5	3-5	0-2	1	1	2	1	9	0	0	0	1	13
12	Phillip, Tarik		2-4	0-1	1-2	1	2	3	2	5	3	3	0	3	20
13	Long, James		0-0	0-0	0-0	0	1	1	0	0	0	0	0	0	3
14	Harler, Chase		0-1	0-0	0-0	0	0	0	0	0	0	0	0	0	3
15	West, Lamont		2-4	1-2	2-2	1	0	1	1	7	0	0	0	1	g
20	Watkins, Brandon		3-5	0-0	5-7	5	5	10	1	11	0	0	2	0	17
21	Routt, Logan		0-0	0-0	0-0	0	0	0	0	0	0	0	0	0	1
25	Bender, Maciej		0-0	0-0	1-2	0	1	1	1	1	0	0	0	0	- 4
50	Konate, Sagaba		1-2	0-0	0-1	1	1	2	1	2	0	2	2	0	6
	Team					2	2	- 4	1						
	Totals		27-61	10-19	26-42	23	26	49	20	90	19	12	6	10	200
	FG % 1st Half: 14-31	45.2% 2	nd half: 13	3-30 43.	3% Ga	me:	27-61	4	4.3%						Deadba
3	FG % 1st Half: 6-9	66.7% 2	nd half: 4	-10 40.	0% Ga	me:	10-19	5	2.6%					F	eboun
	FT % 1st Half: 4-10	40.0% 2	nd half: 22	2-32 68.	8% Ga	me:	26-42	6	1.9%						11
ottic	cials: Tom Eades, Andrew	Walton, Ker	by Sitton												

cal fouls: VMI-None. West Virginia-TEAM

Attendance: 9023 ruafemi (VMI) fouled out with 6:34 remaining in the gam Smith (VMI) fouled out with 3:34 remaining in the game.

Score by periods	1st	2nd	Total
VMI	25	30	55
West Virginia	38	52	90
Last FG - VMI 2nd-00:45, WVU 2nd Largest lead - VMI None, WVU by 3 VMI led for 00:00. WVU led for 39:1	8 2nd-03:16		

Recap

West Virginia's full-court pressure defense eventually wore down VMI and the 15th-ranked Mountaineers cruised to their eighth victory of the season, 90-55, at the WVU Coliseum.

The win against 1-7 VMI was never in doubt, but the Keydets did hang around longer than most people expected.

VMI trailed by just five, 22-17 with 7:36 remaining in the first half and then by six with 4:34 left. Then, early in the second half the Keydets got a conventional three-point play from Will Miller to pull within 12.

The Mountaineers (8-1) were slow closing out on defense, allowing VMI to convert eight 3s, permitted the much smaller Keydets to grab 13 offensive rebounds, missed several layups and was just 26 of 42 from the free throw line.

But eventually, the constant pressure got to VMI as West Virginia's lead swelled to 20 at the 10-minute mark, and then to 30 with 6:34 to Q0

WVU's biggest lead was 38 with 3:16 remaining.

Guard Daxter Miles Jr. made 5 of 6 from 3 and finished with a game-high 20 points. The junior became the first Mountaineer player to eclipse the 20-point barrier in 2016-17.

Esa Ahmad recovered from a poor first half to finish with12, and senior forward Brandon Watkins came off the bench to give the Mountaineers a big boost with 11 points and 10 rebounds in just 17 minutes of action. That was his second career double-double

Those three players combined to score 21 points, grab 18 rebounds and block four shots.

Freshman guard James "Beetle" Bolden finished with 9 points on three 3s, getting some extended work with the ones, including a second half start.

West Virginia once again dominated all of the specialty statistics, including a 27-3 advantage in points off of turnovers, a 34-9 edge in

- second-chance points and a 44-28 advantage in points off the bench. Twelve different Mountaineer players got into the scoring column. Q.J. Peterson led VMI with 17 points.
 - The Keydets turned the ball over 22 times.

Notebook

.

- WVU and VMI met for the 50th time in school history. WVU leads the all-time series 45-5.
 - West Virginia improved to 21-1 all-time against VMI in games played in Morgantown.



Game #10

No. 12/13 West Virginia 112, UMKC 67 Dec. 17, 2016 • WVU Coliseum

Morgantown, W.Va.

	IKC 67 • 7-6		Total	3-Ptr		Rei	oound	is .							
22	Player			IFG-FGA	ET-ETA		Def		PF	TP	А	то	Blk	Sti	Min
03	Steward, Kyle	f	4-5	1-2	0-0	0	2	2	0	9	1	1	0	0	18
54	Tillman, Darnell	c	3-3	0-0	0-0	3	5	8	2	6	0	0	Ő	Ő	19
02	Ross, Isaiah	9	4-12	4-11	0-0	0	0	0	2	12	2	3	0	2	22
04	Bovd, LaVell	9	5-11	3-8	1-2	1	3	4	3	14	3	7	0	1	29
10	Robinson, Broderick	g	1-4	1-2	1-3	0	2	2	1	4	3	2	0	0	23
00	Bishop, Xavier		3-4	0-0	6-7	0	3	3	1	12	4	5	0	1	26
01	King, Dashawn		0-0	0-0	0-0	0	2	2	5	0	0	- 4	0	0	5
36	Giles, Jordan		0-1	0-0	0-0	1	1	2	1	0	0	1	0	0	10
11	Leach, Grant		1-2	0-1	0-0	0	0	0	2	2	0	0	0	0	8
22	Clark, Duane		0-2	0-0	0-2	1	0	1	3	0	2	1	0	0	18
25	Newbill, Broderick		3-5	0-1	0-0	1	1	2	4	6	0	2	1	1	11
30	Leek, Aleer		1-2	0-1	0-0	1	2	3	0	2	0	1	0	0	9
32	Ross, Broderick		0-3	0-2	0-0	0	0	0	0	0	0	0	0	0	2
_	Team		25-54	9-28	8-14	2	25	6 35	24	67	15	27	1	5	200
	TUIdis		23-34	9-20	0-14	10	25	201	24	0/	15	21		5	200
3	FG % 1st Half: 10-21 47.69 FG % 1st Half: 4-11 36.49 FT % 1st Half: 0-3 0.09 est Virginia 112 • 9-1	2	nd half: 5	5-33 45. -17 29. -11 72.	4% Ga	ne:	25-54 9-28 8-14	3	3.3% 2.1% 7.1%						Veadbai Vebound 3
			Total	3-Ptr		Rei	oouno	ds .							
12	Player		FG-FGA	FG-FGA	FT-FTA	Off	Def	Tot	PF	TP	Α	TO	Blk	Stl	Min
11	Adrian, Nathan	f	5-10	1-5	2-3	2	1	3	1	13	2	1	1	1	25
23	Ahmad, Esa	f	5-8	0-1	2-2	1	2	3	0	12	0	1	1	2	20
45	Macon, Elijah	f	3-6	0-0	2-5	4	3	7	0	8	0	0	0	0	15
)2	Carter, Jevon	g	3-7	2-5	2-2	0	3	3	1	10	6	2	0	3	22
34	Miles Jr., Daxter	g	5-11	2-6	0-1	1	0	1	2	12	3	0	0	- 4	18
00	Myers, Teyvon		4-6	1-1	1-1	0	2	2	3	10	1	0	0	0	19
33	Bolden, James		1-2	0-1	0-0	0	0	0	4	2	0	0	0	1	13
12	Phillip, Tarik		2-6	1-4	0-0	1	2	3	0	5	5	0	0	3	19
13	Long, James		2-3 2-4	2-2	0-0	0	0	0	0	6	0	0	0	0	8
14 15	Harler, Chase West, Lamont		2-4	0-1	0-0	0	0	0	3	4	2	0	0	1	12
			4.4	0.0			0		4		0	4		0	
20	Watkins, Brandon		4-4	0-0	4-5	2	0	2	1	12	0	1	0	0	10
20 21	Watkins, Brandon Routt, Logan		1-1	0-0	4-5 2-2	2 3	Ō	2	0	12 4	0	0	0	0	3
20 21 25	Watkins, Brandon Routt, Logan Bender, Maciej				4-5	2		2		12			0 2 0		
20 21 25	Watkins, Brandon Routt, Logan		1-1 0-2	0-0 0-1	4-5 2-2 0-0	2 3 0	0	2 3 4	0	12 4 0	0	0	0	0	3
20 21 25	Watkins, Brandon Routt, Logan Bender, Maciej Konate, Sagaba		1-1 0-2	0-0 0-1	4-5 2-2 0-0	2 3 0	0 4 1	2 3 4 1	0	12 4 0	0	0	0 2 0	0	3
20 21 25 50	Watkins, Brandon Routt, Logan Bender, Maciej Konate, Sagaba Team	2	1-1 0-2 1-1 41-77	0-0 0-1 0-0 11-32 0-37 51. -14 28.	4-5 2-2 0-0 2-2 19-27 4% Ga 5% Ga	2 3 0 0 2	0 4 1 22 1-77 11-32	2 3 4 1 3 40 5 3	0 0 2	12 4 0 4	0 0 2	0 0 0	0 2 0 0 0	000	3 5 6
20 21 25 50 3 2 fice 3 0 fice 1 fice fice 1 fice 1 fice fice fice fice fice fice fice fice	Watkins, Brandon Rout, Logan Bender, Maciej Konais, Sagaba Totais Totais FG % tst Hait: 22-40 FG % tst Hait: 2-40 FG % tst Hait: 5-8 G2S % tst Hait: 5-9 G2S % tst Hait: 5-9 G2S % tst Hait: 5-9 G2S % tst Hait: 5-9 % tst Hait: 5-9 G2S % tst Hait: 5	Jon St Virgini	1-1 0-2 1-1 41-77 nd half: 14 nd half: 14 igliano a-None. ing in the g	0-0 0-1 0-0 11-32 3-37 51. 1-14 28. 1-19 73. ame.	4-5 2-2 0-0 2-2 19-27 4% Ga 5% Ga	2 3 0 2 18 me: 4 me: 4	0 4 1 22 1-77 11-32	2 3 4 1 3 40 5 3	0 0 2 17 3.2%	12 4 0 4	21	0 0 0	0 2 0 0 5	0 0 16	3 5 6 200 Deadbai rebound
20 21 25 50 26 50 26 7 60 7 60 7 60 7 60 7 60 7 60 7 60	Watkins, Brandon Routt, Logan Bender, Maciej Konate, Sagaba Team Totals FG % tst Hait: 22-40 FG % tst Hait: 55.09 FG % tst Hait: 56.09 Initiation of the state of the	5 21 5 21 Jon SI Virgini emain 1st	1-1 0-2 1-1 41-77 nd half: 19 nd half: 4 nd half: 4 nd half: 14 igliano a-None. ing in the g	0-0 0-1 0-0 11-32 3-37 51. -14 28. 1-19 73. ame. otal	4-5 2-2 0-0 2-2 19-27 4% Ga 5% Ga	2 3 0 2 18 me: 4 me: 4	0 4 1 22 11-77 11-32 19-27	2 3 4 1 3 40 5:3 7	0 2 17 3.2% 1.4% 0.4%	12 4 0 4 112	0 0 2 21	0 0 7 2nd	0 2 0 0 5	0 0 16 R	3 5 6 200 Deadbai tebound 1
20 21 25 50 3 Offic Fech Atter King Scc	Watkins, Brandon Routt, Logan Bender, Maciej Konate, Sagaba Team Totals FG % tst Hait: 22-40 FG % tst Hait: 55.09 FG % tst Hait: 56.09 Initiation of the state of the	5 2i 5 2i Jon St Virgini emain	1-1 0-2 1-1 41-77 nd half: 19 nd half: 4 nd half: 4 nd half: 14 igliano a-None. ing in the g	0-0 0-1 0-0 11-32 3-37 51. 1-14 28. 1-19 73. ame.	4-5 2-2 0-0 2-2 19-27 4% Ga 5% Ga	2 3 0 2 18 me: 4 me: 4	0 4 1 22 1-77 11-32	2 3 4 1 3 40 5 3 7	0 0 2 17 3.2% 1.4% 0.4%	12 4 0 4	0 0 2 21	00077	0 2 0 0 5	0 0 16 R	3 5 6 200 Deadbai rebound

Last FG - UMKC 2nd-05:03, WVU 2nd-00:31. Largest lead - UMKC by 1 1st-17:39, WVU by 45 2nd-01:18. UMKC led for 00:25. WVU led for 37:37. Game was tied for 01:58

Recap

West Virginia's Bob Huggins became just the 10th coach in NCAA Division I history to win his 800th career win against UMKC, 112-67.

Huggins now joins a college basketball who's who of coaches that includes Mike Krzyzewski, Bob Knight, Jim Boeheim, Dean Smith, Adolph Rupp, Jim Calhoun, Jim Phelan, Eddie Sutton and Rollie Massimino.

Now he is one of them and he got there by winning at places such as Walsh College, Akron, Cincinnati, Kansas State and now West Virginia - not exactly the blue bloods of college basketball.

Afterward, West Virginia University conducted an on-court celebration of Huggins' 35-year coaching career involving WVU director of athletics Shane Lyons, Huggins' family and his current and former players

Also, special video messages from former players, assistant coaches, rival coaches, celebrities, national media members and his family played on the video board during the ceremony.

As for the game, the Mountaineers used a 24-0 run early in the first half to take control of the contest. The lead was 32 at halftime and eventually swelled to 43 points at the conclusion of the game with mostly third-stringers on the floor.

The way the players Huggins had in the game then consisting mostly of freshmen demonstrates why he has won so many games in what will one day lead to his induction into the Naismith Hall of Fame.

With the Mountaineers leading by 40 points, freshman guard Beetle Bolden hustled for a loose basketball that was rolling toward midcourt, dove for it and deflected the ball in Chase Harler's direction.

Harler grabbed the basketball and set sail to the rim for a breakaway dunk. Those among the 8,800 that were left in the arena stood up and applauded the fantastic hustle play.

Seven different players reached double figures, led by Nathan Adrian's 13 points.

The Mountaineers shot 53.2 percent from the floor (41 of 77) and forced UMKC into committing 27 turnovers.

UMKC guard LaVell Boyd led all scorers with 14 points.

Notebook

- UMKC was the 171st different team to play a game against WVU in the Coliseum (non-exhibition).
- WVU is now 135-36 against teams making their first appearance in the Coliseum
- WVU is now 2-0 against teams from the Western Athletic Conference (WAC). The other WAC team WVU faced was New Mexico State in 2007 in Newark, New Jersey.

Game #11

No. 11/12 West Virginia 84, Radford 57 Dec. 20, 2016 • WVU Coliseum

Morgantown, W.Va.

Ra	dford 57 • 4-7														
			Total	3-Ptr		Re	boun	ds							
	Player		FG-FGA	FG-FGA	FT-FTA	Off	Def	Tot	PF	TP	Α	TO	Blk	Sti	Min
24	Polite Jr., Ed	f	2-5	0-1	1-3	3	2	5	3	5	4	6	0	2	26
32	Phillips, Randy	с	2-2	0-0	0-2	1	5	6	3	4	0	5	0	2	24
03	Bradford, Christian	g	0-3	0-1	5-5	1	2	3	3	5	- 4	3	0	1	30
05	Hicks, Donald	g	2-5	0-1	2-5	1	0	1	3	6	0	5	0	1	24
14	Cousin, Justin	g	4-7	4-6	0-0	0	0	0	0	12	0	4	0	0	23
10	Tanner, Caleb		3-9	2-5	2-2	0	2	2	2	10	0	1	0	0	20
15	Holland, Devonnte		0-3	0-0	1-4	0	1	1	2	1	0	1	0	0	10
20	Rodriguez, Brian		0-1	0-1	0-0	0	0	0	0	0	0	0	0	0	1
22	Christy, Sterling		1-3	1-2	0-0	3	7	10	1	3	2	1	0	0	17
25	Lutete, Christian		3-5	1-2	0-0	1	1	2	2	7	0	3	0	0	18
45	Bolstad, Darius		0-3	0-0	4-4	1	2	3	4	4	0	0	1	0	7
	Team					4	3	7							
	Totals		17-46	8-19	15-25	15	25	40	23	57	10	29	1	6	200
	EG % 1st Half 8-22 36.4%	21	nd half 9	-24 37	5% Ga	me:	17-46	3	7 0%						Dearthal
3	FG % 1st Half: 4-10 40.0%	21	nd half: 4	-9 44.	4% Ga	me:	8-19	4	2.1%					F	ebound
	FT % 1st Half: 2-5 40.0%	21	nd half: 13	3-20 65.	0% Ga	me:	15-25	6	0.0%						4
we	est Virginia 84 • 10-1														
			Total	3-Ptr			boun								
22	Player		FG-FGA	FG-FGA	FT-FTA	Off	Def	Tot	PF	TP	Α	TO	Blk	Stl	Min
11	Adrian, Nathan	f	4-8	1-2	0-1	4	2	6	1	9	2	3	0	1	24
23	Ahmad, Esa	f	6-8	1-2	4-8	2	2	- 4	3	17	1	0	0	0	24
45	Macon, Elijah	f	1-7	0-0	0-0	1	0	1	3	2	0	0	0	1	11
02	Carter, Jevon	g	5-5	1-1	4-6	0	- 4	4	1	15	5	1	0	3	30
04	Miles Jr., Daxter	g	3-7	0-2	2-4	2	0	2	1	8	0	1	0	2	18
00	Myers, Teyvon		1-4	0-0	0-0	1	0	1	1	2	0	1	0	1	7

00 Myers, Teyvon		1-4	0-0	0-0	1	0	- 1	1	2	0	1	0	1	7
03 Bolden, James		0-3	0-1	0-0	1	1	2	2	0	0	0	1	0	11
12 Phillip, Tarik		5-7	2-3	1-2	0	4	- 4	0	13	5	2	0	2	19
13 Long, James		0-1	0-1	0-0	1	0	1	0	0	0	0	0	0	9
14 Harler, Chase		1-3	0-1	0-0	0	0	0	0	2	0	0	0	0	9
15 West, Lamont		1-2	0-0	0-1	1	0	1	1	2	1	0	1	0	5
20 Watkins, Brandon		3-4	0-0	1-3	2	3	5	3	7	0	1	1	1	11
21 Routt, Logan		0-0	0-0	1-2	0	1	- 1	0	1	0	0	0	0	2
25 Bender, Maciej		1-4	0-1	1-2	2	2	- 4	1	3	0	0	2	0	12
50 Konate, Sagaba		1-2	0-0	1-2	0	0	0	1	3	0	1	1	0	8
Team					0	1	1							
Totals		32-65	5-14	15-31	17	20	37	18	84	14	10	6	11	200
FG % 1st Half: 20-34 58.89	6 2r	nd half: 1	2-31 38.	7% Ga	me: 3	32-65	49	9.2%						Deadball
3FG % 1st Half: 3-5 60.09	6 2r	nd half:	2-9 22.	2% Ga	me:	5-14	35	5.7%					F	ebounds
FT % 1st Half: 10-17 58.89	6 2r	nd half:	i-14 35.	7% Ga	me: 1	5-31	48	3.4%						7
Officials: Kelly Self, Michael Stepher Technical fouls: Radford-None. Wes Attendance: 8311														
Score by periods	1st		otal					In	Of		2nd	Fa		
Radford	22	35	57			Points RAD		Paint 8	T/0		hance 15	Bre		Bench 25
West Virginia	53	31	84			WVU		46	41		13	è		33

Last FG - RAD 2nd-00:43, WVU 2nd-02:44. Largest lead - RAD by 1 1st-17:24, WVU by 34 2nd-16:02. RAD led for 00:18, WVU led for 37:59. Game, was tied for 01:43.

Recap

Esa Ahmad scored 17 points in 24 minutes of action to power 11th-ranked West Virginia to an 84-57 victory over Radford at the WVU Coliseum

West Virginia (10-1) used a 23-0 run to build a 32 point first-half lead the Highlanders nearly having more turnovers than points scored (22 points to 21 turnovers) at the break.

WVU shot 58.8 percent from the floor, including 60 percent from 3 in the first half, but those numbers fell off considerably in the second half as Huggins continued to use different players.

"The guys that we started, I thought they went out and were walking around so I took them out and put some other guys in and they weren't a whole lot better," said Huggins. "The game has a way of getting even with you when you approach it the wrong way. We went on that big run and we thought the game was over and kind of quit playing.

Radford (4-7) actually outscored West Virginia in the second half, 35-31, grabbed two more rebounds than the much taller Mountaineers, led by Sterling Christy's game high 10 boards, and overall the Highlanders had a 40-37 edge on the glass for the game.

"I don't know if it was effort or a lack of focus," said Huggins. "We boxed out and stood and then went and got it. We made an effort to block out sometimes."

West Virginia's big advantages were in points in the paint (46-8) and points off of turnovers (41-10). Bench scoring, which has been a staple all season for the Mountaineers, was just plus-eight (33-25).

Jevon Carter contributed 15 and Tarik Phillip led the reserves with 13.

Overall, West Virginia shot 49.2 percent from the floor but just 48.4 percent from the free throw line.

"When you miss free throws, when you fumble the ball - which we fumbled countless balls, when you miss layups you're not ready to play, explained Huggins

Radford was worse, hitting just 42.1 percent of its free throw tries. Justin Cousin scored 12 and Caleb Tanner scored 10 for Radford,

which is coached by Mike Jones, who spent one year on John Beilein's WVU coaching staff in 2003.

An announced crowd of 8,311 watched the game.

Notebook

West Virginia improved to 6-0 all-time against Radford. Five of those meetings have come in Morgantown.

Game #12

No. 11/12 West Virginia 92, Northern Kentucky 61 Dec. 23, 2016 • WVU Coliseum

Moraantown. W.Va.

	Player			FG-FGA	FG-FGA	FT-FTA	Off	Def	Tot	PF	TP	А	то	Blk	Stl	Min
01	Garnett, Jordan		f	4-8	0-1	1-2	4	3	7	3	9	1	4	0	0	26
23	Williams, Carson		f	4-8	0-0	4-6	2	4	6	1	12	1	2	0	0	31
34	McDonald, Drew		с	0-4	0-2	0-0	3	2	5	2	0	0	7	1	0	20
25	Murray, Cole		g	2-5	1-4	0-0	0	0	0	5	5	1	0	0	1	19
30	Holland II, Lavone		g	3-8	1-5	3-3	0	2	2	1	10	0	3	0	1	31
02	Maxwell, Brandon			0-1	0-1	0-0	Ō	0	0	0	0	Ő	1	0	Ó	e
03	Spellman, Blake			0-0	0-0	0-0	0	1	1	0	0	0	1	0	1	e
04	Garrett, Jeff			3-6	0-0	1-5	0	6	6	3	7	0	2	0	0	18
10	Cobbs, Tre			0-1	0-0	3-4	0	0	Ő	2	3	0	1	0	ō	1
11	Faulkner, Mason			0-1	0-1	5-6	0	5	5	5	5	1	1	0	0	16
13	Gillis, Brennan			3-5	0-1	4-6	2	2	4	3	10	ò	3	0	ő	22
32				0-1	0-1	0-0	0	0	0	2	0	0	0	0	0	4
	Team						2	1	3	1	- 1				- 1	
_	Totals		-	19-48	2-16	21-32	13	26	39	28	61	4	25	1	3	200
	FG % 1st Half: 11-25	44 0%	20	d half 8	-23 34.		me: 1			3.6%)eadh
	FG % 1st Half: 2-10	20.0%					me: 3			2.5%						ebour
	FT % 1st Half: 5-9	55.6%		d half: 16			me: 2			5.6%						4
22	Player			FG-FGA	FG-FGA	FT-FTA	Off	Def	Tot	PF	TP	А	то	Blk	Stl	Mir
11	Adrian, Nathan		f	3-9	0-3	3-4	5	3	8	1	9	3	1	0	3	32
20	Watkins, Brandon		f	3-6	0-0	2-5	0	5	5	3	8	0	1	3	0	19
23	Ahmad, Esa		f	5-8	0-1	2-4	0	2	2	2	12	1	1	1	1	25
02	Carter, Jevon		g	3-6	1-3	4-7	2	5	7	3	11	- 4	1	0	4	32
04	Miles Jr., Daxter		g	3-5	1-2	2-2	1	0	1	4	9	0	0	0	3	18
00	Myers, Teyvon			4-8	0-1	5-5	1	0	1	2	13	2	0	0	1	14
03	Bolden, James			0-1	0-0	2-2	0	0	0	0	2	0	0	0	1	2
12	Phillip, Tarik			7-11	2-4	0-1	0	1	1	2	16	2	2	0	2	19
13	Long, James			0-1	0-1	0-0	0	1	1	1	0	0	0	0	1	4
14	Harler, Chase			0-0	0-0	0-0	0	0	0	0	0	0	0	0	1	3
15	West, Lamont			0-2	0-2	2-2	0	0	0	1	2	1	0	0	0	8
21	Routt, Logan			0-0	0-0	0-0	0	0	0	0	0	0	0	0	0	2
25	Bender, Maciej			0-0	0-0	1-2	0	1	- 1	0	- 1	0	0	0	0	3
45	Macon, Elijah			1-2	0-0	1-2	0	4	- 4	3	3	0	2	0	0	11
50	Konate, Sagaba			3-3	0-0	0-0	1	1	2	2	6	0	0	4	0	8
	Team			00.00	1.17	04.00	1	0	1	0.4	- 00	40	8	8	47	0.00
_	Totals			32-62	4-17	24-36	11	23	34	24	92	13	8	8	17	200
_		42 4%	2n	d half: 18			me: 3			1.6%						Deadb
	FG % 1st Half: 14-33															
	FG % 1st Half: 1-9	11.1%			-8 37.					3.5%					R	
				d half: 3 d half: 17			me: 2			3.5% 5.7%					R	ebour 5

urray (NKU) fouled out with 7:03 remaining in the game. aulkner (NKU) fouled out with 6:02 remaining in the gam

	1st	- 2nd	Total		In	Off	2nd	Fast	
	29	32	61	Points	Paint	T/O	Chance 9	Break	Ben
	36	56	92	NKU WVU	34 50	9 31	14	4 10	25 43
11, WVU 2nd-03 3 1st-16:37, WVL	l by 31				Sco	ore tied -	4 times. jed - 3 time		+

Recap

Score by periods

Last FG - NKU 2nd-03:1 Largest lead - NKU by 8

West Virginia

Tarik Phillip came off the bench to score a team-high 16 points to lead 11th-ranked West Virginia to 92-61 victory over Northern Kentucky at the WVU Coliseum.

West Virginia trailed by eight early in the game but was able to flip that around by halftime, leading by seven at the break.

"They did a good job of throwing the ball out of traps," said West Virginia coach Bob Huggins. "They probably did a best job distributing the ball out of traps than anybody's done all year. When you've got two against one you're supposed to really bother that guy but we didn't bother him much."

WVU used a 14-4 run to begin the second half to build its lead to 17, 48-31, at the first media stoppage and then got its margin to 20 points at the 10-minute mark.

Northern Kentucky (9-4) made a mini run to reduce West Virginia's lead to 15, 67-52, but senior Brandon Watkins answered with a pair of free throws to begin another 9-1 spurt to make it a 23-point contest.

Teyvon Myers added 13 off the bench and WVU got 12 from starting forward Esa Ahmad and 11 from starting guard Jevon Carter to improve to 11-1.

West Virginia shot 51.6 percent from the field for the game and forced 25 turnovers.

Northern Kentucky got 12 points from Carson Williams and 10 each from Lavone Holland II and Brennan Gillis.

Center Drew McDonald, the team's leading scorer averaging better than 17 points per game, failed to score.

"A hard-earned win," said Huggins. "They do a good job. They've done a great job going into places and winning. They've got nine wins." An announced crowd of 10,197 watched the game.

Notebook

- The 31-point win was the eighth time the Mountaineers have won . by 27 points or more at the WVU Coliseum so far in 2016-17.
- WVU improved to 3-0 all-time against Northern Kentucky with a 2-0 record in Morgantown.
- West Virginia is now 17-3 against current members of the Horizon League



Game #13

No. 11/12 West Virginia 92, Oklahoma State 75 Dec. 30, 2016 • Gallagher-Iba Arena

Stillwater. Okla.

			Total	3-Ptr		Re	boun	ds							
	Plaver		FG-FGA	FG-FGA	FT-FTA	Off	Def	Tot	PF	TP	A	то	Blk	Sti	Min
11	Adrian, Nathan	f	2-7	0-2	5-6	6	2	8	4	9	3	2	2	0	36
20	Watkins, Brandon	f	4-6	0-0	1-2	1	4	5	3	9	0	2	0	0	25
23	Ahmad, Esa	f	3-3	0-0	3-4	0	4	4	3	9	0	1	2	2	20
12	Carter, Jevon	g	5-10	2-4	3-3	0	3	3	4	15	6	1	0	4	24
04	Miles Jr., Daxter	9	9-14	1-2	3-5	1	1	2	4	22	3	0	1	1	24
00	Myers, Teyvon		1-5	0-2	1-2	0	0	0	3	3	4	3	0	0	19
12	Phillip, Tarik		1-6	0-3	2-2	0	3	3	3	4	8	2	1	0	31
15	West, Lamont		3-3	3-3	0-0	0	2	2	2	9	0	0	0	0	8
50	Konate, Sagaba		5-6	0-0	2-2	2	1	3	3	12	0	1	0	1	13
	Team					3	0	3							
	Totals		33-60	6-16	20-26	13	20	33	29	92	24	12	6	8	200
	FG % 1st Half: 16-31 51.6%	20	nd half: 17	-29 58 (me: :	22 60	5	5.0%						Deadhal
3	FG % 1st Half: 3-8 37.5%			-8 37.5		me:			7.5%						tebound
	FT % 1st Half: 6-9 66.7%	2r	nd half: 14	-17 82.	4% Gai	me: 3	20-26	7	6.9%						2,1
~	lahoma State 75 • 10-3. 0-1		- 40												
0	lanoina State 75 • 10-3, 0-1	DI		3-Ptr		-									
			Total	3-Ptr FG-FGA			boun							- 1	
	Player		IFG-FGA	IFG-FGA	IFI-FIA		Def	Tot	PF	TP	A	TO	Blk	Stl	Min
-															
21	Waters, Lindy	f	0-2	0-0	3-4	1	0	1	1	3	2	1	0	1	19
21 23	Waters, Lindy Hammonds, Leyton	f	7-12	3-7	0-0	1	0 4	1	1	3 17	2	1	0	0	32
21 23 14	Waters, Lindy Hammonds, Leyton N'Guessan, Lucas	f	7-12 1-1	3-7 0-0	0-0	1 3 0	0 4 1	1 7 1	1 2 3	3 17 2	2 0 0	1 0 0	0	0	32 5
21 23 14 01	Waters, Lindy Hammonds, Leyton N'Guessan, Lucas Evans, Jawun	f c g	7-12 1-1 3-9	3-7 0-0 0-2	0-0 0-0 9-14	1 3 0 1	0 4 1	1 7 1 2	1 2 3 3	3 17 2 15	2 0 0 11	1 0 0 5	0 0 0	0	32 5 32
21 23 14 01 13	Waters, Lindy Hammonds, Leyton N'Guessan, Lucas Evans, Jawun Forte, Phil	f	7-12 1-1 3-9 7-12	3-7 0-0 0-2 4-7	0-0 0-0 9-14 0-0	1 3 0 1	0 4 1 1 2	1 7 1 2 3	1 2 3 3 2	3 17 2 15 18	2 0 0 11 0	1 0 0 5 1	0 0 0 0 0	0 0 0 1	32 5 32 32
21 23 14 01 13 00	Waters, Lindy Hammonds, Leyton N'Guessan, Lucas Evans, Jawun Forte, Phil Averette, Brandon	f c g	7-12 1-1 3-9 7-12 0-2	3-7 0-0 0-2 4-7 0-0	0-0 0-0 9-14 0-0 0-0	1 3 0 1 1 0	0 4 1 1 2 1	1 7 1 2 3 1	1 2 3 3 2 2	3 17 2 15 18 0	2 0 11 0 1	1 0 0 5 1 2	0 0 0 0 0 0 0 0 0	0 0 1 0	32 5 32 32 13
21 23 14 01 13 00 04	Waters, Lindy Hammonds, Leyton N'Guessan, Lucas Evans, Jawun Forte, Phil Averette, Brandon Dziagwa, Thomas	f c g	7-12 1-1 3-9 7-12 0-2 0-2	3-7 0-0 0-2 4-7 0-0 0-1	0-0 0-0 9-14 0-0 0-0 0-0	1 3 0 1 1 0 0	0 4 1 2 1 0	1 7 1 2 3 1 0	1 2 3 2 2 0	3 17 2 15 18 0 0	2 0 11 0 1 0	1 0 5 1 2	0 0 0 0 0 0 0 0 0 0 0 0	00011000	32 5 32 32 13 3
21 23 14 01 13 00 04 12	Waters, Lindy Hammonds, Leyton N'Guessan, Lucas Evans, Jawun Forte, Phil Averette, Brandon Dziagwa, Thomas McGriff, Cameron	f c g	7-12 1-1 3-9 7-12 0-2 0-2 1-1	3-7 0-0 0-2 4-7 0-0 0-1 0-0	0-0 0-0 9-14 0-0 0-0 0-0 2-3	1 3 0 1 1 0 0 2	0 4 1 2 1 0 1	1 7 1 2 3 1 0 3	1 2 3 2 2 0 0	3 17 2 15 18 0 0 4	2 0 11 0 1 0 0	1 0 5 1 2 1 2	000000000000000000000000000000000000000	000110000000000000000000000000000000000	32 5 32 32 13 3 11
21 23 14 01 13 00 04 12 24	Waters, Lindy Hammonds, Leyton N'Guessan, Lucas Evans, Jawun Forte, Phil Averette, Brandon Dziagwa, Thomas McGriff, Cameron Dillard, Davon	f c g	7-12 1-1 3-9 7-12 0-2 0-2 1-1 0-1	3-7 0-0 0-2 4-7 0-0 0-1 0-0 0-1	0-0 0-0 9-14 0-0 0-0 0-0 2-3 0-2	1 3 0 1 1 0 0 2 0	0 4 1 2 1 0 1 1	1 7 1 2 3 1 0 3 1	1 2 3 2 2 0 0 0	3 17 2 15 18 0 0 4 0	2 0 11 0 1 0 0 0	1 0 5 1 2 1 2 1	000000000000000000000000000000000000000	0 0 1 0 0 0 0	32 5 32 32 13 3 11 4
21 23 14 01 13 00 04 12 24 30	Waters, Lindy Hammonds, Leyton N'Guessan, Lucas Evans, Jawun Forte, Phil Averette, Brandon Dziagwa, Thomas McGriff, Cameron Dillard, Davon Carroll, Jeffrey	f c g	7-12 1-1 3-9 7-12 0-2 0-2 1-1 0-1 3-7	3-7 0-0 0-2 4-7 0-0 0-1 0-0 0-1 0-1 0-1	0-0 0-0 9-14 0-0 0-0 0-0 2-3 0-2 3-6	1 3 0 1 1 0 0 2 0 3	0 4 1 2 1 0 1 1 3	1 7 1 2 3 1 0 3 1 6	1 2 3 2 2 0 0 0 3	3 17 15 18 0 0 4 0 9	2 0 11 0 1 0 0 0 0	1 0 5 1 2 1 2 1 5	0 0 0 0 0 0 0 0 0 0 1	000100000000000000000000000000000000000	32 5 32 32 13 3 11 4 28
21 23 14 01 13 00 04 12 24 30	Waters, Lindy Hammonds, Leyton NGuessan, Lucas Evans, Jawun Forte, Phil Averette, Brandon Dziagwa, Thomas McGriff, Cameron Dillard, Davon Carroll, Jeffrey Solomon, Mitchell	f c g	7-12 1-1 3-9 7-12 0-2 0-2 1-1 0-1	3-7 0-0 0-2 4-7 0-0 0-1 0-0 0-1	0-0 0-0 9-14 0-0 0-0 0-0 2-3 0-2	1 3 0 1 1 0 0 2 0 3 1	0 4 1 2 1 0 1 1 3 2	1 7 1 2 3 1 0 3 1 6 3	1 2 3 2 2 0 0 0	3 17 2 15 18 0 0 4 0	2 0 11 0 1 0 0 0	1 0 5 1 2 1 2 1 5 0	000000000000000000000000000000000000000	0 0 1 0 0 0 0	32 5 32 32 13 3 11 4
21 23 14 01 13 00 04 12 24 30	Waters, Lindy Hammonds, Leyton NGuessan, Lucas Evans, Jawun Forte, Phil Averette, Brandon Dziagwa, Thomas McGruff, Cameron Dillard, Davon Carroll, Jeffrey Solomon, Mitchell Team	f c g	7-12 1-1 3-9 7-12 0-2 0-2 1-1 0-1 3-7 2-4	3-7 0-0 0-2 4-7 0-0 0-1 0-0 0-1 0-1 0-1 0-0	0-0 0-0 9-14 0-0 0-0 0-0 2-3 0-2 3-6 3-4	1 3 0 1 1 0 2 0 3 1 2	0 4 1 2 1 0 1 1 3 2 2	1 7 1 2 3 1 0 3 1 6 3 4	1 2 3 2 2 0 0 0 3 4	3 17 2 15 18 0 0 4 0 9 7	2 0 11 0 1 0 0 0 0 1 0	1 0 5 1 2 1 2 1 5 0 1	0 0 0 0 0 0 0 0 1 2	000110000	32 5 32 13 3 11 4 28 21
21 23 14 01 13 00 04 12 24 30 41	Waters, Lindy Hammonds, Leyton NGuessan, Lucas Evans, Jawun Forte, Phil Averette, Brandon Dziagwa, Thomas McGriff, Cameron Dillard, Davon Carroll, Jeffrey Solomon, Mitchell	f c g	7-12 1-1 3-9 7-12 0-2 0-2 1-1 0-1 3-7	3-7 0-0 0-2 4-7 0-0 0-1 0-0 0-1 0-1 0-1	0-0 0-0 9-14 0-0 0-0 0-0 2-3 0-2 3-6	1 3 0 1 1 0 0 2 0 3 1	0 4 1 2 1 0 1 1 3 2	1 7 1 2 3 1 0 3 1 6 3	1 2 3 2 2 0 0 0 3 4	3 17 15 18 0 0 4 0 9	2 0 11 0 1 0 0 0 0 1 0	1 0 5 1 2 1 2 1 5 0	0 0 0 0 0 0 0 0 0 0 1	0 0 1 0 0 0 1 0	32 5 32 13 3 11 4 28 21
21 23 14 01 13 00 04 12 24 30 41	Waters, Lindy Harmonds, Leyton N'Guessan, Lucas Evans, Jawun Fonte, Phil Diziagwa, Thomas McGrift, Cameron Dillard, Davon Carroll, Jeffrey Solomon, Mitchell Team Totals Fő % tst Hait: 11:27 40.7%	f c g g	7-12 1-1 3-9 7-12 0-2 0-2 1-1 0-1 3-7 2-4 24-53 ad halt: 13	3-7 0-0 0-2 4-7 0-0 0-1 0-1 0-1 0-1 0-1 0-0 7-19	0-0 0-0 9-14 0-0 0-0 0-0 2-3 0-2 3-6 3-4 20-33 ^{3%} Gai	1 3 0 1 1 1 0 0 2 0 3 1 2 14 me:	0 4 1 1 2 1 0 1 1 3 2 2 18 224-53	1 7 1 2 3 1 0 3 1 6 3 1 6 3 4 32 4	1 2 3 2 2 0 0 0 3 4 20 5.3%	3 17 2 15 18 0 0 4 0 9 7	2 0 11 0 1 0 0 0 0 1 0	1 0 5 1 2 1 2 1 5 0 1	0 0 0 0 0 0 0 0 1 2	000100000000000000000000000000000000000	32 5 32 13 3 11 4 28 21 200 Deadbal
21 23 14 01 13 00 04 12 24 30 41	Waters, Lindy Hammonds, Leyton NGuessan, Lucas Evans, Jawun Forte, Phil Averette, Brandon Dziagwa, Thomas McGriff, Gameron Dilard, Davon Carroll, Jeffrey Solomon, Michell Team Totals FG % ts Halt. 1:27 40.7%	f c g g g 2r 2r 2r	7-12 1-1 3-9 7-12 0-2 0-2 1-1 0-1 3-7 2-4 24-53 ad half: 13 ad half: 13	3-7 0-0 0-2 4-7 0-0 0-1 0-1 0-1 0-1 0-1 0-1 0-1 0-0 7-19	0-0 0-0 9-14 0-0 0-0 2-3 0-2 3-6 3-4 20-33 % Gai	1 3 0 1 1 1 0 0 2 0 3 1 2 0 3 1 2 14 me: me:	0 4 1 1 2 1 0 1 1 3 2 2 18 24-53 7-19	1 7 1 2 3 1 0 3 1 6 3 1 6 3 1 4 32 4 32	1 2 3 2 2 0 0 0 3 4 20 5.3% 6.8%	3 17 2 15 18 0 0 4 0 9 7	2 0 11 0 1 0 0 0 0 1 0	1 0 5 1 2 1 2 1 5 0 1	0 0 0 0 0 0 0 0 1 2	000100000000000000000000000000000000000	32 5 32 13 3 11 4 28 21 200 Deadbal tebound
21 23 14 01 13 00 04 12 24 30 41	Waters, Lindy Harmonds, Leyton N'Guessan, Lucas Evans, Jawun Fonte, Phil Diziagwa, Thomas McGrift, Cameron Dillard, Davon Carroll, Jeffrey Solomon, Mitchell Team Totals Fő % tst Hait: 11:27 40.7%	f c g g g 2r 2r 2r	7-12 1-1 3-9 7-12 0-2 0-2 1-1 0-1 3-7 2-4 24-53 ad halt: 13	3-7 0-0 0-2 4-7 0-0 0-1 0-1 0-1 0-1 0-1 0-1 0-0 7-19 -26 50.0	0-0 0-0 9-14 0-0 0-0 2-3 0-2 3-6 3-4 20-33 % Gai	1 3 0 1 1 1 0 0 2 0 3 1 2 14 me:	0 4 1 1 2 1 0 1 1 3 2 2 18 24-53 7-19	1 7 1 2 3 1 0 3 1 6 3 1 6 3 1 4 32 4 32	1 2 3 2 2 0 0 0 3 4 20 5.3%	3 17 2 15 18 0 0 4 0 9 7	2 0 11 0 1 0 0 0 0 1 0	1 0 5 1 2 1 2 1 5 0 1	0 0 0 0 0 0 0 0 1 2	000100000000000000000000000000000000000	32 5 32 13 3 11 4 28 21 200 Deadbal
21 23 14 01 13 00 04 12 24 30 41	Waters, Lindy Harmonds, Leyton NGuessan, Lucas Evans, Jawun Forte, Phil Averetite, Brandon Dziagwa, Thomas Mödriff, Cameron Dillard, Davon Carroll, Jeffrey Solemon, Mitchell Team Totals F6 % tst Hait: 1:27 F6 % tst Hait: 2:4 2:50% F7 % tst Hait: 2:4 2:57% F7 % tst Hait: 2:50 cheos no Daily, Dami	f c g g g 2r 2r 2r 2r 2r 2r 2r	7-12 1-1 3-9 7-12 0-2 0-2 1-1 0-1 0-1 3-7 2-4 24-53 ad half: 15 ad half: 16 Seorge	3-7 0-0 0-2 4-7 0-0 0-1 0-1 0-1 0-1 0-1 0-1 0-1 0-0 7-19 1-26 50.0 -11 45.5 -26 61.5	0-0 0-0 9-14 0-0 0-0 2-3 0-2 3-6 3-4 20-33 % Gai	1 3 0 1 1 1 0 0 2 0 3 1 2 0 3 1 2 14 me: me:	0 4 1 1 2 1 0 1 1 3 2 2 18 24-53 7-19	1 7 1 2 3 1 0 3 1 6 3 1 6 3 1 4 32 4 32	1 2 3 2 2 0 0 0 3 4 20 5.3% 6.8%	3 17 2 15 18 0 0 4 0 9 7	2 0 11 0 1 0 0 0 0 1 0	1 0 5 1 2 1 2 1 5 0 1	0 0 0 0 0 0 0 0 1 2	000100000000000000000000000000000000000	32 5 32 13 3 11 4 28 21 200 Deadbal tebound
21 23 14 01 13 00 04 12 24 30 41 30 41	Waters, Lindy Hammonds, Leyton NGuessan, Lucas Evans, Jawun Forte, Phil Averette, Brandon Dziagwa, Thomas MGGriff, Cameron Dillard, Davon Carroll, Jeffrey Solemon, Mitchell Team Totals För % ts1Hat: 1:27 För % ts1Hat: 2:4 25 % ts1Hat: 7:5 Liak: DeRoson, Doily, Dame	f c g g g 2r 2r 2r 2r 2r 2r 2r	7-12 1-1 3-9 7-12 0-2 0-2 1-1 0-1 0-1 3-7 2-4 24-53 ad half: 15 ad half: 16 Seorge	3-7 0-0 0-2 4-7 0-0 0-1 0-1 0-1 0-1 0-1 0-1 0-1 0-0 7-19 1-26 50.0 -11 45.5 -26 61.5	0-0 0-0 9-14 0-0 0-0 2-3 0-2 3-6 3-4 20-33 % Gai	1 3 0 1 1 1 0 0 2 0 3 1 2 0 3 1 2 14 me: me:	0 4 1 1 2 1 0 1 1 3 2 2 18 24-53 7-19	1 7 1 2 3 1 0 3 1 6 3 1 6 3 1 4 32 4 32	1 2 3 2 2 0 0 0 3 4 20 5.3% 6.8%	3 17 2 15 18 0 0 4 0 9 7	2 0 11 0 1 0 0 0 0 1 0	1 0 5 1 2 1 2 1 5 0 1	0 0 0 0 0 0 0 0 1 2	000100000000000000000000000000000000000	32 5 32 13 3 11 4 28 21 200 Deadbal tebound
21 23 14 01 13 00 04 12 24 30 41 30 41	Waters, Lindy Harmonds, Leyton NGuessan, Lucas Evans, Jawun Forte, Phil Averetite, Brandon Dziagwa, Thomas Mödriff, Cameron Dillard, Davon Carroll, Jeffrey Solemon, Mitchell Team Totals F6 % tst Hait: 1:27 F6 % tst Hait: 2:4 2:50% F7 % tst Hait: 2:4 2:57% F7 % tst Hait: 2:50 cheos no Daily, Dami	f c g g g 2r 2r 2r 2r 2r 2r 2r	7-12 1-1 3-9 7-12 0-2 0-2 1-1 0-1 0-1 3-7 2-4 24-53 ad half: 15 ad half: 16 Seorge	3-7 0-0 0-2 4-7 0-0 0-1 0-1 0-1 0-1 0-1 0-1 0-1 0-0 7-19 1-26 50.0 -11 45.5 -26 61.5	0-0 0-0 9-14 0-0 0-0 2-3 0-2 3-6 3-4 20-33 % Gai	1 3 0 1 1 1 0 0 2 0 3 1 2 0 3 1 2 14 me: me:	0 4 1 1 2 1 0 1 1 3 2 2 18 24-53 7-19	1 7 1 2 3 1 0 3 1 6 3 1 6 3 1 4 32 4 32	1 2 3 2 2 0 0 0 3 4 20 5.3% 6.8%	3 17 2 15 18 0 0 4 0 9 7	2 0 11 0 1 0 0 0 0 1 0	1 0 5 1 2 1 2 1 5 0 1	0 0 0 0 0 0 0 0 1 2	000100000000000000000000000000000000000	32 5 32 13 3 11 4 28 21 200 Deadbal tebound
21 23 14 01 13 00 04 12 24 30 41 24 30 41	Waters, Lindy Harmmonds, Leyton NGuessan, Lucas Evans, Jawun Forte, Phil Averette, Brandon Dziagwa, Thomas McGriff, Cameron Dillard, Davon Carnoll, Jeffrey Solomon, Mitchell Totals F0% 1st Hat: 11.27 F0% 1st Hat: 12.4 20.500 cb/stable F1% 1st Hat: 24.7 F1% 1st Hat: 24.7 Schoras, Dan Dab, Dan Chay, Dan Marken Inducer 13811	f c g g g 2r 2r 2r 2r 2r 0n G 0klał	7-12 1-1 3-9 7-12 0-2 1-1 0-1 3-7 2-4 24-53 ad half: 13 do half: 5 ad half: 15 Seorge soma State	3-7 0-0 0-2 4-7 0-0 0-1 0-0 0-1 0-1 0-0 0-1 0-1 0-0 7-19 1-26 50.1 11 45.5 -26 61.3	0-0 0-0 9-14 0-0 0-0 2-3 0-2 3-6 3-4 20-33 % Gai	1 3 0 1 1 1 0 0 2 0 3 1 2 0 3 1 2 14 me: me:	0 4 1 1 2 1 0 1 1 3 2 2 18 24-53 7-19	1 7 1 2 3 1 0 3 1 6 3 1 6 3 1 4 32 4 32	1 2 3 2 2 0 0 0 3 4 20 5.3% 6.8% 0.6%	3 17 2 15 18 0 0 4 0 9 7 75	2 0 11 0 1 0 0 0 1 0 15	1 0 5 1 2 1 2 1 2 1 2 1 5 0 1 19	000000000000000000000000000000000000000	0 0 0 1 0 0 0 0 1 0 0 0 1 0 0 0 3	32 5 32 13 3 11 4 28 21 200 Deadball tebound
21 23 14 01 13 00 04 12 24 30 41 24 30 41 30 0ffi Tec Sco	Waters, Lindy Hammonds, Leyton NGuessan, Lucas Evans, Jawun Forte, Phil Averette, Brandon Dziagwa, Thomas MGolff, Cameron Dillard, Davon Carroli, Jeffrey Solemon, Mitchell Total För (Fristarkat För (Starthat) Dillard, Davon Grög (Fristarkat För (Starthat) Dillard, Davon Totals För (Starthat) För (Starthat) Dillard, Davon Totals För (Starthat) Dillard, Davon Constantiations Poils (Starthat) Dillard, Davon Dillard, Davon Dillard, Davon Dillard, Davon Dillard, Davon Solemon, Mitchell Totals Dillard, Davon Dillard, Davon Solemon, Davon Dillard, Davon Dillard, Davon Dillard, Davon	f c g g g 2r 2r 2r 2r 2r 2r 2r	7-12 1-1 3-9 7-12 0-2 0-2 1-1 0-1 3-7 2-4 24-53 ad half: 15 ad half: 16 Seorge soma State	3-7 0-0 0-2 4-7 0-0 0-1 0-1 0-1 0-1 0-1 0-1 0-1 0-0 7-19 -26 50.0 -11 45.5 -26 61.5	0-0 0-0 9-14 0-0 0-0 2-3 0-2 3-6 3-4 20-33 % Gai	1 3 0 1 1 1 0 0 2 0 3 1 2 0 3 1 2 14 me: me:	0 4 1 1 2 1 0 1 1 3 2 2 18 24-53 7-19	1 7 1 2 3 1 0 3 1 6 3 4 32 4 3 6	1 2 3 2 2 0 0 0 3 4 20 5.3% 6.8%	3 17 2 15 18 0 0 4 0 9 7	2 0 0 11 0 0 0 0 1 0 0 0 1 5	1 0 5 1 2 1 2 1 5 0 1	0 0 0 0 0 0 0 0 0 0 0 0 0 0 0 0 0 0 0	0 0 0 1 0 0 0 0 0 0 0 0 0 0 0 0 0 0 0 0	32 5 32 13 3 11 4 28 21 200 Deadball tebound

ast FG - WVU 2nd-00:18, OSU 2nd-00: argest lead - WVU by 22 2nd-02:45, OS		1st-18:	42.			re tied - d chang	1 time. jed - 1 tim
Oklahoma State	28	47	75	WVU OSU	50 30	26 13	11

Recap

Eleventh ranked West Virginia nearly led wire to wire in depositing Oklahoma State, 92-75, at sold-out Gallagher-Iba Arena in Stillwater, Oklahoma

It was the Big 12 opener for both teams.

With the exception Lucas NGuessan's dunk to begin the game. Oklahoma State spent the rest of the day simply trying to get the ball in bounds and across the midcourt line against "Press Virginia," which made eight steals and forced 19 turnovers that translated into 26 points.

This game's outcome was more a matter of some stellar outside shooting from guards Daxter Miles Jr. and Jevon Carter against Oklahoma State's more highly touted backcourt of Jawun Evans and Phil Forte

Miles' game-high 22 came on nine of 14 shooting, while Carter's 15 was the result of converting five out of 10 from the floor.

Forte led Oklahoma State with 18

Freshman forward Sagaba Konate came off the bench to contribute a season-high 12 points after taking junior Elijah Macon's spot in the rotation. Macon was a late scratch after suffering a knee injury in

the win against Northern Kentucky. Brandon Watkins earned his second straight start and contributed nine points and five rebounds.

Three other players - Nathan Adrian, Esa Ahmad and Lamont West - added nine points each as West Virginia shot a sizzling 55 percent from the floor.

The Mountaineers were also fairly accurate from the free throw line, converting a better-than-usual 76.9 percent from the charity stripe.

Following a Leyton Hammonds basket that reduced West Virginia's lead to 10-7, the Miles took control of the game with three straight layups to make it 16-7. Jevon Carter was fouled by Evans attempting a 3, and his three free throws expanded West Virginia's lead to 12, 19-7.

The margin mushroomed to 16 on a Konate stuff with 2:14 remaining before the Mountaineers settled for a 13-point advantage at the break.

On three occasions, Oklahoma State reduced its deficit to eight but each time West Virginia had answers.

The big response came following two Evans free throws when West Virginia scored seven straight points to push the margin back to 15. Another 3 from West with 12:03 remaining got the margin to 18, 61-43, which is about where it remained until Miles' driving layup with 4:21 left in the game made it 82-61. West Virginia.

Some late 3s from Forte kept the margin under 20.

Notebook

- The Mountaineers have now won five straight against the Cowboys dating back to the 2014-15 season.
- WVU has won its last four Big 12 openers, all on the road.

Game #14

Texas Tech 77, No. 7/7 West Virginia 76 OT

Jan. 3, 2017 • United Supermarkets Arena

Lubbock. Texas

				Total	3-Ptr		Re	boun	ds							
88	Player			FG-FGA	FG-FGA	FT-FTA	Off	Def	Tot	PF	TP	Α	то	Blk	Stl	Min
11	Adrian, Nathan		f	3-8	1-4	3-4	3	3	6	3	10	3	1	0	1	40
20	Watkins, Brandon		f	4-4	0-0	0-0	1	2	3	3	8	0	2	0	0	15
23	Ahmad, Esa		f	5-7	1-1	2-5	3	3	6	4	13	1	1	1	2	30
02	Carter, Jevon		g	4-12	0-5	3-4	2	2	4	3	11	6	1	0	4	40
04	Miles Jr., Daxter		g	2-5	0-2	0-2	1	2	3	4	4	1	1	0	1	31
00	Myers, Teyvon			2-8	1-2	0-0	0	0	0	0	5	3	0	0	1	14
12	Phillip, Tarik			2-5	2-3	3-6	0	1	1	4	9	0	3	2	0	24
15	West, Lamont			3-6	2-4	2-2	1	2	3	2	10	0	1	0	0	16
45	Macon, Elijah			0-0	0-0	0-0	0	1	1	1	0	1	3	0	0	4
50	Konate, Sagaba			3-4	0-0	0-1	1	3	4	2	6	0	0	0	0	11
	Team						0	1	1				1			
	Totals			28-59	7-21	13-24	12	20	32	26	76	15	14	3	9	225
	FG % 1st Half: 16-34	47.1%			-21 52		1-4		25.09		Game:	28-		47.5%		Deadball
	FG % 1st Half: 3-13	23.1%			-6 50.		1-2		50.09		Game:	7-2		33.3%		tebounds
	FT % 1st Half: 2-4	50.0%	2r	nd half: 5	i-8 62.	5% OT:	6-1	2	50.09	6	Game:	13-	24	54.2%	5	10

			Iotai	3-Ptr		. Ke	DOUL	as							
22	Player		FG-FGA	FG-FGA	FT-FTA	Off	Def	Tot	PF	TP	Α	TO	Blk	Stl	Min
11	Smith, Zach	f	5-7	0-2	5-10	4	3	7	3	15	4	4	2	0	42
21	Livingston, Anthon	y f	5-11	2-5	0-0	0	2	2	4	12	1	1	0	0	36
02	Thomas, Devon	g	2-6	0-0	1-2	0	3	3	1	5	3	1	1	0	40
05	Gray, Justin	g	4-4	0-0	1-2	0	1	1	5	9	0	1	0	0	18
12	Evans, Keenan	g	3-6	1-1	5-6	0	2	2	5	12	2	3	0	1	20
04	Millinghaus, Shade	all	2-6	1-2	1-2	0	2	2	1	6	1	1	0	0	19
10	Stevenson, Niem		3-8	2-2	5-6	2	6	8	1	13	4	0	1	0	27
15	Ross, Aaron		1-1	1-1	2-2	0	0	0	3	5	1	0	0	0	11
22	Brandsma, Thoma	s	0-0	0-0	0-0	0	0	0	0	0	0	0	0	0	2
34	Temple, Matthew		0-0	0-0	0-0	1	0	1	2	0	0	1	0	0	10
	Team					1	2	3				1			
_	Totals		25-49	7-13	20-30	8	21	29	25	77	16	13	4	1	225
	FG % 1st Half: 11-21			1-22 50.		3-6		50.0		Game:			51.0%		Deadba
3	FG % 1st Half: 3-6	50.0% 21	nd half: 2	2-5 40.	0% OT:	2-2	2 1	00.09	%	Game:	7-1	3	53.8%	6 F	tebound
	FT % 1st Half: 9-12	75.0% 21	nd half: 9	-16 56.	3% OT:	2-2	2 1	00.09	%	Game:	20-	30	66.7%	ò	5
Offic	ials: John Higgins, Kipp	Kissinger, Jet	Hartness												

Score by periods	1st	2nd	OT	Total		In	Off
West Virginia	37	30	9	76	Points	Paint	T/O
Texas Tech	34	33	10	77	WVU TTU	32 26	17 14
Last FG - WVU OT-00:33, TTU OT-00: Largest lead - WVU by 7 2nd-17:13, TT WVU led for 17:58. TTU led for 19:51. 0	U by 6 2			0.			ore tied id char

Recap

Anthony Livingston's 3-point field goal with six seconds left lifted Texas Tech to a 77-76 overtime victory over seventh-ranked West Virginia at United Supermarkets Arena in Lubbock. Texas.

West Virginia (12-2, 1-1) had trouble stopping Tech's dribble penetration and was also victimized by fouls, the Mountaineers sending the Red Raiders to the free throw line 30 times where they made 20. Meanwhile, WVU didn't help itself when it got to the foul line, West

Virginia converting just 13 out of 24 for 54.2 percent.

West Virginia's full-court pressure defense turned Tech over just 13 times - one fewer than the Mountaineers' 14 for the game.

The Red Raiders shot 51 percent from the field, including 53.8 percent from 3-point distance.

There were 21 lead changes with the game's biggest lead being seven points - that by West Virginia with 17:13 to go when Daxter Miles Jr. converted a driving layup off a feed from Nathan Adrian. But Texas Tech erased that within a span of five minutes when the Mountaineers went ice cold from the floor.

Texas Tech's scoreless spell came near the end of regulation after Justin Gray's layup with 2:20 left put the Red Raiders ahead by five.

Lamont West's two free throws reduced Tech's lead to three, and then Adrian banged in a 3 with seven seconds left to tie the game at 67.

Shadell Millinghaus tried to win it for Tech in regulation but his 3 was off the mark just ahead of the horn.

In overtime, missed free throws by Tarik Phillip, Miles Jr., Esa Ahmad and Adrian - six in all - kept Tech in position to get the upset.

Two Jevon Carter free throws pushed West Virginia's lead to three. 70-67, but two at the other end by Aaron Ross and then a turnaround jumper by Smith gave the lead back to Texas Tech, 71-70.

Ahmad followed with his two misses at the line before Phillip was able to get two to go down with 2:15 left, putting WVU back ahead, 72-71.

Stevenson answered with a 3 - his second - to make it 74-72. Then, Adrian could only get one of two to go down from the line before Phillip followed a Devon Thomas miss with a 3 to put West Virginia ahead, 76-74, with 33 seconds remaining

The Red Raiders came down and worked to get into position for a late shot, with Livingston taking it off a feed from Stevenson.

Carter had a chance to win the game for West Virginia at the other end but he couldn't get his 3 to go down with one second left.

Notebook

It is the first regular season win for the Red Raiders over the Mountaineers since they joined the Big 12 in 2012. Tech's only victory against West Virginia since then came in the first round of the 2013 Big 12 tournament when WVU finished 13-19.

Game #15

No. 7/7 West Virginia 82. TCU 70 Jan. 7, 2017 • WVU Coliseum

Moraantown, W.Va.

			Total	3-Ptr		Re	houn	ds							
12	Plaver			IFG-FGA	CT.CTA			Tot	PF	TP	^	то	Blk	Stl	Min
10	Brodziansky, Vlad	1	5-6	0-0	4-4	4	2	6	2	14	1	0	0	0	26
16	Miller, JD	f	0-1	0-0	0-0	0	1	1	0	0	0	1	0	0	7
00	Fisher, Javlen	9	3-5	2-2	0-0	1	3	4	1	8	4	6	0	1	31
26	Robinson, Alex	9	3-9	2-2	9-11	0	2	2	3	17	2	5	0	2	33
34	Williams, Kenrich	9	3-14	0-4	0-1	3	4	7	2	6	1	1	0	1	34
01	Bane, Desmond	a	3-7	0-2	2-3	0	4	4	2	8	1	0	0	0	22
02	Williams, Michael		2-3	1-1	2-2	0	0	0	0	7	1	3	0	1	15
11	Parrish, Brandon		3-5	0-1	0-0	1	3	4	0	6	3	0	0	0	18
32	Shepherd, Karviar		2-2	0-0	0-0	0	0	0	2	4	1	2	0	0	13
32	Washburn, Chris		0-0	0-0	0-0	0	0	0	2	0	0	0	0	0	1
33	Team		0-0	0.0	0-0	2	3	5	1		0	0	0	0	
_	Totals		24-52	5-14	17-21	11	22	33	15	70	14	18	0	5	200
	FG % 1st Half: 1-6 16	7% 2		I-28 50. I-8 50. I-12 83.	0% Gar	me: me: me:	5-14	35	3.2% 5.7% 1.0%						Deadb tebour 3
We	est Virginia 82 • 13-2/2-	1													
			Total	3-Ptr			boun								
22	Player		FG-FGA	FG-FGA	FT-FTA			Tot		TP		TO	Blk	Stl	Min
11	Adrian, Nathan	f	1-6	0-2	2-3	3	6	9	2	4	5	1	0	2	34
20	Watkins, Brandon	f	4-5	0-0	0-1	1	0	1	3	8	1	0	2	1	18
23	Ahmad, Esa	f	7-11	0-0	2-2	2	3	5	3	16	2	2	0	2	29
02	Carter, Jevon	9	5-12	3-7	0-0	0	2	2	2	13	5	2	0	0	29
04	Miles Jr., Daxter	9	9-19	3-8	1-2	5	2	7	1	22	2	0	0	1	28
00	Myers, Teyvon		0-2	0-0	0-0	1	1	2	1	0	1	1	0	0	8
12	Phillip, Tarik		1-6	0-3	1-2	0	0	0	2	3	6	0	0	2	27
15	West, Lamont		1-4	1-3	0-0	1	0	1	2	3	0	1	0	0	5
45	Macon, Elijah		0-0	0-0	0-0	0	0	0	2	0	0	1	0	0	7
	Konate, Sagaba		5-7	0-0	3-4	6	2	8	0	13	1	1	3	0	15
50															
50	Team					1	2	3							
50			33-72	7-23	9-14	1 20	2 18	3 38	18	82	23	9	5	8	200
	Team Totals FG % 1st Half: 15-34 44 FG % 1st Half: 3-10 30	0% 2	nd half: 18 nd half: 4	7-23 3-38 47. -13 30. 3-5 60.	4% Gai 8% Gai	20 ne: : ne:	18	38 45 30	18 5.8% 0.4% 1.3%	82	23	9	5		Deadb
3 Offic Ted	Team Totals FG % 1st Half: 15-34 44 FG % 1st Half: 3-10 30	0% 21 7% 21 d, Marqui	nd half: 18 nd half: 4 nd half: 3 es Pettigrev	3-38 47. -13 30. 3-5 60.	4% Gai 8% Gai	20 ne: : ne:	18 33-72 7-23	38 45 30	5.8%).4%	82	23	9	5		Deadb
3 Offic Ted Atte	Team Totals FG % 1st Half: 15-34 44 FG % 1st Half: 3-10 30 FT % 1st Half: 6-9 66 cials: Ray Natill, Rick Crawfor nical totals: TCU-TEAM. Were	0% 21 7% 21 d, Marqui	nd half: 18 nd half: 4 nd half: 3 es Pettigrev -None.	3-38 47. -13 30. 3-5 60.	4% Gai 8% Gai	20 ne: : ne:	18 33-72 7-23 9-14	38 45 30 64	5.8% 0.4% 1.3% In	0	ff	9 2nd	Fa	F	Deadt tebou 2
3 Offic Ted Atte	Team Totals FG % 1st Half: 15-34 44 FG % 1st Half: 3-10 30 St T % 1st Half: 6-9 66 jals: Ray Natil, Rick Crawforthrical four: TCU-TEAM. We ndance: 12568 12568 ore by periods 56	0% 2i 7% 2i d, Marqui tt Virginia	nd half: 18 nd half: 4 nd half: 3 es Pettigrev -None. 2nd T	3-38 47. -13 30. 3-5 60. V	4% Gai 8% Gai	20 ne: : ne:	18 33-72 7-23	38 45 30 64	5.8%).4% 1.3%		ff (-	Fa	F	Deadt

West Virginia	39 43	82	WVU	44	28	19
Last FG - TCU OT-00:01, WVU OT-00:07 Largest lead - TCU None, WVU by 15 2n TCU led for 00:00. WVU led for 42:29. Gr	d-02:15.	or 02:22.			ore tied - ad change	2 times. sd - 0 times.

Recap

Daxter Miles Jr. scored 22 points and Jevon Carter banged in three critical 3s during a key stretch late in the second half to lead seventhranked West Virginia to an 82-70 victory over TCU inside the WVU Coliseum

In a battle of two 12-2 teams both looking to go 2-1 in Big 12 play. the game boiled down to the final 9:47 when West Virginia outscored the Horned Frogs 25-13.

TCU, which trailed by as many as 13 points in the first half, and then again by 11 with 13:12 remaining, used a 15-4 run to tie the game at 57 following a Desmond Bane layup with 9:47 to go.

But Miles answered with a layup and Sagaba Konate followed with a traditional three-point play when he was fouled by Vlad Brodziansky while scoring near the basket. Konate's free throw pushed West Virginia's advantage to 62-57.

Then three minutes later, Carter took control of the game with the Mountaineers leading by just four.

Following a missed jumper by TCU's Alex Robinson, Carter came down on the other end and drilled a 3 from the top of the key. The next time down the floor, following a basket by Bane, Carter drained another. This one put WVU ahead by eight, 71-63.

His third came with 2:52 left to put the Mountaineers ahead by nine, 74-65. Konate followed with another lay in and then a steal by Nathan Adrian led to Miles' 3 from the corner to make it a 15-point game with two minutes to go.

West Virginia (13-2, 2-1) used an 18-9 run over the remaining six minutes by holding the Horned Frogs to just three field goals during that stretch of time.

Overall, TCU committed 18 miscues leading to 28 West Virginia points - a deciding factor in the game.

Esa Ahmad added 16 points on seven of 11 shooting, while Carter and Konate contributed 13 points each. For Konate, who also grabbed eight rebounds coming off the bench, it was a season high in scoring for him.

Adrian, despite scoring just four points, was also a big contributor in the victory by grabbing a game-high nine rebounds, handing out five assists and making two steals. He played a team high 34 minutes.

Robinson led TCU with 17 points on three of nine shooting. Brodziansky added 14 on five-of-six shooting.

(Y) @WVUHoops #HailWV

Overall, the Horned Frogs made 46.2 percent from the floor and were 17-of-21 from the free throw line - attempting seven more free throws and making eight more than the Mountaineers (nine of 14). An announced crowd of 12.568 watched the game.

Notebook

WVU improved to 10-0 all-time against TCU, including a 5-0 record against the Horned Frogs in Morgantown.



@WVUHoops



2016-17 Mountaineer Basketball West Virginia Combined Team Statistics (as of Jan 09, 2017) All games



RECORD:	OVERALL	HOME	AWAY	NEUTRAL
ALL GAMES	13-2	9-0	2-1	2-1
CONFERENCE	2-1	1-0	1-1	0-0
NON-CONFERENCE	11-1	8-0	1-0	2-1

					Total		3-Point		F-Throw		Rebounds											
##	Player	gp-gs	min	avg	fg-fga	fg%	3fg-fga	3fg%	ft-fta	ft%	off	def	tot	avg	pf	dq	а	to	blk	stl	pts	avg
23	Ahmad, Esa	15-15	353	23.5	70-127	.551	7-18	.389	46-71	.648	32	41	73	4.9	30	0	23	20	8	21	193	12.9
04	Miles Jr., Daxter	12-9	236	19.7	50-93	.538	19-42	.452	14-27	.519	14	12	26	2.2	27	0	22	7	2	19	133	11.1
02	Carter, Jevon	15-15	415	27.7	54-123	.439	20-63	.317	29-37	.784	8	42	50	3.3	30	0	70	23	5	47	157	10.5
11	Adrian, Nathan	15-15	421	28.1	50-125	.400	9-44	.205	40-53	.755	52	46	98	6.5	27	0	54	16	3	19	149	9.9
12	Phillip, Tarik	15-6	329	21.9	44-94	.468	14-38	.368	19-35	.543	6	34	40	2.7	26	0	48	19	3	26	121	8.1
00	Myers, Teyvon	15-0	237	15.8	42-95	.442	9-18	.500	25-32	.781	8	13	21	1.4	22	0	22	16	1	12	118	7.9
20	Watkins, Brandon	14-4	216	15.4	46-68	.676	0-0	.000	15-31	.484	22	38	60	4.3	25	0	5	10	13	11	107	7.6
15	West, Lamont	15-0	162	10.8	32-71	.451	15-39	.385	24-31	.774	14	19	33	2.2	26	0	10	6	5	6	103	6.9
50	Konate, Sagaba	15-1	153	10.2	34-59	.576	0-0	.000	16-28	.571	21	25	46	3.1	23	0	5	13	23	7	84	5.6
45	Macon, Elijah	13-10	151	11.6	21-41	.512	0-0	.000	17-29	.586	16	20	36	2.8	20	0	6	11	3	4	59	4.5
03	Bolden, James	10-0	95	9.5	15-34	.441	10-25	.400	3-6	.500	5	9	14	1.4	11	0	4	5	1	5	43	4.3
25	Bender, Maciej	10-0	81	8.1	10-22	.455	1-4	.250	9-16	.563	8	11	19	1.9	9	0	4	3	4	1	30	3.0
14	Harler, Chase	10-0	81	8.1	8-25	.320	4-10	.400	3-7	.429	1	5	6	0.6	9	0	7	3	0	6	23	2.3
13	Long, James	10-0	67	6.7	7-18	.389	6-14	.429	2-3	.667	1	2	3	0.3	7	0	3	2	0	8	22	2.2
21	Routt, Logan	9-0	28	3.1	3-4	.750	0-0	.000	4-6	.667	7	4	11	1.2	6	0	1	2	3	0	10	1.1
	Team										25	18	43		2			4				
	Total	15	3025		486-999	.486	114-315	.362	266-412	.646	240	339	579	38.6	300	0	284	160	74	192	1352	90.1
	Opponents	15	3025		312-773	.404	92-287	.321	205-313	.655	177	342	519	34.6	340	12	178	365	49	67	921	61.4

TEAM STATISTICS	WVU	OPP		Date	Opponent		Score	Att.
SCORING	1352	921	_	11/11/16	MOUNT ST. MARY'S	W	87-59	10510
Points per game	90.1	61.4		11/14/16	MISSISSIPPI VALLEY STATE	W	107-66	7807
Scoring margin	+28.7	-	4	11/20/16	NEW HAMPSHIRE	W	100-41	8842
FIELD GOALS-ATT	486-999	312-773	^	11/24/16	vs Illinois	W	89-57	2451
Field goal pct	.486	.404	^	11/25/16	vs Temple	L	77-81	3713
3 POINT FG-ATT	114-315	92-287	4	11/28/16	MANHATTAN	W	108-61	8190
3-point FG pct	.362	.321		12/03/16	at Virginia	W	66-57	14623
3-pt FG made per game	7.6	6.1	ŧ	# 12/07/16	vs Western Carolina	W	90-37	8384
FREE THROWS-ATT	266-412	205-313		12/10/16	VMI	W	90-55	9023
Free throw pct	.646	.655		12/17/16	UMKC	W	112-67	8800
F-Throws made per game	17.7	13.7		12/20/16	RADFORD	W	84-57	8311
REBOUNDS	579	519		12/23/16	NORTHERN KENTUCKY	W	92-61	10197
Rebounds per game	38.6	34.6	*	12/30/16	at Oklahoma State	W	92-75	13611
Rebounding margin	+4.0	-	*	01/03/17	at Texas Tech	Lot	76-77	10013
ASSISTS	284	178	*	01/07/17	TCU	W	82-70	12568
Assists per game	18.9	11.9						
TURNOVERS	160	365	+	+ NIT Season	Tip-Off, Morgantown, W.Va.			
Turnovers per game	10.7	24.3			Tip-Off, Brooklyn, N.Y.			
Turnover margin	+13.7	-		# Charleston, \	1 3			
Assist/turnover ratio	1.8	0.5	×	= Conference	e game			
STEALS	192	67			5			
Steals per game	12.8	4.5						
BLOCKS	74	49						
Blocks per game	4.9	3.3						
ATTENDANČE	84248	52795						

Home games-Avg/G Neutral site-Avg/Gar			9-936	1 3-127 - 3-48
Score by Periods	1st	2nd	ОТ	Totals
West Virginia	656	687	9	1352
Opponents	400	511	10	921



2016-17 Mountaineer Basketball West Virginia Combined Team Statistics (as of Jan 09, 2017) **Conference games**



RECORD:	OVERALL	HOME	AWAY	NEUTRAL
ALL GAMES	2-1	1-0	1-1	0-0
CONFERENCE	2-1	1-0	1-1	0-0
NON-CONFERENCE	0-0	0-0	0-0	0-0

					Tota	I	3-Poi	nt	F-Thr	ow	I	Rebou	inds									
##	Player	gp-gs	min	avg	fg-fga	fg%	3fg-fga	3fg%	ft-fta	ft%	off	def	tot	avg	pf	dq	а	to	blk	stl	pts	avg
04	Miles Jr., Daxter	3-3	83	27.7	20-38	.526	4-12	.333	4-9	.444	7	5	12	4.0	9	0	6	1	1	3	48	16.0
02	Carter, Jevon	3-3	93	31.0	14-34	.412	5-16	.313	6-7	.857	2	7	9	3.0	9	0	17	4	0	8	39	13.0
23	Ahmad, Esa	3-3	79	26.3	15-21	.714	1-1	1.000	7-11	.636	5	10	15	5.0	10	0	3	4	3	6	38	12.7
50	Konate, Sagaba	3-0	39	13.0	13-17	.765	0-0	.000	5-7	.714	9	6	15	5.0	5	0	1	2	3	1	31	10.3
20	Watkins, Brandon	3-3	58	19.3	12-15	.800	0-0	.000	1-3	.333	3	6	9	3.0	9	0	1	4	2	1	25	8.3
11	Adrian, Nathan	3-3	110	36.7	6-21	.286	1-8	.125	10-13	.769	12	11	23	7.7	9	0	11	4	2	3	23	7.7
15	West, Lamont	3-0	29	9.7	7-13	.538	6-10	.600	2-2	1.000	2	4	6	2.0	6	0	0	2	0	0	22	7.3
12	Phillip, Tarik	3-0	82	27.3	4-17	.235	2-9	.222	6-10	.600	0	4	4	1.3	9	0	14	5	3	2	16	5.3
00	Myers, Teyvon	3-0	41	13.7	3-15	.200	1-4	.250	1-2	.500	1	1	2	0.7	4	0	8	4	0	1	8	2.7
45	Macon, Elijah	2-0	11	5.5	0-0	.000	0-0	.000	0-0	.000	0	1	1	0.5	3	0	1	4	0	0	0	0.0
	Team										4	3	7					1				
	Total	3	625		94-191	.492	20-60	.333	42-64	.656	45	58	103	34.3	73	0	62	35	14	25	250	83.3
	Opponents	3	625		73-154	.474	19-46	.413	57-84	.679	33	61	94	31.3	60	2	45	50	7	9	222	74.0

TEAM STATISTICS		WVU	OPP
SCORING		250	222
Points per game		83.3	74.0
Scoring margin		+9.3	-
FIELD GOALS-ATT		94-191	73-154
Field goal pct		.492	.474
3 POINT FG-ATT		20-60	19-46
3-point FG pct		.333	.413
3-pt FG made per game		6.7	6.3
FREE THROWS-ATT		42-64	57-84
Free throw pct		.656	.679
F-Throws made per game		14.0	19.0
REBOUNDS		103	94
Rebounds per game		34.3	31.3
Rebounding margin		+3.0	-
ASSISTS		62	45
Assists per game		20.7	15.0
TURNOVERS		35	
Turnovers per game		11.7	16.7
Turnover margin		+5.0	-
Assist/turnover ratio		1.8	
STEALS		25	
Steals per game		8.3	3.0
BLOCKS		14	7
Blocks per game		4.7	
ATTENDANCE		12568	23624
Home games-Avg/Game		1-12568	2-11812
Neutral site-Avg/Game		-	0-0
Score by Periods 1st			Totals
West Virginia 117			250
Opponents 90	122	10	222

_	Date	Opponent		Score	Att.
*	12/30/16	at Oklahoma State	W	92-75	13611
*	01/03/17	at Texas Tech	Lot	76-77	10013
*	01/07/17	TCU	W	82-70	12568

+ NIT Season Tip-Off, Morgantown, W.Va. ^ NIT Season Tip-Off, Brooklyn, N.Y. # Charleston, W.Va. * = Conference game



2016-17 Mountaineer Basketball West Virginia Season Schedule/Results & Leaders (as of Jan 09, 2017) All games



RECORD:	OVERALL	HOME	AWAY	NEUTRAL
ALL GAMES	13-2	9-0	2-1	2-1
CONFERENCE	2-1	1-0	1-1	0-0
NON-CONFERENCE	11-1	8-0	1-0	2-1

Date	Opponent		Score		Att.	High Points	High Rebounds
11/11/16	MOUNT ST. MARY'S	W	87-59		10510	(13)Adrian, Nathan	(8)Watkins, Brandon
							(8)West, Lamont
11/14/16	MISSISSIPPI VALLEY STATE	W	107-66		7807	(15)Adrian, Nathan	(14)Adrian, Nathan
11/20/16	+NEW HAMPSHIRE	W	100-41		8842	(14)Ahmad, Esa	(8)Ahmad, Esa
11/24/16	^vs Illinois	W	89-57		2451	(13)Adrian, Nathan	(8)Adrian, Nathan
11/25/16	^vs Temple		77-81	L	3713	(19)Ahmad, Esa	(7)Adrian, Nathan
11/28/16	+MANHATTAN	W	108-61		8190	(19)Ahmad, Esa	(7)Adrian, Nathan
12/03/16	at Virginia	W	66-57		14623	(11)Carter, Jevon	(7)Ahmad, Esa
12/07/16	#vs Western Carolina	W	90-37		8384	(14)Ahmad, Esa	(8)Ahmad, Esa
12/10/16	VMI	W	90-55		9023	(20)Miles Jr., Daxter	(10)Watkins, Brandon
12/17/16	UMKC	W	112-67		8800	(13)Adrian, Nathan	(7)Macon, Elijah
12/20/16	RADFORD	W	84-57		8311	(17)Ahmad, Esa	(6)Adrian, Nathan
12/23/16	NORTHERN KENTUCKY	W	92-61		10197	(16)Phillip, Tarik	(8)Adrian, Nathan
12/30/16	*at Oklahoma State	W	92-75		13611	(22)Miles Jr., Daxter	(8)Adrian, Nathan
01/03/17	*at Texas Tech		76-77	Lot	10013	(13)Ahmad, Esa	(6)Ahmad, Esa
							(6)Adrian, Nathan
01/07/17	*TCU	W	82-70		12568	(22)Miles Jr., Daxter	(9)Adrian, Nathan

+ NIT Season Tip-Off, Morgantown, W.Va. ^ NIT Season Tip-Off, Brooklyn, N.Y. # Charleston, W.Va. * = Conference game

Attendance Summary	Games	Attend	Avg/Game
Home	9	84248	9361
Away	3	38247	12749
Neutral	3	14548	4849
Total	15	137043	9136



2016-17 Mountaineer Basketball West Virginia Team Game-by-Game (as of Jan 09, 2017) All games



TEAM STATISTICS

				Total		3-Point	ers	Free thr	ows		Rebou	nds								
Opponent	Date	Score		fg-fga	pct	3fg-fga	pct	ft-fta	pct	off	def	tot	avg	pf	а	t/o	blk	stl	pts	avg
MOUNT ST. MARY'S	11/11/16	87-59	W	32-67	.478	6-18	.333	17-29	.586	19	26	45	45.0	21	12	13	7	6	87	87.0
MISSISSIPPI VALLEY STA	A 11/14/16	107-66	W	41-83	.494	9-25	.360	16-22	.727	18	31	49	47.0	23	29	10	6	16	107	97.0
NEW HAMPSHIRE	11/20/16	100-41	W	37-68	.544	15-32	.469	11-20	.550	10	26	36	43.3	16	24	11	4	19	100	98.0
vs Illinois	11/24/16	89-57	W	33-72	.458	6-19	.316	17-30	.567	19	25	44	43.5	19	15	6	3	15	89	95.8
vs Temple	11/25/16	77-81	L	29-67	.433	8-20	.400	11-18	.611	20	18	38	42.4	23	14	16	1	8	77	92.0
MANHATTAN	11/28/16	108-61	W	35-74	.473	8-18	.444	30-43	.698	19	21	40	42.0	17	24	11	5	18	108	94.7
at Virginia	12/03/16	66-57	W	23-51	.451	4-15	.267	16-19	.842	8	20	28	40.0	16	13	8	1	10	66	90.6
vs Western Carolina	12/07/16	90-37	W	30-61	.492	8-26	.308	22-31	.710	13	23	36	39.5	13	24	13	8	21	90	90.5
VMI	12/10/16	90-55	W	27-61	.443	10-19	.526	26-42	.619	23	26	49	40.6	20	19	12	6	10	90	90.4
UMKC	12/17/16	112-67	W	41-77	.532	11-32	.344	19-27	.704	18	22	40	40.5	17	21	7	5	16	112	92.6
RADFORD	12/20/16	84-57	W	32-65	.492	5-14	.357	15-31	.484	17	20	37	40.2	18	14	10	6	11	84	91.8
NORTHERN KENTUCKY	12/23/16	92-61	W	32-62	.516	4-17	.235	24-36	.667	11	23	34	39.7	24	13	8	8	17	92	91.8
at Oklahoma State	12/30/16	92-75	W	33-60	.550	6-16	.375	20-26	.769	13	20	33	39.2	29	24	12	6	8	92	91.8
at Texas Tech	01/03/17	76-77	Lot	28-59	.475	7-21	.333	13-24	.542	12	20	32	38.6	26	15	14	3	9	76	90.7
TCU	01/07/17	82-70	W	33-72	.458	7-23	.304	9-14	.643	20	18	38	38.6	18	23	9	5	8	82	90.1
West Virginia		1352		486-999	.486	114-315	.362	266-412	.646	240	339	579	38.6	300	284	160	74	192	1352	90.1
Opponents		921		312-773	.404	92-287	.321	205-313	.655	177	342	519	34.6	340	178	365	49	67	921	61.4

Games played: 15 Points/game: 90.1 FG Pct: 48.6 3FG Pct: 36.2 FT Pct: 64.6 Rebounds/game: 38.6 Assists/game: 18.9 Turnovers/game: 10.7 Assist/turnover ratio: 1.8 Steals/game: 12.8 Blocks/game: 4.9



2016-17 Mountaineer Basketball West Virginia Opponent Game-by-Game (as of Jan 09, 2017) All games



OPPONENT STATISTICS

				Total		3-Point	ers	Free thr	ows		Rebou	nds								
Opponent	Date	Score		fg-fga	pct	3fg-fga	pct	ft-fta	pct	off	def	tot	avg	pf	а	t/o	blk	stl	pts	avg
MOUNT ST. MARY'S	11/11/16	87-59	W	19-54	.352	7-24	.292	14-20	.700	11	21	32	32.0	25	10	21	5	6	59	59.0
MISSISSIPPI VALLEY STA	11/14/16	107-66	W	22-54	.407	5-13	.385	17-27	.630	9	27	36	34.0	18	13	26	4	5	66	62.5
NEW HAMPSHIRE	11/20/16	100-41	W	14-46	.304	4-21	.190	9-12	.750	8	28	36	34.7	18	8	34	2	4	41	55.3
vs Illinois	11/24/16	89-57	W	22-56	.393	4-17	.235	9-17	.529	16	24	40	36.0	24	10	24	1	2	57	55.8
vs Temple	11/25/16	77-81	L	25-52	.481	10-19	.526	21-24	.875	10	23	33	35.4	16	16	19	10	7	81	60.8
MANHATTAN	11/28/16	108-61	W	22-57	.386	6-22	.273	11-19	.579	18	23	41	36.3	30	10	40	6	5	61	60.8
at Virginia	12/03/16	66-57	W	22-48	.458	6-19	.316	7-13	.538	7	21	28	35.1	17	13	14	3	4	57	60.3
vs Western Carolina	12/07/16	90-37	W	13-50	.260	4-18	.222	7-10	.700	14	22	36	35.2	25	10	34	2	5	37	57.4
VMI	12/10/16	90-55	W	19-54	.352	8-25	.320	9-16	.563	13	16	29	34.6	32	14	22	6	6	55	57.1
UMKC	12/17/16	112-67	W	25-54	.463	9-28	.321	8-14	.571	10	25	35	34.6	24	15	27	1	5	67	58.1
RADFORD	12/20/16	84-57	W	17-46	.370	8-19	.421	15-25	.600	15	25	40	35.1	23	10	29	1	6	57	58.0
NORTHERN KENTUCKY	12/23/16	92-61	W	19-48	.396	2-16	.125	21-32	.656	13	26	39	35.4	28	4	25	1	3	61	58.2
at Oklahoma State	12/30/16	92-75	W	24-53	.453	7-19	.368	20-33	.606	14	18	32	35.2	20	15	19	3	3	75	59.5
at Texas Tech	01/03/17	76-77	Lot	25-49	.510	7-13	.538	20-30	.667	8	21	29	34.7	25	16	13	4	1	77	60.8
TCU	01/07/17	82-70	W	24-52	.462	5-14	.357	17-21	.810	11	22	33	34.6	15	14	18	0	5	70	61.4
Opponents		921		312-773	.404	92-287	.321	205-313	.655	177	342	519	34.6	340	178	365	49	67	921	61.4
West Virginia		1352		486-999	.486	114-315	.362	266-412	.646	240	339	579	38.6	300	284	160	74	192	1352	90.1

Games played: 15 Points/game: 61.4 FG Pct: 40.4 3FG Pct: 32.1 FT Pct: 65.5 Rebounds/game: 34.6 Assists/game: 11.9 Turnovers/game: 24.3 Assist/turnover ratio: 0.5 Steals/game: 4.5 Blocks/game: 3.3



2016-17 Mountaineer Basketball West Virginia Points-Rebounds-Assists (as of Jan 09, 2017) All games



				00	02	03	04	11	12	13
Opponent	Date	Score		MYERS, TEYV	CARTER, JEV	BOLDEN, JAM	MILES JR.,	ADRIAN,NAT	PHILLIP,TA	LONG, JAMES
MOUNT ST. MARY'S	11/11/16	87-59	W	8-1-1	10-2-2	6-2-0	DNP	13-3-3	9-3-2	0-0-0
MISSISSIPPI VALLEY STAT		107-66		12-4-1	10-1-8	5-3-1	DNP	15-14-6	9-5-3	0-0-0
NEW HAMPSHIRE	11/20/16	100-41	W	11-3-2	12-3-3	6-0-2	DNP	12-7-4	10-5-4	6-0-2
vs Illinois	11/24/16	89-57	W	8-2-1	10-6-5	3-1-0	8-0-2	13-8-3	7-2-0	0-0-0
vs Temple	11/25/16	77-81	L	15-1-0	6-4-2	DNP	3-2-3	13-7-4	13-3-1	DNP
MANHATTAN	11/28/16	108-61	W	6-3-2	6-4-4	5-4-0	11-3-2	15-7-5	3-2-2	10-0-1
at Virginia	12/03/16	66-57	W	6-0-2	11-2-5	DNP	7-1-0	10-5-4	7-2-2	DNP
vs Western Carolina	12/07/16	90-37	W	10-1-1	13-1-2	5-0-1	7-2-3	2-1-4	8-3-5	0-0-0
VMI	12/10/16	90-55	W	9-0-1	4-4-7	9-2-0	20-2-3	2-6-3	5-3-3	0-1-0
UMKC	12/17/16	112-67	W	10-2-1	10-3-6	2-0-0	12-1-3	13-3-2	5-3-5	6-0-0
RADFORD	12/20/16	84-57	W	2-1-0	15-4-5	0-2-0	8-2-0	9-6-2	13-4-5	0-1-0
NORTHERN KENTUCKY	12/23/16	92-61	W	13-1-2	11-7-4	2-0-0	9-1-0	9-8-3	16-1-2	0-1-0
at Oklahoma State	12/30/16	92-75	W	3-0-4	15-3-6	DNP	22-2-3	9-8-3	4-3-8	DNP
at Texas Tech	01/03/17	76-77	L	5-0-3	11-4-6	DNP	4-3-1	10-6-3	9-1-0	DNP
TCU	01/07/17	82-70	W	0-2-1	13-2-5	DNP	22-7-2	4-9-5	3-0-6	DNP
				14	15	20	21	23	25	45
Opponent	Date	Score		HARLER,CHA	WEST,LAMON	WATKINS, BR	21 ROUTT,LOGA	AHMAD,ESA	BENDER,MAC	MACON, ELIJ
Opponent MOUNT ST. MARY'S	Date 11/11/16	<u>Score</u> 87-59	W			WATKINS,BR 9-8-1		AHMAD,ESA 8-3-2	BENDER,MAC 0-1-0	
	11/11/16	87-59	W	HARLER,CHA	WEST,LAMON	WATKINS, BR	ROUTT,LOGA	AHMAD,ESA	BENDER,MAC	MACON, ELIJ
MOUNT ST. MARY'S	11/11/16	87-59		HARLER,CHA 1-2-0	WEST,LAMON 7-8-0	WATKINS,BR 9-8-1	ROUTT,LOGA DNP	AHMAD,ESA 8-3-2	BENDER,MAC 0-1-0	MACON,ELIJ 5-3-1
MOUNT ST. MARY'S MISSISSIPPI VALLEY STAT	11/11/16 11/14/16	87-59 107-66	W	HARLER,CHA 1-2-0 3-0-1	WEST,LAMON 7-8-0 12-1-2	WATKINS,BR 9-8-1 8-7-0	ROUTT,LOGA DNP 0-0-0	AHMAD,ESA 8-3-2 10-5-3	BENDER,MAC 0-1-0 9-1-1	MACON,ELIJ 5-3-1 6-1-1
MOUNT ST. MARY'S MISSISSIPPI VALLEY STAT NEW HAMPSHIRE	11/11/16 11/14/16 11/20/16	87-59 107-66 100-41	W W	HARLER,CHA 1-2-0 3-0-1 9-1-2	WEST,LAMON 7-8-0 12-1-2 13-2-3	WATKINS,BR 9-8-1 8-7-0 DNP	ROUTT,LOGA DNP 0-0-0 2-2-0	AHMAD,ESA 8-3-2 10-5-3 14-8-2	BENDER,MAC 0-1-0 9-1-1 3-1-0	MACON,ELIJ 5-3-1 6-1-1 DNP
MOUNT ST. MARY'S MISSISSIPPI VALLEY STAT NEW HAMPSHIRE vs Illinois	11/11/16 11/14/16 11/20/16 11/24/16	87-59 107-66 100-41 89-57	W W W	HARLER,CHA 1-2-0 3-0-1 9-1-2 0-1-0	WEST,LAMON 7-8-0 12-1-2 13-2-3 7-2-1	WATKINS,BR 9-8-1 8-7-0 DNP 6-2-1	ROUTT,LOGA DNP 0-0-0 2-2-0 0-0-0	AHMAD,ESA 8-3-2 10-5-3 14-8-2 9-5-2	BENDER,MAC 0-1-0 9-1-1 3-1-0 4-4-0	MACON,ELIJ 5-3-1 6-1-1 DNP 9-6-0
MOUNT ST. MARY'S MISSISSIPPI VALLEY STAT NEW HAMPSHIRE vs Illinois vs Temple	11/11/16 11/14/16 11/20/16 11/24/16 11/25/16	87-59 107-66 100-41 89-57 77-81	W W W L	HARLER,CHA 1-2-0 3-0-1 9-1-2 0-1-0 DNP	WEST,LAMON 7-8-0 12-1-2 13-2-3 7-2-1 0-1-0	WATKINS,BR 9-8-1 8-7-0 DNP 6-2-1 4-3-0	ROUTT,LOGA DNP 0-0-0 2-2-0 0-0-0 DNP	AHMAD,ESA 8-3-2 10-5-3 14-8-2 9-5-2 19-6-3	BENDER,MAC 0-1-0 9-1-1 3-1-0 4-4-0 DNP	MACON,ELIJ 5-3-1 6-1-1 DNP 9-6-0 4-3-1
MOUNT ST. MARY'S MISSISSIPPI VALLEY STAT NEW HAMPSHIRE vs Illinois vs Temple MANHATTAN	11/11/16 11/14/16 11/20/16 11/24/16 11/25/16 11/28/16	87-59 107-66 100-41 89-57 77-81 108-61	W W L W	HARLER,CHA 1-2-0 3-0-1 9-1-2 0-1-0 DNP 3-1-2	WEST,LAMON 7-8-0 12-1-2 13-2-3 7-2-1 0-1-0 6-1-0	WATKINS,BR 9-8-1 8-7-0 DNP 6-2-1 4-3-0 7-3-1	ROUTT,LOGA DNP 0-0-0 2-2-0 0-0-0 DNP 3-3-0	AHMAD,ESA 8-3-2 10-5-3 14-8-2 9-5-2 19-6-3 19-0-2	BENDER,MAC 0-1-0 9-1-1 3-1-0 4-4-0 DNP 4-1-2	MACON,ELIJ 5-3-1 6-1-1 DNP 9-6-0 4-3-1 3-0-1
MOUNT ST. MARY'S MISSISSIPPI VALLEY STAT NEW HAMPSHIRE vs Illinois vs Temple MANHATTAN at Virginia	11/11/16 11/14/16 11/20/16 11/24/16 11/25/16 11/28/16 12/03/16	87-59 107-66 100-41 89-57 77-81 108-61 66-57	W W L W W	HARLER,CHA 1-2-0 3-0-1 9-1-2 0-1-0 DNP 3-1-2 DNP	WEST,LAMON 7-8-0 12-1-2 13-2-3 7-2-1 0-1-0 6-1-0 8-2-0	WATKINS,BR 9-8-1 8-7-0 DNP 6-2-1 4-3-0 7-3-1 6-3-0	ROUTT,LOGA DNP 0-0-0 2-2-0 0-0-0 DNP 3-3-0 DNP	AHMAD,ESA 8-3-2 10-5-3 14-8-2 9-5-2 19-6-3 19-0-2 9-7-0	BENDER,MAC 0-1-0 9-1-1 3-1-0 4-4-0 DNP 4-1-2 DNP	MACON,ELIJ 5-3-1 6-1-1 DNP 9-6-0 4-3-1 3-0-1 2-1-0
MOUNT ST. MARY'S MISSISSIPPI VALLEY STAT NEW HAMPSHIRE vs Illinois vs Temple MANHATTAN at Virginia vs Western Carolina	11/11/16 11/14/16 11/20/16 11/24/16 11/25/16 11/28/16 12/03/16 12/07/16	87-59 107-66 100-41 89-57 77-81 108-61 66-57 90-37	W W L W W W	HARLER,CHA 1-2-0 3-0-1 9-1-2 0-1-0 DNP 3-1-2 DNP 1-1-0	WEST,LAMON 7-8-0 12-1-2 13-2-3 7-2-1 0-1-0 6-1-0 8-2-0 7-3-2	WATKINS,BR 9-8-1 8-7-0 DNP 6-2-1 4-3-0 7-3-1 6-3-0 4-3-1	ROUTT,LOGA DNP 0-0-0 2-2-0 0-0-0 0-2-1	AHMAD,ESA 8-3-2 10-5-3 14-8-2 9-5-2 19-6-3 19-0-2 9-7-0 14-8-3	BENDER,MAC 0-1-0 9-1-1 3-1-0 4-4-0 DNP 4-1-2 DNP 5-1-1	MACON,ELIJ 5-3-1 6-1-1 DNP 9-6-0 4-3-1 3-0-1 2-1-0 9-3-0
MOUNT ST. MARY'S MISSISSIPPI VALLEY STAT NEW HAMPSHIRE vs Illinois vs Temple MANHATTAN at Virginia vs Western Carolina VMI	11/11/16 11/14/16 11/20/16 11/24/16 11/25/16 11/28/16 12/03/16 12/07/16 12/10/16	87-59 107-66 100-41 89-57 77-81 108-61 66-57 90-37 90-55	W W L W W W	HARLER,CHA 1-2-0 3-0-1 9-1-2 0-1-0 DNP 3-1-2 DNP 1-1-0 0-0-0	WEST,LAMON 7-8-0 12-1-2 13-2-3 7-2-1 0-1-0 6-1-0 8-2-0 7-3-2 7-1-0	WATKINS,BR 9-8-1 8-7-0 DNP 6-2-1 4-3-0 7-3-1 6-3-0 4-3-1 11-10-0	ROUTT,LOGA DNP 0-0-0 2-2-0 0-0-0 DNP 3-3-0 DNP 0-2-1 0-0-0	AHMAD,ESA 8-3-2 10-5-3 14-8-2 9-5-2 19-6-3 19-0-2 9-7-0 14-8-3 12-7-1	BENDER,MAC 0-1-0 9-1-1 3-1-0 4-4-0 DNP 4-1-2 DNP 5-1-1 5-1-1 1-1-0	MACON,ELIJ 5-3-1 6-1-1 DNP 9-6-0 4-3-1 3-0-1 2-1-0 9-3-0 8-6-1
MOUNT ST. MARY'S MISSISSIPPI VALLEY STAT NEW HAMPSHIRE vs Illinois vs Temple MANHATTAN at Virginia vs Western Carolina VMI UMKC	11/11/16 11/14/16 11/20/16 11/24/16 11/25/16 11/28/16 12/03/16 12/07/16 12/10/16 12/17/16	87-59 107-66 100-41 89-57 77-81 108-61 66-57 90-37 90-55 112-67	W W L W W W	HARLER,CHA 1-2-0 3-0-1 9-1-2 0-1-0 DNP 3-1-2 DNP 1-1-0 0-0-0 4-0-2	WEST,LAMON 7-8-0 12-1-2 13-2-3 7-2-1 0-1-0 6-1-0 8-2-0 7-3-2 7-3-2 7-1-0 10-5-0	WATKINS,BR 9-8-1 8-7-0 DNP 6-2-1 4-3-0 7-3-1 6-3-0 4-3-1 11-10-0 12-2-0	ROUTT,LOGA DNP 0-0-0 2-2-0 0-0-0 DNP 3-3-0 DNP 0-2-1 0-0-0 4-3-0	AHMAD,ESA 8-3-2 10-5-3 14-8-2 9-5-2 19-6-3 19-0-2 9-7-0 14-8-3 12-7-1 12-3-0	BENDER,MAC 0-1-0 9-1-1 3-1-0 4-4-0 DNP 4-1-2 DNP 5-1-1 5-1-1 1-1-0 0-4-0	MACON,ELIJ 5-3-1 6-1-1 DNP 9-6-0 4-3-1 3-0-1 2-1-0 9-3-0 8-6-1 8-7-0
MOUNT ST. MARY'S MISSISSIPPI VALLEY STAT NEW HAMPSHIRE vs Illinois vs Temple MANHATTAN at Virginia vs Western Carolina VMI UMKC RADFORD	11/11/16 11/14/16 11/20/16 11/24/16 11/25/16 11/28/16 12/03/16 12/07/16 12/10/16 12/17/16 12/20/16	87-59 107-66 100-41 89-57 77-81 108-61 66-57 90-37 90-55 112-67 84-57	W W L W W W W W	HARLER,CHA 1-2-0 3-0-1 9-1-2 0-1-0 DNP 3-1-2 DNP 1-1-0 0-0-0 4-0-2 2-0-0	WEST,LAMON 7-8-0 12-1-2 13-2-3 7-2-1 0-1-0 6-1-0 8-2-0 7-3-2 7-1-0 10-5-0 2-1-1	WATKINS,BR 9-8-1 8-7-0 DNP 6-2-1 4-3-0 7-3-1 6-3-0 4-3-1 11-10-0 12-2-0 7-5-0	ROUTT,LOGA DNP 0-0-0 2-2-0 0-0-0 0-3-3-0 DNP 0-2-1 0-0-0 4-3-0 1-1-0	AHMAD,ESA 8-3-2 10-5-3 14-8-2 9-5-2 19-6-3 19-0-2 9-7-0 14-8-3 12-7-1 12-3-0 17-4-1	BENDER,MAC 0-1-0 9-1-1 3-1-0 4-4-0 DNP 4-1-2 DNP 5-1-1 1-1-0 0-4-0 3-4-0	MACON,ELIJ 5-3-1 6-1-1 DNP 9-6-0 4-3-1 3-0-1 2-1-0 9-3-0 8-6-1 8-7-0 2-1-0
MOUNT ST. MARY'S MISSISSIPPI VALLEY STAT NEW HAMPSHIRE vs Illinois vs Temple MANHATTAN at Virginia vs Western Carolina VMI UMKC RADFORD NORTHERN KENTUCKY	11/11/16 11/14/16 11/20/16 11/24/16 11/25/16 11/28/16 12/03/16 12/07/16 12/10/16 12/17/16 12/20/16 12/23/16	87-59 107-66 100-41 89-57 77-81 108-61 66-57 90-37 90-55 112-67 84-57 92-61	W W U W W W W W W	HARLER,CHA 1-2-0 3-0-1 9-1-2 0-1-0 DNP 3-1-2 DNP 1-1-0 0-0-0 4-0-2 2-0-0 0-0-0	WEST,LAMON 7-8-0 12-1-2 13-2-3 7-2-1 0-1-0 6-1-0 8-2-0 7-3-2 7-3-2 7-1-0 10-5-0 2-1-1 2-0-1	WATKINS,BR 9-8-1 8-7-0 DNP 6-2-1 4-3-0 7-3-1 6-3-0 4-3-1 11-10-0 12-2-0 7-5-0 8-5-0	ROUTT,LOGA DNP 0-0-0 2-2-0 0-0-0 DNP 3-3-0 DNP 0-2-1 0-0-0 4-3-0 1-1-0 0-0-0	AHMAD,ESA 8-3-2 10-5-3 14-8-2 9-5-2 19-6-3 19-0-2 9-7-0 14-8-3 12-7-1 12-3-0 17-4-1 12-2-1	BENDER,MAC 0-1-0 9-1-1 3-1-0 4-4-0 DNP 4-1-2 DNP 5-1-1 1-1-0 0-4-0 3-4-0 1-1-0	MACON,ELIJ 5-3-1 0.11 DNP 9-6-0 4-3-1 3-0-1 2-1-0 9-3-0 8-6-1 8-7-0 2-1-0 3-4-0



2016-17 Mountaineer Basketball West Virginia Points-Rebounds-Assists (as of Jan 09, 2017) All games



				50
Opponent	Date	Score		KONATE,SAG
MOUNT ST. MARY'S	11/11/16	87-59	W	11-6-0
MISSISSIPPI VALLEY STAT	11/14/16	107-66	W	8-5-2
NEW HAMPSHIRE	11/20/16	100-41	W	2-2-0
vs Illinois	11/24/16	89-57	W	5-4-0
vs Temple	11/25/16	77-81	L	0-0-0
MANHATTAN	11/28/16	108-61	W	7-4-0
at Virginia	12/03/16	66-57	W	0-1-0
vs Western Carolina	12/07/16	90-37	W	5-4-0
VMI	12/10/16	90-55	W	2-2-0
UMKC	12/17/16	112-67	W	4-1-2
RADFORD	12/20/16	84-57	W	3-0-0
NORTHERN KENTUCKY	12/23/16	92-61	W	6-2-0
at Oklahoma State	12/30/16	92-75	W	12-3-0
at Texas Tech	01/03/17	76-77	L	6-4-0
TCU	01/07/17	82-70	W	13-8-1