

BASKETBALL

WVU ATHLETIC COMMUNICATIONS
PO Box 877 | Morgantown, WV 26507-0877
304.293.2821

Texas Tech (18-13. 6-12)

Texas (10-21, 4-14)

VVVUSPORTS.com

2016-17 Schedule/Results

| | 3 | oudio/ii | ooureo |
|------|--------------------------|-------------|--------------|
| Date | Opponent | Television | Time/Results |
| NII | Mount St. Mary's | ROOT SPORTS | W/87-59 |
| N14 | Mississippi Valley State | ROOT SPORTS | W/107-66 |
| N20 | New Hampshire & | ROOT SPORTS | W/100-41 |
| N24 | vs. Illinois ^ | ESPNU | W/89-57 |
| N25 | vs. Temple ^ | ESPN2 | L/77-81 |
| N28 | Manhattan & | ROOT SPORTS | W/108-61 |
| D3 | at Virginia | ESPNU | W/66-57 |
| D7 | vs. Western Carolina # | ROOT SPORTS | W/90-37 |
| D10 | VMI | ROOT SPORTS | W/90-55 |
| D17 | UMKC | ROOT SPORTS | W/112-67 |
| D20 | Radford | Nextar | W/84-57 |
| D23 | Northern Kentucky | ROOT SPORTS | W/92-61 |
| D30 | at Oklahoma State * | ESPN2 | W/92-75 |
| J3 | at Texas Tech * | ESPNEWS | L/76-77 OT |
| J7 | TCU * | ESPNU | W/82-70 |
| J10 | Baylor * | ESPN2 | W/89-68 |
| J14 | at Texas * | ESPN2 | W/74-72 |
| J18 | Oklahoma * | ESPN2 | L/87-89 OT |
| J21 | at Kansas State * | ESPN2 | L/75-79 |
| J24 | Kansas * | ESPN | W/85-69 |
| J28 | Texas A&M \$ | ESPN | W/81-77 |
| J31 | at Iowa State * | ESPN2 | W/85-72 |
| F4 | Oklahoma State * | ESPNU | L/75-82 |
| F8 | at Oklahoma * | ESPN2 | W/61-50 |
| FII | Kansas State * | ESPN | W/85-66 |
| F13 | at Kansas * | ESPN | L/80-84 OT |
| F18 | Texas Tech * | ESPN2 | W/83-74 2OT |
| F20 | Texas * | ESPN | W/77-62 |
| F25 | at TCU * | ESPN | W/61-60 |
| F27 | at Baylor * | ESPNU | L/62-71 |
| M3 | lowa State * | ESPN2 | W/87-76 |
| M9 | vs. Texas Tech or Texas! | ESPNU | 7:00 p.m. |

- & NIT Season Tip-Off, Morgantown, W.Va.
- NIT Season Tip-Off, Bardays Center, Brooklyn, N.Y.
- # Charleston, W.Va.
- s SEC/Big Challenge
- * Big 12 Conference game
- ! Phillips 66 Big 12 Championship, Kansas City, Mo.

WVU Athletic Communications

| ASST. Athletic Director/Com | imunicationsBryan Messeriy |
|-----------------------------|-----------------------------|
| Email | bryan.messerly@mail.wvu.edu |
| Phone | 304-293-2821 |
| Twitter | @wvusidmess/@wvuhoops |
| Web | WVUsports.com |
| | |

Follow the Mountaineers on ... ***CONTROL OF CRASS GOM**







@WVUHoops



Game 32 - Texas Tech or Texas

DATE: Thursday, March 9, 2017

LOCATION: Sprint Center (18,972) in Kansas City, Missouri. **TIPOFF:** 7:00 p.m. ET

SERIES: WVU leads Texas Tech 10-2. Texas leads WVU 8-6
TV: ESPNU (Jon Sciambi, Miles Simon and Holly Rowe)
RADIO: Mountaineer Sports Network from IMG (Tony Caridi & Jay Jacobs)

OFFICIALS: Announced on game day



No. 10/10 West Virginia Mountaineers (24-7, 12-6)

2017 Phillips 66 Big 12 Men's Basketball Championship

- WVU's No. 2 seed marks the second straight season that WVU has been seeded No. 2 in the Big 12 Championship.
- Jevon Carter was named the Big 12 Defensive Player of the Year, while Tarik Phillip was named the Big 12 Sixth Man of
 the Year. Carter was named to the All-Big 12 Second team, while Nathan Adrian was named to the All-Big 12 Third
 Team. Carter and Adrian were named to the All-Big 12 Defensive Team. Carter is just the third player in Big 12 history to
 earn three selections on the All-Big 12 Defensive Team.
- WVU's 24 regular season wins matches the school record for regular season wins (2016, 2010, 1989 and 1982 teams).
- WVU is 33-22 in March under Bob Huggins, and WVU is 48-29 in its last 77 games in the month of March.
- WVU has recorded its 31st 20-win season in school history. Bob Huggins now has 28 20-win seasons in 35 years as a head coach. He has led WVU to seven 20-win seasons in his 10 years as a head coach at WVU.
- Bob Huggins became the 10th NCAA Division I head coach to win 800 games on Dec. 17 against UMKC.
- Bob Huggins is in ninth place all-time on the NCAA Division I winningest coaches list. His record now stands at 815-328.
 Huggins trails Rollie Massimino by one win and Jim Phelan by 15 wins.
- Huggins is the third-winningest active Division I coach behind Mike Krzyzewski and Jim Boeheim.
- On March 3, Huggins was named one of 10 semifinalists for the Naismith Coach of the Year.
- WVU did not lose a regular season game this season by double digits for the first time since the 1961 season.
- WVU had back-to-back seasons of single-digit season losses. The last time that happened was in 1982-83.
- WVU is 36-18 in the Big 12 regular season in the last three seasons. WVU is 75-26 overall since the beginning of 2014-15.
- West Virginia is 156-36 in its last 192 games against unranked teams, including 82 of its last 93 at the WVU Coliseum.
- Bob Huggins has wins over 38 ranked teams at WVU, including 14 wins over Top 10 teams and three over No. 1.
- WVU became the first team since Indiana in 2011-12 to beat No. 1 and No. 2 in the same season.
- WVU is the fourth team in AP history to beat an AP No. 1 and AP No. 2 by least 15 points each in a single season.
- WVU's 21-point win over No. 1 Baylor was the eighth-largest margin victory ever against a No. 1-ranked AP team.
- WVU is 7-3 in its last 10 games vs. AP Top 25 teams, with two wins over No. 1, one vs. No. 2 and two wins over No. 6.
- Wo is 7.5 iii its last to gaines vs. Ar Top 25 teams, with two wins over No. 1, one vs. No. 2 and two wins over No.
- Jevon Carter became West Virginia's 51st 1,000-point scorer on Feb. 27. He has scored 124 points and has
 grabbed 53 rebounds over the last seven games, shooting 50 percent or better in five of those seven games.
- WVU had seven different players lead the team in scoring in Big 12 games this season.
- WVU leads the country in turnover margin (8.8), turnovers forced (21.2) and steals (10.9). WVU ranks third in scoring
 margin (17.0), fourth in offensive rebounds (14.5), 12th in assists (17.1) and 15th in scoring offense (83.8).
- WVU's plus/minus leaders are Tarik Phillip (+367), Jevon Carter (+350) and Nathan Adrian (+315).
- WVU is averaging 41.4 deflections per game, while averaging 35.1 deflections in Big 12 Conference games.
- Baylor's 29 turnovers were the most forced by WVU in a league game in 24 years (30 vs. St. Bonaventure in 1992).
- The Mountaineers are forcing their opponents to turn it over on 28.2 percent of their possessions, tops in the country.
- WVU has nearly forced more turnovers (657) than its opponents have made field goals (689).
- WVU has attempted 354 more shots than its opponents this season -- 1,983 to 1,629.
- The Mountaineers have been ranked 77 weeks in the AP poll under Bob Huggins, including 31 weeks in the AP Top 10. Huggins has had WVU ranked more weeks than any other coach in school history.
- Dating back to last year, WVU has been ranked for 33 consecutive weeks in the AP poll and 50 of the last 53 weeks in
 the AP rankings. WVU has been ranked 53 consecutive weeks in the USA Today Coaches poll.
- This is WVU's second longest streak of ranked weeks in the AP poll, behind 56 weeks from March 1956 to March 1960.
- The Mountaineers have won 58 of their last 59 games when holding opponents to 69 points or less.
- WVU is 179-30 under Huggins when holding opponents to 69 points or less. WVU has won 68 of its last 70 and 124 of its last 135 games when holding opponents under 69 points.
- West Virginia has made at least one 3-point field goal in 589 consecutive games.
- West Virginia has allowed its opponent to shoot 50 percent or better only 57 times under Bob Huggins (342 games).
- West Virginia is 60-3 under Bob Huggins when shooting 50 percent or better from the field.
- West Virginia is 175-32 under Bob Huggins when leading at halftime.
- West Virginia is 183-19 under Bob Huggins when leading by 10 or more points in a game.
- West Virginia is 155-11 under Bob Huggins when posting a higher shooting percentage than its opponent.
- The Mountaineers are 167-32 under Bob Huggins when scoring 70 or more points in a game.
 West Virginia is 164-40 under Bob Huggins when outrebounding its opponent.
- WVU is 13-6 all-time on March 9 and 215-159 all-time in the month of March.

Bob Huggins

- Huggins is WVU's 21st head basketball coach.
- Huggins is a Morgantown native and a 1977 graduate of West Virginia University.
- Huggins has won 815 games in 35 seasons as a head coach.
- Huggins ranks third in total victories among active Division I head coaches.
- Huggins ranks ninth among the NCAA's all-time winningest coaches.
- Huggins' teams have participated in postseason play in 30 of 34 seasons, including 22 NCAA Tournaments.
- His squads have won 20 or more games in all but seven of his 35 campaigns, including 30 or more twice.
- Huggins averages 23.3 victories a season.
- Huggins has made two NCAA Final Fours and four NCAA Elite Eight appearances.
- Huggins has been named national coach of the year six
- Huggins' teams have finished in the Top 10 final rankings nine times.
- Huggins has coached 12 All-Americans and 64 allconference selections.
- Huggins has coached 18 NBA draft picks, including six first round selections and four lottery picks.
- Huggins has won 13 conference regular season titles.
- Huggins has won 10 conference tournament titles.

Year

1977-78

1978-79

1979-80

1980-81

1981-82

1982-83

1983-84

1984-85

1985-86

1986-87

1987-88

1988-89

1989-90

1990-91

1991-92

1992-93

1993-94

1994-95

1995-96

1996-97

1997-98

1998-99

1999-00

2000-01

2001-02

2002-03

2003-04

2004-05

2006-07

2007-08

2008-09

2009-10

2010-11

2011-12

2012-13

2013-14

2014-15

2015-16

2016-17

Overall

School

UCF

West Virginia

Ohio State (NIT)

Walsh College

Akron (NCAA)

Akron (NIT)

Akron (NIT)

Cincinnati (NIT)

Cincinnati (NIT)

Cincinnati (NCAA)

Kansas State (NIT)

West Virginia (NCAA)

West Virginia (NIT)

West Virginia (NCAA)

West Virginia (NCAA)

West Virginia

West Virginia

35th Season

Akron

Ohio State (NCAA)

Walsh College (NAIA)

Walsh College (NAIA)

Huggins has led West Virginia to seven NCAA Tournament

Year-Bv-Year

Position

Grad. Assistant

Assistant Coach

Assistant Coach

Head Coach

Assistant Coach

Record

12-16

19-12

21-8

14-16

23-9

34-1

15-13

12-14

22-8

21-9

21-7

21-8

20-14

18-12

29-5

27-5

22-10

23-11

28-5

26-8

27-6

27-6

29-4

25-10

31-4

17-12

25-7

25-8

23-12

26-11

23-12

31-7

21-12

19-14

13-19

17-16

25-10

26-9

24-7

815-327

By The Numbers

- 2 Appearances in the NCAA Final Four (1992, 2010)
- 3 Times earning the Ray Meyer Award as the Conference USA Coach of the Year (1997-98, 1998-99, 1999-00); also named the Conference USA Coach of the Decade
- 4 Appearances in the NCAA Elite Eight (1992, 1993, 1996, 2010)
- **5** Conference Players of the Year (Danny Fortson 1996 and 1997; Kenyon Martin 2000; Steve Logan 2001 and 2002)
- **6** Times named National Coach of the Year (1991-92 Hoop Scoop, 1992-93 Playboy, 1997-98 Basketball Times, 1999-2000 The Sporting News, 2001-02 ESPN.com, 2014-15 Jim Phelan Award)
- **7** Number of NCAA appearances at West Virginia (2008, 2009, 2010, 2011, 2012, 2015, 2016)
- 9 Top-10 final poll rankings
- 10 Conference tournament titles
- 12 Number of All-Americans in coaching tenure (Bobby Brannan 1998, Da'Sean Butler 2010, Danny Fortson 1995-1997, DerMarr Johnson 2000, Kevin Jones 2012, Steve Logan 2001-2002, Kenyon Martin 1999-2000, Pete Mickeal 2010, Ruben Patterson 1998, Juwan Staten 2015, Nick Van Exel 1993, Dontonio Wingfield - 1994)
- 13 Conference regular season titles
- 14 Consecutive NCAA Tournament appearances at Cincinnati (1992-2005
- 18 NBA Draft picks, including six first round selections and four lottery picks (Marcel Boyce 1987; Corie Blount and Nick Van Exel 1993; Dontonio Wingfield 1994; Danny Fortson 1997; Ruben Patterson 1998; Melvin Levett 1999; Kenyon Martin, Dermarr Johnson and Pete Mickeal 2000; Kenny Satterfield 2001; Steve Logan 2002; Jason Maxiell 2005; James White 2006; Joe Alexander 2008; Bill Walker 2008; Da Sean Butler and Devin Ebanks 2010)
- 22 NCAA Tournament appearances
- 28 Number of 20-win seasons in his 35 years as a head coach, including 16 seasons of 25 wins or more
- 30 Postseason appearances; 22 NCAA appearances, six NIT appearances (two at Akron; two at Cincinnati; one at Kansas State; one at West Virginia) and two NAIA
- **66** All-Conference selections in Division I (43 at Cincinnati; three at Akron; two at Kansas State; 18 at West Virginia)

WINNINGEST ALL-TIME DIVISION I MEN'S BASKETBALL COACHES

| .14 3 | DASKET DALL COACHES | |
|-------|---------------------|-------|
| | Coach | Wins |
| 1. | Mike Krzyzewski | 1,066 |
| 2 | . Jim Boeheim | 903 |
| 3 | . Bob Knight | 902 |
| | . Dean Smith | 879 |
| 5 | i. Adolph Rupp | 876 |
| 6 | b. Jim Calhoun | 873 |
| | '. Jim Phelan | 830 |
| | 8. Rollie Massimino | 816 |
| 9 |). Bob Huggins | 815 |
| 10 | D. Roy Williams | 809 |
| 11 | l. Eddie Sutton | 806 |
| 12 | 2. Lefty Driesell | 786 |
| 13 | 3. Lute Olson | 780 |
| 14 | 4. Lou Henson | 779 |
| 15 | 5. Rick Pitino | 769 |
| 16 | 6. Ed Diddle | 759 |
| 17 | 7. Henry Iba | 755 |
| 18 | B. Bo Ryan | 747 |
| 19 | 9. Phog Allen | 746 |
| 2 | O. John Chaney | 741 |
| | | |

Milestone Wins

| 1 - at Oberlin (11/22/80) | 91-59 |
|---------------------------------------|--------|
| 50 - vs. Mercyhurst (1/6/83) | 65-56 |
| 100 - vs. Tennessee Tech (2/10/86) | 79-69 |
| | 102-77 |
| 150 - vs. Stephen F. Austin (12/3/88) | |
| 200 - vs. Xavier (1/30/91) | 69-56 |
| 250 - vs. DePaul (1/30/93) | 80-54 |
| 300 - at Dayton (1/26/95) | 81-60 |
| 350 - vs. DePaul (2/1/97) | 90-53 |
| 400 - vs. UNC Wilmington (12/30/98) | 81-52 |
| 450 - vs. Youngstown State (12/20/00) | 74-65 |
| 500 - vs. Boston University (3/15/02) | 90-52 |
| 550 - vs. Jackson State (12/20/04) | 95-43 |
| 600 - at Canisius (12/22/07) | 77-54 |
| 650 - vs. Marquette (12/29/09) | 63-62 |
| 700 - vs. Missouri State (12/22/11) | 70-68 |
| 750 - vs. NC State (12/20/14) | 83-69 |
| 800 - vs. UMKC (12/17/16) | 112-67 |

Bv School School Tenure Lost Pct. 71 .732 3 years 26 5 years 97 46 .678 Cincinnati 16 years 399 127 .759

23

225

12

117

.657

.660

Coaching Honors

2014-15 Season

Big 12 Coach of the Year

Walsh

Akron

Kansas State

West Virginia

National Coach of the Year (Jim Phelan Award) West Virginia State Sportswriters Coach of the Year NABC District 8 Coach of the Year

1 year

10 years

2009-10 Season

West Virginia State Sportswriters Coach of the Year Big East Tournament Champions

2008-09 Season

West Virginia State Sportswriters Coach of the Year 2007-08 Season

West Virginia State Sportswriters Coach of the Year **2006-07 Season**

USBWA District VI Coach of the Year

Big 12 Coach of the Year by the Kansas City Star

2004-05 Season

Conference USA Coach of the Decade

2003-04 Season

Conference USA Regular Season Champions Conference USA Tournament Champions

2001-02 Season

Conference USA Regular Season Champions Conference USA Tournament Champions

National Coach of the Year (ESPN.com)

2000-01 Season Conference USA Regular Season Champions

1999-00 Season

Conference USA Regular Season Champions Conference USA Coach of the Year

Ohio College Coach of the Year National Coach of the Year (The Sporting News) 1998-99 Season

Conference USA Regular Season Champions Conference USA Coach of the Year

1997-98 Season

Conference USA Regular Season Champions Conference USA Tournament Champions Conference USA Coach of the Year

National Coach of the Year (Basketball Times) 1996-97 Season

Conference USA Regular Season Champions 1995-96 Season

Conference USA Regular Season Champions Conference USA Tournament Champions Mideast Coach of the Year (Basketball Times) Ohio College Coach of the Year

1994-95 Season

Great Midwest Tournament Champions

1993-94 Season

Great Midwest Tournament Champions

1992-93 Season

Great Midwest Conference Season Champions **Great Midwest Tournament Champions** Great Midwest Conference Coach of the Year National Coach of the Year (Playboy)

1991-92 Season

Great Midwest Conference Season Champions Great Midwest Tournament Champions Great Midwest Conference Coach of the Year District 4 Coach of the Year (USBWA) Ohio College Coach of the Year

Midwest Coach of the Year (Basketball Times) National Co-Coach of the Year (Hoop Scoop)

1989-90 Season

Metro Conference Coach of the Year

1985-86 Season

Ohio Valley Conference Champions Ohio Valley Coach of the Year

1984-85 Śeason

Ohio Valley Coach of the Year 1982-83 Season

Mid-Ohio Conference Champions

NAIA District Champions Mid-Ohio Conference Coach of the Year NAIA District 22, NAIA Area 6 Coach of the Year

1981-82 Season

Mid-Ohio Conference Champions Mid-Ohio Conference Coach of the Year NAIA District 22 Coach of the Year











Probable Mountaineer Starters

| No. | Name | Pos. | Ht. | Wt. | CI. | Statistics | Notes |
|-----|------------------|------|-----|-----|-----|-------------------|---|
| 11 | Nathan Adrian | F | 6-9 | 235 | Sr. | 10.3 ppg, 6.1 rpg | 134 games played - eighth most in school history |
| 45 | Elijah Macon | F | 6-9 | 240 | Jr. | 6.0 ppg, 3.6 rpg | Averaging 11.2 points, 5.6 boards in last 5 games |
| 4 | Daxter Miles Jr. | G | 6-3 | 200 | Jr. | 9.1 ppg, 2.2 rpg | Matched career high with 23 points vs. lowa State |
| 2 | Jevon Carter | G | 6-2 | 200 | Jr. | 12.9 ppg, 5.0 rpg | Became WVU's 51st 1,000-point scorer on Feb. 27 |
| 12 | Tarik Phillip | G | 6-3 | 195 | Sr. | 9.3 ppg, 3.0 rpg | Leads WVU with a +/- of +367 this season |

Mountainears Off The Reach

| moun | tuinceis off the b | CIICII | | | | | |
|------|--------------------|--------|------|-----|-------|-------------------|--|
| No. | Name | Pos. | Ht. | Wt. | CI. | Statistics | Notes |
| 23 | Esa Ahmad | F | 6-8 | 225 | So. | 11.4 rpg, 4.1 rpg | Career-high 27 points in win over No. 2 Kansas |
| 0 | Teyvon Myers | G | 6-2 | 185 | Sr. | 6.3 ppg, 1.4 rpg | Career-high 16 points at Texas |
| 15 | Lamont West | F | 6-8 | 215 | r-Fr. | 6.1 ppg, 2.0 rpg | Career-high 23 points vs. Texas on Feb. 20 |
| 20 | Brandon Watkins | F | 6-9 | 225 | Sr. | 4.9 ppg, 3.0 rpg | Shooting 59.6 percent from the field |
| 50 | Sagaba Konate | F | 6-8 | 250 | Fr. | 4.5 ppg, 2.9 rpg | 44 blocks most ever by a WVU freshman |
| 3 | James Bolden | G | 6-0 | 160 | r-Fr. | 4.1 ppg, 1.0 rpg | Scored 17 points in 10 minutes at Oklahoma |
| 13 | James Long | G | 5-11 | 180 | Sr. | 1.9 ppg, 0.2 rpg | Career best 10 points against Manhattan |
| 25 | Maciej Bender | F | 6-10 | 240 | Fr. | 1.8 ppg, 1.4 rpg | Played for Poland in U20 European Champ. |
| 14 | Chase Harler | G | 6-3 | 200 | Fr. | 1.4 ppg, 0.4 rpg | Two-time W.Va. State Player of the Year |
| 21 | Logan Routt | F | 6-11 | 250 | r-Fr. | 1.1 ppg, 1.1 rpg | Had four points against UMKC |
| | | | | | | | |

Series Record Against Texas Tech

- This would be the 13th meeting between West Virginia and Texas Tech with WVU leading 10-2.
- The Mountaineers have won seven of the last eight meetings.
- This season, WVU defeated Texas Tech in double overtime at home on Feb. 18, 83-74. The Red Raiders defeated WVU, 77-76, in overtime in Lubbock on Jan. 3.
- The first meeting took place in the NCAA Sweet 16 on March 24, 2005 in Albuquerque, N.M. The Mountaineers defeated the Red Raiders, 65-60. WVU then narrowly lost in overtime to Louisville two days later for a spot in the Final Four.
- WVU is 9-1 against Texas Tech in Big 12 regular season games.
- Texas Tech's other win in the series was a 71-69 decision in the 2013 Phillips 66 Big 12 Championship opening round.
- Bob Huggins is 10-3 against Texas Tech: 9-2 at West Virginia and 1-1 while he was at Kansas State.

Series Record Against Texas

- This would be the 15th meeting between West Virginia and Texas with the Longhorns holding a 8-6 series advantage.
- Texas has won six of the last nine meetings between the two schools.
- WVU has won two in a row in the series -- 77-62 in Morgantown on Feb. 20 and 74-72 in Austin on Jan. 14.
- Since WVU joined the Big 12, the Mountaineers are 5-6 against the Longhorns.
- The series began on Dec. 28, 1973, with WVU winning 80-79 in the Far West Classic in Portland, Oregon.
- The two teams have met once in the Big 12 Championship. Texas defeated WVU, 66-49, in the 2014 Phillips 66 Big 12 Championship quarterfinals.
- Bob Huggins is 6-6 all-time against Texas (5-6 at West Virginia and 1-0 at Kansas State).

WVU Basketball Tradition

- This is the 108th season and 114th year overall for West Virginia basketball, which began in 1903.
- The Mountaineers own a 1,726-1,066 all-time record in intercollegiate basketball competition, ranking the Mountaineers 23rd in wins among all Division I schools.
- WVU has earned 27 NCAA berths and 16 NIT trips since 1941, and has finished in the Top 25 19 times, including an amazing nine straight years from 1955-63.
- In the past 12 years, WVU has reached the NCAA Sweet 16 in 2015, NIT First Round in 2014, NCAA Second Round in 2012, NCAA Third Round in 2011, the NCAA Final Four in 2010, made the NCAA Tournament in 2009, reached the NCAA Sweet 16 in 2008, won the NIT in 2007, reached the NCAA Sweet 16 in 2006 and made it to the NCAA Elite Eight in 2005.
- In 1958, the Mountaineers finished the regular season ranked No. 1 in both polls and in 1959, West Virginia, led by All-America guard Jerry West, lost in the NCAA finals to California.
- West Virginia has had 11 first team All-Americans, headlined by West, who went on to become one of basketball's all-time greats with the NBA's Los Angeles Lakers.
- Most recently, Juwan Staten was named to the Lute Olson All-America team in 2015, Da'Sean Butler earned All-America first team honors in 2010 by John Wooden and Basketball Times and Kevin Jones earned All-America first team honors in 2012 by John Wooden
- Besides West, some of basketball's biggest names have been affiliated with the Old Gold & Blue, including former Lakers coach and general manager Fred Schaus, former NBA President of Basketball Operations Rod Thorn and former Utah Jazz broadcaster and NBA Hall of Famer "Hot Rod" Hundley.
- West Virginia has played in four different home venues: the ROTC Armory (1903-15), The Ark (1916-27), Stansbury Hall (1928-69) and the WVU Coliseum (1970-present). When the WVU Coliseum was closed due to asbestos removal during the 1999-2000 season, WVU played home games in Charleston, Wheeling and Fairmont.

When West Virginia ...

Plays a home game: 16-2 Plays a road game: 6-4 Plays a game at a neutral site: 2-1 Plays a Big 12 game: 12-6 Plays a non-conference game: 12-1

Plays on Sunday: 1-0 Plays on Monday: 3-2 Plays on Tuesday: 4-1 Plays on Wednesday: 2-1 Plays on Thursday: 1-0 Plays on Friday: 4-1 Plays on Saturday: 9-2

Wears white uniforms: 12-4 Wears blue uniforms: 7-3 Wears gold uniforms: 5-0 Wears black uniforms: 0-0

Wins the tipoff: 9-5 Is ahead at halftime: 20-5 Is behind at halftime: 3-2 Is tied at halftime: 1-0 Plays an overtime game: 1-3 Leads by 10 or more points: 20-3 Trails by 10 or more points: 2-4 Leads entering the final minute: 24-2 Is behind entering the final minute: 0-5 Is tied entering the final minute: 0-0

Shoots 50% or better from the field: 5-0 Shoots less than 50% from the field: 19-7 Allows the opponent to shoot 50% or better: 0-3 Holds the opponent to less than 50%: 24-4 Outshoots the opponent: 18-1

Outrebounds the opponent: 14-5 Is outrebounded by the opponent: 7-2 Has the same number of rebounds as the opponent: 3-0 Outscores the opponent in bench scoring: 22-5 Is outscored by the opponent's bench: 2-2 Scores the same as the opponent's bench: 0-0

Shoots more free throws than the opponent: 16-2 Shoots fewer free throws than the opponent: 7-5 Shoots the same number of free throws as the opponent: 1-0 Commits more fouls than the opponent: 6-6 Commits fewer fouls than the opponent: 17-1 Commits the same number of fouls as the opponent: 1-0 Has more turnovers than the opponent: 1-4 Has fewer turnovers than the opponent: 23-3 Has the same number of turnovers as the opponent: 0-0

Scores less than 60 points: 0-0 Scores 60-69 points: 3-1 Scores 70-79 points: 2-4 Scores 80 or more points: 19-2 Allows the opponent less than 60 points: 8-0 Allows the opponent 60-69 points: 9-0 Allows the opponent 70-79 points: 7-3 Allows the opponent more than 80 points: 0-4

West Virginia In Its 24 Wins/7 Losses

WVU's field goal percentage: 47.1/43.2 WVU's free throw percentage: 68.7/69.0 WVU's 3-point field goal percentage: 36.7/34.0 WVU's free throw attempts/game: 25.5/22.6 WVU's offensive rebounds/game: 14.9/13.1 WVU's rebounds/game: 38.3/33.4 WVU's rebound margin/game: +4.0/-2.1 WVU's assists/game: 17.0/14.4 WVU's turnovers/game: 11.6/14.9 WVU's points/game: 86.1/76.0 Opponent's field goal percentage: 40.6/48.1 Opponent's points/game: 62.9/80.4 Opponent's turnovers/game: 22.7/16.0 Opponent's free throw attempts/game: 20.6/30.1

Wins are first, followed by losses











Phillips 66 Big 12 Men's Basketball Championship Notebook

- West Virginia will be playing in its fifth Phillips 66 Big 12 Men's Basketball Championship.
- Coach Bob Huggins is 9-8 in conference championship play at West Virginia.
- Huggins is 3-5 in Big 12 Championship play. At Kansas State in 2006-07, the Wildcats defeated Texas Tech, 66-45, before falling to Kansas, 67-61. In WVU's first year in the Big 12, the No. 8-seeded Mountaineers fell to Texas Tech, 71-69. Three years ago, the No. 6-seeded Mountaineers fell to Texas, 66-49. Two years ago, the No. 5-seeded Mountaineers lost to Baylor, 80-70. Last year, the No. 2-seeded Mountaineers defeated TCU (86-66) and Oklahoma (69-67) before falling to Kansas (81-71) in the championship game.
- WVU's most recent conference championship came in 2010 when WVU won its first Big East Championship title after defeating Cincinnati, Notre Dame and Georgetown.
- The wins over Cincinnati and Georgetown were on Da'Sean Butler game-winning shots. WVU never trailed in the second half in any of the three games, despite winning the three games by a combined seven points.
- West Virginia has reached the semifinals in four of its nine conference tournaments under Bob Huggins.
- WVU has reached the semifinals in five of the last 12 conference championships with a Big East Championship finals appearance in 2005 and a tournament title in 2010.
- West Virginia has won 13 of its last 24 conference championship games, all of those coming since 2005.
- Prior to 2010, the last time WVU won a conference championship was in 1983-84 when the Mountaineers won three games in winning the Atlantic 10 tournament.

Huggins in Division I Conference Tournaments

- Bob Huggins is coaching in his 29th Division I conference tournament in his sixth different league (Ohio Valley 1985-87; Metro 1989-91; Great Midwest 1991-95; Conference USA 1996-2005; Big 12 2007; Big East 2008-12; Big 12 2013-).
- He has posted a 40-18 mark in his career in conference tournaments, including 10 championships in four different leagues.
- Huggins won the Big East Championship in 2010, Ohio Valley Championship in 1986, Great Midwest in 1992, 1993, 1994, 1995 and 1996 and Conference USA in 1998, 2002 and 2004.
- His Walsh College teams won the American Mideast in 1982 and 1983.

1984-85

Akron (Ohio Valley/12-14, 6-8)

Did Not Make Conference Tournament

Akron (Ohio Valley/22-8, 10-4)

67-58, W - Tennessee Tech

68-63. W - Middle Tennessee

Akron (Ohio Valley/21-9, 9-5)

103-74, W - Youngstown State 85-94, L - Eastern Kentucky

Akron (21-7)

No Conference Affiliation

1988-89

Akron (21-8)

No Conference Affiliation

1989-90

Cincinnnati (Metro/20-14, 9-5)

65-64 OT, W - Florida State 63-75. L - Southern Miss

1990-91

Cincinnnati (Metro/18-12, 8-6)

69-75, L - Virginia Tech

Cincinnnati (Great Midwest/29-5, 8-2)

62-49, W - Marquette 75-63 W - Memphis

Cincinnnati (Great Midwest/27-5, 8-2)

78-69. W - DePau 77-72 W - Memphis

Cincinnnati (Great Midwest/22-10, 7-5)

95-86. W - DePaul 72-63. W - Marguette 68-47, W - Memphis

1994-95

Cincinnnati (Great Midwest/23-11, 7-5)

96-95 OT. W - DePaul 77-64, W - Memphis 67-65, W - Saint Louis

Cincinnnati (Conference USA/28-5, 11-3)

62-59 OT, W - Saint Louis 92-81, W - Louisville 85-84 OT, W - Marquette

Cincinnnati (Conference USA/26-8, 12-2)

71-43. W - Saint Louis 79-91, L - Louisville

1997-98

Cincinnnati (Conference USA/27-6, 14-2)

64-50. W - Louisville 100-85, W - UAB 71-57, W - Charlotte

1998-99

Cincinnnati (Conference USA/27-6, 14-2)

76-56, W - South Florida 52-55, L - Charlotte

Cincinnnati (Conference USA/29-4, 16-0)

58-68, L - Charlotte

2000-01

Cincinnnati (Conference USA/25-10, 11-5)

73-70. W - UAB 89-79, W - Memphis 72-80, L - Charlotte

Cincinnnati (Conference USA/31-4, 14-2)

79-57. W - South Florida 71-55. W - Charlotte 77-63, W - Marquette

2002-03

Cincinnnati (Conference USA/17-12, 9-7)

61-63. L - Southern Miss

2003-04

Cincinnnati (Conference USA/25-7, 12-4)

64-62, W - Louisville 66-46. W - Saint Louis 55-50, W - DePaul

2004-05

Cincinnnati (Conference USA/25-7, 12-4)

68-80, L - South Florida

2006-07

Kansas State (Big 12/23-12, 10-6)

66-45, W - Texas Tech 61-67, L - Kansas

West Virginia (Big East/26-11, 11-7)

58-53, W - Providence 78-72, W - Connecticut 55-72, L - Georgetown

2008-09

West Virginia (Big East/23-12, 10-8)

74-62, W - Notre Dame 74-60. W - Pitt 69-74 OT, L - Syracuse

2009-10

West Virginia (Big East/31-7, 13-5)

54-51, W - Cincinnati 53-51. W - Notre Dame 60-58, W - Georgetown

2010-11

West Virginia (Big East/21-12, 11-7)

61-67, L - Marquette

West Virginia (Big East/19-14, 9-9)

67-71 OT, L - Connecticut

West Virginia (Big 12/13-19, 6-12)

69-71. L - Texas Tech

West Virginia (Big 12/17-16, 9-9)

49-66. L - Texas

2014-15

West Virginia (Big 12/25-10, 11-7)

70-80, L - Baylor

West Virginia (Big 12/26-9, 13-5)

86-66, W - TCU 69-67, W - Oklahoma 71-81, L - Kansas

2016-17

West Virginia (Big 12/24-7, 12-6)

Texas Tech or Texas











2016 Big 12 Championship

No. 1/1 Kansas 81, No. 9/8 West Virginia 71 March 12, 2016 • Sprint Center

Kansas City, Mo. • Phillips 66 Big 12 Championship

| West | Virginia | 71 | • 26-8, | 13-5 |
|------|----------|----|---------|------|
| | | | | |

| | | | Total | 3-Ptr | | Re | boun | ds | | | | | | | |
|----|----------------------|---------|-------------|-----------|--------|-----|-------|-----|------|----|-----|-----|-----|-----|----------|
| 21 | Player | | FG-FGA | FG-FGA | FT-FTA | Off | Def | Tot | PF | TP | Α | TO | Blk | Sti | Min |
| 1 | Adrian, Nathan | f | 3-5 | 0-2 | 0-0 | 1 | 2 | 3 | 2 | 6 | - 1 | 0 | 0 | 2 | 20 |
| 2 | 3 Ahmad, Esa | f | 3-4 | 0-0 | 0-0 | 0 | 2 | 2 | 2 | 6 | 2 | - 1 | 0 | 0 | 16 |
| 4 | Williams, Devin | f | 9-12 | 0-0 | 13-15 | 3 | 7 | 10 | 5 | 31 | 2 | 3 | 0 | 2 | 29 |
| 00 | 2 Carter, Jevon | g | 2-7 | 0-4 | 0-1 | -1 | 4 | 5 | 4 | 4 | 4 | 2 | 0 | 0 | 24 |
| 0 | Miles Jr., Daxter | g | 3-7 | 1-4 | 0-0 | - 1 | 0 | - 1 | 5 | 7 | 0 | 3 | 0 | - 1 | 24 |
| 0 | Holton, Jonathan | | 0-3 | 0-1 | 0-0 | 2 | 3 | 5 | 2 | 0 | 2 | 3 | 0 | 2 | 26 |
| 0 | s Paige, Jaysean | | 3-7 | 0-1 | 0-0 | - 1 | 0 | - 1 | 2 | 6 | - 1 | 4 | 0 | 3 | 25 |
| 13 | 2 Phillip, Tarik | | 1-7 | 1-3 | 2-6 | 0 | - 1 | 1 | 2 | 5 | 3 | 3 | 0 | 3 | 25 |
| 45 | s Macon, Elijah | | 2-5 | 0-0 | 2-2 | 2 | - 1 | 3 | 0 | 6 | 0 | 0 | 0 | - 1 | 11 |
| | Team | | | | | -1 | 0 | 1 | | | | - 1 | | | |
| | Totals | | 26-57 | 2-15 | 17-24 | 12 | 20 | 32 | 24 | 71 | 15 | 20 | 0 | 14 | 200 |
| | FG % 1st Half: 14-29 | | | 2-28 42.1 | | | 26-57 | | 5.6% | | | | | | Deadball |
| | 3FG % 1st Half: 0-7 | | | 2-8 25.0 | | | 2-15 | | 3.3% | | | | | F | lebounds |
| | FT % 1st Half: 6-8 | 75.0% 2 | nd half: 11 | I-16 68.I | 3% Gai | me: | 17-24 | 7 | 0.8% | | | | | | 4 |

Kansas 81 • 30-4, 15-3

| | | | Total | 3-Ptr | | Re | boun | ds | | | | | | | |
|----|--------------------|---|--------|--------|--------|-----|------|-----|----|-----|-----|----|-----|-----|-----|
| as | Player | | FG-FGA | FG-FGA | FT-FTA | Off | Def | Tot | PF | TP | Α | TO | Blk | Sti | Min |
| 33 | Lucas, Landen | f | 2-2 | 0-0 | 2-2 | 2 | 5 | 7 | 5 | 6 | 1 | 3 | 0 | 1 | 24 |
| 34 | Ellis, Perry | f | 5-11 | 0-1 | 7-7 | -1 | 4 | 5 | 2 | 17 | 0 | 3 | - 1 | 0 | 33 |
| 00 | Mason III, Frank | g | 2-8 | 0-1 | 0-2 | - 1 | 2 | 3 | 3 | 4 | 7 | 2 | 0 | 0 | 38 |
| 01 | Selden Jr., Wayne | g | 8-13 | 3-5 | 2-2 | -1 | 3 | 4 | 3 | 21 | - 1 | 4 | 0 | - 1 | 37 |
| 04 | Graham, Devonte' | g | 6-10 | 5-6 | 10-10 | 0 | 5 | 5 | 2 | 27 | 3 | 3 | 0 | 4 | 34 |
| 10 | Mykhailiuk, Svi | | 0-1 | 0-1 | 0-0 | 0 | 0 | 0 | 0 | 0 | 0 | 0 | 0 | 0 | 3 |
| 14 | Greene, Brannen | | 1-1 | 1-1 | 0-0 | 0 | 0 | 0 | 1 | 3 | 2 | 2 | 0 | 0 | 9 |
| 15 | Bragg Jr., Carlton | | 1-2 | 0-0 | 0-0 | 0 | 2 | 2 | 4 | 2 | 0 | 0 | - 1 | 0 | 10 |
| 31 | Traylor, Jamari | | 0-0 | 0-0 | 1-2 | 0 | - 1 | 1 | 3 | - 1 | 0 | 3 | 0 | - 1 | 12 |
| | Team | | | | | 0 | 0 | 0 | | | | | | | |
| | Totals | | 25-48 | 9-15 | 22-25 | 5 | 22 | 27 | 23 | 81 | 14 | 20 | 2 | 7 | 200 |

FG % 1st Half: 12-26 46.2% 2nd half: 13-22 59.1% Game: 25-48 52.1% FG % 1st Half: 4-8 50.0% 2nd half: 5-7 71.4% Game: 9-15 60.0% FT % 1st Half: 5-7 71.4% 2nd half: 17-18 94.4% Game: 22-25 88.0%

Officials: Mark Whitehead, Tom Eades, Doug Sirmons Technical fouls: West Virginia-None. Kansas-None.

Alteriognos: 19040 Most Outstanding Player: D. Graham (KU) All-Tournament Team: D. Williams (WVU); G. Niang (ISU), B. Hield (OU), P. Ellis (KU), D. Graham (KU)

Score by periods 1st 2nd Total

| Score by periods | 1st | 2nd | Total |
|------------------|-----|-----|-------|
| West Virginia | 34 | 37 | 71 |
| Kansas | 33 | 48 | 81 |
| | | | |

ast FG - WVU 2nd-00:21, KU 2nd-00:33. argest lead - WVU by 6 1st-16:27, KU by 14 2nd-09:26. VVU led for 06:46. KU led for 30:31. Game was tied for 02:43.

| Points WVU | In Paint 34 | Off T/O 15 | 2nd Chance | Fast Break | Bench 17 |
|---------------|-------------------|------------------|---------------|---------------|-------------|
| KU | 20 | 26 | 7 | 11 | 6 |

)

Recap

Devonte' Graham tied a career high with 27 points to lift topranked Kansas to an 81-71 victory over West Virginia in the final of the Phillips 66 Big 12 Championship at the Sprint Center in Kansas City.

The sophomore made six of 10 shots from the floor, including five of six from three, and he hit all 10 free throws to lead the Jayhawks.

"We shot 13 percent from three and they shoot 60," West Virginia coach Bob Huggins said. "We just didn't make shots when we needed to and they did. Kansas is the No. 1 team in the country and when they shoot 60 percent (from three) and we commit 20 turnovers and only take nine more shots than they do, beating them is an impossibility."

Kansas (30-4) used a 7-0 run to start the second half to take control of the game. Graham keyed the run from behind the arc, two of his threes coming in succession as Kansas built its lead to 12.

KU had a 14-point advantage with 9:26 remaining on layup by Perry Ellis, but West Virginia, behind Devin Williams' career-high 31 points, began chipping away at Kansas' lead.

A Williams jumper, two Williams free throws, and a layup by Nathan Adrian got the run started, and later, five straight points from the Mountaineers made it a four-point game, 67-63, with 4:09 left.

Then, West Virginia got the ball back on a Frank Mason III turnover and Mason fouled Tarik Phillip as Phillip attempted to score. Unfortunately, Phillip missed both free throws, and following a Kansas timeout, Landon Lucas scored dose to the basket and was fouled by Jonathan Holton. Lucas made the free throw for a five-point swing.

After a Daxter Miles Jr. layup, Wayne Selden Jr. made a three with one second left on the shot clock, and then Graham added a pair of free throws with 1:33 remaining and that was it.

Graham got great support from Selden Jr., who scored 21 points on eight of 13 shooting, while Ellis contributed 17.

Williams made nine of 12 from the floor, hit 13 of 15 from the free line and pulled down 10 rebounds for his 32nd career double-double to earn a spot on the all-tournament team.

No other West Virginia player scored in double figures, the other eight guys who played shooting a combined 17-of-43.

Kansas shot 52.1 percent for the game, including hitting nine of 15 from three.

West Virginia shot a respectable 45.6 percent, but hit only two of 15 from behind the arc and also turned the ball over 20 times - the same number as Kansas - but the Jayhawks were able to outscore WVU 26-15 in points off those miscues.

Notebook

 West Virginia is now 2-4 all-time in the Phillips 66 Big 12 Men's Basketball Championship.

2016 Big 12 Championship

No. 9/8 West Virginia 69, No. 6/6 Oklahoma 67

March 11, 2016 • Sprint Center

Kansas City, Mo. ● Phillips 66 Big 12 Championship

Oklahoma 67 • 25-7, 12-6

| | | | Total | 3-Ptr | | Re | boun | ıds | | | | | | | |
|----|---|----------|------------|---------------------------------|--------|-----|-------------------------|-----|----------------------|----|-----|-----|-----|-----|---------------------------|
| 22 | Player | | FG-FGA | FG-FGA | FT-FTA | Off | Def | Tot | PF | TP | Α | то | Blk | Sti | Min |
| 00 | Spangler, Ryan | f | 3-4 | 2-3 | 4-6 | 1 | 3 | 4 | 3 | 12 | 2 | 2 | 2 | 1 | 33 |
| 12 | Lattin, Khadeem | f | 2-3 | 0-0 | 0-1 | 3 | 5 | 8 | 2 | 4 | 0 | - 1 | 3 | 3 | 24 |
| 10 | Woodard, Jordan | g | 4-7 | 3-3 | 0-1 | 0 | 2 | 2 | -1 | 11 | - 1 | 0 | 0 | 0 | 25 |
| 11 | Cousins, Isaiah | g | 5-10 | 3-5 | 2-2 | 0 | 0 | 0 | 2 | 15 | 4 | 7 | 0 | 2 | 36 |
| 24 | Hield, Buddy | g | 1-8 | 1-6 | 3-4 | 2 | 4 | 6 | 2 | 6 | 2 | 3 | 0 | 0 | 37 |
| 02 | Walker, Dinjiyl | | 0-0 | 0-0 | 0-0 | 0 | 0 | 0 | 0 | 0 | 0 | 3 | 0 | 0 | 5 |
| 03 | James, Christian | | 3-5 | 2-3 | 5-6 | - 1 | 4 | 5 | 3 | 13 | - 1 | 2 | 0 | 0 | 17 |
| 04 | McNeace, Jamuni | | 1-1 | 0-0 | 0-0 | 0 | - 1 | - 1 | 1 | 2 | 0 | 0 | 0 | 0 | 8 |
| 21 | Buford, Dante | | 1-3 | 0-1 | 2-2 | - 1 | - 1 | 2 | 0 | 4 | - 1 | 2 | 0 | 0 | 12 |
| 30 | Manyang, Akolda | | 0-0 | 0-0 | 0-0 | 0 | - 1 | - 1 | 0 | 0 | 0 | 0 | - 1 | 0 | 3 |
| | Team | | | | | 0 | 0 | 0 | | | | - 1 | | | |
| _ | Totals | | 20-41 | 11-21 | 16-22 | 8 | 21 | 29 | 14 | 67 | 11 | 21 | 6 | 6 | 200 |
| | FG % 1st Half: 9-19 3FG % 1st Half: 5-11 FT % 1st Half: 6-7 | 45.5% 20 | nd half: 6 | 1-22 50. -10 60. 0-15 66. | 0% Gar | me: | 20-41 11-21 16-22 | 5 | 8.8% 2.4% 2.7% | | | | | | Deadball tebounds 2 |

Most Virginia 60 + 26 7 12 F

| We | st Virginia 69 • 26-7 | , 13-5 | | | | | | | | | | | | |
|----|---|---------|------------|---------------------------------|--------|---------|--------|----------------------|----|-----|-----|-----|-----|-----------------------------|
| | | | Total | 3-Ptr | | Rebo | ounds | | | | | | | |
| ss | Player | | FG-FGA | FG-FGA | FT-FTA | Off D | ef Tot | PF | TP | Α | TO | Blk | Stl | Min |
| 11 | Adrian, Nathan | f | 0-1 | 0-1 | 0-0 | 1 | 0 1 | 3 | 0 | 0 | - 1 | 0 | 0 | 11 |
| 23 | Ahmad, Esa | f | 1-2 | 0-0 | 1-1 | 0 | 1 1 | 0 | 3 | 0 | - 1 | 0 | 3 | 13 |
| 41 | Williams, Devin | f | 4-9 | 0-0 | 1-2 | 5 | 6 11 | 4 | 9 | - 1 | 2 | 0 | 2 | 28 |
| 02 | Carter, Jevon | g | 8-13 | 6-9 | 4-4 | 0 | 1 1 | 2 | 26 | - 1 | 0 | 0 | 0 | 32 |
| 04 | Miles Jr., Daxter | g | 3-9 | 2-5 | 1-2 | 0 | 0 0 | 2 | 9 | 3 | - 1 | 0 | - 1 | 26 |
| 01 | Holton, Jonathan | | 2-6 | 1-1 | 1-2 | 2 | 3 5 | 4 | 6 | 3 | - 1 | 0 | 0 | 29 |
| 05 | Paige, Jaysean | | 3-10 | 0-4 | 4-4 | 0 | 1 1 | 2 | 10 | 0 | 3 | 0 | 3 | 27 |
| 12 | Phillip, Tarik | | 2-7 | 1-2 | 1-1 | 0 | 2 2 | 1 | 6 | - 1 | 4 | - 1 | 2 | 22 |
| 45 | Macon, Elijah | | 0-3 | 0-0 | 0-0 | 3 | 1 4 | 2 | 0 | - 1 | 0 | 0 | 0 | 12 |
| | Team | | | | | 3 | 1 4 | | | | - 1 | | | |
| | Totals | | 23-60 | 10-22 | 13-16 | 14 1 | 16 30 | 20 | 69 | 10 | 14 | 1 | 11 | 200 |
| | FG % 1st Half: 11-33 FG % 1st Half: 6-11 FT % 1st Half: 2-4 | 54.5% 2 | nd half: 4 | 2-27 44. -11 36. I-12 91. | 4% Gar | me: 10- | -22 4 | 8.3% 5.5% 1.3% | | | | | | Deadball tebounds 5,1 |

Officials: John Higgins, Doug Sirmons, Don Daily Technical fouls: Oklahoma-Cousins, Isaiah. West Virginia-None.

| Score by periods | 1st | 2nd | Total |
|------------------|-----|-----|-------|
| Oklahoma | 29 | 38 | 67 |
| West Virginia | 30 | 39 | 69 |

Last FG - OU 2nd-02:12, WVU 2nd-00:11. Largest lead - OU by 3 1st-19:39, WVU by 12 2nd-07:00. OU led for 07:05. WVU led for 29:20. Game was tied for 03:1

| Points | In Paint | Off T/O | 2nd Chance | Fast Break | Be |
|-----------|-------------|------------|---------------|---------------|-----|
| OU WVU | 16 20 | 17 24 | 13 10 | 5 12 | 1 2 |
| | Sco | re tied - | 4 times. | | |

Score fied - 4 time Lead changed - 91

Recap

The Mountaineers held Buddy Hield to just six points on 1-of-8 shooting as the Mountaineers pulled off a dramatic 69-67 victory over sixth-ranked Oklahoma to advance to the Phillips 66 Big 12 Championship game against top-ranked Kansas.

It took the Mountaineers about five extra minutes to learn their fate when, following a Jonathan Holton free throw with 1.8 seconds left that gave West Virginia a two-point lead, Oklahoma got the ball to Hield and he let one fly from about half court.

The ball banked in and Hield and his Oklahoma teammates ran up in the crowd and celebrated with Sooner fans. However, when the game's three officials went to the replay monitor, they determined that time had expired before the ball had left Hield's hand.

For 34 minutes, West Virginia was in complete control of the game and it was doing so by sending waves of defenders at Hield and forcing Oklahoma to turn the basketball over a season-high 21 times.

Isaiah Cousins had a nightmarish night with seven turnovers. Hield and Dinjiyl Walker finished with three each, while three other Sooner players had two turnovers.

Oklahoma's ball handling woes led to an 11-point West Virginia lead with 6:29 remaining and it appeared the Mountaineers were in great shape coming down the stretch with a much deeper bench.

Cousins got a three to go down with 6:10 left to make it 61-53. Then, two free throws by Cousins with 5:41 remaining reduced the

A Christian James basket with 4:44 made it a four-point game, and then two more free throws by James got OU's deficit down to two, 61-60

Another empty offensive possession by West Virginia opened the door for Oklahoma to take the lead, and it did on James' second three with 2:55 to make it 62-61, Oklahoma.

West Virginia's Tarik Phillip finally ended the scoring drought with a conventional three-point play when he was fouled by Ryan Spangler as he made a layup.

Cousins answered with a three to give OU back the lead with 2:12 left, and the Sooners got it to three on a pair of James free throws with 1:47 to go

Jaysean Paige was fouled by Spangler going to the basket, hit two free throws with 54 seconds to reduce Oklahoma's lead to one, 67-66.

Cousins missed at the other end, Phillip got the rebounds and Paige was able to get a short jumper to go down with 11 seconds left to put West Virginia back in the lead, 68-67.

Notebook

Jevon Carter's 26 points were a season high.

2016 Big 12 Championship

No. 9/8 West Virginia 86, TCU 66

March 10, 2016 • Sprint Center Kansas City, Mo. • Phillips 66 Big 12 Championship

| TOUGH | Total | 3-Pir | Rebounds | Rebound

Mont Virginia 96 + 25 7 12 5

| AAG | 51 VIIYIIIIA 00 * 23-1, 13- | 9 | | | | | | | | | | | | | |
|-----|--|------|------------|--------------------------------|--------|-----|-------------------------|-----|----------------------|----|-----|-----|-----|-----|-----------------------|
| | | | Total | 3-Ptr | | Rel | boun | ds | | | | | | | |
| au | Player | | FG-FGA | FG-FGA | FT-FTA | Off | Def | Tot | PF | TP | Α | TO | Blk | Sti | Min |
| 11 | Adrian, Nathan | f | 2-2 | 1-1 | 0-1 | 1 | 1 | 2 | 3 | 5 | - 1 | 1 | 0 | 0 | 11 |
| 23 | Ahmad, Esa | f | 2-3 | 0-0 | 1-2 | 1 | 0 | 1 | 3 | 5 | 0 | - 1 | 0 | 0 | 10 |
| 41 | Williams, Devin | f | 5-8 | 0-0 | 8-12 | 4 | 9 | 13 | 3 | 18 | 3 | - 1 | 0 | 0 | 26 |
| 02 | Carter, Jevon | g | 5-8 | 3-5 | 2-2 | 0 | 0 | 0 | 3 | 15 | 3 | 2 | 0 | 2 | 32 |
| 04 | Miles Jr., Daxter | g | 2-5 | 2-5 | 2-2 | 0 | - 1 | 1 | - 1 | 8 | 2 | - 1 | 0 | 1 | 25 |
| 00 | Myers, Teyvon | | 1-2 | 0-1 | 0-0 | 1 | 0 | 1 | 0 | 2 | - 1 | 1 | 0 | 0 | 5 |
| 01 | Holton, Jonathan | | 4-6 | 0-0 | 0-2 | 2 | 7 | 9 | 2 | 8 | 2 | 2 | 0 | 1 | 29 |
| 05 | Paige, Jaysean | | 5-11 | 2-6 | 0-0 | 2 | 3 | 5 | 4 | 12 | 3 | 2 | - 1 | 3 | 24 |
| 12 | Phillip, Tarik | | 4-7 | 3-6 | 2-4 | 0 | - 1 | 1 | 3 | 13 | 2 | 2 | 3 | - 1 | 24 |
| 20 | Watkins, Brandon | | 0-1 | 0-0 | 0-0 | 1 | 0 | 1 | 1 | 0 | 0 | 0 | - 1 | 0 | 5 |
| 45 | Macon, Elijah | | 0-1 | 0-0 | 0-0 | 0 | 2 | 2 | 3 | 0 | 0 | 1 | 1 | 0 | 9 |
| | Team | | | | | 0 | 0 | 0 | | | | 3 | | | |
| | Totals | | 30-54 | 11-24 | 15-25 | 12 | 24 | 36 | 26 | 86 | 17 | 17 | 6 | 8 | 200 |
| 3 | FG % 1st Half: 17-32 53.19 FG % 1st Half: 6-14 42.99 FT % 1st Half: 7-13 53.89 | 6 2r | nd half: 5 | 3-22 59. -10 50. -12 66. | 0% Gar | me: | 30-54 11-24 15-25 | 45 | 5.6% 5.8% 0.0% | | | | | | Deadba teboun 4 |

Officials: Mark Whitehead, Paul Janssen, Keith Kimble Technical fouls: TCU-TEAM. West Virginia-None. Attendance: 18972 TCU #33 Chris Washburn fouled out with 2:29 to play.

| Score by periods | 1st | 2nd | Total |
|------------------|-----|-----|-------|
| TCU | 36 | 30 | 66 |
| West Virginia | 47 | 39 | 86 |

Last FG - TCU 2nd-01:36, WVU 2nd-00:16. Largest lead - TCU None, WVU by 20 2nd-03:03. TCU led for 00:00. WVU led for 39:40. Game was tied for 00:17.



Recap

West Virginia shot 55.6 percent for the game – its best field goal percentage since making 57.7 percent of its shots against TCU back on January 4, and the two teams were called for a combined 48 fouls as the Mountaineers ran away with an 86-66 victory in a Phillips 66 Big 12 Championship quarterfinal round game played at the Sprint Center in Kansas City.

The triumph was West Virginia's first in conference tournament play since joining the Big 12 in 2012, and it was also the Mountaineers' first in conference tourney action since beating Georgetown in the finals of the 2010 Big East tournament played at Madison Square Garden in New York City

The Mountaineers never trailed, built a double-digit lead seven minutes into the game and maintained a comfortable margin throughout.

The dosest TCU could get was down nine with 9:36 remaining following a pair of Malique Trent free throws, but West Virginia answered with a Jaysean Paige three and eventually its lead swelled to 16, then to 18 and finally to 20 as the Horned Frogs began to wear down.

"That's kind of what we do," said West Virginia coach Bob Huggins. "We continue to pressure and it's an accumulative effect, hopefully it is, that we get to their legs a little bit and they start to miss some shots."

Williams scored 18 points and grabbed 13 rebounds (his 31st career double-double), Jevon Carter added 15, while Tarik Phillip (13) and Paige (12) came off the bench to contribute a combined 25 points for the Mountaineers.

Chauncey Collins led TCU with 18 points - nine of those coming from the free throw line, Trent scored 15, J.D. Miller had 12 and Vlad Brodziansky added 11 for the Horned Frogs, which finishes their season with a 12-21 overall record.

Notebook

- WVU has reached the semifinals in four of the nine conference tournaments under Huggins.
- West Virginia is is now 9:0 all-time against TCU. All nine meetings have come since both teams joined the Big 12 in 2012...
- Bob Huggins is 12-0 all-time against TCU (3-0 at Cincinnati and 9-0 at West Virginia).
- The win was the 200th for Huggins at West Virginia and his 790th all-time.









2015 Big 12 Championship

No. 18/18 Baylor 80, No. 20/20 West Virginia 70

March 12, 2015 ● Sprint Center

Kansas City, Mo. ● Phillips 66 Big 12 Championship

West Virginia 70 • 23-9, 11-7

| | | | Total | 3-Ptr | | Re | boun | ds | | | | | | | |
|----------------------|--------------------|---|--------|--------|--------|-----|------|-----|----|--------------------|-----|-----|-----|-----|-----|
| æ | Player | | FG-FGA | FG-FGA | FT-FTA | Off | Def | Tot | PF | TP | Α | TO | Blk | Stl | Min |
| 11 | Holton, Jonathan | f | 1-3 | 0-2 | 2-4 | 2 | 2 | 4 | 2 | 4 | - 1 | 1 | - 1 | 0 | 26 |
| 6 | Williams, Devin | f | 7-9 | 0-0 | 4-5 | 4 | 3 | 7 | 5 | 18 | 2 | - 1 | 0 | 0 | 25 |
| 1 | Adrian, Nathan | f | 0-1 | 0-0 | 0-0 | 0 | 0 | 0 | 3 | 0 | 5 | 2 | 0 | 0 | 14 |
| 2 | Carter, Jevon | g | 2-7 | 2-6 | 2-2 | 0 | 2 | 2 | 2 | 8 | 3 | 3 | 0 | 4 | 35 |
| 4 | Miles Jr., Daxter | g | 3-5 | 2-4 | 3-4 | 0 | 3 | 3 | 4 | 11 | 0 | - 1 | 0 | - 1 | 22 |
|) | Paige, Jaysean | | 6-14 | 4-9 | 2-2 | 0 | 3 | 3 | 3 | 18 | 2 | 3 | 0 | - 1 | 27 |
|) | Connor, Chase | | 0-0 | 0-0 | 0-0 | 0 | 0 | 0 | 1 | 0 | 0 | 0 | 0 | 0 | 3 |
| 2 | Phillip, Tarik | | 1-6 | 0-2 | 0-0 | 0 | 0 | 0 | 3 | 2 | 3 | 3 | 0 | - 1 | 17 |
| 0 | Watkins, Brandon | | 1-1 | 0-0 | 0-0 | 0 | - 1 | - 1 | 0 | 2 | 0 | 0 | - 1 | 0 | 9 |
| 1 | Williams, BillyDee | | 1-2 | 1-1 | 0-0 | 1 | - 1 | 2 | 0 | 3 | - 1 | 0 | 0 | 0 | 6 |
| 5 | Macon, Elijah | | 2-5 | 0-0 | 0-1 | 3 | 2 | 5 | 4 | 4 | 2 | 0 | - 1 | 0 | 16 |
| | Team | | | | | 1 | 0 | - 1 | | | | | | | |
| | Totals | | 24-53 | 9-24 | 13-18 | 11 | 17 | 28 | 27 | 70 | 19 | 14 | 3 | 7 | 200 |
| FG % 1st Half: 13-27 | | | | | | | | | | Deadbal Rebound | | | | | |

Raylor 80 + 24-8 11-7

| Da | yioi 00 - 24-0, 11-7 | | | | | | | | | | | | | | | |
|----|--|-------------------------|----|-----------|------------------------------------|--------|-----|------------------------|-----|----------------------|----|----|-----|-----|-----|---------------------------|
| | | | | Total | 3-Ptr | | Re | boun | ds | | | | | | | |
| 22 | Player | | | FG-FGA | FG-FGA | FT-FTA | Off | Def | Tot | PF | TP | Α | TO | Blk | Stl | Min |
| 00 | O'Neale, Royce | | f | 3-6 | 1-2 | 9-10 | 3 | 2 | 5 | 4 | 16 | 5 | 0 | 0 | -1 | 31 |
| 02 | Gathers, Rico | | f | 4-7 | 0-0 | 7-11 | 2 | 7 | 9 | 2 | 15 | 0 | - 1 | - 1 | - 1 | 28 |
| 35 | Motley, Johnathan | | f | 4-7 | 0-0 | 1-1 | 3 | 2 | 5 | 4 | 9 | 0 | 2 | - 1 | 0 | 17 |
| 01 | Chery, Kenny | | g | 1-7 | 0-3 | 3-4 | 0 | 4 | 4 | 2 | 5 | 7 | 2 | 0 | - 1 | 34 |
| 11 | Medford, Lester | | g | 5-8 | 0-2 | 0-0 | 0 | - 1 | 1 | 3 | 10 | 0 | - 1 | 0 | - 1 | 34 |
| 21 | Prince, Taurean | | | 7-9 | 3-5 | 1-2 | 0 | - 1 | - 1 | 5 | 18 | 2 | 3 | 0 | 3 | 29 |
| 24 | Wainright, Ishmail | | | 1-2 | 0-0 | 5-6 | - 1 | 5 | 6 | 1 | 7 | 1 | 0 | 0 | - 1 | 15 |
| 25 | Freeman, Al | | | 0-3 | 0-2 | 0-0 | 0 | 0 | 0 | 0 | 0 | 0 | - 1 | 0 | 0 | 12 |
| | Team | | | | | | 0 | 0 | 0 | | | | | | | |
| | Totals | | | 25-49 | 4-14 | 26-34 | 9 | 22 | 31 | 21 | 80 | 15 | 10 | 2 | 8 | 200 |
| 3 | FG % 1st Half: 13-27 FG % 1st Half: 1-9 FT % 1st Half: 11-14 | 48.1% 11.1% 78.6% | 21 | d half: 3 | 2-22 54.5 3-5 60.0 5-20 75.0 | 0% Gar | ne: | 25-49 4-14 26-34 | 2 | 1.0% 8.6% 6.5% | | | | | | Deadball tebounds 6 |

| Vest Virginia 3 | 36 | 34 | 70 |
|-----------------|----|----|----|
| Baylor 3 | 38 | 42 | 80 |

Last FG - WVU 2nd-06:37, BU 2nd-03:16. Largest lead - WVU by 6 1st-04:36, BU by 10 2nd-00:24. WVU led for 10:45. BU led for 23:07. Game was tied for 06:08

| Points WVU BU | In Paint 20 40 | Off T/O 11 15 | 2nd Chance 8 10 | Fast Break 2 14 | Bench 29 25 |
|---------------------|-------------------------|------------------------|--------------------------|--------------------------|-------------------|
| | | | | | |

Recap

Baylor used a 23-10 run over the final nine minutes of the game to defeat West Virginia, 80-70, in a Big 12 Championship quarterfinal round game at the Sprint Center in Kansas City, Missouri.

Fifth-seeded West Virginia, playing without All-Big 12 guard Juwan Staten for a fourth consecutive game and senior guard Gary Browne for a third straight game, was also minus its top inside player, Devin Williams for the remaining 2:02 of the contest when he drew his fifth personal foul.

Williams had scored 18 points and grabbed seven rebounds at the time of his disqualification.

West Virginia (23-9) used the 3-ball to stick close to the fourthseeded Bears, going 6-of-11 from behind the arc in the first half to trail by only two at the break. In the prior two meetings against Baylor, West Virginia was behind by 16 points at halftime in Morgantown and by 14 at halftime in Waco.

The game remained close until 3:57 to go when West Virginia, trailing by one at 67-66, made two critical live-ball turnovers that resulted in Baylor baskets. The first came at midcourt when Taurean Prince picked off a Daxter Miles Jr. pass that resulted in a Rico Gathers dunk. Then the next time down the floor, the Mountaineers turned the ball over again when Kenny Chery came up with the basketball and that led to a Lester Medford layup.

In the snap of a finger, instead of a one-possession game it was now a five-point Baylor lead, which the Bears expanded over the final two minutes when Williams was no longer in the game and West Virginia was taking long 3s to try and get back in it.

The Mountaineers' last field goal came with 6:34 remaining on Elijah Macon's tip-in basket.

Baylor (24-8) had a 40-20 advantage in points in the paint and a 14-2 edge in fast break points, while West Virginia, after shooting right around 50 percent in the first half, finished the game hitting 45.3 percent of its field goal attempts.

Baylor made 25 of its 49 field goal attempts for 51 percent and also had a big edge at the foul line, hitting 26 of 34 compared to just 13 of 18 for West Virginia.

In Baylor's three double-digit victories over the Mountaineers this season, the Bears attempted 102 free throws, making 73, while West Virginia tried 55 and made 36.

Prince (18), Royce O'Neale (16) and Gathers (15) were Baylor's top scorers. Gathers also grabbed a team best nine rebounds.

Besides Williams' 18, Jaysean Paige scored a career-high 18 - 12 of those coming from 3.

2014 Big 12 Championship

Texas 66, West Virginia 49

March 13, 2014 • Sprint Center Kansas City, Mo. • Phillips 66 Big 12 Championship

West Virginia 49 • 17-15, 9-9

| ı | | | | | | Total | 3-Ptr | | Reb | oour | ıds | | | | | | | |
|---|-----|---|--------------------|------------------------|-----|---------|-----------------------|--------|-----|---------------------|-----|----------------------|----|----|----|-----|-----|----------------------|
| ı | ## | Player | | | | FG-FGA | FG-FGA | FT-FTA | Off | Def | Tot | PF | TP | Α | TO | Blk | Stl | Min |
| ı | 00 | Dibo, Rémi | i | | f | 2-6 | 0-2 | 0-0 | 0 | 1 | 1 | 5 | 4 | 2 | 0 | 0 | 1 | 14 |
| ı | 05 | Williams, D | evin | | f | 1-6 | 0-0 | 0-0 | 1 | 2 | 3 | 3 | 2 | 2 | 3 | 0 | 1 | 28 |
| ı | 11 | Adrian, Nat | than | | f | 3-9 | 1-4 | 0-0 | 6 | 0 | 6 | 4 | 7 | 1 | 1 | 1 | 1 | 28 |
| ı | 03 | Staten, Juv | van | | g | 1-11 | 0-0 | 2-4 | 1 | 2 | 3 | 1 | 4 | 2 | 2 | 0 | 4 | 28 |
| ı | 10 | Harris, Ero | n | | g | 1-5 | 1-3 | 0-0 | 1 | 0 | 1 | 5 | 3 | 1 | 1 | 0 | 0 | 22 |
| ı | 04 | Connor, Ch | nase | | | 0-1 | 0-1 | 0-0 | 0 | 0 | 0 | 1 | 0 | 0 | 0 | 0 | 0 | 3 |
| ı | 14 | Browne, Ga | ary | | | 2-6 | 2-4 | 0-0 | 0 | 2 | 2 | 0 | 6 | 3 | 3 | 0 | 3 | 25 |
| ı | 15 | Henderson | , Terr | y | | 3-9 | 2-6 | 0-0 | 0 | 3 | 3 | 1 | 8 | 3 | 1 | 1 | 0 | 22 |
| ı | 20 | Watkins, B | rando | on | | 5-11 | 0-0 | 0-0 | 3 | 4 | 7 | 2 | 10 | 0 | 0 | 0 | 0 | 22 |
| ı | 34 | Noreen, Ke | evin | | | 2-2 | 0-0 | 1-1 | 1 | 1 | 2 | 0 | 5 | 0 | 0 | 0 | 0 | 8 |
| ı | | Team | | | | | | | 3 | 3 | 6 | | | | 1 | | | |
| ı | | Totals | | | | 20-66 | 6-20 | 3-5 | 16 | 18 | 34 | 22 | 49 | 14 | 12 | 2 | 10 | 200 |
| | 3FG | % 1st Half: % 1st Half: % 1st Half: | 6-33 0-8 2-3 | 18.2% 0.0% 66.7% | 2nd | half: 6 | 1-33 42.4 -12 50.0 | 0% Gan | ne: | 0-66 6-20 3-5 | 30 | 0.3% 0.0% 0.0% | | | | | | Deadball Sebounds |

Texas 66 • 23-9, 11-7

| | | | Total | 3-Ptr | | Rel | oour | ıds | | | | | | | |
|----|-----------------------------|-----|----------|----------|--------|-------|-------|------|-----|----|----|----|-----|-----|----------|
| ## | Player | | FG-FGA | FG-FGA | FT-FTA | Off | Def | Tot | PF | TP | Α | TO | Blk | Stl | Min |
| 10 | Holmes, Jonathan | f | 7-8 | 2-3 | 4-4 | 1 | 6 | 7 | 1 | 20 | 3 | 0 | 1 | 1 | 18 |
| 55 | Ridley, Cameron | С | 2-3 | 0-0 | 1-2 | 1 | 7 | 8 | 3 | 5 | 1 | 2 | 2 | 0 | 22 |
| 01 | Taylor, Isaiah | g | 1-5 | 0-1 | 2-5 | 0 | 1 | 1 | 3 | 4 | 1 | 5 | 0 | 0 | 21 |
| 02 | Holland, Demarcus | g | 2-4 | 0-1 | 2-2 | 0 | 2 | 2 | 0 | 6 | 2 | 1 | 0 | 1 | 25 |
| 03 | Felix, Javan | g | 6-12 | 4-8 | 0-0 | 0 | 3 | 3 | 2 | 16 | 6 | 1 | 0 | 0 | 28 |
| 00 | Yancy, Kendal | | 0-3 | 0-1 | 3-4 | 0 | 4 | 4 | 1 | 3 | 3 | 0 | 0 | 0 | 20 |
| 05 | Croaker, Damarcus | | 1-1 | 0-0 | 0-0 | 0 | 0 | 0 | 0 | 2 | 0 | 0 | 0 | 0 | 5 |
| 21 | Lammert, Connor | | 1-4 | 0-2 | 0-1 | 0 | 3 | 3 | 0 | 2 | 3 | 1 | 2 | 0 | 26 |
| 24 | Walker, Martez | | 1-3 | 1-1 | 3-3 | 3 | 1 | 4 | 1 | 6 | 0 | 2 | 0 | 0 | 19 |
| 44 | Ibeh, Prince | | 1-2 | 0-0 | 0-2 | 2 | 2 | 4 | 4 | 2 | 0 | 2 | 2 | 0 | 16 |
| | Team | | | | | 2 | 1 | 3 | | | | 1 | | | |
| | Totals | | 22-45 | 7-17 | 15-23 | 9 | 30 | 39 | 15 | 66 | 19 | 15 | 7 | 2 | 200 |
| FC | 6 % 1st Half: 12-24 50.0% 2 | 2nc | half: 10 | -21 47.6 | 5% Gan | ne: 2 | 22-45 | 5 48 | .9% | | | | | | Deadball |

Officials: John Higgins, Doug Sirmons, Keith Kimble Technical fouls: West Virginia-None. Texas-None. Attendance: 18972

3FG % 1st Half: 4-11 36.4% 2nd half: 3-6 50.0% Game: 7-17 41.2% FT % 1st Half: 7-7 100.0 2nd half: 8-16 50.0% Game: 15-23 65.2%

| Score by periods | 1st | 2nd | Total |
|------------------|-----|-----|-------|
| West Virginia | 14 | 35 | 49 |
| Towas | 25 | 21 | 66 |

Last FG - WVU 2nd-00:09, UT 2nd-00:13. Largest lead - WVU None, UT by 30 2nd-09:47.

Recap

Texas scored the game's first 12 points and never looked back in depositing West Virginia 66-49 in a Big 12 Championship quarterfinal matchup at the Sprint Center in Kansas City, Mo.

Jonathan Holmes scored 20 points and Jevan Felix added 16 to help the Longhorns (23-9) advance to the semifinals.

West Virginia (17-15) missed its first eight shots and finished the first half converting only 6 of 33 from the floor. By then the outcome was already decided with the Longhorns leading by 21 points at the break.

In the second half, Texas was able to rest its starters with its lead swelling to as many as 30 points.

Reserve forward Brandon Watkins scored the first four points of the game for West Virginia and finished with a team-high 10 points. He was the only Mountaineer player to reach double figures.

First team all-Big 12 guard Juwan Staten was 1 of 9 shooting in the first half and finished the game I of II from the floor for four points before rolling his ankle midway through the second half. He spent the remainder of the game with ice on his ankle while sitting on the bench.

Eron Harris also struggled to get into the offensive flow, attempting just five shots and finishing with three points.

Staten and Harris were No. 1 and No. 4 in the Big 12 in scoring during the regular season, averaging a combined 36.3 points per game. This game, they combined to score just seven points.

"I certainly didn't see it coming," said West Virginia coach Bob Huggins. "I thought we had three enthusiastic days of practices. When you rely on jump shots it makes it extremely difficult."

As it did in the prior two meetings, Texas dominated the paint on both ends of the floor and kept West Virginia from getting many easy baskets. The Longhorns had a 39-34 advantage on the glass and limited the Mountaineers to just 30.3 percent shooting for the game.

- Texas defeated West Virginia for the third time in 2013-14.
- WVU's 49 points were a season low.

2013 Big 12 Championship

Texas Tech 71, West Virginia 69

March 13, 2013 • Sprint Center Kansas City, Mo. ● Phillips 66 Big 12 Championship

Texas Tech 71 • 11-19, 3-15

| | | Total | 3-Ptr | | Re | boun | ds | | | | | | | |
|----|-------------------|--------|--------|--------|-----|------|-----|----|----|----|-----|-----|-----|-----|
| ## | Player | FG-FGA | FG-FGA | FT-FTA | Off | Def | Tot | PF | TP | Α | TO | Blk | Stl | Mi |
| 11 | Kravic, Dejan f | 4-7 | 0-0 | 2-4 | 5 | 2 | 7 | 1 | 10 | 1 | 2 | 2 | 1 | 3: |
| 32 | Tolbert, Jordan f | 5-8 | 0-0 | 1-3 | 0 | -1 | - 1 | 5 | 11 | 0 | 2 | 1 | -1 | 22 |
| 05 | Gray, Josh g | 2-8 | 0-0 | 6-6 | 1 | 6 | 7 | 1 | 10 | 6 | 3 | 0 | 2 | 32 |
| 23 | Williams, Jamal g | 1-3 | 1-2 | 0-0 | 1 | 2 | 3 | 2 | 3 | 4 | 2 | 0 | 3 | 2 |
| 55 | Nurse, Ty g | 3-4 | 3-4 | 3-4 | 0 | 0 | 0 | 1 | 12 | 2 | 0 | 0 | 0 | 19 |
| 02 | Hannahs, Dusty | 1-4 | 1-2 | 0-0 | 0 | -1 | - 1 | 3 | 3 | 1 | 2 | 0 | 0 | 19 |
| 10 | Robinson, Daylen | 0-1 | 0-0 | 0-0 | 0 | 2 | 2 | 1 | 0 | 1 | - 1 | 0 | 0 | 11 |
| 20 | Gotcher, Toddrick | 2-2 | 0-0 | 0-0 | 0 | -1 | - 1 | 2 | 4 | 0 | 0 | 0 | 0 | 16 |
| 30 | Crockett, Jaye | 6-12 | 3-3 | 3-4 | 2 | 2 | 4 | 2 | 18 | 1 | 3 | 0 | 0 | 20 |
| 35 | Lammert, Clark | 0-3 | 0-1 | 0-0 | 2 | 0 | 2 | 0 | 0 | 0 | - 1 | 0 | 0 | 4 |
| | Team | | | | 3 | 0 | 3 | | | | | | | |
| | Totals | 24-52 | 8-12 | 15-21 | 14 | 17 | 31 | 18 | 71 | 16 | 16 | 3 | 7 | 200 |
| | | | | | | | | | | | | | | |

FG % 1st Half: 12-27 44.4% 2nd half: 12-25 48.0% Game: 24-52 46.2% 3FG % 1st Half: 5-7 71.4% 2nd half: 3-5 60.0% Game: 8-12 66.7% FT % 1st Half: 8-10 80.0% 2nd half: 7-11 63.6% Game: 15-21 71.4%

West Virginia 69 • 13-19, 6-12

| | | | lotal | 3-Ptr | | Re | boun | ds | | | | | | | |
|----|---------------------|---|--------|--------|--------|-----|------|-----|----|----|-----|-----|-----|-----|-----|
| ## | Player | | FG-FGA | FG-FGA | FT-FTA | Off | Def | Tot | PF | TP | Α | TO | Blk | Stl | Min |
| 13 | Kilicli, Deniz | f | 4-7 | 0-0 | 2-4 | 1 | 1 | 2 | 4 | 10 | 1 | 2 | 1 | 0 | 20 |
| 34 | Noreen, Kevin | f | 2-6 | 0-1 | 4-4 | 3 | 3 | 6 | 3 | 8 | 2 | 2 | 2 | - 1 | 22 |
| 03 | Staten, Juwan | g | 0-0 | 0-0 | 0-0 | 0 | -1 | - 1 | 0 | 0 | - 1 | - 1 | 1 | 2 | 19 |
| 10 | Harris, Eron | g | 3-8 | 1-4 | 2-2 | 0 | 3 | 3 | 2 | 9 | 2 | 3 | 0 | 2 | 38 |
| 21 | Humphrey, Matt | g | 3-4 | 1-2 | 0-0 | 0 | -1 | - 1 | 2 | 7 | 0 | 0 | 0 | - 1 | 11 |
| 01 | Rutledge, Dominique | | 1-1 | 0-0 | 2-3 | 2 | 2 | 4 | 1 | 4 | 0 | 3 | 1 | 0 | 13 |
| 04 | Hinds, Jabarie | | 2-7 | 1-3 | 0-0 | 0 | 0 | 0 | 1 | 5 | 2 | 2 | 0 | - 1 | 21 |
| 14 | Browne, Gary | | 0-0 | 0-0 | 0-0 | 0 | 0 | 0 | 0 | 0 | 0 | 0 | 0 | 0 | 5 |
| 15 | Henderson, Terry | | 5-9 | 1-3 | 1-1 | 1 | 0 | - 1 | 1 | 12 | - 1 | 0 | 0 | 0 | 28 |
| 24 | Murray, Aaric | | 4-5 | 1-1 | 2-2 | 2 | 6 | 8 | 2 | 11 | 2 | 2 | 3 | - 1 | 18 |
| 55 | Miles, Keaton | | 1-2 | 0-0 | 1-2 | 0 | 0 | 0 | 3 | 3 | 1 | 0 | 0 | 0 | 5 |
| | Team | | | | | 1 | _1 | 2 | | | | | | | |
| | Totals | | 25-49 | 5-14 | 14-18 | 10 | 18 | 28 | 19 | 69 | 12 | 15 | 8 | 8 | 200 |
| | | | | | | | | | | | | | | | |

FG % 1st Half: 11-22 50.0% 2nd half: 14-27 51.9% Game: 25-49 51.0% 3FG % 1st Half: 2-5 40.0% 2nd half: 3-9 33.3% Game: 5-14 35.7% FT % 1st Half: 8-9 88.9% 2nd half: 6-9 66.7% Game: 14-18 77.8%

Officials: John Higgins, Gerry Pollard, Doug Sirmons Technical fouls: Texas Tech-None. West Virginia-Humphrey, Matt; Murray,

Attendance: Phillips 66 Big 12 Championship - First Round

Score by periods West Virginia

Last FG - TTU 2nd-00:01, WVU 2nd-03:22. Laroest lead - TTU by 14 1st-06:01, WVU by 2 2nd-08:32.

Dejan Kravic's follow-up basket with 0.4 seconds left lifted ninth-seeded Texas Tech to a 71-69 victory over eighth-seeded West Virginia in the opening round of the Phillips 66 Big 12 Men's Basketball Championship in the Sprint Center in Kansas City.

The Red Raiders (11-19), which dropped both games to West Virginia during the regular season, led for the first 32 minutes of the game - twice by 14 in the first half - until the Mountaineers' Aaric Murray hit a short jumper in the paint to give WVU a 54-52 lead.

After Jaye Crockett's 3 from the wing put Tech ahead, 64-60, Murray once again answered with a 3 at the other end to reduce Texas Tech's lead to one, 64-63. Jabarie Hinds followed with another 3 to make it 66-64, West Virginia, but eventually, Tech was able to retake the lead when Crockett got past his man on a straight-line drive to the basket and fed Kravic for a layup with 1:02 to play. Kravic was also fouled on the play by Eron Harris, but he was unable to complete the three-point play, leaving the score at 69-68.

WVU had three missed opportunities at the free throw line coming down the stretch, one by Keaton Miles, and two by Deniz Kilicli - his second one coming with 21 seconds left with the score tied at 69

After Kilicli's miss and a timeout called by Walker with 13.1 seconds left, the Red Raiders got two critical offensive rebounds when play resumed - the second coming from Kravic when he was left free to stick back Jamal Williams' wild 3-point try from the corner just ahead of the horn.

Notebook

- Texas Tech shot 46.2 percent for the game, but hit 8 of 12 from 3 for 66.7 percent while also beating the Mountaineers on the glass, 31-28.
- West Virginia got 12 from Terry Henderson, 11 off the bench from Murray and 10 from Kilcili. Harris scored 9, but all nine of those points came in the first half. Harris (9.9 ppg.) needed 14 to average double figures for the season. It is the first time since 1944 that a WVU team failed to have a player average double digits for the year.









Double-Figure Scoring Games/2016-17 24 Jevon Carter Nathan Adrian Esa Ahmad. 16 13 Tarik Phillip. Daxter Miles J Tevvon Myers Lamont West Elijah Macon. Sagaba Konate Brandon Watkins James Bolden... James Long., **Career Double-Figure Scoring Games** Jevon Carter. Daxter Miles Jr .41 Tarik Phillip. 31 28 Nathan Adrian 18 Esa Ahmad. Elijah Macon. 10 Tevvon Mvers. Brandon Watkins Lamont West. Sagaba Konate James Bolden. James Long.. 20-Point Games/2016-17 Daxter Miles Jr... Jevon Carter. Nathan Adrian Esa Ahmad. Lamont West Tarik Phillip.... Career 20-Point Games Daxter Miles Jr Tarik Phillip. Nathan Adriar Esa Ahmad. Lamont West. Double-Figure Rebounding Games/2016-17 Jevon Carter Nathan Adrian Brandon Watkins Elijah Macon.. **Career Double-Figure Rebounding Games** Jevon Carter **Brandon Watkins** Nathan Adrian. Flijah Macon Double-Doubles/2016-17 Jevon Carter. Nathan Adrian **Brandon Watkins** Eliiah Macon **Career Double-Doubles** Jevon Carter. **Brandon Watkins** Nathan Adrian.... Eliiah Macon...

Pronunciation Guide

| Elijah | uh-LIE-juh |
|-----------------|------------|
| Esa | |
| Jevon | Je-vohn |
| Lamont | luh-MAANT |
| Maciej | MAH-chai |
| | |
| Sagaba Tarik | TUH-reek |
| | |
| Last Names | |
| Ahmad | AAh-muhd |
| Konate | |
| | |

Winning Non-Conference Mark

- West Virginia finished with a winning non-conference mark for the 25th consecutive season.
- West Virginia is 133-32 against non-conference teams in regular season games in the last 13 seasons.
- The last time WVU did not post a winning non-league record was 1990-91, when WVU went 4-4 outside of conference.
- WVU is 102-26 in non-conference games under Bob Huggins.
- WVU has finished with one loss during non-conference play in eight different seasons. They were: 1981-82 when West Virginia went 11-1 out of the Atlantic 10, 1957-58 when WVU lost only to Duke in going 11-1, 1996-97 when the Mountaineers were 7-1, losing the season opener at Minnesota, 2004-05 when WVU went 10-1 outside the Big East, 2006-07 when the Mountaineers went 12-1 with their only loss to Arkansas, 2009-10 when WVU was 11-1 with its only loss at Purdue, 2014-15 when the Mountaineers had a one point home loss to LSU, finishing 12-1 and in 2016-17 when WVU finished 12-1 with a four-point loss to Temple in Brooklyn, New York.

Non-Conference Records Since 1990 (Regular season games only)

WVU has had one perfect non-conference regular season, 10-0, in 1997-98.

| Year | Conference | Record |
|---------|-------------|--------|
| 1990-91 | Atlantic 10 | 4-4 |
| 1991-92 | Atlantic 10 | 7-4 |
| 1992-93 | Atlantic 10 | 8-3 |
| 1993-94 | Atlantic 10 | 8-2 |
| 1995-96 | Big East | 5-3 |
| 1996-97 | Big East | 7·1 |
| | Big East | |
| 1998-99 | Big East | 6-4 |
| 1999-00 | Big East | 8-3 |
| | Big East | |
| 2001-02 | Big East | 7-5 |
| 2002-03 | Big East | 9-3 |
| | Big East | |
| | Big East | |
| 2005-06 | Big East | 9-4 |
| 2006-07 | Big East | 12-1 |
| 2007-08 | Big East | 11-2 |
| | Big East | |
| 2009-10 | Big East | 11:1 |
| 2010-11 | Big East | 9-3 |
| 2011-12 | Big East | 10-3 |
| | Big 12 | |
| 2013-14 | Big 12 | 8-5 |
| 2014-15 | Big 12 | 12-1 |
| | Big 12 | |
| 2016-17 | Big 12 | 12-1 |
| | | |

In The Rankings

- West Virginia is ranked No. 10 in the Associated Press poll and No. 10 in the latest USA Today Coaches poll.
- The Mountaineers began the season No. 20 in the AP poll and No. 18 in the USA Today Coaches poll.
- West Virginia has been ranked as high as No. 7 (three times in the AP poll) in both polls this season.
- The Mountaineers were ranked as high as No. 6 in the AP poll and No. 7 in the USA Today poll on Jan. 18 last season and finished No. 8 in the Associated Press poll.
- The Mountaineers have been ranked 77 weeks in the AP poll under Bob Huggins, including 31 weeks in the AP Top 10.
- West Virginia has been ranked 97 weeks since Jan. 3, 2005 in the AP poll, and 211 weeks total in school history.
- WVU has been ranked in 53 consecutive USA Today polls and for 33 straight weeks in the AP poll.
- WVU was No. 6 in the final AP poll in 2010, its highest final ranking since a No. 5 ranking in 1959-60.
- In 2010, WVU was ranked in the Top 10 for nine straight weeks the most consecutive weeks in the Top 10 since 1960.

Against Ranked Teams

- The lowa State game marked the 297th time in school history WVU played a team ranked in the AP Top 25.
- Bob Huggins has 38 wins over ranked teams at WVU: No. 1 Baylor, No. 2 Kansas (No. 1 in USA Today Coaches Poll), No. 6 Virginia No. 24 Iowa State (2016-17), No. 1 Kansas, No. 6 Oklahoma, No. 13 Iowa State, No. 15 Baylor, No. 17 Iowa State and No. 19 Baylor (2015-16), No. 8 Kansas, No. 12 Maryland, No. 17 UConn, No. 18 Oklahoma and No. 22 Oklahoma State (2014-15), No. 8 Kansas, No. 21 Oklahoma and No. 11 Iowa State (2013-14), No. 9 Georgetown (2011-12), No. 8 Notre Dame, No. 8 Purdue, No. 11 Louisville, No. 13 Georgetown and No. 16 UConn (2010-11), No. 2 Kentucky, No. 9 Villanova, No. 15 Ole Miss, No. 19 Georgetown, No. 21 Ohio St., No. 22 Georgetown and No. 22 Pitt (2009-10), No. 2 Pitt, No. 12 Georgetown, No. 13 Villanova and No. 15 Ohio St. (2008-09) and No. 9 Duke, No. 10 Marquette and No. 15 UConn (2007-08).
- WVU's 21-point win over No. 1 Baylor was the largest loss in AP poll history by a team in its first-ever game as No. 1.
- WVU's win at No. 6 Virginia this season was its first non-conference road win over a Top 10 team since winning at No. 5 Kentucky on Dec. 20, 1957.
- WVU became the fourth team in the AP poll to beat an AP No. 1 and No. 2 team by at least 15 points each in a season.
- This season, West Virginia became the first team since Indiana in 2011-12 to beat No. 1 and No. 2 in the same season.
- This season marks the first time WVU has defeated three AP Top 10 teams in the same season, and the first time WVU has ever beaten three AP Top 6 teams in the same year.
- WVU owns 94 wins over AP-ranked teams.
- Since 1995, the Mountaineers have played 184 nationally ranked teams. The school has played 297 total games against nationally-ranked competition. That means more than 61 percent of the games against the best teams in the country have come during the last 23 seasons.
- WVU has played 135 ranked teams since the start of the 2004-05 season, winning 52 of those games.
- Bob Huggins has faced 88 ranked teams during the regular season in 10 years, the most in school history. Gale Catlett faced 66 ranked teams during the regular season in 24 years, while John Beilein faced 34 ranked teams during regular season play in five years.









Preseason Bits

- West Virginia was predicted to finish second in the Big 12 Conference preseason coaches' poll. WVU finished second.
- Last year, the Mountaineers were predicted to finish sixth and finished second in the Big 12 regular season and
- In 12 of the last 15 seasons, the Mountaineers have finished higher than or equal to their preseason prediction.
- Junior guards Daxter Miles Jr. and Jevon Carter were named to the Preseason All-Big 12 Honorable Mention Team.

Academic Success

- Thirty-four of the last 35 seniors on the WVU men's basketball team have graduated on time or early since 2004.
- Jevon Carter has been named to the CoSIDA Academic All-District II First Team in 2016-17.
- In 2017, Nathan Adrian, Carter and James Long were named to the Academic All-Big 12 Men's Basketball First Team. James Bolden, Daxter Miles Jr. and Lamont West were named to the second team.
- In 2016, Carter and Miles Jr. were named to the Academic All-Big 12 Men's Basketball First Team. Adrian was named to the second team. Adrian earned first-team honors in 2015. Elijah Macon and Brandon Watkins were second-team honorees in
- Three members of the 2010-11 team earned their bachelor's and master's degrees while playing at WVU under Huggins: Joe Mazzulla, Cam Thoroughman and Jonnie West.
- Nathan Adrian and James Long are currently pursuing master's degrees at WVU.
- Last year, WVU had 13 players on the Garrett Ford Academic Honor Roll with a 3.0 GPA or better.
- In 2010, 2011 and 2016, WVU men's basketball was also recognized nationally for ranking in the top 10 percent nationally among men's basketball programs for the Academic Progress Rate (APR).
- In May 2016, WVU was recognized by the NCAA for a perfect four-year APR score of 1,000.

Player Assists

- Nathan Adrian: Has appeared in 134 career games with 69 starts ... 22 points in win over No. 1 Baylor ... first career double-double with 15 points and 14 rebounds vs. Miss. Valley St. ... career-high 23 points and 11 rebounds at lowa State ... sixth in the Big 12 in offensive rebounds ... pursuing a master's degree in sport management ... has played in the most career games on the team ... All-Big 12 Conference Third Team and All-Big 12 Conference Defensive Team in 2016-17.
- Esa Ahmad: Has started 61 of 62 career games ... named Player of the Year for Division I in Ohio for two consecutive years ... posted a career-high 27 points in the win over Kansas ... shooting 48.7 percent from the field.
- Maciej Bender: Signed with WVU during the November 2015 signing period ... played for Poland at the U20 European Championships in 2016 .. was invited to the Poland Senior National Team training camp and was the youngest player invited to the camp ... had nine points against Miss. Valley State.
- James Bolden: Three-time selection to the Kentucky All-State Basketball Team ... suffered a torn ACL in September 2015 and missed entire freshman season ... scored six points against Mount St. Mary's in his first collegiate game ... scored 17 points in 10 minutes at Oklahoma ... scored eight points in five minutes at lowa State.
- Jevon Carter: Big 12 All-Defensive Team (15, 16 & 17) ... Big 12 Conference Defensive Player of the Year and All-Big 12 Conference Second Team ... Academic All-Big 12 Men's Basketball First Team ... two double-doubles this season ... leads the Big 12 in steals this season ... fifth all-time in school history with 211 steals ... ranks seventh nationally in steals per game ... Naismith Player of the Week on Jan. 16 ... CoSIDA Academic All-District II ... 48th in school history with 1,018 points.
- Chase Harler: Signed with West Virginia during the 2015 November signing period ... two-time West Virginia Gatorade Boys Basketball Player of the Year ... three-time West Virginia First Team All-State selection ... nine points vs. New Hampshire
- Sagaba Konate: Pennsylvania Class A State Player of the Year ... came to the United States prior to his junior year of high school ... scored 11 points and had six rebounds against Mount St. Mary's in his first collegiate game ... made first collegiate start against New Hampshire ... had 12 points in 13 minutes of action at Oklahoma State ... season-best 13 points vs. TCU ... had five blocks at Oklahoma ... has set the school record for blocks by a WVU freshman with 44.
- James Long: Made first career start on Senior Night against Iowa State ... career-high 10 points against Manhattan.
- Elijah Macon: Career-high 18 points against Stetson ... double-double with 17 points and 12 rebounds against Texas Tech ... shooting 59.6 percent from the field ... has made 22 career starts.
- Daxter Miles Jr.: 41 games in double figures, including career highs of 23 points vs. Kansas (2015) and lowa State (2017) ... has started 85 of 94 games ... 2016 Preseason All-Big 12 Honorable Mention ... Academic All-Big 12 Men's Basketball First Team ... ranked 11th in the Big 12 in steals per game last season ... game-high 22 points at Oklahoma State ... has four games of 20 points or more this season.
- Teyvon Myers: Leading scorer in junior college at 25.0 points per game on 45.4 percent shooting in 2014-15 ... started four games last season ... scored a career-high 16 points at Texas ... averaging 6.3 points per game this season.
- Tarik Phillip: Big 12 Conference Sixth Man of the Year ... matched his career high with 10 assists vs. lowa State ... career-high 22 points vs. lowa State (6-of-8 from 3) ... made first career start against Mount St. Mary's ... started the first six games of the season and has made 14 for his career ... scored a season-high 20 points at Kansas State.
- Logan Routt: Tallied 1,089 career points at Cameron High ... All-State Class A First Team ... was a three-year starter at QB … redshirted last season … played in his first collegiate game against Mississippi Valley State … four points vs. UMKC.
- Brandon Watkins: Has appeared in 108 career games, making 10 starts ... has battled injuries during his WVU career ... career-high 14 points vs. K-State (2015) ... missed first six games last season recovering from ACL surgery ... scored nine points and had eight rebounds against Mount St. Mary's in season opener ... second career double-double with 11 points and 10 rebounds against VMI ... season-high 12 points vs. UMKC ... shooting 59.6 percent from the field.
- Lamont West: Redshirted last season ... scored seven points and had eight rebounds in his first collegiate game against Mount St. Mary's ... scored a career-high 21 points on 6-of-12 shooting from 3 against Oklahoma State ... scored eight points, all in the second half, at Virginia ... scored a career-high 23 points on 6-of-8 shooting from 3 against Texas ... had 10 points at Texas Tech ... shooting 79.2 percent from the free throw line.

WVU's 1,000 Point Scorers

| Player | Years | Points |
|------------------|---------|--------|
| Jerry West | 1958-60 | 2,309 |
| Rod Hundley | 1955-57 | 2,180 |
| Da'Sean Butler | 2007-10 | 2,095 |
| Wil Robinson | 1970-72 | 1,850 |
| Kevin Jones | 2009-12 | 1,822 |
| Greg Jones | 1980-83 | 1,797 |
| Rod Thorn | 1961-63 | 1,785 |
| Kevin Pittsnogle | 2003-06 | 1,708 |
| Lowes Moore | 1976-80 | 1,696 |
| Ron Williams | 1966-68 | 1,687 |
| Chris Brooks | 1988-91 | 1,661 |
| Pervires Greene | 1991-94 | 1,655 |
| Damian Owens | 1995-98 | 1,616 |
| Darryl Bryant | 2009-12 | 1.590 |
| Warren Baker | 1973-76 | 1.556 |
| Mark Workman | 1950-52 | 1.553 |
| Lester Rowe | 1982-85 | 1,524 |
| Dale Blaney | 1982-86 | 1,520 |
| Darryl Prue | 1986-89 | 1,426 |
| Alex Ruoff | 2006-09 | 1,420 |
| Ricky Robinson | 1991-94 | 1,373 |
| Russel Todd | 1980-83 | 1,350 |
| Tracy Shelton | 1989-93 | 1,316 |
| Maurice Robinson | 1975-78 | 1,307 |
| Steve Berger | 1987-90 | 1,262 |
| Juwan Staten | 2013-15 | 1,260 |
| Chris Leonard | 1989-92 | 1,235 |
| Marcus Goree | 1997-00 | 1,183 |
| Marsalis Basey | 1991-94 | 1,168 |
| Seldon Jefferson | 1995-97 | 1,168 |
| Chris Moss | 1999-02 | 1,166 |
| Jim McCormick | 1961-63 | 1,156 |
| Mike Bovd | 1901-03 | 1,136 |
| | | |
| Devin Williams | 2014-16 | 1,134 |
| Eddie Becker | 1952-54 | 1,127 |
| Bob Smith | 1957-59 | 1,127 |
| Bob Hummell | 1968-70 | 1,117 |
| Herbie Brooks | 1986-89 | 1,105 |
| Tom Lowry | 1962-64 | 1,104 |
| Lloyd Sharrar | 1956-58 | 1,101 |
| Tyrone Sally | 2002-05 | 1,092 |
| Lionel Armstead | 1999-02 | 1,083 |
| Dave Reaser | 1966-68 | 1,071 |
| Johannes Herber | 2003-06 | 1,069 |
| Drew Schifino | 2002-04 | 1,048 |
| Lee Patrone | 1959-61 | 1,028 |
| Tony Robertson | 1976-77 | 1,026 |
| Jevon Carter | 2015- | 1,018 |
| Fred Schaus | 1947-49 | 1,009 |
| Patrick Beilein | 2003-06 | 1,001 |
| Leland Byrd | 1944-48 | 1.000 |

Latest NCAA Statistics

| Scoring Offense | 15th |
|---------------------------------------|-------|
| Scoring Defense | |
| Assists | 12th |
| Field Goal Percentage | 79th |
| Field Goal Percentage Defense | |
| 3-Point Field Goals Per Game | |
| 3-Point Field Goal Percentage | 136th |
| 3-Point Field Goal Percentage Defense | 215th |
| Blocked Shots | |
| Steals | 1st |
| Turnovers Per Game | 105th |
| Turnover Margin | 1st |
| Assist Turnover Ratio | 21st |
| Free Throw Attempts | 19th |
| Free Thows Made | 40th |
| Free Throw Percentage | 225th |
| Total Steals | |
| Offensive Rebounds | 4th |
| Turnovers Forced | 1st |
| | |
| Steals | |
| Jevon Carter | 7th |
| Tarik Phillip | 34th |
| Assist Turnover Ratio | |
| Jevon Carter | 95th |
| Offensive Rebounds Per Game | |
| Nathan Adrian | 98th |
| Blocked Shots Per Game | |
| Sagaba Konate | 107th |
| Assists Per Game | |
| Jevon Carter | 162nd |









Associated Press Poll

| Rank | Team | Points | Previous |
|------|----------------|--------|----------|
| 1 | Kansas | 1.618 | 3 |
| 2 | Villanova | 1.487 | 2 |
| 3 | UCLA | 1,474 | 5 |
| 4 | Gonzaga | 1,419 | 1 |
| 5 | North Carolina | 1,381 | 8 |
| 6 | Oregon | 1,343 | 6 |
| 7 | Arizona | 1,223 | 4 |
| 8 | Louisville | 1,176 | 7 |
| 9 | Kentucky | 1,119 | 11 |
| 10 | West Virginia | 1,041 | 12 |
| 11 | Baylor | 923 | 9 |
| 12 | Florida | 807 | 13 |
| 13 | Butler | 795 | 22 |
| 14 | SMU | 738 | 17 |
| 15 | Florida State | 722 | 19 |
| 16 | Purdue | 651 | 14 |
| 17 | Duke | 622 | 10 |
| 18 | Cincinnati | 504 | 15 |
| 19 | Notre Dame | 482 | 21 |
| 20 | Saint Mary's | 445 | 20 |
| 21 | Wichita State | 250 | 25 |
| 22 | Wisconsin | 206 | 16 |
| 23 | Virginia | 194 | 18 |
| 24 | Iowa State | 168 | NR |
| 25 | Miami | 123 | NR |

USA Today Coaches Poll

| _ | | | |
|------|----------------|--------|----------|
| Rank | Team | Points | Previous |
| 1 | Kansas | 790 | 3 |
| 2 | UCLA | 730 | 5 |
| 3 | Villanova | 730 | 2 |
| 4 | Gonzaga | 686 | 1 |
| 5 | North Carolina | 663 | 8 |
| 6 | Oregon | 653 | 7 |
| 7 | Louisville | 600 | 6 |
| 8 | Arizona | 585 | 4 |
| 9 | Kentucky | 578 | 10 |
| 10 | West Virginia | 478 | 13 |
| 11 | Baylor | 461 | 9 |
| 12 | Florida | 382 | 12 |
| 13 | Notre Dame | 334 | 17 |
| 14 | Duke | 315 | 11 |
| 15 | Butler | 314 | 22 |
| 16 | Purdue | 299 | 14 |
| 17 | Florida State | 290 | 20 |
| 18 | Saint Mary's | 273 | 18 |
| 19 | SMU | 269 | 21 |
| 20 | Cincinnati | 210 | 16 |
| 21 | Wisconsin | 185 | 15 |
| 22 | Wichita State | 140 | NR |
| 23 | Virginia | 138 | 19 |
| 24 | Iowa State | 57 | NR |
| 25 | Miami | 48 | NR |

Tracking The Mountaineers

| HUUNII | y incino | untumoors |
|-------------|------------------|-------------------|
| Date | Associated Press | USA Today Coaches |
| Preseason | 20 | 18 |
| November 14 | 19 | 19 |
| November 21 | 19 | 17 |
| November 28 | 25 | 19 |
| December 5 | 15 | 16 |
| December 12 | 12 | 13 |
| December 19 | 11 | 12 |
| December 26 | 11 | 12 |
| January 2 | 7 | 7 |
| January 9 | 10 | 9 |
| January 16 | 7 | 8 |
| January 23 | 18 | 18 |
| January 30 | 7 | 12 |
| February 6 | 13 | 14 |
| February 13 | 9 | 12 |
| February 20 | 12 | 13 |
| February 27 | 10 | 10 |
| | | |

Speciality Stats (per game)

| | WVU | Opponent |
|----------------------|------|----------|
| Points off Turnovers | 25.7 | 10.6 |
| Second Chance Points | 14.8 | 11.0 |
| Points in the Paint | 34.6 | 24.8 |
| Fast Break Points | 5.8 | 5.9 |
| Bench Points | 34.6 | 19.7 |
| | | |

More Team Assists

- West Virginia is 105-75 under Bob Huggins in conference regular season games (Big 12 and Big East).
- Bob Huggins is 61-45 in Big 12 Conference games. He is 51-39 at WVU, and was 10-6 at Kansas State in 2006-07.
- West Virginia is 119-32 at the WVU Coliseum under Bob Huggins, including a 62-28 mark in league games.
- WVU is 528-152 (.781) all-time at the WVU Coliseum and 160-38 at the WVU Coliseum in the last 13 seasons.
- Bob Huggins has posted 43 conference road victories in 10 seasons at WVU, including five Big 12 road wins this season, six Big 12 road wins last season and four Big 12 road wins two years ago.
- Bob Huggins has won 105 out of his 225 games at WVU away from home.
- The Mountaineers have won 76 of their last 107 conference games at the WVU Coliseum.
- Under Bob Huggins at the WVU Coliseum, WVU is averaging 81.3 ppg while holding its opponents to 63.3 ppg.
- West Virginia is 102-26 in non-conference regular season games under Bob Huggins, including a 57-4 mark at home.
- West Virginia is 91-6 at home against non-conference teams in the last 14 years, including 72 of its last 76.
- West Virginia is 133-32 against non-conference teams in regular season games in the last 14 seasons.
- Last season, WVU made its seventh NCAA apperance in the last nine years and ninth appearance in the last 12 years.
- WVU has made 12 postseason appearances in the last 13 years, including the NCAA Final Four in 2010.
- WVU has reached the Sweet 16 in six of its last 11 NCAA appearances: (2015, 2010, 2008, 2006, 2005 and 1998).
- West Virginia's basketball staff has 65 years of Division I head coaching experience.

Adrian, Carter and Phillip Earn All-Big 12 Honors

- Junior guard Jevon Carter was named the 2017 Big 12 Conference Defensive Player of the Year, named to the All-Big 12 Defensive Team and was an All-Big 12 Second Team selection.
- Carter became just the third member in Big 12 history to be a three-time selection to the All-Big 12 Defensive Team.
- Senior guard Tarik Phill was named the Big 12 Sixth Man of the Year. Jaysean Paige won the Big 12 Sixth Man of the
- Senior forward Nathan Adrian was named to the All-Big 12 Conference Third Team and was selected to the All-Big 12 Defensive Team.

Press Virginia

- Press Virginia is back in full swing for the Mountaineers for the third season in a row.
- West Virginia forced a school record 40 turnovers against Manhattan.
- All but nine Mountaineer opponents have had at least 18 miscues this year, including three with more than 30.
- WVU has 15 or more steals eight times this season.
- The Mountaineers are forcing their opponents to turn it over on 28.2 percent of their possessions, tops in the country.
- In 2014-15, the Mountaineers led the country in forced turnovers, steals and offensive rebounds. Last season, West Virginia led the country in forced turnovers.
- WVU outrebounded its opponents on the offensive glass 575 to 312 in 2014-15 and 558 to 306 last season.
- WVU forced 30 or more turnovers in three games last season. WVU had at least seven steals in all but six games and forced 14 or more turnovers in all but five games.

WVU To Open 2017-18 Season in Germany

- West Virginia will open its 2017-18 basketball season in Germany against Texas A&M at Ramstein Air Base.
- The event is part of the Armed Forces Classic a series of Division I men's basketball college games that are televised from United States military bases around Veteran's Day as a morale event for service members.
- WVU and Texas A&M will meet on Nov. 10, 2017, and it will be televised by ESPN.

WVU Coliseum Renovations

- The 46-year-old WVU Coliseum received a S23-million facelift in 2016.
- The concession stands doubled from 21 points of sale in the past to 40 points of sale.
- The concourse level is adorned with new graphics, more color and easily recognizable signage to help fans to get to their seating locations more rapidly.
- Twelve new Daktronics LED boards have been added inside the inner bowl to add more color to the arena.
- Forty-three high definition television monitors have been added throughout the concourse.
- There have been 140 more toilets and three restrooms added in the concouse.
- As part of a private gift of \$1.3 million, WVU's locker room and hallway received a signifant makover.
- Phase two of the Coliseum project will involve seating improvements to the arena's interior and will start at the conclusion of the 2016-17 basketball season.

Huggins Announces Recruiting Class

- Coach Bob Huggins inked five student-athletes to letters of intent during the November signing period.
- Teddy Allen, a 6-foot-5 wing from Mesa, Arizona, currently attends Boys Town High in Omaha, Nebraska.
- Derek Culver, a 6-foot-10 forward from Boardman, Ohio, currenty attends Warren G. Harding High.
- Wesley Harris, a 6-foot-8 forward from Jackson, Mississippi, currently attends Lawson State Community College in Birmingham, Alabama. He attended high school at Callaway High.
- D'Angelo Hunter, a 6-foot-7 wing from Louisville, Kentucky, currently attends Navarro College in Corsicana, Texas. He attended high school at Pleasure Ridge Park High.
- Brandon Knapper, a 6-foot-1 guard from South Charleston, West Virginia, currently attends Hargrave Military Academy in Chatham, Virginia. He attended high school at South Charleston High.











Record Book

| Season Scoring | |
|----------------|--------|
| Season | Points |
| 1959 | 2,884 |
| 1960 | 2,775 |
| 2008 | 2,769 |
| 2010 | 2,752 |
| 2016 | 2,749 |
| 1991 | 2,707 |
| 1998 | 2,647 |
| 2007 | 2,610 |
| 2017 | 2,599 |
| 1962 | 2,562 |

| Season 3-Point FG Made | | | | | |
|------------------------|------|--|--|--|--|
| Season | 3FGM | | | | |
| 2007 | 371 | | | | |
| 2006 | 337 | | | | |
| 2005 | 319 | | | | |
| 2008 | 264 | | | | |
| 2014 | 258 | | | | |
| 2010 | 257 | | | | |
| 2004 | 236 | | | | |
| 2017 | 233 | | | | |
| 2009 | 231 | | | | |

| Season 3-Point FG | |
|-------------------|-------|
| Season | 3FG% |
| 1985 | 44.35 |
| 1983 | 44.19 |
| 1990 | 40.46 |
| 1989 | 38.17 |
| 2014 | 38.05 |
| 2007 | 37.51 |
| 1992 | 36.60 |
| 2005 | 36.05 |
| 2017 | 36.01 |
| 2004 | 35.98 |

| Season Team Stea Season | al Average SPG |
|----------------------------|-------------------|
| | |
| 1998 | 12.33 |
| 1953 | 11.50 |
| 2017 | 10.87 |
| 2015 | 10.74 |
| 1991 | 10.32 |
| 1997 | 9.97 |
| 2016 | 9.80 |
| 1989 | 9.39 |
| 1952 | 9.11 |
| 1994 | 9.03 |

| Season Team Steals | |
|--------------------|--------|
| Season | Steals |
| 1998 | 407 |
| 2015 | 376 |
| 2016 | 343 |
| 2017 | 337 |
| 1991 | 320 |
| 1997 | 309 |
| 1953 | 299 |
| 2007 | 295 |
| 1989 | 291 |
| 2005 | 280 |

| Season Assists | |
|----------------|---------|
| Season | Assists |
| 2007 | 633 |
| 2010 | 589 |
| 2005 | 578 |
| 2006 | 576 |
| 2008 | 571 |
| 1991 | 555 |
| 1992 | 535 |
| 2017 | 531 |
| 2009 | 530 |

| Season Blocks | |
|---------------|--------|
| Season Slocks | Blocks |
| 2008 | 188 |
| 2004 | 176 |
| 2009 | 159 |
| 2010 | 155 |
| 1994 | 142 |
| 2017 | 141 |
| 2011 | 136 |
| 1993 | 130 |
| 2005 | 130 |
| 1992 | 128 |
| 2007 | 126 |
| | |

| Season | Steals |
|--------------|--|
| 1998 | 97 |
| 1983 | 90 |
| 2017 | 85 |
| 1999 | 79 |
| 1998 | 77 |
| 1981 | 72 |
| 2007 | 72 |
| 1989 | 68 |
| 1988 | 67 |
| 2015 | 67 |
| 1987 | 65 |
| 1997 | 65 |
| 1991 | 63 |
| 2006 | 62 |
| | 61 |
| 2016 | 59 |
| lumian Class | |
| | 1998 1983 2017 1999 1998 1981 2007 1989 1988 2015 1987 1997 1991 2006 2017 2016 |

| Season Steals - Junior Class | | |
|------------------------------|--------|--------|
| Player | Season | Steals |
| Jevon Carter | 2017 | 85 |
| Steve Berger | 1989 | 68 |
| Darryl Prue | 1988 | 67 |
| Damian Owens | 1997 | 65 |
| Greg Jones | 1982 | 58 |

| Season Steals Per Game | | | |
|----------------------------|--------|------|--|
| Player | Season | SPG | |
| Damian Owens | 1998 | 3.03 | |
| Greg Jones Jevon Carter | 1983 | 2.90 | |
| Jevon Carter | 2017 | 2.74 | |
| Elton Scott | 1999 | 2.72 | |
| Jarrod West | 1998 | 2.33 | |
| Steve Berger | 1989 | 2.19 | |
| Greg Jones | 1981 | 2.18 | |
| Mike Boyd | 1991 | 2.10 | |
| Darryl Prue | 1987 | 2.10 | |
| Damian Owens | 1997 | 2.10 | |
| | | | |

| Season Blocks | |
|-----------------------|--------|
| Player Season | Blocks |
| D'or Fisher 2004 | 124 |
| John Flowers 2011 | 74 |
| Marcus Goree 2000 | 70 |
| D'or Fisher 2005 | 66 |
| Wellington Smith 2008 | 60 |
| Phil Wilson 1993 | 58 |
| Phil Wilson 1994 | 54 |
| Joe Alexander 2008 | 54 |
| Wellington Smith 2009 | 53 |
| Tim Kearney 1983 | 49 |
| Phil Wilson 1992 | 47 |
| Aaric Murray 2013 | 47 |
| Darrell Pinckney 1987 | 45 |
| Sagaba Konate 2017 | 44 |
| Tim Kearney 1984 | 41 |
| Pervires Greene 1994 | 40 |
| Marcus Goree 1999 | 40 |

| Career Offensive Rebounds | | | |
|---------------------------|---------|----------|--|
| Player | Years | Off. Reb | |
| Kevin Jones | 2009-12 | 450 | |
| Chris Brooks | 1988-91 | 320 | |
| Pervires Greene | 1991-94 | 304 | |
| Ricky Robinson | 1991-94 | 304 | |
| Devín Williams | 2014-16 | 299 | |
| Chris Moss | 1999-02 | 292 | |
| Marcus Goree | 1997-00 | 284 | |
| Da'Sean Butler | 2007-10 | 270 | |
| Damian Owens | 1995-98 | 266 | |
| Nathan Adrian | 2014- | 235 | |
| Darryl Prue | 1986-89 | 230 | |
| Wellington Smith | 2007-10 | 222 | |
| Jonathan Holton | 2014-16 | 218 | |
| Brent Solheim | 1995-98 | 206 | |
| John Flowers | 2008-11 | 195 | |
| Devin Ebanks | 2009-10 | 192 | |
| | | | |

| Devin Ebanks | 2009-10 | 192 |
|------------------|---------|-----|
| Career Games Pla | ued | |
| Player | Years | GP |
| Da'Sean Butler | 2007-10 | 146 |
| Joe Mazzulla | 2007-11 | 145 |
| John Flowers | 2008-11 | 142 |
| Darris Nichols | 2005-08 | 141 |
| Wellington Smith | 2007-10 | 140 |
| Kevin Jones | 2009-12 | 139 |
| Darryl Bryant | 2009-12 | 135 |
| Nathan Adrian | 2014-17 | 134 |
| Gary Browne | 2012-15 | 129 |
| Johannes Herber | 2003-06 | 128 |
| Patrick Beilein | 2003-06 | 128 |
| Kevin Pittsnogle | 2003-06 | 128 |
| J.D. Collins | 2003-06 | 128 |
| Darryl Prue | 1986-89 | 127 |
| Alex Ruoff | 2006-09 | 127 |
| Dale Blaney | 1983-86 | 124 |
| Darryl Pinckney | 1984-87 | 123 |
| | | |

| Career 3-Point FG | Made | |
|-------------------|---------|-------|
| Player | Years | 3-FGM |
| Alex Ruoff | 2006-09 | 261 |
| Kevin Pittsnogle | 2003-06 | 253 |
| Patrick Beilein | 2003-06 | 242 |
| Da'Sean Butler | 2007-10 | 205 |
| Chris Leonard | 1989-92 | 200 |
| Darryl Bryant | 2009-12 | 197 |
| Frank Young | 2004-07 | 187 |
| Lionel Armstead | 1999-02 | 186 |
| Marsalis Basey | 1991-94 | 169 |
| Steve Berger | 1987-90 | 145 |
| Jevon Carter | 2015- | 144 |
| Tracy Shelton | 1989-93 | 139 |
| Johannes Herber | 2003-06 | 135 |
| Seldon Jefferson | 1995-97 | 133 |
| Eron Harris | 2013-14 | 133 |
| Darris Nichols | 2005-08 | 127 |
| Mike Gansey | 2005-06 | 119 |
| Daxter Miles Jr. | 2015- | 115 |
| Kevin Jones | 2009-12 | 110 |
| Jarrod West | 1995-98 | 108 |
| Cyrus Jones | 1995-96 | 106 |
| Nathan Adrian | 2014- | 103 |
| Tyrone Sally | 2002-05 | 103 |
| Casey Mitchell | 2010-11 | 93 |
| Terry Henderson | 2013-14 | 89 |

| Career 3-Point FG | Attempted | |
|-------------------|-----------|-------|
| Player | Years | 3-FGA |
| Alex Ruoff | 2006-09 | 695 |
| Patrick Beilein | 2003-06 | 675 |
| Kevin Pittsnogle | 2003-06 | 615 |
| Darryl Bryant | 2009-12 | 603 |
| Da'Sean Butler | 2007-10 | 581 |
| Frank Young | 2004-07 | 499 |
| Lionel Armstead | 1999-02 | 493 |
| Chris Leonard | 1989-92 | 480 |
| Jevon Carter | 2015-17 | 441 |
| Marsalis Basey | 1991-94 | 438 |
| | | |

| J.D. Collins 2003-06 156 Da'Sean Butler 2007-10 154 Tarik Phillip 2015- 152 |
|---|
|---|

| Career Steals Per | Game | |
|-------------------|---------|------|
| Player | Years | SPG |
| Damian Owens | 1995-98 | 2.10 |
| Jevon Carter | 2015- | 2.07 |
| Greg Jones | 1980-83 | 2.06 |
| Mike Boyd | 1991-94 | 1.86 |
| Jonathan Hargett | 2002 | 1.85 |
| Seldon Jefferson | 1995-97 | 1.82 |
| Darryl Prue | 1986-89 | 1.81 |
| Steve Berger | 1987-90 | 1.75 |
| Mike Gansey | 2005-06 | 1.75 |
| Elton Scott ' | 1998-99 | 1.70 |
| | | |









The Last Time ...

Team Scoring

West Virginia scored 100 or more points:

112 vs. UMKC (12/17/16)

West Virginia scored 90 or more points:

92 at Oklahoma State (12/30/16)

West Virginia scored 50 or less points:

49 vs. Texas (1/20/16)

West Virginia scored 40 or less points:

39 vs. Kentucky (3/26/15)

West Virginia shot 60 percent or better from the floor:

61.0 (36-of-59) vs. Auburn (12/5/07)

West Virginia shot 50 percent or better from the floor:

50.0 (32-of-64) vs. Kansas State (2/11/17)

West Virginia shot 70 percent or better from 3-point range:

70.0 (7-of-10) at TCU (2/9/13)

West Virginia made 40 or more field goals:

41 vs. UMKC (12/17/16)

West Virginia made 45 or more field goals:

45 vs. Maryland Eastern Shore (11/27/07)

West Virginia made 10 or more 3-pointers:

10 vs. Texas (2/20/17)

West Virginia made 15 or more 3-pointers:

15 vs. New Hampshire (11/20/16)

West Virginia made 30 or more free throws:

30 vs. Manhattan (11/28/16)

Opponent scored 90 or more points:

91 by Kansas (3/2/13)

Opponent scored 100 or more points:

105 by Wake Forest (3/19/05)

Opponent scored less than 50 points:

37 by Western Carolina (12/7/16)

Opponent scored less than 40 points:

37 by Western Carolina (12/7/16)

Opponent shot 60 percent or better from the floor:

62.5 (25-of-40) by Oklahoma State (2/4/17)

Opponent shot 50 percent or better from the floor:

62.5 (25-of-40) by Oklahoma State (2/4/17) Opponent shot under 25 percent from the floor:

25.0 (13-of-52) by Bethune-Cookman (11/23/15)

Opponent shot 60 percent or better from 3-point range:

60.0 (9-of-15) by Kansas (3/12/16)

Opponent made 40 or more field goals:

40 by Massachusetts (1/27/95)

Oppponent made 45 or more field goals:

46 by Notre Dame (1/25/78)

Opponent made 10 or more 3-pointers:

13 by Iowa State (3/3/17)

Opponent made 15 or more 3-pointers:

15 by Villanova (1/8/06)

Opponent made 30 or more free throws:

33 by Kansas (2/13/17)

Team Rebounding

West Virginia had 50 or more rebounds:

50 vs. TCU (2/13/16)

West Virginia had 60 or more rebounds

62 vs. Loyola (12/2/13)

Opponent had 50 or more rebounds:

51 by Kentucky (3/27/10)

Other Statistics

West Virginia had 20 or more assists:

21 vs. Iowa State (3/3/17)

West Virginia had 25 or more assists:

29 vs. Mississippi Valley State (11/14/16)

Virginia had 10 or more steals: 12 at TCU (2/25/17)

West Virginia had 15 or more steals:

15 vs. Baylor (1/10/17)

West Virginia had five or more blocked shots:

7 vs. Iowa State (3/3/17)

Virginia had 10 or more blocked shots:

10 vs. Oakland (12/19/12)

West Virginia had 20 or more turnovers:

20 vs. Kansas (3/12/16)

Opponent had 20 or more assists:

22 by Iowa State (2/26/14)

Opponent had 25 or more assists:

29 by Kansas (3/2/13)

Opponent had 10 or more steals:

11 by Kansas (2/13/17)

Opponent had 15 or more steals:

16 by Stephen F. Austin (3/18/16)

Opponent had five or more blocked shots:

7 by Baylor (2/27/17)

Opponent had 10 or more blocked shots:

10 by Temple (11/25/16)

Opponent had 25 or more turnovers:

29 by Baylor (1/10/17)

National Rankings

West Virginia beat a Top 25 team at home:

West Virginia 87, No. 24 Iowa State 76 (3/3/17)

West Virginia beat a Top 10 team at home:

West Virginia 85, No. 2 Kansas 69 (1/24/17)

West Virginia beat a Top 5 team at home:

West Virginia 85, No. 2 Kansas 69 (1/24/17)

West Virginia beat a No. 1 team at home:

West Virginia 89, No. 1 Baylor 68 (1/10/17)

West Virginia beat a Top 25 team away from home:

West Virginia 66, No. 6 Virginia 57 (12/3/16)

West Virginia beat a Top 10 team away from home:

West Virginia 66, No. 6 Virginia 57 (12/3/16)

West Virginia beat a No. 1 team away from home:

West Virginia 94, No. 1 Duke 90 (2/27/66), Charleston, W.Va.

West Virginia was ranked in the AP Top 25:

No. 10 on Feb. 27, 2017

West Virginia was ranked in the AP Top 15:

No. 10 on Feb. 27, 2017

West Virginia was ranked in the AP Top 5:

No. 5 on Feb. 8, 2010

West Virginia was ranked No. 1 by AP:

March 11, 1958

Played An Overtime Game:

West Virginia 83, Texas Tech 74 (2/18/17)

Played A Double-Overtime Game:

West Virginia 83, Texas Tech 74 (2/18/17)

Pitt 98, West Virginia 95 (2/12/10)

Played A Triple-Overtime Game:

The Last Time ...

Individual Scoring

West Virginia player scored 30 or more points:

31 by Devin Williams vs. Kansas (3/12/16)

West Virginia player scored 35 or more points:

35 by Juwan Staten vs. Kansas State (2/1/14)

West Virginia player scored 40 or more points: 43 by Da'Sean Butler vs. Villanova (2/13/09)

Virginia player made 15 or more field goals:

15 by Damian Owens vs. Dayton (11/30/97)

West Virginia player made five or more 3-pointers: 6 by Lamont West vs. Texas (2/20/17)

West Virginia player made 10 or more free throws:

10 by Tarik Phillip vs. Texas Tech (2/18/17)

Opponent player scored 30 or more points:

33 by Thomas Walkup of Stephen F. Austin (3/18/16)

Opponent player scored 35 or more points;

41 by Andrew Wiggins of Kansas (3/8/14)

Opponent player scored 40 or more points:

41 by Andrew Wiggins of Kansas (3/8/14)

Opponent player scored 50 or more points:

55 by Austin Carr of Notre Dame (2/21/70)

Opponent player made 10 or more field goals:

10 by Kendrick Ray of Kennesaw State (12/5/15) Opponent player made five or more 3-pointers:

6 by Naz Mitrou-Long of Iowa State (3/3/17)

Opponent player made 10 or more free throws: 11 by Johnathan Motley of Baylor (2/27/17)

Individual Reboundina

West Virginia player had 10 or more rebounds:

10 by Jevon Carter vs. Texas (2/20/17)

West Virginia player had 15 or more rebounds:

17 by Devin Williams vs. Stephen F. Austin (3/18/16)

West Virginia player had 20 or more rebounds:

20 by Maurice Robinson vs. City College of NY (12/7/77)

Opponent player had 10 or more rebounds: 10 by Jo Lual-Acuil Jr. of Baylor (2/27/17)

Opponent player had 15 or more rebounds:

18 by Tyler Davis of Texas A&M (1/28/17) Opponent player had 20 or more rebounds:

20 by Gerald Jordan of Pitt (1/6/96)

Other Statistics West Virginia player had 10 or more assists:

10 by Tarik Phillip vs. Iowa State (3/3/17)

West Virginia player had five or more steals: 6 by Tarik Phillip at Kansas (2/13/17)

West Virginia player had five or more blocked shots:

5 by Brandon Watkins vs. Texas (1/13/14)

Opponent player had 10 or more assists:

10 by Deonte Burton of Iowa State (1/31/17) Opponent player had five or more steals:

5 by Josh Jackson of Kansas (2/13/17)

vs. Kansas (3/8/14)

Opponent player had five or more blocks:

5 by Obi Enechionyia of Temple (11/25/16)

Three WVU players scored 20 points in the same game: Eron Harris (28), Juwan Staten (24) and Devin Williams (22)

Two WVU players grabbed 10 rebounds in the same game: Devin Williams (15) and Jonathan Holton (11) at Oklahoma

Seven WVU players scored double figures in the same game: Nathan Adrian (13), Esa Ahmad (12), Daxter Miles Jr. (12),

and Lamont West (10) vs. UMKC (12/17/16)

Six WVU players scored double figures in the same game: Esa Ahmad (14), Lamont West (13), Nathan Adrian (12), Jevon Carter (12), Teyvon Myers (11) and Tarik Phillip (10) vs. New

Brandon Watkins (12), Jevon Carter (10), Teyvon Myers (10)

Hampshire (11/20/16) Five WVU players scored double figures in the same game:

Nathan Adrian (15), Teyvon Myers (12), Lamont West (12), Esa Ahmad (10 and Jevon Carter (10) vs. Mississippi Valley State

GAME 32 - TEXAS TECH/TEXAS







Media Information

Mountaineer Sports Network from IMG

The Mountaineer Sports Network from IMG will provide live radio coverage via satellite on more than 30 stations statewide and throughout the East. The broadcasts can also be heard live on the Internet at WVUsports.com. Tony Caridi will handle the play-by-play, joined by analyst Jay Jacobs. Also, WVUsports.com will archive sound from Coach Huggins' weekly press conferences, features and other information about Mountaineer basketball

Media Services

Updated game notes and statistics will be available on the Internet at WVUsports.com. Game notes will be posted on the web no later than 5 p.m. the day before the game.

Interview Schedule

Contact the WVU Athletic Communications Office for the monthly interview schedule.

Big 12 Teleconference

The first installment of the Big 12 teleconference began on Dec. 12. The last remaining date is March 13. Coach Huggins' time is 11:32 a.m. Contact the Big 12 Conference to access the

Postgame Procedures

The WVU locker room is closed to the media. Per Big 12 regulations, following a 10-minute cooling off period, the visiting coach will address the media in the interview room. Coach Huggins will address the media in the interview room, following his postgame radio show

Mountaineer players are available in the interview area during Coach Huggins' radio show.

Big12Sports.com

The Big 12 Conference maintains its website at Big12Sports.com. It also maintains a presence on Facebook (facebook.com/Big 12), Twitter (@Big12Conference) and YouTube (youtube.com/Big12Conference).

2016-17 Radio Affiliates

| Market | Station | Frequency |
|------------------|---------|-----------|
| Beckley | WAXS-FM | 94.1 |
| Bluefield | WHAJ-FM | 104.5 |
| Charleston | WMXE-FM | 100.9 |
| Clarksburg | WPDX-FM | 104.9 |
| Cumberland, Md. | WCBC-AM | 1270 |
| Fairmont | WRLF-FM | 94.3 |
| Fairmont | WTCS-AM | 1490 |
| Fisher | WELD-FM | 101.7 |
| Hinton | WMTD-FM | 102.3 |
| Huntington | WWQB-FM | 102.3 |
| Keyser | WCBC-FM | 107.1 |
| Kingwood | WKMM-FM | 96.7 |
| Logan | WVOW-AM | 1290 |
| Logan | WVOW-FM | 101.9 |
| Martinsburg | WEPM-AM | 1340 |
| Morgantown | WZST-FM | 100.9 |
| Mullens | WKQR-FM | 92.7 |
| New Martinsville | WETZ-AM | 1330 |
| New Martinsville | WYMJ-FM | 99.5 |
| Parkersburg | WADC-AM | 1050 |
| Petersburg | WQWV-FM | 103.1 |
| Ripley | WCEF-FM | 98.3 |
| Roanoke, Va. | WFJX-AM | 910 |
| Ronceverte | WRON-FM | 103.1 |
| Spencer | WVRC-AM | 1400 |
| Spencer | WVRC-FM | 104.7 |
| St. Mary's | WJAW-AM | 630 |
| Summersville | WKQV-FM | 105.5 |
| Sutton | WDBS-FM | 97.1 |
| Weirton | WEIR-AM | 1430 |
| Wheeling | WBBD-AM | 1400 |
| | | |



sports · entertainment · media

West Virginia 2016-17 Roster

Numerical

| No. | Player | Pos. | Ht. | Wt. | CI. | Hometown (High School/Last School) |
|-----|------------------|------|------|-----|-------|---|
| 0 | Teyvon Myers | G | 6-2 | 185 | Sr. | Brooklyn, N.Y. (Grover Cleveland HS [Calif.]/Williston State College) |
| 2 | Jevon Carter | G | 6-2 | 200 | Jr. | Maywood, III. (Proviso East HS) |
| 3 | James Bolden | G | 6-0 | 160 | r-Fr. | Covington, Ky. (Holmes HS) |
| 4 | Daxter Miles Jr. | G | 6-3 | 200 | Jr. | Baltimore, Md. (Dunbar HS/Notre Dame Prep [Mass.]) |
| 11 | Nathan Adrian | F | 6-9 | 235 | Sr. | Morgantown, W.Va. (Morgantown HS) |
| 12 | Tarik Phillip | G | 6-3 | 195 | Sr. | Brooklyn, N.Y. (Queen City Prep [N.C.]/Independence CC) |
| 13 | James Long | G | 5-11 | 180 | Sr. | Charleston, W.Va. (Woodberry Forest School/Wofford) |
| 14 | Chase Harler | G | 6-3 | 200 | Fr. | Moundsville, W.Va. (Wheeling Central HS) |
| 15 | Lamont West | F | 6-8 | 215 | r-Fr. | Cincinnati, Ohio (Miller Grove HS [Ga.]) |
| 20 | Brandon Watkins | F | 6-9 | 225 | Sr. | Decatur, Ga. (Grady HS) |
| 21 | Logan Routt | F | 6-11 | 250 | r-Fr. | Cameron, W.Va. (Cameron HS) |
| 23 | Esa Ahmad | F | 6-8 | 225 | So. | Cleveland, Ohio (Shaker Heights HS) |
| 25 | Maciej Bender | F | 6-10 | 240 | Fr. | Warsaw, Poland (Mountain Mission School) |
| 45 | Elijah Macon | F | 6-9 | 240 | Jr. | Columbus, Ohio (Huntington Prep/Brewster Academy) |
| 50 | Sagaba Konate | F | 6-8 | 250 | Fr. | Bamako, Mali (Kennedy Catholic HS) |

Head Coach: Bob Huggins (West Virginia, '77), 10th Season at WVU, 35th Overall Associate Head Coach: Larry Harrison (Pitt, '78), 10th Season at WVU Assistant Coach: Ron Everhart (Virginia Tech, '85), Fifth Season at WVU Assistant Coach: Erik Martin (Cincinnati, '93), 10th Season at WVU Assistant to the Head Coach: Billy Hahn (Maryland, '75), 10th Season at WVU Coordinator of Basketball Operations: Josh Eilert (Kansas State, '04), 10th Season at WVU Coordinator of Player Development: Jay Kuntz (West Virginia, 12), Second Season at WVU Graduate Assistant: Richard Romeo III (West Virginia, 16), First Season at WVU

Tale of the Tape

| | wvu" | | | | | | | |
|----------------------------|----------|--|--|--|--|--|--|--|
| GAMES PLAYED | 31 | | | | | | | |
| SCORING | 2599 | | | | | | | |
| points per game | 83.8 | | | | | | | |
| scoring margin | +17.0 | | | | | | | |
| FIELD GOALS-ATT | 918-1983 | | | | | | | |
| field goal pct | .463 | | | | | | | |
| 3 POINT FG-ATT | 233-647 | | | | | | | |
| 3-point FG pct | .360 | | | | | | | |
| 3-point FG made per game | 7.5 | | | | | | | |
| FIELD GOALS-ATT (OPPONENT) | 689-1629 | | | | | | | |
| field goal pct | .423 | | | | | | | |
| 3 POINT FG-ATT (OPPONENT) | 211-593 | | | | | | | |
| 3-point FG pct | .356 | | | | | | | |
| 3-point FG made per game | 6.8 | | | | | | | |
| FREE THROWS-ATT | 530-771 | | | | | | | |
| free throw pct | .687 | | | | | | | |
| REBOUNDS | 1153 | | | | | | | |
| rebounds per game | 37.2 | | | | | | | |
| rebounding margin | +2.6 | | | | | | | |
| ASSISTS | 531 | | | | | | | |
| assists per game | 17.1 | | | | | | | |
| TURNOVERS | 383 | | | | | | | |
| turnovers per game | 12.4 | | | | | | | |
| turnover margin | +8.8 | | | | | | | |
| assist/turnover ratio | 1.4 | | | | | | | |
| STEALS | 337 | | | | | | | |
| steals per game | 10.9 | | | | | | | |
| BLOCKS | 141 | | | | | | | |
| blocks per game | 4.5 | | | | | | | |
| STREAK | W1 | | | | | | | |
| SCORE BY PERIODS 1st | 2nd OT | | | | | | | |

West Virginia 1254 1298 47 2599

WVU In The Big 12 (Through March 7)

| Scoring Offense (2nd) 83.8 Scoring Defense (2nd) 66.8 Scoring Margin (1st) +17.0 Free Throw Percentage (7th) 66.7 Field Goal Percentage (5th) 46.3 Field Goal Percentage Defense (3rd) 42.3 |
|---|
| Scoring Margin (Ist) +17.0 Free Throw Percentage (7th) 68.7 Field Goal Percentage (5th) 46.3 Field Goal Percentage Defense (3rd) 42.3 |
| Free Throw Percentage (7th) 68.7 Field Goal Percentage (5th) 46.3 Field Goal Percentage Defense (3rd) 42.3 |
| Field Goal Percentage (5th) |
| Field Goal Percentage Defense (3rd)42.3 |
| Field Goal Percentage Defense (3rd)42.3 |
| and the same and the same |
| 3-Point Field Goal Percentage (6th)36.0 |
| 3-Point Field Goal Percentage Defense (5th) |
| Rebounding (4th)37.2 |
| Rebounding Defense (6th) |
| Rebounding Margin (6th)+2.6 |
| Blocked Shots (6th)4.5 |
| Assists (1st) |
| Steals (1st) |
| Turnover Margin (1st)+8.8 |
| Assist/Turnover Ratio (2nd)1.4 |
| Offensive Rebounds (1st)14.5 |
| 3-Point Field Goals Made (4th)7.5 |
| |
| Scoring |
| Jevon Carter (14th)12.9 |
| Rebounding Nathan Adrian (13th) |
| |
| |
| Field Goal Percentage |
| Field Goal Percentage Esa Ahmad (9th)48.7 |
| Field Goal Percentage Esa Ahmad (9th)48.7 Assists |
| Field Goal Percentage 48.7 Esa Ahmad (9th) 48.7 Assists 3 Jevon Carter (8th) 4.0 |
| Field Goal Percentage 48.7 Esa Ahmad (9th) |
| Field Goal Percentage Esa Ahmad (9th) |
| Field Goal Percentage Esa Ahmad (9th) |
| Field Goal Percentage Esa Ahmad (9th) |
| Field Goal Percentage Esa Ahmad (9th) |
| Field Goal Percentage Esa Ahmad (9th) |
| Field Goal Percentage Esa Ahmad (9th) |
| Field Goal Percentage Esa Ahmad (9th) |
| Field Goal Percentage Esa Ahmad (9th) |
| Field Goal Percentage Esa Ahmad (9th) |
| Field Goal Percentage Esa Ahmad (9th) |
| Field Goal Percentage Esa Ahmad (9th) |











NATHAN ADRIAN 6-9 | 235 | F | Sr. Morgantown HS Morgantown, W.Va. WEST VIRGINIA

Nathan Adrian Highs

| 2 | eason | car | eer |
|-----------------|------------------------|-------------|---------------------------|
| Minutes 4 | 7 Texas Tech/2-18 | 47 | Texas Tech/2-18-17 |
| Points 2 | 3 Iowa State/1-31 | 23 | Iowa State/1-31-17 |
| Rebounds 14 | 4 Miss. Valley St./11- | 14 14 | Miss. Valley St./11-14-16 |
| Assists | 6 two times | 6 | two times |
| Turnovers | 4 Kansas State/1-21 | 4 | two times |
| Blocks | 2 two times | 3 | Georgia Southern/11-21-13 |
| Steals | 4 Texas Tech/2-18 | 4 | Texas Tech/2-18-17 |
| FGM | 7 three times | 7 | three times |
| FGA 1 | 3 three times | 13 | three times |
| FG% .700 (7-10 |) two times | 1.000 (4-4) | Mount St. Mary's/11-8-13 |
| 3FGM | 3 two times | 4 | two times |
| 3FGA (| 6 Oklahoma/1-18 | 9 | Texas/2-15-14 |
| 3FG% 1.000 (3-3 | 3) Kansas/1-24 | 1.000 (3-3) | two times |
| FTM | 7 Iowa State/1-31 | 7 | Iowa State/1-31-17 |
| FTA | 9 Baylor/1-10 | 9 | Baylor/1-10-16 |
| FT% 1.000 (5-5 | 6) Manhattan/11-28 | 1.000 (5-5) | Manhattan/11-28-16 |

• Has appeared in 134 career games, with 69 starts

West Virginia (2016-17)

- Named to the All-Big 12 Third Team and All-Big 12 Defensive Team
- Named to the Academic All-Big 12 Men's Basketball First Team
- Scored 16 points and had seven rebounds on Senior Night against Iowa State
- Had 13 points, eight rebounds and five assists at TCU
- Finished with 10 points, seven rebounds, six assists and two steals at Kansas
- Scored 13 points and grabbed seven rebounds at Oklahoma
- Posted his second career double-double with a career-high 23 points and 11 rebounds at lowa State
- Had 11 points, including 3-of-3 shooting from 3, in the win over Kansas
- Scored 14 points to go with seven rebounds against Oklahoma
- Posted a career-high 22 points with six rebounds and three steals in win against No. 1 Baylor
- Scored 10 points and had six rebounds in a career-high 40 minutes at Texas Tech
- Had nine points and seven rebounds in a career-high 36 minutes at Oklahoma State
- Finished with nine points, eight rebounds, three assists and three steals against Northern Kentucky
- Posted a team-high 13 points in the win over UMKC
- Finished with 10 points, five rebounds, four assists and two steals at Virginia
- Had 15 points, seven rebounds (five offensive) and five assists against Manhattan
- Posted 13 points with seven rebounds and four assists against Temple
- Team-high 13 points to go with eight rebounds in the win over Illinois in the NIT Season Tip-Off
- Scored 12 points with seven rebounds (five offensive) and four assists against New Hampshire
- First career double-double with 15 points, 14 rebounds, six assists against Mississippi Valley State
- Team-high 13 points in the opener against Mount St. Mary's

West Virginia (2015-16)

- Named to the Academic All-Big 12 Men's Basketball Second Team
- Appeared in all 35 games, starting 16 contests
- Averaged 4.5 points and 3.1 rebounds per game
- Averaged 18.1 minutes per contest
- Shot 48.8 percent from the field and 40.7 percent from 3-point range
- Had 32 assists, seven blocks and 28 steals
- Had four games in double figures
- Had a season-high 13 points on 6-of-8 shooting with three assists and two steals vs. Texas Tech

West Virginia (2014-15)

- Named to the Academic All-Big 12 Men's Basketball First Team
- Appeared in all 35 games, starting four contests
- Averaged 2.8 points and 2.5 steals per contest
- Averaged 15.4 minutes per game
- Recorded 34 assists, 14 blocks and 28 steals
- Had a career-best five assists against Baylor in the Big 12 Championship

West Virginia (2013-14)

- Named to Academic All-Big 12 Rookie Team
- Appeared in all 33 contests, starting 18 contests
- Averaged 5.4 points and 2.9 rebounds per game
- Averaged 18.9 minutes per game
- Shot 41.6 percent from the field and 35.8 percent from 3-point range
- Finished with 39 3-point field goals, tied for the sixth most by a WVU freshman in school history

| | | | | | | | | | - | | | | | | | | | | | |
|---------|--------|-----------|---------|------|---------------------------|------|---------|------|-------|-----|-----|-----|-----|----|-----|-----|-------|-----|-----|------|
| | | 1 | Total | | 3-Point F-Throws Rebounds | | | | ounds | - 1 | | | | | | | Scori | ing | | |
| Season | gp-gs | min/avg | fg-fga | pct | fg-fga | pct | ft-fta | pct | off | def | tot | avg | pf | fo | ast | to | blk | stl | pts | avg |
| 2013-14 | 33-18 | 625/18.9 | 64-154 | .416 | 39-109 | .358 | 12-18 | .667 | 47 | 50 | 97 | 2.9 | 93 | 5 | 24 | 15 | 20 | 30 | 179 | 5.4 |
| 2014-15 | 35-4 | 539/15.4 | 35-114 | .307 | 11-62 | .177 | 17-26 | .654 | 51 | 37 | 88 | 2.5 | 83 | 2 | 34 | 26 | 14 | 28 | 98 | 2.8 |
| 2015-16 | 35-16 | 635/18.1 | 60-123 | .488 | 22-54 | .407 | 17-30 | .567 | 53 | 56 | 109 | 3.1 | 103 | 3 | 32 | 28 | 7 | 28 | 159 | 4.5 |
| 2016-17 | 31-31 | 923/29.8 | 109-251 | .434 | 31-98 | .316 | 71-96 | .740 | 84 | 104 | 188 | 6.1 | 63 | 0 | 93 | 47 | 10 | 42 | 320 | 10.3 |
| TOTAL | 134-69 | 2722/20.3 | 268-642 | .417 | 103-323 | .319 | 117-170 | .688 | 235 | 247 | 482 | 3.6 | 342 | 10 | 183 | 116 | 51 | 128 | 756 | 5.6 |

Adrian, Nathan











Esa Ahmad Highs

| | 269 | ason | car | eer |
|-----------|-----------|-----------------|-------------|---------------------------|
| Minutes | 34 | Virginia/12-3 | 34 | Virginia/12-3-16 |
| Points | 27 | Kansas/1-24 | 27 | Kansas/1-24-17 |
| Rebound: | s 8 | two times | 8 | three times |
| Assists | 6 | Texas A&M/1-28 | 6 | Texas A&M/1-28-17 |
| Turnovers | 5 | Texas/1-14 | 5 | three times |
| Blocks | 2 | four times | 2 | nine times |
| Steals | 5 | Manhattan/11-28 | 5 | Manhattan/11-28-16 |
| FGM | 10 | Kansas/1-24 | 10 | Kansas/1-24-17 |
| FGA | 17 | Kansas/1-24 | 17 | Kansas/1-24-17 |
| FG% 1.0 | 00 (7-7) | Manhattan/11-28 | 1.000 (7-7) | Manhattan/11-28-16 |
| 3FGM | 2 | Texas A&M/1/28 | 2 | two times |
| 3FGA | 4 | two times | 4 | two times |
| 3FG% 1. | 000 (1-1) | three times | 1.000 (2-2) | Stephen F. Austin/3-18-16 |
| FTM | 7 | two times | 7 | two times |
| FTA | 12 | Texas A&M/1-28 | 12 | Texas A&M/1-28-17 |
| FT% 1.0 | 00 (7-7) | Kansas/2-13 | 1.000 (7-7) | Kansas/2-13-17 |

• Has appeared in 62 career games, starting 61

West Virginia (2016-17)

- Scored a team high 20 points to go with seven rebounds at Kansas
- Scored II points on 5-of-6 shooting against Kansas State
- Had nine points at Oklahoma
- Scored 14 points at Iowa State
- Had 14 points and a career-high six assists against Texas A&M
- Had his best game as a Mountaineer with a career-high 27 points and five rebounds vs. Kansas
- Scored 16 points on 7-of-11 shooting with five rebounds and two steals against TCU
- Posted a team-high 13 points at Texas Tech
- Had nine points at Oklahoma State
- Scored 12 points on 5-of-8 shooting against Northern Kentucky
- Finished with a game-high 17 points against Radford
- Scored 12 points with two steals against UMKC
- Finished with 12 points and grabbed seven rebounds against VMI
- Had 14 points and eight rebounds (six offensive) against Western Carolina
- Scored nine points and seven rebounds at Virginia, including a late 3-pointer to put WVU ahead
- \bullet Scored 19 points and a career-high five steals against Manhattan
- Posted 19 points on 8-of-13 shooting with six rebounds against Temple
 Second pine points against Illipsis in the NIT Second Tip Off
- \bullet Scored nine points against Illinois in the NIT Season Tip-Off
- \bullet Had 14 points and eight rebounds against New Hampshire
- \bullet Had 10 points and five rebounds against Mississippi Valley State
- Scored eight points in the season opener against Mount St. Mary's

West Virginia (2015-16)

- Started all 34 games in which he played
- Averaged 4.9 points and 2.7 rebounds per contest
- Averaged 18.1 minutes per contest
- Shot 44.6 percent from the field
- Had 50 assists, 19 blocks and 28 steals
- Scored 10 points against Stephen F. Austin in the NCAA Tournament
- \bullet Finished with eight points and two blocks at Baylor
- \bullet Had six points, four rebounds, two assists and two blocks against Texas Tech
- Posted a season-high 14 points with five rebounds against TCU
- Scored eight points with five rebounds and four assists against Bethune-Cookman
- Scored II points with eight rebounds and four assists against Stetson
- Started his first collegiate game against Northern Kentucky, finished with seven points

High Schoo

- \bullet Led his team to the Northeast Ohio Conference Valley Division and a regional final appearance
- Averaged 26.5 points, 11.5 rebounds, 3.5 assists, 2.0 blocks and 2.0 steals as a junior
- Named Player of the Year for the Northeast Lakes District and by the Associated Press for Division I in Ohio for two consecutive years
- Named Player of the Year by Cleveland.com two years in a row
- Named to the Associated Press Division I All-Ohio Boys Basketball First Team for two years
- Named to the Associated Press Division I All-Ohio Boys Basketball Second Team as a sophomore
- Ranked in the Top 45 in the Class of 2015 by ESPN.com

| | | | | | | Ahmad, Esa | | | | | | | | | | | | | | |
|---------|-------|-----------|---------|------|---------|------------------|---------|------|-----|------|------|-----|-----|----|-----|----|-----|-----|-------|------|
| | | | Total | | 3-Point | 3-Point F-Throws | | | | Rebo | unds | | | | | | | | Scori | ng |
| Season | gp-gs | min/avg | fg-fga | pct | fg-fga | pct | ft-fta | pct | off | def | tot | avg | pf | fo | ast | to | blk | stl | pts | avg |
| 2015-16 | 34-34 | 617/18.1 | 54-121 | .446 | 4-18 | .222 | 53-85 | .624 | 37 | 54 | 91 | 2.7 | 61 | 0 | 50 | 48 | 19 | 28 | 165 | 4.9 |
| 2016-17 | 28-27 | 661/23.6 | 112-230 | .487 | 12-33 | .364 | 84-124 | .677 | 51 | 64 | 115 | 4.1 | 59 | 1 | 46 | 51 | 18 | 29 | 320 | 11.4 |
| TOTAL | 62-61 | 1278/20.6 | 166-351 | .473 | 16-51 | .314 | 137-209 | .656 | 88 | 118 | 206 | 3.3 | 120 | 1 | 96 | 99 | 37 | 57 | 485 | 7.8 |









MACIEJ BENDER 6-10 | 240 | F | Fr.

Mountain Mission School Warsaw, Poland



Maciej Bender Highs

Season

17 Baylor/2-27 Minutes Miss. Valley St./11-14 Points Assists Texas/2-20 four times Turnovers Blocks three times Steals two times FGM Miss. Valley St./11-14 Manhattan/11-28 1.000 (1-1) two times 3FGM Miss. Valley St./11-14 3FG_A five times 3FG% 1.000 (1-1) Miss. Valley St./11-14 FTM Western Carolina/12-7 two times .750 (3-4) Western Carolina/12-7

• Has appeared in 20 career games

West Virginia (2016-17)

- · Scored two points and had two blocks at Baylor
- Had two blocks at TCLI
- Played 10 minutes against Texas and finished with four rebounds and three assists
- Scored two points with a block and a steal against Oklahoma
- Finished with two points at Texas
- Scored three points with four rebounds and two blocks against Radford
- Had four rebounds in five minutes against UMKC
- · Scored five points in nine minutes of action against Western Carolina
- Had four points and two assists against Manhattan
- Scored four points and grabbed four rebounds against Illinois in the NIT Season Tip-Off
- Scored nine points in 10 minutes against Mississippi Valley State
- Saw nine minutes of action in his first collegiate game against Mount St. Mary's

- Signed with WVU during the November signing period
- Played for Poland at the U2O European Championships Division B group in Chalkida, Greece in the summer of 2016
- Was invited to the Poland Senior National Team training camp and was the youngest player from Poland invited to the camp
- Had nine points and 10 rebounds against Russia
- Double-double with 11 points and 10 rebounds against Iceland
- Had seven points and nine rebounds against Belarus
- Averaged 8.3 points and 7.7 rebounds during the U2O European Championships
- Attended Mountain Mission School in Grundy, Virginia
- Averaged 10.8 points and 7.0 rebounds per game as a senior
- Scored 390 points while shooting 51 percent from the field
- Played for coach Pawel Mrozik at Mountain Mission
- Averaged 12.5 points, 7.5 rebounds and 1.1 blocks per game as a junior
- Played on Poland's U18/19 team at the 2015 European Championships
- Averaged 7.4 points and 3.7 rebounds per game, shooting 51.2 percent from the field
- Played AAU basketball for the West Virginia Wildcats Select


| | | | | | | Bender, Maciej | | | | | | | | | | | | | | |
|---------|-------|---------|--------|------|---------|----------------|---------|------|-----|------|------|-----|----|----|-----|----|-----|-----|-------|-----|
| | | | Total | | 3-Point | | F-Throw | s | | Rebo | unds | | | | | | | | Scori | ng |
| Season | gp-gs | min/avg | fg-fga | pct | fg-fga | pct | ft-fta | pct | off | def | tot | avg | pf | fo | ast | to | blk | stl | pts | avg |
| 2016-17 | 20-0 | 140/7.0 | 13-38 | .342 | 1-6 | .167 | 9-16 | .563 | 13 | 14 | 27 | 1.4 | 15 | 0 | 8 | 4 | 10 | 2 | 36 | 1.8 |
| TOTAL | 20-0 | 140/7.0 | 13-38 | .342 | 1-6 | .167 | 9-16 | .563 | 13 | 14 | 27 | 1.4 | 15 | 0 | 8 | 4 | 10 | 2 | 36 | 1.8 |











James Bolden Highs Season Minutes 14 two times

Points Oklahoma/2-8 Manhattan/11-28 Rebounds Assists two times Turnovers Manhattan/11-28 Blocks Radford/12-20 Manhattan/11-28 Steals FGM Oklahoma/2-8 Oklahoma/2-8 1.000 (1-1) two times 3FGM two times 3FG_A Oklahoma/2-8 3FG% 1.000 (2-2) Kansas State/2-11 FTM 2 two times six times 1.000 (2-2) two times

Has appeared in 21 career games

West Virginia (2016-17)

- Named to the Academic All-Big 12 Men's Basketball Second Team
- Had four points at Kansas
- Scored nine points in eight minutes against Kansas State
- Had a career-high 17 points in 10 minutes at Oklahoma
- Scored eight points, including 2-of-3 from 3, in five minutes at lowa State
- Had three points against Texas A&M
- Scored three points in the win over No. 1 Baylor
- Finished with nine points on 3-of-5 shooting from 3-point range against VMI
- Scored five points against Western Carolina
- Had five points, four rebounds and two steals against Manhattan
- Scored six points on 2-of-3 shooting from 3 against New Hampshire
- Had five points against Mississippi Valley State
- Scored six points in his first collegiate game on 2-of-4 from 3-point range vs. Mount St. Mary's

West Virginia (2015-16)

• Sat out in 2015-16 after tearing the ACL in his right knee in September 2015

- Averaged 19.2 points, 4.8 rebounds and 3.9 assists per game and led Holmes High to a third straight Ninth Region finals appearance
- Shot 46.3 percent from the floor, including 33.8 percent on 3-pointers (69 of 204)
- Finished career with 2,024 points, 464 rebounds, 402 assists and 227 steals
- Averaged 20.8 points, 3.9 rebounds, 3.4 assists and 1.8 steals as a junior
- Led his team to the finals of the Ninth Region tournament, falling to eventual state champion
- Shot 35.2 percent from 3-point range and 82 percent at the free throw line
- One of three juniors to make the Louisville Courier-Journal's All-State First Team and one of two sophomores to make the first team in 2013. Made All-State First Team as a senior
- Named to the Lexington Herald-Leader's Boys All-State Basketball First Team as a senior, junior and
- Two-time Player of the Year by the Northern Kentucky Boys' Basketball Coaches Association and the
- Three-time selection to the Kentucky All-State Basketball Team
- Averaged 18.5 points, 4.0 assists, 4.6 rebounds and 2.6 steals as a sophomore
- Shot 42 percent from 3-point line and 80 percent from the foul line as a sophomore
- Holmes High finished the 2012-13 season with a 32-3 record and a spot in Kentucky's Sweet 16 round
- Played for coach Mark Listerman
- Played AAU basketball for the Kentucky Travelers

| | | | | | | | Bolden, J | lames | | | | | | | | | | | | |
|---------|-------|---------|--------|------|---------|------|-----------|-------|-----|------|------|-----|----|----|-----|----|-----|-----|-------|-----|
| | | | Total | | 3-Point | : | F-Throw | s | | Rebo | unds | | | | | | | | Scori | ng |
| Season | gp-gs | min/avg | fg-fga | pct | fg-fga | pct | ft-fta | pct | off | def | tot | avg | pf | fo | ast | to | blk | stl | pts | avg |
| 2016-17 | 21-0 | 145/6.9 | 30-65 | .462 | 20-45 | .444 | 7-12 | .583 | 7 | 14 | 21 | 1.0 | 20 | 0 | 8 | 9 | 1 | 7 | 87 | 4.1 |
| TOTAL | 21-0 | 145/6.9 | 30-65 | .462 | 20-45 | .444 | 7-12 | .583 | 7 | 14 | 21 | 1.0 | 20 | 0 | 8 | 9 | 1 | 7 | 87 | 4.1 |









JEVON CARTER

6-2 | 200 | G | Jr.

Proviso East HS Maywood, III.



Jevon Carter Highs

| | 269 | ISON | La | ireer |
|------------|---------|-------------------|-------------|--------------------------|
| Minutes | 45 | Texas Tech/2-18 | 45 | Texas Tech/2-18-17 |
| Points | 24 | two times | 28 | VMI/11-26-14 |
| Rebounds | 11 | Oklahoma/1-18 | 11 | Oklahoma/1-18-17 |
| Assists | 9 | Kansas/1-24 | 9 | Kansas/1-24-17 |
| Turnovers | 4 | three times | 5 | four times |
| Blocks | 1 | five times | 3 | Stephen F. Austin/3-18-1 |
| Steals | 6 | two times | 6 | four times |
| FGM | 9 | two times | 12 | VMI/11-26-14 |
| FGA | 18 | Oklahoma/1-18 | 18 | Oklahoma/1-18-17 |
| FG% 1.000 | (5-5) | Radford/12-20 | 1.000 (5-5) | Radford/12-20-16 |
| 3FGM | 4 | Texas A&M/1-28 | 7 | Baylor/2-28-15 |
| 3FGA | 9 | Oklahoma/1-18 | 13 | Baylor/2-28-15 |
| 3FG% 1.000 |) (2-2) | Kansas/2-13 | 1.000 (2-2) | two times |
| FTM | 6 | Kansas State/1-21 | 7 | N. Kentucky/11-13-15 |
| FTA | 8 | two times | 8 | two times |
| FT% 1.000 | (5-5) | two times | 1.000 (7-7) | N. Kentucky/11-13-15 |

• Has appeared in 101 games, starting 69

West Virginia (2016-17)

- Named the Big 12 Conference Defensive Player of the Year
- Named to the All-Big 12 Conference Second Team
- Named to the All-Big 12 Defensive Team for the third year in a row
- Preseason All-Big 12 Honorable Mention
- Named to the Academic All-Big 12 Men's Basketball First Team
- Scored his 1,000 career point in his 100th career game at Baylor and finished with 18 points
- Scored a team-high 15 points at TCU
- Had 24 points for the second game in a row against Texas along with 10 rebounds
- Scored a season-high 24 points in 45 minutes of action against Texas Tech
- Finished with 11 points at Kansas
- Scored a game-high 19 points with nine rebounds against Kansas State
- Posted a game-high 19 points to go with nine rebounds against Texas A&M
- Nearly had a triple-double with nine points, eight rebounds and nine assists vs. Kansas
- Second double-double in as many games with 14 points and 10 rebounds at Kansas State
- First career double-double with 23 points, 11 rebounds and six assists against Oklahoma
- Naismith Men's Basketball Player of the Week on Jan. 16
- Posted 17 points for the second consecutive game at Texas
- Had 17 points, seven assists and five steals in the win over No. 1 Baylor
- Scored 13 points, including three 3-point field goals in the second half, against TCU
- Scored 11 points, with six assists and four steals in a career-high 40 minutes at Texas Tech
- Finished with 15 points, six assists and four steals at Oklahoma State
- Had 11 points, seven rebounds, four assists and four steals against Northern Kentucky
- Scored 15 points on 5-of-5 shooting with five assists and three steals against Radford
- Had 10 points, six assists and three steals against UMKC
- Season-high 13 points and match his career best with six steals against Western Carolina • Finished with a team-high II points to go with five assists and three steals at Virginia
- Scored 10 points, had six rebounds and posted six steals in the NIT Season Tip-Off against Illinois • Scored 12 points to go with five steals against New Hampshire
- Had 10 points, eight assists and four steals against Mississippi Valley State
- Scored 10 points in the season opener against Mount St. Mary's

West Virginia (2015-16)

- Named to the All-Big 12 Defensive Team
- Named to the Academic All-Big 12 Men's Basketball First Team
- Started all 35 contests at point guard
- · Averaged 9.5 points and 2.9 rebounds per game
- Led the team with 114 assists and 59 steals
- Was 11th in the Big 12 in assists per game
- Finished fourth in the Big 12 in steals per game (1.69)
- Was eighth in the Big 12 in assist-to-turnover ratio
- Led the team with a 27.7 minutes per game average
- Hit a team-high 44 3-point field goals
- Named to the all-tournament team at the Las Vegas Invitational

West Virginia (2014-15)

- Named to the All-Big 12 Defensive Team
- Named to the Academic All-Big 12 Rookie Team
- Appeared in all 35 games, starting four contests
- Averaged 8.1 points and 2.3 rebounds per game

| | | | | | | | Cai lei , J | evon | | | | | | | | | | | | |
|---------|--------|-----------|---------|------|---------|------|-------------|------|-----|------|-------|-----|-----|----|-----|-----|-----|-----|-------|------|
| | | | Total | | 3-Point | : | F-Throw | s | | Rebo | ounds | | | | | | | | Scori | ng |
| Season | gp-gs | min/avg | fg-fga | pct | fg-fga | pct | ft-fta | pct | off | def | tot | avg | pf | fo | ast | to | blk | stl | pts | avg |
| 2014-15 | 35-4 | 832/23.8 | 95-264 | .360 | 48-153 | .314 | 47-61 | .770 | 39 | 43 | 82 | 2.3 | 67 | 0 | 62 | 41 | 3 | 67 | 285 | 8.1 |
| 2015-16 | 35-35 | 970/27.7 | 111-290 | .383 | 44-144 | .306 | 67-90 | .744 | 25 | 75 | 100 | 2.9 | 85 | 0 | 114 | 58 | 10 | 59 | 333 | 9.5 |
| 2016-17 | 31-30 | 973/31.4 | 136-303 | .449 | 52-144 | .361 | 76-99 | .768 | 31 | 123 | 154 | 5.0 | 79 | 0 | 123 | 60 | 6 | 85 | 400 | 12.9 |
| TOTAL | 101-69 | 2775/27.5 | 342-857 | .399 | 144-441 | .327 | 190-250 | .760 | 95 | 241 | 336 | 3.3 | 231 | 0 | 299 | 159 | 19 | 211 | 1018 | 10.1 |

Cartor Joyon









Minutes

CHASE HARLER 6-3 | 200 | G | Fr.

Wheeling Central Catholic HS Moundsville, W.Va.



Chase Harler Highs

Season

two times

New Hampshire/11-20 Points Mount St. Mary's/11-11 Rebounds Assists three times Turnovers four times Blocks New Hampshire/11-20 Steals FGM New Hampshire/11-20 FGA New Hampshire/11-20 Miss. Valley St./11-14 FG% 3FGM New Hampshire/11-20 3FGA New Hampshire/11-20 3FG% .600 (3-5) New Hampshire/11-20 FTM three times FTA three times .500 (1-2) three times

• Has appeared in 16 career games

West Virginia (2016-17)

- Saw two minutes of action at Baylor
- Played four minutes at TCU
- · Saw two minutes of action against Texas
- Played three minutes at lowa State
- Scored two points against Radford
- Had four points in five minutes against UMKC
- Scored three points and had two assists against Manhattan
- Had nine points on 3-of-5 shooting from 3-point range against New Hampshire
- Scored first career basket against Mississippi Valley State and finished with three points
- Scored one free throw against Mount St. Mary's in his collegiate debut

- Came to West Virginia from Wheeling Central HS
- Signed with the Mountaineers during the November signing period
- Two-time West Virginia Gatorade Boys Basketball Player of the Year
- Averaged 24.4 points, 6.7 rebounds, 2.4 assists and 1.4 blocks per game as a senior
- USA Today American Family Insurance All-USA West Virginia Player of the Year
- Three-time West Virginia First Team All-State selection
- Led Wheeling Central to the Class A W.Va. state championship finals
- Helped the Maroon Knights to the 2014 championship and a runner-up finish in 2015
- Appeared in the North-South Boys Basketball game
- Captain of the Class A All-State Team
- Three-time selection to the All-OVAC First Team
- Played for coach Mel Stephens
- · Set the school record for career points in his junior year
- Averaged 24.5 points, 6.0 rebounds, 4.0 assists and 1.7 blocks per game as a junior
- Played AAU basketball with the West Virginia Wildcats Select
- Averaged 22 points, seven rebounds and four assists on Wheeling Central's Class A state championship winning team as a sophomore

| | | | | | | | nanei, C | JIIase | | | | | | | | | | | | |
|---------|-------|---------|--------|------|---------|------|----------|--------|-----|------|------|-----|----|----|-----|----|-----|-----|-------|-----|
| | | | Total | | 3-Point | | F-Throw | s | | Rebo | unds | | | | | | | - [| Scori | ng |
| Season | gp-gs | min/avg | fg-fga | pct | fg-fga | pct | ft-fta | pct | off | def | tot | avg | pf | fo | ast | to | blk | stl | pts | avg |
| 2016-17 | 16-0 | 95/5.9 | 8-28 | .286 | 4-13 | .308 | 3-7 | .429 | 1 | 5 | 6 | 0.4 | 11 | 0 | 8 | 4 | 0 | 6 | 23 | 1.4 |
| TOTAL | 16-0 | 95/5.9 | 8-28 | .286 | 4-13 | .308 | 3-7 | .429 | 1 | 5 | 6 | 0.4 | 11 | 0 | 8 | 4 | 0 | 6 | 23 | 1.4 |

Harlor Chaco









SAGABA KONATE

6-8 | 250 | F | Fr.

Kennedy Catholic HS Bamako, Mali



Sagaba Konate Highs

Season 20 two times Minutes TCU/1-7 Points TCU/1-7 Assists two times Kansas State/1-21 Turnovers Blocks Oklahoma/2-8 New Hampshire/11-20 Steals two times two times FG% 1.000 (4-4) Texas/2-20 3FGM

3FGA Ω 3FG% .000

FTM 5 Mount St. Mary's/11-11 6 Mount St. Mary's/11-11 FT% 1.000 (2-2) seven times

• Has appeared in 31 career games

West Virginia (2016-17)

- Scored four points with five rebounds and three blocks against lowa State
- Had four points at TCU
- · Scored eight points on 4-of-4 shooting from the field against Texas
- Scored four points against Texas Tech
- Finished with six points and four rebounds against Kansas State
- Recorded five blocked shots at Oklahoma
- Had four points and four rebounds at lowa State
- · Scored four points and grabbed four rebounds against Texas A&M
- Had eight points and four rebounds against Kansas
- Had four points and four rebounds at Kansas State
- Scored 13 points and grabbed eight rebounds (six offensive) with three blocks against TCU
- Had six points and four rebounds at Texas Tech
- Scored 12 points in 13 minutes at Oklahoma State
- Finished with six points (3-3 from field) and four blocks in eight minutes vs. Northern Kentucky
- Had three points and a block against Radford
- Finished with four points and two steals against UMKC
- Had five points, four rebounds, four blocks and two steals in 13 minutes vs. Western Carolina
- Had seven points, four rebounds and two blocks against Manhattan
- Scored five points and grabbed four steals against Illinois in the NIT Season Tip-Off
- Made his first collegiate start and had three steals against New Hampshire
- Finished with eight points, five rebounds and three blocks against Mississippi Valley State
- Scored II points and grabbed six rebounds in his first collegiate game against Mount St. Mary's

High School

- Signed with West Virginia during the November signing period
- Came to West Virginia from Kennedy Catholic HS in Hermitage, Pennsylvania
- Led Kennedy Catholic to its first Pennsylvania state championship in 15 years in 2016
- Scored 17 points, grabbed 22 rebounds and blocked two shots in the finals against MC&S
- Averaged 15.5 points, 11.1 rebounds and 2.2 blocks per game as a senior
- Pennsylvania Class A State Player of the Year
- Scored 27 points and grabbed 27 rebounds against Lincoln Park Charter
- Had 14 points and 15 rebounds against Constitution
- Averaged 16.3 points, 10.5 rebounds and 2.9 blocks per game as a junior
- Played for coach Rick Mancino
- Helped lead Kennedy Catholic to a 24-5 record as a junior
- Came to the United States prior to his junior year
- Played AAU Basketball for the Penn Ohio Athletic Club

| | | | | | | | Konate, S | agaba | 1 | | | | | | | | | | | |
|---------|-------|----------|--------|------|---------|------|-----------|-------|-----|------|------|-----|----|----|-----|----|-----|-----|-------|-----|
| | | | Total | | 3-Point | | F-Throws | s | | Rebo | unds | | | | | | | - [| Scori | ng |
| Season | gp-gs | min/avg | fg-fga | pct | fg-fga | pct | ft-fta | pct | off | def | tot | avg | pf | fo | ast | to | blk | stl | pts | avg |
| 2016-17 | 31-1 | 348/11.2 | 56-98 | .571 | 0-0 | .000 | 27-42 | .643 | 42 | 47 | 89 | 2.9 | 62 | 0 | 9 | 26 | 44 | 12 | 139 | 4.5 |
| TOTAL | 31-1 | 348/11.2 | 56-98 | .571 | 0-0 | .000 | 27-42 | .643 | 42 | 47 | 89 | 2.9 | 62 | 0 | 9 | 26 | 44 | 12 | 139 | 4.5 |











James Long Highs

| | Sea | ison | Ca | reer |
|---------|-------------|--------------------|-------------|--------------------------|
| Minute | s 12 | Western Carolina/1 | 2-7 12 | Western Carolina/12-7-16 |
| Points | 10 | Manhattan/11-28 | 10 | Manhattan/11-28-16 |
| Rebour | nds 1 | three times | 1 | four times |
| Assists | 2 | New Hampshire/11 | -20 2 | New Hampshire/11-20-16 |
| Turnov | ers 1 | two times | 1 | two times |
| Blocks | 0 | | 0 | |
| Steals | 3 | New Hampshire/11 | -20 3 | New Hampshire/11-20-16 |
| FGM | 3 | Manhattan/11-28 | 3 | Manhattan/11-28-16 |
| FGA | 4 | Manhattan/11-28 | 4 | Manhattan/11-28-16 |
| FG% | 1.000 (1-1) | lowa State/3-3 | 1.000 (1-1) | four times |
| 3FGM | 2 | three times | 2 | three times |
| 3FGA | 3 | two times | 3 | two times |
| 3FG% | 1.000 (2-2) | two times | 1.000 (2-2) | two times |
| FTM | 2 | Manhattan/11-28 | 2 | Manhattan/11-28-16 |
| FTA | 3 | Manhattan/11-28 | 3 | Manhattan/11-28-16 |
| FT% | .667 (2-3) | Manhattan/11-28 | .667 (2-3) | Manhattan/11-28-16 |
| | | | | |

• Has appeared in 23 games at WVU with one start

West Virginia (2016-17)

- Named to the Academic All-Big 12 Men's Basketball First Team
- Made his first career start on Senior Night against lowa State and opened the game with a 3-pointer
- Scored six points on 2-of-2 shooting from 3 against UMKC
- Had a career-best 10 points in eight minutes against Manhattan
- Scored six points on 2-of-2 from 3 to go with three steals against New Hampshire
- Had two steals in seven minutes against Mississippi Valley State
- Played three minutes in the opener against Mount St. Mary's

West Virginia (2015-16)

• Did not see game action

West Virginia (2014-15)

- Saw action in 10 games
- Scored three points on 1-of-1 from 3-point range against Virginia Tech
- Saw three minutes of action against Wofford
- Played one minute at Northern Kentucky
- Had two points with a rebound against College of Charleston
- Scored two points against VMI in five minutes of action
- Played two minutes vs. George Mason
- Played two minutes against Lafayette

West Virginia (2013-14)

Sat out due to NCAA transfer rules

Woffor

- Played in seven games at Wofford during the 2012-13 season
- Went 1-of-2 from the free throw line against Elon

High School

- Played three seasons at Woodberry Forest School in Virginia
- Scored 1,300 points in his career
- Named All-Conference as a senior, averaging 18.0 points and four assists per game
- Averaged 16.0 points per game as a junior, earning All-Conference honors
- As a sophomore, averaged 15.0 points per game and was named All-Conference
- Also ran cross country during his sophomore year as his team captured the state championship
- Spent freshman year at Hargrave Military Academy, where he played football and basketball

| | | | | | | Long, Ja | imes | | | | | | | | | | | | |
|-------|--------------|----------------------------|---|---|---|---|--|--|---|---|--|--|---|---|---|---|---|---|--|
| | | Total | - 1 | 3-Point | | F-Throw | s | | Rebo | unds | | | | | | | | Scori | ng |
| gp-gs | min/avg | fg-fga | pct | fg-fga | pct | ft-fta | pct | off | def | tot | avg | pf | fo | ast | to | blk | stl | pts | avg |
| 10-0 | 21/2.1 | 3-6 | .500 | 1-3 | .333 | 0-0 | .000 | 1 | 1 | 2 | 0.2 | 2 | 0 | 0 | 0 | 0 | 0 | 7 | 0.7 |
| 13-1 | 72/5.5 | 8-19 | .421 | 7-15 | .467 | 2-3 | .667 | 1 | 2 | 3 | 0.2 | 7 | 0 | 3 | 2 | 0 | 8 | 25 | 1.9 |
| 23-1 | 93/4.0 | 11-25 | .440 | 8-18 | .444 | 2-3 | .667 | 2 | 3 | 5 | 0.2 | 9 | 0 | 3 | 2 | 0 | 8 | 32 | 1.4 |
| | 10-0 13-1 | 10-0 21/2.1 13-1 72/5.5 | gp-gs min/avg fg-fga 10-0 21/2.1 3-6 13-1 72/5.5 8-19 | gp-gs min/avg fg-fga pct 10-0 21/2.1 3-6 .500 13-1 72/5.5 8-19 .421 | gp-gs mln/avg fg-fga pct fg-fga 10-0 21/2.1 3-6 .500 1-3 13-1 72/5.5 8-19 .421 7-15 | gp-gs mln/avg fg-fga pct fg-fga pct 10-0 21/2.1 3-6 .500 1-3 .333 13-1 72/5.5 8-19 .421 7-15 .467 | Total 3-Point F-Throw gp-gs min/avg fg-fga pct fg-fga pct ft-fta 10-0 21/2.1 3-6 .500 1-3 .333 0-0 13-1 72/5.5 8-19 .421 7-15 .467 2-3 | gp-gs mln/avg fg-fga pct fg-fga pct ft-fta pct 10-0 21/2.1 3-6 .500 1-3 .333 0-0 .000 13-1 72/5.5 8-19 .421 7-15 .467 2-3 .667 | Total 3-Point F-Throws off gp-gs min/avg fg-fga pct fg-fga pct ft-fta pct off 10-0 21/2.1 3-6 .500 1-3 .333 0-0 .000 1 13-1 72/5.5 8-19 .421 7-15 .467 2-3 .667 1 | Total 3-Point F-Throws Rebot gp-gs min/avg fg-fga pct fg-fga pct ft-fta pct off def 10-0 21/2.1 3-6 .500 1-3 .333 0-0 .000 1 1 13-1 72/5.5 8-19 .421 7-15 .467 2-3 .667 1 2 | Total 3-Point F-Throws Rebounds gp-gs min/avg fg-fga pct fg-fga pct ft-fta pct off def tot 10-0 21/2.1 3-6 .500 1-3 .333 0-0 .000 1 1 2 13-1 72/5.5 8-19 .421 7-15 .467 2-3 .667 1 2 3 | Total 3-Point F-Throws Rebounds gp-gs min/avg fg-fga pct fg-fga pct ft-fta pct off def tot avg 10-0 21/2.1 3-6 .500 1-3 .333 0-0 .000 1 1 2 0.2 13-1 72/5.5 8-19 .421 7-15 .467 2-3 .667 1 2 3 0.2 | Total 3-Point F-Throws Rebounds gp-gs min/avg fg-fga pct fg-fga pct ff-fta pct off def tot avg pf 10-0 21/2.1 3-6 .500 1-3 .333 0-0 .000 1 1 2 0.2 2 13-1 72/5.5 8-19 .421 7-15 .467 2-3 .667 1 2 3 0.2 7 | gp-gs mln/avg fg-fga pct pg-fga pg-fga pct pg-fga pct pg-fga pg-fga pct pg-fga pg-fga< | Total 3-Point F-Throws Rebounds gp-gs min/avg fg-fga pct fg-fga pct fft-fta pct off def tot avg pf fo ast 10-0 21/2.1 3-6 .500 1-3 .333 0-0 .000 1 1 2 0.2 2 0 0 13-1 72/5.5 8-19 .421 7-15 .467 2-3 .667 1 2 3 0.2 7 0 3 | Total 3-Point F-Throws Rebounds gp-gs mln/avg fg-fga pct fg-fga pct ff-fta pct off def tot avg pf fo ast to 10-0 21/2.1 3-6 .500 1-3 .333 0-0 .000 1 1 2 0.2 2 0 0 0 13-1 72/5.5 8-19 .421 7-15 .467 2-3 .667 1 2 3 0.2 7 0 3 2 | Total 3-Point F-Throws Rebounds gp-gs mln/avg fg-fga pct fg-fga pct ft-fta pct off def tot avg pf fo ast to blk 10-0 21/2.1 3-6 .500 1-3 .333 0-0 .000 1 1 2 0.2 2 0 0 0 0 13-1 72/5.5 8-19 .421 7-15 .467 2-3 .667 1 2 3 0.2 7 0 3 2 0 | Total 3-Point F-Throws Rebounds gp-gs min/avg fg-fga pct fg-fga pct fg-fga pf fo ast to blk stl 10-0 21/2.1 3-6 .500 1-3 .333 0-0 .000 1 1 2 0.2 2 0 0 0 0 0 13-1 72/5.5 8-19 .421 7-15 .467 2-3 .667 1 2 3 0.2 7 0 3 2 0 8 | Total 3-Point F-Throws Rebounds Re |











Elijah Macon Highs

| Sea | ason C | areer |
|-----------------|----------------------------|--------------------|
| Minutes 33 | Texas Tech/2-18 33 | Texas Tech/2-18-17 |
| Points 17 | Texas Tech/2-18 18 | Stetson/11-20-15 |
| Rebounds 12 | Texas Tech/2-18 12 | Texas Tech/2-18-17 |
| Assists 2 | two times 3 | Baylor/2-28-15 |
| Turnovers 4 | Kansas/2-13 4 | two times |
| Blocks 3 | Mount St. Mary's/11-11 3 | three times |
| Steals 1 | six times 2 | three times |
| FGM 7 | Texas Tech/2-18 8 | Stetson/11-20-15 |
| FGA 8 | two times 8 | seven times |
| FG% 1.000 (4-4) | Texas/2-20 1.000 (8-8) | Stetson/11-20-15 |
| 3FGM 0 | 0 | |
| 3FGA 0 | 0 | |
| 3FG% .000 | .000 | |
| FTM 5 | Western Carolina/12-7 5 | two times |
| FTA 7 | Western Carolina/12-7 8 | Baylor/2-7-15 |
| FT% 1.000 (3-3) | Illinois/11-24 1.000 (5-5) | Wofford/12-22-14 |

• Has played in 97 games, starting 23

West Virginia (2016-17)

- Had 10 points and five rebounds against lowa State
- Scored 11 points at Baylor
- Had eight points at TCU
- Scored 10 points on 4-of-4 shooting from the field against Texas
- Double-double with 17 points (7-of-8 from field) and 12 rebounds against Texas Tech
- Finished with eight points and eight rebounds at Kansas
- Scored eight points against Kansas State
- Had six points and five rebounds against Oklahoma State
- Scored seven points and had five rebounds against Kansas
- Recorded a season-high 13 points in 19 minutes against Oklahoma
- Scored six points with four rebounds in the win over No. 1 Baylor
- Had eight points and seven rebounds in 15 minutes against UMKC
- Scored eight points and had six rebounds against VMI • Posted 11 points against Western Carolina
- Had nine points and six rebounds in 12 minutes in the NIT Season Tip-Off against Illinois
- Scored six points against Mississippi Valley State
- Started and scored five points in the opener against Mount St. Mary's

West Virginia (2015-16)

- Played in all 35 games, starting one contest
- Averaged 4.5 points and 3.0 rebounds per game
- Shot 52.6 percent from the field
- Had 16 blocks and 12 steals
- Averaged 13.2 minutes per contest
- Scored six points against Kansas in the Big 12 Championship
- Made his first start of the season against Texas Tech and finished with eight points
- Scored four points at Kansas
- Grabbed seven rebounds against Kansas State
- Had nine points and grabbed four rebounds at Oklahoma
- Scored 12 points against Marshall
- First career double-double with 13 points and 10 rebounds against Bethune-Cookman
- Scored a career-high 18 points (8-of-8 from the field) with seven rebounds against Stetson

West Virginia (2014-15)

- Named to the Academic All-Big 12 Men's Basketball Second Team
- Played in 34 games, starting one contest
- Averaged 4.3 points and 2.7 rebounds per game
- Averaged 13.1 minutes per contest
- Shot 45.8 percent from the field
- Had 25 assists, 16 blocks and 10 steals
- Team wore RMP patch on their uniforms in memory of his mother, Renai Payne, who passed away on Nov. 16 after a courageous battle with cancer
- · Scored nine points and had five rebounds at Baylor
- Made his first career start at Oklahoma, finished with eight points
- First game in double figures (11 points) against Wofford
- Scored five points against Monmouth in his first game as a Mountaineer

West Virginia (2013-14)

• Sat out from competition

| | | | | | | | Macon, I | Elijah | | | | | | | | | | | | |
|---------|-------|-----------|---------|------|---------|------|----------|--------|-----|------|------|-----|-----|----|-----|-----|-----|-----|-------|-----|
| | | | Total | | 3-Point | | F-Throw | s | | Rebo | unds | | | | | | | | Scori | ng |
| Season | gp-gs | min/avg | fg-fga | pct | fg-fga | pct | ft-fta | pct | off | def | tot | avg | pf | fo | ast | to | blk | stl | pts | avg |
| 2014-15 | 33-1 | 433/13.1 | 55-120 | .458 | 0-0 | .000 | 31-60 | .517 | 42 | 46 | 88 | 2.7 | 63 | 1 | 25 | 41 | 16 | 10 | 141 | 4.3 |
| 2015-16 | 35-1 | 462/13.2 | 60-114 | .526 | 0-0 | .000 | 37-80 | .463 | 43 | 62 | 105 | 3.0 | 68 | 3 | 18 | 33 | 16 | 12 | 157 | 4.5 |
| 2016-17 | 29-21 | 420/14.5 | 68-114 | .596 | 0-0 | .000 | 37-60 | .617 | 41 | 63 | 104 | 3.6 | 64 | 1 | 14 | 26 | 11 | 7 | 173 | 6.0 |
| TOTAL | 97-23 | 1315/13.6 | 183-348 | .526 | 0-0 | .000 | 105-200 | .525 | 126 | 171 | 297 | 3.1 | 195 | 5 | 57 | 100 | 43 | 29 | 471 | 4.9 |









DAXTER MILES JR.

6-3 | 200 | G | Jr.

Dunbar HS Baltimore, Md.

Notre Dame Prep



Daxter Miles Jr. Highs

| | Sea | ison | Ca | reer |
|---------|---|--|---|---|
| Minute | s 33 | Texas Tech/2-18 | 42 | Kansas/3-3-15 |
| Points | 23 | Iowa State/3-3 | 23 | two times |
| Rebou | nds 7 | two times | 7 | two times |
| Assists | 3 | 10 times | 5 | Baylor/2-28-15 |
| Turnov | ers 3 | two times | 4 | Kansas/3-3-15 |
| Blocks | 1 | two times | 1 | six times |
| Steals | 4 | UMKC/12-17 | 6 | San Diego St./11-27-15 |
| FGM | 9 | two times | 9 | two times |
| FGA | 19 | TCU/1-7 | 19 | TCU/1-7-17 |
| FG% | 1.000 (3-3) | Virginia/12-3 | 1.000 (3-3) | Virginia/12-3-16 |
| 3FGM | 5 | VMI/12-10 | 5 | three times |
| 3FGA | 8 | two times | 10 | Texas Tech/3-2-16 |
| 3FG% | 1.000 (1-1) | two times | 1.000 (2-2) | Oklahoma State/2-21-15 |
| FTM | 5 | Iowa State/3-3 | 5 | Iowa State/3-3-17 |
| FTA | 6 | two times | 8 | two times |
| FT% | 1.000 (2-2) | five times | 1.000 (3-3) | two times |
| | Points Rebour Assists Turnov Blocks Steals FGM FGA 3FGM 3FGM 3FGA 3FG% FTM FTA | Minutes 33 Points 23 Rebounds 27 Assists 3 Turnovers 3 Blocks 1 FGM 9 FGA 1000 (3⋅3) 3FGM 8 3FGM 8 3FGM 8 3FGM 1.000 (1⋅1) FTM 5 6 | Points 23 lowa State/3·3 Rebounds 7 two times Assists 3 10 times Blocks 1 two times Steals 4 UMKC/12-17 FGM 9 two times FGA 19 TCU/1-7 FG% 1.000 (3·3) Virignia/12·3 3FGM 5 two times 15FGM 1.000 (1·1) two times FTM 5 lowa State/3·3 FTM 5 lowa State/3·3 FTM 6 two times | Minutes 33 Texas Tech/2·18 42 Points 23 lowa State/3·3 23 Rebounds 7 two times 5 Assists 3 10 times 4 Blocks 1 two times 1 Steals 4 UMKC/2·17 6 FGM 9 two times 9 FG% 1.00 19 TCU/1·7 19 FG% 1.000 3.3 3FGM/2·10 5 3FGM 8 two times 10 3FGM 1.000 (1-1) two times 1.000 3FGM 1.000 (1-1) two times 1.000 (2-2) FTM 5 10 two times 1.000 (2-2) FTM 6 two times 8 |

• Has played in 94 games, starting 85

West Virginia (2016-17)

- Preseason All-Big 12 Honorable Mention
- Named to the Academic All-Big 12 Men's Basketball Second Team
- Matched his career high with 23 points against lowa State
- Hit the game-winning free throw at TCU with 4.7 seconds left
- Had 11 points in double overtime win against Texas Tech
- Scored nine points on three 3-point field goals at lowa State
- Finished with 10 points, three assists and three steals against Texas A&M
- Had 10 points against Kansas
- Scored 11 points with six rebounds at Kansas State
- \bullet Matched a season best with 22 points to go with a career-high seven rebounds vs. TCU
- Scored 22 points on 9-of-14 shooting at Oklahoma State
- Had nine points and three steals against Northern Kentucky
- Had 12 points, three assists and four steals against UMKC
- Scored 20 points on 5-of-6 shooting from 3-point range against VMI
- Finished with seven points on 3-of-3 shooting at Virginia
- Scored 11 points against Manhattan
- Had eight points, two assists and three steals in his first game of the season against Illinois

West Virginia (2015-16)

- Named to the Academic All-Big 12 Men's Basketball First Team
- \bullet Averaged 9.4 points and 2.1 rebounds per game
- Averaged 24.9 minutes per contest
- Shot 42.7 percent from the field
- Made 40 3-point field goals
- Had 43 assists and 46 steals
- Ranked 11th in the Big 12 in steals per game (1.44)
- Scored 15 points on 5-of-10 shooting from 3-point range against Texas Tech
- Missed the Texas and Oklahoma games with a strained right hamstring
- Had a season-high 20 points, including 4-of-5 from 3-point range, in the home win vs. Baylor
- Scored 11 points at Texas Tech and at Iowa State
- \bullet Scored 14 points, including 3-of-5 from 3-point range, at TCU
- Scored 12 points against Eastern Kentucky
- Had 14 points and five steals against Marshall
- Scored 18 points on 4-of-7 shooting from 3 against UL Monroe
- Scored 18 points with four steals against Kennesaw State
- Named to the all-tournament team at the Las Vegas Invitational
- Scored 19 points with three assists and four steals in the opener against Northern Kentucky

West Virginia (2014-15)

- Started all 35 games as a true freshman
- Named to the Academic All-Big 12 Rookie Team
- Averaged 7.3 points and 2.3 rebounds per game
- Averaged 20.5 minutes per contest
- Hit 41 3-point field goals
- Had 34 assists and 38 steals
- Recorded double figures in 15 games
- Scored 12 points against Maryland in the NCAA Tournament
- Had a career-high 23 points at Kansas
- Scored 10 points, including the game-tying basket at the end of regulation against TCU

| | | | | | | | Miles Jr., | Daxte | r | | | | | | | | | | | |
|---------|-------|-----------|---------|------|---------|------|------------|-------|-----|------|------|-----|-----|----|-----|----|-----|-----|--------|-----|
| | | | Total | | 3-Point | - 1 | F-Throw | s | | Rebo | unds | 1 | | | | | | | Scorii | ng |
| Season | gp-gs | min/avg | fg-fga | pct | fg-fga | pct | ft-fta | pct | off | def | tot | avg | pf | fo | ast | to | blk | stl | pts | avg |
| 2014-15 | 35-35 | 718/20.5 | 93-228 | .408 | 41-115 | .357 | 28-53 | .528 | 40 | 40 | 80 | 2.3 | 89 | 1 | 34 | 25 | 2 | 38 | 255 | 7.3 |
| 2015-16 | 32-30 | 797/24.9 | 106-248 | .427 | 40-132 | .303 | 50-83 | .602 | 24 | 44 | 68 | 2.1 | 85 | 1 | 43 | 43 | 2 | 46 | 302 | 9.4 |
| 2016-17 | 27-20 | 564/20.9 | 90-194 | .464 | 34-100 | .340 | 33-55 | .600 | 32 | 27 | 59 | 2.2 | 56 | 0 | 46 | 24 | 2 | 37 | 247 | 9.1 |
| TOTAL | 94-85 | 2079/22.1 | 289-670 | .431 | 115-347 | .331 | 111-191 | .581 | 96 | 111 | 207 | 2.2 | 230 | 2 | 123 | 92 | 6 | 121 | 804 | 8.6 |










TEYVON MYERS

6-2 | 185 | G | Sr.

Williston State College Grover Cleveland HS Brooklyn, N.Y.



Teyvon Myers Highs

| | Sea | ason | Car | eer |
|---------|-------------|---------------------|---------------|--------------------------|
| Minute | es 24 | Texas/1-14 | 24 | Texas/1-14-17 |
| Points | 16 | Texas/1-14 | 16 | Texas/1-14-17 |
| Rebou | nds 4 | two times | 4 | two times |
| Assists | 4 | two times | 4 | two times |
| Turnov | ers 4 | Kansas State/1-21 | 4 | Kansas State/1-21-17 |
| Blocks | 1 | VMI | 1 | VMI/12-10-16 |
| Steals | 3 | two times | 3 | two times |
| FGM | 7 | Temple/11-25 | 7 | Temple/11-25-16 |
| FGA | 11 | Temple/11-25 | 11 | Temple/11-25-16 |
| FG% | .750 (3-4) | West. Carolina/12-7 | 7 1.000 (2-2) | two times |
| 3FGM | 2 | two times | 2 | three times |
| 3FGA | 3 | three times | 5 | Bethune-Cookman/11-23-15 |
| 3FG% | 1.000 (1-1) | four times | 1.000 (1-1) | six times |
| FTM | 7 | Texas/1-14 | 7 | Texas/1-14-17 |
| FTA | 10 | Texas/1-14 | 10 | Texas/1-14-17 |
| FT% | 1.000 (5-5) | N. Kentucky/12-23 | 1.000 (5-5) | N. Kentucky/12-23-16 |
| | | | | |

• Has played in 60 games, starting five

West Virginia (2016-17)

- Started on Senior Night vs. lowa State and finished with four points and three rebounds
- Scored six points at Baylor
- Scored eight points at TCU
- Had four points and four rebounds against Kansas State
- Scored eight points with three assists at Iowa State
- Had five points against Oklahoma
- Scored a career-high 16 points in 24 minutes in the win at Texas
- Scored five points with three assists at Texas Tech
- Finished with 13 points in 14 minutes of action against Northern Kentucky
- Had 10 points against UMKC
- Scored nine points against VMI
- Finished with 10 points and three steals against Western Carolina
- Scored six points with two assists at Virginia
- Posted 15 points on 7-of-11 shooting against Temple in the NIT Season Tip-Off
- Scored eight points against Illinois in the NIT Season Tip-Off
- Had 11 points of 5-of-8 shooting in 16 minutes against New Hampshire
- Scored 112 points against Mississippi Valley State
- Scored eight points in the season opener against Mount St. Mary's

West Virginia (2015-16)

- Averaged 2.4 points and 0.8 rebounds per game
- Averaged 8.6 minutes per game
- Had 15 assists and seven steals
- Hit nine 3-point field goals
- \bullet Finished with seven points in the win at Oklahoma State
- \bullet Started and finished with two points against lowa State
- Started and scored two points against Oklahoma
- \bullet Made his first collegiate start at Texas and finished with six points
- Scored two points at Kansas and against TCU
- Was 2-of-2 from the field for five points in the win at lowa State
- Scored seven points with three rebounds in eight minutes against Kansas State
- Finished with three assists in five minutes at Texas Tech
- Had four points playing a season-high 18 minutes against Oklahoma State
- Scored four points at Kansas State
- Had five points against Eastern Kentucky
- Scored five points against UL Monroe
- Had 10 points against Bethune-Cookman

Prior to West Virginia

- Previously attended Williston State College in Williston, North Dakota
- Leading scorer in junior college at 25.0 points per game on 45.4 percent shooting in 2014-15
- Reached double figures in every game and had a season-high 55 points against North Dakota State College of Science
- Had 22 games of 20 points or more and seven games with 30 or more points
- Started 28 of 38 contests and led Williston to a school-record 25 regular season wins and a national ranking of No. 14

| | | | | | | | Myers, Te | eyvon | | | | | | | | | | | | |
|---------|-------|----------|--------|------|---------|------|-----------|-------|-----|------|------|-----|----|----|-----|----|-----|-----|--------|-----|
| | | | Total | - 1 | 3-Point | | F-Throw | s | | Rebo | unds | | | | | | | | Scorii | ng |
| Season | gp-gs | min/avg | fg-fga | pct | fg-fga | pct | ft-fta | pct | off | def | tot | avg | pf | fo | ast | to | blk | stl | pts | avg |
| 2015-16 | 29-4 | 249/8.6 | 21-59 | .356 | 9-29 | .310 | 18-23 | .783 | 4 | 18 | 22 | 0.8 | 23 | 0 | 15 | 16 | 0 | 7 | 69 | 2.4 |
| 2016-17 | 31-1 | 426/13.7 | 71-162 | .438 | 12-28 | .429 | 40-56 | .714 | 14 | 28 | 42 | 1.4 | 31 | 0 | 49 | 34 | 1 | 20 | 194 | 6.3 |
| TOTAL | 60-5 | 675/11.3 | 92-221 | .416 | 21-57 | .368 | 58-79 | .734 | 18 | 46 | 64 | 1.1 | 54 | 0 | 64 | 50 | 1 | 27 | 263 | 4.4 |









TARIK PHILLIP 6-3 | 195 | G | Sr. Independence CC Queen City Prep (N.C.) Brooklyn, N.Y. TRGINIA

Tarik Phillip Highs

| | Sea | ison | Ca | reer |
|--------------|---------|----------------------|---------------|--------------------------|
| Minutes | 41 | Texas Tech/2-18 | 41 | Texas Tech/2-18-17 |
| Points | 20 | Kansas State/1-21 | 22 | Iowa State/2-22-16 |
| Rebounds | 8 | Iowa State/3-3 | 8 | Iowa State/3-3-17 |
| Assists | 10 | lowa State/3-3 | 10 | two times |
| Turnovers | 4 | three times | 6 | Stephen F. Austin/3-18-1 |
| Blocks | 2 | two times | 3 | TCU/3-10-16 |
| Steals | 6 | Kansas/2-13 | 6 | Kansas/2-13-17 |
| FGM | 7 | two times | 7 | two times |
| FGA | 11 | three times | 11 | four times |
| FG% 1.000 | (4-4) | Miss. Valley St./11- | 141.000 (2-2) | four times |
| 3FGM | 3 | two times | 6 | Iowa State/2-22-16 |
| 3FGA | 5 | Texas Tech/2-18 | 8 | Iowa State/2-22-16 |
| 3FG% 1.000 | O (1-1) | Miss. Valley St./11- | 141.000 (2-2) | Marshall/12-17-15 |
| FTM | 10 | Texas Tech/2-18 | 10 | Texas Tech/2-18-17 |
| FTA | 10 | Texas Tech/2-18 | 10 | Texas Tech/2-18-17 |
| FT% 1.000 (1 | 0-10) | Texas Tech/2-18 | 1.000 (10-10) | Texas Tech/2-18-17 |

• Has appeared in 100 games, making 14 career starts

West Virginia (2016-17)

- Named the Big 12 Conference Sixth Man of the Year
- Had seven points, eight rebounds and 10 assists against lowa State on Senior Night
- Finished with 12 points at Baylor
- Scored 15 points with six assists and four steals including 10-of-10 from the line vs. Texas Tech
- Finished with 18 points and six steals at Kansas
- · Scored seven points with six assists against Kansas State
- Had 15 points and five assists against Oklahoma State
- Scored 15 points in 19 minutes at Iowa State
- Finished with eight points against Texas A&M
- Had 10 points against Kansas
- Scored a season-high 20 points in 24 minutes at Kansas State
- Had nine points and a career-high seven rebounds against Oklahoma
- Scored 12 points at Texas
- Had 11 points with two blocks in the win over No. 1 Baylor
- Scored nine points with two blocks at Texas Tech
- Dished out a season-high eight assists at Oklahoma State
- Posted a game-high 16 points on 7-of-11 shooting against Northern Kentucky
- Scored 13 points with five assists, four rebounds and two steals against Radford
- \bullet Finished with eight points, five assists and five steals against Western Carolina
- \bullet Had seven points and two assists at Virginia
- \bullet Scored 13 points against Temple in the NIT Season Tip-Off
- \bullet Had seven points and two steals against Illinois in the NIT Season Tip-Off
- Had 10 points, five rebounds, four assists and two steals against New Hampshire
- \bullet Scored nine points with five rebounds against Mississippi Valley State
- Made first career start against Mount St. Mary's and finished with nine points

West Virginia (2015-16)

- Appeared in all 35 contests
- Averaged 9.3 points and 2.5 rebounds per game
- Shot 41.7 percent from the field and 40.9 percent from 3-point range
- Shot 70.5 percent from the free throw line with a team-leading 103 made free throws
- Had 98 assists and 53 steals
- Averaged 22.3 minutes per game off the bench
- Was eighth in the Big 12 in steals per game (1.51)
- Finished 14th in the Big 12 in free throw percentage
- Scored a career-high 22 points, including 6-of-8 from 3-point range, against lowa State
- Posted a team-high 17 points against Oklahoma
- Had 19 points and four assists at Texas
- Had 15 points at Florida, including three 3-point field goals
- \bullet Scored 20 points, including eight points in the final 58 seconds, in the win at Texas Tech
- \bullet Scored 18 points with three assists in the win at TCU
- Posted 14 points, including the go-ahead basket, in the double-overtime win at Kansas State

West Virginia (2014-15)

- Appeared in 34 games as a sophomore
- Averaged 4.1 points per contest
- Shot 46.9 percent from the field

| | | | | | | | Phillip, | <u> Tarik</u> | | | | | | | | | | | | |
|---------|--------|-----------|---------|------|---------|------|----------|---------------|-----|------|------|-----|-----|----|-----|-----|-----|-----|-------|-----|
| | | 1 | Total | | 3-Point | | F-Throw | s | | Rebo | unds | | | | | | | | Scori | ng |
| Season | gp-gs | min/avg | fg-fga | pct | fg-fga | pct | ft-fta | pct | off | def | tot | avg | pf | fo | ast | to | blk | stl | pts | avg |
| 2014-15 | 34-0 | 439/12.9 | 45-96 | .469 | 6-28 | .214 | 42-61 | .689 | 21 | 30 | 51 | 1.5 | 49 | 0 | 28 | 33 | 2 | 38 | 138 | 4.1 |
| 2015-16 | 35-0 | 782/22.3 | 93-223 | .417 | 36-88 | .409 | 103-146 | .705 | 24 | 63 | 87 | 2.5 | 87 | 3 | 98 | 71 | 9 | 53 | 325 | 9.3 |
| 2016-17 | 31-14 | 752/24.3 | 92-227 | .405 | 28-76 | .368 | 77-105 | .733 | 21 | 72 | 93 | 3.0 | 61 | 1 | 100 | 50 | 9 | 61 | 289 | 9.3 |
| TOTAL | 100-14 | 1973/19.7 | 230-546 | .421 | 70-192 | .365 | 222-312 | .712 | 66 | 165 | 231 | 2.3 | 197 | 4 | 226 | 154 | 20 | 152 | 752 | 7.5 |











Logan Routt Highs Season Minutes 5 two times

| MILLIAN | 57 2 | two tillez |
|---------|-------------|----------------------|
| Points | 4 | UMKC/12-17 |
| Rebou | ınds 3 | two times |
| Assists | 1 | Western Carolina/12- |
| Turno | vers 1 | two times |
| Blocks | 1 | New Hampshire/11-2 |
| Steals | 0 | |
| FGM | 1 | four times |
| FGA | 2 | Manhattan/11-28 |
| FG% | 1.000 (1-1) | three times |
| 3FGM | 0 | |
| 3FGA | 0 | |
| 3FG% | .000 | |
| FTM | 2 | UMKC/12-17 |
| FTA | 2 | three times |
| FT% | 1000 (2-2) | LIMKC/12-17 |

• Has appeared in 11 career games

West Virginia (2016-17)

- Scored two points against Kansas State
- Saw two minutes of action against Northern Kentucky
- Had one points in two minutes against Radford
- Scored four points with three rebounds and two blocks in three minutes vs. UMKC
- Played five minutes against Western Carolina
- Scored three points and grabbed three rebounds in five minutes vs. Manhattan
- Played three minutes against Illinois in the NIT Season Tip-Off
- Scored his first collegiate basket against New Hampshire
- Played three minutes in his first collegiate game vs. Mississippi Valley State

West Virginia (2015-16)

• Sat out his freshman season from competition

In High School

- Tallied 1,089 career points at Cameron High
- Scored 493 points as a senior
- Averaged 20 points, four assists, 14 rebounds and six blocks per game
- Set school records for blocks in a season (146) and career (325)
- Shot 66 percent from the field
- Had 22 double-doubles and three triple-doubles
- Mason-Dixon Co-Player of the Year
- Named an OVAC All-Star and North-South All-Star
- All-State Class A First Team
- All-USA Today Team Second Team selection
- Played for coach Chad Clutter
- Played AAU basketball for the West Virginia Reign
- Was a three-year starter at quarterback
- Captain who was named honorable mention all-state
- Recorded 13 wins as a starter
- Played baseball for three years in high school
- Earned OVAC First-Team honors
- Was OVAC Player of the Year Runner-Up
- Had eight career home runs and hit .380 as a junior
- Earned third team all-state honors

| | | | | | | | Routt, L | ogan | | | | | | | | | | | | |
|---------|-------|---------|--------|------|---------|------|----------|------|-----|------|------|-----|----|----|-----|----|-----|-----|-------|-----|
| | | | Total | | 3-Point | | F-Throw | s | | Rebo | unds | | | | | | | - | Scori | ng |
| Season | gp-gs | min/avg | fg-fga | pct | fg-fga | pct | ft-fta | pct | off | def | tot | avg | pf | fo | ast | to | blk | stl | pts | avg |
| 2016-17 | 11-0 | 31/2.8 | 4-5 | .800 | 0-0 | .000 | 4-6 | .667 | 8 | 4 | 12 | 1.1 | 6 | 0 | 1 | 2 | 3 | 0 | 12 | 1.1 |
| TOTAL | 11-0 | 31/2.8 | 4-5 | .800 | 0-0 | .000 | 4-6 | .667 | 8 | 4 | 12 | 1.1 | 6 | 0 | 1 | 2 | 3 | 0 | 12 | 1.1 |











Brandon Watkins Highs

| ison | Car | eer |
|------------------------|--|---|
| Oklahoma State/12-30 | 25 | two times |
| UMKC/12-17 | 14 | Kansas State/2-11-15 |
| VMI/12-10 | 11 | Marshall/12-14-13 |
| Oklahoma/1-18 | 2 | three times |
| six times | 4 | Marshall/12-14-14 |
| N. Kentucky/12-23 | 5 | Texas/1-13-14 |
| three times | 2 | six times |
| Baylor/1-10 | 6 | two times |
| Miss. Valley St./11-14 | 11 | Texas/3-13-14 |
| two times 1.000 | (4-4) | two times |
| | 0 | |
| | 0 | |
| | .000 | |
| VMI/12-10 | 5 | VMI/12-10-16 |
| VMI/12-10 | 7 | VMI/12-10-16 |
| TCU/2-25 1.000 | (2-2) | four times |
| | UMKC/I2-17 VMI/I2-10 Oklahoma/I-18 six times N. Kentucky/I2-23 three times Baylor/I-10 Miss. Valley St/II-14 two times 1.000 | Oklahoma State/12-30 25 UMKC/12-17 14 VMI/12-10 11 Oklahoma/-18 2 six times 4 N. Kentucky/12-23 5 three times 2 Baylor/h-10 6 Miss. Valley St./11-14 11 two times 1.000 (4-4) 0 0 0 VMI/12-10 5 VMI/12-10 7 |

• Has played in 108 career games, making 10 starts

West Virginia (2016-17)

- Started on Senior Night against lowa State and blocked two shots
- Scored five points against Oklahoma State
- Had seven points against Texas A&M
- Scored 11 points in 12 minutes in the win over No. 1 Baylor
- Had eight points on 4-of-5 shooting from the field against TCU
- Scored eight points on 4-of-4 shooting at Texas Tech
- Started at Oklahoma State and finished with nine points and six rebounds
- Made his first start of the year, finishing with eight points, five rebounds and three blocks vs. NKU
- Had seven points and five rebounds in 11 minutes of action vs. Radford
- Posted a season-high 12 points on 4-of-4 shooting in 10 minutes against UMKC
- Registered his first double-double of the season with 11 points and 10 rebounds against VMI
- Scored six points with three rebounds and two steals at Virginia
- Posted seven points with two steals against Manhattan
- Scored six points on 3-of-3 shooting from the field against Illinois in the NIT Season Tip-Off
- Had eight points, seven rebounds and two blocks against Mississippi Valley State
- Scored nine points and grabbed eight rebounds in 12 minutes against Mount St. Mary's

West Virginia (2015-16)

- Played in 23 contests
- Scored 14 points and grabbed 24 rebounds
- Blocked six shots
- Missed the first six games recovering from off-season knee surgery
- Grabbed five rebounds and had two blocks in the win at TCU
- Scored six points with six rebounds in his first game back against Kennesaw State

West Virginia (2014-15)

- Named to the Academic All-Big 12 Men's Basketball Second Team
- \bullet Played in 23 games before a knee injury sidelined him for the remainder of the season
- Averaged 1.9 points and 1.4 rebounds per game
- Blocked 14 shots
- Finished with a career-high 14 points and nine rebounds in 17 minutes in the win over Kansas State
- Finished with six points and eight rebounds in seven minutes at TCU
- Missed the first seven games due to illness
- Returned for the LSU game and finished with two points and two blocks

West Virginia (2013-14)

- Played in 32 games, making one start
- Averaged 11.3 minutes per game
- Averaged 2.7 points and 2.8 rebounds per contest
- Shot 45.2 percent from the field
- Led West Virginia in blocks with 24
- \bullet Team-highs of 10 points and seven rebounds against Texas in Big 12 Championship
- Grabbed five rebounds against lowa State
- Had six rebounds, five blocks and four points against Texas
- Made his first career start vs. William & Mary, finished with two points and four rebounds
- Had eight rebounds, three blocks and two steals in 16 minutes against Purdue
- Named Most Outstanding Player of the Chesapeake Energy Capital Classic

| | | | | | | | | Watkins, B | rando | on | | | | | | | | | | | |
|---------|--------|------|-------|---------|------|---------|------|------------|-------|-----|------|-------|-----|-----|----|-----|----|-----|-----|-------|-----|
| | | | | Total | | 3-Point | | F-Throw | s | | Rebo | ounds | | | | | | | | Scori | ng |
| Season | gp-gs | s mi | n/avg | fg-fga | pct | fg-fga | pct | ft-fta | pct | off | def | tot | avg | pf | fo | ast | to | blk | stl | pts | avg |
| 2013-14 | 4 32- | 361 | /11.3 | 38-84 | .452 | 0-0 | .000 | 9-25 | .360 | 38 | 51 | 89 | 2.8 | 78 | 3 | 10 | 10 | 24 | 11 | 85 | 2.7 |
| 2014-15 | 5 23-0 |) 15 | 4/6.7 | 19-41 | .463 | 0-0 | .000 | 6-14 | .429 | 21 | 12 | 33 | 1.4 | 27 | 0 | 4 | 15 | 14 | 5 | 44 | 1.9 |
| 2015-16 | 5 23-0 |) 12 | 5/5.4 | 6-18 | .333 | 0-0 | .000 | 2-6 | .333 | 10 | 14 | 24 | 1.0 | 30 | 0 | 4 | 10 | 6 | 1 | 14 | 0.6 |
| 2016-17 | 7 30-9 | 388 | /12.9 | 62-104 | .596 | 0-0 | .000 | 22-42 | .524 | 33 | 57 | 90 | 3.0 | 54 | 1 | 8 | 20 | 18 | 12 | 146 | 4.9 |
| TOTAL | 108-10 | 102 | 8/9.5 | 125-247 | .506 | 0-0 | .000 | 39-87 | .448 | 102 | 134 | 236 | 2.2 | 189 | 4 | 26 | 55 | 62 | 29 | 289 | 2.7 |











Lamont West Highs

Season

Minutes 27 Oklahoma State/2-4 Points 23 Texas/2-20 Kansas State/2-11 Rebounds Assists New Hampshire/11-20 Turnovers two times Blocks eight times nine times Steals FGM Texas/2-20 FGA Oklahoma State/2-4 FG% 1.000 (3-3) Oklahoma State/12-30 3FGM two times Oklahoma State/2-4 Oklahoma State/12-30 FTM Manhattan/11-28 FΤΔ Manhattan/11-28 1.000 (4-4) Miss. Valley St./11-14

• Has played in 31 career games

West Virginia (2016-17)

- Named to the Academic All-Big 12 Men's Basketball Second Team
- Scored four points at TCU and at Baylor
- Registered a career-high 23 points on 6-of-8 shooting from 3-point range against Texas
- Scored three points against Texas Tech
- Had six points and a career high nine rebounds against Kansas State
- Scored 21 points on 6-of-12 shooting from 3-point range against Oklahoma State
- Had three points against Kansas and Texas A&M
- Scored eight points at Kansas State
- Had three points at Texas
- Scored 10 points at Texas Tech
- Had nine points on 3-of-3 shooting from 3-point range at Oklahoma State
- Finished with 10 points in 12 minutes against UMKC
- Had seven points in nine minutes against VMI
- Scored eight points, including two 3-pointers, in nine minutes at Virginia
- Had six points on 6-of-8 shooting from the free throw line against Manhattan
- Scored seven points in nine minutes against Illinois in the NIT Season Tip-Off
- Had 13 points on 5-of-8 shooting and three assists in 18 minutes against New Hampshire
- Scored 12 points in nine minutes against Mississippi Valley State
- Scored seven points and grabbed eight rebounds vs. Mount St. Mary's in his first collegiate game

West Virginia (2015-16)

• Sat out his first season from competition

In High Schoo

- Averaged 17.8 points, 7.7 rebounds, 1.4 assists and 2.6 blocks per game at Miller Grove High in Lithonia, Georgia
- Shot 59 percent from the field and 73 percent from the free throw line
- Led Miller Grove to a 27-4 record and a 14-0 mark in Region 6-AAAAA, falling shy of the Class AAAAA state championship
- Had double-doubles with 11 points and 12 rebounds against Druid Hills and 14 points and 10 rebounds against Southwest DeKalb
- Played for coach Sharman White
- \bullet Earned a spot on the 2015 DeKalb County Boys' All-Star team
- Earned Class AAAAA Georgia All-State Honorable Mention honors
- Previously attended Withrow High in Cincinnati, the same school as current Mountaineer Devin Williams

| | | | | | | | | West, La | mont | | | | | | | | | | | | |
|---|---------|-------|----------|--------|------|---------|------|----------|------|-----|------|------|-----|----|----|-----|----|-----|-----|-------|-----|
| | | | | Total | | 3-Point | | F-Throw | s | | Rebo | unds | | | | | | | | Scori | ng |
| 5 | Season | gp-gs | min/avg | fg-fga | pct | fg-fga | pct | ft-fta | pct | off | def | tot | avg | pf | fo | ast | to | blk | stl | pts | avg |
| 2 | 2016-17 | 31-0 | 387/12.5 | 59-145 | .407 | 32-89 | .360 | 38-48 | .792 | 22 | 40 | 62 | 2.0 | 53 | 0 | 15 | 11 | 8 | 9 | 188 | 6.1 |
| 7 | TOTAL | 31-0 | 387/12.5 | 59-145 | .407 | 32-89 | .360 | 38-48 | .792 | 22 | 40 | 62 | 2.0 | 53 | 0 | 15 | 11 | 8 | 9 | 188 | 6.1 |









No. 20/18 West Virginia 87, Mount St. Mary's 59 Nov. 11, 2016 • WVU Coliseum

Morgantown, W.Va.
Mount St. Mary's 59 • 0-1

| | • | | Total | 3-Ptr | | Re | boun | ds | | | | | | | |
|----|--|----------|-----------|---------------------|--------|-----|---------------|-----|--------------|-----|-----|-----|-----|-----|----------------------|
| == | Player | | FG-FGA | FG-FGA | FT-FTA | Off | Def | Tot | PF | TP | Α | то | Blk | Stl | Min |
| 05 | Wray, Chris | f | 2-3 | 0-0 | 1-2 | 2 | 1 | 3 | 3 | 5 | - 1 | 3 | 0 | 1 | 19 |
| 01 | Sallah, Mawdo | с | 0-2 | 0-0 | 1-2 | - 1 | - 1 | 2 | 4 | - 1 | 0 | 0 | 0 | 0 | 14 |
| 00 | Robinson, Junior | 9 | 1-10 | 1-6 | 2-2 | - 1 | 2 | 3 | 2 | 5 | 3 | - 1 | - 1 | 2 | 32 |
| 23 | Alexander, Greg | 9 | 5-11 | 4-9 | 1-2 | 0 | | - 1 | 0 | 15 | 0 | 0 | 2 | 2 | 30 |
| 55 | Long, Elijah | g | 5-10 | 0-2 | 4-4 | 0 | 5 | 5 | 3 | 14 | 4 | 8 | 0 | 0 | 28 |
| 04 | Nwandu, Khalid | | 0-2 | 0-0 | 3-6 | 0 | 2 | 2 | 3 | 3 | 0 | 3 | - 1 | 0 | 14 |
| 10 | Wilson, Miles | | 4-8 | 1-2 | 2-2 | 2 | 2 | 4 | 4 | 11 | 0 | 3 | - 1 | 0 | 21 |
| 11 | Miller, Will | | 1-4 | 1-4 | 0-0 | 0 | - 1 | - 1 | - 1 | 3 | - 1 | 2 | 0 | 1 | 18 |
| 12 | Glover, Charles | | 0-1 | 0-1 | 0-0 | 0 | 0 | 0 | 0 | 0 | - 1 | - 1 | 0 | 0 | 7 |
| 20 | Gurdon, Sean | | 0-0 | 0-0 | 0-0 | 0 | - 1 | - 1 | 0 | 0 | 0 | 0 | 0 | 0 | 2 |
| 25 | Thurston, Bryce | | 1-1 | 0-0 | 0-0 | 0 | - 1 | 1 | 0 | 2 | 0 | 0 | 0 | 0 | 4 |
| 54 | Gomes, Ryan | | 0-2 | 0-0 | 0-0 | - 1 | 3 | 4 | 5 | 0 | 0 | 0 | 0 | 0 | 11 |
| | Team | | | | | - 4 | - 1 | 5 | | | | | | | |
| _ | Totals | | 19-54 | 7-24 | 14-20 | 11 | 21 | 32 | 25 | 59 | 10 | 21 | 5 | 6 | 200 |
| | FG % 1st Half: 7-28 FG % 1st Half: 4-15 | 26.7% 2n | d half: 3 | 2-26 46. 3-9 33. | 3% Gar | me: | 19-54 7-24 | 2 | 5.2% 9.2% | | | | | | Deadball debounds |
| | FT % 1st Half: 6-8 | 75.0% 2n | d half: 8 | -12 66.° | 7% Gai | me: | 14-20 | 1 7 | 0.0% | | | | | | 3 |

West Virginia 87 • 1-0

| | | | Total | 3-Ptr | | Rel | boun | ds | | | | | | | |
|----|---|-------|-----------|-------------------------------|--------|-----|------------------------|-----|----------------------|-----|-----|----|-----|-----|-----------------------------|
| 22 | Player | | FG-FGA | FG-FGA | FT-FTA | Off | Def | Tot | PF | TP | Α | ТО | Blk | Stl | Min |
| 11 | Adrian, Nathan | f | 4-6 | 1-2 | 4-5 | - 1 | 2 | 3 | 3 | 13 | 3 | 2 | 0 | 0 | 22 |
| 23 | Ahmad, Esa | f | 4-10 | 0-0 | 0-0 | - 1 | 2 | 3 | 1 | 8 | 2 | 1 | 0 | 0 | 21 |
| 45 | Macon, Elijah | c | 2-3 | 0-0 | 1-4 | - 1 | 2 | 3 | 1 | 5 | - 1 | 1 | 3 | 1 | 17 |
| 02 | Carter, Jevon | g | 4-8 | 1-5 | 1-2 | 0 | 2 | 2 | 1 | 10 | 2 | 1 | 0 | 0 | 27 |
| 12 | Phillip, Tarik | g | 3-5 | 1-2 | 2-2 | 0 | 3 | 3 | 2 | 9 | 2 | 3 | 0 | 1 | 15 |
| 00 | Myers, Teyvon | | 3-7 | 0-1 | 2-3 | 0 | - 1 | 1 | 1 | 8 | - 1 | 0 | 0 | 1 | 20 |
| 03 | Bolden, James | | 2-5 | 2-4 | 0-0 | - 1 | - 1 | 2 | 2 | 6 | 0 | 0 | 0 | 0 | 14 |
| 13 | Long, James | | 0-0 | 0-0 | 0-0 | 0 | 0 | 0 | 1 | 0 | 0 | 0 | 0 | 0 | 3 |
| 14 | Harler, Chase | | 0-4 | 0-0 | 1-2 | 0 | 2 | 2 | 2 | - 1 | 0 | 1 | 0 | 0 | 14 |
| 15 | West, Lamont | | 3-8 | 1-3 | 0-0 | 5 | 3 | 8 | 4 | 7 | 0 | 1 | - 1 | 1 | 14 |
| 20 | Watkins, Brandon | | 4-5 | 0-0 | 1-5 | - 4 | 4 | 8 | - 1 | 9 | - 1 | 1 | 0 | 1 | 12 |
| 25 | Bender, Maciej | | 0-1 | 0-1 | 0-0 | - 1 | 0 | 1 | 0 | 0 | 0 | 1 | - 1 | 1 | 9 |
| 50 | Konate, Sagaba | | 3-5 | 0-0 | 5-6 | 2 | 4 | 6 | 2 | 11 | 0 | 1 | 2 | 0 | 12 |
| | Team | | | | | 3 | 0 | 3 | | | | | | | |
| | Totals | | 32-67 | 6-18 | 17-29 | 19 | 26 | 45 | 21 | 87 | 12 | 13 | 7 | 6 | 200 |
| 3 | FG % 1st Half: 17-31 54.8 FG % 1st Half: 1-7 14.3 FT % 1st Half: 8-14 57. | 3% 2n | d half: 5 | -36 41. -11 45. -15 60. | 5% Gar | me: | 32-67 6-18 17-29 | 3 | 7.8% 3.3% 8.6% | | | | | | Deadball Rebounds 7,1 |

Officials: Ray Natili, Gerry Pollard, Tommy Short Technical fouls: Mount St. Mary's-None. West Virginia-None. Attendance: 10510 Gomes (MSM) fouled out with 2:24 remaining in the game.

| Score by periods | 1st | 2nd | Total |
|------------------|-----|-----|-------|
| Mount St. Mary's | 24 | 35 | 59 |
| West Virginia | 43 | 44 | 87 |

Last FG - MOUNT 2nd-04:10, WVU 2nd-01:30. Largest lead - MOUNT None, WVU by 30 2nd-00:33. MOUNT led for 00:00. WVU led for 37:45. Game was tied for 01:44.

| Points MOUNT | In Paint 22 | T/O 11 | 2nd Chance 8 | Fast Break 8 | Bench 19 |
|-----------------|-------------------|-----------|--------------------|--------------------|-------------|
| WVU | 34 | 26 | 20 | 8 | 42 |

Recap

West Virginia forced 21 turnovers that turned into 26 points and that powered the 20th-ranked Mountaineers to a season-opening 87-59 victory over Mount St. Mary's at the WVU Coliseum.

A curious crowd of 10,510 got their first look at the newly renovated concourse area to the 46-year-old arena, and then watched the same old Bob Huggins' Mountaineers run away with another non-conference home victory.

"Generally when you miss free throws the way we missed free throws, and you are as careless with the ball the way we were today, you're not really ready to play," said Huggins. "We just weren't very good."

Nathan Adrian led a balanced stat sheet with 13 points on fourof-six shooting, freshman Sagaba Knonate came off the bench to contribute 11 points and six rebounds and Jevon Carter added 10.

"I was really encouraged with Sags. I thought Sags played really well; protects the basket, he rebounds the ball, he catches the ball so I was happy with him," said Huggins.

Eleven different players had double-digit minutes, no starter played more than Carter's 27 and eight different guys scored seven points or

West Virginia (1-0) shot 47.8 percent from the floor, hit 17 of 29 from the free throw line, made six of 18 from 3 and never trailed in the game, leading by 19 at halftime and reaching its biggest margin of 29 at the end of the game.

The Mountaineers grabbed 19 offensive rebounds, blocked seven shots \cdot three coming from junior forward Elijah Macon \cdot and made six steals.

Mount St. Mary's (0-1) got 15 points from Greg Alexander, 14 from Elijah Long and 11 from Miles Wilson.

West Virginia had a 45-32 edge on the glass in a game that featured a foul a minute - a combined 46 in 40 minutes of action.

"I was extremely disappointed in the second half with the pressure when they just kept driving down and shooting layups," said Huggins.
"That hasn't happened in two years and now all of a sudden with this group it's happening."

Notebook

- The Mountaineers now own a 93-15 all-time record in season openers, including a 99-9 record in home openers.
- The crowd of 10,510 was the fifth time in Coliseum history that WVU had a crowd of 10,000 or more in the month of November.
- Tarik Phillip made his first career start as a Mountaineer.

Game #2

No. 19/19 West Virginia 107, Mississippi Valley State 66 Nov. 14, 2016 • WVU Coliseum

Morgantown, W.Va.

| | | | Total | 3-Ptr | | Re | boun | ds | | | | | | | |
|----|----------------------|----------|-------------|----------|--------|-----|-------|-----|------|----|-----|-----|-----|-----|----------|
| 22 | Player | | FG-FGA | FG-FGA | FT-FTA | Off | Def | Tot | PF | TP | Α | TO | Blk | Stl | Min |
| 22 | Matlock, Michael | f | 1-2 | 0-0 | 4-8 | 0 | 8 | 8 | 2 | 6 | 0 | 4 | 0 | 3 | 33 |
| 24 | Williams, Isaac | f | 1-8 | 1-4 | 2-2 | 0 | 2 | 2 | 2 | 5 | 0 | - 1 | 0 | 0 | 11 |
| 21 | Traylor, Terence | c | 0-0 | 0-0 | 0-0 | 1 | 0 | - 1 | 2 | 0 | 0 | 2 | 0 | 0 | 5 |
| 00 | Vaugn, Vacha | g | 1-2 | 1-1 | 0-1 | 0 | - 1 | - 1 | 2 | 3 | 0 | - 1 | 0 | 0 | 13 |
| 05 | Surles, Rashaan | g | 2-4 | 0-0 | 0-0 | 1 | 2 | 3 | 0 | 4 | 4 | 4 | 0 | - 1 | 17 |
|)1 | Romain, Marcus | | 4-10 | 1-4 | 4-7 | - 1 | 3 | 4 | 2 | 13 | 3 | 6 | 2 | 0 | 26 |
|)2 | Strother, Ronald | | 0-0 | 0-0 | 0-0 | 0 | 0 | 0 | 0 | 0 | 0 | 0 | 0 | 0 | - 1 |
| 3 | Riley, Darell | | 1-3 | 0-0 | 5-6 | 0 | 0 | 0 | 2 | 7 | 3 | 4 | 0 | 0 | 25 |
| 15 | Buggs, Hasaan | | 2-3 | 0-0 | 0-0 | 1 | 4 | 5 | 2 | 4 | 0 | - 1 | 0 | 0 | 16 |
| 25 | Smith, Jevon | | 4-11 | 2-4 | 2-2 | 0 | - 1 | - 1 | 1 | 12 | 2 | 0 | 1 | - 1 | 18 |
| 32 | Given, Amos | | 2-4 | 0-0 | 0-0 | 1 | - 1 | 2 | 2 | 4 | 0 | 2 | 0 | 0 | 22 |
| 33 | Watson, Jamal | | 4-7 | 0-0 | 0-1 | 3 | 3 | 6 | 1 | 8 | - 1 | 0 | 1 | 0 | 13 |
| | Team | | | | | 1 | 2 | 3 | | | | _ 1 | | | |
| | Totals | | 22-54 | 5-13 | 17-27 | 9 | 27 | 36 | 18 | 66 | 13 | 26 | 4 | 5 | 200 |
| | FG % 1st Half: 7-23 | 30.4% 2r | nd half: 15 | -31 48. | 4% Ga | me: | 22-54 | - 4 | 0.7% | | | | | - | Deadball |
| | FG % 1st Half: 2-8 | | | -5 60. | | | 5-13 | | 8.5% | | | | | F | ebound |
| | FT % 1st Half: 12-16 | 75.0% 2r | nd half: 5- | -11 45.5 | 5% Ga | me: | 17-27 | 6 | 3.0% | | | | | | 2 |

West Virginia 107 • 2-0

| | | | Total | 3-Ptr | | Re | boun | ds | | | | | | | |
|----|----------------------|---------|-------------|----------|--------|-----|-------|-----|------|-----|-----|-----|-----|-----|---------|
| zu | Player | | FG-FGA | FG-FGA | FT-FTA | Off | Def | Tot | PF | TP | Α | TO | Blk | Stl | Min |
| 11 | Adrian, Nathan | f | 5-11 | 2-5 | 3-4 | 5 | 9 | 14 | 2 | 15 | 6 | 0 | 0 | 2 | 29 |
| 23 | Ahmad, Esa | f | 4-11 | 0-2 | 2-2 | 2 | 3 | 5 | 2 | 10 | 3 | 3 | 0 | 1 | 19 |
| 45 | Macon, Elijah | f | 2-3 | 0-0 | 2-2 | 1 | 0 | - 1 | 3 | 6 | - 1 | - 1 | 0 | 0 | 11 |
| 02 | Carter, Jevon | 9 | 4-11 | 2-6 | 0-0 | 0 | - 1 | - 1 | 2 | 10 | 8 | 0 | - 1 | 4 | 29 |
| 12 | Phillip, Tarik | 9 | 4-4 | 1-1 | 0-2 | 1 | 4 | 5 | 3 | 9 | 3 | - 1 | 0 | - 1 | 21 |
| 00 | Myers, Teyvon | | 4-7 | 2-3 | 2-2 | 1 | 3 | 4 | | 12 | - 1 | 0 | 0 | - 1 | 16 |
| 03 | Bolden, James | | 2-4 | 1-3 | 0-0 | 0 | 3 | 3 | 0 | 5 | - 1 | - 1 | 0 | 0 | 9 |
| 13 | Long, James | | 0-3 | 0-2 | 0-0 | 0 | 0 | 0 | | 0 | 0 | 0 | 0 | 2 | 7 |
| 14 | Harler, Chase | | 1-1 | 0-0 | 1-2 | 0 | 0 | 0 | 0 | 3 | - 1 | - 1 | 0 | - 1 | 5 |
| 15 | West, Lamont | | 4-7 | 0-2 | 4-4 | 0 | - 1 | - 1 | 3 | 12 | 2 | 0 | 0 | - 1 | 9 |
| 20 | Watkins, Brandon | | 4-9 | 0-0 | 0-0 | 3 | 4 | 7 | 1 | 8 | 0 | 0 | 2 | 2 | 13 |
| 21 | Routt, Logan | | 0-0 | 0-0 | 0-0 | 0 | 0 | 0 | | 0 | 0 | 0 | 0 | 0 | 3 |
| 25 | Bender, Maciej | | 3-4 | 1-1 | 2-4 | 1 | 0 | - 1 | 2 | 9 | - 1 | 0 | 0 | 0 | 10 |
| 50 | Konate, Sagaba | | 4-8 | 0-0 | 0-0 | 2 | 3 | 5 | 0 | 8 | 2 | 3 | 3 | - 1 | 19 |
| _ | Team | | | | | 2 | 0 | 2 | | | | | | _ | |
| | Totals | | 41-83 | 9-25 | 16-22 | 18 | 31 | 49 | 23 | 107 | 29 | 10 | 6 | 16 | 200 |
| | FG % 1st Half: 24-49 | 49.0% 2 | nd half: 17 | 7-34 50. | 0% Ga | me: | 41-83 | - 4 | 9.4% | | | | | | Deadbal |
| 3 | FG % 1st Half: 7-17 | 41.2% 2 | nd half: 2 | 2-8 25. | 0% Ga | me: | 9-25 | 3 | 6.0% | | | | | R | ebound |
| | FT % 1st Half: 9-10 | 90.0% 2 | nd half: 7 | -12 58 | 3% Ga | me' | 16-22 | 7 | 2.7% | | | | | | 3 |

Officials: Doug Sirmons, Byron Jarrett, Chance Moore Technical fouls: Mississippi Valley State-None. West Virginia-Non

| Score by periods | 1st | 2nd | Total |
|--------------------------|-----|-----|-------|
| Mississippi Valley State | 28 | 38 | 66 |
| West Virginia | 64 | 43 | 107 |

Last FG - MVSU 2nd-00:48, WVU 2nd-01:00.

Largest lead - MVSU by 1 1st-19:27, WVU by 46 2nd-14:21.

MVSU led for 00:38. WVU led for 38:58. Game was tied for 00

Recan

Nathan Adrian scored 15 points and grabbed 14 rebounds to lead 19th-ranked West Virginia to a 107-66 victory over Mississippi Valley State at the WVU Coliseum.

The Delta Devils led briefly, 3-2, on an Isaac Williams 3, but the Mountaineers had this one in hand by the 15-minute mark of the first half, leading 21-7.

"I thought we came out and played with a lot of energy and played pretty well early and in the second half we decided we were done for the day," said West Virginia coach Bob Huggins.

At halftime, the margin swelled to 64:28 and for a while it looked like West Virginia might challenge the Coliseum record for points scored, that coming against Alaska-Fairbanks on November 25, 1994 when the Mountaineers put 132 on the Nanocks, but WVU hit a lull at the six-minute mark and remained stuck on 96 points for more than three

"I understand it's hard to play when you're up by 40 at halftime or whatever it was, but all we talked about at halftime was get better," said Huggins. "And we talked about was where they were entering the ball, how they were entering the ball, how we can do a better job, can we work on this in the second half? But we didn't."

Teyvon Myers eventually scored the team's 100th point with 2:22 left.

Huggins once again substituted liberally, particularly in the second half and usually following mistakes, with all 13 players dressed getting significant minutes

In the season-opening blowout win against Mount St. Mary's, 11 different players got into the scoring column. This time, it was 12, with WVU also getting double-digit efforts from Myers and Lamont West (12 each) and 10 from Esa Ahmad and Jevon Carter.

"I know I'm playing a lot of people and I'm playing a lot of combinations and our deal was we are going to play more people than anybody else and be fresher than everybody else and we gave up nine layups and a tip-in in the second half," noted Huggins. That's uncalled for and it didn't happen in the first half when we were chasing them

Mississippi Valley State committed 26 turnovers which translated into 34 points for the Mountaineers.

An announced crowd of 7,807 attended the game.

Notebook

 The Mountaineers had 64 points at halftime, five points shy of the school record for first half points set against Alaska-Fairbanks in

Game #3

No. 19/19 West Virginia 100, New Hampshire 41 Nov. 20, 2016 • WVU Coliseum Morgantown, W.Va. • NIT Season Tip-Off

New Hampshire 41 • 2-2

| | | | | Total | 3-Ptr | | Re | boun | ds | | | | | | | |
|---|----|---------------------|-----------|------------|----------|--------|-----|-------|-----|------|-----|-----|-----|-----|-----|-------|
| ı | 20 | Player | | FG-FGA | FG-FGA | FT-FTA | Off | Def | Tot | PF | TP | Α | TO | Blk | StI | Mi |
| ı | 12 | Iba Camara | f | 5-12 | 0-0 | 0-1 | 1 | 11 | 12 | 2 | 10 | - 1 | 7 | 2 | 1 | 3 |
| ı | 21 | Tanner Leissner | f | 2-8 | 0-2 | 4-4 | 2 | 9 | 11 | 3 | 8 | - 1 | - 1 | 0 | 2 | 3 |
| ı | 00 | Jaleen Smith | g | 0-3 | 0-1 | 0-0 | 0 | 2 | 2 | 5 | 0 | 4 | 5 | 0 | 0 | 2 |
| ı | 05 | Daniel Dion | g | 3-8 | 2-7 | 2-3 | 0 | - 1 | 1 | 3 | 10 | - 1 | 5 | 0 | - 1 | 4 |
| ı | 11 | Jordan Reed | g | 1-2 | 1-2 | 0-0 | 0 | 0 | 0 | 1 | 3 | 0 | 2 | 0 | 0 | 1. |
| ı | 04 | Keon Burns | | 0-3 | 0-3 | 0-0 | 0 | 0 | 0 | 1 | 0 | - 1 | 4 | 0 | 0 | - 1 |
| ı | 10 | John Ogwuche | | 1-1 | 0-0 | 2-2 | 2 | 2 | 4 | 0 | 4 | 0 | 0 | 0 | 0 | 1 |
| ı | 14 | Kijana Love | | 2-5 | 1-3 | 0-0 | 0 | 0 | 0 | 3 | 5 | 0 | 8 | 0 | 0 | - 1 |
| ı | 22 | David Watkins | | 0-4 | 0-3 | 1-2 | 0 | 2 | 2 | 0 | - 1 | 0 | 2 | 0 | 0 | |
| ı | | Team | | | | | 3 | - 1 | 4 | | | | | | | |
| ı | | Totals | | 14-46 | 4-21 | 9-12 | 8 | 28 | 36 | 18 | 41 | 8 | 34 | 2 | 4 | 20 |
| ı | | FG % 1st Half: 7-22 | | | -24 29. | | me: | 14-46 | | 0.4% | | | | | | Deadt |
| ı | | FG % 1st Half: 2-10 | | | -11 18.3 | | | 4-21 | | 9.0% | | | | | R | ebou |
| | | FT % 1st Half: 4-4 | 100.0% 2r | id half: 5 | 5-8 62.5 | 5% Ga | me: | 9-12 | 7 | 5.0% | | | | | | - 1 |

West Virginia 100 • 3-0

| | | | Total | 3-Ptr | | Re | boun | ds | | | | | | | |
|----|----------------------|----------|------------|-----------|--------|-----|-------|-----|------|-----|----|-----|-----|-----|-------|
| | Player | | FG-FGA | FG-FGA | FT-FTA | Off | Def | Tot | PF | TP | Α | TO | Blk | StI | Mir |
| 11 | Adrian, Nathan | f | 5-13 | 2-5 | 0-0 | 5 | 2 | 7 | 0 | 12 | 4 | 0 | 0 | 0 | 26 |
| 23 | Ahmad, Esa | f | 4-8 | 1-4 | 5-7 | 3 | 5 | 8 | 1 | 14 | 2 | - 1 | 0 | 2 | 25 |
| 50 | Konate, Sagaba | f | 1-2 | 0-0 | 0-2 | 1 | - 1 | 2 | 2 | 2 | 0 | 0 | - 1 | 3 | 16 |
| 02 | Carter, Jevon | g | 5-10 | 2-6 | 0-0 | 0 | 3 | 3 | 1 | 12 | 3 | 3 | - 1 | 5 | 29 |
| 12 | Phillip, Tarik | g | 3-6 | 0-2 | 4-6 | 0 | 5 | 5 | 1 | 10 | 4 | - 1 | 0 | 2 | 27 |
| 00 | Myers, Teyvon | | 5-8 | 1-2 | 0-1 | 0 | 3 | 3 | 1 | 11 | 2 | - 1 | 0 | -1 | 16 |
| 00 | Bolden, James | | 2-3 | 2-3 | 0-0 | 0 | 0 | 0 | 0 | 6 | 2 | - 1 | 0 | 0 | 7 |
| 13 | | | 2-3 | 2-2 | 0-0 | 0 | 0 | 0 | 0 | 6 | 2 | - 1 | 0 | 3 | 8 |
| 14 | Harler, Chase | | 3-5 | 3-5 | 0-0 | 0 | - 1 | - 1 | 3 | 9 | 2 | - 1 | 0 | 2 | 14 |
| 15 | West, Lamont | | 5-8 | 2-3 | 1-2 | 0 | 2 | 2 | 1 | 13 | 3 | 0 | 0 | - 1 | 18 |
| 2 | Routt, Logan | | 1-1 | 0-0 | 0-0 | 1 | 1 | 2 | 2 | 2 | 0 | 0 | - 1 | 0 | 4 |
| 25 | Bender, Maciej | | 1-1 | 0-0 | 1-2 | 0 | 1 | 1 | 4 | 3 | 0 | - 1 | 1 | 0 | 10 |
| | Team | | | | | 0 | 2 | 2 | | | | - 1 | | | |
| | Totals | | 37-68 | 15-32 | 11-20 | 10 | 26 | 36 | 16 | 100 | 24 | 11 | 4 | 19 | 200 |
| | FG % 1st Half: 18-32 | | | 9-36 52.1 | | | 37-68 | | 4.4% | | | | | | Deadb |
| | 3FG % 1st Half: 5-13 | | |)-19 52.6 | | | 15-32 | | 5.9% | | | | | F | eboun |
| | FT % 1st Half: 5-8 | 62.5% 2r | id half: 6 | -12 50.0 | 0% Ga | me: | 11-20 | 5 | 5.0% | | | | | | 2 |

Officials: Bert Smith, Gary Maxwell, Kevin Mathis Technical fouls: New Hampshire-None. West Virginia-None

Smith (UNH) fouled out with 7:39 remaining in the game.

| Score by periods | 1st | 2nd | Total |
|------------------|-----|-----|-------|
| New Hampshire | 20 | 21 | 41 |
| West Virginia | 46 | 54 | 100 |

Last FG - UNH 2nd-00:00, WVU 2nd-00:49. Largest lead - UNH by 3 1st-18:08, WVU by 63 2nd-00:49. UNH led for 01:09. WVU led for 36:54. Game was tied for 01:42



Recap

Bob Huggins said after the first two games that he wanted a full 40 minutes from his 19th-ranked WVU men's basketball team.

He got it against New Hampshire.

West Virginia smothered the Wildcats with a suffocating full-court press and some accurate 3-point shooting to roll to a 100-41 victory at the WVU Coliseum in the opening game of the NIT Season Tip-Off in front of 8.842.

"I thought our rotations were really good, it's a hard matchup for them - they're a half-court team that likes to run a lot of sets and Bill (Herrion) does a great job of coaching them." said West Virginia coach Bob Huggins, now six wins shy of becoming just the ninth coach in NCAA Division I history to achieve 800 career victories. "That pressure keeps mounting and mounting and mounting and I like what we did today."

West Virginia (3-0) used a 24-4 run early in the first half to build an insurmountable 46-20 halftime lead. In the second half, the Mountaineers kept their foot on the pedal as Huggins used every player he had available.

Six different players reached double figures, led by sophomore forward Esa Ahmad's career-high-tying 14 points.

"We've been on him pretty good kind of revving the motor up a little more and I thought he played a lot harder today," said Huggins. "When he's running the floor and getting a full head of steam he's probably going to finish it over most people."

Freshman forward Lamont West contributed 13, Jevon Carter and Nathan Adrian 12 each, 11 by Teyvon Myers and 10 from Tarik Phillip.

The backups even got into the act, freshman guard Chase Harler scoring nine, backup guards James Long and Beetle Bolden contributing six each and freshman center Logan Routt recording a late tip-in basket for his first career points as a Mountaineer.

Overall, WVU's bench outscored UNH's 50-10.

The only unresolved matter was if West Virginia was going to set a school record for forced turnovers established in 2014 with 36 against VMI.

New Hampshire finished two shy of that with 34. West Virginia shot 54.4 percent overall, and 46.8 percent from 3, making 15 of 32.

Notebook

 West Virginia scored 100 or more points in back-to-back games for the first time since the second and third games of the 1997-98

space.







No. 19/17 West Virginia 89, Illinois 57 Nov. 24, 2016 ● Barclays Center Brooklyn, N.Y. • NIT Season Tip-Off

Illinois 57 • 4-2

| | | | Total | 3-Ptr | | Re | boun | ds | | | | | | | |
|----|--|---|--------|------------------|--------|-----|-------|-----|------|----|-----|-----|-----|-----|---------------|
| 20 | Player | | FG-FGA | FG-FGA | FT-FTA | Off | Def | Tot | PF | TP | Α | TO | Blk | Stl | Min |
| 43 | Finke, Michael | f | 5-10 | 2-4 | 1-2 | 3 | 1 | 4 | 2 | 13 | - 1 | 3 | 0 | - 1 | 27 |
| 22 | Morgan, Maverick | С | 1-3 | 0-0 | 0-0 | 1 | - 1 | 2 | 2 | 2 | 0 | - 1 | 0 | 0 | 14 |
| 01 | Tate, Jaylon | g | 1-5 | 0-0 | 1-2 | 2 | 4 | 6 | 2 | 3 | 4 | 3 | 0 | 0 | 23 |
| 13 | Abrams, Tracy | g | 2-6 | 0-2 | 0-0 | 0 | - 1 | - 1 | 3 | 4 | - 1 | - 1 | 0 | 0 | 23 |
| 21 | Hill, Malcolm | g | 2-8 | 1-5 | 2-4 | 2 | 2 | 4 | 2 | 7 | 0 | 3 | 0 | 0 | 28 |
| 00 | Williams, D.J. | | 0-6 | 0-1 | 0-0 | 1 | - 1 | 2 | 2 | 0 | - 1 | - 1 | 0 | 0 | 14 |
| 03 | Lucas, Te'Jon | | 1-1 | 0-0 | 2-3 | 0 | - 1 | - 1 | 2 | 4 | - 1 | 3 | 0 | - 1 | 16 |
| 05 | Coleman-Lands, Jalen | | 1-5 | 0-3 | 0-1 | 0 | 2 | 2 | 4 | 2 | 2 | 2 | - 1 | 0 | 18 |
| 12 | Black, Leron | | 2-4 | 0-0 | 2-2 | 2 | 7 | 9 | 4 | 6 | 0 | 3 | 0 | 0 | 16 |
| 23 | Jordan, Aaron | | 1-2 | 1-2 | 1-2 | 0 | 0 | 0 | 0 | 4 | 0 | 0 | 0 | 0 | 5 |
| 33 | Thorne Jr., Mike | | 6-6 | 0-0 | 0-1 | 3 | 4 | 7 | 1 | 12 | 0 | 0 | 0 | 0 | 16 |
| | Team | | | | | 2 | 0 | 2 | | | | - 4 | | | |
| | Totals | | 22-56 | 4-17 | 9-17 | 16 | 24 | 40 | 24 | 57 | 10 | 24 | 1 | 2 | 200 |
| | FG % 1st Half: 11-25 44.0% | | | -31 35. | | | 22-56 | | 9.3% | | | | | | Deadball |
| - | BFG % 1st Half: 3-10 30.0% FT % 1st Half: 4-8 50.0% | | | -7 14.3 -0 55 | | | 4-17 | | 3.5% | | | | | | lebounds 1 |

West Virginia 89 • 4-0

| | | | Total | 3-Ptr | | Re | boun | ds | | | | | | | |
|----|--|----|-----------|-----------------------------------|--------|-----|------------------------|-----|----------------------|----|-----|-----|-----|-----|---------------------------|
| 20 | Player | | FG-FGA | FG-FGA | FT-FTA | Off | Def | Tot | PF | TP | Α | TO | Blk | Stl | Min |
| 11 | Adrian, Nathan | f | 4-7 | 0-0 | 5-8 | 2 | 6 | 8 | 2 | 13 | 3 | 0 | 0 | - 1 | 22 |
| 23 | Ahmad, Esa | f | 3-6 | 0-0 | 3-7 | 3 | 2 | 5 | 1 | 9 | 2 | 0 | 0 | 0 | 20 |
| 45 | Macon, Elijah | f | 3-4 | 0-0 | 3-3 | 4 | 2 | 6 | 0 | 9 | 0 | 0 | 0 | 0 | 12 |
| 02 | Carter, Jevon | g | 4-8 | 2-5 | 0-0 | 0 | 6 | 6 | 1 | 10 | 5 | 2 | 0 | 6 | 28 |
| 12 | Phillip, Tarik | g | 3-9 | 0-2 | 1-2 | 0 | 2 | 2 | 2 | 7 | 0 | 0 | 0 | 2 | 23 |
| 00 | Myers, Teyvon | | 3-9 | 0-0 | 2-4 | 2 | 0 | 2 | 2 | 8 | - 1 | 0 | 0 | - 1 | 20 |
| 03 | Bolden, James | | 1-3 | 1-3 | 0-0 | 0 | - 1 | - 1 | 1 | 3 | 0 | 0 | 0 | 0 | 5 |
| 04 | Miles Jr., Daxter | | 3-6 | 2-5 | 0-0 | 0 | 0 | 0 | 4 | 8 | 2 | 0 | 0 | 3 | 17 |
| 13 | Long, James | | 0-0 | 0-0 | 0-0 | 0 | 0 | 0 | 0 | 0 | 0 | - 1 | 0 | 0 | 5 |
| 14 | Harler, Chase | | 0-2 | 0-0 | 0-0 | 0 | - 1 | - 1 | 2 | 0 | 0 | 0 | 0 | - 1 | 6 |
| 15 | West, Lamont | | 2-5 | 1-4 | 2-2 | 1 | - 1 | 2 | 3 | 7 | - 1 | - 1 | - 1 | 0 | 9 |
| 20 | Watkins, Brandon | | 3-3 | 0-0 | 0-0 | 0 | 2 | 2 | 0 | 6 | - 1 | 0 | - 1 | - 1 | 13 |
| 21 | Routt, Logan | | 0-0 | 0-0 | 0-0 | 0 | 0 | 0 | 0 | 0 | 0 | - 1 | 0 | 0 | 3 |
| 25 | Bender, Maciej | | 2-4 | 0-0 | 0-0 | 3 | - 1 | 4 | 0 | 4 | 0 | 0 | 0 | 0 | 8 |
| 50 | Konate, Sagaba | | 2-6 | 0-0 | 1-4 | 4 | 0 | 4 | 1 | 5 | 0 | - 1 | - 1 | 0 | 9 |
| | Team | | | | | 0 | - 1 | - 1 | | | | | | | |
| | Totals | | 33-72 | 6-19 | 17-30 | 19 | 25 | 44 | 19 | 89 | 15 | 6 | 3 | 15 | 200 |
| 3 | FG % 1st Half: 18-39 46.2% FG % 1st Half: 3-11 27.3% FT % 1st Half: 9-14 64.3% | 21 | d half: 3 | 5-33 45.5 3-8 37.5 -16 50.0 | 5% Ga | me: | 33-72 6-19 17-30 | 3 | 5.8% 1.6% 6.7% | | | | | | Deadball Rebounds 9 |

ials: Pat Driscoll, Brian O'Connell, Lamar Simpson nical fouls: Illinois-Abrams, Tracy, West Virginia-None.

endance: 2451 16 NIT Season Tip-Off - Game 2

| Score by periods | 1st | 2nd | Total | ı |
|------------------|-----|-----|-------|------------|
| llinois | 29 | 28 | 57 | Points |
| Vest Virginia | 48 | 41 | 89 | ILL WVU |

Recap

It was a "Press Virginia" infomercial for West Virginia during the NIT Season Tip-Off at the Bardays Center in Brooklyn, New York.

The 19th-ranked Mountaineers smothered Illinois with their suffocating full-court pressure defense to run away with an 89-57 victory.

"It feels good to win any time," said West Virginia coach Bob Huggins of the victory, WVU's first at Barclays Center following two losses here.

Nathan Adrian hit his season average with 13 points and Jevon Carter contributed 10 in a well-balanced WVU attack that saw nine different players score at least six points.

All 11 players who got into the game for West Virginia in the first half scored as it built a 19-point halftime lead. After a Mayerick Morgan follow-up basket gave Illinois a 9-7 lead, West Virginia scored the next eight points and the used an 18-2 run to build a 25-11 lead.

Daxter Miles Jr., making his first appearance of the season, knocked down back-to-back 3s, and Brandon Watkins came off the bench to score a couple of close ones to key the run.

Miles played 17 minutes coming off the bench and finished with 8 points and two assists.

West Virginia's lead swelled to 18 on two Lamont West free throws, but a six-minute dry spell allowed the Illini to make it a single-digit game with 4:50 left in the half when Michael Finke got his 3 to go down

Miles ended the drought with a driving layup, and then WVU turned up its defensive pressure to get another quick basket on a breakaway dunk by freshman Maciej Bender.

Watkins hit a short jumper, Ahmad got another basket on a follow and West finished a strong first half by following Myers' miss just ahead of the buzzer.

It took Illinois four minutes to score to begin the second half and by that time West Virginia's lead was 31.

West Virginia's biggest lead was 39 points following a Bender follow-up basket with 4:42.

The Mountaineers finished the game shooting 45.8 percent and if not for missed free throws, the margin could have been far worse. WVU was just 17 of 30 from the charity stripe.

Illinois committed 24 turnovers and handled the basketball today like it was on fire, the Mountaineers scoring 34 points off those turnovers

Notebook

- West Virginia and Illinois met for the first time in 50 years.
- WVU picked up its first victory in the Bardays Center.

Game #5

Temple 81, No. 19/17 West Virginia 77 Nov. 25, 2016 • Barclays Center Brooklun, N.Y. • NIT Season Tip-Off

Temple 81 • 4-2

| | | | Total | 3-Ptr | | Re | boun | ıds | | | | | | | |
|-----|--|---------|------------|--------------------------------|--------|-----|-------------------------|-----|----------------------|----|----|----|-----|-----|---------------------------|
| 22 | Player | | FG-FGA | FG-FGA | FT-FTA | Off | Def | Tot | PF | TP | A | TO | Blk | Stl | Min |
| 00 | Enechionyia, Obi | f | 8-13 | 5-7 | 1-2 | 1 | 11 | 12 | 3 | 22 | 2 | 2 | 5 | - 1 | 38 |
| 10 | Williams, Mark | f | 2-6 | 0-0 | 2-2 | 2 | - 1 | 3 | 4 | 6 | 0 | 0 | 0 | 0 | 18 |
| 02 | Moore II, Alani | g | 4-10 | 2-5 | 8-8 | 1 | 2 | 3 | 0 | 18 | 3 | 3 | - 1 | 2 | 37 |
| 03 | Alston Jr., Shizz | g | 2-6 | 0-1 | 4-4 | 0 | 3 | 3 | 4 | 8 | 6 | 2 | 2 | 3 | 31 |
| 04 | Dingle, Daniel | 9 | 5-9 | 3-5 | 2-4 | 1 | 4 | 5 | 3 | 15 | 3 | 8 | - 1 | - 1 | 37 |
| 13 | Rose, Quinton | | 4-8 | 0-1 | 4-4 | 0 | 0 | 0 | 2 | 12 | 2 | 4 | - 1 | 0 | 26 |
| 24 | Aflakpui, Ernest | | 0-0 | 0-0 | 0-0 | 2 | 2 | 4 | 0 | 0 | 0 | 0 | 0 | 0 | 13 |
| | Team | | | | | 3 | 0 | 3 | | | | | | | |
| 1 - | Totals | | 25-52 | 10-19 | 21-24 | 10 | 23 | 33 | 16 | 81 | 16 | 19 | 10 | 7 | 200 |
| | FG % 1st Half: 16-29 FG % 1st Half: 6-9 FT % 1st Half: 7-8 | 66.7% 2 | nd half: 4 | -23 39. -10 40. I-16 87. | 0% Ga | me: | 25-52 10-19 21-24 | 5 | 8.1% 2.6% 7.5% | | | | | | Deadball Rebounds 2 |

West Virginia 77 • 4-1

| | | | Total | 3-Ptr | | Rei | boun | ds | | | | | | | |
|----|-----------------------|----------|------------|-----------------------------------|--------|-----|------------------------|-----|----------------------|----|-----|-----|-----|-----|---------------------------|
| 22 | Player | | FG-FGA | FG-FGA | FT-FTA | Off | Def | Tot | PF | TP | Α | TO | Blk | Stl | Min |
| 11 | Adrian, Nathan | f | 4-13 | 1-6 | 4-6 | 5 | 2 | 7 | 4 | 13 | 4 | 3 | 0 | 2 | 32 |
| 23 | Ahmad, Esa | f | 8-13 | 1-2 | 2-4 | 3 | 3 | 6 | 4 | 19 | 3 | 2 | 1 | - 1 | 30 |
| 45 | Macon, Elijah | f | 1-3 | 0-0 | 2-2 | 0 | 3 | 3 | 0 | 4 | - 1 | - 1 | 0 | - 1 | 12 |
| 02 | Carter, Jevon | g | 2-7 | 2-4 | 0-0 | -1 | 3 | 4 | 4 | 6 | 2 | 2 | 0 | 2 | 24 |
| 12 | Phillip, Tarik | g | 4-9 | 2-3 | 3-4 | 2 | 1 | 3 | 2 | 13 | 1 | 0 | 0 | 0 | 29 |
| 00 | Myers, Teyvon | | 7-11 | 1-1 | 0-0 | - 1 | 0 | - 1 | 3 | 15 | 0 | 3 | 0 | 0 | 22 |
| 04 | Miles Jr., Daxter | | 1-4 | 1-3 | 0-1 | - 1 | 1 | 2 | 2 | 3 | 3 | - 1 | 0 | - 1 | 20 |
| 15 | West, Lamont | | 0-3 | 0-1 | 0-0 | - 1 | 0 | - 1 | 1 | 0 | 0 | 0 | 0 | 0 | 6 |
| 20 | Watkins, Brandon | | 2-4 | 0-0 | 0-1 | - 1 | 2 | 3 | 0 | 4 | 0 | - 1 | 0 | - 1 | 22 |
| 50 | Konate, Sagaba | | 0-0 | 0-0 | 0-0 | 0 | 0 | 0 | 2 | 0 | 0 | 1 | 0 | 0 | 3 |
| | Team | | | | | 5 | 3 | 8 | 1 | | | 2 | | | |
| | Totals | | 29-67 | 8-20 | 11-18 | 20 | 18 | 38 | 23 | 77 | 14 | 16 | 1 | 8 | 200 |
| | FG % 1st Half: 3-11 2 | 27.3% 2r | nd half: 5 | 1-36 52.i i-9 55.i -15 60.i | 6% Gar | ne: | 29-67 8-20 11-18 | 4 | 3.3% 0.0% 1.1% | | | | | | Deadball tebounds 2 |

Officials: Ed Corbett, Pat Driscoll, Lamar Simpson echnical fouls: Temple-None. West Virginia-TEAM.

uttendance: 3713 1016 NIT Season Tip-Off Championship Game 1016 NIT Season Tip-Off Most Outstanding Play II-Tournament Team: Malcolm Hill (UI), Dwayn

| Score by periods | 1st | 2nd | Total |
|------------------|-----|-----|-------|
| Temple | 45 | 36 | 81 |
| West Virginia | 25 | 52 | 77 |

Recap

West Virginia nearly overcame a 20-point first half deficit, but the Mountaineers couldn't make the critical plays down the stretch to pull out the victory.

Temple got late free throws free throws from Alani Moore III and Obi Enechionya to hold off 19th-ranked WVU 81-77 to win the NIT Season Tip-Off played at Bardays Center in Brooklyn, New York.

It looked like the Owls might run away and hide with this one, Enechionya scoring 18 of his game-high 22 points in the first half as Temple built a 45-25 halftime lead. But West Virginia (4-1) came out with much more energy at the start of the second half, trimmed Temple's lead to eight, 60-52 with 11:51 to go, and then to three, 60-57, on an Esa

Another 3, this one by Daxter Miles Jr. from NBA range, pulled WVU to within two, 62-60, and Teyvon Myers tied the game at 62 on a driving layup

Tarik Phillip gave West Virginia its first lead of the second half, 65-64, hitting the first of two free throws and Ahmad gave West Virginia a brief three-point advantage with a basket in close.

After Enechionya answered with a 3 - his first field goal of the second half - the Mountaineers turned the ball over on back-to-back possessions leading to four straight Temple free throws.

Quinton Rose and Myers traded field goals and then Daniel Dingle's layup gave Temple a four-point lead with 3:09 to go. Ahmad scored inside and was fouled on the play but he couldn't complete the traditional three-point play.

After Dingle got one of two to go down, Myers scored again to make it a one-point game. Here, Temple called timeout and Enenchionya got a good look from the left elbow, but his shot came up

Ahmad was unable to grab the rebound, Miles Jr. fouled Moore near midcourt and he knocked down both free throws with 14.1 seconds left.

Huggins used his final timeout between Moore's free throw attempts to draw up a last-second play, but the best West Virginia could get to try and tie the game was a heavily contested step-in shot by Myers that was blocked from the wing.

Enenchionya was fouled on the rebound and made the game's final point with 0.7 seconds remaining.

Temple won the game at the free throw line (21 of 24) and from behind the 3-point arc (10 of 19).

Notebook

WVU and Temple, former members of the Atlantic 10 Conference. met for the first time since the 1998 NCAA Tournament.

Game #6

No. 25/19 West Virginia 108, Manhattan 61 Nov. 28, 2016 • WVU Coliseum

Morgantown, W.Va. • NIT Season Tip-Off

Manhattan 61 • 2-4

| | | | IUtai | 3-FU | | L/A | DUUII | us | | | | | | | |
|----|---------------------|----------|-------------|---------|--------|-----|-------|-----|------|----|----|-----|-----|-----|--------|
| 22 | Player | | FG-FGA | FG-FGA | FT-FTA | Off | Def | Tot | PF | TP | Α | TO | Blk | Stl | Min |
| 04 | Waterman, Zane | f | 2-4 | 2-3 | 2-2 | 0 | 5 | 5 | 2 | 8 | 1 | 11 | 0 | 1 | 19 |
| 15 | Ismail, Ahmed | c | 2-2 | 0-0 | 0-0 | -1 | 2 | 3 | 4 | 4 | 1 | - 1 | 0 | 0 | 12 |
| 03 | Turner, Zavier | g | 1-3 | 1-1 | 2-2 | 0 | 2 | 2 | 2 | 5 | 3 | 8 | - 1 | 0 | 16 |
| 11 | Walker Jr., Aaron | g | 1-3 | 0-1 | 0-0 | 0 | 1 | - 1 | 5 | 2 | 0 | 4 | 0 | 0 | 16 |
| 22 | Capuano, Thomas | 9 | 2-10 | 1-6 | 2-2 | 0 | - 1 | - 1 | 1 | 7 | 3 | 2 | 0 | 0 | 25 |
| 00 | Council, Na'Quan | | 3-10 | 0-5 | 3-4 | - 1 | - 1 | 2 | 1 | 9 | 0 | - 1 | 0 | 4 | 16 |
| 01 | Ojo, Ak | | 0-1 | 0-0 | 0-0 | - 1 | - 1 | 2 | 2 | 0 | 0 | 0 | 2 | 0 | 7 |
| 05 | Wilson, Tyler | | 0-3 | 0-1 | 1-2 | 0 | 2 | 2 | 3 | 1 | 2 | 4 | 0 | 0 | 23 |
| 12 | Peart, Zavier | | 5-6 | 0-0 | 1-3 | 5 | 2 | 7 | 4 | 11 | 0 | - 1 | 2 | 0 | 19 |
| 14 | Crawford, Calvin | | 1-2 | 0-1 | 0-0 | 0 | - 1 | - 1 | 3 | 2 | 0 | 3 | 0 | 0 | 14 |
| 35 | Ehrnvall, Oliver | | 1-3 | 1-3 | 0-0 | 3 | 0 | 3 | 1 | 3 | 0 | 2 | 0 | 0 | 11 |
| 52 | Usilo, Samson | | 4-10 | 1-1 | 0-4 | 3 | 4 | 7 | 2 | 9 | 0 | 2 | - 1 | 0 | 22 |
| | Team | | | | | 4 | _ 1 | 5 | | | | - 1 | | | |
| | Totals | | 22-57 | 6-22 | 11-19 | 18 | 23 | 41 | 30 | 61 | 10 | 40 | 6 | 5 | 200 |
| | FG % 1st Half: 9-21 | 42.9% 2r | nd half: 13 | -36 36. | 1% Ga | ne: | 22-57 | 3 | 8.6% | | | | | | Deadba |
| | 3FG % 1st Half: 2-5 | | | 17 23. | | | 6-22 | | 7.3% | | | | | R | eboun |
| | FT % 1st Half: 7-9 | 77.8% 2r | nd half: 4 | 10 40. | 0% Ga | ne: | 11-19 | 5 | 7.9% | | | | | | 4 |

West Virginia 108 • 5-1

| Player Adrian, Nathan | | FG-FGA | FT-FTA | Off | D . r | T | | | | | | | |
|--------------------------|--|--|--|---|---|---|--|--|---|---|---|--|---|
| | F 44 | | | Oil | Det | Tot | PF | TP | Α | TO | Blk | Stl | Min |
| | 5-11 | 0-1 | 5-5 | 5 | 2 | 7 | 0 | 15 | 5 | 0 | 0 | 2 | 23 |
| Ahmad, Esa | 7-7 | 1-1 | 4-6 | 0 | 0 | 0 | 0 | 19 | 2 | 2 | - 1 | 5 | 18 |
| Macon, Elijah | 1-1 | 0-0 | 1-2 | 0 | 0 | 0 | 3 | 3 | - 1 | 0 | 0 | - 1 | 6 |
| Carter, Jevon | 1-7 | 1-4 | 3-4 | - 1 | 3 | 4 | 1 | 6 | 4 | 0 | 1 | - 1 | 20 |
| Phillip, Tarik | 1-4 | 1-3 | 0-0 | 0 | 2 | 2 | 0 | 3 | 2 | - 1 | 0 | 2 | 15 |
| Myers, Teyvon | 1-2 | 1-1 | 3-4 | -1 | 2 | 3 | 0 | 6 | 2 | - 1 | 0 | 0 | 12 |
| Bolden, James | 2-3 | 0-1 | 1-2 | 2 | 2 | - 4 | 1 | 5 | 0 | 3 | 0 | 2 | 11 |
| Miles Jr., Daxter | 4-6 | 1-1 | 2-2 | - 1 | 2 | 3 | 0 | 11 | 2 | - 1 | 0 | 2 | 16 |
| Long, James | 3-4 | 2-3 | 2-3 | 0 | 0 | 0 | 1 | 10 | 1 | 0 | 0 | - 1 | 8 |
| Harler, Chase | 1-4 | 1-2 | 0-1 | 0 | - 1 | - 1 | 0 | 3 | 2 | 0 | 0 | 0 | 12 |
| West, Lamont | 0-4 | 0-1 | 6-8 | 0 | - 1 | - 1 | 1 | 6 | 0 | 0 | 0 | 0 | 17 |
| Watkins, Brandon | 3-6 | 0-0 | 1-2 | 2 | - 1 | 3 | 3 | 7 | 1 | - 1 | - 1 | 2 | 13 |
| Routt, Logan | 1-2 | 0-0 | 1-2 | 2 | - 1 | 3 | 2 | 3 | 0 | - 1 | 0 | 0 | 5 |
| Bender, Maciej | 2-5 | 0-0 | 0-0 | - 1 | 0 | - 1 | - 1 | 4 | 2 | 0 | 0 | 0 | 11 |
| Konate, Sagaba | 3-8 | 0-0 | 1-2 | - 1 | 3 | 4 | 4 | 7 | 0 | - 1 | 2 | 0 | 13 |
| Team | | | | 3 | - 1 | 4 | | | | | | | |
| Totals | 35-74 | 8-18 | 30-43 | 19 | 21 | 40 | 17 | 108 | 24 | 11 | 5 | 18 | 200 |
| | Carter, Jevon Phillip, Tarik Myers, Teyvon Bodeon, James Millies Jr., Daxter Long, James Harler, Chase Wast, Lamont Wastins, Brandon Routt, Logan Bender, Maciej Konate, Sagaba Team | Carter, Jevon 9 1-7 Philip, Tanik 9 1-4 Myers, Teyvon 1-2 Bodien, James 2-3 Miles Jr., Daxter 4-6 Long, James 3-4 Harfer, Chase 1-4 Wastins, Brandon 3-6 Wastins, Brandon 3-6 Contil, Logan 1-2 Bender, Macriej 2-5 Totals 3-5-74 Sagaba 3-5-74 Sa | Carter, Jevon 9 1.7 14.4 1-3 Myers, Teyron 9 1.7 14.4 1-3 Myers, Teyron 12.2 1-1 1.0 Miles Jr., Dater 4.6 1-1 1.0 Miles Jr., Dater 5.4 1-2 1.0 Miles Jr., Dater 6.4 1-2 1.0 Miles Jr., Dater 6.4 1-2 1.0 1.0 Miles Jr., Dater 6.4 1-2 1.0 Miles Jr., Dat | Carter, Jevon 9 1.7 1.4 3.4 Philip, Tank 9 1.4 1.3 0.0 Myers, Teyvon 1.2 1.1 3.4 Bolden, James 2.3 0.1 1.2 Miles Jr., Daxter 4.6 1.1 2.2 Long, James 3.4 2.3 2.3 Halfer, Chase 1.4 1.2 0.1 1.2 West, Lamont 0.4 0.1 6.8 Walkins, Brandon 3.6 0.0 1.2 Bender, Malciej 2.5 0.0 0.0 Skorata, Sagaba 3.8 0.0 1.2 Team | Calter Levion s 1 7.7 1.4 3.4 1 1 1 1 1 1 1 1 1 1 1 1 1 1 1 1 1 1 1 | Carters Levon 9 1.7 1.44 3.44 1.3 3 4.1 1.3 3 4.1 1.3 3 4.1 1.3 3 4.1 1.3 3 4.1 1.3 3 4.1 1.3 3 4.1 1.3 3 4.1 1.3 3 4.1 1.3 3 4.1 1.2 1.3 1.3 1.3 1.3 1.3 1.3 1.3 1.3 1.3 1.3 | Garter, Jewon 9 1.7 1 - 14 3 - 4 1 3 4 Philip, Tarik 9 1 4 1 3 0 0 0 2 2 9 Mers, Teyron 9 1.2 1 1 3 4 1 2 3 80den, James 2 3 0 - 1 1 2 2 2 4 Miles Jr., Daxter 4-6 1 1 2 2 2 1 2 3 4 Miles Jr., Daxter 4-6 1 1 2 2 0 1 2 3 3 0 0 0 0 1 4 2 1 3 4 2 3 2 3 0 0 0 0 1 1 4 1 2 2 0 1 1 0 1 1 1 1 1 1 1 1 1 1 1 1 1 | Carter Javon 9 1-7 1-4 3-4 1 3-4 1 Mer. Philip. Tarik 9 1-4 1-3 0-0 0 2 2 0 Mers. Feyon 1-2 1-1 3-4 1 3-4 1 3- | Carter Joycon g 1-7 1-4 3-4 1 3 4 1 3 4 1 Mer. Februs 7 1 1 1 1 3 4 0 0 2 2 0 8 3 Mers. Feyon 1-2 1 1 3 4 1 2 3 0 0 2 2 0 8 3 Mers. Feyon 1-2 1 1 3 4 1 2 2 0 1 6 8 Mers. Feyon 1-2 1 1 3 4 1 2 2 1 0 5 Mers. Feyon 1-2 1 1 3 4 1 2 2 2 4 1 5 6 8 Mers. Feyon 1-2 1 1 1 2 2 1 2 3 0 1 1 1 1 1 1 1 1 1 1 1 1 1 1 1 1 1 1 | Cathers_Nevon g 1.77 1.44 3.44 1.3 4 1.6 4 Meyes_Telephilo_Tank g 1.4 1.3 0.0 0.2 2.6 3.2 Meyes_Telephilo_Tank g 1.4 1.3 0.0 0.2 2.0 3.2 2 Meyes_Telephilo_Tank g 1.4 1.3 0.0 1.2 2.2 1.1 3.4 1.5 0.0 6.2 2.0 1.1 1.5 0.0 Miles Jr., Daster Long_James 2.3 0.1 1.1 2.2 1.2 3.0 0.1 1.5 0.0 Miles_Jr., Daster Long_James 3.4 2.3 2.3 0.0 0.1 1.0 1.1 1.0 1.1 Halfer, Chase 1.4 1.2 0.1 0.1 1.1 0.3 3.2 1.4 1.2 0.1 0.1 1.1 0.0 3.2 2.0 0.0 0.0 0.0 1.2 0.0 1.1 0.0 3.2 0.0 0.0 0.0 0.0 0.0 0.0 0.0 0.0 0.0 0 | Carters Levon 9 1.7 1.4 3.4 1 3 4 1 6 4 0 Philip, Tarink 9 1.4 1.3 0 0 0 2 2 0 3 2 1 1 Myers, Teryon 9 1.2 1.1 3.4 1 2 3 0 6 2 1 Stoden, James 2.3 0-1 1 2 2 1 2 3 0 1 1 2 1 Miles Jr., Daster 46 11 2.2 1 2 3 0 1 1 2 1 Long, James 3.4 2.3 2.3 0 0 0 1 1 0 1 1 0 1 0 1 Halfer, Chase 1.4 12 2 0-1 1 1 0 3 2 0 Wastins, Brandon 0.4 0-1 6-8 0 1 1 1 0 3 2 0 Wastins, Brandon 0.4 0-1 6-8 0 1 1 1 0 3 2 0 Wastins, Brandon 0.4 0-1 2 2 1 3 3 7 1 1 Stender, Mackeij 2.5 0 0 0 1 2 2 1 3 3 7 1 1 Stender, Mackeij 2.5 0 0 0 0 1 2 2 1 3 3 7 1 1 Team 1.5 1 1 1 1 1 1 1 1 1 1 1 1 1 1 1 1 1 1 | Carter Javon 9 1-7 1-4 3-4 1 3 4 1 6 4 0 1 Philip, Tarik 9 1-4 1-3 0-0 0 2 2 0 3 2 1 0 Myers, Feyon 1-2 1-1 3-4 1 2 2 0 0 6 2 1 0 Sobdon, James 2-3 0-1 1-2 2 2 1 3 0 0 1 1 2 1 0 Miles Jr., Daster 4-6 1-1 2-2 1 2 2 4 1 0 1 0 1 0 Miles Jr., Daster 4-6 1-1 2-2 1 2 3 0 1 1 2 1 0 Long, James 3-4 2-3 2-3 0 0 0 1 1 0 1 0 1 0 0 Halfer, Chase 1-4 1-2 0-1 0 1 1 0 1 0 0 3 2 0 0 Walkins, Brandom 0-4 0-1 6-8 0 1 1 1 0 0 3 2 0 0 Walkins, Brandom 0-4 0-1 6-8 0 1 1 1 0 0 3 0 0 Walkins, Brandom 0-5 0-0 1-2 2 1 3 3 7 1 1 1 Sender, Maiciej 2-5 0-0 0-0 1 0 1 1 4 2 0 0 0 Bender, Maiciej 3-8 0-0 1-2 1 3 3 0 1 0 0 0 Bender, Maiciej 3-8 0-0 1-2 1 3 3 0 1 0 0 0 Bender, Maiciej 3-8 0-0 1-2 1 3 3 0 0 0 0 Bender, Maiciej 3-8 0-0 1-2 1 3 3 0 0 0 0 Bender, Maiciej 3-8 0-0 1-2 1 3 3 0 1 0 0 0 Bender, Maiciej 3-8 0-0 1-2 1 3 3 0 1 0 1 0 1 0 1 0 1 0 0 0 Bender, Maiciej 3-8 0-0 1-2 1 3 3 0 1 0 0 0 0 0 0 0 0 0 0 0 0 0 0 0 | Carter, Jevon g 177 1-4 3-4 1 3 4 1 5 4 0 1 1 9 Mess. Perilipo Tarik g 1 4 1-3 0-0 0 2 2 0 3 2 1 0 2 Mess. Perilipo Tarik g 1 4 1-3 0-0 0 2 2 0 3 2 1 0 0 2 Mess. Perilipo Tarik g 1 4 1-3 0 0 0 2 2 0 3 2 2 1 0 0 2 Mess. Perilipo Tarik g 1 5 0 3 0 0 0 2 2 0 1 0 0 0 0 0 0 0 0 0 0 0 0 0 |

FG % 1st Half: 21-43 48.8% 2nd half: 14-31 45.2% Game: 35-74 47.3% 3FG % 1st Half: 5-9 55.6% 2nd half: 3-9 33.3% Game: 8-18 44.4% FT % 1st Half: 13-20 65.0% 2nd half: 17-23 73.9% Game: 30-43 68.8%

| Score by periods | 1st | 2nd | Total |
|------------------|-----|-----|-------|
| Manhattan | 27 | 34 | 61 |
| West Virginia | 60 | 48 | 108 |

Last FG - MAN 2nd-00:15, WVU 2nd-01:22. Largest lead - MAN None, WVU by 49 2nd-02:14. MAN led for 00:00, WVU led for 38:42. Game was tied for 01:01.

Recap

Esa Ahmad made all seven of his field goal attempts to lead 25th-ranked West Virginia with 19 points as the Mountaineers cruised to a 108-61 victory over Manhattan at the WVU Coliseum.

An announced crowd of 8,190 got to see coach Bob Huggins' entire roster for a good portion of the second half after West Virginia built a 60-27 halftime lead

"I thought we played pretty hard and we took better care of the ball for the most part," said Huggins.

The Mountaineer defense forced Manhattan into committing a record 40 turnovers, the Jaspers spreading their miscues across the

Nathan Adrian scored 15 points, Daxter Miles Jr. contributed 11 and James Long came off the bench to score 10 in just eight minutes of

"James Long he's given so much to our program," said Huggins. "He gets other guys in the gym and he's got such a great work ethic so it was great to be able to get him in a little bit in the first half and play as much as he did in the second half"

All 15 players who got into the game scored and 62 of the team's 108 points came from the bench.

Ahmad, coming off a 19-point performance to Temple, continued his strong play. He has made 15 of his last 20 field goal attempts in career-high-duplicating performances.

"He gets better all the time, we've just got pushing up those expectations and try to keep that motor running that way all the time," said Huggins. "We all know he's a talented guy and I really think he's got a great advantage in this league being a 6-foot-7 three-man because there aren't very many of them."

WVU shot 47.3 percent for the game and also hit 30 of 43 from the free throw line for 69.8 percent, an improvement over the 60.5 percent the team was shooting coming into tonight's game.

Manhattan got 11 points from Xavier Peart.

- WVU's 40 forced turnovers were the most by any Division I team since 2007.
- The previous school record for turnovers in a game was set by VMI with 36 in 2014.
- WVU had 60 or more points in the first half for the 12th time in school history. It is the first time WVU has scored 60 or more points in the first half in two games in the same season.
- Manhattan is now 0-3 in the WVU Coliseum.









No. 25/19 West Virginia 66, No. 6/6 Virginia 57 Dec. 3, 2016 ● John Paul Jones Arena

Charlottesville, Va.

West Virginia 66 • 6-1

| | | | | Total | 3-Ptr | | Re | boun | ds | | | | | | | |
|----|--------------------|-------------------------|----|-----------|------------------------------|--------|-----|------------------------|-----|----------------------|----|----|-----|-----|-----|-----------------------------|
| 22 | Player | | | FG-FGA | FG-FGA | FT-FTA | Off | Def | Tot | PF | TP | Α | TO | Blk | Sti | Min |
| 11 | Adrian, Nathan | | f | 3-7 | 0-4 | 4-4 | 2 | 3 | 5 | 1 | 10 | 4 | 0 | 0 | 2 | 33 |
| 23 | Ahmad, Esa | | f | 2-7 | 1-2 | 4-4 | 3 | 4 | 7 | 3 | 9 | 0 | 3 | 0 | - 1 | 34 |
| 45 | Macon, Elijah | | f | 1-2 | 0-0 | 0-0 | - 1 | 0 | - 1 | - 1 | 2 | 0 | 0 | 0 | 0 | 15 |
| 02 | Carter, Jevon | | g | 3-9 | 0-4 | 5-5 | 0 | 2 | 2 | 3 | 11 | 5 | 2 | - 1 | 3 | 35 |
| 04 | Miles Jr., Daxter | | g | 3-3 | 1-1 | 0-0 | 0 | - 1 | - 1 | 2 | 7 | 0 | - 1 | 0 | 0 | 11 |
| 00 | Myers, Teyvon | | | 2-8 | 0-0 | 2-2 | 0 | 0 | 0 | 0 | 6 | 2 | 2 | 0 | - 1 | 20 |
| 12 | Phillip, Tarik | | | 3-7 | 0-1 | 1-4 | 1 | - 1 | 2 | 3 | 7 | 2 | 0 | 0 | 1 | 23 |
| 15 | West, Lamont | | | 3-4 | 2-3 | 0-0 | 0 | 2 | 2 | 0 | 8 | 0 | 0 | 0 | 0 | 9 |
| 20 | Watkins, Brandon | | | 3-4 | 0-0 | 0-0 | 0 | 3 | 3 | 2 | 6 | 0 | 0 | 0 | 2 | 19 |
| 50 | Konate, Sagaba | | | 0-0 | 0-0 | 0-0 | 0 | - 1 | 1 | 1 | 0 | 0 | 0 | 0 | 0 | 1 |
| | Team | | | | | | 1 | 3 | 4 | | | | | | | |
| | Totals | | | 23-51 | 4-15 | 16-19 | 8 | 20 | 28 | 16 | 66 | 13 | 8 | 1 | 10 | 200 |
| 3 | FG % 1st Half: 1-8 | 36.7% 12.5% 00.0% | 2n | d half: 3 | -21 57. -7 42. -18 83. | 9% Gar | me: | 23-51 4-15 16-19 | 2 | 5.1% 6.7% 4.2% | | | | | | Deadball debounds 2.1 |

| v | giilla 37 - 1-1 | | | | | | | | | | | | | | | |
|----|--|-------------------------|----|-----------|-----------------------------------|--------|-----|-----------------------|-----|----------------------|----|-----|-----|-----|-----|---------------------------|
| | | | | Total | 3-Ptr | | | boun | ds | | | | | | | |
| 00 | Player | | | FG-FGA | FG-FGA | FT-FTA | Off | Def | Tot | PF | TP | A | TO | Blk | Sti | Min |
| 21 | Wilkins, Isaiah | | f | 3-5 | 1-1 | 0-2 | 2 | 6 | 8 | 0 | 7 | - 1 | 2 | 1 | 0 | 26 |
| 33 | Salt, Jack | | С | 2-2 | 0-0 | 2-3 | -1 | 2 | 3 | 2 | 6 | - 1 | 0 | - 1 | 0 | 19 |
| 00 | Hall, Devon | | g | 2-3 | 0-0 | 0-0 | 0 | - 1 | - 1 | 5 | 4 | 2 | 2 | 0 | 0 | 21 |
| 32 | Perrantes, London | | g | 2-10 | 1-7 | 1-1 | - 1 | 3 | 4 | 2 | 6 | 7 | 3 | - 1 | 0 | 37 |
| 51 | Thompson, Darius | | g | 5-10 | 3-6 | 1-2 | 0 | - 1 | - 1 | 2 | 14 | - 1 | 3 | 0 | 2 | 32 |
| 04 | Shayok, Marial | | | 3-8 | 0-1 | 3-4 | 2 | 2 | 4 | 1 | 9 | 0 | 2 | 0 | 1 | 18 |
| 05 | Guy, Kyle | | | 3-4 | 1-2 | 0-0 | 0 | 2 | 2 | 2 | 7 | 0 | - 1 | 0 | 0 | 9 |
| 11 | Jerome, Ty | | | 1-3 | 0-2 | 0-0 | 0 | 0 | 0 | 1 | 2 | 0 | 0 | 0 | 0 | 10 |
| 25 | Diakite, Mamadi | | | 1-2 | 0-0 | 0-1 | - 1 | 2 | 3 | - 1 | 2 | - 1 | 0 | 0 | - 1 | 17 |
| 31 | Reuter, Jarred | | | 0-1 | 0-0 | 0-0 | 0 | 0 | 0 | 1 | 0 | 0 | - 1 | 0 | 0 | 11 |
| | Team | | | | | | 0 | 2 | 2 | | | | | | | |
| | Totals | | | 22-48 | 6-19 | 7-13 | 7 | 21 | 28 | 17 | 57 | 13 | 14 | 3 | 4 | 200 |
| 3 | FG % 1st Half: 9-21 FG % 1st Half: 2-6 FT % 1st Half: 5-10 | 42.9% 33.3% 50.0% | 2n | d half: 4 | 1-27 48.1 -13 30.1 1-3 66.1 | 8% Gar | me: | 22-48 6-19 7-13 | 3 | 5.8% 1.6% 3.8% | | | | | | Deadball tebounds 4 |

| Score by periods | 1et | 2nd | Total | |
|--|---------|-----|-------|--|
| WVU: Daxter Miles Jr. ejected at 2:4 UVA: Devon Hall fouled out at 00:14. | .3 (II) | | | |
| | | | | |

| Points WVU VA | In Paint 26 14 | Off T/O 18 5 | 2nd Chance 8 7 | Fast Break 4 4 | Bench 27 20 |
|---------------------|-------------------------|-----------------------|-------------------------|-------------------------|-------------------|
| | Sco | re tied - | 5 times. | | |

Recap

West Virginia used a 7-0 run late in the game to upset sixth-ranked Virginia, 66-57, at John Paul Jones Arena in Charlottesville, Virginia.

The win snapped Virginia's 24-game home winning streak, the sixth-longest home winning streak in the country.

WVU turned the ball over just eight times to Virginia's 14.

WVU used the 3-ball to beat Virginia - a big one coming from Esa Ahmad with 1:30 remaining to give West Virginia a 58-55 lead. Prior to that, freshman forward Lamont West hit two big 3s, the second coming with 4:36 left to give the Mountaineers a 52-49 lead.

Following Ahmad's 3 from the corner, Tarik Phillip made a driving layup to put West Virginia ahead by five, 60-55.

Jevon Carter then blocked London Perrantes' 3-point try at the other end, Nathan Adrian grabbed the rebound and he was fouled by Devon Hall with 27 seconds left and Adrian made both free throws. On the next trip down the floor, Perrantes couldn't get another 3 to go down, Ahmad grabbed the rebound, was fouled by Hall, and hit two more free throws to make it a three-possession game with 15 seconds left.

Virginia (7-1) had an 11-point lead midway through the first half, 17-6, before West Virginia began finding some openings in Virginia's Pack Line defense.

A traditional three-point play from Carter reduced Virginia's lead to six, and then three straight baskets from Brandon Watkins, Daxter Miles Jr. and Ahmad pulled WVU to within one, 23-22.

A flagrant foul 2 called on Miles, causing him to be ejected from the game with 2:42 left in the first half, momentarily slowed the Mountaineers' momentum, but Teyvon Myers came in and responded with a short jumper to give WVU its first lead of the game, 24-23, with 27 seconds left in the half.

West Virginia shot 45.1 percent from the floor and made 16 of 19 from the free throw line in the victory. Virginia came into the game ranked No. 1 in the country in scoring defense giving up an average of just 44.1 points per game.

Notebook

- It was West Virginia's first victory over a ranked non-conference opponent since beating No. 8 Maryland, 69-59, in a 2015 NCAA Tournament game played in Columbus, Ohio, and the first regular-season non-conference road victory against a ranked team since beating 15th-ranked Ohio State, 76-48, in Columbus on December 27, 2008
- It was also the first true non-conference road win over a top 10-ranked team since the Mountaineers defeated fifth-ranked Kentucky, 77-70, on December 20, 1957 - 59 years ago.
- WVU played in Charlottesvile for the first time since 1975.

Game #8

No. 15/16 West Virginia 90, Western Carolina 37

Dec. 7, 2016 • Charleston Civic Center

Charleston, W.Va. Western Carolina 37 • 3-6

| | | | Total | 3-Ptr | | Re | boun | ds | | | | | | | |
|----|---|----|-----------|----------------------------------|--------|-----|-----------------------|-----|----------------------|-----|-----|-----|-----|-----|-----------------------------|
| ar | Player | | FG-FGA | FG-FGA | FT-FTA | Off | Def | Tot | PF | TP | Α | TO | Blk | Stl | Min |
| 12 | Gosselin, Marc | f | 2-6 | 0-1 | 0-0 | 6 | 4 | 10 | 5 | 4 | - 1 | - 4 | - 1 | 0 | 24 |
| 41 | Brooks, Chrlendez | f | 1-1 | 0-0 | 0-0 | 0 | 0 | 0 | 3 | 2 | 0 | 3 | - 1 | - 1 | 16 |
| 01 | Pughsley, Elijah | g | 0-5 | 0-4 | 0-0 | 0 | - 1 | 1 | 3 | 0 | 2 | 5 | 0 | 0 | 22 |
| 11 | Mutombo, Haboubacar | 9 | 2-9 | 0-2 | 2-2 | - 1 | - 1 | 2 | 3 | 6 | 0 | 2 | 0 | 2 | 22 |
| 13 | Parks, Deriece | g | 1-6 | 1-5 | 0-0 | 0 | 2 | 2 | 2 | 3 | - 1 | 7 | 0 | 1 | 23 |
| 00 | Smith, Maurice | | 0-2 | 0-0 | 0-0 | 0 | 0 | 0 | - 1 | 0 | 0 | - 1 | 0 | 0 | 6 |
| 03 | McMillan, Jason | | 0-1 | 0-1 | 0-0 | 0 | 0 | 0 | 0 | 0 | 0 | 2 | 0 | 0 | 9 |
| 21 | Rhoades, Kyle | | 1-1 | 0-0 | 2-2 | 0 | 2 | 2 | 0 | 4 | 0 | 0 | 0 | 0 | 6 9 5 5 7 |
| 22 | Deloach, Jesse | | 0-0 | 0-0 | 0-0 | 0 | - 1 | 1 | 2 | 0 | 2 | - 1 | 0 | 0 | 5 |
| 24 | Williams, Ashley | | 0-3 | 0-0 | 1-2 | - 1 | 0 | 1 | 0 | - 1 | - 1 | - 1 | 0 | 0 | |
| 32 | Fuller, Devonte | | 1-2 | 1-1 | 2-2 | 0 | 0 | 0 | - 1 | 5 | 2 | 2 | 0 | 0 | 13 |
| 33 | Steger, Onno | | 2-8 | 2-4 | 0-2 | - 1 | 2 | 3 | 2 | 6 | - 1 | 2 | 0 | - 1 | 18 |
| 35 | Olcay, Yalim | | 0-2 | 0-0 | 0-0 | - 1 | 5 | 6 | 2 | 0 | 0 | 2 | 0 | 0 | 14 |
| 44 | Sledd, Adam | | 3-4 | 0-0 | 0-0 | - 1 | - 1 | 2 | - 1 | 6 | 0 | 2 | 0 | 0 | 16 |
| | Team | | | | | 3 | 3 | 6 | | | | | | | |
| | Totals | | 13-50 | 4-18 | 7-10 | 14 | 22 | 36 | 25 | 37 | 10 | 34 | 2 | 5 | 200 |
| 3 | FG % 1st Half: 5-25 20.0% FG % 1st Half: 2-12 16.7% FT % 1st Half: 0-0 0.0% | 2n | d half: 2 | -25 32.0 2-6 33.1 -10 70.0 | 3% Gar | ne: | 13-50 4-18 7-10 | 2 | 8.0% 2.2% 0.0% | | | | | | Deadball debounds 2.1 |

| 1-3 4-9 3-4 5-9 2-4 3-4 2-5 3-5 0-3 | FG-FGA 0-1 0-0 0-0 1-4 2-4 2-3 1-4 2-3 | FT-FTA 0-0 6-8 3-5 2-2 1-2 2-2 0-0 0-0 | Off 1 6 1 0 0 0 | 0 2 2 1 2 1 0 | Tot 8 3 1 2 | 2 1 1 1 1 | TP 2 14 9 13 7 10 5 | 4 3 0 2 3 1 | 1 1 1 5 0 2 | 0 1 0 0 1 | 1 1 0 6 1 3 | Mir 17 19 13 19 16 |
|---|--|--|--|---|---|--|--|---|--|---|---|---|
| 4-9 3-4 5-9 2-4 3-4 2-5 3-5 | 0-0 0-0 1-4 2-4 2-3 1-4 2-3 | 6-8 3-5 2-2 1-2 2-2 0-0 | 1 0 0 0 | | 1 8 3 1 2 | 1 1 1 1 1 | 14 9 13 7 | 2 | 0 | 0 0 | 1 0 6 1 | 19 13 19 |
| 3-4 5-9 2-4 3-4 2-5 3-5 | 0-0 1-4 2-4 2-3 1-4 2-3 | 3-5 2-2 1-2 2-2 0-0 | 1 0 0 0 | 2 1 2 1 0 | 8 3 1 2 1 | 1 1 1 1 1 1 | 9 13 7 10 | 2 | 0 | 1 0 0 1 | 1 0 6 1 | 13 19 16 |
| 5-9 2-4 3-4 2-5 3-5 | 1-4 2-4 2-3 1-4 2-3 | 2-2 1-2 2-2 0-0 | 0 | 2 1 2 1 0 | 3 1 2 1 | 1 1 1 | 13 7 10 | | 0 | 0 1 | 6 | 19 |
| 2-4 3-4 2-5 3-5 | 2-4 2-3 1-4 2-3 | 1-2 2-2 0-0 | 0 | 1 2 1 0 | 1 2 | 1 1 | 7 | | 0 | 1 | 6 | 16 |
| 3-4 2-5 3-5 | 2-3 1-4 2-3 | 2-2 0-0 | 0 | 1 0 | 1 | 1 | 10 | 1 | 0 | 1 | 1 | |
| 2-5 3-5 | 1-4 | 0-0 | 0 | 1 | 1 | 1 | 10 | - 1 | 2 | | | 14 |
| 3-5 | 2-3 | | | 0 | 0 | Ω | | | | | | |
| | | 0-0 | | | | | 5 | - 1 | 0 | 0 | 0 | 11 |
| | | | | 3 | 3 | 0 | 8 | 5 | - 1 | 0 | 5 | 1 |
| | 0-3 | 0-0 | 0 | 0 | 0 | 2 | 0 | 0 | 0 | 0 | 1 | 13 |
| 0-1 | 0-1 | 1-2 | 1 | 0 | 1 | 2 | - 1 | 0 | 0 | 0 | 0 | 11 |
| 2-5 | 0-3 | 3-4 | - 1 | 2 | 3 | - 1 | 7 | 2 | 0 | - 1 | 1 | 1 |
| 2-3 | 0-0 | 0-0 | 0 | 3 | 3 | - 1 | 4 | - 1 | 0 | - 1 | 0 | |
| 0-0 | 0-0 | 0-0 | - 1 | - 1 | 2 | 0 | 0 | - 1 | 0 | 0 | 0 | 1 |
| 1-1 | 0-0 | 3-4 | 0 | 1 | 1 | 0 | 5 | - 1 | - 1 | 0 | 0 | |
| 2-5 | 0-0 | 1-2 | 0 | 4 | 4 | 0 | 5 | 0 | - 1 | 4 | 2 | 13 |
| | | | 2 | 1 | 3 | | | | | | | |
| 30-61 | 8-26 | 22-31 | 13 | 23 | 36 | 13 | 90 | 24 | 13 | 8 | 21 | 20 |
| d half: 13 | 3-28 46. | 4% Gar | me: 3 | 30-61 | 4 | 9.2% | | | | | | Deadb |
| d half: 1- | -12 8. | 3% Gar | me: | 8-26 | 3 | 0.8% | | | | | R | tebour |
| | 1-1 2-5 30-61 d half: 13 | 1-1 0-0 2-5 0-0 30-61 8-26 id half: 13-28 46. id half: 1-12 8: | 1-1 0-0 3-4 2-5 0-0 1-2 30-61 8-26 22-31 id half: 13-28 46.4% Gai id half: 1-12 8.3% Gai | 1-1 0-0 3-4 0 2-5 0-0 1-2 0 30-61 8-26 22-31 13 d half: 13-28 46.4% Game: 3 d half: 1-12 8.3% Game: 3 | 1-1 0-0 3-4 0 1 2-5 0-0 1-2 0 4 30-61 8-26 22-31 13 23 dhalf: 13-28 46.4% Game: 30-61 dhalf: 1-12 8.3% Game: 8-26 | 1-1 0-0 3-4 0 1 1 2-5 0-0 1-2 0 4 4 30-61 8-26 22-31 13 23 36 d half: 13-28 46.4% Game: 30-61 4 d half: 1-12 8.3% Game: 8-26 3 | 1-1 0-0 3-4 0 1 1 0 2-5 0-0 1-2 0 4 4 0 2-1 3 3 30-61 8-26 22-31 13 23 36 13 d half: 13-28 46.4% Game: 30-61 49.2% d half: 1-12 8.3% Game: 8-26 30.8% | 1-1 0-0 3-4 0 1 1 0 5 2-5 0-0 1-2 0 4 4 0 5 3-3 30-61 8-26 22-31 13 23 36 13 90 d half: 13-28 46.4% Game: 30-61 49.2% d half: 1-12 8.3% Game: 8-26 30.8% | 1-1 0-0 3-4 0 1 1 0 5 1 2-5 0-0 1-2 0 4 4 0 5 0 3-61 8-26 22-31 13 23 36 13 90 24 d half: 13-28 46.4% Game: 30-61 49.2% | 1-1 0-0 3-4 0 1 1 0 5 1 1 1 2-5 0-0 1-2 0 4 4 0 5 0 1 3 30-61 8-26 22-31 13 23 36 13 90 24 13 4 614!: 1-3-28 46.4% Game: 8-26 30.8% | 1-1 0-0 3-4 0 1 1 0 5 1 1 0 0 2-5 0 0 1 -2 0 4 4 0 5 0 1 4 2 1 3 3 30-61 8-26 22-31 13 23 36 13 90 24 13 8 dhalf: 13-28 46.4% Game: 30-61 49.2% | 1-1 0-0 3-4 0 1 1 0 5 1 1 0 0 0 1 4 0 0 0 1 2 0 4 4 0 5 0 1 4 0 0 0 1 1 0 0 5 0 1 4 0 0 0 1 0 1 0 1 0 0 1 0 1 0 1 0 1 |

Officials: Tom O'Neill, Antinio Petty, Jeb Hartness Technical fouls: Western Carolina-Parks, Deriece. West Virginia-None

Attendance: 0.564 Flagrant 1 foul called on Deriece Parks (WCU) Gosselin (WCU) fouled out with 11:45 remaining in the game.

| ore by periods | 1st | 2nd | Total |
|-------------------------------|-----------|-----|-------|
| stern Carolina | 12 | 25 | 37 |
| st Virginia | 46 | 44 | 90 |
| | | | |
| FG - WCU 2nd-01:39, WVU 2nd | -02:08. | | |
| est lead - WCU None, WVU by 6 | 0 2nd-08: | 23. | |
| | | | |

Recap

Western Carolina, without starting point guard Devin Peterson, was swarmed by 15th-ranked West Virginia in Charleston, the Mountaineers cruising to a 90-37 victory.

Esa Ahmad led four double-figure scorers with 14 points. Jevon Carter contributed 13, Elijah Macon had a season-high 11 and Teyvon Myers scored 10 for the Mountaineers

A crowd of 8,384 watched West Virginia score the first seven points and limit the Catamounts to only two field goals during the game's first 10 minutes to build a 25-point lead.

The margin swelled to 28, then 31, and finally 34 at halftime on two 3s by Teyvon Myers and another 3 by Daxter Miles Jr. ahead of the horn.

Eleven different players got into the game and the Mountaineers made half their 3-point field goal attempts (7 of 14) in the first half. Thirteen different players scored.

The West Virginia reserves played a good portion of the second half.

"I think the biggest thing that came out of the second half is we played a lot of guys a lot of minutes," said Huggins. "You get a guy like Magic (Maciej Bender). He plays nine minutes and we needed to play him some minutes. Sags (Sagaba Knonate) gets 13. We have six freshmen so if we're planning on playing those guys then we need to try and get them ready and that's the only way we can get them ready.

"It's just hard when you have five of them out there because you can't run anything," added Huggins.

Western Carolina shot just 26 percent from the field, turned the ball over 34 times and didn't have a player score more than six points.

"It's hard for them just because we don't let people run offense," said Huggins. "We make people play. (Western Carolina coach) Larry Hunter is a good coach and he runs really good sets, we just let people get into it. I think everybody gets to the point where they see other people turn it and you want to take care of the ball. The best thing to do is throw it backwards and it's hard to run offense when you're constantly throwing the ball backwards."

Notebook

- The last time the leading scorer from an opposing team had six points or less was by Maryland on Dec. 14, 1946.
- The last WVU opponent to score 37 or less points in a game was The Citadel on Dec. 20, 2006. WVU won that game 63:36.
- WVU finished with a 37-0 advantage on points off turnovers.
- The Mountaineers are now 66-20 in the Charleston Civic Center and 74-22 all-time in games played in Charleston.

Game #9

No. 15/16 West Virginia 90, VMI 55

Dec. 10, 2016 • WVU Coliseum Morgantown, W.Va.

VMI 55 • 1-7

| 20 | Player | | FG-FGA | FG-FGA | FT-FTA | Off | Def | Tot | PF | TP | Α | TO | Blk | StI | Min |
|----|----------------------|----------|------------|---------|--------|-----|-------|-----|------|-----|-----|-----|-----|-----|----------|
| 05 | Fred Iruafemi | f | 2-3 | 0-0 | 0-0 | 2 | 0 | 2 | 5 | 4 | 2 | 2 | 2 | 0 | 19 |
| 15 | Trey Chapman | f | 3-11 | 0-2 | 1-3 | 2 | - 1 | 3 | 3 | 7 | 0 | 2 | - 1 | 0 | 29 |
| 01 | Keith Smith | g | 1-4 | 1-2 | 2-2 | 0 | 2 | 2 | 5 | 5 | 5 | 3 | 0 | - 1 | 30 |
| 03 | Adrian Rich | g | 1-7 | 0-2 | 0-0 | 0 | 1 | - 1 | 3 | 2 | 2 | 3 | 0 | 0 | 24 |
| 35 | Julian Eleby | 9 | 3-7 | 3-7 | 0-2 | 2 | 3 | 5 | 1 | 9 | 0 | - 1 | 0 | 2 | 20 |
| 00 | Austin Vereen | | 1-3 | 1-3 | 0-0 | 0 | 3 | 3 | 1 | 3 | 0 | 0 | - 1 | 0 | 10 |
| 02 | Garrett Gilkeson | | 0-3 | 0-2 | 0-0 | 0 | 2 | 2 | 3 | 0 | - 1 | 4 | - 1 | - 1 | 16 |
| 04 | Chuchu Enechionyia | | 0-0 | 0-0 | 1-2 | 1 | - 1 | 2 | 3 | - 1 | - 1 | - 1 | 0 | 0 | 5 |
| 21 | Armani Branch | | 0-1 | 0-1 | 0-0 | 0 | - 1 | - 1 | 0 | 0 | 0 | 2 | 0 | 0 | 5 |
| 22 | QJ Peterson | | 5-10 | 3-6 | 4-6 | 2 | - 1 | 3 | 4 | 17 | - 1 | 3 | 0 | - 1 | 24 |
| 24 | Will Miller | | 2-3 | 0-0 | 1-1 | 2 | 0 | 2 | 3 | 5 | 2 | - 1 | - 1 | - 1 | 14 |
| 25 | Tyler Creammer | | 1-2 | 0-0 | 0-0 | 0 | 0 | 0 | 1 | 2 | 0 | 0 | 0 | 0 | 4 |
| | Team | | | | | 2 | _ 1 | 3 | | | | | | | |
| | Totals | | 19-54 | 8-25 | 9-16 | 13 | 16 | 29 | 32 | 55 | 14 | 22 | 6 | 6 | 200 |
| | FG % 1st Half: 10-28 | 35.7% 2r | nd half: 9 | -26 34. | 6% Ga | me: | 19-54 | 3 | 5.2% | | | | | | Deadball |
| 3 | 3FG % 1st Half: 4-15 | | | -10 40. | | | 8-25 | | 2.0% | | | | | F | Rebounds |
| | FT % 1st Half: 1-5 | 20.0% 2r | d half: 8 | -11 72. | 7% Ga | me: | 9-16 | 5 | 6.3% | | | | | | 3 |

| | | | Total | 3-Ptr | | | ooun | ds . | | | | | | | |
|-----|---|----------|------------|---------------------|--------|-------|----------------|------|--------------|-----|-----|-----|-----|-----|------------------|
| ng. | Player | | FG-FGA | FG-FGA | FT-FTA | Off | Def | Tot | PF | TP | Α | TO | Blk | Stl | Min |
| 11 | Adrian, Nathan | f | 1-6 | 0-2 | 0-0 | 3 | 3 | 6 | 1 | 2 | 3 | - 1 | 0 | - 1 | 26 |
| 23 | Ahmad, Esa | f | 3-11 | 1-2 | 5-8 | 3 | 4 | 7 | 2 | 12 | - 1 | - 1 | 0 | - 1 | 19 |
| 45 | Macon, Elijah | f | 3-6 | 0-0 | 2-4 | 3 | 3 | 6 | 2 | 8 | - 1 | - 1 | 0 | 0 | 17 |
| 02 | Carter, Jevon | g | 1-2 | 0-0 | 2-2 | 2 | 2 | 4 | 2 | 4 | 7 | 0 | - 1 | 2 | 27 |
| 04 | Miles Jr., Daxter | g | 6-9 | 5-6 | 3-6 | - 1 | 1 | 2 | 2 | 20 | 3 | 2 | 0 | 0 | 19 |
| 00 | Myers, Teyvon | | 2-6 | 0-1 | 5-6 | 0 | 0 | 0 | 3 | 9 | - 1 | 2 | 1 | - 1 | 16 |
| 03 | Bolden, James | | 3-5 | 3-5 | 0-2 | 1 | - 1 | 2 | 1 | 9 | 0 | 0 | 0 | - 1 | 13 |
| 12 | Phillip, Tarik | | 2-4 | 0-1 | 1-2 | 1 | 2 | 3 | 2 | 5 | 3 | 3 | 0 | 3 | 20 |
| 13 | Long, James | | 0-0 | 0-0 | 0-0 | 0 | - 1 | - 1 | 0 | 0 | 0 | 0 | 0 | 0 | 3 |
| 14 | Harler, Chase | | 0-1 | 0-0 | 0-0 | 0 | 0 | 0 | 0 | 0 | 0 | 0 | 0 | 0 | 3 |
| 15 | West, Lamont | | 2-4 | 1-2 | 2-2 | 1 | 0 | - 1 | 1 | 7 | 0 | 0 | 0 | - 1 | 9 |
| 20 | Watkins, Brandon | | 3-5 | 0-0 | 5-7 | 5 | 5 | 10 | 1 | 11 | 0 | 0 | 2 | 0 | 17 |
| 21 | Routt, Logan | | 0-0 | 0-0 | 0-0 | 0 | 0 | 0 | 0 | 0 | 0 | 0 | 0 | 0 | - 1 |
| 25 | Bender, Maciej | | 0-0 | 0-0 | 1-2 | 0 | 1 | - 1 | 1 | - 1 | 0 | 0 | 0 | 0 | 4 |
| 50 | Konate, Sagaba | | 1-2 | 0-0 | 0-1 | 1 | 1 | 2 | 1 | 2 | 0 | 2 | 2 | 0 | 6 |
| | Team | | | | | 2 | 2 | - 4 | 1 | | | | | | |
| | Totals | | 27-61 | 10-19 | 26-42 | 23 | 26 | 49 | 20 | 90 | 19 | 12 | 6 | 10 | 200 |
| 3 | FG % 1st Half: 14-31 FG % 1st Half: 6-9 FT % 1st Half: 4-10 | 66.7% 21 | nd half: 4 | 3-30 43. -10 40. | 0% Ga | ne: 1 | 27-61 10-19 | 5 | 4.3% 2.6% | | | | | | Deadba teboun |

Attendance: 9023 ruafemi (VMI) fouled out with 6:34 remaining in the game Smith (VMI) fouled out with 3:34 remaining in the game.

| e by periods | 1st | 2nd | Total | | ln | Off | 2nd | Fast | |
|--------------|-----|-----|-------|---------------|----------|-----|--------|-------|----------|
| | 25 | 30 | 55 | Points VMI | Paint | T/O | Chance | Break | Bench |
| t Virginia | 38 | 52 | 90 | WVU | 18 26 | 27 | 34 | 0 | 28 44 |
| | | | | | | | | | |

Last PG - VMI 2nd-00:45, WVU 2nd-01:06. Largest lead - VMI None, WVU by 38 2nd-03:16. VMI led for 00:00. WVU led for 39:15. Game was

Recap

West Virginia's full-court pressure defense eventually wore down VMI and the 15th-ranked Mountaineers cruised to their eighth victory of the season, 90-55, at the WVU Coliseum.

The win against 1-7 VMI was never in doubt, but the Keydets did hang around longer than most people expected.

VMI trailed by just five, 22-17 with 7:36 remaining in the first half and then by six with 4:34 left. Then, early in the second half the Keydets got a conventional three-point play from Will Miller to pull within 12.

The Mountaineers (8-1) were slow dosing out on defense, allowing VMI to convert eight 3s, permitted the much smaller Keydets to grab 13 offensive rebounds, missed several layups and was just 26 of 42 from the free throw line.

But eventually, the constant pressure got to VMI as West Virginia's lead swelled to 20 at the 10-minute mark, and then to 30 with 6:34 to

WVU's biggest lead was 38 with 3:16 remaining.

Guard Daxter Miles Jr. made 5 of 6 from 3 and finished with a game-high 20 points. The junior became the first Mountaineer player to edipse the 20-point barrier in 2016-17.

Esa Ahmad recovered from a poor first half to finish with12, and senior forward Brandon Watkins came off the bench to give the Mountaineers a big boost with 11 points and 10 rebounds in just 17 minutes of action. That was his second career double-double.

Those three players combined to score 21 points, grab 18 rebounds and block four shots.

Freshman guard James "Beetle" Bolden finished with 9 points on three 3s, getting some extended work with the ones, including a second

West Virginia once again dominated all of the specialty statistics, including a 27-3 advantage in points off of turnovers, a 34-9 edge in second-chance points and a 44-28 advantage in points off the bench.

Twelve different Mountaineer players got into the scoring column. Q.J. Peterson led VMI with 17 points.

The Keydets turned the ball over 22 times.

Notebook

- WVU and VMI met for the 50th time in school history. WVU leads the all-time series 45-5.
- West Virginia improved to 21-1 all-time against VMI in games played in Morgantown.









No. 12/13 West Virginia 112, UMKC 67 Dec. 17, 2016 • WVU Coliseum Morgantown, W.Va.

UMKC 67 • 7-6

| | | | Total | 3-Ptr | | Reh | oun | ds | | | | | | | |
|----|---------------------|----------|-----------|------------------------------|--------|-------|--------------|-----|----------------------|----|----|-----|-----|-----|----------------------|
| na | Player | | | FG-FGA | FT-FTA | Off | | | PF | TP | Α | то | Blk | StI | Min |
| 03 | Steward, Kyle | f | 4-5 | 1-2 | 0-0 | 0 | 2 | 2 | 0 | 9 | 1 | 1 | 0 | 0 | 18 |
| 54 | Tillman, Darnell | С | 3-3 | 0-0 | 0-0 | 3 | 5 | 8 | 2 | 6 | 0 | 0 | 0 | 0 | 19 |
| 02 | Ross, Isaiah | g | 4-12 | 4-11 | 0-0 | 0 | 0 | 0 | 2 | 12 | 2 | 3 | 0 | 2 | 22 |
| 04 | Boyd, LaVell | g | 5-11 | 3-8 | 1-2 | 1 | 3 | 4 | 3 | 14 | 3 | 7 | 0 | 1 | 29 |
| 10 | Robinson, Broderick | g | 1-4 | 1-2 | 1-3 | 0 | 2 | 2 | 1 | 4 | 3 | 2 | 0 | 0 | 23 |
| 00 | Bishop, Xavier | | 3-4 | 0-0 | 6-7 | 0 | 3 | 3 | 1 | 12 | 4 | 5 | 0 | 1 | 26 |
| 01 | King, Dashawn | | 0-0 | 0-0 | 0-0 | 0 | 2 | 2 | 5 | 0 | 0 | 4 | 0 | 0 | 5 |
| 06 | Giles, Jordan | | 0-1 | 0-0 | 0-0 | -1 | 1 | 2 | 1 | 0 | 0 | - 1 | 0 | 0 | 10 |
| 11 | Leach, Grant | | 1-2 | 0-1 | 0-0 | 0 | 0 | 0 | 2 | 2 | 0 | 0 | 0 | 0 | 8 |
| 22 | Clark, Duane | | 0-2 | 0-0 | 0-2 | 1 | 0 | - 1 | 3 | 0 | 2 | - 1 | 0 | 0 | 18 |
| 25 | Newbill, Broderick | | 3-5 | 0-1 | 0-0 | - 1 | 1 | 2 | 4 | 6 | 0 | 2 | - 1 | - 1 | 11 |
| 30 | Leek, Aleer | | 1-2 | 0-1 | 0-0 | -1 | 2 | 3 | 0 | 2 | 0 | - 1 | 0 | 0 | 9 |
| 32 | Ross, Broderick | | 0-3 | 0-2 | 0-0 | 0 | 0 | 0 | 0 | 0 | 0 | 0 | 0 | 0 | 2 |
| | Team | | | | | 2 | 4 | 6 | | | | | | | |
| | Totals | | 25-54 | 9-28 | 8-14 | 10 | 25 | 35 | 24 | 67 | 15 | 27 | 1 | 5 | 200 |
| 3 | | 86.4% 2n | d half: 5 | -33 45. -17 29. -11 72 | 1% Gar | ne: 9 | 9-28 8-14 | 33 | 5.3% 2.1% 7.1% | | | | | | Deadball tebounds |

West Virginia 112 • 9-1

| | | | . I Utai | 3-1-11 | | 1/0 | bouii | uo . | | | | | | | |
|----|---|----------|------------|---------------------------------|--------|-----|-------------------------|------|----------------------|-----|----|-----|-----|-----|---------------------------|
| 22 | Player | | FG-FGA | FG-FGA | FT-FTA | Off | Def | Tot | PF | TP | Α | TO | Blk | Stl | Min |
| 11 | Adrian, Nathan | f | 5-10 | 1-5 | 2-3 | 2 | - 1 | 3 | - 1 | 13 | 2 | - 1 | - 1 | - 1 | 25 |
| 23 | Ahmad, Esa | f | 5-8 | 0-1 | 2-2 | - 1 | 2 | 3 | 0 | 12 | 0 | - 1 | - 1 | 2 | 20 |
| 45 | Macon, Elijah | f | 3-6 | 0-0 | 2-5 | 4 | 3 | 7 | 0 | 8 | 0 | 0 | 0 | 0 | 15 |
| 02 | Carter, Jevon | g | 3-7 | 2-5 | 2-2 | 0 | 3 | 3 | 1 | 10 | 6 | 2 | 0 | 3 | 22 |
| 04 | Miles Jr., Daxter | g | 5-11 | 2-6 | 0-1 | - 1 | 0 | - 1 | 2 | 12 | 3 | 0 | 0 | 4 | 18 |
| 00 | Myers, Teyvon | | 4-6 | 1-1 | 1-1 | 0 | 2 | 2 | 3 | 10 | 1 | 0 | 0 | 0 | 19 |
| 03 | Bolden, James | | 1-2 | 0-1 | 0-0 | 0 | 0 | 0 | 4 | 2 | 0 | 0 | 0 | - 1 | 13 |
| 12 | Phillip, Tarik | | 2-6 | 1-4 | 0-0 | - 1 | 2 | 3 | 0 | 5 | 5 | 0 | 0 | 3 | 19 |
| 13 | Long, James | | 2-3 | 2-2 | 0-0 | 0 | 0 | 0 | 0 | 6 | 0 | 0 | 0 | 0 | 8 |
| 14 | Harler, Chase | | 2-4 | 0-1 | 0-0 | 0 | 0 | 0 | 0 | 4 | 2 | 0 | 0 | 1 | 5 |
| 15 | West, Lamont | | 3-6 | 2-5 | 2-4 | 2 | 3 | 5 | 3 | 10 | 0 | 2 | - 1 | - 1 | 12 |
| 20 | Watkins, Brandon | | 4-4 | 0-0 | 4-5 | 2 | 0 | 2 | - 1 | 12 | 0 | - 1 | 0 | 0 | 10 |
| 21 | Routt, Logan | | 1-1 | 0-0 | 2-2 | 3 | 0 | 3 | 0 | 4 | 0 | 0 | 2 | 0 | 3 |
| 25 | Bender, Maciej | | 0-2 | 0-1 | 0-0 | 0 | 4 | 4 | 0 | 0 | 0 | 0 | 0 | 0 | 5 |
| 50 | Konate, Sagaba | | 1-1 | 0-0 | 2-2 | 0 | - 1 | - 1 | 2 | 4 | 2 | 0 | 0 | 0 | 6 |
| | Team | | | | | 2 | 1 | 3 | | | | | | | |
| | Totals | | 41-77 | 11-32 | 19-27 | 18 | 22 | 40 | 17 | 112 | 21 | 7 | 5 | 16 | 200 |
| 3 | FG % 1st Half: 22-40 FG % 1st Half: 7-18 FT % 1st Half: 5-8 | 38.9% 21 | nd half: 4 | 1-37 51. -14 28. 1-19 73. | 6% Gar | ne: | 41-77 11-32 19-27 | 3 | 3.2% 4.4% 0.4% | | | | | | Deadball tebounds 1 |

Officials: Duke Edsall, Jeff Malham, Jon Stigliano Technical fouls: UMKC-None. West Virginia-None.

tendance: 8800 ng (UMKC) fouled out with 16:03 remaining in the game

| core by periods | 1st | 2nd | Total | | In | Off | 2nd | Fast | |
|-----------------|-----|-----|-------|--------|----------|----------|----------|-------|---|
| MKC | 24 | 43 | 67 | Points | Paint | T/O | Chance | Break | E |
| Vest Virginia | 56 | 56 | 112 | UMKC | 20 54 | 15 38 | 10 22 | 6 | |

Last FG - UMKC 2nd-05:03, WVU 2nd-00:31. Largest lead - UMKC by 1 1st-17:39, WVU by 45 2nd-01:18. UMKC led for 00:25. WVU led for 37:37. Game was tied for 01:58

West Virginia's Bob Huggins became just the 10th coach in NCAA Division I history to win his 800th career win against UMKC, 112-67.

Huggins now joins a college basketball who's who of coaches that includes Mike Krzyzewski, Bob Knight, Jim Boeheim, Dean Smith, Adolph Rupp, Jim Calhoun, Jim Phelan, Eddie Sutton and Rollie Massimino,

Now he is one of them and he got there by winning at places such as Walsh College, Akron, Cincinnati, Kansas State and now West Virginia not exactly the blue bloods of college basketball.

Afterward, West Virginia University conducted an on-court celebration of Huggins' 35-year coaching career involving WVU director of athletics Shane Lyons, Huggins' family and his current and former players

Also, special video messages from former players, assistant coaches, rival coaches, celebrities, national media members and his family played on the video board during the ceremony.

As for the game, the Mountaineers used a 24-0 run early in the first half to take control of the contest. The lead was 32 at halftime and eventually swelled to 43 points at the conclusion of the game with mostly third-stringers on the floor.

The way the players Huggins had in the game then consisting mostly of freshmen demonstrates why he has won so many games in what will one day lead to his induction into the Naismith Hall of Fame.

With the Mountaineers leading by 40 points, freshman guard Beetle Bolden hustled for a loose basketball that was rolling toward midcourt, dove for it and deflected the ball in Chase Harler's direction.

Harler grabbed the basketball and set sail to the rim for a breakaway dunk. Those among the 8,800 that were left in the arena stood up and applauded the fantastic hustle play.

Seven different players reached double figures, led by Nathan Adrian's 13 points.

The Mountaineers shot 53.2 percent from the floor (41 of 77) and forced UMKC into committing 27 turnovers.

UMKC guard LaVell Boyd led all scorers with 14 points.

Notebook

- UMKC was the 171st different team to play a game against WVU in the Coliseum (non-exhibition).
- WVU is now 135-36 against teams making their first appearance in
- WVU is now 2-0 against teams from the Western Athletic Conference (WAC). The other WAC team WVU faced was New Mexico State in 2007 in Newark, New Jersey.

Game #11

No. 11/12 West Virginia 84, Radford 57 Dec. 20, 2016 • WVU Coliseum Morgantown, W.Va.

Radford 57 • 4-7

| 1 | | | | Total | 3-Ptr | | Re | boun | ds | | | | | | | |
|----|-----|--|----------|-----------|----------------------------------|--------|-----|------------------------|-----|----------------------|----|----|-----|-----|-----|---------------------------|
| 1 | EU. | Player | | FG-FGA | FG-FGA | FT-FTA | Off | Def | Tot | PF | TP | Α | TO | Blk | StI | Min |
| -1 | 24 | Polite Jr., Ed | f | 2-5 | 0-1 | 1-3 | 3 | 2 | 5 | 3 | 5 | 4 | 6 | 0 | 2 | 26 |
| П | 32 | Phillips, Randy | c | 2-2 | 0-0 | 0-2 | 1 | 5 | 6 | 3 | 4 | 0 | 5 | 0 | 2 | 24 |
| П | 03 | Bradford, Christian | 9 | 0-3 | 0-1 | 5-5 | -1 | 2 | 3 | 3 | 5 | 4 | 3 | 0 | - 1 | 30 |
| П | 05 | Hicks, Donald | g | 2-5 | 0-1 | 2-5 | 1 | 0 | - 1 | 3 | 6 | 0 | 5 | 0 | - 1 | 24 |
| П | 14 | Cousin, Justin | g | 4-7 | 4-6 | 0-0 | 0 | 0 | 0 | 0 | 12 | 0 | 4 | 0 | 0 | 23 |
| П | 10 | Tanner, Caleb | | 3-9 | 2-5 | 2-2 | 0 | 2 | 2 | 2 | 10 | 0 | - 1 | 0 | 0 | 20 |
| П | 15 | Holland, Devonnte | | 0-3 | 0-0 | 1-4 | 0 | - 1 | - 1 | 2 | 1 | 0 | - 1 | 0 | 0 | 10 |
| | 20 | Rodriguez, Brian | | 0-1 | 0-1 | 0-0 | 0 | 0 | 0 | 0 | 0 | 0 | 0 | 0 | 0 | 1 |
| П | 22 | Christy, Sterling | | 1-3 | 1-2 | 0-0 | 3 | 7 | 10 | 1 | 3 | 2 | - 1 | 0 | 0 | 17 |
| П | 25 | Lutete, Christian | | 3-5 | 1-2 | 0-0 | 1 | - 1 | 2 | 2 | 7 | 0 | 3 | 0 | 0 | 18 |
| П | 45 | Bolstad, Darius | | 0-3 | 0-0 | 4-4 | -1 | 2 | 3 | 4 | 4 | 0 | 0 | - 1 | 0 | 7 |
| ш | | Team | | | | | 4 | 3 | 7 | | | | | | | |
| Т | | Totals | | 17-46 | 8-19 | 15-25 | 15 | 25 | 40 | 23 | 57 | 10 | 29 | 1 | 6 | 200 |
| | 31 | FG % 1st Half: 8-22 FG % 1st Half: 4-10 FT % 1st Half: 2-5 | 40.0% 2r | d half: 4 | 24 37.1 1-9 44.1 1-20 65.1 | 4% Ga | me: | 17-46 8-19 15-25 | 4 | 7.0% 2.1% 0.0% | | | | | | Deadball tebounds 4 |

West Virginia 84 • 10-1

| | | | Total | 3-Ptr | | Re | boun | ds . | | | | | | | |
|----|--|----|-----------|------------------------------|--------|-----|------------------------|------|----------------------|----|-----|-----|-----|-----|--------------------------|
| 20 | Player | | FG-FGA | FG-FGA | FT-FTA | Off | Def | Tot | PF | TP | A | TO | Blk | StI | Min |
| 11 | Adrian, Nathan | f | 4-8 | 1-2 | 0-1 | 4 | 2 | 6 | 1 | 9 | 2 | 3 | 0 | 1 | 24 |
| 23 | Ahmad, Esa | f | 6-8 | 1-2 | 4-8 | 2 | 2 | 4 | 3 | 17 | - 1 | 0 | 0 | 0 | 24 |
| 45 | Macon, Elijah | f | 1-7 | 0-0 | 0-0 | - 1 | 0 | - 1 | 3 | 2 | 0 | 0 | 0 | - 1 | 11 |
| 02 | Carter, Jevon | g | 5-5 | 1-1 | 4-6 | 0 | 4 | 4 | 1 | 15 | 5 | - 1 | 0 | 3 | 30 |
| 04 | Miles Jr., Daxter | g | 3-7 | 0-2 | 2-4 | 2 | 0 | 2 | 1 | 8 | 0 | - 1 | 0 | 2 | 18 |
| 00 | Myers, Teyvon | | 1-4 | 0-0 | 0-0 | 1 | 0 | - 1 | 1 | 2 | 0 | - 1 | 0 | - 1 | 7 |
| 03 | Bolden, James | | 0-3 | 0-1 | 0-0 | 1 | - 1 | 2 | 2 | 0 | 0 | 0 | - 1 | 0 | 11 |
| 12 | Phillip, Tarik | | 5-7 | 2-3 | 1-2 | 0 | 4 | 4 | 0 | 13 | 5 | 2 | 0 | 2 | 19 |
| 13 | Long, James | | 0-1 | 0-1 | 0-0 | 1 | 0 | - 1 | 0 | 0 | 0 | 0 | 0 | 0 | 9 |
| 14 | Harler, Chase | | 1-3 | 0-1 | 0-0 | 0 | 0 | 0 | 0 | 2 | 0 | 0 | 0 | 0 | 9 |
| 15 | West, Lamont | | 1-2 | 0-0 | 0-1 | 1 | 0 | - 1 | 1 | 2 | - 1 | 0 | - 1 | 0 | 5 |
| 20 | Watkins, Brandon | | 3-4 | 0-0 | 1-3 | 2 | 3 | 5 | 3 | 7 | 0 | - 1 | - 1 | - 1 | 11 |
| 21 | Routt, Logan | | 0-0 | 0-0 | 1-2 | 0 | - 1 | - 1 | 0 | 1 | 0 | 0 | 0 | 0 | 2 |
| 25 | Bender, Maciej | | 1-4 | 0-1 | 1-2 | 2 | 2 | 4 | 1 | 3 | 0 | 0 | 2 | 0 | 12 |
| 50 | Konate, Sagaba | | 1-2 | 0-0 | 1-2 | 0 | 0 | 0 | 1 | 3 | 0 | - 1 | 1 | 0 | 8 |
| | Team | | | | | 0 | - 1 | - 1 | | | | | | | |
| | Totals | | 32-65 | 5-14 | 15-31 | 17 | 20 | 37 | 18 | 84 | 14 | 10 | 6 | 11 | 200 |
| 3 | FG % 1st Half: 20-34 58.8% FG % 1st Half: 3-5 60.0% FT % 1st Half: 10-17 58.8% | 2r | d half: 2 | -31 38. -9 22. -14 35. | 2% Ga | me: | 32-65 5-14 15-31 | 3 | 9.2% 5.7% 3.4% | | | | | | Deadball ebounds 7 |

| Score by periods | 1st | 2nd | Total | | In | Off | 2nd | Fast | |
|------------------|-----|-----|-------|---------------|-------|-----------|--------------|-------|-----------|
| Radford | 22 | 35 | 57 | Points RAD | Paint | T/O 10 | Chance 15 | Break | Ben 25 |
| West Virginia | 53 | 31 | 84 | WVU | 40 | 41 | 13 | 0 | 33 |

Esa Ahmad scored 17 points in 24 minutes of action to power 11th-ranked West Virginia to an 84-57 victory over Radford at the WVU

West Virginia (10-1) used a 23-0 run to build a 32 point first-half lead the Highlanders nearly having more turnovers than points scored (22 points to 21 turnovers) at the break.

WVU shot 58.8 percent from the floor, including 60 percent from 3 in the first half, but those numbers fell off considerably in the second half as Huggins continued to use different players.

"The guys that we started, I thought they went out and were walking around so I took them out and put some other guys in and they weren't a whole lot better," said Huggins. "The game has a way of getting even with you when you approach it the wrong way. We went on that big run and we thought the game was over and kind of quit playing.

Radford (4-7) actually outscored West Virginia in the second half, 35-31, grabbed two more rebounds than the much taller Mountaineers, led by Sterling Christy's game-high 10 boards, and overall the Highlanders had a 40-37 edge on the glass for the game.

"I don't know if it was effort or a lack of focus," said Huggins. "We boxed out and stood and then went and got it. We made an effort to block out sometimes."

West Virginia's big advantages were in points in the paint (46-8) and points off of turnovers (41-10). Bench scoring, which has been a staple all season for the Mountaineers, was just plus-eight (33-25).

Jevon Carter contributed 15 and Tarik Phillip led the reserves with

Overall, West Virginia shot 49.2 percent from the floor but just 48.4 percent from the free throw line.

"When you miss free throws, when you fumble the ball - which we fumbled countless balls, when you miss layups you're not ready to play,"

Radford was worse, hitting just 42.1 percent of its free throw tries. Justin Cousin scored 12 and Caleb Tanner scored 10 for Radford, which is coached by Mike Jones, who spent one year on John Beilein's WVU coaching staff in 2003.

An announced crowd of 8,311 watched the game.

West Virginia improved to 6-0 all-time against Radford. Five of those meetings have come in Morgantown.

Game #12

No. 11/12 West Virginia 92, Northern Kentucky 61 Dec. 23, 2016 • WVU Coliseum

Morgantown, W.Va.

Northern Kentucky 61 • 9-4

| 1 | | | | Total | 3-Ptr | | Re | boun | ds | | | | | | | |
|---|----|----------------------|----------|-------------|----------|--------|-----|-------|-----|------|----|---|-----|-----|-----|-------|
| ı | 22 | Player | | FG-FGA | FG-FGA | FT-FTA | Off | Def | Tot | PF | TP | A | TO | Blk | Stl | Mi |
| ı | 01 | Garnett, Jordan | f | 4-8 | 0-1 | 1-2 | 4 | 3 | 7 | 3 | 9 | 1 | 4 | 0 | 0 | 2 |
| ı | 23 | Williams, Carson | f | 4-8 | 0-0 | 4-6 | 2 | 4 | 6 | 1 | 12 | 1 | 2 | 0 | 0 | 3 |
| ı | 34 | McDonald, Drew | c | 0-4 | 0-2 | 0-0 | 3 | 2 | 5 | 2 | 0 | 0 | 7 | - 1 | 0 | 2 |
| ı | 25 | Murray, Cole | g | 2-5 | 1-4 | 0-0 | 0 | 0 | 0 | 5 | 5 | 1 | 0 | 0 | 1 | - 1 |
| ı | 30 | Holland II, Lavone | 9 | 3-8 | 1-5 | 3-3 | 0 | 2 | 2 | - 1 | 10 | 0 | 3 | 0 | - 1 | 3 |
| ı | 02 | Maxwell, Brandon | | 0-1 | 0-1 | 0-0 | 0 | 0 | 0 | 0 | 0 | 0 | - 1 | 0 | 0 | |
| ı | 03 | Spellman, Blake | | 0-0 | 0-0 | 0-0 | 0 | - 1 | - 1 | 0 | 0 | 0 | - 1 | 0 | - 1 | |
| ı | 04 | Garrett, Jeff | | 3-6 | 0-0 | 1-5 | 0 | 6 | 6 | 3 | 7 | 0 | 2 | 0 | 0 | 1 |
| ı | 10 | Cobbs, Tre | | 0-1 | 0-0 | 3-4 | 0 | 0 | 0 | 2 | 3 | 0 | - 1 | 0 | 0 | |
| ı | 11 | Faulkner, Mason | | 0-1 | 0-1 | 5-6 | 0 | 5 | 5 | 5 | 5 | 1 | - 1 | 0 | 0 | 1 |
| ı | 13 | Gillis, Brennan | | 3-5 | 0-1 | 4-6 | 2 | 2 | - 4 | 3 | 10 | 0 | 3 | 0 | 0 | 2 |
| ı | 32 | Walton, Dantez | | 0-1 | 0-1 | 0-0 | 0 | 0 | 0 | 2 | 0 | 0 | 0 | 0 | 0 | |
| ı | | Team | | | | | 2 | - 1 | 3 | - 1 | | | | | | |
| ı | | Totals | | 19-48 | 2-16 | 21-32 | 13 | 26 | 39 | 28 | 61 | 4 | 25 | 1 | 3 | 20 |
| ı | | FG % 1st Half: 11-25 | 44.0% 2r | nd half: 8 | -23 343 | 8% Ga | me: | 19-48 | 3 | 9.6% | | | | | | Deadi |
| ı | 3 | FG % 1st Half: 2-10 | | | | 0% Ga | | 2-16 | | 2.5% | | | | | R | tebou |
| ı | | FT % 1st Half: 5-9 | 55.6% 2r | nd half: 16 | 3-23 69. | 6% Ga | me: | 21-32 | 6 | 5.6% | | | | | | 4 |
| | | | | | | | | | | | | | | | | |

West Virginia 92 • 11-1

| | | | Total | 3-Ptr | | Re | boun | ds | | | | | | | |
|----|----------------------|----------|------------|----------|--------|-----|-------|-----|------|-----|----|-----|-----|-----|----------|
| na | Player | | FG-FGA | FG-FGA | FT-FTA | Off | Def | Tot | PF | TP | Α | TO | Blk | Stl | Min |
| 11 | Adrian, Nathan | f | 3-9 | 0-3 | 3-4 | 5 | 3 | 8 | 1 | 9 | 3 | - 1 | 0 | 3 | 32 |
| 20 | Watkins, Brandon | f | 3-6 | 0-0 | 2-5 | 0 | 5 | 5 | 3 | 8 | 0 | - 1 | 3 | 0 | 19 |
| 23 | Ahmad, Esa | f | 5-8 | 0-1 | 2-4 | 0 | 2 | 2 | 2 | 12 | 1 | - 1 | - 1 | - 1 | 25 |
| 02 | Carter, Jevon | g | 3-6 | 1-3 | 4-7 | 2 | 5 | 7 | 3 | 11 | 4 | - 1 | 0 | 4 | 32 |
| 04 | Miles Jr., Daxter | 9 | 3-5 | 1-2 | 2-2 | 1 | 0 | - 1 | 4 | 9 | 0 | 0 | 0 | 3 | 18 |
| 00 | Myers, Teyvon | | 4-8 | 0-1 | 5-5 | 1 | 0 | - 1 | 2 | 13 | 2 | 0 | 0 | 1 | 14 |
| 03 | Bolden, James | | 0-1 | 0-0 | 2-2 | 0 | 0 | 0 | 0 | 2 | 0 | 0 | 0 | - 1 | 2 |
| 12 | Phillip, Tarik | | 7-11 | 2-4 | 0-1 | 0 | - 1 | - 1 | 2 | 16 | 2 | 2 | 0 | 2 | 19 |
| 13 | Long, James | | 0-1 | 0-1 | 0-0 | 0 | - 1 | - 1 | - 1 | 0 | 0 | 0 | 0 | - 1 | 4 |
| 14 | Harler, Chase | | 0-0 | 0-0 | 0-0 | 0 | 0 | 0 | 0 | 0 | 0 | 0 | 0 | 1 | 3 |
| 15 | West, Lamont | | 0-2 | 0-2 | 2-2 | 0 | 0 | 0 | 1 | 2 | 1 | 0 | 0 | 0 | 8 |
| 21 | Routt, Logan | | 0-0 | 0-0 | 0-0 | 0 | 0 | 0 | 0 | 0 | 0 | 0 | 0 | 0 | 2 |
| 25 | Bender, Maciej | | 0-0 | 0-0 | 1-2 | 0 | 1 | - 1 | 0 | - 1 | 0 | 0 | 0 | 0 | 3 |
| 45 | Macon, Elijah | | 1-2 | 0-0 | 1-2 | 0 | 4 | 4 | 3 | 3 | 0 | 2 | 0 | 0 | 11 |
| 50 | Konate, Sagaba | | 3-3 | 0-0 | 0-0 | 1 | - 1 | 2 | 2 | 6 | 0 | 0 | 4 | 0 | 8 |
| | Team | | | | | 1 | 0 | - 1 | | | | | | | |
| | Totals | | 32-62 | 4-17 | 24-36 | 11 | 23 | 34 | 24 | 92 | 13 | 8 | 8 | 17 | 200 |
| | FG % 1st Half: 14-33 | 42.4% 2n | d half: 18 | 3-29 62. | 1% Ga | me: | 32-62 | 5 | 1.6% | | | | | | Deadball |
| 3 | FG % 1st Half: 1-9 | | | 3-8 37 | | | 4-17 | | 3.5% | | | | | F | Rebounds |
| | FT % 1st Half: 7-12 | 58.3% 2n | d half: 17 | 7-24 703 | 8% Ga | me: | 24-36 | 6 | 6.7% | | | | | | 5 |

wilginar-voile: Attendance: 10197 Murray (NKU) fouled out with 7:03 remaining in the gam Faulkner (NKU) fouled out with 6:02 remaining in the ga

Score by periods

Recap

Tarik Phillip came off the bench to score a team-high 16 points to lead 11th-ranked West Virginia to 92-61 victory over Northern Kentucky at the WVU Coliseum.

West Virginia trailed by eight early in the game but was able to flip that around by halftime, leading by seven at the break.

"They did a good job of throwing the ball out of traps," said West Virginia coach Bob Huggins. "They probably did a best job distributing the ball out of traps than anybody's done all year. When you've got two against one you're supposed to really bother that guy but we didn't bother him much."

WVU used a 14-4 run to begin the second half to build its lead to 17, 48-31, at the first media stoppage and then got its margin to 20 points at the 10-minute mark.

Northern Kentucky (9-4) made a mini run to reduce West Virginia's lead to 15, 67-52, but senior Brandon Watkins answered with a pair of free throws to begin another 9-1 spurt to make it a 23-point contest.

Teyvon Myers added 13 off the bench and WVU got 12 from starting forward Esa Ahmad and 11 from starting guard Jevon Carter to improve

West Virginia shot 51.6 percent from the field for the game and forced 25 turnovers.

Northern Kentucky got 12 points from Carson Williams and 10 each from Layone Holland II and Brennan Gillis.

Center Drew McDonald, the team's leading scorer averaging better

than 17 points per game, failed to score. "A hard-earned win," said Huggins. "They do a good job. They've

done a great job going into places and winning. They've got nine wins." An announced crowd of 10,197 watched the game.

Notebook

- The 31-point win was the eighth time the Mountaineers have won by 27 points or more at the WVU Coliseum so far in 2016-17.
- WVU improved to 3-0 all-time against Northern Kentucky with a 2-0 record in Morgantown.
- West Virginia is now 17-3 against current members of the Horizon









No. 11/12 West Virginia 92, Oklahoma State 75

Dec. 30, 2016 ● Gallagher-Iba Arena Stillwater. Okla.

West Virginia 92 • 12-1, 1-0 Big 12

| | | | Total | 3-Ptr | | Re | boun | ds . | | | | | | | |
|----|--|---------|------------|--------------------------------|--------|-----|------------------------|------|----------------------|----|----|-----|-----|-----|-----------------------------|
| 22 | Player | | FG-FGA | FG-FGA | FT-FTA | Off | Def | Tot | PF | TP | Α | TO | Blk | Stl | Min |
| 11 | Adrian, Nathan | f | 2-7 | 0-2 | 5-6 | 6 | 2 | 8 | 4 | 9 | 3 | 2 | 2 | 0 | 36 |
| 20 | Watkins, Brandon | f | 4-6 | 0-0 | 1-2 | -1 | 4 | 5 | 3 | 9 | 0 | 2 | 0 | 0 | 25 |
| 23 | Ahmad, Esa | f | 3-3 | 0-0 | 3-4 | 0 | 4 | 4 | 3 | 9 | 0 | - 1 | 2 | 2 | 20 |
| 02 | Carter, Jevon | g | 5-10 | 2-4 | 3-3 | 0 | 3 | 3 | 4 | 15 | 6 | - 1 | 0 | 4 | 24 |
| 04 | Miles Jr., Daxter | g | 9-14 | 1-2 | 3-5 | - 1 | - 1 | 2 | 4 | 22 | 3 | 0 | - 1 | 1 | 24 |
| 00 | Myers, Teyvon | | 1-5 | 0-2 | 1-2 | 0 | 0 | 0 | 3 | 3 | 4 | 3 | 0 | 0 | 19 |
| 12 | Phillip, Tarik | | 1-6 | 0-3 | 2-2 | 0 | 3 | 3 | 3 | 4 | 8 | 2 | - 1 | 0 | 31 |
| 15 | West, Lamont | | 3-3 | 3-3 | 0-0 | 0 | 2 | 2 | 2 | 9 | 0 | 0 | 0 | 0 | 8 |
| 50 | Konate, Sagaba | | 5-6 | 0-0 | 2-2 | 2 | - 1 | 3 | 3 | 12 | 0 | - 1 | 0 | 1 | 13 |
| | Team | | | | | 3 | 0 | 3 | | | | | | | |
| | Totals | | 33-60 | 6-16 | 20-26 | 13 | 20 | 33 | 29 | 92 | 24 | 12 | 6 | 8 | 200 |
| 3 | FG % 1st Half: 16-31 FG % 1st Half: 3-8 FT % 1st Half: 6-9 | 37.5% 2 | nd half: 3 | -29 58. I-8 37. I-17 82. | 5% Gar | me: | 33-60 6-16 20-26 | 3 | 5.0% 7.5% 6.9% | | | | | | Deadball tebounds 2,1 |

Oklahoma State 75 • 10-3, 0-1 Big 12

| UK | ianoma state 75 * 10-5, t | 1- I DI | y 12 | | | | | | | | | | | | |
|----|--|---------|------------|---------------------------------|--------|-----|------------------------|-----|----------------------|----|-----|-----|-----|-----|---------------------------|
| | | | Total | 3-Ptr | | Re | boun | ds | | | | | | | |
| 22 | Player | | FG-FGA | FG-FGA | FT-FTA | Off | Def | Tot | PF | TP | A | TO | Blk | Stl | Min |
| 21 | Waters, Lindy | f | 0-2 | 0-0 | 3-4 | - 1 | 0 | - 1 | 1 | 3 | 2 | 1 | 0 | 1 | 19 |
| 23 | Hammonds, Leyton | f | 7-12 | 3-7 | 0-0 | 3 | 4 | 7 | 2 | 17 | 0 | 0 | 0 | 0 | 32 |
| 14 | N'Guessan, Lucas | С | 1-1 | 0-0 | 0-0 | 0 | - 1 | - 1 | 3 | 2 | 0 | 0 | 0 | 0 | 5 |
| 01 | Evans, Jawun | g | 3-9 | 0-2 | 9-14 | - 1 | - 1 | 2 | 3 | 15 | 11 | 5 | 0 | 0 | 32 |
| 13 | Forte, Phil | g | 7-12 | 4-7 | 0-0 | - 1 | 2 | 3 | 2 | 18 | 0 | - 1 | 0 | - 1 | 32 |
| 00 | Averette, Brandon | | 0-2 | 0-0 | 0-0 | 0 | - 1 | - 1 | 2 | 0 | - 1 | 2 | 0 | 0 | 13 |
| 04 | Dziagwa, Thomas | | 0-2 | 0-1 | 0-0 | 0 | 0 | 0 | 0 | 0 | 0 | - 1 | 0 | 0 | 3 |
| 12 | McGriff, Cameron | | 1-1 | 0-0 | 2-3 | 2 | - 1 | 3 | 0 | 4 | 0 | 2 | 0 | 0 | 11 |
| 24 | Dillard, Davon | | 0-1 | 0-1 | 0-2 | 0 | - 1 | - 1 | 0 | 0 | 0 | - 1 | 0 | - 1 | 4 |
| 30 | Carroll, Jeffrey | | 3-7 | 0-1 | 3-6 | 3 | 3 | 6 | 3 | 9 | - 1 | 5 | - 1 | 0 | 28 |
| 41 | Solomon, Mitchell | | 2-4 | 0-0 | 3-4 | - 1 | 2 | 3 | 4 | 7 | 0 | 0 | 2 | 0 | 21 |
| | Team | | | | | 2 | 2 | 4 | | | | - 1 | | | |
| | Totals | | 24-53 | 7-19 | 20-33 | 14 | 18 | 32 | 20 | 75 | 15 | 19 | 3 | 3 | 200 |
| 3 | FG % 1st Half: 11-27 40.79 FG % 1st Half: 2-8 25.09 FT % 1st Half: 4-7 57.19 | % 2n | nd half: 5 | 3-26 50. -11 45. 3-26 61. | 5% Gar | me: | 24-53 7-19 20-33 | 3 | 5.3% 6.8% 0.6% | | | | | | Deadball tebounds 7 |

officials: Joe DeRosa, Don Daily, Darron George echnical fouls: West Virginia-None. Oklahoma State-None. utendance: 13611

| Score by periods 1st 2nd Total |
|--------------------------------|
| West Virginia 41 51 92 Points |
| Oklahoma State 28 47 75 OSU |

Recap

Eleventh-ranked West Virginia nearly led wire to wire in depositing Oklahoma State, 92-75, at sold-out Gallagher-lba Arena in Stillwater, Oklahoma.

It was the Big 12 opener for both teams.

With the exception Lucas NGuessan's dunk to begin the game, Oklahoma State spent the rest of the day simply trying to get the ball in bounds and across the midcourt line against "Press Virginia," which made eight steals and forced 19 turnovers that translated into 26 points.

This game's outcome was more a matter of some stellar outside shooting from guards Daxter Miles Jr. and Jevon Carter against Oklahoma State's more highly touted backcourt of Jawun Evans and Phil Forte

Miles' game-high 22 came on nine of 14 shooting, while Carter's 15 was the result of converting five out of 10 from the floor.

Forte led Oklahoma State with 18.

Freshman forward Sagaba Konate came off the bench to contribute a season-high 12 points after taking junior Elijah Macon's spot in the rotation. Macon was a late scratch after suffering a knee injury in the win against Northern Kentucky.

Brandon Watkins earned his second straight start and contributed nine points and five rebounds.

Three other players · Nathan Adrian, Esa Ahmad and Lamont West · added nine points each as West Virginia shot a sizzling 55 percent from the floor.

The Mountaineers were also fairly accurate from the free throw line, converting a better-than-usual 76.9 percent from the charity stripe.

Following a Leyton Hammonds basket that reduced West Virginia's lead to 10·7, the Miles took control of the game with three straight layups to make it 16·7. Jevon Carter was fouled by Evans attempting a 3, and his three free throws expanded West Virginia's lead to 12, 19-7.

The margin mushroomed to 16 on a Konate stuff with 2:14 remaining before the Mountaineers settled for a 13-point advantage at the break.

On three occasions, Oklahoma State reduced its deficit to eight but each time West Virginia had answers.

The big response came following two Evans free throws when West Virginia scored seven straight points to push the margin back to 15. Another 3 from West with 12:03 remaining got the margin to 18, 61-43, which is about where it remained until Miles' driving layup with 4:21 left in the game made it 82-61. West Virginia.

Some late 3s from Forte kept the margin under 20.

Notebook

- The Mountaineers have now won five straight against the Cowboys dating back to the 2014-15 season.
- WVU has won its last four Big 12 openers, all on the road.

Game #14

Texas Tech 77, No. 7/7 West Virginia 76 OT Jan. 3, 2017 • United Supermarkets Arena Lubbock. Texas

West Virginia 76 • 12-2 (1-1 B12)

Total 3-Ptr

| | | | IUtai | 3-PII | | . rte | DUUII | us . | | | | | | | |
|----|---|----------|------------|--------------------|--------|------------|-------|----------------|-----|-------|-------------|-----|----------------|-----|-------------------|
| na | Player | | FG-FGA | FG-FGA | FT-FTA | Off | Def | Tot | PF | TP | Α | TO | Blk | Stl | Min |
| 11 | Adrian, Nathan | f | 3-8 | 1-4 | 3-4 | 3 | 3 | 6 | 3 | | 3 | - 1 | 0 | 1 | 40 |
| 20 | Watkins, Brandon | f | 4-4 | 0-0 | 0-0 | - 1 | 2 | 3 | 3 | 8 | 0 | 2 | 0 | 0 | 15 |
| 23 | Ahmad, Esa | f | 5-7 | 1-1 | 2-5 | 3 | 3 | 6 | 4 | 13 | - 1 | - 1 | - 1 | 2 | 30 |
| 02 | Carter, Jevon | g | 4-12 | 0-5 | 3-4 | 2 | 2 | 4 | 3 | 11 | 6 | - 1 | 0 | 4 | 40 |
| 04 | Miles Jr., Daxter | g | 2-5 | 0-2 | 0-2 | - 1 | 2 | 3 | 4 | 4 | - 1 | - 1 | 0 | - 1 | 31 |
| 00 | Myers, Teyvon | | 2-8 | 1-2 | 0-0 | 0 | 0 | 0 | 0 | | 3 | 0 | 0 | 1 | 14 |
| 12 | Phillip, Tarik | | 2-5 | 2-3 | 3-6 | 0 | 1 | - 1 | 4 | 9 | 0 | 3 | 2 | 0 | 24 |
| 15 | West, Lamont | | 3-6 | 2-4 | 2-2 | - 1 | 2 | 3 | 2 | 10 | 0 | - 1 | 0 | 0 | 16 |
| 45 | Macon, Elijah | | 0-0 | 0-0 | 0-0 | 0 | 1 | - 1 | - 1 | 0 | - 1 | 3 | 0 | 0 | 4 |
| 50 | Konate, Sagaba | | 3-4 | 0-0 | 0-1 | - 1 | 3 | 4 | 2 | 6 | 0 | 0 | 0 | 0 | 11 |
| | Team | | | | | 0 | - 1 | 1 | | | | - 1 | | | |
| | Totals | | 28-59 | 7-21 | 13-24 | 12 | 20 | 32 | 26 | 76 | 15 | 14 | 3 | 9 | 225 |
| 3 | FG % 1st Half: 16-34 FG % 1st Half: 3-13 | 23.1% 2r | nd half: 3 | -21 52. I-6 50. | 0% OT: | 1-4 1-2 | | 25.09 50.09 | 6 | Game: | 28-1 7-2 | 21 | 47.59 33.39 | 6 F | Deadba tebound |
| | FT % 1st Half: 2-4 | 50.0% 2r | nd half: 5 | i-8 62. | 5% OT: | 6-1 | 2 | 50.09 | 6 | Game: | 13- | 24 | 54.29 | 6 | 10 |

T----- T---- 77 - 40 0 (4 4 D4)

| | | Total | 3-Ptr | | Re | boun | ds | | | | | | | |
|--------------------------|--|---|--------|--------|---------|---------|--------|--------|----------------|---------|--------|--------|--------|--------------------------|
| Player | | FG-FGA | FG-FGA | FT-FTA | Off | Def | Tot | PF | TP | Α | TO | Blk | Stl | Min |
| Smith, Zach | f | 5-7 | 0-2 | 5-10 | 4 | 3 | 7 | 3 | 15 | 4 | 4 | 2 | 0 | 42 |
| Livingston, Anthony | f | 5-11 | 2-5 | 0-0 | 0 | 2 | 2 | 4 | 12 | - 1 | - 1 | 0 | 0 | 36 |
| Thomas, Devon | g | 2-6 | 0-0 | 1-2 | 0 | 3 | 3 | - 1 | 5 | 3 | - 1 | - 1 | 0 | 40 |
| Gray, Justin | g | 4-4 | 0-0 | 1-2 | 0 | - 1 | - 1 | 5 | 9 | 0 | - 1 | 0 | 0 | 18 |
| Evans, Keenan | g | 3-6 | 1-1 | 5-6 | 0 | 2 | 2 | 5 | 12 | 2 | 3 | 0 | -1 | 20 |
| Millinghaus, Shadell | | 2-6 | 1-2 | 1-2 | 0 | 2 | 2 | - 1 | 6 | - 1 | - 1 | 0 | 0 | 19 |
| Stevenson, Niem | | 3-8 | 2-2 | 5-6 | 2 | 6 | 8 | 1 | 13 | 4 | 0 | - 1 | 0 | 27 |
| Ross, Aaron | | 1-1 | 1-1 | 2-2 | 0 | 0 | 0 | 3 | 5 | - 1 | 0 | 0 | 0 | 11 |
| | | 0-0 | 0-0 | 0-0 | 0 | | 0 | 0 | | 0 | 0 | | 0 | 2 |
| Temple, Matthew | | 0-0 | 0-0 | 0-0 | - 1 | | - 1 | 2 | 0 | 0 | - 1 | 0 | 0 | 10 |
| Team | | | | | - 1 | 2 | 3 | | | | _ 1 | | | |
| Totals | | 25-49 | 7-13 | 20-30 | 8 | 21 | 29 | 25 | 77 | 16 | 13 | 4 | 1 | 225 |
| FG % 1st Half: 3-6 50.05 | 6 2n | nd half: 2 | -5 40. | 0% OT: | 2-2 | - 1 | 00.09 | 6 | Game: Game: | 7-1 | 3 | 53.89 | 6 F | Deadball tebound 5 |
| | Player Smith, Zach Livingston, Anthony Thomas, Devon Gray, Justin Evans, Keenan Millinghaus, Shadell Stevenson, Niem Ross, Aaron Brandsma, Thomas Temple, Matthew Team Totals G% stat Halt: 11-21 524, G% stat Halt: 3-6 50,07 | Player Smith, Zach Livingston, Anthony Thomas, Devon Gray, Justin Gray, Gray, Gray Gray, Gray Gray, Gray Gray, Gray Gray Gray Gray Gray Gray Gray Gray | Player | Player | Pilgyer | Piliper | Pigwer | Player | Total 3-Pt | Piliper | Player | Pigwer | Pigyer | Player |

Officials: John Higgins, Kipp Kissinger, Jeb Hartness Technical fouls: West Virginia-None. Texas Tech-None.

| Score by periods | 1st | 2nd | OT | Total |
|------------------|-----|-----|----|-------|
| West Virginia | 37 | 30 | 9 | 76 |
| Texas Tech | 34 | 33 | 10 | 77 |

Last FG - WVU OT-00:33, TTU OT-00:06. Largest lead - WVU by 7 2nd-17:13, TTU by 6 2nd-02:58. WVU led for 17:58. TTU led for 19:51. Game was tied for 07:0 Points Paint T/O Chance Break Ber
WVU 32 17 13 6 3
TTU 26 14 5 5 2

ed for 17:58. TTU led for 19:51. Gam

Recap

Anthony Livingston's 3-point field goal with six seconds left lifted Texas Tech to a 77-76 overtime victory over seventh-ranked West Virginia at United Supermarkets Arena in Lubbock, Texas.

West Virginia (12-2, 1-1) had trouble stopping Tech's dribble penetration and was also victimized by fouls, the Mountaineers sending the Red Raiders to the free throw line 30 times where they made 20.

Meanwhile, WVU didn't help itself when it got to the foul line, West Virginia converting just 13 out of 24 for 54.2 percent.

West Virginia's full-court pressure defense turned Tech over just 13 times - one fewer than the Mountaineers' 14 for the game.

The Red Raiders shot 51 percent from the field, including 53.8 percent from 3-point distance.

There were 21 lead changes with the game's biggest lead being seven points - that by West Virginia with 17:13 to go when Daxter Miles Jr. converted a driving layup off a feed from Nathan Adrian. But Texas Tech erased that within a span of five minutes when the Mountaineers went ice cold from the floor.

Texas Tech's scoreless spell came near the end of regulation after Justin Gray's layup with 2:20 left put the Red Raiders ahead by five.

Lamont West's two free throws reduced Tech's lead to three, and then Adrian banged in a 3 with seven seconds left to tie the game at 67.

Shadell Millinghaus tried to win it for Tech in regulation but his 3 was off the mark just ahead of the horn.

In overtime, missed free throws by Tarik Phillip, Miles Jr., Esa Ahmad and Adrian - six in all - kept Tech in position to get the upset.

Two Jevon Carter free throws pushed West Virginia's lead to three, 70-67, but two at the other end by Aaron Ross and then a turnaround jumper by Smith gave the lead back to Texas Tech, 71-70.

Ahmad followed with his two misses at the line before Phillip was able to get two to go down with 2:15 left, putting WVU back ahead, 72-71.

Stevenson answered with a 3 · his second · to make it 74-72. Then, Adrian could only get one of two to go down from the line before Phillip followed a Devon Thomas miss with a 3 to put West Virginia ahead, 76-74, with 33 seconds remaining.

The Red Raiders came down and worked to get into position for a late shot, with Livingston taking it off a feed from Stevenson.

Carter had a chance to win the game for West Virginia at the other end but he couldn't get his 3 to go down with one second left.

Notebook

 It is the first regular season win for the Red Raiders over the Mountaineers since they joined the Big 12 in 2012. Tech's only victory against West Virginia since then came in the first round of the 2013 Big 12 tournament when WVU finished 13-19.

Game #15

No. 7/7 West Virginia 82. TCU 70

Jan. 7, 2017 • WVU Coliseum Morgantown, W.Va.

TCU 70 • 12-3/1-2

| ı | | | lotai | 3-Ptr | | . Ke | boun | as . | | | | | | | |
|---|---|----|-----------|---------------------------------|--------|------|------------------------|------|----------------------|----|-----|-----|-----|-----|---------------------------|
| | # Player | | FG-FGA | FG-FGA | FT-FTA | Off | Def | Tot | PF | TP | Α | TO | Blk | Stl | Min |
| 1 | Brodziansky, Vlad | f | 5-6 | 0-0 | 4-4 | 4 | 2 | 6 | 2 | 14 | - 1 | 0 | 0 | 0 | 26 |
| 1 | s Miller, JD | f | 0-1 | 0-0 | 0-0 | 0 | - 1 | - 1 | 0 | 0 | 0 | -1 | 0 | 0 | 7 |
| 0 | Fisher, Jaylen | 9 | 3-5 | 2-2 | 0-0 | - 1 | 3 | 4 | - 1 | 8 | 4 | 6 | 0 | - 1 | 31 |
| 2 | 5 Robinson, Alex | 9 | 3-9 | 2-4 | 9-11 | 0 | 2 | 2 | 3 | 17 | 2 | 5 | 0 | 2 | 33 |
| 3 | 4 Williams, Kenrich | 9 | 3-14 | 0-4 | 0-1 | 3 | 4 | 7 | 2 | 6 | - 1 | - 1 | 0 | - 1 | 34 |
| 0 | Bane, Desmond | | 3-7 | 0-2 | 2-3 | 0 | 4 | 4 | 2 | 8 | - 1 | 0 | 0 | 0 | 22 |
| 0 | 2 Williams, Michael | | 2-3 | 1-1 | 2-2 | 0 | 0 | 0 | 0 | 7 | - 1 | 3 | 0 | - 1 | 15 |
| 1 | Parrish, Brandon | | 3-5 | 0-1 | 0-0 | 1 | 3 | 4 | 0 | 6 | 3 | 0 | 0 | 0 | 18 |
| 3 | 2 Shepherd, Karviar | | 2-2 | 0-0 | 0-0 | 0 | 0 | 0 | 2 | 4 | - 1 | 2 | 0 | 0 | 13 |
| 3 | 3 Washburn, Chris | | 0-0 | 0-0 | 0-0 | 0 | 0 | 0 | 2 | 0 | 0 | 0 | 0 | 0 | 1 |
| | Team | | | | | 2 | 3 | 5 | 1 | | | | | | |
| - | Totals | | 24-52 | 5-14 | 17-21 | 11 | 22 | 33 | 15 | 70 | 14 | 18 | 0 | 5 | 200 |
| | FG % 1st Half: 10-24 41.7% 3FG % 1st Half: 1-6 16.7% FT % 1st Half: 7-9 77.8% | 2n | d half: 4 | I-28 50. I-8 50. I-12 83. | 0% Gar | me: | 24-52 5-14 17-21 | 3 | 6.2% 5.7% 1.0% | | | | | | Deadball sebounds 3 |

Vest Virginia 82 • 13-2/2-1

| We | est Virginia 82 • 13-2 | /2-1 | | | | | | | | | | | | | |
|----|---|----------|------------|-------------------|--------|-----|---------------|------|--------------|----|-----|-----|-----|-----|--------------------|
| | | | Total | 3-Ptr | | Re | boun | ds . | | | | | | | |
| 22 | Player | | FG-FGA | FG-FGA | FT-FTA | Off | Def | Tot | PF | TP | A | TO | Blk | Stl | Min |
| 11 | Adrian, Nathan | f | 1-6 | 0-2 | 2-3 | 3 | 6 | 9 | 2 | 4 | 5 | 1 | 0 | 2 | 34 |
| 20 | Watkins, Brandon | f | 4-5 | 0-0 | 0-1 | 1 | 0 | - 1 | 3 | 8 | - 1 | 0 | 2 | - 1 | 18 |
| 23 | Ahmad, Esa | f | 7-11 | 0-0 | 2-2 | 2 | 3 | 5 | 3 | 16 | 2 | 2 | 0 | 2 | 29 |
| 02 | Carter, Jevon | g | 5-12 | 3-7 | 0-0 | 0 | 2 | 2 | 2 | 13 | 5 | 2 | 0 | 0 | 29 |
| 04 | Miles Jr., Daxter | g | 9-19 | 3-8 | 1-2 | 5 | 2 | 7 | -1 | 22 | 2 | 0 | 0 | - 1 | 28 |
| 00 | Myers, Teyvon | | 0-2 | 0-0 | 0-0 | - 1 | - 1 | 2 | 1 | 0 | - 1 | - 1 | 0 | 0 | 8 |
| 12 | Phillip, Tarik | | 1-6 | 0-3 | 1-2 | 0 | 0 | 0 | 2 | 3 | 6 | 0 | 0 | 2 | 27 |
| 15 | West, Lamont | | 1-4 | 1-3 | 0-0 | 1 | 0 | - 1 | 2 | 3 | 0 | - 1 | 0 | 0 | 5 |
| 45 | Macon, Elijah | | 0-0 | 0-0 | 0-0 | 0 | 0 | 0 | 2 | 0 | 0 | - 1 | 0 | 0 | 7 |
| 50 | Konate, Sagaba | | 5-7 | 0-0 | 3-4 | 6 | 2 | 8 | 0 | 13 | - 1 | - 1 | 3 | 0 | 15 |
| | Team | | | | | 1 | 2 | 3 | | | | | | | |
| | Totals | | 33-72 | 7-23 | 9-14 | 20 | 18 | 38 | 18 | 82 | 23 | 9 | 5 | 8 | 200 |
| | FG % 1st Half: 15-34 FG % 1st Half: 3-10 | 30.0% 2 | nd half: 4 | 3-38 47 -13 30 | 8% Ga | me: | 33-72 7-23 | 3 | 5.8% 0.4% | | | | | | Deadbal Rebound |
| | FT % 1st Half: 6-9 | 66.7% 21 | nd half: 3 | 3-5 60. | 0% Ga | me: | 9-14 | 6 | 4.3% | | | | | | 2 |

Officials: Ray Natili, Rick Crawford, Marques Pettigrew Technical fouls: TCU-TEAM. West Virginia-None. Attendance: 12568

Score by periods 1st 2nd Tota
TCII 28 42 70

| ore by periods | 1st | 2nd | Total | | In | Off | 2nd | Fast | |
|---|----------|-----|------------|---------------|----------|-----|--------------------------|-------|----------|
| CU | 28 | 42 | 70 | Points TCU | Paint | T/O | Chance 18 | Break | Benc |
| est Virginia | 39 | 43 | 82 | WVU | 40 44 | 28 | 18 | 6 | 33 21 |
| t FG - TCU OT-00:01, WVU OT-00:0 gest lead - TCU None, WVU by 15 2: U led for 00:00. WVU led for 42:29. G | nd-02:15 | | for 02:22. | | | | 2 times. ged - 0 time | ıs. | |

Recap

Daxter Miles Jr. scored 22 points and Jevon Carter banged in three critical 3s during a key stretch late in the second half to lead seventh-ranked West Virginia to an 82-70 victory over TCU inside the WVU Coliseum.

In a battle of two 12-2 teams both looking to go 2-1 in Big 12 play, the game boiled down to the final 9:47 when West Virginia outscored the Horned Frogs 25-13.

TCU, which trailed by as many as 13 points in the first half, and then again by 11 with 13:12 remaining, used a 15-4 run to tie the game at 57 following a Desmond Bane layup with 9:47 to go.

But Miles answered with a layup and Sagaba Konate followed with a traditional three-point play when he was fouled by Vlad Brodziansky while scoring near the basket. Konate's free throw pushed West Virginia's advantage to 62-57.

Then three minutes later, Carter took control of the game with the Mountaineers leading by just four.

Following a missed jumper by TCU's Alex Robinson, Carter came down on the other end and drilled a 3 from the top of the key. The next time down the floor, following a basket by Bane, Carter drained another. This one put WVU ahead by eight, 71-63.

His third came with 2:52 left to put the Mountaineers ahead by nine, 74:65. Konate followed with another lay in and then a steal by Nathan Adrian led to Miles' 3 from the corner to make it a 15-point game with two minutes to go.

West Virginia (13-2, 2-1) used an 18-9 run over the remaining six minutes by holding the Horned Frogs to just three field goals during that stretch of time.

Overall, TCU committed 18 miscues leading to 28 West Virginia points - a deciding factor in the game.

Esa Ahmad added 16 points on seven-of-11 shooting, while Carter and Konate contributed 13 points each. For Konate, who also grabbed eight rebounds coming off the bench, it was a season high in scoring for him.

Adrian, despite scoring just four points, was also a big contributor in the victory by grabbing a game-high nine rebounds, handing out five assists and making two steals. He played a team-high 34 minutes.

Robinson led TCU with 17 points on three-of-nine shooting. Brodziansky added 14 on five-of-six shooting.

Overall, the Horned Frogs made 46.2 percent from the floor and were 17-of-21 from the free throw line - attempting seven more free throws and making eight more than the Mountaineers (nine-of-14).

An announced crowd of 12,568 watched the game.

Notebook

 WVU improved to 10-0 all-time against TCU, including a 5-0 record against the Horned Frogs in Morgantown.









No. 10/9 West Virginia 89, No. 1/1 Baylor 68

Jan. 10, 2017 • WVU Coliseum Morgantown, W.Va.

Baylor 68 • 15-1/3-1

| | , | | | | | | | | | | | | | | |
|----|--|----------|----------|---------------------|--------|-----|---------------|-----|--------------|-----|-----|----|-----|-----|----------|
| | | | Total | 3-Ptr | | Re | boun | ds | | | | | | | |
| 22 | Player | | FG-FGA | FG-FGA | FT-FTA | Off | Def | Tot | PF | TP | Α | ТО | Blk | Stl | Min |
| 00 | Lual-Acuil Jr., Jo | f | 4-5 | 0-0 | 2-5 | - 4 | 8 | 12 | 1 | 10 | 0 | 4 | 0 | 0 | 28 |
| 05 | Motley, Johnathan | f | 3-10 | 0-0 | 2-4 | 3 | 2 | 5 | 3 | 8 | 2 | 3 | 3 | 0 | 26 |
| 20 | Lecomte, Manu | 9 | 2-6 | 1-4 | 2-2 | 0 | 4 | - 4 | 3 | 7 | 2 | 5 | - 1 | 1 | 29 |
| 24 | Wainright, Ishmail | g | 3-5 | 0-2 | 0-1 | 2 | 3 | 5 | 4 | 6 | 3 | 6 | 0 | 2 | 27 |
| 25 | Freeman, Al | g | 3-9 | 1-4 | 3-3 | 0 | 0 | 0 | 2 | 10 | - 1 | 2 | 0 | 0 | 19 |
| 01 | Mitchell, Wendell | | 3-7 | 1-3 | 0-0 | 0 | - 1 | 1 | 2 | 7 | - 1 | 3 | 0 | 1 | 18 |
| 03 | Lindsey, Jake | | 2-5 | 0-0 | 0-0 | - 1 | - 1 | 2 | 3 | - 4 | 3 | 3 | 0 | 2 | 27 |
| 21 | Omot, Nuni | | 1-3 | 1-1 | 0-0 | 0 | 0 | 0 | 0 | 3 | 0 | 0 | 0 | 0 | 10 |
| 22 | McClure, King | | 0-1 | 0-0 | 1-2 | 0 | 0 | 0 | - 1 | - 1 | 0 | 0 | 0 | 0 | 2 |
| 30 | Davis, Jonathan | | 1-1 | 0-0 | 0-0 | - 1 | 0 | - 1 | 0 | 2 | 0 | 0 | 0 | 0 | 1 |
| 31 | Maston, Terry | | 3-4 | 0-0 | 4-6 | 2 | 1 | 3 | 2 | 10 | 0 | 3 | 0 | 0 | 13 |
| | Team | | | | | 4 | 4 | 8 | | | | | | | |
| | Totals | | 25-56 | 4-14 | 14-23 | 17 | 24 | 41 | 21 | 68 | 12 | 29 | 4 | 6 | 200 |
| | FG % 1st Half: 12-24 FG % 1st Half: 2-7 | | | 3-32 40. 3-7 28. | | | 25-56 4-14 | | 4.6% 8.6% | | | | | | Deadball |
| | ET 9/ 1ct Holf: 6 11 | E4 E9/ 2 | d half 0 | 12 66 | 79/ Co | mo: | 14 22 | | 0.007 | | | | | | 4.2 |

| | | | Total | 3-Ptr | | Re | boun | ds | | | | | | | |
|----|-----------------------|---------|------------|------------------------------|--------|-----|------------------------|-----|----------------------|----|-----|-----|-----|-----|-----------------------------|
| 22 | Player | | FG-FGA | FG-FGA | FT-FTA | Off | Def | Tot | PF | TP | Α | TO | Blk | Stl | Min |
| 11 | Adrian, Nathan | f | 7-10 | 2-4 | 6-9 | - 1 | 5 | 6 | 3 | 22 | 2 | 3 | 0 | 3 | 30 |
| 20 | Watkins, Brandon | f | 5-6 | 0-0 | 1-2 | 2 | 2 | - 4 | 4 | 11 | 0 | 0 | 0 | 0 | 12 |
| 23 | Ahmad, Esa | f | 4-10 | 0-1 | 0-0 | 2 | - 1 | 3 | 2 | 8 | - 1 | 1 | 2 | 3 | 29 |
| 02 | Carter, Jevon | g | 6-13 | 3-7 | 2-4 | - 1 | 2 | 3 | 2 | 17 | 7 | 2 | 0 | 5 | 33 |
| 04 | Miles Jr., Daxter | g | 2-7 | 1-3 | 0-0 | - 1 | 0 | - 1 | 3 | 5 | 3 | 0 | 0 | 1 | 19 |
| 00 | Myers, Teyvon | | 2-4 | 1-2 | 1-3 | 0 | 0 | 0 | 1 | 6 | 2 | 1 | 0 | 0 | 10 |
| 03 | Bolden, James | | 1-1 | 1-1 | 0-0 | 0 | 0 | 0 | 1 | 3 | 0 | 0 | 0 | 0 | 2 |
| 12 | Phillip, Tarik | | 3-8 | 1-2 | 4-4 | - 1 | - 1 | 2 | 1 | 11 | 2 | 2 | 2 | 2 | 22 |
| 13 | Long, James | | 0-0 | 0-0 | 0-0 | 0 | 0 | 0 | 0 | 0 | 0 | 0 | 0 | 0 | 1 |
| 14 | Harler, Chase | | 0-0 | 0-0 | 0-0 | 0 | 0 | 0 | 0 | 0 | 0 | 0 | 0 | 0 | 1 |
| 15 | West, Lamont | | 0-2 | 0-0 | 0-0 | 0 | 0 | 0 | 0 | 0 | - 1 | 1 | 0 | 0 | 9 |
| 21 | Routt, Logan | | 0-0 | 0-0 | 0-0 | 0 | 0 | 0 | 0 | 0 | 0 | 0 | 0 | 0 | 1 |
| 25 | Bender, Maciej | | 0-1 | 0-0 | 0-0 | 0 | 0 | 0 | 0 | 0 | 0 | - 1 | 0 | 0 | 4 |
| 45 | Macon, Elijah | | 3-5 | 0-0 | 0-1 | - 1 | 3 | - 4 | 1 | 6 | - 1 | 0 | 0 | 0 | 16 |
| 50 | Konate, Sagaba | | 0-2 | 0-0 | 0-0 | 0 | 2 | 2 | 2 | 0 | - 1 | - 1 | 2 | 1 | 11 |
| | Team | | | | | 5 | 2 | 7 | | | | | | | |
| | Totals | | 33-69 | 9-20 | 14-23 | 14 | 18 | 32 | 20 | 89 | 20 | 12 | 6 | 15 | 200 |
| 3 | FG % 1st Half: 4-11 3 | 6.4% 2r | nd half: 5 | 33 54. i-9 55. -12 75. | 6% Gar | me: | 33-69 9-20 14-23 | 4 | 7.8% 5.0% 0.9% | | | | | | Deadball Rebounds 5,1 |

| re by periods | 1st | 2nd | Total | | In | Off | 2nd | |
|---------------|-----|-----|-------|--------------|-------------|----------|--------------|--|
| lor | 32 | 36 | 68 | Points BU | Paint 38 | T/O 6 | Chance 17 | |
| est Virginia | 39 | 50 | 89 | WVII | 38 | 29 | 18 | |

Recap

Baylor, which reached No. 1 in both major polls a day earlier for the first time in school history, ran into "Press" Virginia in Morgantown and the 10th-ranked Mountaineers ran away with a surprisingly easy 89-68 victory over the Bears.

It was the second consecutive year West Virginia has knocked off No. 1 at home in January. In 2015-16, it was top-ranked Kansas which succumbed to the Mountaineers, 74-63.

Nathan Adrian scored a career-high 22 points, grabbed six rebounds, made three steals and handed out two assists in a terrific allaround performance. The Morgantown High graduate made seven-of-10 from the field, knocked down a pair of 3s and also hit six-of-nine from the free throw line in one of the best all-around efforts.

Carter, too, stepped up and played wonderfully by scoring 17, handing out seven assists and producing a game-high five steals. Carter hounded Baylor's guards the entire night and was a major reason why the Bears turned the ball over a staggering 29 times.

Eight of the 11 players who got into the game for Baylor had multiple turnovers, including six by forward Ishmail Wainright.

West Virginia (14-2, 3-1) led Baylor (15-1, 3-1) throughout, and the Mountaineers had plenty of chances to extend their lead in the first half. but the Bears stuck around by beating West Virginia on the glass. The rebounding disparity was 12 in the Baylor's favor, and that minimized to some extent the 16 turnovers they committed in the first 20 minutes of

The Mountaineers began the game strong and took an early 11-point lead before Baylor began chipping away, gradually reducing its deficit to four with 2:31 remaining.

In the second half, Baylor scored first on a Wainright layup but Watkins answered with a jumper. Another Watkins jumper pushed the lead to nine and soon it was 13 on a quick 7-0 spurt, capped by a pair of Esa Ahmad layups.

A Watkins dunk made it 57-43, and then a Tarik Phillip jumper with 9:36 remaining gave West Virginia a 15 point advantage. A Miles Jr. follow-up dunk pushed the margin to 21, but he was called for a technical foul for hanging on the rim, giving Baylor free throws at the other end.

West Virginia's biggest lead was 26 points, twice, before Huggins began emptying his bench.

A sellout crowd of 14,632 watched the game.

Notebook

The victory over Baylor is the fifth time in school history West Virginia has defeated No. 1. The other instances were against North Carolina (1957), Duke (1966), UNLV (1983) and Kansas (2016).

Game #17

No. 10/9 West Virginia 74, Texas 72

Jan. 14, 2017 • Erwin Center

Austin Texas West Virginia 74 • 15-2, 4-1

| | | | Total | 3-Ptr | | Re | boun | ds | | | | | | | |
|----|--|---------|----------|--------------------------------|--------|-----|------------------------|-----|----------------------|----|-----|-----|-----|-----|----------------------------|
| == | Player | | FG-FGA | FG-FGA | FT-FTA | Off | Def | Tot | PF | TP | Α | TO | Blk | Stl | Min |
| 11 | Adrian, Nathan | f | 2-3 | 1-1 | 3-4 | 4 | 2 | 6 | 3 | 8 | 0 | 1 | 0 | 0 | 20 |
| 20 | Watkins, Brandon | f | 1-2 | 0-0 | 0-0 | - 1 | 3 | 4 | 1 | 2 | - 1 | 0 | 0 | 0 | 18 |
| 23 | Ahmad, Esa | f | 0-2 | 0-0 | 4-6 | 4 | - 1 | 5 | 2 | 4 | 0 | 5 | 0 | -1 | 15 |
| 02 | Carter, Jevon | 9 | 6-10 | 0-3 | 5-6 | 0 | 4 | 4 | 3 | 17 | 3 | 2 | 0 | - 1 | 35 |
| 04 | Miles Jr., Daxter | 9 | 3-11 | 0-6 | 1-1 | 0 | - 1 | - 1 | 3 | 7 | - 1 | - 1 | 0 | 2 | 21 |
| 00 | Myers, Teyvon | | 4-9 | 1-3 | 7-10 | - 1 | 0 | - 1 | 1 | 16 | 0 | 2 | 0 | 2 | 24 |
| 12 | Phillip, Tarik | | 5-9 | 1-3 | 1-3 | 0 | 4 | 4 | 2 | 12 | 1 | - 1 | 0 | - 1 | 30 |
| 15 | West, Lamont | | 1-2 | 1-2 | 0-0 | 0 | 2 | 2 | 1 | 3 | 0 | 0 | 0 | 0 | 9 |
| 25 | Bender, Maciej | | 1-2 | 0-0 | 0-0 | 0 | 0 | 0 | 0 | 2 | 0 | 0 | 0 | 0 | 3 |
| 45 | Macon, Elijah | | 0-0 | 0-0 | 0-0 | 0 | 0 | 0 | 1 | 0 | 0 | - 1 | 2 | - 1 | -11 |
| 50 | Konate, Sagaba | | 1-2 | 0-0 | 1-2 | 0 | - 1 | - 1 | 4 | 3 | 0 | 2 | - 1 | 0 | 14 |
| | Team | | | | | 0 | - 1 | - 1 | | | | | | | |
| | Totals | | 24-52 | 4-18 | 22-32 | 10 | 19 | 29 | 21 | 74 | 6 | 15 | 3 | 8 | 200 |
| | FG % 1st Half: 14-29 BFG % 1st Half: 4-13 FT % 1st Half: 7-9 | 30.8% 2 | nd half: | 0-23 43. 0-5 0. 5-23 65. | 0% Ga | me: | 24-52 4-18 22-32 | 2 | 6.2% 2.2% 8.8% | | | | | | Deadball ebounds 6,1 |

| l ex | (as /2 • /-10, 1-4 | | | | | | | | | | | | | | | |
|------|---|-------|----|-----------|--------------------------------|--------|-----|------------------------|------|----------------------|----|-----|-----|-----|-----|-----------------------|
| | | | | Total | 3-Ptr | | Re | boun | ds . | | | | | | | |
| 12 | Player | | | FG-FGA | FG-FGA | FT-FTA | Off | Def | Tot | PF | TP | Α | TO | Blk | Stl | Mir |
| 31 | Allen, Jarrett | | f | 6-7 | 0-0 | 7-8 | 2 | 5 | 7 | 3 | 19 | - 1 | - 1 | 2 | 0 | 36 |
| 32 | Cleare, Shaquille | | f | 6-9 | 0-0 | 0-0 | 2 | 2 | 4 | 0 | 12 | -1 | 2 | 1 | 1 | 33 |
| 33 | Young, Jacob | | g | 2-6 | 2-4 | 2-2 | 0 | 2 | 2 | 4 | 8 | 0 | 2 | 0 | 0 | 22 |
| 10 | Davis Jr., Eric | | g | 1-4 | 1-4 | 2-2 | 0 | - 1 | -1 | 4 | 5 | 4 | 5 | 0 | 0 | 35 |
| 12 | Roach Jr., Kerwin | | g | 3-8 | 1-4 | 4-7 | 0 | 6 | 6 | 4 | 11 | 5 | 4 | 0 | 1 | 38 |
| 01 | Jones, Andrew | | | 5-13 | 4-9 | 3-4 | 0 | 3 | 3 | 5 | 17 | 1 | 3 | 0 | 2 | 28 |
| 04 | Banks, James | | | 0-0 | 0-0 | 0-0 | - 1 | - 1 | 2 | 3 | 0 | 0 | 2 | 1 | 0 | 5 |
| 14 | Isom, Mareik | | | 0-1 | 0-1 | 0-0 | 0 | 0 | 0 | 0 | 0 | 0 | 0 | 0 | 0 | 3 |
| | Team | | | | | | - 1 | 2 | 3 | | | | | | | |
| | Totals | | | 23-48 | 8-22 | 18-23 | 6 | 22 | 28 | 23 | 72 | 12 | 19 | 4 | 4 | 200 |
| 3 | FG % 1st Half: 10-22 FG % 1st Half: 4-13 FT % 1st Half: 10-12 | 30.8% | 2n | d half: 4 | 3-26 50. 1-9 44. -11 72. | 4% Gar | me: | 23-48 8-22 18-23 | 3 | 7.9% 6.4% 8.3% | | | | | | Deadba teboun 4 |

| Score by periods | 1st | 2nd | Total |
|------------------|-----|-----|-------|
| West Virginia | 39 | 35 | 74 |
| Texas | 34 | 38 | 72 |

Teyvon Myers scored a career-high 16 points and Jevon Carter added 17 to lead 10th-ranked West Virginia to a 74-72 victory at the Erwin Center in Austin. Texas.

Texas, with leading scorer Tevin Mack, had a six-point lead with 10:40 remaining in the game when Andrew Jones made one of his four 3-point baskets.

Two Myers free throws, and a Tarik Phillip traditional three-point play sliced the Texas lead to one in a matter 35 seconds. Another Phillip basket after he stole the ball from Kerwin Roach Jr. gave West Virginia a 54-53 lead.

Another Jones 3 tied the game at 60 with 6:55 to go but that's when Carter took over. A Carter free throw and then a steal in the open court led to a short jumper and a three-point lead.

Two more Carter free throws, coming after a terrific Sagaba Konate block on Shaquille Cleare's turnaround jumper put West Virginia up by five, 65-60, with 3:52 left.

Another Carter jumper with 2:28 remaining answered Allen's jumper to make it 68-65. Carter scored again with 1:42 left after two Roach Jr. free throws.

A key play came with 43 seconds left when Nathan Adrian, battling a virus, managed to grab Phillip's missed 3 and was fouled by Allen. Adrian hit both free throws to put West Virginia ahead by four.

Two Carter free throws with 22 seconds left gave West Virginia enough room to hold on for a two-point road win.

After trailing for most of the first half, WVU used a 22-13 run over the remaining 7:09 of the half to take a five-point lead at halftime. Phillip contributed 14, giving West Virginia 30 points from its two

guards coming off the bench. That made up for Daxter Miles Jr.'s struggles from the floor. The

junior missed all six of his 3-point field goal tries and finished with

Adrian finished with eight points and six rebounds, but spent a good portion of the first half on the bench with foul trouble Allen led everyone with 19 points on six of seven shooting. Jones

finished with 17 before fouling out with 3:23 remaining. Texas (7-10, 1-4) made eight 3s and shot 47.9 percent from the

floor. The Longhorns committed 19 turnovers, but West Virginia was only able to score 21 points off those turnovers. The Mountaineers were a frigid four of 18 from 3 against primarily

a zone defense.

West Virginia won for the second time in five tries in Austin. The first victory came in 2013, an overtime victory in WVU's first season in the Big 12.

Game #18

Oklahoma 89, No. 7/8 West Virginia 87 OT Jan. 18, 2017 • WVU Coliseum

Morgantown, W.Va. Oklahoma 89 • 8-9/2-4

| | | | | | | _ | | | | | | | | | |
|----|----------------------------|-----|----------|----------|--------|-----|------|-------|----|-------|-----|-----|-------|-----|-------|
| | | | Total | 3-Ptr | | | boun | ds | | | | | | | |
| 22 | Player | F | G-FGA | FG-FGA | FT-FTA | Off | Def | Tot | PF | TP | A | TO | Blk | Stl | Mi |
| 12 | Lattin, Khadeem | f | 4-5 | 0-0 | 0-0 | 2 | 2 | 4 | 5 | 8 | 0 | 0 | 4 | 0 | 2 |
| 21 | Buford, Dante | f | 1-2 | 0-1 | 1-2 | 0 | - 1 | - 1 | 2 | 3 | 0 | - 1 | 0 | 0 | |
| 01 | Odomes, Rashard | 9 | 4-10 | 0-0 | 5-5 | 2 | 2 | 4 | 1 | 13 | 2 | 0 | 1 | 0 | 3 |
| 10 | Woodard, Jordan | 9 | 8-17 | 1-5 | 3-5 | - 1 | 3 | 4 | 2 | 20 | 5 | 5 | 0 | 4 | 3 |
| 20 | McGusty, Kameron | 9 | 7-16 | 3-6 | 0-0 | 0 | 5 | 5 | 3 | 17 | 1 | - 1 | 0 | 0 | 3 |
| 00 | Strong-Moore, Darrion | | 0-2 | 0-2 | 0-0 | 0 | - 1 | - 1 | 0 | 0 | 0 | - 1 | 0 | 0 | |
| 03 | James, Christian | | 1-4 | 0-2 | 0-0 | 0 | 3 | 3 | 2 | 2 | 2 | - 1 | 0 | 0 | - 1 |
| 04 | McNeace, Jamuni | | 6-6 | 0-0 | 2-4 | 3 | 2 | 5 | 3 | 14 | 0 | 0 | 0 | - 1 | - 1 |
| 06 | Freeman, Matt | | 0-0 | 0-0 | 0-0 | 0 | - 1 | - 1 | 1 | 0 | 0 | 0 | 0 | - 1 | |
| 11 | Doolittle, Kristian | | 4-9 | 0-0 | 4-5 | 3 | 4 | 7 | 4 | 12 | 1 | 3 | 0 | - 1 | 3 |
| | Team | | | | | 3 | 3 | 6 | | | | | | | |
| | Totals | Т | 35-71 | 4-16 | 15-21 | 14 | 27 | 41 | 23 | 89 | 11 | 12 | 5 | 7 | 22 |
| | FG % 1st Half: 16-33 48.5% | 2nd | half: 14 | -31 45. | | 5-7 | , | 71.49 | 16 | Game: | 35- | 71 | 49.39 | 6 1 | Deadi |
| | | | | -8 25.0 | | 0-1 | | 0.09 | | Game: | | | 25.09 | | Rebou |
| | FT % 1st Half: 3-4 75.0% | 2nd | half: 10 | I-15 66. | 7% OT: | 2-2 | 2 1 | 00.09 | % | Game: | 15- | 21 | 71.49 | 6 | 2,1 |

| | | | Total | 3-Ptr | | Re | boun | ds | | | | | | | |
|----|-------------------|---|--------|--------|--------|-----|------|-----|----|----|----|----|-----|-----|-----|
| 22 | Player | | FG-FGA | FG-FGA | FT-FTA | Off | Def | Tot | PF | TP | Α | TO | Blk | Stl | Min |
| 11 | Adrian, Nathan | f | 5-10 | 3-6 | 1-2 | 3 | 4 | 7 | 1 | 14 | 2 | 3 | 2 | 0 | 38 |
| 20 | Watkins, Brandon | f | 2-6 | 0-0 | 1-2 | 2 | 4 | 6 | 1 | 5 | 2 | 0 | 1 | 0 | 21 |
| 23 | Ahmad, Esa | f | 3-6 | 0-1 | 0-2 | - 1 | - 1 | 2 | 3 | 6 | 3 | 3 | 1 | 0 | 26 |
| 02 | Carter, Jevon | g | 9-18 | 2-9 | 3-5 | 3 | 8 | 11 | 4 | 23 | 6 | 4 | 0 | 2 | 36 |
| 04 | Miles Jr., Daxter | g | 2-4 | 1-3 | 3-4 | - 1 | - 1 | 2 | 2 | 8 | 2 | 1 | 0 | - 1 | 23 |
| 00 | Myers, Teyvon | | 2-5 | 0-0 | 1-2 | - 1 | 0 | - 1 | 1 | 5 | 2 | 0 | 0 | 0 | 14 |
| 12 | Phillip, Tarik | | 2-8 | 1-3 | 4-6 | 3 | 4 | 7 | 1 | 9 | 0 | 2 | 1 | - 1 | 23 |
| 15 | West, Lamont | | 0-3 | 0-2 | 2-2 | - 1 | - 1 | 2 | 3 | 2 | 0 | 0 | 1 | - 1 | 15 |
| 25 | Bender, Maciej | | 1-3 | 0-1 | 0-0 | 0 | 0 | 0 | 0 | 2 | 0 | 0 | 1 | - 1 | 5 |
| 45 | Macon, Elijah | | 5-7 | 0-0 | 3-4 | 2 | 2 | 4 | 2 | 13 | 0 | 0 | 1 | 0 | 19 |
| 50 | Konate, Sagaba | | 0-1 | 0-0 | 0-0 | 0 | 0 | 0 | 3 | 0 | 0 | 0 | 1 | 0 | 5 |
| | Team | | | | | - 1 | - 1 | 2 | | | | | | | |
| | Totals | | 31-71 | 7-25 | 18-29 | 18 | 26 | 44 | 21 | 87 | 17 | 13 | 9 | 6 | 225 |
| | | | | | | | | | | | | | | | |

FG % 1st Half: 12-37 32.4% 2nd half: 16-27 59.3% OT: 3-7 42.9% Game: 31-71 43.7% Deadball 3FG % 1st Half: 5-18 27.8% 2nd half: 2-5 40.0% OT: 0-0.0% Game: 7-25 28.0% Rebounds FT % 1st Half: 5-5 100.0% 2nd half: 9-15 60.0% OT: 4-0 44.84 Common 1-0.0% Commo

| Score by periods | 1st | 2nd | OT | Total |
|------------------|-----|-----|----|-------|
| Oklahoma | 37 | 40 | 12 | 89 |
| West Virginia | 34 | 43 | 10 | 87 |

Recap

Jordan Woodard's driving layup with 2.5 seconds left in overtime gave Oklahoma an 89-87 come-from-behind victory over seventh-ranked West Virginia at the WVU Coliseum.

Woodard, who led the Sooners with 20 points, missed a free throw with three seconds left that could have won it in regulation. But he sure made up for it in overtime.

With nine minutes remaining it looked like WVU was well on its way to a double-digit victory when Jevon Carter's driving layup gave it a

But then Oklahoma scored nine straight before Carter's basket ended the dry spell with seven minutes to go. A Woodard traditional three-point play a minute later got the OU deficit to three, and eventually Rashard Odomes tied it at 69 with 4:25 left.

But West Virginia rebuilt it to four twice, 73-69 and 75-71, before Woodard took over the game by going right at and then past the Mountaineer defense. His driving basket with 2:10 to go pulled the Sooners to within two, and he tied it with 45 seconds remaining on another dribble-drive to the hoop.

Carter answered at the other end with 21 seconds left to give WVLI a 77-75 lead, but once more, Oklahoma got the ball into Woodard's hands and he got close enough to the rim to get his short baseline jumper to go down. He was fouled by Esa Ahmad while doing so.

Woodard's free throw to win the game bounced off the rim and Adrian's desperation heave sailed out of bounds at the end regulation after Huggins had called timeout to draw up a play in case Woodard made his foul shot.

In overtime, West Virginia got the lead to four, 85-81, but couldn't hold onto it at the free throw line and also couldn't stop Woodard whenever had the hall

West Virginia simply couldn't convert free throws at crunch time, missing five of seven at one point and finished the overtime period just four out of nine. Overall, West Virginia missed 11 out of 29 for 62.1 percent.

With 2:02 left, Daxter Miles Jr. missed one of two; with 1:14 on the clock and West Virginia leading 86-85, Ahmad missed both attempts and then trailing 87-86. Carter rimmed out the first of two. His second one tied the game eight seconds left, but Woodard easily got to the basket to score the game's deciding bucket.

Oklahoma had little difficulty handling West Virginia's pressure, OU turning the ball over just 12 times - one less than WVU's 13.

Notebook

The loss spoiled an outstanding offensive night for Carter, who led West Virginia with a season-high 23 points. Adrian contributed 14 and Elijah Macon came off the bench to score a season-high 13.









Kansas State 79, No. 7/8 West Virginia 75

Jan. 21, 2017 ● Bramlage Coliseum Manhattan. Kansas

West Virginia 75 • 15-4 (4-3)

| | | | Total | 3-Ptr | | Re | boun | ds | | | | | | | |
|----|--|----|-----------|----------------------|--------|-----|---------------|-----|--------------|----|-----|-----|-----|-----|-----------------------------|
| 20 | Player | | FG-FGA | FG-FGA | FT-FTA | Off | Def | Tot | PF | TP | Α | TO | Blk | Stl | Min |
| 11 | Adrian, Nathan | f | 3-6 | 1-4 | 2-2 | 1 | 4 | 5 | 4 | 9 | 3 | 4 | 0 | 2 | 29 |
| 20 | Watkins, Brandon | f | 0-2 | 0-0 | 0-0 | 0 | 0 | 0 | 5 | 0 | 0 | 2 | 0 | 0 | 11 |
| 23 | Ahmad, Esa | f | 1-6 | 0-0 | 1-1 | -1 | - 1 | 2 | 3 | 3 | 2 | 2 | - 1 | 0 | 21 |
| 02 | Carter, Jevon | g | 3-12 | 2-7 | 6-8 | 2 | 8 | 10 | 4 | 14 | - 1 | 2 | 0 | 5 | 35 |
| 04 | Miles Jr., Daxter | g | 4-8 | 1-4 | 2-2 | 3 | 3 | 6 | 1 | 11 | 2 | - 1 | 0 | 0 | 30 |
| 00 | Myers, Teyvon | | 1-2 | 0-0 | 2-2 | 0 | - 1 | 1 | 0 | 4 | - 1 | 4 | 0 | 0 | 9 |
| 03 | Bolden, James | | 0-0 | 0-0 | 0-0 | 0 | 0 | 0 | 1 | 0 | 0 | 0 | 0 | 0 | 1 |
| 12 | Phillip, Tarik | | 7-11 | 3-4 | 3-4 | 2 | - 1 | 3 | 3 | 20 | 1 | 2 | 0 | 0 | 24 |
| 15 | West, Lamont | | 2-3 | 1-2 | 3-3 | -1 | 0 | 1 | 0 | 8 | 1 | 0 | 0 | 0 | 12 |
| 45 | Macon, Elijah | | 0-1 | 0-0 | 2-2 | 2 | - 1 | 3 | 5 | 2 | 0 | 2 | - 1 | 0 | 9 |
| 50 | Konate, Sagaba | | 2-4 | 0-0 | 0-0 | -1 | 3 | 4 | 4 | 4 | 0 | 4 | 0 | 0 | 19 |
| | Team | | | | | 1 | - 1 | 2 | | | | | | | |
| | Totals | | 23-55 | 8-21 | 21-24 | 14 | 23 | 37 | 30 | 75 | 11 | 23 | 2 | 7 | 200 |
| 3 | FG % 1st Half: 12-26 46.2% FG % 1st Half: 5-10 50.0% FT % 1st Half: 9-10 90.0% | 2r | d half: 3 | -29 37.1 -11 27.1 | 3% Gar | me: | 23-55 8-21 | 3 | 1.8% 8.1% | | | | | | Deadball tebounds 1.2 |

Kansas State 79 • 15-4 (4-3)

| | | | Total | 3-Ptr | | Re | boun | ds | | | | | | | |
|-----|--|---------|------------|------------------------------------|--------|-----|------------------------|-----|----------------------|----|-----|-----|-----|-----|-------------------------|
| su. | Player | | FG-FGA | FG-FGA | FT-FTA | Off | Def | Tot | PF | TP | A | TO | Blk | StI | Min |
| 04 | Johnson, D.J. | f | 5-7 | 0-0 | 4-10 | 4 | 4 | 8 | 4 | 14 | - 1 | 0 | 0 | 2 | 31 |
| 32 | Wade, Dean | f | 5-10 | 2-5 | 1-1 | 2 | 3 | 5 | 0 | 13 | 3 | 0 | 0 | 2 | 36 |
| 03 | Stokes, Kamau | g | 4-12 | 1-4 | 6-8 | 0 | 2 | 2 | 3 | 15 | 3 | 3 | 0 | 3 | 36 |
| 05 | Brown, Barry | g | 5-10 | 2-3 | 3-4 | 0 | 2 | 2 | 3 | 15 | 2 | - 1 | 0 | 2 | 29 |
| 25 | Iwundu, Wesley | g | 6-11 | 0-2 | 1-4 | 2 | 7 | 9 | 3 | 13 | 3 | 5 | 0 | 0 | 36 |
| 01 | Ervin II, Carlbe | | 2-4 | 1-2 | 2-2 | 3 | 0 | 3 | 1 | 7 | - 1 | - 1 | 0 | 0 | 14 |
| 10 | Maurice, Isaiah | | 1-1 | 0-0 | 0-0 | 1 | 0 | 1 | 3 | 2 | 0 | - 1 | 0 | 0 | 7 |
| 20 | Sneed, Xavier | | 0-1 | 0-1 | 0-2 | 0 | 0 | 0 | 2 | 0 | - 1 | 2 | 1 | 3 | -11 |
| | Team | | | | | 0 | - 1 | 1 | | | | 3 | | | |
| | Totals | | 28-56 | 6-17 | 17-31 | 12 | 19 | 31 | 19 | 79 | 14 | 16 | 1 | 12 | 200 |
| 3 | FG % 1st Half: 14-30 FG % 1st Half: 3-11 FT % 1st Half: 5-12 | 27.3% 2 | nd half: 3 | I-26 53.1 I-6 50.1 I-19 63.1 | 0% Ga | me: | 28-56 6-17 17-31 | 3 | 0.0% 5.3% 4.8% | | | | | | Deadba ebound 5,1 |

| Score by periods | 1st | 2nd | Total | 1 | In |
|------------------|-----|-----|-------|-----------|----------|
| West Virginia | 38 | 37 | 75 | Points | Pair |
| Kansas State | 36 | 43 | 79 | WVU KS | 28 40 |

All five Kansas State starters scored double figures and the Wildcats overcame a 12-point first half deficit to defeat seventh-ranked West Virginia 79-75 at Bramlage Coliseum in Manhattan, Kansas.

Sophomore point guard Jamau Stokes matched Barry Brown for team scoring honors with 15 points.

D.J. Johnson added 14 while Wesley Iwandu and Dean Wade contributed 13 apiece.

West Virginia, now 15-4, 4-3, was unable to hold on to a doubledigit lead for the second straight game; WVU led Oklahoma by 15 points in the second half before falling, 89-87, in overtime.

"We haven't had that edge and we need to get that edge back," West Virginia coach Bob Huggins said.

The defense once again struggled to get stops in the second half and West Virginia also turned the ball over a season-high 23 times.

Three different players had four turnovers and six had at least two bobbles

After missing its first six shots of the game, West Virginia made seven of its next nine and eventually took a 12-point lead, which it enjoyed on three different occasions in the first half, before K-State scored 10 straight over the remaining 1:13 to reduce the Mountaineers' lead to two at halftime, 38-36.

The Wildcats took control of the game midway through the second half when they led by 11. But West Virginia responded by scoring 12 of the next 13 points over a three-minute span to retake the lead on Tarik Phillip's traditional three-point play with 5:07 left.

The two teams exchanged points before layups by Wesley Iwundu, Jamau Stokes and Iwandu put the Wildcats ahead, 73-68, with 2:18 to go.

Brown managed to take the ball away from Jevon Carter and was fouled by Carter, which led to a free throw to give K-State a six-point margin with 1:49 remaining.

Nathan Adrian's 3 seven seconds later cut it to three, 74-71, but two Brown free throws and a layup gave Kansas State enough room to collect its 15th victory of the year.

Kansas State shot a sizzling 54 percent in the second half, had a 25-15 advantage in points off turnovers and outscored the Mountaineers, 40-28, in the paint.

Phillip came off the bench to lead West Virginia with 20 points. West Virginia shot 41.8 percent for the game, but converted just 44 percent of its field goal attempts inside the 3-point line.

West Virginia had its five-game winning streak against the Wildcats snapped, including its two-game winning streak at Bramlage Coliseum.

Game #20

No. 18/18 West Virginia 85, No. 2/1 Kansas 69

Jan. 24. 2017 • WVU Coliseum

Morgantown, W.Va.

Kansas 69 + 18-2/7-1

| | | | Total | 3-Ptr | | Rel | boun | ds | | | | | | | |
|----|---|----|------------|-----------------------------------|--------|-----|------------------------|-----|----------------------|----|----|-----|-----|-----|---------------------------|
| 22 | Player | | FG-FGA | FG-FGA | FT-FTA | Off | Def | Tot | PF | TP | A | то | Blk | Sti | Min |
| 33 | Lucas, Landen | С | 1-2 | 0-0 | 0-2 | 5 | 5 | 10 | 4 | 2 | 0 | - 1 | 0 | 0 | 24 |
| 00 | Mason III, Frank | g | 6-16 | 3-7 | 0-0 | 2 | 2 | 4 | 3 | 15 | 2 | 3 | 0 | 2 | 39 |
| 04 | Graham, Devonte' | g | 6-10 | 3-7 | 2-3 | 0 | 3 | 3 | 2 | 17 | 3 | 4 | 0 | 0 | 34 |
| 10 | Mykhailiuk, Svi | g | 2-9 | 2-8 | 0-0 | 1 | 3 | 4 | 2 | 6 | 7 | - 1 | 0 | 0 | 34 |
| 11 | Jackson, Josh | g | 7-12 | 4-4 | 4-8 | 1 | 3 | 4 | 5 | 22 | 4 | 3 | 0 | 0 | 34 |
| 02 | Vick, Lagerald | | 2-5 | 1-3 | 0-0 | 0 | - 1 | - 1 | 1 | 5 | 0 | 0 | 0 | - 1 | 15 |
| 15 | Bragg Jr., Carlton | | 1-4 | 0-0 | 0-0 | 0 | - 1 | - 1 | 4 | 2 | 0 | - 1 | - 1 | 0 | 11 |
| 22 | Coleby, Dwight | | 0-0 | 0-0 | 0-0 | 0 | 0 | 0 | 0 | 0 | 0 | 0 | 0 | 0 | 1 |
| 44 | Lightfoot, Mitch | | 0-1 | 0-0 | 0-2 | 1 | 0 | - 1 | 1 | 0 | 0 | 0 | - 1 | 0 | 8 |
| | Team | | | | | 3 | - 1 | 4 | | | | | | | |
| | Totals | | 25-59 | 13-29 | 6-15 | 13 | 19 | 32 | 22 | 69 | 16 | 13 | 2 | 3 | 200 |
| 31 | FG % 1st Half: 13-31 41.9% FG % 1st Half: 7-16 43.8% FT % 1st Half: 2-4 50.0% | 21 | nd half: 6 | 2-28 42.1 -13 46.1 -11 36.4 | 2% Gar | me: | 25-59 13-29 6-15 | 4 | 2.4% 4.8% 0.0% | | | | | | Deadball tebounds 4 |

West Virginia 85 • 16-4/5-3

| | | | Total | 3-Ptr | | Re | boun | ds | | | | | | | |
|----|---------------------|----------|--------|-----------------------|--------|-----|---------------|-----|--------------|----|-----|-----|-----|-----|-------------------|
| 12 | Player | | FG-FGA | FG-FGA | FT-FTA | Off | Def | Tot | PF | TP | A | TO | Blk | Sti | Min |
| 11 | Adrian, Nathan | f | 4-6 | 3-3 | 0-0 | 2 | 3 | 5 | 2 | 11 | 2 | 2 | - 1 | 1 | 29 |
| 23 | Ahmad, Esa | f | 10-17 | 0-1 | 7-9 | 2 | 3 | 5 | 1 | 27 | 2 | 0 | 0 | - 1 | 32 |
| 15 | Macon, Elijah | f | 2-2 | 0-0 | 3-4 | 2 | 3 | 5 | 4 | 7 | - 1 | 2 | - 1 | 0 | 11 |
| 12 | Carter, Jevon | g | 3-8 | 3-7 | 0-0 | 2 | 6 | 8 | 3 | 9 | 9 | - 1 | 0 | 2 | 34 |
| 14 | Miles Jr., Daxter | g | 3-7 | 1-4 | 3-4 | 0 | 2 | 2 | 0 | 10 | 3 | 0 | 0 | - 1 | 25 |
| 0 | Myers, Teyvon | | 0-2 | 0-0 | 0-0 | 0 | - 1 | 1 | 0 | 0 | - 1 | - 1 | 0 | 0 | 4 |
| 2 | Phillip, Tarik | | 3-6 | 0-1 | 4-4 | -1 | 3 | 4 | 3 | 10 | 4 | 0 | 0 | 3 | 24 |
| 5 | West, Lamont | | 1-4 | 1-4 | 0-0 | 0 | - 1 | 1 | 1 | 3 | 0 | 0 | 0 | - 1 | 9 |
| 0 | Watkins, Brandon | | 0-3 | 0-0 | 0-0 | 2 | - 1 | 3 | 1 | 0 | 0 | - 1 | 0 | 0 | 10 |
| 25 | Bender, Maciej | | 0-0 | 0-0 | 0-0 | 0 | 0 | 0 | 1 | 0 | 0 | 0 | 0 | 0 | 2 |
| 0 | Konate, Sagaba | | 3-5 | 0-0 | 2-2 | 2 | 2 | 4 | 2 | 8 | 0 | - 1 | 2 | 0 | 20 |
| | Team | | | | | 0 | - 1 | 1 | | | | | | | |
| | Totals | | 29-60 | 8-20 | 19-23 | 13 | 26 | 39 | 18 | 85 | 22 | 8 | 4 | 9 | 200 |
| 3 | FG % 1st Half: 4-10 | 10.0% 2r | | 3-30 53.3 -10 40.0 | 0% Gar | me: | 29-60 8-20 | 4 | 8.3% 0.0% | | | | | | Deadba Rebouni |

Officials: John Higgins, Michael Stephens, Kipp Kissinger Technical fouls: Kansas-None. West Virginia-None. Attendance: 13694 Jackson (KU) fouled out with 1:09 remaining in the game.

| Score by periods | 1st | 2nd | Total |] | | In | |
|--|-------------|-----|-------|---|-----------|----------|--------|
| Kansas | 35 | 34 | 69 | 1 | Points | Paint | 1 |
| West Virginia | 38 | 47 | 85 |] | KU WVU | 20 34 | |
| Last FG - KU 2nd-00:16, WVU 2: Largest lead - KU by 6 1st-05:49 KU led for 09:54. WVU led for 28 | WVU by 19 2 | | | | | | ore to |

Recap

Esa Ahmad started the night off with an emphatic baseline tomahawk dunk and then continued to throw down dunks in leading the 18th-ranked Mountaineers to a resounding 85-69 victory over Kansas, ranked No. 1 in the Coaches' poll and No. 2 in the .AP poll.

From the outset, Ahmad and his teammates brought the crowd to their feet, particularly the final nine minutes of the game after Kansas briefly retook the lead, 59-58, on a Svi Mykhailiuk 3.

Ahmad came right back with that little curl play around the basket that was so successful all night, scoring once again against Jackson.

Following Ahmad's basket to put West Virginia back ahead, 60-59, Macon contributed one of two from the free throw line and then another freshman, West Virginia's Lamont West, banged in a big 3 from the corner to make it a five-point game with 7:56 remaining.

A Josh Jackson flying tomahawk reduced the lead to three, 64-61, with 7:11 to go before Ahmad answered once more with a pair of free

Two more Macon free throws extended West Virginia's lead to seven, 68-61, and yet another Ahmad close one pushed the lead to

A Landen Lucus dunk - his only two points of the game - stopped the West Virginia spurt momentarily.

But Daxter Miles Jr., with the shot dock winding down to three, got a nifty shot from the baseline to go down, freshman Sagaba Konate followed with a thunderous dunk in transition and then Miles hit the dagger from the corner with 1:57 left.

That put WVU ahead by 12, and everyone in the building could sense the Kansas players waiving the white flag. Free throws by Tarik Phillip and Miles preceded a Jevon Carter 3 with 28 seconds remaining to give West Virginia its biggest lead of the game at 19, 85-66.

Nathan Adrian contributed 11 points, five rebounds, two assists. a block and a steal in 29 minutes of action, while Miles Jr. and Phillip

Devonte' Graham, who burned West Virginia for 27 points in the 2016 Big 12 Championship game, scored 17 on six of 10 shooting.

Frank Mason III, averaging 20.1 points per game heading into the game, scored 15 but managed just six of 16 shooting.

Overall, Kansas shot 42.4 percent from the floor and just 40 percent from the free throw line (6 of 15).

Notebook

- WVU became the first team since Indiana in 2011-12 to beat No. 1 and No. 2 in the same season.
- WVU is the fourth team in AP history to beat an AP No. 1 and AP No. 2 by least 15 points each in a single season.
- It is also the first time Kansas has lost four consecutive games in the same arena since it joined the Big 12 in 1996.

Game #21

No. 18/18 West Virginia 81, Texas A&M 77

Jan. 28, 2017 • WVU Coliseum Morgantown, W.Va. • SEC/Big 12 Challenge

Texas A&M 77 • 11-9/3-5

| | | Total | 3-Ptr | | Re | boun | ds | | | | | | | |
|----|----------------------|--------|---------------------|--------|-----|----------------|-----|--------------|----|-----|-----|-----|-----|-------|
| 22 | Player | FG-FGA | FG-FGA | FT-FTA | Off | Def | Tot | PF | TP | Α | ТО | Blk | Stl | Mit |
| 44 | Williams, Robert f | 3-12 | 0-1 | 2-3 | 4 | 6 | 10 | 2 | 8 | 2 | 0 | 2 | 0 | 32 |
| 10 | Trocha-Morelos, Tonn | 1-7 | 1-4 | 0-0 | - 1 | 4 | 5 | 5 | 3 | - 1 | - 1 | - 1 | 2 | 19 |
| 34 | Davis, Tyler o | 7-10 | 0-0 | 5-6 | 9 | 9 | 18 | 3 | 19 | - 1 | 6 | 4 | 2 | 36 |
| 03 | Gilder, Admon g | 7-16 | 4-9 | 6-8 | 0 | 2 | 2 | 4 | 24 | 6 | 6 | 0 | 2 | 40 |
| 12 | Collins, Chris g | 0-2 | 0-1 | 0-1 | 0 | - 1 | - 1 | 0 | 0 | 4 | 5 | 0 | 0 | 23 |
| 00 | Eubanks, Kobie | 0-0 | 0-0 | 0-0 | 0 | 0 | 0 | 0 | 0 | 0 | 0 | 0 | 0 | 0- |
| 05 | Hampton, JC | 8-9 | 5-6 | 0-0 | 0 | - 1 | - 1 | 3 | 21 | - 1 | - 1 | 0 | 0 | 27 |
| 33 | Carlton, Chase | 0-0 | 0-0 | 0-0 | 0 | - 1 | - 1 | 3 | 0 | 0 | 2 | 0 | 0 | 12 |
| 42 | Miller, Tavario | 1-1 | 0-0 | 0-0 | - 1 | - 1 | 2 | 0 | 2 | 0 | 2 | 0 | 0 | 11 |
| | Team | | | | 0 | - 1 | 1 | | | | | | | |
| | Totals | 27-57 | 10-21 | 13-18 | 15 | 26 | 41 | 20 | 77 | 15 | 23 | 7 | 6 | 200 |
| | | | 5-28 53. -12 58. | | | 27-57 10-21 | | 7.4% 7.6% | | | | | | Deadb |
| | | | 1-13 84 | | | 13-18 | | 2.2% | | | | | | 1 |

West Virginia 81 • 17-4/5-3

| | | | Total | 3-Ptr | | Re | boun | ds | | | | | | | |
|----|---------------------------|-------|------------|--------|--------|-------|-------|-----|------|----|-----|-----|-----|-----|-------|
| 22 | Player | | FG-FGA | FG-FGA | FT-FTA | Off | Def | Tot | PF | TP | Α | TO | Blk | Stl | Mit |
| 11 | Adrian, Nathan | f | 2-8 | 1-4 | 0-1 | 3 | 3 | 6 | 4 | 5 | 4 | 2 | 0 | 2 | 29 |
| 23 | Ahmad, Esa | f | 3-11 | 2-4 | 6-12 | 3 | - 1 | 4 | 2 | 14 | 6 | 3 | 2 | - 1 | 33 |
| 45 | Macon, Elijah | f | 2-4 | 0-0 | 0-2 | 0 | 4 | 4 | -1 | 4 | 2 | - 1 | 0 | 0 | 14 |
| 02 | Carter, Jevon | g | 6-10 | 4-5 | 3-4 | 2 | 7 | 9 | -1 | 19 | 2 | 2 | 0 | 2 | 34 |
| 04 | Miles Jr., Daxter | g | 4-9 | 2-7 | 0-0 | 0 | 0 | 0 | -1 | 10 | 3 | 3 | 0 | 3 | 2 |
| 00 | Myers, Teyvon | | 2-4 | 0-0 | 0-0 | 0 | 0 | 0 | 0 | 4 | - 1 | 2 | 0 | - 1 | 11 |
| 03 | Bolden, James | | 1-1 | 1-1 | 0-0 | 0 | 0 | 0 | 0 | 3 | 0 | 0 | 0 | 0 | |
| 12 | Phillip, Tarik | | 3-7 | 0-2 | 2-3 | - 1 | 0 | - 1 | -1 | 8 | - 1 | 0 | 0 | - 1 | 20 |
| 15 | West, Lamont | | 1-4 | 1-3 | 0-0 | 1 | 0 | - 1 | 0 | 3 | 0 | 0 | 0 | 1 | - 7 |
| 20 | Watkins, Brandon | | 3-4 | 0-0 | 1-1 | 0 | - 1 | - 1 | 0 | 7 | 0 | 1 | 1 | 0 | 13 |
| 25 | Bender, Maciej | | 0-1 | 0-0 | 0-0 | 1 | 0 | - 1 | 0 | 0 | 0 | 0 | 0 | 0 | - 2 |
| 50 | Konate, Sagaba | | 2-2 | 0-0 | 0-0 | 3 | - 1 | 4 | 3 | 4 | 0 | 0 | - 1 | 0 | 15 |
| | Team | | | | | 3 | 2 | 5 | | | | | | | |
| | Totals | | 29-65 | 11-26 | 12-23 | 17 | 19 | 36 | 13 | 81 | 19 | 14 | 4 | 11 | 200 |
| | FG % 1st Half: 18-31 58.1 | 1% 2n | d half: 11 | -34 32 | 4% Ga | me: : | 29-65 | 4 | 4.6% | | | | | | Deadt |

3FG % 1st Half: 7-11 63.6% 2nd half: 4-15 26.7% Game: 11-26 42.3% FT % 1st Half: 2-6 33.3% 2nd half: 10-17 58.8% Game: 12-23 52.2% Officials: Tom O'Neill, Bert Smith, Bret Smith Technical fouls: Texas A&M-None, West Virginia-None,

Inflicance: 12836 ha-Morelos (TAM) fouled out with 0:04.4 remaining in the game

1st 2nd Total 29 48 77 45 36 81

Recap

The issues West Virginia had in recent losses against Oklahoma and Kansas State showed up once again against Texas A&M, but the 18th-ranked Mountaineers were able to overcome them to defeat the Aggies, 81-77, in the opening game of the SEC/Big 12 Challenge.

Poor decision making, defensive lapses and an inability to throw the basketball into the ocean from the free throw line in the second half almost caused a 13-point meltdown in the game's remaining 2:36, but Esa Ahmad finally managed to make two free throws with five seconds left and the Mountaineers leading by just two.

There were many moments when the 12.836 who showed to watch this one thought win No. 17 was in the bag:

- * When the lead was 20 with 19:32 to go in the second half
- * When Jevon Carter's 3 ended the team's long scoreless drought with 8:04 left to put the Mountaineers back up by 11
- * When Carter hit another 3 with 2:36 remaining to make it a
- * When Ahmad got his free throw to go in with 1:09 left to once again get the lead to double digits
- * And, finally, when Elijah Macon dunked the ball with 23 seconds left to make it a two-possession game.

But after Macon's breakaway dunk, Hampton's 3 nine seconds later reduced West Virginia's lead to 79-77 with 14 seconds left.

Ahmad was fouled by Tonny Morelos-Trocha with five seconds showing on the clock and he was able to get both free throws to go in avoiding West Virginia's sixth and seventh misses from the line in the

Overall, the Mountaineers hit 12 of their 23 free throw attempts, but missed seven after the break

WVU's poor free throw shooting almost canceled out the 23 turnovers it caused - most of those coming in the first half, including five from sophomore guard Chris Collins.

Gilder led everyone with 24, Davis finished with 19 points and 18 rebounds while Hampton came off the bench to score 21 - 16 of those coming in the second half.

Carter hit two critical second-half 3s for West Virginia and finished with 19. He also grabbed a team-best nine boards.

Ahmad contributed 14 points - 10 of those coming in the first half while Daxter Miles Jr. added 10.

West Virginia (17-4) tried 26 3-point field goal attempts, hitting 11, while Texas A&M finished the afternoon 10 of 21 from behind the arc.

Notebook

The win gives West Virginia a 12-1 record outside of Big 12 play, and snaps the Mountaineers' six-game losing streak to SEC teams dating back to a victory over Vanderbilt in Puerto Rico in 2011.









No. 7/12 West Virginia 85, Iowa State 72

Jan. 31, 2017 ● Hilton Coliseum

Ames, lowa

West Virginia 85 • 18-4, 6-3 (#7)

| | | | | Total | 3-Ptr | | . Re | boun | ds | | | | | | | |
|-----|----------------------|-------|----|------------|----------|--------|------|-------|-----|------|----|-----|-----|-----|-----|---------|
| su. | Player | | | FG-FGA | FG-FGA | FT-FTA | Off | Def | Tot | PF | TP | Α | TO | Blk | Stl | Min |
| 02 | Carter, Jevon | | ٠ | 2-6 | 0-2 | 0-0 | 0 | 1 | 1 | 3 | 4 | 4 | 3 | 0 | 1 | 36 |
| 04 | Miles Jr., Daxter | | ٠ | 3-10 | 3-6 | 0-0 | 2 | 0 | 2 | 1 | 9 | 3 | - 1 | 0 | 2 | 26 |
| 11 | Adrian, Nathan | | ٠ | 7-10 | 2-3 | 7-8 | 5 | 6 | 11 | 4 | 23 | 0 | 3 | - 1 | -1 | 35 |
| 23 | Ahmad, Esa | | ٠ | 5-10 | 1-2 | 3-3 | 2 | 3 | 5 | 1 | 14 | - 1 | 3 | 0 | - 1 | 29 |
| 45 | Macon, Elijah | | ٠ | 0-2 | 0-0 | 0-0 | 0 | - 1 | 1 | 2 | 0 | 0 | 0 | 0 | 0 | 7 |
| 00 | Myers, Teyvon | | | 3-6 | 0-0 | 2-2 | 0 | 2 | 2 | 0 | 8 | 3 | 2 | 0 | -1 | 16 |
| 03 | Bolden, James | | | 3-4 | 2-3 | 0-0 | 0 | - 1 | - 1 | 0 | 8 | 0 | - 1 | 0 | 0 | 5 |
| 12 | Phillip, Tarik | | | 4-7 | 2-3 | 5-7 | 0 | 3 | 3 | 3 | 15 | 1 | - 1 | 1 | -1 | 19 |
| 14 | Harler, Chase | | | 0-0 | 0-0 | 0-0 | 0 | 0 | 0 | 0 | 0 | 0 | 0 | 0 | 0 | 3 |
| 15 | West, Lamont | | | 0-2 | 0-2 | 0-0 | 0 | - 1 | 1 | 1 | 0 | 0 | 0 | 0 | 0 | 9 |
| 20 | Watkins, Brandon | | | 0-0 | 0-0 | 0-0 | 0 | 0 | 0 | 0 | 0 | 0 | 0 | 0 | 0 | 2 |
| 50 | Konate, Sagaba | | | 2-3 | 0-0 | 0-0 | 1 | 3 | 4 | 1 | 4 | - 1 | 0 | 2 | 0 | 13 |
| | Team | | | | | | 2 | 3 | 5 | | | | _ 1 | | | |
| | Totals | | | 29-60 | 10-21 | 17-20 | 12 | 24 | 36 | 16 | 85 | 13 | 15 | 4 | 7 | 200 |
| | FG % 1st Half: 18-33 | 54.5% | | | -27 40. | | | 29-60 | | 8.3% | | | | | | Deadbal |
| 3 | FG % 1st Half: 6-12 | 50.0% | | | -9 44. | | | 10-21 | | 7.6% | | | | | F | ebound |
| | FT % 1st Half: 2-3 | 66.7% | 2n | d half: 15 | -17 88.3 | 2% Ga | me: | 17-20 | 8 | 5.0% | | | | | | 0 |

Iowa State 72 • 13-8, 5-

| | | | . I Utai | 3-FII | | - Ke | DUUII | us . | | | | | | | |
|----|----------------------|---------|------------|-----------------------------------|--------|------|-------------------------|------|----------------------|----|-----|-----|-----|-----|-----------------------------|
| 20 | Player | | FG-FGA | FG-FGA | FT-FTA | Off | Def | Tot | PF | TP | Α | TO | Blk | StI | Min |
| 05 | Holden, Merrill | | 1-2 | 0-0 | 2-2 | 0 | 1 | 1 | 2 | 4 | 0 | - 1 | - 1 | 0 | 15 |
| 11 | Morris, Monte | | 4-14 | 0-2 | 0-0 | 4 | 3 | 7 | 2 | 8 | 2 | - 1 | 0 | 0 | 35 |
| 15 | Mitrou-Long, Naz | | 4-13 | 2-7 | 0-0 | 1 | 3 | 4 | 5 | 10 | 2 | 5 | 0 | -1 | 33 |
| 21 | Thomas, Matt | | 6-8 | 5-6 | 2-2 | 1 | 6 | 7 | 1 | 19 | - 1 | 0 | 0 | - 1 | 34 |
| 30 | Burton, Deonte | | 4-9 | 0-3 | 3-5 | 1 | 4 | 5 | 4 | 11 | 10 | 5 | - 1 | 3 | 33 |
| 01 | Weiler-Babb, Nick | | 1-2 | 0-1 | 7-8 | 3 | 3 | 6 | 3 | 9 | - 1 | - 1 | 0 | 0 | 27 |
| 04 | Jackson, Donovan | | 3-8 | 3-7 | 2-2 | 1 | 0 | - 1 | 3 | 11 | - 1 | - 1 | 0 | 3 | 19 |
| 10 | Bowie, Darrell | | 0-1 | 0-0 | 0-0 | 0 | 0 | 0 | 0 | 0 | 0 | 0 | 0 | 0 | 1 |
| 33 | Young, Solomon | | 0-1 | 0-0 | 0-0 | -1 | 0 | - 1 | 0 | 0 | 0 | - 1 | 0 | 0 | 3 |
| | Team | | | | | 0 | 1 | -1 | | | | _1 | | | |
| | Totals | | 23-58 | 10-26 | 16-19 | 12 | 21 | 33 | 20 | 72 | 17 | 16 | 2 | 8 | 200 |
| | 3FG % 1st Half: 6-11 | 54.5% 2 | nd half: 4 |)-35 28.0 -15 26.1 -10 80.0 | 7% Ga | me: | 23-58 10-26 16-19 | 3 | 9.7% 8.5% 4.2% | | | | | | Deadball tebounds 2,1 |

Officials: Doug Sirmons, Steve Olson, Ray Natili Technical fouls: West Virginia-None. Iowa State-None Attendance: 14384 Fouled Out: ISU #15 Mitrou-Long @ 1:32

| In OH 2nd Fast | Paint TiO Chance Break Bench | WVU 34 23 14 2 35 | ISU 18 6 9 6 20 |

argest lead - WVU by 16 2nd-01:31, ISU by 2 1st-17:41. VVU led for 35:15. ISU led for 00:26. Game was tied for 03:44

Recap

Nathan Adrian was West Virginia's perfect antidote for "Hilton Magic." The senior scored a career-high 23 points and grabbed 11 rebounds to lead the seventh-ranked Mountaineers to an 85-72 victory over lowa State at Hilton Coliseum.

Adrian made seven of his 10 field goal attempts, including two of three from 3, knocked down seven of eight from the free throw line and his basket right before the first-half buzzer really gave the team a big boost going into the locker room leading by four, 44-40.

In the second half, West Virginia (18-4, 6-3) never trailed as the Mountaineers began taking control of the game at the halfway point.

Adrian grabbed Esa Ahmad's miss and was fouled by Nazareth Mitrou-Long while trying to follow. He made two free throws to put the Mountaineers up six, 56-50, and then his 3-pointer from the corner off a pretty feed from Ahmad got the lead to seven with 10:26 remaining.

Daxter Miles Jr. answered a Morris jumper with a 3 from the corner to expand the lead to nine, $64\cdot55$, and a Teyvon Myers steal led to two free throws and an 11-point advantage.

A Sagaba Konate put back basket and Jevon Carter's driving layup pushed the lead to 15 with 5:42 to go. The widest margin was 16 points with 49 seconds remaining.

West Virginia knocked down its free throws, hitting 17 of 20, including 15 of 17 in the second half.

Tarik Phillip came off the bench to give the Mountaineers a big boost with 15. Ahmad contributed 14 and seldom-used freshman guard Beetle Bolden, who has scored just six points in eight prior Big 12 games, came off the bench and scored eight, including a pair of bankshot 3s. He also made a pretty drive to the basket for two.

Preseason Big 12 player of the year Monte Morris had a tough night with Carter mostly guarding him. Morris made just four of 14 from the floor, missing both 3-point attempts, never got to the free throw line and finished with just eight - eight below his season average.

Matt Thomas led lowa State (13-8, 5-4) with 19, but 13 of those came in the first half. The Cyclones shot just 29 percent from the field in the second half.

The loss was lowa State's second-worst loss of the season. lowa beat the Cyclones by 14 back on December 8.

A crowd of 14,384 watched the game.

Notebook

- West Virginia won for the second year in a row at lowa State. The Mountaineers are now 2-3 in Ames.
- West Virginia's 13-point win at lowa State was lowa State's first double-figure loss in regulation at home since 2010.

Game #23

Oklahoma State 82, No. 7/12 West Virginia 75

Feb. 4, 2017 ● WVU Coliseum Morgantown, W.Va.

Oklahoma State 82 • 15-8/4-6

| | | | Total | 3-Ptr | | Re | boun | ds | | | | | | | |
|----|----------------------------|----|------------|-----------|--------|-----|-------|-----|------|----|-----|-----|-----|-----|----------|
| 22 | Player | | FG-FGA | FG-FGA | FT-FTA | Off | Def | Tot | PF | TP | Α | TO | Blk | Sti | Min |
| 23 | Hammonds, Leyton | f | 0-1 | 0-1 | 0-0 | 0 | 0 | 0 | 3 | 0 | - 1 | 0 | 0 | 0 | 8 |
| 41 | Solomon, Mitchell | f | 2-5 | 0-0 | 1-2 | 2 | 4 | 6 | 2 | 5 | 4 | - 1 | 0 | 0 | 32 |
| 01 | Evans, Jawun | g | 6-7 | 0-0 | 6-7 | 1 | 3 | 4 | 3 | 18 | 5 | 4 | 0 | 2 | 33 |
| 13 | Forte, Phil | g | 2-6 | 1-4 | 8-8 | 0 | 5 | 5 | 0 | 13 | 0 | 4 | 0 | 0 | 34 |
| 30 | Carroll, Jeffrey | g | 7-11 | 3-4 | 3-3 | 0 | - 1 | - 1 | 2 | 20 | 0 | - 1 | 0 | - 1 | 31 |
| 00 | Averette, Brandon | | 1-2 | 1-1 | 2-2 | 0 | 2 | 2 | 1 | 5 | - 1 | 2 | 0 | - 1 | 13 |
| 12 | McGriff, Cameron | | 2-3 | 0-0 | 3-3 | 2 | 0 | 2 | 4 | 7 | 0 | 2 | 0 | 0 | 14 |
| 14 | N'Guessan, Lucas | | 0-0 | 0-0 | 0-0 | 0 | 0 | 0 | 1 | 0 | 0 | - 1 | 0 | 0 | 1 |
| 21 | Waters, Lindy | | 2-2 | 2-2 | 0-0 | 0 | - 1 | - 1 | - 1 | 6 | 0 | - 1 | 0 | 0 | 9 |
| 24 | Dillard, Davon | | 3-3 | 1-1 | 1-2 | 1 | 4 | 5 | 3 | 8 | - 1 | 3 | 0 | 0 | 25 |
| | Team | | | | | 2 | 2 | 4 | | | | | | | |
| | Totals | | 25-40 | 8-13 | 24-27 | 8 | 22 | 30 | 20 | 82 | 12 | 19 | 0 | 4 | 200 |
| | FG % 1st Half: 14-22 63.6% | 2r | d half: 11 | -18 61. | 1% Gai | me: | 25-40 | 6 | 2.5% | | | | | | Deadball |
| | FG % 1st Half: 6-8 75.0% | | | -5 40.0 | | | 8-13 | | 1.5% | | | | | R | ebounds |
| | FT % 1st Half: 6-7 85.7% | 2r | d half: 18 | 3-20 90.0 | 0% Gar | me: | 24-27 | 8 | 8.9% | | | | | | 1 |
| | | | | | | | | | | | | | | | |

West Virginia 75 • 18-5/6-4

| | | | Total | 3-Ptr | | Re | boun | ds | | | | | | | |
|----|---|----------|------------|-----------------------------------|--------|-----|-------------------------|-----|----------------------|----|-----|-----|-----|-----|---------------------------|
| ar | Player | | FG-FGA | FG-FGA | FT-FTA | Off | Def | Tot | PF | TP | Α | TO | Blk | Stl | Min |
| 11 | Adrian, Nathan | f | 2-5 | 2-4 | 3-4 | 1 | 2 | 3 | 0 | 9 | 3 | 0 | 0 | 2 | 37 |
| 23 | Ahmad, Esa | f | 0-3 | 0-2 | 0-0 | 0 | 0 | 0 | - 1 | 0 | - 1 | 2 | - 1 | 0 | 14 |
| 45 | Macon, Elijah | f | 2-2 | 0-0 | 2-2 | 1 | 4 | 5 | 4 | 6 | 0 | 0 | 0 | 0 | 20 |
| 02 | Carter, Jevon | g | 4-10 | 1-5 | 0-0 | 3 | 0 | 3 | 4 | 9 | 2 | 2 | 0 | - 1 | 28 |
| 04 | Miles Jr., Daxter | g | 2-6 | 0-4 | 0-1 | 0 | 0 | 0 | 0 | 4 | - 1 | 2 | 0 | 1 | 17 |
| 00 | Myers, Teyvon | | 2-4 | 0-2 | 0-0 | 0 | 0 | 0 | 1 | 4 | 3 | 0 | 0 | 0 | 11 |
| 03 | Bolden, James | | 0-0 | 0-0 | 0-0 | 0 | 0 | 0 | 1 | 0 | - 1 | 0 | 0 | 0 | 3 |
| 12 | Phillip, Tarik | | 5-8 | 3-4 | 2-2 | 0 | - 1 | - 1 | 2 | 15 | 5 | 2 | 0 | - 1 | 23 |
| 15 | West, Lamont | | 6-12 | 6-12 | 3-4 | 0 | 0 | 0 | 4 | 21 | - 1 | - 1 | 1 | 0 | 27 |
| 20 | Watkins, Brandon | | 2-3 | 0-0 | 1-2 | 0 | - 1 | - 1 | 3 | 5 | 0 | 0 | 0 | 0 | 16 |
| 50 | Konate, Sagaba | | 1-1 | 0-0 | 0-0 | 0 | 0 | 0 | 3 | 2 | 0 | 0 | 0 | 0 | 4 |
| | Team | | | | | 2 | _ 1 | 3 | - 1 | | | | | | |
| | Totals | | 26-54 | 12-33 | 11-15 | 7 | 9 | 16 | 24 | 75 | 17 | 9 | 2 | 5 | 200 |
| 3 | FG % 1st Half: 16-26 FG % 1st Half: 6-13 FT % 1st Half: 6-7 | 46.2% 21 | nd half: 6 | 0-28 35.1 -20 30.1 i-8 62.1 | 0% Gai | me: | 26-54 12-33 11-15 | 3 | 8.1% 6.4% 3.3% | | | | | | Deadball tebounds 3 |

Officials: Paul Janssen, Kipp Kissinger, Jeb Hartness Technical fouls: Oklahoma State-None. West Virginia-TEAM

| Score by periods | 1st | 2nd | Total |
|------------------|-----|-----|-------|
| Oklahoma State | 40 | 42 | 82 |
| West Virginia | 44 | 31 | 75 |

Last FG - OSU 2nd-03:08, WVU 2nd-01:25.
Largest lead - OSU by 11 1st-15:58, WVU by 6 2nd-16:35.
OSU led for 20:29, WVI led for 13:39, Game, was field for 05:3

Recap

Oklahoma State shot a torrid 62.5 percent from the floor to knock off seventh-ranked West Virginia 82-75 at the WVU Coliseum.

After leading by four at halftime, 44-40, the tide began to turn for the Mountaineers midway through the second half when they settled for 3s against Oklahoma State's pack-line defense and the Cowboys were making them pay on the other end.

Then, $\bar{\text{D}}$ avon Dillard's soaring dunk gave the Cowboys a 61-57 lead with 8:44 remaining.

A key sequence came with 5:30 left and the game tied at 64. Jevon Carter stole the basketball underneath Oklahoma State's basket and fed it to freshman forward Lamont West, who took off from the foul line toward the basket.

West was called for an offensive foul and Bob Huggins, reacting to the play, slipped and fell in front of the bench. A technical foul was issued on the West Virginia coach, sending Phil Forte to the line where he made both free throws.

The four-point swing in momentum was accentuated four minutes later when Lindy Waters got a 3 to go down from the wing to make it, 74:69. Oklahoma State.

Two Juwan Evans free throws pushed the Cowboy margin to seven with 2:31 left

Two quick scoring bursts, a Tarik Phillip 3 and then a Brandon Watkins dunk, made it a two-point game when Carter was called for a foul on Evans near the sideline. Evans made it a two-possession game when he hit two more free throws with 1:14 showing on the clock.

Despite its torrid shooting, Oklahoma State (I5-8, 4-6) won this game from the free throw line, hitting 24 of 27, and on the defensive end of the floor by forcing the Mountaineers to shoot mostly 3s - 20 out of the 28 second-half shots they took came from behind the arc.

WVU made 12 of them for the game (out of 33) - a dramatic departure from the first game back on December 30 when it scored a 17-point victory over the Cowboys in Stillwater.

Jeffrey Carroll led Oklahoma State with 20 points, including 13 of the team's first 15 points to start the game.

Evans finished with 18 and Forte contributed 13

Lamont West scored a career-high 21, 15 of those coming in the first half on five 3s, while Phillip added 15.

West Virginia did not have a starter reach double figures.

A sell-out crowd of 14,225 watched the home team get beat on the glass, 30-16.

Notebook

 West Virginia's 16 rebounds marked the second-lowest rebounding total in a game in school history.

Game #24

No. 13/14 West Virginia 61, Oklahoma 50 Feb. 8, 2017 • Lloyd Noble Center Norman. Okla.

West Virginia 61 • 19-5. 7-4

| | ot viigiiia o 1 10 0, 1 | | Total | 3-Ptr | | Re | boun | ds | | | | | | | |
|----|-------------------------|--------|---------|---------------------------------|--------|-----|------------------------|-----|----------------------|----|----|-----|-----|-----|---------------|
| 22 | Player | | FG-FGA | FG-FGA | FT-FTA | Off | Def | Tot | PF | TP | A | то | Blk | Stl | M |
| 11 | Adrian, Nathan | f | 5-8 | 2-3 | 1-2 | 2 | 5 | 7 | 3 | 13 | 2 | 1 | 0 | 1 | 3 |
| 23 | Ahmad, Esa | f | 2-6 | 1-1 | 4-6 | 0 | 3 | 3 | 1 | 9 | 1 | 2 | 2 | - 1 | 2 |
| 45 | Macon, Elijah | f | 2-4 | 0-0 | 0-0 | - 1 | 2 | 3 | 2 | 4 | 0 | - 1 | 0 | 0 | - 1 |
| 02 | Carter, Jevon | g | 2-7 | 2-4 | 1-2 | 0 | 2 | 2 | 2 | 7 | 2 | 3 | 0 | 4 | 3 |
| 12 | Phillip, Tarik | g | 1-8 | 0-3 | 2-2 | 0 | 2 | 2 | 2 | 4 | 3 | - 1 | - 1 | 4 | 2 |
| 00 | Myers, Teyvon | | 0-3 | 0-0 | 0-0 | 0 | 2 | 2 | 0 | 0 | 2 | - 1 | 0 | 0 | 1 |
| 03 | Bolden, James | | 6-11 | 3-6 | 2-2 | - 1 | - 1 | 2 | 3 | 17 | 1 | - 1 | 0 | - 1 | 1 |
| 15 | West, Lamont | | 1-3 | 1-2 | 0-0 | 1 | - 1 | 2 | 1 | 3 | 0 | - 1 | 0 | 0 | - 1 |
| 20 | Watkins, Brandon | | 1-3 | 0-0 | 0-0 | 0 | 2 | 2 | 0 | 2 | 0 | 0 | 0 | 0 | |
| 25 | Bender, Maciej | | 0-0 | 0-0 | 0-0 | 0 | 0 | 0 | 2 | 0 | 0 | 0 | 0 | 0 | |
| 50 | Konate, Sagaba | | 0-1 | 0-0 | 2-2 | 3 | - 1 | 4 | 1 | 2 | 1 | 2 | 5 | - 1 | - 2 |
| | Team | | | | | 2 | - 1 | 3 | | | | 1 | | | |
| | Totals | | 20-54 | 9-19 | 12-16 | 10 | 22 | 32 | 17 | 61 | 12 | 14 | 8 | 12 | 20 |
| 38 | FG % 1st Half: 5-12 41 | .7% 2n | d half: | 0-25 40. 1-7 57. 0-12 83. | 1% Gar | me: | 20-54 9-19 12-16 | 4 | 7.0% 7.4% 5.0% | | | | | | Deac tebor |

| OF | danoma 50 • 8-15, 2-9 | | | | | | | | | | | | | | |
|----|--|----|------------|-------------------------------|--------|-----|------------------------|-----|----------------------|----|-----|-----|-----|-----|---------------------------|
| | | | Total | 3-Ptr | | Re | boun | ds | | | | | | | |
| pp | Player | | FG-FGA | FG-FGA | FT-FTA | Off | Def | Tot | PF | TP | Α | TO | Blk | Stl | Min |
| 11 | Doolittle, Kristian | f | 2-9 | 1-2 | 3-4 | 2 | 4 | 6 | 0 | 8 | - 1 | 3 | 2 | 0 | 32 |
| 12 | Lattin, Khadeem | f | 2-2 | 0-0 | 5-8 | 5 | 9 | 14 | 3 | 9 | 0 | - 1 | 2 | - 1 | 32 |
| 01 | Odomes, Rashard | g | 1-3 | 0-0 | 0-0 | 0 | 3 | 3 | 2 | 2 | - 1 | 2 | 0 | 2 | 19 |
| 10 | Woodard, Jordan | g | 2-11 | 0-5 | 2-2 | 0 | - 1 | - 1 | 2 | 6 | - 1 | 5 | 0 | 3 | 34 |
| 20 | McGusty, Kameron | g | 4-11 | 2-4 | 1-1 | 2 | - 1 | 3 | - 1 | 11 | - 1 | 5 | 0 | 0 | 32 |
| 00 | Strong-Moore, Darrion | | 0-0 | 0-0 | 0-0 | 0 | 2 | 2 | 0 | 0 | 0 | 0 | 0 | 0 | 2 |
| 03 | James, Christian | | 1-3 | 1-1 | 0-0 | 0 | - 1 | - 1 | 2 | 3 | 0 | 3 | 0 | 0 | 9 |
| 04 | McNeace, Jamuni | | 0-1 | 0-0 | 0-0 | - 1 | 0 | - 1 | -1 | 0 | 0 | 0 | - 1 | 0 | 8 |
| 06 | Freeman, Matt | | 0-1 | 0-0 | 0-0 | 0 | - 1 | - 1 | 1 | 0 | 0 | 0 | - 1 | 1 | 3 |
| 13 | Shepherd, Jordan | | 4-7 | 2-2 | 1-2 | 0 | - 1 | - 1 | 3 | 11 | 3 | 0 | - 1 | 1 | 24 |
| 21 | Buford, Dante | | 0-0 | 0-0 | 0-0 | 0 | 0 | 0 | 2 | 0 | 0 | - 1 | 0 | 0 | 5 |
| | Team | | | | | 2 | 2 | 4 | | | | 3 | | | |
| | Totals | | 16-48 | 6-14 | 12-17 | 12 | 25 | 37 | 17 | 50 | 7 | 23 | 7 | 8 | 200 |
| | FG % 1st Half: 8-27 29.6% 3FG % 1st Half: 4-9 44.4% FT % 1st Half: 5-7 71.4% | 2r | nd half: 2 | -21 38. !-5 40. -10 70. | 0% Ga | ne: | 16-48 6-14 12-17 | 4 | 3.3% 2.9% 0.6% | | | | | | Deadball tebounds 3 |

Officials: John Higgins, Rick Crawford, Chance Moore Technical fouls: West Virginia-None. Oklahoma-None.

Attendance: 8608

| Score by periods | 1st | 2nd | Total |
|------------------|-----|-----|-------|
| West Virginia | 27 | 34 | 61 |
| Oklahoma | 25 | 25 | 50 |

Largest lead - WVU by 13 2nd-06:40, OU by 9 1st-16:21. WVU led for 20:55. OU led for 16:40. Game was tied for 02:25.

Recap

Freshman James "Beetle" Bolden scored a career-high 17 points · 15 of those coming in the first half · to lead 13th-ranked West Virginia to a 61-50 victory over struggling Oklahoma at the Lloyd Noble Center in Norman. Oklahoma.

Bolden scored more than half of West Virginia's first half points, including seven in a row at one point when Oklahoma jumped out to an early 11-2 lead.

A Nathan Adrian 3 briefly gave the Mountaineers their first lead of the game, 20-19, a Lamont West 3 gave West Virginia its second lead at 25-23 and then Bolden finished the half with a driving layup ahead of the horn to give WVU a 27-25 advantage.

The second half began like a siege with neither team able to get any points until Tarik Phillip finally ended the drought with a short jumper in the lane after nearly four minutes came off the dock.

West Virginia began to take control of the game at the midway point of the second half. Bolden hit two free throws - his only two points of the second half, Adrian followed with a drive to the basket and Esa Ahmad added a jumper to give the Mountaineers an eight-point

The lead swelled to 10 after another Adrian layup and grew to 13 when Jevon Carter got a 3 to go down with 6:40 remaining.

OU answered with a five-point play. Jordan Shephard made a 3 and West Virginia's Sagaba Konate was called for a foul away from the ball, sending Khadeem Lattin to the line, where he made both free

But from there, Oklahoma could only manage to reduce its deficit to six twice for the remainder of the game.

While Bolden gave West Virginia a big offensive lift in the first half. Konate was the difference in the second half on the defensive end.

The freshman swatted away a season-high five shots and also grabbed four rebounds and scored two points on a pair of late free throws

Oklahoma, which scored 48 points in the paint in the overtime victory in Morgantown back on January 18, only scored 18 close to the basket, mainly because of Konate's presence.

The only Sooner player to reach double figures was guard Kameron McGusty with 11. Oklahoma turned the ball over 23 times and shot just 33 percent for the game.

The Mountaineers didn't shoot it well either, hitting 20 of 54 for 37 percent. At the end of the first half, Bolden made six of 10 while the rest of the team was only four of 19.

Notebook

 The victory, before a crowd estimated at less than 5,000, was West Virginia's first-eyer in Norman.







No. 13/14 West Virginia 85, Kansas State 66

Feb. 11, 2017 • WVU Coliseum

Morgantown, W.Va. Kansas State 66 • 16-9/5-7

| | | | Total | 3-Ptr | | Rei | boun | ds | | | | | | | |
|----|--|---|--------|----------------------|--------|-----|---------------|-----|--------------|----|----|-----|-----|-----|--------|
| 22 | Player | | FG-FGA | FG-FGA | FT-FTA | Off | Def | Tot | PF | TP | Α | то | Blk | Stl | Min |
| 20 | Sneed, Xavier | f | 4-8 | 2-5 | 0-0 | - 1 | 0 | 1 | 4 | 10 | 1 | 2 | 0 | 0 | 20 |
| 25 | Iwundu, Wesley | f | 4-7 | 2-2 | 4-5 | -1 | 7 | 8 | 3 | 14 | 0 | 6 | 0 | 3 | 29 |
| 32 | Wade, Dean | f | 1-6 | 0-2 | 3-4 | 2 | 6 | 8 | 2 | 5 | 2 | - 1 | 0 | 0 | 33 |
| 03 | Stokes, Kamau | g | 1-6 | 0-3 | 10-12 | 0 | 2 | 2 | 4 | 12 | 1 | 4 | 0 | 0 | 26 |
| 05 | Brown, Barry | g | 0-5 | 0-2 | 10-16 | 0 | 4 | 4 | 3 | 10 | 3 | 3 | 0 | 5 | 33 |
| 01 | Ervin II, Carlbe | | 0-1 | 0-1 | 0-0 | 0 | 0 | 0 | 3 | 0 | 0 | 2 | 0 | 0 | 10 |
| 10 | Maurice, Isaiah | | 1-2 | 0-0 | 0-0 | 0 | - 1 | - 1 | 2 | 2 | 0 | - 1 | 0 | 0 | 6 |
| 11 | Patrick, Brian | | 4-4 | 3-3 | 0-0 | 0 | 0 | 0 | 0 | 11 | 1 | 0 | 0 | - 1 | 18 |
| 12 | Schoen, Mason | | 0-1 | 0-0 | 0-0 | 0 | 0 | 0 | 0 | 0 | 0 | 0 | 0 | 0 | 2 |
| 13 | Winter, Zach | | 0-1 | 0-1 | 0-0 | 0 | 0 | 0 | 0 | 0 | 2 | 0 | 0 | 0 | 2 2 |
| 24 | McAtee, Pierson | | 0-0 | 0-0 | 0-0 | 0 | 0 | 0 | 0 | 0 | 0 | 0 | 0 | 0 | 2 |
| 35 | Budke, Austin | | 1-5 | 0-2 | 0-3 | - 1 | - 1 | 2 | 2 | 2 | 0 | 0 | 0 | 0 | 17 |
| 45 | Kinnamon, Kade | | 0-0 | 0-0 | 0-0 | 0 | 0 | 0 | 1 | 0 | 0 | 0 | 0 | 0 | 2 |
| | Team | | | | | 0 | 0 | 0 | | | | | | | |
| | Totals | | 16-46 | 7-21 | 27-40 | 5 | 21 | 26 | 24 | 66 | 10 | 19 | 0 | 9 | 200 |
| | FG % 1st Half: 9-26 FG % 1st Half: 4-12 | | | -20 35.0 3-9 33.0 | | | 16-46 7-21 | | 4.8% 3.3% | | | | | | Deadba |
| | FT % 1st Half: 12-18 | | | 5-22 68. | | | 27-40 | | 7.5% | | | | | | 4 |

West Virginia 85 • 20-5/8-4

| | | | Total | 3-Ptr | | Re | boun | ds | | | | | | | |
|----|---|----|------------|------------------------------------|--------|-----|------------------------|-----|----------------------|----|----|-----|-----|-----|---------------------------|
| 22 | Player | | FG-FGA | FG-FGA | FT-FTA | Off | Def | Tot | PF | TP | Α | TO | Blk | Stl | Min |
| 11 | Adrian, Nathan | f | 3-5 | 0-1 | 1-3 | 0 | 5 | 5 | 4 | 7 | 0 | 2 | 0 | - 1 | 19 |
| 23 | Ahmad, Esa | f | 5-6 | 0-0 | 1-1 | 0 | 1 | - 1 | 3 | 11 | 3 | 3 | - 1 | 0 | 19 |
| 45 | Macon, Elijah | f | 3-4 | 0-0 | 2-2 | - 1 | 2 | 3 | 4 | 8 | 0 | - 1 | 0 | 0 | 16 |
| 02 | Carter, Jevon | g | 6-11 | 2-4 | 5-5 | 1 | 8 | 9 | 2 | 19 | 2 | 4 | 0 | 2 | 31 |
| 12 | Phillip, Tarik | g | 2-12 | 0-1 | 3-4 | 3 | 1 | 4 | 3 | 7 | 6 | 4 | 0 | 2 | 33 |
| 00 | Myers, Teyvon | | 2-6 | 0-0 | 0-0 | 1 | 3 | 4 | 1 | 4 | 3 | 2 | 0 | 0 | 11 |
| 03 | Bolden, James | | 3-5 | 2-2 | 1-2 | 0 | 2 | 2 | 0 | 9 | 0 | 0 | 0 | 0 | 8 |
| 04 | Miles Jr., Daxter | | 0-2 | 0-2 | 2-2 | 0 | - 1 | - 1 | 3 | 2 | 0 | 0 | 0 | - 1 | 12 |
| 13 | Long, James | | 0-0 | 0-0 | 0-0 | 0 | 0 | 0 | 0 | 0 | 0 | 0 | 0 | 0 | 2 |
| 14 | Harler, Chase | | 0-1 | 0-1 | 0-0 | 0 | 0 | 0 | 0 | 0 | 0 | 0 | 0 | 0 | 2 |
| 15 | West, Lamont | | 3-5 | 0-1 | 0-0 | 2 | 7 | 9 | 3 | 6 | 0 | 0 | 0 | 0 | 19 |
| 20 | Watkins, Brandon | | 2-3 | 0-0 | 0-0 | 2 | - 1 | 3 | 2 | 4 | 0 | 0 | 0 | 0 | 9 |
| 21 | Routt, Logan | | 1-1 | 0-0 | 0-0 | 1 | 0 | - 1 | 0 | 2 | 0 | 0 | 0 | 0 | 2 |
| 25 | Bender, Maciej | | 0-0 | 0-0 | 0-0 | 0 | - 1 | - 1 | 1 | 0 | 0 | 0 | 0 | 0 | 4 |
| 50 | Konate, Sagaba | | 2-3 | 0-0 | 2-2 | 2 | 2 | 4 | 3 | 6 | 1 | - 1 | 1 | 0 | 13 |
| | Team | | | | | 0 | 0 | 0 | 1 | | | - 1 | | | |
| | Totals | | 32-64 | 4-12 | 17-21 | 13 | 34 | 47 | 30 | 85 | 15 | 18 | 2 | 6 | 200 |
| 3 | FG % 1st Half: 12-30 40.0% FG % 1st Half: 2-7 28.6% FT % 1st Half: 8-10 80.0% | 2r | nd half: 2 | 1-34 58.0 1-5 40.0 1-11 81.0 | 0% Ga | me: | 32-64 4-12 17-21 | 3 | 0.0% 3.3% 1.0% | | | | | | Deadball tebounds 2 |

Officials: Don Daily, James Breeding, Kerby Sitton Technical fouls: Kansas State-None. West Virginia-Macon, Elijah; TEAM.

| y periods | 1st | 2nd | Total | | In | Off | - 1 |
|---------------|-----|-----|-------|-----------|----------|---------|------|
| nsas State | 34 | 32 | 66 | Points | Paint | T/O | Chan |
| Vest Virginia | 34 | 51 | 85 | KS WVU | 18 50 | 9 25 | 15 |

Recap

Jevon Carter scored 19 points to lead 13th-ranked West Virginia to an 85-66, foul-marred Big 12 victory over Kansas State.

The 14,074 saw a combined 54 fouls called on both teams, including two technicals issued to West Virginia.

K-State attempted 40 free throws but converted just 27 - several misses coming in one-and-one situations.

West Virginia was able to make up some of that by hitting 17 out of the 21 free throws it attempted.

K-State missed them from the floor, too, shooting 34.8 percent overall and enduring a five-minute field goal drought midway through the second half when West Virginia was finally able to take control of the game.

Leading by seven, 51-44, the Mountaineers got three consecutive layups from Lamont West, Elijah Macon and Teyvon Myers to build their lead to 13.

Another drive to the basket, this one by Tarik Phillip, gave West Virginia a 16-point advantage with 4:48 remaining.

The lead swelled to 19, and then finally to 22 when both benches emptied.

Kansas State, playing without starting center D.J. Johnson, who sprained his ankle, jumped out to an early eight-point lead, and then overcame West Virginia's eight-point advantage to tie the game at halftime 34-34

Neither team shot the ball particularly well in the first half, but the Wildcats did get four 3s to go down and converted four more free throws than the Mountaineers did

However, K-State continued to shoot poorly in the second half while West Virginia found its shooting touch by spreading the floor and taking the basketball to the rim. The Mountaineers made 20 of 34 in the second half for 58.8 percent, mostly on drives to the basket or follow-up makes

WVU had a 21-rebound advantage on the glass, including 13 offensive boards, with Johnson sitting on the bench watching the game in street clothes. Freshman Lamont West and Carter led the way with nine rebounds each for West Virginia.

Esa Ahmad was the only other WVU player to reach double figures in points with 11.

Wesley Iwundu led Kansas State with 14. He also turned the ball over six times.

Notebook

West Virginia recorded its 31st 20-win season in school history. Bob Huggins now has 28 20-win seasons in 35 years as a head coach.

Game #26

No. 3/3 Kansas 84, No. 9/12 West Virginia 80 OT

Feb. 13, 2017 ● Allen Fieldhouse

Lawrence, Kansas

West Virginia 80 • 20-6, 8-5 Big 12

| 11 | Player Adrian, Nathan | | | | | | | | | | | | | | |
|----|--------------------------|---|--------|---------------------|--------|-----|-----|-------|-----|-------|-------------|-----|-------|-----|----------------------|
| 11 | Addison Mathema | | FG-FGA | FG-FGA | FT-FTA | Off | Def | Tot | PF | TP | Α | TO | Blk | Stl | Min |
| | Adrian, Nathan | f | 3-10 | 2-5 | 2-2 | 1 | 6 | 7 | - 1 | 10 | 6 | 3 | 0 | 2 | 39 |
| 23 | Ahmad, Esa | f | 6-11 | 1-2 | 7-7 | 2 | 5 | 7 | 5 | 20 | - 1 | 3 | 0 | 0 | 32 |
| 45 | Macon, Elijah | f | 4-5 | 0-0 | 0-0 | 2 | 6 | 8 | 3 | 8 | 0 | 4 | - 1 | 0 | 21 |
| 02 | Carter, Jevon | 9 | 3-6 | 2-2 | 3-4 | 0 | 5 | 5 | 4 | 11 | - 1 | 2 | 0 | 3 | 32 |
| 12 | Phillip, Tarik | 9 | 5-10 | 1-2 | 7-9 | - 1 | 2 | 3 | 5 | 18 | 2 | 3 | 0 | 6 | 21 |
| 00 | Myers, Teyvon | | 1-2 | 1-1 | 0-2 | - 1 | 0 | - 1 | - 1 | 3 | 0 | 0 | 0 | 0 | 6 |
| 03 | Bolden, James | | 1-5 | 1-4 | 1-2 | - 1 | - 1 | 2 | - 1 | 4 | 2 | 0 | 0 | 0 | 14 |
| 04 | Miles Jr., Daxter | | 2-5 | 0-2 | 0-2 | - 1 | 2 | 3 | 3 | 4 | 0 | - 1 | 0 | 0 | 24 |
| 15 | West, Lamont | | 0-4 | 0-3 | 0-0 | - 1 | 0 | - 1 | 4 | 0 | 0 | 0 | 0 | 0 | 16 |
| 20 | Watkins, Brandon | | 0-1 | 0-0 | 0-0 | 0 | - 1 | - 1 | 2 | 0 | 0 | 2 | - 1 | 0 | 7 |
| 50 | Konate, Sagaba | | 1-4 | 0-0 | 0-1 | 2 | 2 | 4 | 2 | 2 | 0 | 0 | - 1 | 0 | 13 |
| | Team | | | | | 0 | 2 | 2 | | | | 3 | | | |
| | Totals | | 26-63 | 8-21 | 20-29 | 12 | 32 | 44 | 31 | 80 | 12 | 21 | 3 | 11 | 225 |
| | | | | -21 38. 2-7 28.0 | | 3-1 | | 30.09 | | Game: | 26-l 8-2 | | 41.39 | | Deadball Rebounds |

Kansas 84 • 23-3.11-2 Big 12

| | | | Total | 3-Ptr | | Re | boun | ds | | | | | | | |
|----|---|---|--------|---------|--------|------------|------|-------|-----|-------|------|-----|-------|-----|--------------------|
| | Player | | FG-FGA | FG-FGA | FT-FTA | Off | Def | Tot | PF | TP | Α | ТО | Blk | Stl | Min |
| 33 | Lucas, Landen | С | 3-6 | 0-0 | 2-7 | 5 | 8 | 13 | 4 | 8 | 0 | 1 | 2 | 2 | 32 |
| 00 | Mason III, Frank | g | 3-13 | 2-6 | 16-18 | 0 | 4 | 4 | 3 | 24 | 5 | 3 | 0 | - 1 | 43 |
| 04 | Graham, Devonte' | g | 5-14 | 5-12 | 3-4 | 0 | 2 | 2 | - 1 | 18 | - 1 | 2 | - 1 | 2 | 42 |
| 10 | Mykhailiuk, Svi | g | 1-4 | 0-2 | 2-2 | 0 | 3 | 3 | 5 | 4 | - 1 | 2 | 0 | 0 | 21 |
| 11 | Jackson, Josh | g | 4-13 | 0-2 | 6-8 | 4 | 7 | 11 | 3 | 14 | 3 | 6 | 0 | 5 | 41 |
| 02 | Vick, Lagerald | | 4-8 | 2-4 | 4-5 | 0 | 2 | 2 | 5 | 14 | 2 | - 1 | 0 | - 1 | 18 |
| 15 | Bragg Jr., Carlton | | 0-1 | 0-0 | 0-0 | - 1 | 0 | - 1 | 5 | 0 | 0 | 0 | 0 | 0 | 18 |
| 22 | Coleby, Dwight | | 1-1 | 0-0 | 0-0 | - 1 | 0 | - 1 | 0 | 2 | 0 | 0 | 0 | 0 | 2 |
| 14 | Lightfoot, Mitch | | 0-1 | 0-0 | 0-0 | - 1 | 2 | 3 | - 1 | 0 | 0 | 0 | 2 | 0 | 8 |
| | Team | | | | | 0 | 2 | 2 | | | | | | | |
| | Totals | Т | 21-61 | 9-26 | 33-44 | 12 | 30 | 42 | 27 | 84 | 12 | 15 | 5 | 11 | 225 |
| | FG % 1st Half: 10-30 33.3% FG % 1st Half: 4-11 36.4% | | | 25 32.0 | | 3-6 2-3 | | 50.09 | | Game: | 21-6 | | 34.49 | | Deadbal Rebound |

Officials: Doug Sirmons, Ray Natili, Patrick Adams Technical fouls: West Virginia-Phillip, Tarik. Kansas-None Attendance: 16300

| 33 32 40 WVU 30 8 6 | | Fast | 2nd | Off | In | | Total | OT | 2nd | 1st | Score by periods |
|----------------------------------|-----|-------|--------|-----|----|----|-------|----|-----|-----|------------------|
| | Ben | Break | Chance | | | | 80 | 9 | 32 | 39 | West Virginia |
| Kansas 32 39 13 64 KU 22 18 14 1 | 16 | 10 | 14 | | | KU | 84 | 13 | 39 | 32 | Kansas |

Last FG - WVU 0T-00:08, KU 0T-02:14. Largest lead - WVU by 14 2nd-02:58, KU by 8 0T-02:14. WVI lied for 36:47 KU lied for 08:30. Game, was tied for 03:45

No. 3 Kansas used a 21-7 run over the remaining 2:20 to send the game to overtime, and then outscored ninth-ranked West Virginia 13-9 in the extra session to pull out a near-miraculous 84-80 victory at Allen Fieldhouse in Lawrence, Kansas.

Frank Mason III scored 24 points - 16 coming from the free throw line, and Devonte' Graham contributed 18 to help Kansas avoid back-toback losses at home for the first time since 1989.

The Mountaineers, looking to win for the first time ever in Lawrence, was in control of the game leading by 14 points, 64-50, with three minutes remaining.

Then, they self-destructed when Kansas went to a full-court press after Mason's 3 pulled the Jayhawks to within nine, 64-55. Two Daxter Miles Jr. missed free throws with 2:06 left opened the

door for Graham to make it a six-point game, 64-58. However, WVU still appeared to be in good shape with 1:07 to go when Tarik Phillip got two free throws to go down to make it 69-62.

But Graham's two free throws with 52 seconds left reduced West Virginia's lead to five. Here, Landon Lucas stole the inbound pass and followed Frank Mason's miss to make it a three-point game with 47

Esa Ahmad's two free throws briefly put West Virginia ahead, 71-66, but Graham came down and drilled another 3 with 36 seconds left to make it a two-point game, 71-69.

Another West Virginia turnover, this one by Phillip, led to two Mason free throws with 21 seconds to go.

He made both, knotting the score at 71.

Immediately in overtime, Graham nailed the fourth of his five 3s and another Phillip turnover led to Josh Jackson's driving layup and a five-point lead. That put West Virginia in chase-mode for the remainder

Graham hit his fifth triple to give Kansas an eight-point lead, 79-71, its biggest of the game.

A Teyvon Myers 3 and an Adrian layup got the deficit to two, 82-80, with seven seconds left, but Mason made two more free throws to

West Virginia (20-6, 8-5) began the game on a 10-0 run, led by seven at halftime, and seemingly had things well under control as the clock hit the three-minute mark when Phillip's driving layup made it 64-50.

Notehook

It was also the second time in three years that West Virginia has lost in overtime in Lawrence. In 2015, WVU led by as many as 18 points in the first half before falling, 76-69.

Game #27

No. 9/12 West Virginia 83, Texas Tech 74 20T

Feb. 18, 2017 • WVU Coliseum Morgantown, W.Va.

Texas Tech 74 • 17-10/5-9

| ı | | | Total | 3-Ptr | | Re | boun | ds | | | | | | | |
|---|----|-----------------------|--------|--------|--------|-----|------|-----|----|----|-----|-----|-----|-----|----|
| ı | 22 | Player | FG-FGA | FG-FGA | FT-FTA | Off | Def | Tot | PF | TP | Α | TO | Blk | Stl | Mi |
| ı | 05 | Gray, Justin f | 2-4 | 0-0 | 0-0 | 0 | - 1 | - 1 | 3 | 4 | - 1 | 4 | 0 | 3 | 3 |
| ı | 11 | Smith, Zach f | 4-9 | 0-2 | 0-0 | - 1 | 4 | 5 | 2 | 8 | 2 | 6 | 2 | 0 | 4 |
| ı | 21 | Livingston, Anthony f | 3-5 | 0-1 | 1-1 | - 1 | 5 | 6 | 1 | 7 | - 1 | 2 | 0 | 0 | 2 |
| ı | 10 | Stevenson, Niem g | 5-13 | 3-4 | 4-6 | - 1 | 5 | 6 | 3 | 17 | 2 | 0 | 0 | 0 | 4 |
| ı | 12 | Evans, Keenan g | 9-16 | 2-4 | 8-8 | - 1 | 3 | 4 | 3 | 28 | 4 | 3 | 0 | 1 | 4 |
| ı | 02 | Thomas, Devon | 0-2 | 0-0 | 0-2 | 0 | - 1 | - 1 | 5 | 0 | 3 | 2 | 0 | 0 | 2 |
| ı | 04 | Millinghaus, Shadell | 0-0 | 0-0 | 0-2 | 0 | 0 | 0 | 0 | 0 | 0 | 0 | 0 | 0 | |
| ı | 15 | Ross, Aaron | 4-7 | 2-5 | 0-0 | 0 | 3 | 3 | 4 | 10 | - 1 | - 1 | 0 | 0 | 3 |
| ı | 22 | Brandsma, Thomas | 0-0 | 0-0 | 0-0 | 0 | 0 | 0 | 0 | 0 | 0 | 0 | 0 | 0 | |
| ı | 34 | Temple, Matthew | 0-0 | 0-0 | 0-0 | 0 | 0 | 0 | 1 | 0 | 0 | - 1 | - 1 | 0 | |
| ı | | Team | | | | 1 | 3 | 4 | | | | - 1 | | | |
| ı | | Totals | 27-56 | 7-16 | 13-19 | 5 | 25 | 30 | 22 | 74 | 14 | 20 | 3 | 4 | 25 |
| | | | | | | | | | | | | | | | |

FG % 1st Half: 12-22 54.5% 2nd half: 13-19 68.4% OT: 2-15 13.3% Game: 27-56 48.2% Deadbard \$FG % 1st Half: 5-9 55.6% 2nd half: 2-3 66.7% OT: 0-4 0.0% Game: 7-16 43.8% Rebound \$FT % 1st Half: 4-10 40.0% 2nd half: 3-3 100.0% OT: 6-6 100.0% Game: 13-19 68.4% 3

West Virginia 83 • 21-6/9-5

| | | | TOTAL | 3-PII | | , rte | DOUII | us . | | | | | | | |
|----|---|----|------------|---------------------|--------|--------------------|-------|------------------------|-----|-------------------------|-------------------|-----|-------------------------|-----|---------------------------|
| au | Player | | FG-FGA | FG-FGA | FT-FTA | Off | Def | Tot | PF | TP | Α | TO | Blk | Stl | Min |
| 11 | Adrian, Nathan | f | 1-8 | 0-3 | 1-2 | 2 | 2 | 4 | 0 | 3 | 3 | 1 | 0 | 4 | 47 |
| 23 | Ahmad, Esa | f | 2-9 | 0-1 | 2-2 | 0 | 2 | 2 | 2 | 6 | - 1 | 3 | 0 | 0 | 20 |
| 45 | Macon, Elijah | f | 7-8 | 0-0 | 3-4 | 4 | 8 | 12 | - 1 | 17 | - 1 | 2 | 0 | 0 | 33 |
| 02 | Carter, Jevon | g | 8-16 | 3-8 | 5-8 | - 1 | 6 | 7 | 4 | 24 | 2 | 2 | 0 | 2 | 45 |
| 12 | Phillip, Tarik | g | 2-8 | 1-5 | 10-10 | 0 | 2 | 2 | 2 | 15 | 6 | - 1 | 0 | 4 | 41 |
| 00 | | | 0-1 | 0-0 | 0-0 | 0 | 2 | 2 | 0 | 0 | 0 | - 1 | 0 | 0 | 5 |
| 03 | Bolden, James | | 0-2 | 0-2 | 0-0 | 0 | 0 | 0 | - 1 | 0 | 0 | 2 | 0 | 0 | 3 |
| 04 | Miles Jr., Daxter | | 5-8 | 1-4 | 0-2 | 3 | - 1 | 4 | 3 | 11 | 0 | - 1 | 0 | - 1 | 33 |
| 15 | West, Lamont | | 1-2 | 0-1 | 1-1 | 0 | 0 | 0 | 3 | 3 | 0 | 0 | 0 | 0 | 7 |
| 20 | Watkins, Brandon | | 0-1 | 0-0 | 0-0 | - 1 | 2 | 3 | - 1 | 0 | 0 | 2 | 0 | 0 | 13 |
| 50 | Konate, Sagaba | | 1-2 | 0-0 | 2-2 | 2 | 0 | 2 | 2 | 4 | 0 | 0 | 0 | 1 | 3 |
| | Team | | | | | 3 | 2 | 5 | | | | | | | |
| | Totals | | 27-65 | 5-24 | 24-31 | 16 | 27 | 43 | 19 | 83 | 13 | 15 | 0 | 12 | 250 |
| | FG % 1st Half: 10-25 40.0% 3FG % 1st Half: 4-11 36.4% FT % 1st Half: 7-7 100.0% | 2r | d half: 1- | -29 44.i -11 9.: | 1% OT: | 4-1 0-2 11-1 | | 36.49 0.09 78.69 | % | Game: Game: Game: | 27- 5-2 24- | 4 | 41.59 20.89 77.49 | 6 F | Deadball Rebounds 4 |

cials: Gary Maxwell, Michael Stephens, Chance Moore hnical fouls: Texas Tech-None. West Virginia-None. ndance: 14150 mas (TTU) fouled out with 0:19.9 remaining in the first overtim

| Score by periods | 1st | 2nd | OT | OT2 | Total |
|------------------|-----|-----|----|-----|-------|
| Texas Tech | 33 | 31 | 6 | 4 | 74 |
| West Virginia | 31 | 33 | 6 | 13 | 83 |

Last FG - TTU 0T2-02:21, WVU 0T2-01:42. Largest lead - TTU by 5 1st-00:50, WVU by 9 0T2-00:24. TTU led for 13:41 WVI led for 28:13. Game, was fied for 07:48.

Recap

West Virginia got season-high scoring performances from Jevon Carter and Elijah Macon to outlast game Texas Tech 83-74 in double overtime at the WVU Coliseum.

Texas Tech got a difficult, contested 3-point shot from Keenan Evans with five seconds left to tie the game at 64 in regulation.

Following a West Virginia timeout, Carter's running jumper near the elbow drew the back of the iron to send the game into overtime.

The Mountaineers, which didn't convert a field goal during the final 5:42 of regulation, needed all six free throws they made in the first overtime to extend the game to a second extra session.

In the second overtime, Carter snapped West Virginia's 10-minute field goal drought with a driving layup off the opening tip. Macon, who scored 17 points and grabbed a game-high 12 rebounds, got a nifty baseline basket off the glass.

Then, Daxter Miles Jr. made the play of the game when he jumped above everyone to tip in Carter's miss with his left hand.

Miles got another massive put-back with 1:42 to go when he dunked Adrian's close one that wouldn't go down.

This time, West Virginia made its free throws down the stretch - all four coming from Tarik Phillip - to salt away its first overtime victory of the season.

West Virginia wasn't able to close this one out in regulation despite leading by six with 2:44 to go.

Two big missed free throws by Miles Jr. with 2:10 left opened the door for Tech to score a couple of quick baskets and put the pressure back on the Mountaineers. Another miss at the line, this one by Carter with 27 seconds left and West Virginia leading by three, opened the door for Tech to tie it.

The Red Raiders couldn't miss in regulation, shooting 54.5 percent in the first half and then 64.5 percent in the second. But in the two overtime periods Tech hit just two of 15 and missed all four of its 3-point field goal tries.

Carter led everyone with 24 points, hitting eight of 16 from the floor and adding five of eight from the line. His impressive stat line also included seven rebounds, a couple of assists and two steals.

Macon easily played his best game of the year, scoring 17 (one shy of his career high 18 scored against Stetson in 2015) while grabbing a game-high 12 rebounds, a couple key ones coming at the defensive end in overtime.

Notebook

West Virginia improved to 10-2 all-time against Texas Tech and 5-0 all-time against the Red Raiders in Morgantown.









Game #28

No. 12/13 West Virginia 77, Texas 62

Feb. 20, 2017 ◆ WVU Coliseum Moraantown. W.Va.

Texas 62 • 10-18/4-11

| | | | Total | 3-Ptr | | Rel | bour | nds | | | | | | | |
|-----|-----------------------|-----|---------|---------------------|--------|-----|------------------------|-----|-------------------|----|-----|-----|-----|-----|---------------------------|
| 22 | Player | | FG-FGA | FG-FGA | FT-FTA | Off | Def | Tot | PF | TP | Α | ТО | Blk | Stl | Min |
| 31 | Allen, Jarrett | f | 7-9 | 0-0 | 3-6 | 2 | 5 | 7 | 2 | 17 | 1 | 4 | 2 | 1 | 37 |
| 32 | Cleare, Shaquille | f | 1-1 | 0-0 | 0-0 | 0 | 3 | 3 | 2 | 2 | 0 | - 1 | - 1 | 0 | 13 |
| 01 | Jones, Andrew | g | 3-9 | 1-3 | 4-4 | 2 | - 1 | 3 | 3 | 11 | 4 | - 1 | 0 | 1 | 33 |
| 10 | Davis Jr., Eric | g | 6-14 | 2-6 | 0-0 | 0 | 4 | 4 | 2 | 14 | 0 | 4 | 0 | - 1 | 36 |
| 12 | Roach Jr., Kerwin | g | 3-8 | 0-1 | 7-8 | 1 | 4 | 5 | 1 | 13 | 3 | 4 | 0 | 2 | 33 |
| 03 | Young, Jacob | | 1-2 | 0-1 | 0-0 | 1 | 0 | - 1 | 2 | 2 | 0 | - 1 | 0 | 0 | 6 |
| 04 | Banks, James | | 0-1 | 0-0 | 1-2 | 0 | 5 | 5 | 0 | 1 | 0 | 0 | 4 | 0 | 22 |
| 05 | Yancy, Kendal | | 1-4 | 0-1 | 0-0 | 0 | - 1 | - 1 | 2 | 2 | - 1 | 0 | 0 | - 1 | 18 |
| 14 | Isom, Mareik | | 0-1 | 0-1 | 0-0 | 0 | 0 | 0 | 0 | 0 | 0 | 0 | 0 | 0 | 2 |
| | Team | | | | | 1 | - 1 | 2 | 1 | | | | | | |
| | Totals | | 22-49 | 3-13 | 15-20 | 7 | 24 | 31 | 15 | 62 | 9 | 15 | 7 | 6 | 200 |
| 3FC | % 1st Half: 2-8 25.0% | 2nd | half: 1 | -23 47.8 -5 20.0 | 1% Gan | | 22-49 3-13 15-20 | 23 | .9% .1% .0% | | | | | | Deadball sebounds 2 |

West Virginia 77 • 22-6/10-5

| | • | | Total | 3-Ptr | | Rel | bour | nds | | | | | | | |
|-----|--------------------------|----|----------|--------------------------------|--------|-----|--------------|-------|-------------------|----|-----|-----|-----|-----|-----------------------------|
| 22 | Player | | | FG-FGA | FT-FTA | Off | Def | Tot | PF | TP | Α | то | Blk | Stl | Min |
| 11 | Adrian, Nathan | f | 2-8 | 2-5 | 0-0 | 1 | 1 | 2 | 2 | 6 | 2 | - 1 | 1 | 2 | 27 |
| 45 | Macon, Elijah | f | 4-4 | 0-0 | 2-2 | 1 | - 1 | 2 | 4 | 10 | 0 | 0 | 0 | 0 | 14 |
| 02 | Carter, Jevon | 9 | 9-17 | 2-6 | 4-4 | 0 | 10 | 10 | 2 | 24 | 4 | - 1 | 0 | 1 | 38 |
| 04 | Miles Jr., Daxter | 9 | 0-2 | 0-2 | 0-0 | 1 | 2 | 3 | 2 | 0 | - 1 | 3 | 0 | 2 | 13 |
| 12 | Phillip, Tarik | g | 0-5 | 0-1 | 1-2 | 0 | 3 | 3 | 2 | 1 | 4 | 4 | 1 | - 1 | 29 |
| 00 | Myers, Teyvon | | 2-5 | 0-0 | 0-0 | 1 | 0 | - 1 | 0 | 4 | 4 | - 1 | 0 | 0 | 18 |
| 03 | Bolden, James | | 0-1 | 0-1 | 0-0 | 0 | 0 | 0 | 0 | 0 | 0 | 0 | 0 | 0 | 0+ |
| 14 | Harler, Chase | | 0-0 | 0-0 | 0-0 | 0 | 0 | 0 | 0 | 0 | 0 | 0 | 0 | 0 | 2 |
| 15 | West, Lamont | | 7-10 | 6-8 | 3-3 | 1 | 3 | 4 | 1 | 23 | 2 | 0 | 1 | 0 | 23 |
| 20 | Watkins, Brandon | | 0-1 | 0-0 | 1-2 | 1 | 0 | - 1 | 2 | 1 | 0 | 0 | 0 | 0 | 11 |
| 25 | Bender, Maciej | | 0-4 | 0-1 | 0-0 | 2 | 2 | 4 | 0 | 0 | 3 | 0 | 1 | 0 | 10 |
| 50 | Konate, Sagaba | | 4-4 | 0-0 | 0-0 | 1 | 0 | - 1 | 3 | 8 | 0 | - 1 | 1 | 1 | 15 |
| | Team | | | | | 1 | 0 | 1 | | | | 1 | | | |
| | Totals | | 28-61 | 10-24 | 11-13 | 10 | 22 | 32 | 18 | 77 | 20 | 12 | 5 | 7 | 200 |
| 3FC | % 1st Half: 7-13 53.8% 2 | nd | half: 3- | -25 52.0 -11 27.3 -2 100 | 1% Gan | | 28-6 10-2 | 4 4 1 | .9% .7% .6% | | | | | | Deadball Sebounds 1,1 |

Officials: Joe DeRosa, Keith Kimble, Darron George Technical fouls: Texas-TEAM. West Virginia-None.

| re by periods | 1st | 2nd | Total | | In | Off | 2nd | Fast |
|---------------------------------------|-----|-----|-------|-----------|----------|-----------|-------------|------|
| as | 32 | 30 | 62 | Points | Paint | T/O 13 | Chance 8 | |
| st Virginia | 46 | 31 | 77 | UT WVU | 30 16 | 14 | 7 | 2 |
| st Virginia FG - UT 2nd-04:47, WVU | | | 77 | | 16 | 14 | 7 - 1 time. | |

Recap

Jevon Carter matched his season-high with 24 points and Lamont West came off the bench to score 23 to lead 12th-ranked West Virginia to a 77-62 victory over Texas at the WVU Coliseum in Morgantown on ESPN's Big Monday..

The Mountaineers improved to 22-6 overall, but that was secondary to what happened near the end of the first half when West Virginia coach Bob Huggins went to his knees and grabbed his chest following a timeout.

A hushed silence fell over the 10.460 inside the arena as it took a moment for Huggins to be helped to his feet. He said afterward that he felt light headed and his heart defibrillator went off and it gave him a shock. After communicating with his personal doctor, who was at the game, he continued to coach without any issues.

"I was a little light headed and when the defibrillator goes off it feels like a horse kicks you," Huggins said on his postgame radio show. He said it happened to him once before, "And I didn't like it either time."

After a slow start, Huggins' team used a 21-3 run to turn an early 12-2 deficit into a 16-point advantage with 1:43 remaining in the first half. West was the catalyst, draining five of his seven 3-point attempts to score 20 by halftime.

At the game was Lamont's mother, Tonya, a former star player at Purdue in the mid-1990s. His mother was also here for the Oklahoma State game on February 4 when he scored a then-season-high 21 points.

"We ran a bunch of things for him," Huggins said. "When he made his first couple it was against the zone and they just didn't pay attention to him and then we tried to run some stuff to iso him on the side that Lamont was on and that worked. And then we ran some John Beilein 'football' for him and we ran some stuff we used to run for KJ (Kevin Jones) for him and he just kept making shots."

In the second half, Jevon Carter took over and scored II of his game-high 24, matching the season-high 24 he scored two nights prior against Texas Tech.

The junior guard also grabbed 10 rebounds, handed out four assists and made a steal in 38 minutes of work.

Junior forward Elijah Macon continued his outstanding work with 10 points and a pair of rebounds.

The Longhorns got 17 points and seven rebounds from freshman Jarrett Allen.

Notebook

 West Virginia swept the season series against Texas for the second time since joining the Big 12. The other was the 2013 season, WVU's first season in the Big 12.

Game #29

No. 12/13 West Virginia 61, TCU 60

Feb. 25, 2017 ● Schollmaier Arena Fort Worth. Texas

West Virginia 61 • 23-6 (11-5)

| | | | Total | 3-Ptr | | Re | boun | ds | | | | | | | |
|----|--|------|------------|-----------------------------|--------|-----|------------------------|-----|----------------------|----|----|-----|-----|-----|-------------------------|
| 22 | Player | | FG-FGA | FG-FGA | FT-FTA | Off | Def | Tot | PF | TP | A | TO | Blk | Stl | Min |
| 11 | Adrian, Nathan | f | 5-11 | 1-2 | 2-2 | 4 | 4 | 8 | 1 | 13 | 5 | 2 | 0 | 1 | 38 |
| 45 | Macon, Elijah | f | 4-10 | 0-0 | 0-1 | 5 | 0 | 5 | 3 | 8 | 2 | 0 | - 1 | 0 | 20 |
| 02 | Carter, Jevon | g | 6-16 | 2-5 | 1-2 | - 1 | 4 | 5 | 4 | 15 | 3 | - 1 | - 1 | 3 | 37 |
| 04 | Miles Jr., Daxter | 9 | 1-2 | 0-1 | 1-2 | 0 | - 1 | - 1 | 1 | 3 | -1 | - 1 | 0 | - 1 | 21 |
| 12 | Phillip, Tarik | 9 | 0-8 | 0-1 | 4-4 | 0 | 3 | 3 | 3 | 4 | 3 | 3 | 0 | 3 | 25 |
| 00 | Myers, Teyvon | | 4-6 | 0-1 | 0-1 | - 1 | - 1 | 2 | 0 | 8 | 0 | - 1 | 0 | 3 | 13 |
| 14 | Harler, Chase | | 0-1 | 0-1 | 0-0 | 0 | 0 | 0 | - 1 | 0 | 0 | - 1 | 0 | 0 | 4 |
| 15 | West, Lamont | | 2-7 | 0-3 | 0-0 | 0 | 2 | 2 | 2 | 4 | 0 | 0 | 0 | 0 | 18 |
| 20 | Watkins, Brandon | | 0-0 | 0-0 | 2-2 | 0 | 0 | 0 | 3 | 2 | 0 | 0 | 0 | - 1 | 5 |
| 25 | Bender, Maciej | | 0-2 | 0-0 | 0-0 | - 1 | 0 | - 1 | 1 | 0 | 0 | 0 | 2 | 0 | 7 |
| 50 | Konate, Sagaba | | 2-2 | 0-0 | 0-1 | 2 | 0 | 2 | - 1 | 4 | 0 | - 1 | - 1 | 0 | 12 |
| | Team | | | | | 3 | 4 | 7 | | | | - 1 | | | |
| | Totals | | 24-65 | 3-14 | 10-15 | 17 | 19 | 36 | 20 | 61 | 14 | 11 | 5 | 12 | 200 |
| 3 | FG % 1st Half: 10-26 38.59 FG % 1st Half: 2-6 33.39 FT % 1st Half: 5-7 71.49 | 5 2r | nd half: 1 | -39 35. -8 12. -8 62. | 5% Gar | me: | 24-65 3-14 10-15 | 2 | 6.9% 1.4% 6.7% | | | | | | Deadbal Rebound 0 |

TCU 60 + 17-12 (6-10)

| | | | Total | 3-Ptr | | Re | boun | ds | | | | | | | |
|----|-------------------|---|--------|--------|--------|-----|------|-----|----|-----|-----|-----|-----|-----|-----|
| 22 | Player | | FG-FGA | FG-FGA | FT-FTA | Off | Def | Tot | PF | TP | Α | ТО | Blk | Stl | Mir |
| 10 | Brodziansky, Vlad | f | 4-6 | 1-1 | 2-4 | 1 | 4 | 5 | 1 | 11 | - 1 | 1 | 4 | 0 | 25 |
| 00 | Fisher, Jaylen | g | 5-13 | 3-6 | 5-6 | 0 | 2 | 2 | 2 | 18 | 4 | 6 | - 1 | 2 | 38 |
| 11 | Parrish, Brandon | g | 1-4 | 0-3 | 1-2 | 0 | 4 | 4 | 3 | 3 | 0 | - 1 | - 1 | 0 | 18 |
| 25 | Robinson, Alex | g | 4-10 | 1-2 | 2-4 | 2 | 2 | 4 | 3 | 11 | 3 | - 1 | - 1 | - 1 | 36 |
| 34 | Williams, Kenrich | g | 4-7 | 1-2 | 1-2 | 4 | 6 | 10 | 3 | 10 | 2 | 2 | 0 | 2 | 32 |
| 01 | Bane, Desmond | | 2-5 | 2-3 | 0-0 | - 1 | 4 | 5 | 1 | 6 | 2 | 5 | - 1 | - 1 | 28 |
| 02 | Williams, Michael | | 0-0 | 0-0 | 0-0 | 0 | 0 | 0 | 0 | 0 | - 1 | 0 | 0 | 0 | 5 |
| 32 | Shepherd, Karviar | | 0-1 | 0-0 | 0-0 | 0 | 4 | 4 | 2 | 0 | 0 | 2 | - 1 | 0 | 10 |
| 33 | Washburn, Chris | | 0-0 | 0-0 | 1-2 | - 1 | 2 | 3 | 3 | - 1 | - 1 | - 1 | 0 | 0 | 8 |
| | Team | | | | | 0 | - 1 | - 1 | | | | 2 | | | |
| | Totals | | 20-46 | 8-17 | 12-20 | 9 | 29 | 38 | 18 | 60 | 14 | 21 | 9 | 6 | 200 |

Officials: John Higgins, Patrick Adams, Kerby Sitte

| Score by periods | 1st | 2nd | Total |
|------------------|-----|-----|-------|
| West Virginia | 27 | 34 | 61 |
| TCU | 30 | 30 | 60 |

Last FG - WVU 2nd-03:36, TCU 2nd-02:08. Largest lead - WVU by 9 1st-09:11, TCU by 3 1st-00:03. WVU led for 27:15. TCU led for 06:49. Game was tied for 05:5

| Points | In Paint | Off T/O | 2nd Chance | Fast Break | Bench |
|--------|-------------|------------|---------------|---------------|-------|
| WVU | 34 | 19 10 | 12 | 4 | 18 |
| TCU | 22 | 10 | 9 | 4 | - / |
| | Soc | re tied - | 8 times. | | |

Recap

Sometimes you lose pretty and sometimes you lose ugly. West Virginia got one of those never-ugly road wins over desperate TCU at Schollmaier Arena. 61-60.

The game came down to the final possession after Daxter Miles

Jr. made one of two free throws with 4.8 seconds left to give the

Mountaineers a one-point advantage.

Following a TCU timeout, the Horned Frogs got the ball up the floor

to Desmond Bane on the right wing, but his game-winning, 3-point try was wide left as time expired.

WVU shot a depressing 37 percent from the floor, including 21.4 percent from 3, made 10 of 15 from the free throw line and it got hammered on the glass in the first half.

But where the Mountaineers made up the difference was off turnovers (19-10 scoring advantage), bench scoring (plus-11) and shot attempts (65-46) while grabbing 14 offensive rebounds in the second half when WVU was better off kicking it into the basket instead of shooting it.

West Virginia led by nine, 18-9, with 8:27 left in the first half after a Jevon Carter jumper, but poor shooting and turnovers enabled TCU to dose out the first half on an 8-0 run and take a 30-27 halftime lead when Bane got his 3-pointer from the wing to go down ahead of the hop.

The second half was basically a back-and-forth affair with a total of 12 lead changes and eight ties.

TCU's biggest second-half lead was three, 40-37 with 15 minutes remaining before West Virginia edged back out in front, 45-43, on an Elijah Macon basket. The two teams exchanged baskets until the Mountaineers began to open some room with four minutes to go.

Nathan Adrian's layup put West Virginia ahead 58-55 with 3:45 to go. After TCU's Vladimir Brodziansky was unable to convert a one-and-one, Tarik Phillip added two free throws at the other end to push the Mountaineers' lead to five, 60-55.

But Brodziansky answered with a 3 with 2:13 remaining and Jaylen Fisher's two free throws made it a one-point game with 50 seconds to go.

Alex Robinson could have given TCU the lead with 10 seconds left, but he only got one of his two free throws to go down to tie the game at 60.

For the third straight game, Carter led West Virginia with 15 points, despite shooting just six of 16 from the floor. Adrian contributed 13 points and a team-best eight rebounds, while Macon had a solid eight points and five rebounds - all five boards coming on the offensive glass.

Notebook

 West Virginia improved to 11-0 all-time against TCU with a 5-0 record in games at TCU.

Game #30

No. 11/11 Baylor 71, No. 10/10 West Virginia 62 Feb. 27, 2017 • Ferrell Center Waco. Texas

West Virginia 62 • 23-7(11-6)#10/10

| | | | Total | 3-Ptr | | Re | boun | ds | | | | | | | |
|----|----------------------|----------|------------|---------|--------|-----|-------|-----|------|----|-----|-----|-----|-----|-------|
| 22 | Player | | FG-FGA | FG-FGA | FT-FTA | Off | Def | Tot | PF | TP | A | TO | Blk | Stl | Mir |
| 11 | Adrian, Nathan | f | 1-5 | 0-3 | 0-0 | 0 | 1 | - 1 | 4 | 2 | 2 | 1 | - 1 | 0 | 16 |
| 45 | Macon, Elijah | f | 5-8 | 0-0 | 1-5 | - 1 | 3 | 4 | 3 | 11 | - 1 | 0 | 0 | 1 | 23 |
| 02 | Carter, Jevon | g | 6-14 | 2-4 | 4-4 | 4 | 5 | 9 | 4 | 18 | - 1 | 2 | 0 | 3 | 38 |
| 04 | Miles Jr., Daxter | g | 2-3 | 1-2 | 2-2 | 0 | 0 | 0 | 3 | 7 | 3 | 2 | 0 | 0 | 17 |
| 12 | Phillip, Tarik | g | 4-11 | 0-1 | 4-4 | 3 | 0 | 3 | 2 | 12 | 3 | - 1 | 0 | 2 | 31 |
| 00 | Myers, Teyvon | | 2-4 | 0-1 | 2-2 | 0 | 0 | 0 | 2 | 6 | 3 | 0 | 0 | 1 | 15 |
| 03 | Bolden, James | | 0-1 | 0-0 | 0-0 | 0 | 0 | 0 | - 1 | 0 | 0 | 0 | 0 | 1 | 3 |
| 14 | Harler, Chase | | 0-1 | 0-1 | 0-0 | 0 | 0 | 0 | 1 | 0 | -1 | 0 | 0 | 0 | 2 |
| 15 | West, Lamont | | 1-7 | 0-3 | 2-2 | 0 | 2 | 2 | 3 | 4 | 0 | 0 | 0 | 0 | 22 |
| 20 | Watkins, Brandon | | 0-1 | 0-0 | 0-0 | 0 | - 1 | - 1 | 2 | 0 | 0 | 2 | 0 | 0 | 9 |
| 25 | Bender, Maciej | | 1-3 | 0-0 | 0-0 | - 1 | 0 | - 1 | -1 | 2 | - 1 | 0 | 2 | 0 | 17 |
| 50 | Konate, Sagaba | | 0-1 | 0-0 | 0-0 | 0 | 2 | 2 | 3 | 0 | 0 | 0 | 0 | 0 | 7 |
| | Team | | | | | 0 | 0 | 0 | | | | | | | |
| | Totals | | 22-59 | 3-15 | 15-19 | 9 | 14 | 23 | 29 | 62 | 15 | 8 | 3 | 8 | 200 |
| | FG % 1st Half: 10-28 | | | -31 38. | | | 22-59 | | 7.3% | | | | | | Deadb |
| 3 | FG % 1st Half: 1-6 | | | -9 22. | | | 3-15 | | 0.0% | | | | | R | ebour |
| | FT % 1st Half: 9-11 | 81.8% 2r | nd half: 6 | -8 75 | 1% Gai | | 15-19 | | 8.9% | | | | | | |

Baylor 71 + 24-6/11-6\#11/11

| Da | yioi / i - 24-0(11-0)#11/ | | | | | | | | | | | | | | |
|----|---------------------------|--------|-------------|---------|--------|-----|-------|-----|------|----|-----|-----|-----|-----|----------------|
| | | | Total | 3-Ptr | | Re | boun | ds | | | | | | | |
| 22 | Player | | FG-FGA | FG-FGA | FT-FTA | Off | Def | Tot | PF | TP | Α | TO | Blk | Stl | Min |
| 00 | Lual-Acuil Jr., Jo | f | 5-7 | 0-0 | 1-2 | 3 | 7 | 10 | 4 | 11 | 0 | - 1 | - 1 | 0 | 33 |
| 05 | Motley, Johnathan | f | 6-12 | 0-1 | 11-11 | 3 | 5 | 8 | 3 | 23 | 2 | 2 | 3 | 0 | 35 |
| 03 | Lindsey, Jake | g | 1-4 | 0-0 | 4-5 | 0 | - 1 | - 1 | 2 | 6 | 4 | 2 | 0 | - 1 | 27 |
| 22 | McClure, King | g | 1-2 | 0-1 | 2-2 | 1 | 0 | - 1 | 0 | 4 | 0 | - 1 | 0 | 0 | 16 |
| 24 | Wainright, Ishmail | g | 3-5 | 0-1 | 1-4 | 3 | 5 | 8 | 3 | 7 | 2 | 3 | 0 | 2 | 36 |
| 01 | Mitchell, Wendell | | 1-5 | 0-1 | 2-3 | 0 | 2 | 2 | 2 | 4 | 2 | 3 | - 1 | 0 | 19 |
| 21 | Omot, Nuni | | 1-2 | 0-1 | 2-2 | - 1 | - 1 | 2 | -1 | 4 | 0 | 0 | 2 | 0 | 7 |
| 25 | Freeman, Al | | 3-6 | 3-5 | 3-5 | 0 | 2 | 2 | 3 | 12 | - 1 | 4 | 0 | 0 | 22 |
| 31 | Maston, Terry | | 0-2 | 0-0 | 0-0 | 2 | 0 | 2 | -1 | 0 | 0 | 2 | 0 | 0 | 5 |
| | Team | | | | | 1 | 6 | 7 | | | | | | | |
| _ | Totals | | 21-45 | 3-10 | 26-34 | 14 | 29 | 43 | 19 | 71 | 11 | 18 | 7 | 3 | 200 |
| | | | | -23 52 | | | 21-45 | | 6.7% | | | | | | Deadbal |
| 3 | | | | -6 33 | | | 3-10 | | 0.0% | | | | | F | Rebound 4.1 |
| | FT % 1st Half: 9-15 60. | .0% 21 | nd half: 17 | -19 89. | 5% Ga | me: | 26-34 | - 7 | 6.5% | | | | | | -,1 |

Officials: R- Ray Natili, U1- James Luckie, U2- Kipp Kissinger Technical fouls: West Virginia-None. Baylor-TEAM.

| 3100. 0E00 | | | | | | | | | |
|------------|-----|-----|-------|---------------|-------------|-----------|--------|-------|-----------|
| by periods | 1st | 2nd | Total | | In | Off | 2nd | Fast | |
| /irginia | 30 | 32 | 62 | Points WVU | Paint 34 | T/O 20 | Chance | Break | Ben 12 |
| | 28 | 43 | 71 | BU | 32 | 8 | 12 | 2 | 20 |

Last FG - WVU 2nd-00:29, BU 2nd-01:57. Largest lead - WVU by 8 2nd-09:04, BU by 13 2nd-00:47. WVI Lief for 18:11, BU led for 19:01, Genne, was tied for 02:45.

Recap

Eleventh-ranked Baylor used a 30-13 run over the remaining 8:33 to defeat 10th-ranked West Virginia, 71-62, before 8,203 fans at the Ferrell Center in Waco, Texas.

The Bears (24-6, 11-6), trailing 30-28 at halftime, overcame a halftime deficit to win on Senior Night for guard Ishmail Wainright.

West Virginia (23·7, 11·6) overcame an early nine-point deficit and led 49·41 with nine minutes remaining after Jevon Carter got a short jumper to go down.

But after Carter's basket, the Mountaineers hit a brick wall and looked more like a team that was playing the second-leg of a long Texas road trip.

The next two minutes saw the Bears wipe out West Virginia's lead on a couple of Johnathan Motley dunks and put-back basket by Jo Lual-Acuil Jr.

Motley's layup with 7:26 remaining made it a one-point game, 49-48, and the next time down the floor Baylor got three cracks at scoring before Motley was fouled by Nathan Adrian after grabbing Wendell Mitchell's missed 3.

Motley made both free throws to give the Bears their first lead of the second half, 50·49 - an advantage they would never relinquish.

For the next 5 $\frac{1}{2}$ minutes, West Virginia's only field goals were made by Carter at 6:03 on a short jumper, at 2:27 from 3 (his 1,000th career point) and with 31 seconds remaining on a driving layup.

By then, Baylor's lead swelled to double digits.

West Virginia finished the game shooting just 37.3 percent the second straight sub-40-percent shooting performance for the Mountaineers.

Carter led West Virginia with 18 points, Tarik Phillip scored 12 and Elijah Macon added 11.

Baylor, which turned the ball over 29 times in the loss to West Virginia in Morgantown earlier in the year, turned it over 18 times but made up for it by destroying the Mountaineers on the glass, 43:23.

Carter, the team's point guard, grabbed nine rebounds while the rest of the team managed to pull down only 14 boards.

Motley led all scorers with 23 points while also grabbing eight boards. He was a perfect 11-for-11 from the free throw line.

Acuil Jr. scored 11 points and led the Bears with 10 rebounds.

Notebook

- WVU finished with five Big 12 road victories in 2016-17.
- WVU now has a 13-7 record in games played in Texas. All 20 of those games have been since West Virginia joined the Big 12 Conference.







Game #31

No. 10/10 West Virginia 87, No. 24/24 Iowa State 76 March 3, 2017 • WVU Coliseum Morgantown, W.Va.

Iowa State 76 • 20-10/12-6

| | | | Total | 3-Ptr | | Re | boun | ds | | | | | | | |
|---|---|----|------------|-----------------------------------|--------|-----|-------------------------|-----|----------------------|----|-----|-----|-----|-----|---------------------------|
| | Player | | FG-FGA | FG-FGA | FT-FTA | Off | Def | Tot | PF | TP | Α | то | Blk | StI | Min |
| 3 | 3 Young, Solomon | f | 0-1 | 0-0 | 0-0 | 0 | 4 | 4 | 4 | 0 | 0 | 0 | 0 | 0 | 32 |
| 1 | Morris, Monte | g | 5-13 | 2-5 | 5-6 | -1 | 5 | 6 | 3 | 17 | 5 | - 1 | - 1 | -1 | 38 |
| 1 | 6 Mitrou-Long, Naz | g | 6-13 | 6-11 | 4-4 | 3 | 3 | 6 | 4 | 22 | 4 | 1 | 0 | - 1 | 36 |
| 2 | Thomas, Matt | g | 5-14 | 3-9 | 3-3 | 0 | 3 | 3 | 1 | 16 | - 1 | 3 | 0 | 2 | 35 |
| 3 | Burton, Deonte | g | 6-13 | 2-4 | 3-4 | 0 | 0 | 0 | 3 | 17 | - 1 | 5 | 2 | - 1 | 26 |
| 0 | Weiler-Babb, Nick | | 1-3 | 0-1 | 2-2 | 0 | 2 | 2 | 3 | 4 | 2 | - 1 | - 1 | 2 | 14 |
| 0 | 4 Jackson, Donovan | | 0-2 | 0-1 | 0-0 | 0 | 0 | 0 | 1 | 0 | - 1 | - 1 | 0 | 0 | 5 |
| 1 | Bowie, Darrell | | 0-1 | 0-0 | 0-2 | -1 | 2 | 3 | 2 | 0 | 0 | - 1 | 0 | - 1 | 14 |
| _ | Team | | | | | 3 | 2 | 5 | 1 | | | - 1 | | | |
| | Totals | | 23-60 | 13-31 | 17-21 | 8 | 21 | 29 | 22 | 76 | 14 | 14 | 4 | 8 | 200 |
| | FG % 1st Half: 14-30 46.7% 3FG % 1st Half: 9-18 50.0% FT % 1st Half: 5-5 100.0% | 21 | nd half: 4 | -30 30.i -13 30.i 2-16 75.i | 8% Gar | me: | 23-60 13-31 17-21 | 4 | 8.3% 1.9% 1.0% | | | | | | Deadball tebounds 3 |

West Virginia 87 • 24-7/12-6

| | | Total | 3-Ptr | | Re | boun | ds | | | | | | | |
|----|--------------------|--------|--------|--------|-----|------|-----|----|----|-----|-----|-----|-----|------|
| 20 | Player | FG-FGA | FG-FGA | FT-FTA | Off | Def | Tot | PF | TP | A | то | Blk | StI | Min |
| 11 | Adrian, Nathan f | 7-13 | 0-3 | 2-2 | 2 | 5 | 7 | 0 | 16 | 3 | 2 | - 1 | 1 | 34 |
| 20 | Watkins, Brandon f | 0-0 | 0-0 | 0-0 | 0 | 0 | 0 | 2 | 0 | 0 | 0 | 2 | 0 | 8 |
| 00 | Myers, Teyvon g | 2-4 | 0-0 | 0-0 | 0 | 3 | 3 | 1 | 4 | 2 | 0 | 0 | 0 | 10 |
| 12 | Phillip, Tarik g | 2-7 | 1-2 | 2-2 | 0 | 8 | 8 | 0 | 7 | 10 | 4 | 0 | 3 | 33 |
| 13 | Long, James g | 1-1 | 1-1 | 0-0 | 0 | 0 | 0 | 0 | 3 | 0 | 0 | 0 | 0 | 2 |
| 02 | Carter, Jevon | 3-6 | 2-3 | 5-6 | 3 | 5 | 8 | 3 | 13 | 4 | 4 | 0 | - 1 | 34 |
| 03 | Bolden, James | 0-0 | 0-0 | 0-0 | 0 | 0 | 0 | 0 | 0 | 0 | 0 | 0 | 0 | 0+ |
| 04 | Miles Jr., Daxter | 7-17 | 4-8 | 5-6 | 6 | - 1 | 7 | 3 | 23 | - 1 | 0 | 0 | 2 | 26 |
| 15 | West, Lamont | 1-4 | 0-2 | 0-2 | 0 | - 1 | - 1 | 0 | 2 | 0 | 2 | 0 | 0 | 10 |
| 23 | Ahmad, Esa | 1-6 | 0-0 | 3-4 | 2 | - 1 | 3 | 3 | 5 | - 1 | - 1 | 0 | 0 | - 11 |
| 45 | Macon, Elijah | 4-7 | 0-0 | 2-2 | 2 | 3 | 5 | 4 | 10 | 0 | - 1 | - 1 | - 1 | 21 |
| 50 | Konate, Sagaba | 1-2 | 0-0 | 2-2 | 2 | 3 | 5 | 2 | 4 | 0 | 0 | 3 | - 1 | - 11 |
| | Team | | | | - 1 | 0 | - 1 | | | | - 1 | | | |
| | Totals | 29-67 | 8-19 | 21-26 | 18 | 30 | 48 | 18 | 87 | 21 | 15 | 7 | 9 | 200 |
| | | | | | | | | | | | | | | |

t Half: 14-35 40.0% 2nd half: 15-32 46.9% Game: 29-67 43.3% Half: 6-11 54.5% 2nd half: 2-8 25.0% Game: 8-19 42.1% t Half: 9-10 90.0% 2nd half: 12-16 75.0% Game: 21-26 80.8%

fficials: Joe DeRosa, Darron George, Bret Smith

Attendance: 14528

| | Total |
|------|--------------|
| 2 34 | 76 |
| 3 44 | 87 |
| | 2 34 3 44 |

Last FG - ISU 2nd-00:20, WVU 2nd-01:12. Largest lead - ISU by 4 1st-01:39, WVU by 17 2nd-02:40. ISU led for 03:48. WVU led for 32:16. Game was tied for 03:56.



Recap

West Virginia got a season-high 23 points from Daxter Miles Jr. on Senior Night to power the 10th-ranked Mountaineers to an 87-76 victory over No. 24 lowa State in the regular season finale for both teams.

In addition to scoring 23 points, Miles grabbed seven rebounds and made five of six from the free throw line in clearly his best performance of the season.

A sell-out crowd of 14,528 helped recognize West Virginia's five seniors · Nathan Adrian, James Long, Teyvon Myers, Tarik Phillip and Brandon Watkins · which made up the starting lineup.

Long, a walk-on from Charleston, set the tone by hitting a 3 on West Virginia's opening possession of the game.

There were seven ties and 10 lead changes in the first half, WVU leading by as many as six, 9-3, and lowa State holding a four-point advantage, 39-35, with 1:39 remaining.

Miles Jr. reduced that to one on a 3 and two Elijah Macon free throws the next time down the floor gave West Virginia back the lead, 40-39. A Macon block led to another Miles 3, with 49 seconds left before Monte Morris ended the first half with lowa State's ninth triple.

The Mountaineers (24-7) used a 7-0 run at the beginning of the second half to build an eight-point lead, 50-42, and the 3-point shots the Cydones were making in the first half were not falling in the second.

lowa State (20-10) was just two of eight from behind the arc in the second half, and during a six-minute stretch late in the game when the Mountaineers built their lead to as many as 17, all of the Cyclones' points came at the free throw line off of drives to the rim.

Naz Mitrou-Long led the Cydones with 22, but 15 of those came in the first half.

Deonte Burton, who sat a good portion of the first half after picking up two quick fouls, scored 17 to match Morris' 17.

Matt Thomas contributed 16.

Adrian, playing in front of the hometown crowd for the last time, scored 16 points, grabbed seven rebounds and handed out three assists

Jevon Carter scored 13, Macon had 10 off the bench and Phillip was close to a triple-double with seven points, eight rebounds and 10 assists.

WVU was 21 of 26 from the free throw line and had a sizable 48-29 advantage on the glass.

Notebook

The victory assured West Virginia of its second straight single-digit loss season. The last time that happened was in 1982-83 when college basketball played a 26-game regular season schedule and the Mountaineers were competing in the Atlantic 10 Conference.











2016-17 Mountaineer Basketball West Virginia Combined Team Statistics (as of Mar 05, 2017) All games



| RECORD: | OVERALL | HOME | AWAY | NEUTRAL |
|----------------|---------|------|------|---------|
| ALL GAMES | 24-7 | 16-2 | 6-4 | 2-1 |
| CONFERENCE | 12-6 | 7-2 | 5-4 | 0-0 |
| NON-CONFERENCE | 12-1 | 9-0 | 1-0 | 2-1 |

| | | | | | Total | | 3-Poir | nt | F-Thro | w | | Rebou | ınds | | | | | | | | | |
|----|-------------------|-------|------|------|----------|------|---------|------|---------|------|-----|-------|------|------|-----|----|-----|-----|-----|-----|------|------|
| ## | Player | gp-gs | min | avg | fg-fga | fg% | 3fg-fga | 3fg% | ft-fta | ft% | off | def | tot | avg | pf | dq | a | to | blk | stl | pts | avg |
| 02 | Carter, Jevon | 31-30 | 973 | 31.4 | 136-303 | .449 | 52-144 | .361 | 76-99 | .768 | 31 | 123 | 154 | 5.0 | 79 | 0 | 123 | 60 | 6 | 85 | 400 | 12.9 |
| 23 | Ahmad, Esa | 28-27 | 661 | 23.6 | 112-230 | .487 | 12-33 | .364 | 84-124 | .677 | 51 | 64 | 115 | 4.1 | 59 | 1 | 46 | 51 | 18 | 29 | 320 | 11.4 |
| 11 | Adrian, Nathan | 31-31 | 923 | 29.8 | 109-251 | .434 | 31-98 | .316 | 71-96 | .740 | 84 | 104 | 188 | 6.1 | 63 | 0 | 93 | 47 | 10 | 42 | 320 | 10.3 |
| 12 | Phillip, Tarik | 31-14 | 752 | 24.3 | 92-227 | .405 | 28-76 | .368 | 77-105 | .733 | 21 | 72 | 93 | 3.0 | 61 | 1 | 100 | 50 | 9 | 61 | 289 | 9.3 |
| 04 | Miles Jr., Daxter | 27-20 | 564 | 20.9 | 90-194 | .464 | 34-100 | .340 | 33-55 | .600 | 32 | 27 | 59 | 2.2 | 56 | 0 | 46 | 24 | 2 | 37 | 247 | 9.1 |
| 00 | Myers, Teyvon | 31-1 | 426 | 13.7 | 71-162 | .438 | 12-28 | .429 | 40-56 | .714 | 14 | 28 | 42 | 1.4 | 31 | 0 | 49 | 34 | 1 | 20 | 194 | 6.3 |
| 15 | West, Lamont | 31-0 | 387 | 12.5 | 59-145 | .407 | 32-89 | .360 | 38-48 | .792 | 22 | 40 | 62 | 2.0 | 53 | 0 | 15 | 11 | 8 | 9 | 188 | 6.1 |
| 45 | Macon, Elijah | 29-21 | 420 | 14.5 | 68-114 | .596 | 0-0 | .000 | 37-60 | .617 | 41 | 63 | 104 | 3.6 | 64 | 1 | 14 | 26 | 11 | 7 | 173 | 6.0 |
| 20 | Watkins, Brandon | 30-9 | 388 | 12.9 | 62-104 | .596 | 0-0 | .000 | 22-42 | .524 | 33 | 57 | 90 | 3.0 | 54 | 1 | 8 | 20 | 18 | 12 | 146 | 4.9 |
| 50 | Konate, Sagaba | 31-1 | 348 | 11.2 | 56-98 | .571 | 0-0 | .000 | 27-42 | .643 | 42 | 47 | 89 | 2.9 | 62 | 0 | 9 | 26 | 44 | 12 | 139 | 4.5 |
| 03 | Bolden, James | 22-0 | 145 | 6.6 | 30-65 | .462 | 20-45 | .444 | 7-12 | .583 | 7 | 14 | 21 | 1.0 | 20 | 0 | 8 | 9 | 1 | 7 | 87 | 4.0 |
| 13 | Long, James | 13-1 | 72 | 5.5 | 8-19 | .421 | 7-15 | .467 | 2-3 | .667 | 1 | 2 | 3 | 0.2 | 7 | 0 | 3 | 2 | 0 | 8 | 25 | 1.9 |
| 25 | Bender, Maciej | 20-0 | 140 | 7.0 | 13-38 | .342 | 1-6 | .167 | 9-16 | .563 | 13 | 14 | 27 | 1.4 | 15 | 0 | 8 | 4 | 10 | 2 | 36 | 1.8 |
| 14 | Harler, Chase | 16-0 | 95 | 5.9 | 8-28 | .286 | 4-13 | .308 | 3-7 | .429 | 1 | 5 | 6 | 0.4 | 11 | 0 | 8 | 4 | 0 | 6 | 23 | 1.4 |
| 21 | Routt, Logan | 11-0 | 31 | 2.8 | 4-5 | .800 | 0-0 | .000 | 4-6 | .667 | 8 | 4 | 12 | 1.1 | 6 | 0 | 1 | 2 | 3 | 0 | 12 | 1.1 |
| | Team | | | | | | | | | | 49 | 39 | 88 | | 4 | | | 13 | | | | |
| | Total | 31 | 6325 | | 918-1983 | .463 | 233-647 | .360 | 530-771 | .687 | 450 | 703 | 1153 | 37.2 | 645 | 4 | 531 | 383 | 141 | 337 | 2599 | 83.8 |
| | Opponents | 31 | 6325 | | 689-1629 | .423 | 211-593 | .356 | 483-705 | .685 | 346 | 726 | 1072 | 34.6 | 672 | 21 | 378 | 657 | 116 | 172 | 2072 | 66.8 |

| TEAM STATISTICS | WVU | OPP | _ | Date | Opponent | | Score | Att. |
|------------------------|-----------|----------|----|----------|--------------------------|-----|--------|-------|
| SCORING | 2599 | 2072 | | 11/11/16 | MOUNT ST. MARY'S | W | 87-59 | 10510 |
| Points per game | 83.8 | 66.8 | | 11/14/16 | MISSISSIPPI VALLEY STATE | W | 107-66 | 7807 |
| Scoring margin | +17.0 | - | + | 11/20/16 | NEW HAMPSHIRE | W | 100-41 | 8842 |
| FIELD GOALS-ATT | 918-1983 | 689-1629 | ^ | 11/24/16 | vs Illinois | W | 89-57 | 2451 |
| Field goal pct | .463 | .423 | ^ | 11/25/16 | vs Temple | L | 77-81 | 3713 |
| 3 POINT FG-ATT | 233-647 | 211-593 | + | 11/28/16 | MANHATTAN | W | 108-61 | 8190 |
| 3-point FG pct | .360 | .356 | | 12/03/16 | at Virginia | W | 66-57 | 14623 |
| 3-pt FG made per game | 7.5 | 6.8 | # | 12/07/16 | vs Western Carolina | W | 90-37 | 8384 |
| FREE THROWS-ATT | 530-771 | 483-705 | | 12/10/16 | VMI | W | 90-55 | 9023 |
| Free throw pct | .687 | .685 | | 12/17/16 | UMKC | W | 112-67 | 8800 |
| F-Throws made per game | 17.1 | 15.6 | | 12/20/16 | RADFORD | W | 84-57 | 8311 |
| REBOUNDS | 1153 | 1072 | | 12/23/16 | NORTHERN KENTUCKY | W | 92-61 | 10197 |
| Rebounds per game | 37.2 | 34.6 | * | 12/30/16 | at Oklahoma State | W | 92-75 | 13611 |
| Rebounding margin | +2.6 | - | * | 01/03/17 | at Texas Tech | Lot | 76-77 | 10013 |
| ASSISTS | 531 | 378 | * | 01/07/17 | TCU | W | 82-70 | 12568 |
| Assists per game | 17.1 | 12.2 | * | 01/10/17 | BAYLOR | W | 89-68 | 14632 |
| TURNOVERS | 383 | 657 | * | 01/14/17 | at Texas | W | 74-72 | 10751 |
| Turnovers per game | 12.4 | 21.2 | * | 01/18/17 | OKLAHOMA | Lot | 87-89 | 11895 |
| Turnover margin | +8.8 | - | * | 01/21/17 | at Kansas State | L | 75-79 | 12528 |
| Assist/turnover ratio | 1.4 | 0.6 | * | 01/24/17 | KANSAS | W | 85-69 | 13694 |
| STEALS | 337 | 172 | \$ | 01/28/17 | TEXAS A&M | W | 81-77 | 12836 |
| Steals per game | 10.9 | 5.5 | * | 01/31/17 | at Iowa State | W | 85-72 | 14384 |
| BLOCKS | 141 | 116 | * | 02/04/17 | OKLAHOMA STATE | L | 75-82 | 14225 |
| Blocks per game | 4.5 | 3.7 | * | 02/08/17 | at Oklahoma | W | 61-50 | 8608 |
| ATTENDANCE | 204742 | 130055 | * | 02/11/17 | KANSAS STATE | W | 85-66 | 14074 |
| Home games-Avg/Game | 18-11375 | 10-11551 | * | 02/13/17 | at Kansas | Lot | 80-84 | 16300 |
| Neutral site-Avg/Game | - | 3-4849 | * | 02/18/17 | TEXAS TECH | Wo2 | 83-74 | 14150 |
| | | | * | 02/20/17 | TEXAS | W | 77-62 | 10460 |
| Score by Periods 1st | 2nd OT OT | | * | 02/25/17 | at TCU | W | 61-60 | 6486 |
| 3 | 1298 34 1 | | * | 02/27/17 | at Baylor | L | 62-71 | 8203 |
| Opponents 939 | 1088 41 | 4 2072 | * | 03/03/17 | IOWĂ STATE | W | 87-76 | 14528 |

⁺ NIT Season Tip-Off, Morgantown, W.Va. ^ NIT Season Tip-Off, Brooklyn, N.Y. # Charleston, W.Va. \$ SEC/Big 12 Challenge * = Conference game



2016-17 Mountaineer Basketball West Virginia Combined Team Statistics (as of Mar 03, 2017) Conference games



| RECORD: | OVERALL | HOME | AWAY | NEUTRAL |
|----------------|---------|------|------|---------|
| ALL GAMES | 12-6 | 7-2 | 5-4 | 0-0 |
| CONFERENCE | 12-6 | 7-2 | 5-4 | 0-0 |
| NON-CONFERENCE | 0-0 | 0-0 | 0-0 | 0-0 |

| | | | | | Total | | 3-Poir | nt | F-Thro | W | | Rebou | ınds | | | | | | | | | |
|----|-------------------|-------|------|------|----------|-------|---------|-------|---------|------|-----|-------|------|------|-----|----|-----|-----|-----|-----|------|------|
| ## | Player | gp-gs | min | avg | fg-fga | fg% | 3fg-fga | 3fg% | ft-fta | ft% | off | def | tot | avg | pf | dq | a | to | blk | stl | pts | avg |
| 02 | Carter, Jevon | 18-17 | 617 | 34.3 | 90-204 | .441 | 33-92 | .359 | 50-65 | .769 | 23 | 81 | 104 | 5.8 | 57 | 0 | 68 | 39 | 1 | 44 | 263 | 14.6 |
| 11 | Adrian, Nathan | 18-18 | 583 | 32.4 | 63-139 | .453 | 22-58 | .379 | 41-55 | .745 | 41 | 66 | 107 | 5.9 | 41 | 0 | 46 | 33 | 9 | 24 | 189 | 10.5 |
| 23 | Ahmad, Esa | 15-14 | 354 | 23.6 | 54-113 | .478 | 4-12 | .333 | 39-52 | .750 | 21 | 32 | 53 | 3.5 | 37 | 1 | 20 | 32 | 11 | 13 | 151 | 10.1 |
| 12 | Phillip, Tarik | 18-8 | 485 | 26.9 | 49-143 | .343 | 16-45 | .356 | 62-77 | .805 | 14 | 42 | 56 | 3.1 | 43 | 1 | 65 | 36 | 9 | 36 | 176 | 9.8 |
| 04 | Miles Jr., Daxter | 17-13 | 390 | 22.9 | 56-130 | .431 | 17-63 | .270 | 23-37 | .622 | 25 | 20 | 45 | 2.6 | 37 | 0 | 27 | 15 | 1 | 18 | 152 | 8.9 |
| 45 | Macon, Elijah | 17-10 | 266 | 15.6 | 45-69 | .652 | 0-0 | .000 | 20-29 | .690 | 25 | 40 | 65 | 3.8 | 46 | 1 | 7 | 18 | 8 | 3 | 110 | 6.5 |
| 15 | West, Lamont | 18-0 | 247 | 13.7 | 33-83 | .398 | 22-57 | .386 | 16-19 | .842 | 9 | 25 | 34 | 1.9 | 33 | 0 | 5 | 7 | 3 | 2 | 104 | 5.8 |
| 50 | Konate, Sagaba | 18-0 | 219 | 12.2 | 33-54 | .611 | 0-0 | .000 | 16-21 | .762 | 27 | 27 | 54 | 3.0 | 41 | 0 | 5 | 15 | 23 | 6 | 82 | 4.6 |
| 00 | Myers, Teyvon | 18-1 | 219 | 12.2 | 30-78 | .385 | 4-14 | .286 | 16-26 | .615 | 7 | 16 | 23 | 1.3 | 13 | 0 | 34 | 20 | 0 | 8 | 80 | 4.4 |
| 03 | Bolden, James | 11-0 | 49 | 4.5 | 14-30 | .467 | 9-19 | .474 | 4-6 | .667 | 2 | 5 | 7 | 0.6 | 9 | 0 | 4 | 4 | 0 | 2 | 41 | 3.7 |
| 20 | Watkins, Brandon | 18-8 | 217 | 12.1 | 25-47 | .532 | 0-0 | .000 | 7-13 | .538 | 14 | 24 | 38 | 2.1 | 38 | 1 | 4 | 13 | 6 | 2 | 57 | 3.2 |
| 13 | Long, James | 3-1 | 5 | 1.7 | 1-1 | 1.000 | 1-1 | 1.000 | 0-0 | .000 | 0 | 0 | 0 | 0.0 | 0 | 0 | 0 | 0 | 0 | 0 | 3 | 1.0 |
| 21 | Routt, Logan | 2-0 | 3 | 1.5 | 1-1 | 1.000 | 0-0 | .000 | 0-0 | .000 | 1 | 0 | 1 | 0.5 | 0 | 0 | 0 | 0 | 0 | 0 | 2 | 1.0 |
| 25 | Bender, Maciej | 9-0 | 57 | 6.3 | 3-15 | .200 | 0-2 | .000 | 0-0 | .000 | 4 | 3 | 7 | 8.0 | 6 | 0 | 4 | 1 | 6 | 1 | 6 | 0.7 |
| 14 | Harler, Chase | 6-0 | 14 | 2.3 | 0-3 | .000 | 0-3 | .000 | 0-0 | .000 | 0 | 0 | 0 | 0.0 | 2 | 0 | 1 | 1 | 0 | 0 | 0 | 0.0 |
| | Team | | | | | | | | | | 25 | 22 | 47 | | 2 | | | 10 | | | | |
| | Total | 18 | 3725 | | 497-1110 | .448 | 128-366 | .350 | 294-400 | .735 | 238 | 403 | 641 | 35.6 | 405 | 4 | 290 | 244 | 77 | 159 | 1416 | 78.7 |
| | Opponents | 18 | 3725 | | 423-953 | .444 | 128-331 | .387 | 322-458 | .703 | 187 | 419 | 606 | 33.7 | 372 | 10 | 230 | 319 | 67 | 108 | 1296 | 72.0 |

| TEAM STATISTICS | WVU | OPP |
|------------------------|----------|---------|
| SCORING | 1416 | 1296 |
| Points per game | 78.7 | 72.0 |
| Scoring margin | +6.7 | - |
| FIELD ĞOALŠ-ATT | 497-1110 | 423-953 |
| Field goal pct | .448 | .444 |
| 3 POINT FG-ATT | 128-366 | 128-331 |
| 3-point FG pct | .350 | .387 |
| 3-pt FG made per game | 7.1 | 7.1 |
| FREE THROWS-ATT | 294-400 | 322-458 |
| Free throw pct | .735 | .703 |
| F-Throws made per game | 16.3 | 17.9 |
| REBOUNDS | 641 | 606 |
| Rebounds per game | 35.6 | 33.7 |
| Rebounding margin | +1.9 | - |
| ASSISTS | 290 | 230 |
| Assists per game | 16.1 | 12.8 |
| TURNOVERS | 244 | 319 |
| Turnovers per game | 13.6 | 17.7 |
| Turnover margin | +4.2 | - |
| Assist/turnover ratio | 1.2 | 0.7 |
| STEALS | 159 | 108 |
| Steals per game | 8.8 | 6.0 |
| BLOCKS | 77 | 67 |
| Blocks per game | 4.3 | 3.7 |
| ATTENDANCE | 120226 | 100884 |
| Home games-Avg/Game | 9-13358 | 9-11209 |
| Neutral site-Avg/Game | - | 0-0 |

| Score by Periods | 1st | 2nd | OT | OT2 | Totals |
|------------------|-----|-----|----|-----|--------|
| West Virginia | 670 | 699 | 34 | 13 | 1416 |
| Opponents | 600 | 651 | 41 | 4 | 1296 |

| | Date | Opponent | | Score | Att. |
|---|----------|-------------------|-----|-------|-------|
| * | 12/30/16 | at Oklahoma State | W | 92-75 | 13611 |
| * | 01/03/17 | at Texas Tech | Lot | 76-77 | 10013 |
| * | 01/07/17 | TCU | W | 82-70 | 12568 |
| * | 01/10/17 | BAYLOR | W | 89-68 | 14632 |
| * | 01/14/17 | at Texas | W | 74-72 | 10751 |
| * | 01/18/17 | OKLAHOMA | Lot | 87-89 | 11895 |
| * | 01/21/17 | at Kansas State | L | 75-79 | 12528 |
| * | 01/24/17 | KANSAS | W | 85-69 | 13694 |
| * | 01/31/17 | at Iowa State | W | 85-72 | 14384 |
| * | 02/04/17 | OKLAHOMA STATE | L | 75-82 | 14225 |
| * | 02/08/17 | at Oklahoma | W | 61-50 | 8608 |
| * | 02/11/17 | KANSAS STATE | W | 85-66 | 14074 |
| * | 02/13/17 | at Kansas | Lot | 80-84 | 16300 |
| * | 02/18/17 | TEXAS TECH | Wo2 | 83-74 | 14150 |
| * | 02/20/17 | TEXAS | W | 77-62 | 10460 |
| * | 02/25/17 | at TCU | W | 61-60 | 6486 |
| * | 02/27/17 | at Baylor | L | 62-71 | 8203 |
| * | 03/03/17 | IOWA STATE | W | 87-76 | 14528 |

⁺ NIT Season Tip-Off, Morgantown, W.Va.
^ NIT Season Tip-Off, Brooklyn, N.Y.
Charleston, W.Va.
\$ SEC/Big 12 Challenge
* = Conference game



2016-17 Mountaineer Basketball West Virginia Season Box Score (as of Mar 05, 2017) All games



| RECORD: | OVERALL | HOME | AWAY | NEUTRAL |
|----------------|---------|------|------|---------|
| ALL GAMES | 24-7 | 16-2 | 6-4 | 2-1 |
| CONFERENCE | 12-6 | 7-2 | 5-4 | 0-0 |
| NON-CONFERENCE | 12-1 | 9-0 | 1-0 | 2-1 |

| | | | | | Total | | 3-Poir | nt | F-Thro | w | | Rebou | ınds | | | | | | | | | |
|----|-------------------|-------|------|------|----------|-------|---------|-------|---------|------|-----|-------|------|------|-----|----|-----|-----|-----|-----|------|------|
| ## | Player | gp-gs | min | avg | fg-fga | fg% | 3fg-fga | 3fg% | ft-fta | ft% | off | def | tot | avg | pf | dq | a | to | blk | stl | pts | avg |
| 02 | Carter, Jevon | 31-30 | 973 | 31.4 | 136-303 | .449 | 52-144 | .361 | 76-99 | .768 | 31 | 123 | 154 | 5.0 | 79 | 0 | 123 | 60 | 6 | 85 | 400 | 12.9 |
| | Conference-Only | 18-17 | 617 | 34.3 | 90-204 | .441 | 33-92 | .359 | 50-65 | .769 | 23 | 81 | 104 | 5.8 | 57 | 0 | 68 | 39 | 1 | 44 | 263 | 14.6 |
| 23 | Ahmad, Esa | 28-27 | 661 | 23.6 | 112-230 | .487 | 12-33 | .364 | 84-124 | .677 | 51 | 64 | 115 | 4.1 | 59 | 1 | 46 | 51 | 18 | 29 | 320 | 11.4 |
| | Conference-Only | 15-14 | 354 | 23.6 | 54-113 | .478 | 4-12 | .333 | 39-52 | .750 | 21 | 32 | 53 | 3.5 | 37 | 1 | 20 | 32 | 11 | 13 | 151 | 10.1 |
| 11 | Adrian, Nathan | 31-31 | 923 | 29.8 | 109-251 | .434 | 31-98 | .316 | 71-96 | .740 | 84 | 104 | 188 | 6.1 | 63 | 0 | 93 | 47 | 10 | 42 | 320 | 10.3 |
| | Conference-Only | 18-18 | 583 | 32.4 | 63-139 | .453 | 22-58 | .379 | 41-55 | .745 | 41 | 66 | 107 | 5.9 | 41 | 0 | 46 | 33 | 9 | 24 | 189 | 10.5 |
| 12 | Phillip, Tarik | 31-14 | 752 | 24.3 | 92-227 | .405 | 28-76 | .368 | 77-105 | .733 | 21 | 72 | 93 | 3.0 | 61 | 1 | 100 | 50 | 9 | 61 | 289 | 9.3 |
| | Conference-Only | 18-8 | 485 | 26.9 | 49-143 | .343 | 16-45 | .356 | 62-77 | .805 | 14 | 42 | 56 | 3.1 | 43 | 1 | 65 | 36 | 9 | 36 | 176 | 9.8 |
| 04 | Miles Jr., Daxter | 27-20 | 564 | 20.9 | 90-194 | .464 | 34-100 | .340 | 33-55 | .600 | 32 | 27 | 59 | 2.2 | 56 | 0 | 46 | 24 | 2 | 37 | 247 | 9.1 |
| | Conference-Only | 17-13 | 390 | 22.9 | 56-130 | .431 | 17-63 | .270 | 23-37 | .622 | 25 | 20 | 45 | 2.6 | 37 | 0 | 27 | 15 | 1 | 18 | 152 | 8.9 |
| 00 | Myers, Teyvon | 31-1 | 426 | 13.7 | 71-162 | .438 | 12-28 | .429 | 40-56 | .714 | 14 | 28 | 42 | 1.4 | 31 | 0 | 49 | 34 | 1 | 20 | 194 | 6.3 |
| | Conference-Only | 18-1 | 219 | 12.2 | 30-78 | .385 | 4-14 | .286 | 16-26 | .615 | 7 | 16 | 23 | 1.3 | 13 | 0 | 34 | 20 | 0 | 8 | 80 | 4.4 |
| 15 | West, Lamont | 31-0 | 387 | 12.5 | 59-145 | .407 | 32-89 | .360 | 38-48 | .792 | 22 | 40 | 62 | 2.0 | 53 | 0 | 15 | 11 | 8 | 9 | 188 | 6.1 |
| | Conference-Only | 18-0 | 247 | 13.7 | 33-83 | .398 | 22-57 | .386 | 16-19 | .842 | 9 | 25 | 34 | 1.9 | 33 | 0 | 5 | 7 | 3 | 2 | 104 | 5.8 |
| 45 | Macon, Elijah | 29-21 | 420 | 14.5 | 68-114 | .596 | 0-0 | .000 | 37-60 | .617 | 41 | 63 | 104 | 3.6 | 64 | 1 | 14 | 26 | 11 | 7 | 173 | 6.0 |
| | Conference-Only | 17-10 | 266 | 15.6 | 45-69 | .652 | 0-0 | .000 | 20-29 | .690 | 25 | 40 | 65 | 3.8 | 46 | 1 | 7 | 18 | 8 | 3 | 110 | 6.5 |
| 20 | Watkins, Brandon | 30-9 | 388 | | 62-104 | .596 | 0-0 | .000 | 22-42 | .524 | 33 | 57 | 90 | 3.0 | 54 | 1 | 8 | 20 | 18 | 12 | 146 | 4.9 |
| | Conference-Only | 18-8 | | 12.1 | 25-47 | .532 | 0-0 | .000 | 7-13 | .538 | 14 | 24 | 38 | 2.1 | 38 | 1 | 4 | 13 | 6 | 2 | 57 | 3.2 |
| 50 | Konate, Sagaba | 31-1 | 348 | 11.2 | 56-98 | .571 | 0-0 | .000 | 27-42 | .643 | 42 | 47 | 89 | 2.9 | 62 | 0 | 9 | 26 | 44 | 12 | 139 | 4.5 |
| | Conference-Only | 18-0 | 219 | 12.2 | 33-54 | .611 | 0-0 | .000 | 16-21 | .762 | 27 | 27 | 54 | 3.0 | 41 | 0 | 5 | 15 | 23 | 6 | 82 | 4.6 |
| 03 | Bolden, James | 22-0 | 145 | 6.6 | 30-65 | .462 | 20-45 | .444 | 7-12 | .583 | 7 | 14 | 21 | 1.0 | 20 | 0 | 8 | 9 | 1 | 7 | 87 | 4.0 |
| | Conference-Only | 11-0 | 49 | 4.5 | 14-30 | .467 | 9-19 | .474 | 4-6 | .667 | 2 | 5 | 7 | 0.6 | 9 | 0 | 4 | 4 | 0 | 2 | 41 | 3.7 |
| 13 | Long, James | 13-1 | 72 | 5.5 | 8-19 | .421 | 7-15 | .467 | 2-3 | .667 | 1 | 2 | 3 | 0.2 | 7 | 0 | 3 | 2 | 0 | 8 | 25 | 1.9 |
| | Conference-Only | 3-1 | 5 | 1.7 | 1-1 | 1.000 | 1-1 | 1.000 | 0-0 | .000 | 0 | 0 | 0 | 0.0 | 0 | 0 | 0 | 0 | 0 | 0 | 3 | 1.0 |
| 25 | Bender, Maciej | 20-0 | 140 | 7.0 | 13-38 | .342 | 1-6 | .167 | 9-16 | .563 | 13 | 14 | 27 | 1.4 | 15 | 0 | 8 | 4 | 10 | 2 | 36 | 1.8 |
| | Conference-Only | 9-0 | 57 | 6.3 | 3-15 | .200 | 0-2 | .000 | 0-0 | .000 | 4 | 3 | 7 | 8.0 | 6 | 0 | 4 | 1 | 6 | 1 | 6 | 0.7 |
| 14 | Harler, Chase | 16-0 | 95 | 5.9 | 8-28 | .286 | 4-13 | .308 | 3-7 | .429 | 1 | 5 | 6 | 0.4 | 11 | 0 | 8 | 4 | 0 | 6 | 23 | 1.4 |
| | Conference-Only | 6-0 | 14 | 2.3 | 0-3 | .000 | 0-3 | .000 | 0-0 | .000 | 0 | 0 | 0 | 0.0 | 2 | 0 | 1 | 1 | 0 | 0 | 0 | 0.0 |
| 21 | Routt, Logan | 11-0 | 31 | 2.8 | 4-5 | .800 | 0-0 | .000 | 4-6 | .667 | 8 | 4 | 12 | 1.1 | 6 | 0 | 1 | 2 | 3 | 0 | 12 | 1.1 |
| | Conference-Only | 2-0 | 3 | 1.5 | 1-1 | 1.000 | 0-0 | .000 | 0-0 | .000 | 1 | 0 | 1 | 0.5 | 0 | 0 | 0 | 0 | 0 | 0 | 2 | 1.0 |
| | Team | | | | | | | | | | 49 | 39 | 88 | | 4 | | | 13 | | | | |
| | Team | | | | | | | | | | 25 | 22 | 47 | | 2 | | | 10 | | | | |
| | Total | 31 | 6325 | | 918-1983 | .463 | 233-647 | .360 | 530-771 | .687 | 450 | 703 | 1153 | 37.2 | 645 | 4 | 531 | 383 | 141 | 337 | 2599 | 83.8 |
| | Conference-Only | 18 | 3725 | | 497-1110 | | 128-366 | | 294-400 | .735 | 238 | 403 | 641 | 35.6 | 405 | 4 | 290 | 244 | 77 | 159 | 1416 | 78.7 |
| | Opponents | 31 | 6325 | | 689-1629 | | 211-593 | | 483-705 | .685 | 346 | 726 | 1072 | 34.6 | 672 | 21 | 378 | 657 | 116 | 172 | 2072 | 66.8 |
| | Conference-Only | 18 | 3725 | | 423-953 | .444 | 128-331 | .387 | 322-458 | .703 | 187 | 419 | 606 | 33.7 | 372 | 10 | 230 | 319 | 67 | 108 | 1296 | 72.0 |

| Score by Periods | 1st | 2nd | OT | OT2 | Totals |
|------------------|------|------|----|-----|--------|
| West Virginia | 1254 | 1298 | 34 | 13 | 2599 |
| Opponents | 939 | 1088 | 41 | 4 | 2072 |



2016-17 Mountaineer Basketball West Virginia Season Schedule/Results & Leaders (as of Mar 05, 2017) All games



| RECORD: | OVERALL | HOME | AWAY | NEUTRAL |
|----------------|---------|------|------|---------|
| ALL GAMES | 24-7 | 16-2 | 6-4 | 2-1 |
| CONFERENCE | 12-6 | 7-2 | 5-4 | 0-0 |
| NON-CONFERENCE | 12-1 | 9-0 | 1-0 | 2-1 |

| 11/11/16 | MOUNT ST. MARY'S | | | | | High Points | High Rebounds |
|----------|--------------------------|-----|--------|-----|-------|-----------------------|----------------------|
| | | W | 87-59 | | 10510 | (13)Adrian, Nathan | (8)Watkins, Brandon |
| | | | | | | | (8)West, Lamont |
| 11/14/16 | MISSISSIPPI VALLEY STATE | W | 107-66 | | 7807 | (15)Adrian, Nathan | (14)Adrian, Nathan |
| 11/20/16 | +NEW HAMPSHIRE | W | 100-41 | | 8842 | (14)Ahmad, Esa | (8)Ahmad, Esa |
| 11/24/16 | ^vs Illinois | W | 89-57 | | 2451 | (13)Adrian, Nathan | (8)Adrian, Nathan |
| 11/25/16 | ^vs Temple | | 77-81 | L | 3713 | (19)Ahmad, Esa | (7)Adrian, Nathan |
| 11/28/16 | +MANHATTAN | W | 108-61 | | 8190 | (19)Ahmad, Esa | (7)Adrian, Nathan |
| 12/03/16 | at Virginia | W | 66-57 | | 14623 | (11)Carter, Jevon | (7)Ahmad, Esa |
| 12/07/16 | #vs Western Carolina | W | 90-37 | | 8384 | (14)Ahmad, Esa | (8)Ahmad, Esa |
| 12/10/16 | VMI | W | 90-55 | | 9023 | (20)Miles Jr., Daxter | (10)Watkins, Brandon |
| 12/17/16 | UMKC | W | 112-67 | | 8800 | (13)Adrian, Nathan | (7)Macon, Elijah |
| 12/20/16 | RADFORD | W | 84-57 | | 8311 | (17)Ahmad, Esa | (6)Adrian, Nathan |
| 12/23/16 | NORTHERN KENTUCKY | W | 92-61 | | 10197 | (16)Phillip, Tarik | (8)Adrian, Nathan |
| 12/30/16 | *at Oklahoma State | W | 92-75 | | 13611 | (22)Miles Jr., Daxter | (8)Adrian, Nathan |
| 01/03/17 | *at Texas Tech | | 76-77 | Lot | 10013 | (13)Ahmad, Esa | (6)Ahmad, Esa |
| | | | | | | | (6)Adrian, Nathan |
| 01/07/17 | *TCU | W | 82-70 | | 12568 | (22)Miles Jr., Daxter | (9)Adrian, Nathan |
| 01/10/17 | *BAYLOR | W | 89-68 | | 14632 | (22)Adrian, Nathan | (6)Adrian, Nathan |
| 01/14/17 | *at Texas | W | 74-72 | | 10751 | (17)Carter, Jevon | (6)Adrian, Nathan |
| 01/18/17 | *OKLAHOMA | | 87-89 | Lot | 11895 | (23)Carter, Jevon | (11)Carter, Jevon |
| 01/21/17 | *at Kansas State | | 75-79 | L | 12528 | (20)Phillip, Tarik | (10)Carter, Jevon |
| 01/24/17 | *KANSAS | W | 85-69 | | 13694 | (27)Ahmad, Esa | (8)Carter, Jevon |
| 01/28/17 | \$TEXAS A&M | W | 81-77 | | 12836 | (19)Carter, Jevon | (9)Carter, Jevon |
| 01/31/17 | *at Iowa State | W | 85-72 | | 14384 | (23)Adrian, Nathan | (11)Adrian, Nathan |
| 02/04/17 | *OKLAHOMA STATE | | 75-82 | L | 14225 | (21)West, Lamont | (5)Macon, Elijah |
| 02/08/17 | *at Oklahoma | W | 61-50 | | 8608 | (17)Bolden, James | (7)Adrian, Nathan |
| 02/11/17 | *KANSAS STATE | W | 85-66 | | 14074 | (19)Carter, Jevon | (9)Carter, Jevon |
| | | | | | | | (9)West, Lamont |
| 02/13/17 | *at Kansas | | 80-84 | Lot | 16300 | (20)Ahmad, Esa | (8)Macon, Elijah |
| 02/18/17 | *TEXAS TECH | Wo2 | 83-74 | | 14150 | (24)Carter, Jevon | (12)Macon, Elijah |
| 02/20/17 | *TEXAS | W | 77-62 | | 10460 | (24)Carter, Jevon | (10)Carter, Jevon |
| 02/25/17 | *at TCU | W | 61-60 | | 6486 | (15)Carter, Jevon | (8)Adrian, Nathan |
| 02/27/17 | *at Baylor | | 62-71 | L | 8203 | (18)Carter, Jevon | (9)Carter, Jevon |
| 03/03/17 | *IOWA STATE | W | 87-76 | | 14528 | (23)Miles Jr., Daxter | (8)Phillip, Tarik |
| | | | | | | | (8)Carter, Jevon |

⁺ NIT Season Tip-Off, Morgantown, W.Va. ^ NIT Season Tip-Off, Brooklyn, N.Y. # Charleston, W.Va. \$ SEC/Big 12 Challenge * = Conference game

| Attendance Summary | Games | Attend | Avg/Game |
|--------------------|-------|--------|----------|
| Home | 18 | 204742 | 11375 |
| Away | 10 | 115507 | 11551 |
| Neutral | 3 | 14548 | 4849 |
| Total | 31 | 334797 | 10800 |





TEAM STATISTICS

| | | | | Total | - 1 | 3-Point | ers | Free thr | rows | | Rebou | nds | - 1 | | | | | | | |
|------------------------|----------|--------|-----|----------|------|---------|------|----------|------|-----|-------|------|------|-----|-----|-----|-----|-----|------|------|
| Opponent | Date | Score | | fg-fga | pct | 3fg-fga | pct | ft-fta | pct | off | def | tot | avg | pf | a | t/o | blk | stl | pts | avg |
| MOUNT ST. MARY'S | 11/11/16 | 87-59 | W | 32-67 | .478 | 6-18 | .333 | 17-29 | .586 | 19 | 26 | 45 | 45.0 | 21 | 12 | 13 | 7 | 6 | 87 | 87.0 |
| MISSISSIPPI VALLEY STA | 11/14/16 | 107-66 | W | 41-83 | .494 | 9-25 | .360 | 16-22 | .727 | 18 | 31 | 49 | 47.0 | 23 | 29 | 10 | 6 | 16 | 107 | 97.0 |
| NEW HAMPSHIRE | 11/20/16 | 100-41 | W | 37-68 | .544 | 15-32 | .469 | 11-20 | .550 | 10 | 26 | 36 | 43.3 | 16 | 24 | 11 | 4 | 19 | 100 | 98.0 |
| vs Illinois | 11/24/16 | 89-57 | W | 33-72 | .458 | 6-19 | .316 | 17-30 | .567 | 19 | 25 | 44 | 43.5 | 19 | 15 | 6 | 3 | 15 | 89 | 95.8 |
| vs Temple | 11/25/16 | 77-81 | L | 29-67 | .433 | 8-20 | .400 | 11-18 | .611 | 20 | 18 | 38 | 42.4 | 23 | 14 | 16 | 1 | 8 | 77 | 92.0 |
| MANHATTAN | 11/28/16 | 108-61 | W | 35-74 | .473 | 8-18 | .444 | 30-43 | .698 | 19 | 21 | 40 | 42.0 | 17 | 24 | 11 | 5 | 18 | 108 | 94.7 |
| at Virginia | 12/03/16 | 66-57 | W | 23-51 | .451 | 4-15 | .267 | 16-19 | .842 | 8 | 20 | 28 | 40.0 | 16 | 13 | 8 | 1 | 10 | 66 | 90.6 |
| vs Western Carolina | 12/07/16 | 90-37 | W | 30-61 | .492 | 8-26 | .308 | 22-31 | .710 | 13 | 23 | 36 | 39.5 | 13 | 24 | 13 | 8 | 21 | 90 | 90.5 |
| VMI | 12/10/16 | 90-55 | W | 27-61 | .443 | 10-19 | .526 | 26-42 | .619 | 23 | 26 | 49 | 40.6 | 20 | 19 | 12 | 6 | 10 | 90 | 90.4 |
| UMKC | 12/17/16 | 112-67 | W | 41-77 | .532 | 11-32 | .344 | 19-27 | .704 | 18 | 22 | 40 | 40.5 | 17 | 21 | 7 | 5 | 16 | 112 | 92.6 |
| RADFORD | 12/20/16 | 84-57 | W | 32-65 | .492 | 5-14 | .357 | 15-31 | .484 | 17 | 20 | 37 | 40.2 | 18 | 14 | 10 | 6 | 11 | 84 | 91.8 |
| NORTHERN KENTUCKY | 12/23/16 | 92-61 | W | 32-62 | .516 | 4-17 | .235 | 24-36 | .667 | 11 | 23 | 34 | 39.7 | 24 | 13 | 8 | 8 | 17 | 92 | 91.8 |
| at Oklahoma State | 12/30/16 | 92-75 | W | 33-60 | .550 | 6-16 | .375 | 20-26 | .769 | 13 | 20 | 33 | 39.2 | 29 | 24 | 12 | 6 | 8 | 92 | 91.8 |
| at Texas Tech | 01/03/17 | 76-77 | Lot | 28-59 | .475 | 7-21 | .333 | 13-24 | .542 | 12 | 20 | 32 | 38.6 | 26 | 15 | 14 | 3 | 9 | 76 | 90.7 |
| TCU | 01/07/17 | 82-70 | W | 33-72 | .458 | 7-23 | .304 | 9-14 | .643 | 20 | 18 | 38 | 38.6 | 18 | 23 | 9 | 5 | 8 | 82 | 90.1 |
| BAYLOR | 01/10/17 | 89-68 | W | 33-69 | .478 | 9-20 | .450 | 14-23 | .609 | 14 | 18 | 32 | 38.2 | 20 | 20 | 12 | 6 | 15 | 89 | 90.1 |
| at Texas | 01/14/17 | 74-72 | W | 24-52 | .462 | 4-18 | .222 | 22-32 | .688 | 10 | 19 | 29 | 37.6 | 21 | 6 | 15 | 3 | 8 | 74 | 89.1 |
| OKLAHOMA | 01/18/17 | 87-89 | Lot | 31-71 | .437 | 7-25 | .280 | 18-29 | .621 | 18 | 26 | 44 | 38.0 | 21 | 17 | 13 | 9 | 6 | 87 | 89.0 |
| at Kansas State | 01/21/17 | 75-79 | L | 23-55 | .418 | 8-21 | .381 | 21-24 | .875 | 14 | 23 | 37 | 37.9 | 30 | 11 | 23 | 2 | 7 | 75 | 88.3 |
| KANSAS | 01/24/17 | 85-69 | W | 29-60 | .483 | 8-20 | .400 | 19-23 | .826 | 13 | 26 | 39 | 38.0 | 18 | 22 | 8 | 4 | 9 | 85 | 88.1 |
| TEXAS A&M | 01/28/17 | 81-77 | W | 29-65 | .446 | 11-26 | .423 | 12-23 | .522 | 17 | 19 | 36 | 37.9 | 13 | 19 | 14 | 4 | 11 | 81 | 87.8 |
| at Iowa State | 01/31/17 | 85-72 | W | 29-60 | .483 | 10-21 | .476 | 17-20 | .850 | 12 | 24 | 36 | 37.8 | 16 | 13 | 15 | 4 | 7 | 85 | 87.6 |
| OKLAHOMA STATE | 02/04/17 | 75-82 | L | 26-54 | .481 | 12-33 | .364 | 11-15 | .733 | 7 | 9 | 16 | 36.9 | 24 | 17 | 9 | 2 | 5 | 75 | 87.1 |
| at Oklahoma | 02/08/17 | 61-50 | W | 20-54 | .370 | 9-19 | .474 | 12-16 | .750 | 10 | 22 | 32 | 36.7 | 17 | 12 | 14 | 8 | 12 | 61 | 86.0 |
| KANSAS STATE | 02/11/17 | 85-66 | W | 32-64 | .500 | 4-12 | .333 | 17-21 | .810 | 13 | 34 | 47 | 37.1 | 30 | 15 | 18 | 2 | 6 | 85 | 86.0 |
| at Kansas | 02/13/17 | 80-84 | Lot | 26-63 | .413 | 8-21 | .381 | 20-29 | .690 | 12 | 32 | 44 | 37.3 | 31 | 12 | 21 | 3 | 11 | 80 | 85.7 |
| TEXAS TECH | 02/18/17 | 83-74 | Wot | 27-65 | .415 | 5-24 | .208 | 24-31 | .774 | 16 | 27 | 43 | 37.6 | 19 | 13 | 15 | 0 | 12 | 83 | 85.6 |
| TEXAS | 02/20/17 | 77-62 | W | 28-61 | .459 | 10-24 | .417 | 11-13 | .846 | 10 | 22 | 32 | 37.4 | 18 | 20 | 12 | 5 | 7 | 77 | 85.3 |
| at TCU | 02/25/17 | 61-60 | W | 24-65 | .369 | 3-14 | .214 | 10-15 | .667 | 17 | 19 | 36 | 37.3 | 20 | 14 | 11 | 5 | 12 | 61 | 84.5 |
| at Baylor | 02/27/17 | 62-71 | L | 22-59 | .373 | 3-15 | .200 | 15-19 | .789 | 9 | 14 | 23 | 36.8 | 29 | 15 | 8 | 3 | 8 | 62 | 83.7 |
| IOWA STATE | 03/03/17 | 87-76 | W | 29-67 | .433 | 8-19 | .421 | 21-26 | .808 | 18 | 30 | 48 | 37.2 | 18 | 21 | 15 | 7 | 9 | 87 | 83.8 |
| West Virginia | | 2599 | | 918-1983 | .463 | | .360 | 530-771 | .687 | 450 | | 1153 | | | | | | | 2599 | 83.8 |
| Opponents | | 2072 | | 689-1629 | .423 | 211-593 | .356 | 483-705 | .685 | 346 | 726 | 1072 | 34.6 | 672 | 378 | 657 | 116 | 172 | 2072 | 66.8 |

Games played: 31 Points/game: 83.8 FG Pct: 46.3 3FG Pct: 36.0 FT Pct: 68.7 Rebounds/game: 37.2 Assists/game: 17.1 Turnovers/game: 12.4 Assist/turnover ratio: 1.4 Steals/game: 10.9 Blocks/game: 4.5





OPPONENT STATISTICS

| | | | | Total | | 3-Point | ers | Free thre | ows | | Rebou | ınds | - 1 | | | | | | | |
|------------------------|----------|--------|-----|----------|------|---------|------|-----------|------|-----|-------|------|------|-----|-----|-----|-----|-----|------|------|
| Opponent | Date | Score | | fg-fga | pct | 3fg-fga | pct | ft-fta | pct | off | def | tot | avg | pf | a | t/o | blk | stl | pts | avg |
| MOUNT ST. MARY'S | 11/11/16 | 87-59 | W | 19-54 | .352 | 7-24 | .292 | 14-20 | .700 | 11 | 21 | 32 | 32.0 | 25 | 10 | 21 | 5 | 6 | 59 | 59.0 |
| MISSISSIPPI VALLEY STA | 11/14/16 | 107-66 | W | 22-54 | .407 | 5-13 | .385 | 17-27 | .630 | 9 | 27 | 36 | 34.0 | 18 | 13 | 26 | 4 | 5 | 66 | 62.5 |
| NEW HAMPSHIRE | 11/20/16 | 100-41 | W | 14-46 | .304 | 4-21 | .190 | 9-12 | .750 | 8 | 28 | 36 | 34.7 | 18 | 8 | 34 | 2 | 4 | 41 | 55.3 |
| vs Illinois | 11/24/16 | 89-57 | W | 22-56 | .393 | 4-17 | .235 | 9-17 | .529 | 16 | 24 | 40 | 36.0 | 24 | 10 | 24 | 1 | 2 | 57 | 55.8 |
| vs Temple | 11/25/16 | 77-81 | L | 25-52 | .481 | 10-19 | .526 | 21-24 | .875 | 10 | 23 | 33 | 35.4 | 16 | 16 | 19 | 10 | 7 | 81 | 60.8 |
| MANHATTAN | 11/28/16 | 108-61 | W | 22-57 | .386 | 6-22 | .273 | 11-19 | .579 | 18 | 23 | 41 | 36.3 | 30 | 10 | 40 | 6 | 5 | 61 | 60.8 |
| at Virginia | 12/03/16 | 66-57 | W | 22-48 | .458 | 6-19 | .316 | 7-13 | .538 | 7 | 21 | 28 | 35.1 | 17 | 13 | 14 | 3 | 4 | 57 | 60.3 |
| vs Western Carolina | 12/07/16 | 90-37 | W | 13-50 | .260 | 4-18 | .222 | 7-10 | .700 | 14 | 22 | 36 | 35.2 | 25 | 10 | 34 | 2 | 5 | 37 | 57.4 |
| VMI | 12/10/16 | 90-55 | W | 19-54 | .352 | 8-25 | .320 | 9-16 | .563 | 13 | 16 | 29 | 34.6 | 32 | 14 | 22 | 6 | 6 | 55 | 57.1 |
| UMKC | 12/17/16 | 112-67 | W | 25-54 | .463 | 9-28 | .321 | 8-14 | .571 | 10 | 25 | 35 | 34.6 | 24 | 15 | 27 | 1 | 5 | 67 | 58.1 |
| RADFORD | 12/20/16 | 84-57 | W | 17-46 | .370 | 8-19 | .421 | 15-25 | .600 | 15 | 25 | 40 | 35.1 | 23 | 10 | 29 | 1 | 6 | 57 | 58.0 |
| NORTHERN KENTUCKY | 12/23/16 | 92-61 | W | 19-48 | .396 | 2-16 | .125 | 21-32 | .656 | 13 | 26 | 39 | 35.4 | 28 | 4 | 25 | 1 | 3 | 61 | 58.2 |
| at Oklahoma State | 12/30/16 | 92-75 | W | 24-53 | .453 | 7-19 | .368 | 20-33 | .606 | 14 | 18 | 32 | 35.2 | 20 | 15 | 19 | 3 | 3 | 75 | 59.5 |
| at Texas Tech | 01/03/17 | 76-77 | Lot | 25-49 | .510 | 7-13 | .538 | 20-30 | .667 | 8 | 21 | 29 | 34.7 | 25 | 16 | 13 | 4 | 1 | 77 | 60.8 |
| TCU | 01/07/17 | 82-70 | W | 24-52 | .462 | 5-14 | .357 | 17-21 | .810 | 11 | 22 | 33 | 34.6 | 15 | 14 | 18 | 0 | 5 | 70 | 61.4 |
| BAYLOR | 01/10/17 | 89-68 | W | 25-56 | .446 | 4-14 | .286 | 14-23 | .609 | 17 | 24 | 41 | 35.0 | 21 | 12 | 29 | 4 | 6 | 68 | 61.8 |
| at Texas | 01/14/17 | 74-72 | W | 23-48 | .479 | 8-22 | .364 | 18-23 | .783 | 6 | 22 | 28 | 34.6 | 23 | 12 | 19 | 4 | 4 | 72 | 62.4 |
| OKLAHOMA | 01/18/17 | 87-89 | Lot | 35-71 | .493 | 4-16 | .250 | 15-21 | .714 | 14 | 27 | 41 | 34.9 | 23 | 11 | 12 | 5 | 7 | 89 | 63.9 |
| at Kansas State | 01/21/17 | 75-79 | L | 28-56 | .500 | 6-17 | .353 | 17-31 | .548 | 12 | 19 | 31 | 34.7 | 19 | 14 | 16 | 1 | 12 | 79 | 64.7 |
| KANSAS | 01/24/17 | 85-69 | W | 25-59 | .424 | 13-29 | .448 | 6-15 | .400 | 13 | 19 | 32 | 34.6 | 22 | 16 | 13 | 2 | 3 | 69 | 64.9 |
| TEXAS A&M | 01/28/17 | 81-77 | W | 27-57 | .474 | 10-21 | .476 | 13-18 | .722 | 15 | 26 | 41 | 34.9 | 20 | 15 | 23 | 7 | 6 | 77 | 65.5 |
| at Iowa State | 01/31/17 | 85-72 | W | 23-58 | .397 | 10-26 | .385 | 16-19 | .842 | 12 | 21 | 33 | 34.8 | 20 | 17 | 16 | 2 | 8 | 72 | 65.8 |
| OKLAHOMA STATE | 02/04/17 | 75-82 | L | 25-40 | .625 | 8-13 | .615 | 24-27 | .889 | 8 | 22 | 30 | 34.6 | 20 | 12 | 19 | 0 | 4 | 82 | 66.5 |
| at Oklahoma | 02/08/17 | 61-50 | W | 16-48 | .333 | 6-14 | .429 | 12-17 | .706 | 12 | 25 | 37 | 34.7 | 17 | 7 | 23 | 7 | 8 | 50 | 65.8 |
| KANSAS STATE | 02/11/17 | 85-66 | W | 16-46 | .348 | 7-21 | .333 | 27-40 | .675 | 5 | 21 | 26 | 34.4 | 24 | 10 | 19 | 0 | 9 | 66 | 65.8 |
| at Kansas | 02/13/17 | 80-84 | Lot | 21-61 | .344 | 9-26 | .346 | 33-44 | .750 | 12 | 30 | 42 | 34.7 | 27 | 12 | 15 | 5 | 11 | 84 | 66.5 |
| TEXAS TECH | 02/18/17 | 83-74 | Wot | 27-56 | .482 | 7-16 | .438 | 13-19 | .684 | 5 | 25 | 30 | 34.5 | 22 | 14 | 20 | 3 | 4 | 74 | 66.8 |
| TEXAS | 02/20/17 | 77-62 | W | 22-49 | .449 | 3-13 | .231 | 15-20 | .750 | 7 | 24 | 31 | 34.4 | 15 | 9 | 15 | 7 | 6 | 62 | 66.6 |
| at TCU | 02/25/17 | 61-60 | W | 20-46 | .435 | 8-17 | .471 | 12-20 | .600 | 9 | 29 | 38 | 34.5 | 18 | 14 | 21 | 9 | 6 | 60 | 66.4 |
| at Baylor | 02/27/17 | 62-71 | L | 21-45 | .467 | 3-10 | .300 | 26-34 | .765 | 14 | 29 | 43 | 34.8 | 19 | 11 | 18 | 7 | 3 | 71 | 66.5 |
| IOWA STATE | 03/03/17 | 87-76 | W | 23-60 | .383 | 13-31 | .419 | 17-21 | .810 | 8 | 21 | 29 | 34.6 | 22 | 14 | 14 | 4 | 8 | 76 | 66.8 |
| Opponents | | 2072 | | 689-1629 | .423 | 211-593 | .356 | 483-705 | .685 | 346 | 726 | 1072 | 34.6 | 672 | 378 | 657 | 116 | 172 | 2072 | 66.8 |
| West Virginia | | 2599 | | 918-1983 | .463 | 233-647 | .360 | 530-771 | .687 | 450 | 703 | 1153 | 37.2 | 645 | 531 | 383 | 141 | 337 | 2599 | 83.8 |

Games played: 31 Points/game: 66.8 FG Pct: 42.3 3FG Pct: 35.6 FT Pct: 68.5 Rebounds/game: 34.6 Assists/game: 12.2 Turnovers/game: 21.2 Assist/turnover ratio: 0.6 Steals/game: 5.5

Blocks/game: 3.7



2016-17 Mountaineer Basketball West Virginia Points-Rebounds-Assists (as of Mar 05, 2017) All games



| | | | | 00 | 02 | 03 | 04 | 11 | 12 | 13 |
|--|--|--|---|--|---|--|---|--|---|---|
| Opponent | Date | Score | | MYERS, TEYV | CARTER, JEV | BOLDEN,JAM | MILES JR., | ADRIAN,NAT | PHILLIP,TA | LONG, JAMES |
| | | | 14/ | | | | DNP | | 9-3-2 | |
| MOUNT ST. MARY'S | 11/11/16 | 87-59 | W | 8-1-1 | 10-2-2 | 6-2-0 | | 13-3-3 | 9-3-2 | 0-0-0 |
| MISSISSIPPI VALLEY STAT | | | W | 12-4-1 | 10-1-8 | 5-3-1 | DNP | 15-14-6 | 9-5-3 | 0-0-0 |
| NEW HAMPSHIRE | 11/20/16 | 100-41 | W | 11-3-2 | 12-3-3 | 6-0-2 | DNP | 12-7-4 | 10-5-4 | 6-0-2 |
| vs Illinois | 11/24/16 | 89-57 | W | 8-2-1 | 10-6-5 | 3-1-0 | 8-0-2 | 13-8-3 | 7-2-0 | 0-0-0 |
| vs Temple | 11/25/16 | 77-81 | L | 15-1-0 | 6-4-2 | DNP | 3-2-3 | 13-7-4 | 13-3-1 | DNP |
| MANHATTAN | 11/28/16 | 108-61 | W | 6-3-2 | 6-4-4 | 5-4-0 | 11-3-2 | 15-7-5 | 3-2-2 | 10-0-1 |
| at Virginia | 12/03/16 | 66-57 | W | 6-0-2 | 11-2-5 | DNP | 7-1-0 | 10-5-4 | 7-2-2 | DNP |
| vs Western Carolina | 12/07/16 | 90-37 | W | 10-1-1 | 13-1-2 | 5-0-1 | 7-2-3 | 2-1-4 | 8-3-5 | 0-0-0 |
| VMI | 12/10/16 | 90-55 | W | 9-0-1 | 4-4-7 | 9-2-0 | 20-2-3 | 2-6-3 | 5-3-3 | 0-1-0 |
| UMKC | 12/17/16 | 112-67 | W | 10-2-1 | 10-3-6 | 2-0-0 | 12-1-3 | 13-3-2 | 5-3-5 | 6-0-0 |
| RADFORD | 12/17/16 | 84-57 | | 2-1-0 | 15-4-5 | 0-2-0 | 8-2-0 | 9-6-2 | 13-4-5 | 0-1-0 |
| NORTHERN KENTUCKY | 12/23/16 | | W | | 11-7-4 | 2-0-0 | 9-1-0 | 9-8-3 | 16-1-2 | |
| | | 92-61 | W | 13-1-2 | | | 9-1-0 | | | 0-1-0 |
| at Oklahoma State | 12/30/16 | 92-75 | W | 3-0-4 | 15-3-6 | DNP | 22-2-3 | 9-8-3 | 4-3-8 | DNP |
| at Texas Tech | 01/03/17 | 76-77 | L | 5-0-3 | 11-4-6 | DNP | 4-3-1 | 10-6-3 | 9-1-0 | DNP |
| TCU | 01/07/17 | 82-70 | W | 0-2-1 | 13-2-5 | DNP | 22-7-2 | 4-9-5 | 3-0-6 | DNP |
| BAYLOR | 01/10/17 | 89-68 | W | 6-0-2 | 17-3-7 | 3-0-0 | 5-1-3 | 22-6-2 | 11-2-2 | 0-0-0 |
| at Texas | 01/14/17 | 74-72 | W | 16-1-0 | 17-4-3 | DNP | 7-1-1 | 8-6-0 | 12-4-1 | DNP |
| OKLAHOMA | 01/18/17 | 87-89 | L | 5-1-2 | 23-11-6 | DNP | 8-2-2 | 14-7-2 | 9-7-0 | DNP |
| at Kansas State | 01/21/17 | 75-79 | L | 4-1-1 | 14-10-1 | 0-0-0 | 11-6-2 | 9-5-3 | 20-3-1 | DNP |
| KANSAS | 01/24/17 | 85-69 | W | 0-1-1 | 9-8-9 | DNP | 10-2-3 | 11-5-2 | 10-4-4 | DNP |
| TEXAS A&M | 01/28/17 | 81-77 | W | 4-0-1 | 19-9-2 | 3-0-0 | 10-0-3 | 5-6-4 | 8-1-1 | DNP |
| at Iowa State | 01/31/17 | 85-72 | W | 8-2-3 | 4-1-4 | 8-1-0 | 9-2-3 | 23-11-0 | 15-3-1 | DNP |
| OKLAHOMA STATE | 02/04/17 | 75-82 | L | 4-0-3 | 9-3-2 | 0-0-1 | 4-0-1 | 9-3-3 | 15-1-5 | DNP |
| at Oklahoma | 02/08/17 | 61-50 | W | 0-2-2 | 7-2-2 | 17-2-1 | DNP | 13-7-2 | 4-2-3 | DNP |
| KANSAS STATE | 02/00/17 | 85-66 | W | 4-4-3 | 19-9-2 | 9-2-0 | 2-1-0 | 7-5-0 | 7-4-6 | 0-0-0 |
| at Kansas | 02/11/17 | 80-84 | | 3-1-0 | 11-5-1 | 4-2-2 | 4-3-0 | 10-7-6 | 18-3-2 | DNP |
| | | | L | | | | | | | |
| TEXAS TECH | 02/18/17 | 83-74 | W | 0-2-0 | 24-7-2 | 0-0-0 | 11-4-0 | 3-4-3 | 15-2-6 | DNP |
| TEXAS | 02/20/17 | 77-62 | W | 4-1-4 | 24-10-4 | 0-0-0 | 0-3-1 | 6-2-2 | 1-3-4 | DNP |
| at TCU | 02/25/17 | 61-60 | W | 8-2-0 | 15-5-3 | DNP | 3-1-1 | 13-8-5 | 4-3-3 | DNP |
| at Baylor | 02/27/17 | 62-71 | L | 6-0-3 | 18-9-1 | 0-0-0 | 7-0-3 | 2-1-2 | 12-3-3 | DNP |
| IOWĂ STATE | 03/03/17 | 87-76 | W | 4-3-2 | 13-8-4 | 0-0-0 | 23-7-1 | 16-7-3 | 7-8-10 | 3-0-0 |
| | | | | | | | | | | |
| | | | | | | | | | | |
| | | | | 14 | 15 | 20 | 21 | 23 | 25 | 45 |
| Opponent | Date | Score | | | | | 21 ROUTT,LOGA | | 25 BENDER,MAC | |
| | | | 14/ | HARLER,CHA | WEST,LAMON | WATKINS,BR | ROUTT,LOGA | AHMAD,ESA | BENDER,MAC | MACON,ELIJ |
| MOUNT ST. MARY'S | 11/11/16 | 87-59 | W | HARLER,CHA 1-2-0 | WEST,LAMON 7-8-0 | WATKINS,BR 9-8-1 | ROUTT,LOGA DNP | AHMAD,ESA 8-3-2 | BENDER,MAC 0-1-0 | MACON,ELIJ 5-3-1 |
| MOUNT ST. MARY'S MISSISSIPPI VALLEY STAT | 11/11/16 Γ 11/14/16 | 87-59 107-66 | W | 1-2-0 3-0-1 | 7-8-0 12-1-2 | 9-8-1 8-7-0 | DNP 0-0-0 | 8-3-2 10-5-3 | 0-1-0 9-1-1 | MACON,ELIJ 5-3-1 6-1-1 |
| MOUNT ST. MARY'S MISSISSIPPI VALLEY STAT NEW HAMPSHIRE | 11/11/16 Γ 11/14/16 11/20/16 | 87-59 107-66 100-41 | W W | 1-2-0 3-0-1 9-1-2 | 7-8-0 12-1-2 13-2-3 | 9-8-1 8-7-0 DNP | DNP 0-0-0 2-2-0 | 8-3-2 10-5-3 14-8-2 | 0-1-0 9-1-1 3-1-0 | 5-3-1 6-1-1 DNP |
| MOUNT ST. MARY'S MISSISSIPPI VALLEY STAT NEW HAMPSHIRE vs Illinois | 11/11/16 「11/14/16 11/20/16 11/24/16 | 87-59 107-66 100-41 89-57 | W W W | 1-2-0 3-0-1 9-1-2 0-1-0 | 7-8-0 12-1-2 13-2-3 7-2-1 | 9-8-1 8-7-0 DNP 6-2-1 | DNP 0-0-0 2-2-0 0-0-0 | 8-3-2 10-5-3 14-8-2 9-5-2 | 0-1-0 9-1-1 3-1-0 4-4-0 | 5-3-1 6-1-1 DNP 9-6-0 |
| MOUNT ST. MARY'S MISSISSIPPI VALLEY STAT NEW HAMPSHIRE vs Illinois vs Temple | 11/11/16 11/14/16 11/20/16 11/24/16 11/25/16 | 87-59 107-66 100-41 89-57 77-81 | W W W L | 1-2-0 3-0-1 9-1-2 0-1-0 DNP | 7-8-0 12-1-2 13-2-3 7-2-1 0-1-0 | 9-8-1 8-7-0 DNP 6-2-1 4-3-0 | DNP 0-0-0 2-2-0 0-0-0 DNP | 8-3-2 10-5-3 14-8-2 9-5-2 19-6-3 | 0-1-0 9-1-1 3-1-0 4-4-0 DNP | 5-3-1 6-1-1 DNP 9-6-0 4-3-1 |
| MOUNT ST. MARY'S MISSISSIPPI VALLEY STAT NEW HAMPSHIRE vs Illinois vs Temple MANHATTAN | 11/11/16 11/14/16 11/20/16 11/24/16 11/25/16 11/28/16 | 87-59 107-66 100-41 89-57 77-81 108-61 | W W W | 1-2-0 3-0-1 9-1-2 0-1-0 DNP 3-1-2 | 7-8-0 12-1-2 13-2-3 7-2-1 0-1-0 6-1-0 | 9-8-1 8-7-0 DNP 6-2-1 4-3-0 7-3-1 | DNP 0-0-0 2-2-0 0-0-0 DNP 3-3-0 | 8-3-2 10-5-3 14-8-2 9-5-2 19-6-3 19-0-2 | 0-1-0 9-1-1 3-1-0 4-4-0 DNP 4-1-2 | 5-3-1 6-1-1 DNP 9-6-0 4-3-1 3-0-1 |
| MOUNT ST. MARY'S MISSISSIPPI VALLEY STAT NEW HAMPSHIRE vs Illinois vs Temple MANHATTAN at Virginia | 11/11/16 11/14/16 11/20/16 11/24/16 11/25/16 11/28/16 12/03/16 | 87-59 107-66 100-41 89-57 77-81 108-61 66-57 | W W W L | 1-2-0 3-0-1 9-1-2 0-1-0 DNP 3-1-2 DNP | WEST,LAMON 7-8-0 12-1-2 13-2-3 7-2-1 0-1-0 6-1-0 8-2-0 | 9-8-1 8-7-0 DNP 6-2-1 4-3-0 7-3-1 6-3-0 | ROUTT,LOGA DNP 0-0-0 2-2-0 0-0-0 DNP 3-3-0 DNP | 8-3-2 10-5-3 14-8-2 9-5-2 19-6-3 19-0-2 9-7-0 | 0-1-0 9-1-1 3-1-0 4-4-0 DNP 4-1-2 DNP | 5-3-1 6-1-1 DNP 9-6-0 4-3-1 3-0-1 2-1-0 |
| MOUNT ST. MARY'S MISSISSIPPI VALLEY STAT NEW HAMPSHIRE vs Illinois vs Temple MANHATTAN | 11/11/16 11/14/16 11/20/16 11/24/16 11/25/16 11/28/16 12/03/16 12/07/16 | 87-59 107-66 100-41 89-57 77-81 108-61 66-57 90-37 | W W W L | 1-2-0 3-0-1 9-1-2 0-1-0 DNP 3-1-2 DNP 1-1-0 | WEST,LAMON 7-8-0 12-1-2 13-2-3 7-2-1 0-1-0 6-1-0 8-2-0 7-3-2 | 9-8-1 8-7-0 DNP 6-2-1 4-3-0 7-3-1 6-3-0 4-3-1 | ROUTT,LOGA DNP 0-0-0 2-2-0 0-0-0 DNP 3-3-0 DNP 0-2-1 | 8-3-2 10-5-3 14-8-2 9-5-2 19-6-3 19-0-2 9-7-0 14-8-3 | 0-1-0 9-1-1 3-1-0 4-4-0 DNP 4-1-2 DNP 5-1-1 | 5-3-1 6-1-1 DNP 9-6-0 4-3-1 3-0-1 2-1-0 9-3-0 |
| MOUNT ST. MARY'S MISSISSIPPI VALLEY STAT NEW HAMPSHIRE vs Illinois vs Temple MANHATTAN at Virginia | 11/11/16 11/14/16 11/20/16 11/24/16 11/25/16 11/28/16 12/03/16 | 87-59 107-66 100-41 89-57 77-81 108-61 66-57 | W W W L W | 1-2-0 3-0-1 9-1-2 0-1-0 DNP 3-1-2 DNP | WEST,LAMON 7-8-0 12-1-2 13-2-3 7-2-1 0-1-0 6-1-0 8-2-0 | 9-8-1 8-7-0 DNP 6-2-1 4-3-0 7-3-1 6-3-0 | ROUTT,LOGA DNP 0-0-0 2-2-0 0-0-0 DNP 3-3-0 DNP | 8-3-2 10-5-3 14-8-2 9-5-2 19-6-3 19-0-2 9-7-0 | 0-1-0 9-1-1 3-1-0 4-4-0 DNP 4-1-2 DNP | 5-3-1 6-1-1 DNP 9-6-0 4-3-1 3-0-1 2-1-0 |
| MOUNT ST. MARY'S MISSISSIPPI VALLEY STAT NEW HAMPSHIRE vs Illinois vs Temple MANHATTAN at Virginia vs Western Carolina VMI | 11/11/16 11/14/16 11/20/16 11/24/16 11/25/16 11/25/16 11/28/16 12/03/16 12/07/16 12/10/16 | 87-59 107-66 100-41 89-57 77-81 108-61 66-57 90-37 90-55 | W W W L W W | 1-2-0 3-0-1 9-1-2 0-1-0 DNP 3-1-2 DNP 1-1-0 | WEST,LAMON 7-8-0 12-1-2 13-2-3 7-2-1 0-1-0 6-1-0 8-2-0 7-3-2 7-1-0 | 9-8-1 8-7-0 DNP 6-2-1 4-3-0 7-3-1 6-3-0 4-3-1 11-10-0 | ROUTT,LOGA DNP 0-0-0 2-2-0 0-0-0 DNP 3-3-0 DNP 0-2-1 0-0-0 | 8-3-2 10-5-3 14-8-2 9-5-2 19-6-3 19-0-2 9-7-0 14-8-3 12-7-1 | 0-1-0 9-1-1 3-1-0 4-4-0 DNP 4-1-2 DNP 5-1-1 1-1-0 | 5-3-1 6-1-1 DNP 9-6-0 4-3-1 3-0-1 2-1-0 9-3-0 8-6-1 |
| MOUNT ST. MARY'S MISSISSIPPI VALLEY STAT NEW HAMPSHIRE vs Illinois vs Temple MANHATTAN at Virginia vs Western Carolina | 11/11/16 11/14/16 11/20/16 11/24/16 11/25/16 11/28/16 12/03/16 12/07/16 | 87-59 107-66 100-41 89-57 77-81 108-61 66-57 90-37 | W W W L W W | 1-2-0 3-0-1 9-1-2 0-1-0 DNP 3-1-2 DNP 1-1-0 0-0-0 | WEST,LAMON 7-8-0 12-1-2 13-2-3 7-2-1 0-1-0 6-1-0 8-2-0 7-3-2 | 9-8-1 8-7-0 DNP 6-2-1 4-3-0 7-3-1 6-3-0 4-3-1 11-10-0 12-2-0 7-5-0 | ROUTT,LOGA DNP 0-0-0 2-2-0 0-0-0 DNP 3-3-0 DNP 0-2-1 | 8-3-2 10-5-3 14-8-2 9-5-2 19-6-3 19-0-2 9-7-0 14-8-3 | 0-1-0 9-1-1 3-1-0 4-4-0 DNP 4-1-2 DNP 5-1-1 | 5-3-1 6-1-1 DNP 9-6-0 4-3-1 3-0-1 2-1-0 9-3-0 |
| MOUNT ST. MARY'S MISSISSIPPI VALLEY STAT NEW HAMPSHIRE vs Illinois vs Temple MANHATTAN at Virginia vs Western Carolina VMI UMKC RADFORD | 11/11/16 11/14/16 11/20/16 11/24/16 11/25/16 11/28/16 12/03/16 12/07/16 12/10/16 12/17/16 12/20/16 | 87-59 107-66 100-41 89-57 77-81 108-61 66-57 90-37 90-55 112-67 84-57 | W W W L W W W | HARLER,CHA 1-2-0 3-0-1 9-1-2 0-1-0 DNP 3-1-2 DNP 1-1-0 0-0-0 4-0-2 | 7-8-0 12-1-2 13-2-3 7-2-1 0-1-0 6-1-0 8-2-0 7-3-2 7-1-0 10-5-0 2-1-1 | 9-8-1 8-7-0 DNP 6-2-1 4-3-0 7-3-1 6-3-0 4-3-1 11-10-0 12-2-0 7-5-0 | ROUTT,LOGA DNP 0-0-0 2-2-0 0-0-0 DNP 3-3-0 DNP 0-2-1 0-0-0 4-3-0 | 8-3-2 10-5-3 14-8-2 9-5-2 19-6-3 19-0-2 9-7-0 14-8-3 12-7-1 12-3-0 17-4-1 | 0-1-0 9-1-1 3-1-0 4-4-0 DNP 4-1-2 DNP 5-1-1 1-1-0 0-4-0 3-4-0 | 5-3-1 6-1-1 DNP 9-6-0 4-3-1 3-0-1 2-1-0 9-3-0 8-6-1 8-7-0 2-1-0 |
| MOUNT ST. MARY'S MISSISSIPPI VALLEY STAT NEW HAMPSHIRE vs Illinois vs Temple MANHATTAN at Virginia vs Western Carolina VMI UMKC RADFORD NORTHERN KENTUCKY | 11/11/16 11/14/16 11/20/16 11/24/16 11/25/16 11/28/16 12/03/16 12/07/16 12/17/16 12/17/16 12/20/16 12/23/16 | 87-59 107-66 100-41 89-57 77-81 108-61 66-57 90-37 90-55 112-67 84-57 92-61 | W W L W W W W W | 1-2-0 3-0-1 9-1-2 0-1-0 DNP 3-1-2 DNP 1-1-0 0-0-0 4-0-2 2-0-0 0-0-0 | 7-8-0 12-1-2 13-2-3 7-2-1 0-1-0 6-1-0 8-2-0 7-3-2 7-1-0 10-5-0 2-1-1 2-0-1 | 9-8-1 8-7-0 DNP 6-2-1 4-3-0 7-3-1 6-3-0 4-3-1 11-10-0 12-2-0 7-5-0 8-5-0 | ROUTT,LOGA DNP 0-0-0 2-2-0 0-0-0 DNP 3-3-0 DNP 0-2-1 0-0-0 4-3-0 1-1-0 0-0-0 | 8-3-2 10-5-3 14-8-2 9-5-2 19-6-3 19-0-2 9-7-0 14-8-3 12-7-1 12-3-0 17-4-1 12-2-1 | 0-1-0 9-1-1 3-1-0 4-4-0 DNP 4-1-2 DNP 5-1-1 1-1-0 0-4-0 3-4-0 1-1-0 | 5-3-1 6-1-1 DNP 9-6-0 4-3-1 3-0-1 2-1-0 9-3-0 8-6-1 8-7-0 2-1-0 3-4-0 |
| MOUNT ST. MARY'S MISSISSIPPI VALLEY STAT NEW HAMPSHIRE vs Illinois vs Temple MANHATTAN at Virginia vs Western Carolina VMI UMKC RADFORD NORTHERN KENTUCKY at Oklahoma State | 11/11/16 11/14/16 11/20/16 11/24/16 11/25/16 11/28/16 12/03/16 12/07/16 12/10/16 12/17/16 12/23/16 12/30/16 | 87-59 107-66 100-41 89-57 77-81 108-61 66-57 90-37 90-55 112-67 84-57 92-61 92-75 | W W W L W W W W W | HARLER,CHA 1-2-0 3-0-1 9-1-2 0-1-0 DNP 3-1-2 DNP 1-1-0 0-0-0 4-0-2 2-0-0 DNP | 7-8-0 12-1-2 13-2-3 7-2-1 0-1-0 6-1-0 8-2-0 7-3-2 7-1-0 10-5-0 2-1-1 2-0-1 9-2-0 | 9-8-1 8-7-0 DNP 6-2-1 4-3-0 7-3-1 6-3-0 4-3-1 11-10-0 12-2-0 7-5-0 8-5-0 9-5-0 | ROUTT,LOGA DNP 0-0-0 2-2-0 0-0-0 DNP 3-3-0 DNP 0-2-1 0-0-0 4-3-0 1-1-0 0-0-0 DNP | 8-3-2 10-5-3 14-8-2 9-5-2 19-6-3 19-0-2 9-7-0 14-8-3 12-7-1 12-3-0 17-4-1 12-2-1 9-4-0 | 0-1-0 9-1-1 3-1-0 4-4-0 DNP 4-1-2 DNP 5-1-1 1-1-0 0-4-0 3-4-0 1-1-0 DNP | 5-3-1 6-1-1 DNP 9-6-0 4-3-1 3-0-1 2-1-0 9-3-0 8-6-1 8-7-0 2-1-0 3-4-0 DNP |
| MOUNT ST. MARY'S MISSISSIPPI VALLEY STAT NEW HAMPSHIRE vs Illinois vs Temple MANHATTAN at Virginia vs Western Carolina VMI UMKC RADFORD NORTHERN KENTUCKY at Oklahoma State at Texas Tech | 11/11/16 11/20/16 11/24/16 11/25/16 11/25/16 11/28/16 12/03/16 12/07/16 12/10/16 12/17/16 12/20/16 12/23/16 12/30/16 01/03/17 | 87-59 107-66 100-41 89-57 77-81 108-61 66-57 90-37 90-55 112-67 84-57 92-61 92-75 76-77 | W W W L W W W W W W | HARLER,CHA 1-2-0 3-0-1 9-1-2 0-1-0 DNP 3-1-2 DNP 1-1-0 0-0-0 4-0-2 2-0-0 0-0-0 DNP DNP | 7-8-0 12-1-2 13-2-3 7-2-1 0-1-0 6-1-0 8-2-0 7-3-2 7-1-0 10-5-0 2-1-1 2-0-1 9-2-0 10-3-0 | 9-8-1 8-7-0 DNP 6-2-1 4-3-0 7-3-1 6-3-0 4-3-1 11-10-0 12-2-0 7-5-0 8-5-0 9-5-0 8-3-0 | ROUTT,LOGA DNP 0-0-0 2-2-0 0-0-0 DNP 3-3-0 DNP 0-2-1 0-0-0 4-3-0 1-1-0 0-0-0 DNP | 8-3-2 10-5-3 14-8-2 9-5-2 19-6-3 19-0-2 9-7-0 14-8-3 12-7-1 12-3-0 17-4-1 12-2-1 9-4-0 13-6-1 | 0-1-0 9-1-1 3-1-0 4-4-0 DNP 4-1-2 DNP 5-1-1 1-1-0 0-4-0 3-4-0 1-1-0 DNP DNP | 5-3-1 6-1-1 DNP 9-6-0 4-3-1 3-0-1 2-1-0 9-3-0 8-6-1 8-7-0 2-1-0 3-4-0 DNP 0-1-1 |
| MOUNT ST. MARY'S MISSISSIPPI VALLEY STAT NEW HAMPSHIRE vs Illinois vs Temple MANHATTAN at Virginia vs Western Carolina VMI UMKC RADFORD NORTHERN KENTUCKY at Oklahoma State at Texas Tech TCU | 11/11/16 11/20/16 11/20/16 11/24/16 11/25/16 11/25/16 11/28/16 12/03/16 12/07/16 12/10/16 12/17/16 12/20/16 12/23/16 12/30/16 01/03/17 01/07/17 | 87-59 107-66 100-41 89-57 77-81 108-61 66-57 90-37 90-55 112-67 84-57 92-75 76-77 82-70 | W W W W W W W W W W | HARLER,CHA 1-2-0 3-0-1 9-1-2 0-1-0 DNP 3-1-2 DNP 1-1-0 0-0-0 4-0-2 2-0-0 0-0-0 DNP DNP DNP | 7-8-0 12-1-2 13-2-3 7-2-1 0-1-0 6-1-0 8-2-0 7-3-2 7-1-0 10-5-0 2-1-1 2-0-1 9-2-0 10-3-0 3-1-0 | 9-8-1 8-7-0 DNP 6-2-1 4-3-0 7-3-1 6-3-0 4-3-1 11-10-0 12-2-0 7-5-0 8-5-0 9-5-0 8-3-0 8-1-1 | ROUTT,LOGA DNP 0-0-0 2-2-0 0-0-0 DNP 3-3-0 DNP 0-2-1 0-0-0 4-3-0 1-1-0 0-0-0 DNP DNP | 8-3-2 10-5-3 14-8-2 9-5-2 19-6-3 19-0-2 9-7-0 14-8-3 12-7-1 12-3-0 17-4-1 12-2-1 9-4-0 13-6-1 16-5-2 | 0-1-0 9-1-1 3-1-0 4-4-0 DNP 4-1-2 DNP 5-1-1 1-1-0 0-4-0 3-4-0 1-1-0 DNP DNP | 5-3-1 6-1-1 DNP 9-6-0 4-3-1 3-0-1 2-1-0 9-3-0 8-6-1 8-7-0 2-1-0 3-4-0 DNP 0-1-1 0-0-0 |
| MOUNT ST. MARY'S MISSISSIPPI VALLEY STAT NEW HAMPSHIRE vs Illinois vs Temple MANHATTAN at Virginia vs Western Carolina VMI UMKC RADFORD NORTHERN KENTUCKY at Oklahoma State at Texas Tech TCU BAYLOR | 11/11/16 11/20/16 11/20/16 11/24/16 11/25/16 11/25/16 11/28/16 12/03/16 12/07/16 12/10/16 12/17/16 12/20/16 12/23/16 12/23/16 12/30/17 01/07/17 01/10/17 | 87-59 107-66 100-41 89-57 77-81 108-61 66-57 90-37 90-55 112-67 84-57 92-75 76-77 82-70 89-68 | W W W W W W W W W W W W W W W W W W W | HARLER,CHA 1-2-0 3-0-1 9-1-2 0-1-0 DNP 3-1-2 DNP 1-1-0 0-0-0 4-0-2 2-0-0 0-0-0 DNP DNP DNP DNP DNP 0-0-0 | 7-8-0 12-1-2 13-2-3 7-2-1 0-1-0 6-1-0 8-2-0 7-3-2 7-1-0 10-5-0 2-1-1 2-0-1 9-2-0 10-3-0 3-1-0 0-0-1 | 9-8-1 8-7-0 DNP 6-2-1 4-3-0 7-3-1 6-3-0 4-3-1 11-10-0 12-2-0 7-5-0 8-5-0 9-5-0 8-3-0 8-1-1 | ROUTT,LOGA DNP 0-0-0 2-2-0 0-0-0 DNP 3-3-0 DNP 0-2-1 0-0-0 4-3-0 1-1-0 0-0-0 DNP DNP DNP DNP DNP | 8-3-2 10-5-3 14-8-2 9-5-2 19-6-3 19-0-2 9-7-0 14-8-3 12-7-1 12-3-0 17-4-1 12-2-1 9-4-0 13-6-1 16-5-2 8-3-1 | 0-1-0 9-1-1 3-1-0 4-4-0 DNP 4-1-2 DNP 5-1-1 1-1-0 0-4-0 3-4-0 1-1-0 DNP DNP DNP | 5-3-1 6-1-1 DNP 9-6-0 4-3-1 3-0-1 2-1-0 9-3-0 8-6-1 8-7-0 2-1-0 3-4-0 DNP 0-1-1 0-0-0 6-4-1 |
| MOUNT ST. MARY'S MISSISSIPPI VALLEY STAT NEW HAMPSHIRE vs Illinois vs Temple MANHATTAN at Virginia vs Western Carolina VMI UMKC RADFORD NORTHERN KENTUCKY at Oklahoma State at Texas Tech TCU BAYLOR at Texas | 11/11/16 11/14/16 11/20/16 11/24/16 11/25/16 11/25/16 11/28/16 12/03/16 12/07/16 12/17/16 12/17/16 12/20/16 12/23/16 12/30/16 01/03/17 01/07/17 01/10/17 | 87-59 107-66 100-41 89-57 77-81 108-61 66-57 90-37 90-55 112-67 84-57 92-61 92-75 76-77 89-68 74-72 | W W W U W W W W W W W W W W W W W W W W | HARLER,CHA 1-2-0 3-0-1 9-1-2 0-1-0 DNP 3-1-2 DNP 1-1-0 0-0-0 4-0-2 2-0-0 0-0-0 DNP DNP DNP DNP DNP DNP DNP DNP | 7-8-0 12-1-2 13-2-3 7-2-1 0-1-0 6-1-0 8-2-0 7-3-2 7-1-0 10-5-0 2-1-1 2-0-1 9-2-0 10-3-0 3-1-0 0-0-1 3-2-0 | 9-8-1 8-7-0 DNP 6-2-1 4-3-0 7-3-1 6-3-0 4-3-1 11-10-0 12-2-0 7-5-0 8-5-0 9-5-0 8-3-0 8-1-1 11-4-0 2-4-1 | ROUTT,LOGA DNP 0-0-0 2-2-0 0-0-0 DNP 3-3-0 DNP 0-2-1 0-0-0 4-3-0 1-1-0 0-0-0 DNP DNP DNP DNP DNP DNP DNP | 8-3-2 10-5-3 14-8-2 9-5-2 19-6-3 19-0-2 9-7-0 14-8-3 12-7-1 12-3-0 17-4-1 12-2-1 9-4-0 13-6-1 16-5-2 8-3-1 4-5-0 | 0-1-0 9-1-1 3-1-0 4-4-0 DNP 4-1-2 DNP 5-1-1 1-1-0 0-4-0 3-4-0 1-1-0 DNP DNP DNP DNP DNP 0-0-0 2-0-0 | 5-3-1 6-1-1 DNP 9-6-0 4-3-1 3-0-1 2-1-0 9-3-0 8-6-1 8-7-0 2-1-0 3-4-0 DNP 0-1-1 0-0-0 |
| MOUNT ST. MARY'S MISSISSIPPI VALLEY STAT NEW HAMPSHIRE vs Illinois vs Temple MANHATTAN at Virginia vs Western Carolina VMI UMKC RADFORD NORTHERN KENTUCKY at Oklahoma State at Texas Tech TCU BAYLOR at Texas OKLAHOMA | 11/11/16 11/14/16 11/20/16 11/24/16 11/25/16 11/28/16 12/03/16 12/07/16 12/17/16 12/17/16 12/20/16 12/20/16 12/30/16 12/30/16 12/30/16 10/03/17 01/07/17 01/10/17 01/14/17 | 87-59 107-66 100-41 89-57 77-81 108-61 66-57 90-55 112-67 84-57 92-61 92-75 76-77 89-68 74-72 87-89 | W W W W W W W W W W W L | HARLER,CHA 1-2-0 3-0-1 9-1-2 0-1-0 DNP 3-1-2 DNP 1-1-0 0-0-0 4-0-2 2-0-0 0-0-0 DNP DNP DNP DNP O-0-0 DNP DNP DNP DNP DNP | 7-8-0 7-8-0 12-1-2 13-2-3 7-2-1 0-1-0 6-1-0 8-2-0 7-3-2 7-1-0 10-5-0 2-1-1 2-0-1 9-2-0 10-3-0 3-1-0 0-0-1 3-2-0 2-2-0 | 9-8-1 8-7-0 DNP 6-2-1 4-3-0 7-3-1 6-3-0 4-3-1 11-10-0 12-2-0 7-5-0 8-5-0 9-5-0 8-1-1 11-4-0 2-4-1 5-6-2 | ROUTT,LOGA DNP 0-0-0 2-2-0 0-0-0 DNP 3-3-0 DNP 0-2-1 0-0-0 4-3-0 1-1-0 0-0-0 DNP DNP DNP DNP DNP DNP DNP DNP | 8-3-2 10-5-3 14-8-2 9-5-2 19-6-3 19-0-2 9-7-0 14-8-3 12-7-1 12-3-0 17-4-1 12-2-1 9-4-0 13-6-1 16-5-2 8-3-1 4-5-0 6-2-3 | 0-1-0 9-1-1 3-1-0 4-4-0 DNP 4-1-2 DNP 5-1-1 1-1-0 0-4-0 3-4-0 1-1-0 DNP DNP DNP DNP 0-0-0 2-0-0 | 5-3-1 6-1-1 DNP 9-6-0 4-3-1 3-0-1 2-1-0 9-3-0 8-6-1 8-7-0 2-1-0 3-4-0 DNP 0-1-1 0-0-0 6-4-1 0-0-0 13-4-0 |
| MOUNT ST. MARY'S MISSISSIPPI VALLEY STAT NEW HAMPSHIRE vs Illinois vs Temple MANHATTAN at Virginia vs Western Carolina VMI UMKC RADFORD NORTHERN KENTUCKY at Oklahoma State at Texas Tech TCU BAYLOR at Texas OKLAHOMA at Kansas State | 11/11/16 11/14/16 11/20/16 11/24/16 11/25/16 11/28/16 12/03/16 12/07/16 12/17/16 12/17/16 12/20/16 12/23/16 12/30/16 01/03/17 01/07/17 01/10/17 01/14/17 01/14/17 | 87-59 107-66 100-41 89-57 77-81 108-61 66-57 90-55 112-67 84-57 92-61 92-75 76-77 82-70 89-68 74-72 87-89 75-79 | W W W W W W W W W W W U L W W L L L | HARLER,CHA 1-2-0 3-0-1 9-1-2 0-1-0 DNP 3-1-2 DNP 1-1-0 0-0-0 4-0-2 2-0-0 0-0-0 DNP | 7-8-0 7-8-0 12-1-2 13-2-3 7-2-1 0-1-0 6-1-0 8-2-0 7-3-2 7-1-0 10-5-0 2-1-1 2-0-1 9-2-0 10-3-0 3-1-0 0-0-1 3-2-0 2-2-0 8-1-1 | 9-8-1 8-7-0 DNP 6-2-1 4-3-0 7-3-1 6-3-0 4-3-1 11-10-0 12-2-0 7-5-0 8-5-0 9-5-0 8-3-0 8-1-1 11-4-0 2-4-1 5-6-2 0-0-0 | ROUTT,LOGA DNP 0-0-0 2-2-0 0-0-0 DNP 3-3-0 DNP 0-2-1 0-0-0 4-3-0 1-1-0 0-0-0 DNP | 8-3-2 10-5-3 14-8-2 9-5-2 19-6-3 19-0-2 9-7-0 14-8-3 12-7-1 12-3-0 17-4-1 12-2-1 9-4-0 13-6-1 16-5-2 8-3-1 4-5-0 6-2-3 3-2-2 | 0-1-0 9-1-1 3-1-0 4-4-0 DNP 4-1-2 DNP 5-1-1 1-1-0 0-4-0 3-4-0 1-1-0 DNP DNP DNP DNP 0-0-0 2-0-0 DNP | 5-3-1 6-1-1 DNP 9-6-0 4-3-1 3-0-1 2-1-0 9-3-0 8-6-1 8-7-0 2-1-0 3-4-0 DNP 0-1-1 0-0-0 6-4-1 0-0-0 13-4-0 2-3-0 |
| MOUNT ST. MARY'S MISSISSIPPI VALLEY STAT NEW HAMPSHIRE vs Illinois vs Temple MANHATTAN at Virginia vs Western Carolina VMI UMKC RADFORD NORTHERN KENTUCKY at Oklahoma State at Texas Tech TCU BAYLOR at Texas OKLAHOMA at Kansas State KANSAS | 11/11/16 11/14/16 11/20/16 11/24/16 11/25/16 11/28/16 12/03/16 12/07/16 12/10/16 12/10/16 12/10/16 12/20/16 12/20/16 12/30/16 01/03/17 01/07/17 01/10/17 01/10/17 01/14/17 01/21/17 01/21/17 | 87-59 107-66 100-41 89-57 77-81 108-61 66-57 90-55 112-67 84-57 92-61 92-75 76-77 82-70 89-68 74-72 87-89 75-79 85-69 | W W W W W W W W W L L W W W W W W W W W | HARLER,CHA 1-2-0 3-0-1 9-1-2 0-1-0 DNP 3-1-2 DNP 1-1-0 0-0-0 4-0-2 2-0-0 DNP | 7-8-0 7-8-0 12-1-2 13-2-3 7-2-1 0-1-0 6-1-0 8-2-0 7-3-2 7-1-0 10-5-0 2-1-1 2-0-1 9-2-0 10-3-0 3-1-0 0-0-1 3-2-0 2-2-0 8-1-1 3-1-0 | 9-8-1 8-7-0 DNP 6-2-1 4-3-0 7-3-1 6-3-0 4-3-1 11-10-0 12-2-0 7-5-0 8-5-0 9-5-0 8-3-0 8-1-1 11-4-0 2-4-1 5-6-2 0-0-0 0-3-0 | ROUTT,LOGA DNP 0-0-0 2-2-0 0-0-0 DNP 3-3-0 DNP 0-2-1 0-0-0 4-3-0 1-1-0 0-0-0 DNP | 8-3-2 10-5-3 14-8-2 9-5-2 19-6-3 19-0-2 9-7-0 14-8-3 12-7-1 12-3-0 17-4-1 12-2-1 9-4-0 13-6-1 16-5-2 8-3-1 4-5-0 6-2-3 3-2-2 27-5-2 | 9-1-1 3-1-0 4-4-0 DNP 4-1-2 DNP 5-1-1 1-1-0 0-4-0 3-4-0 1-1-0 DNP | 5-3-1 6-1-1 DNP 9-6-0 4-3-1 3-0-1 2-1-0 9-3-0 8-6-1 8-7-0 2-1-0 3-4-0 DNP 0-1-1 0-0-0 6-4-1 0-0-0 13-4-0 2-3-0 7-5-1 |
| MOUNT ST. MARY'S MISSISSIPPI VALLEY STAT NEW HAMPSHIRE vs Illinois vs Temple MANHATTAN at Virginia vs Western Carolina VMI UMKC RADFORD NORTHERN KENTUCKY at Oklahoma State at Texas Tech TCU BAYLOR at Texas OKLAHOMA at Kansas State KANSAS TEXAS A&M | 11/11/16 11/14/16 11/20/16 11/24/16 11/25/16 11/28/16 12/03/16 12/07/16 12/10/16 12/10/16 12/10/16 12/20/16 12/23/16 12/30/16 01/03/17 01/07/17 01/10/17 01/10/17 01/14/17 01/18/17 01/24/17 01/24/17 | 87-59 107-66 100-41 89-57 77-81 108-61 66-57 90-37 112-67 84-57 92-61 92-75 76-77 82-70 89-68 74-72 87-89 85-69 81-77 | W W W W W W W W W L L W W W W W W W W W | HARLER,CHA 1-2-0 3-0-1 9-1-2 0-1-0 DNP 3-1-2 DNP 1-1-0 0-0-0 4-0-2 2-0-0 0-0-0 DNP | 7-8-0 7-8-0 12-1-2 13-2-3 7-2-1 0-1-0 6-1-0 8-2-0 7-3-2 7-1-0 10-5-0 2-1-1 2-0-1 9-2-0 10-3-0 3-1-0 0-0-1 3-2-0 2-2-0 8-1-1 3-1-0 3-1-0 | 9-8-1 8-7-0 DNP 6-2-1 4-3-0 7-3-1 6-3-0 4-3-1 11-10-0 12-2-0 7-5-0 8-5-0 9-5-0 8-3-0 8-1-1 11-4-0 2-4-1 5-6-2 0-0-0 0-3-0 7-1-0 | ROUTT,LOGA DNP 0-0-0 2-2-0 0-0-0 DNP 3-3-0 DNP 0-2-1 0-0-0 4-3-0 1-1-0 0-0-0 DNP | 8-3-2 10-5-3 14-8-2 9-5-2 19-6-3 19-0-2 9-7-0 14-8-3 12-7-1 12-3-0 17-4-1 12-2-1 9-4-0 13-6-1 16-5-2 8-3-1 4-5-0 6-2-3 3-2-2 27-5-2 14-4-6 | 0-1-0 9-1-1 3-1-0 4-4-0 DNP 4-1-2 DNP 5-1-1 1-1-0 0-4-0 3-4-0 1-1-0 DNP DNP DNP DNP 0-0-0 2-0-0 2-0-0 DNP 0-0-0 | 5-3-1 6-1-1 DNP 9-6-0 4-3-1 3-0-1 2-1-0 9-3-0 8-6-1 8-7-0 2-1-0 3-4-0 DNP 0-1-1 0-0-0 6-4-1 0-0-0 13-4-0 2-3-0 7-5-1 4-4-2 |
| MOUNT ST. MARY'S MISSISSIPPI VALLEY STAT NEW HAMPSHIRE vs Illinois vs Temple MANHATTAN at Virginia vs Western Carolina VMI UMKC RADFORD NORTHERN KENTUCKY at Oklahoma State at Texas Tech TCU BAYLOR at Texas OKLAHOMA at Kansas State KANSAS TEXAS A&M at lowa State | 11/11/16 11/14/16 11/20/16 11/24/16 11/25/16 11/28/16 12/03/16 12/07/16 12/10/16 12/10/16 12/10/16 12/23/16 12/23/16 12/30/16 01/03/17 01/07/17 01/10/17 01/14/17 01/18/17 01/21/17 01/28/17 01/28/17 01/31/17 | 87-59 107-66 100-41 89-57 77-81 108-61 66-57 90-37 90-35 112-67 84-57 92-75 76-77 82-70 89-68 74-72 87-89 75-79 85-69 81-77 85-72 | W W W W W W W W W L L W W W W W W W W W | HARLER,CHA 1-2-0 3-0-1 9-1-2 0-1-0 DNP 3-1-2 DNP 1-1-0 0-0-0 4-0-2 2-0-0 0-0-0 DNP | 7-8-0 12-1-2 13-2-3 7-2-1 0-1-0 6-1-0 8-2-0 7-3-2 7-1-0 10-5-0 2-1-1 2-0-1 9-2-0 10-3-0 3-1-0 0-0-1 3-2-0 2-2-0 8-1-1 3-1-0 0-1-0 | 9-8-1 8-7-0 DNP 6-2-1 4-3-0 7-3-1 6-3-0 4-3-1 11-10-0 12-2-0 7-5-0 8-5-0 9-5-0 8-3-0 8-1-1 11-4-0 2-4-1 5-6-2 0-0-0 0-3-0 7-1-0 0-0-0 | ROUTT,LOGA DNP 0-0-0 2-2-0 0-0-0 DNP 3-3-0 DNP 0-2-1 0-0-0 4-3-0 1-1-0 0-0-0 DNP | 8-3-2 10-5-3 14-8-2 9-5-2 19-6-3 19-0-2 9-7-0 14-8-3 12-7-1 12-3-0 17-4-1 12-2-1 9-4-0 13-6-1 16-5-2 8-3-1 4-5-0 6-2-3 3-2-2 27-5-2 14-4-6 14-5-1 | 0-1-0 9-1-1 3-1-0 4-4-0 DNP 4-1-2 DNP 5-1-1 1-1-0 0-4-0 3-4-0 1-1-0 DNP DNP DNP 0-0-0 2-0-0 2-0-0 DNP 0-0-0 DNP | 5-3-1 6-1-1 DNP 9-6-0 4-3-1 3-0-1 2-1-0 9-3-0 8-6-1 8-7-0 2-1-0 3-4-0 DNP 0-1-1 0-0-0 6-4-1 0-0-0 13-4-0 2-3-0 7-5-1 4-4-2 0-1-0 |
| MOUNT ST. MARY'S MISSISSIPPI VALLEY STAT NEW HAMPSHIRE vs Illinois vs Temple MANHATTAN at Virginia vs Western Carolina VMI UMKC RADFORD NORTHERN KENTUCKY at Oklahoma State at Texas Tech TCU BAYLOR at Texas OKLAHOMA at Kansas State KANSAS TEXAS A&M | 11/11/16 11/14/16 11/20/16 11/24/16 11/25/16 11/28/16 12/03/16 12/07/16 12/10/16 12/17/16 12/20/16 12/23/16 12/23/16 12/30/16 01/03/17 01/07/17 01/10/17 01/14/17 01/18/17 01/24/17 01/24/17 01/31/17 02/04/17 | 87-59 107-66 100-41 89-57 77-81 108-61 66-57 90-37 90-55 112-67 84-57 92-61 92-75 76-77 82-70 89-68 74-72 87-89 75-79 85-69 81-77 85-72 75-82 | W W W W W W W W W L L W W W W W W W W W | HARLER,CHA 1-2-0 3-0-1 9-1-2 0-1-0 DNP 3-1-2 DNP 1-1-0 0-0-0 4-0-2 2-0-0 0-0-0 DNP | 7-8-0 12-1-2 13-2-3 7-2-1 0-1-0 6-1-0 8-2-0 7-3-2 7-1-0 10-5-0 2-1-1 2-0-1 9-2-0 10-3-0 3-1-0 0-0-1 3-2-0 8-1-1 3-1-0 0-1-0 21-0-1 | 9-8-1 8-7-0 DNP 6-2-1 4-3-0 7-3-1 6-3-0 4-3-1 11-10-0 12-2-0 7-5-0 8-5-0 9-5-0 8-3-0 8-1-1 11-4-0 2-4-1 5-6-2 0-0-0 0-3-0 7-1-0 0-0-0 5-1-0 | ROUTT,LOGA DNP 0-0-0 2-2-0 0-0-0 DNP 3-3-0 DNP 0-2-1 0-0-0 4-3-0 1-1-0 0-0-0 DNP | 8-3-2 10-5-3 14-8-2 9-5-2 19-6-3 19-0-2 9-7-0 14-8-3 12-7-1 12-3-0 17-4-1 12-2-1 9-4-0 13-6-1 16-5-2 8-3-1 4-5-0 6-2-3 3-2-2 27-5-2 14-4-6 14-5-1 0-0-1 | 0-1-0 9-1-1 3-1-0 4-4-0 DNP 4-1-2 DNP 5-1-1 1-1-0 0-4-0 3-4-0 1-1-0 DNP DNP DNP 0-0-0 2-0-0 2-0-0 DNP 0-1-0 DNP | 5-3-1 6-1-1 DNP 9-6-0 4-3-1 3-0-1 2-1-0 9-3-0 8-6-1 8-7-0 2-1-0 3-4-0 DNP 0-1-1 0-0-0 6-4-1 0-0-0 13-4-0 2-3-0 7-5-1 4-4-2 0-1-0 6-5-0 |
| MOUNT ST. MARY'S MISSISSIPPI VALLEY STAT NEW HAMPSHIRE vs Illinois vs Temple MANHATTAN at Virginia vs Western Carolina VMI UMKC RADFORD NORTHERN KENTUCKY at Oklahoma State at Texas Tech TCU BAYLOR at Texas OKLAHOMA at Kansas State KANSAS TEXAS A&M at lowa State | 11/11/16 11/14/16 11/20/16 11/24/16 11/25/16 11/28/16 12/03/16 12/07/16 12/10/16 12/10/16 12/10/16 12/23/16 12/23/16 12/30/16 01/03/17 01/07/17 01/10/17 01/14/17 01/18/17 01/21/17 01/28/17 01/28/17 01/31/17 | 87-59 107-66 100-41 89-57 77-81 108-61 66-57 90-37 90-35 112-67 84-57 92-75 76-77 82-70 89-68 74-72 87-89 75-79 85-69 81-77 85-72 | W W W W W W W W L L W W W W W W W W W W | HARLER,CHA 1-2-0 3-0-1 9-1-2 0-1-0 DNP 3-1-2 DNP 1-1-0 0-0-0 4-0-2 2-0-0 0-0-0 DNP | 7-8-0 12-1-2 13-2-3 7-2-1 0-1-0 6-1-0 8-2-0 7-3-2 7-1-0 10-5-0 2-1-1 2-0-1 9-2-0 10-3-0 3-1-0 0-0-1 3-2-0 2-2-0 8-1-1 3-1-0 0-1-0 | 9-8-1 8-7-0 DNP 6-2-1 4-3-0 7-3-1 6-3-0 4-3-1 11-10-0 12-2-0 7-5-0 8-5-0 9-5-0 8-3-0 8-1-1 11-4-0 2-4-1 5-6-2 0-0-0 0-3-0 7-1-0 0-0-0 | ROUTT,LOGA DNP 0-0-0 2-2-0 0-0-0 DNP 3-3-0 DNP 0-2-1 0-0-0 4-3-0 1-1-0 0-0-0 DNP | 8-3-2 10-5-3 14-8-2 9-5-2 19-6-3 19-0-2 9-7-0 14-8-3 12-7-1 12-3-0 17-4-1 12-2-1 9-4-0 13-6-1 16-5-2 8-3-1 4-5-0 6-2-3 3-2-2 27-5-2 14-4-6 14-5-1 | 0-1-0 9-1-1 3-1-0 4-4-0 DNP 4-1-2 DNP 5-1-1 1-1-0 0-4-0 3-4-0 1-1-0 DNP DNP DNP 0-0-0 2-0-0 2-0-0 DNP 0-0-0 DNP | 5-3-1 6-1-1 DNP 9-6-0 4-3-1 3-0-1 2-1-0 9-3-0 8-6-1 8-7-0 2-1-0 3-4-0 DNP 0-1-1 0-0-0 6-4-1 0-0-0 13-4-0 2-3-0 7-5-1 4-4-2 0-1-0 |
| MOUNT ST. MARY'S MISSISSIPPI VALLEY STAT NEW HAMPSHIRE vs Illinois vs Temple MANHATTAN at Virginia vs Western Carolina VMI UMKC RADFORD NORTHERN KENTUCKY at Oklahoma State at Texas Tech TCU BAYLOR at Texas OKLAHOMA at Kansas State KANSAS TEXAS A&M at Iowa State OKLAHOMA STATE | 11/11/16 11/14/16 11/20/16 11/24/16 11/25/16 11/25/16 11/28/16 12/03/16 12/03/16 12/17/16 12/17/16 12/20/16 12/30/16 12/30/16 01/03/17 01/03/17 01/07/17 01/10/17 01/14/17 01/18/17 01/24/17 01/28/17 01/20/17 02/08/17 | 87-59 107-66 100-41 89-57 77-81 108-61 66-57 90-37 90-55 112-67 84-57 92-61 92-75 76-77 82-70 89-68 74-72 87-89 75-79 85-69 81-77 85-72 75-82 61-50 | W W W W W W W W L L W W W W L L W W W L L W W W L L W W W L L W W W W L L W W W L L W W W L L W W W L L W W W L L W W W L L W W W L L W W W L L W W W L L W W W L L W W W L L W W W L L W W W W L L W W W W L L W W W L L W W W W L L W W W W L L W W W W L L W W W W L L W W W W L L W W W W L L W W W W L L W W W W L L W W W W W L W | HARLER,CHA 1-2-0 3-0-1 9-1-2 0-1-0 DNP 3-1-2 DNP 1-1-0 0-0-0 4-0-2 2-0-0 0-0-0 DNP | 7-8-0 12-1-2 13-2-3 7-2-1 0-1-0 6-1-0 8-2-0 7-3-2 7-1-0 10-5-0 2-1-1 2-0-1 9-2-0 10-3-0 3-1-0 0-0-1 3-2-0 8-1-1 3-1-0 | 9-8-1 8-7-0 DNP 6-2-1 4-3-0 7-3-1 6-3-0 4-3-1 11-10-0 12-2-0 7-5-0 8-5-0 9-5-0 8-3-0 8-1-1 11-4-0 2-4-1 5-6-2 0-0-0 0-3-0 7-1-0 0-0-0 5-1-0 2-2-0 | ROUTT,LOGA DNP 0-0-0 2-2-0 0-0-0 DNP 3-3-0 DNP 0-2-1 0-0-0 4-3-0 1-1-0 0-0-0 DNP | 8-3-2 10-5-3 14-8-2 9-5-2 19-6-3 19-0-2 9-7-0 14-8-3 12-7-1 12-3-0 17-4-1 12-2-1 9-4-0 13-6-1 16-5-2 8-3-1 4-5-0 6-2-3 3-2-2 27-5-2 14-4-6 14-5-1 0-0-1 | 0-1-0 9-1-1 3-1-0 4-4-0 DNP 4-1-2 DNP 5-1-1 1-1-0 0-4-0 3-4-0 1-1-0 DNP DNP DNP 0-0-0 2-0-0 DNP 0-0-0 DNP DNP 0-0-0 DNP DNP DNP 0-0-0 | 5-3-1 6-1-1 DNP 9-6-0 4-3-1 3-0-1 2-1-0 9-3-0 8-6-1 8-7-0 2-1-0 3-4-0 DNP 0-1-1 0-0-0 6-4-1 0-0-0 13-4-0 2-3-0 7-5-1 4-4-2 0-1-0 6-5-0 4-3-0 |
| MOUNT ST. MARY'S MISSISSIPPI VALLEY STAT NEW HAMPSHIRE vs Illinois vs Temple MANHATTAN at Virginia vs Western Carolina VMI UMKC RADFORD NORTHERN KENTUCKY at Oklahoma State at Texas Tech TCU BAYLOR at Texas OKLAHOMA at Kansas State KANSAS TEXAS A&M at lowa State oKLAHOMA STATE at Oklahoma KANSAS STATE | 11/11/16 11/14/16 11/20/16 11/24/16 11/25/16 11/28/16 12/03/16 12/07/16 12/17/16 12/17/16 12/20/16 12/30/17 01/10/17 01/18/17 01/18/17 01/28/17 02/04/17 02/04/17 02/08/17 02/01/17 | 87-59 107-66 100-41 89-57 77-81 108-61 66-57 90-55 112-67 84-57 92-61 92-75 76-77 82-70 89-68 74-72 87-89 75-79 85-69 81-77 85-72 61-50 85-66 | W W W W W W W W W W W W W W W W W W W | HARLER,CHA 1-2-0 3-0-1 9-1-2 0-1-0 DNP 3-1-2 DNP 1-1-0 0-0-0 4-0-2 2-0-0 0-0-0 DNP | 7-8-0 7-8-0 12-1-2 13-2-3 7-2-1 0-1-0 6-1-0 8-2-0 7-3-2 7-1-0 10-5-0 2-1-1 2-0-1 9-2-0 10-3-0 3-1-0 0-0-1 3-2-0 2-2-0 8-1-1 3-1-0 3-1-0 0-1-0 21-0-1 3-2-0 6-9-0 | 9-8-1 8-7-0 DNP 6-2-1 4-3-0 7-3-1 6-3-0 4-3-1 11-10-0 12-2-0 7-5-0 8-5-0 9-5-0 8-3-0 8-1-1 11-4-0 2-4-1 5-6-2 0-0-0 0-3-0 7-1-0 0-0-0 5-1-0 2-2-0 4-3-0 | ROUTT,LOGA DNP 0-0-0 2-2-0 0-0-0 DNP 3-3-0 DNP 0-2-1 0-0-0 4-3-0 1-1-0 0-0-0 DNP | 8-3-2 10-5-3 14-8-2 9-5-2 19-6-3 19-0-2 9-7-0 14-8-3 12-7-1 12-3-0 17-4-1 12-2-1 9-4-0 13-6-1 16-5-2 8-3-1 4-5-0 6-2-3 3-2-2 27-5-2 14-4-6 14-5-1 0-0-1 9-3-1 11-1-3 | 0-1-0 9-1-1 3-1-0 4-4-0 DNP 4-1-2 DNP 5-1-1 1-1-0 0-4-0 3-4-0 1-1-0 DNP DNP DNP DNP O-0-0 2-0-0 DNP O-1-0 DNP DNP O-1-0 DNP | 5-3-1 6-1-1 DNP 9-6-0 4-3-1 3-0-1 2-1-0 9-3-0 8-6-1 8-7-0 2-1-0 3-4-0 DNP 0-1-1 0-0-0 6-4-1 0-0-0 13-4-0 2-3-0 7-5-1 4-4-2 0-1-0 6-5-0 4-3-0 8-3-0 |
| MOUNT ST. MARY'S MISSISSIPPI VALLEY STAT NEW HAMPSHIRE vs Illinois vs Temple MANHATTAN at Virginia vs Western Carolina VMI UMKC RADFORD NORTHERN KENTUCKY at Oklahoma State at Texas Tech TCU BAYLOR at Texas OKLAHOMA at Kansas State KANSAS TEXAS A&M at lowa State OKLAHOMA STATE at Oklahoma KANSAS STATE at Kansas | 11/11/16 11/14/16 11/20/16 11/24/16 11/25/16 11/28/16 12/03/16 12/07/16 12/17/16 12/17/16 12/20/16 12/30/16 12/30/16 12/30/16 12/30/16 12/30/16 12/30/16 12/30/16 12/30/17 01/07/17 01/07/17 01/10/17 01/14/17 01/18/17 01/21/17 01/28/17 02/04/17 02/04/17 02/13/17 | 87-59 107-66 100-41 89-57 77-81 108-61 66-57 90-55 112-67 84-57 92-61 92-75 76-77 82-70 87-89 75-79 85-69 81-77 85-72 75-82 61-50 85-66 80-84 | W W W W W W W W W W W W W W W W W W W | HARLER,CHA 1-2-0 3-0-1 9-1-2 0-1-0 DNP 3-1-2 DNP 1-1-0 0-0-0 4-0-2 2-0-0 0-0-0 DNP | 7-8-0 7-8-0 12-1-2 13-2-3 7-2-1 0-1-0 6-1-0 8-2-0 7-3-2 7-1-0 10-5-0 2-1-1 2-0-1 9-2-0 10-3-0 3-1-0 0-0-1 3-2-0 2-2-0 8-1-1 3-1-0 3-1-0 0-1-0 21-0-1 3-2-0 0-1-0 | 9-8-1 8-7-0 DNP 6-2-1 4-3-0 7-3-1 6-3-0 4-3-1 11-10-0 12-2-0 7-5-0 8-5-0 9-5-0 8-3-0 8-1-1 11-4-0 2-4-1 5-6-2 0-0-0 0-3-0 7-1-0 0-0-0 5-1-0 2-2-0 4-3-0 0-1-0 | ROUTT,LOGA DNP 0-0-0 2-2-0 0-0-0 DNP 3-3-0 DNP 0-2-1 0-0-0 4-3-0 1-1-0 0-0-0 DNP | 8-3-2 10-5-3 14-8-2 9-5-2 19-6-3 19-0-2 9-7-0 14-8-3 12-7-1 12-3-0 17-4-1 12-2-1 9-4-0 13-6-1 16-5-2 8-3-1 4-5-0 6-2-3 3-2-2 27-5-2 14-4-6 14-5-1 0-0-1 9-3-1 11-1-3 20-7-1 | 0-1-0 9-1-1 3-1-0 4-4-0 DNP 4-1-2 DNP 5-1-1 1-1-0 0-4-0 3-4-0 1-1-0 DNP DNP DNP DNP O-0-0 2-0-0 2-0-0 DNP DNP DNP DNP O-0-0 0-1-0 DNP DNP | 5-3-1 6-1-1 DNP 9-6-0 4-3-1 3-0-1 2-1-0 9-3-0 8-6-1 8-7-0 2-1-0 3-4-0 DNP 0-1-1 0-0-0 6-4-1 0-0-0 13-4-0 2-3-0 7-5-1 4-4-2 0-1-0 6-5-0 4-3-0 8-8-0 |
| MOUNT ST. MARY'S MISSISSIPPI VALLEY STAT NEW HAMPSHIRE vs Illinois vs Temple MANHATTAN at Virginia vs Western Carolina VMI UMKC RADFORD NORTHERN KENTUCKY at Oklahoma State at Texas Tech TCU BAYLOR at Texas OKLAHOMA at Kansas State KANSAS TEXAS A&M at Iowa State oKLAHOMA STATE at Oklahoma at Kansas STATE at Oklahoma ANSAS STATE at Kansas TEXAS TECH | 11/11/16 11/14/16 11/20/16 11/24/16 11/25/16 11/28/16 12/03/16 12/07/16 12/17/16 12/17/16 12/20/16 12/20/16 12/30/16 01/03/17 01/07/17 01/10/17 01/10/17 01/121/17 01/24/17 01/28/17 01/28/17 02/04/17 02/04/17 02/11/17 02/13/17 | 87-59 107-66 100-41 89-57 77-81 108-61 66-57 90-55 112-67 84-57 92-61 92-75 76-77 82-70 89-68 74-72 87-89 75-79 85-69 81-77 85-72 75-82 61-50 85-66 80-84 83-74 | W W W W W W W W W W W W W W W W W W W | 1-2-0 3-0-1 9-1-2 0-1-0 DNP 3-1-2 DNP 1-1-0 0-0-0 4-0-2 2-0-0 0-0-0 DNP | 7-8-0 7-8-0 12-1-2 13-2-3 7-2-1 0-1-0 6-1-0 8-2-0 7-3-2 7-1-0 10-5-0 2-1-1 2-0-1 9-2-0 10-3-0 3-1-0 0-0-1 3-2-0 2-1-0 21-0-1 3-2-0 6-9-0 0-1-0 3-0-0 | 9-8-1 8-7-0 DNP 6-2-1 4-3-0 7-3-1 6-3-0 4-3-1 11-10-0 12-2-0 7-5-0 8-5-0 9-5-0 8-3-0 8-1-1 11-4-0 2-4-1 5-6-2 0-0-0 0-3-0 7-1-0 0-0-0 5-1-0 2-2-0 4-3-0 0-1-0 0-3-0 | ROUTT,LOGA DNP 0-0-0 2-2-0 0-0-0 DNP 3-3-0 DNP 0-2-1 0-0-0 4-3-0 1-1-0 0-0-0 DNP | 8-3-2 10-5-3 14-8-2 9-5-2 19-6-3 19-0-2 9-7-0 14-8-3 12-7-1 12-3-0 17-4-1 12-2-1 9-4-0 13-6-1 16-5-2 8-3-1 4-5-0 6-2-3 3-2-2 27-5-2 14-4-6 14-5-1 0-0-1 9-3-1 11-1-3 20-7-1 6-2-1 | 0-1-0 9-1-1 3-1-0 4-4-0 DNP 4-1-2 DNP 5-1-1 1-1-0 0-4-0 3-4-0 1-1-0 DNP DNP DNP 0-0-0 2-0-0 DNP 0-0-0 0-1-0 DNP DNP DNP DNP | 5-3-1 6-1-1 DNP 9-6-0 4-3-1 3-0-1 2-1-0 9-3-0 8-6-1 8-7-0 2-1-0 3-4-0 DNP 0-1-1 0-0-0 6-4-1 0-0-0 13-4-0 2-3-0 7-5-1 4-4-2 0-1-0 6-5-0 4-3-0 8-8-0 17-12-1 |
| MOUNT ST. MARY'S MISSISSIPPI VALLEY STAT NEW HAMPSHIRE vs Illinois vs Temple MANHATTAN at Virginia vs Western Carolina VMI UMKC RADFORD NORTHERN KENTUCKY at Oklahoma State at Texas Tech TCU BAYLOR at Texas OKLAHOMA at Kansas State KANSAS TEXAS A&M at Iowa State oKLAHOMA STATE at Oklahoma KANSAS STATE at Oklahoma KANSAS STATE at Kansas TEXAS TECH TEXAS | 11/11/16 11/14/16 11/20/16 11/24/16 11/25/16 11/28/16 12/03/16 12/07/16 12/10/16 12/17/16 12/20/16 12/20/16 12/30/16 01/03/17 01/07/17 01/10/17 01/10/17 01/14/17 01/24/17 01/28/17 01/28/17 02/08/17 02/08/17 02/13/17 02/18/17 | 87-59 107-66 100-41 89-57 77-81 108-61 66-57 90-55 112-67 84-57 92-61 92-75 76-77 82-70 89-68 74-72 87-89 75-79 85-69 81-77 85-72 75-82 61-50 80-64 80-64 83-74 77-62 | W W W W W W W W W W W W W W W W W W W | HARLER,CHA 1-2-0 3-0-1 9-1-2 0-1-0 DNP 3-1-2 DNP 1-1-0 0-0-0 4-0-2 2-0-0 0-0-0 DNP | 7-8-0 12-1-2 13-2-3 7-2-1 0-1-0 6-1-0 8-2-0 7-3-2 7-1-0 10-5-0 2-1-1 2-0-1 9-2-0 10-3-0 3-1-0 0-0-1 3-2-0 2-1-0 3-1-0 3-1-0 0-1-0 3-1-0 21-0-1 3-2-0 6-9-0 0-1-0 3-0-0 23-4-2 | 9-8-1 8-7-0 DNP 6-2-1 4-3-0 7-3-1 6-3-0 4-3-1 11-10-0 12-2-0 7-5-0 8-5-0 9-5-0 8-3-0 8-1-1 11-4-0 2-4-1 5-6-2 0-0-0 0-3-0 7-1-0 0-0-0 5-1-0 2-2-0 4-3-0 0-1-0 0-3-0 1-1-0 | ROUTT,LOGA DNP 0-0-0 2-2-0 0-0-0 DNP 3-3-0 DNP 0-2-1 0-0-0 4-3-0 1-1-0 0-0-0 DNP | 8-3-2 10-5-3 14-8-2 9-5-2 19-6-3 19-0-2 9-7-0 14-8-3 12-7-1 12-3-0 17-4-1 12-2-1 9-4-0 13-6-1 16-5-2 8-3-1 4-5-0 6-2-3 3-2-2 27-5-2 14-4-6 14-5-1 0-0-1 9-3-1 11-1-3 20-7-1 6-2-1 DNP | 0-1-0 9-1-1 3-1-0 4-4-0 DNP 4-1-2 DNP 5-1-1 1-1-0 0-4-0 3-4-0 1-1-0 DNP DNP DNP 0-0-0 2-0-0 2-0-0 DNP DNP DNP DNP DNP DNP DNP DNP DNP O-0-0 0-1-0 DNP | 5-3-1 6-1-1 DNP 9-6-0 4-3-1 3-0-1 2-1-0 9-3-0 8-6-1 8-7-0 2-1-0 3-4-0 DNP 0-1-1 0-0-0 6-4-1 0-0-0 13-4-0 2-3-0 7-5-1 4-4-2 0-1-0 6-5-0 4-3-0 8-8-0 17-12-1 10-2-0 |
| MOUNT ST. MARY'S MISSISSIPPI VALLEY STAT NEW HAMPSHIRE vs Illinois vs Temple MANHATTAN at Virginia vs Western Carolina VMI UMKC RADFORD NORTHERN KENTUCKY at Oklahoma State at Texas Tech TCU BAYLOR at Texas OKLAHOMA at Kansas State KANSAS TEXAS A&M at lowa State oKLAHOMA STATE at Oklahoma KANSAS STATE at Oklahoma KANSAS STATE at Kansas TEXAS TECH TEXAS at TCU | 11/11/16 11/14/16 11/20/16 11/24/16 11/25/16 11/28/16 12/03/16 12/07/16 12/10/16 12/10/16 12/10/16 12/20/16 12/23/16 12/30/16 01/03/17 01/07/17 01/10/17 01/10/17 01/14/17 01/18/17 01/24/17 01/28/17 01/28/17 02/08/17 02/08/17 02/13/17 02/13/17 02/25/17 | 87-59 107-66 100-41 89-57 77-81 108-61 66-57 90-37 90-37 112-67 84-57 92-61 92-75 76-77 82-70 89-68 74-72 87-89 85-69 81-77 85-72 75-82 61-50 85-66 80-87 477-62 61-60 | W W W W W W W W W W W W W W W W W W W | HARLER,CHA 1-2-0 3-0-1 9-1-2 0-1-0 DNP 3-1-2 DNP 1-1-0 0-0-0 4-0-2 2-0-0 0-0-0 DNP | 7-8-0 12-1-2 13-2-3 7-2-1 0-1-0 6-1-0 8-2-0 7-3-2 7-1-0 10-5-0 2-1-1 2-0-1 9-2-0 10-3-0 3-1-0 0-0-1 3-2-0 2-2-0 8-1-1 3-1-0 0-1-0 21-0-1 3-2-0 6-9-0 0-1-0 3-0-0 23-4-2 4-2-0 | 9-8-1 8-7-0 DNP 6-2-1 4-3-0 7-3-1 6-3-0 4-3-1 11-10-0 12-2-0 7-5-0 8-5-0 9-5-0 8-3-0 8-1-1 11-4-0 2-4-1 5-6-2 0-0-0 0-3-0 7-1-0 0-0-0 5-1-0 2-2-0 4-3-0 0-1-0 0-3-0 1-1-0 2-0-0 | ROUTT,LOGA DNP 0-0-0 2-2-0 0-0-0 DNP 3-3-0 DNP 0-2-1 0-0-0 4-3-0 1-1-0 0-0-0 DNP | 8-3-2 10-5-3 14-8-2 9-5-2 19-6-3 19-0-2 9-7-0 14-8-3 12-7-1 12-3-0 17-4-1 12-2-1 9-4-0 13-6-1 16-5-2 8-3-1 4-5-0 6-2-3 3-2-2 27-5-2 14-4-6 14-5-1 0-0-1 9-3-1 11-1-3 20-7-1 6-2-1 DNP DNP | 0-1-0 9-1-1 3-1-0 4-4-0 DNP 4-1-2 DNP 5-1-1 1-1-0 0-4-0 3-4-0 1-1-0 DNP DNP DNP DNP DNP O-0-0 2-0-0 2-0-0 DNP | 5-3-1 6-1-1 DNP 9-6-0 4-3-1 3-0-1 2-1-0 9-3-0 8-6-1 8-7-0 2-1-0 3-4-0 DNP 0-1-1 0-0-0 6-4-1 0-0-0 13-4-0 2-3-0 7-5-1 4-4-2 0-1-0 6-5-0 4-3-0 8-3-0 8-8-0 17-12-1 10-2-0 8-5-2 |
| MOUNT ST. MARY'S MISSISSIPPI VALLEY STAT NEW HAMPSHIRE vs Illinois vs Temple MANHATTAN at Virginia vs Western Carolina VMI UMKC RADFORD NORTHERN KENTUCKY at Oklahoma State at Texas Tech TCU BAYLOR at Texas OKLAHOMA at Kansas State KANSAS TEXAS A&M at Iowa State oKLAHOMA STATE at Oklahoma KANSAS STATE at Oklahoma KANSAS STATE at Kansas TEXAS TECH TEXAS | 11/11/16 11/14/16 11/20/16 11/24/16 11/25/16 11/28/16 12/03/16 12/07/16 12/10/16 12/17/16 12/20/16 12/20/16 12/30/16 01/03/17 01/07/17 01/10/17 01/10/17 01/14/17 01/24/17 01/28/17 01/28/17 02/08/17 02/08/17 02/13/17 02/18/17 | 87-59 107-66 100-41 89-57 77-81 108-61 66-57 90-55 112-67 84-57 92-61 92-75 76-77 82-70 89-68 74-72 87-89 75-79 85-69 81-77 85-72 75-82 61-50 80-64 80-64 83-74 77-62 | W W W W W W W W W W W W W W W W W W W | HARLER,CHA 1-2-0 3-0-1 9-1-2 0-1-0 DNP 3-1-2 DNP 1-1-0 0-0-0 4-0-2 2-0-0 0-0-0 DNP | 7-8-0 12-1-2 13-2-3 7-2-1 0-1-0 6-1-0 8-2-0 7-3-2 7-1-0 10-5-0 2-1-1 2-0-1 9-2-0 10-3-0 3-1-0 0-0-1 3-2-0 2-1-0 3-1-0 3-1-0 0-1-0 3-1-0 21-0-1 3-2-0 6-9-0 0-1-0 3-0-0 23-4-2 | 9-8-1 8-7-0 DNP 6-2-1 4-3-0 7-3-1 6-3-0 4-3-1 11-10-0 12-2-0 7-5-0 8-5-0 9-5-0 8-3-0 8-1-1 11-4-0 2-4-1 5-6-2 0-0-0 0-3-0 7-1-0 0-0-0 5-1-0 2-2-0 4-3-0 0-1-0 0-3-0 1-1-0 | ROUTT,LOGA DNP 0-0-0 2-2-0 0-0-0 DNP 3-3-0 DNP 0-2-1 0-0-0 4-3-0 1-1-0 0-0-0 DNP | 8-3-2 10-5-3 14-8-2 9-5-2 19-6-3 19-0-2 9-7-0 14-8-3 12-7-1 12-3-0 17-4-1 12-2-1 9-4-0 13-6-1 16-5-2 8-3-1 4-5-0 6-2-3 3-2-2 27-5-2 14-4-6 14-5-1 0-0-1 9-3-1 11-1-3 20-7-1 6-2-1 DNP | 0-1-0 9-1-1 3-1-0 4-4-0 DNP 4-1-2 DNP 5-1-1 1-1-0 0-4-0 3-4-0 1-1-0 DNP DNP DNP 0-0-0 2-0-0 2-0-0 DNP DNP DNP DNP DNP DNP DNP DNP DNP O-0-0 0-1-0 DNP | 5-3-1 6-1-1 DNP 9-6-0 4-3-1 3-0-1 2-1-0 9-3-0 8-6-1 8-7-0 2-1-0 3-4-0 DNP 0-1-1 0-0-0 6-4-1 0-0-0 13-4-0 2-3-0 7-5-1 4-4-2 0-1-0 6-5-0 4-3-0 8-8-0 17-12-1 10-2-0 |



2016-17 Mountaineer Basketball West Virginia Points-Rebounds-Assists (as of Mar 05, 2017) All games



50

| | | | | 30 |
|-------------------------|----------|--------|---|------------|
| Opponent | Date | Score | | KONATE,SAG |
| MOUNT ST. MARY'S | 11/11/16 | 87-59 | W | 11-6-0 |
| MISSISSIPPI VALLEY STAT | 11/14/16 | 107-66 | W | 8-5-2 |
| NEW HAMPSHIRE | 11/20/16 | 100-41 | W | 2-2-0 |
| vs Illinois | 11/24/16 | 89-57 | W | 5-4-0 |
| vs Temple | 11/25/16 | 77-81 | L | 0-0-0 |
| MANHATTAN | 11/28/16 | 108-61 | W | 7-4-0 |
| at Virginia | 12/03/16 | 66-57 | W | 0-1-0 |
| vs Western Carolina | 12/07/16 | 90-37 | W | 5-4-0 |
| VMI | 12/10/16 | 90-55 | W | 2-2-0 |
| UMKC | 12/17/16 | 112-67 | W | 4-1-2 |
| RADFORD | 12/20/16 | 84-57 | W | 3-0-0 |
| NORTHERN KENTUCKY | 12/23/16 | 92-61 | W | 6-2-0 |
| at Oklahoma State | 12/30/16 | 92-75 | W | 12-3-0 |
| at Texas Tech | 01/03/17 | 76-77 | L | 6-4-0 |
| TCU | 01/07/17 | 82-70 | W | 13-8-1 |
| BAYLOR | 01/10/17 | 89-68 | W | 0-2-1 |
| at Texas | 01/14/17 | 74-72 | W | 3-1-0 |
| OKLAHOMA | 01/18/17 | 87-89 | L | 0-0-0 |
| at Kansas State | 01/21/17 | 75-79 | L | 4-4-0 |
| KANSAS | 01/24/17 | 85-69 | W | 8-4-0 |
| TEXAS A&M | 01/28/17 | 81-77 | W | 4-4-0 |
| at Iowa State | 01/31/17 | 85-72 | W | 4-4-1 |
| OKLAHOMA STATE | 02/04/17 | 75-82 | L | 2-0-0 |
| at Oklahoma | 02/08/17 | 61-50 | W | 2-4-1 |
| KANSAS STATE | 02/11/17 | 85-66 | W | 6-4-1 |
| at Kansas | 02/13/17 | 80-84 | L | 2-4-0 |
| TEXAS TECH | 02/18/17 | 83-74 | W | 4-2-0 |
| TEXAS | 02/20/17 | 77-62 | W | 8-1-0 |
| at TCU | 02/25/17 | 61-60 | W | 4-2-0 |
| at Baylor | 02/27/17 | 62-71 | L | 0-2-0 |
| IOWĂ STATE | 03/03/17 | 87-76 | W | 4-5-0 |



2016-17 Mountaineer Basketball West Virginia Team High/Low Analysis (as of Mar 05, 2017) All games



West Virginia - TEAM GAME HIGHS

| DOINTS | 110 | | LIMI/O (10/17/1/) |
|-----------------------|------|---------|-------------------------------------|
| POINTS | 112 | | UMKC (12/17/16) |
| | 108 | | MANHATTAN (11/28/16) |
| | 107 | | MISSISSIPPI VALLEY STATE (11/14/16) |
| | 100 | | NEW HAMPSHIRE (11/20/16) |
| | 92 | | at Oklahoma State (12/30/16) |
| | 92 | | NORTHERN KENTUCKY (12/23/16) |
| FIELD GOALS MADE | 41 | | UMKC (12/17/16) |
| | 41 | | MISSISSIPPI VALLEY STATE (11/14/16) |
| FIELD GOAL ATTEMPTS | 83 | | MISSISSIPPI VALLEY STATE (11/14/16) |
| | 77 | | UMKC (12/17/16) |
| FIELD GOAL PERCENTAGE | .550 | (33-60) | at Oklahoma State (12/30/16) |
| | .544 | (37-68) | NEW HAMPSHIRE (11/20/16) |
| 3 PT FIELD GOALS MADE | 15 | | NEW HAMPSHIRE (11/20/16) |
| | 12 | | OKLAHOMA STATE (02/04/17) |
| 3 PT FG ATTEMPTS | 33 | | OKLAHOMA STATE (02/04/17) |
| | 32 | | UMKC (12/17/16) |
| | 32 | | NEW HAMPSHIRE (11/20/16) |
| 3 PT FG PERCENTAGE | .526 | (10-19) | VMI (12/10/16) |
| | .476 | (10-21) | at Iowa State (01/31/17) |
| FREE THROWS MADE | 30 | | MANHATTAN (11/28/16) |
| | 26 | | VMI (12/10/16) |
| FREE THROW ATTEMPTS | 43 | | MANHATTAN (11/28/16) |
| | 42 | | VMI (12/10/16) |
| FREE THROW PERCENTAGE | .875 | (21-24) | at Kansas State (01/21/17) |
| | .850 | (17-20) | at Iowa State (01/31/17) |
| REBOUNDS | 49 | | VMI (12/10/16) |
| | 49 | | MISSISSIPPI VALLEY STATE (11/14/16) |
| ASSISTS | 29 | | MISSISSIPPI VALLEY STATE (11/14/16) |
| | 24 | | at Oklahoma State (12/30/16) |
| | 24 | | vs Western Carolina (12/07/16) |
| | 24 | | MANHATTAN (11/28/16) |
| | 24 | | NEW HAMPSHIRE (11/20/16) |
| STEALS | 21 | | vs Western Carolina (12/07/16) |
| | 19 | | NEW HAMPSHIRE (11/20/16) |
| BLOCKED SHOTS | 9 | | OKLAHOMA (01/18/17) |
| | 8 | | at Oklahoma (02/08/17) |
| | 8 | | NORTHERN KENTUCKY (12/23/16) |
| | 8 | | vs Western Carolina (12/07/16) |
| TURNOVERS | 23 | | at Kansas State (01/21/17) |
| | 21 | | at Kansas (02/13/17) |
| FOULS | 31 | | at Kansas (02/13/17) |
| | 30 | | KANSAS STATE (02/11/17) |
| | 30 | | at Kansas State (01/21/17) |
| | | | |



2016-17 Mountaineer Basketball West Virginia High/Low Analysis (as of Mar 05, 2017) All games



Opponent - GAME HIGHS

| POINTS | 89 | | OKLAHOMA (01/18/17) |
|-----------------------|------|---------|--------------------------------|
| | 84 | | at Kansas (02/13/17) |
| | 82 | | OKLAHOMA STATÉ (02/04/17) |
| | 81 | | vs Temple (11/25/16) |
| | 79 | | at Kansas State (01/21/17) |
| FIELD GOALS MADE | 35 | | OKLAHOMA (01/18/17) |
| | 28 | | at Kansas State (01/21/17) |
| FIELD GOAL ATTEMPTS | 71 | | OKLAHOMA (01/18/17) |
| | 61 | | at Kansas (02/13/17) |
| FIELD GOAL PERCENTAGE | .625 | (25-40) | OKLAHOMA STATÉ (02/04/17) |
| | .510 | (25-49) | at Texas Tech (01/03/17) |
| 3 PT FIELD GOALS MADE | 13 | , , | IOWA STATE (03/03/17) |
| | 13 | | KANSAS (01/24/17) |
| 3 PT FG ATTEMPTS | 31 | | IOWA STATE (03/03/17) |
| | 29 | | KANSAS (01/24/17) |
| 3 PT FG PERCENTAGE | .615 | (8-13) | OKLAHOMA STATE (02/04/17) |
| | .538 | (7-13) | at Texas Tech (01/03/17) |
| FREE THROWS MADE | 33 | , , | at Kansas (02/13/17) |
| | 27 | | KANSAS STATE (02/11/17) |
| FREE THROW ATTEMPTS | 44 | | at Kansas (02/13/17) |
| | 40 | | KANSAS STATE (02/11/17) |
| FREE THROW PERCENTAGE | .889 | (24-27) | OKLAHOMA STATE (02/04/17) |
| | .875 | (21-24) | vs Temple (11/25/16) |
| REBOUNDS | 43 | | at Baylor (02/27/17) |
| | 42 | | at Kansas (02/13/17) |
| ASSISTS | 17 | | at Iowa State (01/31/17) |
| | 16 | | KANSAS (01/24/17) |
| | 16 | | at Texas Tech (01/03/17) |
| | 16 | | vs Temple (11/25/16) |
| STEALS | 12 | | at Kansas State (01/21/17) |
| | 11 | | at Kansas (02/13/17) |
| BLOCKED SHOTS | 10 | | vs Temple (11/25/16) |
| | 9 | | at TCU (02/25/17) |
| TURNOVERS | 40 | | MANHATTAN (11/28/16) |
| | 34 | | vs Western Carolina (12/07/16) |
| | 34 | | NEW HAMPSHIRE (11/20/16) |
| FOULS | 32 | | VMI (12/10/16) |
| | 30 | | MANHATTAN (11/28/16) |
| | | | |



2016-17 Mountaineer Basketball West Virginia High/Low Analysis (as of Mar 05, 2017) All games



West Virginia - GAME LOWS

| 61 | POINTS | 61 | | at Oklahoma (02/08/17) |
|--|-----------------------|------|---------|---------------------------|
| 62 al Baylor (02/27/17) | | 61 | | |
| FIELD GOALS MADE | | 62 | | |
| FIELD GOALS MADE 20 at Oklahoma (02/08/17) FIELD GOAL ATTEMPTS 51 at Virginia (12/03/16) 52 at Texas (01/14/17) FIELD GOAL PERCENTAGE .369 (24-65) at TCU (02/25/17) 3 PT FIELD GOALS MADE .370 (20-54) at Oklahoma (02/08/17) 3 PT FIELD GOALS MADE .3 at TCU (02/25/17) 3 PT FG ATTEMPTS .12 KANSAS STATE (02/11/17) 3 PT FG ATTEMPTS .14 RADFORD (12/20/16) 14 RADFORD (12/20/16) 14 RADFORD (12/20/16) 3 PT FG PERCENTAGE .20 (3-15) at Baylor (02/27/17) 4 PEXE THROWS MADE .9 TCU (01/07/17) .0 FREE THROW ATTEMPTS .13 TEXAS TECH (02/18/17) FREE THROW PERCENTAGE .484 (15-31) RADFORD (12/20/16) FREE THROW PERCENTAGE .484 (15-31) RADFORD (12/20/16) FEE THROW PERCENTAGE .484 (15-31) RADFORD (12/20/16) ASSISTS .6 OKLAHOMA STATE (02/04/17) ASSISTS .6 | | 66 | | |
| FIELD GOAL ATTEMPTS | | 74 | | |
| FIELD GOAL ATTEMPTS 51 at Virginia (12/03/16) | FIELD GOALS MADE | 20 | | at Oklahoma (02/08/17) |
| FIELD GOAL ATTEMPTS 51 at Virginia (12/03/16) | | 22 | | at Baylor (02/27/17) |
| FIELD GOAL PERCENTAGE | FIELD GOAL ATTEMPTS | 51 | | |
| 370 (20-54) at Oklahoma (02/08/17) | | 52 | | at Texas (01/14/17) |
| 3 at TCU (02/25/17) 3 at Baylor (02/27/17) 3 PT FG ATTEMPTS 12 KANSAS STATE (02/11/17) 14 RADFORD (12/20/16) 14 at TCU (02/25/17) 3 PT FG PERCENTAGE 200 (3-15) at Baylor (02/27/17) 208 (5-24) TEXAS TECH (02/18/17) FREE THROWS MADE 10 at TCU (01/07/17) FREE THROW ATTEMPTS 13 TEXAS (02/20/17) FREE THROW PERCENTAGE 484 (15-31) RADFORD (12/20/16) 522 (12-23) TEXAS ABM (01/28/17) REBOUNDS 16 OKLAHOMA STATE (02/04/17) ASSISTS 6 at Texas (01/14/17) STEALS 5 OKLAHOMA STATE (02/04/17) STEALS 6 MOUNT ST. MARY'S (11/11/16) 6 OKLAHOMA (01/18/17) BLOCKED SHOTS 1 VS Temple (11/25/16) 1 VS Temple (11/25/16) 1 VS Temple (11/25/16) 1 VS Temple (11/21/16) FOULS 13 VS Western Carolina (12/07/16) | FIELD GOAL PERCENTAGE | .369 | (24-65) | at TCU (02/25/17) |
| 3 at Baylor (02/27/17) 3 PT FG ATTEMPTS 12 KANSAS STATE (02/11/17) 14 RADFORD (12/20/16) 14 at TCU (02/25/17) 3 PT FG PERCENTAGE 200 (3-15) at Baylor (02/27/17) 208 (5-24) TEXAS TECH (02/18/17) FREE THROWS MADE 9 TCU (01/07/17) FREE THROW ATTEMPTS 13 TEXAS (02/20/17) FREE THROW PERCENTAGE 484 (15-31) RADFORD (12/20/16) 522 (12-23) TEXAS A&M (01/28/17) REBOUNDS 16 OKLAHOMA STATE (02/04/17) ASSISTS 6 at Texas (01/14/17) STEALS 5 OKLAHOMA STATE (02/04/17) STEALS 5 OKLAHOMA STATE (02/04/17) STEALS 6 MOUNT ST. MARY'S (11/11/16) 6 OKLAHOMA (01/18/17) BLOCKED SHOTS 1 vs Temple (11/25/16) 1 vs Temple (11/25/16) 1 at Virginia (12/03/16) TURNOVERS 6 Vs Illinois (11/24/16) 1 UMKC (12/17/16) FOULS 13 vs Western Carolina (12/07/16) | | .370 | (20-54) | at Oklahoma (02/08/17) |
| 3 PT FG ATTEMPTS | 3 PT FIELD GOALS MADE | 3 | | at TCU (02/25/17) |
| 14 | | 3 | | at Baylor (02/27/17) |
| 14 at TCU (02/25/17) 3 PT FG PERCENTAGE .200 (3-15) at Baylor (02/27/17) .208 (5-24) TEXAS TECH (02/18/17) FREE THROWS MADE 9 TCU (01/07/17) 10 at TCU (02/25/17) FREE THROW ATTEMPTS 13 TEXAS (02/20/17) TCU (01/07/17) FREE THROW PERCENTAGE .484 (15-31) RADFORD (12/20/16) .522 (12-23) TEXAS A&M (01/28/17) REBOUNDS 16 OKLAHOMA STATE (02/04/17) ASSISTS 6 at Texas (01/14/17) ASSISTS 6 at Texas (01/14/17) STEALS 5 OKLAHOMA STATE (02/04/17) STEALS 6 MOUNT ST. MARY'S (11/11/16) 6 OKLAHOMA STATE (02/11/17) BLOCKED SHOTS 0 TEXAS TECH (02/18/17) 11 at Virginia (12/107/16) TURNOVERS 6 VS. Illinois (11/26/16) FOULS 13 VS. Western Carolina (12/07/16) | 3 PT FG ATTEMPTS | 12 | | KANSAS STATE (02/11/17) |
| 3 PT FG PERCENTAGE 208 (5-24) TEXAS TECH (02/18/17) FREE THROWS MADE 9 TCU (01/07/17) FREE THROW ATTEMPTS 13 TEXAS (02/20/17) FREE THROW PERCENTAGE 484 (15-31) RADFORD (12/20/16) 522 (12-23) TEXAS A&M (01/28/17) REBOUNDS 16 OKLAHOMA STATE (02/04/17) ASSISTS 6 at Texas (01/14/17) STEALS 5 OKLAHOMA STATE (02/04/17) STEALS 5 OKLAHOMA STATE (02/04/17) 6 MOUNT ST. MARY'S (11/11/16) 6 OKLAHOMA (01/18/17) 6 KANSAS STATE (02/04/17) BLOCKED SHOTS 0 TEXAS TECH (02/18/17) 1 vs Temple (11/25/16) 1 at Virginia (12/03/16) TURNOVERS 6 Vs Illinois (11/24/16) 7 UMKC (12/17/16) FOULS 13 vs Western Carolina (12/07/16) | | 14 | | RADFORD (12/20/16) |
| REE THROWS MADE | | 14 | | at TCU (02/25/17) |
| FREE THROWS MADE 9 TCU (01/07/17) 10 at TCU (02/25/17) FREE THROW ATTEMPTS 13 TEXAS (02/20/17) 14 TCU (01/07/17) FREE THROW PERCENTAGE .484 (15-31) RADFORD (12/20/16) REBOUNDS 16 OKLAHOMA STATE (02/04/17) REBOUNDS 16 OKLAHOMA STATE (02/04/17) ASSISTS 6 at Texas (01/14/17) STEALS 5 OKLAHOMA STATE (02/04/17) STEALS 5 OKLAHOMA STATE (02/04/17) MOUNT ST. MARY'S (11/11/16) 6 OKLAHOMA (01/18/17) BLOCKED SHOTS 0 TEXAS TECH (02/18/17) BLOCKED SHOTS 1 vs Temple (11/25/16) 1 vs Temple (11/25/16) 1 at Virginia (12/03/16) TURNOVERS 6 vs Illinois (11/24/16) 7 UMKC (12/17/16) FOULS 13 vs Western Carolina (12/07/16) | 3 PT FG PERCENTAGE | .200 | (3-15) | at Baylor (02/27/17) |
| 10 | | .208 | (5-24) | TEXAS TECH (02/18/17) |
| FREE THROW ATTEMPTS 13 TEXAS (02/20/17) 14 TCU (01/07/17) FREE THROW PERCENTAGE .484 (15-31) RADFORD (12/20/16) .522 (12-23) TEXAS A&M (01/28/17) REBOUNDS .6 OKLAHOMA STATE (02/04/17) ASSISTS .6 at Texas (01/14/17) STEALS .5 OKLAHOMA STATE (02/04/17) STEALS .5 OKLAHOMA STATE (02/04/17) .6 MOUNT ST. MARY'S (11/11/16) .6 OKLAHOMA (01/18/17) .6 KANSAS STATE (02/11/17) BLOCKED SHOTS .0 TEXAS TECH (02/18/17) BLOCKED SHOTS .1 vs Temple (11/25/16) .1 at Virginia (12/03/16) TURNOVERS .6 vs Illinois (11/24/16) TURNOVERS .7 UMKC (12/17/16) FOULS | FREE THROWS MADE | 9 | | TCU (01/07/17) |
| 14 TCU (01/07/17) | | 10 | | at TCU (02/25/17) |
| FREE THROW PERCENTAGE .484 (15-31) RADFORD (12/20/16) .522 (12-23) TEXAS A&M (01/28/17) REBOUNDS 16 OKLAHOMA STATE (02/04/17) ASSISTS 6 at Texas (01/14/17) STEALS 5 OKLAHOMA STATE (02/04/17) STEALS 5 OKLAHOMA STATE (02/04/17) MOUNT ST. MARY'S (11/11/16) 0 OKLAHOMA (01/18/17) 0 BLOCKED SHOTS 0 TEXAS TECH (02/18/17) 1 vs Temple (11/25/16) 1 at Virginia (12/03/16) TURNOVERS 6 vs Illinois (11/24/16) TURNOVERS 6 vs Illinois (11/24/16) FOULS 13 vs Western Carolina (12/07/16) | FREE THROW ATTEMPTS | 13 | | TEXAS (02/20/17) |
| S22 | | 14 | | |
| REBOUNDS 16 OKLAHOMA STATE (02/04/17) ASSISTS 6 at Texas (01/14/17) ASSISTS 6 at Texas (01/14/17) STEALS 5 OKLAHOMA STATE (02/04/17) STEALS 5 OKLAHOMA STATE (02/04/17) 6 MOUNT ST. MARY'S (11/11/16) 6 OKLAHOMA (01/18/17) BLOCKED SHOTS 0 TEXAS TECH (02/18/17) 1 vs Temple (11/25/16) 1 at Virginia (12/03/16) TURNOVERS 6 vs Illinois (11/24/16) TURNOLS 13 vs Western Carolina (12/07/16) | FREE THROW PERCENTAGE | .484 | (15-31) | RADFORD (12/20/16) |
| 23 at Baylor (02/27/17) ASSISTS 6 at Texas (01/14/17) 11 at Kansas State (01/21/17) STEALS 5 OKLAHOMA STATE (02/04/17) 6 MOUNT ST. MARY'S (11/11/16) 6 OKLAHOMA (01/18/17) BLOCKED SHOTS 0 TEXAS TECH (02/11/17) 1 vs Temple (11/25/16) 1 at Virginia (12/03/16) TURNOVERS 6 vs Illinois (11/24/16) FOULS 13 vs Western Carolina (12/07/16) | | .522 | (12-23) | TEXAS A&M (01/28/17) |
| ASSISTS 6 at Texas (01/14/17) 11 at Kansas State (01/21/17) STEALS 5 OKLAHOMA STATE (02/04/17) 6 MOUNT ST. MARY'S (11/11/16) 6 OKLAHOMA (01/18/17) 6 KANSAS STATE (02/11/17) BLOCKED SHOTS 0 TEXAS TECH (02/18/17) 1 vs Temple (11/25/16) 1 at Virginia (12/03/16) TURNOVERS 6 vs Illinois (11/24/16) FOULS 1 Vs Western Carolina (12/07/16) | REBOUNDS | 16 | | OKLAHOMA STATE (02/04/17) |
| 11 at Kansas State (01/21/17) STEALS 5 OKLAHOMA STATE (02/04/17) 6 MOUNT ST. MARY'S (11/11/16) 6 OKLAHOMA (01/18/17) 6 KANSAS STATE (02/11/17) BLOCKED SHOTS 0 TEXAS TECH (02/18/17) 1 vs Temple (11/25/16) 1 at Virginia (12/03/16) TURNOVERS 6 vs Illinois (11/24/16) TUMKC (12/17/16) 7 UMKC (12/17/16) FOULS 13 vs Western Carolina (12/07/16) | | 23 | | at Baylor (02/27/17) |
| STEALS 5 OKLAHOMA STATE (02/04/17) 6 MOUNT ST. MARY'S (11/11/16) 6 OKLAHOMA (01/18/17) 6 KANSAS STATE (02/11/17) BLOCKED SHOTS 0 TEXAS TECH (02/18/17) 1 vs Temple (11/25/16) 1 at Virginia (12/03/16) TURNOVERS 6 vs Illinois (11/24/16) 7 UMKC (12/17/16) FOULS 13 vs Western Carolina (12/07/16) | ASSISTS | 6 | | |
| 6 MOUNT ST. MARY'S (11/11/16) 6 OKLAHOMA (01/18/17) 6 KANSAS STATE (02/11/17) BLOCKED SHOTS 0 TEXAS TECH (02/18/17) 1 vs Temple (11/25/16) 1 at Virginia (12/03/16) TURNOVERS 6 vs Illinois (11/24/16) 7 UMKC (12/17/16) FOULS 13 vs Western Carolina (12/07/16) | | 11 | | |
| 6 OKLAHOMA (01/18/17) 6 KANSAS STATE (02/11/17) BLOCKED SHOTS 0 TEXAS TECH (02/18/17) 1 vs Temple (11/25/16) 1 at Virginia (12/03/16) TURNOVERS 6 vs Illinois (11/24/16) 7 UMKC (12/17/16) FOULS 13 vs Western Carolina (12/07/16) | STEALS | | | |
| 6 KANSAS STATE (02/11/17) BLOCKED SHOTS 0 TEXAS TECH (02/18/17) 1 vs Temple (11/25/16) 1 at Virginia (12/03/16) TURNOVERS 6 vs Illinois (11/24/16) 7 UMKC (12/17/16) FOULS 13 vs Western Carolina (12/07/16) | | 6 | | , |
| BLOCKED SHOTS 0 TEXAS TECH (02/18/17) 1 vs Temple (11/25/16) 1 at Virginia (12/03/16) TURNOVERS 6 vs Illinois (11/24/16) 7 UMKC (12/17/16) FOULS 13 vs Western Carolina (12/07/16) | | 6 | | , |
| 1 vs Temple (11/25/16) 1 at Virginia (12/03/16) TURNOVERS 6 vs Illinois (11/24/16) 7 UMKC (12/17/16) FOULS 13 vs Western Carolina (12/07/16) | | 6 | | |
| 1 at Virginia (12/03/16) TURNOVERS 6 vs Illinois (11/24/16) 7 UMKC (12/17/16) FOULS 13 vs Western Carolina (12/07/16) | BLOCKED SHOTS | | | |
| TURNOVERS 6 vs Illinois (11/24/16) 7 UMKC (12/17/16) FOULS 13 vs Western Carolina (12/07/16) | | 1 | | |
| 7 UMKC (12/17/16) FOULS 13 vs Western Carolina (12/07/16) | | 1 | | 3 (|
| FOULS 13 vs Western Carolina (12/07/16) | TURNOVERS | 6 | | , , |
| · · · | | | | |
| 13 TEXAS A&M (01/28/17) | FOULS | | | , , |
| | | 13 | | TEXAS A&M (01/28/17) |



2016-17 Mountaineer Basketball West Virginia High/Low Analysis (as of Mar 05, 2017) All games



Opponent - GAME LOWS

| A1 | POINTS | 37 | | vs Western Carolina (12/07/16) |
|--|-----------------------|------|---------|---------------------------------------|
| S0 | | | | |
| S5 | | 50 | | |
| S7 | | | | |
| FIELD GOALS MADE | | | | · , |
| FIELD GOALS MADE 75 | | | | · · · |
| FIELD GOALS MADE | | | | |
| THELD GOAL ATTEMPTS | FIELD GOALS MADE | 13 | | · · · |
| FIELD GOAL ATTEMPTS 45 at Baylor (02/27/17) FIELD GOAL PERCENTAGE .260 (13-50) vs Western Carolina (12/07/16) 3 PT FIELD GOALS MADE 2 NORTHERN KENTUCKY (12/23/16) 3 TEXAS (02/20/17) 3 at Baylor (02/27/17) 3 PT FG ATTEMPTS 10 at Baylor (02/27/17) 13 MISSISSIPPI VALLEY STATE (11/14/16) 13 at Texas Tech (01/03/17) 13 OKLAHOMA STATE (02/04/17) 13 at Texas Tech (01/03/17) 3 PT FG PERCENTAGE .125 (2-16) NORTHERN KENTUCKY (12/23/16) 3 PT FG PERCENTAGE .125 (2-16) NORTHERN KENTUCKY (12/23/16) 4 PT ALL AND ASTATE (02/04/17) TO STATE (02/04/17) 5 PREE THROWS MADE 6 KANSAS (01/24/17) 6 KANSAS (01/24/17) TO STATE (02/04/17) 7 VEW SWESTER Carolina (12/07/16) VSWESTER CAROLINA (11/20/16) 8 FREE THROW ATTEMPTS 10 VSWESTER Carolina (12/07/16) 9 VEW SWESTER Carolina (12/07/16) VSWESTER (11/20/16) 10 KEW HAMPSHIRE (11/20/16) VSWESTER (01/03/17) 11 SEAS (01/24/17) VSWESTER (01/03/17) 12 SEA | | 14 | | |
| FIELD GOAL PERCENTAGE | FIELD GOAL ATTEMPTS | 40 | | · · · · |
| 304 (14-46) NEW HAMPSHIRE (11/20/16) 3 NORTHERN KENTUCKY (12/23/16) 3 TEXAS (02/20/17) 3 al Baylor (02/27/17) 3 al Eaylor (02/27/17) 3 al Texas Tech (01/03/17) 13 MISSISSIPPI VALLEY STATE (11/14/16) 13 OKLAHOMA STATE (02/04/17) 3 TEXAS (02/20/17) 4 TEXAS (02/20/17) 5 TEXAS (02/20/17) 6 TEXAS (02/20/17) 7 NEW HAMPSHIRE (11/20/16) 8 FREE THROWS MADE 6 6 KANSAS (01/24/17) 6 TEXAS (02/20/17) 7 VIS Western Carolina (12/07/16) 8 TEXAS (02/20/17) 9 TEXAS (02/20/17) 10 VIS Western Carolina (12/07/16) 11 TEXAS (02/20/17) 12 NEW HAMPSHIRE (11/20/16) 13 TEXAS (02/20/17) 14 TEXAS (02/20/17) 15 TURNOVERS 12 TEXAS (02/20/17) 16 TEXAS (02/20/17) 17 TURNOVERS 12 OKLAHOMA STATE (02/04/17) 18 TEXAS (01/24/17) 19 TURNOVERS 12 OKLAHOMA STATE (02/04/17) 10 TURNOVERS 12 OKLAHOMA (01/18/17) 13 TEXAS (01/24/17) 14 TEXAS (01/24/17) 15 TURNOVERS 15 TURN | | 45 | | |
| 304 (14-46) NEW HAMPSHIRE (11/20/16) 3 NORTHERN KENTUCKY (12/23/16) 3 TEXAS (02/20/17) 3 at Baylor (02/27/17) 4 3 MISSISSIPPI VALLEY STATE (11/14/16) 5 13 MISSISSIPPI VALLEY STATE (11/14/16) 6 13 OKLAHOMA STATE (02/04/17) 7 13 OKLAHOMA STATE (02/04/17) 8 7 13 TEXAS (02/20/17) 9 17 NEW HAMPSHIRE (11/20/16) 7 At Virginia (12/03/16) 7 At Virginia (12/03/16) 7 At Virginia (12/03/16) 7 At Virginia (12/03/16) 8 At Virginia (12/03/16) 9 17 VIRGINIA (11/24/17) 10 VIRGINIA (11/24/17) 11 ASSISTS 4 NORTHERN ENTUCKY (12/23/16) 12 AT VIRGINIA (11/24/16) 13 AT CASAS (01/24/17) 14 AT CASAS (01/24/17) 15 AT CASAS (01/24/17) 16 AT CASAS (01/24/17) 17 ASSISTS 4 NORTHERN ENTUCKY (12/23/16) 18 AT CASAS (01/24/17) 19 AT CASAS (01/24/17) 10 AT CASAS (01/24/17) 11 AT CASAS (01/24/17) 12 AT CASAS (01/24/17) 13 AT CASAS (01/24/17) 14 AT CASAS (01/24/17) 15 AT CASAS (01/24/17) 16 AT CASAS (01/24/17) 17 AT CASAS (01/24/17) 18 AT CASAS (01/24/17) 19 AT CASAS (01/24/17) 10 AT CASAS (01/24/17) 11 AT CASAS (01/24/17) 12 AT CASAS (01/24/17) 13 AT CASAS (01/24/17) 14 AT CASAS (01/24/17) 15 AT CASAS (01/24/17) 16 AT CASAS (01/24/17) 17 AT CASAS (01/24/17) 18 AT CASAS (01/24/17) 19 AT CASAS (01/24/17) 10 AT CASAS (01/24/17) 11 AT CASAS (01/24/17) 12 AT CASAS (01/24/17) 13 AT CASAS (01/24/17) 14 AT CASAS (01/24/17) 15 AT CASAS (01/24/17) 16 AT CASAS (01/24/17) 17 AT CASAS (01/24/17) 18 AT CASAS (01/24/17) 19 AT CASAS (01/24/17) 10 AT CASAS (01/24/17) 11 AT CASAS (01/24/17) 12 AT CASAS (01/24/17) 13 AT CASAS (01/24/17) 14 | FIELD GOAL PERCENTAGE | | (13-50) | |
| 3 TEXAS (02/2017) 3 TEXAS (02/2017) 3 TEXAS (02/2017) 3 PT FG ATTEMPTS 10 at Baylor (02/27/17) 13 MISSISSIPPI VALLEY STATE (11/14/16) 13 AI Exas Tech (01/03/17) 13 OKLAHOMA STATE (02/04/17) 13 TEXAS (02/2017) 3 PT FG PERCENTAGE 125 (2-16) NORTHERN KENTUCKY (12/23/16) 170 (4-21) NEW HAMPSHIRE (11/20/16) FREE THROWS MADE 6 KANSAS (01/24/17) 7 VS Western Carolina (12/07/16) FREE THROW ATTEMPTS 10 VS Western Carolina (12/07/16) FREE THROW PERCENTAGE 12 NEW HAMPSHIRE (11/20/16) FREE THROW PERCENTAGE 12 NEW HAMPSHIRE (11/20/16) FREE THROW PERCENTAGE 400 (6-15) KANSAS (01/24/17) 529 (9-17) VS Willinois (11/24/16) REBOUNDS 26 KANSAS (01/24/17) 28 at Virginia (12/03/16) 28 at Virginia (12/03/16) 28 at Texas (01/14/17) ASSISTS 4 NORTHERN KENTUCKY (12/23/16) 28 at Texas (01/14/17) ASSISTS 4 NORTHERN KENTUCKY (12/23/16) 3 TEXAS (02/08/17) TURNOVERS 11 at Texas Tech (01/03/17) TURNOVERS 12 OKLAHOMA (01/18/17) TURNOVERS 13 AKANSAS STATE (02/11/17) TURNOVERS 14 COKLAHOMA (01/18/17) TURNOVERS 15 TOU (01/07/17) FOULS | | .304 | | |
| 3 TEXAS (02/20/17) 3 at Baylor (02/27/17) 3 PT FG ATTEMPTS 10 at Baylor (02/27/17) 13 MISSISSIPPI VALLEY STATE (11/14/16) 13 at Texas Tech (01/03/17) 13 OKLAHOMA STATE (02/04/17) 13 TEXAS (02/20/17) 3 PT FG PERCENTAGE 125 (2-16) NORTHERN KENTUCKY (12/23/16) 190 (4-21) NEW HAMPSHIRE (11/20/16) FREE THROWS MADE 6 KANSAS (01/24/17) 7 vs Western Carolina (12/07/16) FREE THROW ATTEMPTS 10 vs Western Carolina (12/07/16) FREE THROW PERCENTAGE 12 NEW HAMPSHIRE (11/20/16) FREE THROW PERCENTAGE 400 (6-15) KANSAS (01/24/17) 1529 (9-17) vs Illinois (11/24/16) REBOUNDS 26 KANSAS STATE (02/11/17) 28 at Texas (01/14/17) ASSISTS 4 NORTHERN KENTUCKY (12/23/16) 28 at Virginia (12/03/16) 28 at Texas (01/14/17) STEALS 1 at Texas (01/14/17) STEALS 1 at Texas (01/14/17) STEALS 1 at Texas (01/124/16) BLOCKED SHOTS 0 OKLAHOMA STATE (02/04/17) TURNOVERS 12 OKLAHOMA (01/18/17) TURNOVERS 12 OKLAHOMA (01/18/17) TURNOVERS 13 AT TEXAS (01/24/17) FOULS 15 TOU (01/07/17) FOULS | 3 PT FIELD GOALS MADE | 2 | , , | |
| 3 at Baylor (02/27/17) 3 PT FG ATTEMPTS 10 at Baylor (02/27/17) 13 MISSISSIPPI VALLEY STATE (11/14/16) 13 at Texas Tech (01/03/17) 13 OKLAHOMA STATE (02/04/17) 13 TEXAS (02/20/17) 3 PT FG PERCENTAGE 125 (2-16) NORTHERN KENTUCKY (12/23/16) 190 (4-21) NEW HAMPSHIRE (11/20/16) FREE THROWS MADE 6 KANSAS (01/24/17) 7 at Virginia (12/03/16) 7 vs Western Carolina (12/07/16) FREE THROW ATTEMPTS 10 vs Western Carolina (12/07/16) FREE THROW PERCENTAGE 12 NEW HAMPSHIRE (11/20/16) FREE THROW PERCENTAGE 400 (6-15) KANSAS (01/24/17) 5.529 (9-17) vs Illinois (11/24/16) REBOUNDS 26 KANSAS (01/24/17) 28 at Virginia (12/03/16) 28 at Virginia (12/03/16) 28 at Virginia (12/03/16) 28 at Virginia (12/03/16) 38 at Texas (01/14/17) ASSISTS 4 NORTHERN KENTUCKY (12/23/16) 31 at Texas Tech (01/03/17) TURNOVERS 12 OKLAHOMA STATE (02/04/17) TURNOVERS 12 OKLAHOMA STATE (02/04/17) TURNOVERS 12 OKLAHOMA (01/18/17) TURNOVERS 13 at Texas Tech (01/03/17) TURNOVERS 15 TCU (01/07/17) FOULS | | 3 | | · · · · · · · · · · · · · · · · · · · |
| 3 PT FG ATTEMPTS | | | | |
| 13 | 3 PT FG ATTEMPTS | 10 | | |
| 13 | | 13 | | |
| 13 | | 13 | | at Texas Tech (01/03/17) |
| 13 TEXAS (02/20/17) 3 PT FG PERCENTAGE 1.125 (2.16) NORTHERN KENTUCKY (12/23/16) NORTHERN KENTUCKY (12/23/16) NEW HAMPSHIRE (11/20/16) NEW HAMPSHIRE (11/20/16) NEW HAMPSHIRE (11/20/17) At Virginia (12/03/16) 7 vs Western Carolina (12/07/16) NEW HAMPSHIRE (11/20/16) NEW HAMPSHIRE (11/20/17) NEW HAMPSHIRE (11/20/16) NEW HAMPSHIRE (11/20/1 | | 13 | | |
| 3 PT FG PERCENTAGE | | 13 | | |
| 190 (4-21) NEW HAMPSHIRE (11/20/16) | 3 PT FG PERCENTAGE | .125 | (2-16) | |
| FREE THROWS MADE 6 KANSAS (01/24/17) 7 at Virginia (12/03/16) 7 vs Western Carolina (12/07/16) FREE THROW ATTEMPTS 10 vs Western Carolina (12/07/16) 12 NEW HAMPSHIRE (11/20/16) FREE THROW PERCENTAGE .400 (6-15) KANSAS (01/24/17) REBOUNDS 26 KANSAS STATE (02/11/17) 28 at Virginia (12/03/16) 28 at Texas (01/14/17) ASSISTS 4 NORTHERN KENTUCKY (12/23/16) 3 at Texas Tech (01/03/17) 5TEALS 1 at Texas Tech (01/03/17) 4 Vs Illinois (11/24/16) BLOCKED SHOTS 0 TCU (01/07/17) 0 OKLAHOMA STATE (02/04/17) TURNOVERS 12 OKLAHOMA STATE (02/04/17) TURNOVERS 12 OKLAHOMA (01/18/17) 13 at Texas Tech (01/03/17) 13 at Texas Tech (01/03/17) 15 TCU (01/07/17) | | .190 | | NEW HAMPSHIRE (11/20/16) |
| 7 | FREE THROWS MADE | 6 | | KANSAS (01/24/17) |
| FREE THROW ATTEMPTS 10 vs Western Carolina (12/07/16) FREE THROW PERCENTAGE .400 (6-15) KANSAS (01/24/17) FREBOUNDS 26 KANSAS STATE (02/11/17) REBOUNDS 26 KANSAS STATE (02/11/17) ASSISTS 4 NORTHERN KENTUCKY (12/23/16) ASSISTS 4 NORTHERN KENTUCKY (12/23/16) STEALS 1 at Texas Tech (01/03/17) STEALS 1 at Texas Tech (01/03/17) BLOCKED SHOTS 0 TCU (01/07/17) BLOCKED SHOTS 0 OKLAHOMA STATE (02/04/17) TURNOVERS 12 OKLAHOMA (01/18/17) TURNOVERS 12 OKLAHOMA (01/18/17) TOULS 15 TCU (01/07/17) | | 7 | | at Virginia (12/03/16) |
| 12 | | 7 | | vs Western Carolina (12/07/16) |
| FREE THROW PERCENTAGE .400 (6-15) KANSAS (01/24/17) .529 (9-17) vs Illinois (11/24/16) REBOUNDS 26 KANSAS STATE (02/11/17) 28 at Virginia (12/03/16) 28 at Texas (01/14/17) ASSISTS 4 NORTHERN KENTUCKY (12/23/16) 3 at Oklahoma (02/08/17) STEALS 1 at Texas Tech (01/03/17) 2 vs Illinois (11/24/16) BLOCKED SHOTS 0 TCU (01/07/17) 0 OKLAHOMA STATE (02/04/17) TURNOVERS 12 OKLAHOMA (01/18/17) 13 at Texas Tech (01/03/17) 13 at Texas Tech (01/03/17) FOULS 15 TCU (01/07/17) | FREE THROW ATTEMPTS | 10 | | vs Western Carolina (12/07/16) |
| Sebound Sebo | | 12 | | NEW HAMPSHIRE (11/20/16) |
| REBOUNDS 26 KANSAS STATE (02/11/17) 28 at Virginia (12/03/16) 28 at Texas (01/14/17) ASSISTS 4 NORTHERN KENTUCKY (12/23/16) 7 at Oklahoma (02/08/17) STEALS 1 at Texas Tech (01/03/17) 8LOCKED SHOTS 0 TCU (01/07/17) 0 OKLAHOMA STATE (02/04/17) 1 0 KANSAS STATE (02/11/17) TURNOVERS 12 OKLAHOMA (01/18/17) 13 at Texas Tech (01/03/17) 13 kANSAS (01/24/17) FOULS 15 TCU (01/07/17) | FREE THROW PERCENTAGE | .400 | (6-15) | KANSAS (01/24/17) |
| 28 at Virginia (12/03/16) 28 at Texas (01/14/17) ASSISTS 4 NORTHERN KENTUCKY (12/23/16) 7 at Oklahoma (02/08/17) STEALS 1 at Texas Tech (01/03/17) 2 vs Illinois (11/24/16) BLOCKED SHOTS 0 TCU (01/07/17) 0 OKLAHOMA STATE (02/04/17) TURNOVERS 12 OKLAHOMA (01/18/17) 13 at Texas Tech (01/03/17) 13 kANSAS (01/24/17) FOULS 15 TCU (01/07/17) | | .529 | (9-17) | vs Illinois (11/24/16) |
| ASSISTS 4 NORTHERN KENTUCKY (12/23/16) 7 at Oklahoma (02/08/17) STEALS 1 at Texas Tech (01/03/17) 2 vs Illinois (11/24/16) BLOCKED SHOTS 0 TCU (01/07/17) 0 OKLAHOMA STATE (02/04/17) TURNOVERS 12 OKLAHOMA (01/18/17) 13 at Texas Tech (01/03/17) FOULS 15 TCU (01/07/17) | REBOUNDS | 26 | | KANSAS STATE (02/11/17) |
| ASSISTS 4 NORTHERN KENTUCKY (12/23/16) 7 at Oklahoma (02/08/17) STEALS 1 at Texas Tech (01/03/17) 2 vs Illinois (11/24/16) BLOCKED SHOTS 0 TCU (01/07/17) 0 OKLAHOMA STATE (02/04/17) KANSAS STATE (02/11/17) TURNOVERS 12 OKLAHOMA (01/18/17) 13 at Texas Tech (01/03/17) FOULS 15 TCU (01/07/17) | | 28 | | at Virginia (12/03/16) |
| 7 at Oklahoma (02/08/17) STEALS 1 at Texas Tech (01/03/17) 2 vs Illinois (11/24/16) BLOCKED SHOTS 0 TCU (01/07/17) 0 OKLAHOMA STATE (02/04/17) TURNOVERS 12 OKLAHOMA (01/18/17) 13 at Texas Tech (01/03/17) 14 Texas Tech (01/03/17) 15 TCU (01/07/17) FOULS 15 TCU (01/07/17) | | 28 | | at Texas (01/14/17) |
| STEALS 1 at Texas Tech (01/03/17) 2 vs Illinois (11/24/16) BLOCKED SHOTS 0 TCU (01/07/17) 0 OKLAHOMA STATE (02/04/17) 0 KANSAS STATE (02/11/17) TURNOVERS 12 OKLAHOMA (01/18/17) 13 at Texas Tech (01/03/17) 13 KANSAS (01/24/17) FOULS 15 TCU (01/07/17) | ASSISTS | 4 | | NORTHERN KENTUCKY (12/23/16) |
| 2 vs Illinois (11/24/16) BLOCKED SHOTS | | 7 | | at Oklahoma (02/08/17) |
| BLOCKED SHOTS 0 TCU (01/07/17) 0 OKLAHOMA STATE (02/04/17) 10 KANSAS STATE (02/11/17) TURNOVERS 12 OKLAHOMA (01/18/17) 13 at Texas Tech (01/03/17) 13 KANSAS (01/24/17) FOULS 15 TCU (01/07/17) | STEALS | 1 | | at Texas Tech (01/03/17) |
| 0 OKLAHOMA STATE (02/04/17) 0 KANSAS STATE (02/11/17) TURNOVERS 12 OKLAHOMA (01/18/17) 13 at Texas Tech (01/03/17) 13 KANSAS (01/24/17) FOULS 15 TCU (01/07/17) | | 2 | | vs Illinois (11/24/16) |
| 0 KANSAS STATE (02/11/17) TURNOVERS 12 OKLAHOMA (01/18/17) 13 at Texas Tech (01/03/17) 13 KANSAS (01/24/17) FOULS 15 TCU (01/07/17) | BLOCKED SHOTS | 0 | | TCU (01/07/17) |
| TURNOVERS 12 OKLAHOMA (01/18/17) 13 at Texas Tech (01/03/17) 13 KANSAS (01/24/17) FOULS 15 TCU (01/07/17) | | 0 | | OKLAHOMA STATE (02/04/17) |
| 13 at Texas Tech (01/03/17) 13 KANSAS (01/24/17) FOULS 15 TCU (01/07/17) | | 0 | | KANSAS STATE (02/11/17) |
| 13 KANSAS (01/24/17) FOULS 15 TCU (01/07/17) | TURNOVERS | 12 | | OKLAHOMA (01/18/17) |
| FOULS 15 TCU (01/07/17) | | 13 | | at Texas Tech (01/03/17) |
| | | | | · · · |
| 15 TEXAS (02/20/17) | FOULS | | | , , |
| | | 15 | | TEXAS (02/20/17) |



2016-17 Mountaineer Basketball West Virginia Player High/Low Analysis (as of Mar 05, 2017) All games



West Virginia - INDIVIDUAL GAME HIGHS

| Points | 27 | | Ahmad, Esa vs Kansas (01/24/17) |
|--------------------------|-------|---------|---|
| | 24 | | Carter, Jevon vs Texas (02/20/17) |
| | 24 | | Carter, Jevon vs Texas Tech (02/18/17) |
| | 23 | | Miles Jr., Daxter vs Iowa State (03/03/17) |
| | 23 | | West, Lamont vs Texas (02/20/17) |
| | 23 | | Adrian, Nathan at Iowa State (01/31/17) |
| | 23 | | Carter, Jevon vs Oklahoma (01/18/17) |
| Field Goals Made | 10 | | Ahmad, Esa vs Kansas (01/24/17) |
| | 9 | | Carter, Jevon vs Texas (02/20/17) |
| | 9 | | Carter, Jevon vs Oklahoma (01/18/17) |
| | 9 | | Miles Jr., Daxter vs TCU (01/07/17) |
| | 9 | | Miles Jr., Daxter at Oklahoma State (12/30/16) |
| Field Goal Att. | 19 | | Miles Jr., Daxter vs TCU (01/07/17) |
| Tiona Goal Film | 18 | | Carter, Jevon vs Oklahoma (01/18/17) |
| FG Pct (min 5 made) | 1.000 | (7-7) | Ahmad, Esa vs Manhattan (11/28/16) |
| r or or (min o mado) | 1.000 | (5-5) | Carter, Jevon vs Radford (12/20/16) |
| 3-Point FG Made | 6 | (0 0) | West, Lamont vs Texas (02/20/17) |
| o i om i o maas | 6 | | West, Lamont vs Oklahoma State (02/04/17) |
| 3-Point FG Att. | 12 | | West, Lamont vs Oklahoma State (02/04/17) |
| 0 1 0m 1 0 7 m. | 9 | | Carter, Jevon vs Oklahoma (01/18/17) |
| 3-Pt FG Pct (min 2 made) | 1.000 | (3-3) | Adrian, Nathan vs Kansas (01/24/17) |
| or tror of (min 2 mado) | 1.000 | (3-3) | West, Lamont at Oklahoma State (12/30/16) |
| | 1.000 | (2-2) | Carter, Jevon at Kansas (02/13/17) |
| | 1.000 | (2-2) | Bolden, James vs Kansas State (02/11/17) |
| | 1.000 | (2-2) | Long, James vs UMKC (12/17/16) |
| | 1.000 | (2-2) | Long, James vs New Hampshire (11/20/16) |
| Free Throws Made | 10 | (2 2) | Phillip, Tarik vs Texas Tech (02/18/17) |
| Troo Triiows Made | 7 | | Phillip, Tarik at Kansas (02/13/17) |
| | 7 | | Ahmad, Esa at Kansas (02/13/17) |
| | 7 | | Adrian, Nathan at Iowa State (01/31/17) |
| | 7 | | Ahmad, Esa vs Kansas (01/24/17) |
| | 7 | | Myers, Teyvon at Texas (01/14/17) |
| Free Throw Att. | 12 | | Ahmad, Esa vs Texas A&M (01/28/17) |
| | 10 | | Phillip, Tarik vs Texas Tech (02/18/17) |
| | 10 | | Myers, Teyvon at Texas (01/14/17) |
| FT Pct (min 3 made) | 1.000 | (10-10) | Phillip, Tarik vs Texas Tech (02/18/17) |
| , | 1.000 | (7-7) | Ahmad, Esa at Kansas (02/13/17) |
| | 1.000 | (5-5) | Carter, Jevon vs Kansas State (02/11/17) |
| | 1.000 | (5-5) | Myers, Teyvon vs Northern Kentucky (12/23/16) |
| | 1.000 | (5-5) | Carter, Jevon at Virginia (12/03/16) |
| | 1.000 | (5-5) | Adrian, Nathan vs Manhattan (11/28/16) |
| | 1.000 | (4-4) | Carter, Jevon at Baylor (02/27/17) |
| | 1.000 | (4-4) | Phillip, Tarik at Baylor (02/27/17) |
| | 1.000 | (4-4) | Phillip, Tarik at TCU (02/25/17) |
| | 1.000 | (4-4) | Carter, Jevon vs Texas (02/20/17) |
| | 1.000 | (4-4) | Phillip, Tarik vs Kansas (01/24/17) |
| | 1.000 | (4-4) | Phillip, Tarik vs Baylor (01/10/17) |
| | 1.000 | (4-4) | Ahmad, Esa at Virginia (12/03/16) |
| | 1.000 | (4-4) | Adrian, Nathan at Virginia (12/03/16) |
| | 1.000 | (4-4) | West, Lamont vs Mississippi Valley State (11/14/16) |
| | 1.000 | (3-3) | West, Lamont vs Texas (02/20/17) |
| | 1.000 | (3-3) | Ahmad, Esa at Iowa State (01/31/17) |
| | 1.000 | (3-3) | West, Lamont at Kansas State (01/21/17) |

| | 1 000 | (2.2) | Carter Javan et Oklahama Ctata (13/20/1/) |
|---------------|-------|-------|---|
| | 1.000 | (3-3) | Carter, Jevon at Oklahoma State (12/30/16) |
| | 1.000 | (3-3) | Macon, Elijah vs Illinois (11/24/16) |
| Rebounds | 14 | | Adrian, Nathan vs Mississippi Valley State (11/14/16) |
| | 12 | | Macon, Elijah vs Texas Tech (02/18/17) |
| Assists | 10 | | Phillip, Tarik vs Iowa State (03/03/17) |
| | 9 | | Carter, Jevon vs Kansas (01/24/17) |
| Steals | 6 | | Phillip, Tarik at Kansas (02/13/17) |
| | 6 | | Carter, Jevon vs Western Carolina (12/07/16) |
| | 6 | | Carter, Jevon vs Illinois (11/24/16) |
| Blocked Shots | 5 | | Konate, Sagaba at Oklahoma (02/08/17) |
| | 4 | | Konate, Sagaba vs Northern Kentucky (12/23/16) |
| | 4 | | Konate, Sagaba vs Western Carolina (12/07/16) |
| Turnovers | 5 | | Ahmad, Esa at Texas (01/14/17) |
| | 5 | | Carter, Jevon vs Western Carolina (12/07/16) |
| Fouls | 5 | | Phillip, Tarik at Kansas (02/13/17) |
| | 5 | | Ahmad, Esa at Kansas (02/13/17) |
| | 5 | | Watkins, Brandon at Kansas State (01/21/17) |
| | 5 | | Macon, Elijah at Kansas State (01/21/17) |
| Minutes | 47 | | Adrian, Nathan vs Texas Tech (02/18/17) |
| | | | |



2016-17 Mountaineer Basketball West Virginia Opponent High/Low Analysis (as of Mar 05, 2017) All games



OPPONENT INDIVIDUAL GAME HIGHS

| Points | 28 | | Evans, Keenan vs Texas Tech (02/18/17) |
|--------------------------|-------|---------|---|
| | 24 | | Mason III, Frank at Kansas (02/13/17) |
| | 24 | | Gilder, Admon vs Texas A&M (01/28/17) |
| | 23 | | Motley, Johnathan at Baylor (02/27/17) |
| | 22 | | Mitrou-Long, Naz vs Iowa State (03/03/17) |
| | 22 | | Jackson, Josh vs Kansas (01/24/17) |
| | 22 | | Enechionyia, Obi vs Temple (11/25/16) |
| Field Goals Made | 9 | | Evans, Keenan vs Texas Tech (02/18/17) |
| | 8 | | Hampton, JC vs Texas A&M (01/28/17) |
| | 8 | | Woodard, Jordan vs Oklahoma (01/18/17) |
| | 8 | | Enechionyia, Obi vs Temple (11/25/16) |
| Field Goal Att. | 17 | | Woodard, Jordan vs Oklahoma (01/18/17) |
| | 16 | | Evans, Keenan vs Texas Tech (02/18/17) |
| | 16 | | Gilder, Admon vs Texas A&M (01/28/17) |
| | 16 | | Mason III, Frank vs Kansas (01/24/17) |
| | 16 | | McGusty, Kameron vs Oklahoma (01/18/17) |
| FG Pct (min 5 made) | 1.000 | (6-6) | McNeace, Jamuni vs Oklahoma (01/18/17) |
| | 1.000 | (6-6) | Thorne Jr., Mike vs Illinois (11/24/16) |
| 3-Point FG Made | 6 | | Mitrou-Long, Naz vs Iowa State (03/03/17) |
| | 5 | | Graham, Devonte' at Kansas (02/13/17) |
| | 5 | | Thomas, Matt at Iowa State (01/31/17) |
| | 5 | | Hampton, JC vs Texas A&M (01/28/17) |
| | 5 | | Enechionyia, Obi vs Temple (11/25/16) |
| 3-Point FG Att. | 12 | | Graham, Devonte' at Kansas (02/13/17) |
| | 11 | | Mitrou-Long, Naz vs Iowa State (03/03/17) |
| | 11 | | Ross, Isaiah vs UMKC (12/17/16) |
| 3-Pt FG Pct (min 2 made) | 1.000 | (4-4) | Jackson, Josh vs Kansas (01/24/17) |
| | 1.000 | (3-3) | Patrick, Brian vs Kansas State (02/11/17) |
| | 1.000 | (2-2) | Iwundu, Wesley vs Kansas State (02/11/17) |
| | 1.000 | (2-2) | Shepherd, Jordan at Oklahoma (02/08/17) |
| | 1.000 | (2-2) | Waters, Lindy vs Oklahoma State (02/04/17) |
| | 1.000 | (2-2) | Fisher, Jaylen vs TCU (01/07/17) |
| | 1.000 | (2-2) | Stevenson, Niem at Texas Tech (01/03/17) |
| Free Throws Made | 16 | | Mason III, Frank at Kansas (02/13/17) |
| | 11 | | Motley, Johnathan at Baylor (02/27/17) |
| Free Throw Att. | 18 | | Mason III, Frank at Kansas (02/13/17) |
| | 16 | | Brown, Barry vs Kansas State (02/11/17) |
| FT Pct (min 3 made) | 1.000 | (11-11) | Motley, Johnathan at Baylor (02/27/17) |
| | 1.000 | (8-8) | Evans, Keenan vs Texas Tech (02/18/17) |
| | 1.000 | (8-8) | Forte, Phil vs Oklahoma State (02/04/17) |
| | 1.000 | (8-8) | Moore II, Alani vs Temple (11/25/16) |
| | 1.000 | (5-5) | Odomes, Rashard vs Oklahoma (01/18/17) |
| | 1.000 | (5-5) | Bradford, Christian vs Radford (12/20/16) |
| | 1.000 | (4-4) | Mitrou-Long, Naz vs Iowa State (03/03/17) |
| | 1.000 | (4-4) | Jones, Andrew vs Texas (02/20/17) |
| | 1.000 | (4-4) | Brodziansky, Vlad vs TCU (01/07/17) |
| | 1.000 | (4-4) | Bolstad, Darius vs Radford (12/20/16) |
| | 1.000 | (4-4) | Alston Jr., Shizz vs Temple (11/25/16) |
| | 1.000 | (4-4) | Rose, Quinton vs Temple (11/25/16) |
| | 1.000 | (4-4) | Leissner, Tanner vs New Hampshire (11/20/16) |
| | 1.000 | (4-4) | Long, Elijah vs Mount St. Mary's (11/11/16) |
| | 1.000 | (3-3) | Thomas, Matt vs Iowa State (03/03/17) |
| | 1.000 | (3-3) | McGriff, Cameron vs Oklahoma State (02/04/17) |

| | 1.000 | (3-3) | Carroll, Jeffrey vs Oklahoma State (02/04/17) |
|---------------|-------|-------|--|
| | 1.000 | (3-3) | Freeman, Al vs Baylor (01/10/17) |
| | 1.000 | (3-3) | Holland II, Lavone vs Northern Kentucky (12/23/16) |
| Rebounds | 18 | | Davis, Tyler vs Texas A&M (01/28/17) |
| | 14 | | Lattin, Khadeem at Oklahoma (02/08/17) |
| Assists | 11 | | Evans, Jawun at Oklahoma State (12/30/16) |
| | 10 | | Burton, Deonte at Iowa State (01/31/17) |
| Steals | 5 | | Jackson, Josh at Kansas (02/13/17) |
| | 5 | | Brown, Barry vs Kansas State (02/11/17) |
| Blocked Shots | 5 | | Enechionyia, Obi vs Temple (11/25/16) |
| | 4 | | Brodziansky, Vlad at TCU (02/25/17) |
| | 4 | | Banks, James vs Texas (02/20/17) |
| | 4 | | Davis, Tyler vs Texas A&M (01/28/17) |
| | 4 | | Lattin, Khadeem vs Oklahoma (01/18/17) |
| Turnovers | 11 | | Waterman, Zane vs Manhattan (11/28/16) |
| | 8 | | Turner, Zavier vs Manhattan (11/28/16) |
| | 8 | | Dingle, Daniel vs Temple (11/25/16) |
| | 8 | | Love, Kijana vs New Hampshire (11/20/16) |
| | 8 | | Long, Elijah vs Mount St. Mary's (11/11/16) |
| Fouls | 5 | | Thomas, Devon vs Texas Tech (02/18/17) |
| | 5 | | Vick, Lagerald at Kansas (02/13/17) |
| | 5 | | Bragg Jr., Carlton at Kansas (02/13/17) |
| | 5 | | Mykhailiuk, Svi at Kansas (02/13/17) |
| | 5 | | Mitrou-Long, Naz at Iowa State (01/31/17) |
| | 5 | | Trocha-Morelos, Tonn vs Texas A&M (01/28/17) |
| | 5 | | Jackson, Josh vs Kansas (01/24/17) |
| | 5 | | Lattin, Khadeem vs Oklahoma (01/18/17) |
| | 5 | | Jones, Andrew at Texas (01/14/17) |
| | 5 | | Evans, Keenan at Texas Tech (01/03/17) |
| | 5 | | Gray, Justin at Texas Tech (01/03/17) |
| | 5 | | Murray, Cole vs Northern Kentucky (12/23/16) |
| | 5 | | Faulkner, Mason vs Northern Kentucky (12/23/16) |
| | 5 | | King, Dashawn vs UMKC (12/17/16) |
| | 5 | | Smith, Keith vs VMI (12/10/16) |
| | 5 | | Iruafemi, Fred vs VMI (12/10/16) |
| | 5 | | Gosselin, Marc vs Western Carolina (12/07/16) |
| | 5 | | Hall, Devon at Virginia (12/03/16) |
| | 5 | | Walker Jr., Aaron vs Manhattan (11/28/16) |
| | 5 | | Smith, Jaleen vs New Hampshire (11/20/16) |
| | 5 | | Gomes, Ryan vs Mount St. Mary's (11/11/16) |





#00 Myers, Teyvon

| | | | | Total | | 3-Poin | ters | Free th | rows | | Rebou | nds | - 1 | | | | | | | |
|------------------------|----------|----|-----|--------|------|---------|-------|---------|-------|-----|-------|-----|-----|----|----|-----|-----|-----|-----|------|
| Opponent | Date | gs | min | fg-fga | pct | 3fg-fga | pct | ft-fta | pct | off | def | tot | avg | pf | a | t/o | blk | stl | pts | avg |
| MOUNT ST. MARY'S | 11/11/16 | | 20 | 3-7 | .429 | 0-1 | .000 | 2-3 | .667 | 0 | 1 | 1 | 1.0 | 1 | 1 | 0 | 0 | 1 | 8 | 8.0 |
| MISSISSIPPI VALLEY STA | | | 16 | 4-7 | .571 | 2-3 | .667 | 2-2 | 1.000 | 1 | 3 | 4 | 2.5 | 1 | 1 | 0 | 0 | 1 | 12 | 10.0 |
| NEW HAMPSHIRE | 11/20/16 | | 16 | 5-8 | .625 | 1-2 | .500 | 0-1 | .000 | 0 | 3 | 3 | 2.7 | 1 | 2 | 1 | 0 | 1 | 11 | 10.3 |
| vs Illinois | 11/24/16 | | 20 | 3-9 | .333 | 0-0 | .000 | 2-4 | .500 | 2 | 0 | 2 | 2.5 | 2 | 1 | 0 | 0 | 1 | 8 | 9.8 |
| vs Temple | 11/25/16 | | 22 | 7-11 | .636 | 1-1 | 1.000 | 0-0 | .000 | 1 | 0 | 1 | 2.2 | 3 | 0 | 3 | 0 | 0 | 15 | 10.8 |
| MANHATTAN | 11/28/16 | | 12 | 1-2 | .500 | 1-1 | 1.000 | 3-4 | .750 | 1 | 2 | 3 | 2.3 | 0 | 2 | 1 | 0 | 0 | 6 | 10.0 |
| at Virginia | 12/03/16 | | 20 | 2-8 | .250 | 0-0 | .000 | 2-2 | 1.000 | 0 | 0 | 0 | 2.0 | 0 | 2 | 2 | 0 | 1 | 6 | 9.4 |
| vs Western Carolina | 12/07/16 | | 14 | 3-4 | .750 | 2-3 | .667 | 2-2 | 1.000 | 0 | 1 | 1 | 1.9 | 1 | 1 | 2 | 0 | 3 | 10 | 9.5 |
| VMI | 12/10/16 | | 16 | 2-6 | .333 | 0-1 | .000 | 5-6 | .833 | 0 | 0 | 0 | 1.7 | 3 | 1 | 2 | 1 | 1 | 9 | 9.4 |
| UMKC | 12/17/16 | | 19 | 4-6 | .667 | 1-1 | 1.000 | 1-1 | 1.000 | 0 | 2 | 2 | 1.7 | 3 | 1 | 0 | 0 | 0 | 10 | 9.5 |
| RADFORD | 12/20/16 | | 7 | 1-4 | .250 | 0-0 | .000 | 0-0 | .000 | 1 | 0 | 1 | 1.6 | 1 | 0 | 1 | 0 | 1 | 2 | 8.8 |
| NORTHERN KENTUCKY | 12/23/16 | | 14 | 4-8 | .500 | 0-1 | .000 | 5-5 | 1.000 | 1 | 0 | 1 | 1.6 | 2 | 2 | 0 | 0 | 1 | 13 | 9.2 |
| at Oklahoma State | 12/30/16 | | 19 | 1-5 | .200 | 0-2 | .000 | 1-2 | .500 | 0 | 0 | 0 | 1.5 | 3 | 4 | 3 | 0 | 0 | 3 | 8.7 |
| at Texas Tech | 01/03/17 | | 14 | 2-8 | .250 | 1-2 | .500 | 0-0 | .000 | 0 | 0 | 0 | 1.4 | 0 | 3 | 0 | 0 | 1 | 5 | 8.4 |
| TCU | 01/07/17 | | 8 | 0-2 | .000 | 0-0 | .000 | 0-0 | .000 | 1 | 1 | 2 | 1.4 | 1 | 1 | 1 | 0 | 0 | 0 | 7.9 |
| BAYLOR | 01/10/17 | | 10 | 2-4 | .500 | 1-2 | .500 | 1-3 | .333 | 0 | 0 | 0 | 1.3 | 1 | 2 | 1 | 0 | 0 | 6 | 7.8 |
| at Texas | 01/14/17 | | 24 | 4-9 | .444 | 1-3 | .333 | 7-10 | .700 | 1 | 0 | 1 | 1.3 | 1 | 0 | 2 | 0 | 2 | 16 | 8.2 |
| OKLAHOMA | 01/18/17 | | 14 | 2-5 | .400 | 0-0 | .000 | 1-2 | .500 | 1 | 0 | 1 | 1.3 | 1 | 2 | 0 | 0 | 0 | 5 | 8.1 |
| at Kansas State | 01/21/17 | | 9 | 1-2 | .500 | 0-0 | .000 | 2-2 | 1.000 | 0 | 1 | 1 | 1.3 | 0 | 1 | 4 | 0 | 0 | 4 | 7.8 |
| KANSAS | 01/24/17 | | 4 | 0-2 | .000 | 0-0 | .000 | 0-0 | .000 | 0 | 1 | 1 | 1.3 | 0 | 1 | 1 | 0 | 0 | 0 | 7.5 |
| TEXAS A&M | 01/28/17 | | 11 | 2-4 | .500 | 0-0 | .000 | 0-0 | .000 | 0 | 0 | 0 | 1.2 | 0 | 1 | 2 | 0 | 1 | 4 | 7.3 |
| at Iowa State | 01/31/17 | | 16 | 3-6 | .500 | 0-0 | .000 | 2-2 | 1.000 | 0 | 2 | 2 | 1.2 | 0 | 3 | 2 | 0 | 1 | 8 | 7.3 |
| OKLAHOMA STATE | 02/04/17 | | 11 | 2-4 | .500 | 0-2 | .000 | 0-0 | .000 | 0 | 0 | 0 | 1.2 | 1 | 3 | 0 | 0 | 0 | 4 | 7.2 |
| at Oklahoma | 02/08/17 | | 12 | 0-3 | .000 | 0-0 | .000 | 0-0 | .000 | 0 | 2 | 2 | 1.2 | 0 | 2 | 1 | 0 | 0 | 0 | 6.9 |
| KANSAS STATE | 02/11/17 | | 11 | 2-6 | .333 | 0-0 | .000 | 0-0 | .000 | 1 | 3 | 4 | 1.3 | 1 | 3 | 2 | 0 | 0 | 4 | 6.8 |
| at Kansas | 02/13/17 | | 6 | 1-2 | .500 | 1-1 | 1.000 | 0-2 | .000 | 1 | 0 | 1 | 1.3 | 1 | 0 | 0 | 0 | 0 | 3 | 6.6 |
| TEXAS TECH | 02/18/17 | | 5 | 0-1 | .000 | 0-0 | .000 | 0-0 | .000 | 0 | 2 | 2 | 1.3 | 0 | 0 | 1 | 0 | 0 | 0 | 6.4 |
| TEXAS | 02/20/17 | | 18 | 2-5 | .400 | 0-0 | .000 | 0-0 | .000 | 1 | 0 | 1 | 1.3 | 0 | 4 | 1 | 0 | 0 | 4 | 6.3 |
| at TCU | 02/25/17 | | 13 | 4-6 | .667 | 0-1 | .000 | 0-1 | .000 | 1 | 1 | 2 | 1.3 | 0 | 0 | 1 | 0 | 3 | 8 | 6.3 |
| at Baylor | 02/27/17 | | 15 | 2-4 | .500 | 0-1 | .000 | 2-2 | 1.000 | 0 | 0 | 0 | 1.3 | 2 | 3 | 0 | 0 | 1 | 6 | 6.3 |
| IOWÁ STATE | 03/03/17 | * | 10 | 2-4 | .500 | 0-0 | .000 | 0-0 | .000 | 0 | 3 | 3 | 1.4 | 1 | 2 | 0 | 0 | 0 | 4 | 6.3 |
| Totals | | 1 | 426 | 71-162 | .438 | 12-28 | .429 | 40-56 | .714 | 14 | 28 | 42 | 1.4 | 31 | 49 | 34 | 1 | 20 | 194 | 6.3 |

Games played: 31 Minutes/game: 13.7 Points/game: 6.3 FG Pct: 43.8 3FG Pct: 42.9 FT Pct: 71.4 Rebounds/game: 1.4 Assists/game: 1.6 Turnovers/game: 1.1 Assist/turnover ratio: 1.4 Steals/game: 0.6 Blocks/game: 0.0





#02 Carter, Jevon

| | | | | Tota | ı | 3-Poin | ters | Free th | rows | | Rebou | nds | | | | | | | | |
|------------------------|----------|----|-----|---------|-------|---------|-------|---------|-------|-----|-------|-----|-----|------|-----|-----|-----|-----|-----|------|
| Opponent | Date | gs | min | fg-fga | pct | 3fg-fga | pct | ft-fta | pct | off | def | tot | avg | pf | a | t/o | blk | stl | pts | avg |
| MOUNT ST. MARY'S | 11/11/16 | * | 27 | 4-8 | .500 | 1-5 | .200 | 1-2 | .500 | 0 | 2 | 2 | 2.0 | 1 | 2 | 1 | 0 | 0 | 10 | 10.0 |
| MISSISSIPPI VALLEY STA | 11/14/16 | * | 29 | 4-11 | .364 | 2-6 | .333 | 0-0 | .000 | 0 | 1 | 1 | 1.5 | 2 | 8 | 0 | 1 | 4 | 10 | 10.0 |
| NEW HAMPSHIRE | 11/20/16 | * | 29 | 5-10 | .500 | 2-6 | .333 | 0-0 | .000 | 0 | 3 | 3 | 2.0 | 1 | 3 | 3 | 1 | 5 | 12 | 10.7 |
| vs Illinois | 11/24/16 | * | 28 | 4-8 | .500 | 2-5 | .400 | 0-0 | .000 | 0 | 6 | 6 | 3.0 | 1 | 5 | 2 | 0 | 6 | 10 | 10.5 |
| vs Temple | 11/25/16 | * | 24 | 2-7 | .286 | 2-4 | .500 | 0-0 | .000 | 1 | 3 | 4 | 3.2 | 4 | 2 | 2 | 0 | 2 | 6 | 9.6 |
| MANHATTAN | 11/28/16 | * | 20 | 1-7 | .143 | 1-4 | .250 | 3-4 | .750 | 1 | 3 | 4 | 3.3 | 1 | 4 | 0 | 1 | 1 | 6 | 9.0 |
| at Virginia | 12/03/16 | * | 35 | 3-9 | .333 | 0-4 | .000 | 5-5 | 1.000 | 0 | 2 | 2 | 3.1 | 3 | 5 | 2 | 1 | 3 | 11 | 9.3 |
| vs Western Carolina | 12/07/16 | * | 19 | 5-9 | .556 | 1-4 | .250 | 2-2 | 1.000 | 0 | 1 | 1 | 2.9 | 1 | 2 | 5 | 0 | 6 | 13 | 9.8 |
| VMI | 12/10/16 | * | 27 | 1-2 | .500 | 0-0 | .000 | 2-2 | 1.000 | 2 | 2 | 4 | 3.0 | 2 | 7 | 0 | 1 | 2 | 4 | 9.1 |
| UMKC | 12/17/16 | * | 22 | 3-7 | .429 | 2-5 | .400 | 2-2 | 1.000 | 0 | 3 | 3 | 3.0 | 1 | 6 | 2 | 0 | 3 | 10 | 9.2 |
| RADFORD | 12/20/16 | * | 30 | 5-5 | 1.000 | 1-1 | 1.000 | 4-6 | .667 | 0 | 4 | 4 | 3.1 | 1 | 5 | 1 | 0 | 3 | 15 | 9.7 |
| NORTHERN KENTUCKY | 12/23/16 | * | 32 | 3-6 | .500 | 1-3 | .333 | 4-7 | .571 | 2 | 5 | 7 | 3.4 | 3 | 4 | 1 | 0 | 4 | 11 | 9.8 |
| at Oklahoma State | 12/30/16 | * | 24 | 5-10 | .500 | 2-4 | .500 | 3-3 | 1.000 | 0 | 3 | 3 | 3.4 | 4 | 6 | 1 | 0 | 4 | 15 | 10.2 |
| at Texas Tech | 01/03/17 | * | 40 | 4-12 | .333 | 0-5 | .000 | 3-4 | .750 | 2 | 2 | 4 | 3.4 | 3 | 6 | 1 | 0 | 4 | 11 | 10.3 |
| TCU | 01/07/17 | * | 29 | 5-12 | .417 | 3-7 | .429 | 0-0 | .000 | 0 | 2 | 2 | 3.3 | 2 | 5 | 2 | 0 | 0 | 13 | 10.5 |
| BAYLOR | 01/10/17 | * | 33 | 6-13 | .462 | 3-7 | .429 | 2-4 | .500 | 1 | 2 | 3 | 3.3 | 2 | 7 | 2 | 0 | 5 | 17 | 10.9 |
| at Texas | 01/14/17 | * | 35 | 6-10 | .600 | 0-3 | .000 | 5-6 | .833 | 0 | 4 | 4 | 3.4 | 3 | 3 | 2 | 0 | 1 | 17 | 11.2 |
| OKLAHOMA | 01/18/17 | * | 36 | 9-18 | .500 | 2-9 | .222 | 3-5 | .600 | 3 | 8 | 11 | 3.8 | 4 | 6 | 4 | 0 | 2 | 23 | 11.9 |
| at Kansas State | 01/21/17 | * | 35 | 3-12 | .250 | 2-7 | .286 | 6-8 | .750 | 2 | 8 | 10 | 4.1 | 4 | 1 | 2 | 0 | 5 | 14 | 12.0 |
| KANSAS | 01/24/17 | * | 34 | 3-8 | .375 | 3-7 | .429 | 0-0 | .000 | 2 | 6 | 8 | 4.3 | 3 | 9 | 1 | 0 | 2 | 9 | 11.9 |
| TEXAS A&M | 01/28/17 | * | 34 | 6-10 | .600 | 4-5 | .800 | 3-4 | .750 | 2 | 7 | 9 | 4.5 | 1 | 2 | 2 | 0 | 2 | 19 | 12.2 |
| at Iowa State | 01/31/17 | * | 36 | 2-6 | .333 | 0-2 | .000 | 0-0 | .000 | 0 | 1 | 1 | 4.4 | 3 | 4 | 3 | 0 | 1 | 4 | 11.8 |
| OKLAHOMA STATE | 02/04/17 | * | 28 | 4-10 | .400 | 1-5 | .200 | 0-0 | .000 | 3 | 0 | 3 | 4.3 | 4 | 2 | 2 | 0 | 1 | 9 | 11.7 |
| at Oklahoma | 02/08/17 | * | 32 | 2-7 | .286 | 2-4 | .500 | 1-2 | .500 | 0 | 2 | 2 | 4.2 | 2 | 2 | 3 | 0 | 4 | 7 | 11.5 |
| KANSAS STATE | 02/11/17 | * | 31 | 6-11 | .545 | 2-4 | .500 | 5-5 | 1.000 | 1 | 8 | 9 | 4.4 | 2 | 2 | 4 | 0 | 2 | 19 | 11.8 |
| at Kansas | 02/13/17 | * | 32 | 3-6 | .500 | 2-2 | 1.000 | 3-4 | .750 | 0 | 5 | 5 | 4.4 | 4 | 1 | 2 | 0 | 3 | 11 | 11.8 |
| TEXAS TECH | 02/18/17 | * | 45 | 8-16 | .500 | 3-8 | .375 | 5-8 | .625 | 1 | 6 | 7 | 4.5 | 4 | 2 | 2 | 0 | 2 | 24 | 12.2 |
| TEXAS | 02/20/17 | * | 38 | 9-17 | .529 | 2-6 | .333 | 4-4 | 1.000 | 0 | 10 | 10 | 4.7 | 2 | 4 | 1 | 0 | 1 | 24 | 12.6 |
| at TCU | 02/25/17 | * | 37 | 6-16 | .375 | 2-5 | .400 | 1-2 | .500 | 1 | 4 | 5 | 4.7 | 4 | 3 | 1 | 1 | 3 | 15 | 12.7 |
| at Baylor | 02/27/17 | * | 38 | 6-14 | .429 | 2-4 | .500 | 4-4 | 1.000 | 4 | 5 | 9 | 4.9 | 4 | 1 | 2 | 0 | 3 | 18 | 12.9 |
| IOWÁ STATE | 03/03/17 | | 34 | 3-6 | .500 | 2-3 | .667 | 5-6 | .833 | 3 | 5 | 8 | 5.0 | 3 | 4 | 4 | 0 | 1 | 13 | 12.9 |
| Totals | | 30 | 973 | 136-303 | .449 | 52-144 | .361 | 76-99 | .768 | 31 | 123 | 154 | 5.0 | 79 1 | 123 | 60 | 6 | 85 | 400 | 12.9 |

Games played: 31 Minutes/game: 31.4 Points/game: 12.9 FG Pct: 44.9 3FG Pct: 36.1 FT Pct: 76.8 Rebounds/game: 5.0 Assists/game: 4.0 Turnovers/game: 1.9 Assist/turnover ratio: 2.1 Steals/game: 2.7 Blocks/game: 0.2





#03 Bolden, James

| | | | | Tota | al | 3-Poin | ters | Free th | rows | | Rebou | nds | - 1 | | | | | | | |
|------------------------|------------|-------|---|--------|-------|---------|-------|---------|-------|-----|-------|-----|-----|----|---|-----|-----|-----|-----|-----|
| Opponent | Date | gs mi | n | fg-fga | pct | 3fg-fga | pct | ft-fta | pct | off | def | tot | avg | pf | a | t/o | blk | stl | pts | avg |
| MOUNT ST. MARY'S | 11/11/16 | 14 | 1 | 2-5 | .400 | 2-4 | .500 | 0-0 | .000 | 1 | 1 | 2 | 2.0 | 2 | 0 | 0 | 0 | 0 | 6 | 6.0 |
| MISSISSIPPI VALLEY STA | 4 11/14/16 | 9 | | 2-4 | .500 | 1-3 | .333 | 0-0 | .000 | 0 | 3 | 3 | 2.5 | 0 | 1 | 1 | 0 | 0 | 5 | 5.5 |
| NEW HAMPSHIRE | 11/20/16 | 7 | | 2-3 | .667 | 2-3 | .667 | 0-0 | .000 | 0 | 0 | 0 | 1.7 | 0 | 2 | 1 | 0 | 0 | 6 | 5.7 |
| vs Illinois | 11/24/16 | 5 | | 1-3 | .333 | 1-3 | .333 | 0-0 | .000 | 0 | 1 | 1 | 1.5 | 1 | 0 | 0 | 0 | 0 | 3 | 5.0 |
| MANHATTAN | 11/28/16 | 1 | | 2-3 | .667 | 0-1 | .000 | 1-2 | .500 | 2 | 2 | 4 | 2.0 | 1 | 0 | 3 | 0 | 2 | 5 | 5.0 |
| vs Western Carolina | 12/07/16 | 10 |) | 2-5 | .400 | 1-4 | .250 | 0-0 | .000 | 0 | 0 | 0 | 1.7 | 0 | 1 | 0 | 0 | 0 | 5 | 5.0 |
| VMI | 12/10/16 | 1: | 3 | 3-5 | .600 | 3-5 | .600 | 0-2 | .000 | 1 | 1 | 2 | 1.7 | 1 | 0 | 0 | 0 | 1 | 9 | 5.6 |
| UMKC | 12/17/16 | 13 | 3 | 1-2 | .500 | 0-1 | .000 | 0-0 | .000 | 0 | 0 | 0 | 1.5 | 4 | 0 | 0 | 0 | 1 | 2 | 5.1 |
| RADFORD | 12/20/16 | 1 | | 0-3 | .000 | 0-1 | .000 | 0-0 | .000 | 1 | 1 | 2 | 1.6 | 2 | 0 | 0 | 1 | 0 | 0 | 4.6 |
| NORTHERN KENTUCKY | 12/23/16 | 2 | | 0-1 | .000 | 0-0 | .000 | 2-2 | 1.000 | 0 | 0 | 0 | 1.4 | 0 | 0 | 0 | 0 | 1 | 2 | 4.3 |
| BAYLOR | 01/10/17 | 2 | | 1-1 | 1.000 | 1-1 | 1.000 | 0-0 | .000 | 0 | 0 | 0 | 1.3 | 1 | 0 | 0 | 0 | 0 | 3 | 4.2 |
| at Kansas State | 01/21/17 | 1 | | 0-0 | .000 | 0-0 | .000 | 0-0 | .000 | 0 | 0 | 0 | 1.2 | 1 | 0 | 0 | 0 | 0 | 0 | 3.8 |
| TEXAS A&M | 01/28/17 | 1 | | 1-1 | 1.000 | 1-1 | 1.000 | 0-0 | .000 | 0 | 0 | 0 | 1.1 | 0 | 0 | 0 | 0 | 0 | 3 | 3.8 |
| at Iowa State | 01/31/17 | 5 | | 3-4 | .750 | 2-3 | .667 | 0-0 | .000 | 0 | 1 | 1 | 1.1 | 0 | 0 | 1 | 0 | 0 | 8 | 4.1 |
| OKLAHOMA STATE | 02/04/17 | 3 | | 0-0 | .000 | 0-0 | .000 | 0-0 | .000 | 0 | 0 | 0 | 1.0 | 1 | 1 | 0 | 0 | 0 | 0 | 3.8 |
| at Oklahoma | 02/08/17 | 10 |) | 6-11 | .545 | 3-6 | .500 | 2-2 | 1.000 | 1 | 1 | 2 | 1.1 | 3 | 1 | 1 | 0 | 1 | 17 | 4.6 |
| KANSAS STATE | 02/11/17 | 8 | | 3-5 | .600 | 2-2 | 1.000 | 1-2 | .500 | 0 | 2 | 2 | 1.1 | 0 | 0 | 0 | 0 | 0 | 9 | 4.9 |
| at Kansas | 02/13/17 | 14 | 1 | 1-5 | .200 | 1-4 | .250 | 1-2 | .500 | 1 | 1 | 2 | 1.2 | 1 | 2 | 0 | 0 | 0 | 4 | 4.8 |
| TEXAS TECH | 02/18/17 | 3 | | 0-2 | .000 | 0-2 | .000 | 0-0 | .000 | 0 | 0 | 0 | 1.1 | 1 | 0 | 2 | 0 | 0 | 0 | 4.6 |
| TEXAS | 02/20/17 | 0 | | 0-1 | .000 | 0-1 | .000 | 0-0 | .000 | 0 | 0 | 0 | 1.1 | 0 | 0 | 0 | 0 | 0 | 0 | 4.4 |
| at Baylor | 02/27/17 | 3 | | 0-1 | .000 | 0-0 | .000 | 0-0 | .000 | 0 | 0 | 0 | 1.0 | 1 | 0 | 0 | 0 | 1 | 0 | 4.1 |
| IOWA STATE | 03/03/17 | 0 | | 0-0 | .000 | 0-0 | .000 | 0-0 | .000 | 0 | 0 | 0 | 1.0 | 0 | 0 | 0 | 0 | 0 | 0 | 4.0 |
| Totals | | 0 14 | 5 | 30-65 | .462 | 20-45 | .444 | 7-12 | .583 | 7 | 14 | 21 | 1.0 | 20 | 8 | 9 | 1 | 7 | 87 | 4.0 |

Games played: 22 Minutes/game: 6.6 Points/game: 4.0 FG Pct: 46.2 3FG Pct: 44.4 FT Pct: 58.3 Rebounds/game: 1.0 Assists/game: 0.4 Turnovers/game: 0.4 Assist/turnover ratio: 0.9 Steals/game: 0.3 Blocks/game: 0.0





#04 Miles Jr., Daxter

| | | | | Tota | al | 3-Poin | ters | Free th | rows | | Rebou | nds | | | | | | | | |
|---------------------|----------|----|-----|--------|-------|---------|-------|---------|-------|-----|-------|-----|-----|----|----|-----|-----|-----|-----|------|
| Opponent | Date | gs | min | fg-fga | pct | 3fg-fga | pct | ft-fta | pct | off | def | tot | avg | pf | a | t/o | blk | stl | pts | avg |
| vs Illinois | 11/24/16 | | 17 | 3-6 | .500 | 2-5 | .400 | 0-0 | .000 | 0 | 0 | 0 | 0.0 | 4 | 2 | 0 | 0 | 3 | 8 | 8.0 |
| vs Temple | 11/25/16 | | 20 | 1-4 | .250 | 1-3 | .333 | 0-1 | .000 | 1 | 1 | 2 | 1.0 | 2 | 3 | 1 | 0 | 1 | 3 | 5.5 |
| MANHATTAN | 11/28/16 | | 16 | 4-6 | .667 | 1-1 | 1.000 | 2-2 | 1.000 | 1 | 2 | 3 | 1.7 | 0 | 2 | 1 | 0 | 2 | 11 | 7.3 |
| at Virginia | 12/03/16 | * | 11 | 3-3 | 1.000 | 1-1 | 1.000 | 0-0 | .000 | 0 | 1 | 1 | 1.5 | 2 | 0 | 1 | 0 | 0 | 7 | 7.3 |
| vs Western Carolina | 12/07/16 | * | 16 | 2-4 | .500 | 2-4 | .500 | 1-2 | .500 | 0 | 2 | 2 | 1.6 | 1 | 3 | 0 | 1 | 1 | 7 | 7.2 |
| VMI | 12/10/16 | * | 19 | 6-9 | .667 | 5-6 | .833 | 3-6 | .500 | 1 | 1 | 2 | 1.7 | 2 | 3 | 2 | 0 | 0 | 20 | 9.3 |
| UMKC | 12/17/16 | * | 18 | 5-11 | .455 | 2-6 | .333 | 0-1 | .000 | 1 | 0 | 1 | 1.6 | 2 | 3 | 0 | 0 | 4 | 12 | 9.7 |
| RADFORD | 12/20/16 | * | 18 | 3-7 | .429 | 0-2 | .000 | 2-4 | .500 | 2 | 0 | 2 | 1.6 | 1 | 0 | 1 | 0 | 2 | 8 | 9.5 |
| NORTHERN KENTUCKY | 12/23/16 | * | 18 | 3-5 | .600 | 1-2 | .500 | 2-2 | 1.000 | 1 | 0 | 1 | 1.6 | 4 | 0 | 0 | 0 | 3 | 9 | 9.4 |
| at Oklahoma State | 12/30/16 | * | 24 | 9-14 | .643 | 1-2 | .500 | 3-5 | .600 | 1 | 1 | 2 | 1.6 | 4 | 3 | 0 | 1 | 1 | 22 | 10.7 |
| at Texas Tech | 01/03/17 | * | 31 | 2-5 | .400 | 0-2 | .000 | 0-2 | .000 | 1 | 2 | 3 | 1.7 | 4 | 1 | 1 | 0 | 1 | 4 | 10.1 |
| TCU | 01/07/17 | * | 28 | 9-19 | .474 | 3-8 | .375 | 1-2 | .500 | 5 | 2 | 7 | 2.2 | 1 | 2 | 0 | 0 | 1 | 22 | 11.1 |
| BAYLOR | 01/10/17 | * | 19 | 2-7 | .286 | 1-3 | .333 | 0-0 | .000 | 1 | 0 | 1 | 2.1 | 3 | 3 | 0 | 0 | 1 | 5 | 10.6 |
| at Texas | 01/14/17 | * | 21 | 3-11 | .273 | 0-6 | .000 | 1-1 | 1.000 | 0 | 1 | 1 | 2.0 | 3 | 1 | 1 | 0 | 2 | 7 | 10.4 |
| OKLAHOMA | 01/18/17 | * | 23 | 2-4 | .500 | 1-3 | .333 | 3-4 | .750 | 1 | 1 | 2 | 2.0 | 2 | 2 | 1 | 0 | 1 | 8 | 10.2 |
| at Kansas State | 01/21/17 | * | 30 | 4-8 | .500 | 1-4 | .250 | 2-2 | 1.000 | 3 | 3 | 6 | 2.3 | 1 | 2 | 1 | 0 | 0 | 11 | 10.3 |
| KANSAS | 01/24/17 | * | 25 | 3-7 | .429 | 1-4 | .250 | 3-4 | .750 | 0 | 2 | 2 | 2.2 | 0 | 3 | 0 | 0 | 1 | 10 | 10.2 |
| TEXAS A&M | 01/28/17 | * | 21 | 4-9 | .444 | 2-7 | .286 | 0-0 | .000 | 0 | 0 | 0 | 2.1 | 1 | 3 | 3 | 0 | 3 | 10 | 10.2 |
| at Iowa State | 01/31/17 | * | 26 | 3-10 | .300 | 3-6 | .500 | 0-0 | .000 | 2 | 0 | 2 | 2.1 | 1 | 3 | 1 | 0 | 2 | 9 | 10.2 |
| OKLAHOMA STATE | 02/04/17 | * | 17 | 2-6 | .333 | 0-4 | .000 | 0-1 | .000 | 0 | 0 | 0 | 2.0 | 0 | 1 | 2 | 0 | 1 | 4 | 9.9 |
| KANSAS STATE | 02/11/17 | | 12 | 0-2 | .000 | 0-2 | .000 | 2-2 | 1.000 | 0 | 1 | 1 | 2.0 | 3 | 0 | 0 | 0 | 1 | 2 | 9.5 |
| at Kansas | 02/13/17 | | 24 | 2-5 | .400 | 0-2 | .000 | 0-2 | .000 | 1 | 2 | 3 | 2.0 | 3 | 0 | 1 | 0 | 0 | 4 | 9.2 |
| TEXAS TECH | 02/18/17 | | 33 | 5-8 | .625 | 1-4 | .250 | 0-2 | .000 | 3 | 1 | 4 | 2.1 | 3 | 0 | 1 | 0 | 1 | 11 | 9.3 |
| TEXAS | 02/20/17 | * | 13 | 0-2 | .000 | 0-2 | .000 | 0-0 | .000 | 1 | 2 | 3 | 2.1 | 2 | 1 | 3 | 0 | 2 | 0 | 8.9 |
| at TCU | 02/25/17 | * | 21 | 1-2 | .500 | 0-1 | .000 | 1-2 | .500 | 0 | 1 | 1 | 2.1 | 1 | 1 | 1 | 0 | 1 | 3 | 8.7 |
| at Baylor | 02/27/17 | * | 17 | 2-3 | .667 | 1-2 | .500 | 2-2 | 1.000 | 0 | 0 | 0 | 2.0 | 3 | 3 | 2 | 0 | 0 | 7 | 8.6 |
| IOWA STATE | 03/03/17 | | 26 | 7-17 | .412 | 4-8 | .500 | 5-6 | .833 | 6 | 1 | 7 | 2.2 | 3 | 1 | 0 | 0 | 2 | 23 | 9.1 |
| Totals | | 20 | 564 | 90-194 | .464 | 34-100 | .340 | 33-55 | .600 | 32 | 27 | 59 | 2.2 | 56 | 46 | 24 | 2 | 37 | 247 | 9.1 |

Games played: 27 Minutes/game: 20.9 Points/game: 9.1 FG Pct: 46.4 3FG Pct: 34.0 FT Pct: 60.0 Rebounds/game: 2.2 Assists/game: 1.7 Turnovers/game: 0.9 Assist/turnover ratio: 1.9 Steals/game: 1.4 Blocks/game: 0.1





#11 Adrian, Nathan

| | | | | Total | | 3-Poin | ters | Free th | rows | | Rebou | nds | - 1 | | | | | | | |
|------------------------|----------|----|-----|---------|------|---------|-------|---------|-------|-----|-------|-----|-----|----|----|-----|-----|-----|-----|------|
| Opponent | Date | gs | min | fg-fga | pct | 3fg-fga | pct | ft-fta | pct | off | def | tot | avg | pf | a | t/o | blk | stl | pts | avg |
| MOUNT ST. MARY'S | 11/11/16 | * | 22 | 4-6 | .667 | 1-2 | .500 | 4-5 | .800 | 1 | 2 | 3 | 3.0 | 3 | 3 | 2 | 0 | 0 | 13 | 13.0 |
| MISSISSIPPI VALLEY STA | | * | 29 | 5-11 | .455 | 2-5 | .400 | 3-4 | .750 | 5 | 9 | 14 | 8.5 | 2 | 6 | 0 | 0 | 2 | 15 | 14.0 |
| NEW HAMPSHIRE | 11/20/16 | * | 26 | 5-13 | .385 | 2-5 | .400 | 0-0 | .000 | 5 | 2 | 7 | 8.0 | 0 | 4 | 0 | 0 | 0 | 12 | 13.3 |
| vs Illinois | 11/24/16 | * | 22 | 4-7 | .571 | 0-0 | .000 | 5-8 | .625 | 2 | 6 | 8 | 8.0 | 2 | 3 | 0 | 0 | 1 | 13 | 13.3 |
| vs Temple | 11/25/16 | * | 32 | 4-13 | .308 | 1-6 | .167 | 4-6 | .667 | 5 | 2 | 7 | 7.8 | 4 | 4 | 3 | 0 | 2 | 13 | 13.2 |
| MANHATTAN | 11/28/16 | * | 23 | 5-11 | .455 | 0-1 | .000 | 5-5 | 1.000 | 5 | 2 | 7 | 7.7 | 0 | 5 | 0 | 0 | 2 | 15 | 13.5 |
| at Virginia | 12/03/16 | * | 33 | 3-7 | .429 | 0-4 | .000 | 4-4 | 1.000 | 2 | 3 | 5 | 7.3 | 1 | 4 | 0 | 0 | 2 | 10 | 13.0 |
| vs Western Carolina | 12/07/16 | * | 17 | 1-3 | .333 | 0-1 | .000 | 0-0 | .000 | 1 | 0 | 1 | 6.5 | 2 | 4 | 1 | 0 | 1 | 2 | 11.6 |
| VMI | 12/10/16 | * | 26 | 1-6 | .167 | 0-2 | .000 | 0-0 | .000 | 3 | 3 | 6 | 6.4 | 1 | 3 | 1 | 0 | 1 | 2 | 10.6 |
| UMKC | 12/17/16 | * | 25 | 5-10 | .500 | 1-5 | .200 | 2-3 | .667 | 2 | 1 | 3 | 6.1 | 1 | 2 | 1 | 1 | 1 | 13 | 10.8 |
| RADFORD | 12/20/16 | * | 24 | 4-8 | .500 | 1-2 | .500 | 0-1 | .000 | 4 | 2 | 6 | 6.1 | 1 | 2 | 3 | 0 | 1 | 9 | 10.6 |
| NORTHERN KENTUCKY | 12/23/16 | * | 32 | 3-9 | .333 | 0-3 | .000 | 3-4 | .750 | 5 | 3 | 8 | 6.3 | 1 | 3 | 1 | 0 | 3 | 9 | 10.5 |
| at Oklahoma State | 12/30/16 | * | 36 | 2-7 | .286 | 0-2 | .000 | 5-6 | .833 | 6 | 2 | 8 | 6.4 | 4 | 3 | 2 | 2 | 0 | 9 | 10.4 |
| at Texas Tech | 01/03/17 | * | 40 | 3-8 | .375 | 1-4 | .250 | 3-4 | .750 | 3 | 3 | 6 | 6.4 | 3 | 3 | 1 | 0 | 1 | 10 | 10.4 |
| TCU | 01/07/17 | * | 34 | 1-6 | .167 | 0-2 | .000 | 2-3 | .667 | 3 | 6 | 9 | 6.5 | 2 | 5 | 1 | 0 | 2 | 4 | 9.9 |
| BAYLOR | 01/10/17 | * | 30 | 7-10 | .700 | 2-4 | .500 | 6-9 | .667 | 1 | 5 | 6 | 6.5 | 3 | 2 | 3 | 0 | 3 | 22 | 10.7 |
| at Texas | 01/14/17 | * | 20 | 2-3 | .667 | 1-1 | 1.000 | 3-4 | .750 | 4 | 2 | 6 | 6.5 | 3 | 0 | 1 | 0 | 0 | 8 | 10.5 |
| OKLAHOMA | 01/18/17 | * | 38 | 5-10 | .500 | 3-6 | .500 | 1-2 | .500 | 3 | 4 | 7 | 6.5 | 1 | 2 | 3 | 2 | 0 | 14 | 10.7 |
| at Kansas State | 01/21/17 | * | 29 | 3-6 | .500 | 1-4 | .250 | 2-2 | 1.000 | 1 | 4 | 5 | 6.4 | 4 | 3 | 4 | 0 | 2 | 9 | 10.6 |
| KANSAS | 01/24/17 | * | 29 | 4-6 | .667 | 3-3 | 1.000 | 0-0 | .000 | 2 | 3 | 5 | 6.4 | 2 | 2 | 2 | 1 | 1 | 11 | 10.7 |
| TEXAS A&M | 01/28/17 | * | 29 | 2-8 | .250 | 1-4 | .250 | 0-1 | .000 | 3 | 3 | 6 | 6.3 | 4 | 4 | 2 | 0 | 2 | 5 | 10.4 |
| at Iowa State | 01/31/17 | * | 35 | 7-10 | .700 | 2-3 | .667 | 7-8 | .875 | 5 | 6 | 11 | 6.5 | 4 | 0 | 3 | 1 | 1 | 23 | 11.0 |
| OKLAHOMA STATE | 02/04/17 | * | 37 | 2-5 | .400 | 2-4 | .500 | 3-4 | .750 | 1 | 2 | 3 | 6.4 | 0 | 3 | 0 | 0 | 2 | 9 | 10.9 |
| at Oklahoma | 02/08/17 | * | 35 | 5-8 | .625 | 2-3 | .667 | 1-2 | .500 | 2 | 5 | 7 | 6.4 | 3 | 2 | 1 | 0 | 1 | 13 | 11.0 |
| KANSAS STATE | 02/11/17 | * | 19 | 3-5 | .600 | 0-1 | .000 | 1-3 | .333 | 0 | 5 | 5 | 6.4 | 4 | 0 | 2 | 0 | 1 | 7 | 10.8 |
| at Kansas | 02/13/17 | * | 39 | 3-10 | .300 | 2-5 | .400 | 2-2 | 1.000 | 1 | 6 | 7 | 6.4 | 1 | 6 | 3 | 0 | 2 | 10 | 10.8 |
| TEXAS TECH | 02/18/17 | * | 47 | 1-8 | .125 | 0-3 | .000 | 1-2 | .500 | 2 | 2 | 4 | 6.3 | 0 | 3 | 1 | 0 | 4 | 3 | 10.5 |
| TEXAS | 02/20/17 | * | 27 | 2-8 | .250 | 2-5 | .400 | 0-0 | .000 | 1 | 1 | 2 | 6.1 | 2 | 2 | 1 | 1 | 2 | 6 | 10.3 |
| at TCU | 02/25/17 | * | 38 | 5-11 | .455 | 1-2 | .500 | 2-2 | 1.000 | 4 | 4 | 8 | 6.2 | 1 | 5 | 2 | 0 | 1 | 13 | 10.4 |
| at Baylor | 02/27/17 | * | 16 | 1-5 | .200 | 0-3 | .000 | 0-0 | .000 | 0 | 1 | 1 | 6.0 | 4 | 2 | 1 | 1 | 0 | 2 | 10.1 |
| IOWÁ STATE | 03/03/17 | * | 34 | 7-13 | .538 | 0-3 | .000 | 2-2 | 1.000 | 2 | 5 | 7 | 6.1 | 0 | 3 | 2 | 1 | 1 | 16 | 10.3 |
| Totals | | 31 | 923 | 109-251 | .434 | 31-98 | .316 | 71-96 | .740 | 84 | 104 | 188 | 6.1 | 63 | 93 | 47 | 10 | 42 | 320 | 10.3 |

Games played: 31 Minutes/game: 29.8 Points/game: 10.3 FG Pct: 43.4 3FG Pct: 31.6 FT Pct: 74.0 Rebounds/game: 6.1 Assists/game: 3.0 Turnovers/game: 1.5 Assist/turnover ratio: 2.0 Steals/game: 1.4 Blocks/game: 0.3





#12 Phillip, Tarik

| | | | | Tota | al | 3-Poin | ters | Free thi | ows | | Rebou | nds | - 1 | | | | | | | |
|------------------------|----------|----|-----|--------|-------|---------|-------|----------|-------|-----|-------|-----|-----|----|-----|-----|-----|-----|-----|-----|
| Opponent | Date | gs | min | fg-fga | pct | 3fg-fga | pct | ft-fta | pct | off | def | tot | avg | pf | a | t/o | blk | stl | pts | avg |
| MOUNT ST. MARY'S | 11/11/16 | * | 15 | 3-5 | .600 | 1-2 | .500 | 2-2 | 1.000 | 0 | 3 | 3 | 3.0 | 2 | 2 | 3 | 0 | 1 | 9 | 9.0 |
| MISSISSIPPI VALLEY STA | 11/14/16 | * | 21 | 4-4 | 1.000 | 1-1 | 1.000 | 0-2 | .000 | 1 | 4 | 5 | 4.0 | 3 | 3 | 1 | 0 | 1 | 9 | 9.0 |
| NEW HAMPSHIRE | 11/20/16 | * | 27 | 3-6 | .500 | 0-2 | .000 | 4-6 | .667 | 0 | 5 | 5 | 4.3 | 1 | 4 | 1 | 0 | 2 | 10 | 9.3 |
| vs Illinois | 11/24/16 | * | 23 | 3-9 | .333 | 0-2 | .000 | 1-2 | .500 | 0 | 2 | 2 | 3.8 | 2 | 0 | 0 | 0 | 2 | 7 | 8.8 |
| vs Temple | 11/25/16 | * | 29 | 4-9 | .444 | 2-3 | .667 | 3-4 | .750 | 2 | 1 | 3 | 3.6 | 2 | 1 | 0 | 0 | 0 | 13 | 9.6 |
| MANHATTAN | 11/28/16 | * | 15 | 1-4 | .250 | 1-3 | .333 | 0-0 | .000 | 0 | 2 | 2 | 3.3 | 0 | 2 | 1 | 0 | 2 | 3 | 8.5 |
| at Virginia | 12/03/16 | | 23 | 3-7 | .429 | 0-1 | .000 | 1-4 | .250 | 1 | 1 | 2 | 3.1 | 3 | 2 | 0 | 0 | 1 | 7 | 8.3 |
| vs Western Carolina | 12/07/16 | | 17 | 3-5 | .600 | 2-3 | .667 | 0-0 | .000 | 0 | 3 | 3 | 3.1 | 0 | 5 | 1 | 0 | 5 | 8 | 8.3 |
| VMI | 12/10/16 | | 20 | 2-4 | .500 | 0-1 | .000 | 1-2 | .500 | 1 | 2 | 3 | 3.1 | 2 | 3 | 3 | 0 | 3 | 5 | 7.9 |
| UMKC | 12/17/16 | | 19 | 2-6 | .333 | 1-4 | .250 | 0-0 | .000 | 1 | 2 | 3 | 3.1 | 0 | 5 | 0 | 0 | 3 | 5 | 7.6 |
| RADFORD | 12/20/16 | | 19 | 5-7 | .714 | 2-3 | .667 | 1-2 | .500 | 0 | 4 | 4 | 3.2 | 0 | 5 | 2 | 0 | 2 | 13 | 8.1 |
| NORTHERN KENTUCKY | 12/23/16 | | 19 | 7-11 | .636 | 2-4 | .500 | 0-1 | .000 | 0 | 1 | 1 | 3.0 | 2 | 2 | 2 | 0 | 2 | 16 | 8.8 |
| at Oklahoma State | 12/30/16 | | 31 | 1-6 | .167 | 0-3 | .000 | 2-2 | 1.000 | 0 | 3 | 3 | 3.0 | 3 | 8 | 2 | 1 | 0 | 4 | 8.4 |
| at Texas Tech | 01/03/17 | | 24 | 2-5 | .400 | 2-3 | .667 | 3-6 | .500 | 0 | 1 | 1 | 2.9 | 4 | 0 | 3 | 2 | 0 | 9 | 8.4 |
| TCU | 01/07/17 | | 27 | 1-6 | .167 | 0-3 | .000 | 1-2 | .500 | 0 | 0 | 0 | 2.7 | 2 | 6 | 0 | 0 | 2 | 3 | 8.1 |
| BAYLOR | 01/10/17 | | 22 | 3-8 | .375 | 1-2 | .500 | 4-4 | 1.000 | 1 | 1 | 2 | 2.6 | 1 | 2 | 2 | 2 | 2 | 11 | 8.3 |
| at Texas | 01/14/17 | | 30 | 5-9 | .556 | 1-3 | .333 | 1-3 | .333 | 0 | 4 | 4 | 2.7 | 2 | 1 | 1 | 0 | 1 | 12 | 8.5 |
| OKLAHOMA | 01/18/17 | | 23 | 2-8 | .250 | 1-3 | .333 | 4-6 | .667 | 3 | 4 | 7 | 2.9 | 1 | 0 | 2 | 1 | 1 | 9 | 8.5 |
| at Kansas State | 01/21/17 | | 24 | 7-11 | .636 | 3-4 | .750 | 3-4 | .750 | 2 | 1 | 3 | 2.9 | 3 | 1 | 2 | 0 | 0 | 20 | 9.1 |
| KANSAS | 01/24/17 | | 24 | 3-6 | .500 | 0-1 | .000 | 4-4 | 1.000 | 1 | 3 | 4 | 3.0 | 3 | 4 | 0 | 0 | 3 | 10 | 9.2 |
| TEXAS A&M | 01/28/17 | | 20 | 3-7 | .429 | 0-2 | .000 | 2-3 | .667 | 1 | 0 | 1 | 2.9 | 1 | 1 | 0 | 0 | 1 | 8 | 9.1 |
| at Iowa State | 01/31/17 | | 19 | 4-7 | .571 | 2-3 | .667 | 5-7 | .714 | 0 | 3 | 3 | 2.9 | 3 | 1 | 1 | 1 | 1 | 15 | 9.4 |
| OKLAHOMA STATE | 02/04/17 | | 23 | 5-8 | .625 | 3-4 | .750 | 2-2 | 1.000 | 0 | 1 | 1 | 2.8 | 2 | 5 | 2 | 0 | 1 | 15 | 9.6 |
| at Oklahoma | 02/08/17 | * | 25 | 1-8 | .125 | 0-3 | .000 | 2-2 | 1.000 | 0 | 2 | 2 | 2.8 | 2 | 3 | 1 | 1 | 4 | 4 | 9.4 |
| KANSAS STATE | 02/11/17 | * | 33 | 2-12 | .167 | 0-1 | .000 | 3-4 | .750 | 3 | 1 | 4 | 2.8 | 3 | 6 | 4 | 0 | 2 | 7 | 9.3 |
| at Kansas | 02/13/17 | * | 21 | 5-10 | .500 | 1-2 | .500 | 7-9 | .778 | 1 | 2 | 3 | 2.8 | 5 | 2 | 3 | 0 | 6 | 18 | 9.6 |
| TEXAS TECH | 02/18/17 | * | 41 | 2-8 | .250 | 1-5 | .200 | 10-10 | 1.000 | 0 | 2 | 2 | 2.8 | 2 | 6 | 1 | 0 | 4 | 15 | 9.8 |
| TEXAS | 02/20/17 | * | 29 | 0-5 | .000 | 0-1 | .000 | 1-2 | .500 | 0 | 3 | 3 | 2.8 | 2 | 4 | 4 | 1 | 1 | 1 | 9.5 |
| at TCU | 02/25/17 | * | 25 | 0-8 | .000 | 0-1 | .000 | 4-4 | 1.000 | 0 | 3 | 3 | 2.8 | 3 | 3 | 3 | 0 | 3 | 4 | 9.3 |
| at Baylor | 02/27/17 | * | 31 | 4-11 | .364 | 0-1 | .000 | 4-4 | 1.000 | 3 | 0 | 3 | 2.8 | 2 | 3 | 1 | 0 | 2 | 12 | 9.4 |
| IOWA STATE | 03/03/17 | * | 33 | 2-7 | .286 | 1-2 | .500 | 2-2 | 1.000 | 0 | 8 | 8 | 3.0 | 0 | 10 | 4 | 0 | 3 | 7 | 9.3 |
| Totals | | 14 | 752 | 92-227 | .405 | 28-76 | .368 | 77-105 | .733 | 21 | 72 | 93 | 3.0 | _ | 100 | 50 | 9 | 61 | 289 | 9.3 |

Games played: 31 Minutes/game: 24.3 Points/game: 9.3 FG Pct: 40.5 3FG Pct: 36.8 FT Pct: 73.3 Rebounds/game: 3.0 Assists/game: 3.2 Turnovers/game: 1.6 Assist/turnover ratio: 2.0 Steals/game: 2.0 Blocks/game: 0.3





#13 Long, James

| | | | | Tota | al | 3-Poin | ters | Free th | rows | | Rebou | nds | | | | | | | | |
|------------------------|----------|----|-----|--------|-------|---------|-------|---------|------|-----|-------|-----|-----|----|---|-----|-----|-----|-----|-----|
| Opponent | Date | gs | min | fg-fga | pct | 3fg-fga | pct | ft-fta | pct | off | def | tot | avg | pf | a | t/o | blk | stl | pts | avg |
| MOUNT ST. MARY'S | 11/11/16 | | 3 | 0-0 | .000 | 0-0 | .000 | 0-0 | .000 | 0 | 0 | 0 | 0.0 | 1 | 0 | 0 | 0 | 0 | 0 | 0.0 |
| MISSISSIPPI VALLEY STA | 11/14/16 | | 7 | 0-3 | .000 | 0-2 | .000 | 0-0 | .000 | 0 | 0 | 0 | 0.0 | 2 | 0 | 0 | 0 | 2 | 0 | 0.0 |
| NEW HAMPSHIRE | 11/20/16 | | 8 | 2-3 | .667 | 2-2 | 1.000 | 0-0 | .000 | 0 | 0 | 0 | 0.0 | 0 | 2 | 1 | 0 | 3 | 6 | 2.0 |
| vs Illinois | 11/24/16 | | 5 | 0-0 | .000 | 0-0 | .000 | 0-0 | .000 | 0 | 0 | 0 | 0.0 | 0 | 0 | 1 | 0 | 0 | 0 | 1.5 |
| MANHATTAN | 11/28/16 | | 8 | 3-4 | .750 | 2-3 | .667 | 2-3 | .667 | 0 | 0 | 0 | 0.0 | 1 | 1 | 0 | 0 | 1 | 10 | 3.2 |
| vs Western Carolina | 12/07/16 | | 12 | 0-3 | .000 | 0-3 | .000 | 0-0 | .000 | 0 | 0 | 0 | 0.0 | 2 | 0 | 0 | 0 | 1 | 0 | 2.7 |
| VMI | 12/10/16 | | 3 | 0-0 | .000 | 0-0 | .000 | 0-0 | .000 | 0 | 1 | 1 | 0.1 | 0 | 0 | 0 | 0 | 0 | 0 | 2.3 |
| UMKC | 12/17/16 | | 8 | 2-3 | .667 | 2-2 | 1.000 | 0-0 | .000 | 0 | 0 | 0 | 0.1 | 0 | 0 | 0 | 0 | 0 | 6 | 2.8 |
| RADFORD | 12/20/16 | | 9 | 0-1 | .000 | 0-1 | .000 | 0-0 | .000 | 1 | 0 | 1 | 0.2 | 0 | 0 | 0 | 0 | 0 | 0 | 2.4 |
| NORTHERN KENTUCKY | 12/23/16 | | 4 | 0-1 | .000 | 0-1 | .000 | 0-0 | .000 | 0 | 1 | 1 | 0.3 | 1 | 0 | 0 | 0 | 1 | 0 | 2.2 |
| BAYLOR | 01/10/17 | | 1 | 0-0 | .000 | 0-0 | .000 | 0-0 | .000 | 0 | 0 | 0 | 0.3 | 0 | 0 | 0 | 0 | 0 | 0 | 2.0 |
| KANSAS STATE | 02/11/17 | | 2 | 0-0 | .000 | 0-0 | .000 | 0-0 | .000 | 0 | 0 | 0 | 0.3 | 0 | 0 | 0 | 0 | 0 | 0 | 1.8 |
| IOWA STATE | 03/03/17 | * | 2 | 1-1 | 1.000 | 1-1 | 1.000 | 0-0 | .000 | 0 | 0 | 0 | 0.2 | 0 | 0 | 0 | 0 | 0 | 3 | 1.9 |
| Totals | | 1 | 72 | 8-19 | .421 | 7-15 | .467 | 2-3 | .667 | 1 | 2 | 3 | 0.2 | 7 | 3 | 2 | 0 | 8 | 25 | 1.9 |

Games played: 13 Minutes/game: 5.5 Points/game: 1.9 FG Pct: 42.1 3FG Pct: 46.7 FT Pct: 66.7 Rebounds/game: 0.2 Assists/game: 0.2 Turnovers/game: 0.2 Assist/turnover ratio: 1.5 Steals/game: 0.6





#14 Harler, Chase

| | | | | Tota | al | 3-Point | ers | Free th | rows | | Reboui | nds | | | | | | | | |
|------------------------|------------|----|-----|--------|-------|---------|------|---------|------|-----|--------|-----|-----|----|---|-----|-----|-----|-----|-----|
| Opponent | Date | gs | min | fg-fga | pct | 3fg-fga | pct | ft-fta | pct | off | def | tot | avg | pf | a | t/o | blk | stl | pts | avg |
| MOUNT ST. MARY'S | 11/11/16 | | 14 | 0-4 | .000 | 0-0 | .000 | 1-2 | .500 | 0 | 2 | 2 | 2.0 | 2 | 0 | 1 | 0 | 0 | 1 | 1.0 |
| MISSISSIPPI VALLEY STA | A 11/14/16 | | 5 | 1-1 | 1.000 | 0-0 | .000 | 1-2 | .500 | 0 | 0 | 0 | 1.0 | 0 | 1 | 1 | 0 | 1 | 3 | 2.0 |
| NEW HAMPSHIRE | 11/20/16 | | 14 | 3-5 | .600 | 3-5 | .600 | 0-0 | .000 | 0 | 1 | 1 | 1.0 | 3 | 2 | 1 | 0 | 2 | 9 | 4.3 |
| vs Illinois | 11/24/16 | | 6 | 0-2 | .000 | 0-0 | .000 | 0-0 | .000 | 0 | 1 | 1 | 1.0 | 2 | 0 | 0 | 0 | 1 | 0 | 3.3 |
| MANHATTAN | 11/28/16 | | 12 | 1-4 | .250 | 1-2 | .500 | 0-1 | .000 | 0 | 1 | 1 | 1.0 | 0 | 2 | 0 | 0 | 0 | 3 | 3.2 |
| vs Western Carolina | 12/07/16 | | 10 | 0-1 | .000 | 0-1 | .000 | 1-2 | .500 | 1 | 0 | 1 | 1.0 | 2 | 0 | 0 | 0 | 0 | 1 | 2.8 |
| VMI | 12/10/16 | | 3 | 0-1 | .000 | 0-0 | .000 | 0-0 | .000 | 0 | 0 | 0 | 0.9 | 0 | 0 | 0 | 0 | 0 | 0 | 2.4 |
| UMKC | 12/17/16 | | 5 | 2-4 | .500 | 0-1 | .000 | 0-0 | .000 | 0 | 0 | 0 | 8.0 | 0 | 2 | 0 | 0 | 1 | 4 | 2.6 |
| RADFORD | 12/20/16 | | 9 | 1-3 | .333 | 0-1 | .000 | 0-0 | .000 | 0 | 0 | 0 | 0.7 | 0 | 0 | 0 | 0 | 0 | 2 | 2.6 |
| NORTHERN KENTUCKY | 12/23/16 | | 3 | 0-0 | .000 | 0-0 | .000 | 0-0 | .000 | 0 | 0 | 0 | 0.6 | 0 | 0 | 0 | 0 | 1 | 0 | 2.3 |
| BAYLOR | 01/10/17 | | 1 | 0-0 | .000 | 0-0 | .000 | 0-0 | .000 | 0 | 0 | 0 | 0.5 | 0 | 0 | 0 | 0 | 0 | 0 | 2.1 |
| at Iowa State | 01/31/17 | | 3 | 0-0 | .000 | 0-0 | .000 | 0-0 | .000 | 0 | 0 | 0 | 0.5 | 0 | 0 | 0 | 0 | 0 | 0 | 1.9 |
| KANSAS STATE | 02/11/17 | | 2 | 0-1 | .000 | 0-1 | .000 | 0-0 | .000 | 0 | 0 | 0 | 0.5 | 0 | 0 | 0 | 0 | 0 | 0 | 1.8 |
| TEXAS | 02/20/17 | | 2 | 0-0 | .000 | 0-0 | .000 | 0-0 | .000 | 0 | 0 | 0 | 0.4 | 0 | 0 | 0 | 0 | 0 | 0 | 1.6 |
| at TCU | 02/25/17 | | 4 | 0-1 | .000 | 0-1 | .000 | 0-0 | .000 | 0 | 0 | 0 | 0.4 | 1 | 0 | 1 | 0 | 0 | 0 | 1.5 |
| at Baylor | 02/27/17 | | 2 | 0-1 | .000 | 0-1 | .000 | 0-0 | .000 | 0 | 0 | 0 | 0.4 | 1 | 1 | 0 | 0 | 0 | 0 | 1.4 |
| Totals | | 0 | 95 | 8-28 | .286 | 4-13 | .308 | 3-7 | .429 | 1 | 5 | 6 | 0.4 | 11 | 8 | 4 | 0 | 6 | 23 | 1.4 |

Games played: 16 Minutes/game: 5.9 Points/game: 1.4 FG Pct: 28.6 3FG Pct: 30.8 FT Pct: 42.9 Rebounds/game: 0.4 Assists/game: 0.5 Turnovers/game: 0.3 Assist/turnover ratio: 2.0 Steals/game: 0.4





#15 West, Lamont

| | | | | Tota | al | 3-Poin | ters | Free th | rows | | Rebou | nds | - 1 | | | | | | | |
|------------------------|----------|----|-----|--------|-------|---------|-------|---------|-------|-----|-------|-----|-----|----|----|-----|-----|-----|-----|------|
| Opponent | Date | gs | min | fg-fga | pct | 3fg-fga | pct | ft-fta | pct | off | def | tot | avg | pf | a | t/o | blk | stl | pts | avg |
| MOUNT ST. MARY'S | 11/11/16 | | 14 | 3-8 | .375 | 1-3 | .333 | 0-0 | .000 | 5 | 3 | 8 | 8.0 | 4 | 0 | 1 | 1 | 1 | 7 | 7.0 |
| MISSISSIPPI VALLEY STA | | | 9 | 4-7 | .571 | 0-2 | .000 | 4-4 | 1.000 | 0 | 1 | 1 | 4.5 | 3 | 2 | 0 | 0 | 1 | 12 | 9.5 |
| NEW HAMPSHIRE | 11/20/16 | | 18 | 5-8 | .625 | 2-3 | .667 | 1-2 | .500 | 0 | 2 | 2 | 3.7 | 1 | 3 | 0 | 0 | 1 | 13 | 10.7 |
| vs Illinois | 11/24/16 | | 9 | 2-5 | .400 | 1-4 | .250 | 2-2 | 1.000 | 1 | 1 | 2 | 3.3 | 3 | 1 | 1 | 1 | 0 | 7 | 9.8 |
| vs Temple | 11/25/16 | | 6 | 0-3 | .000 | 0-1 | .000 | 0-0 | .000 | 1 | 0 | 1 | 2.8 | 1 | 0 | 0 | 0 | 0 | 0 | 7.8 |
| MANHATTAN | 11/28/16 | | 17 | 0-4 | .000 | 0-1 | .000 | 6-8 | .750 | 0 | 1 | 1 | 2.5 | 1 | 0 | 0 | 0 | 0 | 6 | 7.5 |
| at Virginia | 12/03/16 | | 9 | 3-4 | .750 | 2-3 | .667 | 0-0 | .000 | 0 | 2 | 2 | 2.4 | 0 | 0 | 0 | 0 | 0 | 8 | 7.6 |
| vs Western Carolina | 12/07/16 | | 17 | 2-5 | .400 | 0-3 | .000 | 3-4 | .750 | 1 | 2 | 3 | 2.5 | 1 | 2 | 0 | 1 | 1 | 7 | 7.5 |
| VMI | 12/10/16 | | 9 | 2-4 | .500 | 1-2 | .500 | 2-2 | 1.000 | 1 | 0 | 1 | 2.3 | 1 | 0 | 0 | 0 | 1 | 7 | 7.4 |
| UMKC | 12/17/16 | | 12 | 3-6 | .500 | 2-5 | .400 | 2-4 | .500 | 2 | 3 | 5 | 2.6 | 3 | 0 | 2 | 1 | 1 | 10 | 7.7 |
| RADFORD | 12/20/16 | | 5 | 1-2 | .500 | 0-0 | .000 | 0-1 | .000 | 1 | 0 | 1 | 2.5 | 1 | 1 | 0 | 1 | 0 | 2 | 7.2 |
| NORTHERN KENTUCKY | 12/23/16 | | 8 | 0-2 | .000 | 0-2 | .000 | 2-2 | 1.000 | 0 | 0 | 0 | 2.3 | 1 | 1 | 0 | 0 | 0 | 2 | 6.8 |
| at Oklahoma State | 12/30/16 | | 8 | 3-3 | 1.000 | 3-3 | 1.000 | 0-0 | .000 | 0 | 2 | 2 | 2.2 | 2 | 0 | 0 | 0 | 0 | 9 | 6.9 |
| at Texas Tech | 01/03/17 | | 16 | 3-6 | .500 | 2-4 | .500 | 2-2 | 1.000 | 1 | 2 | 3 | 2.3 | 2 | 0 | 1 | 0 | 0 | 10 | 7.1 |
| TCU | 01/07/17 | | 5 | 1-4 | .250 | 1-3 | .333 | 0-0 | .000 | 1 | 0 | 1 | 2.2 | 2 | 0 | 1 | 0 | 0 | 3 | 6.9 |
| BAYLOR | 01/10/17 | | 9 | 0-2 | .000 | 0-0 | .000 | 0-0 | .000 | 0 | 0 | 0 | 2.1 | 0 | 1 | 1 | 0 | 0 | 0 | 6.4 |
| at Texas | 01/14/17 | | 9 | 1-2 | .500 | 1-2 | .500 | 0-0 | .000 | 0 | 2 | 2 | 2.1 | 1 | 0 | 0 | 0 | 0 | 3 | 6.2 |
| OKLAHOMA | 01/18/17 | | 15 | 0-3 | .000 | 0-2 | .000 | 2-2 | 1.000 | 1 | 1 | 2 | 2.1 | 3 | 0 | 0 | 1 | 1 | 2 | 6.0 |
| at Kansas State | 01/21/17 | | 12 | 2-3 | .667 | 1-2 | .500 | 3-3 | 1.000 | 1 | 0 | 1 | 2.0 | 0 | 1 | 0 | 0 | 0 | 8 | 6.1 |
| KANSAS | 01/24/17 | | 9 | 1-4 | .250 | 1-4 | .250 | 0-0 | .000 | 0 | 1 | 1 | 2.0 | 1 | 0 | 0 | 0 | 1 | 3 | 6.0 |
| TEXAS A&M | 01/28/17 | | 7 | 1-4 | .250 | 1-3 | .333 | 0-0 | .000 | 1 | 0 | 1 | 1.9 | 0 | 0 | 0 | 0 | 1 | 3 | 5.8 |
| at Iowa State | 01/31/17 | | 9 | 0-2 | .000 | 0-2 | .000 | 0-0 | .000 | 0 | 1 | 1 | 1.9 | 1 | 0 | 0 | 0 | 0 | 0 | 5.5 |
| OKLAHOMA STATE | 02/04/17 | | 27 | 6-12 | .500 | 6-12 | .500 | 3-4 | .750 | 0 | 0 | 0 | 1.8 | 4 | 1 | 1 | 1 | 0 | 21 | 6.2 |
| at Oklahoma | 02/08/17 | | 13 | 1-3 | .333 | 1-2 | .500 | 0-0 | .000 | 1 | 1 | 2 | 1.8 | 1 | 0 | 1 | 0 | 0 | 3 | 6.1 |
| KANSAS STATE | 02/11/17 | | 19 | 3-5 | .600 | 0-1 | .000 | 0-0 | .000 | 2 | 7 | 9 | 2.1 | 3 | 0 | 0 | 0 | 0 | 6 | 6.1 |
| at Kansas | 02/13/17 | | 16 | 0-4 | .000 | 0-3 | .000 | 0-0 | .000 | 1 | 0 | 1 | 2.0 | 4 | 0 | 0 | 0 | 0 | 0 | 5.8 |
| TEXAS TECH | 02/18/17 | | 7 | 1-2 | .500 | 0-1 | .000 | 1-1 | 1.000 | 0 | 0 | 0 | 2.0 | 3 | 0 | 0 | 0 | 0 | 3 | 5.7 |
| TEXAS | 02/20/17 | | 23 | 7-10 | .700 | 6-8 | .750 | 3-3 | 1.000 | 1 | 3 | 4 | 2.0 | 1 | 2 | 0 | 1 | 0 | 23 | 6.4 |
| at TCU | 02/25/17 | | 18 | 2-7 | .286 | 0-3 | .000 | 0-0 | .000 | 0 | 2 | 2 | 2.0 | 2 | 0 | 0 | 0 | 0 | 4 | 6.3 |
| at Baylor | 02/27/17 | | 22 | 1-7 | .143 | 0-3 | .000 | 2-2 | 1.000 | 0 | 2 | 2 | 2.0 | 3 | 0 | 0 | 0 | 0 | 4 | 6.2 |
| IOWÁ STATE | 03/03/17 | | 10 | 1-4 | .250 | 0-2 | .000 | 0-2 | .000 | 0 | 1 | 1 | 2.0 | 0 | 0 | 2 | 0 | 0 | 2 | 6.1 |
| Totals | | 0 | 387 | 59-145 | .407 | 32-89 | .360 | 38-48 | .792 | 22 | 40 | 62 | 2.0 | 53 | 15 | 11 | 8 | 9 | 188 | 6.1 |

Games played: 31 Minutes/game: 12.5 Points/game: 6.1 FG Pct: 40.7 3FG Pct: 36.0 FT Pct: 79.2 Rebounds/game: 2.0 Assists/game: 0.5 Turnovers/game: 0.4 Assist/turnover ratio: 1.4 Steals/game: 0.3 Blocks/game: 0.3





#20 Watkins, Brandon

| | | | | Total | | 3-Pointers | | Free throws | | Rebounds | | | | | | | | | | |
|------------------------|----------|----|-----|--------|-------|------------|------|-------------|-------|----------|-----|-----|-----|----|---|-----|-----|-----|-----|-----|
| Opponent | Date | gs | min | fg-fga | pct | 3fg-fga | pct | ft-fta | pct | off | def | tot | avg | pf | a | t/o | blk | stl | pts | avg |
| MOUNT ST. MARY'S | 11/11/16 | | 12 | 4-5 | .800 | 0-0 | .000 | 1-5 | .200 | 4 | 4 | 8 | 8.0 | 1 | 1 | 1 | 0 | 1 | 9 | 9.0 |
| MISSISSIPPI VALLEY STA | 11/14/16 | | 13 | 4-9 | .444 | 0-0 | .000 | 0-0 | .000 | 3 | 4 | 7 | 7.5 | 1 | 0 | 0 | 2 | 2 | 8 | 8.5 |
| vs Illinois | 11/24/16 | | 13 | 3-3 | 1.000 | 0-0 | .000 | 0-0 | .000 | 0 | 2 | 2 | 5.7 | 0 | 1 | 0 | 1 | 1 | 6 | 7.7 |
| vs Temple | 11/25/16 | | 22 | 2-4 | .500 | 0-0 | .000 | 0-1 | .000 | 1 | 2 | 3 | 5.0 | 0 | 0 | 1 | 0 | 1 | 4 | 6.8 |
| MANHATTAN | 11/28/16 | | 13 | 3-6 | .500 | 0-0 | .000 | 1-2 | .500 | 2 | 1 | 3 | 4.6 | 3 | 1 | 1 | 1 | 2 | 7 | 6.8 |
| at Virginia | 12/03/16 | | 19 | 3-4 | .750 | 0-0 | .000 | 0-0 | .000 | 0 | 3 | 3 | 4.3 | 2 | 0 | 0 | 0 | 2 | 6 | 6.7 |
| vs Western Carolina | 12/07/16 | | 9 | 2-3 | .667 | 0-0 | .000 | 0-0 | .000 | 0 | 3 | 3 | 4.1 | 1 | 1 | 0 | 1 | 0 | 4 | 6.3 |
| VMI | 12/10/16 | | 17 | 3-5 | .600 | 0-0 | .000 | 5-7 | .714 | 5 | 5 | 10 | 4.9 | 1 | 0 | 0 | 2 | 0 | 11 | 6.9 |
| UMKC | 12/17/16 | | 10 | 4-4 | 1.000 | 0-0 | .000 | 4-5 | .800 | 2 | 0 | 2 | 4.6 | 1 | 0 | 1 | 0 | 0 | 12 | 7.4 |
| RADFORD | 12/20/16 | | 11 | 3-4 | .750 | 0-0 | .000 | 1-3 | .333 | 2 | 3 | 5 | 4.6 | 3 | 0 | 1 | 1 | 1 | 7 | 7.4 |
| NORTHERN KENTUCKY | 12/23/16 | * | 19 | 3-6 | .500 | 0-0 | .000 | 2-5 | .400 | 0 | 5 | 5 | 4.6 | 3 | 0 | 1 | 3 | 0 | 8 | 7.5 |
| at Oklahoma State | 12/30/16 | * | 25 | 4-6 | .667 | 0-0 | .000 | 1-2 | .500 | 1 | 4 | 5 | 4.7 | 3 | 0 | 2 | 0 | 0 | 9 | 7.6 |
| at Texas Tech | 01/03/17 | * | 15 | 4-4 | 1.000 | 0-0 | .000 | 0-0 | .000 | 1 | 2 | 3 | 4.5 | 3 | 0 | 2 | 0 | 0 | 8 | 7.6 |
| TCU | 01/07/17 | * | 18 | 4-5 | .800 | 0-0 | .000 | 0-1 | .000 | 1 | 0 | 1 | 4.3 | 3 | 1 | 0 | 2 | 1 | 8 | 7.6 |
| BAYLOR | 01/10/17 | * | 12 | 5-6 | .833 | 0-0 | .000 | 1-2 | .500 | 2 | 2 | 4 | 4.3 | 4 | 0 | 0 | 0 | 0 | 11 | 7.9 |
| at Texas | 01/14/17 | * | 18 | 1-2 | .500 | 0-0 | .000 | 0-0 | .000 | 1 | 3 | 4 | 4.3 | 1 | 1 | 0 | 0 | 0 | 2 | 7.5 |
| OKLAHOMA | 01/18/17 | * | 21 | 2-6 | .333 | 0-0 | .000 | 1-2 | .500 | 2 | 4 | 6 | 4.4 | 1 | 2 | 0 | 1 | 0 | 5 | 7.4 |
| at Kansas State | 01/21/17 | * | 11 | 0-2 | .000 | 0-0 | .000 | 0-0 | .000 | 0 | 0 | 0 | 4.1 | 5 | 0 | 2 | 0 | 0 | 0 | 6.9 |
| KANSAS | 01/24/17 | | 10 | 0-3 | .000 | 0-0 | .000 | 0-0 | .000 | 2 | 1 | 3 | 4.1 | 1 | 0 | 1 | 0 | 0 | 0 | 6.6 |
| TEXAS A&M | 01/28/17 | | 13 | 3-4 | .750 | 0-0 | .000 | 1-1 | 1.000 | 0 | 1 | 1 | 3.9 | 0 | 0 | 1 | 1 | 0 | 7 | 6.6 |
| at Iowa State | 01/31/17 | | 2 | 0-0 | .000 | 0-0 | .000 | 0-0 | .000 | 0 | 0 | 0 | 3.7 | 0 | 0 | 0 | 0 | 0 | 0 | 6.3 |
| OKLAHOMA STATE | 02/04/17 | | 16 | 2-3 | .667 | 0-0 | .000 | 1-2 | .500 | 0 | 1 | 1 | 3.6 | 3 | 0 | 0 | 0 | 0 | 5 | 6.2 |
| at Oklahoma | 02/08/17 | | 7 | 1-3 | .333 | 0-0 | .000 | 0-0 | .000 | 0 | 2 | 2 | 3.5 | 0 | 0 | 0 | 0 | 0 | 2 | 6.0 |
| KANSAS STATE | 02/11/17 | | 9 | 2-3 | .667 | 0-0 | .000 | 0-0 | .000 | 2 | 1 | 3 | 3.5 | 2 | 0 | 0 | 0 | 0 | 4 | 6.0 |
| at Kansas | 02/13/17 | | 7 | 0-1 | .000 | 0-0 | .000 | 0-0 | .000 | 0 | 1 | 1 | 3.4 | 2 | 0 | 2 | 1 | 0 | 0 | 5.7 |
| TEXAS TECH | 02/18/17 | | 13 | 0-1 | .000 | 0-0 | .000 | 0-0 | .000 | 1 | 2 | 3 | 3.4 | 1 | 0 | 2 | 0 | 0 | 0 | 5.5 |
| TEXAS | 02/20/17 | | 11 | 0-1 | .000 | 0-0 | .000 | 1-2 | .500 | 1 | 0 | 1 | 3.3 | 2 | 0 | 0 | 0 | 0 | 1 | 5.3 |
| at TCU | 02/25/17 | | 5 | 0-0 | .000 | 0-0 | .000 | 2-2 | 1.000 | 0 | 0 | 0 | 3.2 | 3 | 0 | 0 | 0 | 1 | 2 | 5.2 |
| at Baylor | 02/27/17 | | 9 | 0-1 | .000 | 0-0 | .000 | 0-0 | .000 | 0 | 1 | 1 | 3.1 | 2 | 0 | 2 | 0 | 0 | 0 | 5.0 |
| IOWA STATE | 03/03/17 | * | 8 | 0-0 | .000 | 0-0 | .000 | 0-0 | .000 | 0 | 0 | 0 | 3.0 | 2 | 0 | 0 | 2 | 0 | 0 | 4.9 |
| Totals | | 9 | 388 | 62-104 | .596 | 0-0 | .000 | 22-42 | .524 | 33 | 57 | 90 | 3.0 | 54 | 8 | 20 | 18 | 12 | 146 | 4.9 |

Games played: 30 Minutes/game: 12.9 Points/game: 4.9 FG Pct: 59.6 FT Pct: 52.4 Rebounds/game: 3.0 Assists/game: 0.3 Turnovers/game: 0.7 Assist/turnover ratio: 0.4 Steals/game: 0.4 Blocks/game: 0.6





#21 Routt, Logan

| | | | | Total | | 3-Pointers | | Free throws | | Rebounds | | | | | | | | | | |
|------------------------|----------|----|-----|--------|-------|------------|------|-------------|-------|----------|-----|-----|-----|----|---|-----|-----|-----|-----|-----|
| Opponent | Date | gs | min | fg-fga | pct | 3fg-fga | pct | ft-fta | pct | off | def | tot | avg | pf | a | t/o | blk | stl | pts | avg |
| MISSISSIPPI VALLEY STA | 11/14/16 | | 3 | 0-0 | .000 | 0-0 | .000 | 0-0 | .000 | 0 | 0 | 0 | 0.0 | 2 | 0 | 0 | 0 | 0 | 0 | 0.0 |
| NEW HAMPSHIRE | 11/20/16 | | 4 | 1-1 | 1.000 | 0-0 | .000 | 0-0 | .000 | 1 | 1 | 2 | 1.0 | 2 | 0 | 0 | 1 | 0 | 2 | 1.0 |
| vs Illinois | 11/24/16 | | 3 | 0-0 | .000 | 0-0 | .000 | 0-0 | .000 | 0 | 0 | 0 | 0.7 | 0 | 0 | 1 | 0 | 0 | 0 | 0.7 |
| MANHATTAN | 11/28/16 | | 5 | 1-2 | .500 | 0-0 | .000 | 1-2 | .500 | 2 | 1 | 3 | 1.3 | 2 | 0 | 1 | 0 | 0 | 3 | 1.3 |
| vs Western Carolina | 12/07/16 | | 5 | 0-0 | .000 | 0-0 | .000 | 0-0 | .000 | 1 | 1 | 2 | 1.4 | 0 | 1 | 0 | 0 | 0 | 0 | 1.0 |
| VMI | 12/10/16 | | 1 | 0-0 | .000 | 0-0 | .000 | 0-0 | .000 | 0 | 0 | 0 | 1.2 | 0 | 0 | 0 | 0 | 0 | 0 | 0.8 |
| UMKC | 12/17/16 | | 3 | 1-1 | 1.000 | 0-0 | .000 | 2-2 | 1.000 | 3 | 0 | 3 | 1.4 | 0 | 0 | 0 | 2 | 0 | 4 | 1.3 |
| RADFORD | 12/20/16 | | 2 | 0-0 | .000 | 0-0 | .000 | 1-2 | .500 | 0 | 1 | 1 | 1.4 | 0 | 0 | 0 | 0 | 0 | 1 | 1.3 |
| NORTHERN KENTUCKY | 12/23/16 | | 2 | 0-0 | .000 | 0-0 | .000 | 0-0 | .000 | 0 | 0 | 0 | 1.2 | 0 | 0 | 0 | 0 | 0 | 0 | 1.1 |
| BAYLOR | 01/10/17 | | 1 | 0-0 | .000 | 0-0 | .000 | 0-0 | .000 | 0 | 0 | 0 | 1.1 | 0 | 0 | 0 | 0 | 0 | 0 | 1.0 |
| KANSAS STATE | 02/11/17 | | 2 | 1-1 | 1.000 | 0-0 | .000 | 0-0 | .000 | 1 | 0 | 1 | 1.1 | 0 | 0 | 0 | 0 | 0 | 2 | 1.1 |
| Totals | | 0 | 31 | 4-5 | .800 | 0-0 | .000 | 4-6 | .667 | 8 | 4 | 12 | 1.1 | 6 | 1 | 2 | 3 | 0 | 12 | 1.1 |

Games played: 11 Minutes/game: 2.8 Points/game: 1.1 FG Pct: 80.0 FT Pct: 66.7 Rebounds/game: 1.1 Assists/game: 0.1 Turnovers/game: 0.2 Assist/turnover ratio: 0.5 Blocks/game: 0.3





#23 Ahmad, Esa

| | | | | Total | | 3-Pointers | | Free throws | | Rebounds | | nds | - 1 | | | | | | | |
|------------------------|----------|----|-----|---------|-------|------------|-------|-------------|-------|----------|-----|-----|-----|----|----|-----|-----|-----|-----|------|
| Opponent | Date | gs | min | fg-fga | pct | 3fg-fga | pct | ft-fta | pct | off | def | tot | avg | pf | a | t/o | blk | stl | pts | avg |
| MOUNT ST. MARY'S | 11/11/16 | * | 21 | 4-10 | .400 | 0-0 | .000 | 0-0 | .000 | 1 | 2 | 3 | 3.0 | 1 | 2 | 1 | 0 | 0 | 8 | 8.0 |
| MISSISSIPPI VALLEY STA | 11/14/16 | * | 19 | 4-11 | .364 | 0-2 | .000 | 2-2 | 1.000 | 2 | 3 | 5 | 4.0 | 2 | 3 | 3 | 0 | 1 | 10 | 9.0 |
| NEW HAMPSHIRE | 11/20/16 | * | 25 | 4-8 | .500 | 1-4 | .250 | 5-7 | .714 | 3 | 5 | 8 | 5.3 | 1 | 2 | 1 | 0 | 2 | 14 | 10.7 |
| vs Illinois | 11/24/16 | * | 20 | 3-6 | .500 | 0-0 | .000 | 3-7 | .429 | 3 | 2 | 5 | 5.3 | 1 | 2 | 0 | 0 | 0 | 9 | 10.3 |
| vs Temple | 11/25/16 | * | 30 | 8-13 | .615 | 1-2 | .500 | 2-4 | .500 | 3 | 3 | 6 | 5.4 | 4 | 3 | 2 | 1 | 1 | 19 | 12.0 |
| MANHATTAN | 11/28/16 | * | 18 | 7-7 | 1.000 | 1-1 | 1.000 | 4-6 | .667 | 0 | 0 | 0 | 4.5 | 0 | 2 | 2 | 1 | 5 | 19 | 13.2 |
| at Virginia | 12/03/16 | * | 34 | 2-7 | .286 | 1-2 | .500 | 4-4 | 1.000 | 3 | 4 | 7 | 4.9 | 3 | 0 | 3 | 0 | 1 | 9 | 12.6 |
| vs Western Carolina | 12/07/16 | * | 19 | 4-9 | .444 | 0-0 | .000 | 6-8 | .750 | 6 | 2 | 8 | 5.3 | 1 | 3 | 1 | 1 | 1 | 14 | 12.8 |
| VMI | 12/10/16 | * | 19 | 3-11 | .273 | 1-2 | .500 | 5-8 | .625 | 3 | 4 | 7 | 5.4 | 2 | 1 | 1 | 0 | 1 | 12 | 12.7 |
| UMKC | 12/17/16 | * | 20 | 5-8 | .625 | 0-1 | .000 | 2-2 | 1.000 | 1 | 2 | 3 | 5.2 | 0 | 0 | 1 | 1 | 2 | 12 | 12.6 |
| RADFORD | 12/20/16 | * | 24 | 6-8 | .750 | 1-2 | .500 | 4-8 | .500 | 2 | 2 | 4 | 5.1 | 3 | 1 | 0 | 0 | 0 | 17 | 13.0 |
| NORTHERN KENTUCKY | 12/23/16 | * | 25 | 5-8 | .625 | 0-1 | .000 | 2-4 | .500 | 0 | 2 | 2 | 4.8 | 2 | 1 | 1 | 1 | 1 | 12 | 12.9 |
| at Oklahoma State | 12/30/16 | * | 20 | 3-3 | 1.000 | 0-0 | .000 | 3-4 | .750 | 0 | 4 | 4 | 4.8 | 3 | 0 | 1 | 2 | 2 | 9 | 12.6 |
| at Texas Tech | 01/03/17 | * | 30 | 5-7 | .714 | 1-1 | 1.000 | 2-5 | .400 | 3 | 3 | 6 | 4.9 | 4 | 1 | 1 | 1 | 2 | 13 | 12.6 |
| TCU | 01/07/17 | * | 29 | 7-11 | .636 | 0-0 | .000 | 2-2 | 1.000 | 2 | 3 | 5 | 4.9 | 3 | 2 | 2 | 0 | 2 | 16 | 12.9 |
| BAYLOR | 01/10/17 | * | 29 | 4-10 | .400 | 0-1 | .000 | 0-0 | .000 | 2 | 1 | 3 | 4.8 | 2 | 1 | 1 | 2 | 3 | 8 | 12.6 |
| at Texas | 01/14/17 | * | 15 | 0-2 | .000 | 0-0 | .000 | 4-6 | .667 | 4 | 1 | 5 | 4.8 | 2 | 0 | 5 | 0 | 1 | 4 | 12.1 |
| OKLAHOMA | 01/18/17 | * | 26 | 3-6 | .500 | 0-1 | .000 | 0-2 | .000 | 1 | 1 | 2 | 4.6 | 3 | 3 | 3 | 1 | 0 | 6 | 11.7 |
| at Kansas State | 01/21/17 | * | 21 | 1-6 | .167 | 0-0 | .000 | 1-1 | 1.000 | 1 | 1 | 2 | 4.5 | 3 | 2 | 2 | 1 | 0 | 3 | 11.3 |
| KANSAS | 01/24/17 | * | 32 | 10-17 | .588 | 0-1 | .000 | 7-9 | .778 | 2 | 3 | 5 | 4.5 | 1 | 2 | 0 | 0 | 1 | 27 | 12.1 |
| TEXAS A&M | 01/28/17 | * | 33 | 3-11 | .273 | 2-4 | .500 | 6-12 | .500 | 3 | 1 | 4 | 4.5 | 2 | 6 | 3 | 2 | 1 | 14 | 12.1 |
| at Iowa State | 01/31/17 | * | 29 | 5-10 | .500 | 1-2 | .500 | 3-3 | 1.000 | 2 | 3 | 5 | 4.5 | 1 | 1 | 3 | 0 | 1 | 14 | 12.2 |
| OKLAHOMA STATE | 02/04/17 | * | 14 | 0-3 | .000 | 0-2 | .000 | 0-0 | .000 | 0 | 0 | 0 | 4.3 | 1 | 1 | 2 | 1 | 0 | 0 | 11.7 |
| at Oklahoma | 02/08/17 | * | 27 | 2-6 | .333 | 1-1 | 1.000 | 4-6 | .667 | 0 | 3 | 3 | 4.3 | 1 | 1 | 2 | 2 | 1 | 9 | 11.6 |
| KANSAS STATE | 02/11/17 | * | 19 | 5-6 | .833 | 0-0 | .000 | 1-1 | 1.000 | 0 | 1 | 1 | 4.1 | 3 | 3 | 3 | 1 | 0 | 11 | 11.6 |
| at Kansas | 02/13/17 | * | 32 | 6-11 | .545 | 1-2 | .500 | 7-7 | 1.000 | 2 | 5 | 7 | 4.2 | 5 | 1 | 3 | 0 | 0 | 20 | 11.9 |
| TEXAS TECH | 02/18/17 | * | 20 | 2-9 | .222 | 0-1 | .000 | 2-2 | 1.000 | 0 | 2 | 2 | 4.1 | 2 | 1 | 3 | 0 | 0 | 6 | 11.7 |
| IOWA STATE | 03/03/17 | | 11 | 1-6 | .167 | 0-0 | .000 | 3-4 | .750 | 2 | 1 | 3 | 4.1 | 3 | 1 | 1 | 0 | 0 | 5 | 11.4 |
| Totals | | 27 | 661 | 112-230 | .487 | 12-33 | .364 | 84-124 | .677 | 51 | 64 | 115 | 4.1 | 59 | 46 | 51 | 18 | 29 | 320 | 11.4 |

Games played: 28 Minutes/game: 23.6 Points/game: 11.4 FG Pct: 48.7 3FG Pct: 36.4 FT Pct: 67.7 Rebounds/game: 4.1 Assists/game: 1.6 Turnovers/game: 1.8 Assist/turnover ratio: 0.9 Steals/game: 1.0 Blocks/game: 0.6





#25 Bender, Maciej

| | | | | Tota | al | 3-Pointers | | Free throws | | Rebounds | | | | | | | | | | |
|------------------------|----------|----|-----|--------|-------|------------|-------|-------------|------|----------|-----|-----|-----|----|---|-----|-----|-----|-----|-----|
| Opponent | Date | gs | min | fg-fga | pct | 3fg-fga | pct | ft-fta | pct | off | def | tot | avg | pf | a | t/o | blk | stl | pts | avg |
| MOUNT ST. MARY'S | 11/11/16 | | 9 | 0-1 | .000 | 0-1 | .000 | 0-0 | .000 | 1 | 0 | 1 | 1.0 | 0 | 0 | 1 | 1 | 1 | 0 | 0.0 |
| MISSISSIPPI VALLEY STA | 11/14/16 | | 10 | 3-4 | .750 | 1-1 | 1.000 | 2-4 | .500 | 1 | 0 | 1 | 1.0 | 2 | 1 | 0 | 0 | 0 | 9 | 4.5 |
| NEW HAMPSHIRE | 11/20/16 | | 10 | 1-1 | 1.000 | 0-0 | .000 | 1-2 | .500 | 0 | 1 | 1 | 1.0 | 4 | 0 | 1 | 1 | 0 | 3 | 4.0 |
| vs Illinois | 11/24/16 | | 8 | 2-4 | .500 | 0-0 | .000 | 0-0 | .000 | 3 | 1 | 4 | 1.8 | 0 | 0 | 0 | 0 | 0 | 4 | 4.0 |
| MANHATTAN | 11/28/16 | | 11 | 2-5 | .400 | 0-0 | .000 | 0-0 | .000 | 1 | 0 | 1 | 1.6 | 1 | 2 | 0 | 0 | 0 | 4 | 4.0 |
| vs Western Carolina | 12/07/16 | | 9 | 1-1 | 1.000 | 0-0 | .000 | 3-4 | .750 | 0 | 1 | 1 | 1.5 | 0 | 1 | 1 | 0 | 0 | 5 | 4.2 |
| VMI | 12/10/16 | | 4 | 0-0 | .000 | 0-0 | .000 | 1-2 | .500 | 0 | 1 | 1 | 1.4 | 1 | 0 | 0 | 0 | 0 | 1 | 3.7 |
| UMKC | 12/17/16 | | 5 | 0-2 | .000 | 0-1 | .000 | 0-0 | .000 | 0 | 4 | 4 | 1.8 | 0 | 0 | 0 | 0 | 0 | 0 | 3.3 |
| RADFORD | 12/20/16 | | 12 | 1-4 | .250 | 0-1 | .000 | 1-2 | .500 | 2 | 2 | 4 | 2.0 | 1 | 0 | 0 | 2 | 0 | 3 | 3.2 |
| NORTHERN KENTUCKY | 12/23/16 | | 3 | 0-0 | .000 | 0-0 | .000 | 1-2 | .500 | 0 | 1 | 1 | 1.9 | 0 | 0 | 0 | 0 | 0 | 1 | 3.0 |
| BAYLOR | 01/10/17 | | 4 | 0-1 | .000 | 0-0 | .000 | 0-0 | .000 | 0 | 0 | 0 | 1.7 | 0 | 0 | 1 | 0 | 0 | 0 | 2.7 |
| at Texas | 01/14/17 | | 3 | 1-2 | .500 | 0-0 | .000 | 0-0 | .000 | 0 | 0 | 0 | 1.6 | 0 | 0 | 0 | 0 | 0 | 2 | 2.7 |
| OKLAHOMA | 01/18/17 | | 5 | 1-3 | .333 | 0-1 | .000 | 0-0 | .000 | 0 | 0 | 0 | 1.5 | 0 | 0 | 0 | 1 | 1 | 2 | 2.6 |
| KANSAS | 01/24/17 | | 2 | 0-0 | .000 | 0-0 | .000 | 0-0 | .000 | 0 | 0 | 0 | 1.4 | 1 | 0 | 0 | 0 | 0 | 0 | 2.4 |
| TEXAS A&M | 01/28/17 | | 2 | 0-1 | .000 | 0-0 | .000 | 0-0 | .000 | 1 | 0 | 1 | 1.3 | 0 | 0 | 0 | 0 | 0 | 0 | 2.3 |
| at Oklahoma | 02/08/17 | | 5 | 0-0 | .000 | 0-0 | .000 | 0-0 | .000 | 0 | 0 | 0 | 1.3 | 2 | 0 | 0 | 0 | 0 | 0 | 2.1 |
| KANSAS STATE | 02/11/17 | | 4 | 0-0 | .000 | 0-0 | .000 | 0-0 | .000 | 0 | 1 | 1 | 1.2 | 1 | 0 | 0 | 0 | 0 | 0 | 2.0 |
| TEXAS | 02/20/17 | | 10 | 0-4 | .000 | 0-1 | .000 | 0-0 | .000 | 2 | 2 | 4 | 1.4 | 0 | 3 | 0 | 1 | 0 | 0 | 1.9 |
| at TCU | 02/25/17 | | 7 | 0-2 | .000 | 0-0 | .000 | 0-0 | .000 | 1 | 0 | 1 | 1.4 | 1 | 0 | 0 | 2 | 0 | 0 | 1.8 |
| at Baylor | 02/27/17 | | 17 | 1-3 | .333 | 0-0 | .000 | 0-0 | .000 | 1 | 0 | 1 | 1.4 | 1 | 1 | 0 | 2 | 0 | 2 | 1.8 |
| Totals | | 0 | 140 | 13-38 | .342 | 1-6 | .167 | 9-16 | .563 | 13 | 14 | 27 | 1.4 | 15 | 8 | 4 | 10 | 2 | 36 | 1.8 |

Games played: 20 Minutes/game: 7.0 Points/game: 1.8 FG Pct: 34.2 3FG Pct: 16.7 FT Pct: 56.3 Rebounds/game: 1.4 Assists/game: 0.4 Turnovers/game: 0.2 Assist/turnover ratio: 2.0 Steals/game: 0.1 Blocks/game: 0.5





#45 Macon, Elijah

| | | | | Tota | Total | | 3-Pointers | | rows | Rebounds | | nds | - 1 | | | | | | | |
|------------------------|----------|----|-----|--------|-------|---------|------------|--------|-------|----------|-----|-----|-----|----|----|-----|-----|-----|-----|-----|
| Opponent | Date | gs | min | fg-fga | pct | 3fg-fga | pct | ft-fta | pct | off | def | tot | avg | pf | a | t/o | blk | stl | pts | avg |
| MOUNT ST. MARY'S | 11/11/16 | * | 17 | 2-3 | .667 | 0-0 | .000 | 1-4 | .250 | 1 | 2 | 3 | 3.0 | 1 | 1 | 1 | 3 | 1 | 5 | 5.0 |
| MISSISSIPPI VALLEY STA | 11/14/16 | * | 11 | 2-3 | .667 | 0-0 | .000 | 2-2 | 1.000 | 1 | 0 | 1 | 2.0 | 3 | 1 | 1 | 0 | 0 | 6 | 5.5 |
| vs Illinois | 11/24/16 | * | 12 | 3-4 | .750 | 0-0 | .000 | 3-3 | 1.000 | 4 | 2 | 6 | 3.3 | 0 | 0 | 0 | 0 | 0 | 9 | 6.7 |
| vs Temple | 11/25/16 | * | 12 | 1-3 | .333 | 0-0 | .000 | 2-2 | 1.000 | 0 | 3 | 3 | 3.3 | 0 | 1 | 1 | 0 | 1 | 4 | 6.0 |
| MANHATTAN | 11/28/16 | * | 6 | 1-1 | 1.000 | 0-0 | .000 | 1-2 | .500 | 0 | 0 | 0 | 2.6 | 3 | 1 | 0 | 0 | 1 | 3 | 5.4 |
| at Virginia | 12/03/16 | * | 15 | 1-2 | .500 | 0-0 | .000 | 0-0 | .000 | 1 | 0 | 1 | 2.3 | 1 | 0 | 0 | 0 | 0 | 2 | 4.8 |
| vs Western Carolina | 12/07/16 | * | 13 | 3-4 | .750 | 0-0 | .000 | 3-5 | .600 | 1 | 2 | 3 | 2.4 | 1 | 0 | 1 | 0 | 0 | 9 | 5.4 |
| VMI | 12/10/16 | * | 17 | 3-6 | .500 | 0-0 | .000 | 2-4 | .500 | 3 | 3 | 6 | 2.9 | 2 | 1 | 1 | 0 | 0 | 8 | 5.8 |
| UMKC | 12/17/16 | * | 15 | 3-6 | .500 | 0-0 | .000 | 2-5 | .400 | 4 | 3 | 7 | 3.3 | 0 | 0 | 0 | 0 | 0 | 8 | 6.0 |
| RADFORD | 12/20/16 | * | 11 | 1-7 | .143 | 0-0 | .000 | 0-0 | .000 | 1 | 0 | 1 | 3.1 | 3 | 0 | 0 | 0 | 1 | 2 | 5.6 |
| NORTHERN KENTUCKY | 12/23/16 | | 11 | 1-2 | .500 | 0-0 | .000 | 1-2 | .500 | 0 | 4 | 4 | 3.2 | 3 | 0 | 2 | 0 | 0 | 3 | 5.4 |
| at Texas Tech | 01/03/17 | | 4 | 0-0 | .000 | 0-0 | .000 | 0-0 | .000 | 0 | 1 | 1 | 3.0 | 1 | 1 | 3 | 0 | 0 | 0 | 4.9 |
| TCU | 01/07/17 | | 7 | 0-0 | .000 | 0-0 | .000 | 0-0 | .000 | 0 | 0 | 0 | 2.8 | 2 | 0 | 1 | 0 | 0 | 0 | 4.5 |
| BAYLOR | 01/10/17 | | 16 | 3-5 | .600 | 0-0 | .000 | 0-1 | .000 | 1 | 3 | 4 | 2.9 | 1 | 1 | 0 | 0 | 0 | 6 | 4.6 |
| at Texas | 01/14/17 | | 11 | 0-0 | .000 | 0-0 | .000 | 0-0 | .000 | 0 | 0 | 0 | 2.7 | 1 | 0 | 1 | 2 | 1 | 0 | 4.3 |
| OKLAHOMA | 01/18/17 | | 19 | 5-7 | .714 | 0-0 | .000 | 3-4 | .750 | 2 | 2 | 4 | 2.8 | 2 | 0 | 0 | 1 | 0 | 13 | 4.9 |
| at Kansas State | 01/21/17 | | 9 | 0-1 | .000 | 0-0 | .000 | 2-2 | 1.000 | 2 | 1 | 3 | 2.8 | 5 | 0 | 2 | 1 | 0 | 2 | 4.7 |
| KANSAS | 01/24/17 | * | 11 | 2-2 | 1.000 | 0-0 | .000 | 3-4 | .750 | 2 | 3 | 5 | 2.9 | 4 | 1 | 2 | 1 | 0 | 7 | 4.8 |
| TEXAS A&M | 01/28/17 | * | 14 | 2-4 | .500 | 0-0 | .000 | 0-2 | .000 | 0 | 4 | 4 | 2.9 | 1 | 2 | 1 | 0 | 0 | 4 | 4.8 |
| at Iowa State | 01/31/17 | * | 7 | 0-2 | .000 | 0-0 | .000 | 0-0 | .000 | 0 | 1 | 1 | 2.9 | 2 | 0 | 0 | 0 | 0 | 0 | 4.6 |
| OKLAHOMA STATE | 02/04/17 | * | 20 | 2-2 | 1.000 | 0-0 | .000 | 2-2 | 1.000 | 1 | 4 | 5 | 3.0 | 4 | 0 | 0 | 0 | 0 | 6 | 4.6 |
| at Oklahoma | 02/08/17 | * | 14 | 2-4 | .500 | 0-0 | .000 | 0-0 | .000 | 1 | 2 | 3 | 3.0 | 2 | 0 | 1 | 0 | 0 | 4 | 4.6 |
| KANSAS STATE | 02/11/17 | * | 16 | 3-4 | .750 | 0-0 | .000 | 2-2 | 1.000 | 1 | 2 | 3 | 3.0 | 4 | 0 | 1 | 0 | 0 | 8 | 4.7 |
| at Kansas | 02/13/17 | * | 21 | 4-5 | .800 | 0-0 | .000 | 0-0 | .000 | 2 | 6 | 8 | 3.2 | 3 | 0 | 4 | 1 | 0 | 8 | 4.9 |
| TEXAS TECH | 02/18/17 | * | 33 | 7-8 | .875 | 0-0 | .000 | 3-4 | .750 | 4 | 8 | 12 | 3.5 | 1 | 1 | 2 | 0 | 0 | 17 | 5.4 |
| TEXAS | 02/20/17 | * | 14 | 4-4 | 1.000 | 0-0 | .000 | 2-2 | 1.000 | 1 | 1 | 2 | 3.5 | 4 | 0 | 0 | 0 | 0 | 10 | 5.5 |
| at TCU | 02/25/17 | * | 20 | 4-10 | .400 | 0-0 | .000 | 0-1 | .000 | 5 | 0 | 5 | 3.5 | 3 | 2 | 0 | 1 | 0 | 8 | 5.6 |
| at Baylor | 02/27/17 | * | 23 | 5-8 | .625 | 0-0 | .000 | 1-5 | .200 | 1 | 3 | 4 | 3.5 | 3 | 1 | 0 | 0 | 1 | 11 | 5.8 |
| IOWÁ STATE | 03/03/17 | | 21 | 4-7 | .571 | 0-0 | .000 | 2-2 | 1.000 | 2 | 3 | 5 | 3.6 | 4 | 0 | 1 | 1 | 1 | 10 | 6.0 |
| Totals | | 21 | 420 | 68-114 | .596 | 0-0 | .000 | 37-60 | .617 | 41 | 63 | 104 | 3.6 | 64 | 14 | 26 | 11 | 7 | 173 | 6.0 |

Games played: 29 Minutes/game: 14.5 Points/game: 6.0 FG Pct: 59.6 FT Pct: 61.7 Rebounds/game: 3.6 Assists/game: 0.5 Turnovers/game: 0.9 Assist/turnover ratio: 0.5 Steals/game: 0.2 Blocks/game: 0.4





#50 Konate, Sagaba

| | | | | Tota | I 3-Pointers | | Free throws | | Rebounds | | | - 1 | | | | | | | | |
|------------------------|----------|----|-----|--------|--------------|---------|-------------|--------|----------|-----|-----|-----|-----|----|---|-----|-----|-----|-----|------|
| Opponent | Date | gs | min | fg-fga | pct | 3fg-fga | pct | ft-fta | pct | off | def | tot | avg | pf | a | t/o | blk | stl | pts | avg |
| MOUNT ST. MARY'S | 11/11/16 | | 12 | 3-5 | .600 | 0-0 | .000 | 5-6 | .833 | 2 | 4 | 6 | 6.0 | 2 | 0 | 1 | 2 | 0 | 11 | 11.0 |
| MISSISSIPPI VALLEY STA | | | 19 | 4-8 | .500 | 0-0 | .000 | 0-0 | .000 | 2 | 3 | 5 | 5.5 | 0 | 2 | 3 | 3 | 1 | 8 | 9.5 |
| NEW HAMPSHIRE | 11/20/16 | * | 16 | 1-2 | .500 | 0-0 | .000 | 0-2 | .000 | 1 | 1 | 2 | 4.3 | 2 | 0 | 0 | 1 | 3 | 2 | 7.0 |
| vs Illinois | 11/24/16 | | 9 | 2-6 | .333 | 0-0 | .000 | 1-4 | .250 | 4 | 0 | 4 | 4.3 | 1 | 0 | 1 | 1 | 0 | 5 | 6.5 |
| vs Temple | 11/25/16 | | 3 | 0-0 | .000 | 0-0 | .000 | 0-0 | .000 | 0 | 0 | 0 | 3.4 | 2 | 0 | 1 | 0 | 0 | 0 | 5.2 |
| MANHATTAN | 11/28/16 | | 13 | 3-8 | .375 | 0-0 | .000 | 1-2 | .500 | 1 | 3 | 4 | 3.5 | 4 | 0 | 1 | 2 | 0 | 7 | 5.5 |
| at Virginia | 12/03/16 | | 1 | 0-0 | .000 | 0-0 | .000 | 0-0 | .000 | 0 | 1 | 1 | 3.1 | 1 | 0 | 0 | 0 | 0 | 0 | 4.7 |
| vs Western Carolina | 12/07/16 | | 13 | 2-5 | .400 | 0-0 | .000 | 1-2 | .500 | 0 | 4 | 4 | 3.3 | 0 | 0 | 1 | 4 | 2 | 5 | 4.8 |
| VMI | 12/10/16 | | 6 | 1-2 | .500 | 0-0 | .000 | 0-1 | .000 | 1 | 1 | 2 | 3.1 | 1 | 0 | 2 | 2 | 0 | 2 | 4.4 |
| UMKC | 12/17/16 | | 6 | 1-1 | 1.000 | 0-0 | .000 | 2-2 | 1.000 | 0 | 1 | 1 | 2.9 | 2 | 2 | 0 | 0 | 0 | 4 | 4.4 |
| RADFORD | 12/20/16 | | 8 | 1-2 | .500 | 0-0 | .000 | 1-2 | .500 | 0 | 0 | 0 | 2.6 | 1 | 0 | 1 | 1 | 0 | 3 | 4.3 |
| NORTHERN KENTUCKY | 12/23/16 | | 8 | 3-3 | 1.000 | 0-0 | .000 | 0-0 | .000 | 1 | 1 | 2 | 2.6 | 2 | 0 | 0 | 4 | 0 | 6 | 4.4 |
| at Oklahoma State | 12/30/16 | | 13 | 5-6 | .833 | 0-0 | .000 | 2-2 | 1.000 | 2 | 1 | 3 | 2.6 | 3 | 0 | 1 | 0 | 1 | 12 | 5.0 |
| at Texas Tech | 01/03/17 | | 11 | 3-4 | .750 | 0-0 | .000 | 0-1 | .000 | 1 | 3 | 4 | 2.7 | 2 | 0 | 0 | 0 | 0 | 6 | 5.1 |
| TCU | 01/07/17 | | 15 | 5-7 | .714 | 0-0 | .000 | 3-4 | .750 | 6 | 2 | 8 | 3.1 | 0 | 1 | 1 | 3 | 0 | 13 | 5.6 |
| BAYLOR | 01/10/17 | | 11 | 0-2 | .000 | 0-0 | .000 | 0-0 | .000 | 0 | 2 | 2 | 3.0 | 2 | 1 | 1 | 2 | 1 | 0 | 5.3 |
| at Texas | 01/14/17 | | 14 | 1-2 | .500 | 0-0 | .000 | 1-2 | .500 | 0 | 1 | 1 | 2.9 | 4 | 0 | 2 | 1 | 0 | 3 | 5.1 |
| OKLAHOMA | 01/18/17 | | 5 | 0-1 | .000 | 0-0 | .000 | 0-0 | .000 | 0 | 0 | 0 | 2.7 | 3 | 0 | 0 | 1 | 0 | 0 | 4.8 |
| at Kansas State | 01/21/17 | | 19 | 2-4 | .500 | 0-0 | .000 | 0-0 | .000 | 1 | 3 | 4 | 2.8 | 4 | 0 | 4 | 0 | 0 | 4 | 4.8 |
| KANSAS | 01/24/17 | | 20 | 3-5 | .600 | 0-0 | .000 | 2-2 | 1.000 | 2 | 2 | 4 | 2.9 | 2 | 0 | 1 | 2 | 0 | 8 | 5.0 |
| TEXAS A&M | 01/28/17 | | 15 | 2-2 | 1.000 | 0-0 | .000 | 0-0 | .000 | 3 | 1 | 4 | 2.9 | 3 | 0 | 0 | 1 | 0 | 4 | 4.9 |
| at Iowa State | 01/31/17 | | 13 | 2-3 | .667 | 0-0 | .000 | 0-0 | .000 | 1 | 3 | 4 | 3.0 | 1 | 1 | 0 | 2 | 0 | 4 | 4.9 |
| OKLAHOMA STATE | 02/04/17 | | 4 | 1-1 | 1.000 | 0-0 | .000 | 0-0 | .000 | 0 | 0 | 0 | 2.8 | 3 | 0 | 0 | 0 | 0 | 2 | 4.7 |
| at Oklahoma | 02/08/17 | | 20 | 0-1 | .000 | 0-0 | .000 | 2-2 | 1.000 | 3 | 1 | 4 | 2.9 | 1 | 1 | 2 | 5 | 1 | 2 | 4.6 |
| KANSAS STATE | 02/11/17 | | 13 | 2-3 | .667 | 0-0 | .000 | 2-2 | 1.000 | 2 | 2 | 4 | 2.9 | 3 | 1 | 1 | 1 | 0 | 6 | 4.7 |
| at Kansas | 02/13/17 | | 13 | 1-4 | .250 | 0-0 | .000 | 0-1 | .000 | 2 | 2 | 4 | 3.0 | 2 | 0 | 0 | 1 | 0 | 2 | 4.6 |
| TEXAS TECH | 02/18/17 | | 3 | 1-2 | .500 | 0-0 | .000 | 2-2 | 1.000 | 2 | 0 | 2 | 2.9 | 2 | 0 | 0 | 0 | 1 | 4 | 4.6 |
| TEXAS | 02/20/17 | | 15 | 4-4 | 1.000 | 0-0 | .000 | 0-0 | .000 | 1 | 0 | 1 | 2.9 | 3 | 0 | 1 | 1 | 1 | 8 | 4.7 |
| at TCU | 02/25/17 | | 12 | 2-2 | 1.000 | 0-0 | .000 | 0-1 | .000 | 2 | 0 | 2 | 2.8 | 1 | 0 | 1 | 1 | 0 | 4 | 4.7 |
| at Baylor | 02/27/17 | | 7 | 0-1 | .000 | 0-0 | .000 | 0-0 | .000 | 0 | 2 | 2 | 2.8 | 3 | 0 | 0 | 0 | 0 | 0 | 4.5 |
| IOWÁ STATE | 03/03/17 | | 11 | 1-2 | .500 | 0-0 | .000 | 2-2 | 1.000 | 2 | 3 | 5 | 2.9 | 2 | 0 | 0 | 3 | 1 | 4 | 4.5 |
| Totals | | 1 | 348 | 56-98 | .571 | 0-0 | .000 | 27-42 | .643 | 42 | 47 | 89 | 2.9 | 62 | 9 | 26 | 44 | 12 | 139 | 4.5 |

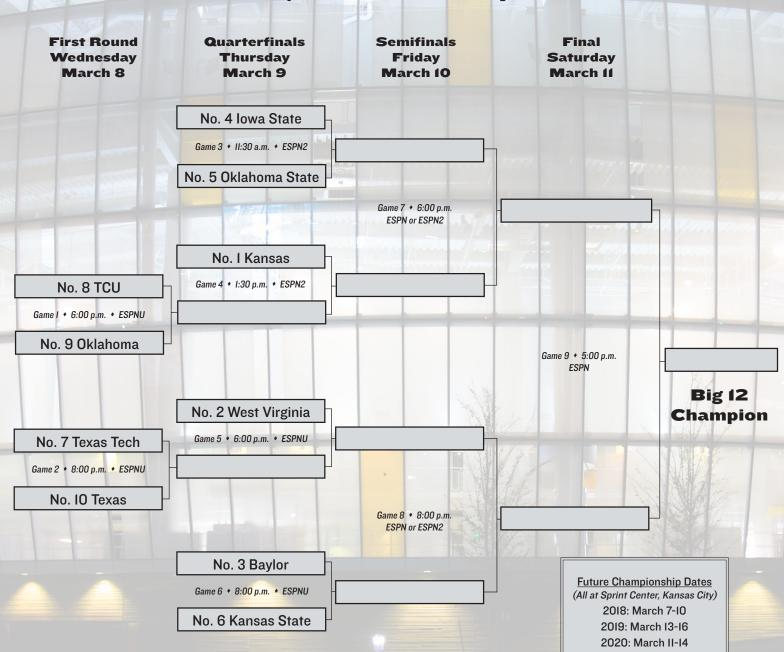
Games played: 31 Minutes/game: 11.2 Points/game: 4.5 FG Pct: 57.1 FT Pct: 64.3 Rebounds/game: 2.9 Assists/game: 0.3 Turnovers/game: 0.8 Assist/turnover ratio: 0.3 Steals/game: 0.4 Blocks/game: 1.4





2017 PHILLIPS 66 BIG 12 MEN'S BASKETBALL CHAMPIONSHIP

Sprint Center * Kansas City



#BIG12MBB BIG12SPORTS.COM @BIG12CONFERENCE

All times Central. Times/network lineups are subject to change Second game of each session begins 30 minutes after the conclusion of the first game All games also available via WatchESPN