

# BASKETBALL

WVU ATHLETIC COMMUNICATIONS PO Box 877 | Morgantown, WV 26507-0877 304.293.2821

Bucknell

Bison (26-8)

VVVVUSPORTS.com

## 2016-17 Schedule/Results

| Date | Opponent                 | Television  | Time/Results     |
|------|--------------------------|-------------|------------------|
| NII  | Mount St. Mary's         | ROOT SPORTS | W/87-59          |
| N14  | Mississippi Valley State | ROOT SPORTS | W/107-66         |
| N20  | New Hampshire &          | ROOT SPORTS | W/100-41         |
| N24  | vs. Illinois ^           | ESPNU       | W/89-57          |
| N25  | vs. Temple ^             | ESPN2       | L/77-81          |
| N28  | Manhattan &              | ROOT SPORTS | W/108-61         |
| D3   | at Virginia              | ESPNU       | W/66-57          |
| D7   | vs. Western Carolina #   | ROOT SPORTS | W/90-37          |
| D10  | VMI                      | ROOT SPORTS | W/90-55          |
| D17  | UMKC                     | ROOT SPORTS | W/112-67         |
| D20  | Radford                  | Nextar      | W/84-57          |
| D23  | Northern Kentucky        | ROOT SPORTS | W/92-61          |
| D30  | at Oklahoma State *      | ESPN2       | W/92-75          |
| J3   | at Texas Tech *          | ESPNEWS     | L/76-77 OT       |
| J7   | TCU *                    | ESPNU       | W/82-70          |
| J10  | Baylor *                 | ESPN2       | W/89-68          |
| J14  | at Texas *               | ESPN2       | W/74-72          |
| J18  | Oklahoma *               | ESPN2       | L/87-89 OT       |
| J21  | at Kansas State *        | ESPN2       | L/75-79          |
| J24  | Kansas *                 | ESPN        | W/85-69          |
| J28  | Texas A&M \$             | ESPN        | W/81-77          |
| J31  | at Iowa State *          | ESPN2       | W/85-72          |
| F4   | Oklahoma State *         | ESPNU       | L/ <b>75</b> -82 |
| F8   | at Oklahoma *            | ESPN2       | W/61-50          |
| FII  | Kansas State *           | ESPN        | W/85-66          |
| F13  | at Kansas *              | ESPN        | L/80-84 OT       |
| F18  | Texas Tech *             | ESPN2       | W/83-74 20T      |
| F20  | Texas *                  | ESPN        | W/77-62          |
| F25  | at TCU *                 | ESPN        | W/61-60          |
| F27  | at Baylor *              | ESPNU       | L/62-71          |
| M3   | Iowa State *             | ESPN2       | W/87-76          |
| M9   | vs. Texas !              | ESPNU       | W/63-53          |
| MIO  | vs. Kansas State!        | ESPN2       | W/51-50          |
| MII  | vs. Iowa State !         | ESPN        | L/74-80          |
| M16  | vs. Bucknell %           | CBS         | 2:45 p.m.        |
|      |                          |             |                  |

- & NIT Season Tip-Off, Morgantown, W.Va. ^NIT Season Tip-Off, Bardays Center, Brooklyn, N.Y.
- # Charleston, W.Va.
- s SEC/Big Challenge
- \* Big 12 Conference game
- ! Phillips 66 Big 12 Championship, Kansas City, Mo. % NCAA Championship, Buffalo, N.Y.

#### **WVU Athletic Communications**

Asst. Athletic Director/Communications......Bryan Messerly ..bryan.messerly@mail.wvu.edu















## Game 35 - Bucknell

DATE: Thursday, March 16, 2017 LOCATION: KeyBank Center (19,200) in Buffalo, New York

> TIPOFF: 2:45 p.m. ET SERIES: West Virginia leads 8-0

TV: CBS (Verne Lundquist, Jim Spanarkel and Allie LaForce) RADIO: Mountaineer Sports Network from IMG (Tony Caridi & Jay Jacobs)

OFFICIALS: Announced on game day



No. 11/11 West Virginia Mountaineers (26-8)

## 2017 NCAA Men's Basketball Championship First Round

- West Virginia is making its 28th appearance in the NCAA Championship, dating back to 1955.
- WVU is 2-0 in NCAA Tournament play in Buffalo (2010). WVU then went to Syracuse and advanced to the Final Four.
- For the second year in a row, WVU finished second in the Big 12 Conference regular season and postseason tourney.
- This is WVU's eighth NCAA appearance in the last 10 years and 10th appearance in the last 13 seasons.
- WVU has reached the Sweet 16 in six of its last 10 NCAA appearances (2015, 2010, 2008, 2006, 2005 and 1998).
- West Virginia is 21-11 in postseason games (9 NCAA and 3 NIT) in its last 12 appearances.
- WVU has made 13 postseason appearances in the last 14 years, including the NCAA Final Four in 2010.
- WVU's 26 wins for the second year in a row tie for the fifth-most victories in a single season. The most are 31 in 2010.
- Jevon Carter was named the Big 12 Defensive Player of the Year, while Tarik Phillip was named the Big 12 Sixth Man of
- the Year. Carter was named to the All-Big 12 Second team, while Nathan Adrian was named to the All-Big 12 Third Team. Carter and Adrian were named to the All-Big 12 Defensive Team. Carter is just the third player in Big 12 history to earn three selections on the All-Big 12 Defensive Team.
- WVU's 24 regular season wins match the school record for regular season wins (2016, 2010, 1989 and 1982 teams).
- WVU has won at least 25 games for the third season in a row. Bob Huggins now has 17 seasons of 25 wins or more.
- WVU is 35-23 in March under Bob Huggins, and WVU is 50-30 in its last 80 games in the month of March.
- Bob Huggins became the 10th NCAA Division I head coach to win 800 games on Dec. 17 against UMKC.
- Bob Huggins is in eighth place all-time on the NCAA Division I winningest coaches list. His record now stands at 817-329. Huggins trails Jim Phelan by 13 wins for seventh place all-time.
- Huggins is the third-winningest active Division I coach behind Mike Krzyzewski and Jim Boeheim.
- On March 3, Huggins was named one of 10 semifinalists for the Naismith Coach of the Year.
- WVU did not lose a regular season game this season by double digits for the first time since the 1961 season.
- WVU has had back-to-back seasons of single-digit season losses. The last time that happened was in 1982-83.
- WVU is 36-18 in the Big 12 regular season in the last three seasons. WVU is 77-27 overall since the beginning of 2014-15.
- West Virginia is 158-36 in its last 194 games against unranked teams, including 82 of its last 93 at the WVU Coliseum.
- Bob Huggins has wins over 38 ranked teams at WVU, including 14 wins over Top 10 teams and three over No. 1.
- WVU became the first team since Indiana in 2011-12 to beat No. 1 and No. 2 in the same season.
- WVU is the fourth team in AP history to beat an AP No. 1 and AP No. 2 by least 15 points each in a single season.
- WVU's 21-point win over No. 1 Baylor was the eighth-largest margin victory ever against a No. 1-ranked AP team.
- WVU is 7-4 in its last 11 games vs. AP Top 25 teams, with two wins over No. 1, one vs. No. 2 and two wins over No. 6.
- Jevon Carter became West Virginia's 51st 1,000-point scorer on Feb. 27. He now ranks 45th all-time with 1,062 points.
- WVU leads the country in turnover margin (8.2), turnovers forced (20.4) and steals (10.4). WVU ranks third in scoring margin (15.6), fifth in offensive rebounds (14.3), 16th in assists (16.7) and 21st in scoring offense (82.0).
- Baylor's 29 turnovers were the most forced by WVU in a league game in 24 years (30 vs. St. Bonaventure in 1992).
- The Mountaineers are forcing their opponents to turn it over on 27.5 percent of their possessions, tops in the country.
- WVU has nearly forced more turnovers (695) than its opponents have made field goals (759).
- WVU has attempted 362 more shots than its opponents this season -- 2,153 to 1,791.
- The Mountaineers have been ranked 78 weeks in the AP poll under Bob Huggins, including 31 weeks in the AP Top 10. Huggins has had WVU ranked more weeks than any other coach in school history.
- Dating back to last year, WVU has been ranked for 34 consecutive weeks in the AP poll and 51 of the last 54 weeks in the AP rankings. WVU has been ranked 54 consecutive weeks in the USA Today Coaches poll.
- This is WVU's second longest streak of ranked weeks in the AP poll, behind 56 weeks from March 1956 to March 1960.
- The Mountaineers have won 60 of their last 61 games when holding opponents to 69 points or less.
- WVU is 181-30 under Huggins when holding opponents to 69 points or less. WVU has won 70 of its last 72 and 126 of its last 137 games when holding opponents under 69 points.
- West Virginia has allowed its opponent to shoot 50 percent or better only 58 times under Bob Huggins (345 games).
- West Virginia is 60-4 under Bob Huggins when shooting 50 percent or better from the field.
- West Virginia is 176-32 under Bob Huggins when leading at halftime.
- West Virginia is 184-19 under Bob Huggins when leading by 10 or more points in a game.
- West Virginia is 156-11 under Bob Huggins when posting a higher shooting percentage than its opponent.
- The Mountaineers are 167-33 under Bob Huggins when scoring 70 or more points in a game. West Virginia is 166-40 under Bob Huggins when outrebounding its opponent.

## **Bob Huggins**

- Huggins is WVU's 21st head basketball coach.
- Huggins is a Morgantown native and a 1977 graduate of West Virginia University.
- Huggins has won 817 games in 35 seasons as a head coach.
- Huggins ranks third in total victories among active Division I head coaches.
- Huggins ranks eighth among the NCAA's all-time winningest coaches.
- Huggins' teams have participated in postseason play in 31 of 35 seasons, including 23 NCAA Tournaments.
- His squads have won 20 or more games in all but seven of his 35 campaigns, including 30 or more twice.
- Huggins averages 23.3 victories a season.
- Huggins has made two NCAA Final Fours and four NCAA Elite Eight appearances.
- Huggins has been named national coach of the year six
- Huggins' teams have finished in the Top 10 final rankings nine times.
- Huggins has coached 12 All-Americans and 66 allconference selections.
- Huggins has coached 18 NBA draft picks, including six first round selections and four lottery picks.
- Huggins has won 13 conference regular season titles.
- Huggins has won 10 conference tournament titles.

Year

1977-78

1978-79

1979-80

1980-81

1981-82

1982-83

1983-84

1984-85

1985-86

1986-87

1987-88

1988-89

1989-90

1990-91

1991-92

1992-93

1993-94

1994-95

1995-96

1996-97

1997-98

1998-99

1999-00

2000-01

2001-02

2002-03

2003-04

2004-05

2006-07

2007-08

2008-09

2009-10

2010-11

2011-12

2012-13

2013-14

2014-15

2015-16

2016-17

Overall

School

UCF

West Virginia

Ohio State (NIT)

Walsh College

Akron (NCAA)

Akron (NIT)

Akron (NIT)

Cincinnati (NIT)

Cincinnati (NIT)

Cincinnati (NCAA)

Kansas State (NIT)

West Virginia (NCAA)

West Virginia (NIT)

West Virginia (NCAA)

West Virginia (NCAA)

West Virginia (NCAA)

35th Season

West Virginia

Akron

Ohio State (NCAA)

Walsh College (NAIA)

Walsh College (NAIA)

Huggins has led West Virginia to eight NCAA Tournament

Year-By-Year

Grad. Assistant

Assistant Coach

Assistant Coach

Head Coach

Assistant Coach

Record

12-16

19-12

21-8

14-16

23-9

34-1

15-13

12-14

22-8

21-9

21-7

21-8

20-14

18-12

29-5

27-5

22-10

23-11

28-5

26-8

27-6

27-6

29-4

25-10

31-4

17-12

25-7

25-8

23-12

26-11

23-12

31-7

21-12

19-14

13-19

17-16

25-10

26-9

26-8

817-328

## By The Numbers

- 2 Appearances in the NCAA Final Four (1992, 2010)
- 3 Times earning the Ray Meyer Award as the Conference USA Coach of the Year (1997-98, 1998-99, 1999-00); also named the Conference USA Coach of the Decade
- 4 Appearances in the NCAA Elite Eight (1992, 1993, 1996, 2010)
- **5** Conference Players of the Year (Danny Fortson 1996 and 1997; Kenyon Martin 2000; Steve Logan 2001 and 2002)
- 6 Times named National Coach of the Year (1991-92 Hoop Scoop, 1992-93 Playboy, 1997-98 Basketball Times, 1999-2000 The Sporting News, 2001-02 ESPN.com, 2014-15 Jim Phelan Award)
- 8 Number of NCAA appearances at West Virginia (2008, 2009, 2010, 2011, 2012, 2015, 2016, 2017)
- 9 Top-10 final poll rankings
- 10 Conference tournament titles
- 12 Number of All-Americans in coaching tenure (Bobby Brannan 1998, Da'Sean Butler 2010, Danny Fortson 1995-1997, DerMarr Johnson 2000, Kevin Jones 2012, Steve Logan 2001-2002, Kenyon Martin 1999-2000, Pete Mickeal 2010, Ruben Patterson 1998, Juwan Staten 2015, Nick Van Exel 1993, Dontonio Wingfield - 1994)
- 13 Conference regular season titles
- 14 Consecutive NCAA Tournament appearances at Cincinnati
- 18 NBA Draft picks, including six first round selections and four lottery picks (Marcel Boyce 1987; Corie Blount and Nick Van Exel 1993; Dontonio Wingfield 1994; Danny Fortson 1997; Ruben Patterson 1998; Melvin Levett 1999; Kenyon Martin, Dermarr Johnson and Pete Mickeal 2000; Kenny Satterfield 2001; Steve Logan 2002; Jason Maxiell 2005; James White 2006; Joe Alexander 2008; Bill Walker 2008; Da Sean Butler and Devin Ebanks 2010)
- 23 NCAA Tournament appearances
- 28 Number of 20-win seasons in his 35 years as a head coach, including 17 seasons of 25 wins or more
- 31 Postseason appearances: 23 NCAA appearances, six NIT appearances (two at Akron; two at Cincinnati; one at Kansas State; one at West Virginia) and two NAIA
- **66** All-Conference selections in Division I (43 at Cincinnati; three at Akron; two at Kansas State; 18 at West Virginia)

#### WINNINGEST ALL-TIME DIVISION I MEN'S BASKETBALL COACHES

| <br> | SKET BALL COACHES |       |
|------|-------------------|-------|
|      | Coach             | Wins  |
| 1.   | Mike Krzyzewski   | 1,070 |
| 2.   | Jim Boeheim       | 903   |
| 3.   | Bob Knight        | 902   |
| 4.   | Dean Smith        | 879   |
| 5.   | Adolph Rupp       | 876   |
| 6.   | Jim Calhoun       | 873   |
| 7.   | Jim Phelan        | 830   |
| 8.   | Bob Huggins       | 817   |
| 9.   | Rollie Massimino  | 816   |
| 10.  | Roy Williams      | 810   |
| 11.  | Eddie Sutton      | 806   |
| 12.  | Lefty Driesell    | 786   |
| 13.  | Lute Olson        | 780   |
| 14.  | Lou Henson        | 779   |
| 15.  | Rick Pitino       | 769   |
| 16.  | Ed Diddle         | 759   |
| 17.  | Henry Iba         | 755   |
| 18.  | Bo Ryan           | 747   |
| 19.  | Phog Allen        | 746   |
| 20.  | John Chaney       | 741   |
|      |                   |       |

# Milestone Wins

| 1 at Obarlin (11/22/00)               | 91-59  |
|---------------------------------------|--------|
| 1 - at Oberlin (11/22/80)             | 65-56  |
| 50 - vs. Mercyhurst (1/6/83)          |        |
| 100 - vs. Tennessee Tech (2/10/86)    | 79-69  |
| 150 - vs. Stephen F. Austin (12/3/88) | 102-77 |
| 200 - vs. Xavier (1/30/91)            | 69-56  |
| 250 - vs. DePaul (1/30/93)            | 80-54  |
| 300 - at Dayton (1/26/95)             | 81-60  |
| 350 - vs. DePaul (2/1/97)             | 90-53  |
| 400 - vs. UNC Wilmington (12/30/98)   | 81-52  |
| 450 - vs. Youngstown State (12/20/00) | 74-65  |
| 500 - vs. Boston University (3/15/02) | 90-52  |
| 550 - vs. Jackson State (12/20/04)    | 95-43  |
| 600 - at Canisius (12/22/07)          | 77-54  |
| 650 - vs. Marquette (12/29/09)        | 63-62  |
| 700 - vs. Missouri State (12/22/11)   | 70-68  |
| 750 - vs. NC State (12/20/14)         | 83-69  |
| 800 - vs. UMKC (12/17/16)             | 112-67 |

## **Bv School**

| School        | Tenure   | Won | Lost | Pct. |
|---------------|----------|-----|------|------|
| Walsh         | 3 years  | 71  | 26   | .732 |
| Akron         | 5 years  | 97  | 46   | .678 |
| Cincinnati    | 16 years | 399 | 127  | .759 |
| Kansas State  | 1 year   | 23  | 12   | .657 |
| West Virginia | 10 years | 227 | 118  | .660 |

## **Coaching Honors**

#### 2014-15 Season

Big 12 Coach of the Year

National Coach of the Year (Jim Phelan Award) West Virginia State Sportswriters Coach of the Year NABC District 8 Coach of the Year

#### 2009-10 Season

West Virginia State Sportswriters Coach of the Year Big East Tournament Champions

#### 2008-09 Season

West Virginia State Sportswriters Coach of the Year 2007-08 Season

West Virginia State Sportswriters Coach of the Year **2006-07 Season** 

#### USBWA District VI Coach of the Year

Big 12 Coach of the Year by the Kansas City Star

#### 2004-05 Season

Conference USA Coach of the Decade

#### 2003-04 Season

Conference USA Regular Season Champions Conference USA Tournament Champions

#### 2001-02 Season

Conference USA Regular Season Champions Conference USA Tournament Champions National Coach of the Year (ESPN.com)

2000-01 Season Conference USA Regular Season Champions

#### 1999-00 Season

Conference USA Regular Season Champions Conference USA Coach of the Year

#### Ohio College Coach of the Year

National Coach of the Year (The Sporting News) 1998-99 Season

#### Conference USA Regular Season Champions Conference USA Coach of the Year

1997-98 Season Conference USA Regular Season Champions Conference USA Tournament Champions

#### Conference USA Coach of the Year National Coach of the Year (Basketball Times)

1996-97 Season

Conference USA Regular Season Champions

#### 1995-96 Season

Conference USA Regular Season Champions Conference USA Tournament Champions Mideast Coach of the Year (Basketball Times)

#### Ohio College Coach of the Year

#### 1994-95 Season

Great Midwest Tournament Champions

#### 1993-94 Season

**Great Midwest Tournament Champions** 1992-93 Season

#### Great Midwest Conference Season Champions

**Great Midwest Tournament Champions** Great Midwest Conference Coach of the Year National Coach of the Year (Playboy)

#### 1991-92 Season

Great Midwest Conference Season Champions Great Midwest Tournament Champions Great Midwest Conference Coach of the Year

#### District 4 Coach of the Year (USBWA) Ohio College Coach of the Year

Midwest Coach of the Year (Basketball Times) National Co-Coach of the Year (Hoop Scoop)

#### 1989-90 Season

Metro Conference Coach of the Year

#### 1985-86 Season

Ohio Valley Conference Champions Ohio Valley Coach of the Year 1984-85 Season

Ohio Valley Coach of the Year 1982-83 Season

Mid-Ohio Conference Champions

## NAIA District Champions

Mid-Ohio Conference Coach of the Year

#### NAIA District 22, NAIA Area 6 Coach of the Year

#### 1981-82 Season

Mid-Ohio Conference Champions Mid-Ohio Conference Coach of the Year NAIA District 22 Coach of the Year













#### **Probable Mountaineer Starters**

| No. | Name             | Pos. | Ht. | Wt. | CI. | Statistics        | Notes   |
|-----|------------------|------|-----|-----|-----|-------------------|---|
| 11  | Nathan Adrian    | F    | 6-9 | 235 | Sr. | 9.9 ppg, 5.9 rpg  | 137 games played - seventh most in school history |
| 45  | Elijah Macon     | F    | 6-9 | 240 | Jr. | 6.1 ppg, 4.1 rpg  | Averaging 10.8 points, 6.8 boards in last 8 games |
| 23  | Esa Ahmad        | F    | 6-8 | 225 | So. | 11.2 rpg, 4.2 rpg | Career-high 27 points in win over No. 2 Kansas    |
| 4   | Daxter Miles Jr. | G    | 6-3 | 200 | Jr. | 8.8 ppg, 2.2 rpg  | Matched career high with 23 points vs. lowa State |
| 2   | Jevon Carter     | G    | 6-2 | 200 | Jr. | 13.1 ppg, 4.9 rpg | Became WVU's 51st 1,000-point scorer on Feb. 27   |

#### Mountaineers Off The Bench

| No. | Name            | Pos. | Ht.  | Wt. | CI.   | Statistics       |
|-----|-----------------|------|------|-----|-------|------------------|
| 12  | Tarik Phillip   | G    | 6-3  | 195 | Sr.   | 9.4 ppg, 2.9 rpg |
| 0   | Teyvon Myers    | G    | 6-2  | 185 | Sr.   | 6.2 ppg, 1.4 rpg |
| 15  | Lamont West     | F    | 6-8  | 215 | r-Fr. | 5.6 ppg, 1.9 rpg |
| 20  | Brandon Watkins | F    | 6-9  | 225 | Sr.   | 4.5 ppg, 2.6 rpg |
| 50  | Sagaba Konate   | F    | 6-8  | 250 | Fr.   | 4.3 ppg, 2.9 rpg |
| 3   | James Bolden    | G    | 6-0  | 160 | r-Fr. | 3.8 ppg, 0.8 rpg |
| 13  | James Long      | G    | 5-11 | 180 | Sr.   | 1.9 ppg, 0.2 rpg |
| 25  | Maciej Bender   | F    | 6-10 | 240 | Fr.   | 1.6 ppg, 1.3 rpg |
| 14  | Chase Harler    | G    | 6-3  | 200 | Fr.   | 1.4 ppg, 0.4 rpg |
| 21  | Logan Routt     | F    | 6-11 | 250 | r-Fr. | 1.1 ppg, 1.1 rpg |
|     |                 |      |      |     |       |                  |

#### Notes

Leads WVU with a +/- of +368 this season Career-high 16 points at Texas Career-high 23 points vs. Texas on Feb. 20 Shooting 59.4 percent from the field 51 blocks most ever by a WVU freshman Scored 17 points in 10 minutes at Oklahoma Career best 10 points against Manhattan Played for Poland in U20 European Champ. Two-time W.Va. State Player of the Year Had four points against UMKC

## Probable Bucknell Starters

| No. | Name             | Pos. | Ht.  | Wt. | CI. | Statistics        |
|-----|------------------|------|------|-----|-----|-------------------|
| 23  | Zach Thomas      | F    | 6-7  | 228 | Jr. | 16.0 ppg, 6.0 rpg |
| 20  | Nana Foulland    | C    | 6-9  | 230 | Jr. | 14.9 ppg, 7.8 rpg |
| 1   | Kimbal Mackenzie | G    | 6-1  | 190 | So. | 11.5 ppg, 2.2 rpg |
| 2   | Stephen Brown    | G    | 5-11 | 165 | Jr. | 10.9 ppg, 3.2 rpg |
| 11  | Avi Toomer       | G    | 6-3  | 187 | Fr. | 3.2 ppg, 2.3 rpg  |

## Scouting Bucknell

- Bucknell is 26-8 overall and finished 15-3 in the regular season in the Patriot League.
- The Bison earned an automatic bid by winning the Patriot League with wins over Army, Navy and Lehigh.
- The Bison were 9-6 on the road and 2-0 on neutral courts.
- Nathan Davis is in his second season at Bucknell where he holds a 43-22 record. He is 184-61 in eight years overall.

# Series Record Against Bucknell

- West Virginia and Bucknell will meet for the ninth time in series play that began in 1923.
- West Virginia has won all eight meetings in the series.
- The last meeting took place on Jan. 3, 1977, a 112-71 WVU win in Morgantown. Coach Bob Huggins scored 14 points in the win for the Mountaineers.
- West Virginia is 36-21 against current members of the Patriot League: American (4-1), Army (6-8), Boston University (2-0), Bucknell (8-0), Colgate (1-3), Holy Cross (1-0), Lafayette (2-2), Lehigh (4-0), Loyola Maryland (2-0) and Navy (6-7).

## WVU Basketball Tradition

- This is the 108th season and 114th year overall for West Virginia basketball, which began in 1903.
- The Mountaineers own a 1,728-1,067 all-time record in intercollegiate basketball competition, ranking the Mountaineers 23rd in wins among all Division I schools.
- WVU has earned 28 NCAA berths and 16 NIT trips since 1941, and has finished in the Top 25 19 times, including an amazing nine straight years from 1955-63.
- In the past 12 years, WVU has reached the NCAA Sweet 16 in 2015, NIT First Round in 2014, NCAA Second Round in 2012, NCAA Third Round in 2011, the NCAA Final Four in 2010, made the NCAA Tournament in 2009, reached the NCAA Sweet 16 in 2008, won the NIT in 2007, reached the NCAA Sweet 16 in 2006 and made it to the NCAA Elite Eight in 2005.
- In 1958, the Mountaineers finished the regular season ranked No. 1 in both polls and in 1959, West Virginia, led by All-America guard Jerry West, lost in the NCAA finals to California.
- West Virginia has had 11 first team All-Americans, headlined by West, who went on to become one of basketball's all-time greats with the NBA's Los Angeles Lakers.
- Most recently, Juwan Staten was named to the Lute Olson All-America team in 2015, Da'Sean Butler earned All-America first team honors in 2010 by John Wooden and Basketball Times and Kevin Jones earned All-America first team honors in
- Besides West, some of basketball's biggest names have been affiliated with the Old Gold & Blue, including former Lakers coach and general manager Fred Schaus, former NBA President of Basketball Operations Rod Thorn and former Utah Jazz broadcaster and NBA Hall of Famer "Hot Rod" Hundley.
- West Virginia has played in four different home venues: the ROTC Armory (1903-15), The Ark (1916-27), Stansbury Hall (1928-69) and the WVU Coliseum (1970-present). When the WVU Coliseum was closed due to asbestos removal during the 1999-2000 season, WVU played home games in Charleston, Wheeling and Fairmont.

## When West Virginia ...

Plays a home game: 16-2 Plays a road game: 6-4 Plays a game at a neutral site: 4-2 Plays a Big 12 game: 14-7 Plays a non-conference game: 12-1

Plays on Sunday: 1-0 Plays on Monday: 3-2 Plays on Tuesday: 4-1 Plays on Wednesday: 2-1 Plays on Thursday: 2-0 Plays on Friday: 5-1 Plays on Saturday: 9-3

Wears white uniforms: 14-5 Wears blue uniforms: 7-3 Wears gold uniforms: 5-0 Wears black uniforms: 0-0

Wins the tipoff: 9-6 Is ahead at halftime: 21-5 Is behind at halftime: 4-3 Is tied at halftime: 1-0 Plays an overtime game: 1-3 Leads by 10 or more points: 21-3 Trails by 10 or more points: 3-5 Leads entering the final minute: 25-2 Is behind entering the final minute: 0-6 Is tied entering the final minute: 1-0

Shoots 50% or better from the field: 5-1 Shoots less than 50% from the field: 21-7 Allows the opponent to shoot 50% or better: 0-4 Holds the opponent to less than 50%: 26-4 Outshoots the opponent: 19-1

Outrebounds the opponent: 16-5 Is outrebounded by the opponent: 7-3 Has the same number of rebounds as the opponent: 3-0 Outscores the opponent in bench scoring: 23-6 Is outscored by the opponent's bench: 3-2 Scores the same as the opponent's bench: 0-0

Shoots more free throws than the opponent: 17-3 Shoots fewer free throws than the opponent: 8-5 Shoots the same number of free throws as the opponent: 1-0 Commits more fouls than the opponent: 7-6 Commits fewer fouls than the opponent: 17-2 Commits the same number of fouls as the opponent: 2-0 Has more turnovers than the opponent: 1-4 Has fewer turnovers than the opponent: 25-3 Has the same number of turnovers as the opponent: 0-1

Scores less than 60 points: 1-0 Scores 60-69 points: 4-1 Scores 70-79 points: 2-5 Scores 80 or more points: 19-2 Allows the opponent less than 60 points: 10-0 Allows the opponent 60-69 points: 9-0 Allows the opponent 70-79 points: 7-3 Allows the opponent more than 80 points: 0-5

## West Virginia In Its 26 Wins/8 Losses

WVU's field goal percentage: 46.3/44.2 WVU's free throw percentage: 68.1/66.9 WVU's 3-point field goal percentage: 36.8/34.1 WVU's free throw attempts/game: 24.9/21.9 WVU's offensive rebounds/game: 14.9/12.5 WVU's rebounds/game: 38.7/32.9 WVU's rebound margin/game: +4.2/-2.4 WVU's assists/game: 17.5/14.1 WVU's turnovers/game: 11.5/14.6 WVU's points/game: 83.9/75.8 Opponent's field goal percentage: 40.3/49.0 Opponent's points/game: 62.0/80.4 Opponent's turnovers/game: 21.9/15.6

Wins are first, followed by losses









Opponent's free throw attempts/game: 20.3/28.3



# **WVU Seeding Since 1979**

1982. 5th seed, lost in second round 1983 7th sood lost in first round 1984, 11th seed, lost in second round 1986 9th seed lost in first round 1987, 7th seed, lost in first round 1989. 7th seed, lost in second round 1992, 12th seed, lost in first round 1998, 10th seed, lost in regional semifinals 2005, 7th seed, lost in regional finals 2006, 6th seed, lost in regional semifinals 2008, 7th seed, lost in regional semifinals 2009, 6th seed, lost in first round 2010, 2nd seed, lost in national semifinals 2011 5th seed lost in second round 2012 10th seed lost in first round 2015, 5th seed, lost in regional semifinals 2016, 3rd seed, lost in first round

## WVU Versus The Field

| Arizona                                | 2-3                       |
|--|---------------------------|
| Arkansas                               |                           |
| Baylor                                 |                           |
| Bucknell                               |                           |
| Butler                                 |                           |
| California-Davis                       |                           |
| Creighton                              | 1-1                       |
| Cincinnati                             |                           |
| Dayton                                 |                           |
| Duke<br>East Tennessee State           |                           |
| Florida                                |                           |
| Florida Gulf Coast                     |                           |
| Florida State                          |                           |
| Gonzaga                                |                           |
| lona                                   | 0-0                       |
| lowa State                             | 5-6                       |
| Jacksonville State                     | 0-0                       |
| Kansas                                 |                           |
| Kansas State                           | 8-5                       |
| Kentucky                               |                           |
| Kent State                             | 1-1                       |
| Louisville                             | 4-9                       |
| Marquette                              | 4-7                       |
| Miami                                  |                           |
| Michigan                               |                           |
| Michigan State                         |                           |
| Middle Tennessee                       | ے ۱<br>1-1                |
| Minnesota                              | 2-2                       |
| Mount. St. Mary's                      | 5-0                       |
| Nevada                                 | 0-0                       |
| New Mexico State                       | 1-0                       |
| New Orleans                            |                           |
| Northern Kentucky                      | 3-0                       |
| North Carolina                         | 5-0                       |
| North Carolina Central                 |                           |
| North Dakota                           | 0-0                       |
| Northwestern                           |                           |
| Notre Dame                             | 12-27                     |
| Oklahoma State                         | ر- و                      |
| OregonPrinceton                        | ∪-∪                       |
| Providence                             |                           |
| Purdue                                 | 17 II                     |
| Rhode Island                           |                           |
| Saint Mary's                           |                           |
| Seton Hall                             |                           |
| SMU                                    |                           |
| South Dakota State                     |                           |
| Southern California                    | 0-1                       |
| South Carolina                         | 3-1                       |
| Texas Southern                         | 0-0                       |
| Troy                                   |                           |
| UCLA                                   | 3-1                       |
| UNC-Wilmington                         | 0-0                       |
| Vanderbilt                             |                           |
| Vermont                                | 0-0                       |
| Villanova                              | 20-22                     |
| Virginia                               | 9-9                       |
| Virginia Commonwealth<br>Virginia Tech | ا-اا<br>محامه             |
| Wake Forest                            | 49 <sup>-</sup> 3U<br>7.7 |
| Wichita State                          |                           |
| Winthrop                               |                           |
| Wisconsin                              | 1-3                       |
| Xavier                                 |                           |
|  |                           |

## NCAA Tournament Notebook

- West Virginia is making its 28th appearance in the NCAA Tournament, dating back to 1955.
- The Mountaineers are 27-27 all-time in NCAA Tournament play.
- The Mountaineers made their second Final Four appearance in 2010. The other was in 1959, led by the great Jerry West. WVU advanced to the national championship game, falling to California, 71-70.
- WVU has reached the Sweet 16 in six of its last 10 NCAA Tournament appearances (2015, 2010, 2008, 2006, 2005 and 1998).
- West Virginia is 21-11 in postseason games (9 NCAA and 3 NIT) in its last 12 appearances.
- In 2010, WVU defeated No. 15 Morgan State, No. 10 Missouri, No. 11 Washington and No. 1 Kentucky to win the East Region. The Mountaineers fell to Duke in the Final Four.
- In 2015, WVU defeated No. 12 Buffalo and No. 4 Maryland before falling to No. 1 Kentucky in the NCAA Sweet 16.
- Combining the NCAA Tournament and the NIT, WVU is 48-43 all-time in 43 postseason appearances.

## Huggins in Division I Postseason Tournaments

- Bob Huggins is coaching in his 28th Division I postseason appearance and his 31st appearance overall in his 35 seasons as a head coach.
- Huggins is making his 23rd NCAA Tournament appearance (one at Akron, 14 at Cincinnati and eight at WVU).
- He made 14 consecutive NCAA tournament appearances at Cincinnati from 1992-2005.
- Huggins led his 1992 Cincinnati team and 2010 West Virginia team to the Final Four. He has appeared in the NCAA Elite Eight four times (1992, 1993, 1996 and 2010).
- Huggins is 29-22 in NCAA Division I tournament games and 32-28 in Division I postseason games.

1984-85 - None Akron (Ohio Valley/12-14, 6-8)

**1985-86 - NCAA First Round Akron (Ohio Valley/22-8, 10-4)** 64-70, L - Michigan

1986-87 - NIT First Round Akron (Ohio Valley/21-9, 9-5)

72-79, L - at Illinois State

1987-88 - None Akron (21-7)

1988-89 - NIT First Round Akron (21-8)

70-81, L - at Ohio State

1989-90 - NIT Second Round Cincinnnati (Metro/20-14, 9-5)

75-60, W - Bowling Green 59-61, L - DePaul

1990-91 - NIT Second Round Cincinnnati (Metro/18-12, 8-6)

82-55, W - Ball State 81-89, L - at Oklahoma

1991-92 - NCAA Final Four Cincinnnati (Great Midwest/29-5, 8-2)

85·47, W · Delaware 77·65, W · Michigan State 69·67, W · Texas·El Paso 88·57, W · Memphis 72·76, L · Michigan

1992-93 - NCAA Elite Eight Cincinnnati (Great Midwest/27-5, 8-2) 93-66, W - Coppin State

92-55, W · New Mexico State 71-54, W · Virginia 68-75 OT, L · North Carolina

1993-94 - NCAA First Round Cincinnnati (Great Midwest/22-10, 7-5) 72-80. L · Wisconsin 1994-95 - NCAA Second Round Cincinnnati (Great Midwest/23-11, 7-5)

77-71, W · Temple 91-96, L · Connecticut

1995-96 - NCAA Elite Eight Cincinnnati (Conference USA/28-5, 11-3)

66·61, W · UNC Greensboro 78·65, W · Temple 87·70, W · Georgia Tech 63·73, L · Mississippi State

1996-97 - NCAA Second Round Cincinnnati (Conference USA/26-8, 12-2) 86-69. W - Butler

86-69, W - Butler 66-67, L - Iowa State

1997-98 - NCAA Second Round Cincinnnati (Conference USA/27-6, 14-2) 65-62, W - Northern Arizona

74-75, L · West Virginia

1998-99 - NCAA Second Round Cincinnnati (Conference USA/27-6, 14-2)

72-48, W - George Mason 54-64, L - Temple

1999-2000 - NCAA Second Round Cincinnnati (Conference USA/29-4, 16-0)

64-47, W - UNC Wilmington 61-69, L - Tulsa

2000-01 - NCAA Sweet 16 Cincinnnati (Conference USA/25-10, 11-5)

84-59, W - BYU 66-43, W - Kent State 65-78, L - Stanford

2001-02 - NCAA Second Round Cincinnnati (Conference USA/31-4, 14-2) 90-52, W · Boston University 101-105 20T. L · UCLA

2002-03 - NCAA First Round Cincinnnati (Conference USA/17-12, 9-7) 69-74, L · Gonzaga

2003-04 - NCAA Second Round Cincinnnati (Conference USA/25-7, 12-4) 80-77, W · East Tennessee State 68-92. L · Illinois 2004-05 - NCAA Second Round Cincinnnati (Conference USA/25-7, 12-4)

76-64, W - Iowa 60-69, L - Kentucky

2006-07 - NIT Second Round Kansas State (Big 12/23-12, 10-6)

59-57, W - Vermont 65-70, L - DePaul

2007-08 - NCAA Sweet 16 West Virginia (Big East/26-11, 11-7)

75-65, W - Arizona 73-67, W - Duke 75-79 OT, L - Xavier

2008-09 - NCAA First Round West Virginia (Big East/23-12, 10-8)

60-68, L - Dayton

2009-10 - NCAA Final Four West Virginia (Big East/31-7, 13-5)

77-50, W - Morgan State 68-59, W - Missouri 69-56, W - Washington 73-66, W - Kentucky 57-78, L - Duke

2010-11 - NCAA Second Round West Virginia (Big East/21-12, 11-7) 84-76 W - Clemson

84-76, W - Clemson 63-71, L - Kentucky

2011-12 - NCAA First Round West Virginia (Big East/19-14, 9-9) 54-77, L - Gonzaga

2013-14 - NIT First Round West Virginia (Big 12/17-16, 9-9)

65-77, L - at Georgetown

2014-15 - NCAA Sweet 16 West Virginia (Big 12/25-10, 11-7) 68-62, W - Buffalo

69-59, W - Maryland 39-78, L - Kentucky

**2015-16 - NCAA First Round West Virginia (Big 12/26-9, 13-5)**56-70. L - Stephen F. Austin











## WVU NCAA Results (27-27)

| Season                                  | Opponent (21-21)    | Score                 | Site              |
|---|---------------------|-----------------------|-------------------|
| 1955                                    | La Salle            | 61-95, L              | New York, N.Y.    |
| 956                                     |                     | 59-61 OT, L           | New York, N.Y.    |
| 957                                     | Canisius            | 56-64, L              | New York, N.Y.    |
| 958                                     |                     | 84-89, L              | New York, N.Y.    |
| 959                                     |                     | 82-68, W              | New York, N.Y.    |
|   | St. Joseph's        | 95-92, W              | Charlotte, N.C.   |
|   | Boston University   | 86-82, W              | Charlotte, N.C.   |
|   | Louisville          | 94-79, W              | Louisville, Ky.   |
|   | California          | 70-71, L              | Louisville, Ky.   |
| 1960                                    | Navy                | 94-86, W              | New York, N.Y.    |
|   | New York University | 81-82 OT, L           | Charlotte, N.C.   |
|   | St. Joseph's        | 106-100, W            | Charlotte, N.C.   |
| 962                                     | Villanova           | 75-90, L              | Philadelphia, Pa. |
| 963                                     |                     | 77 <sup>-</sup> 71, W | Philadelphia, Pa. |
|   | St. Joseph's        | 88-97, L              | College Park. Md. |
|   |                     | 83-73, W              |                   |
| 965                                     |                     | 67-91, L              |                   |
| 967                                     |                     | 57 <sup>-</sup> 68, L |                   |
| 982                                     |                     | 102-72, W             |                   |
|   |                     | 46-50, L              |                   |
| 983                                     |                     | 50-57, L              | _                 |
| 984                                     |                     | 64 <sup>-</sup> 62, W |                   |
| , |                     | 77-102, L             |                   |
| 986                                     |                     | 64 <sup>-</sup> 72. L |                   |
| 987                                     |                     | 62-64, L              |                   |
| 989                                     | ,                   | 84-68, W              |                   |
| JO J                                    |                     | 63-70. L              |                   |
| 992                                     |                     | 78·89. L              |                   |
| 998                                     |                     | 82-52, W              |                   |
| ) ) 0                                   | - 1                 | 75-74. W              |                   |
|   |                     | 62-65. L              | ,                 |
| 005                                     |                     | 63-61, W              |                   |
| .000                                    | 3 4 5 1 10 1        |                       |                   |
|   |                     | 65-60, W              |                   |
|   |                     | 85-93 OT, L           |                   |
| 2006                                    |                     |                       |                   |
|   |                     |                       | -,                |
|   |                     | 71·74, L              |                   |
| 0000                                    |                     |                       |                   |
| 800                                     |                     | 75-65, W              |                   |
|   |                     | 73-67, W              |                   |
|   |                     | 75-79 OT, L           |                   |
| 009                                     | ,                   | 60·68, L              |                   |
| 010                                     | 5                   | 77-50, W              |                   |
|   |                     | 68-59, W              |                   |
|   | 2                   | 69-56, W              | ,                 |
|   | ,                   | 73·66, W              |                   |
|   |                     | 57 <sup>-</sup> 78, L | · ·               |
| 011                                     |                     | 84-76, W              |                   |
|   |                     | 63-71, L              |                   |
| 012                                     |                     | 54-77, L              |                   |
| 015                                     |                     | 68-62, W              |                   |
|   | ,                   | 69-59, W              |                   |
|   | Kentucky            | 39-78, L              | Cleveland, Ohio   |
| 2016                                    | Stephen F. Austin   | 56-70, L              | Brooklyn, N.Y.    |

# **NCAA Record By Site**

| Site               | Seasons | Record | Pct.  |
|--------------------|---------|--------|-------|
| New York, N.Y      |         |        |       |
| Charlotte, N.C.    | 3       | 3-2    | 600   |
| Syracuse, N.Y.     | 2       | 2-1    | 667   |
| Cleveland, Ohio    | 2       | 2-1    | 667   |
| Philadelphia, Pa   | 2       | 1-2    | 333   |
| Greensboro, N.C    | 2       | 1-3    | 250   |
| Auburn Hills, Mich | 1       | 2-0    | 1.000 |
| Boise, Idaho       |         |        |       |
| Washington, D.C    | 1       | 2-0    | 1.000 |
| Buffalo, N.Y.      | 1       | 2-0    | 1.000 |
| Columbus, Ohio     | 1       | 2-0    | 1.000 |
| Tampa, Fla         | 1       | 1-1    | 500   |
| Albuquerque, N.M.  | 1       | 1:1    | 500   |
| Birmingham, Ala.   | 1       | 1-1    | 500   |
| College Park, Md   | 1       | 1:1    | 500   |
| Logan, Utah        | 1       | 1:1    | 500   |
| Louisville, Ky     |         |        |       |
| Blacksburg, Va     | 1       | 0-1    | 000   |
| Anaheim, Calif     | 1       | 0-1    | 000   |
| Atlanta, Ga        | 1       | 0-1    | 000   |
| Phoenix, Ariz      | 1       | 0-1    | 000   |
| Minneapolis, Minn  |         |        |       |
| Indianapolis, Ind  | 1       | 0-1    | 000   |
| Pittsburgh, Pa.    |         |        |       |
| Brooklyn, N.Y      | 1       | 0-1    | 000   |









# **WVU Players in the NCAA**

| Name (Veryle) Played                              | C           | FC                 | Det.                |             | D-4         | Dah                | 8           | D4.              | 8                 |
|---|-------------|--------------------|---------------------|-------------|-------------|--------------------|-------------|------------------|-------------------|
| Name/Year(s) Played Joe Mazzulla/2008.10.11       | Games<br>10 | <b>FG</b><br>24/64 | <b>Pct</b> .<br>375 | FT<br>39/53 | Pct.<br>736 | <b>Reb</b> .<br>32 | Avg.<br>3.2 | Pts<br>90        | <b>Avg</b><br>9.0 |
| Darris Nichols/2005,06,08                         | 10          | 15/32              | 469                 | 8/10        | 800         | 11                 | 0.9         | 46               | 4.6               |
| John Flowers/2008,09,10,11                        | 10          | 11/26              | 423                 | 9/15        | 600         | 25                 | 2.5         | 34               | 3.4               |
| Cam Thoroughman/2008,09,10,11                     | 10          | 9/10               | 900                 | 3/9         | 333         | 34                 | 3.4         | 21               | 2.1               |
| Jerry West/58,59,60                               | 9<br>9      | 97/194             |                     | 81/114      | 897         | 54                 |             | 275<br>134       | 14.9              |
| Kevin Jones/2009,10,11,12                         | 9           | 39/80              | 487                 | 15/27       | 556         | 61                 | 6.8         | 106              | 11.8              |
| Willie Akers/58,59,60                             | 9           | 23/72              | 319                 | 26/35       | 743         | 66                 | 7.3         | 72               | 8.0               |
| Wellington Smith/2008,09,10                       | 9           | 14/43              | 326                 | 11/17       | 647         | 30                 | 3.3         | 42               | 4.7               |
| Lee Patrone/59,60                                 | 8<br>8      | 29/64              | 453                 | 19/33       | 578         | 45<br>51           | 5.6         | 77               | 9.6               |
| Jim Ritchie/59,60                                 | 8           | 2/5                | 400                 | 0/0         |             | 2                  | 6.4         | 67               | 8.4<br>0.8        |
| Kevin Pittsnogle/2005,06                          | 7           | 42/92              | 457                 | 18/23       | 783         | 32                 | 4.6         | 123              | 17.6              |
| Mike Gansey/2005,06                               | 7           | 36/72              | 500                 | 17/24       | 708         | 38                 | 5.4         | 103              | 14.7              |
| Bob Smith/57,58,59                                | <u>7</u>    |                    | 452                 | 12/19       | 632         | 36                 | 5.1         | 78               | 11.1              |
| Alex Ruoff/2006,08,09<br>Patrick Beilein/2005,06  | 7           | 25/47              | 532524              | 5/10<br>6/9 | 500         | 21<br>11           |             | 64               | 9.1<br>9.0        |
| J.D. Collins/2005,06                              | 7           | 12/29              | 414                 | 22/29       | 759         | 13                 | 1.9         | 52               | 7.4               |
| Johannes Herber/2005,06                           | 7           | 16/51              | 314                 | 13/16       | 813         | 21                 | 3.0         | 51               | 7.3               |
| Bob Clousson/57,58,59                             | 7           | 15/31              | 484                 | 15/23       | 652         | 37                 | 5.3         | 45               | 6.4               |
| Deniz Kilidi/2010,11,12                           | <u>7</u>    | 16/32              | 500                 | 5/8         | 625         | 15                 | 2.1         | 37               | 5.3               |
| Frank Young/2005,06                               | 7           | 11/23              | 478                 | 6/9         |             | 21<br>2            |             | 29               | 5.0<br>4.1        |
| Casey Mitchell/2010,11                            | 7           | 6/14               | 429                 | 7/8         | 875         | 12                 | 1.7         | 19               | 2.7               |
| Devin Ebanks/2009,10                              | 6           | 24/55              | 436                 | 31/34       | 912         | 49                 | 8.2         | 79               | 13.2              |
| Darryl Bryant/2009,10,11,12                       | 6           | 20/51              | 392                 | 22/25       |             | 12                 | 2.0         | 72               | 12.0              |
| Bucky Bolyard/58,59                               | 6           | 16/51              | 314                 | 16/24       | 667         | 23                 | 3.8         | 48               | 8.0               |
| Ronnie Retton/58,59<br>Lester Rowe/82,83,84       | 6           | 10/19              | 526523              | 7/11        | 636         | 6<br>26            | 5.2         | 56               | 4.5               |
| Mike King/82,83,84                                | 5           | 8/19               | 421                 | 5/10        | 500         | 12                 | 2.4         | 21               | 4.2               |
| Dalton Pepper/2010,11                             | 5           | 4/12               | 333                 | 5/6         | 833         | 5                  | 1.0         | 13               | 2.6               |
| Rod Thorn/62,63                                   | 4           | 48/90              | 533                 | 21/28       | 750         | 35                 | 8.8         | 117              | 29.3              |
| Devin Williams/2015,16                            | 4           | 15/37              | 405                 | 24/31       | 774         | 40                 | 10.0        | 54               | 13.5              |
| Dale Blaney/83,84,86                              | 4           | 18/36              | 486                 | 17/23       | 739         | 6                  |             | 53               | 13.3              |
| Tom Lowry/62,63<br>Tyrone Sally/2005              | 44          | 16/28              | 571                 | 9/10        | 900         | 13                 | 33          | 45               | 11.3              |
| Darryl Prue/86,87,89                              | 4           | 18/27              | 667                 | 3/7         | 429         | 18                 | 4.5         | 39               | 9.8               |
| Herbie Brooks/86,87,89                            | 4           | 16/25              | 640                 | 6/6         | 1.000       | 5                  | 1.3         | 39               | 9.8               |
| Gary Browne/2012,15                               | 4           | 7/15               | 467                 | 16/20       | 008         | 14                 | 3.5         | 35               | 8.8               |
| Bill Maphis/63,65                                 | 4           | 16/39              | 410                 | 3/9         |             | 24                 | 6.0         | 35               | 8.8               |
| Tim Kearney/82,83,84<br>D'or Fischer/2005         | 44          | 9/13               | 667692              | 8/9         | 889         | 23                 | 5.8         | 26               | 7.5<br>6.5        |
| Gale Catlett/62,63                                | 4           | 11/29              | 379                 | 4/5         | 800         | 14                 | 3.8         | 26               | 6.5               |
| Tarik Phillip/2015,16                             | 4           | 8/19               | 421                 | 9/11        | 818         | 15                 | 3.8         | 26               | 6.3               |
| Jonathan Holton/2015,16                           | 4           | 9/22               | 409                 | 5/8         | 625         | 20                 | 5.0         | 25               | 6.3               |
| Daxter Miles Jr./2015,16                          | 4           | 8/22               | 364                 | 4/7         | 571         | 7                  | 1.8         | 24               | 6.5               |
| Jevon Carter/2015,16<br>Darrell Pinckney/84,86,87 | 4           | 6/29               | 539                 | 5/8         |             | <b>6</b><br>17     | <b>1.5</b>  | 1 <b>8</b><br>16 | <b>4.5</b><br>4.0 |
| J.J. Crawl/83,84,87                               | 4           | 5/17               | 294                 | 3/5         | 600         | 3                  | 0.8         | 13               | 3.3               |
| Jaysean Paige/2015,16                             | 4           | 5/16               | 313                 | 1/1         | 1.000       | 7                  | 1.8         | 12               | 3.0               |
| Don Weir/62,63                                    | 4           | 5/15               | 333                 | 2/4         | 500         | 7                  | 1.8         | 12               | 3.0               |
| Mike Wolfe/62,63                                  | 4           | 3/14               | 214                 | 6/64/7      |             | 10                 | 2.5         | 12               | 3.0               |
| Dave Shuck/62,63<br>Elijah Macon/2015,16          | 44          | 2/7                | 429<br>2 <b>86</b>  | 0/0         |             | 8<br><b>9</b>      | 2.U         | IU               | 2.5               |
| Nathan Adrian/2015,16                             | 4           | 1/7                | 143                 | 0/0         | 000         | 11                 | 2.8         | 2                | 0.5               |
| Butch Goode/59,60                                 | 4           | 1/1                | 1.000               | 0/0         | 000         | 1                  | 0.3         | 2                | 0.5               |
| Brandon Watkins/2015,16                           | 4           | 0/2                | 000                 | 0/0         |             | ]                  | 0.3         | 0                | 0.0               |
| Howie Schertzinger/57,58,59<br>Joe Alexander/2008 | 4           | 0/1                | 365                 | 0/0         | 833         | 0<br>29            | 9.7         | 0<br>54          | 18.0              |
| Rod Hundley/55,56,57                              | 3           | 20/49              | 408                 | 12/16       | 750         | 19                 | 6.3         | 52               | 17.3              |
| Jarrod West/98                                    | 3           | 15/33              | 454                 | 3/4         | 750         | 7                  | 2.3         | 41               | 13.6              |
| Jim McCormick/63                                  | 3           | 17/32              | 531                 | 6/8         | 750         | 7                  | 2.3         | 40               | 13.3              |
| Brent Solheim/98                                  | 3           | 17/25              | 680                 | 5/7         | 714         | 19                 | 6.3         | 39               | 13.0              |
| Jim Warren/60<br>Greg Jones/82,83                 | 3           | 17/33              | 515                 | 9/12        | 1.000       | 11                 | 4.0         | 38               | 12.7              |
| Vernon Odom/84,86                                 | 3           | 14/33              | 424                 | 9/10        | 900         | 12                 | 3.7         | 37               | 12.3              |
| Russel Todd/82,83                                 | 3           | 13/20              | 650                 | 10/13       | 769         | 10                 | 3.3         | 36               | 12.0              |
| Juwan Staten/2015                                 | 3           | 12/30              | 400                 | 9/14        | 643         | 5                  | 1.7         | 35               | 11.7              |
| Damian Owens/98                                   | 3           | 14/30              | 357                 | 5/17        | 294         | 18                 | 6.0         | 33               | 11.0              |
| Clayce Kisbaugh/55,56,57                          | 3           | 12/31              | 387                 | 5/11        | 455         | 6                  | 2.0         | 29               | 9.7               |
| Adrian Pledger/98                                 | 3           | 12/27              | 444                 | 4/5         | 800         | 14                 | 4.6         | 29               | 9.6               |
| Steve Berger/87,89                                | 3           | 9/19               | 474                 | 6/8         | 750         | 9                  | 3.0         | 26               | 8.7               |
| Brian Lewin/98                                    | 3           | 11/21              | 523                 | 4/6         | 667         | 19                 | 6.3         | 26               | 8.6               |
| Lloyd Sharrar/56,57,58                            | 3           | 6/25               | 240                 | 13/22       | 591         | 27                 | 9.0         | 25               | 8.3               |
| Marty Lentz/62,63,65<br>Marcus Goree/98           | 3           | 8/12               | 478750              | 2/37/7      |             | 27<br>16           | 9.0<br>5.3  | 24               | 8.0<br>7.6        |
| Tracy Shelton/89,92                               | 3           | 5/10               | 500                 | 7/9         | 778         | 3                  | 1.0         | 17               | 5.7               |
| Renardo Brown/84,86                               | 3           | 8/21               | 381                 | 0/0         | 000         | 13                 | 4.3         | 16               | 5.3               |
| Tony Washam/82,83                                 | 3           | 7/13               | 538                 | 0/0         | 000         | 4                  | 13          | 14               | 4.7               |
| Paul Popovich/60                                  | 3           | 6/8                | 750                 | 0/0         | 000         | 4                  | 1.3         | 12               | 4.0               |
| Greg Jones/98<br>Paul Miller/60                   | 3           | 5/20<br>5/13       | 250                 | 0/1<br>1/4  | 250         |                    | 0.5         | 12               | 4.0<br>3.7        |
| Jarett Kearse/98                                  | 3           | 3/7                | 428                 | 4/6         | 667         |                    | 0.5         |                  | 3.7               |
| Eric Semisch/84,86,87                             | 3           | 2/6                | 333                 | 0/0         | 000         | 5                  | 1.7         | 4                | 1.3               |
| Rob Summers/2006                                  | 3           | 2/3                | 667                 | 0/0         | 000         | 0                  | 0.0         | 4                | 1.3               |
| Dan Jennings/2010                                 | 3           | 0/1                | 000                 | 3/4         | 750         | 3                  | 1.0         | 3                | 1.0               |
| Don Vincent/60                                    | 3           |                    | 333                 | 0/0         | 000         | 0<br>3             |             | 22               | 2.0<br>0.7        |
| Ray Foster/89                                     | 2           | 9/14               | 643                 | 8/12        | 667         | 21                 | 10.5        | 26               | 13.0              |
| Chris Leonard/89,92                               | 2           | 8/17               | 471                 | 3/3         | 1.000       | 2                  | 1.0         | 25               | 12.5              |
| Wayne Yearwood/86,87                              | 2           | 9/17               | 529                 | 0/1         | 000         | ]]                 | 5.5         | 18               | 9.0               |
| Quentin Freeman/82                                | 22          | 5/13               | 385                 | 5/7         |             | 2<br>5             | 1.0         | 15               | 7.5               |
| Donnie Gipson/82                                  |             | 6/7                | 857                 | 3/3         | I.UUU       |                    | 2.5         | 15               | 7.5               |











| Name/Year(s) Played Don Vincent/56.57 | Games<br>2 | <b>FG</b><br>4/17 | Pct.<br>235 | <b>FT</b><br>7/9 | <b>Pct</b> .<br>778 | <b>Reb.</b> | <b>Avg.</b><br>7.0 | Pts<br>15 | <b>Avg</b><br>7.5 |
|---------------------------------------|------------|-------------------|-------------|------------------|---------------------|-------------|--------------------|-----------|-------------------|
| Chris Brooks/89                       | 22         | 7/16              | 438         | 1/4              | 250                 | 7           | 3.5                | 15        | 7.5<br>7.5        |
|                                       | 2          |                   |             |                  |                     | /           |                    | 13        |                   |
| Ricky Ray/63                          |            | 2/6               | 333         | 9/10             | 900                 | 9           | 2.0                |           | 6.5               |
| Phil Collins/82                       | 2          | 3/6               | 500         | 6/8              | 750                 |             | 4.5                | 12        | 6.0               |
| Wade Smith/89                         | 2          | 4/7               | 571         | 1/2              | 500                 | 7           | 3.5                | 9         | 4.5               |
| Kenny Ward/60,62                      | 2          | 4/12              | 333         | 1/2              | 500                 | 10          | 5.0                | 9         | 4.5               |
| Bob Benfield/65,67                    | 2          | 2/10              | 200         | 3/9              | 333                 | 14          | 7.0                | 7         | 3.5               |
| Marc Constantine/55,56                | 2          | 1/5               | 200         | 0/0              | 000                 | 2           | 1.0                | 2         | 1.0               |
| Thomas Kroger/89                      | 2          | 0/0               | 000         | 1/3              | 333                 | 2           | 1.0                | 1         | 0.5               |
| BillyDee Williams/2015                | 2          | 0/3               | 000         | 0/0              | 000                 | 1           | 0.5                | 0         | 0.0               |
| Shaun Jackson/89                      | 2          | 0/1               | 000         | 0/0              | 000                 | 1           | 0.5                | 0         | 0.0               |
| Edwin Bode/60,62                      | 2          | 0/2               | 000         | 0/0              | 000                 | O           | 0.0                | 0         | 0.0               |
| Tom Beynon/98                         | 2          | 0/0               | 000         | 0/0              | 000                 | 1           | 0.5                | O         | 0.0               |
| Elton Scott/98                        | 2          | 0/0               | 000         | 0/0              | 000                 | 0           | 0.0                |           | 0.0               |
| Carl Williams/98                      | 2          | 0/2               | 000         | 0/0              | 000                 | 2           | 1.0                |           | 0.0               |
| Cam Payne/2010                        | 2          | 0/0               | 000         | 0/0              | 000                 | 0           | 0.0                | 0         | 0.0               |
|                                       |            | 9/18              | 500         | 3/4              | 750                 | 3           | 3.0                | 21        | 21.0              |
| Ron Williams/67                       |            |                   |             |                  |                     |             |                    |           |                   |
| Carl Head/67                          | I          | 9/16              | 563         | 2/6              | 333                 | 4           | 4.0                | 20        | 20.0              |
| Pete White/55                         | I          | 7/15              | 467         | 5/7              | 714                 | 11          | 11.0               | 19        | 19.0              |
| Pervires Green/92                     | 1          | 5/14              | 357         | 8/12             | 667                 | 13          | 13.0               | 18        | 18.0              |
| Buddy Quertinmont/65                  | 1          | 4/10              | 400         | 5/7              | 714                 | 2           | 2.0                | 13        | 13.0              |
| John Lesher/65                        | 1          | 4/8               | 500         | 4/4              | 1.000               | 9           | 9.0                | 12        | 12.0              |
| Holman Harley/86                      | 1          | 5/18              | 278         | 1/2              | 500                 | 3           | 3.0                | 11        | 11.0              |
| Esa Ahmad/2016                        | 1          | 3/4               | 750         | 2/2              | 1.000               | 3           | 3.0                | 10        | 10.0              |
| Willie Bergines/55                    | 1          | 4/5               |             | 2/4              | 500                 | 4           | 4.0                | 10        | 10.0              |
| Marsalis Basev/92                     | 1          | 3/5               | 600         | 1/2              | 500                 | 0           | 0.0                | 10        | 10.0              |
| Ricky Robinson/92                     |            | 4/8               | 500         | 1/2              | 500                 | 4           | 4.0                | 9         | 9.0               |
| Tyrone Shaw/87                        |            | 4/5               | 800         | 0/0              | 000                 | 3           | 3.0                | 8         | 8.0               |
|                                       |            |                   |             |                  | 500                 |             |                    |           |                   |
| Gary Shaffer/65                       |            | 3/8               | 375         | 1/2              |                     |             | 1.0                | 7         | 7.0               |
| Rick Dubois/62                        | I          | 2/2               | 1.000       | 2/2              | 1.000               | 0           | 0.0                | 6         | 6.0               |
| Mike Boyd/92                          | 1          | 1/4               | 250         | 3/4              | 750                 | 2           | 2.0                | 5         | 5.0               |
| Lawrence Pollard/92                   | 1          | 2/6               | 333         | 0/1              | 000                 | 0           | 0.0                | 5         | 5.0               |
| Dave Palmer/65                        | 1          | 1/2               | 500         | 2/2              | 1.000               | 2           | 2.0                | 4         | 4.0               |
| Norman Holmes/67                      | 1          | 1/4               | 250         | 1/2              | 500                 | 6           | 6.0                | 3         | 3.0               |
| Dave Reaser/67                        | 1          | 1/7               | 143         | 1/2              | 500                 | 1           | 1.0                | 3         | 3.0               |
| Greg Ludwig/67                        | 11         | 1/3               | 333         | 1/2              | 500                 | 2           | 2.0                | 3         | 3.0               |
| Paul Whitting/55                      | 1          | 0/0               | 000         | 3/3              | 1.000               | 2           | 2.0                | 3         | 3.0               |
| Jeremy Bodkin/92                      | 1          | 1/3               | 333         | 1/2              | 500                 | 3           | 3.0                | 3         | 3.0               |
| Brooks Berry/98                       | 1          | 1/1               | 1.000       | 0/0              | 000                 | 0           | 0.0                | 3         | 3.0               |
| Teyvon Myers/2016                     | 1          | 1/1               | 1.000       | 0/0              |                     |             | 0.0                |           | 2.0               |
| Aaron Brown/2012                      |            | 1/4               | 250         | 0/0              | 000                 | 3           | 3.0                | <u>2</u>  |                   |
|                                       |            |                   | 1.000       | 0/0              |                     |             |                    |           | 2.0               |
| Dominique Rutledge/2012               |            | 1/1               |             |                  | 000                 | 6           | 6.0                |           | 2.0               |
| Keaton Miles/2012                     |            | 1/2               | 500         | 0/0              | 000                 | 0           | 0.0                | 2         | 2.0               |
| Noah Moore/82                         |            | 1/3               | 333         | 0/0              | 000                 | 3           | 3.0                | 2         | 2.0               |
| Garry Mullins/55                      | 1          | 1/1               | 1.000       | 0/0              | 000                 | 0           | 0.0                | 2         | 2.0               |
| Frank Spadafore/55                    | 1          | 1/3               | 333         | 0/4              | 000                 | 5           | 5.0                | 2         | 2.0               |
| Adam Powell/82                        | 1          | 0/0               | 000         | 2/2              | 1.000               | 0           | 0.0                | 2         | 2.0               |
| Mike Holt/55                          | 11         | 1/7               | 143         | 0/0              | 000                 | 1           | 1.0                | 2         | 2.0               |
| Bill King/55                          | 1          | 1/2               | 500         | 0/0              | 000                 | 1           | 1.0                | 2         | 2.0               |
| Duane Lewis/98                        | 1          | 1/1               | 1.000       | 0/0              | 000                 | 1           | 1.0                | 2         | 2.0               |
| Jabarie Hinds/2012                    | 1          | 0/4               | 000         | 1/5              | 200                 | 3           | 3.0                | 1         | 1.0               |
| Richard Romeo/2016                    | 1          | 0/0               | 000         | 0/0              | 000                 | 0           | 0.0                | 0         | 0.0               |
| Chase Connor/2015                     | 1          | 0/1               | 000         | 0/0              | 000                 | 0           | 0.0                | 0         | 0.0               |
| Paul Williamson/2012                  |            | 0/2               | 000         | 0/0              | 000                 | 2           | 2.0                | 0         | 0.0               |
| Josh Sowards/2009                     |            | 0/0               | 000         | 0/0              | 000                 | 0           | 0.0                | 0         |                   |
|                                       |            |                   |             |                  |                     |             |                    |           | 0.0               |
| Ted Talkington/2008                   |            | 0/0               | 000         | 0/0              | 000                 | 0           | 0.0                | 0         | 0.0               |
| Jarrett Brown/2008                    | <u> </u>   | 0/0               | 000         | 0/0              | 000                 | 0           | 0.0                | 0         | 0.0               |
| Bob Camp/65                           | 1          | 0/10              | 000         | 0/1              | 000                 | 11          | 11.0               | 0         | 0.0               |
| Devon Howe/82                         | 1          | 0/0               | 000         | 0/0              | 000                 | 5           | 5.0                | 0         | 0.0               |
| Bill Ryczaj/65                        | 1          | 0/1               | 000         | 0/0              | 000                 | 2           | 2.0                | 0         | 0.0               |
| Wayne Grimm/67                        | 1          | 0/0               | 000         | 0/0              | 000                 | 1           | 1.0                | 0         | 0.0               |
| Dick Penrod/67                        | 1          | 0/1               | 000         | 0/0              | 000                 | 0           | 0.0                | 0         | 0.0               |
| Lewis Hale/67                         | 1          | 0/0               | 000         | 0/0              | 000                 | 0           | 0.0                | 0         | 0.0               |
| Ed Harvard/67                         | 1          | 0/0               | 000         | 0/0              | 000                 | 0           | 0.0                | 0         | 0.0               |
| Andy Sorine/84                        | 1          | 0/0               | 000         | 0/0              | 000                 | 0           | 0.0                | 0         | 0.0               |
| Lee Weary/84                          |            | 0/0               | 000         | 0/0              | 000                 | OO          | 0.0                |           | 0.0               |
|                                       |            |                   |             |                  |                     |             |                    |           |                   |
| Mike Yoest/89                         |            | 0/0               | 000         | 0/0              | 000                 | 0           | 0.0                | 0         | 0.0               |
| Wilfred Kirkaldy/92                   |            | 0/1               | 000         | 0/0              | 000                 |             | 1.0                | 0         | 0.0               |
| Matt Roadcap/92                       | 1          | 0/0               | 000         | 0/0              | 000                 | 1           | 1.0                | 0         | 0.0               |
| Phil Wilson/92                        | 1          | 0/0               | 000         | 0/0              | 000                 | 0           | 0.0                | 0         | 0.0               |
| Jason D'Alesio/98                     | 1          | 0/1               | 000         | 0/0              | 000                 | 1           | 1.0                |           | 0.0               |

| <b>Top 10 Individuals</b> |     |                           |     |                           |      |
|---------------------------|-----|---------------------------|-----|---------------------------|------|
| Points                    |     | Rebounds                  |     | Scoring Average           | 9    |
| Jerry West/58,59,60       | 275 | Jerry West/58,59,60       | 124 | Jerry West/58,59,60       | 30.6 |
| Da'Sean Butler/2008,09,10 | 134 | Willie Akers/58,59,60     | 66  | Rod Thorn/62,63           | 29.3 |
| Kevin Pittsnogle/2005,06  | 123 | Kevin Jones/2009,10,11,12 | 61  | Ron Williams/67           | 21.0 |
| Rod Thorn/62,63           | 117 | Da'Sean Butler/2008,09,10 | 54  | Carl Head/67              | 20.0 |
| Kevin Jones/2009,10,11,12 | 106 | Jim Ritchie/59,60         | 51  | Pete White/55             | 19.0 |
| Mike Gansey/2005,06       | 103 | Devin Ebanks/2009,10      | 49  | Joe Alexander/2008        | 18.0 |
| Joe Mazzulla/2008,10,11   | 90  | Lee Patrone/59,60         | 45  | Pervires Greene/92        | 18.0 |
| Devin Ebanks/2009,10      | 79  | Devin Williams, 2015,16   | 40  | Kevin Pittsnogle/2005,06  | 17.6 |
| Bob Smith/57,58,59        | 78  | Mike Gansey/2005,06       | 38  | Rod Hundley/55,56,57      | 17.3 |
| Lee Patrone/59,60         | 77  | Bob Clousson/57,58,59     | 37  | Da'Sean Butler/2008,09,10 | 14.9 |









#### **2016 NCAA First Round**

Stephen F. Austin 70. No. 8/8 West Virginia 56

March 18, 2016 ● Barclays Center

Brooklyn, N.Y. ● NCAA Championship First Round

Stephen F. Austin 70 • 28-5

|     |                        |     | Total   | 3-Ptr                          |        | Rel | ooun         | nds |                      |     |     |     |     |     |                           |
|-----|------------------------|-----|---------|--------------------------------|--------|-----|--------------|-----|----------------------|-----|-----|-----|-----|-----|---------------------------|
| 22  | Player                 |     | FG-FGA  | FG-FGA                         | FT-FTA | Off | Def          | Tot | PF                   | TP  | A   | TO  | Blk | StI | Min                       |
| 00  | Walkup, Thomas         | f   | 6-15    | 2-3                            | 19-20  | 4   | 5            | 9   | 3                    | 33  | 4   | 2   | 1   | 4   | 37                        |
| 22  | Holyfield, TJ          | f   | 2-3     | 0-0                            | 0-0    | 1   | - 1          | 2   | 5                    | 4   | - 1 | 0   | 1   | 0   | 9                         |
| 01  | Floyd, Demetrious      | g   | 3-14    | 2-8                            | 1-2    | 0   | - 1          | - 1 | 2                    | 9   | 2   | 2   | 0   | 4   | 26                        |
| 04  | Charles, Ty            | g   | 0-2     | 0-0                            | 0-0    | 0   | 0            | 0   | 5                    | 0   | - 1 | 0   | 0   | 1   | 12                        |
| 10  | Pinkney, Trey          | g   | 0-1     | 0-0                            | 1-3    | 1   | 4            | 5   | 1                    | - 1 | 2   | 0   | 0   | 2   | 35                        |
| 02  | Williams, CJ           |     | 0-0     | 0-0                            | 1-4    | 1   | 4            | 5   | 3                    | - 1 | 0   | - 1 | 1   | 0   | 15                        |
| 03  | Johnson, Jared         |     | 2-5     | 2-3                            | 0-0    | 0   | 0            | 0   | 1                    | 6   | - 1 | 0   | 0   | 0   | 15                        |
| 11  | Geffrard, Clide        |     | 4-13    | 1-8                            | 5-8    | 3   | 5            | 8   | 3                    | 14  | - 1 | - 1 | 0   | 4   | 31                        |
| 12  | Cameron, Dallas        |     | 0-2     | 0-1                            | 2-2    | 0   | 2            | 2   | 2                    | 2   | 0   | 0   | 0   | - 1 | 20                        |
|     | Team                   |     |         |                                |        | 1   | 0            | - 1 |                      |     |     | - 1 |     |     |                           |
|     | Totals                 |     | 17-55   | 7-23                           | 29-39  | 11  | 22           | 33  | 25                   | 70  | 12  | 7   | 3   | 16  | 200                       |
| 3FG | % 1st Half: 3-14 21.4% | 2nd | half: 4 | 27 33.3<br>-9 44.4<br>-20 85.0 | 1% Gan | ne: | 7-55<br>7-23 | 30  | 0.9%<br>0.4%<br>1.4% |     |     |     |     |     | Deadball<br>tebounds<br>6 |

West Virginia 56 • 26-9

|     |  |     | Total   | 3-Ptr                         |        | Rel | bour                  | nds . |                   |    |     |     |     |     |                          |
|-----|--|-----|---------|-------------------------------|--------|-----|-----------------------|-------|-------------------|----|-----|-----|-----|-----|--------------------------|
| 22  | Player   |     | FG-FGA  | FG-FGA                        | FT-FTA | Off | Def                   | Tot   | PF                | TP | Α   | TO  | Blk | StI | Min                      |
| 11  | Adrian, Nathan   | f   | 0-3     | 0-2                           | 0-0    | 1   | 3                     | 4     | 4                 | 0  | 0   | - 1 | 0   | - 1 | 17                       |
| 23  | Ahmad, Esa   | f   | 3-4     | 2-2                           | 2-2    | 1   | 2                     | 3     | 1                 | 10 | - 1 | - 1 | 2   | 0   | 18                       |
| 41  | Williams, Devin  | f   | 3-10    | 0-0                           | 6-8    | 8   | 9                     | 17    | 1                 | 12 | - 1 | 5   | 0   | - 1 | 33                       |
| 02  | Carter, Jevon  | g   | 1-7     | 0-4                           | 2-4    | 0   | 2                     | 2     | 1                 | 4  | 2   | 4   | 3   | - 1 | 27                       |
| 04  | Miles Jr., Daxter  | g   | 1-3     | 0-2                           | 0-1    | 0   | - 1                   | - 1   | 4                 | 2  | - 1 | - 1 | 0   | - 1 | 25                       |
| 00  | Myers, Teyvon  |     | 1-1     | 0-0                           | 0-0    | 0   | 0                     | 0     | 1                 | 2  | 0   | - 1 | 0   | 0   | 4                        |
| 01  | Holton, Jonathan   |     | 2-3     | 1-1                           | 3-3    | 1   | 4                     | 5     | 5                 | 8  | 0   | - 1 | 0   | 0   | 22                       |
| 05  | Paige, Jaysean   |     | 4-13    | 0-3                           | 1-1    | 1   | 4                     | 5     | 4                 | 9  | - 1 | - 1 | - 1 | - 1 | 23                       |
| 12  | Phillip, Tarik   |     | 0-6     | 0-2                           | 7-8    | 2   | 4                     | 6     | 4                 | 7  | 2   | 6   | - 1 | 0   | 22                       |
| 20  | Watkins, Brandon   |     | 0-1     | 0-0                           | 0-0    | 0   | 0                     | 0     | 0                 | 0  | 0   | 0   | 0   | 0   | 3                        |
| 30  | Romeo, Richard   |     | 0-0     | 0-0                           | 0-0    | 0   | 0                     | 0     | 0                 | 0  | 0   | 0   | 0   | 0   | 2                        |
| 45  | Macon, Elijah  |     | 1-1     | 0-0                           | 0-0    | 1   | - 1                   | 2     | 2                 | 2  | 0   | - 1 | 0   | 0   | 4                        |
|     | Team   |     |         |                               |        | 2   | - 1                   | 3     |                   |    |     |     |     |     |                          |
|     | Totals   |     | 16-52   | 3-16                          | 21-27  | 17  | 31                    | 48    | 27                | 56 | 8   | 22  | 7   | 5   | 200                      |
| 3FG | 5 % 1st Half: 9-24 37.5%<br>6 % 1st Half: 3-7 42.9%<br>7 % 1st Half: 7-8 87.5% | 2nd | half: 0 | 28 25.0<br>-9 0.0<br>-19 73.7 | 1% Gan | ne: | 16-52<br>3-16<br>21-2 | 18    | .8%<br>.8%<br>.8% |    |     |     |     |     | Deadball<br>ebounds<br>3 |

Officials: Ron Groover, Larry Scirotto, Brent Hampton Technical fouls: Stephen F. Austin-None. West Virginia-Adrian, Nathan; TEAM. Attendance: 17502 2016 NCAN Men's Basketball Tournament First Round

| Score by periods  | 1st | 2nd | Total |
|-------------------|-----|-----|-------|
| Stephen F. Austin | 31  | 39  | 70    |
| Wort Virginia     | 20  | 28  | 56    |

Last FG - SFA 2nd-01:08, WVU 2nd-00:19. Largest lead - SFA by 16 2nd-01:08, WVU by 9 1st-11:28.

| Points | In<br>Paint | Off<br>T/O | 2nd<br>Chance | Fast<br>Break | Rench |
|--------|-------------|------------|---------------|---------------|-------|
| SFA    | 16          | 29         | 17            | 6             | 23    |
| WVU    | 26          | 4          | 17            | 8             | 28    |

# WVU 26 4 17 8 2 Score tied - 4 times. Lead changed - 2 times

#### Recap

Thomas Walkup scored 33 points to lead 14th-seeded Stephen F. Austin to a 70-56 victory over No. 3-seed West Virginia in a NCAA First Round game at Bardays Center in Brooklyn, New York.

"If you wrote down how to lose a game, you could probably check off just about everything that you wrote down, and that's not taking anything away from Stephen F. Austin," said West Virginia coach Bob Huggins. "I love (Stephen F. Austin coach) Brad (Underwood) to death, and Brad's done a great job with that bunch - and they played their butts off - but you could probably make a list and check it off and say, yeah, (West Virginia) did all those things."

After trailing by nine, 20-11, early in the first half, Stephen F. Austin took control of the game just minutes later by running as many as three defenders at WVU forward Devin Williams when he got the ball in the paint, and then overplaying the passing lanes which led to several Mountaineer turnovers and transition basket opportunities.

Back-to-back threes by Demetrious Floyd and Clide Geffrard reduced West Virginia's lead to three, and the Lumberjacks eventually took the lead, 27-26, on two Walkup free throws, the result of a technical foul called on Nathan Adrian when he got tangled up with C.J. Williams under the basket after Floyd made a baseline jumper.

Later, Floyd also got a transition three to go down to cap a first half that saw the Lumberjacks outscore the Mountaineers 21-8 over the remaining 11:28 to take a 31-28 advantage into the locker room.

West Virginia fought back to make it a three-point game with 10 minutes remaining on a Williams basket, but the Lumberjacks answered with free throws from Cameron, and then a big three from Lansani Johnson with 8:31 remaining.

Another three from Johnson a minute later extended SFA's lead to nine, and Walkup got the SFA advantage to double digits once again with more free throws at 6:40.

The Lumberjacks' biggest lead was 16 with 1:08 to go on a Geffrard three.

The Mountaineers shot just 30.8 percent from the floor, were unable to convert the numerous transition basket chances they had, turned the basketball over 22 times and were whistled for 27 fouls, including two technicals.

West Virginia experienced across-the-board shooting woes with the exception of freshman forward Esa Ahmad, who made three of four from the floor for 10 points - all of his scoring coming in the first half. Ahmad played 18 minutes, but only saw abbreviated action in the second half.

#### Notebook

 WVU concludes its season with a 26-9 record, tying for the fifthmost victories in a season in school history.

#### **2015 NCAA Sweet 16**

No. 1/1 Kentucky 78, No. 20/21 West Virginia 39

March 26, 2015 ● Quicken Loans Arena Cleveland. Ohio ● NCAA Championship Regional Semifinals

West Virginia 39 • 25-10

|    |                    |         | Total    | 3-Ptr                         |        | Re  | boun                   | ds  |                      |    |     |     |     |     |                       |
|----|--------------------|---------|----------|-------------------------------|--------|-----|------------------------|-----|----------------------|----|-----|-----|-----|-----|-----------------------|
| na | Player             |         | FG-FGA   | FG-FGA                        | FT-FTA | Off | Def                    | Tot | PF                   | TP | Α   | TO  | Blk | StI | Min                   |
| 01 | Holton, Jonathan   |         | 2-6      | 0-3                           | 1-3    | 8   | 3                      | 11  | 5                    | 5  | 1   | - 1 | 0   | 2   | 26                    |
| 06 | Williams, Devin    |         | 2-9      | 0-0                           | 5-8    | - 1 | 3                      | 4   | 4                    | 9  | - 1 | 2   | - 1 | 0   | 21                    |
| 03 | Staten, Juwan      | 9       | 5-13     | 2-4                           | 2-2    | 0   | 0                      | 0   | 2                    | 14 | - 1 | - 1 | 0   | - 1 | 33                    |
| 04 | Miles Jr., Daxter  | 9       | 0-3      | 0-1                           | 0-2    | 0   | - 1                    | - 1 | 1                    | 0  | 0   | 0   | 0   | 0   | 19                    |
| 14 | Browne, Gary       | 9       | 0-5      | 0-0                           | 1-2    | 0   | 4                      | 4   | 3                    | 1  | 0   | 2   | 0   | 0   | 19                    |
| 00 | Paige, Jaysean     |         | 0-0      | 0-0                           | 0-0    | 0   | 0                      | 0   | 3                    | 0  | 0   | 0   | 0   | 0   | 6                     |
| 02 | Carter, Jevon      |         | 3-8      | 0-4                           | 0-0    | 0   | 0                      | 0   | 4                    | 6  | 2   | 5   | 0   | 0   | 23                    |
| 11 | Adrian, Nathan     |         | 0-0      | 0-0                           | 0-0    | 1   | 2                      | 3   | 2                    | 0  | 0   | 0   | - 1 | 0   | 15                    |
| 12 | Phillip, Tarik     |         | 1-3      | 0-1                           | 2-2    | 0   | 2                      | 2   | 3                    | 4  | - 1 | 2   | - 1 | 0   | 14                    |
| 20 | Watkins, Brandon   |         | 0-0      | 0-0                           | 0-0    | 0   | 0                      | 0   | 1                    | 0  | 0   | 0   | 0   | 0   | 1                     |
| 21 | Williams, BillyDee |         | 0-3      | 0-2                           | 0-0    | 0   | 0                      | 0   | 0                    | 0  | - 1 | 0   | 0   | 0   | 4                     |
| 45 | Macon, Elijah      |         | 0-4      | 0-0                           | 0-0    | 2   | 3                      | 5   | 1                    | 0  | 0   | 0   | 0   | - 1 | 19                    |
|    | Team               |         |          |                               |        | - 1 | - 1                    | 2   |                      |    |     |     |     |     |                       |
|    | Totals             |         | 13-54    | 2-15                          | 11-19  | 13  | 19                     | 32  | 29                   | 39 | 7   | 13  | 3   | 4   | 200                   |
| 3  | FG % 1st Half: 1-8 | 12.5% 2 | nd half: | -28 28.<br>1-7 14.<br>4-9 44. | 3% Ga  | me: | 13-54<br>2-15<br>11-19 | 1   | 4.1%<br>3.3%<br>7.9% |    |     |     |     |     | Deadba<br>ebound<br>3 |

Kontucky 70 + 27 (

|    |  |      | Total     | 3-Ptr                             |        | Rel | boun                   | ds  |                      |    |     |     |     |     |                  |
|----|--|------|-----------|-----------------------------------|--------|-----|------------------------|-----|----------------------|----|-----|-----|-----|-----|------------------|
| u  | Player   |      | FG-FGA    | FG-FGA                            | FT-FTA | Off | Def                    | Tot | PF                   | TP | Α   | TO  | Blk | StI | Min              |
| 2  | Towns, Karl-Anthony  | f    | 0-3       | 0-0                               | 1-2    | - 1 | 1                      | 2   | 4                    | 1  | 0   | - 1 | 0   | 0   | 13               |
| 5  | Cauley-Stein, Willie   | f    | 3-5       | 0-0                               | 2-4    | 3   | 7                      | 10  | 2                    | 8  | 2   | - 1 | 3   | - 1 | 30               |
| 12 | Harrison, Aaron  | g    | 4-6       | 2-3                               | 2-2    | 0   | 2                      | 2   | 1                    | 12 | 2   | 2   | 0   | 0   | 22               |
| 16 | Harrison, Andrew   | g    | 2-6       | 0-3                               | 9-10   | 0   | 3                      | 3   | 1                    | 13 | 2   | 2   | - 1 | 4   | 20               |
| 11 | Lyles, Trey  | g    | 4-7       | 0-0                               | 6-7    | 2   | 5                      | 7   | 0                    | 14 | 2   | 0   | - 1 | - 1 | 29               |
| 0  | Lee, Marcus  |      | 2-3       | 0-0                               | 0-0    | - 1 | 4                      | 5   | 2                    | 4  | 0   | - 1 | 0   | 0   | 12               |
| 1  | Booker, Devin  |      | 5-8       | 2-5                               | 0-0    | 0   | 4                      | 4   | 2                    | 12 | - 1 | 2   | 0   | 0   | 17               |
| 3  | Ulis, Tyler  |      | 0-4       | 0-2                               | 2-3    | - 1 | - 1                    | 2   | 4                    | 2  | 4   | 0   | 0   | 0   | 26               |
| 3  | Malone, Sam  |      | 0-0       | 0-0                               | 0-0    | 0   | 0                      | 0   | 0                    | 0  | 0   | 0   | 0   | 0   | - 1              |
| 4  | Floreal, EJ  |      | 0-0       | 0-0                               | 0-0    | 0   | 0                      | 0   | 0                    | 0  | 0   | 0   | 0   | 0   | 1                |
| 5  | Hawkins, Dominique   |      | 0-2       | 0-1                               | 0-0    | 0   | 0                      | 0   | 0                    | 0  | 0   | 0   | 0   | - 1 | 3                |
| 2  | Long, Brian  |      | 0-0       | 0-0                               | 0-0    | 0   | 0                      | 0   | 0                    | 0  | 0   | 0   | 0   | 0   | 1                |
| 6  | Willis, Derek  |      | 0-1       | 0-1                               | 0-0    | 0   | 0                      | 0   | 0                    | 0  | 0   | 0   | 0   | 0   | - 1              |
| 4  | Johnson, Dakari  |      | 4-5       | 0-0                               | 4-4    | 3   | 3                      | 6   | 5                    | 12 | 0   | - 1 | 2   | 0   | 24               |
|    | Team   |      |           |                                   |        | 0   | 3                      | 3   |                      |    |     |     |     |     |                  |
|    | Totals   |      | 24-50     | 4-15                              | 26-32  | 11  | 33                     | 44  | 21                   | 78 | 13  | 10  | 7   | 7   | 200              |
| 3  | FG % 1st Half: 14-23 60.99<br>FG % 1st Half: 4-7 57.19<br>FT % 1st Half: 12-14 85.79 | 6 2n | d half: 0 | I-27 37.I<br>I-8 0.I<br>I-18 77.I | 0% Gar | ne: | 24-50<br>4-15<br>26-32 | 21  | 8.0%<br>6.7%<br>1.3% |    |     |     |     |     | Deadba<br>teboun |

Officials: Bryan Kersey, John Gaffney, Jeff Clark Technical fouls: West Virginia-None. Kentucky-None. Attendance: 19465
NCAA Tournament Sweet Stateen game Winner advances to the Ette Eight game Saturdsy, March 28 U.K #44 fouls out with 38.1 seconds left in 2nd half WVII sit flosis out with 57.8 if all in the 2nd half

| WVV #1 TOURS OUT WITH 2:36 THIT IT | ine zna | nan |       |
|------------------------------------|---------|-----|-------|
| Score by periods                   | 1st     | 2nd | Total |
| West Virginia                      | 18      | 21  | 39    |
| Kentucky                           | 44      | 34  | 78    |

Last FG - WVU 2nd-03:46, UK 2nd-01:56. Largest lead - WVU None, UK by 41 2nd-01:56. WULl lad for 00:00 UK lad for 37:29. Game, was find for 02:

# | In Off 2nd Fast | Points Paint T/O Chance Break Bench WVU 12 11 6 2 10 UK 34 16 15 13 30 | Score tied - 1 time.

#### Recap

West Virginia's NCAA Tournament run ended in Cleveland, Ohio.
Kentucky showed why it is the top-seeded team in the tournament
with a convincing 78-39 victory over the Mountaineers at Quicken Loans
Arena

West Virginia, making its first Sweet 16 appearance since beating Kentucky to reach the Final Four in 2010, saw first hand why the Wildcats are the best defensive team in the country.

The Wildcats came into tonight's game allowing opposing teams to shoot just 35.1 percent from the floor. The Mountaineers shot 24.1 percent.

West Virginia scored 39 points – tying the 39 it scored against Cincinnati in 2008 as the second fewest points scored in a game in the last 54 years.

Trey Lyles led five double-figure scorers with 14 points, Andrew Harrison scored 13, brother Aaron Harrison, Devin Booker and Dakari Johnson had 12 each.

Kentucky (37-0) began the game on an 18-2 run before a second Juwan Staten jumper ended West Virginia's scoreless drought with 11:18 remaining in the half. It was originally called a 3 but was later changed to a 2 when officials reviewed a replay of the shot when there was a

Forward Jonathan Holton followed with a lay up to give West Virginia its only consecutive baskets of the first half.

After a Holton free throw reduced Kentucky's lead to 20-7, the Wildcats went on another 14-4 flurry to push its lead to 23, 34-11, with 5:21 to go.

Dakari Johnson's jumper with 1:52 left gave Kentucky its biggest lead of the first half at 27.

In the second half, it was more of the same - West Virginia finding it difficult to get anything dose to the rim and settling for hurried shots late in the shot dock. It wasn't until 11:42 left that Jevon Carter finally ended the Mountaineers' second-half field goal drought with a driving

Staten led West Virginia with 14 points. The Mountaineers' other senior in the game, Gary Browne, scored one point and pulled down four rebounds.

#### Notebook

 The Mountaineers conclude their season with a 25-10 record, an eight-win improvement over the previous year's 17-16 record.

#### 2015 NCAA Second Round

No. 20/21 West Virginia 69, No. 12/12 Maryland 59

March 22, 2015 • Nationwide Arena Columbus. Ohio • NCAA Championship Second Round

West Virginia 69 • 25-9

|    |   |      | Total     | 3-Ptr                          |        | Rei | ooun                   | ds  |                      |    |    |     |     |     |                        |
|----|---|------|-----------|--------------------------------|--------|-----|------------------------|-----|----------------------|----|----|-----|-----|-----|------------------------|
| ar | Player  |      | FG-FGA    | FG-FGA                         | FT-FTA | Off | Def                    | Tot | PF                   | TP | Α  | TO  | Blk | Stl | Min                    |
| 01 | Holton, Jonathan  | f    | 5-10      | 1-2                            | 1-2    | 2   | 1                      | 3   | 3                    | 12 | 0  | - 1 | 0   | 1   | 29                     |
| 05 | Williams, Devin   | f    | 5-12      | 0-0                            | 6-6    | 3   | 7                      | 10  | 1                    | 16 | 2  | 2   | 0   | 1   | 32                     |
| 03 | Staten, Juwan   | g    | 2-8       | 0-1                            | 2-5    | - 1 | 1                      | 2   | 1                    | 6  | 6  | 3   | 0   | - 1 | 34                     |
| 04 | Miles Jr., Daxter   | g    | 4-8       | 2-4                            | 2-2    | 1   | 1                      | 2   | 3                    | 12 | 2  | 0   | 0   | 0   | 21                     |
| 14 | Browne, Gary  | g    | 4-6       | 3-4                            | 3-4    | 2   | 1                      | 3   | 3                    | 14 | 0  | - 1 | 0   | 5   | 20                     |
| 00 | Paige, Jaysean  |      | 0-1       | 0-1                            | 0-0    | - 1 | 0                      | - 1 | 2                    | 0  | 0  | 0   | 0   | 0   | 9                      |
| 02 | Carter, Jevon   |      | 1-7       | 1-4                            | 0-0    | - 1 | 2                      | 3   | 3                    | 3  | 0  | - 1 | 0   | 6   | 22                     |
| 10 | Connor, Chase   |      | 0-1       | 0-1                            | 0-0    | 0   | 0                      | 0   | 0                    | 0  | 0  | 0   | 0   | 0   | 2                      |
| 11 | Adrian, Nathan  |      | 0-2       | 0-2                            | 0-0    | - 1 | -1                     | 2   | 2                    | 0  | 0  | - 1 | 0   | 0   | 12                     |
| 12 | Phillip, Tarik  |      | 3-5       | 0-0                            | 0-0    | 2   | 2                      | 4   | 0                    | 6  | 1  | 0   | 0   | - 1 | - 11                   |
| 20 | Watkins, Brandon  |      | 0-0       | 0-0                            | 0-0    | 0   | 0                      | 0   | 0                    | 0  | 0  | 0   | - 1 | 0   | 2                      |
| 45 | Macon, Elijah   |      | 0-0       | 0-0                            | 0-0    | 0   | 1                      | -1  | 2                    | 0  | 0  | - 1 | 0   | 0   | 6                      |
|    | Team  |      |           |                                |        | 0   | 1                      | - 1 |                      |    |    |     |     |     |                        |
|    | Totals  |      | 24-60     | 7-19                           | 14-19  | 14  | 18                     | 32  | 20                   | 69 | 11 | 10  | 1   | 15  | 200                    |
| 31 | FG % 1st Half: 12-33 36.49<br>FG % 1st Half: 4-13 30.89<br>FT % 1st Half: 7-8 87.59 | % 2r | d half: 3 | 1-27 44.<br>1-6 50.<br>1-1 63. | 0% Gar | me: | 24-60<br>7-19<br>14-19 | 3   | 0.0%<br>6.8%<br>3.7% |    |    |     |     |     | Deadba<br>tebound<br>3 |

Manuland 50 + 28-7

| Ma | ryland 59 • 28-7   |       |    |           |                                  |        |     |                       |     |                      |    |     |     |     |     |                        |
|----|--|-------|----|-----------|----------------------------------|--------|-----|-----------------------|-----|----------------------|----|-----|-----|-----|-----|------------------------|
|    |  |       |    | Total     | 3-Ptr                            |        | Re  | boun                  | ds  |                      |    |     |     |     |     |                        |
| ar | Player   |       |    | FG-FGA    | FG-FGA                           | FT-FTA | Off | Def                   | Tot | PF                   | TP | Α   | TO  | Blk | Stl | Min                    |
| 35 | Dodd, Damonte  |       | f  | 1-2       | 0-0                              | 1-1    | 2   | 3                     | 5   | 2                    | 3  | 0   | 0   | 4   | 0   | 20                     |
| 44 | Wells, Dez   |       | f  | 3-8       | 1-2                              | 2-2    | 0   | 5                     | 5   | 5                    | 9  | 2   | 8   | 2   | 0   | 36                     |
| 02 | Trimble, Melo  |       | g  | 5-6       | 2-2                              | 3-4    | 0   | 7                     | 7   | 0                    | 15 | - 1 | 3   | 0   | - 1 | 29                     |
| 10 | Layman, Jake   |       | g  | 4-6       | 2-3                              | 0-1    | -1  | - 1                   | 2   | 3                    | 10 | 3   | 5   | 0   | 0   | 33                     |
| 20 | Pack, Richaud  |       | g  | 1-2       | 0-1                              | 0-1    | - 1 | - 1                   | 2   | 0                    | 2  | 1   | 0   | 0   | 0   | 13                     |
| 01 | Smotrycz, Evan   |       |    | 2-4       | 2-3                              | 0-0    | - 1 | 3                     | 4   | 1                    | 6  | 0   | 2   | 0   | - 1 | 16                     |
| 05 | Wiley, Dion  |       |    | 1-6       | 0-4                              | 0-1    | - 1 | - 1                   | 2   | 3                    | 2  | 0   | - 1 | 0   | - 1 | 17                     |
| 11 | Nickens, Jared   |       |    | 2-7       | 1-4                              | 1-1    | 2   | 0                     | 2   | 0                    | 6  | 0   | - 1 | 0   | 0   | 22                     |
| 15 | Cekovsky, Michal   |       |    | 2-3       | 0-0                              | 0-0    | 0   | - 1                   | - 1 | 3                    | 4  | 0   | 0   | - 1 | - 1 | 9                      |
| 21 | Ram, Varun   |       |    | 0-0       | 0-0                              | 2-2    | 0   | 0                     | 0   | 1                    | 2  | 0   | - 1 | 0   | 0   | 2                      |
| 25 | Graham, Jon  |       |    | 0-0       | 0-0                              | 0-0    | 0   | 0                     | 0   | - 1                  | 0  | 0   | 0   | 0   | 0   | 3                      |
|    | Team   |       |    |           |                                  |        | 0   | 2                     | 2   |                      |    |     | 2   |     |     |                        |
|    | Totals   |       |    | 21-44     | 8-19                             | 9-13   | 8   | 24                    | 32  | 19                   | 59 | 7   | 23  | 7   | 4   | 200                    |
| 3  | FG % 1st Half: 12-22<br>FG % 1st Half: 6-9<br>FT % 1st Half: 4-6 | 66.7% | 2n | d half: 2 | -22 40.9<br>-10 20.9<br>i-7 71.9 | 0% Gar | ne: | 21-44<br>8-19<br>9-13 | 4   | 7.7%<br>2.1%<br>9.2% |    |     |     |     |     | Deadba<br>tebound<br>1 |

Officials: Tom Eades, Terry Wymer, Terry Oglesby Technical fouls: West Virginia-None. Maryland-None.

Attendance: 19115
NCAA Tournament Third Round Game

| Score by periods | 1st | 2nd | Total |
|------------------|-----|-----|-------|
| West Virginia    | 35  | 34  | 69    |
| Maryland         | 34  | 25  | 59    |

Maryland | 34 | 25 | 59

Last FG - WVU 2nd-00:01, UMD 2nd-00:31.

est lead - WVU by 10 2nd-00:01, UMD by 4 1st-03:53. J led for 23:03. UMD led for 12:01. Game was tied for 04:56. Score tied - 6 times. Lead changed - 10 times.

#### Recap

Maryland simply had no answer for West Virginia's full-court pressure defense or sophomore forward Devin Williams in the paint.

Williams scored 16 points and grabbed 10 rebounds and West Virginia's press produced 15 steals and 23 Maryland turnovers in a 69-59 victory at Nationwide Arena in the NCAA Championship Third Round.

After leading by one at halftime. West Virginia began to take control of the game midway through the second half when senior guard Gary Browne hit back-to-back 3s, and then Williams followed with a monster dunk.

Maryland guard Melo Trimble answered with a 3 to reduce West Virginia's lead to three, 45-42, and Dez Wells added another basket inside to make it a one-point game, 45-44.

But shortly after that, Trimble, who finished with a team-high 15 points, got kicked in the back of the head by one of his own players while leaping to try and intercept a pass and he spent the remainder of the game with his hands on his head sitting on Maryland's bench.

Tarik Phillip and Wells exchanged baskets and then the Mountaineers began to methodically build their lead, first to three when Williams got one to go down in the paint, then to five when Phillip followed up his own miss and then to nine with 7:15 remaining on a pair of Daxter Miles Jr. driving layups.

Maryland went more than six minutes without a field goal before Evan Smotrycz made a 3 with 4:51 left to end the drought.

That was the dosest Maryland (28-7) could get for the remainder of the game

In the first half, West Virginia was able to get off 11 more shots, grab nine offensive rebounds and turn Maryland over nine times. However, the Terps were able to stick around because of transition baskets, either by hitting open 3s from the wing or by going to the rim.

Five different Terrapin players made 3s in the first half and Maryland shot 6 of 9 from behind the arc for 66.7 percent while West Virginia was just 4 of 13 from 3 and 12 of 33 overall from the field.

The Mountaineers' biggest lead of the first half was six, 16-10, after Staten made one of two from the line while Maryland's biggest lead of the first half was four, 31-27, when Trimble could only get one of his two free throws to go down. WVU used a 7-3 run over the remaining 3:22 of the half to take a 35-34 lead into the locker room at intermission.

#### Notebook

 The Mountaineers, who have won 24 out of 38 all-time against Maryland, will be making their sixth Sweet 16 appearance since 1998 and the third under Huggins.









#### 2015 NCAA First Round

No. 20/21 West Virginia 68, Buffalo 62

March 20, 2015 • Nationwide Arena Columbus, Ohio • NCAA Championship First Round

| Buffalo 62 • 23- | 10 |
|------------------|----|
|------------------|----|

|    |                      |        | Total      | 3-Ptr                              |        | Re  | boun                   | ds  |                      |    |    |    |     |     |                            |
|----|----------------------|--------|------------|------------------------------------|--------|-----|------------------------|-----|----------------------|----|----|----|-----|-----|----------------------------|
| 22 | Player               |        | FG-FGA     | FG-FGA                             | FT-FTA | Off | Def                    | Tot | PF                   | TP | Α  | TO | Blk | Stl | Min                        |
| 23 | Moss, Justin         | f      | 3-6        | 0-0                                | 7-11   | 0   | 7                      | 7   | 4                    | 13 | 1  | 1  | 0   | 0   | 31                         |
| 35 | Ford, Xavier         | f      | 5-9        | 3-6                                | 3-3    | 1   | - 1                    | 2   | 3                    | 16 | 0  | 2  | - 1 | 2   | 29                         |
| 01 | Bearden, Lamonte     | 9      | 3-6        | 0-0                                | 2-3    | 1   | 3                      | 4   | 4                    | 8  | 6  | 7  | 0   | 1   | 36                         |
| 10 | Skeete, Jarryn       | 9      | 0-5        | 0-4                                | 0-0    | 0   | 2                      | 2   | 1                    | 0  | 2  | 2  | 0   | 0   | 30                         |
| 11 | Evans, Shannon       | g      | 5-9        | 3-5                                | 2-2    | 0   | 2                      | 2   | 1                    | 15 | 2  | 2  | - 1 | 1   | 38                         |
| 02 | Regan, Will          |        | 1-2        | 0-1                                | 0-0    | 1   | 0                      | - 1 | 5                    | 2  | 1  | 0  | 0   | 0   | 9                          |
| 20 | Wigginton, Rodell    |        | 1-2        | 0-0                                | 2-4    | 1   | 3                      | 4   | 3                    | 4  | 0  | 3  | 0   | 0   | 16                         |
| 31 | Johnson, Raheem      |        | 2-5        | 0-0                                | 0-2    | 4   | - 1                    | 5   | 3                    | 4  | 0  | 0  | - 1 | 0   | 11                         |
|    | Team                 |        |            |                                    |        | 0   | 3                      | 3   |                      |    |    |    |     |     |                            |
|    | Totals               |        | 20-44      | 6-16                               | 16-25  | 8   | 22                     | 30  | 24                   | 62 | 12 | 17 | 3   | 4   | 200                        |
| 3  | FG % 1st Half: 2-7 2 | 8.6% 2 | nd half: 4 | I-21 52.4<br>I-9 44.4<br>I-13 76.1 | 4% Gar | me: | 20-44<br>6-16<br>16-25 | 3   | 5.5%<br>7.5%<br>4.0% |    |    |    |     |     | Deadball<br>ebounds<br>3,1 |

West Virginia 68 • 24-9

|    |                    |         | Total      | 3-Ptr                        |        | Rel | boun                   | ds  |                      |    |     |     |     |     |                           |
|----|--------------------|---------|------------|------------------------------|--------|-----|------------------------|-----|----------------------|----|-----|-----|-----|-----|---------------------------|
| 22 | Player             |         | FG-FGA     | FG-FGA                       | FT-FTA | Off | Def                    | Tot | PF                   | TP | Α   | TO  | Blk | Stl | Min                       |
| 01 | Holton, Jonathan   | f       | 0-3        | 0-1                          | 0-0    | 0   | - 1                    | - 1 | 5                    | 0  | 0   | 0   | 1   | 0   | 9                         |
| 05 | Williams, Devin    | f       | 5-6        | 0-0                          | 7-9    | 3   | 6                      | 9   | 3                    | 17 | - 1 | 5   | 0   | 1   | 28                        |
| 03 | Staten, Juwan      | 9       | 5-9        | 0-0                          | 5-7    | 0   | 3                      | 3   | 1                    | 15 | 7   | 4   | 0   | 1   | 33                        |
| 04 | Miles Jr., Daxter  | 9       | 3-8        | 2-4                          | 2-2    | 2   | - 1                    | 3   | 2                    | 10 | 0   | 0   | 0   | 0   | 21                        |
| 14 | Browne, Gary       | 9       | 1-4        | 1-3                          | 2-4    | 0   | 3                      | 3   | 3                    | 5  | 3   | 0   | 0   | 1   | 27                        |
| 00 | Paige, Jaysean     |         | 1-2        | 1-2                          | 0-0    | 0   | - 1                    | - 1 | 0                    | 3  | 0   | 0   | 0   | 1   | 7                         |
| 02 | Carter, Jevon      |         | 1-7        | 0-3                          | 3-4    | 0   | - 1                    | 1   | 0                    | 5  | 0   | 0   | 0   | 2   | 18                        |
| 11 | Adrian, Nathan     |         | 1-2        | 0-1                          | 0-0    | 2   | 0                      | 2   | 4                    | 2  | 0   | - 1 | 0   | 0   | 19                        |
| 12 | Phillip, Tarik     |         | 4-5        | 1-2                          | 0-1    | - 1 | 2                      | 3   | 1                    | 9  | 0   | 0   | 0   | 1   | 15                        |
| 20 | Watkins, Brandon   |         | 0-1        | 0-0                          | 0-0    | -1  | 0                      | 1   | 2                    | 0  | 0   | 0   | 0   | 0   | 7                         |
| 21 | Williams, BillyDee |         | 0-0        | 0-0                          | 0-0    | 0   | - 1                    | 1   | 0                    | 0  | 0   | 0   | 0   | 0   | 3                         |
| 45 | Macon, Elijah      |         | 1-2        | 0-0                          | 0-0    | 0   | - 1                    | 1   | 4                    | 2  | 0   | 2   | 0   | 0   | 13                        |
|    | Team               |         |            |                              |        | 0   | 2                      | 2   |                      |    |     |     |     |     |                           |
|    | Totals             |         | 22-49      | 5-16                         | 19-27  | 9   | 22                     | 31  | 25                   | 68 | 11  | 12  | 1   | 7   | 200                       |
| ;  | FG % 1st Half: 3-9 | 33.3% 2 | nd half: 2 | 0-23 43<br>2-7 28<br>0-15 66 | 6% Ga  | ne: | 22-49<br>5-16<br>19-27 | 3   | 4.9%<br>1.3%<br>0.4% |    |     |     |     |     | Deadball<br>Rebounds<br>3 |

fficials: Ron Groover, Raymond Styons, Wally Rutecki schnical fouls: Buffalo-None. West Virginia-None. tendance: 18417

Score by periods

West Virginia was able to hold off pesky Buffalo, 68-62, in an NCAA Tournament Second Round game at Nationwide Arena in Columbus, Ohio.

The Mountaineers (24-9) got 17 points and nine rebounds from forward Devin Williams and 15 points from guard Juwan Staten to win their first NCAA Tournament game since 2011.

Staten, who missed the last four games with knee and groin injuries, looked like the Juwan Staten of old, particularly in the first half when he scored 10 points to help West Virginia build a double-digit halftime lead.

West Virginia jumped on Buffalo from the opening tip and never trailed the MAC champions, leading by as many as 13 points midway through the first half.

But Buffalo (23-10) was able to stay in the game by getting transition baskets once the Bulls were able to break West Virginia's full-court pressure defense. An Xavier Ford 3 from the wing in transition reduced the Mountaineers' lead to five, 29-24, and then a pair of Justin Moss free throws made it a three-point game with 4:25 left in the half.

From there, West Virginia scored seven straight points - three of those coming from Jaysean Paige on a 3 and then four straight from Staten to conclude the half.

Buffalo scored the first seven points of the second half to reduce West Virginia's lead to three, 36-33, before Williams ended West Virginia's scoring drought with a conventional three-point play near the basket.

Buckets by Williams, Miles and Williams once again built the lead

A Ford 3 from the wing with 5:40 left made it a five-point game, 59-54, and then a layup by Lamonte Bearden and a three-point play from Ford pulled the Bulls to within one, 60-59.

After Staten's driving basket made it 62-59 with 2:57 to go, Buffalo tied it 15 seconds later when Ford got his third triple to go down.

Williams responded with two free throws for West Virginia, and then Moss' shot attempt close to the basket was unsuccessful and Williams rebounded his miss with 1:40 to go.

West Virginia, choosing to spread the floor and run dock, held the ball until Gary Browne was forced to take a contested 3 from the wing with 1:06 remaining. Buffalo couldn't secure Browne's miss and Williams was able to get his hand on the ball long enough for Browne to call timeout with 1:02 to go.

Staten pitched to Tarik Phillip and he arched a shot high enough to get over the defender and accurate enough to sail through the hoop with 28 seconds remaining, giving the Mountaineers a five-point lead.

A Browne free throw in the final seconds secured the victory.









#### Double-Figure Scoring Games/2016-17 26 Jevon Carte Esa Ahmad. 18 Nathan Adrian 14 Tarik Phillip. Daxter Miles J Tevvon Myers Elijah Macon. Lamont West Sagaba Konate Brandon Watkins James Bolden... James Long. **Career Double-Figure Scoring Games** Jevon Carter. Daxter Miles Jr 42 Tarik Phillip. 32 28 Nathan Adrian Esa Ahmad. Elijah Macon. Tevvon Mvers. Brandon Watkins Lamont West. Sagaba Konate James Bolden. James Long.. 20-Point Games/2016-17 Daxter Miles Jr... Jevon Carter Nathan Adrian Esa Ahmad. Lamont West Tarik Phillip... Career 20-Point Games Daxter Miles Ju Tarik Phillip. Nathan Adriar Esa Ahmad. Lamont West Double-Figure Rebounding Games/2016-17 Jevon Carter Elijah Macon. Nathan Adrian Esa Ahmad.. Brandon Watkins Career Double-Figure Rebounding Games Elijah Macon Jevon Carter **Brandon Watkins** Nathan Adrian. Fsa Ahmad Double-Doubles/2016-17 Jevon Carter. Nathan Adrian **Brandon Watkins** Elijah Macon Fsa Ahmad **Career Double-Doubles** Jevon Carter **Brandon Watkins** Nathan Adrian.. Elijah Macon... Esa Ahmad. **Pronunciation Guide**

| Elijah          | uh-LIE-juh |
|-----------------|------------|
| ElijahEsa       | É-sa       |
| Jevon           |            |
| Lamont          | luh-MAANT  |
| Maciei          | MΔH-rhai   |
| Sagaba          | SAG-uh-buh |
| Sagaba<br>Tarik | TUH-reek   |
|                 |            |
| Last Names      |            |
| Ahmad           | AAh-muhd   |
|                 |            |

## Winning Non-Conference Mark

- West Virginia finished with a winning non-conference mark for the 25th consecutive season.
- West Virginia is 133-32 against non-conference teams in regular season games in the last 13 seasons.
- The last time WVU did not post a winning non-league record was 1990-91, when WVU went 4-4 outside of conference.
- WVU is 102-26 in non-conference games under Bob Huggins.
- WVU has finished with one loss during non-conference play in eight different seasons. They were: 1981-82 when West Virginia went 11-1 out of the Atlantic 10, 1957-58 when WVU lost only to Duke in going 11-1, 1996-97 when the Mountaineers were 7-1, losing the season opener at Minnesota, 2004-05 when WVU went 10-1 outside the Big East, 2006-07 when the Mountaineers went 12-1 with their only loss to Arkansas, 2009-10 when WVU was 11-1 with its only loss at Purdue, 2014-15 when the Mountaineers had a one point home loss to LSU, finishing 12-1 and in 2016-17 when WVU finished 12-1 with a four-point loss to Temple in Brooklyn, New York.
- WVU has had one perfect non-conference regular season, 10-0, in 1997-98.

|         | Non-Conference Records Since 1990 (Regular season games only) |        |
|---------|---|--------|
| Year    | Conference  | Record |
| 1990-91 | Atlantic 10   | 4-4    |
| 1991-92 | Atlantic 10   | 7-4    |
| 1992-93 | Atlantic 10   | 8-3    |
| 1993-94 | Atlantic 10   | 8-2    |
| 1995-96 | Big East  | 5-3    |
| 1996-97 | Big East  | 7-1    |
| 1997-98 | Big East  | 10-0   |
| 1998-99 | Big East  | 6-4    |
| 1999-00 | Big East  | 8-3    |
| 2000-01 | Big East  | 9-2    |
| 2001-02 | Big East  | 7-5    |
| 2002-03 | Big East  | 9-3    |
| 2003-04 | Big East  | 8-3    |
|         | Big East  |        |
| 2005-06 | Big East  | 9-4    |
| 2006-07 | Big East  | 12-1   |
| 2007-08 | Big East  | 11-2   |
| 2008-09 | Big East  | 11-2   |
| 2009-10 | Big East  | 11-1   |
| 2010-11 | Big East  | 9-3    |
|         | Big East  |        |
| 2012-13 | Big 12  | 7-6    |
|         | Big 12  |        |
| 2014-15 | Big 12  | 12-1   |
|         | Big 12  |        |
|         | Big 12  |        |

# In The Rankings

- West Virginia is ranked No. 11 in the Associated Press poll and No. 11 in the latest USA Today Coaches poll.
- The Mountaineers began the season No. 20 in the AP poll and No. 18 in the USA Today Coaches poll.
- West Virginia has been ranked as high as No. 7 (three times in the AP poll) in both polls this season.
- The Mountaineers were ranked as high as No. 6 in the AP poll and No. 7 in the USA Today poll on Jan. 18 last season and finished No. 8 in the Associated Press poll.
- The Mountaineers have been ranked 78 weeks in the AP poll under Bob Huggins, including 31 weeks in the AP Top 10.
- West Virginia has been ranked 98 weeks since Jan. 3, 2005 in the AP poll, and 212 weeks total in school history.
- WVU has been ranked in 54 consecutive USA Today polls and for 34 straight weeks in the AP poll.
- WVU was No. 6 in the final AP poll in 2010, its highest final ranking since a No. 5 ranking in 1959-60.
- In 2010, WVU was ranked in the Top 10 for nine straight weeks the most consecutive weeks in the Top 10 since 1960.

# Against Ranked Teams

- The lowa State game marked the 298th time in school history WVU played a team ranked in the AP Top 25.
- Bob Huggins has 38 wins over ranked teams at WVU: No. 1 Baylor, No. 2 Kansas (No. 1 in USA Today Coaches Poll), No. 6 Virginia No. 24 Iowa State (2016-17), No. 1 Kansas, No. 6 Oklahoma, No. 13 Iowa State, No. 15 Baylor, No. 17 Iowa State and No. 19 Baylor (2015-16), No. 8 Kansas, No. 12 Maryland, No. 17 UConn, No. 18 Oklahoma and No. 22 Oklahoma State (2014-15), No. 8 Kansas, No. 21 Oklahoma and No. 11 Iowa State (2013-14), No. 9 Georgetown (2011-12), No. 8 Notre Dame, No. 8 Purdue, No. 11 Louisville, No. 13 Georgetown and No. 16 UConn (2010-11), No. 2 Kentucky, No. 9 Villanova, No. 15 Ole Miss, No. 19 Georgetown, No. 21 Ohio St., No. 22 Georgetown and No. 22 Pitt (2009-10), No. 2 Pitt, No. 12 Georgetown, No. 13 Villanova and No. 15 Ohio St. (2008-09) and No. 9 Duke, No. 10 Marquette and No. 15 UConn (2007-08).
- WVU's 21-point win over No. 1 Baylor was the largest loss in AP poll history by a team in its first-ever game as No. 1.
- WVU's win at No. 6 Virginia this season was its first non-conference road win over a Top 10 team since winning at No. 5 Kentucky on Dec. 20, 1957.
- WVU became the fourth team in the AP poll to beat an AP No. 1 and No. 2 team by at least 15 points each in a season.
- This season, West Virginia became the first team since Indiana in 2011-12 to beat No. 1 and No. 2 in the same season.
- This season marks the first time WVU has defeated three AP Top 10 teams in the same season, and the first time WVU has ever beaten three AP Top 6 teams in the same year.
- WVU owns 94 wins over AP-ranked teams.
- Since 1995, the Mountaineers have played 185 nationally ranked teams. The school has played 298 total games against nationally-ranked competition. That means more than 61 percent of the games against the best teams in the country have come during the last 23 seasons.
- WVU has played 136 ranked teams since the start of the 2004-05 season, winning 52 of those games.
- Bob Huggins has faced 88 ranked teams during the regular season in 10 years, the most in school history. Gale Catlett faced 66 ranked teams during the regular season in 24 years, while John Beilein faced 34 ranked teams during regular season play in five years.



Konate.







Kuh-NUH-teh

#### Preseason Bits

- West Virginia was predicted to finish second in the Big 12 Conference preseason coaches' poll. WVU finished second.
- Last year, the Mountaineers were predicted to finish sixth and finished second in the Big 12 regular season and conference tournament.
- In 12 of the last 15 seasons, the Mountaineers have finished higher than or equal to their preseason prediction.
- Junior guards Daxter Miles Jr. and Jevon Carter were named to the Preseason All-Big 12 Honorable Mention Team.

#### Academic Success

- Thirty-four of the last 35 seniors on the WVU men's basketball team have graduated on time or early since 2004.
- Jevon Carter has been named to the CoSIDA Academic All-District II First Team in 2016-17.
- In 2017, Nathan Adrian, Carter and James Long were named to the Academic All-Big 12 Men's Basketball First Team. James Bolden, Daxter Miles Jr. and Lamont West were named to the second team.
- In 2016, Carter and Miles Jr. were named to the Academic All-Big 12 Men's Basketball First Team. Adrian was named to the second team. Adrian earned first-team honors in 2015. Elijah Macon and Brandon Watkins were second-team honorees in 2015
- Three members of the 2010-11 team earned their bachelor's and master's degrees while playing at WVU under Huggins: Joe Mazzulla, Cam Thoroughman and Jonnie West.
- Nathan Adrian and James Long are currently pursuing master's degrees at WVU.
- Last year, WVU had 13 players on the Garrett Ford Academic Honor Roll with a 3.0 GPA or better.
- In 2010, 2011 and 2016, WVU men's basketball was also recognized nationally for ranking in the top 10 percent nationally among men's basketball programs for the Academic Progress Rate (APR).
- In May 2016, WVU was recognized by the NCAA for a perfect four-year APR score of 1,000.

## Player Assists

- Nathan Adrian: Has appeared in 137 career games with 72 starts ... 22 points in win over No. 1 Baylor ... first career double-double with 15 points and 14 rebounds vs. Miss. Valley St. ... career-high 23 points and 11 rebounds at lowa State ... sixth in the Big 12 in offensive rebounds ... pursuing a master's degree in sport management ... has played in the most career games on the team ... All-Big 12 Conference Third Team and All-Big 12 Conference Defensive Team in 2016-17.
- Esa Ahmad: Has started 63 of 65 career games ... first career double-double with 15 points and 10 rebounds against Kansas State ... posted a career-high 27 points in the win over Kansas ... shooting 48.2 percent from the field.
- Maciej Bender: Signed with WVU during the November 2015 signing period ... played for Poland at the U20 European Championships in 2016 .. was invited to the Poland Senior National Team training camp and was the youngest player invited to the camp ... had nine points against Miss. Valley State.
- James Bolden: Three-time selection to the Kentucky All-State Basketball Team ... suffered a torn ACL in September 2015 and missed entire freshman season ... scored six points against Mount St. Mary's in his first collegiate game ... scored 17 points in 10 minutes at Oklahoma ... scored eight points in five minutes at lowa State.
- Jevon Carter: Big 12 All-Defensive Team (15, 16 & 17) ... Big 12 Conference Defensive Player of the Year and All-Big 12 Conference Second Team ... Academic All-Big 12 Men's Basketball First Team ... two double-doubles this season ... leads the Big 12 in steals this season ... fourth all-time in school history with 215 steals ... ranks seventh nationally in steals per game ... Naismith Player of the Week on Jan. 16 ... CoSIDA Academic All-District II ... 45th in school history with 1,062 points.
- Chase Harler: Signed with West Virginia during the 2015 November signing period ... two-time West Virginia Gatorade Boys Basketball Player of the Year ... three-time West Virginia First Team All-State selection ... nine points vs. New Hampshire
- Sagaba Konate: Pennsylvania Class A State Player of the Year ... came to the United States prior to his junior year of high school ... scored 11 points and had six rebounds against Mount St. Mary's in his first collegiate game ... made first collegiate start against New Hampshire ... had 12 points in 13 minutes of action at Oklahoma State ... season-best 13 points vs. TCU ... had five blocks at Oklahoma ... has set the school record for blocks by a WVU freshman with 51.
- James Long: Made first career start on Senior Night against Iowa State ... career-high 10 points against Manhattan.
- Elijah Macon: Career-high 18 points against Stetson ... double-double with 17 points and 12 rebounds against Texas Tech ... shooting 56.4 percent from the field ... has made 25 career starts.
- Daxter Miles Jr.: 42 games in double figures, including career highs of 23 points vs. Kansas (2015) and lowa State (2017) ... has started 88 of 97 games ... 2016 Preseason All-Big 12 Honorable Mention ... Academic All-Big 12 Men's Basketball First Team ... ranked 11th in the Big 12 in steals per game last season ... game-high 22 points at Oklahoma State ... has four games of 20 points or more this season.
- Teyvon Myers: Leading scorer in junior college at 25.0 points per game on 45.4 percent shooting in 2014-15 ... started four games last season ... scored a career-high 16 points at Texas ... averaging 6.1 points per game this season.
- Tarik Phillip: Big 12 Conference Sixth Man of the Year ... matched his career high with 10 assists vs. lowa State ... career-high 22 points vs. lowa State (6-of-8 from 3) ... made first career start against Mount St. Mary's ... started the first six games of the season and has made 15 for his career ... scored a season-high 20 points at Kansas State.
- Logan Routt: Tallied 1,089 career points at Cameron High ... All-State Class A First Team ... was a three-year starter at QB ... redshirted last season ... played in his first collegiate game against Mississippi Valley State ... four points vs. UMKC.
- Brandon Watkins: Has appeared in 111 career games, making 10 starts ... has battled injuries during his WVU career ... career-high 14 points vs. K-State (2015) ... missed first six games last season recovering from ACL surgery ... scored nine points and had eight rebounds against Mount St. Mary's in season opener ... second career double-double with 11 points and 10 rebounds against VMI ... season-high 12 points vs. UMKC ... shooting 59.4 percent from the field.
- Lamont West: Redshirted last season ... scored seven points and had eight rebounds in his first collegiate game against Mount St. Mary's ... scored a career-high 21 points on 6-of-12 shooting from 3 against Oklahoma State ... scored eight points, all in the second half, at Virginia ... scored a career-high 23 points on 6-of-8 shooting from 3 against Texas ... had 10 points at Texas Tech ... shooting 79.2 percent from the free throw line.

## WVU's 1,000 Point Scorers

| Player           | Years              | Points |
|------------------|--------------------|--------|
| Jerry West       | 1958-60            | 2,309  |
| Rod Hundley      | 1955-57            | 2,180  |
| Da'Sean Butler   | 2007-10            | 2,095  |
| Wil Robinson     | 1970-72            | 1,850  |
| Kevin Jones      | 2009-12            | 1,822  |
| Greg Jones       | 1980-83            | 1,797  |
| Rod Thorn        | 1961-63            | 1,785  |
| Kevin Pittsnogle | 2003-06            | 1,708  |
| Lowes Moore      | 1976-80            | 1,696  |
| Ron Williams     | 1966-68            | 1,687  |
| Chris Brooks     | 1988-91            | 1,661  |
| Pervires Greene  | 1991-94            | 1,655  |
| Damian Owens     | 1995-98            | 1,616  |
| Darryl Bryant    | 2009-12            | 1,590  |
| Warren Baker     | 1973-76            | 1,556  |
| Mark Workman     | 1950-52            | 1,553  |
| Lester Rowe      | 1982-85            | 1,524  |
| Dale Blaney      | 1982-86            | 1,520  |
| Darryl Prue      | 1986-89            | 1,426  |
| Alex Ruoff       | 2006-09            | 1,420  |
| Ricky Robinson   | 1991-94            | 1,373  |
| Russel Todd      | 1980-83            | 1,350  |
| Tracy Shelton    | 1989-93            | 1.316  |
| Maurice Robinson | 1975-78            | 1.307  |
| Steve Berger     | 1987-90            | 1.262  |
| Juwan Staten     | 2013-15            | 1.260  |
| Chris Leonard    | 1989-92            | 1.235  |
| Marcus Goree     | 1997-00            | 1.183  |
| Marsalis Basey   | 1991-94            | 1,168  |
| Seldon Jefferson | 1995-97            | 1,168  |
| Chris Moss       | 1999-02            | 1.167  |
| Jim McCormick    | 1961-63            | 1.156  |
| Mike Boyd        | 1991-94            | 1,136  |
| Devin Williams   | 2014-16            | 1,134  |
| Eddie Becker     | 1952-54            | 1,134  |
| Bob Smith        | 1957-59            | 1,127  |
| Bob Hummell      | 1968-70            | 1,127  |
| Herbie Brooks    | 1986-89            | 1,117  |
| Tom Lowry        | 1960-69            | 1,105  |
| Lloyd Sharrar    | 1962-64<br>1956-58 | 1,104  |
|                  | 2002-58            |        |
| Tyrone Sally     |                    | 1,092  |
| Lionel Armstead  | 1999-02            | 1,083  |
| Dave Reaser      | 1966-68            | 1,071  |
| Johannes Herber  | 2003-06            | 1,069  |
| Jevon Carter     | 2015-              | 1,062  |
| Drew Schifino    | 2002-04            | 1,048  |
| Lee Patrone      | 1959-61            | 1,028  |
| Tony Robertson   | 1976-77            | 1,026  |
| Fred Schaus      | 1947-49            | 1,009  |
| Patrick Beilein  | 2003-06            | 1,001  |
| Leland Byrd      | 1944-48            | 1,000  |
|                  |                    |        |

## Latest NCAA Statistics

| Scoring Offense                       | 2lst  |
|---------------------------------------|-------|
| Scoring Defense                       | 46th  |
| Assists                               |       |
| Field Goal Percentage                 | 98th  |
| Field Goal Percentage Defense         |       |
| 3-Point Field Goals Per Game          | 153rd |
| 3-Point Field Goal Percentage         | 123rd |
| 3-Point Field Goal Percentage Defense | 185th |
| Blocked Shots                         | 46th  |
| Steals                                | 1st   |
| Turnovers Per Game                    | 100th |
| Turnover Margin                       | 1st   |
| Assist Turnover Ratio                 | 24th  |
| Free Throw Attempts                   | 15th  |
| Free Thows Made                       | 41st  |
| Free Throw Percentage                 | 261st |
| Total Steals                          |       |
| Offensive Rebounds                    | 5th   |
| Turnovers Forced                      | 1st   |
|                                       |       |
| Steals                                |       |
| Jevon Carter                          | 7th   |
| Tarik Phillip                         | 57th  |
| Assist Turnover Ratio                 |       |
| Jevon Carter                          | 87th  |
| Offensive Rebounds Per Game           |       |
| Nathan Adrian                         | 120th |
| Blocked Shots Per Game                |       |
| Sagaba Konate                         | 88th  |
| Assists Per Game                      |       |
| Jevon Carter                          | 173rd |
|                                       |       |









## Associated Press Poll

| Rank | Team           | Points | Previous |
|------|----------------|--------|----------|
| 1    | Kansas         | 1,619  | 1        |
| 2    | Villanova      | 1,517  | 2        |
| 3    | UCLA           | 1,487  | 3        |
| 4    | Gonzaga        | 1,430  | 4        |
| 5    | Oregon         | 1,364  | 6        |
| 6    | North Carolina | 1,291  | 5        |
| 7    | Arizona        | 1,252  | 7        |
| 8    | Kentucky       | 1,182  | 9        |
| 9    | Baylor         | 1,084  | 11       |
| 10   | Louisville     | 1,047  | 8        |
| 11   | West Virginia  | 958    | 10       |
| 12   | SMU            | 849    | 14       |
| 13   | Purdue         | 839    | 16       |
| 14   | Duke           | 667    | 17       |
| 15   | Cincinnati     | 634    | 18       |
| 16   | Florida State  | 631    | 15       |
| 17   | Florida        | 617    | 12       |
| 18   | Butler         | 538    | 13       |
| 19   | Saint Mary's   | 456    | 20       |
| 20   | Wichita State  | 401    | 21       |
| 21   | Virginia       | 400    | 23       |
| 22   | Notre Dame     | 394    | 19       |
| 23   | Iowa State     | 147    | 24       |
| 24   | Wisconsin      | 139    | 22       |
| 25   | Maryland       | 47     | NR       |

# **USA Today Coaches Poll**

| Rank | Team                   | Points | Previous |
|------|------------------------|--------|----------|
| 1    | Kansas                 | 795    | 1        |
| 2    | Villanova              | 743    | 2        |
| 3    | UCLA                   | 737    | 2        |
| 4    | Gonzaga                | 674    | 4        |
| 5    | Oregon                 | 655    | 6        |
| 6    | North Carolina         | 649    | 5        |
| 7    | Arizona                | 600    | 8        |
| 8    | Kentucky               | 581    | 9        |
| 9    | Louisville             | 544    | 7        |
| 10   | Baylor                 | 516    | 11       |
| 11   | West Virginia          | 462    | 10       |
| 12   | Purdue                 | 391    | 16       |
| 13   | Florida                | 347    | 12       |
| 14   | Duke                   | 345    | 14       |
| 15   | SMU                    | 303    | 19       |
| 16   | Notre Dame             | 301    | 13       |
| 17   | Florida State          | 278    | 17       |
| 18   | Cincinnati             | 262    | 20       |
| 18   | Saint Mary's           | 262    | 18       |
| 20   | Butler                 | 249    | 15       |
| 21   | Virginia               | 189    | 23       |
| 22   | Wichita State          | 184    | 22       |
| 23   | Wisconsin              | 82     | 21       |
| 24   | Iowa State             | 63     | 24       |
| 25   | Middle Tennessee State | 30     | NR       |

# Tracking The Mountaineers

| HUUMI       | ig ino mo        | untunioono        |
|-------------|------------------|-------------------|
| Date        | Associated Press | USA Today Coaches |
| Preseason   | 20               | 18                |
| November 14 | 19               | 19                |
| November 21 | 19               | 17                |
| November 28 | 25               | 19                |
| December 5  | 15               | 16                |
| December 12 | 12               | 13                |
| December 19 | 11               | 12                |
| December 26 | 11               | 12                |
| January 2   | 7                | 7                 |
| January 9   | 10               | 9                 |
| January 16  | 7                | 8                 |
| January 23  | 18               | 18                |
| January 30  | 7                | 12                |
| February 6  | 13               | 14                |
| February 13 | 9                | 12                |
| February 20 | 12               | 13                |
| February 27 | 10               | 10                |
| March 6     | 11               | 11                |

# Speciality Stats (per game)

|                      | WVU  | Opponent |
|----------------------|------|----------|
| Points off Turnovers | 24.7 | 10.4     |
| Second Chance Points | 14.4 | 10.9     |
| Points in the Paint  | 33.6 | 25.1     |
| Fast Break Points    | 5.7  | 6.3      |
| Bench Points         | 33.3 | 19.3     |
|                      |      |          |

#### **More Team Assists**

- West Virginia has made at least one 3-point field goal in 592 consecutive games.
- West Virginia is 105-75 under Bob Huggins in conference regular season games (Big 12 and Big East).
- Bob Huggins is 61-45 in Big 12 Conference games. He is 51-39 at WVU, and was 10-6 at Kansas State in 2006-07.
- West Virginia is 119-32 at the WVU Coliseum under Bob Huggins, including a 62-28 mark in league games.
- WVU is 528-152 (.781) all-time at the WVU Coliseum and 160-38 at the WVU Coliseum in the last 13 seasons.
- Bob Huggins has posted 43 conference road victories in 10 seasons at WVU, including five Big 12 road wins this season, six Big 12 road wins last season and four Big 12 road wins two years ago.
- Bob Huggins has won 107 out of his 227 games at WVU away from home.
- The Mountaineers have won 76 of their last 107 conference games at the WVU Coliseum.
- Under Bob Huggins at the WVU Coliseum, WVU is averaging 81.3 ppg while holding its opponents to 63.3 ppg.
- West Virginia is 102-26 in non-conference regular season games under Bob Huggins, including a 57-4 mark at home.
- West Virginia is 91-6 at home against non-conference teams in the last 14 years, including 72 of its last 76.
- West Virginia is 133-32 against non-conference teams in regular season games in the last 14 seasons.
- WVU has made 13 postseason appearances in the last 14 years, including the NCAA Final Four in 2010.
- WVU has reached the Sweet 16 in six of its last 10 NCAA appearances: (2015, 2010, 2008, 2006, 2005 and 1998).
- West Virginia's basketball staff has 65 years of Division I head coaching experience.

## Adrian, Carter and Phillip Earn All-Big 12 Honors

- Junior guard Jevon Carter was named the 2017 Big 12 Conference Defensive Player of the Year, named to the All-Big 12 Defensive Team and was an All-Big 12 Second Team selection.
- Carter became just the third member in Big 12 history to be a three-time selection to the All-Big 12 Defensive Team.
- Senior guard Tarik Phillip was named the Big 12 Sixth Man of the Year. Jaysean Paige won the Big 12 Sixth Man of the Year in 2016.
- Senior forward Nathan Adrian was named to the All-Big 12 Conference Third Team and was selected to the All-Big 12 Defensive Team.
- Carter and Phillip were named to the Big 12 All-Tournament Team.

## **Press Virginia**

- Press Virginia is back in full swing for the Mountaineers for the third season in a row.
- West Virginia forced a school record 40 turnovers against Manhattan.
- The Mountaineers are forcing their opponents to turn it over on 27.5 percent of their possessions, tops in the country.
- In 2014-15, the Mountaineers led the country in forced turnovers, steals and offensive rebounds. Last season, West Virginia led the country in forced turnovers.
- WVU outrebounded its opponents on the offensive glass 575 to 312 in 2014-15 and 558 to 306 last season.
- WVU forced 30 or more turnovers in three games last season. WVU had at least seven steals in all but six games and forced 14 or more turnovers in all but five games.

# **WVU To Open 2017-18 Season in Germany**

- West Virginia will open its 2017-18 basketball season in Germany against Texas A&M at Ramstein Air Base.
- The event is part of the Armed Forces Classic a series of Division I men's basketball college games that are televised from United States military bases around Veteran's Day as a morale event for service members.
- WVU and Texas A&M will meet on Nov. 10, 2017, and it will be televised by ESPN.

# **WVU Coliseum Renovations**

- The 46-year-old WVU Coliseum received a \$23-million facelift in 2016.
- The concession stands doubled from 21 points of sale in the past to 40 points of sale.
- The concourse level is adorned with new graphics, more color and easily recognizable signage to help fans to get to their seating locations more rapidly.
- Twelve new Daktronics LED boards have been added inside the inner bowl to add more color to the arena.
- Forty-three high definition television monitors have been added throughout the concourse.
- There have been 140 more toilets and three restrooms added in the concouse.
- As part of a private gift of \$1.3 million, WVU's locker room and hallway received a signifant makover.
- Phase two of the Coliseum project will involve seating improvements to the arena's interior and will start at the conclusion of the 2016-17 basketball season.

# Huggins Announces Recruiting Class

- Coach Bob Huggins inked five student-athletes to letters of intent during the November signing period.
- Teddy Allen, a 6-foot-5 wing from Mesa, Arizona, currently attends Boys Town High in Omaha, Nebraska.
- Derek Culver, a 6-foot-10 forward from Boardman, Ohio, currenty attends Warren G. Harding High.
- Wesley Harris, a 6-foot-8 forward from Jackson, Mississippi, currently attends Lawson State Community College in Birmingham, Alabama. He attended high school at Callaway High.
- D'Angelo Hunter, a 6-foot-7 wing from Louisville, Kentucky, currently attends Navarro College in Corsicana, Texas. He attended high school at Pleasure Ridge Park High.
- Brandon Knapper, a 6-foot-1 guard from South Charleston, West Virginia, currently attends Hargrave Military Academy in Chatham, Virginia. He attended high school at South Charleston High.









## Record Book

| <b>Season Scoring</b><br>Season | Points |
|---------------------------------|--------|
| 1959                            | 2,884  |
| 2017                            | 2,787  |
| 1960                            | 2,775  |
| 2008                            | 2,769  |
| 2010                            | 2,752  |
| 2016                            | 2,749  |
| 1991                            | 2,707  |
| 1998                            | 2,647  |
| 2007                            | 2,610  |
| 1962                            | 2,562  |

Season 3-Point FG Made Season 3FGM 2007 371 2006 337 2005 319 2008 264 2014 258 2017 **257** 257 2010 236 2004 2009 231

2015

Season 3-Point FG Percentage Season 44.35 1985 1983 44.19 1990 40.46 1989 38.17 2014 38.05 2007 37 51 36.60 2017 2005 36.05 2004

Season Team Steal Average Season SPG 12.33 1998 1953 1150 10.74 2015 2017 10.38 10.32 9.97 1997 2016 9.80 9.39 1952 9.11 1994

Season Team Steals Steals Season 2015 376 2017 353 343 1991 320 1997 309 299 2007 295 291 1989 2005 280

Season Assists **Assists** Season 2007 633 2010 589 578 2005 2006 576 571 2008 2017 569 1991 555 1992 535 2009

Season Steals **Player** Damian Owens Steals 97 Season Greg Jone 1983 90 89 Jevon Carter 2017 79 77 Elton Scott 1999 Jarrod West 1998 Greg Jones Alex Ruoff 72 72 1981 2007 Steve Berger 1989 68 Darryl Prue 67 67 1988 Jevon Carte 2015 Darryl Prue 1987 65 65 Damian Owens 1997 Mike Boyd 1991 63 Mike Gansey 2006 62 **62** Tarik Phillip 2017

Season Steals - Junior Class Player Steals Season Jevon Carter Steve Berger Darryl Prue 1989 68 67 1988 Damian Owens **Greg Jones** 1982 58

Season Steals Per Game **SPG** Player Season Damian Owens 1998 3.03 2.90 Greg Jones Elton Scott 1983 1999 2.72 Jevon Carter 2017 2.62 Jarrod West 2.33 1998 Steve Berger 1989 2.19 Greg Jones Mike Boyd 1981 2.18 2.10 Darryl Prue 1987 210 Damian Owens 1997 2.10

Season Blocks **Player** D'or Fisher Season **Blocks** 2004 124 John Flowers 74 70 Marcus Goree 2000 D'or Fisher 2005 66 60 58 54 Wellington Smith 2008 Phil Wilson 1993 1994 Phil Wilson 54 53 **51** Joe Alexander 2008 Wellington Smith วกกด Sagaba Konate 2017 Tim Kearney Phil Wilson 49 47 1992 Aaric Murray 2013 47 Darrell Pinckney 1987 45 41 Tim Kearney 1984 Pervires Greene 40 1994 Marcus Goree 40

**Career Offensive Rebounds** Off. Reb. **Player** Kevin Jones **Years** 2009-12 Chris Brooks 1988-91 320 1991-94 Pervires Greene 304 1991-94 Ricky Robinson 304 Devin Williams 2014-16 299 Chris Moss 1999-02 292 1997-00 284 Marcus Goree Da'Sean Butler 2007-10 270 1995-98 Damian Owens 266 Nathan Adrian 2014-239 1986-89 Darryl Prue 230 Wellington Smith 2007-10 222 Jonathan Holton 218 **Brent Solheim** 1995-98 206 John Flowers 2008-11 195 Devin Ebanks 2009-10 192

Career Games Played **Player** Da'Sean Butler **Years** GP 2007-10 146 Joe Mazzulla 2007-11 145 John Flowers 2008-11 142 Darris Nichols 2005-08 141 2007-10 140 Wellington Smith Kevin Jones 2009-12 139 137 Nathan Adrian 2014-Darryl Bryant 2009-12 135 129 Gary Browne 2012-15 Johannes Herber 2003-06 128 Patrick Beilein 2003-06 128 Kevin Pittsnogle 2003-06 128 J.D. Collins 128 127 2003-06 1986-89 127 Alex Runff 2006-09 Dale Blaney 1983-86 124 Darryl Pinckney 1984-87 123

Career 3-Point FG Made Player Alex Ruoff 3-FGM Vears 2006-09 261 Kevin Pittsnogle 2003-06 253 242 205 Patrick Beilein 2003-06 Da'Sean Butler 2007-10 Chris Leonard 1989-92 200 Darryl Bryant Frank Young 2009-12 197 2004-07 187 Lionel Armstead 1999-02 186 1991-94 169 **154** Marsalis Basev Jevon Carter 2015-Steve Berger Tracy Shelton 1987-90 145 139 1989-93 Johannes Herber 2003-06 135 Seldon Jefferson 1995-97 133 133 127 2013-14 **Eron Harris** Darris Nichols 2005-08 Mike Gansey **Daxter Miles Jr.** 2005-06 119 118 2015-2009-12 110 108 Jarrod West 1995-98 106 104 1995-96 Cyrus Jones Nathan Adrian 2014-

Career 3-Point FG Attempted Player 3-FGA 695 675 Alex Ruoff 2006-09 Patrick Beilein 2003-06 Kevin Pittsnogle 2003-06 615 Darryl Bryant Da'Sean Butler 2009-12 603 581 2007-10 2004-07 Frank Young 499 1999-02 1989-92 Lionel Armstead 493 480 Chris Leonard Jevon Carter 464 Marsalis Basey 1991-94 438

2002-05

2010-11

2013-14

103

93

89

Tyrone Sally

Casey Mitchell

Terry Henderson

**Career Steals** Steals Player Years Greg Jones 1980-83 251 1995-98 244 Damian Owens Darryl Prue 1986-89 230 215 Jevon Carter 2015-1987-90 214 Steve Berger Mike Boyd 1991-94 205 Alex Runff 2006-09 189 1991-94 182 Marsalis Basev Tracy Shelton 1989-93 159 Johannes Herber 2003-06 158 J.D. Collins 2003-06 156 154 **153** Da'Sean Butler Tarik Phillip 2015-

Career Steals Per Game **SPG** 2.10 **Player** Damian Owens Years 1995-98 **Greg Jones** 1980-83 2.06 Jevon Carter 2015-2 04 1991-94 Mike Boyd 1.86 Jonathan Hargett 1.85 2002 Seldon Jefferson Darryl Prue 1995-97 1986-89 1.82 1.81 Steve Berger 1987-90 2005-06 1998-99 Mike Gansey 1.75 1.70 Elton Scott









#### The Last Time ...

#### Team Scoring

West Virginia scored 100 or more points:

112 vs. UMKC (12/17/16)

West Virginia scored 90 or more points:

92 at Oklahoma State (12/30/16)

West Virginia scored 50 or less points:

49 vs. Texas (1/20/16)

West Virginia scored 40 or less points:

39 vs. Kentucky (3/26/15)

West Virginia shot 60 percent or better from the floor:

61.0 (36-of-59) vs. Auburn (12/5/07)

West Virginia shot 50 percent or better from the floor:

51.8 (29-of-56) vs. Iowa State (3/11/17)

West Virginia shot 70 percent or better from 3-point range:

70.0 (7-of-10) at TCU (2/9/13)

West Virginia made 40 or more field goals:

41 vs. UMKC (12/17/16)

West Virginia made 45 or more field goals:

45 vs. Maryland Eastern Shore (11/27/07)

West Virginia made 10 or more 3-pointers:

10 vs. Texas (2/20/17)

West Virginia made 15 or more 3-pointers:

15 vs. New Hampshire (11/20/16)

West Virginia made 30 or more free throws:

30 vs. Manhattan (11/28/16)

Opponent scored 90 or more points:

91 by Kansas (3/2/13)

Opponent scored 100 or more points:

105 by Wake Forest (3/19/05)

Opponent scored less than 50 points:

37 by Western Carolina (12/7/16)

Opponent scored less than 40 points:

37 by Western Carolina (12/7/16)

Opponent shot 60 percent or better from the floor:

62.5 (25-of-40) by Oklahoma State (2/4/17)

Opponent shot 50 percent or better from the floor:

54.2 (32-of-59) by Iowa State (3/11/17) Opponent shot under 25 percent from the floor:

25.0 (13-of-52) by Bethune-Cookman (11/23/15)

Opponent shot 60 percent or better from 3-point range:

60.0 (9-of-15) by Kansas (3/12/16)

Opponent made 40 or more field goals:

40 by Massachusetts (1/27/95)

Oppponent made 45 or more field goals:

46 by Notre Dame (1/25/78)

Opponent made 10 or more 3-pointers:

13 by Iowa State (3/3/17)

Opponent made 15 or more 3-pointers:

15 by Villanova (1/8/06)

Opponent made 30 or more free throws:

33 by Kansas (2/13/17)

**Team Rebounding** 

West Virginia had 50 or more rebounds:

50 vs. TCU (2/13/16)

West Virginia had 60 or more rebounds

62 vs. Loyola (12/2/13)

Opponent had 50 or more rebounds:

51 by Kentucky (3/27/10)

Other Statistics

West Virginia had 20 or more assists:

21 vs. Iowa State (3/3/17)

West Virginia had 25 or more assists:

29 vs. Mississippi Valley State (11/14/16)

Virginia had 10 or more steals:

12 at TCU (2/25/17) West Virginia had 15 or more steals:

15 vs. Baylor (1/10/17)

West Virginia had five or more blocked shots:

6 vs. Iowa State (3/11/17)

Virginia had 10 or more blocked shots:

10 vs. Oakland (12/19/12)

West Virginia had 20 or more turnovers: 20 vs. Kansas (3/12/16)

Opponent had 20 or more assists:

22 by Iowa State (2/26/14)

Opponent had 25 or more assists:

29 by Kansas (3/2/13)

Opponent had 10 or more steals:

11 by Iowa State (3/11/17) Opponent had 15 or more steals:

16 by Stephen F. Austin (3/18/16)

Opponent had five or more blocked shots:

6 by Kansas State (3/10/17)

Opponent had 10 or more blocked shots:

10 by Temple (11/25/16)

Opponent had 25 or more turnovers:

29 by Baylor (1/10/17)

National Rankings

West Virginia beat a Top 25 team at home:

West Virginia 87, No. 24 Iowa State 76 (3/3/17)

West Virginia beat a Top 10 team at home:

West Virginia 85, No. 2 Kansas 69 (1/24/17)

West Virginia beat a Top 5 team at home:

West Virginia 85, No. 2 Kansas 69 (1/24/17)

West Virginia beat a No. 1 team at home:

West Virginia 89, No. 1 Baylor 68 (1/10/17)

West Virginia beat a Top 25 team away from home:

West Virginia 66, No. 6 Virginia 57 (12/3/16)

West Virginia beat a Top 10 team away from home:

West Virginia 66, No. 6 Virginia 57 (12/3/16)

West Virginia beat a No. 1 team away from home: West Virginia 94, No. 1 Duke 90 (2/27/66), Charleston, W.Va.

West Virginia was ranked in the AP Top 25:

No. 11 on March 6, 2017

West Virginia was ranked in the AP Top 15:

No. 11 on March 6, 2017

West Virginia was ranked in the AP Top 5:

No. 5 on Feb. 8, 2010

West Virginia was ranked No. 1 by AP:

March 11, 1958

Played An Overtime Game:

West Virginia 83, Texas Tech 74 (2/18/17)

Played A Double-Overtime Game:

West Virginia 83, Texas Tech 74 (2/18/17)

Played A Triple-Overtime Game:

Pitt 98, West Virginia 95 (2/12/10)

#### The Last Time ...

#### Individual Scoring

West Virginia player scored 30 or more points:

31 by Devin Williams vs. Kansas (3/12/16)

West Virginia player scored 35 or more points:

35 by Juwan Staten vs. Kansas State (2/1/14)

West Virginia player scored 40 or more points:

43 by Da'Sean Butler vs. Villanova (2/13/09) Virginia player made 15 or more field goals:

15 by Damian Owens vs. Dayton (11/30/97)

West Virginia player made five or more 3-pointers:

5 by Jevon Carter vs. Texas (3/9/17)

West Virginia player made 10 or more free throws:

10 by Tarik Phillip vs. Texas Tech (2/18/17)

Opponent player scored 30 or more points:

33 by Thomas Walkup of Stephen F. Austin (3/18/16)

Opponent player scored 35 or more points;

41 by Andrew Wiggins of Kansas (3/8/14)

Opponent player scored 40 or more points:

41 by Andrew Wiggins of Kansas (3/8/14)

Opponent player scored 50 or more points: 55 by Austin Carr of Notre Dame (2/21/70)

Opponent player made 10 or more field goals:

10 by Kendrick Ray of Kennesaw State (12/5/15)

Opponent player made five or more 3-pointers:

6 by Naz Mitrou-Long of Iowa State (3/3/17)

Opponent player made 10 or more free throws: 11 by Johnathan Motley of Baylor (2/27/17)

#### Individual Reboundina

West Virginia player had 10 or more rebounds:

10 by Elijah Macon and Esa Ahmad vs. K-State (3/10/17)

West Virginia player had 15 or more rebounds:

17 by Devin Williams vs. Stephen F. Austin (3/18/16)

West Virginia player had 20 or more rebounds:

20 by Maurice Robinson vs. City College of NY (12/7/77) Opponent player had 10 or more rebounds:

10 by Jarrett Allen of Texas (3/9/17)

Opponent player had 15 or more rebounds:

18 by Tyler Davis of Texas A&M (1/28/17) Opponent player had 20 or more rebounds:

20 by Gerald Jordan of Pitt (1/6/96)

Other Statistics West Virginia player had 10 or more assists:

10 by Tarik Phillip vs. Iowa State (3/3/17)

West Virginia player had five or more steals: 6 by Tarik Phillip at Kansas (2/13/17)

West Virginia player had five or more blocked shots:

5 by Brandon Watkins vs. Texas (1/13/14)

Opponent player had 10 or more assists:

10 by Deonte Burton of Iowa State (1/31/17) Opponent player had five or more steals:

5 by Josh Jackson of Kansas (2/13/17) Opponent player had five or more blocks:

5 by Obi Enechionyia of Temple (11/25/16)

Three WVU players scored 20 points in the same game: Eron Harris (28), Juwan Staten (24) and Devin Williams (22)

vs. Kansas (3/8/14) Two WVU players grabbed 10 rebounds in the same game: Esa Ahmad (10) and Elijah Macon (10) vs. Kansas State

Seven WVU players scored double figures in the same game: Nathan Adrian (13), Esa Ahmad (12), Daxter Miles Jr. (12), Brandon Watkins (12), Jevon Carter (10), Teyvon Myers (10)

and Lamont West (10) vs. UMKC (12/17/16)

Six WVU players scored double figures in the same game: Esa Ahmad (14), Lamont West (13), Nathan Adrian (12), Jevon Carter (12), Teyvon Myers (11) and Tarik Phillip (10) vs. New

Hampshire (11/20/16) Five WVU players scored double figures in the same game:

Nathan Adrian (15), Teyvon Myers (12), Lamont West (12), Esa Ahmad (10 and Jevon Carter (10) vs. Mississippi Valley State





## **Media Information**

#### Mountaineer Sports Network from IMG

The Mountaineer Sports Network from IMG will provide live radio coverage via satellite on more than 30 stations statewide and throughout the East. The broadcasts can also be heard live on the Internet at WVUsports.com. Tony Caridi will handle the play-by-play, joined by analyst Jay Jacobs. Also, WVUsports.com will archive sound from Coach Huggins' weekly press conferences, features and other information about Mountaineer basketball

#### **Media Services**

Updated game notes and statistics will be available on the Internet at WVUsports.com. Game notes will be posted on the web no later than 5 p.m. the day before the game.

#### Interview Schedule

Contact the WVU Athletic Communications Office for the monthly interview schedule.

#### Big 12 Teleconference

The first installment of the Big 12 teleconference began on Dec. 12. The last remaining date is March 13. Coach Huggins' time is 11:32 a.m. Contact the Big 12 Conference to access the

#### **Postgame Procedures**

The WVU locker room is closed to the media. Per Big 12 regulations, following a 10-minute cooling off period, the visiting coach will address the media in the interview room. Coach Huggins will address the media in the interview room, following his postgame radio show

Mountaineer players are available in the interview area during Coach Huggins' radio show.

#### Big12Sports.com

The Big 12 Conference maintains its website at Big12Sports.com. It also maintains a presence on Facebook (facebook.com/Big 12), Twitter (@Big12Conference) and YouTube (youtube.com/Big12Conference).

#### 2016-17 Radio Affiliates

| Market           | Station | Frequency |
|------------------|---------|-----------|
| Beckley          | WAXS-FM | 94.1      |
| Bluefield        | WHAJ-FM | 104.5     |
| Charleston       | WMXE-FM | 100.9     |
| Clarksburg       | WPDX-FM | 104.9     |
| Cumberland, Md.  | WCBC-AM | 1270      |
| Fairmont         | WRLF-FM | 94.3      |
| Fairmont         | WTCS-AM | 1490      |
| Fisher           | WELD-FM | 101.7     |
| Hinton           | WMTD-FM | 102.3     |
| Huntington       | WWQB-FM | 102.3     |
| Keyser           | WCBC-FM | 107.1     |
| Kingwood         | WKMM-FM | 96.7      |
| Logan            | WVOW-AM | 1290      |
| Logan            | WVOW-FM | 101.9     |
| Martinsburg      | WEPM-AM | 1340      |
| Morgantown       | WZST-FM | 100.9     |
| Mullens          | WKQR-FM | 92.7      |
| New Martinsville | WETZ-AM | 1330      |
| New Martinsville | WYMJ-FM | 99.5      |
| Parkersburg      | WADC-AM | 1050      |
| Petersburg       | WQWV-FM | 103.1     |
| Ripley           | WCEF-FM | 98.3      |
| Roanoke, Va.     | WFJX-AM | 910       |
| Ronceverte       | WRON-FM | 103.1     |
| Spencer          | WVRC-AM | 1400      |
| Spencer          | WVRC-FM | 104.7     |
| St. Mary's       | WJAW-AM | 630       |
| Summersville     | WKQV-FM | 105.5     |
| Sutton           | WDBS-FM | 97.1      |
| Weirton          | WEIR-AM | 1430      |
| Wheeling         | WBBD-AM | 1400      |
|                  |         |           |



sports · entertainment · media

# West Virginia 2016-17 Roster

#### Numerical

| No. | Player           | Pos. | Ht. V   | Vt. C   | 1   | Hometown (High School/Last School)                                    |
|-----|------------------|------|---------|---------|-----|---|
| 0   | Teyvon Myers     | G    | 6-2 1   | B5 S    | r.  | Brooklyn, N.Y. (Grover Cleveland HS [Calif.]/Williston State College) |
| 2   | Jevon Carter     | G    | 6-2 2   | 00 J    | r.  | Maywood, III. (Proviso East HS)                                       |
| 3   | James Bolden     | G    | 6-0 1   | 50 r-F  | Fr. | Covington, Ky. (Holmes HS)  |
| 4   | Daxter Miles Jr. | G    | 6-3 2   | 00 J    | r.  | Baltimore, Md. (Dunbar HS/Notre Dame Prep [Mass.])                    |
| 11  | Nathan Adrian    | F    | 6-9 2   | 35 S    | r.  | Morgantown, W.Va. (Morgantown HS)                                     |
| 12  | Tarik Phillip    | G    | 6-3 1   | 95 S    | r.  | Brooklyn, N.Y. (Queen City Prep [N.C.]/Independence CC)               |
| 13  | James Long       | G    | 5-11 18 | 80 S    | r.  | Charleston, W.Va. (Woodberry Forest School/Wofford)                   |
| 14  | Chase Harler     | G    | 6-3 2   | 00 F    | r.  | Moundsville, W.Va. (Wheeling Central HS)                              |
| 15  | Lamont West      | F    | 6-8 2   | .15 r-F | Fr. | Cincinnati, Ohio (Miller Grove HS [Ga.])                              |
| 20  | Brandon Watkins  | F    | 6-9 2   | 25 S    | r.  | Decatur, Ga. (Grady HS)   |
| 21  | Logan Routt      | F    | 6-11 2  | 50 r-F  | Fr. | Cameron, W.Va. (Cameron HS)   |
| 23  | Esa Ahmad        | F    | 6-8 2   | 25 S    | 0.  | Cleveland, Ohio (Shaker Heights HS)                                   |
| 25  | Maciej Bender    | F    | 6-10 2  | 40 F    | r.  | Warsaw, Poland (Mountain Mission School)                              |
| 45  | Elijah Macon     | F    | 6-9 2   | 40 J    | r.  | Columbus, Ohio (Huntington Prep/Brewster Academy)                     |
| 50  | Sagaba Konate    | F    | 6-8 2   | 50 F    | r.  | Bamako, Mali (Kennedy Catholic HS)                                    |

Head Coach: Bob Huggins (West Virginia, '77), 10th Season at WVU, 35th Overall Associate Head Coach: Larry Harrison (Pitt, '78), 10th Season at WVU Assistant Coach: Ron Everhart (Virginia Tech, '85), Fifth Season at WVU Assistant Coach: Erik Martin (Cincinnati, '93), 10th Season at WVU Assistant to the Head Coach: Billy Hahn (Maryland, '75), 10th Season at WVU Coordinator of Basketball Operations: Josh Eilert (Kansas State, '04), 10th Season at WVU Coordinator of Player Development: Jay Kuntz (West Virginia, 12), Second Season at WVU Graduate Assistant: Richard Romeo III (West Virginia, 16), First Season at WVU

## Tale of the Tape

| luic o                         |      |       | Pu  | •        |  |  |  |  |
|--------------------------------|------|-------|-----|----------|--|--|--|--|
|                                |      | WV    | J   | Bucknell |  |  |  |  |
| GAMES PLAYED                   |      | 34    |     | 34       |  |  |  |  |
| SCORING                        |      | 278   | 7   | 2589     |  |  |  |  |
|                                |      | 82 (  | -   | 761      |  |  |  |  |
| points per game                |      | 02    | •   |          |  |  |  |  |
| scoring margin FIELD GOALS-ATT |      | +15.6 | -   | +8.8     |  |  |  |  |
|                                |      | 986-2 |     | 915-1902 |  |  |  |  |
| field goal pct                 |      | .458  | -   | .481     |  |  |  |  |
| 3 POINT FG-ATT                 |      | 257-1 |     | 277-734  |  |  |  |  |
| 3-point FG pct                 |      | .361  |     | .377     |  |  |  |  |
| 3-point FG made per            |      | 7.6   |     | 8.1      |  |  |  |  |
| FIELD GOALS-ATT (OPPONE        | NT)  | 759-1 | 791 | 830-1950 |  |  |  |  |
| field goal pct                 |      | .424  | ļ   | .426     |  |  |  |  |
| 3 POINT FG-ATT (OPPONEN        | T)   | 227-6 | 50  | 211-620  |  |  |  |  |
| 3-point FG pct                 |      | .349  | )   | .340     |  |  |  |  |
| 3-point FG made per            | game | 6.7   |     | 6.2      |  |  |  |  |
| FREE THROWS-ATT                |      | 558-8 | 323 | 480-707  |  |  |  |  |
| free throw pct                 |      | .678  | 3   | .679     |  |  |  |  |
| REBOUNDS                       |      | 1268  | 3   | 1171     |  |  |  |  |
| rebounds per game              |      | 37.3  | ;   | 34.4     |  |  |  |  |
| rebounding margin              |      | +2.6  | )   | +1.1     |  |  |  |  |
| ASSISTS                        |      | 569   | )   | 497      |  |  |  |  |
| assists per game               |      | 16.7  |     | 14.6     |  |  |  |  |
| TURNOVERS                      |      | 417   |     | 451      |  |  |  |  |
| turnovers per game             |      | 12.3  |     | 13.3     |  |  |  |  |
| turnover margin                |      | +8.7  |     | +0.6     |  |  |  |  |
| assist/turnover ratio          |      | 14    | •   | 11       |  |  |  |  |
| STEALS                         |      | 353   | :   | 244      |  |  |  |  |
| steals per game                |      | 10.4  |     | 7.2      |  |  |  |  |
| BLOCKS                         |      | 159   |     | 130      |  |  |  |  |
| blocks per game                |      | 4.7   |     | 3.8      |  |  |  |  |
| STREAK                         |      | LI    |     | W6       |  |  |  |  |
| JINEAN                         |      |       |     |          |  |  |  |  |
| SCORE BY PERIODS               | lst  | 2nd   | OT  | Total    |  |  |  |  |
| West Virginia                  | 1338 | 1402  | 47  | 2787     |  |  |  |  |
| Bucknell                       | 1237 | 1352  |     | 2589     |  |  |  |  |
|                                |      |       |     |          |  |  |  |  |

# WVU In The Big 12 (Through March 12)

| Scoring Offense (3rd)  | 82.0                       |
|--|----------------------------|
| Scoring Defense (2nd)  |                            |
| Scoring Margin (1st)   |                            |
| Free Throw Percentage (8th)  |                            |
| Field Goal Percentage (8th)  |                            |
| Field Goal Percentage Defense (3rd)  |                            |
| 3-Point Field Goal Percentage (5th)  |                            |
| 3-Point Field Goal Percentage Defense (4th)  |                            |
| Rebounding (4th)   |                            |
| Rebounding Defense (6th)   | 34.7                       |
| Rebounding Margin (6th)  |                            |
| Blocked Shots (4th)  |                            |
| Assists (1st)  |                            |
| Steals (1st)   |                            |
| Turnover Margin (1st)  |                            |
| Assist/Turnover Ratio (2nd)  | 1.4                        |
| Offensive Rebounds (Ist)   |                            |
| 3-Point Field Goals Made (4th)   |                            |
|  |                            |
| Scoring  |                            |
| Jevon Carter (14th)  | 13.1                       |
|  |                            |
| Rebounding   |                            |
| Nathan Adrian (13th)   |                            |
| Nathan Adrian (13th)Field Goal Percentage  |                            |
| Nathan Adrian (13th)   |                            |
| Nathan Adrian (13th)   | 5.9                        |
| Nathan Adrian (13th)<br>Field Goal Percentage<br>None<br>Assists<br>Jevon Carter (9th)<br>Free Throw Percentage<br>Esa Ahmad (13th)<br>Steals  | 5.9                        |
| Nathan Adrian (13th) Field Goal Percentage None Assists Jevon Carter (9th) Free Throw Percentage Esa Ahmad (13th) Steals Jevon Carter (1st)  | 5.9                        |
| Nathan Adrian (13th)   | 5.9<br>65.2<br>65.2<br>1.8 |
| Nathan Adrian (13th) Field Goal Percentage None Assists Jevon Carter (9th) Free Throw Percentage Esa Ahmad (13th) Steals Jevon Carter (1st)  | 5.9<br>65.2<br>65.2<br>1.8 |
| Nathan Adrian (13th) Field Goal Percentage None Assists Jevon Carter (9th) Free Throw Percentage Esa Ahmad (13th). Steals Jevon Carter (Ist) Tarik Phillip (4th) Nathan Adrian (13th)  |                            |
| Nathan Adrian (13th) Field Goal Percentage None Assists Jevon Carter (9th) Free Throw Percentage Esa Ahmad (13th) Steals Jevon Carter (Ist). Tarik Phillip (4th). Nathan Adrian (13th) 3-Point FG Made   |                            |
| Nathan Adrian (13th) Field Goal Percentage None Assists Jevon Carter (9th) Free Throw Percentage Esa Ahmad (13th) Steals Jevon Carter (Ist) Tarik Phillip (4th) Nathan Adrian (13th) 3-Point FG Made Jevon Carter (8th) Blocked Shots Sagaba Konate (6th)  |                            |
| Nathan Adrian (13th) Field Goal Percentage None Assists Jevon Carter (9th) Free Throw Percentage Esa Ahmad (13th) Steals Jevon Carter (1st) Tarik Phillip (4th) Nathan Adrian (13th) 3-Point FG Made Jevon Carter (8th) Blocked Shots Sagaba Konate (6th) Assist-to-Turnover Ratio                     |                            |
| Nathan Adrian (13th) Field Goal Percentage None Assists Jevon Carter (9th) Free Throw Percentage Esa Ahmad (13th) Steals Jevon Carter (Ist) Tarik Phillip (4th). Nathan Adrian (13th) 3-Point FG Made Jevon Carter (8th) Blocked Shots Sagaba Konate (6th) Assist-to-Turnover Ratio Jevon Carter (7th) |                            |
| Nathan Adrian (13th) Field Goal Percentage None Assists Jevon Carter (9th) Free Throw Percentage Esa Ahmad (13th) Steals Jevon Carter (1st) Tarik Phillip (4th) Nathan Adrian (13th) 3-Point FG Made Jevon Carter (8th) Blocked Shots Sagaba Konate (6th) Assist-to-Turnover Ratio                     |                            |











# **NATHAN ADRIAN** 6-9 | 235 | F | Sr. Morgantown HS Morgantown, W.Va. WEST YIRGINIA

## **Nathan Adrian Highs**

|         | 2e          | ason                   | Car         | eer                       |
|---------|-------------|------------------------|-------------|---------------------------|
| Minute  | s 47        | Texas Tech/2-18        | 47          | Texas Tech/2-18-17        |
| Points  | 23          | Iowa State/1-31        | 23          | Iowa State/1-31-17        |
| Rebou   | nds 14      | Miss. Valley St./11-14 | 1 14        | Miss. Valley St./11-14-16 |
| Assists | 6           | two times              | 6           | two times                 |
| Turnov  | ers 4       | Kansas State/1-21      | 4           | two times                 |
| Blocks  | 3           | Texas/3-9-17           | 3           | two times                 |
| Steals  | 4           | Texas Tech/2-18        | 4           | Texas Tech/2-18-17        |
| FGM     | 7           | three times            | 7           | three times               |
| FGA     | 13          | three times            | 13          | three times               |
| FG%     | .700 (7-10) | two times              | 1.000 (4-4) | Mount St. Mary's/11-8-13  |
| 3FGM    | 3           | two times              | 4           | two times                 |
| 3FGA    | 6           | Oklahoma/1-18          | 9           | Texas/2-15-14             |
| 3FG%    | 1.000 (3-3) | Kansas/1-24            | 1.000 (3-3) | two times                 |
| FTM     | 7           | Iowa State/1-31        | 7           | lowa State/1-31-17        |
| FTA     | 9           | Baylor/1-10            | 9           | Baylor/1-10-16            |
| FT%     | 1.000 (5-5) | Manhattan/11-28        | 1.000 (5-5) | Manhattan/11-28-16        |
|         |             |                        |             |                           |

• Has appeared in 137 career games, with 72 starts

#### West Virginia (2016-17)

- Named to the All-Big 12 Third Team and All-Big 12 Defensive Team
- Named to the Academic All-Big 12 Men's Basketball First Team
- Had six points, nine rebounds and matched his career best with three blocks against Texas
- Scored 16 points and had seven rebounds on Senior Night against lowa State
- Had 13 points, eight rebounds and five assists at TCU
- Finished with 10 points, seven rebounds, six assists and two steals at Kansas
- Scored 13 points and grabbed seven rebounds at Oklahoma
- Posted his second career double-double with a career-high 23 points and 11 rebounds at lowa State
- Had 11 points, including 3-of-3 shooting from 3, in the win over Kansas
- Scored 14 points to go with seven rebounds against Oklahoma
- Posted a career-high 22 points with six rebounds and three steals in win against No. 1 Baylor
- Scored 10 points and had six rebounds in a career-high 40 minutes at Texas Tech
- Had nine points and seven rebounds in a career-high 36 minutes at Oklahoma State
- Finished with nine points, eight rebounds, three assists and three steals against Northern Kentucky
- Posted a team-high 13 points in the win over UMKC
- Finished with 10 points, five rebounds, four assists and two steals at Virginia
- Had 15 points, seven rebounds (five offensive) and five assists against Manhattan
- Posted 13 points with seven rebounds and four assists against Temple
- Team-high 13 points to go with eight rebounds in the win over Illinois in the NIT Season Tip-Off
- Scored 12 points with seven rebounds (five offensive) and four assists against New Hampshire
- First career double-double with 15 points, 14 rebounds, six assists against Mississippi Valley State
- Team-high 13 points in the opener against Mount St. Mary's

#### West Virginia (2015-16)

- Named to the Academic All-Big 12 Men's Basketball Second Team
- Appeared in all 35 games, starting 16 contests
- Averaged 4.5 points and 3.1 rebounds per game
- Averaged 18.1 minutes per contest
- Shot 48.8 percent from the field and 40.7 percent from 3-point range
- Had 32 assists, seven blocks and 28 steals
- · Had four games in double figures
- Had a season-high 13 points on 6-of-8 shooting with three assists and two steals vs. Texas Tech

#### West Virginia (2014-15)

- Named to the Academic All-Big 12 Men's Basketball First Team
- · Appeared in all 35 games, starting four contests
- Averaged 2.8 points and 2.5 steals per contest
- Averaged 15.4 minutes per game
- Recorded 34 assists, 14 blocks and 28 steals
- Had a career-best five assists against Baylor in the Big 12 Championship

#### West Virginia (2013-14)

- Named to Academic All-Big 12 Rookie Team
- Appeared in all 33 contests, starting 18 contests
- Averaged 5.4 points and 2.9 rebounds per game
- Averaged 18.9 minutes per game
- Shot 41.6 percent from the field and 35.8 percent from 3-point range

|         |        |           | Total   |      | 3-Point | :    | F-Throw | s    | Rebounds |     |     |     |     |    |     |     |     | - 1 | Scorin | ng  |
|---------|--------|-----------|---------|------|---------|------|---------|------|----------|-----|-----|-----|-----|----|-----|-----|-----|-----|--------|-----|
| Season  | gp-gs  | min/avg   | fg-fga  | pct  | fg-fga  | pct  | ft-fta  | pct  | off      | def | tot | avg | pf  | fo | ast | to  | blk | stl | pts    | avg |
| 2013-14 | 33-18  | 625/18.9  | 64-154  | .416 | 39-109  | .358 | 12-18   | .667 | 47       | 50  | 97  | 2.9 | 93  | 5  | 24  | 15  | 20  | 30  | 179    | 5.4 |
| 2014-15 | 35-4   | 539/15.4  | 35-114  | .307 | 11-62   | .177 | 17-26   | .654 | 51       | 37  | 88  | 2.5 | 83  | 2  | 34  | 26  | 14  | 28  | 98     | 2.8 |
| 2015-16 | 35-16  | 635/18.1  | 60-123  | .488 | 22-54   | .407 | 17-30   | .567 | 53       | 56  | 109 | 3.1 | 103 | 3  | 32  | 28  | 7   | 28  | 159    | 4.5 |
| 2016-17 | 34-34  | 1028/30.2 | 116-274 | .423 | 32-105  | .305 | 71-97   | .732 | 88       | 114 | 202 | 5.9 | 70  | 0  | 100 | 51  | 14  | 46  | 335    | 9.9 |
| TOTAL   | 137-72 | 2827/20.6 | 275-665 | .414 | 104-330 | .315 | 117-171 | .684 | 239      | 257 | 496 | 3.6 | 349 | 10 | 190 | 120 | 55  | 132 | 771    | 5.6 |

Adrian, Nathan











# Esa Ahmad Highs

|         | 269         | ison              | car         | eer                     |
|---------|-------------|-------------------|-------------|-------------------------|
| Minute  | s 34        | Virginia/12-3     | 34          | Virginia/12-3-16        |
| Points  | 27          | Kansas/1-24       | 27          | Kansas/1-24-17          |
| Rebou   | nds 10      | Kansas State/3-10 | 10          | Kansas State/3-10-17    |
| Assists | 6           | Texas A&M/1-28    | 6           | Texas A&M/1-28-17       |
| Turnov  | ers 5       | two times         | 5           | four times              |
| Blocks  | 2           | four times        | 2           | nine times              |
| Steals  | 5           | Manhattan/11-28   | 5           | Manhattan/11-28-16      |
| FGM     | 10          | Kansas/1-24       | 10          | Kansas/1-24-17          |
| FGA     | 17          | Kansas/1-24       | 17          | Kansas/1-24-17          |
| FG%     | 1.000 (7-7) | Manhattan/11-28   | 1.000 (7-7) | Manhattan/11-28-16      |
| 3FGM    | 2           | two times         | 2           | three times             |
| 3FGA    | 4           | two times         | 4           | two times               |
| 3FG%    | 1.000 (1-1) | three times       | 1.000 (2-2) | Stephen F. Austin/3-18- |
| FTM     | 7           | two times         | 7           | two times               |
| FTA     | 12          | Texas A&M/1-28    | 12          | Texas A&M/1-28-17       |
| FT%     | 1.000 (7-7) | Kansas/2-13       | 1.000 (7-7) | Kansas/2-13-17          |
|         |             |                   |             |                         |

• Has appeared in 65 career games, starting 63

#### West Virginia (2016-17)

- First career double-double with 15 points and 10 rebounds vs. Kansas State in Big 12 Championship
- Scored a team-high 20 points to go with seven rebounds at Kansas
- Scored II points on 5-of-6 shooting against Kansas State
- Had nine points at Oklahoma
- Scored 14 points at Iowa State
- Had 14 points and a career-high six assists against Texas A&M
- Had his best game as a Mountaineer with a career-high 27 points and five rebounds vs. Kansas
- Scored 16 points on 7-of-11 shooting with five rebounds and two steals against TCU
- Posted a team-high 13 points at Texas Tech
- Had nine points at Oklahoma State
- Scored 12 points on 5-of-8 shooting against Northern Kentucky
- Finished with a game-high 17 points against Radford
- Scored 12 points with two steals against UMKC
- Finished with 12 points and grabbed seven rebounds against VMI
- Had 14 points and eight rebounds (six offensive) against Western Carolina
- Scored nine points and seven rebounds at Virginia, including a late 3-pointer to put WVU ahead
- Scored 19 points and a career-high five steals against Manhattan
- Posted 19 points on 8-of-13 shooting with six rebounds against Temple
- Scored nine points against Illinois in the NIT Season Tip-Off
- Had 14 points and eight rebounds against New Hampshire
- $\bullet$  Had 10 points and five rebounds against Mississippi Valley State
- Scored eight points in the season opener against Mount St. Mary's

#### West Virginia (2015-16)

- Started all 34 games in which he played
- Averaged 4.9 points and 2.7 rebounds per contest
- Averaged 18.1 minutes per contest
- Shot 44.6 percent from the field
- Had 50 assists, 19 blocks and 28 steals
- Scored 10 points against Stephen F. Austin in the NCAA Tournament
- $\bullet$  Finished with eight points and two blocks at Baylor
- $\bullet$  Had six points, four rebounds, two assists and two blocks against Texas Tech
- Posted a season-high 14 points with five rebounds against TCU
- Scored eight points with five rebounds and four assists against Bethune-Cookman
- Scored II points with eight rebounds and four assists against Stetson
- $\bullet$  Started his first collegiate game against Northern Kentucky, finished with seven points

#### High Schoo

- Led his team to the Northeast Ohio Conference Valley Division and a regional final appearance
- Averaged 26.5 points, 11.5 rebounds, 3.5 assists, 2.0 blocks and 2.0 steals as a junior
- Named Player of the Year for the Northeast Lakes District and by the Associated Press for Division I in Ohio for two consecutive years
- Named Player of the Year by Cleveland.com two years in a row
- Named to the Associated Press Division I All-Ohio Boys Basketball First Team for two years
- Named to the Associated Press Division I All-Ohio Boys Basketball Second Team as a sophomore
- Ranked in the Top 45 in the Class of 2015 by ESPN.com

|         |       |           |         |      |         |                  | Ahmad,  |      |      |      |     |     |     |    |     |     |     |       |     |      |
|---------|-------|-----------|---------|------|---------|------------------|---------|------|------|------|-----|-----|-----|----|-----|-----|-----|-------|-----|------|
|         |       |           | Total   |      | 3-Point | 3-Point F-Throws |         |      | Rebo | unds |     |     |     |    |     |     |     | Scori | ng  |      |
| Season  | gp-gs | min/avg   | fg-fga  | pct  | fg-fga  | pct              | ft-fta  | pct  | off  | def  | tot | avg | pf  | fo | ast | to  | blk | stl   | pts | avg  |
| 2015-16 | 34-34 | 617/18.1  | 54-121  | .446 | 4-18    | .222             | 53-85   | .624 | 37   | 54   | 91  | 2.7 | 61  | 0  | 50  | 48  | 19  | 28    | 165 | 4.9  |
| 2016-17 | 31-29 | 734/23.7  | 121-251 | .482 | 14-37   | .378             | 92-141  | .652 | 58   | 73   | 131 | 4.2 | 64  | 1  | 54  | 62  | 19  | 30    | 348 | 11.2 |
| TOTAL   | 65-63 | 1351/20.8 | 175-372 | .470 | 18-55   | .327             | 145-226 | .642 | 95   | 127  | 222 | 3.4 | 125 | 1  | 104 | 110 | 38  | 58    | 513 | 7.9  |









# **MACIEJ BENDER** 6-10 | 240 | F | Fr.

Mountain Mission School Warsaw, Poland



# Maciej Bender Highs

Season 17 Baylor/2-27 Minutes Miss. Valley St./11-14 Points Assists Texas/2-20 Turnovers five times Blocks three times Steals two times FGM Miss. Valley St./11-14 Manhattan/11-28 1.000 (1-1) two times 3FGM Miss. Valley St./11-14 3FG<sub>A</sub> five times 3FG% 1.000 (1-1) Miss. Valley St./11-14 FTM Western Carolina/12-7 two times .750 (3-4) Western Carolina/12-7

• Has appeared in 22 career games

#### West Virginia (2016-17)

- Grabbed two rebounds against Texas in the Big 12 Championship
- Scored two points and had two blocks at Baylor
- Had two blocks at TCU
- Played 10 minutes against Texas and finished with four rebounds and three assists
- Scored two points with a block and a steal against Oklahoma
- Finished with two points at Texas
- Scored three points with four rebounds and two blocks against Radford
- Had four rebounds in five minutes against UMKC
- Scored five points in nine minutes of action against Western Carolina
- Had four points and two assists against Manhattan
- Scored four points and grabbed four rebounds against Illinois in the NIT Season Tip-Off
- Scored nine points in 10 minutes against Mississippi Valley State
- Saw nine minutes of action in his first collegiate game against Mount St. Mary's

- Signed with WVU during the November signing period
- Played for Poland at the U2O European Championships Division B group in Chalkida, Greece in the
- Was invited to the Poland Senior National Team training camp and was the youngest player from Poland invited to the camp
- Had nine points and 10 rebounds against Russia
- Double-double with 11 points and 10 rebounds against Iceland
- Had seven points and nine rebounds against Belarus
- Averaged 8.3 points and 7.7 rebounds during the U2O European Championships
- Attended Mountain Mission School in Grundy, Virginia
- Averaged 10.8 points and 7.0 rebounds per game as a senior
- Scored 390 points while shooting 51 percent from the field
- Played for coach Pawel Mrozik at Mountain Mission
- Averaged 12.5 points, 7.5 rebounds and 1.1 blocks per game as a junior
- Played on Poland's U18/19 team at the 2015 European Championships
- Averaged 7.4 points and 3.7 rebounds per game, shooting 51.2 percent from the field
- Played AAU basketball for the West Virginia Wildcats Select


|     |      |       |         |        |      |         | Bender, Maciej |         |                   |     |     |     |     |    |    |     |    |     |     |        |     |
|-----|------|-------|---------|--------|------|---------|----------------|---------|-------------------|-----|-----|-----|-----|----|----|-----|----|-----|-----|--------|-----|
|     |      |       |         | Total  |      | 3-Point |                | F-Throw | F-Throws Rebounds |     |     |     |     |    |    |     |    |     | - [ | Scorii | ng  |
| Sea | son  | gp-gs | min/avg | fg-fga | pct  | fg-fga  | pct            | ft-fta  | pct               | off | def | tot | avg | pf | fo | ast | to | blk | stl | pts    | avg |
| 201 | 6-17 | 23-0  | 148/6.4 | 13-38  | .342 | 1-6     | .167           | 9-16    | .563              | 14  | 15  | 29  | 1.3 | 15 | 0  | 8   | 5  | 10  | 2   | 36     | 1.6 |
| TO  | TAL  | 23-0  | 148/6.4 | 13-38  | .342 | 1-6     | .167           | 9-16    | .563              | 14  | 15  | 29  | 1.3 | 15 | 0  | 8   | 5  | 10  | 2   | 36     | 1.6 |











# James Bolden Highs Season Minutes 14 two times

Points Oklahoma/2-8 Manhattan/11-28 Rebounds Assists two times Turnovers Manhattan/11-28 Blocks Radford/12-20 Manhattan/11-28 Steals Oklahoma/2-8 FGM Oklahoma/2-8 1.000 (1-1) two times 3FGM two times 3FGA Oklahoma/2-8 3FG% 1.000 (2-2) Kansas State/2-11 FTM 2 two times seven times FT% 1.000 (2-2) two times

Has appeared in 25 career games

#### West Virginia (2016-17)

- Named to the Academic All-Big 12 Men's Basketball Second Team
- Scored four points against lowa State in Big 12 Championship
- Scored three points against Kansas State in Big 12 Championship
- Had four points at Kansas
- · Scored nine points in eight minutes against Kansas State
- Had a career-high 17 points in 10 minutes at Oklahoma
- Scored eight points, including 2-of-3 from 3, in five minutes at lowa State
- Had three points against Texas A&M
- Scored three points in the win over No. 1 Baylor
- Finished with nine points on 3-of-5 shooting from 3-point range against VMI
- Scored five points against Western Carolina
- Had five points, four rebounds and two steals against Manhattan
- Scored six points on 2-of-3 shooting from 3 against New Hampshire
- Had five points against Mississippi Valley State
- Scored six points in his first collegiate game on 2-of-4 from 3-point range vs. Mount St. Mary's

#### West Virginia (2015-16)

• Sat out in 2015-16 after tearing the ACL in his right knee in September 2015

- Averaged 19.2 points, 4.8 rebounds and 3.9 assists per game and led Holmes High to a third straight Ninth Region finals appearance
- Shot 46.3 percent from the floor, including 33.8 percent on 3-pointers (69 of 204)
- Finished career with 2,024 points, 464 rebounds, 402 assists and 227 steals
- Averaged 20.8 points, 3.9 rebounds, 3.4 assists and 1.8 steals as a junior
- Led his team to the finals of the Ninth Region tournament, falling to eventual state champion
- Shot 35.2 percent from 3-point range and 82 percent at the free throw line
- One of three juniors to make the Louisville Courier-Journal's All-State First Team and one of two sophomores to make the first team in 2013. Made All-State First Team as a senior
- Named to the Lexington Herald-Leader's Boys All-State Basketball First Team as a senior, junior and
- Two-time Player of the Year by the Northern Kentucky Boys' Basketball Coaches Association and the
- Three-time selection to the Kentucky All-State Basketball Team
- Averaged 18.5 points, 4.0 assists, 4.6 rebounds and 2.6 steals as a sophomore
- Shot 42 percent from 3-point line and 80 percent from the foul line as a sophomore
- Holmes High finished the 2012-13 season with a 32-3 record and a spot in Kentucky's Sweet 16 round
- Played for coach Mark Listerman
- Played AAU basketball for the Kentucky Travelers

|         |       |         |        |      |         | Bolden, James    |        |      |     |      |      |     |    |    |     |    |     |     |       |     |
|---------|-------|---------|--------|------|---------|------------------|--------|------|-----|------|------|-----|----|----|-----|----|-----|-----|-------|-----|
|         |       |         | Total  |      | 3-Point | 3-Point F-Throws |        |      |     | Rebo | unds |     |    |    |     |    |     |     | Scori | ng  |
| Season  | gp-gs | min/avg | fg-fga | pct  | fg-fga  | pct              | ft-fta | pct  | off | def  | tot  | avg | pf | fo | ast | to | blk | stl | pts   | avg |
| 2016-17 | 25-0  | 153/6.1 | 32-69  | .464 | 22-49   | .449             | 8-14   | .571 | 7   | 14   | 21   | 0.8 | 21 | 0  | 8   | 9  | 1   | 8   | 94    | 3.8 |
| TOTAL   | 25-0  | 153/6.1 | 32-69  | .464 | 22-49   | .449             | 8-14   | .571 | 7   | 14   | 21   | 0.8 | 21 | 0  | 8   | 9  | 1   | 8   | 94    | 3.8 |









# **JEVON CARTER**

6-2 | 200 | G | Jr.

Proviso East HS Maywood, III.



## **Jevon Carter Highs**

|            | 269   | ISON              | La          | reer                      |
|------------|-------|-------------------|-------------|---------------------------|
| Minutes    | 45    | Texas Tech/2-18   | 45          | Texas Tech/2-18-17        |
| Points     | 24    | two times         | 28          | VMI/11-26-14              |
| Rebounds   | 11    | Oklahoma/1-18     | 11          | Oklahoma/1-18-17          |
| Assists    | 9     | Kansas/1-24       | 9           | Kansas/1-24-17            |
| Turnovers  | 4     | three times       | 5           | four times                |
| Blocks     | 1     | six times         | 3           | Stephen F. Austin/3-18-16 |
| Steals     | 6     | two times         | 6           | four times                |
| FGM        | 9     | two times         | 12          | VMI/11-26-14              |
| FGA        | 18    | Oklahoma/1-18     | 18          | Oklahoma/1-18-17          |
| FG% 1.000  | (5-5) | Radford/12-20     | 1.000 (5-5) | Radford/12-20-16          |
| 3FGM       | 5     | Texas/3-9         | 7           | Baylor/2-28-15            |
| 3FGA       | 9     | Oklahoma/1-18     | 13          | Baylor/2-28-15            |
| 3FG% 1.000 | (2-2) | Kansas/2-13       | 1.000 (2-2) | two times                 |
| FTM        | 6     | Kansas State/1-21 | 7           | N. Kentucky/11-13-15      |
| FTA        | 8     | two times         | 8           | two times                 |
| FT% 1.000  | (5-5) | two times         | 1.000 (7-7) | N. Kentucky/11-13-15      |
|            |       |                   |             |                           |

• Has appeared in 104 games, starting 72

#### West Virginia (2016-17)

- Named the Big 12 Conference Defensive Player of the Year
- Named to the All-Big 12 Conference Second Team
- Named to the All-Big 12 Defensive Team for the third year in a row
- Named to the Big 12 All-Tournament Team
- Named to the USBWA All-District II Team
- Preseason All-Big 12 Honorable Mention
- Named to the Academic All-Big 12 Men's Basketball First Team
- Had 18 points against Iowa State in the Big 12 Championship
- Scored 21 points with five 3-point field goals against Texas in the Big 12 Championship
- $\bullet$  Scored his 1,000 career point in his 100th career game at Baylor and finished with 18 points
- Scored a team-high 15 points at TCU
- Had 24 points for the second game in a row against Texas along with 10 rebounds
- Scored a season-high 24 points in 45 minutes of action against Texas Tech
- Finished with 11 points at Kansas
- Scored a game-high 19 points with nine rebounds against Kansas State
- Posted a game-high 19 points to go with nine rebounds against Texas A&M
- Nearly had a triple-double with nine points, eight rebounds and nine assists vs. Kansas
- Second double-double in as many games with 14 points and 10 rebounds at Kansas State
- First career double-double with 23 points, 11 rebounds and six assists against Oklahoma
- $\bullet$  Naismith Men's Basketball Player of the Week on Jan. 16
- Posted 17 points for the second consecutive game at Texas
- Had 17 points, seven assists and five steals in the win over No. 1 Baylor
- Scored 13 points, including three 3-point field goals in the second half, against TCU
- Scored II points, with six assists and four steals in a career-high 40 minutes at Texas Tech
- Finished with 15 points, six assists and four steals at Oklahoma State
   Had 11 points, seven rebounds, four assists and four steals against Northern Kentucky
- Scored 15 points on 5-of-5 shooting with five assists and three steals against Radford
- Stoled to bollits out 2,01.2 studoning with tine assists and tillee steats again
- $\bullet$  Had 10 points, six assists and three steals against UMKC
- Season-high 13 points and match his career best with six steals against Western Carolina
- Finished with a team-high 11 points to go with five assists and three steals at Virginia
- $\bullet$  Scored 10 points, had six rebounds and posted six steals in the NIT Season Tip-Off against Illinois
- Scored 12 points to go with five steals against New Hampshire
- Had 10 points, eight assists and four steals against Mississippi Valley State
- $\bullet$  Scored 10 points in the season opener against Mount St. Mary's

#### West Virginia (2015-16)

- Named to the All-Big 12 Defensive Team
- Named to the Academic All-Big 12 Men's Basketball First Team
- Started all 35 contests at point guard
- Averaged 9.5 points and 2.9 rebounds per game
- Led the team with 114 assists and 59 steals
- Was 11th in the Big 12 in assists per game

#### West Virginia (2014-15)

- Named to the All-Big 12 Defensive Team
- Named to the Academic All-Big 12 Rookie Team
- Appeared in all 35 games, starting four contests
- Averaged 8.1 points and 2.3 rebounds per game
  Led the Mountaineers in steals with 67

| Carter, Jevon |  |
|---------------|--|

|         |        |           | Total   |      | 3-Point |      | F-Throw | s    | Rebounds |     |     |     |     |    |     |     | Scori | ng  |      |      |
|---------|--------|-----------|---------|------|---------|------|---------|------|----------|-----|-----|-----|-----|----|-----|-----|-------|-----|------|------|
| Season  | gp-gs  | min/avg   | fg-fga  | pct  | fg-fga  | pct  | ft-fta  | pct  | off      | def | tot | avg | pf  | fo | ast | to  | blk   | stl | pts  | avg  |
| 2014-15 | 35-4   | 832/23.8  | 95-264  | .360 | 48-153  | .314 | 47-61   | .770 | 39       | 43  | 82  | 2.3 | 67  | 0  | 62  | 41  | 3     | 67  | 285  | 8.1  |
| 2015-16 | 35-35  | 970/27.7  | 111-290 | .383 | 44-144  | .306 | 67-90   | .744 | 25       | 75  | 100 | 2.9 | 85  | 0  | 114 | 58  | 10    | 59  | 333  | 9.5  |
| 2016-17 | 34-33  | 1079/31.7 | 150-337 | .445 | 62-167  | .371 | 82-106  | .774 | 34       | 133 | 167 | 4.9 | 84  | 0  | 132 | 63  | 8     | 89  | 444  | 13.1 |
| TOTAL   | 104-72 | 2881/27.7 | 356-891 | .400 | 154-464 | .332 | 196-257 | .763 | 98       | 251 | 349 | 3.4 | 236 | 0  | 308 | 162 | 21    | 215 | 1062 | 10.2 |









Minutes

# **CHASE HARLER** 6-3 | 200 | G | Fr.

Wheeling Central Catholic HS Moundsville, W.Va.



# **Chase Harler Highs**

#### Season

two times

New Hampshire/11-20 Points Mount St. Mary's/11-11 Rebounds Assists three times Turnovers four times Blocks New Hampshire/11-20 Steals FGM New Hampshire/11-20 FGA New Hampshire/11-20 Miss. Valley St./11-14 FG% 3FGM New Hampshire/11-20 3FGA New Hampshire/11-20 3FG% .600 (3-5) New Hampshire/11-20 FTM three times FTA three times .500 (1-2) three times

• Has appeared in 16 career games

#### West Virginia (2016-17)

- Saw two minutes of action at Baylor
- Played four minutes at TCU
- · Saw two minutes of action against Texas
- Played three minutes at lowa State
- Scored two points against Radford
- Had four points in five minutes against UMKC
- Scored three points and had two assists against Manhattan
- Had nine points on 3-of-5 shooting from 3-point range against New Hampshire
- Scored first career basket against Mississippi Valley State and finished with three points
- Scored one free throw against Mount St. Mary's in his collegiate debut

#### High Schoo

- Came to West Virginia from Wheeling Central HS
- Signed with the Mountaineers during the November signing period
- Two-time West Virginia Gatorade Boys Basketball Player of the Year
- Averaged 24.4 points, 6.7 rebounds, 2.4 assists and 1.4 blocks per game as a senior
- USA Today American Family Insurance All-USA West Virginia Player of the Year
- Three-time West Virginia First Team All-State selection
- $\bullet$  Led Wheeling Central to the Class A W.Va. state championship finals
- Helped the Maroon Knights to the 2014 championship and a runner-up finish in 2015
- Appeared in the North-South Boys Basketball game
- Captain of the Class A All-State Team
- Three-time selection to the All-OVAC First Team
- Played for coach Mel Stephens
- Set the school record for career points in his junior year
- Averaged 24.5 points, 6.0 rebounds, 4.0 assists and 1.7 blocks per game as a junior
- $\bullet$  Played AAU basketball with the West Virginia Wildcats Select
- Averaged 22 points, seven rebounds and four assists on Wheeling Central's Class A state championship winning team as a sophomore

|         |       |         |        |      |         |      | Harler, C | Chase |     |      |      |     |    |    |     |    |   |
|---------|-------|---------|--------|------|---------|------|-----------|-------|-----|------|------|-----|----|----|-----|----|---|
|         |       |         | Total  |      | 3-Point | :    | F-Throw   | s     |     | Rebo | unds |     |    |    |     |    |   |
| Season  | gp-gs | min/avg | fg-fga | pct  | fg-fga  | pct  | ft-fta    | pct   | off | def  | tot  | avg | pf | fo | ast | to | b |
| 2016-17 | 16-0  | 95/5.9  | 8-28   | .286 | 4-13    | .308 | 3-7       | .429  | 1   | 5    | 6    | 0.4 | 11 | 0  | 8   | 4  |   |

3-7

4-13





0.4



0



Scoring pts avg

23 1.4 23 1.4

8-28

95/5.9

# **SAGABA KONATE**

6-8 | 250 | F | Fr.

Kennedy Catholic HS Bamako, Mali



## Sagaba Konate Highs

Season 20 two times Minutes TCU/1-7 Points TCU/1-7 Assists two times Kansas State/1-21 Turnovers Blocks Oklahoma/2-8 New Hampshire/11-20 Steals two times two times FG% 1.000 (4-4) Texas/2-20 3FGM

3FGA 0 3FG% .000

FTM 5 Mount St. Mary's/ll-ll FTA 6 Mount St. Mary's/ll-ll FT% 1.000 (2-2) seven times

• Has appeared in 34 career games

#### West Virginia (2016-17)

- Blocked three shots against Iowa State in Big 12 Championship
- Had six rebounds and had two blocks against Kansas State in Big 12 Championship
- Finished with six points, four rebounds, two blocks and two steals against Texas
- Scored four points with five rebounds and three blocks against lowa State
- Had four points at TCU
- Scored eight points on 4 of 4 shooting from the field against Texas
- Scored four points against Texas Tech
- Finished with six points and four rebounds against Kansas State
- Recorded five blocked shots at Oklahoma
- Had four points and four rebounds at lowa State
- Scored four points and grabbed four rebounds against Texas A&M
- · Had eight points and four rebounds against Kansas
- Had four points and four rebounds at Kansas State
- Scored 13 points and grabbed eight rebounds (six offensive) with three blocks against TCU
- Had six points and four rebounds at Texas Tech
- Scored 12 points in 13 minutes at Oklahoma State
- Finished with six points (3-3 from field) and four blocks in eight minutes vs. Northern Kentucky
- Had three points and a block against Radford
- Finished with four points and two steals against UMKC
- Had five points, four rebounds, four blocks and two steals in 13 minutes vs. Western Carolina
- Had seven points, four rebounds and two blocks against Manhattan
- Scored five points and grabbed four steals against Illinois in the NIT Season Tip-Off
- Made his first collegiate start and had three steals against New Hampshire
- Finished with eight points, five rebounds and three blocks against Mississippi Valley State
- Scored II points and grabbed six rebounds in his first collegiate game against Mount St. Mary's

#### High School

- Signed with West Virginia during the November signing period
- Came to West Virginia from Kennedy Catholic HS in Hermitage, Pennsylvania
- Led Kennedy Catholic to its first Pennsylvania state championship in 15 years in 2016
- Scored 17 points, grabbed 22 rebounds and blocked two shots in the finals against MC&S
- Averaged 15.5 points, 11.1 rebounds and 2.2 blocks per game as a senior
- Pennsylvania Class A State Player of the Year
- Scored 27 points and grabbed 27 rebounds against Lincoln Park Charter
- Had 14 points and 15 rebounds against Constitution
- Averaged 16.3 points, 10.5 rebounds and 2.9 blocks per game as a junior
- Played for coach Rick Mancino
- Helped lead Kennedy Catholic to a 24-5 record as a junior
- Came to the United States prior to his junior year
- Played AAU Basketball for the Penn Ohio Athletic Club

|    |        |       |          |        |      |         |      | Konate, S | agaba | 1   |      |       |     |    |    |     |    |     |     |       |     |
|----|--------|-------|----------|--------|------|---------|------|-----------|-------|-----|------|-------|-----|----|----|-----|----|-----|-----|-------|-----|
|    |        |       |          | Total  |      | 3-Point |      | F-Throw   | s     |     | Rebo | ounds |     |    |    |     |    |     |     | Scori | ng  |
| Se | eason  | gp-gs | min/avg  | fg-fga | pct  | fg-fga  | pct  | ft-fta    | pct   | off | def  | tot   | avg | pf | fo | ast | to | blk | stl | pts   | avg |
| 20 | 016-17 | 34-1  | 379/11.1 | 59-104 | .567 | 0-0     | .000 | 27-42     | .643  | 43  | 57   | 100   | 2.9 | 71 | 0  | 9   | 31 | 51  | 14  | 145   | 4.3 |
| TO | DTAL   | 34-1  | 379/11.1 | 59-104 | .567 | 0-0     | .000 | 27-42     | .643  | 43  | 57   | 100   | 2.9 | 71 | 0  | 9   | 31 | 51  | 14  | 145   | 4.3 |











# James Long Highs

|         | 260         | 12011              | Ld          | ileei                    |
|---------|-------------|--------------------|-------------|--------------------------|
| Minute  | s 12        | Western Carolina/1 | 2-7 12      | Western Carolina/12-7-16 |
| Points  | 10          | Manhattan/11-28    | 10          | Manhattan/11-28-16       |
| Rebour  | nds 1       | three times        | 1           | four times               |
| Assists | 2           | New Hampshire/11   | -20 2       | New Hampshire/11-20-16   |
| Turnov  | ers 1       | two times          | 1           | two times                |
| Blocks  | 0           |                    | 0           |                          |
| Steals  | 3           | New Hampshire/11   | -20 3       | New Hampshire/11-20-16   |
| FGM     | 3           | Manhattan/11-28    | 3           | Manhattan/11-28-16       |
| FGA     | 4           | Manhattan/11-28    | 4           | Manhattan/11-28-16       |
| FG%     | 1.000 (1-1) | lowa State/3-3     | 1.000 (1-1) | four times               |
| 3FGM    | 2           | three times        | 2           | three times              |
| 3FGA    | 3           | two times          | 3           | two times                |
| 3FG%    | 1.000 (2-2) | two times          | 1.000 (2-2) | two times                |
| FTM     | 2           | Manhattan/11-28    | 2           | Manhattan/11-28-16       |
| FTA     | 3           | Manhattan/11-28    | 3           | Manhattan/11-28-16       |
| FT%     | .667 (2-3)  | Manhattan/11-28    | .667 (2-3)  | Manhattan/11-28-16       |
|         |             |                    |             |                          |

• Has appeared in 23 games at WVU with one start

#### West Virginia (2016-17)

- Named to the Academic All-Big 12 Men's Basketball First Team
- Made his first career start on Senior Night against lowa State and opened the game with a 3-pointer
- Scored six points on 2-of-2 shooting from 3 against UMKC
- Had a career-best 10 points in eight minutes against Manhattan
- Scored six points on 2-of-2 from 3 to go with three steals against New Hampshire
- Had two steals in seven minutes against Mississippi Valley State
- Played three minutes in the opener against Mount St. Mary's

#### West Virginia (2015-16)

• Did not see game action

#### West Virginia (2014-15)

- Saw action in 10 games
- Scored three points on 1-of-1 from 3-point range against Virginia Tech
- Saw three minutes of action against Wofford
- Played one minute at Northern Kentucky
- Had two points with a rebound against College of Charleston
- Scored two points against VMI in five minutes of action
- Played two minutes vs. George Mason
- Played two minutes against Lafayette

#### West Virginia (2013-14)

• Sat out due to NCAA transfer rules

#### Wofford

- Played in seven games at Wofford during the 2012-13 season
- Went 1-of-2 from the free throw line against Elon

#### High School

- Played three seasons at Woodberry Forest School in Virginia
- Scored 1,300 points in his career
- Named All-Conference as a senior, averaging 18.0 points and four assists per game
- Averaged 16.0 points per game as a junior, earning All-Conference honors
- As a sophomore, averaged 15.0 points per game and was named All-Conference
- Also ran cross country during his sophomore year as his team captured the state championship
- Spent freshman year at Hargrave Military Academy, where he played football and basketball

|       |              | Total                      | - 1   | 3-Point   |   | F-Throw   | s  |  | Rebo  | unds  |  |  |   |   |   |   |   | Scori   | ng   |
|-------|--------------|----------------------------|---|---|---|---|--|--|---|---|--|--|---|---|---|---|---|---|--|
| gp-gs | min/avg      | fg-fga                     | pct   | fg-fga  | pct   | ft-fta  | pct  | off  | def   | tot   | avg  | pf   | fo  | ast   | to  | blk   | stl   | pts   | avg  |
| 10-0  | 21/2.1       | 3-6                        | .500  | 1-3   | .333  | 0-0   | .000   | 1  | 1   | 2   | 0.2  | 2  | 0   | 0   | 0   | 0   | 0   | 7   | 0.7  |
| 13-1  | 72/5.5       | 8-19                       | .421  | 7-15  | .467  | 2-3   | .667   | 1  | 2   | 3   | 0.2  | 7  | 0   | 3   | 2   | 0   | 8   | 25  | 1.9  |
| 23-1  | 93/4.0       | 11-25                      | .440  | 8-18  | .444  | 2-3   | .667   | 2  | 3   | 5   | 0.2  | 9  | 0   | 3   | 2   | 0   | 8   | 32  | 1.4  |
|       | 10-0<br>13-1 | 10-0 21/2.1<br>13-1 72/5.5 | gp-gs         min/avg         fg-fga           10-0         21/2.1         3-6           13-1         72/5.5         8-19 | gp-gs         min/avg         fg-fga         pct           10-0         21/2.1         3-6         .500           13-1         72/5.5         8-19         .421 | gp-gs         mln/avg         fg-fga         pct         fg-fga           10-0         21/2.1         3-6         .500         1-3           13-1         72/5.5         8-19         .421         7-15 | gp-gs         mln/avg         fg-fga         pct         fg-fga         pct           10-0         21/2.1         3-6         .500         1-3         .333           13-1         72/5.5         8-19         .421         7-15         .467 | Total         3-Point         F-Throw           gp-gs         min/avg         fg-fga         pct         fg-fga         pct         ft-fta           10-0         21/2.1         3-6         .500         1-3         .333         0-0           13-1         72/5.5         8-19         .421         7-15         .467         2-3 | gp-gs         mln/avg         fg-fga         pct         fg-fga         pct         ft-fta         pct           10-0         21/2.1         3-6         .500         1-3         .333         0-0         .000           13-1         72/5.5         8-19         .421         7-15         .467         2-3         .667 | Total         3-Point         F-Throws         off           gp-gs         min/avg         fg-fga         pct         fg-fga         pct         ft-fta         pct         off           10-0         21/2.1         3-6         .500         1-3         .333         0-0         .000         1           13-1         72/5.5         8-19         .421         7-15         .467         2-3         .667         1 | Total         3-Point         F-Throws         Rebot           gp-gs         min/avg         fg-fga         pct         fg-fga         pct         ft-fta         pct         off         def           10-0         21/2.1         3-6         .500         1-3         .333         0-0         .000         1         1           13-1         72/5.5         8-19         .421         7-15         .467         2-3         .667         1         2 | Total         3-Point         F-Throws         Rebounds           gp-gs         min/avg         fg-fga         pct         fg-fga         pct         ft-fta         pct         off         def         tot           10-0         21/2.1         3-6         .500         1-3         .333         0-0         .000         1         1         2           13-1         72/5.5         8-19         .421         7-15         .467         2-3         .667         1         2         3 | Total         3-Point         F-Throws         Rebounds           gp-gs         min/avg         fg-fga         pct         fg-fga         pct         ft-fta         pct         off         def         tot         avg           10-0         21/2.1         3-6         .500         1-3         .333         0-0         .000         1         1         2         0.2           13-1         72/5.5         8-19         .421         7-15         .467         2-3         .667         1         2         3         0.2 | Total         3-Point         F-Throws         Rebounds           gp-gs         min/avg         fg-fga         pct         fg-fga         pct         ff-fta         pct         off         def         tot         avg         pf           10-0         21/2.1         3-6         .500         1-3         .333         0-0         .000         1         1         2         0.2         2           13-1         72/5.5         8-19         .421         7-15         .467         2-3         .667         1         2         3         0.2         7 | gp-gs         mln/avg         fg-fga         pct         pg-fga         pg-fga         pct         pg-fga         pct         pg-fga         pg-fga         pct         pg-fga         pg-fga< | Total         3-Point         F-Throws         Rebounds           gp-gs         min/avg         fg-fga         pct         fg-fga         pct         fft-fta         pct         off         def         tot         avg         pf         fo         ast           10-0         21/2.1         3-6         .500         1-3         .333         0-0         .000         1         1         2         0.2         2         0         0           13-1         72/5.5         8-19         .421         7-15         .467         2-3         .667         1         2         3         0.2         7         0         3 | Total         3-Point         F-Throws         Rebounds           gp-gs         mln/avg         fg-fga         pct         fg-fga         pct         ff-fta         pct         off         def         tot         avg         pf         fo         ast         to           10-0         21/2.1         3-6         .500         1-3         .333         0-0         .000         1         1         2         0.2         2         0         0         0           13-1         72/5.5         8-19         .421         7-15         .467         2-3         .667         1         2         3         0.2         7         0         3         2 | Total         3-Point         F-Throws         Rebounds           gp-gs         mln/avg         fg-fga         pct         fg-fga         pct         ft-fta         pct         off         def         tot         avg         pf         fo         ast         to         blk           10-0         21/2.1         3-6         .500         1-3         .333         0-0         .000         1         1         2         0.2         2         0         0         0         0           13-1         72/5.5         8-19         .421         7-15         .467         2-3         .667         1         2         3         0.2         7         0         3         2         0 | Total         3-Point         F-Throws         Rebounds           gp-gs         min/avg         fg-fga         pct         fg-fga         pct         fg-fga         pf         fo         ast         to         blk         stl           10-0         21/2.1         3-6         .500         1-3         .333         0-0         .000         1         1         2         0.2         2         0         0         0         0         0           13-1         72/5.5         8-19         .421         7-15         .467         2-3         .667         1         2         3         0.2         7         0         3         2         0         8 | Total   3-Point   F-Throws   Rebounds   Re |











## Elijah Macon Highs

| Sea             | ason                   | Ca    | reer               |
|-----------------|------------------------|-------|--------------------|
| Minutes 33      | Texas Tech/2-18        | 33    | Texas Tech/2-18-17 |
| Points 17       | Texas Tech/2-18        | 18    | Stetson/11-20-15   |
| Rebounds 12     | Texas Tech/2-18        | 12    | Texas Tech/2-18-17 |
| Assists 2       | four times             | 3     | Baylor/2-28-15     |
| Turnovers 4     | Kansas/2-13            | 4     | two times          |
| Blocks 3        | Mount St. Mary's/11-11 | 3     | three times        |
| Steals 1        | seven times            | 2     | three times        |
| FGM 7           | Texas Tech/2-18        | 8     | Stetson/11-20-15   |
| FGA 11          | Iowa State/3-11        | 11    | Iowa State/3-11-17 |
| FG% 1.000 (4-4) | Texas/2-20 1.000       | (8-8) | Stetson/11-20-15   |
| 3FGM 0          |                        | 0     |                    |
| 3FGA 0          |                        | 0     |                    |
| 3FG% .000       |                        | .000  |                    |
| FTM 5           | Western Carolina/12-7  | 5     | two times          |
| FTA 7           | Western Carolina/12-7  | 8     | Baylor/2-7-15      |
| FT% 1.000 (3-3) | Illinois/11-24 1.000   | (5-5) | Wofford/12-22-14   |
|                 |                        |       |                    |

• Has played in 100 games, starting 26

#### West Virginia (2016-17)

- Finished with 10 points and six rebounds against lowa State in Big 12 Championship
- Had six points and 10 rebounds against Kansas State in Big 12 Championship
- Scored eight points and had 10 rebounds against Texas in the Big 12 Championship
- Had 10 points and five rebounds against lowa State
- Scored 11 points at Baylor
- Had eight points at TCU
- Scored 10 points on 4-of-4 shooting from the field against Texas
- Double-double with 17 points (7-of-8 from field) and 12 rebounds against Texas Tech
- Finished with eight points and eight rebounds at Kansas
- Scored eight points against Kansas State
- Had six points and five rebounds against Oklahoma State
- Scored seven points and had five rebounds against Kansas
- Recorded a season-high 13 points in 19 minutes against Oklahoma
- Scored six points with four rebounds in the win over No. 1 Baylor
- Had eight points and seven rebounds in 15 minutes against UMKC
- Scored eight points and had six rebounds against VMI
- Posted 11 points against Western Carolina
- Had nine points and six rebounds in 12 minutes in the NIT Season Tip-Off against Illinois
- Scored six points against Mississippi Valley State
- Started and scored five points in the opener against Mount St. Mary's

#### West Virginia (2015-16)

- Played in all 35 games, starting one contest
- Averaged 4.5 points and 3.0 rebounds per game
- Shot 52.6 percent from the field
- Had 16 blocks and 12 steals
- Averaged 13.2 minutes per contest
- Scored six points against Kansas in the Big 12 Championship
- Made his first start of the season against Texas Tech and finished with eight points
- Scored 12 points against Marshall
- First career double-double with 13 points and 10 rebounds against Bethune-Cookman
- Scored a career-high 18 points (8-of-8 from the field) with seven rebounds against Stetson

#### West Virginia (2014-15)

- Named to the Academic All-Big 12 Men's Basketball Second Team
- Played in 34 games, starting one contest
- Averaged 4.3 points and 2.7 rebounds per game
- Averaged 13.1 minutes per contest
- Shot 45.8 percent from the field
- Had 25 assists, 16 blocks and 10 steals
- Team wore RMP patch on their uniforms in memory of his mother, Renai Payne, who passed away on Nov. 16 after a courageous battle with cancer
- · Scored nine points and had five rebounds at Baylor
- Made his first career start at Oklahoma, finished with eight points
- First game in double figures (11 points) against Wofford

#### West Virginia (2013-14)

• Sat out from competition

|         |        |           |         |      |         |      | Macon, I | Liijah |     |      |      |     |     |    |     |     |     |     |       |     |
|---------|--------|-----------|---------|------|---------|------|----------|--------|-----|------|------|-----|-----|----|-----|-----|-----|-----|-------|-----|
|         |        |           | Total   | - 1  | 3-Point |      | F-Throw  | s      |     | Rebo | unds |     |     |    |     |     |     |     | Scori | ng  |
| Season  | gp-gs  | min/avg   | fg-fga  | pct  | fg-fga  | pct  | ft-fta   | pct    | off | def  | tot  | avg | pf  | fo | ast | to  | blk | stl | pts   | avg |
| 2014-15 | 33-1   | 433/13.1  | 55-120  | .458 | 0-0     | .000 | 31-60    | .517   | 42  | 46   | 88   | 2.7 | 63  | 1  | 25  | 41  | 16  | 10  | 141   | 4.3 |
| 2015-16 | 35-1   | 462/13.2  | 60-114  | .526 | 0-0     | .000 | 37-80    | .463   | 43  | 62   | 105  | 3.0 | 68  | 3  | 18  | 33  | 16  | 12  | 157   | 4.5 |
| 2016-17 | 32-24  | 492/15.4  | 79-140  | .564 | 0-0     | .000 | 39-63    | .619   | 53  | 77   | 130  | 4.1 | 70  | 1  | 18  | 28  | 13  | 8   | 197   | 6.2 |
| TOTAL   | 100-26 | 1387/13.9 | 194-374 | .519 | 0-0     | .000 | 107-203  | .527   | 138 | 185  | 323  | 3.2 | 201 | 5  | 61  | 102 | 45  | 30  | 495   | 5.0 |









# **DAXTER MILES JR.** 6-3 | 200 | G | Jr.

Notre Dame Prep

Dunbar HS Baltimore, Md.



# Daxter Miles Jr. Highs

|         | 269         | ison            | La          | ireer                  |
|---------|-------------|-----------------|-------------|------------------------|
| Minute  | es 33       | Texas Tech/2-18 | 42          | Kansas/3-3-15          |
| Points  | 23          | Iowa State/3-3  | 23          | two times              |
| Rebou   | nds 7       | two times       | 7           | two times              |
| Assists | 3           | 10 times        | 5           | Baylor/2-28-15         |
| Turnov  | ers 3       | two times       | 4           | Kansas/3-3-15          |
| Blocks  | 1           | two times       | 1           | six times              |
| Steals  | 4           | UMKC/12-17      | 6           | San Diego St./11-27-15 |
| FGM     | 9           | two times       | 9           | two times              |
| FGA     | 19          | TCU/1-7         | 19          | TCU/1-7-17             |
| FG%     | 1.000 (3-3) | Virginia/12-3   | 1.000 (3-3) | Virginia/12-3-16       |
| 3FGM    | 5           | VMI/12-10       | 5           | three times            |
| 3FGA    | 8           | two times       | 10          | Texas Tech/3-2-16      |
| 3FG%    | 1.000 (1-1) | two times       | 1.000 (2-2) | Oklahoma State/2-21-15 |
| FTM     | 5           | Iowa State/3-3  | 5           | Iowa State/3-3-17      |
| FTA     | 6           | two times       | 8           | two times              |
| FT%     | 1.000 (2-2) | five times      | 1.000 (3-3) | two times              |
|         |             |                 |             |                        |

• Has played in 97 games, starting 88

#### West Virginia (2016-17)

- Preseason All-Big 12 Honorable Mention
- Named to the Academic All-Big 12 Men's Basketball Second Team
- Scored 10 points against Iowa State in Big 12 Championship
- Matched his career high with 23 points against lowa State
- Hit the game-winning free throw at TCU with 4.7 seconds left
- Had 11 points in double overtime win against Texas Tech
- Scored nine points on three 3-point field goals at lowa State
- Finished with 10 points, three assists and three steals against Texas A&M
- Had 10 points against Kansas
- Scored 11 points with six rebounds at Kansas State
- Matched a season best with 22 points to go with a career-high seven rebounds vs. TCU
- Scored 22 points on 9-of-14 shooting at Oklahoma State
- Had nine points and three steals against Northern Kentucky
- $\bullet$  Had 12 points, three assists and four steals against UMKC
- Scored 20 points on 5-of-6 shooting from 3-point range against VMI
- Finished with seven points on 3-of-3 shooting at Virginia
- Scored 11 points against Manhattan
- Had eight points, two assists and three steals in his first game of the season against Illinois

#### West Virginia (2015-16)

- Named to the Academic All-Big 12 Men's Basketball First Team
- Averaged 9.4 points and 2.1 rebounds per game
- Averaged 24.9 minutes per contest
- Shot 42.7 percent from the field
- Made 40 3-point field goals
- Had 43 assists and 46 steals
- Ranked 11th in the Big 12 in steals per game (1.44)
- Scored 15 points on 5-of-10 shooting from 3-point range against Texas Tech
- Missed the Texas and Oklahoma games with a strained right hamstring
- Had a season-high 20 points, including 4-of-5 from 3-point range, in the home win vs. Baylor
- $\bullet$  Scored 18 points on 4-of-7 shooting from 3 against UL Monroe
- Scored 18 points with four steals against Kennesaw State
- Named to the all-tournament team at the Las Vegas Invitational
- Scored 19 points with three assists and four steals in the opener against Northern Kentucky

#### West Virginia (2014-15)

- Started all 35 games as a true freshman
- Named to the Academic All-Big 12 Rookie Team
- Averaged 7.3 points and 2.3 rebounds per game
- Averaged 20.5 minutes per contest
- Hit 41 3-point field goals
- Had 34 assists and 38 steals
- Recorded double figures in 15 games
- Scored 12 points against Maryland in the NCAA Tournament
- Had a career-high 23 points at Kansas
- Scored 10 points, including the game-tying basket at the end of regulation against TCU

|         |       |           |         |      |         |      | Miles Jr., | Daxte |     |      |      |     |     |    |     |    |     |     |       |     |
|---------|-------|-----------|---------|------|---------|------|------------|-------|-----|------|------|-----|-----|----|-----|----|-----|-----|-------|-----|
|         |       |           | Total   |      | 3-Point |      | F-Throw    | s     |     | Rebo | unds |     |     |    |     |    |     |     | Scori | ng  |
| Season  | gp-gs | min/avg   | fg-fga  | pct  | fg-fga  | pct  | ft-fta     | pct   | off | def  | tot  | avg | pf  | fo | ast | to | blk | stl | pts   | avg |
| 2014-15 | 35-35 | 718/20.5  | 93-228  | .408 | 41-115  | .357 | 28-53      | .528  | 40  | 40   | 80   | 2.3 | 89  | 1  | 34  | 25 | 2   | 38  | 255   | 7.3 |
| 2015-16 | 32-30 | 797/24.9  | 106-248 | .427 | 40-132  | .303 | 50-83      | .602  | 24  | 44   | 68   | 2.1 | 85  | 1  | 43  | 43 | 2   | 46  | 302   | 9.4 |
| 2016-17 | 30-23 | 613/20.4  | 96-213  | .451 | 37-110  | .336 | 34-59      | .576  | 33  | 33   | 66   | 2.2 | 60  | 0  | 46  | 26 | 2   | 38  | 263   | 8.8 |
| TOTAL   | 97-88 | 2128/21.9 | 295-689 | .428 | 118-357 | .331 | 112-195    | .574  | 97  | 117  | 214  | 2.2 | 234 | 2  | 123 | 94 | 6   | 122 | 820   | 8.5 |










# **TEYVON MYERS**

6-2 | 185 | G | Sr.

Williston State College Grover Cleveland HS Brooklyn, N.Y.



## **Teyvon Myers Highs**

|         | Sea         | ason                | Car           | eer                      |
|---------|-------------|---------------------|---------------|--------------------------|
| Minute  | es 24       | Texas/1-14          | 24            | Texas/1-14-17            |
| Points  | 16          | Texas/1-14          | 16            | Texas/1-14-17            |
| Rebou   | nds 4       | two times           | 4             | two times                |
| Assists | 4           | two times           | 4             | two times                |
| Turnov  | ers 4       | Kansas State/1-21   | 4             | Kansas State/1-21-17     |
| Blocks  | 1           | VMI                 | 1             | VMI/12-10-16             |
| Steals  | 3           | two times           | 3             | two times                |
| FGM     | 7           | Temple/11-25        | 7             | Temple/11-25-16          |
| FGA     | 11          | Temple/11-25        | 11            | Temple/11-25-16          |
| FG%     | .750 (3-4)  | West. Carolina/12-7 | 7 1.000 (2-2) | two times                |
| 3FGM    | 2           | two times           | 2             | three times              |
| 3FGA    | 3           | three times         | 5             | Bethune-Cookman/11-23-15 |
| 3FG%    | 1.000 (1-1) | four times          | 1.000 (1-1)   | six times                |
| FTM     | 7           | Texas/1-14          | 7             | Texas/1-14-17            |
| FTA     | 10          | Texas/1-14          | 10            | Texas/1-14-17            |
| FT%     | 1.000 (5-5) | N. Kentucky/12-23   | 1.000 (5-5)   | N. Kentucky/12-23-16     |
|         |             |                     |               |                          |

• Has played in 63 games, starting five

#### West Virginia (2016-17)

- Had nine points against Iowa State in Big 12 Championship
- Scored four points against Texas in the Big 12 Championship
- Started on Senior Night vs. lowa State and finished with four points and three rebounds
- Scored six points at Baylor
- Scored eight points at TCU
- Had four points and four rebounds against Kansas State
- Scored eight points with three assists at Iowa State
- Had five points against Oklahoma
- Scored a career-high 16 points in 24 minutes in the win at Texas
- Scored five points with three assists at Texas Tech
- Finished with 13 points in 14 minutes of action against Northern Kentucky
- Had 10 points against UMKC
- Scored nine points against VMI
- Finished with 10 points and three steals against Western Carolina
- Scored six points with two assists at Virginia
- $\bullet$  Posted 15 points on 7-of-11 shooting against Temple in the NIT Season Tip-Off
- $\bullet$  Scored eight points against Illinois in the NIT Season Tip-Off
- Had 11 points of 5-of-8 shooting in 16 minutes against New Hampshire
- Scored 112 points against Mississippi Valley State
- Scored eight points in the season opener against Mount St. Mary's

#### West Virginia (2015-16)

- Averaged 2.4 points and 0.8 rebounds per game
- Averaged 8.6 minutes per game
- Had 15 assists and seven steals
- Hit nine 3-point field goals
- $\bullet$  Finished with seven points in the win at Oklahoma State
- $\bullet$  Started and finished with two points against lowa State
- Started and scored two points against Oklahoma
- Made his first collegiate start at Texas and finished with six points
- Scored two points at Kansas and against TCU
- Was 2-of-2 from the field for five points in the win at lowa State
- Scored seven points with three rebounds in eight minutes against Kansas State
- Had four points playing a season-high 18 minutes against Oklahoma State
- Had 10 points against Bethune-Cookman

#### Prior to West Virginia

- Previously attended Williston State College in Williston, North Dakota
- Leading scorer in junior college at 25.0 points per game on 45.4 percent shooting in 2014-15
- Reached double figures in every game and had a season-high 55 points against North Dakota State College of Science
- Had 22 games of 20 points or more and seven games with 30 or more points
- Started 28 of 38 contests and led Williston to a school-record 25 regular season wins and a national ranking of No. 14
- Region 13 Division I NJCAA All-Region Team
- Honorable Mention All-American by NJCAA

|         |       |          |        |      |         |      | Myers, To | eyvon |     |      |      |     |    |    |     |    |     |     |        |     |
|---------|-------|----------|--------|------|---------|------|-----------|-------|-----|------|------|-----|----|----|-----|----|-----|-----|--------|-----|
|         |       |          | Total  |      | 3-Point | :    | F-Throw   | s     |     | Rebo | unds |     |    |    |     |    |     |     | Scorin | ng  |
| Season  | gp-gs | min/avg  | fg-fga | pct  | fg-fga  | pct  | ft-fta    | pct   | off | def  | tot  | avg | pf | fo | ast | to | blk | stl | pts    | avg |
| 2015-16 | 29-4  | 249/8.6  | 21-59  | .356 | 9-29    | .310 | 18-23     | .783  | 4   | 18   | 22   | 0.8 | 23 | 0  | 15  | 16 | 0   | 7   | 69     | 2.4 |
| 2016-17 | 34-1  | 456/13.4 | 76-172 | .442 | 12-29   | .414 | 43-62     | .694  | 15  | 33   | 48   | 1.4 | 36 | 0  | 52  | 36 | 1   | 21  | 207    | 6.1 |
| TOTAL   | 63-5  | 705/11.2 | 97-231 | .420 | 21-58   | .362 | 61-85     | .718  | 19  | 51   | 70   | 1.1 | 59 | 0  | 67  | 52 | 1   | 28  | 276    | 4.4 |









# **TARIK PHILLIP** 6-3 | 195 | G | Sr. Independence CC Queen City Prep (N.C.) Brooklyn, N.Y.

# Tarik Phillip Highs Season Careel

|               | 260   | 12011                | La            | ieei                      |
|---------------|-------|----------------------|---------------|---------------------------|
| Minutes       | 41    | Texas Tech/2-18      | 41            | Texas Tech/2-18-17        |
| Points        | 20    | Kansas State/1-21    | 22            | Iowa State/2-22-16        |
| Rebounds      | 8     | Iowa State/3-3       | 8             | Iowa State/3-3-17         |
| Assists       | 10    | Iowa State/3-3       | 10            | two times                 |
| Turnovers     | 4     | three times          | 6             | Stephen F. Austin/3-18-16 |
| Blocks        | 2     | two times            | 3             | TCU/3-10-16               |
| Steals        | 6     | Kansas/2-13          | 6             | Kansas/2-13-17            |
| FGM           | 7     | two times            | 7             | two times                 |
| FGA           | 11    | three times          | 11            | four times                |
| FG% 1.000     | (4-4) | Miss. Valley St./11- | 141.000 (2-2) | four times                |
| 3FGM          | 3     | three times          | 6             | Iowa State/2-22-16        |
| 3FGA          | 6     | Kansas State/3-10    | 8 (           | Iowa State/2-22-16        |
| 3FG% 1.000    | (1-1) | two times            | 1.000 (2-2)   | Marshall/12-17-15         |
| FTM           | 10    | Texas Tech/2-18      | 10            | Texas Tech/2-18-17        |
| FTA           | 10    | Texas Tech/2-18      | 10            | Texas Tech/2-18-17        |
| FT% 1.000 (10 | 0-10) | Texas Tech/2-18      | 1.000 (10-10) | Texas Tech/2-18-17        |
|               |       |                      |               |                           |

• Has appeared in 103 games, making 15 career starts

#### West Virginia (2016-17)

- Named the Big 12 Conference Sixth Man of the Year
- Named to the Big 12 All-Tournament Team
- Scored 13 points against Kansas State in Big 12 Championship
- Had seven points against Texas in the Big 12 Championship
- Had seven points, eight rebounds and 10 assists against lowa State on Senior Night
- Finished with 12 points at Baylor
- Scored 15 points with six assists and four steals including 10-of-10 from the line vs. Texas Tech
- Finished with 18 points and six steals at Kansas
- Scored seven points with six assists against Kansas State
- Had 15 points and five assists against Oklahoma State
- Scored 15 points in 19 minutes at Iowa State
- $\bullet$  Finished with eight points against Texas A&M
- Had 10 points against Kansas
- Scored a season-high 20 points in 24 minutes at Kansas State
- Had nine points and a career-high seven rebounds against Oklahoma
- Scored 12 points at Texas
- Had 11 points with two blocks in the win over No. 1 Baylor
- Scored nine points with two blocks at Texas Tech
- Dished out a season-high eight assists at Oklahoma State
- Posted a game-high 16 points on 7-of-11 shooting against Northern Kentucky
- $\bullet$  Scored 13 points with five assists, four rebounds and two steals against Radford
- $\bullet$  Finished with eight points, five assists and five steals against Western Carolina
- $\bullet$  Had seven points and two assists at Virginia
- Scored 13 points against Temple in the NIT Season Tip-Off
- Had seven points and two steals against Illinois in the NIT Season Tip-Off
- Had 10 points, five rebounds, four assists and two steals against New Hampshire
- Scored nine points with five rebounds against Mississippi Valley State
- Made first career start against Mount St. Mary's and finished with nine points

#### West Virginia (2015-16)

- Appeared in all 35 contests
- Averaged 9.3 points and 2.5 rebounds per game
- $\bullet$  Shot 41.7 percent from the field and 40.9 percent from 3-point range
- $\bullet$  Shot 70.5 percent from the free throw line with a team-leading 103 made free throws
- Had 98 assists and 53 steals
- Averaged 22.3 minutes per game off the bench
- Was eighth in the Big 12 in steals per game (1.51)
- Finished 14th in the Big 12 in free throw percentage
- Scored a career-high 22 points, including 6-of-8 from 3-point range, against lowa State
- Had 15 points at Florida, including three 3-point field goals
- $\bullet$  Scored 20 points, including eight points in the final 58 seconds, in the win at Texas Tech
- Scored 18 points with three assists in the win at TCU
- Posted 14 points, including the go-ahead basket, in the double-overtime win at Kansas State

#### West Virginia (2014-15)

- Appeared in 34 games as a sophomore
- Averaged 4.1 points per contest

|         |        |           |         |      |         |      | Phillip, | Tarik |     |      |      |     |     |    |     |     |     |     |       |     |
|---------|--------|-----------|---------|------|---------|------|----------|-------|-----|------|------|-----|-----|----|-----|-----|-----|-----|-------|-----|
|         |        | - 1       | Total   |      | 3-Point |      | F-Throw  | s     |     | Rebo | unds |     |     |    |     |     |     |     | Scori | ng  |
| Season  | gp-gs  | min/avg   | fg-fga  | pct  | fg-fga  | pct  | ft-fta   | pct   | off | def  | tot  | avg | pf  | fo | ast | to  | blk | stl | pts   | avg |
| 2014-15 | 34-0   | 439/12.9  | 45-96   | .469 | 6-28    | .214 | 42-61    | .689  | 21  | 30   | 51   | 1.5 | 49  | 0  | 28  | 33  | 2   | 38  | 138   | 4.1 |
| 2015-16 | 35-0   | 782/22.3  | 93-223  | .417 | 36-88   | .409 | 103-146  | .705  | 24  | 63   | 87   | 2.5 | 87  | 3  | 98  | 71  | 9   | 53  | 325   | 9.3 |
| 2016-17 | 34-15  | 830/24.4  | 101-245 | .412 | 33-85   | .388 | 83-115   | .722  | 22  | 77   | 99   | 2.9 | 65  | 1  | 106 | 53  | 11  | 62  | 318   | 9.4 |
| TOTAL   | 103-15 | 2051/19.9 | 239-564 | .424 | 75-201  | .373 | 228-322  | .708  | 67  | 170  | 237  | 2.3 | 201 | 4  | 232 | 157 | 22  | 153 | 781   | 7.6 |











# **Logan Routt Highs**

| _ |    |   |     |   |
|---|----|---|-----|---|
| ~ | Δ. | 3 | : 0 | n |
|   |    |   |     |   |

Minutes 5 two times UMKC/12-17 Points Rebounds two times Assists Western Carolina/12-7 Turnovers two times Blocks New Hampshire/11-20 Steals FGM four times Manhattan/11-28 FG% 1.000 (1-1) three times 3FGM 3FGA Ω 3FG% .000 FTM UMKC/12-17 2 three times FT% 1.000 (2-2) UMKC/12-17

• Has appeared in 11 career games

#### West Virginia (2016-17)

- Scored two points against Kansas State
- Saw two minutes of action against Northern Kentucky
- Had one points in two minutes against Radford
- Scored four points with three rebounds and two blocks in three minutes vs. UMKC
- Played five minutes against Western Carolina
- Scored three points and grabbed three rebounds in five minutes vs. Manhattan
- Played three minutes against Illinois in the NIT Season Tip-Off
- Scored his first collegiate basket against New Hampshire
- Played three minutes in his first collegiate game vs. Mississippi Valley State

#### West Virginia (2015-16)

• Sat out his freshman season from competition

#### In High School

- Tallied 1,089 career points at Cameron High
- Scored 493 points as a senior
- Averaged 20 points, four assists, 14 rebounds and six blocks per game
- Set school records for blocks in a season (146) and career (325)
- Shot 66 percent from the field
- Had 22 double-doubles and three triple-doubles
- Mason-Dixon Co-Player of the Year
- Named an OVAC All-Star and North-South All-Star
- All-State Class A First Team
- All-USA Today Team Second Team selection
- Played for coach Chad Clutter
- Played AAU basketball for the West Virginia Reign • Was a three-year starter at quarterback
- Captain who was named honorable mention all-state
- Recorded 13 wins as a starter
- Played baseball for three years in high school
- Earned OVAC First-Team honors
- Was OVAC Player of the Year Runner-Up
- Had eight career home runs and hit .380 as a junior
- Earned third team all-state honors


|         |       |         |        |      |         | Routt, Logan |         |      |     |      |      |     |    |    |     |    |     |     |       |     |
|---------|-------|---------|--------|------|---------|--------------|---------|------|-----|------|------|-----|----|----|-----|----|-----|-----|-------|-----|
|         |       |         | Total  |      | 3-Point |              | F-Throw | s    |     | Rebo | unds |     |    |    |     |    |     |     | Scori | ng  |
| Season  | gp-gs | min/avg | fg-fga | pct  | fg-fga  | pct          | ft-fta  | pct  | off | def  | tot  | avg | pf | fo | ast | to | blk | stl | pts   | avg |
| 2016-17 | 11-0  | 31/2.8  | 4-5    | .800 | 0-0     | .000         | 4-6     | .667 | 8   | 4    | 12   | 1.1 | 6  | 0  | 1   | 2  | 3   | 0   | 12    | 1.1 |
| TOTAL   | 11-0  | 31/2.8  | 4-5    | .800 | 0-0     | .000         | 4-6     | .667 | 8   | 4    | 12   | 1.1 | 6  | 0  | 1   | 2  | 3   | 0   | 12    | 1.1 |











## **Brandon Watkins Highs**

| Sea             | son                    | Car      | eer                  |
|-----------------|------------------------|----------|----------------------|
| Minutes 25      | Oklahoma State/12-30   | 25       | two times            |
| Points 12       | UMKC/12-17             | 14       | Kansas State/2-11-15 |
| Rebounds 10     | VMI/12-10              | 11       | Marshall/12-14-13    |
| Assists 2       | Oklahoma/1-18          | 2        | three times          |
| Turnovers 2     | six times              | 4        | Marshall/12-14-14    |
| Blocks 3        | N. Kentucky/12-23      | 5        | Texas/1-13-14        |
| Steals 2        | three times            | 2        | six times            |
| FGM 5           | Baylor/1-10            | 6        | two times            |
| FGA 9           | Miss. Valley St./11-14 | 11       | Texas/3-13-14        |
| FG% 1.000 (4-4) | two times 1.00         | 0 (4-4)  | two times            |
| 3FGM 0          |                        | 0        |                      |
| 3FGA 0          |                        | 0        |                      |
| 3FG% .000       |                        | .000     |                      |
| FTM 5           | VMI/12-10              | 5        | VMI/12-10-16         |
| FTA 7           | VMI/12-10              | 7        | VMI/12-10-16         |
| FT% 1.000 (2-2) | TCU/2-25 1.00          | 00 (2-2) | four times           |

• Has played in 111 career games, making 10 starts

#### West Virginia (2016-17)

- Started on Senior Night against lowa State and blocked two shots
- Scored five points against Oklahoma State
- Had seven points against Texas A&M
- Scored 11 points in 12 minutes in the win over No. 1 Baylor
- Had eight points on 4-of-5 shooting from the field against TCU
- Scored eight points on 4-of-4 shooting at Texas Tech
- Started at Oklahoma State and finished with nine points and six rebounds
- Made his first start of the year, finishing with eight points, five rebounds and three blocks vs. NKU
- Had seven points and five rebounds in 11 minutes of action vs. Radford
- Posted a season-high 12 points on 4-of-4 shooting in 10 minutes against UMKC
- Registered his first double-double of the season with 11 points and 10 rebounds against VMI
- Scored six points with three rebounds and two steals at Virginia
- Posted seven points with two steals against Manhattan
- Scored six points on 3-of-3 shooting from the field against Illinois in the NIT Season Tip-Off
- Had eight points, seven rebounds and two blocks against Mississippi Valley State
- Scored nine points and grabbed eight rebounds in 12 minutes against Mount St. Mary's

#### West Virginia (2015-16)

- Played in 23 contests
- Scored 14 points and grabbed 24 rebounds
- Blocked six shots
- Missed the first six games recovering from off-season knee surgery
- Grabbed five rebounds and had two blocks in the win at TCU
- Scored six points with six rebounds in his first game back against Kennesaw State

#### West Virginia (2014-15)

- Named to the Academic All-Big 12 Men's Basketball Second Team
- $\bullet$  Played in 23 games before a knee injury sidelined him for the remainder of the season
- Averaged 1.9 points and 1.4 rebounds per game
- Blocked 14 shots
- Finished with a career-high 14 points and nine rebounds in 17 minutes in the win over Kansas State
- Finished with six points and eight rebounds in seven minutes at TCU
- $\bullet$  Missed the first seven games due to illness
- Returned for the LSU game and finished with two points and two blocks

#### West Virginia (2013-14)

- Played in 32 games, making one start
- Averaged 11.3 minutes per game
- Averaged 2.7 points and 2.8 rebounds per contest
- Shot 45.2 percent from the field
- Led West Virginia in blocks with 24
- Team-highs of 10 points and seven rebounds against Texas in Big 12 Championship
- Grabbed five rebounds against lowa State
- Had six rebounds, five blocks and four points against Texas
- Made his first career start vs. William & Mary, finished with two points and four rebounds
- Had eight rebounds, three blocks and two steals in 16 minutes against Purdue
- Named Most Outstanding Player of the Chesapeake Energy Capital Classic

|         |        |          |         |      | Watkins, Dianuon |      |         |      |     |      |       |     |     |    |     |    |     |     |        |     |
|---------|--------|----------|---------|------|------------------|------|---------|------|-----|------|-------|-----|-----|----|-----|----|-----|-----|--------|-----|
|         |        |          | Total   |      | 3-Point          |      | F-Throw | s    |     | Rebo | ounds |     |     |    |     |    |     | - [ | Scorii | ng  |
| Season  | gp-gs  | min/avg  | fg-fga  | pct  | fg-fga           | pct  | ft-fta  | pct  | off | def  | tot   | avg | pf  | fo | ast | to | blk | stl | pts    | avg |
| 2013-14 | 32-1   | 361/11.3 | 38-84   | .452 | 0-0              | .000 | 9-25    | .360 | 38  | 51   | 89    | 2.8 | 78  | 3  | 10  | 10 | 24  | 11  | 85     | 2.7 |
| 2014-15 | 23-0   | 154/6.7  | 19-41   | .463 | 0-0              | .000 | 6-14    | .429 | 21  | 12   | 33    | 1.4 | 27  | 0  | 4   | 15 | 14  | 5   | 44     | 1.9 |
| 2015-16 | 23-0   | 125/5.4  | 6-18    | .333 | 0-0              | .000 | 2-6     | .333 | 10  | 14   | 24    | 1.0 | 30  | 0  | 4   | 10 | 6   | 1   | 14     | 0.6 |
| 2016-17 | 33-9   | 405/12.3 | 63-106  | .594 | 0-0              | .000 | 23-44   | .523 | 33  | 60   | 93    | 2.8 | 59  | 1  | 8   | 20 | 18  | 12  | 149    | 4.5 |
| TOTAL   | 111-10 | 1045/9.4 | 126-249 | .506 | 0-0              | .000 | 40-89   | .449 | 102 | 137  | 239   | 2.2 | 194 | 4  | 26  | 55 | 62  | 29  | 292    | 2.6 |

Watkins Brandon











# **Lamont West Highs**

#### Season

Minutes 27 Oklahoma State/2-4 Points 23 Texas/2-20 Kansas State/2-11 Rebounds Assists New Hampshire/11-20 Turnovers two times Blocks eight times nine times Steals FGM Texas/2-20 FGA Oklahoma State/2-4 FG% 1.000 (3-3) Oklahoma State/12-30 3FGM two times Oklahoma State/2-4 Oklahoma State/12-30 FTM Manhattan/11-28 FΤΔ Manhattan/11-28 1.000 (4-4) Miss. Valley St./11-14

Has played in 34 career games

#### West Virginia (2016-17)

- Named to the Academic All-Big 12 Men's Basketball Second Team
- Had three points against Kansas State in Big 12 Championship
- Scored four points at TCU and at Baylor
- Registered a career-high 23 points on 6-of-8 shooting from 3-point range against Texas
- Scored three points against Texas Tech
- Had six points and a career-high nine rebounds against Kansas State
- Scored 21 points on 6-of-12 shooting from 3-point range against Oklahoma State
- Had three points against Kansas and Texas A&M
- Scored eight points at Kansas State
- Had three points at Texas
- Scored 10 points at Texas Tech
- Had nine points on 3-of-3 shooting from 3-point range at Oklahoma State
- Finished with 10 points in 12 minutes against UMKC
- Had seven points in nine minutes against VMI
- Scored eight points, including two 3-pointers, in nine minutes at Virginia
- Had six points on 6-of-8 shooting from the free throw line against Manhattan
- Scored seven points in nine minutes against Illinois in the NIT Season Tip-Off
- Had 13 points on 5-of-8 shooting and three assists in 18 minutes against New Hampshire
- Scored 12 points in nine minutes against Mississippi Valley State
- Scored seven points and grabbed eight rebounds vs. Mount St. Mary's in his first collegiate game

#### West Virginia (2015-16)

• Sat out his first season from competition

#### In High School

- Averaged 17.8 points, 7.7 rebounds, 1.4 assists and 2.6 blocks per game at Miller Grove High in Lithonia. Georgia
- Shot 59 percent from the field and 73 percent from the free throw line
- $\bullet$  Led Miller Grove to a 27-4 record and a 14-0 mark in Region 6-AAAAA, falling shy of the Class AAAAA state championship
- Had double-doubles with 11 points and 12 rebounds against Druid Hills and 14 points and 10 rebounds against Southwest DeKalb
- Played for coach Sharman White
- Earned a spot on the 2015 DeKalb County Boys' All-Star team
- Earned Class AAAAA Georgia All-State Honorable Mention honors
- Previously attended Withrow High in Cincinnati, the same school as current Mountaineer Devin Williams

|         |       |          |        |      |         | West, Lamont |         |      |     |      |      |     |    |    |     |    |     |     |       |     |
|---------|-------|----------|--------|------|---------|--------------|---------|------|-----|------|------|-----|----|----|-----|----|-----|-----|-------|-----|
|         |       |          | Total  | - 1  | 3-Point |              | F-Throw | s    |     | Rebo | unds |     |    |    |     |    |     |     | Scori | ng  |
| Season  | gp-gs | min/avg  | fg-fga | pct  | fg-fga  | pct          | ft-fta  | pct  | off | def  | tot  | avg | pf | fo | ast | to | blk | stl | pts   | avg |
| 2016-17 | 34-0  | 410/12.1 | 60-152 | .395 | 33-95   | .347         | 38-48   | .792 | 24  | 41   | 65   | 1.9 | 55 | 0  | 16  | 11 | 8   | 9   | 191   | 5.6 |
| TOTAL   | 34-0  | 410/12.1 | 60-152 | .395 | 33-95   | .347         | 38-48   | .792 | 24  | 41   | 65   | 1.9 | 55 | 0  | 16  | 11 | 8   | 9   | 191   | 5.6 |









#### No. 20/18 West Virginia 87, Mount St. Mary's 59 Nov. 11, 2016 • WVU Coliseum Morgantown, W.Va.

Mount St. Marv's 59 • 0-1

|    |   |          | Total      | 3-Ptr Rebounds                 |        |     |                        |     |                      |     |     |    |     |     |                           |
|----|---|----------|------------|--------------------------------|--------|-----|------------------------|-----|----------------------|-----|-----|----|-----|-----|---------------------------|
| 21 | Player  |          | FG-FGA     | FG-FGA                         | FT-FTA | Off | Def                    | Tot | PF                   | TP  | Α   | то | Blk | Stl | Min                       |
| 06 | Wray, Chris   | f        | 2-3        | 0-0                            | 1-2    | 2   | - 1                    | 3   | 3                    | 5   | - 1 | 3  | 0   | 1   | 19                        |
| 01 | Sallah, Mawdo   | c        | 0-2        | 0-0                            | 1-2    | - 1 | - 1                    | 2   | 4                    | - 1 | 0   | 0  | 0   | 0   | 14                        |
| 00 | Robinson, Junior  | 9        | 1-10       | 1-6                            | 2-2    | - 1 | 2                      | 3   | 2                    | 5   | 3   | 1  | - 1 | 2   | 32                        |
| 23 | Alexander, Greg   | 9        | 5-11       | 4-9                            | 1-2    | 0   | - 1                    | - 1 | 0                    | 15  | 0   | 0  | 2   | 2   | 30                        |
| 58 | Long, Elijah  | 9        | 5-10       | 0-2                            | 4-4    | 0   | 5                      | 5   | 3                    | 14  | 4   | 8  | 0   | 0   | 28                        |
| 04 | Nwandu, Khalid  |          | 0-2        | 0-0                            | 3-6    | 0   | 2                      | 2   | 3                    | 3   | 0   | 3  | - 1 | 0   | 14                        |
| 10 | Wilson, Miles   |          | 4-8        | 1-2                            | 2-2    | 2   | 2                      | 4   | 4                    | 11  | 0   | 3  | - 1 | 0   | 21                        |
| 11 | Miller, Will  |          | 1-4        | 1-4                            | 0-0    | 0   | - 1                    | - 1 | - 1                  | 3   | - 1 | 2  | 0   | 1   | 18                        |
| 12 | Glover, Charles   |          | 0-1        | 0-1                            | 0-0    | 0   | 0                      | 0   | 0                    | 0   | - 1 | 1  | 0   | 0   | 7                         |
| 20 | Gurdon, Sean  |          | 0-0        | 0-0                            | 0-0    | 0   | - 1                    | 1   | 0                    | 0   | 0   | 0  | 0   | 0   | 2                         |
| 25 | Thurston, Bryce   |          | 1-1        | 0-0                            | 0-0    | 0   | - 1                    | 1   | 0                    | 2   | 0   | 0  | 0   | 0   | 4                         |
| 54 | Gomes, Ryan   |          | 0-2        | 0-0                            | 0-0    | - 1 | 3                      | 4   | 5                    | 0   | 0   | 0  | 0   | 0   | 11                        |
|    | Team  |          |            |                                |        | - 4 | - 1                    | 5   |                      |     |     |    |     |     |                           |
| _  | Totals  |          | 19-54      | 7-24                           | 14-20  | 11  | 21                     | 32  | 25                   | 59  | 10  | 21 | 5   | 6   | 200                       |
|    | FG % 1st Half: 7-28<br>3FG % 1st Half: 4-15<br>FT % 1st Half: 6-8 | 26.7% 2r | nd half: 3 | 2-26 46.<br>3-9 33.<br>-12 66. | 3% Gar | me: | 19-54<br>7-24<br>14-20 | 2   | 5.2%<br>9.2%<br>0.0% |     |     |    |     |     | Deadball<br>Sebounds<br>3 |

#### West Virginia 87 • 1-0

|    |  | Total 3-Ptr Rebounds |        |                    |        |     |               |     |              |     |     |    |     |     |                      |
|----|--|----------------------|--------|--------------------|--------|-----|---------------|-----|--------------|-----|-----|----|-----|-----|----------------------|
| 22 | Player   |                      | FG-FGA | FG-FGA             | FT-FTA | Off | Def           | Tot | PF           | TP  | Α   | TO | Blk | Stl | Min                  |
| 11 | Adrian, Nathan   | f                    | 4-6    | 1-2                | 4-5    | - 1 | 2             | 3   | 3            | 13  | 3   | 2  | 0   | 0   | 22                   |
| 23 | Ahmad, Esa   | f                    | 4-10   | 0-0                | 0-0    | - 1 | 2             | 3   | 1            | 8   | 2   | 1  | 0   | 0   | 21                   |
| 45 | Macon, Elijah  | С                    | 2-3    | 0-0                | 1-4    | - 1 | 2             | 3   | 1            | 5   | - 1 | 1  | 3   | 1   | 17                   |
| 02 | Carter, Jevon  | g                    | 4-8    | 1-5                | 1-2    | 0   | 2             | 2   | - 1          | 10  | 2   | 1  | 0   | 0   | 27                   |
| 12 | Phillip, Tarik   | 9                    | 3-5    | 1-2                | 2-2    | 0   | 3             | 3   | 2            | 9   | 2   | 3  | 0   | 1   | 15                   |
| 00 | Myers, Teyvon  |                      | 3-7    | 0-1                | 2-3    | 0   | - 1           | - 1 | 1            | 8   | - 1 | 0  | 0   | 1   | 20                   |
| 03 | Bolden, James  |                      | 2-5    | 2-4                | 0-0    | - 1 | - 1           | 2   | 2            | 6   | 0   | 0  | 0   | 0   | 14                   |
| 13 | Long, James  |                      | 0-0    | 0-0                | 0-0    | 0   | 0             | 0   | - 1          | 0   | 0   | 0  | 0   | 0   | 3                    |
| 14 | Harler, Chase  |                      | 0-4    | 0-0                | 1-2    | 0   | 2             | 2   | 2            | - 1 | 0   | 1  | 0   | 0   | 14                   |
| 15 | West, Lamont   |                      | 3-8    | 1-3                | 0-0    | 5   | 3             | 8   | 4            | 7   | 0   | 1  | - 1 | 1   | 14                   |
| 20 | Watkins, Brandon                                       |                      | 4-5    | 0-0                | 1-5    | - 4 | 4             | 8   | - 1          | 9   | - 1 | 1  | 0   | 1   | 12                   |
| 25 | Bender, Maciej   |                      | 0-1    | 0-1                | 0-0    | - 1 | 0             | - 1 | 0            | 0   | 0   | 1  | - 1 | 1   | 9                    |
| 50 | Konate, Sagaba   |                      | 3-5    | 0-0                | 5-6    | 2   | 4             | 6   | 2            | 11  | 0   | 1  | 2   | 0   | 12                   |
|    | Team   |                      |        |                    |        | 3   | 0             | 3   |              |     |     |    |     |     |                      |
|    | Totals   |                      | 32-67  | 6-18               | 17-29  | 19  | 26            | 45  | 21           | 87  | 12  | 13 | 7   | 6   | 200                  |
|    | FG % 1st Half: 17-31 54.8%<br>FG % 1st Half: 1-7 14.3% |                      |        | -36 41.<br>-11 45. |        |     | 32-67<br>6-18 |     | 7.8%<br>3.3% |     |     |    |     |     | Deadball<br>Rebounds |
|    | FT % 1st Half: 8-14 57.1%                              |                      |        | -15 60.            |        |     | 17-29         |     | 8.6%         |     |     |    |     |     | 7,1                  |

tials: Ray Natili, Gerry Pollard, Tommy Short Inical fouls: Mount St. Mary's-None. West Virginia-None Indance: 10510 Indes (MSM) fouled out with 2:24 remaining in the game.

| Score by periods | 1st | 2nd | Total |
|------------------|-----|-----|-------|
| Mount St. Mary's | 24  | 35  | 59    |
| West Virginia    | 43  | 44  | 87    |

#### Recap

West Virginia forced 21 turnovers that turned into 26 points and that powered the 20th-ranked Mountaineers to a season-opening 87-59 victory over Mount St. Mary's at the WVU Coliseum.

A curious crowd of 10,510 got their first look at the newly renovated concourse area to the 46-year-old arena, and then watched the same old Bob Huggins' Mountaineers run away with another non-conference home victory.

"Generally when you miss free throws the way we missed free throws, and you are as careless with the ball the way we were today, you're not really ready to play," said Huggins. "We just weren't very good."

Nathan Adrian led a balanced stat sheet with 13 points on fourof-six shooting, freshman Sagaba Knonate came off the bench to contribute 11 points and six rebounds and Jevon Carter added 10.

"I was really encouraged with Sags. I thought Sags played really well; protects the basket, he rebounds the ball, he catches the ball so I was happy with him," said Huggins.

Eleven different players had double-digit minutes, no starter played more than Carter's 27 and eight different guys scored seven points or

West Virginia (1-0) shot 47.8 percent from the floor, hit 17 of 29 from the free throw line, made six of 18 from 3 and never trailed in the game. leading by 19 at halftime and reaching its biggest margin of 29 at the end of the game.

The Mountaineers grabbed 19 offensive rebounds, blocked seven shots - three coming from junior forward Elijah Macon - and made six

Mount St. Mary's (0-1) got 15 points from Greg Alexander, 14 from Elijah Long and 11 from Miles Wilson.

West Virginia had a 45-32 edge on the glass in a game that featured a foul a minute - a combined 46 in 40 minutes of action.

"I was extremely disappointed in the second half with the pressure when they just kept driving down and shooting layups," said Huggins. "That hasn't happened in two years and now all of a sudden with this group it's happening."

#### Notebook

- The Mountaineers now own a 93-15 all-time record in season openers, including a 99-9 record in home openers.
- The crowd of 10,510 was the fifth time in Coliseum history that WVU had a crowd of 10,000 or more in the month of November.
- Tarik Phillip made his first career start as a Mountaineer.

#### Game #2

#### No. 19/19 West Virginia 107, Mississippi Valley State 66 Nov. 14, 2016 • WVU Coliseum

Morgantown, W.Va.

|    |                      |       |     | Total    | 3-Ptr    |        | Re  | boun  | ds   |      |    |     |     |     |     |       |
|----|----------------------|-------|-----|----------|----------|--------|-----|-------|------|------|----|-----|-----|-----|-----|-------|
| 22 | Player               |       | F   | FG-FGA   | FG-FGA   | FT-FTA | Off | Def   | Tot  | PF   | TP | Α   | TO  | Blk | Stl | Min   |
| 22 | Matlock, Michael     |       | f   | 1-2      | 0-0      | 4-8    | 0   | 8     | 8    | 2    | 6  | 0   | 4   | 0   | 3   | 33    |
| 24 | Williams, Isaac      |       | f   | 1-8      | 1-4      | 2-2    | 0   | 2     | 2    | 2    | 5  | 0   | - 1 | 0   | 0   | 11    |
| 21 | Traylor, Terence     |       | с   | 0-0      | 0-0      | 0-0    | 1   | 0     | - 1  | 2    | 0  | 0   | 2   | 0   | 0   | 5     |
| 00 | Vaugn, Vacha         |       | g   | 1-2      | 1-1      | 0-1    | 0   | - 1   | - 1  | 2    | 3  | 0   | - 1 | 0   | 0   | 13    |
| 05 | Surles, Rashaan      |       | 9   | 2-4      | 0-0      | 0-0    | 1   | 2     | 3    | 0    | 4  | 4   | 4   | 0   | - 1 | 17    |
| )1 | Romain, Marcus       |       |     | 4-10     | 1-4      | 4-7    | - 1 | 3     | 4    | 2    | 13 | 3   | 6   | 2   | 0   | 26    |
| )2 | Strother, Ronald     |       |     | 0-0      | 0-0      | 0-0    | 0   | 0     | 0    | 0    | 0  | 0   | 0   | 0   | 0   | 1     |
| 3  | Riley, Darell        |       |     | 1-3      | 0-0      | 5-6    | 0   | 0     | 0    | 2    | 7  | 3   | 4   | 0   | 0   | 25    |
| 15 | Buggs, Hasaan        |       |     | 2-3      | 0-0      | 0-0    | 1   | 4     | 5    | 2    | 4  | 0   | - 1 | 0   | 0   | 16    |
| 25 | Smith, Jevon         |       |     | 4-11     | 2-4      | 2-2    | 0   | - 1   | - 1  | 1    | 12 | 2   | 0   | - 1 | - 1 | 18    |
| 32 | Given, Amos          |       |     | 2-4      | 0-0      | 0-0    | - 1 | - 1   | 2    | 2    | 4  | 0   | 2   | 0   | 0   | 22    |
| 33 | Watson, Jamal        |       |     | 4-7      | 0-0      | 0-1    | 3   | 3     | 6    | 1    | 8  | - 1 | 0   | - 1 | 0   | 13    |
|    | Team                 |       |     |          |          |        | 1   | 2     | 3    |      |    |     | _1  |     |     |       |
|    | Totals               |       | Т   | 22-54    | 5-13     | 17-27  | 9   | 27    | 36   | 18   | 66 | 13  | 26  | 4   | 5   | 200   |
|    | FG % 1st Half: 7-23  | 30.4% | 2nd | half: 15 | -31 48.  | 4% Gar | ne: | 22-54 | - 41 | 0.7% |    |     |     |     | -   | Deadb |
| 3  | FG % 1st Half: 2-8   |       |     |          | -5 60.   |        |     | 5-13  |      | 3.5% |    |     |     |     | F   | ebou  |
|    | FT % 1st Half: 12-16 | 75.0% | 2nd | half: 5- | -11 45.5 | 5% Gar | me: | 17-27 | 63   | 3.0% |    |     |     |     |     | 2     |

| Mont | Virginia | 107 | - 21 |
|------|----------|-----|------|

|    |                      |          | Total 3-Ptr Rebounds |          |        |     |       |     |      |     |     |     |     |     |          |
|----|----------------------|----------|----------------------|----------|--------|-----|-------|-----|------|-----|-----|-----|-----|-----|----------|
| 20 | Player               |          | FG-FGA               | FG-FGA   | FT-FTA | Off | Def   | Tot | PF   | TP  | Α   | TO  | Blk | StI | Min      |
| 11 | Adrian, Nathan       | f        | 5-11                 | 2-5      | 3-4    | 5   | 9     | 14  | 2    | 15  | 6   | 0   | 0   | 2   | 29       |
| 23 | Ahmad, Esa           | f        | 4-11                 | 0-2      | 2-2    | 2   | 3     | 5   | 2    | 10  | 3   | 3   | 0   | - 1 | 19       |
| 45 | Macon, Elijah        | f        | 2-3                  | 0-0      | 2-2    | 1   | 0     | - 1 | 3    | 6   | - 1 | - 1 | 0   | 0   | 11       |
| 02 | Carter, Jevon        | g        | 4-11                 | 2-6      | 0-0    | 0   | - 1   | - 1 | 2    | 10  | 8   | 0   | - 1 | 4   | 29       |
| 12 | Phillip, Tarik       | g        | 4-4                  | 1-1      | 0-2    | 1   | 4     | 5   | 3    | 9   | 3   | - 1 | 0   | - 1 | 21       |
| 00 | Myers, Teyvon        |          | 4-7                  | 2-3      | 2-2    | 1   | 3     | 4   | 1    | 12  | - 1 | 0   | 0   | - 1 | 16       |
| 03 | Bolden, James        |          | 2-4                  | 1-3      | 0-0    | 0   | 3     | 3   | 0    | 5   | - 1 | - 1 | 0   | 0   | 9        |
| 13 | Long, James          |          | 0-3                  | 0-2      | 0-0    | 0   | 0     | 0   | 2    | 0   | 0   | 0   | 0   | 2   | 7        |
| 14 | Harler, Chase        |          | 1-1                  | 0-0      | 1-2    | 0   | 0     | 0   | 0    | 3   | - 1 | - 1 | 0   | - 1 | 5<br>9   |
| 15 | West, Lamont         |          | 4-7                  | 0-2      | 4-4    | 0   | - 1   | - 1 | 3    | 12  | 2   | 0   | 0   | - 1 |          |
| 20 | Watkins, Brandon     |          | 4-9                  | 0-0      | 0-0    | 3   | 4     | 7   | 1    | 8   | 0   | 0   | 2   | 2   | 13       |
| 21 | Routt, Logan         |          | 0-0                  | 0-0      | 0-0    | 0   | 0     | 0   | 2    | 0   | 0   | 0   | 0   | 0   | 3        |
| 25 | Bender, Maciej       |          | 3-4                  | 1-1      | 2-4    | 1   | 0     | - 1 | 2    | 9   | - 1 | 0   | 0   | 0   | 10       |
| 50 | Konate, Sagaba       |          | 4-8                  | 0-0      | 0-0    | 2   | 3     | 5   | 0    | 8   | 2   | 3   | 3   | - 1 | 19       |
|    | Team                 |          |                      |          |        | 2   | 0     | 2   |      |     |     |     |     |     |          |
|    | Totals               |          | 41-83                | 9-25     | 16-22  | 18  | 31    | 49  | 23   | 107 | 29  | 10  | 6   | 16  | 200      |
|    | FG % 1st Half: 24-49 |          |                      | 7-34 50. |        |     | 41-83 |     | 9.4% |     |     |     |     |     | Deadball |
|    | FG % 1st Half: 7-17  |          |                      | 2-8 25.  |        |     | 9-25  |     | 6.0% |     |     |     |     | F   | lebounds |
|    | FT % 1st Half: 9-10  | 90.0% 20 | nd half: 7           | -12 58.  | 3% Ga  | me: | 16-22 | 7   | 2.7% |     |     |     |     |     | 3        |

als: Doug Sirmons, Byron Jarrett, Chance Moore nical fouls: Mississippi Valley State-None. West Virginia-None.

| ı | Score by periods         | 1st | 2nd | Total |
|---|--------------------------|-----|-----|-------|
| ı | Mississippi Valley State | 28  | 38  | 66    |
| ı | West Virginia            | 64  | 43  | 107   |
| ı |                          |     |     |       |

Nathan Adrian scored 15 points and grabbed 14 rebounds to lead 19th-ranked West Virginia to a 107-66 victory over Mississippi Valley State at the WVU Coliseum.

The Delta Devils led briefly 3-2 on an Isaac Williams 3 but the Mountaineers had this one in hand by the 15-minute mark of the first half, leading 21-7.

"I thought we came out and played with a lot of energy and played pretty well early and in the second half we decided we were done for the day," said West Virginia coach Bob Huggins.

At halftime, the margin swelled to 64-28 and for a while it looked like West Virginia might challenge the Coliseum record for points scored, that coming against Alaska-Fairbanks on November 25, 1994 when the Mountaineers put 132 on the Nanocks, but WVU hit a lull at the six-minute mark and remained stuck on 96 points for more than three

"I understand it's hard to play when you're up by 40 at halftime or whatever it was, but all we talked about at halftime was get better," said Huggins. "And we talked about was where they were entering the ball, how they were entering the ball, how we can do a better job, can we work on this in the second half? But we didn't."

Tevvon Myers eventually scored the team's 100th point with 2:22

Huggins once again substituted liberally, particularly in the second half and usually following mistakes, with all 13 players dressed getting

In the season-opening blowout win against Mount St. Mary's, 11 different players got into the scoring column. This time, it was 12, with WVU also getting double-digit efforts from Myers and Lamont West (12 each) and 10 from Esa Ahmad and Jevon Carter.

"I know I'm playing a lot of people and I'm playing a lot of combinations and our deal was we are going to play more people than anybody else and be fresher than everybody else and we gave up nine layups and a tip-in in the second half," noted Huggins. 'That's uncalled for and it didn't happen in the first half when we were chasing them

Mississippi Valley State committed 26 turnovers which translated into 34 points for the Mountaineers.

An announced crowd of 7,807 attended the game.

#### Notebook

The Mountaineers had 64 points at halftime, five points shy of the school record for first half points set against Alaska-Fairbanks in

#### Game #3

No. 19/19 West Virginia 100, New Hampshire 41 Nov. 20. 2016 • WVU Coliseum Morgantown, W.Va. • NIT Season Tip-Off

New Hampshire 41 • 2-2

| - 1 |    |                      |           | I otal     | 3-Ptr   |        | Re  | boun  | as  |      |    |     |     |     |     |       |
|-----|----|----------------------|-----------|------------|---------|--------|-----|-------|-----|------|----|-----|-----|-----|-----|-------|
| 1   | 20 | Player               |           | FG-FGA     | FG-FGA  | FT-FTA | Off | Def   | Tot | PF   | TP | Α   | TO  | Blk | StI | Mi    |
| 1   | 12 | Iba Camara           | f         | 5-12       | 0-0     | 0-1    | 1   | 11    | 12  | 2    | 10 | - 1 | 7   | 2   | -1  | 3     |
| 1   | 21 | Tanner Leissner      | f         | 2-8        | 0-2     | 4-4    | 2   | 9     | 11  | 3    | 8  | - 1 | - 1 | 0   | 2   | 3     |
| 1   | 00 | Jaleen Smith         | g         | 0-3        | 0-1     | 0-0    | 0   | 2     | 2   | 5    | 0  | 4   | 5   | 0   | 0   | 2     |
| 1   | 05 | Daniel Dion          | g         | 3-8        | 2-7     | 2-3    | 0   | - 1   | 1   | 3    | 10 | - 1 | 5   | 0   | - 1 | 4     |
| 1   | 11 | Jordan Reed          | g         | 1-2        | 1-2     | 0-0    | 0   | 0     | 0   | 1    | 3  | 0   | 2   | 0   | 0   | 13    |
| 1   | 04 | Keon Burns           |           | 0-3        | 0-3     | 0-0    | 0   | 0     | 0   | 1    | 0  | - 1 | 4   | 0   | 0   | 1     |
| 1   | 10 | John Ogwuche         |           | 1-1        | 0-0     | 2-2    | 2   | 2     | 4   | 0    | 4  | 0   | 0   | 0   | 0   | 14    |
| 1   | 14 | Kijana Love          |           | 2-5        | 1-3     | 0-0    | 0   | 0     | 0   | 3    | 5  | 0   | 8   | 0   | 0   | - 13  |
| 1   | 22 | David Watkins        |           | 0-4        | 0-3     | 1-2    | 0   | 2     | 2   | 0    | 1  | 0   | 2   | 0   | 0   |       |
| 1   |    | Team                 |           |            |         |        | 3   | - 1   | 4   |      |    |     |     |     |     |       |
|     |    | Totals               |           | 14-46      | 4-21    | 9-12   | 8   | 28    | 36  | 18   | 41 | 8   | 34  | 2   | 4   | 20    |
|     |    | FG % 1st Half: 7-22  |           |            | -24 29. |        |     | 14-46 |     | 0.4% |    |     |     |     |     | Deadb |
| 1   | 3  | 3FG % 1st Half: 2-10 |           |            | -11 18. |        | me: | 4-21  |     | 9.0% |    |     |     |     | F   | ebour |
|     |    | FT % 1st Half: 4-4   | 100.0% 2/ | nd half- F | .8 62   |        | ma' | 0.12  |     | 5.0% |    |     |     |     |     |       |

West Virginia 100 • 3-0

|     |                                | Total    | 3-Ptr     |        | Rebour    | ds .  |        |    |     |     |     |        |
|-----|--------------------------------|----------|-----------|--------|-----------|-------|--------|----|-----|-----|-----|--------|
|     | ⊯ Player F                     | FG-FGA   | FG-FGA    | FT-FTA | Off Def   | Tot I | PF TP  | A  | TO  | Blk | Stl | Min    |
| 1   | 11 Adrian, Nathan f            | 5-13     | 2-5       | 0-0    | 5 2       | 7     | 0 12   | 4  | 0   | 0   | 0   | 26     |
| 2   | 23 Ahmad, Esa f                | 4-8      | 1-4       | 5-7    | 3 5       | 8     | 1 14   | 2  | - 1 | 0   | 2   | 25     |
| 5   | 50 Konate, Sagaba f            | 1-2      | 0-0       | 0-2    | 1 1       | 2     | 2 2    | 0  | 0   | - 1 | 3   | 16     |
| 0   | 2 Carter, Jevon g              | 5-10     | 2-6       | 0-0    | 0 3       | 3     | 1 12   | 3  | 3   | - 1 | 5   | 29     |
| - 1 | 12 Phillip, Tarik g            | 3-6      | 0-2       | 4-6    | 0 5       | 5     | 1 10   | 4  | - 1 | 0   | 2   | 27     |
| 0   | 00 Myers, Teyvon               | 5-8      | 1-2       | 0-1    | 0 3       | 3     | 1 11   | 2  | - 1 | 0   | - 1 | 16     |
| 0   | 3 Bolden, James                | 2-3      | 2-3       | 0-0    | 0 0       | 0     | 0 6    | 2  | - 1 | 0   | 0   | 7      |
| 1   | 13 Long, James                 | 2-3      | 2-2       | 0-0    | 0 0       | 0     | 0 6    | 2  | - 1 | 0   | 3   | 8      |
| - 1 | 14 Harler, Chase               | 3-5      | 3-5       | 0-0    | 0 1       | - 1   | 3 9    | 2  | - 1 | 0   | 2   | 14     |
| 1   | 15 West, Lamont                | 5-8      | 2-3       | 1-2    | 0 2       | 2     | 1 13   | 3  | 0   | 0   | - 1 | 18     |
| 2   | 21 Routt, Logan                | 1-1      | 0-0       | 0-0    | 1 1       | 2     | 2 2    | 0  | 0   | - 1 | 0   | 4      |
| 2   | 25 Bender, Maciej              | 1-1      | 0-0       | 1-2    | 0 1       | 1     | 4 3    | 0  | - 1 | - 1 | 0   | 10     |
|     | Team                           |          |           |        | 0 2       | 2     |        |    | - 1 |     |     |        |
|     | Totals                         | 37-68    | 15-32     | 11-20  | 10 26     | 36    | 16 100 | 24 | 11  | 4   | 19  | 200    |
|     | FG % 1st Half: 18-32 56.3% 2nd | half: 19 | -36 52.   | 3% Gar | ne: 37-68 | 54.   | 4%     |    |     |     |     | Deadbo |
|     |                                |          | 1-19 52.0 |        |           |       |        |    |     |     | F   | eboun  |
|     | FT % 1st Half: 5-8 62.5% 2nd   | half: 6- | -12 50.0  | 3% Gar | ne: 11-20 | 55.   | 0%     |    |     |     |     | 2      |

Officials: Bert Smith, Gary Maxwell, Kevin Mathis Technical fouls: New Hampshire-None. West Virginia-None Attendance: 8842 Smith (UNH) fouled out with 7:39 remaining in the game.

1st 2nd Total 20 21 41 46 54 100 Score by periods



#### Recap

Bob Huggins said after the first two games that he wanted a full 40 minutes from his 19th-ranked WVU men's basketball team.

He got it against New Hampshire.

West Virginia smothered the Wildcats with a suffocating full-court press and some accurate 3-point shooting to roll to a 100-41 victory at the WVU Coliseum in the opening game of the NIT Season Tip-Off in front of 8.842.

"I thought our rotations were really good, it's a hard matchup for them - they're a half-court team that likes to run a lot of sets and Bill (Herrion) does a great job of coaching them," said West Virginia coach Bob Huggins, now six wins shy of becoming just the ninth coach in NCAA Division I history to achieve 800 career victories. "That pressure keeps mounting and mounting and I like what we did today."

West Virginia (3-0) used a 24-4 run early in the first half to build an insurmountable 46-20 halftime lead. In the second half, the Mountaineers kept their foot on the pedal as Huggins used every player

Six different players reached double figures, led by sophomore forward Esa Ahmad's career-high-tying 14 points.

"We've been on him pretty good kind of revving the motor up a little more and I thought he played a lot harder today," said Huggins. "When he's running the floor and getting a full head of steam he's probably going to finish it over most people."

Freshman forward Lamont West contributed 13, Jevon Carter and Nathan Adrian 12 each, 11 by Teyvon Myers and 10 from Tarik Phillip.

The backups even got into the act, freshman guard Chase Harler scoring nine, backup guards James Long and Beetle Bolden contributing six each and freshman center Logan Routt recording a late tip-in basket for his first career points as a Mountaineer.

Overall, WVU's bench outscored UNH's 50-10.

The only unresolved matter was if West Virginia was going to set a school record for forced turnovers established in 2014 with 36 against VMI.

New Hampshire finished two shy of that with 34. West Virginia shot 54.4 percent overall, and 46.8 percent from 3, making 15 of 32.

#### Notebook

West Virginia scored 100 or more points in back-to-back games for the first time since the second and third games of the 1997-98







No. 19/17 West Virginia 89, Illinois 57 Nov. 24, 2016 ● Barclays Center Brooklyn, N.Y. • NIT Season Tip-Off

Illinois 57 • 4-2

|    |   |   |        |                     |        |     | boun          | ds  |              |    |     |     |     |     |                     |
|----|---|---|--------|---------------------|--------|-----|---------------|-----|--------------|----|-----|-----|-----|-----|---------------------|
| 20 | Player  |   | FG-FGA | FG-FGA              | FT-FTA | Off | Def           | Tot | PF           | TP | Α   | TO  | Blk | StI | Min                 |
| 43 | Finke, Michael  | f | 5-10   | 2-4                 | 1-2    | 3   | - 1           | 4   | 2            | 13 | 1   | 3   | 0   | 1   | 27                  |
| 22 | Morgan, Maverick  | С | 1-3    | 0-0                 | 0-0    | 1   | - 1           | 2   | 2            | 2  | 0   | - 1 | 0   | 0   | 14                  |
| 01 | Tate, Jaylon  | g | 1-5    | 0-0                 | 1-2    | 2   | 4             | 6   | 2            | 3  | 4   | 3   | 0   | 0   | 23                  |
| 13 | Abrams, Tracy   | g | 2-6    | 0-2                 | 0-0    | 0   | - 1           | - 1 | 3            | 4  | - 1 | - 1 | 0   | 0   | 23                  |
| 21 | Hill, Malcolm   | g | 2-8    | 1-5                 | 2-4    | 2   | 2             | 4   | 2            | 7  | 0   | 3   | 0   | 0   | 28                  |
| 00 | Williams, D.J.  |   | 0-6    | 0-1                 | 0-0    | 1   | - 1           | 2   | 2            | 0  | - 1 | - 1 | 0   | 0   | 14                  |
| 03 | Lucas, Te'Jon   |   | 1-1    | 0-0                 | 2-3    | 0   | - 1           | - 1 | 2            | 4  | - 1 | 3   | 0   | - 1 | 16                  |
| 05 | Coleman-Lands, Jalen                                    |   | 1-5    | 0-3                 | 0-1    | 0   | 2             | 2   | 4            | 2  | 2   | 2   | - 1 | 0   | 18                  |
| 12 | Black, Leron  |   | 2-4    | 0-0                 | 2-2    | 2   | 7             | 9   | 4            | 6  | 0   | 3   | 0   | 0   | 16                  |
| 23 | Jordan, Aaron   |   | 1-2    | 1-2                 | 1-2    | 0   | 0             | 0   | 0            | 4  | 0   | 0   | 0   | 0   | 5                   |
| 33 | Thorne Jr., Mike  |   | 6-6    | 0-0                 | 0-1    | 3   | 4             | 7   | 1            | 12 | 0   | 0   | 0   | 0   | 16                  |
|    | Team  |   |        |                     |        | 2   | 0             | 2   |              |    |     | 4   |     |     |                     |
|    | Totals  |   | 22-56  | 4-17                | 9-17   | 16  | 24            | 40  | 24           | 57 | 10  | 24  | 1   | 2   | 200                 |
|    | FG % 1st Half: 11-25 44.0%<br>FG % 1st Half: 3-10 30.0% |   |        | -31 35.1<br>-7 14.1 |        |     | 22-56<br>4-17 |     | 9.3%<br>3.5% |    |     |     |     |     | Deadball<br>ebounds |
|    | FT % 1et Helf: 4-8 50.0%                                |   |        | .0 551              |        |     | 0.17          |     | 2 9%         |    |     |     |     |     | 1                   |

#### West Virginia 89 • 4-0

|    |  |          | I otal     | 3-Ptr                           |        | Ke  | boun                   | ds . |                      |    |     |     |     |     |                           |
|----|--|----------|------------|---------------------------------|--------|-----|------------------------|------|----------------------|----|-----|-----|-----|-----|---------------------------|
| 20 | Player   |          | FG-FGA     | FG-FGA                          | FT-FTA | Off | Def                    | Tot  | PF                   | TP | Α   | TO  | Blk | Stl | Min                       |
| 11 | Adrian, Nathan   | f        | 4-7        | 0-0                             | 5-8    | 2   | 6                      | 8    | 2                    | 13 | 3   | 0   | 0   | - 1 | 22                        |
| 23 | Ahmad, Esa   | f        | 3-6        | 0-0                             | 3-7    | 3   | 2                      | 5    | 1                    | 9  | 2   | 0   | 0   | 0   | 20                        |
| 45 | Macon, Elijah  | f        | 3-4        | 0-0                             | 3-3    | 4   | 2                      | 6    | 0                    | 9  | 0   | 0   | 0   | 0   | 12                        |
| 02 | Carter, Jevon  | g        | 4-8        | 2-5                             | 0-0    | 0   | 6                      | 6    | 1                    | 10 | 5   | 2   | 0   | 6   | 28                        |
| 12 | Phillip, Tarik   | g        | 3-9        | 0-2                             | 1-2    | 0   | 2                      | 2    | 2                    | 7  | 0   | 0   | 0   | 2   | 23                        |
| 00 | Myers, Teyvon  |          | 3-9        | 0-0                             | 2-4    | 2   | 0                      | 2    | 2                    | 8  | - 1 | 0   | 0   | - 1 | 20                        |
| 03 | Bolden, James  |          | 1-3        | 1-3                             | 0-0    | 0   | - 1                    | - 1  | 1                    | 3  | 0   | 0   | 0   | 0   | 5                         |
| 04 | Miles Jr., Daxter  |          | 3-6        | 2-5                             | 0-0    | 0   | 0                      | 0    | 4                    | 8  | 2   | 0   | 0   | 3   | 17                        |
| 13 | Long, James  |          | 0-0        | 0-0                             | 0-0    | 0   | 0                      | 0    | 0                    | 0  | 0   | - 1 | 0   | 0   | 5                         |
| 14 | Harler, Chase  |          | 0-2        | 0-0                             | 0-0    | 0   | - 1                    | - 1  | 2                    | 0  | 0   | 0   | 0   | - 1 | 6                         |
| 15 | West, Lamont   |          | 2-5        | 1-4                             | 2-2    | 1   | - 1                    | 2    | 3                    | 7  | - 1 | - 1 | - 1 | 0   | 9                         |
| 20 | Watkins, Brandon   |          | 3-3        | 0-0                             | 0-0    | 0   | 2                      | 2    | 0                    | 6  | - 1 | 0   | - 1 | - 1 | 13                        |
| 21 | Routt, Logan   |          | 0-0        | 0-0                             | 0-0    | 0   | 0                      | 0    | 0                    | 0  | 0   | - 1 | 0   | 0   | 3                         |
| 25 | Bender, Maciej   |          | 2-4        | 0-0                             | 0-0    | 3   | - 1                    | 4    | 0                    | 4  | 0   | 0   | 0   | 0   | 8                         |
| 50 | Konate, Sagaba   |          | 2-6        | 0-0                             | 1-4    | 4   | 0                      | 4    | 1                    | 5  | 0   | - 1 | - 1 | 0   | 9                         |
|    | Team   |          |            |                                 |        | 0   | _ 1                    | 1    |                      |    |     |     |     |     |                           |
|    | Totals   |          | 33-72      | 6-19                            | 17-30  | 19  | 25                     | 44   | 19                   | 89 | 15  | 6   | 3   | 15  | 200                       |
| 3  | FG % 1st Half: 18-39<br>FG % 1st Half: 3-11<br>FT % 1st Half: 9-14 | 27.3% 21 | nd half: 3 | i-33 45.<br>i-8 37.<br>i-16 50. | 5% Ga  | ne: | 33-72<br>6-19<br>17-30 | 3    | 5.8%<br>1.6%<br>5.7% |    |     |     |     |     | Deadball<br>tebounds<br>9 |

ials: Pat Driscoll, Brian O'Connell, Lamar Simpson nnical fouls: Illinois-Abrams, Tracy, West Virginia-None.

Attendance: 2451 2016 NIT Season Tip-Off - Game 2

| Score by periods | 1st | 2nd | Total | 1             | In       | Off |
|------------------|-----|-----|-------|---------------|----------|-----|
| Illinois         | 29  | 28  | 57    | Points<br>ILL | Paint    | T/O |
| West Virginia    | 48  | 41  | 89    | ILL<br>WVU    | 30<br>52 | 34  |

#### Recap

It was a "Press Virginia" infomercial for West Virginia during the NIT Season Tip-Off at the Bardays Center in Brooklyn, New York.

The 19th-ranked Mountaineers smothered Illinois with their suffocating full-court pressure defense to run away with an 89-57 victory.

"It feels good to win any time," said West Virginia coach Bob Huggins of the victory, WVU's first at Barclays Center following two losses here.

Nathan Adrian hit his season average with 13 points and Jevon Carter contributed 10 in a well-balanced WVU attack that saw nine different players score at least six points.

All 11 players who got into the game for West Virginia in the first half scored as it built a 19-point halftime lead. After a Mayerick Morgan follow-up basket gave Illinois a 9-7 lead, West Virginia scored the next eight points and the used an 18-2 run to build a 25-11 lead.

Daxter Miles Jr., making his first appearance of the season, knocked down back-to-back 3s, and Brandon Watkins came off the bench to score a couple of close ones to key the run.

Miles played 17 minutes coming off the bench and finished with 8 points and two assists.

West Virginia's lead swelled to 18 on two Lamont West free throws, but a six-minute dry spell allowed the Illini to make it a single-digit game with 4:50 left in the half when Michael Finke got his 3 to go down

Miles ended the drought with a driving layup, and then WVU turned up its defensive pressure to get another quick basket on a breakaway dunk by freshman Maciej Bender.

Watkins hit a short jumper, Ahmad got another basket on a follow and West finished a strong first half by following Myers' miss just ahead of the buzzer.

It took Illinois four minutes to score to begin the second half and by that time West Virginia's lead was 31.

West Virginia's biggest lead was 39 points following a Bender follow-up basket with 4:42.

The Mountaineers finished the game shooting 45.8 percent and if not for missed free throws, the margin could have been far worse. WVU was just 17 of 30 from the charity stripe.

Illinois committed 24 turnovers and handled the basketball today like it was on fire, the Mountaineers scoring 34 points off those turnovers

#### Notebook

- West Virginia and Illinois met for the first time in 50 years.
- WVU picked up its first victory in the Bardays Center.

#### Game #5

Temple 81, No. 19/17 West Virginia 77 Nov. 25, 2016 • Barclays Center Brooklun, N.Y. • NIT Season Tip-Off

#### Temple 81 • 4-2

| П |    |  |         | Total      | 3-Ptr                          |        | Re  | boun                    | ds  |                      |    |    |    |     |     |                           |
|---|----|--|---------|------------|--------------------------------|--------|-----|-------------------------|-----|----------------------|----|----|----|-----|-----|---------------------------|
| Н | 22 | Player   |         | FG-FGA     | FG-FGA                         | FT-FTA | Off | Def                     | Tot | PF                   | TP | A  | TO | Blk | Stl | Min                       |
| П | 00 | Enechionyia, Obi   | f       | 8-13       | 5-7                            | 1-2    | 1   | 11                      | 12  | 3                    | 22 | 2  | 2  | 5   | 1   | 38                        |
| Н | 10 | Williams, Mark   | f       | 2-6        | 0-0                            | 2-2    | 2   | - 1                     | 3   | 4                    | 6  | 0  | 0  | 0   | 0   | 18                        |
| П | 02 | Moore II, Alani  | g       | 4-10       | 2-5                            | 8-8    | 1   | 2                       | 3   | 0                    | 18 | 3  | 3  | - 1 | 2   | 37                        |
| П | 03 | Alston Jr., Shizz  | g       | 2-6        | 0-1                            | 4-4    | 0   | 3                       | 3   | 4                    | 8  | 6  | 2  | 2   | 3   | 31                        |
| П | 04 | Dingle, Daniel   | 9       |            | 3-5                            | 2-4    | 1   | 4                       | 5   | 3                    | 15 | 3  | 8  | - 1 | - 1 | 37                        |
| Н | 13 | Rose, Quinton  |         | 4-8        | 0-1                            | 4-4    | 0   | 0                       | 0   | 2                    | 12 | 2  | 4  | - 1 | 0   | 26                        |
| П | 24 | Aflakpui, Ernest   |         | 0-0        | 0-0                            | 0-0    | 2   | 2                       | 4   | 0                    | 0  | 0  | 0  | 0   | 0   | 13                        |
| П |    | Team   |         |            |                                |        | 3   | 0                       | 3   |                      |    |    |    |     |     |                           |
| П |    | Totals   |         | 25-52      | 10-19                          | 21-24  | 10  | 23                      | 33  | 16                   | 81 | 16 | 19 | 10  | 7   | 200                       |
|   | 31 | FG % 1st Half: 16-29<br>FG % 1st Half: 6-9<br>FT % 1st Half: 7-8 | 66.7% 2 | nd half: 4 | -23 39.<br>-10 40.<br>I-16 87. | 0% Ga  | me: | 25-52<br>10-19<br>21-24 | 5   | 8.1%<br>2.6%<br>7.5% |    |    |    |     |     | Deadball<br>rebounds<br>2 |

#### West Virginia 77 • 4-1

|    |                     |          | Total      | 3-Ptr                             |        |     |                        |     |                      |    |    |     |     |     |                           |
|----|---------------------|----------|------------|-----------------------------------|--------|-----|------------------------|-----|----------------------|----|----|-----|-----|-----|---------------------------|
| 22 | Player              |          | FG-FGA     | FG-FGA                            | FT-FTA | Off | Def                    | Tot | PF                   | TP | A  | TO  | Blk | Stl | Min                       |
| 11 | Adrian, Nathan      | f        | 4-13       | 1-6                               | 4-6    | 5   | 2                      | 7   | 4                    | 13 | 4  | 3   | 0   | 2   | 32                        |
| 23 | Ahmad, Esa          | f        | 8-13       | 1-2                               | 2-4    | 3   | 3                      | 6   | 4                    | 19 | 3  | 2   | 1   | - 1 | 30                        |
| 45 | Macon, Elijah       | f        | 1-3        | 0-0                               | 2-2    | 0   | 3                      | 3   | 0                    | 4  | 1  | - 1 | 0   | - 1 | 12                        |
| 02 | Carter, Jevon       | g        | 2-7        | 2-4                               | 0-0    | 1   | 3                      | 4   | 4                    | 6  | 2  | 2   | 0   | 2   | 24                        |
| 12 | Phillip, Tarik      | g        | 4-9        | 2-3                               | 3-4    | 2   | - 1                    | 3   | 2                    | 13 | 1  | 0   | 0   | 0   | 29                        |
| 00 | Myers, Teyvon       |          | 7-11       | 1-1                               | 0-0    | 1   | 0                      | - 1 | 3                    | 15 | 0  | 3   | 0   | 0   | 22                        |
| 04 | Miles Jr., Daxter   |          | 1-4        | 1-3                               | 0-1    | 1   | - 1                    | 2   | 2                    | 3  | 3  | - 1 | 0   | - 1 | 20                        |
| 15 | West, Lamont        |          | 0-3        | 0-1                               | 0-0    | 1   | 0                      | - 1 | 1                    | 0  | 0  | 0   | 0   | 0   | 6                         |
| 20 | Watkins, Brandon    |          | 2-4        | 0-0                               | 0-1    | -1  | 2                      | 3   | 0                    | 4  | 0  | - 1 | 0   | - 1 | 22                        |
| 50 | Konate, Sagaba      |          | 0-0        | 0-0                               | 0-0    | 0   | 0                      | 0   | 2                    | 0  | 0  | - 1 | 0   | 0   | 3                         |
|    | Team                |          |            |                                   |        | 5   | 3                      | 8   | 1                    |    |    | 2   |     |     |                           |
|    | Totals              |          | 29-67      | 8-20                              | 11-18  | 20  | 18                     | 38  | 23                   | 77 | 14 | 16  | 1   | 8   | 200                       |
| 3  | FG % 1st Half: 3-11 | 27.3% 21 | nd half: 5 | i-36 52.i<br>i-9 55.i<br>-15 60.i | 6% Ga  | me: | 29-67<br>8-20<br>11-18 | 4   | 3.3%<br>0.0%<br>1.1% |    |    |     |     |     | Deadball<br>rebounds<br>2 |

Officials: Ed Corbett, Pat Driscoll, Lamar Simpson Fechnical fouls: Temple-None. West Virginia-TEAM.

Attendance: 3713 2016 NIT Season Tip-Off Championship Game 2016 NIT Season Tip-Off Most Outstanding Play All-Tournament Team: Malcolm Hill (UI), Dwayn

| Score by periods | 1st | 2nd | Tota |
|------------------|-----|-----|------|
| Temple           | 45  | 36  | 81   |
| West Virginia    | 25  | 52  | 77   |



#### Recap

West Virginia nearly overcame a 20-point first half deficit, but the Mountaineers couldn't make the critical plays down the stretch to pull out the victory.

Temple got late free throws free throws from Alani Moore III and Obi Enechionya to hold off 19th-ranked WVU 81-77 to win the NIT Season Tip-Off played at Bardays Center in Brooklyn, New York.

It looked like the Owls might run away and hide with this one, Enechionya scoring 18 of his game-high 22 points in the first half as Temple built a 45-25 halftime lead. But West Virginia (4-1) came out with much more energy at the start of the second half, trimmed Temple's lead to eight, 60-52 with 11:51 to go, and then to three, 60-57, on an Esa

Another 3, this one by Daxter Miles Jr. from NBA range, pulled WVU to within two, 62-60, and Teyvon Myers tied the game at 62 on a driving layup

Tarik Phillip gave West Virginia its first lead of the second half, 65-64, hitting the first of two free throws and Ahmad gave West Virginia a brief three-point advantage with a basket in close.

After Enechionya answered with a 3 - his first field goal of the second half - the Mountaineers turned the ball over on back-to-back possessions leading to four straight Temple free throws.

Quinton Rose and Myers traded field goals and then Daniel Dingle's layup gave Temple a four-point lead with 3:09 to go. Ahmad scored inside and was fouled on the play but he couldn't complete the traditional three-point play.

After Dingle got one of two to go down, Myers scored again to make it a one-point game. Here, Temple called timeout and Enenchionya got a good look from the left elbow, but his shot came up

Ahmad was unable to grab the rebound, Miles Jr. fouled Moore near midcourt and he knocked down both free throws with 14.1 seconds left.

Huggins used his final timeout between Moore's free throw attempts to draw up a last-second play, but the best West Virginia could get to try and tie the game was a heavily contested step-in shot by Myers that was blocked from the wing.

Enenchionya was fouled on the rebound and made the game's final point with 0.7 seconds remaining.

Temple won the game at the free throw line (21 of 24) and from behind the 3-point arc (10 of 19).

#### Notebook

WVU and Temple, former members of the Atlantic 10 Conference. met for the first time since the 1998 NCAA Tournament.

#### Game #6

No. 25/19 West Virginia 108, Manhattan 61 Nov. 28, 2016 • WVU Coliseum

Morgantown, W.Va. • NIT Season Tip-Off

#### Manhattan 61 • 2-4

| 22 | Player  |          | FG-FGA     | FG-FGA                         | FT-FTA | Off | Def                    | Tot | PF                   | TP  | Α   | TO  | Blk | Stl | Mir                  |
|----|---|----------|------------|--------------------------------|--------|-----|------------------------|-----|----------------------|-----|-----|-----|-----|-----|----------------------|
| 04 | Waterman, Zane  | f        | 2-4        | 2-3                            | 2-2    | 0   | 5                      | 5   | 2                    | 8   | 1   | 11  | 0   | - 1 | 19                   |
| 15 | Ismail, Ahmed   | c        | 2-2        | 0-0                            | 0-0    | -1  | 2                      | 3   | 4                    | 4   | - 1 | - 1 | 0   | 0   | 12                   |
| 03 | Turner, Zavier  | g        | 1-3        | 1-1                            | 2-2    | 0   | 2                      | 2   | 2                    | 5   | 3   | 8   | - 1 | 0   | 16                   |
| 11 | Walker Jr., Aaron   | g        | 1-3        | 0-1                            | 0-0    | 0   | - 1                    | - 1 | 5                    | 2   | 0   | 4   | 0   | 0   | 16                   |
| 22 | Capuano, Thomas   | 9        | 2-10       | 1-6                            | 2-2    | 0   | - 1                    | - 1 | - 1                  | 7   | 3   | 2   | 0   | 0   | 25                   |
| 00 | Council, Na'Quan  |          | 3-10       | 0-5                            | 3-4    | - 1 | 1                      | 2   | - 1                  | 9   | 0   | - 1 | 0   | 4   | 16                   |
| 01 | Ojo, Ak   |          | 0-1        | 0-0                            | 0-0    | - 1 | - 1                    | 2   | 2                    | 0   | 0   | 0   | 2   | 0   | 7                    |
| 05 | Wilson, Tyler   |          | 0-3        | 0-1                            | 1-2    | 0   | 2                      | 2   | 3                    | - 1 | 2   | 4   | 0   | 0   | 23                   |
| 12 | Peart, Zavier   |          | 5-6        | 0-0                            | 1-3    | 5   | 2                      | 7   | 4                    | 11  | 0   | - 1 | 2   | 0   | 19                   |
| 14 | Crawford, Calvin  |          | 1-2        | 0-1                            | 0-0    | 0   | - 1                    | - 1 | 3                    | 2   | 0   | 3   | 0   | 0   | 14                   |
| 35 | Ehrnvall, Oliver  |          | 1-3        | 1-3                            | 0-0    | 3   | 0                      | 3   | 1                    | 3   | 0   | 2   | 0   | 0   | - 11                 |
| 52 | Usilo, Samson   |          | 4-10       | 1-1                            | 0-4    | 3   | 4                      | 7   | 2                    | 9   | 0   | 2   | - 1 | 0   | 22                   |
|    | Team  |          |            |                                |        | 4   | - 1                    | 5   |                      |     |     | - 1 |     |     |                      |
|    | Totals  |          | 22-57      | 6-22                           | 11-19  | 18  | 23                     | 41  | 30                   | 61  | 10  | 40  | 6   | 5   | 200                  |
|    | FG % 1st Half: 9-21<br>FG % 1st Half: 2-5<br>FT % 1st Half: 7-9 | 40.0% 21 | nd half: 4 | 1-36 36.<br>-17 23.<br>-10 40. | 5% Ga  | ne: | 22-57<br>6-22<br>11-19 | 2   | 8.6%<br>7.3%<br>7.9% |     |     |     |     |     | Deadb<br>tebour<br>4 |

#### West Virginia 108 • 5-1

|    |                            |      | Total     | 3-Ptr  |        | Re    | boun  | ds  |       |     |     |     |     |     |        |
|----|----------------------------|------|-----------|--------|--------|-------|-------|-----|-------|-----|-----|-----|-----|-----|--------|
| 22 | Player                     |      | FG-FGA    | FG-FGA | FT-FTA | Off   | Def   | Tot | PF    | TP  | Α   | TO  | Blk | Stl | Min    |
| 11 | Adrian, Nathan             | f    | 5-11      | 0-1    | 5-5    | 5     | 2     | 7   | 0     | 15  | 5   | 0   | 0   | 2   | 23     |
| 23 | Ahmad, Esa                 | f    | 7-7       | 1-1    | 4-6    | 0     | 0     | 0   | 0     | 19  | 2   | 2   | - 1 | 5   | 18     |
| 45 | Macon, Elijah              | f    | 1-1       | 0-0    | 1-2    | 0     | 0     | 0   | 3     | 3   | - 1 | 0   | 0   | - 1 | 6      |
| 02 | Carter, Jevon              | g    | 1-7       | 1-4    | 3-4    | - 1   | 3     | 4   | 1     | 6   | 4   | 0   | - 1 | - 1 | 20     |
| 12 | Phillip, Tarik             | g    | 1-4       | 1-3    | 0-0    | 0     | 2     | 2   | 0     | 3   | 2   | - 1 | 0   | 2   | 15     |
| 00 | Myers, Teyvon              |      | 1-2       | 1-1    | 3-4    | -1    | 2     | 3   | 0     | 6   | 2   | - 1 | 0   | 0   | 12     |
| 03 | Bolden, James              |      | 2-3       | 0-1    | 1-2    | 2     | 2     | 4   | 1     | 5   | 0   | 3   | 0   | 2   | 11     |
| 04 | Miles Jr., Daxter          |      | 4-6       | 1-1    | 2-2    | - 1   | 2     | 3   | 0     | 11  | 2   | - 1 | 0   | 2   | 16     |
| 13 | Long, James                |      | 3-4       | 2-3    | 2-3    | 0     | 0     | 0   | 1     | 10  | 1   | 0   | 0   | - 1 | 8      |
| 14 | Harler, Chase              |      | 1-4       | 1-2    | 0-1    | 0     | 1     | - 1 | 0     | 3   | 2   | 0   | 0   | 0   | 12     |
| 15 | West, Lamont               |      | 0-4       | 0-1    | 6-8    | 0     | - 1   | - 1 | - 1   | 6   | 0   | 0   | 0   | 0   | 17     |
| 20 | Watkins, Brandon           |      | 3-6       | 0-0    | 1-2    | 2     | 1     | 3   | 3     | 7   | 1   | - 1 | - 1 | 2   | 13     |
| 21 | Routt, Logan               |      | 1-2       | 0-0    | 1-2    | 2     | - 1   | 3   | 2     | 3   | 0   | - 1 | 0   | 0   | 5      |
| 25 | Bender, Maciej             |      | 2-5       | 0-0    | 0-0    | - 1   | 0     | - 1 | 1     | 4   | 2   | 0   | 0   | 0   | 11     |
| 50 | Konate, Sagaba             |      | 3-8       | 0-0    | 1-2    | - 1   | 3     | 4   | 4     | 7   | 0   | - 1 | 2   | 0   | 13     |
|    | Team                       |      |           |        |        | 3     | 1     | 4   |       |     |     |     |     |     |        |
|    | Totals                     |      | 35-74     | 8-18   | 30-43  | 19    | 21    | 40  | 17    | 108 | 24  | 11  | 5   | 18  | 200    |
|    | EC N 101 Holf: 21 42 40 00 | . 20 | d holf 17 | 24 45  | 20/ Co | ma: ' | DE 74 |     | 7 20/ |     |     |     |     |     | and be |

FG % 1st Half: 21-43 48.8% 2nd half: 14-31 45.2% Game: 35-74 47.3% 3FG % 1st Half: 5-9 55.6% 2nd half: 3-9 33.3% Game: 8-18 44.4% FT % 1st Half: 13-20 65.0% 2nd half: 17-23 73.9% Game: 30-43 69.8%

led out with 12:45 remaining in the game.

| ore by periods 1st 2nd Total  |
|-------------------------------|
| anhattan 27 34 61             |
| est Virginia 60 48 <b>108</b> |

#### Recap

Esa Ahmad made all seven of his field goal attempts to lead 25th-ranked West Virginia with 19 points as the Mountaineers cruised to a 108-61 victory over Manhattan at the WVU Coliseum.

An announced crowd of 8,190 got to see coach Bob Huggins' entire roster for a good portion of the second half after West Virginia built a 60-27 halftime lead

"I thought we played pretty hard and we took better care of the ball for the most part," said Huggins.

The Mountaineer defense forced Manhattan into committing a record 40 turnovers, the Jaspers spreading their miscues across the

Nathan Adrian scored 15 points, Daxter Miles Jr. contributed 11 and James Long came off the bench to score 10 in just eight minutes of

"James Long he's given so much to our program," said Huggins. "He gets other guys in the gym and he's got such a great work ethic so it was great to be able to get him in a little bit in the first half and play as much as he did in the second half"

All 15 players who got into the game scored and 62 of the team's 108 points came from the bench.

Ahmad, coming off a 19-point performance to Temple, continued his strong play. He has made 15 of his last 20 field goal attempts in career-high-duplicating performances.

"He gets better all the time, we've just got pushing up those expectations and try to keep that motor running that way all the time," said Huggins. "We all know he's a talented guy and I really think he's got a great advantage in this league being a 6-foot-7 three-man because there aren't very many of them."

WVU shot 47.3 percent for the game and also hit 30 of 43 from the free throw line for 69.8 percent, an improvement over the 60.5 percent the team was shooting coming into tonight's game.

Manhattan got 11 points from Xavier Peart.

- WVU's 40 forced turnovers were the most by any Division I team since 2007.
- The previous school record for turnovers in a game was set by VMI with 36 in 2014.
- WVU had 60 or more points in the first half for the 12th time in school history. It is the first time WVU has scored 60 or more points in the first half in two games in the same season.
- Manhattan is now 0-3 in the WVU Coliseum.







#### No. 25/19 West Virginia 66, No. 6/6 Virginia 57 Dec. 3, 2016 ● John Paul Jones Arena Charlottesville, Va.

#### West Virginia 66 • 6-1

|    |   |       | Total     | 3-Ptr                           |        | Re  | boun                   | ds  |                      |    |    |     |     |     |                            |
|----|---|-------|-----------|---------------------------------|--------|-----|------------------------|-----|----------------------|----|----|-----|-----|-----|----------------------------|
|    | Player  |       |           | FG-FGA                          | FT-FTA |     | Def                    | Tot | PF                   | TP | Α  | то  | Blk | Sti | Min                        |
| 11 | Adrian, Nathan  |       | f 3-7     | 0-4                             | 4-4    | 2   | 3                      | 5   | 1                    | 10 | 4  | 0   | 0   | 2   | 33                         |
| 23 | Ahmad, Esa  |       | f 2-7     | 1-2                             | 4-4    | 3   | 4                      | 7   | 3                    | 9  | 0  | 3   | 0   | 1   | 34                         |
| 45 | Macon, Elijah   |       | f 1-2     | 0-0                             | 0-0    | 1   | 0                      | - 1 | 1                    | 2  | 0  | 0   | 0   | 0   | 15                         |
| 02 | Carter, Jevon   |       | 3-9       | 0-4                             | 5-5    | 0   | 2                      | 2   | 3                    | 11 | 5  | 2   | - 1 | 3   | 35                         |
| 04 | Miles Jr., Daxter   |       | g 3-3     | 1-1                             | 0-0    | 0   | - 1                    | - 1 | 2                    | 7  | 0  | - 1 | 0   | 0   | 11                         |
| 00 | Myers, Teyvon   |       | 2-8       | 0-0                             | 2-2    | 0   | 0                      | 0   | 0                    | 6  | 2  | 2   | 0   | 1   | 20                         |
| 12 | Phillip, Tarik  |       | 3-7       | 0-1                             | 1-4    | 1   | - 1                    | 2   | 3                    | 7  | 2  | 0   | 0   | 1   | 23                         |
| 15 | West, Lamont  |       | 3-4       | 2-3                             | 0-0    | 0   | 2                      | 2   | 0                    | 8  | 0  | 0   | 0   | 0   | 9                          |
| 20 | Watkins, Brandon  |       | 3-4       | 0-0                             | 0-0    | 0   | 3                      | 3   | 2                    | 6  | 0  | 0   | 0   | 2   | 19                         |
| 50 | Konate, Sagaba  |       | 0-0       | 0-0                             | 0-0    | 0   | - 1                    | - 1 | 1                    | 0  | 0  | 0   | 0   | 0   | 1                          |
|    | Team  |       |           |                                 |        | 1   | 3                      | 4   |                      |    |    |     |     |     |                            |
|    | Totals  |       | 23-51     | 4-15                            | 16-19  | 8   | 20                     | 28  | 16                   | 66 | 13 | 8   | 1   | 10  | 200                        |
| 3  | FG % 1st Half: 11-30<br>BFG % 1st Half: 1-8<br>FT % 1st Half: 1-1 | 12.5% | 2nd half: | 2-21 57.<br>3-7 42.<br>5-18 83. | 9% Gai | me: | 23-51<br>4-15<br>16-19 | 2   | 5.1%<br>6.7%<br>4.2% |    |    |     |     |     | Deadball<br>ebounds<br>2,1 |

#### Virginia 57 • 7-1

|                    |  | Total   | 3-Ptr  |  | Re  | boun   | ds .   |                                   |  |   |  |  |   |   |
|--------------------|--|---|--|--|---|--|--|-----------------------------------|--|---|--|--|---|---|
| Player             |  | FG-FGA  | FG-FGA   | FT-FTA   | Off   | Def  | Tot  | PF                                | TP   | Α   | то   | Blk  | Sti   | Min   |
| Wilkins, Isaiah    |  | 3-5   | 1-1  | 0-2  | 2   | 6  | 8  | 0                                 | 7  | - 1   | 2  | 1  | 0   | 26  |
| Salt, Jack         |  | 2-2   | 0-0  | 2-3  | 1   | 2  | 3  | 2                                 | 6  | - 1   | 0  | - 1  | 0   | 19  |
| Hall, Devon        |  | 2-3   | 0-0  | 0-0  | 0   | - 1  | - 1  | 5                                 | 4  | 2   | 2  | 0  | 0   | 21  |
| Perrantes, London  |  | 2-10  | 1-7  | 1-1  | 1   | 3  | 4  | 2                                 | 6  | 7   | 3  | - 1  | 0   | 37  |
| Thompson, Darius   |  | 5-10  | 3-6  | 1-2  | 0   | - 1  | - 1  | 2                                 | 14   | - 1   | 3  | 0  | 2   | 32  |
| Shayok, Marial     |  | 3-8   | 0-1  | 3-4  | 2   | 2  | 4  | 1                                 | 9  | 0   | 2  | 0  | 1   | 18  |
| Guy, Kyle          |  | 3-4   | 1-2  | 0-0  | 0   | 2  | 2  | 2                                 | 7  | 0   | 1  | 0  | 0   | 9   |
| Jerome, Ty         |  | 1-3   | 0-2  | 0-0  | 0   | 0  | 0  | 1                                 | 2  | 0   | 0  | 0  | 0   | 10  |
| Diakite, Mamadi    |  | 1-2   | 0-0  | 0-1  | 1   | 2  | 3  | - 1                               | 2  | - 1   | 0  | 0  | - 1   | 17  |
| Reuter, Jarred     |  | 0-1   | 0-0  | 0-0  | 0   | 0  | 0  | 1                                 | 0  | 0   | - 1  | 0  | 0   | 11  |
| Team               |  |   |  |  | 0   | 2  | 2  |                                   |  |   |  |  |   |   |
| Totals             |  | 22-48   | 6-19   | 7-13   | 7   | 21   | 28   | 17                                | 57   | 13  | 14   | 3  | 4   | 200   |
| FG % 1st Half: 2-6 | 33.3%  | end half: 4   | 1-13 30.   | 8% Gai   | me:   | 6-19   | 3  | 1.6%                              |  |   |  |  |   | Deadball<br>debounds<br>4   |
|                    | Wilkins, Isaiah<br>Salt, Jack<br>Hall, Devon<br>Perrantes, London<br>Thompson, Darius<br>Shayok, Marial<br>Guy, Kyle<br>Jerome, Ty<br>Diakite, Mamadi<br>Reuter, Jarred<br>Team<br>Totals<br>FG % 1st Half: 9-21<br>FG % 1st Half: 2-6 | Wilkins, Isalah Salt, Jack Hall, Devon Perrantes, London Shayok, Marial Guy, Kyle Jerome, Ty Diakite, Mamadi Reuter, Jarred Team Totals FG% sta Halt: 9-21 42.9% FG% sta Halt: 9-26 8 33.3% | Player   FG-FGA   Wilkins, Isaiah   1 3-5   5-6   5- | Peyer   FG-FGA   FG | Wilkins, Isaiah   r   3-5   1-1   0-2   2-3   3-8   1-1   0-2   2-3   4-8   Devon   g   2-3   0-0   0-0   0-2   3-4   1-1   Devon   g   2-3   0-0   0-0   0-1   1-1 | Peyer   FoF-FoA   Fo-FoA   FoA   F | Peyer   Formal   Fo | Peyer   G-FGA   FLFA   OF Def Tet | Pelyer     G-FGA   FG-FGA   FI-FTA   OR   Def   Tot   PE | Pegyer     FoF-CA   FoF-CA   Co-FA   T-FA   Off Del Tot   PF   TP | Pelyer   For-Fox   Fox-Fox   Fox-F | Peyer   Peye | Pegyer   G-FGA   FI-FFA   OF   Def Tof   PF TO   A TO   Bik | Peyer     FoF-FOA   FoF-FOA   FF-FTA   Office   Test   Fe   Test   A   TO   Bik   Sal   Wilkins, Isaiah   1   3-5   1-1   0-2   2   6   6   0   7   1   2   1   0   1   0   0   0   0   0   1   0   1   0   0 |

fficials: Roger Ayers, James Breeding, Doug Sirmons echnical fouls: West Virginia-None. Virginia-None.

iles Jr. ejected at 2:42 (I) Flagrant 2 Foul

| Score by periods | 1st | 2nd | Total |
|------------------|-----|-----|-------|
| West Virginia    | 24  | 42  | 66    |
| Virginia         | 25  | 32  | 57    |

Last FG - WVU 2nd-00:31, VA 2nd-00:08. Largest lead - WVU by 9 2nd-00:15, VA by 11 1st-12:07. WVU led for 08:04. VA led for 27:56. Game was tied for 04:0

| Points<br>WVU | In<br>Paint<br>26 | Off<br>T/O<br>18 | 2nd<br>Chance<br>8 | Fast<br>Break<br>4 | Bench<br>27 |
|---------------|-------------------|------------------|--------------------|--------------------|-------------|
| VA            | 14                | 5                | 7                  | 4                  | 20          |

#### Recap

West Virginia used a 7-0 run late in the game to upset sixth-ranked Virginia, 66-57, at John Paul Jones Arena in Charlottesville, Virginia.

The win snapped Virginia's 24-game home winning streak, the sixth-longest home winning streak in the country.

WVU turned the ball over just eight times to Virginia's 14.

WVU used the 3-ball to beat Virginia - a big one coming from Esa Ahmad with 1:30 remaining to give West Virginia a 58-55 lead. Prior to that, freshman forward Lamont West hit two big 3s, the second coming with 4:36 left to give the Mountaineers a 52-49 lead.

Following Ahmad's 3 from the corner, Tarik Phillip made a driving layup to put West Virginia ahead by five, 60-55.

Jevon Carter then blocked London Perrantes' 3-point try at the other end, Nathan Adrian grabbed the rebound and he was fouled by Devon Hall with 27 seconds left and Adrian made both free throws. On the next trip down the floor, Perrantes couldn't get another 3 to go down, Ahmad grabbed the rebound, was fouled by Hall, and hit two more free throws to make it a three-possession game with 15 seconds left.

Virginia (7-1) had an 11-point lead midway through the first half, 17-6, before West Virginia began finding some openings in Virginia's Pack Line defense.

A traditional three-point play from Carter reduced Virginia's lead to six, and then three straight baskets from Brandon Watkins, Daxter Miles Jr. and Ahmad pulled WVU to within one, 23-22.

A flagrant foul 2 called on Miles, causing him to be ejected from the game with 2:42 left in the first half, momentarily slowed the Mountaineers' momentum, but Teyvon Myers came in and responded with a short jumper to give WVU its first lead of the game, 24-23, with 27 seconds left in the half.

West Virginia shot 45.1 percent from the floor and made 16 of 19 from the free throw line in the victory. Virginia came into the game ranked No. 1 in the country in scoring defense giving up an average of just 44.1 points per game.

#### Notebook

- It was West Virginia's first victory over a ranked non-conference opponent since beating No. 8 Maryland, 69-59, in a 2015 NCAA Tournament game played in Columbus, Ohio, and the first regular-season non-conference road victory against a ranked team since beating 15th-ranked Ohio State, 76-48, in Columbus on December 27, 2008
- It was also the first true non-conference road win over a top 10-ranked team since the Mountaineers defeated fifth-ranked Kentucky, 77-70, on December 20, 1957 - 59 years ago.
- WVU played in Charlottesvile for the first time since 1975.

#### Game #8

No. 15/16 West Virginia 90, Western Carolina 37

Dec. 7, 2016 • Charleston Civic Center Charleston, W.Va.

## Western Carolina 37 • 3-6

|     |                          |    | . Total    | . 3-Ptr  |        |     | boun  |     |      |     |     |     |     |     |          |
|-----|--------------------------|----|------------|----------|--------|-----|-------|-----|------|-----|-----|-----|-----|-----|----------|
| ar  | Player                   |    | FG-FGA     | FG-FGA   | FT-FTA | Off | Def   | Tot | PF   | TP  | A   | TO  | Blk | Stl | Min      |
| 12  | Gosselin, Marc           | f  | 2-6        | 0-1      | 0-0    | 6   | 4     | 10  | 5    | 4   | 1   | 4   | - 1 | 0   | 24       |
| 41  | Brooks, Chrlendez        | f  | 1-1        | 0-0      | 0-0    | 0   | 0     | 0   | 3    | 2   | 0   | 3   | - 1 | - 1 | 16       |
| 01  | Pughsley, Elijah         | 9  | 0-5        | 0-4      | 0-0    | 0   | - 1   | 1   | 3    | 0   | 2   | 5   | 0   | 0   | 22       |
| 11  | Mutombo, Haboubacar      | g  | 2-9        | 0-2      | 2-2    | 1   | - 1   | 2   | 3    | 6   | 0   | 2   | 0   | 2   | 22       |
| 13  | Parks, Deriece           | g  | 1-6        | 1-5      | 0-0    | 0   | 2     | 2   | 2    | 3   | - 1 | 7   | 0   | 1   | 23       |
| 00  | Smith, Maurice           |    | 0-2        | 0-0      | 0-0    | 0   | 0     | 0   | - 1  | 0   | 0   | - 1 | 0   | 0   | 6        |
| 03  | McMillan, Jason          |    | 0-1        | 0-1      | 0-0    | 0   | 0     | 0   | 0    | 0   | 0   | 2   | 0   | 0   | 9        |
| 21  | Rhoades, Kyle            |    | 1-1        | 0-0      | 2-2    | 0   | 2     | 2   | 0    | 4   | 0   | 0   | 0   | 0   | 5        |
| 22  | Deloach, Jesse           |    | 0-0        | 0-0      | 0-0    | 0   | - 1   | - 1 | 2    | 0   | 2   | - 1 | 0   | 0   | 5        |
| 24  | Williams, Ashley         |    | 0-3        | 0-0      | 1-2    | - 1 | 0     | - 1 | 0    | - 1 | - 1 | - 1 | 0   | 0   | 7        |
| 32  | Fuller, Devonte          |    | 1-2        | 1-1      | 2-2    | 0   | 0     | 0   | - 1  | 5   | 2   | 2   | 0   | 0   | 13       |
| 33  | Steger, Onno             |    | 2-8        | 2-4      | 0-2    | - 1 | 2     | 3   | 2    | 6   | - 1 | 2   | 0   | 1   | 18       |
| 35  | Olcay, Yalim             |    | 0-2        | 0-0      | 0-0    | - 1 | 5     | 6   | 2    | 0   | 0   | 2   | 0   | 0   | 14       |
| 44  | Sledd, Adam              |    | 3-4        | 0-0      | 0-0    | - 1 | - 1   | 2   | 1    | 6   | 0   | 2   | 0   | 0   | 16       |
|     | Team                     |    |            |          |        | 3   | 3     | 6   |      |     |     |     |     |     |          |
|     | Totals                   |    | 13-50      | 4-18     | 7-10   | 14  | 22    | 36  | 25   | 37  | 10  | 34  | 2   | 5   | 200      |
| F   | G % 1st Half: 5-25 20.0% | 2n | nd half: 8 | -25 32.0 | 0% Gar | me: | 13-50 | 2   | 6.0% |     |     |     |     |     | Deadball |
| 3F  | G % 1st Half: 2-12 16.7% | 2n | nd half: 2 | -6 33.0  | 3% Gar | me: | 4-18  | 2   | 2.2% |     |     |     |     | B   | ebounds  |
| - 1 | FT % 1st Half: 0-0 0.0%  | 2n | nd half: 7 | 10 70.0  | 0% Gar | me: | 7-10  | 7   | 0.0% |     |     |     |     |     | 2.1      |

|    |                       |          | Total      | 3-Ptr    |        | Ret   | oun  |     |      | - 1 |     |     |     |     |       |
|----|-----------------------|----------|------------|----------|--------|-------|------|-----|------|-----|-----|-----|-----|-----|-------|
| 22 | Player                |          | FG-FGA     | FG-FGA   | FT-FTA | Off   | Def  | Tot | PF   | TP  | A   | TO  | Blk | StI | Min   |
| 11 | Adrian, Nathan        | f        | 1-3        | 0-1      | 0-0    | 1     | 0    | 1   | 2    | 2   | 4   | 1   | 0   | 1   | 17    |
| 23 | Ahmad, Esa            | f        | 4-9        | 0-0      | 6-8    | 6     | 2    | 8   | 1    | 14  | 3   | - 1 | - 1 | - 1 | 19    |
| 15 | Macon, Elijah         | f        | 3-4        | 0-0      | 3-5    | - 1   | 2    | 3   | - 1  | 9   | 0   | - 1 | 0   | 0   | 13    |
| 12 | Carter, Jevon         | g        | 5-9        | 1-4      | 2-2    | 0     | 1    | 1   | - 1  | 13  | 2   | 5   | 0   | 6   | 19    |
| 34 | Miles Jr., Daxter     | g        | 2-4        | 2-4      | 1-2    | 0     | 2    | 2   | - 1  | 7   | 3   | 0   | - 1 | 1   | 16    |
| 00 | Myers, Teyvon         |          | 3-4        | 2-3      | 2-2    | 0     | 1    | 1   | - 1  | 10  | - 1 | 2   | 0   | 3   | 14    |
| 33 | Bolden, James         |          | 2-5        | 1-4      | 0-0    | 0     | 0    | 0   | 0    | 5   | - 1 | 0   | 0   | 0   | 10    |
| 2  | Phillip, Tarik        |          | 3-5        | 2-3      | 0-0    | 0     | 3    | 3   | 0    | 8   | 5   | 1   | 0   | 5   | 17    |
| 3  | Long, James           |          | 0-3        | 0-3      | 0-0    | 0     | 0    | 0   | 2    | 0   | 0   | 0   | 0   | 1   | 12    |
| 4  | Harler, Chase         |          | 0-1        | 0-1      | 1-2    | 1     | 0    | 1   | 2    | 1   | 0   | 0   | 0   | 0   | 10    |
| 5  | West, Lamont          |          | 2-5        | 0-3      | 3-4    | - 1   | 2    | 3   | - 1  | 7   | 2   | 0   | - 1 | 1   | 17    |
| 0  | Watkins, Brandon      |          | 2-3        | 0-0      | 0-0    | 0     | 3    | 3   | 1    | 4   | - 1 | 0   | - 1 | 0   | 9     |
| 1  | Routt, Logan          |          | 0-0        | 0-0      | 0-0    | - 1   | - 1  | 2   | 0    | 0   | - 1 | 0   | 0   | 0   | 9     |
| 5  | Bender, Maciej        |          | 1-1        | 0-0      | 3-4    | 0     | 1    | 1   | 0    | 5   | - 1 | - 1 | 0   | 0   | 9     |
| 0  | Konate, Sagaba        |          | 2-5        | 0-0      | 1-2    | 0     | 4    | 4   | 0    | 5   | 0   | - 1 | 4   | 2   | 13    |
|    | Team                  |          |            |          |        | 2     | 1    | 3   |      |     |     |     |     |     |       |
|    | Totals                |          | 30-61      | 8-26     | 22-31  | 13    | 23   | 36  | 13   | 90  | 24  | 13  | 8   | 21  | 200   |
|    |                       |          |            | 3-28 46. |        |       | 0-61 |     | 9.2% |     |     |     |     | E   | eadb  |
| 3  | FG % 1st Half: 7-14 5 | 50.0% 2r | d half: 1- | -12 8.   | 3% Gar | me:   | 8-26 | 3   | 0.8% |     |     |     |     | R   | ebour |
|    | FT % 1st Half: 5-7    | 71 4% 2r | d half: 17 | -24 70   | 8% Gai | mer 5 | 2-31 | 7   | 1.0% |     |     |     |     |     | 41    |

Officials: Tom O'Neill, Antinio Petty, Jeb Hartness Technical fouls: Western Carolina-Parks, Deriece. West Virginia-None Attendance: 8384

Attendance: 0.564 Flagrant 1 foul called on Deriece Parks (WCU) Gosselin (WCU) fouled out with 11:45 remaining in the game.

| re by periods              | 1st           | 2nd | Total |
|----------------------------|---------------|-----|-------|
| stern Carolina             | 12            | 25  | 37    |
| st Virginia                | 46            | 44  | 90    |
|                            |               |     |       |
| FG - WCU 2nd-01:39, WVU 2  | 2nd-02:08.    |     |       |
| est lead - WCU None, WVU b | y 60 2nd-08:2 | 23. |       |
|                            |               |     |       |

#### Recap

Western Carolina, without starting point guard Devin Peterson, was swarmed by 15th-ranked West Virginia in Charleston, the Mountaineers cruising to a 90-37 victory.

Esa Ahmad led four double-figure scorers with 14 points. Jevon Carter contributed 13, Elijah Macon had a season-high 11 and Teyvon Myers scored 10 for the Mountaineers

A crowd of 8,384 watched West Virginia score the first seven points and limit the Catamounts to only two field goals during the game's first 10 minutes to build a 25-point lead.

The margin swelled to 28, then 31, and finally 34 at halftime on two 3s by Teyvon Myers and another 3 by Daxter Miles Jr. ahead of the horn.

Eleven different players got into the game and the Mountaineers made half their 3-point field goal attempts (7 of 14) in the first half. Thirteen different players scored.

The West Virginia reserves played a good portion of the second half.

"I think the biggest thing that came out of the second half is we played a lot of guys a lot of minutes," said Huggins. "You get a guy like Magic (Maciej Bender). He plays nine minutes and we needed to play him some minutes. Sags (Sagaba Knonate) gets 13. We have six freshmen so if we're planning on playing those guys then we need to try and get them ready and that's the only way we can get them ready.

"It's just hard when you have five of them out there because you can't run anything," added Huggins.

Western Carolina shot just 26 percent from the field, turned the ball over 34 times and didn't have a player score more than six points.

"It's hard for them just because we don't let people run offense," said Huggins. "We make people play. (Western Carolina coach) Larry Hunter is a good coach and he runs really good sets, we just let people get into it. I think everybody gets to the point where they see other people turn it and you want to take care of the ball. The best thing to do is throw it backwards and it's hard to run offense when you're constantly throwing the ball backwards."

#### Notebook

- The last time the leading scorer from an opposing team had six points or less was by Maryland on Dec. 14, 1946.
- The last WVU opponent to score 37 or less points in a game was The Citadel on Dec. 20, 2006. WVU won that game 63:36.
- WVU finished with a 37-0 advantage on points off turnovers.
- The Mountaineers are now 66-20 in the Charleston Civic Center and 74-22 all-time in games played in Charleston.

#### Game #9

No. 15/16 West Virginia 90, VMI 55

Dec. 10, 2016 • WVU Coliseum Morgantown, W.Va.

#### VMI 55 • 1-7

| 20 | Player               |          | FG-FGA     | FG-FGA  | FT-FTA | Off | Def   | Tot | PF   | TP  | Α   | TO  | Blk | StI | Min      |
|----|----------------------|----------|------------|---------|--------|-----|-------|-----|------|-----|-----|-----|-----|-----|----------|
| 05 | Fred Iruafemi        | f        | 2-3        | 0-0     | 0-0    | 2   | 0     | 2   | 5    | 4   | 2   | 2   | 2   | 0   | 19       |
| 15 | Trey Chapman         | f        | 3-11       | 0-2     | 1-3    | 2   | - 1   | 3   | 3    | 7   | 0   | 2   | - 1 | 0   | 29       |
| 01 | Keith Smith          | g        | 1-4        | 1-2     | 2-2    | 0   | 2     | 2   | 5    | 5   | 5   | 3   | 0   | - 1 | 30       |
| 03 | Adrian Rich          | g        | 1-7        | 0-2     | 0-0    | 0   | - 1   | - 1 | 3    | 2   | 2   | 3   | 0   | 0   | 24       |
| 35 | Julian Eleby         | 9        | 3-7        | 3-7     | 0-2    | 2   | 3     | 5   | 1    | 9   | 0   | - 1 | 0   | 2   | 20       |
| 00 | Austin Vereen        |          | 1-3        | 1-3     | 0-0    | 0   | 3     | 3   | 1    | 3   | 0   | 0   | - 1 | 0   | 10       |
| 02 | Garrett Gilkeson     |          | 0-3        | 0-2     | 0-0    | 0   | 2     | 2   | 3    | 0   | - 1 | 4   | - 1 | - 1 | 16       |
| 04 | Chuchu Enechionyia   |          | 0-0        | 0-0     | 1-2    | 1   | - 1   | 2   | 3    | - 1 | - 1 | - 1 | 0   | 0   | 5        |
| 21 | Armani Branch        |          | 0-1        | 0-1     | 0-0    | 0   | - 1   | - 1 | 0    | 0   | 0   | 2   | 0   | 0   | 5        |
| 22 | QJ Peterson          |          | 5-10       | 3-6     | 4-6    | 2   | - 1   | 3   | 4    | 17  | - 1 | 3   | 0   | - 1 | 24       |
| 24 | Will Miller          |          | 2-3        | 0-0     | 1-1    | 2   | 0     | 2   | 3    | 5   | 2   | - 1 | 1   | - 1 | 14       |
| 25 | Tyler Creammer       |          | 1-2        | 0-0     | 0-0    | 0   | 0     | 0   | 1    | 2   | 0   | 0   | 0   | 0   | 4        |
|    | Team                 |          |            |         |        | 2   | - 1   | 3   |      |     |     |     |     |     |          |
|    | Totals               |          | 19-54      | 8-25    | 9-16   | 13  | 16    | 29  | 32   | 55  | 14  | 22  | 6   | 6   | 200      |
|    | FG % 1st Half: 10-28 | 35.7% 2r | nd half: 9 | -26 34. | 6% Ga  | me: | 19-54 | 3   | 5.2% |     |     |     |     |     | Deadball |
|    |                      |          |            | -10 40. |        |     | 8-25  |     | 2.0% |     |     |     |     | F   | Rebounds |
|    | FT % 1st Half: 1-5   | 20.0% 2r | nd half: 8 | -11 72. | 7% Ga  | me: | 9-16  | 5   | 6.3% |     |     |     |     |     | 3        |

| We | est Virginia 90 • 8-1 |          |            |          |        |       |       |     |      |    |     |     |     |     |         |
|----|-----------------------|----------|------------|----------|--------|-------|-------|-----|------|----|-----|-----|-----|-----|---------|
|    |                       |          | Total      | 3-Ptr    |        | Rei   | boun  | ds  |      |    |     |     |     |     |         |
| 20 | Player                |          | FG-FGA     | FG-FGA   | FT-FTA | Off   | Def   | Tot | PF   | TP | Α   | TO  | Blk | Stl | Min     |
| 11 | Adrian, Nathan        | f        | 1-6        | 0-2      | 0-0    | 3     | 3     | 6   | 1    | 2  | 3   | - 1 | 0   | - 1 | 26      |
| 23 | Ahmad, Esa            | f        | 3-11       | 1-2      | 5-8    | 3     | 4     | 7   | 2    | 12 | - 1 | - 1 | 0   | - 1 | 19      |
| 45 | Macon, Elijah         | f        | 3-6        | 0-0      | 2-4    | 3     | 3     | 6   | 2    | 8  | - 1 | - 1 | 0   | 0   | 17      |
| 02 | Carter, Jevon         | g        | 1-2        | 0-0      | 2-2    | 2     | 2     | 4   | 2    | 4  | 7   | 0   | - 1 | 2   | 27      |
| 04 | Miles Jr., Daxter     | g        | 6-9        | 5-6      | 3-6    | 1     | - 1   | 2   | 2    | 20 | 3   | 2   | 0   | 0   | 19      |
| 00 | Myers, Teyvon         |          | 2-6        | 0-1      | 5-6    | 0     | 0     | 0   | 3    | 9  | - 1 | 2   | - 1 | - 1 | 16      |
| 03 | Bolden, James         |          | 3-5        | 3-5      | 0-2    | - 1   | - 1   | 2   | 1    | 9  | 0   | 0   | 0   | - 1 | 13      |
| 12 | Phillip, Tarik        |          | 2-4        | 0-1      | 1-2    | 1     | 2     | 3   | 2    | 5  | 3   | 3   | 0   | 3   | 20      |
| 13 | Long, James           |          | 0-0        | 0-0      | 0-0    | 0     | - 1   | - 1 | 0    | 0  | 0   | 0   | 0   | 0   | 3       |
| 14 | Harler, Chase         |          | 0-1        | 0-0      | 0-0    | 0     | 0     | 0   | 0    | 0  | 0   | 0   | 0   | 0   | 3       |
| 15 | West, Lamont          |          | 2-4        | 1-2      | 2-2    | - 1   | 0     | - 1 | 1    | 7  | 0   | 0   | 0   | - 1 | 9       |
| 20 | Watkins, Brandon      |          | 3-5        | 0-0      | 5-7    | 5     | 5     | 10  | 1    | 11 | 0   | 0   | 2   | 0   | 17      |
| 21 | Routt, Logan          |          | 0-0        | 0-0      | 0-0    | 0     | 0     | 0   | 0    | 0  | 0   | 0   | 0   | 0   | 1       |
| 25 | Bender, Maciej        |          | 0-0        | 0-0      | 1-2    | 0     | 1     | - 1 | 1    | 1  | 0   | 0   | 0   | 0   | 4       |
| 50 | Konate, Sagaba        |          | 1-2        | 0-0      | 0-1    | - 1   | - 1   | 2   | 1    | 2  | 0   | 2   | 2   | 0   | 6       |
|    | Team                  |          |            |          |        | 2     | 2     | 4   | 1    |    |     |     |     |     |         |
|    | Totals                |          | 27-61      | 10-19    | 26-42  | 23    | 26    | 49  | 20   | 90 | 19  | 12  | 6   | 10  | 200     |
|    | FG % 1st Half: 14-31  |          |            | 3-30 43. |        |       | 27-61 |     | 4.3% |    |     |     |     |     | Deadbal |
| 3  | FG % 1st Half: 6-9    |          |            | -10 40.  |        |       | 10-19 |     | 2.6% |    |     |     |     | F   | Rebound |
|    | FT % 1st Half: 4-10   | 40.0% 2r | d half: 22 | 2-32 68. | 8% Ga  | me: 2 | 26-42 | 6   | 1.9% |    |     |     |     |     | 11      |

Attendance: 9023

Iruafemi (VMI) fouled out with 6:34 remaining in the game
Smith (VMI) fouled out with 3:34 remaining in the game.

| re by periods | 1st | 2nd | Total |               | In          | Off | 2nd    | Fast  |             |
|---------------|-----|-----|-------|---------------|-------------|-----|--------|-------|-------------|
|               | 25  | 30  | 55    | Points<br>VMI | Paint<br>18 | T/O | Chance | Break | Bench<br>28 |
| t Virginia    | 38  | 52  | 90    | WVU           | 26          | 27  | 34     | 0     | 44          |
|               |     |     |       |               |             |     |        |       |             |

Last FG - VMI 2nd-00:45, WVU 2nd-01:06. Largest lead - VMI None, WVU by 38 2nd-03:16. VMI led for 00:00. WVU led for 30:16. Game. www.

#### Recap

22 45

West Virginia's full-court pressure defense eventually wore down VMI and the 15th-ranked Mountaineers cruised to their eighth victory of the season, 90-55, at the WVU Coliseum.

The win against 1-7 VMI was never in doubt, but the Keydets did hang around longer than most people expected.

VMI trailed by just five, 22-17 with 7:36 remaining in the first half and then by six with 4:34 left. Then, early in the second half the Keydets got a conventional three-point play from Will Miller to pull within 12.

The Mountaineers (8-1) were slow dosing out on defense, allowing VMI to convert eight 3s, permitted the much smaller Keydets to grab 13 offensive rebounds, missed several layups and was just 26 of 42 from the free throw line.

But eventually, the constant pressure got to VMI as West Virginia's lead swelled to 20 at the 10-minute mark, and then to 30 with 6:34 to

WVU's biggest lead was 38 with 3:16 remaining.

Guard Daxter Miles Jr. made 5 of 6 from 3 and finished with a game-high 20 points. The junior became the first Mountaineer player to edipse the 20-point barrier in 2016-17.

Esa Ahmad recovered from a poor first half to finish with12, and senior forward Brandon Watkins came off the bench to give the Mountaineers a big boost with 11 points and 10 rebounds in just 17 minutes of action. That was his second career double-double.

Those three players combined to score 21 points, grab 18 rebounds and block four shots.

Freshman guard James "Beetle" Bolden finished with 9 points on three 3s, getting some extended work with the ones, including a second

West Virginia once again dominated all of the specialty statistics, including a 27-3 advantage in points off of turnovers, a 34-9 edge in second-chance points and a 44-28 advantage in points off the bench.

Twelve different Mountaineer players got into the scoring column. Q.J. Peterson led VMI with 17 points.

The Keydets turned the ball over 22 times.

#### Notebook

- WVU and VMI met for the 50th time in school history. WVU leads the all-time series 45-5.
- West Virginia improved to 21-1 all-time against VMI in games played in Morgantown.









No. 12/13 West Virginia 112, UMKC 67 Dec. 17, 2016 • WVU Coliseum

Morgantown, W.Va.

UMKC 67 • 7-6

|    |                     |          | Total     | 3-Ptr                         |        | Re  | boun                  | ds  |                      |    |    |     |     |     |                           |
|----|---------------------|----------|-----------|-------------------------------|--------|-----|-----------------------|-----|----------------------|----|----|-----|-----|-----|---------------------------|
| pp | Player              |          | FG-FGA    | FG-FGA                        | FT-FTA | Off | Def                   | Tot | PF                   | TP | Α  | то  | Blk | Stl | Min                       |
| 03 | Steward, Kyle       | f        | 4-5       | 1-2                           | 0-0    | 0   | 2                     | 2   | 0                    | 9  | 1  | - 1 | 0   | 0   | 18                        |
| 54 | Tillman, Darnell    | c        | 3-3       | 0-0                           | 0-0    | 3   | 5                     | 8   | 2                    | 6  | 0  | 0   | 0   | 0   | 19                        |
| 02 | Ross, Isaiah        | g        | 4-12      | 4-11                          | 0-0    | 0   | 0                     | 0   | 2                    | 12 | 2  | 3   | 0   | 2   | 22                        |
| 04 | Boyd, LaVell        | 9        | 5-11      | 3-8                           | 1-2    | 1   | 3                     | 4   | 3                    | 14 | 3  | 7   | 0   | 1   | 29                        |
| 10 | Robinson, Broderick | g        | 1-4       | 1-2                           | 1-3    | 0   | 2                     | 2   | 1                    | 4  | 3  | 2   | 0   | 0   | 23                        |
| 00 | Bishop, Xavier      |          | 3-4       | 0-0                           | 6-7    | 0   | 3                     | 3   | 1                    | 12 | 4  | 5   | 0   | 1   | 26                        |
| 01 | King, Dashawn       |          | 0-0       | 0-0                           | 0-0    | 0   | 2                     | 2   | 5                    | 0  | 0  | 4   | 0   | 0   | 5                         |
| 06 | Giles, Jordan       |          | 0-1       | 0-0                           | 0-0    | 1   | - 1                   | 2   | 1                    | 0  | 0  | - 1 | 0   | 0   | 10                        |
| 11 | Leach, Grant        |          | 1-2       | 0-1                           | 0-0    | 0   | 0                     | 0   | 2                    | 2  | 0  | 0   | 0   | 0   | 8                         |
| 22 | Clark, Duane        |          | 0-2       | 0-0                           | 0-2    | 1   | 0                     | - 1 | 3                    | 0  | 2  | - 1 | 0   | 0   | 18                        |
| 25 | Newbill, Broderick  |          | 3-5       | 0-1                           | 0-0    | - 1 | - 1                   | 2   | 4                    | 6  | 0  | 2   | - 1 | - 1 | 11                        |
| 30 | Leek, Aleer         |          | 1-2       | 0-1                           | 0-0    | 1   | 2                     | 3   | 0                    | 2  | 0  | - 1 | 0   | 0   | 9                         |
| 32 | Ross, Broderick     |          | 0-3       | 0-2                           | 0-0    | 0   | 0                     | 0   | 0                    | 0  | 0  | 0   | 0   | 0   | 2                         |
|    | Team                |          |           |                               |        | 2   | 4                     | 6   |                      |    |    |     |     |     |                           |
|    | Totals              |          | 25-54     | 9-28                          | 8-14   | 10  | 25                    | 35  | 24                   | 67 | 15 | 27  | 1   | 5   | 200                       |
|    |                     | 96.4% 2n | d half: 5 | -33 45.<br>-17 29.<br>-11 72. | 4% Gar | me: | 25-54<br>9-28<br>8-14 | 3   | 6.3%<br>2.1%<br>7.1% |    |    |     |     |     | Deadball<br>tebounds<br>3 |

#### West Virginia 112 • 9-1

|    |                     |          | Total      | 3-Ptr                           |        | Re  | boun                    | ds . |                      |     |    |     |     |     |                      |
|----|---------------------|----------|------------|---------------------------------|--------|-----|-------------------------|------|----------------------|-----|----|-----|-----|-----|----------------------|
| 22 | Player              |          | FG-FGA     | FG-FGA                          | FT-FTA | Off | Def                     | Tot  | PF                   | TP  | Α  | TO  | Blk | Stl | Min                  |
| 11 | Adrian, Nathan      | f        | 5-10       | 1-5                             | 2-3    | 2   | 1                       | 3    | 1                    | 13  | 2  | 1   | - 1 | 1   | 25                   |
| 23 | Ahmad, Esa          | f        | 5-8        | 0-1                             | 2-2    | - 1 | 2                       | 3    | 0                    | 12  | 0  | - 1 | - 1 | 2   | 20                   |
| 45 | Macon, Elijah       | f        | 3-6        | 0-0                             | 2-5    | 4   | 3                       | 7    | 0                    | 8   | 0  | 0   | 0   | 0   | 15                   |
| 02 | Carter, Jevon       | 9        | 3-7        | 2-5                             | 2-2    | 0   | 3                       | 3    | 1                    | 10  | 6  | 2   | 0   | 3   | 22                   |
| 04 | Miles Jr., Daxter   | 9        | 5-11       | 2-6                             | 0-1    | - 1 | 0                       | - 1  | 2                    | 12  | 3  | 0   | 0   | 4   | 18                   |
| 00 | Myers, Teyvon       |          | 4-6        | 1-1                             | 1-1    | 0   | 2                       | 2    | 3                    | 10  | 1  | 0   | 0   | 0   | 19                   |
| 03 | Bolden, James       |          | 1-2        | 0-1                             | 0-0    | 0   | 0                       | 0    | 4                    | 2   | 0  | 0   | 0   | - 1 | 13                   |
| 12 | Phillip, Tarik      |          | 2-6        | 1-4                             | 0-0    | - 1 | 2                       | 3    | 0                    | 5   | 5  | 0   | 0   | 3   | 19                   |
| 13 | Long, James         |          | 2-3        | 2-2                             | 0-0    | 0   | 0                       | 0    | 0                    | 6   | 0  | 0   | 0   | 0   | 8                    |
| 14 | Harler, Chase       |          | 2-4        | 0-1                             | 0-0    | 0   | 0                       | 0    | 0                    | 4   | 2  | 0   | 0   | 1   | 5                    |
| 15 | West, Lamont        |          | 3-6        | 2-5                             | 2-4    | 2   | 3                       | 5    | 3                    | 10  | 0  | 2   | - 1 | - 1 | 12                   |
| 20 | Watkins, Brandon    |          | 4-4        | 0-0                             | 4-5    | 2   | 0                       | 2    | 1                    | 12  | 0  | - 1 | 0   | 0   | 10                   |
| 21 | Routt, Logan        |          | 1-1        | 0-0                             | 2-2    | 3   | 0                       | 3    | 0                    | 4   | 0  | 0   | 2   | 0   | 3                    |
| 25 | Bender, Maciej      |          | 0-2        | 0-1                             | 0-0    | 0   | 4                       | 4    | 0                    | 0   | 0  | 0   | 0   | 0   | 5                    |
| 50 | Konate, Sagaba      |          | 1-1        | 0-0                             | 2-2    | 0   | 1                       | - 1  | 2                    | 4   | 2  | 0   | 0   | 0   | 6                    |
|    | Team                |          |            |                                 |        | 2   | - 1                     | 3    |                      |     |    |     |     |     |                      |
|    | Totals              |          | 41-77      | 11-32                           | 19-27  | 18  | 22                      | 40   | 17                   | 112 | 21 | 7   | 5   | 16  | 200                  |
|    | FG % 1st Half: 7-18 | 38.9% 2r | nd half: 4 | 1-37 51.<br>-14 28.<br>1-19 73. | 6% Gar | ne: | 41-77<br>11-32<br>19-27 | 3    | 3.2%<br>4.4%<br>0.4% |     |    |     |     |     | Deadball<br>debounds |

Officials: Duke Edsall, Jeff Malham, Jon Stigliano Technical fouls: UMKC-None. West Virginia-None

Largest lead - UMKC by 1 1st-17:39, WVU by 45 2nd-01:18. UMKC led for 00:25. WVU led for 37:37. Game was tied for 01:58

|          |     |            | In Off 2nd Fast  |
|----------|-----|------------|------------------|
| ts Paint |     |            |                  |
|          | T/O | T/O Chance | T/O Chance Breat |

West Virginia's Bob Huggins became just the 10th coach in NCAA Division I history to win his 800th career win against UMKC, 112-67.

Huggins now joins a college basketball who's who of coaches that includes Mike Krzyzewski, Bob Knight, Jim Boeheim, Dean Smith, Adolph Rupp, Jim Calhoun, Jim Phelan, Eddie Sutton and Rollie Massimino,

Now he is one of them and he got there by winning at places such as Walsh College, Akron, Cincinnati, Kansas State and now West Virginia not exactly the blue bloods of college basketball.

Afterward, West Virginia University conducted an on-court celebration of Huggins' 35-year coaching career involving WVU director of athletics Shane Lyons, Huggins' family and his current and former players

Also, special video messages from former players, assistant coaches. rival coaches, celebrities, national media members and his family played on the video board during the ceremony.

As for the game, the Mountaineers used a 24-0 run early in the first half to take control of the contest. The lead was 32 at halftime and eventually swelled to 43 points at the conclusion of the game with mostly third-stringers on the floor.

The way the players Huggins had in the game then consisting mostly of freshmen demonstrates why he has won so many games in what will one day lead to his induction into the Naismith Hall of Fame.

With the Mountaineers leading by 40 points, freshman guard Beetle Bolden hustled for a loose basketball that was rolling toward midcourt, dove for it and deflected the ball in Chase Harler's direction.

Harler grabbed the basketball and set sail to the rim for a breakaway dunk. Those among the 8,800 that were left in the arena stood up and applauded the fantastic hustle play.

Seven different players reached double figures, led by Nathan Adrian's 13 points.

The Mountaineers shot 53.2 percent from the floor (41 of 77) and forced UMKC into committing 27 turnovers.

UMKC guard LaVell Boyd led all scorers with 14 points.

#### Notebook

- UMKC was the 171st different team to play a game against WVU in the Coliseum (non-exhibition).
- WVU is now 135-36 against teams making their first appearance in
- WVU is now 2-0 against teams from the Western Athletic Conference (WAC). The other WAC team WVU faced was New Mexico State in 2007 in Newark, New Jersey.

#### **Game #11**

No. 11/12 West Virginia 84, Radford 57 Dec. 20, 2016 • WVU Coliseum Morgantown, W.Va.

#### Radford 57 • 4-7

| 1  |     |  |          | Total     | 3-Ptr                            |        | Re  | boun                   | ds  |                      |    |    |     |     |     |                           |
|----|-----|--|----------|-----------|----------------------------------|--------|-----|------------------------|-----|----------------------|----|----|-----|-----|-----|---------------------------|
| 1  | EU. | Player   |          | FG-FGA    | FG-FGA                           | FT-FTA | Off | Def                    | Tot | PF                   | TP | Α  | TO  | Blk | StI | Min                       |
| -1 | 24  | Polite Jr., Ed   | f        | 2-5       | 0-1                              | 1-3    | 3   | 2                      | 5   | 3                    | 5  | 4  | 6   | 0   | 2   | 26                        |
| П  | 32  | Phillips, Randy  | c        | 2-2       | 0-0                              | 0-2    | 1   | 5                      | 6   | 3                    | 4  | 0  | 5   | 0   | 2   | 24                        |
| П  | 03  | Bradford, Christian  | 9        | 0-3       | 0-1                              | 5-5    | -1  | 2                      | 3   | 3                    | 5  | 4  | 3   | 0   | - 1 | 30                        |
| П  | 05  | Hicks, Donald  | g        | 2-5       | 0-1                              | 2-5    | 1   | 0                      | - 1 | 3                    | 6  | 0  | 5   | 0   | - 1 | 24                        |
| П  | 14  | Cousin, Justin   | g        | 4-7       | 4-6                              | 0-0    | 0   | 0                      | 0   | 0                    | 12 | 0  | 4   | 0   | 0   | 23                        |
| П  | 10  | Tanner, Caleb  |          | 3-9       | 2-5                              | 2-2    | 0   | 2                      | 2   | 2                    | 10 | 0  | - 1 | 0   | 0   | 20                        |
| П  | 15  | Holland, Devonnte  |          | 0-3       | 0-0                              | 1-4    | 0   | - 1                    | - 1 | 2                    | 1  | 0  | - 1 | 0   | 0   | 10                        |
|    | 20  | Rodriguez, Brian   |          | 0-1       | 0-1                              | 0-0    | 0   | 0                      | 0   | 0                    | 0  | 0  | 0   | 0   | 0   | 1                         |
| П  | 22  | Christy, Sterling  |          | 1-3       | 1-2                              | 0-0    | 3   | 7                      | 10  | 1                    | 3  | 2  | - 1 | 0   | 0   | 17                        |
| П  | 25  | Lutete, Christian  |          | 3-5       | 1-2                              | 0-0    | 1   | - 1                    | 2   | 2                    | 7  | 0  | 3   | 0   | 0   | 18                        |
| П  | 45  | Bolstad, Darius  |          | 0-3       | 0-0                              | 4-4    | -1  | 2                      | 3   | 4                    | 4  | 0  | 0   | - 1 | 0   | 7                         |
| ш  |     | Team   |          |           |                                  |        | 4   | 3                      | 7   |                      |    |    |     |     |     |                           |
| Т  |     | Totals   |          | 17-46     | 8-19                             | 15-25  | 15  | 25                     | 40  | 23                   | 57 | 10 | 29  | 1   | 6   | 200                       |
|    | 31  | FG % 1st Half: 8-22<br>FG % 1st Half: 4-10<br>FT % 1st Half: 2-5 | 40.0% 2r | d half: 4 | 24 37.1<br>1-9 44.1<br>1-20 65.1 | 4% Ga  | me: | 17-46<br>8-19<br>15-25 | 4   | 7.0%<br>2.1%<br>0.0% |    |    |     |     |     | Deadball<br>tebounds<br>4 |

|    |  |          | lotal     | 3-Ptr                        |        |     | boun                   | ds . |                      |    |     |     |     |     |                           |
|----|--|----------|-----------|------------------------------|--------|-----|------------------------|------|----------------------|----|-----|-----|-----|-----|---------------------------|
| 20 | Player   |          | FG-FGA    | FG-FGA                       | FT-FTA | Off | Def                    | Tot  | PF                   | TP | Α   | TO  | Blk | StI | Min                       |
| 11 | Adrian, Nathan   | f        | 4-8       | 1-2                          | 0-1    | 4   | 2                      | 6    | 1                    | 9  | 2   | 3   | 0   | 1   | 24                        |
| 23 | Ahmad, Esa   | f        | 6-8       | 1-2                          | 4-8    | 2   | 2                      | 4    | 3                    | 17 | - 1 | 0   | 0   | 0   | 24                        |
| 45 | Macon, Elijah  | f        | 1-7       | 0-0                          | 0-0    | -1  | 0                      | - 1  | 3                    | 2  | 0   | 0   | 0   | - 1 | 11                        |
| 02 | Carter, Jevon  | 9        | 5-5       | 1-1                          | 4-6    | 0   | 4                      | 4    | 1                    | 15 | 5   | - 1 | 0   | 3   | 30                        |
| 04 | Miles Jr., Daxter  | g        | 3-7       | 0-2                          | 2-4    | 2   | 0                      | 2    | 1                    | 8  | 0   | - 1 | 0   | 2   | 18                        |
| 00 | Myers, Teyvon  |          | 1-4       | 0-0                          | 0-0    | 1   | 0                      | - 1  | 1                    | 2  | 0   | - 1 | 0   | - 1 | 7                         |
| 03 | Bolden, James  |          | 0-3       | 0-1                          | 0-0    | 1   | - 1                    | 2    | 2                    | 0  | 0   | 0   | - 1 | 0   | 11                        |
| 12 | Phillip, Tarik   |          | 5-7       | 2-3                          | 1-2    | 0   | 4                      | 4    | 0                    | 13 | 5   | 2   | 0   | 2   | 19                        |
| 13 | Long, James  |          | 0-1       | 0-1                          | 0-0    | 1   | 0                      | - 1  | 0                    | 0  | 0   | 0   | 0   | 0   | 9                         |
| 14 | Harler, Chase  |          | 1-3       | 0-1                          | 0-0    | 0   | 0                      | 0    | 0                    | 2  | 0   | 0   | 0   | 0   | 9                         |
| 15 | West, Lamont   |          | 1-2       | 0-0                          | 0-1    | 1   | 0                      | - 1  | 1                    | 2  | - 1 | 0   | - 1 | 0   | 5                         |
| 20 | Watkins, Brandon   |          | 3-4       | 0-0                          | 1-3    | 2   | 3                      | 5    | 3                    | 7  | 0   | - 1 | 1   | - 1 | 11                        |
| 21 | Routt, Logan   |          | 0-0       | 0-0                          | 1-2    | 0   | - 1                    | - 1  | 0                    | 1  | 0   | 0   | 0   | 0   | 2                         |
| 25 | Bender, Maciej   |          | 1-4       | 0-1                          | 1-2    | 2   | 2                      | 4    | 1                    | 3  | 0   | 0   | 2   | 0   | 12                        |
| 50 | Konate, Sagaba   |          | 1-2       | 0-0                          | 1-2    | 0   | 0                      | 0    | 1                    | 3  | 0   | - 1 | - 1 | 0   | 8                         |
| _  | Team   |          |           |                              |        | 0   | 1                      | 1    |                      |    |     |     |     |     |                           |
|    | Totals   |          | 32-65     | 5-14                         | 15-31  | 17  | 20                     | 37   | 18                   | 84 | 14  | 10  | 6   | 11  | 200                       |
| 3  | FG % 1st Half: 20-34<br>FG % 1st Half: 3-5<br>FT % 1st Half: 10-17 | 60.0% 20 | d half: 2 | -31 38.<br>-9 22.<br>-14 35. | 2% Ga  | me: | 32-65<br>5-14<br>15-31 | 3    | 9.2%<br>5.7%<br>8.4% |    |     |     |     |     | Deadball<br>tebounds<br>7 |

als: Kelly Self, Michael Stephens, Roger Ayers nical fouls: Radford-None, West Virginia-None

| Score by periods | 1st | 2nd | Total |               | In    | Off       | 2nd          | Fast  |            |
|------------------|-----|-----|-------|---------------|-------|-----------|--------------|-------|------------|
| Radford          | 22  | 35  | 57    | Points<br>RAD | Paint | T/O<br>10 | Chance<br>15 | Break | Beno<br>25 |
| West Virginia    | 53  | 31  | 84    | WVU           | 8     | 41        | 13           | 6     | 33         |

22 57

Esa Ahmad scored 17 points in 24 minutes of action to power 11th-ranked West Virginia to an 84-57 victory over Radford at the WVU

West Virginia (10-1) used a 23-0 run to build a 32 point first-half lead, the Highlanders nearly having more turnovers than points scored (22 points to 21 turnovers) at the break.

WVU shot 58.8 percent from the floor, including 60 percent from 3 in the first half, but those numbers fell off considerably in the second half as Huggins continued to use different players.

"The guys that we started, I thought they went out and were walking around so I took them out and put some other guys in and they weren't a whole lot better," said Huggins. "The game has a way of getting even with you when you approach it the wrong way. We went on that big run and we thought the game was over and kind of quit playing.

Radford (4-7) actually outscored West Virginia in the second half, 35-31, grabbed two more rebounds than the much taller Mountaineers, led by Sterling Christy's game-high 10 boards, and overall the Highlanders had a 40-37 edge on the glass for the game.

"I don't know if it was effort or a lack of focus," said Huggins. "We boxed out and stood and then went and got it. We made an effort to block out sometimes."

West Virginia's big advantages were in points in the paint (46-8) and points off of turnovers (41-10). Bench scoring, which has been a staple all season for the Mountaineers, was just plus-eight (33-25).

Jevon Carter contributed 15 and Tarik Phillip led the reserves with

Overall, West Virginia shot 49.2 percent from the floor but just 48.4 percent from the free throw line.

"When you miss free throws, when you fumble the ball - which we fumbled countless balls, when you miss layups you're not ready to play,'

Radford was worse, hitting just 42.1 percent of its free throw tries. Justin Cousin scored 12 and Caleb Tanner scored 10 for Radford, which is coached by Mike Jones, who spent one year on John Beilein's WVU coaching staff in 2003.

An announced crowd of 8,311 watched the game.

West Virginia improved to 6-0 all-time against Radford. Five of those meetings have come in Morgantown.

#### **Game #12**

No. 11/12 West Virginia 92, Northern Kentucky 61 Dec. 23, 2016 • WVU Coliseum

#### Morgantown, W.Va. Northern Kentucky 61 • 9-4

| - 1 |    |                      |          | I otal     | 3-Ptf     |         | Ke  | Doun  | as  |      |    |   |     |     |     |       |
|-----|----|----------------------|----------|------------|-----------|---------|-----|-------|-----|------|----|---|-----|-----|-----|-------|
| ı   | 22 | Player               |          | FG-FGA     | FG-FGA    | FT-FTA  | Off | Def   | Tot | PF   | TP | Α | TO  | Blk | Stl | Mir   |
| ı   | 01 | Garnett, Jordan      | f        | 4-8        | 0-1       | 1-2     | 4   | 3     | 7   | 3    | 9  | 1 | 4   | 0   | 0   | 2     |
| ı   | 23 | Williams, Carson     | f        | 4-8        | 0-0       | 4-6     | 2   | 4     | 6   | 1    | 12 | 1 | 2   | 0   | 0   | 3     |
| ı   | 34 | McDonald, Drew       | c        | 0-4        | 0-2       | 0-0     | 3   | 2     | 5   | 2    | 0  | 0 | 7   | - 1 | 0   | 21    |
| ı   | 25 | Murray, Cole         | 9        | 2-5        | 1-4       | 0-0     | 0   | 0     | 0   | 5    | 5  | 1 | 0   | 0   | 1   | 15    |
| 1   | 30 | Holland II, Lavone   | g        | 3-8        | 1-5       | 3-3     | 0   | 2     | 2   | 1    | 10 | 0 | 3   | 0   | - 1 | 3     |
| ı   | 02 | Maxwell, Brandon     |          | 0-1        | 0-1       | 0-0     | 0   | 0     | 0   | 0    | 0  | 0 | - 1 | 0   | 0   | - 6   |
| ı   | 03 | Spellman, Blake      |          | 0-0        | 0-0       | 0-0     | 0   | - 1   | - 1 | 0    | 0  | 0 | - 1 | 0   | - 1 | - 6   |
| ı   | 04 | Garrett, Jeff        |          | 3-6        | 0-0       | 1-5     | 0   | 6     | 6   | 3    | 7  | 0 | 2   | 0   | 0   | 18    |
| ı   | 10 | Cobbs, Tre           |          | 0-1        | 0-0       | 3-4     | 0   | 0     | 0   | 2    | 3  | 0 | - 1 | 0   | 0   |       |
| ı   | 11 | Faulkner, Mason      |          | 0-1        | 0-1       | 5-6     | 0   | 5     | 5   | 5    | 5  | 1 | - 1 | 0   | 0   | 16    |
| ı   | 13 | Gillis, Brennan      |          | 3-5        | 0-1       | 4-6     | 2   | 2     | - 4 | 3    | 10 | 0 | 3   | 0   | 0   | 2     |
| ı   | 32 | Walton, Dantez       |          | 0-1        | 0-1       | 0-0     | 0   | 0     | 0   | 2    | 0  | 0 | 0   | 0   | 0   |       |
| ı   |    | Team                 |          |            |           |         | 2   | _ 1   | 3   | 1    |    |   |     |     |     |       |
| ı   |    | Totals               |          | 19-48      | 2-16      | 21-32   | 13  | 26    | 39  | 28   | 61 | 4 | 25  | 1   | 3   | 20    |
| ı   |    | FG % 1st Half: 11-25 | 44.0% 2r | nd half: 8 | -23 343   | 8% Gar  | ne: | 19-48 | 3   | 9.6% |    |   |     |     |     | Deadb |
| ı   |    | 3FG % 1st Half: 2-10 |          |            |           | 0% Gar  |     | 2-16  |     | 2.5% |    |   |     |     | R   | ebour |
| - 1 |    | FT % 1ot Holf: 5.0   | 55.6% 20 | d half: 16 | 2.23 60 ( | R94 Gar | ma: | 21.32 | 6   | 5 6% |    |   |     |     |     | - 4   |

#### West Virginia 92 • 11-1

| 11 20 23 23 202 04 100 103 12 13                     |                           |            |                     |        |     |               |     |              |    |    |     |     |     |                      |
|--|---------------------------|------------|---------------------|--------|-----|---------------|-----|--------------|----|----|-----|-----|-----|----------------------|
| 20 1<br>23 1<br>02 1<br>04 1<br>00 1<br>03 1<br>12 1 | Player                    | FG-FGA     | FG-FGA              | FT-FTA | Off | Def           | Tot | PF           | TP | Α  | TO  | Blk | Stl | Min                  |
| 23 1<br>02 1<br>04 1<br>00 1<br>03 1<br>12 1<br>13 1 | Adrian, Nathan            | 3-9        | 0-3                 | 3-4    | 5   | 3             | 8   | 1            | 9  | 3  | - 1 | 0   | 3   | 32                   |
| 02  <br>04  <br>00  <br>03  <br>12  <br>13           | Watkins, Brandon          | 3-6        | 0-0                 | 2-5    | 0   | 5             | 5   | 3            | 8  | 0  | - 1 | 3   | 0   | 19                   |
| 04  <br>00  <br>03  <br>12  <br>13                   | Ahmad, Esa                | 5-8        | 0-1                 | 2-4    | 0   | 2             | 2   | 2            | 12 | 1  | - 1 | - 1 | - 1 | 25                   |
| 00  <br>03  <br>12  <br>13                           | Carter, Jevon             | 3-6        | 1-3                 | 4-7    | 2   | 5             | 7   | 3            | 11 | 4  | - 1 | 0   | 4   | 32                   |
| 03  <br>12  <br>13                                   | Miles Jr., Daxter         | 3-5        | 1-2                 | 2-2    | 1   | 0             | - 1 | 4            | 9  | 0  | 0   | 0   | 3   | 18                   |
| 12   | Myers, Teyvon             | 4-8        | 0-1                 | 5-5    | 1   | 0             | - 1 | 2            | 13 | 2  | 0   | 0   | 1   | 14                   |
| 13   | Bolden, James             | 0-1        | 0-0                 | 2-2    | 0   | 0             | 0   | 0            | 2  | 0  | 0   | 0   | - 1 | 2                    |
|  | Phillip, Tarik            | 7-11       | 2-4                 | 0-1    | 0   | - 1           | - 1 | 2            | 16 | 2  | 2   | 0   | 2   | 19                   |
|  | Long, James               | 0-1        | 0-1                 | 0-0    | 0   | - 1           | - 1 | - 1          | 0  | 0  | 0   | 0   | - 1 | 4                    |
| 14   | Harler, Chase             | 0-0        | 0-0                 | 0-0    | 0   | 0             | 0   | 0            | 0  | 0  | 0   | 0   | 1   | 3                    |
|  | West, Lamont              | 0-2        | 0-2                 | 2-2    | 0   | 0             | 0   | 1            | 2  | 1  | 0   | 0   | 0   | 8                    |
| 21   | Routt, Logan              | 0-0        | 0-0                 | 0-0    | 0   | 0             | 0   | 0            | 0  | 0  | 0   | 0   | 0   | 2                    |
| 25   | Bender, Maciej            | 0-0        | 0-0                 | 1-2    | 0   | - 1           | - 1 | 0            | 1  | 0  | 0   | 0   | 0   | 3                    |
| 45   | Macon, Elijah             | 1-2        | 0-0                 | 1-2    | 0   | 4             | 4   | 3            | 3  | 0  | 2   | 0   | 0   | 11                   |
| 50   | Konate, Sagaba            | 3-3        | 0-0                 | 0-0    | 1   | 1             | 2   | 2            | 6  | 0  | 0   | 4   | 0   | 8                    |
|  | Team                      |            |                     |        | 1   | 0             | - 1 |              |    |    |     |     |     |                      |
|  | Totals                    | 32-62      | 4-17                | 24-36  | 11  | 23            | 34  | 24           | 92 | 13 | 8   | 8   | 17  | 200                  |
| 3F(  | G % 1st Half: 1-9 11.1% 2 | nd half: 3 | 3-29 62:<br>3-8 37: | 5% Ga  | me: | 32-62<br>4-17 | 2   | 1.6%<br>3.5% |    |    |     |     |     | Deadball<br>tebounds |

Virginia-None.

Attendance: 10197

Murray (NKU) fouled out with 7:03 remaining in the game.

Faulkner (NKU) fouled out with 6:02 remaining in the game. Sc No We

| core by periods                      | 1st | 2nd | Total |               | In          | Off | 2nd     | Fast  |    |
|--------------------------------------|-----|-----|-------|---------------|-------------|-----|---------|-------|----|
| orthern Kentucky                     | 29  | 32  | 61    | Points<br>NKU | Paint<br>34 | T/O | Chance  | Break | Be |
| est Virginia                         | 36  | 56  | 92    | WVU           | 50          | 31  | 14      | 10    |    |
| st FG - NKI I 2nd-03-11 WVI I 2nd-03 | -00 |     |       |               |             |     | 4 times |       |    |

Last FG - NKU 2nd-03:11, WVU 2nd-03:00. Largest lead - NKU by 8 1st-16:37, WVU by 31 2nd-01:45.

#### Recap

Tarik Phillip came off the bench to score a team-high 16 points to lead 11th-ranked West Virginia to 92-61 victory over Northern Kentucky at the WVU Coliseum.

West Virginia trailed by eight early in the game but was able to flip that around by halftime, leading by seven at the break.

"They did a good job of throwing the ball out of traps," said West Virginia coach Bob Huggins. "They probably did a best job distributing the ball out of traps than anybody's done all year. When you've got two against one you're supposed to really bother that guy but we didn't bother him much."

WVU used a 14-4 run to begin the second half to build its lead to 17, 48-31, at the first media stoppage and then got its margin to 20 points at the 10-minute mark.

Northern Kentucky (9-4) made a mini run to reduce West Virginia's lead to 15, 67-52, but senior Brandon Watkins answered with a pair of free throws to begin another 9-1 spurt to make it a 23-point contest.

Teyvon Myers added 13 off the bench and WVU got 12 from starting forward Esa Ahmad and 11 from starting guard Jevon Carter to improve

West Virginia shot 51.6 percent from the field for the game and forced 25 turnovers.

Northern Kentucky got 12 points from Carson Williams and 10 each from Lavone Holland II and Brennan Gillis.

Center Drew McDonald, the team's leading scorer averaging better than 17 points per game, failed to score.

"A hard-earned win," said Huggins. "They do a good job. They've done a great job going into places and winning. They've got nine wins."

An announced crowd of 10,197 watched the game.

- Notebook The 31-point win was the eighth time the Mountaineers have won by 27 points or more at the WVU Coliseum so far in 2016-17.
- WVU improved to 3-0 all-time against Northern Kentucky with a 2-0 record in Morgantown.
- West Virginia is now 17-3 against current members of the Horizon









#### No. 11/12 West Virginia 92, Oklahoma State 75

Dec. 30, 2016 ● Gallagher-Iba Arena Stillwater. Okla.

West Virginia 92 • 12-1, 1-0 Big 12

|    |  |         | Total      | 3-Ptr                           |        | Re  | boun                   | ds  |                      |    |    |     |     |     |                            |
|----|--|---------|------------|---------------------------------|--------|-----|------------------------|-----|----------------------|----|----|-----|-----|-----|----------------------------|
| 22 | Player   |         | FG-FGA     | FG-FGA                          | FT-FTA | Off | Def                    | Tot | PF                   | TP | Α  | TO  | Blk | Stl | Min                        |
| 11 | Adrian, Nathan   | f       | 2-7        | 0-2                             | 5-6    | 6   | 2                      | 8   | 4                    | 9  | 3  | 2   | 2   | 0   | 36                         |
| 20 | Watkins, Brandon   | f       | 4-6        | 0-0                             | 1-2    | - 1 | 4                      | 5   | 3                    | 9  | 0  | 2   | 0   | 0   | 25                         |
| 23 | Ahmad, Esa   | f       | 3-3        | 0-0                             | 3-4    | 0   | 4                      | 4   | 3                    | 9  | 0  | - 1 | 2   | 2   | 20                         |
| 02 | Carter, Jevon  | g       | 5-10       | 2-4                             | 3-3    | 0   | 3                      | 3   | 4                    | 15 | 6  | - 1 | 0   | 4   | 24                         |
| 04 | Miles Jr., Daxter  | g       | 9-14       | 1-2                             | 3-5    | - 1 | - 1                    | 2   | 4                    | 22 | 3  | 0   | - 1 | 1   | 24                         |
| 00 | Myers, Teyvon  |         | 1-5        | 0-2                             | 1-2    | 0   | 0                      | 0   | 3                    | 3  | 4  | 3   | 0   | 0   | 19                         |
| 12 | Phillip, Tarik   |         | 1-6        | 0-3                             | 2-2    | 0   | 3                      | 3   | 3                    | 4  | 8  | 2   | - 1 | 0   | 31                         |
| 15 | West, Lamont   |         | 3-3        | 3-3                             | 0-0    | 0   | 2                      | 2   | 2                    | 9  | 0  | 0   | 0   | 0   | 8                          |
| 50 | Konate, Sagaba   |         | 5-6        | 0-0                             | 2-2    | 2   | - 1                    | 3   | 3                    | 12 | 0  | 1   | 0   | 1   | 13                         |
|    | Team   |         |            |                                 |        | 3   | 0                      | 3   |                      |    |    |     |     |     |                            |
|    | Totals   |         | 33-60      | 6-16                            | 20-26  | 13  | 20                     | 33  | 29                   | 92 | 24 | 12  | 6   | 8   | 200                        |
| 3  | FG % 1st Half: 16-31<br>FG % 1st Half: 3-8<br>FT % 1st Half: 6-9 | 37.5% 2 | nd half: 3 | 7-29 58.<br>I-8 37.<br>I-17 82. | 5% Gar | ne: | 33-60<br>6-16<br>20-26 | 3   | 5.0%<br>7.5%<br>6.9% |    |    |     |     |     | Deadball<br>ebounds<br>2,1 |

#### Oklahoma State 75 • 10-3, 0-1 Big 12

| 0.0 | anoma otato ro roo, o  |    | ,         |                                 |        |     |                        |     |                      |    |     |     |     |     |                           |
|-----|--|----|-----------|---------------------------------|--------|-----|------------------------|-----|----------------------|----|-----|-----|-----|-----|---------------------------|
|     |  |    | Total     | 3-Ptr                           |        | Re  | boun                   | ds  |                      |    |     |     |     |     |                           |
| 22  | Player   |    | FG-FGA    | FG-FGA                          | FT-FTA | Off | Def                    | Tot | PF                   | TP | A   | TO  | Blk | Stl | Min                       |
| 21  | Waters, Lindy  | f  | 0-2       | 0-0                             | 3-4    | - 1 | 0                      | - 1 | 1                    | 3  | 2   | 1   | 0   | 1   | 19                        |
| 23  | Hammonds, Leyton   | f  | 7-12      | 3-7                             | 0-0    | 3   | 4                      | 7   | 2                    | 17 | 0   | 0   | 0   | 0   | 32                        |
| 14  | N'Guessan, Lucas   | с  | 1-1       | 0-0                             | 0-0    | 0   | - 1                    | - 1 | 3                    | 2  | 0   | 0   | 0   | 0   | 5                         |
| 01  | Evans, Jawun   | 9  | 3-9       | 0-2                             | 9-14   | - 1 | - 1                    | 2   | 3                    | 15 | 11  | 5   | 0   | 0   | 32                        |
| 13  | Forte, Phil  | 9  | 7-12      | 4-7                             | 0-0    | - 1 | 2                      | 3   | 2                    | 18 | 0   | - 1 | 0   | - 1 | 32                        |
| 00  | Averette, Brandon  |    | 0-2       | 0-0                             | 0-0    | 0   | - 1                    | - 1 | 2                    | 0  | - 1 | 2   | 0   | 0   | 13                        |
| 04  | Dziagwa, Thomas  |    | 0-2       | 0-1                             | 0-0    | 0   | 0                      | 0   | 0                    | 0  | 0   | - 1 | 0   | 0   | 3                         |
| 12  | McGriff, Cameron   |    | 1-1       | 0-0                             | 2-3    | 2   | - 1                    | 3   | 0                    | 4  | 0   | 2   | 0   | 0   | 11                        |
| 24  | Dillard, Davon   |    | 0-1       | 0-1                             | 0-2    | 0   | - 1                    | - 1 | 0                    | 0  | 0   | - 1 | 0   | - 1 | 4                         |
| 30  | Carroll, Jeffrey   |    | 3-7       | 0-1                             | 3-6    | 3   | 3                      | 6   | 3                    | 9  | 1   | 5   | - 1 | 0   | 28                        |
| 41  | Solomon, Mitchell  |    | 2-4       | 0-0                             | 3-4    | - 1 | 2                      | 3   | 4                    | 7  | 0   | 0   | 2   | 0   | 21                        |
|     | Team   |    |           |                                 |        | 2   | 2                      | 4   |                      |    |     | - 1 |     |     |                           |
|     | Totals   |    | 24-53     | 7-19                            | 20-33  | 14  | 18                     | 32  | 20                   | 75 | 15  | 19  | 3   | 3   | 200                       |
| 3   | FG % 1st Half: 11-27 40.7%<br>FG % 1st Half: 2-8 25.0%<br>FT % 1st Half: 4-7 57.1% | 21 | d half: 5 | 1-26 50.<br>-11 45.<br>1-26 61. | 5% Ga  | me: | 24-53<br>7-19<br>20-33 | 3   | 5.3%<br>6.8%<br>0.6% |    |     |     |     |     | Deadball<br>tebounds<br>7 |

Officials: Joe DeRosa, Don Daily, Darron George Technical fouls: West Virginia-None. Oklahoma State-None.

| by periods   | 1st | 2nd | Total |               | In       | Off      | 2nd          | Fast        |   |
|--------------|-----|-----|-------|---------------|----------|----------|--------------|-------------|---|
| st Virginia  | 41  | 51  | 92    | Points<br>WVU | Paint    | T/O      | Chance<br>11 | Break<br>14 | E |
| lahoma State | 28  | 47  | 75    | OSU           | 50<br>30 | 26<br>13 | 10           | 17          |   |

#### Recap

Eleventh-ranked West Virginia nearly led wire to wire in depositing Oklahoma State, 92-75, at sold-out Gallagher-iba Arena in Stillwater, Oklahoma.

It was the Big 12 opener for both teams.

With the exception Lucas NGuessan's dunk to begin the game, Oklahoma State spent the rest of the day simply trying to get the ball in bounds and across the midcourt line against "Press Virginia," which made eight steals and forced 19 turnovers that translated into 26 points.

This game's outcome was more a matter of some stellar outside shooting from guards Daxter Miles Jr. and Jevon Carter against Oklahoma State's more highly touted backcourt of Jawun Evans and Phil Forto

Miles' game-high 22 came on nine of 14 shooting, while Carter's 15 was the result of converting five out of 10 from the floor.

Forte led Oklahoma State with 18.

Freshman forward Sagaba Konate came off the bench to contribute a season-high 12 points after taking junior Elijah Macon's spot in the rotation. Macon was a late scratch after suffering a knee injury in the win against Northern Kentucky.

Brandon Watkins earned his second straight start and contributed nine points and five rebounds.

Three other players · Nathan Adrian, Esa Ahmad and Lamont West · added nine points each as West Virginia shot a sizzling 55 percent from the floor.

The Mountaineers were also fairly accurate from the free throw line, converting a better-than-usual 76.9 percent from the charity stripe.

Following a Leyton Hammonds basket that reduced West Virginia's lead to 10-7, the Miles took control of the game with three straight layups to make it 16-7. Jevon Carter was fouled by Evans attempting a 3, and his three free throws expanded West Virginia's lead to 12, 19-7.

The margin mushroomed to 16 on a Konate stuff with 2:14 remaining before the Mountaineers settled for a 13-point advantage at the break.

On three occasions, Oklahoma State reduced its deficit to eight but each time West Virginia had answers.

The big response came following two Evans free throws when West Virginia scored seven straight points to push the margin back to 15. Another 3 from West with 12:03 remaining got the margin to 18, 61-43, which is about where it remained until Miles' driving layup with 4:21 left in the game made it 82-61. West Virginia.

Some late 3s from Forte kept the margin under 20.

#### Notebook

- The Mountaineers have now won five straight against the Cowboys dating back to the 2014-15 season.
- WVU has won its last four Big 12 openers, all on the road.

#### **Game #14**

Texas Tech 77, No. 7/7 West Virginia 76 OT Jan. 3, 2017 • United Supermarkets Arena Lubbock. Texas

West Virginia 76 • 12-2 (1-1 B12)

Total \_ 3-Ptr

|    |   |   | I otai | 3-Ptr   |        | . Ke       | Doun | as             |     |       |     |     |       |     |              |
|----|---|---|--------|---------|--------|------------|------|----------------|-----|-------|-----|-----|-------|-----|--------------|
| pa | Player                                    |   | FG-FGA | FG-FGA  | FT-FTA | Off        | Def  | Tot            | PF  | TP    | Α   | TO  | Blk   | Stl | Min          |
| 11 | Adrian, Nathan                            | f | 3-8    | 1-4     | 3-4    | 3          | 3    | 6              | 3   | 10    | 3   | - 1 | 0     | 1   | 40           |
| 20 | Watkins, Brandon                          | f | 4-4    | 0-0     | 0-0    | 1          | 2    | 3              | 3   | 8     | 0   | 2   | 0     | 0   | 15           |
| 23 | Ahmad, Esa                                | f | 5-7    | 1-1     | 2-5    | 3          | 3    | 6              | 4   | 13    | - 1 | - 1 | - 1   | 2   | 30           |
| 02 | Carter, Jevon                             | g | 4-12   | 0-5     | 3-4    | 2          | 2    | 4              | 3   | 11    | 6   | - 1 | 0     | 4   | 40           |
| 04 | Miles Jr., Daxter                         | g | 2-5    | 0-2     | 0-2    | 1          | 2    | 3              | 4   | 4     | - 1 | - 1 | 0     | -1  | 31           |
| 00 | Myers, Teyvon                             |   | 2-8    | 1-2     | 0-0    | 0          | 0    | 0              | 0   | 5     | 3   | 0   | 0     | -1  | 14           |
| 12 | Phillip, Tarik                            |   | 2-5    | 2-3     | 3-6    | 0          | - 1  | - 1            | 4   | 9     | 0   | 3   | 2     | 0   | 24           |
| 15 | West, Lamont                              |   | 3-6    | 2-4     | 2-2    | 1          | 2    | 3              | 2   | 10    | 0   | - 1 | 0     | 0   | 16           |
| 45 | Macon, Elijah                             |   | 0-0    | 0-0     | 0-0    | 0          | - 1  | - 1            | - 1 | 0     | - 1 | 3   | 0     | 0   | 4            |
| 50 | Konate, Sagaba                            |   | 3-4    | 0-0     | 0-1    | 1          | 3    | 4              | 2   | 6     | 0   | 0   | 0     | 0   | 11           |
|    | Team                                      |   |        |         |        | 0          | - 1  | - 1            |     |       |     | - 1 |       |     |              |
|    | Totals                                    |   | 28-59  | 7-21    | 13-24  | 12         | 20   | 32             | 26  | 76    | 15  | 14  | 3     | 9   | 225          |
|    | FG % 1st Half: 16-34                      |   |        | -21 52  |        | 1-4        |      | 25.09          |     | Game: | 28- |     | 47.59 |     | Deadba       |
| 3  | FG % 1st Half: 3-13<br>FT % 1st Half: 2-4 |   |        | I-6 50. |        | 1-2<br>6-1 |      | 50.09<br>50.09 |     | Game: | 7-2 |     | 33.39 |     | Reboun<br>10 |
|    |   |   |        |         |        |            |      |                |     |       |     |     |       |     |              |

#### Toyon Took 77 - 12 2 (1 1 B1)

| 16. | kas Tech // • 12-2 (1-1 B1) | ۷) |            |          |        |     |      |       |     |       |     |     |       |     |        |
|-----|-----------------------------|----|------------|----------|--------|-----|------|-------|-----|-------|-----|-----|-------|-----|--------|
|     |                             |    | Total      | 3-Ptr    |        |     | boun |       |     |       |     |     |       |     |        |
| u   | Player                      |    | FG-FGA     | FG-FGA   | FT-FTA | Off | Def  | Tot   | PF  | TP    | Α   | TO  | Blk   | Stl | Min    |
| 1   | Smith, Zach                 | f  | 5-7        | 0-2      | 5-10   | 4   | 3    | 7     | 3   | 15    | 4   | 4   | 2     | 0   | 42     |
| 1   | Livingston, Anthony         | f  | 5-11       | 2-5      | 0-0    | 0   | 2    | 2     | 4   | 12    | - 1 | - 1 | 0     | 0   | 36     |
| 12  | Thomas, Devon               | g  | 2-6        | 0-0      | 1-2    | 0   | 3    | 3     | - 1 | 5     | 3   | - 1 | - 1   | 0   | 40     |
| 16  | Gray, Justin                | g  | 4-4        | 0-0      | 1-2    | 0   | - 1  | - 1   | 5   | 9     | 0   | - 1 | 0     | 0   | 18     |
| 2   | Evans, Keenan               | g  | 3-6        | 1-1      | 5-6    | 0   | 2    | 2     | 5   | 12    | 2   | 3   | 0     | - 1 | 20     |
| 14  | Millinghaus, Shadell        |    | 2-6        | 1-2      | 1-2    | 0   | 2    | 2     | - 1 | 6     | - 1 | - 1 | 0     | 0   | 19     |
| 0   | Stevenson, Niem             |    | 3-8        | 2-2      | 5-6    | 2   | 6    | 8     | - 1 | 13    | 4   | 0   | - 1   | 0   | 27     |
| 5   | Ross, Aaron                 |    | 1-1        | 1-1      | 2-2    | 0   | 0    | 0     | 3   | 5     | - 1 | 0   | 0     | 0   | - 11   |
| 22  | Brandsma, Thomas            |    | 0-0        | 0-0      | 0-0    | 0   | 0    | 0     | 0   | 0     | 0   | 0   | 0     | 0   | 2      |
| 34  | Temple, Matthew             |    | 0-0        | 0-0      | 0-0    | - 1 | 0    | - 1   | 2   | 0     | 0   | - 1 | 0     | 0   | 10     |
|     | Team                        |    |            |          |        | - 1 | 2    | 3     |     |       |     | - 1 |       |     |        |
|     | Totals                      |    | 25-49      | 7-13     | 20-30  | 8   | 21   | 29    | 25  | 77    | 16  | 13  | 4     | 1   | 225    |
|     | FG % 1st Half: 11-21 52.4%  |    |            | -22 50.  |        | 3-6 |      | 50.09 |     | Game: |     |     | 51.09 |     | Deadba |
|     | FG % 1st Half: 3-6 50.0%    |    |            | -5 40.   |        | 2-2 |      | 00.09 |     | Game: | 7-1 |     | 53.89 |     | Rebour |
|     | FT % 1st Half: 9-12 75.0%   | 2r | nd half: 9 | -16 56.º | 3% OT: | 2-2 | . 1  | 00.09 | 6   | Game: | 20- | 30  | 66.79 | 6   | 5      |

Officials: John Higgins, Kipp Kissinger, Jeb Hartness Technical fouls: West Virginia-None. Texas Tech-None.

| Score by periods | 1st | 2nd | ОТ | Total |
|------------------|-----|-----|----|-------|
| West Virginia    | 37  | 30  | 9  | 76    |
| Texas Tech       | 34  | 33  | 10 | 77    |

Last FG - WVU 0T-00:33, TTU 0T-00:06. Largest lead - WVU by 7 2nd-17:13, TTU by 6 2nd-02:58. WVU led for 17:58. TTU led for 19:51. Game was tied for 07:5

| Points | In<br>Paint | Off<br>T/O | 2nd<br>Chance | Fast<br>Break | Bench |
|--------|-------------|------------|---------------|---------------|-------|
| WVU    | 32          | 17         | 13            | 6             | 30    |
| TTU    | 26          | 14         | 5             | 5             | 24    |

#### Recap

Anthony Livingston's 3-point field goal with six seconds left lifted Texas Tech to a 77-76 overtime victory over seventh-ranked West Virginia at United Supermarkets Arena in Lubbock, Texas.

West Virginia (12-2, 1-1) had trouble stopping Tech's dribble penetration and was also victimized by fouls, the Mountaineers sending the Red Raiders to the free throw line 30 times where they made 20.

Meanwhile, WVU didn't help itself when it got to the foul line, West Virginia converting just 13 out of 24 for 54.2 percent.

West Virginia's full-court pressure defense turned Tech over just 13

times - one fewer than the Mountaineers' 14 for the game.

The Red Raiders shot 51 percent from the field, including 53.8 percent from 3-point distance.

There were 21 lead changes with the game's biggest lead being seven points - that by West Virginia with 17:13 to go when Daxter Miles Jr. converted a driving layup off a feed from Nathan Adrian. But Texas Tech erased that within a span of five minutes when the Mountaineers went ice cold from the floor.

Texas Tech's scoreless spell came near the end of regulation after Justin Gray's layup with 2:20 left put the Red Raiders ahead by five.

Lamont West's two free throws reduced Tech's lead to three, and then Adrian banged in a 3 with seven seconds left to tie the game at 67.

Shadell Millinghaus tried to win it for Tech in regulation but his 3 was off the mark just ahead of the horn.

In overtime, missed free throws by Tarik Phillip, Miles Jr., Esa Ahmad and Adrian - six in all - kept Tech in position to get the upset.

Two Jevon Carter free throws pushed West Virginia's lead to three, 70-67, but two at the other end by Aaron Ross and then a turnaround jumper by Smith gave the lead back to Texas Tech, 71-70.

Ahmad followed with his two misses at the line before Phillip was able to get two to go down with 2:15 left, putting WVU back ahead, 72-71.

Stevenson answered with a 3 · his second · to make it 74-72. Then, Adrian could only get one of two to go down from the line before Phillip followed a Devon Thomas miss with a 3 to put West Virginia ahead, 76-74, with 33 seconds remaining.

The Red Raiders came down and worked to get into position for a late shot, with Livingston taking it off a feed from Stevenson.

Carter had a chance to win the game for West Virginia at the other end but he couldn't get his 3 to go down with one second left.

#### Notebook

 It is the first regular season win for the Red Raiders over the Mountaineers since they joined the Big 12 in 2012. Tech's only victory against West Virginia since then came in the first round of the 2013 Big 12 tournament when WVU finished 13-19.

#### **Game #15**

No. 7/7 West Virginia 82. TCU 70

Jan. 7, 2017 ● WVU Coliseum Morgantown. W.Va.

TCU 70 • 12-3/1-2

| 1   |                                |       |          |                         |    | lotai    | 3-Ptr                          |        | . Ke | boun                   | as  |                      |    |     |     |     |     |               |
|-----|--------------------------------|-------|----------|-------------------------|----|----------|--------------------------------|--------|------|------------------------|-----|----------------------|----|-----|-----|-----|-----|---------------|
| 1   | # Player                       |       |          |                         |    | FG-FGA   | FG-FGA                         | FT-FTA | Off  | Def                    | Tot | PF                   | TP | Α   | TO  | Blk | Stl | M             |
| 1   | 10 Brodz                       | ansk  | cy, Vlac | 1                       | f  | 5-6      | 0-0                            | 4-4    | 4    | 2                      | 6   | 2                    | 14 | 1   | 0   | 0   | 0   | 2             |
| 1   | 15 Miller,                     | JD    |          |                         | f  | 0-1      | 0-0                            | 0-0    | 0    | - 1                    | - 1 | 0                    | 0  | 0   | - 1 | 0   | 0   |               |
| (   | o Fisher                       | , Jay | /len     |                         | 9  | 3-5      | 2-2                            | 0-0    | - 1  | 3                      | 4   | -1                   | 8  | 4   | 6   | 0   | - 1 | 3             |
| 1 2 | s Robin                        | son,  | Alex     |                         | 9  | 3-9      | 2-4                            | 9-11   | 0    | 2                      | 2   | 3                    | 17 | 2   | 5   | 0   | 2   | 3             |
| 2   | 34 Willian                     | ns, k | (enrich  |                         | 9  | 3-14     | 0-4                            | 0-1    | 3    | 4                      | 7   | 2                    | 6  | - 1 | - 1 | 0   | - 1 | 3             |
| (   | n Bane,                        | Des   | mond     |                         |    | 3-7      | 0-2                            | 2-3    | 0    | 4                      | 4   | 2                    | 8  | - 1 | 0   | 0   | 0   | 2             |
| (   | 2 Willian                      | ns, N | /lichael |                         |    | 2-3      | 1-1                            | 2-2    | 0    | 0                      | 0   | 0                    | 7  | - 1 | 3   | 0   | - 1 | - 1           |
| 1   | 11 Parris                      | n, Br | andon    |                         |    | 3-5      | 0-1                            | 0-0    | 1    | 3                      | 4   | 0                    | 6  | 3   | 0   | 0   | 0   | - 1           |
| 1 2 | 32 Sheph                       | ierd, | Karvia   | r                       |    | 2-2      | 0-0                            | 0-0    | 0    | 0                      | 0   | 2                    | 4  | - 1 | 2   | 0   | 0   | - 1           |
| 2   | 33 Wash                        | ourn, | Chris    |                         |    | 0-0      | 0-0                            | 0-0    | 0    | 0                      | 0   | 2                    | 0  | 0   | 0   | 0   | 0   |               |
| 1_  | Team                           |       |          |                         |    |          |                                |        | 2    | 3                      | 5   | 1                    |    |     |     |     |     |               |
| -   | Totals                         |       |          |                         |    | 24-52    | 5-14                           | 17-21  | 11   | 22                     | 33  | 15                   | 70 | 14  | 18  | 0   | 5   | 20            |
|     | FG % 1s<br>3FG % 1s<br>FT % 1s | Half: | 1-6      | 41.7%<br>16.7%<br>77.8% | 2r | nd half: | 4-28 50.<br>4-8 50.<br>1-12 83 | 0% Ga  | me:  | 24-52<br>5-14<br>17-21 | 3   | 6.2%<br>5.7%<br>1.0% |    |     |     |     |     | Dead<br>tebou |

#### Nest Virginia 82 • 13-2/2-1

| W  | /est Virginia 82 • 13-2/ | 2-1      |            |                    |        |     |               |      |              |    |     |     |     |     |         |
|----|--------------------------|----------|------------|--------------------|--------|-----|---------------|------|--------------|----|-----|-----|-----|-----|---------|
|    |                          |          | Total      | 3-Ptr              |        | Re  | boun          | ds . |              |    |     |     |     |     |         |
| 22 | Player                   |          | FG-FGA     | FG-FGA             | FT-FTA | Off | Def           | Tot  | PF           | TP | Α   | TO  | Blk | Stl | Min     |
| 11 | Adrian, Nathan           | f        | 1-6        | 0-2                | 2-3    | 3   | 6             | 9    | 2            | 4  | 5   | 1   | 0   | 2   | 34      |
| 20 | Watkins, Brandon         | f        | 4-5        | 0-0                | 0-1    | 1   | 0             | - 1  | 3            | 8  | - 1 | 0   | 2   | - 1 | 18      |
| 23 | Ahmad, Esa               | f        | 7-11       | 0-0                | 2-2    | 2   | 3             | 5    | 3            | 16 | 2   | 2   | 0   | 2   | 29      |
| 02 | Carter, Jevon            | g        | 5-12       | 3-7                | 0-0    | 0   | 2             | 2    | 2            | 13 | 5   | 2   | 0   | 0   | 29      |
| 04 |                          | g        | 9-19       | 3-8                | 1-2    | 5   | 2             | 7    | -1           | 22 | 2   | 0   | 0   | 1   | 28      |
| 00 | Myers, Teyvon            |          | 0-2        | 0-0                | 0-0    | - 1 | - 1           | 2    | 1            | 0  | - 1 | - 1 | 0   | 0   | 8       |
| 12 | Phillip, Tarik           |          | 1-6        | 0-3                | 1-2    | 0   | 0             | 0    | 2            | 3  | 6   | 0   | 0   | 2   | 27      |
| 15 | West, Lamont             |          | 1-4        | 1-3                | 0-0    | 1   | 0             | - 1  | 2            | 3  | 0   | - 1 | 0   | 0   | 5       |
| 45 | Macon, Elijah            |          | 0-0        | 0-0                | 0-0    | 0   | 0             | 0    | 2            | 0  | 0   | - 1 | 0   | 0   | 7       |
| 50 | Konate, Sagaba           |          | 5-7        | 0-0                | 3-4    | 6   | 2             | 8    | 0            | 13 | - 1 | - 1 | 3   | 0   | 15      |
|    | Team                     |          |            |                    |        | 1   | 2             | 3    |              |    |     |     |     |     |         |
|    | Totals                   |          | 33-72      | 7-23               | 9-14   | 20  | 18            | 38   | 18           | 82 | 23  | 9   | 5   | 8   | 200     |
|    | 3FG % 1st Half: 3-10 3   | 30.0% 2r | nd half: 4 | -38 47.<br>-13 30. | 8% Ga  | me: | 33-72<br>7-23 | 3    | 5.8%<br>0.4% |    |     |     |     |     | Deadbal |
|    | FT % 1st Half: 6-9 6     | 6.7% 2r  | nd half: 3 | l-5 60.            | 0% Ga  | me: | 9-14          | 6    | 4.3%         |    |     |     |     |     | 2       |

Officials: Ray Natili, Rick Crawford, Marques Pettigrew Technical fouls: TCU-TEAM. West Virginia-None.

Technical fouls: TCU-TEAM. West Attendance: 12568

| core by periods  | 1st         | 2nd | Total     |        | In       | Off | 2nd                      | Fast  |
|--|-------------|-----|-----------|--------|----------|-----|--------------------------|-------|
| rcu  | 28          | 42  | 70        | Points | Paint    | T/O | Chance                   | Break |
| West Virginia  | 39          | 43  | 82        | TCU    | 40<br>44 | 28  | 18<br>19                 | 6     |
| ast FG - TCU OT-00:01, WVU OT<br>argest lead - TCU None, WVU by<br>TCU led for 00:00, WVU led for 42 | 15 2nd-02:1 |     | for 02-22 |        |          |     | 2 times.<br>ged - 0 time | rs.   |

#### Recap

Daxter Miles Jr. scored 22 points and Jevon Carter banged in three critical 3s during a key stretch late in the second half to lead seventh-ranked West Virginia to an 82-70 victory over TCU inside the WVU Coliseum.

In a battle of two 12-2 teams both looking to go 2-1 in Big 12 play, the game boiled down to the final 9:47 when West Virginia outscored the Horned Frogs 25-13.

TCU, which trailed by as many as 13 points in the first half, and then again by 11 with 13:12 remaining, used a 15-4 run to tie the game at 57 following a Desmond Bane layup with 9:47 to go.

But Miles answered with a layup and Sagaba Konate followed with a traditional three-point play when he was fouled by Vlad Brodziansky while scoring near the basket. Konate's free throw pushed West Virginia's advantage to 62-57.

Then three minutes later, Carter took control of the game with the Mountaineers leading by just four.

Following a missed jumper by TCU's Alex Robinson, Carter came down on the other end and drilled a 3 from the top of the key. The next time down the floor, following a basket by Bane, Carter drained another. This one put WVU ahead by eight, 71-63.

His third came with 2:52 left to put the Mountaineers ahead by nine, 74·65. Konate followed with another lay in and then a steal by Nathan Adrian led to Miles' 3 from the corner to make it a 15-point game with two minutes to go.

West Virginia (13<sup>-2</sup>, 2·1) used an 18·9 run over the remaining six minutes by holding the Horned Frogs to just three field goals during that stretch of time.

Overall, TCU committed 18 miscues leading to 28 West Virginia points - a deciding factor in the game.

Esa Ahmad added 16 points on seven-of-11 shooting, while Carter and Konate contributed 13 points each. For Konate, who also grabbed eight rebounds coming off the bench, it was a season high in scoring for him.

Adrian, despite scoring just four points, was also a big contributor in the victory by grabbing a game-high nine rebounds, handing out five assists and making two steals. He played a team-high 34 minutes.

Robinson led TCU with 17 points on three-of-nine shooting. Brodziansky added 14 on five-of-six shooting.

Overall, the Horned Frogs made 46.2 percent from the floor and were 17-of-21 from the free throw line - attempting seven more free throws and making eight more than the Mountaineers (nine-of-14).

An announced crowd of 12,568 watched the game.

#### Notebook

 WVU improved to 10·0 all-time against TCU, including a 5·0 record against the Horned Frogs in Morgantown.









#### No. 10/9 West Virginia 89, No. 1/1 Baylor 68

Jan. 10, 2017 • WVU Coliseum Morgantown, W.Va.

Baylor 68 • 15-1/3-1

|    |   |          | Total      | 3-Ptr                 |        | Re  | boun          | ds  |              |     |     |    |     |     |                             |
|----|---|----------|------------|-----------------------|--------|-----|---------------|-----|--------------|-----|-----|----|-----|-----|-----------------------------|
| 22 | Player  |          | FG-FGA     | FG-FGA                | FT-FTA | Off | Def           | Tot | PF           | TP  | Α   | TO | Blk | Stl | Min                         |
| 00 | Lual-Acuil Jr., Jo  | f        | 4-5        | 0-0                   | 2-5    | - 4 | 8             | 12  | 1            | 10  | 0   | 4  | 0   | 0   | 28                          |
| 05 | Motley, Johnathan   | f        | 3-10       | 0-0                   | 2-4    | 3   | 2             | 5   | 3            | 8   | 2   | 3  | 3   | 0   | 26                          |
| 20 | Lecomte, Manu   | 9        | 2-6        | 1-4                   | 2-2    | 0   | 4             | 4   | 3            | 7   | 2   | 5  | - 1 | 1   | 29                          |
| 24 | Wainright, Ishmail  | 9        | 3-5        | 0-2                   | 0-1    | 2   | 3             | 5   | 4            | 6   | 3   | 6  | 0   | 2   | 27                          |
| 25 | Freeman, Al   | 9        | 3-9        | 1-4                   | 3-3    | 0   | 0             | 0   | 2            | 10  | - 1 | 2  | 0   | 0   | 19                          |
| 01 | Mitchell, Wendell   |          | 3-7        | 1-3                   | 0-0    | 0   | - 1           | 1   | 2            | 7   | - 1 | 3  | 0   | 1   | 18                          |
| 03 | Lindsey, Jake   |          | 2-5        | 0-0                   | 0-0    | - 1 | - 1           | 2   | 3            | 4   | 3   | 3  | 0   | 2   | 27                          |
| 21 | Omot, Nuni  |          | 1-3        | 1-1                   | 0-0    | 0   | 0             | 0   | 0            | 3   | 0   | 0  | 0   | 0   | 10                          |
| 22 | McClure, King   |          | 0-1        | 0-0                   | 1-2    | 0   | 0             | 0   | 1            | - 1 | 0   | 0  | 0   | 0   | 2                           |
| 30 | Davis, Jonathan   |          | 1-1        | 0-0                   | 0-0    | - 1 | 0             | 1   | 0            | 2   | 0   | 0  | 0   | 0   | 1                           |
| 31 | Maston, Terry   |          | 3-4        | 0-0                   | 4-6    | 2   | 1             | 3   | 2            | 10  | 0   | 3  | 0   | 0   | 13                          |
|    | Team  |          |            |                       |        | - 4 | 4             | 8   |              |     |     |    |     |     |                             |
|    | Totals  |          | 25-56      | 4-14                  | 14-23  | 17  | 24            | 41  | 21           | 68  | 12  | 29 | 4   | 6   | 200                         |
|    | FG % 1st Half: 12-24<br>FG % 1st Half: 2-7<br>FT % 1st Half: 6-11 | 28.6% 2r | nd half: 2 | 1-32 40.6<br>1-7 28.6 | 5% Gar | me: | 25-56<br>4-14 | 2   | 4.6%<br>8.6% |     |     |    |     |     | Deadball<br>tebounds<br>4.2 |

#### /est Virginia 89 • 14-2/3-1

|    |                       |         | Total 3-Ptr Rebounds |                                   |        |     |                        |     |                      |    |     |     |     |     |                             |
|----|-----------------------|---------|----------------------|-----------------------------------|--------|-----|------------------------|-----|----------------------|----|-----|-----|-----|-----|-----------------------------|
| 22 | Player                |         | FG-FGA               | FG-FGA                            | FT-FTA | Off | Def                    | Tot | PF                   | TP | Α   | ТО  | Blk | Stl | Min                         |
| 11 | Adrian, Nathan        | f       | 7-10                 | 2-4                               | 6-9    | - 1 | 5                      | 6   | 3                    | 22 | 2   | 3   | 0   | 3   | 30                          |
| 20 | Watkins, Brandon      | f       | 5-6                  | 0-0                               | 1-2    | 2   | 2                      | - 4 | 4                    | 11 | 0   | 0   | 0   | 0   | 12                          |
| 23 | Ahmad, Esa            | f       | 4-10                 | 0-1                               | 0-0    | 2   | - 1                    | 3   | 2                    | 8  | - 1 | 1   | 2   | 3   | 29                          |
| 02 | Carter, Jevon         | 9       | 6-13                 | 3-7                               | 2-4    | - 1 | 2                      | 3   | 2                    | 17 | 7   | 2   | 0   | 5   | 33                          |
| 04 | Miles Jr., Daxter     | g       | 2-7                  | 1-3                               | 0-0    | - 1 | 0                      | - 1 | 3                    | 5  | 3   | 0   | 0   | 1   | 19                          |
| 00 | Myers, Teyvon         |         | 2-4                  | 1-2                               | 1-3    | 0   | 0                      | 0   | 1                    | 6  | 2   | 1   | 0   | 0   | 10                          |
| 03 | Bolden, James         |         | 1-1                  | 1-1                               | 0-0    | 0   | 0                      | 0   | 1                    | 3  | 0   | 0   | 0   | 0   | 2                           |
| 12 | Phillip, Tarik        |         | 3-8                  | 1-2                               | 4-4    | - 1 | - 1                    | 2   | 1                    | 11 | 2   | 2   | 2   | 2   | 22                          |
| 13 | Long, James           |         | 0-0                  | 0-0                               | 0-0    | 0   | 0                      | 0   | 0                    | 0  | 0   | 0   | 0   | 0   | 1                           |
| 14 | Harler, Chase         |         | 0-0                  | 0-0                               | 0-0    | 0   | 0                      | 0   | 0                    | 0  | 0   | 0   | 0   | 0   | 1                           |
| 15 | West, Lamont          |         | 0-2                  | 0-0                               | 0-0    | 0   | 0                      | 0   | 0                    | 0  | - 1 | 1   | 0   | 0   | 9                           |
| 21 | Routt, Logan          |         | 0-0                  | 0-0                               | 0-0    | 0   | 0                      | 0   | 0                    | 0  | 0   | 0   | 0   | 0   | 1                           |
| 25 | Bender, Maciej        |         | 0-1                  | 0-0                               | 0-0    | 0   | 0                      | 0   | 0                    | 0  | 0   | - 1 | 0   | 0   | 4                           |
| 45 | Macon, Elijah         |         | 3-5                  | 0-0                               | 0-1    | - 1 | 3                      | - 4 | 1                    | 6  | - 1 | 0   | 0   | 0   | 16                          |
| 50 | Konate, Sagaba        |         | 0-2                  | 0-0                               | 0-0    | 0   | 2                      | 2   | 2                    | 0  | - 1 | - 1 | 2   | 1   | 11                          |
|    | Team                  |         |                      |                                   |        | 5   | 2                      | 7   |                      |    |     |     |     |     |                             |
|    | Totals                |         | 33-69                | 9-20                              | 14-23  | 14  | 18                     | 32  | 20                   | 89 | 20  | 12  | 6   | 15  | 200                         |
| 3  | FG % 1st Half: 4-11 3 | 6.4% 2r | d half: 5            | 1-33 54.5<br>i-9 55.6<br>-12 75.0 | 5% Gar | me: | 33-69<br>9-20<br>14-23 | 4   | 7.8%<br>5.0%<br>0.9% |    |     |     |     |     | Deadball<br>tebounds<br>5,1 |

| Score by periods | 1st | 2nd | Total |     |
|------------------|-----|-----|-------|-----|
| Baylor           | 32  | 36  | 68    | F   |
| West Virginia    | 39  | 50  | 89    | , i |

Largest lead - BU None, WVU by 26 2nd-05:43.
BU led for 00:00. WVU led for 39:09. Game was tied for 00:51.



Baylor, which reached No. 1 in both major polls a day earlier for the first time in school history, ran into "Press" Virginia in Morgantown and the 10th-ranked Mountaineers ran away with a surprisingly easy 89-68 victory over the Bears.

It was the second consecutive year West Virginia has knocked off No. 1 at home in January. In 2015-16, it was top-ranked Kansas which succumbed to the Mountaineers, 74-63.

Nathan Adrian scored a career-high 22 points, grabbed six rebounds, made three steals and handed out two assists in a terrific allaround performance. The Morgantown High graduate made seven-of-10 from the field, knocked down a pair of 3s and also hit six-of-nine from the free throw line in one of the best all-around efforts.

Carter, too, stepped up and played wonderfully by scoring 17, handing out seven assists and producing a game-high five steals. Carter hounded Baylor's guards the entire night and was a major reason why the Bears turned the ball over a staggering 29 times.

Eight of the 11 players who got into the game for Baylor had multiple turnovers, including six by forward Ishmail Wainright.

West Virginia (14-2, 3-1) led Baylor (15-1, 3-1) throughout, and the Mountaineers had plenty of chances to extend their lead in the first half. but the Bears stuck around by beating West Virginia on the glass. The rebounding disparity was 12 in the Baylor's favor, and that minimized to some extent the 16 turnovers they committed in the first 20 minutes of

The Mountaineers began the game strong and took an early 11-point lead before Baylor began chipping away, gradually reducing its deficit to four with 2:31 remaining.

In the second half, Baylor scored first on a Wainright layup but Watkins answered with a jumper. Another Watkins jumper pushed the lead to nine and soon it was 13 on a quick 7-0 spurt, capped by a pair of Esa Ahmad layups.

A Watkins dunk made it 57-43, and then a Tarik Phillip jumper with 9:36 remaining gave West Virginia a 15 point advantage. A Miles Jr. follow-up dunk pushed the margin to 21, but he was called for a technical foul for hanging on the rim, giving Baylor free throws at the other end.

West Virginia's biggest lead was 26 points, twice, before Huggins began emptying his bench.

A sellout crowd of 14,632 watched the game.

#### Notebook

The victory over Baylor is the fifth time in school history West Virginia has defeated No. 1. The other instances were against North Carolina (1957), Duke (1966), UNLV (1983) and Kansas (2016).

#### **Game #17**

No. 10/9 West Virginia 74, Texas 72

Jan. 14, 2017 • Erwin Center

Austin, Texas

West Virginia 74 • 15-2, 4-1

|    |  |   | Total  | 3-Ptr            |                | Re  | boun          | ds  |              |    |     |     |     |     |                 |
|----|--|---|--------|------------------|----------------|-----|---------------|-----|--------------|----|-----|-----|-----|-----|-----------------|
| 22 | Player                                     |   | FG-FGA | FG-FGA           | FT-FTA         | Off | Def           | Tot | PF           | TP | Α   | TO  | Blk | Stl | Min             |
| 11 | Adrian, Nathan                             | f | 2-3    | 1-1              | 3-4            | 4   | 2             | 6   | 3            | 8  | 0   | 1   | 0   | 0   | 20              |
| 20 | Watkins, Brandon                           | f | 1-2    | 0-0              | 0-0            | - 1 | 3             | 4   | 1            | 2  | - 1 | 0   | 0   | 0   | 18              |
| 23 | Ahmad, Esa                                 | f | 0-2    | 0-0              | 4-6            | 4   | - 1           | 5   | 2            | 4  | 0   | 5   | 0   | - 1 | 15              |
| 02 | Carter, Jevon                              | g | 6-10   | 0-3              | 5-6            | 0   | 4             | 4   | 3            | 17 | 3   | 2   | 0   | 1   | 35              |
| 04 | Miles Jr., Daxter                          | g | 3-11   | 0-6              | 1-1            | 0   | - 1           | - 1 | 3            | 7  | - 1 | - 1 | 0   | 2   | 21              |
| 00 | Myers, Teyvon                              |   | 4-9    | 1-3              | 7-10           | - 1 | 0             | - 1 | 1            | 16 | 0   | 2   | 0   | 2   | 24              |
| 12 | Phillip, Tarik                             |   | 5-9    | 1-3              | 1-3            | 0   | 4             | 4   | 2            | 12 | 1   | - 1 | 0   | - 1 | 30              |
| 15 | West, Lamont                               |   | 1-2    | 1-2              | 0-0            | 0   | 2             | 2   | 1            | 3  | 0   | 0   | 0   | 0   | 9               |
| 25 | Bender, Maciej                             |   | 1-2    | 0-0              | 0-0            | 0   | 0             | 0   | 0            | 2  | 0   | 0   | 0   | 0   | 3               |
| 45 | Macon, Elijah                              |   | 0-0    | 0-0              | 0-0            | 0   | 0             | 0   | 1            | 0  | 0   | - 1 | 2   | - 1 | 11              |
| 50 | Konate, Sagaba                             |   | 1-2    | 0-0              | 1-2            | 0   | - 1           | - 1 | 4            | 3  | 0   | 2   | - 1 | 0   | 14              |
|    | Team                                       |   |        |                  |                | 0   | - 1           | - 1 |              |    |     |     |     |     |                 |
|    | Totals                                     |   | 24-52  | 4-18             | 22-32          | 10  | 19            | 29  | 21           | 74 | 6   | 15  | 3   | 8   | 200             |
|    | FG % 1st Half: 14-29                       |   |        | )-23 43.         |                |     | 24-52         |     | 6.2%         |    |     |     |     |     | Deadball        |
| 2  | 3FG % 1st Half: 4-13<br>FT % 1st Half: 7-9 |   |        | 0.5<br>5-23 65.5 | 0% Ga<br>2% Ga |     | 4-18<br>22-32 |     | 2.2%<br>8.8% |    |     |     |     |     | Rebounds<br>6,1 |

| 16) | las /2 * /-10, 1-4  |         |            |                                |        |     |                        |     |                      |    |     |    |     |     |                           |
|-----|---|---------|------------|--------------------------------|--------|-----|------------------------|-----|----------------------|----|-----|----|-----|-----|---------------------------|
|     |   |         | Total      | 3-Ptr                          |        | Re  | boun                   | ds  |                      |    |     |    |     |     |                           |
| 22  | Player  |         | FG-FGA     | FG-FGA                         | FT-FTA | Off | Def                    | Tot | PF                   | TP | Α   | TO | Blk | Stl | Min                       |
| 31  | Allen, Jarrett  | f       | 6-7        | 0-0                            | 7-8    | 2   | 5                      | 7   | 3                    | 19 | - 1 | 1  | 2   | 0   | 36                        |
| 32  | Cleare, Shaquille   | f       | 6-9        | 0-0                            | 0-0    | 2   | 2                      | 4   | 0                    | 12 | - 1 | 2  | - 1 | - 1 | 33                        |
| 03  | Young, Jacob  | g       | 2-6        | 2-4                            | 2-2    | 0   | 2                      | 2   | 4                    | 8  | 0   | 2  | 0   | 0   | 22                        |
| 10  | Davis Jr., Eric   | 9       | 1-4        | 1-4                            | 2-2    | 0   | - 1                    | - 1 | 4                    | 5  | 4   | 5  | 0   | 0   | 35                        |
| 12  | Roach Jr., Kerwin   | 9       | 3-8        | 1-4                            | 4-7    | 0   | 6                      | 6   | 4                    | 11 | 5   | 4  | 0   | - 1 | 38                        |
| 01  | Jones, Andrew   |         | 5-13       | 4-9                            | 3-4    | 0   | 3                      | 3   | 5                    | 17 | - 1 | 3  | 0   | 2   | 28                        |
| 04  | Banks, James  |         | 0-0        | 0-0                            | 0-0    | - 1 | - 1                    | 2   | 3                    | 0  | 0   | 2  | - 1 | 0   | 5                         |
| 14  | Isom, Mareik  |         | 0-1        | 0-1                            | 0-0    | 0   | 0                      | 0   | 0                    | 0  | 0   | 0  | 0   | 0   | 3                         |
|     | Team  |         |            |                                |        | - 1 | 2                      | 3   |                      |    |     |    |     |     |                           |
|     | Totals  |         | 23-48      | 8-22                           | 18-23  | 6   | 22                     | 28  | 23                   | 72 | 12  | 19 | 4   | 4   | 200                       |
| 3   | FG % 1st Half: 10-22<br>FG % 1st Half: 4-13<br>FT % 1st Half: 10-12 | 30.8% 2 | nd half: 4 | 3-26 50.<br>1-9 44.<br>-11 72. | 4% Gar | me: | 23-48<br>8-22<br>18-23 | 3   | 7.9%<br>6.4%<br>8.3% |    |     |    |     |     | Deadball<br>Rebounds<br>4 |

| Score by periods | 1st | 2nd | Total |
|------------------|-----|-----|-------|
| West Virginia    | 39  | 35  | 74    |
| Texas            | 34  | 38  | 72    |

Teyvon Myers scored a career-high 16 points and Jevon Carter added 17 to lead 10th-ranked West Virginia to a 74-72 victory at the Erwin Center in Austin. Texas.

Texas, with leading scorer Tevin Mack, had a six-point lead with 10:40 remaining in the game when Andrew Jones made one of his four 3-point baskets.

Two Myers free throws, and a Tarik Phillip traditional three-point play sliced the Texas lead to one in a matter 35 seconds. Another Phillip basket after he stole the ball from Kerwin Roach Jr. gave West Virginia a 54-53 lead.

Another Jones 3 tied the game at 60 with 6:55 to go but that's when Carter took over. A Carter free throw and then a steal in the open court led to a short jumper and a three-point lead.

Two more Carter free throws, coming after a terrific Sagaba Konate block on Shaquille Cleare's turnaround jumper put West Virginia up by five, 65-60, with 3:52 left.

Another Carter jumper with 2:28 remaining answered Allen's jumper to make it 68-65. Carter scored again with 1:42 left after two Roach Jr. free throws.

A key play came with 43 seconds left when Nathan Adrian, battling a virus, managed to grab Phillip's missed 3 and was fouled by Allen. Adrian hit both free throws to put West Virginia ahead by four.

Two Carter free throws with 22 seconds left gave West Virginia enough room to hold on for a two-point road win.

After trailing for most of the first half, WVU used a 22-13 run over the remaining 7:09 of the half to take a five-point lead at halftime.

Phillip contributed 14, giving West Virginia 30 points from its two guards coming off the bench.

That made up for Daxter Miles Jr.'s struggles from the floor. The junior missed all six of his 3-point field goal tries and finished with

Adrian finished with eight points and six rebounds, but spent a good portion of the first half on the bench with foul trouble Allen led everyone with 19 points on six of seven shooting. Jones

finished with 17 before fouling out with 3:23 remaining. Texas (7-10, 1-4) made eight 3s and shot 47.9 percent from the

floor. The Longhorns committed 19 turnovers, but West Virginia was only able to score 21 points off those turnovers.

The Mountaineers were a frigid four of 18 from 3 against primarily a zone defense.

West Virginia won for the second time in five tries in Austin. The first victory came in 2013, an overtime victory in WVU's first season in the Big 12.

#### **Game #18**

Oklahoma 89, No. 7/8 West Virginia 87 OT Jan. 18, 2017 • WVU Coliseum Morgantown, W.Va.

Oklahoma 89 • 8-9/2-4

|    |                            |   | Total       | 3-Ptr    |        | Re  | boun | ds    |     |       |     |     |       |     |               |
|----|----------------------------|---|-------------|----------|--------|-----|------|-------|-----|-------|-----|-----|-------|-----|---------------|
| 22 | Player                     |   | FG-FGA      | FG-FGA   | FT-FTA | Off | Def  | Tot   | PF  | TP    | A   | TO  | Blk   | Stl | Mi            |
| 12 | Lattin, Khadeem            | f | 4-5         | 0-0      | 0-0    | 2   | 2    | 4     | 5   | 8     | 0   | 0   | 4     | 0   | 2             |
| 21 | Buford, Dante              | f | 1-2         | 0-1      | 1-2    | 0   | - 1  | - 1   | 2   | 3     | 0   | - 1 | 0     | 0   |               |
| 01 | Odomes, Rashard            | g | 4-10        | 0-0      | 5-5    | 2   | 2    | 4     | - 1 | 13    | 2   | 0   | - 1   | 0   | 3             |
| 10 | Woodard, Jordan            | g | 8-17        | 1-5      | 3-5    | 1   | 3    | 4     | 2   | 20    | 5   | 5   | 0     | 4   | 3             |
| 20 | McGusty, Kameron           | g | 7-16        | 3-6      | 0-0    | 0   | 5    | 5     | 3   | 17    | 1   | - 1 | 0     | 0   | 3             |
| 00 | Strong-Moore, Darrion      |   | 0-2         | 0-2      | 0-0    | 0   | - 1  | - 1   | 0   | 0     | 0   | - 1 | 0     | 0   |               |
| 03 | James, Christian           |   | 1-4         | 0-2      | 0-0    | 0   | 3    | 3     | 2   | 2     | 2   | - 1 | 0     | 0   | - 1           |
| 04 | McNeace, Jamuni            |   | 6-6         | 0-0      | 2-4    | 3   | 2    | 5     | 3   | 14    | 0   | 0   | 0     | -1  | - 19          |
| 05 | Freeman, Matt              |   | 0-0         | 0-0      | 0-0    | 0   | 1    | - 1   | - 1 | 0     | 0   | 0   | 0     | 1   |               |
| 11 | Doolittle, Kristian        |   | 4-9         | 0-0      | 4-5    | 3   | 4    | 7     | 4   | 12    | 1   | 3   | 0     | -1  | 3:            |
| _  | Team                       |   |             |          |        | 3   | 3    | 6     |     |       |     |     |       |     |               |
|    | Totals                     |   | 35-71       | 4-16     | 15-21  | 14  | 27   | 41    | 23  | 89    | 11  | 12  | 5     | 7   | 22            |
|    | FG % 1st Half: 16-33 48.5% |   |             | 1-31 45. |        | 5-7 |      | 71.49 |     | Game: | 35- |     | 49.39 |     | Deadt         |
|    | 3FG % 1st Half: 2-7 28.6%  |   |             | 2-8 25.  |        | 0-1 |      | 0.09  |     | Game: |     |     | 25.09 |     | tebour<br>2.1 |
|    | FT % 1st Half: 3-4 75.0%   |   | id half: 10 | )-15 66. | 7% OT: | 2-2 |      | 00.09 |     | Game: | 15- |     | 71.49 |     |               |

|    |                     | Total  | 3-Ptr  |        | Re  | boun | ds  |    |    |    |     |     |     |    |
|----|---------------------|--------|--------|--------|-----|------|-----|----|----|----|-----|-----|-----|----|
| 22 | Player              | FG-FGA | FG-FGA | FT-FTA | Off | Def  | Tot | PF | TP | A  | TO  | Blk | Stl | M  |
| 11 | Adrian, Nathan f    | 5-10   | 3-6    | 1-2    | 3   | 4    | 7   | -1 | 14 | 2  | 3   | 2   | 0   | 3  |
| 20 | Watkins, Brandon f  | 2-6    | 0-0    | 1-2    | 2   | 4    | 6   | 1  | 5  | 2  | 0   | - 1 | 0   | 2  |
| 23 | Ahmad, Esa f        | 3-6    | 0-1    | 0-2    | 1   | - 1  | 2   | 3  | 6  | 3  | 3   | - 1 | 0   | 2  |
| 02 | Carter, Jevon g     | 9-18   | 2-9    | 3-5    | 3   | 8    | 11  | 4  | 23 | 6  | 4   | 0   | 2   | 3  |
| 04 | Miles Jr., Daxter g | 2-4    | 1-3    | 3-4    | -1  | - 1  | 2   | 2  | 8  | 2  | - 1 | 0   | - 1 | 2  |
| 00 | Myers, Teyvon       | 2-5    | 0-0    | 1-2    | 1   | 0    | - 1 | 1  | 5  | 2  | 0   | 0   | 0   | 1  |
| 12 | Phillip, Tarik      | 2-8    | 1-3    | 4-6    | 3   | 4    | 7   | -1 | 9  | 0  | 2   | - 1 | - 1 | 2  |
| 15 | West, Lamont        | 0-3    | 0-2    | 2-2    | 1   | - 1  | 2   | 3  | 2  | 0  | 0   | - 1 | - 1 | 1  |
| 25 | Bender, Maciej      | 1-3    | 0-1    | 0-0    | 0   | 0    | 0   | 0  | 2  | 0  | 0   | - 1 | - 1 |    |
| 45 | Macon, Elijah       | 5-7    | 0-0    | 3-4    | 2   | 2    | 4   | 2  | 13 | 0  | 0   | - 1 | 0   | 1  |
| 50 | Konate, Sagaba      | 0-1    | 0-0    | 0-0    | 0   | 0    | 0   | 3  | 0  | 0  | 0   | - 1 | 0   |    |
|    | Team                |        |        |        | 1   | - 1  | 2   |    |    |    |     |     |     |    |
|    | Totals              | 31-71  | 7-25   | 18-29  | 18  | 26   | 44  | 21 | 87 | 17 | 13  | 9   | 6   | 22 |

FG % 1st Half: 12-37 32.4% 2nd half: 16-27 59.3% OT: 3-7 42.9% Game: 31-71 43.7% 3FG % ist Half: 5-18 27.8% 2nd half: 2-5 40.0% OT: 0-2 0.0% Game: 7-25 28.0% CFT % 1st Half: 5-5 10.0% 2nd half: 0-15 60.0% OT: 4-9 44.4% Game: 18-29 62.1%

| Score by periods | 1st | 2nd | OT | Total |
|------------------|-----|-----|----|-------|
| Oklahoma         | 37  | 40  | 12 | 89    |
| West Virginia    | 34  | 43  | 10 | 87    |

#### Recap

Jordan Woodard's driving layup with 2.5 seconds left in overtime gave Oklahoma an 89-87 come-from-behind victory over seventh-ranked West Virginia at the WVU Coliseum.

Woodard, who led the Sooners with 20 points, missed a free throw with three seconds left that could have won it in regulation. But he sure made up for it in overtime.

With nine minutes remaining it looked like WVU was well on its way to a double-digit victory when Jevon Carter's driving layup gave it a

But then Oklahoma scored nine straight before Carter's basket ended the dry spell with seven minutes to go. A Woodard traditional three-point play a minute later got the OU deficit to three, and eventually Rashard Odomes tied it at 69 with 4:25 left.

But West Virginia rebuilt it to four twice, 73-69 and 75-71, before Woodard took over the game by going right at and then past the Mountaineer defense. His driving basket with 2:10 to go pulled the Sooners to within two, and he tied it with 45 seconds remaining on another dribble-drive to the hoop.

Carter answered at the other end with 21 seconds left to give WVLI a 77-75 lead, but once more, Oklahoma got the ball into Woodard's hands and he got close enough to the rim to get his short baseline jumper to go down. He was fouled by Esa Ahmad while doing so.

Woodard's free throw to win the game bounced off the rim and Adrian's desperation heave sailed out of bounds at the end regulation after Huggins had called timeout to draw up a play in case Woodard made his foul shot.

In overtime, West Virginia got the lead to four, 85-81, but couldn't hold onto it at the free throw line and also couldn't stop Woodard whenever had the hall

West Virginia simply couldn't convert free throws at crunch time, missing five of seven at one point and finished the overtime period just four out of nine. Overall, West Virginia missed 11 out of 29 for 62.1 percent.

With 2:02 left, Daxter Miles Jr. missed one of two; with 1:14 on the clock and West Virginia leading 86-85, Ahmad missed both attempts and then trailing 87-86. Carter rimmed out the first of two. His second one tied the game eight seconds left, but Woodard easily got to the basket to score the game's deciding bucket.

Oklahoma had little difficulty handling West Virginia's pressure, OU turning the ball over just 12 times - one less than WVU's 13.

#### Notebook

The loss spoiled an outstanding offensive night for Carter, who led West Virginia with a season-high 23 points. Adrian contributed 14 and Elijah Macon came off the bench to score a season-high 13.









## Kansas State 79, No. 7/8 West Virginia 75

Jan. 21, 2017 ● Bramlage Coliseum Manhattan. Kansas

West Virginia 75 • 15-4 (4-3)

|    |  |    | Total     | 3-Ptr                |        | Re  | boun          | ds  |              |    |     |     |     |     |                             |
|----|--|----|-----------|----------------------|--------|-----|---------------|-----|--------------|----|-----|-----|-----|-----|-----------------------------|
| 20 | Player   |    | FG-FGA    | FG-FGA               | FT-FTA | Off | Def           | Tot | PF           | TP | Α   | TO  | Blk | Stl | Min                         |
| 11 | Adrian, Nathan   | f  | 3-6       | 1-4                  | 2-2    | 1   | 4             | 5   | 4            | 9  | 3   | 4   | 0   | 2   | 29                          |
| 20 | Watkins, Brandon   | f  | 0-2       | 0-0                  | 0-0    | 0   | 0             | 0   | 5            | 0  | 0   | 2   | 0   | 0   | 11                          |
| 23 | Ahmad, Esa   | f  | 1-6       | 0-0                  | 1-1    | -1  | - 1           | 2   | 3            | 3  | 2   | 2   | - 1 | 0   | 21                          |
| 02 | Carter, Jevon  | g  | 3-12      | 2-7                  | 6-8    | 2   | 8             | 10  | 4            | 14 | - 1 | 2   | 0   | 5   | 35                          |
| 04 | Miles Jr., Daxter  | g  | 4-8       | 1-4                  | 2-2    | 3   | 3             | 6   | 1            | 11 | 2   | - 1 | 0   | 0   | 30                          |
| 00 | Myers, Teyvon  |    | 1-2       | 0-0                  | 2-2    | 0   | - 1           | 1   | 0            | 4  | - 1 | 4   | 0   | 0   | 9                           |
| 03 | Bolden, James  |    | 0-0       | 0-0                  | 0-0    | 0   | 0             | 0   | 1            | 0  | 0   | 0   | 0   | 0   | 1                           |
| 12 | Phillip, Tarik   |    | 7-11      | 3-4                  | 3-4    | 2   | - 1           | 3   | 3            | 20 | 1   | 2   | 0   | 0   | 24                          |
| 15 | West, Lamont   |    | 2-3       | 1-2                  | 3-3    | -1  | 0             | 1   | 0            | 8  | 1   | 0   | 0   | 0   | 12                          |
| 45 | Macon, Elijah  |    | 0-1       | 0-0                  | 2-2    | 2   | - 1           | 3   | 5            | 2  | 0   | 2   | - 1 | 0   | 9                           |
| 50 | Konate, Sagaba   |    | 2-4       | 0-0                  | 0-0    | -1  | 3             | 4   | 4            | 4  | 0   | 4   | 0   | 0   | 19                          |
|    | Team   |    |           |                      |        | 1   | - 1           | 2   |              |    |     |     |     |     |                             |
|    | Totals   |    | 23-55     | 8-21                 | 21-24  | 14  | 23            | 37  | 30           | 75 | 11  | 23  | 2   | 7   | 200                         |
| 3  | FG % 1st Half: 12-26 46.2%<br>FG % 1st Half: 5-10 50.0%<br>FT % 1st Half: 9-10 90.0% | 2r | d half: 3 | -29 37.1<br>-11 27.1 | 3% Gar | me: | 23-55<br>8-21 | 3   | 1.8%<br>8.1% |    |     |     |     |     | Deadball<br>tebounds<br>1.2 |

#### Kansas State 79 • 15-4 (4-3)

|    |  |         | Total      | 3-Ptr                              |        | Re  | boun                   | ds . |                      |    |     |     |     |     |                            |
|----|--|---------|------------|------------------------------------|--------|-----|------------------------|------|----------------------|----|-----|-----|-----|-----|----------------------------|
| 20 | Player   |         | FG-FGA     | FG-FGA                             | FT-FTA | Off | Def                    | Tot  | PF                   | TP | A   | TO  | Blk | StI | Min                        |
| 04 | Johnson, D.J.  | f       | 5-7        | 0-0                                | 4-10   | 4   | 4                      | 8    | 4                    | 14 | - 1 | 0   | 0   | 2   | 31                         |
| 32 | Wade, Dean   | f       | 5-10       | 2-5                                | 1-1    | 2   | 3                      | 5    | 0                    | 13 | 3   | 0   | 0   | 2   | 36                         |
| 03 | Stokes, Kamau  | g       | 4-12       | 1-4                                | 6-8    | 0   | 2                      | 2    | 3                    | 15 | 3   | 3   | 0   | 3   | 36                         |
| 05 | Brown, Barry   | g       | 5-10       | 2-3                                | 3-4    | 0   | 2                      | 2    | 3                    | 15 | 2   | - 1 | 0   | 2   | 29                         |
| 25 | Iwundu, Wesley   | g       | 6-11       | 0-2                                | 1-4    | 2   | 7                      | 9    | 3                    | 13 | 3   | 5   | 0   | 0   | 36                         |
| 01 | Ervin II, Carlbe   |         | 2-4        | 1-2                                | 2-2    | 3   | 0                      | 3    | 1                    | 7  | - 1 | - 1 | 0   | 0   | 14                         |
| 10 | Maurice, Isaiah  |         | 1-1        | 0-0                                | 0-0    | -1  | 0                      | 1    | 3                    | 2  | 0   | 1   | 0   | 0   | 7                          |
| 20 | Sneed, Xavier  |         | 0-1        | 0-1                                | 0-2    | 0   | 0                      | 0    | 2                    | 0  | - 1 | 2   | - 1 | 3   | 11                         |
|    | Team   |         |            |                                    |        | 0   | - 1                    | 1    |                      |    |     | 3   |     |     |                            |
|    | Totals   |         | 28-56      | 6-17                               | 17-31  | 12  | 19                     | 31   | 19                   | 79 | 14  | 16  | 1   | 12  | 200                        |
| 31 | FG % 1st Half: 14-30<br>FG % 1st Half: 3-11<br>FT % 1st Half: 5-12 | 27.3% 2 | nd half: 3 | I-26 53.I<br>I-6 50.I<br>I-19 63.I | 0% Ga  | me: | 28-56<br>6-17<br>17-31 | 3    | 0.0%<br>5.3%<br>4.8% |    |     |     |     |     | Deadball<br>ebounds<br>5,1 |

Officials: Gerry Pollard, Kelly Self, Chance Moore

| Score by periods | 1st | 2nd | Total |           | ln       | Off      | 2nd      | Е   |
|------------------|-----|-----|-------|-----------|----------|----------|----------|-----|
| West Virginia    | 38  | 37  | 75    | Points    | Paint    | T/O      | Chance   | Bre |
| Kansas State     | 36  | 43  | 79    | WVU<br>KS | 28<br>40 | 15<br>25 | 15<br>16 | 15  |

Last FG - WVU 2nd-00:08, KS 2nd-00:23. Largest lead - WVU by 12 1st-05:34, KS by 11 2nd-09:47.

#### Recap

All five Kansas State starters scored double figures and the Wildcats overcame a 12-point first half deficit to defeat seventh-ranked West Virginia 79-75 at Bramlage Coliseum in Manhattan, Kansas.

Sophomore point guard Jamau Stokes matched Barry Brown for team scoring honors with 15 points.

D.J. Johnson added 14 while Wesley Iwandu and Dean Wade contributed 13 apiece.

West Virginia, now 15·4, 4·3, was unable to hold on to a doubledigit lead for the second straight game; WVU led Oklahoma by 15 points in the second half before falling, 89·87, in overtime.

"We haven't had that edge and we need to get that edge back," West Virginia coach Bob Huggins said.

The defense once again struggled to get stops in the second half and West Virginia also turned the ball over a season-high 23 times.

Three different players had four turnovers and six had at least two bobbles.

After missing its first six shots of the game, West Virginia made seven of its next nine and eventually took a 12-point lead, which it enjoyed on three different occasions in the first half, before K-State scored 10 straight over the remaining 1:13 to reduce the Mountaineers' lead to two at halftime, 38:36.

The Wildcats took control of the game midway through the second half when they led by 11. But West Virginia responded by scoring 12 of the next 13 points over a three-minute span to retake the lead on Tarik Phillip's traditional three-point play with 5:07 left.

The two teams exchanged points before layups by Wesley Iwundu, Jamau Stokes and Iwandu put the Wildcats ahead, 73-68, with 2:18 to go.

Brown managed to take the ball away from Jevon Carter and was fouled by Carter, which led to a free throw to give K-State a six-point margin with 1:49 remaining.

Nathan Adrian's 3 seven seconds later cut it to three, 74-71, but two Brown free throws and a layup gave Kansas State enough room to collect its 15th victory of the year.

Kansas State shot a sizzling 54 percent in the second half, had a 25-15 advantage in points off turnovers and outscored the Mountaineers, 40-28, in the paint.

Phillip came off the bench to lead West Virginia with 20 points.

West Virginia shot 41.8 percent for the game, but converted just 44 percent of its field goal attempts inside the 3-point line.

## Noteboo

 West Virginia had its five-game winning streak against the Wildcats snapped, induding its two-game winning streak at Bramlage Coliseum.

## **Game #20**

No. 18/18 West Virginia 85, No. 2/1 Kansas 69

Jan. 24, 2017 • WVU Coliseum

Morgantown, W.Va.

Kansas 69 • 18-2/7-1

|      |  |          | Total      | 3-Ptr                          |        | Re  | boun                   | ds . |                      |    |    |     |     |     |                           |
|------|--|----------|------------|--------------------------------|--------|-----|------------------------|------|----------------------|----|----|-----|-----|-----|---------------------------|
| 22   | Player   |          | FG-FGA     | FG-FGA                         | FT-FTA | Off | Def                    | Tot  | PF                   | TP | Α  | TO  | Blk | Sti | Min                       |
| 33   | Lucas, Landen  | С        | 1-2        | 0-0                            | 0-2    | 5   | 5                      | 10   | 4                    | 2  | 0  | - 1 | 0   | 0   | 24                        |
| 00   | Mason III, Frank   | g        | 6-16       | 3-7                            | 0-0    | 2   | 2                      | 4    | 3                    | 15 | 2  | 3   | 0   | 2   | 39                        |
| 04   | Graham, Devonte'   | g        | 6-10       | 3-7                            | 2-3    | 0   | 3                      | 3    | 2                    | 17 | 3  | 4   | 0   | 0   | 34                        |
| 10   | Mykhailiuk, Svi  | g        | 2-9        | 2-8                            | 0-0    | 1   | 3                      | 4    | 2                    | 6  | 7  | - 1 | 0   | 0   | 34                        |
| - 11 | Jackson, Josh  | g        | 7-12       | 4-4                            | 4-8    | - 1 | 3                      | 4    | 5                    | 22 | 4  | 3   | 0   | 0   | 34                        |
| 02   | Vick, Lagerald   |          | 2-5        | 1-3                            | 0-0    | 0   | - 1                    | 1    | 1                    | 5  | 0  | 0   | 0   | - 1 | 15                        |
| 15   | Bragg Jr., Carlton   |          | 1-4        | 0-0                            | 0-0    | 0   | - 1                    | - 1  | 4                    | 2  | 0  | - 1 | - 1 | 0   | 11                        |
| 22   | Coleby, Dwight   |          | 0-0        | 0-0                            | 0-0    | 0   | 0                      | 0    | 0                    | 0  | 0  | 0   | 0   | 0   | 1                         |
| 44   | Lightfoot, Mitch   |          | 0-1        | 0-0                            | 0-2    | 1   | 0                      | 1    | 1                    | 0  | 0  | 0   | 1   | 0   | 8                         |
|      | Team   |          |            |                                |        | 3   | - 1                    | 4    |                      |    |    |     |     |     |                           |
|      | Totals   |          | 25-59      | 13-29                          | 6-15   | 13  | 19                     | 32   | 22                   | 69 | 16 | 13  | 2   | 3   | 200                       |
| 5    | FG % 1st Half: 13-31<br>8FG % 1st Half: 7-16<br>FT % 1st Half: 2-4 | 43.8% 21 | nd half: 6 | 2-28 42.<br>-13 46.<br>-11 36. | 2% Gar | me: | 25-59<br>13-29<br>6-15 | 4    | 2.4%<br>4.8%<br>0.0% |    |    |     |     |     | Deadball<br>tebounds<br>4 |

#### West Virginia 85 • 16-4/5-3

|    |   |    | Total     | 3-Ptr                              |        | Re  | boun                   | ds . |                      |    |     |     |     |     |                           |
|----|---|----|-----------|------------------------------------|--------|-----|------------------------|------|----------------------|----|-----|-----|-----|-----|---------------------------|
| 22 | Player  |    | FG-FGA    | FG-FGA                             | FT-FTA | Off | Def                    | Tot  | PF                   | TP | A   | TO  | Blk | Sti | Min                       |
| 11 | Adrian, Nathan  | f  | 4-6       | 3-3                                | 0-0    | 2   | 3                      | 5    | 2                    | 11 | 2   | 2   | - 1 | 1   | 29                        |
| 23 | Ahmad, Esa  | f  | 10-17     | 0-1                                | 7-9    | 2   | 3                      | 5    | 1                    | 27 | 2   | 0   | 0   | - 1 | 32                        |
| 45 | Macon, Elijah   | f  | 2-2       | 0-0                                | 3-4    | 2   | 3                      | 5    | 4                    | 7  | - 1 | 2   | - 1 | 0   | 11                        |
| 02 | Carter, Jevon   | g  | 3-8       | 3-7                                | 0-0    | 2   | 6                      | 8    | 3                    | 9  | 9   | - 1 | 0   | 2   | 34                        |
| 04 | Miles Jr., Daxter   | g  | 3-7       | 1-4                                | 3-4    | 0   | 2                      | 2    | 0                    | 10 | 3   | 0   | 0   | - 1 | 25                        |
| 00 | Myers, Teyvon   |    | 0-2       | 0-0                                | 0-0    | 0   | - 1                    | 1    | 0                    | 0  | - 1 | - 1 | 0   | 0   | 4                         |
| 12 | Phillip, Tarik  |    | 3-6       | 0-1                                | 4-4    | - 1 | 3                      | 4    | 3                    | 10 | 4   | 0   | 0   | 3   | 24                        |
| 15 | West, Lamont  |    | 1-4       | 1-4                                | 0-0    | 0   | - 1                    | 1    | 1                    | 3  | 0   | 0   | 0   | - 1 | 9                         |
| 20 | Watkins, Brandon  |    | 0-3       | 0-0                                | 0-0    | 2   | - 1                    | 3    | 1                    | 0  | 0   | - 1 | 0   | 0   | 10                        |
| 25 | Bender, Maciej  |    | 0-0       | 0-0                                | 0-0    | 0   | 0                      | 0    | 1                    | 0  | 0   | 0   | 0   | 0   | 2                         |
| 50 | Konate, Sagaba  |    | 3-5       | 0-0                                | 2-2    | 2   | 2                      | 4    | 2                    | 8  | 0   | - 1 | 2   | 0   | 20                        |
|    | Team  |    |           |                                    |        | 0   | - 1                    | - 1  |                      |    |     |     |     |     |                           |
| _  | Totals  |    | 29-60     | 8-20                               | 19-23  | 13  | 26                     | 39   | 18                   | 85 | 22  | 8   | 4   | 9   | 200                       |
| 3  | FG % 1st Half: 13-30 43.3%<br>FG % 1st Half: 4-10 40.0%<br>FT % 1st Half: 8-9 88.9% | 2r | d half: 4 | 5-30 53.:<br>-10 40.:<br>1-14 78.: | 0% Gar | me: | 29-60<br>8-20<br>19-23 | 4    | 8.3%<br>0.0%<br>2.6% |    |     |     |     |     | Deadball<br>Rebound:<br>3 |

Officials: John Higgins, Michael Stephens, Kipp Kissinger Technical fouls: Kansas-None. West Virginia-None.

Attendance: 13694

Jackson (KU) fouled out with 1:09 remaining in the game

| Score by periods  | 1st              | 2nd | Total |           | In       | Off | 2nd                        |
|---|------------------|-----|-------|-----------|----------|-----|----------------------------|
| Kansas  | 35               | 34  | 69    | Points    | Paint    | T/O | Chance                     |
| West Virginia   | 38               | 47  | 85    | KU<br>W/U | 20<br>34 | 19  | 15<br>13                   |
| Last FG - KU 2nd-00:16, WVU<br>Largest lead - KU by 6 1st-05:4<br>KU led for 09:54. WVU led for 2 | 19, WVU by 19 2s |     |       |           |          |     | - 3 times.<br>ged - 6 time |

#### Recap

Esa Ahmad started the night off with an emphatic baseline tomahawk dunk and then continued to throw down dunks in leading the 18th-ranked Mountaineers to a resounding 85-69 victory over Kansas, ranked No. 1 in the Coaches' poll and No. 2 in the .AP poll.

From the outset, Ahmad and his teammates brought the crowd to their feet, particularly the final nine minutes of the game after Kansas briefly retook the lead, 59-58, on a Svi Mykhailiuk 3.

Ahmad came right back with that little curl play around the basket that was so successful all night, scoring once again against Jackson.

Following Ahmad's basket to put West Virginia back ahead, 60-59, Macon contributed one of two from the free throw line and then another freshman, West Virginia's Lamont West, banged in a big 3 from the corner to make it a five-point game with 7:56 remaining.

A Josh Jackson flying tomahawk reduced the lead to three, 64-61, with 7:11 to go before Ahmad answered once more with a pair of free throws.

Two more Macon free throws extended West Virginia's lead to seven, 68-61, and yet another Ahmad close one pushed the lead to pine.

A Landen Lucus dunk - his only two points of the game - stopped the West Virginia spurt momentarily.

But Daxter Miles Jr., with the shot dock winding down to three, got a nifty shot from the baseline to go down, freshman Sagaba Konate followed with a thunderous dunk in transition and then Miles hit the dagger from the corner with 1:57 left.

That put WVU ahead by 12, and everyone in the building could sense the Kansas players waiving the white flag. Free throws by Tarik Phillip and Miles preceded a Jevon Carter 3 with 28 seconds remaining to give West Virginia its biggest lead of the game at 19, 85-66.

Nathan Adrian contributed 11 points, five rebounds, two assists, a block and a steal in 29 minutes of action, while Miles Jr. and Phillip added 10 each

Devonte' Graham, who burned West Virginia for 27 points in the 2016 Big 12 Championship game, scored 17 on six of 10 shooting.

Frank Mason III, averaging 20.1 points per game heading into the game, scored 15 but managed just six of 16 shooting.

Overall, Kansas shot 42.4 percent from the floor and just 40 percent from the free throw line (6 of 15).

## Notebook

- WVU became the first team since Indiana in 2011-12 to beat No. 1 and No. 2 in the same season.
- WVU is the fourth team in AP history to beat an AP No. 1 and AP No. 2 by least 15 points each in a single season.
- It is also the first time Kansas has lost four consecutive games in the same arena since it joined the Big 12 in 1996.

# **Game #21**

No. 18/18 West Virginia 81, Texas A&M 77

Jan. 28, 2017 • WVU Coliseum

Morgantown, W.Va. ● SEC/Big 12 Challenge

#### Texas A&M 77 • 11-9/3-5

|    |  |    | Total      | 3-Ptr                        |        | Re  | boun                    | ds  |                      |    |     |     |     |     |                      |
|----|--|----|------------|------------------------------|--------|-----|-------------------------|-----|----------------------|----|-----|-----|-----|-----|----------------------|
| 22 | Player   |    | FG-FGA     | FG-FGA                       | FT-FTA | Off | Def                     | Tot | PF                   | TP | A   | TO  | Blk | Stl | Mir                  |
| 44 | Williams, Robert   | f  | 3-12       | 0-1                          | 2-3    | 4   | 6                       | 10  | 2                    | 8  | 2   | 0   | 2   | 0   | 32                   |
| 10 | Trocha-Morelos, Tonn   | С  | 1-7        | 1-4                          | 0-0    | - 1 | 4                       | 5   | 5                    | 3  | - 1 | - 1 | - 1 | 2   | 19                   |
| 34 | Davis, Tyler   | С  | 7-10       | 0-0                          | 5-6    | 9   | 9                       | 18  | 3                    | 19 | - 1 | 6   | 4   | 2   | 36                   |
| 03 | Gilder, Admon  | g  | 7-16       | 4-9                          | 6-8    | 0   | 2                       | 2   | 4                    | 24 | 6   | 6   | 0   | 2   | 40                   |
| 12 | Collins, Chris   | g  | 0-2        | 0-1                          | 0-1    | 0   | - 1                     | - 1 | 0                    | 0  | 4   | 5   | 0   | 0   | 23                   |
| 00 | Eubanks, Kobie   |    | 0-0        | 0-0                          | 0-0    | 0   | 0                       | 0   | 0                    | 0  | 0   | 0   | 0   | 0   | 0-                   |
| 05 | Hampton, JC  |    | 8-9        | 5-6                          | 0-0    | 0   | - 1                     | - 1 | 3                    | 21 | - 1 | - 1 | 0   | 0   | 27                   |
| 33 | Carlton, Chase   |    | 0-0        | 0-0                          | 0-0    | 0   | - 1                     | - 1 | 3                    | 0  | 0   | 2   | 0   | 0   | 12                   |
| 42 | Miller, Tavario  |    | 1-1        | 0-0                          | 0-0    | - 1 | - 1                     | 2   | 0                    | 2  | 0   | 2   | 0   | 0   | - 11                 |
|    | Team   |    |            |                              |        | 0   | - 1                     | - 1 |                      |    |     |     |     |     |                      |
|    | Totals   |    | 27-57      | 10-21                        | 13-18  | 15  | 26                      | 41  | 20                   | 77 | 15  | 23  | 7   | 6   | 200                  |
| 3  | FG % 1st Half: 12-29 41.4%<br>FG % 1st Half: 3-9 33.3%<br>FT % 1st Half: 2-5 40.0% | 2r | nd half: 7 | 5-28 53<br>-12 58<br>1-13 84 | 3% Gar | ne: | 27-57<br>10-21<br>13-18 | 4   | 7.4%<br>7.6%<br>2.2% |    |     |     |     |     | Deadb<br>tebour<br>1 |

#### West Virginia 81 • 17-4/5-3

|    |                        |         | Total       | 3-Ptr  |        |     | boun  | ds  |      |    |     |     |     |     |      |
|----|------------------------|---------|-------------|--------|--------|-----|-------|-----|------|----|-----|-----|-----|-----|------|
| 22 | Player                 |         | FG-FGA      | FG-FGA | FT-FTA | Off | Def   | Tot | PF   | TP | A   | TO  | Blk | Stl | M    |
| 11 | Adrian, Nathan         | f       | 2-8         | 1-4    | 0-1    | 3   | 3     | 6   | 4    | 5  | 4   | 2   | 0   | 2   | 2    |
| 23 | Ahmad, Esa             | f       | 3-11        | 2-4    | 6-12   | 3   | - 1   | 4   | 2    | 14 | 6   | 3   | 2   | - 1 | 3    |
| 45 | Macon, Elijah          | f       | 2-4         | 0-0    | 0-2    | 0   | 4     | 4   | -1   | 4  | 2   | - 1 | 0   | 0   | 1    |
| 02 | Carter, Jevon          | g       | 6-10        | 4-5    | 3-4    | 2   | 7     | 9   | -1   | 19 | 2   | 2   | 0   | 2   | 3    |
| 04 | Miles Jr., Daxter      | g       | 4-9         | 2-7    | 0-0    | 0   | 0     | 0   | -1   | 10 | 3   | 3   | 0   | 3   | 2    |
| 00 | Myers, Teyvon          |         | 2-4         | 0-0    | 0-0    | 0   | 0     | 0   | 0    | 4  | - 1 | 2   | 0   | - 1 | 1    |
| 03 | Bolden, James          |         | 1-1         | 1-1    | 0-0    | 0   | 0     | 0   | 0    | 3  | 0   | 0   | 0   | 0   |      |
| 12 | Phillip, Tarik         |         | 3-7         | 0-2    | 2-3    | - 1 | 0     | - 1 | -1   | 8  | -1  | 0   | 0   | - 1 | 2    |
| 15 | West, Lamont           |         | 1-4         | 1-3    | 0-0    | - 1 | 0     | - 1 | 0    | 3  | 0   | 0   | 0   | - 1 |      |
| 20 | Watkins, Brandon       |         | 3-4         | 0-0    | 1-1    | 0   | - 1   | - 1 | 0    | 7  | 0   | - 1 | - 1 | 0   | 1    |
| 25 | Bender, Maciej         |         | 0-1         | 0-0    | 0-0    | - 1 | 0     | - 1 | 0    | 0  | 0   | 0   | 0   | 0   |      |
| 50 | Konate, Sagaba         |         | 2-2         | 0-0    | 0-0    | 3   | - 1   | 4   | 3    | 4  | 0   | 0   | - 1 | 0   | 1    |
|    | Team                   |         |             |        |        | 3   | 2     | 5   |      |    |     |     |     |     |      |
|    | Totals                 |         | 29-65       | 11-26  | 12-23  | 17  | 19    | 36  | 13   | 81 | 19  | 14  | 4   | 11  | 20   |
|    | FG % 1st Half: 18-31 5 | 8.1% 2n | nd half: 11 | -34 32 | 494 Ga | me: | 29-65 | 4   | 4.6% |    |     |     |     |     | Dead |
|    |                        |         |             |        |        |     |       |     |      |    |     |     |     |     |      |

3FG % fist Half: 7-11 83.6% 2nd half: 4-15 28.7% Game: 11-26 42.3% FT % fist Half: 2-6 33.3% 2nd half: 10-17 58.8% Game: 12-23 52.2% Officials: Tom O'Neill, Bert Smith, Bert Smith
Technical flouis: Texas A&M-None. West Virginia-None.

Technical fouls: Texas A&M-None. West Virginia-None. Attendance: 12836 Trocha-Morelos (TAM) fouled out with 0:04.4 remaining in the game

Trocks-workeds (TAM) routed out with 0.04.4 remaining in the game

| Score by periods  | 1st             | 2nd     | Total |             | In       | Off      |
|---|-----------------|---------|-------|-------------|----------|----------|
| Texas A&M   | 29              | 48      | 77    | Points      | Paint    | T/O      |
| West Virginia   | 45              | 36      | 81    | TAMU<br>WVU | 20<br>16 | 11<br>25 |
| Last FG - TAMU 2nd-00:14, W                                     | VU 2nd-00:23.   |         |       |             | Sor      | ore tied |
| Largest lead - TAMU by 1 1st-1<br>TAMU led for 01:09, WVU led f | 6:37, WVU by 20 | 0 2nd-1 | 9:32. |             | Les      | d char   |

## Recap

The issues West Virginia had in recent losses against Oklahoma and Kansas State showed up once again against Texas A&M, but the 18th-ranked Mountaineers were able to overcome them to defeat the Aggies, 81-77, in the opening game of the SEC/Big 12 Challenge.

Poor decision making, defensive lapses and an inability to throw the basketball into the ocean from the free throw line in the second half almost caused a 13-point meltdown in the game's remaining 2:36, but Esa Ahmad finally managed to make two free throws with five seconds left and the Mountaineers leading by just two.

There were many moments when the 12,836 who showed to watch this one thought win No. 17 was in the bag:

- \* When the lead was 20 with 19:32 to go in the second half
- \* When Jevon Carter's 3 ended the team's long scoreless drought with 8:04 left to put the Mountaineers back up by 11
- $^{\ast}$  When Carter hit another 3 with 2:36 remaining to make it a 13-point game
- $^{\ast}$  When Ahmad got his free throw to go in with 1:09 left to once again get the lead to double digits
- \* And, finally, when Elijah Macon dunked the ball with 23 seconds left to make it a two-possession game.

But after Macon's breakaway dunk, Hampton's 3 nine seconds later reduced West Virginia's lead to 79-77 with 14 seconds left.

Ahmad was fouled by Tonny Morelos-Trocha with five seconds showing on the clock and he was able to get both free throws to go in - avoiding West Virginia's sixth and seventh misses from the line in the second half.

Overall, the Mountaineers hit 12 of their 23 free throw attempts, but missed seven after the break.

WVU's poor free throw shooting almost canceled out the 23 turnovers it caused · most of those coming in the first half, induding five from sophomore guard Chris Collins.

Gilder led everyone with 24, Davis finished with 19 points and 18 rebounds while Hampton came off the bench to score 21 - 16 of those coming in the second half.

Carter hit two critical second-half 3s for West Virginia and finished with 19. He also grabbed a team-best nine boards.

Ahmad contributed 14 points  $\cdot$  10 of those coming in the first half while Daxter Miles Jr. added 10.

West Virginia (17-4) tried 26 3-point field goal attempts, hitting 11, while Texas A&M finished the afternoon 10 of 21 from behind the arc.

## Notebook

 The win gives West Virginia a 12-1 record outside of Big 12 play, and snaps the Mountaineers' six-game losing streak to SEC teams dating back to a victory over Vanderbilt in Puerto Rico in 2011.









No. 7/12 West Virginia 85, Iowa State 72

Jan. 31, 2017 ● Hilton Coliseum

Ames, Iowa

West Virginia 85 • 18-4, 6-3 (#7)

|    |   |    | Total      | 3-Ptr             |        | Re  | boun           | ds  |              |    |     |     |     |     |                      |
|----|---|----|------------|-------------------|--------|-----|----------------|-----|--------------|----|-----|-----|-----|-----|----------------------|
| 20 | Player  |    | FG-FGA     | FG-FGA            | FT-FTA | Off | Def            | Tot | PF           | TP | Α   | то  | Blk | Stl | Min                  |
| 02 | Carter, Jevon   | ٠  | 2-6        | 0-2               | 0-0    | 0   | 1              | -1  | 3            | 4  | 4   | 3   | 0   | 1   | 36                   |
| 04 | Miles Jr., Daxter                                       | ٠  | 3-10       | 3-6               | 0-0    | 2   | 0              | 2   | 1            | 9  | 3   | - 1 | 0   | 2   | 26                   |
| 11 | Adrian, Nathan  |    | 7-10       | 2-3               | 7-8    | 5   | 6              | 11  | 4            | 23 | 0   | 3   | - 1 | - 1 | 35                   |
| 23 | Ahmad, Esa  |    | 5-10       | 1-2               | 3-3    | 2   | 3              | 5   | 1            | 14 | - 1 | 3   | 0   | - 1 | 29                   |
| 45 | Macon, Elijah   | ٠  | 0-2        | 0-0               | 0-0    | 0   | 1              | -1  | 2            | 0  | 0   | 0   | 0   | 0   | 7                    |
| 00 | Myers, Teyvon   |    | 3-6        | 0-0               | 2-2    | 0   | 2              | 2   | 0            | 8  | 3   | 2   | 0   | - 1 | 16                   |
| 03 | Bolden, James   |    | 3-4        | 2-3               | 0-0    | 0   | 1              | 1   | 0            | 8  | 0   | 1   | 0   | 0   | 5                    |
| 12 | Phillip, Tarik  |    | 4-7        | 2-3               | 5-7    | 0   | 3              | 3   | 3            | 15 | - 1 | - 1 | - 1 | - 1 | 19                   |
| 14 | Harler, Chase   |    | 0-0        | 0-0               | 0-0    | 0   | 0              | 0   | 0            | 0  | 0   | 0   | 0   | 0   | 3                    |
| 15 | West, Lamont  |    | 0-2        | 0-2               | 0-0    | 0   | - 1            | 1   | 1            | 0  | 0   | 0   | 0   | 0   | 9                    |
| 20 | Watkins, Brandon  |    | 0-0        | 0-0               | 0-0    | 0   | 0              | 0   | 0            | 0  | 0   | 0   | 0   | 0   | 2                    |
| 50 | Konate, Sagaba  |    | 2-3        | 0-0               | 0-0    | -1  | 3              | 4   | 1            | 4  | - 1 | 0   | 2   | 0   | 13                   |
|    | Team  |    |            |                   |        | 2   | 3              | 5   |              |    |     | - 1 |     |     |                      |
|    | Totals  |    | 29-60      | 10-21             | 17-20  | 12  | 24             | 36  | 16           | 85 | 13  | 15  | 4   | 7   | 200                  |
| 31 | FG % 1st Half: 18-33 54.5%<br>FG % 1st Half: 6-12 50.0% | 20 | id half: 4 | -27 40.<br>-9 44. | 4% Ga  |     | 29-60<br>10-21 | 4   | 8.3%<br>7.6% |    |     |     |     |     | Deadball<br>Rebounds |

#### Iowa State 72 • 13-8, 5-

|    |   |         | lotal      | 3-Ptr                          |        | Re  | boun                    | ds . |                      |    |     |     |     |     |                             |
|----|---|---------|------------|--------------------------------|--------|-----|-------------------------|------|----------------------|----|-----|-----|-----|-----|-----------------------------|
| 20 | Player  |         | FG-FGA     | FG-FGA                         | FT-FTA | Off | Def                     | Tot  | PF                   | TP | Α   | TO  | Blk | Stl | Min                         |
| 05 | Holden, Merrill   |         | 1-2        | 0-0                            | 2-2    | 0   | - 1                     | - 1  | 2                    | 4  | 0   | - 1 | - 1 | 0   | 15                          |
| 11 | Morris, Monte   |         | 4-14       | 0-2                            | 0-0    | 4   | 3                       | 7    | 2                    | 8  | 2   | - 1 | 0   | 0   | 35                          |
| 15 | Mitrou-Long, Naz  |         | 4-13       | 2-7                            | 0-0    | 1   | 3                       | 4    | 5                    | 10 | 2   | 5   | 0   | - 1 | 33                          |
| 21 | Thomas, Matt  |         | 6-8        | 5-6                            | 2-2    | 1   | 6                       | 7    | 1                    | 19 | - 1 | 0   | 0   | - 1 | 34                          |
| 30 | Burton, Deonte  |         | 4-9        | 0-3                            | 3-5    | 1   | 4                       | 5    | 4                    | 11 | 10  | 5   | - 1 | 3   | 33                          |
| 01 | Weiler-Babb, Nick   |         | 1-2        | 0-1                            | 7-8    | 3   | 3                       | 6    | 3                    | 9  | - 1 | - 1 | 0   | 0   | 27                          |
| 04 | Jackson, Donovan  |         | 3-8        | 3-7                            | 2-2    | 1   | 0                       | - 1  | 3                    | 11 | - 1 | - 1 | 0   | 3   | 19                          |
| 10 | Bowie, Darrell  |         | 0-1        | 0-0                            | 0-0    | 0   | 0                       | 0    | 0                    | 0  | 0   | 0   | 0   | 0   | 1                           |
| 33 | Young, Solomon  |         | 0-1        | 0-0                            | 0-0    | 1   | 0                       | - 1  | 0                    | 0  | 0   | - 1 | 0   | 0   | 3                           |
|    | Team  |         |            |                                |        | 0   | 1                       | -1   |                      |    |     | - 1 |     |     |                             |
|    | Totals  |         | 23-58      | 10-26                          | 16-19  | 12  | 21                      | 33   | 20                   | 72 | 17  | 16  | 2   | 8   | 200                         |
| 3  | FG % 1st Half: 13-23<br>FG % 1st Half: 6-11<br>FT % 1st Half: 8-9 | 54.5% 2 | nd half: 4 | 0-35 28.<br>-15 26.<br>-10 80. | 7% Ga  | me: | 23-58<br>10-26<br>16-19 | 3    | 9.7%<br>8.5%<br>4.2% |    |     |     |     |     | Deadball<br>tebounds<br>2.1 |
|    |   |         |            |                                |        |     |                         |      |                      |    |     |     |     |     |                             |

Officials: Doug Sirmons, Steve Olson, Ray Natili Technical fouls: West Virginia-None. Iowa State-None Attendance: 14384 Fouled Out: ISU #15 Mitrou-Long @ 1:32

VVU 2nd-01:31, ISU 2nd-00:37. d - WVU by 16 2nd-01:31, ISU by 2 1st-17:41. ir 35:15. ISU led for 00:26. Game was tied for 03:44.

## Recap

Nathan Adrian was West Virginia's perfect antidote for "Hilton Magic." The senior scored a career-high 23 points and grabbed 11 rebounds to lead the seventh-ranked Mountaineers to an 85-72 victory over lowa State at Hilton Coliseum.

Adrian made seven of his 10 field goal attempts, including two of three from 3, knocked down seven of eight from the free throw line and his basket right before the first-half buzzer really gave the team a big boost going into the locker room leading by four, 44-40.

In the second half, West Virginia (18-4, 6-3) never trailed as the Mountaineers began taking control of the game at the halfway point.

Adrian grabbed Esa Ahmad's miss and was fouled by Nazareth Mitrou-Long while trying to follow. He made two free throws to put the Mountaineers up six, 56-50, and then his 3-pointer from the corner off a pretty feed from Ahmad got the lead to seven with 10:26 remaining.

Daxter Miles Jr. answered a Morris jumper with a 3 from the corner to expand the lead to nine,  $64\cdot55$ , and a Teyvon Myers steal led to two free throws and an 11-point advantage.

A Sagaba Konate put-back basket and Jevon Carter's driving layup pushed the lead to 15 with 5:42 to go. The widest margin was 16 points with 49 seconds remaining.

West Virginia knocked down its free throws, hitting 17 of 20, including 15 of 17 in the second half.

Tarik Phillip came off the bench to give the Mountaineers a big boost with 15. Ahmad contributed 14 and seldom-used freshman guard Beetle Bolden, who has scored just six points in eight prior Big 12 games, came off the bench and scored eight, including a pair of bankshot 3s. He also made a pretty drive to the basket for two.

Preseason Big 12 player of the year Monte Morris had a tough night with Carter mostly guarding him. Morris made just four of 14 from the floor, missing both 3-point attempts, never got to the free throw line and finished with just eight - eight below his season average.

Matt Thomas led lowa State (13-8, 5-4) with 19, but 13 of those came in the first half. The Cyclones shot just 29 percent from the field in the second half.

The loss was lowa State's second-worst loss of the season. lowa beat the Cyclones by 14 back on December 8.

A crowd of 14,384 watched the game.

## Notebook

- West Virginia won for the second year in a row at lowa State. The Mountaineers are now 2-3 in Ames.
- West Virginia's 13-point win at lowa State was lowa State's first double-figure loss in regulation at home since 2010.

## **Game #23**

Oklahoma State 82, No. 7/12 West Virginia 75

Feb. 4, 2017 • WVU Coliseum Morgantown, W.Va.

#### Oklahoma State 82 • 15-8/4-6

|     |    |  |          | rotai     | 3-Ptr                           |        | Re  | boun                   | as  |                      |    |     |     |     |     |                      |
|-----|----|--|----------|-----------|---------------------------------|--------|-----|------------------------|-----|----------------------|----|-----|-----|-----|-----|----------------------|
| 1 4 | 12 | Player   |          | FG-FGA    | FG-FGA                          | FT-FTA | Off | Def                    | Tot | PF                   | TP | Α   | TO  | Blk | Sti | Min                  |
| 1 2 | 23 | Hammonds, Leyton   | f f      | 0-1       | 0-1                             | 0-0    | 0   | 0                      | 0   | 3                    | 0  | - 1 | 0   | 0   | 0   | 8                    |
| 4   | 41 | Solomon, Mitchell  | f        | 2-5       | 0-0                             | 1-2    | 2   | 4                      | 6   | 2                    | 5  | 4   | - 1 | 0   | 0   | 32                   |
|     | 01 | Evans, Jawun   | g        | 6-7       | 0-0                             | 6-7    | 1   | 3                      | 4   | 3                    | 18 | 5   | 4   | 0   | 2   | 33                   |
| 1   | 13 | Forte, Phil  | g        | 2-6       | 1-4                             | 8-8    | 0   | 5                      | 5   | 0                    | 13 | 0   | 4   | 0   | 0   | 34                   |
| 1   | 30 | Carroll, Jeffrey   | g        | 7-11      | 3-4                             | 3-3    | 0   | - 1                    | - 1 | 2                    | 20 | 0   | - 1 | 0   | 1   | 31                   |
|     | 00 | Averette, Brandon  |          | 1-2       | 1-1                             | 2-2    | 0   | 2                      | 2   | 1                    | 5  | - 1 | 2   | 0   | - 1 | 13                   |
| 1   | 12 | McGriff, Cameron   |          | 2-3       | 0-0                             | 3-3    | 2   | 0                      | 2   | 4                    | 7  | 0   | 2   | 0   | 0   | 14                   |
| 1   | 14 | N'Guessan, Lucas   |          | 0-0       | 0-0                             | 0-0    | 0   | 0                      | 0   | 1                    | 0  | 0   | - 1 | 0   | 0   | 1                    |
| 1 2 | 21 | Waters, Lindy  |          | 2-2       | 2-2                             | 0-0    | 0   | - 1                    | - 1 | - 1                  | 6  | 0   | - 1 | 0   | 0   | 9                    |
| 1   | 24 | Dillard, Davon   |          | 3-3       | 1-1                             | 1-2    | 1   | 4                      | 5   | 3                    | 8  | - 1 | 3   | 0   | 0   | 25                   |
|     |    | Team   |          |           |                                 |        | 2   | 2                      | 4   |                      |    |     |     |     |     |                      |
| -   |    | Totals   |          | 25-40     | 8-13                            | 24-27  | 8   | 22                     | 30  | 20                   | 82 | 12  | 19  | 0   | 4   | 200                  |
|     | 3  | FG % 1st Half: 14-22<br>FG % 1st Half: 6-8<br>FT % 1st Half: 6-7 | 75.0% 2r | d half: 2 | 1-18 61.<br>2-5 40.<br>3-20 90. | 0% Gar | me: | 25-40<br>8-13<br>24-27 | 6   | 2.5%<br>1.5%<br>8.9% |    |     |     |     |     | Deadball<br>debounds |

#### West Virginia 75 • 18-5/6

| AA6 | est virginia 75 • 18- | 0/0-4   |           |          |        |     |       |     |      |    |     |     |     |     |               |
|-----|-----------------------|---------|-----------|----------|--------|-----|-------|-----|------|----|-----|-----|-----|-----|---------------|
|     |                       |         | Total     | 3-Ptr    |        |     | boun  | ds  |      |    |     |     |     |     |               |
| ar  | Player                |         | FG-FGA    | FG-FGA   | FT-FTA | Off | Def   | Tot | PF   | TP | A   | TO  | Blk | Stl | Min           |
| 11  | Adrian, Nathan        |         | 2-5       | 2-4      | 3-4    | 1   | 2     | 3   | 0    | 9  | 3   | 0   | 0   | 2   | 37            |
| 23  | Ahmad, Esa            |         | 0-3       | 0-2      | 0-0    | 0   | 0     | 0   | 1    | 0  | - 1 | 2   | - 1 | 0   | 14            |
| 45  | Macon, Elijah         |         | 2-2       | 0-0      | 2-2    | 1   | 4     | 5   | 4    | 6  | 0   | 0   | 0   | 0   | 20            |
| 02  | Carter, Jevon         | 9       | 4-10      | 1-5      | 0-0    | 3   | 0     | 3   | 4    | 9  | 2   | 2   | 0   | 1   | 28            |
| 04  | Miles Jr., Daxter     | 9       | 2-6       | 0-4      | 0-1    | 0   | 0     | 0   | 0    | 4  | - 1 | 2   | 0   | - 1 | 17            |
| 00  | Myers, Teyvon         |         | 2-4       | 0-2      | 0-0    | 0   | 0     | 0   | 1    | 4  | 3   | 0   | 0   | 0   | 11            |
| 03  | Bolden, James         |         | 0-0       | 0-0      | 0-0    | 0   | 0     | 0   | - 1  | 0  | - 1 | 0   | 0   | 0   | 3             |
| 12  | Phillip, Tarik        |         | 5-8       | 3-4      | 2-2    | 0   | - 1   | - 1 | 2    | 15 | 5   | 2   | 0   | 1   | 23            |
| 15  | West, Lamont          |         | 6-12      | 6-12     | 3-4    | 0   | 0     | 0   | 4    | 21 | - 1 | - 1 | - 1 | 0   | 27            |
| 20  | Watkins, Brandon      |         | 2-3       | 0-0      | 1-2    | 0   | - 1   | - 1 | 3    | 5  | 0   | 0   | 0   | 0   | 16            |
| 50  | Konate, Sagaba        |         | 1-1       | 0-0      | 0-0    | 0   | 0     | 0   | 3    | 2  | 0   | 0   | 0   | 0   | 4             |
|     | Team                  |         |           |          |        | 2   | _ 1   | 3   | 1    |    |     |     |     |     |               |
|     | Totals                |         | 26-54     | 12-33    | 11-15  | 7   | 9     | 16  | 24   | 75 | 17  | 9   | 2   | 5   | 200           |
|     | FG % 1st Half: 16-26  |         |           | 0-28 35. |        |     | 26-54 |     | 8.1% |    |     |     |     |     | Deadball      |
| 3   | FG % 1st Half: 6-13   |         |           | -20 30.  |        |     | 12-33 |     | 6.4% |    |     |     |     | F   | tebounds<br>3 |
|     | FT % 1st Half: 6-7    | 85.7% 2 | and half: | 5-8 62.  | 5% Ga  | me: | 11-15 | 7   | 3.3% |    |     |     |     |     | 3             |

Officials: Paul Janssen, Kipp Kissinger, Jeb Hartness Technical fouls: Oklahoma State-None. West Virginia-TEAN

| Score by periods | 1st | 2nd | Total |
|------------------|-----|-----|-------|
| Oklahoma State   | 40  | 42  | 82    |
| West Virginia    | 44  | 31  | 75    |

Last FG - OSU 2nd-03:08, WVU 2nd-01:25. Largest lead - OSU by 11 1st-15:58, WVU by 6 2nd-16:35. OSU led for 20:29. WVU led for 13:39. Game was tied for 05:3

# | In Off 2nd Fast | Points | Paint | T/O | Chance | Break | Bench | OSU | 32 | 11 | 13 | 10 | 26 | W/U | 22 | 31 | 8 | 4 | 47 |

## led for 20.25. W VO led for 13.35. Galile was

#### Recap

Oklahoma State shot a torrid 62.5 percent from the floor to knock off seventh-ranked West Virginia 82-75 at the WVU Coliseum.

After leading by four at halftime, 44-40, the tide began to turn for the Mountaineers midway through the second half when they settled for 3s against Oklahoma State's pack-line defense and the Cowboys were making them pay on the other end.

Then,  $\bar{\text{D}}$  avon Dillard's soaring dunk gave the Cowboys a 61-57 lead with 8:44 remaining.

A key sequence came with 5:30 left and the game tied at 64. Jevon Carter stole the basketball underneath Oklahoma State's basket and fed it to freshman forward Lamont West, who took off from the foul line toward the basket.

West was called for an offensive foul and Bob Huggins, reacting to the play, slipped and fell in front of the bench. A technical foul was issued on the West Virginia coach, sending Phil Forte to the line where he made both free throws.

The four-point swing in momentum was accentuated four minutes later when Lindy Waters got a 3 to go down from the wing to make it, 74:69, Oklahoma State.

Two Juwan Evans free throws pushed the Cowboy margin to seven with 2:31 left

Two quick scoring bursts, a Tarik Phillip 3 and then a Brandon Watkins dunk, made it a two-point game when Carter was called for a foul on Evans near the sideline. Evans made it a two-possession game when he hit two more free throws with 1:14 showing on the clock.

Despite its torrid shooting, Oklahoma State (I5-8, 4-6) won this game from the free throw line, hitting 24 of 27, and on the defensive end of the floor by forcing the Mountaineers to shoot mostly 3s - 20 out of the 28 second-half shots they took came from behind the arc.

WVU made 12 of them for the game (out of 33) - a dramatic departure from the first game back on December 30 when it scored a 17-point victory over the Cowboys in Stillwater.

Jeffrey Carroll led Oklahoma State with 20 points, including 13 of the team's first 15 points to start the game.

Evans finished with 18 and Forte contributed 13

Lamont West scored a career-high 21, 15 of those coming in the first half on five 3s, while Phillip added 15.

West Virginia did not have a starter reach double figures.

A sell-out crowd of 14,225 watched the home team get beat on the glass. 30-16.

## Notebook

 West Virginia's 16 rebounds marked the second-lowest rebounding total in a game in school history.

# **Game #24**

No. 13/14 West Virginia 61, Oklahoma 50 Feb. 8, 2017 • Lloyd Noble Center

# Norman, Okla. West Virginia 61 • 19-5, 7-4

|    |                     |          | Total   | 3-Ptr                           |        | Re  | boun                   | ds  |                      |    |     |     |     |     |                     |
|----|---------------------|----------|---------|---------------------------------|--------|-----|------------------------|-----|----------------------|----|-----|-----|-----|-----|---------------------|
| 22 | Player              |          | FG-FGA  | FG-FGA                          | FT-FTA | Off | Def                    | Tot | PF                   | TP | Α   | то  | Blk | Stl | Mi                  |
| 11 | Adrian, Nathan      | f        | 5-8     | 2-3                             | 1-2    | 2   | 5                      | 7   | 3                    | 13 | 2   | - 1 | 0   | 1   | 3                   |
| 23 | Ahmad, Esa          | f        | 2-6     | 1-1                             | 4-6    | 0   | 3                      | 3   | -1                   | 9  | - 1 | 2   | 2   | - 1 | 2                   |
| 45 | Macon, Elijah       | f        | 2-4     | 0-0                             | 0-0    | - 1 | 2                      | 3   | 2                    | 4  | 0   | - 1 | 0   | 0   | - 1                 |
| 02 | Carter, Jevon       | g        | 2-7     | 2-4                             | 1-2    | 0   | 2                      | 2   | 2                    | 7  | 2   | 3   | 0   | 4   | 3                   |
| 12 | Phillip, Tarik      | g        | 1-8     | 0-3                             | 2-2    | 0   | 2                      | 2   | 2                    | 4  | 3   | - 1 | - 1 | 4   | 2                   |
| 00 | Myers, Teyvon       |          | 0-3     | 0-0                             | 0-0    | 0   | 2                      | 2   | 0                    | 0  | 2   | - 1 | 0   | 0   | - 1                 |
| 03 | Bolden, James       |          | 6-11    | 3-6                             | 2-2    | - 1 | - 1                    | 2   | 3                    | 17 | - 1 | - 1 | 0   | - 1 | - 1                 |
| 15 | West, Lamont        |          | 1-3     | 1-2                             | 0-0    | - 1 | - 1                    | 2   | -1                   | 3  | 0   | - 1 | 0   | 0   | - 1                 |
| 20 | Watkins, Brandon    |          | 1-3     | 0-0                             | 0-0    | 0   | 2                      | 2   | 0                    | 2  | 0   | 0   | 0   | 0   |                     |
| 25 | Bender, Maciej      |          | 0-0     | 0-0                             | 0-0    | 0   | 0                      | 0   | 2                    | 0  | 0   | 0   | 0   | 0   |                     |
| 50 | Konate, Sagaba      |          | 0-1     | 0-0                             | 2-2    | 3   | - 1                    | 4   | - 1                  | 2  | - 1 | 2   | 5   | - 1 | 2                   |
|    | Team                |          |         |                                 |        | 2   | - 1                    | 3   |                      |    |     | 1   |     |     |                     |
|    | Totals              |          | 20-54   | 9-19                            | 12-16  | 10  | 22                     | 32  | 17                   | 61 | 12  | 14  | 8   | 12  | 20                  |
| 38 | FG % 1st Half: 5-12 | 41.7% 2n | d half: | 0-25 40.<br>1-7 57.<br>0-12 83. | 1% Gar | ne: | 20-54<br>9-19<br>12-16 | 4   | 7.0%<br>7.4%<br>5.0% |    |     |     |     |     | Deadi<br>tebou<br>3 |

| ON | laliolla 30 * 6-13, 2-9   |    |            |                               |        |     |                        |     |                      |    |     |     |     |     |                           |
|----|---|----|------------|-------------------------------|--------|-----|------------------------|-----|----------------------|----|-----|-----|-----|-----|---------------------------|
|    |   |    | Total      | 3-Ptr                         |        | Re  | boun                   | ds  |                      |    |     |     |     |     |                           |
| 22 | Player  |    | FG-FGA     | FG-FGA                        | FT-FTA | Off | Def                    | Tot | PF                   | TP | Α   | TO  | Blk | Stl | Min                       |
| 11 | Doolittle, Kristian   | f  | 2-9        | 1-2                           | 3-4    | 2   | 4                      | 6   | 0                    | 8  | -1  | 3   | 2   | 0   | 32                        |
| 12 | Lattin, Khadeem   | f  | 2-2        | 0-0                           | 5-8    | 5   | 9                      | 14  | 3                    | 9  | 0   | - 1 | 2   | - 1 | 32                        |
| 01 | Odomes, Rashard   | g  | 1-3        | 0-0                           | 0-0    | 0   | 3                      | 3   | 2                    | 2  | - 1 | 2   | 0   | 2   | 19                        |
| 10 | Woodard, Jordan   | g  | 2-11       | 0-5                           | 2-2    | 0   | - 1                    | - 1 | 2                    | 6  | - 1 | 5   | 0   | 3   | 34                        |
| 20 | McGusty, Kameron  | g  | 4-11       | 2-4                           | 1-1    | 2   | - 1                    | 3   | -1                   | 11 | - 1 | 5   | 0   | 0   | 32                        |
| 00 | Strong-Moore, Darrion   |    | 0-0        | 0-0                           | 0-0    | 0   | 2                      | 2   | 0                    | 0  | 0   | 0   | 0   | 0   | 2                         |
| 03 | James, Christian  |    | 1-3        | 1-1                           | 0-0    | 0   | - 1                    | - 1 | 2                    | 3  | 0   | 3   | 0   | 0   | 9                         |
| 04 | McNeace, Jamuni   |    | 0-1        | 0-0                           | 0-0    | - 1 | 0                      | - 1 | -1                   | 0  | 0   | 0   | - 1 | 0   | 8                         |
| 05 | Freeman, Matt   |    | 0-1        | 0-0                           | 0-0    | 0   | - 1                    | - 1 | -1                   | 0  | 0   | 0   | - 1 | - 1 | 3                         |
| 13 | Shepherd, Jordan  |    | 4-7        | 2-2                           | 1-2    | 0   | - 1                    | - 1 | 3                    | 11 | 3   | 0   | 1   | 1   | 24                        |
| 21 | Buford, Dante   |    | 0-0        | 0-0                           | 0-0    | 0   | 0                      | 0   | 2                    | 0  | 0   | - 1 | 0   | 0   | 5                         |
|    | Team  |    |            |                               |        | 2   | 2                      | 4   |                      |    |     | 3   |     |     |                           |
|    | Totals  |    | 16-48      | 6-14                          | 12-17  | 12  | 25                     | 37  | 17                   | 50 | 7   | 23  | 7   | 8   | 200                       |
|    | FG % 1st Half: 8-27 29.6%<br>FG % 1st Half: 4-9 44.4%<br>FT % 1st Half: 5-7 71.4% | 2r | nd half: 2 | -21 38.<br>!-5 40.<br>-10 70. | 0% Ga  | ne: | 16-48<br>6-14<br>12-17 | 4   | 3.3%<br>2.9%<br>0.6% |    |     |     |     |     | Deadball<br>tebounds<br>3 |

Officials: John Higgins, Rick Crawford, Chance Moor Technical fouls: West Virginia-None. Oklahoma-Non

Est. Attendance: 466

| West Virginia 27 34 61 |
|------------------------|
|                        |
| Oklahoma 25 25 50      |

#### Recap

Freshman James "Beetle" Bolden scored a career-high 17 points · 15 of those coming in the first half · to lead 13th-ranked West Virginia to a 61-50 victory over struggling Oklahoma at the Lloyd Noble Center in Norman. Oklahoma.

Bolden scored more than half of West Virginia's first half points, including seven in a row at one point when Oklahoma jumped out to an early 11-2 lead.

A Nathan Adrian 3 briefly gave the Mountaineers their first lead of the game, 20-19, a Lamont West 3 gave West Virginia its second lead at 25-23 and then Bolden finished the half with a driving layup ahead of the horn to give WVU a 27-25 advantage.

The second half began like a siege with neither team able to get any points until Tarik Phillip finally ended the drought with a short jumper in the lane after nearly four minutes came off the dock.

West Virginia began to take control of the game at the midway point of the second half. Bolden hit two free throws - his only two points of the second half, Adrian followed with a drive to the basket and Esa Ahmad added a jumper to give the Mountaineers an eight-point

The lead swelled to 10 after another Adrian layup and grew to 13 when Jevon Carter got a 3 to go down with 6:40 remaining.

OU answered with a five-point play. Jordan Shephard made a 3 and West Virginia's Sagaba Konate was called for a foul away from the ball, sending Khadeem Lattin to the line, where he made both free

But from there, Oklahoma could only manage to reduce its deficit to six twice for the remainder of the game.

While Bolden gave West Virginia a big offensive lift in the first half. Konate was the difference in the second half on the defensive end.

The freshman swatted away a season-high five shots and also grabbed four rebounds and scored two points on a pair of late free throws

Oklahoma, which scored 48 points in the paint in the overtime victory in Morgantown back on January 18, only scored 18 close to the basket, mainly because of Konate's presence.

The only Sooner player to reach double figures was guard Kameron McGusty with 11. Oklahoma turned the ball over 23 times and shot just 33 percent for the game.

The Mountaineers didn't shoot it well either, hitting 20 of 54 for 37 percent. At the end of the first half, Bolden made six of 10 while the rest of the team was only four of 19.

## Notebook

 The victory, before a crowd estimated at less than 5,000, was West Virginia's first-eyer in Norman.







No. 13/14 West Virginia 85, Kansas State 66

Feb. 11, 2017 • WVU Coliseum

Morgantown, W.Va.

|    |                        |         | Total      | 3-Ptr    |        | Re  | boun  | ds  |      |    |     |     |     |     |        |
|----|------------------------|---------|------------|----------|--------|-----|-------|-----|------|----|-----|-----|-----|-----|--------|
| ra | Player                 |         | FG-FGA     | FG-FGA   | FT-FTA | Off | Def   | Tot | PF   | TP | Α   | TO  | Blk | Stl | Min    |
| 20 | Sneed, Xavier          | f       | 4-8        | 2-5      | 0-0    | 1   | 0     | 1   | 4    | 10 | 1   | 2   | 0   | 0   | 20     |
| 25 | Iwundu, Wesley         | f       | 4-7        | 2-2      | 4-5    | 1   | 7     | 8   | 3    | 14 | 0   | 6   | 0   | 3   | 29     |
| 32 | Wade, Dean             | f       | 1-6        | 0-2      | 3-4    | 2   | 6     | 8   | 2    | 5  | 2   | - 1 | 0   | 0   | 33     |
| 03 | Stokes, Kamau          | g       | 1-6        | 0-3      | 10-12  | 0   | 2     | 2   | 4    | 12 | - 1 | 4   | 0   | 0   | 26     |
| 05 | Brown, Barry           | g       | 0-5        | 0-2      | 10-16  | 0   | 4     | 4   | 3    | 10 | 3   | 3   | 0   | 5   | 33     |
| 1  | Ervin II, Carlbe       |         | 0-1        | 0-1      | 0-0    | 0   | 0     | 0   | 3    | 0  | 0   | 2   | 0   | 0   | 10     |
| 10 | Maurice, Isaiah        |         | 1-2        | 0-0      | 0-0    | 0   | - 1   | - 1 | 2    | 2  | 0   | - 1 | 0   | 0   | 6      |
| 11 | Patrick, Brian         |         | 4-4        | 3-3      | 0-0    | 0   | 0     | 0   | 0    | 11 | 1   | 0   | 0   | - 1 | 18     |
| 12 | Schoen, Mason          |         | 0-1        | 0-0      | 0-0    | 0   | 0     | 0   | 0    | 0  | 0   | 0   | 0   | 0   | 2      |
| 13 | Winter, Zach           |         | 0-1        | 0-1      | 0-0    | 0   | 0     | 0   | 0    | 0  | 2   | 0   | 0   | 0   | 2 2    |
| 24 | McAtee, Pierson        |         | 0-0        | 0-0      | 0-0    | 0   | 0     | 0   | 0    | 0  | 0   | 0   | 0   | 0   |        |
| 35 | Budke, Austin          |         | 1-5        | 0-2      | 0-3    | 1   | - 1   | 2   | 2    | 2  | 0   | 0   | 0   | 0   | 17     |
| 15 | Kinnamon, Kade         |         | 0-0        | 0-0      | 0-0    | 0   | 0     | 0   | 1    | 0  | 0   | 0   | 0   | 0   | 2      |
|    | Team                   |         |            |          |        | 0   | 0     | 0   |      |    |     |     |     |     |        |
|    | Totals                 |         | 16-46      | 7-21     | 27-40  | 5   | 21    | 26  | 24   | 66 | 10  | 19  | 0   | 9   | 200    |
|    | FG % 1st Half: 9-26 34 | 1.6% 2r | d half: 7- | -20 35.0 | 0% Gar | me: | 16-46 | 3   | 4.8% |    |     |     |     |     | Deadba |
| 3  | FG % 1st Half: 4-12 33 | 3.3% 2r | d half: 3  | -9 33.   | 3% Gar | me: | 7-21  | 3   | 3.3% |    |     |     |     | F   | Reboun |
|    |                        | 3.7% 2r | d half: 15 | -22 68.  |        |     | 27-40 |     | 7.5% |    |     |     |     |     |        |

# West Virginia 85 • 20-5/8-4

|    |                       |         | Total     | 3-Ptr                              |        | Rei | boun                   | ds  |                      |    |    |     |     |     |                          |
|----|-----------------------|---------|-----------|------------------------------------|--------|-----|------------------------|-----|----------------------|----|----|-----|-----|-----|--------------------------|
| 22 | Player                |         | FG-FGA    | FG-FGA                             | FT-FTA | Off | Def                    | Tot | PF                   | TP | Α  | TO  | Blk | Stl | Min                      |
| 11 | Adrian, Nathan        | f       | 3-5       | 0-1                                | 1-3    | 0   | 5                      | 5   | 4                    | 7  | 0  | 2   | 0   | 1   | 19                       |
| 23 | Ahmad, Esa            | f       | 5-6       | 0-0                                | 1-1    | 0   | - 1                    | - 1 | 3                    | 11 | 3  | 3   | - 1 | 0   | 19                       |
| 45 | Macon, Elijah         | f       | 3-4       | 0-0                                | 2-2    | - 1 | 2                      | 3   | 4                    | 8  | 0  | - 1 | 0   | 0   | 16                       |
| 02 | Carter, Jevon         | 9       | 6-11      | 2-4                                | 5-5    | 1   | 8                      | 9   | 2                    | 19 | 2  | 4   | 0   | 2   | 31                       |
| 12 | Phillip, Tarik        | 9       | 2-12      | 0-1                                | 3-4    | 3   | - 1                    | 4   | 3                    | 7  | 6  | 4   | 0   | 2   | 33                       |
| 00 | Myers, Teyvon         |         | 2-6       | 0-0                                | 0-0    | 1   | 3                      | 4   | 1                    | 4  | 3  | 2   | 0   | 0   | 11                       |
| 03 | Bolden, James         |         | 3-5       | 2-2                                | 1-2    | 0   | 2                      | 2   | 0                    | 9  | 0  | 0   | 0   | 0   | 8                        |
| 04 | Miles Jr., Daxter     |         | 0-2       | 0-2                                | 2-2    | 0   | - 1                    | - 1 | 3                    | 2  | 0  | 0   | 0   | - 1 | 12                       |
| 13 | Long, James           |         | 0-0       | 0-0                                | 0-0    | 0   | 0                      | 0   | 0                    | 0  | 0  | 0   | 0   | 0   | 2                        |
| 14 | Harler, Chase         |         | 0-1       | 0-1                                | 0-0    | 0   | 0                      | 0   | 0                    | 0  | 0  | 0   | 0   | 0   | 2                        |
| 15 | West, Lamont          |         | 3-5       | 0-1                                | 0-0    | 2   | 7                      | 9   | 3                    | 6  | 0  | 0   | 0   | 0   | 19                       |
| 20 | Watkins, Brandon      |         | 2-3       | 0-0                                | 0-0    | 2   | 1                      | 3   | 2                    | 4  | 0  | 0   | 0   | 0   | 9                        |
| 21 | Routt, Logan          |         | 1-1       | 0-0                                | 0-0    | 1   | 0                      | - 1 | 0                    | 2  | 0  | 0   | 0   | 0   | 2                        |
| 25 | Bender, Maciej        |         | 0-0       | 0-0                                | 0-0    | 0   | - 1                    | - 1 | 1                    | 0  | 0  | 0   | 0   | 0   | 4                        |
| 50 | Konate, Sagaba        |         | 2-3       | 0-0                                | 2-2    | 2   | 2                      | 4   | 3                    | 6  | 1  | - 1 | 1   | 0   | 13                       |
|    | Team                  |         |           |                                    |        | 0   | 0                      | 0   | 1                    |    |    | - 1 |     |     |                          |
|    | Totals                |         | 32-64     | 4-12                               | 17-21  | 13  | 34                     | 47  | 30                   | 85 | 15 | 18  | 2   | 6   | 200                      |
| 3  | FG % 1st Half: 2-7 28 | 1.6% 2n | d half: 2 | 1-34 58.8<br>1-5 40.8<br>1-11 81.8 | 0% Gar | me: | 32-64<br>4-12<br>17-21 | 3   | 0.0%<br>3.3%<br>1.0% |    |    |     |     |     | Deadball<br>ebounds<br>2 |

| by periods  | 1st | 2nd | Total |            | In       | Off     | 2nd    | Fast       |
|-------------|-----|-----|-------|------------|----------|---------|--------|------------|
| as State    | 34  | 32  | 66    | Points     | Paint    | T/O     | Chance | Break<br>2 |
| st Virginia | 34  | 51  | 85    | KS<br>WVII | 18<br>50 | 9<br>25 | 15     | 4          |

#### Recap

Jevon Carter scored 19 points to lead 13th-ranked West Virginia to an 85-66, foul-marred Big 12 victory over Kansas State.

The 14,074 saw a combined 54 fouls called on both teams, including two technicals issued to West Virginia.

K-State attempted 40 free throws but converted just 27 - several misses coming in one-and-one situations.

West Virginia was able to make up some of that by hitting 17 out of the 21 free throws it attempted.

K-State missed them from the floor, too, shooting 34.8 percent overall and enduring a five-minute field goal drought midway through the second half when West Virginia was finally able to take control of the game.

Leading by seven, 51-44, the Mountaineers got three consecutive layups from Lamont West, Elijah Macon and Teyvon Myers to build their lead to 13.

Another drive to the basket, this one by Tarik Phillip, gave West Virginia a 16-point advantage with 4:48 remaining.

The lead swelled to 19, and then finally to 22 when both benches emptied.

Kansas State, playing without starting center D.J. Johnson, who sprained his ankle, jumped out to an early eight-point lead, and then overcame West Virginia's eight-point advantage to tie the game at halftime 34-34

Neither team shot the ball particularly well in the first half, but the Wildcats did get four 3s to go down and converted four more free throws than the Mountaineers did

However, K-State continued to shoot poorly in the second half while West Virginia found its shooting touch by spreading the floor and taking the basketball to the rim. The Mountaineers made 20 of 34 in the second half for 58.8 percent, mostly on drives to the basket or follow-up makes

WVU had a 21-rebound advantage on the glass, including 13 offensive boards, with Johnson sitting on the bench watching the game in street clothes. Freshman Lamont West and Carter led the way with nine rebounds each for West Virginia.

Esa Ahmad was the only other WVU player to reach double figures in points with 11.

Wesley Iwundu led Kansas State with 14. He also turned the ball over six times.

## Notebook

West Virginia recorded its 31st 20-win season in school history. Bob Huggins now has 28 20-win seasons in 35 years as a head coach.

# **Game #26**

No. 3/3 Kansas 84, No. 9/12 West Virginia 80 OT

Feb. 13, 2017 ● Allen Fieldhouse

Lawrence, Kansas

# West Virginia 80 • 20-6, 8-5 Big 12

|    |                      |          | TOTAL      | 3-PII     |        | . rte | DUUII | us    |     |       |     |     |       |     |          |
|----|----------------------|----------|------------|-----------|--------|-------|-------|-------|-----|-------|-----|-----|-------|-----|----------|
| 22 | Player               |          | FG-FGA     | FG-FGA    | FT-FTA | Off   | Def   | Tot   | PF  | TP    | Α   | TO  | Blk   | Stl | Min      |
| 11 | Adrian, Nathan       | f        | 3-10       | 2-5       | 2-2    | 1     | 6     | 7     | 1   | 10    | 6   | 3   | 0     | 2   | 39       |
| 23 | Ahmad, Esa           | f        | 6-11       | 1-2       | 7-7    | 2     | 5     | 7     | 5   | 20    | - 1 | 3   | 0     | 0   | 32       |
| 45 | Macon, Elijah        | f        | 4-5        | 0-0       | 0-0    | 2     | 6     | 8     | 3   | 8     | 0   | 4   | - 1   | 0   | 21       |
| 02 | Carter, Jevon        | g        | 3-6        | 2-2       | 3-4    | 0     | 5     | 5     | 4   | 11    | - 1 | 2   | 0     | 3   | 32       |
| 12 | Phillip, Tarik       | 9        | 5-10       | 1-2       | 7-9    | - 1   | 2     | 3     | 5   | 18    | 2   | 3   | 0     | 6   | 21       |
| 00 | Myers, Teyvon        |          | 1-2        | 1-1       | 0-2    | -1    | 0     | - 1   | - 1 | 3     | 0   | 0   | 0     | 0   | 6        |
| 03 | Bolden, James        |          | 1-5        | 1-4       | 1-2    | - 1   | - 1   | 2     | - 1 | 4     | 2   | 0   | 0     | 0   | 14       |
| 04 | Miles Jr., Daxter    |          | 2-5        | 0-2       | 0-2    | -1    | 2     | 3     | 3   | 4     | 0   | - 1 | 0     | 0   | 24       |
| 15 | West, Lamont         |          | 0-4        | 0-3       | 0-0    | - 1   | 0     | - 1   | 4   | 0     | 0   | 0   | 0     | 0   | 16       |
| 20 | Watkins, Brandon     |          | 0-1        | 0-0       | 0-0    | 0     | - 1   | - 1   | 2   |       | 0   | 2   | - 1   | 0   | 7        |
| 50 | Konate, Sagaba       |          | 1-4        | 0-0       | 0-1    | 2     | 2     | 4     | 2   | 2     | 0   | 0   | - 1   | 0   | 13       |
|    | Team                 |          |            |           |        | 0     | 2     | 2     |     |       |     | 3   |       |     |          |
|    | Totals               |          | 26-63      | 8-21      | 20-29  | 12    | 32    | 44    | 31  | 80    | 12  | 21  | 3     | 11  | 225      |
|    |                      |          |            | -21 38.   |        | 3-1   |       | 30.09 |     | Game: |     |     | 41.39 |     | Deadball |
| 3  |                      |          |            | 2-7 28.6  |        | 1-5   |       | 20.09 |     | Game: | 8-2 |     | 38.19 |     | Rebounds |
|    | FT % 1st Half: 4-8 5 | i0.0% 2n | d half: 14 | I-19 73.7 | 7% OT: | 2-2   | 2 1   | 00.09 | 6   | Game: | 20- | 29  | 69.09 | 6   | 4        |

|    |                            |   | Total  | 3-Ptr    |        | Rel | boun | ds    |     |       |     |     |       |     |                     |
|----|----------------------------|---|--------|----------|--------|-----|------|-------|-----|-------|-----|-----|-------|-----|---------------------|
| :: | Player                     |   | FG-FGA | FG-FGA   | FT-FTA | Off | Def  | Tot   | PF  | TP    | Α   | TO  | Blk   | Stl | Min                 |
| 33 | Lucas, Landen              | С | 3-6    | 0-0      | 2-7    | 5   | 8    | 13    | 4   | 8     | 0   | - 1 | 2     | 2   | 32                  |
| 00 | Mason III, Frank           | g | 3-13   | 2-6      | 16-18  | 0   | 4    | 4     | 3   | 24    | 5   | 3   | 0     | - 1 | 43                  |
| )4 | Graham, Devonte'           | g | 5-14   | 5-12     | 3-4    | 0   | 2    | 2     | - 1 | 18    | - 1 | 2   | - 1   | 2   | 42                  |
| 10 | Mykhailiuk, Svi            | g | 1-4    | 0-2      | 2-2    | 0   | 3    | 3     | 5   | 4     | - 1 | 2   | 0     | 0   | 21                  |
| 11 | Jackson, Josh              | g | 4-13   | 0-2      | 6-8    | 4   | 7    | 11    | 3   | 14    | 3   | 6   | 0     | 5   | 41                  |
| )2 | Vick, Lagerald             |   | 4-8    | 2-4      | 4-5    | 0   | 2    | 2     | 5   | 14    | 2   | - 1 | 0     | - 1 | 18                  |
| 15 | Bragg Jr., Carlton         |   | 0-1    | 0-0      | 0-0    | - 1 | 0    | - 1   | 5   | 0     | 0   | 0   | 0     | 0   | 18                  |
| 22 | Coleby, Dwight             |   | 1-1    | 0-0      | 0-0    | - 1 | 0    | - 1   | 0   | 2     | 0   | 0   | 0     | 0   | 2                   |
| 14 | Lightfoot, Mitch           |   | 0-1    | 0-0      | 0-0    | - 1 | 2    | 3     | - 1 | 0     | 0   | 0   | 2     | 0   | 8                   |
|    | Team                       |   |        |          |        | 0   | 2    | 2     |     |       |     |     |       |     |                     |
|    | Totals                     |   | 21-61  | 9-26     | 33-44  | 12  | 30   | 42    | 27  | 84    | 12  | 15  | 5     | 11  | 225                 |
|    | FG % 1st Half: 10-30 33.3% |   |        | -25 32.0 |        | 3-6 |      | 50.09 |     | Game: | 21- |     | 34.49 |     | Deadball<br>Rebound |
| 3  | FG % 1st Half: 4-11 36.4%  |   |        | -12 25.0 |        | 2-3 |      | 66.79 |     | Game: | 9-2 |     | 34.69 |     | rebot.              |

Officials: Doug Sirmons, Ray Natili, Patrick Adams Technical fouls: West Virginia-Phillip, Tarik. Kansas-None Attendance: 16300

| Score by periods | 1st | 2nd | OT | Total |               | In          | Off | 2nd    | Fast  |          |
|------------------|-----|-----|----|-------|---------------|-------------|-----|--------|-------|----------|
| West Virginia    | 39  | 32  | 9  | 80    | Points<br>WVU | Paint<br>30 | T/O | Chance | Break | Benc     |
| Kansas           | 32  | 39  | 13 | 84    | KU            | 22          | 18  | 14     | 10    | 13<br>16 |
|                  |     |     |    |       |               |             |     |        |       |          |

Last FG - WVU OT-00:06, KU OT-02:14. Largest lead - WVU by 14 2nd-02:58, KU by 8 OT-02:14. WVU led for 34:47. KU led for 06:30. Game was tied for 03:43

No. 3 Kansas used a 21-7 run over the remaining 2:20 to send the game to overtime, and then outscored ninth-ranked West Virginia 13-9 in the extra session to pull out a near-miraculous 84-80 victory at Allen Fieldhouse in Lawrence, Kansas.

Frank Mason III scored 24 points - 16 coming from the free throw line, and Devonte' Graham contributed 18 to help Kansas avoid back-toback losses at home for the first time since 1989.

The Mountaineers, looking to win for the first time ever in Lawrence, was in control of the game leading by 14 points, 64-50, with three minutes remaining.

Then, they self-destructed when Kansas went to a full-court press after Mason's 3 pulled the Jayhawks to within nine, 64-55. Two Daxter Miles Jr. missed free throws with 2:06 left opened the

door for Graham to make it a six-point game, 64-58.

However, WVU still appeared to be in good shape with 1:07 to go when Tarik Phillip got two free throws to go down to make it 69-62.

But Graham's two free throws with 52 seconds left reduced West Virginia's lead to five. Here, Landon Lucas stole the inbound pass and followed Frank Mason's miss to make it a three-point game with 47

Esa Ahmad's two free throws briefly put West Virginia ahead, 71-66, but Graham came down and drilled another 3 with 36 seconds left to make it a two-point game, 71-69.

Another West Virginia turnover, this one by Phillip, led to two Mason free throws with 21 seconds to go.

He made both, knotting the score at 71.

Immediately in overtime, Graham nailed the fourth of his five 3s and another Phillip turnover led to Josh Jackson's driving layup and a five-point lead. That put West Virginia in chase-mode for the remainder

Graham hit his fifth triple to give Kansas an eight-point lead, 79-71, its biggest of the game.

A Teyvon Myers 3 and an Adrian layup got the deficit to two, 82-80, with seven seconds left, but Mason made two more free throws to

West Virginia (20-6, 8-5) began the game on a 10-0 run, led by seven at halftime, and seemingly had things well under control as the clock hit the three-minute mark when Phillip's driving layup made it

## Notehook

It was also the second time in three years that West Virginia has lost in overtime in Lawrence. In 2015, WVU led by as many as 18 points in the first half before falling, 76-69.

# **Game #27**

No. 9/12 West Virginia 83, Texas Tech 74 20T

Feb. 18, 2017 • WVU Coliseum Morgantown, W.Va.

Texas Tech 74 • 17-10/5-9

| ı |    |                       | Total  | 3-Ptr  |        | Re  | boun | ds  |    |    |     |     |     |     |    |
|---|----|-----------------------|--------|--------|--------|-----|------|-----|----|----|-----|-----|-----|-----|----|
| ı | 22 | Player                | FG-FGA | FG-FGA | FT-FTA | Off | Def  | Tot | PF | TP | Α   | TO  | Blk | Stl | Mi |
| ı | 05 | Gray, Justin f        | 2-4    | 0-0    | 0-0    | 0   | - 1  | - 1 | 3  | 4  | - 1 | 4   | 0   | 3   | 3  |
| ı | 11 | Smith, Zach f         | 4-9    | 0-2    | 0-0    | - 1 | 4    | 5   | 2  | 8  | 2   | 6   | 2   | 0   | 4  |
| ı | 21 | Livingston, Anthony f | 3-5    | 0-1    | 1-1    | - 1 | 5    | 6   | 1  | 7  | - 1 | 2   | 0   | 0   | 2  |
| ı | 10 | Stevenson, Niem g     | 5-13   | 3-4    | 4-6    | - 1 | 5    | 6   | 3  | 17 | 2   | 0   | 0   | 0   | 4  |
| ı | 12 | Evans, Keenan g       | 9-16   | 2-4    | 8-8    | - 1 | 3    | 4   | 3  | 28 | 4   | 3   | 0   | 1   | 4  |
| ı | 02 | Thomas, Devon         | 0-2    | 0-0    | 0-2    | 0   | - 1  | - 1 | 5  | 0  | 3   | 2   | 0   | 0   | 2  |
| ı | 04 | Millinghaus, Shadell  | 0-0    | 0-0    | 0-2    | 0   | 0    | 0   | 0  | 0  | 0   | 0   | 0   | 0   |    |
| ı | 15 | Ross, Aaron           | 4-7    | 2-5    | 0-0    | 0   | 3    | 3   | 4  | 10 | - 1 | - 1 | 0   | 0   | 3  |
| ı | 22 | Brandsma, Thomas      | 0-0    | 0-0    | 0-0    | 0   | 0    | 0   | 0  | 0  | 0   | 0   | 0   | 0   |    |
| ı | 34 | Temple, Matthew       | 0-0    | 0-0    | 0-0    | 0   | 0    | 0   | 1  | 0  | 0   | - 1 | - 1 | 0   |    |
| ı |    | Team                  |        |        |        | 1   | 3    | 4   |    |    |     | 1   |     |     |    |
| ı |    | Totals                | 27-56  | 7-16   | 13-19  | 5   | 25   | 30  | 22 | 74 | 14  | 20  | 3   | 4   | 25 |
|   |    |                       |        |        |        |     |      |     |    |    |     |     |     |     |    |

FG % 1st Half: 12-22 54.5% 2nd half: 13-19 68.4% 0T: 2-15 13.3% Game: 27-56 48.2% Deadcall FIG % 1st Half: 5-9 55.6% 2nd half: 2-3 66.7% 0T: 0-4 0.0% Game: 7-16 43.8% Rebounds FT % 1st Half: 4-10 40.0% 2nd half: 3-3 100.0% 0T: 6-6 100.0% Game: 13-19 68.4% 3

#### West Virginia 83 • 21-6/9-5

| •  | 100t 111giiiia 00 21 0/0 0                              |   |        |                   |        |     |      |       |     |       |     |     |      |     |               |
|----|---|---|--------|-------------------|--------|-----|------|-------|-----|-------|-----|-----|------|-----|---------------|
|    |   |   | Total  | 3-Ptr             |        | Re  | boun | nds   |     |       |     |     |      |     |               |
| 22 | Player  |   | FG-FGA | FG-FGA            | FT-FTA | Off | Def  | Tot   | PF  | TP    | Α   | TO  | Blk  | Stl | Min           |
| 1  | Adrian, Nathan  | f | 1-8    | 0-3               | 1-2    | 2   | 2    | 4     | 0   | 3     | 3   | - 1 | 0    | 4   | 47            |
| 2  | Ahmad, Esa  | f | 2-9    | 0-1               | 2-2    | 0   | 2    | 2     | 2   | 6     | - 1 | 3   | 0    | 0   | 20            |
| 48 | Macon, Elijah   | f | 7-8    | 0-0               | 3-4    | 4   | 8    | 12    | - 1 | 17    | - 1 | 2   | 0    | 0   | 33            |
| 00 | Carter, Jevon   | g | 8-16   | 3-8               | 5-8    | - 1 | 6    | 7     | 4   | 24    | 2   | 2   | 0    | 2   | 45            |
| 1: | Phillip, Tarik  | g | 2-8    | 1-5               | 10-10  | 0   | 2    | 2     | 2   | 15    | 6   | - 1 | 0    | 4   | 41            |
| 0  | Myers, Teyvon   |   | 0-1    | 0-0               | 0-0    | 0   | 2    | 2     | 0   | 0     | 0   | - 1 | 0    | 0   | 5             |
| 00 | Bolden, James   |   | 0-2    | 0-2               | 0-0    | 0   | 0    | 0     | - 1 | 0     | 0   | 2   | 0    | 0   | 3             |
| 0  | Miles Jr., Daxter                                       |   | 5-8    | 1-4               | 0-2    | 3   | - 1  | 4     | 3   | 11    | 0   | - 1 | 0    | - 1 | 33            |
| 15 | West, Lamont  |   | 1-2    | 0-1               | 1-1    | 0   | 0    | 0     | 3   | 3     | 0   | 0   | 0    | 0   | 7             |
| 2  | Watkins, Brandon  |   | 0-1    | 0-0               | 0-0    | 1   | 2    | 3     | - 1 | 0     | 0   | 2   | 0    | 0   | 13            |
| 5  | Konate, Sagaba  |   | 1-2    | 0-0               | 2-2    | 2   | 0    | 2     | 2   | 4     | 0   | 0   | 0    | - 1 | 3             |
|    | Team  |   |        |                   |        | 3   | 2    | 5     |     |       |     |     |      |     |               |
| -  | Totals  |   | 27-65  | 5-24              | 24-31  | 16  | 27   | 43    | 19  | 83    | 13  | 15  | 0    | 12  | 250           |
|    | FG % 1st Half: 10-25 40.0%                              |   |        | 3-29 44.          |        | 4-1 |      | 36.45 |     | Game: |     |     | 41.5 |     | Deadball      |
|    | 3FG % 1st Half: 4-11 36.4%<br>FT % 1st Half: 7-7 100.0% |   |        | -11 9.<br>-10 60. | 1% OT: | 0-2 |      | 78.65 |     | Game: | 5-2 |     | 20.8 |     | Rebound:<br>4 |
|    |   |   |        |                   |        |     |      |       |     |       |     |     |      |     |               |

Officials: Gary Maxwell, Michael Stephens, Chance Moore Technical fouls: Texas Tech-None. West Virginia-None. Attendance: 14150 Thomas (TTU) fouled out with 0:19.9 remaining in the first overtime

| Score by periods | 1st | 2nd | OT | OT2 | Total |
|------------------|-----|-----|----|-----|-------|
| Texas Tech       | 33  | 31  | 6  | 4   | 74    |
| West Virginia    | 31  | 33  | 6  | 13  | 83    |

Last FG - TTU 0T2-02:21, WVU 0T2-01:42. Largest lead - TTU by 5 1st-00:50, WVU by 9 0T2-00:24. TTII led for 13:41, WVII led for 28:13, Game, was tied for 07:48.

## Recap

West Virginia got season-high scoring performances from Jevon Carter and Elijah Macon to outlast game Texas Tech 83-74 in double overtime at the WVU Coliseum.

Texas Tech got a difficult, contested 3-point shot from Keenan Evans with five seconds left to tie the game at 64 in regulation.

Following a West Virginia timeout, Carter's running jumper near the elbow drew the back of the iron to send the game into overtime.

The Mountaineers, which didn't convert a field goal during the final 5:42 of regulation, needed all six free throws they made in the first overtime to extend the game to a second extra session.

In the second overtime, Carter snapped West Virginia's 10-minute field goal drought with a driving layup off the opening tip. Macon, who scored 17 points and grabbed a game-high 12 rebounds, got a nifty baseline basket off the glass.

Then, Daxter Miles Jr. made the play of the game when he jumped above everyone to tip in Carter's miss with his left hand.

Miles got another massive put-back with 1:42 to go when he dunked Adrian's close one that wouldn't go down.

This time, West Virginia made its free throws down the stretch - all four coming from Tarik Phillip - to salt away its first overtime victory of the season.

West Virginia wasn't able to close this one out in regulation despite leading by six with 2:44 to go.

Two big missed free throws by Miles Jr. with 2:10 left opened the door for Tech to score a couple of quick baskets and put the pressure back on the Mountaineers. Another miss at the line, this one by Carter with 27 seconds left and West Virginia leading by three, opened the door for Tech to tie it.

The Red Raiders couldn't miss in regulation, shooting 54.5 percent in the first half and then 64.5 percent in the second. But in the two overtime periods Tech hit just two of 15 and missed all four of its 3-point field goal tries.

Carter led everyone with 24 points, hitting eight of 16 from the floor and adding five of eight from the line. His impressive stat line also included seven rebounds, a couple of assists and two steals.

Macon easily played his best game of the year, scoring 17 (one shy of his career high 18 scored against Stetson in 2015) while grabbing a game-high 12 rebounds, a couple key ones coming at the defensive end in overtime.

## Notebook

West Virginia improved to 10-2 all-time against Texas Tech and 5-0 all-time against the Red Raiders in Morgantown.









# No. 12/13 West Virginia 77, Texas 62

Feb. 20, 2017 • WVU Coliseum Morgantown, W.Va.

Texas 62 • 10-18/4-11

|     |                       |     | Total   | 3-Ptr                          |        | Rel | bour                   | nds |                   |    |     |     |     |     |                          |
|-----|-----------------------|-----|---------|--------------------------------|--------|-----|------------------------|-----|-------------------|----|-----|-----|-----|-----|--------------------------|
| 22  | Player                |     | FG-FGA  | FG-FGA                         | FT-FTA | Off | Def                    | Tot | PF                | TP | Α   | TO  | Blk | Stl | Min                      |
| 31  | Allen, Jarrett        | f   | 7-9     | 0-0                            | 3-6    | 2   | 5                      | 7   | 2                 | 17 | 1   | 4   | 2   | 1   | 37                       |
| 32  | Cleare, Shaquille     | f   | 1-1     | 0-0                            | 0-0    | 0   | 3                      | 3   | 2                 | 2  | 0   | - 1 | 1   | 0   | 13                       |
| 01  | Jones, Andrew         | g   | 3-9     | 1-3                            | 4-4    | 2   | - 1                    | 3   | 3                 | 11 | 4   | - 1 | 0   | - 1 | 33                       |
| 10  | Davis Jr., Eric       | g   | 6-14    | 2-6                            | 0-0    | 0   | 4                      | 4   | 2                 | 14 | 0   | 4   | 0   | -1  | 36                       |
| 12  | Roach Jr., Kerwin     | g   | 3-8     | 0-1                            | 7-8    | 1   | 4                      | 5   | 1                 | 13 | 3   | 4   | 0   | 2   | 33                       |
| 03  | Young, Jacob          |     | 1-2     | 0-1                            | 0-0    | 1   | 0                      | - 1 | 2                 | 2  | 0   | - 1 | 0   | 0   | 6                        |
| 04  | Banks, James          |     | 0-1     | 0-0                            | 1-2    | 0   | 5                      | 5   | 0                 | 1  | 0   | 0   | 4   | 0   | 22                       |
| 05  | Yancy, Kendal         |     | 1-4     | 0-1                            | 0-0    | 0   | - 1                    | - 1 | 2                 | 2  | - 1 | 0   | 0   | - 1 | 18                       |
| 14  | Isom, Mareik          |     | 0-1     | 0-1                            | 0-0    | 0   | 0                      | 0   | 0                 | 0  | 0   | 0   | 0   | 0   | 2                        |
|     | Team                  |     |         |                                |        | 1   | - 1                    | 2   | 1                 |    |     |     |     |     |                          |
|     | Totals                |     | 22-49   | 3-13                           | 15-20  | 7   | 24                     | 31  | 15                | 62 | 9   | 15  | 7   | 6   | 200                      |
| 3FC | % 1st Half: 2-8 25.0% | 2nc | half: 1 | -23 47.8<br>-5 20.0<br>-9 77.8 | 1% Gan |     | 22-49<br>3-13<br>15-20 | 23  | .9%<br>.1%<br>.0% |    |     |     |     |     | Deadball<br>ebounds<br>2 |

#### West Virginia 77 • 22-6/10-5

|   | •                 |   | Total  | 3-Ptr  |        | Rel | boun | ds  |    |    |    |     |     |         |     |
|---|-------------------|---|--------|--------|--------|-----|------|-----|----|----|----|-----|-----|---------|-----|
| 22  | Player            |   | FG-FGA | FG-FGA | FT-FTA | Off | Def  | Tot | PF | TP | Α  | TO  | Blk | Stl     | Min |
| 11  | Adrian, Nathan    | f | 2-8    | 2-5    | 0-0    | 1   | 1    | 2   | 2  | 6  | 2  | 1   | 1   | 2       | 27  |
| 45  | Macon, Elijah     | f | 4-4    | 0-0    | 2-2    | 1   | - 1  | 2   | 4  | 10 | 0  | 0   | 0   | 0       | 14  |
| 02  | Carter, Jevon     | g | 9-17   | 2-6    | 4-4    | 0   | 10   | 10  | 2  | 24 | 4  | - 1 | 0   | 1       | 38  |
| 04  | Miles Jr., Daxter | g | 0-2    | 0-2    | 0-0    | 1   | 2    | 3   | 2  | 0  | 1  | 3   | 0   | 2       | 13  |
| 12  | Phillip, Tarik    | g | 0-5    | 0-1    | 1-2    | 0   | 3    | 3   | 2  | 1  | 4  | 4   | 1   | - 1     | 29  |
| 00  | Myers, Teyvon     |   | 2-5    | 0-0    | 0-0    | 1   | 0    | - 1 | 0  | 4  | 4  | - 1 | 0   | 0       | 18  |
| 03  | Bolden, James     |   | 0-1    | 0-1    | 0-0    | 0   | 0    | 0   | 0  | 0  | 0  | 0   | 0   | 0       | 0+  |
| 14  | Harler, Chase     |   | 0-0    | 0-0    | 0-0    | 0   | 0    | 0   | 0  | 0  | 0  | 0   | 0   | 0       | 2   |
| 15  | West, Lamont      |   | 7-10   | 6-8    | 3-3    | 1   | 3    | 4   | 1  | 23 | 2  | 0   | 1   | 0       | 23  |
| 20  | Watkins, Brandon  |   | 0-1    | 0-0    | 1-2    | 1   | 0    | 1   | 2  | 1  | 0  | 0   | 0   | 0       | 11  |
| 25  | Bender, Maciej    |   | 0-4    | 0-1    | 0-0    | 2   | 2    | 4   | 0  | 0  | 3  | 0   | 1   | 0       | 10  |
| 50  | Konate, Sagaba    |   | 4-4    | 0-0    | 0-0    | 1   | 0    | 1   | 3  | 8  | 0  | - 1 | 1   | 1       | 15  |
|   | Team              |   |        |        |        | 1   | 0    | 1   |    |    |    | - 1 |     |         |     |
|   | Totals            |   | 28-61  | 10-24  | 11-13  | 10  | 22   | 32  | 18 | 77 | 20 | 12  | 5   | 7       | 200 |
| Totals   28-61   10-24   11-13   10 22 32   18 77   20 12 5 7   200   10 5 11   10 5 12 32   18 77   20 12 5 7   200   10 5 11   10 5 12 32   10 5 14   10 5 12 32   10 5 14   10 5 12 32   10 5 14 |                   |   |        |        |        |     |      |     |    |    |    |     |     | ebounds |     |

Officials: Joe DeRosa, Keith Kimble, Darron George Technical fouls: Texas-TEAM. West Virginia-None.

| Score by periods | 1st | 2nd | Total |            | In       | Off       | 2nd    | Fast |  |
|------------------|-----|-----|-------|------------|----------|-----------|--------|------|--|
| Texas            | 32  | 30  | 62    | Points     | Paint    | T/O<br>13 | Chance |      |  |
| West Virginia    | 46  | 31  | 77    | UT<br>WVII | 30<br>16 | 14        | 8      | 6    |  |

Jevon Carter matched his season-high with 24 points and Lamont West came off the bench to score 23 to lead 12th-ranked West Virginia to a 77-62 victory over Texas at the WVU Coliseum in Morgantown on ESPN's Big Monday..

The Mountaineers improved to 22-6 overall, but that was secondary to what happened near the end of the first half when West Virginia coach Bob Huggins went to his knees and grabbed his chest following a

A hushed silence fell over the 10,460 inside the arena as it took a moment for Huggins to be helped to his feet. He said afterward that he felt light headed and his heart defibrillator went off and it gave him a shock. After communicating with his personal doctor, who was at the game, he continued to coach without any issues.

"I was a little light headed and when the defibrillator goes off it feels like a horse kicks you," Huggins said on his postgame radio show. He said it happened to him once before, "And I didn't like it either time."

After a slow start, Huggins' team used a 21-3 run to turn an early 12-2 deficit into a 16-point advantage with 1:43 remaining in the first half. West was the catalyst, draining five of his seven 3-point attempts to score 20 by halftime.

At the game was Lamont's mother, Tonya, a former star player at Purdue in the mid-1990s. His mother was also here for the Oklahoma State game on February 4 when he scored a then-season-high 21

"We ran a bunch of things for him," Huggins said. "When he made his first couple it was against the zone and they just didn't pay attention to him and then we tried to run some stuff to iso him on the side that Lamont was on and that worked. And then we ran some John Beilein 'football' for him and we ran some stuff we used to run for KJ (Kevin Jones) for him and he just kept making shots."

In the second half, Jevon Carter took over and scored 11 of his game-high 24, matching the season-high 24 he scored two nights prior against Texas Tech.

The junior guard also grabbed 10 rebounds, handed out four assists and made a steal in 38 minutes of work.

Junior forward Elijah Macon continued his outstanding work with 10 points and a pair of rebounds.

The Longhorns got 17 points and seven rebounds from freshman Jarrett Allen.

## Notebook

West Virginia swept the season series against Texas for the second time since joining the Big 12. The other was the 2013 season, WVU's first season in the Big 12.

# **Game #29**

No. 12/13 West Virginia 61, TCU 60

Feb. 25, 2017 • Schollmaier Arena Fort Worth, Texas

|    |                      |       | Total       | 3-Ptr         |         | Rel   | bound | ds . |      |    |     |     |     |     |         |
|----|----------------------|-------|-------------|---------------|---------|-------|-------|------|------|----|-----|-----|-----|-----|---------|
| 22 | Player               |       | FG-FGA      | FG-FGA        | FT-FTA  | Off   | Def   | Tot  | PF   | TP | Α   | TO  | Blk | Stl | Min     |
| 11 | Adrian, Nathan       |       | 5-11        | 1-2           | 2-2     | 4     | 4     | 8    | 1    | 13 | 5   | 2   | 0   | 1   | 38      |
| 45 | Macon, Elijah        |       | 4-10        | 0-0           | 0-1     | 5     | 0     | 5    | 3    | 8  | 2   | 0   | - 1 | 0   | 20      |
| 02 | Carter, Jevon        |       | 6-16        | 2-5           | 1-2     | - 1   | 4     | 5    | 4    | 15 | 3   | - 1 | - 1 | 3   | 37      |
| 04 | Miles Jr., Daxter    |       | 1-2         | 0-1           | 1-2     | 0     | 1     | 1    | 1    | 3  | - 1 | - 1 | 0   | - 1 | 21      |
| 12 | Phillip, Tarik       |       | 0-8         | 0-1           | 4-4     | 0     | 3     | 3    | 3    | 4  | 3   | 3   | 0   | 3   | 25      |
| 00 | Myers, Teyvon        |       | 4-6         | 0-1           | 0-1     | - 1   | 1     | 2    | 0    | 8  | 0   | - 1 | 0   | 3   | 13      |
| 14 | Harler, Chase        |       | 0-1         | 0-1           | 0-0     | 0     | 0     | 0    | 1    | 0  | 0   | - 1 | 0   | 0   | 4       |
| 15 | West, Lamont         |       | 2-7         | 0-3           | 0-0     | 0     | 2     | 2    | 2    | 4  | 0   | 0   | 0   | 0   | 18      |
| 20 | Watkins, Brandon     |       | 0-0         | 0-0           | 2-2     | 0     | 0     | 0    | 3    | 2  | 0   | 0   | 0   | 1   | 5       |
| 25 | Bender, Maciej       |       | 0-2         | 0-0           | 0-0     | - 1   | 0     | 1    | 1    | 0  | 0   | 0   | 2   | 0   | 7       |
| 50 | Konate, Sagaba       |       | 2-2         | 0-0           | 0-1     | 2     | 0     | 2    | 1    | 4  | 0   | - 1 | - 1 | 0   | 12      |
|    | Team                 |       |             |               |         | 3     | 4     | 7    |      |    |     | - 1 |     |     |         |
|    | Totals               |       | 24-65       | 3-14          | 10-15   | 17    | 19    | 36   | 20   | 61 | 14  | 11  | 5   | 12  | 200     |
|    | FG % 1st Half: 10-26 | 38.5% | nd half: 14 | -<br>1-39 35. | ner Cou | me: : | 24-65 | 20   | 3.9% |    |     |     |     |     | Deadha  |
|    | FG % 1st Half: 2-6   |       |             | 1-8 12        |         |       | 3-14  |      | 1.4% |    |     |     |     |     | tebound |
|    | FT % 1st Half: 5-7   |       |             | 5-8 62        |         |       | 10-15 |      | 3.7% |    |     |     |     |     | 0       |
|    |                      |       |             |               |         |       |       |      |      |    |     |     |     |     |         |
| TC | J 60 • 17-12 (6-10)  |       |             |               |         |       |       |      |      |    |     |     |     |     |         |

|    |                   |   | Total  | 3-Ptr  |        | Re  | boun | ds  |    |     |     |     |     |     |     |
|----|-------------------|---|--------|--------|--------|-----|------|-----|----|-----|-----|-----|-----|-----|-----|
| 22 | Player            |   | FG-FGA | FG-FGA | FT-FTA | Off | Def  | Tot | PF | TP  | Α   | TO  | Blk | Stl | Min |
| 10 | Brodziansky, Vlad | f | 4-6    | 1-1    | 2-4    | 1   | 4    | 5   | 1  | 11  | - 1 | 1   | 4   | 0   | 25  |
| 00 | Fisher, Jaylen    | g | 5-13   | 3-6    | 5-6    | 0   | 2    | 2   | 2  | 18  | 4   | 6   | - 1 | 2   | 38  |
| 11 | Parrish, Brandon  | g | 1-4    | 0-3    | 1-2    | 0   | 4    | 4   | 3  | 3   | 0   | - 1 | - 1 | 0   | 18  |
| 25 | Robinson, Alex    | g | 4-10   | 1-2    | 2-4    | 2   | 2    | 4   | 3  | 11  | 3   | - 1 | - 1 | - 1 | 36  |
| 34 | Williams, Kenrich | g | 4-7    | 1-2    | 1-2    | 4   | 6    | 10  | 3  | 10  | 2   | 2   | 0   | 2   | 32  |
| 01 | Bane, Desmond     |   | 2-5    | 2-3    | 0-0    | - 1 | 4    | 5   | 1  | 6   | 2   | 5   | - 1 | - 1 | 28  |
| 02 | Williams, Michael |   | 0-0    | 0-0    | 0-0    | 0   | 0    | 0   | 0  | 0   | - 1 | 0   | 0   | 0   | 5   |
| 32 | Shepherd, Karviar |   | 0-1    | 0-0    | 0-0    | 0   | 4    | 4   | 2  | 0   | 0   | 2   | - 1 | 0   | 10  |
| 33 | Washburn, Chris   |   | 0-0    | 0-0    | 1-2    | - 1 | 2    | 3   | 3  | - 1 | - 1 | - 1 | 0   | 0   | 8   |
|    | Team              |   |        |        |        | 0   | - 1  | - 1 |    |     |     | 2   |     |     |     |
|    | Totals            |   | 20-46  | 8-17   | 12-20  | 9   | 29   | 38  | 18 | 60  | 14  | 21  | 9   | 6   | 200 |
|    |                   |   |        |        |        |     |      |     |    |     |     |     |     |     |     |

| Score by periods | 1st | 2nd | Total |
|------------------|-----|-----|-------|
| West Virginia    | 27  | 34  | 61    |
| TCU              | 30  | 30  | 60    |

#### Recap

Sometimes you lose pretty and sometimes you lose ugly. West Virginia got one of those never-ugly road wins over desperate TCU at Schollmaier Arena, 61-60.

The game came down to the final possession after Daxter Miles Jr. made one of two free throws with 4.8 seconds left to give the Mountaineers a one-point advantage.

Following a TCU timeout, the Horned Frogs got the ball up the floor to Desmond Bane on the right wing, but his game-winning, 3-point try was wide left as time expired.

WVU shot a depressing 37 percent from the floor, including 21.4 percent from 3, made 10 of 15 from the free throw line and it got hammered on the glass in the first half.

But where the Mountaineers made up the difference was off turnovers (19-10 scoring advantage), bench scoring (plus-11) and shot attempts (65-46) while grabbing 14 offensive rebounds in the second half when WVU was better off kicking it into the basket instead of shooting it.

West Virginia led by nine, 18-9, with 8:27 left in the first half after a Jevon Carter jumper, but poor shooting and turnovers enabled TCU to dose out the first half on an 8-0 run and take a 30-27 halftime lead when Bane got his 3-pointer from the wing to go down ahead of the

The second half was basically a back-and-forth affair with a total of 12 lead changes and eight ties

TCU's biggest second-half lead was three, 40-37 with 15 minutes remaining before West Virginia edged back out in front, 45-43, on an Elijah Macon basket. The two teams exchanged baskets until the Mountaineers began to open some room with four minutes to go.

Nathan Adrian's layup put West Virginia ahead 58-55 with 3:45 to go. After TCU's Vladimir Brodziansky was unable to convert a one-andone, Tarik Phillip added two free throws at the other end to push the Mountaineers' lead to five, 60-55.

But Brodziansky answered with a 3 with 2:13 remaining and Jaylen Fisher's two free throws made it a one-point game with 50 seconds to

Alex Robinson could have given TCU the lead with 10 seconds left, but he only got one of his two free throws to go down to tie the game at 60.

For the third straight game, Carter led West Virginia with 15 points, despite shooting just six of 16 from the floor. Adrian contributed 13 points and a team-best eight rebounds, while Macon had a solid eight points and five rebounds - all five boards coming on the offensive glass.

West Virginia improved to 11-0 all-time against TCU with a 5-0 record in games at TCU.

# **Game #30**

No. 11/11 Baylor 71, No. 10/10 West Virginia 62 Feb. 27, 2017 • Ferrell Center Waco, Texas

#### West Virginia 62 • 23-7(11-6)#10/10

|    |                      |          | Lotal      | 3-Ptr    |        | Re  | boun  | ds  |      |    |     |     |     |     |       |
|----|----------------------|----------|------------|----------|--------|-----|-------|-----|------|----|-----|-----|-----|-----|-------|
| 22 | Player               |          | FG-FGA     | FG-FGA   | FT-FTA | Off | Def   | Tot | PF   | TP | A   | TO  | Blk | Stl | Mir   |
| 11 | Adrian, Nathan       | f        | 1-5        | 0-3      | 0-0    | 0   | - 1   | - 1 | 4    | 2  | 2   | 1   | 1   | 0   | 16    |
| 45 | Macon, Elijah        | f        | 5-8        | 0-0      | 1-5    | - 1 | 3     | 4   | 3    | 11 | - 1 | 0   | 0   | - 1 | 23    |
| 02 | Carter, Jevon        | g        | 6-14       | 2-4      | 4-4    | 4   | 5     | 9   | 4    | 18 | - 1 | 2   | 0   | 3   | 38    |
| 04 | Miles Jr., Daxter    | g        | 2-3        | 1-2      | 2-2    | 0   | 0     | 0   | 3    | 7  | 3   | 2   | 0   | 0   | 17    |
| 12 | Phillip, Tarik       | g        | 4-11       | 0-1      | 4-4    | 3   | 0     | 3   | 2    | 12 | 3   | - 1 | 0   | 2   | 31    |
| 00 | Myers, Teyvon        |          | 2-4        | 0-1      | 2-2    | 0   | 0     | 0   | 2    | 6  | 3   | 0   | 0   | - 1 | 15    |
| 03 | Bolden, James        |          | 0-1        | 0-0      | 0-0    | 0   | 0     | 0   | - 1  | 0  | 0   | 0   | 0   | - 1 |       |
| 14 | Harler, Chase        |          | 0-1        | 0-1      | 0-0    | 0   | 0     | 0   | 1    | 0  | -1  | 0   | 0   | 0   | - 2   |
| 15 | West, Lamont         |          | 1-7        | 0-3      | 2-2    | 0   | 2     | 2   | 3    | 4  | 0   | 0   | 0   | 0   | 22    |
| 20 | Watkins, Brandon     |          | 0-1        | 0-0      | 0-0    | 0   | - 1   | - 1 | 2    | 0  | 0   | 2   | 0   | 0   | 9     |
| 25 | Bender, Maciej       |          | 1-3        | 0-0      | 0-0    | - 1 | 0     | - 1 | -1   | 2  | - 1 | 0   | 2   | 0   | 17    |
| 50 | Konate, Sagaba       |          | 0-1        | 0-0      | 0-0    | 0   | 2     | 2   | 3    | 0  | 0   | 0   | 0   | 0   | - 7   |
|    | Team                 |          |            |          |        | 0   | 0     | 0   |      |    |     |     |     |     |       |
|    | Totals               |          | 22-59      | 3-15     | 15-19  | 9   | 14    | 23  | 29   | 62 | 15  | 8   | 3   | 8   | 200   |
|    | FG % 1st Half: 10-28 |          |            | 2-31 38. |        |     | 22-59 |     | 7.3% |    |     |     |     |     | Deadb |
|    | FG % 1st Half: 1-6   |          |            | 2-9 22.  |        |     | 3-15  |     | 0.0% |    |     |     |     | R   | ebour |
|    | FT % 1st Half: 9-11  | 81.8% 2r | nd half: 6 | 3-8 75.  | 0% Gai | me: | 15-19 | 1 7 | 8.9% |    |     |     |     |     | - 4   |

#### Baylor 71 + 24-6(11-6)#11/11

| Da | yioi / i - 24-0(11-0)#11/ |        |             |         |        |     |       |     |      |    |     |     |     |     |                |
|----|---------------------------|--------|-------------|---------|--------|-----|-------|-----|------|----|-----|-----|-----|-----|----------------|
|    |                           |        | Total       | 3-Ptr   |        | Re  | boun  | ds  |      |    |     |     |     |     |                |
| 22 | Player                    |        | FG-FGA      | FG-FGA  | FT-FTA | Off | Def   | Tot | PF   | TP | Α   | TO  | Blk | Stl | Min            |
| 00 | Lual-Acuil Jr., Jo        | f      | 5-7         | 0-0     | 1-2    | 3   | 7     | 10  | 4    | 11 | 0   | - 1 | - 1 | 0   | 33             |
| 05 | Motley, Johnathan         | f      | 6-12        | 0-1     | 11-11  | 3   | 5     | 8   | 3    | 23 | 2   | 2   | 3   | 0   | 35             |
| 03 | Lindsey, Jake             | g      | 1-4         | 0-0     | 4-5    | 0   | - 1   | - 1 | 2    | 6  | 4   | 2   | 0   | - 1 | 27             |
| 22 | McClure, King             | g      | 1-2         | 0-1     | 2-2    | 1   | 0     | - 1 | 0    | 4  | 0   | - 1 | 0   | 0   | 16             |
| 24 | Wainright, Ishmail        | g      | 3-5         | 0-1     | 1-4    | 3   | 5     | 8   | 3    | 7  | 2   | 3   | 0   | 2   | 36             |
| 01 | Mitchell, Wendell         |        | 1-5         | 0-1     | 2-3    | 0   | 2     | 2   | 2    | 4  | 2   | 3   | - 1 | 0   | 19             |
| 21 | Omot, Nuni                |        | 1-2         | 0-1     | 2-2    | - 1 | - 1   | 2   | -1   | 4  | 0   | 0   | 2   | 0   | 7              |
| 25 | Freeman, Al               |        | 3-6         | 3-5     | 3-5    | 0   | 2     | 2   | 3    | 12 | - 1 | 4   | 0   | 0   | 22             |
| 31 | Maston, Terry             |        | 0-2         | 0-0     | 0-0    | 2   | 0     | 2   | -1   | 0  | 0   | 2   | 0   | 0   | 5              |
|    | Team                      |        |             |         |        | 1   | 6     | 7   |      |    |     |     |     |     |                |
| _  | Totals                    |        | 21-45       | 3-10    | 26-34  | 14  | 29    | 43  | 19   | 71 | 11  | 18  | 7   | 3   | 200            |
|    |                           |        |             | -23 52  |        |     | 21-45 |     | 6.7% |    |     |     |     |     | Deadbal        |
| 3  |                           |        |             | -6 33   |        |     | 3-10  |     | 0.0% |    |     |     |     | F   | Rebound<br>4.1 |
|    | FT % 1st Half: 9-15 60.   | .0% 21 | nd half: 17 | -19 89. | 5% Ga  | me: | 26-34 | - 7 | 6.5% |    |     |     |     |     | -,1            |

Officials: R- Ray Natili, U1- James Luckie, U2- Kipp Kissing Technical fouls: West Virginia-None. Baylor-TEAM.

| y periods | 1st | 2nd | Total |               | In          | Off       | 2nd    | Fast  |            |
|-----------|-----|-----|-------|---------------|-------------|-----------|--------|-------|------------|
| ginia     | 30  | 32  | 62    | Points<br>WVU | Paint<br>34 | T/O<br>20 | Chance | Break | Beno<br>12 |
|           | 28  | 43  | 71    | BU            | 32          | 8         | 12     | 2     | 20         |

Last FG - WVU 2nd-00:29, BU 2nd-01:57. Largest lead - WVU by 8 2nd-09:04, BU by 13 2nd-00:47. WVU led for 18:11. BU led for 19:01. Game was tied for 02:45.

Eleventh-ranked Baylor used a 30-13 run over the remaining 8:33 to defeat 10th-ranked West Virginia, 71-62, before 8,203 fans at the Ferrell Center in Waco, Texas,

The Bears (24-6, 11-6), trailing 30-28 at halftime, overcame a halftime deficit to win on Senior Night for guard Ishmail Wainright.

West Virginia (23-7, 11-6) overcame an early nine-point deficit and led 49-41 with nine minutes remaining after Jevon Carter got a short jumper to go down.

But after Carter's basket, the Mountaineers hit a brick wall and looked more like a team that was playing the second-leg of a long Texas road trip

The next two minutes saw the Bears wipe out West Virginia's lead on a couple of Johnathan Motley dunks and put-back basket by Jo Lual-

Motley's layup with 7:26 remaining made it a one-point game, 49-48, and the next time down the floor Baylor got three cracks at scoring before Motley was fouled by Nathan Adrian after grabbing Wendell Mitchell's missed 3

Motley made both free throws to give the Bears their first lead of the second half, 50-49 - an advantage they would never relinquish.

For the next 5 1/2 minutes, West Virginia's only field goals were made by Carter at 6:03 on a short jumper, at 2:27 from 3 (his 1,000th career point) and with 31 seconds remaining on a driving layup.

By then, Baylor's lead swelled to double digits.

West Virginia finished the game shooting just 37.3 percent the second straight sub-40-percent shooting performance for the

Carter led West Virginia with 18 points, Tarik Phillip scored 12 and Elijah Macon added 11.

Baylor, which turned the ball over 29 times in the loss to West Virginia in Morgantown earlier in the year, turned it over 18 times but made up for it by destroying the Mountaineers on the glass, 43-23.

Carter, the team's point guard, grabbed nine rebounds while the rest of the team managed to pull down only 14 boards.

Motley led all scorers with 23 points while also grabbing eight boards. He was a perfect 11-for-11 from the free throw line.

Acuil Jr. scored 11 points and led the Bears with 10 rebounds.

- WVU finished with five Big 12 road victories in 2016-17.
- WVU now has a 13-7 record in games played in Texas. All 20 of those games have been since West Virginia joined the Big 12 Conference.









No. 10/10 West Virginia 87, No. 24/24 Iowa State 76 March 3, 2017 • WVU Coliseum Morgantown, W.Va.

Iowa State 76 • 20-10/12-6

|    |   |    | Total       | 3-Ptr                            |        | Rel | boun                    | ds  |                      |    |     |     |     |     |                           |
|----|---|----|-------------|----------------------------------|--------|-----|-------------------------|-----|----------------------|----|-----|-----|-----|-----|---------------------------|
| 20 | Player  |    | FG-FGA      | FG-FGA                           | FT-FTA | Off | Def                     | Tot | PF                   | TP | Α   | TO  | Blk | StI | Min                       |
| 33 | Young, Solomon  | f  | 0-1         | 0-0                              | 0-0    | 0   | 4                       | 4   | 4                    | 0  | 0   | 0   | 0   | 0   | 32                        |
| 11 | Morris, Monte   | g  | 5-13        | 2-5                              | 5-6    | -1  | 5                       | 6   | 3                    | 17 | 5   | - 1 | 1   | -1  | 38                        |
| 15 | Mitrou-Long, Naz  | g  | 6-13        | 6-11                             | 4-4    | 3   | 3                       | 6   | 4                    | 22 | 4   | - 1 | 0   | -1  | 36                        |
| 21 | Thomas, Matt  | g  | 5-14        | 3-9                              | 3-3    | 0   | 3                       | 3   | 1                    | 16 | - 1 | 3   | 0   | 2   | 35                        |
| 30 | Burton, Deonte  | g  | 6-13        | 2-4                              | 3-4    | 0   | 0                       | 0   | 3                    | 17 | - 1 | 5   | 2   | - 1 | 26                        |
| 01 | Weiler-Babb, Nick   |    | 1-3         | 0-1                              | 2-2    | 0   | 2                       | 2   | 3                    | 4  | 2   | - 1 | - 1 | 2   | 14                        |
| 04 | Jackson, Donovan  |    | 0-2         | 0-1                              | 0-0    | 0   | 0                       | 0   | -1                   | 0  | - 1 | - 1 | 0   | 0   | 5                         |
| 10 | Bowie, Darrell  |    | 0-1         | 0-0                              | 0-2    | - 1 | 2                       | 3   | 2                    | 0  | 0   | - 1 | 0   | 1   | 14                        |
|    | Team  |    |             |                                  |        | 3   | 2                       | 5   | 1                    |    |     | - 1 |     |     |                           |
|    | Totals  |    | 23-60       | 13-31                            | 17-21  | 8   | 21                      | 29  | 22                   | 76 | 14  | 14  | 4   | 8   | 200                       |
| 3  | FG % 1st Half: 14-30 46.7%<br>BFG % 1st Half: 9-18 50.0%<br>FT % 1st Half: 5-5 100.0% | 2r | id half: 4- | -30 30.0<br>-13 30.0<br>-16 75.0 | 8% Gar | ne: | 23-60<br>13-31<br>17-21 | 4   | 8.3%<br>1.9%<br>1.0% |    |     |     |     |     | Deadball<br>tebounds<br>3 |

#### West Virginia 87 • 24-7/12-6

|    |  |    | Total     | 3-Ptr                              |        | Re  | boun                   | ds  |                      |    |     |     |     |     |                           |
|----|--|----|-----------|------------------------------------|--------|-----|------------------------|-----|----------------------|----|-----|-----|-----|-----|---------------------------|
| 22 | Player   |    | FG-FGA    | FG-FGA                             | FT-FTA | Off | Def                    | Tot | PF                   | TP | Α   | TO  | Blk | StI | Min                       |
| 11 | Adrian, Nathan   | f  | 7-13      | 0-3                                | 2-2    | 2   | 5                      | 7   | 0                    | 16 | 3   | 2   | - 1 | - 1 | 34                        |
| 20 | Watkins, Brandon   | f  | 0-0       | 0-0                                | 0-0    | 0   | 0                      | 0   | 2                    | 0  | 0   | 0   | 2   | 0   | 8                         |
| 00 | Myers, Teyvon  | g  | 2-4       | 0-0                                | 0-0    | 0   | 3                      | 3   | 1                    | 4  | 2   | 0   | 0   | 0   | 10                        |
| 12 | Phillip, Tarik   | g  | 2-7       | 1-2                                | 2-2    | 0   | 8                      | 8   | 0                    | 7  | 10  | 4   | 0   | 3   | 33                        |
| 13 | Long, James  | g  | 1-1       | 1-1                                | 0-0    | 0   | 0                      | 0   | 0                    | 3  | 0   | 0   | 0   | 0   | 2                         |
| 02 | Carter, Jevon  |    | 3-6       | 2-3                                | 5-6    | 3   | 5                      | 8   | 3                    | 13 | 4   | 4   | 0   | - 1 | 34                        |
| 03 | Bolden, James  |    | 0-0       | 0-0                                | 0-0    | 0   | 0                      | 0   | 0                    | 0  | 0   | 0   | 0   | 0   | 0+                        |
| 04 | Miles Jr., Daxter  |    | 7-17      | 4-8                                | 5-6    | 6   | 1                      | 7   | 3                    | 23 | - 1 | 0   | 0   | 2   | 26                        |
| 15 | West, Lamont   |    | 1-4       | 0-2                                | 0-2    | 0   | 1                      | 1   | 0                    | 2  | 0   | 2   | 0   | 0   | 10                        |
| 23 | Ahmad, Esa   |    | 1-6       | 0-0                                | 3-4    | 2   | 1                      | 3   | 3                    | 5  | - 1 | - 1 | 0   | 0   | 11                        |
| 45 | Macon, Elijah  |    | 4-7       | 0-0                                | 2-2    | 2   | 3                      | 5   | 4                    | 10 | 0   | - 1 | - 1 | - 1 | 21                        |
| 50 | Konate, Sagaba   |    | 1-2       | 0-0                                | 2-2    | 2   | 3                      | 5   | 2                    | 4  | 0   | 0   | 3   | - 1 | 11                        |
|    | Team   |    |           |                                    |        | 1   | 0                      | 1   |                      |    |     | _1  |     |     |                           |
|    | Totals   |    | 29-67     | 8-19                               | 21-26  | 18  | 30                     | 48  | 18                   | 87 | 21  | 15  | 7   | 9   | 200                       |
| 3  | FG % 1st Half: 14-35 40.0%<br>FG % 1st Half: 6-11 54.5%<br>FT % 1st Half: 9-10 90.0% | 2r | d half: 2 | 5-32 46.1<br>2-8 25.1<br>2-16 75.1 | 0% Gar | me: | 29-67<br>8-19<br>21-26 | 4   | 3.3%<br>2.1%<br>0.8% |    |     |     |     |     | Deadball<br>tebounds<br>4 |

ials: Joe DeRosa, Darron George, Bret Smith inical fouls: Iowa State-TEAM. West Virginia-None. idance: 14528

| Score by periods | 1st | 2nd | Total |
|------------------|-----|-----|-------|
| Iowa State       | 42  | 34  | 76    |
| West Virginia    | 43  | 44  | 87    |

Last FG - ISU 2nd-00:20, WVU 2nd-01:12. Largest lead - ISU by 4 1st-01:39, WVU by 17 2nd-02:40. ISU led for 03:48. WVU led for 32:16. Game was tied for 03:56

| Points<br>SU | In<br>Paint<br>12 | Off<br>T/O<br>13 | 2nd<br>Chance<br>8 | Fast<br>Break<br>4 | Bench<br>4 |
|--------------|-------------------|------------------|--------------------|--------------------|------------|
| NVU          | 40                | 19               | 23                 | 4                  | 57         |
|              |                   |                  | 7 times.           |                    |            |

## Recap

West Virginia got a season-high 23 points from Daxter Miles Jr. on Senior Night to power the 10th-ranked Mountaineers to an 87-76 victory over No. 24 Iowa State in the regular season finale for both teams.

In addition to scoring 23 points, Miles grabbed seven rebounds and made five of six from the free throw line in clearly his best performance of the season.

A sell-out crowd of 14,528 helped recognize West Virginia's five seniors - Nathan Adrian, James Long, Teyvon Myers, Tarik Phillip and Brandon Watkins - which made up the starting lineup.

Long, a walk on from Charleston, set the tone by hitting a 3 on West Virginia's opening possession of the game.

There were seven ties and 10 lead changes in the first half, WVU leading by as many as six, 9-3, and lowa State holding a four-point advantage, 39-35, with 1:39 remaining.

Miles Jr. reduced that to one on a 3 and two Elijah Macon free throws the next time down the floor gave West Virginia back the lead, 40-39. A Macon block led to another Miles 3, with 49 seconds left before Monte Morris ended the first half with lowa State's ninth triple.

The Mountaineers (24-7) used a 7-0 run at the beginning of the second half to build an eight-point lead, 50-42, and the 3-point shots the Cyclones were making in the first half were not falling in the second.

lowa State (20-10) was just two of eight from behind the arc in the second half, and during a six-minute stretch late in the game when the Mountaineers built their lead to as many as 17, all of the Cyclones' points came at the free throw line off of drives to the rim.

Naz Mitrou-Long led the Cyclones with 22, but 15 of those came in the first half.

Deonte Burton, who sat a good portion of the first half after picking up two quick fouls, scored 17 to match Morris' 17.

Matt Thomas contributed 16.

Adrian, playing in front of the hometown crowd for the last time, scored 16 points, grabbed seven rebounds and handed out three assists

Jevon Carter scored 13, Macon had 10 off the bench and Phillip was close to a triple-double with seven points, eight rebounds and 10 assists.

WVU was 21 of 26 from the free throw line and had a sizable 48-29 advantage on the glass.

The victory assured West Virginia of its second straight single-digit loss season. The last time that happened was in 1982-83 when college basketball played a 26-game regular season schedule and the Mountaineers were competing in the Atlantic 10 Conference.

# **Game #32**

No. 11/11 West Virginia 63, Texas 53

March 9, 2017 ● Sprint Center

Kansas City, Mo. ● Phillips 66 Big 12 Championship

Texas 53 • 11-22, 4-14

|    |   |   | Total  | 3-Ptr                |        | Re  | boun          | ds  |              |    |    |     |     |     |              |
|----|---|---|--------|----------------------|--------|-----|---------------|-----|--------------|----|----|-----|-----|-----|--------------|
| 20 | Player                                      |   | FG-FGA | FG-FGA               | FT-FTA | Off | Def           | Tot | PF           | TP | Α  | TO  | Blk | StI | Min          |
| 31 | Allen, Jarrett                              | f | 4-10   | 0-0                  | 1-3    | 5   | 5             | 10  | 1            | 9  | 1  | 3   | 2   | 2   | 35           |
| 32 | Cleare, Shaquille                           | f | 1-1    | 0-0                  | 0-0    | 0   | - 1           | - 1 | 2            | 2  | 0  | 3   | - 1 | 0   | 17           |
| 01 | Jones, Andrew                               | g | 5-12   | 3-5                  | 0-0    | 2   | 5             | 7   | 3            | 13 | 4  | 2   | - 1 | 2   | 35           |
| 10 | Davis Jr., Eric                             | g | 1-8    | 1-4                  | 1-2    | 0   | - 1           | - 1 | 2            | 4  | 1  | - 1 | 0   | 0   | 17           |
| 12 | Roach Jr., Kerwin                           | g | 3-9    | 0-3                  | 2-6    | -1  | - 1           | 2   | 3            | 8  | 4  | 0   | 0   | - 1 | 33           |
| 03 | Young, Jacob                                |   | 0-3    | 0-1                  | 0-0    | 0   | - 1           | - 1 | 0            | 0  | 1  | 0   | 0   | 0   | 9            |
| 04 | Banks, James                                |   | 2-2    | 0-0                  | 0-0    | 0   | 4             | 4   | 0            | 4  | 0  | 0   | 3   | 0   | 15           |
| 05 | Yancy, Kendal                               |   | 3-8    | 1-3                  | 4-8    | 1   | 3             | 4   | 3            | 11 | 0  | 4   | - 1 | 0   | 26           |
| 14 | Isom, Mareik                                |   | 1-4    | 0-1                  | 0-0    | 3   | 2             | 5   | 5            | 2  | 0  | 0   | 0   | 0   | 13           |
|    | Team  |   |        |                      |        | 3   | - 1           | 4   |              |    |    | - 1 |     |     |              |
|    | Totals                                      |   | 20-57  | 5-17                 | 8-19   | 15  | 24            | 39  | 19           | 53 | 11 | 14  | 8   | 5   | 200          |
|    | FG % 1st Half: 11-28<br>BFG % 1st Half: 2-7 |   |        | -29 31.0<br>-10 30.0 |        |     | 20-57<br>5-17 |     | 5.1%<br>9.4% |    |    |     |     |     | Deadball     |
| -  | FT % 18t Half: 2-7                          |   |        | -10 30.0             |        |     | 5-17<br>8-10  |     | 9.4%         |    |    |     |     | H   | abounds<br>3 |

|    | at viigiilia 03 - 23-1, 12-0   |    |            |                                  |        |     |                        |     |                      |    |     |     |     |     |                         |
|----|--|----|------------|----------------------------------|--------|-----|------------------------|-----|----------------------|----|-----|-----|-----|-----|-------------------------|
|    |  |    | Total      | 3-Ptr                            |        | Re  | boun                   | ds  |                      |    |     |     |     |     |                         |
| zu | Player   |    | FG-FGA     | FG-FGA                           | FT-FTA | Off | Def                    | Tot | PF                   | TP | Α   | TO  | Blk | Stl | Min                     |
| 11 | Adrian, Nathan   | f  | 3-8        | 0-1                              | 0-1    | -1  | 8                      | 9   | 3                    | 6  | 4   | - 1 | 3   | - 1 | 36                      |
| 45 | Macon, Elijah  | f  | 3-7        | 0-0                              | 2-2    | 4   | 6                      | 10  | 0                    | 8  | 2   | - 1 | 0   | 0   | 20                      |
| 02 | Carter, Jevon  | g  | 7-12       | 5-8                              | 2-3    | -1  | 2                      | 3   | 3                    | 21 | 3   | 2   | - 1 | 2   | 36                      |
| 04 | Miles Jr., Daxter  | g  | 2-8        | 1-3                              | 1-4    | 1   | 3                      | 4   | 3                    | 6  | 0   | 0   | 0   | - 1 | 20                      |
| 12 | Phillip, Tarik   | g  | 2-5        | 1-1                              | 2-4    | -1  | - 1                    | 2   | 3                    | 7  | 4   | - 1 | - 1 | 0   | 32                      |
| 00 | Myers, Teyvon  |    | 1-2        | 0-0                              | 2-2    | 0   | - 1                    | - 1 | 1                    | 4  | 0   | 2   | 0   | 0   | 11                      |
| 03 | Bolden, James  |    | 0-0        | 0-0                              | 0-0    | 0   | 0                      | 0   | 0                    | 0  | 0   | 0   | 0   | 0   | - 1                     |
| 15 | West, Lamont   |    | 0-0        | 0-0                              | 0-0    | 1   | 0                      | - 1 | 1                    | 0  | - 1 | 0   | 0   | 0   | 3                       |
| 20 | Watkins, Brandon   |    | 1-2        | 0-0                              | 0-0    | 0   | - 1                    | - 1 | 2                    | 2  | 0   | 0   | 0   | 0   | 7                       |
| 23 | Ahmad, Esa   |    | 1-6        | 0-0                              | 1-4    | 2   | 2                      | 4   | 1                    | 3  | - 1 | 3   | 0   | 0   | 16                      |
| 25 | Bender, Maciej   |    | 0-0        | 0-0                              | 0-0    | -1  | - 1                    | 2   | 0                    | 0  | 0   | - 1 | 0   | 0   | 5                       |
| 50 | Konate, Sagaba   |    | 3-4        | 0-0                              | 0-0    | 0   | 4                      | 4   | 2                    | 6  | 0   | - 1 | 2   | 2   | 13                      |
|    | Team   |    |            |                                  |        | -1  | 0                      | - 1 |                      |    |     | - 1 |     |     |                         |
|    | Totals   |    | 23-54      | 7-13                             | 10-20  | 13  | 29                     | 42  | 19                   | 63 | 15  | 13  | 7   | 6   | 200                     |
| 31 | FG % 1st Half: 15-26 57.7%<br>FG % 1st Half: 6-9 66.7%<br>FT % 1st Half: 3-4 75.0% | 21 | nd half: 1 | -28 28.1<br>1-4 25.1<br>-16 43.1 | 0% Ga  | me: | 23-54<br>7-13<br>10-20 | 5   | 2.6%<br>3.8%<br>0.0% |    |     |     |     |     | Deadbo<br>teboun<br>4,1 |

als: Joe DeRosa, Kipp Kissinger, Marques Pettigrew nical Iouls: Texas-None. West Virginia-None. dance: 18972 Phillips 66 Big 12 Men's Basketball Championship Quarterfinal s #14 M. Isom fouled out with 38 seconds remaining in the second hall

|     | In                  | Off   | 2nd      | Fast        |
|-----|---------------------|-------|----------|-------------|
|     |                     | T/O   | Chance   | Break       |
| WVU | 26<br>24            | 11    | 12       | 10          |
|     | Points<br>UT<br>W/U | UT 26 | UT 26 11 | UT 26 11 12 |

Last FG - UT 2nd-05:34, WVU 2nd-04:20. Largest lead - UT by 2 1st-19:30, WVU by 13 2nd-15:25. LT lad for 01:38, WVI lied for 35:06, Game, was tied for 03:32

#### Recap

Jevon Carter scored 21 points to power 11th-ranked West Virginia to a 63-53 victory over 10th-seeded Texas in the quarterfinals of the Phillips 66 Big 12 Championship at the Sprint Center in Kansas City.

Except for a few brief moments in the first half, the Mountaineers led for almost the entire game behind the stellar outside shooting of Carter, who made seven of 12 overall and five of eight from 3.

Carter scored 16 of his game-high 21 in the first half as West Virginia built its lead to nine at intermission. With the score tied at 29. freshman forward Sagaba Konate gave the Mountaineers the lead for good on a baby hook shot in the lane, keying a 10-1 run.

Esa Ahmad added two more on a curl play, then Carter nailed a 3 from the wing and ended the first half scoring for the Mountaineers with a pair of free throws.

WVU built its lead to 13 - its biggest of the game - with a quick flurry to begin the second half. Tarik Phillip got a step-back shot to go down in the lane, Carter and Daxter Miles Jr. followed with breakaway baskets and then Konate nearly pulled down the basket with a baseline two-handed stuff to give the Mountaineers a 47-34 advantage.

From here, baskets were few and far between for WVU. The Mountaineers were stuck on 47 for nearly five minutes, allowing Texas to creep to within four with 8:30 remaining.

Teyvon Myers converted two free throws to make the margin six, 52-46, and then Adrian made two exceptional plays to get the lead back to 11. His pretty feed down in the blocks to Elijah Macon led to a basket and then he came up with the basketball along the sideline near the WVU bench and he fed Carter for a straightaway 3 at the top of the key.

That quick, 12-second spurt effectively put the game away for West Virginia.

Texas (10-22) missed all eight of its field goal attempts over the remaining 5:34 and finished the game converting just two of its last 12.

The Mountaineers were not much better, however, converting one one of their last nine and going the final 4:20 without making a field goal

For the game, West Virginia shot 42.6 percent from the field and just 50 percent (10 of 20) from the free throw line.

The Mountaineers were seven of 13 from behind the arc, five of those coming from Carter.

Macon scored eight points and grabbed 10 rebounds, while Adrian contributed six points, nine rebounds, four assists and three blocks.

## Notebook

West Virginia's 54-percent shooting from 3 was a season-high, and it was also WVU's best 3-point shooting percentage in a Big 12 Championship game.

# **Game #33**

No. 11/11 West Virginia 51, Kansas State 50 March 10, 2017 ● Sprint Center Kansas City, Mo. ● Phillips 66 Big 12 Championship

Kansas State 50 • 20-13, 8-10

| ı  |  |          | Total      | 3-Ptr              |        | Re  | boun          | ds . |              |    |     |     |     |     |                      |
|----|--|----------|------------|--------------------|--------|-----|---------------|------|--------------|----|-----|-----|-----|-----|----------------------|
|    | Player                                     |          | FG-FGA     | FG-FGA             | FT-FTA | Off | Def           | Tot  | PF           | TP | Α   | ТО  | Blk | Stl | Min                  |
| 0  | Johnson, D.J.                              | f        | 1-2        | 0-0                | 1-2    | 1   | 5             | 6    | 4            | 3  | 0   | 2   | 3   | 0   | 19                   |
| 25 | lwundu, Wesley                             | f        | 4-9        | 2-4                | 3-3    | 0   | 5             | 5    | 3            | 13 | - 1 | 0   | - 1 | 0   | 35                   |
| 33 | Wade, Dean                                 | f        | 3-7        | 0-4                | 1-2    | 2   | 4             | 6    | 2            | 7  | - 1 | 0   | 0   | 0   | 30                   |
| 00 | Stokes, Kamau                              | g        | 3-10       | 2-7                | 2-4    | 0   | 2             | 2    | 2            | 10 | 3   | 5   | 0   | 0   | 35                   |
| 08 | Brown, Barry                               | g        | 4-12       | 1-4                | 0-1    | 0   | 4             | 4    | -1           | 9  | 2   | 2   | 0   | 2   | 33                   |
| 0  | Ervin II, Carlbe                           |          | 1-2        | 0-0                | 2-2    | 0   | 6             | 6    | 1            | 4  | 2   | - 1 | 0   | 0   | 17                   |
| 10 | Maurice, Isaiah                            |          | 2-2        | 0-0                | 0-2    | 0   | 2             | 2    | -1           | 4  | - 1 | 0   | 2   | 0   | 20                   |
| 20 | Sneed, Xavier                              |          | 0-2        | 0-2                | 0-0    | 0   | 2             | 2    | 1            | 0  | 0   | 0   | 0   | 0   | 11                   |
|    | Team                                       |          |            |                    |        | 2   | 0             | 2    |              |    |     | - 1 |     |     |                      |
| -  | Totals                                     |          | 18-46      | 5-21               | 9-16   | 5   | 30            | 35   | 15           | 50 | 10  | 11  | 6   | 2   | 200                  |
|    | FG % 1st Half: 9-23<br>3FG % 1st Half: 2-9 | 22.2% 20 | nd half: 3 | -23 39.<br>-12 25. | 0% Ga  | me: | 18-46<br>5-21 | 2    | 9.1%<br>3.8% |    |     |     |     |     | Deadball<br>tebounds |

West Virginia 51 • 26-7, 12-6

|    |                      |         | Total      | 3-Ptr                           |        | Re  | boun                   | ds . |                      |     |    |     |     |     |                       |
|----|----------------------|---------|------------|---------------------------------|--------|-----|------------------------|------|----------------------|-----|----|-----|-----|-----|-----------------------|
| 22 | Player               |         | FG-FGA     | FG-FGA                          | FT-FTA | Off | Def                    | Tot  | PF                   | TP  | Α  | TO  | Blk | Stl | Min                   |
| 11 | Adrian, Nathan       | f       | 2-9        | 1-4                             | 0-0    | 2   | 1                      | 3    | 1                    | 5   | 1  | - 1 | - 1 | 1   | 38                    |
| 23 | Ahmad, Esa           | f       | 4-10       | 2-3                             | 5-7    | 4   | 6                      | 10   | 4                    | 15  | 2  | 3   | 0   | 0   | 28                    |
| 45 | Macon, Elijah        | f       | 3-8        | 0-0                             | 0-0    | 6   | 4                      | 10   | 4                    | 6   | 2  | 0   | - 1 | 0   | 26                    |
| 02 | Carter, Jevon        | g       | 1-12       | 1-7                             | 2-2    | 2   | 5                      | 7    | 2                    | 5   | 6  | 0   | 0   | 2   | 38                    |
| 04 | Miles Jr., Daxter    | g       | 0-4        | 0-2                             | 0-0    | 0   | 0                      | 0    | -1                   | 0   | 0  | - 1 | 0   | 0   | 7                     |
| 00 | Myers, Teyvon        |         | 0-3        | 0-1                             | 0-0    | 0   | - 1                    | - 1  | 1                    | 0   | 0  | 0   | 0   | - 1 | 5                     |
| 03 | Bolden, James        |         | 1-2        | 1-2                             | 0-0    | 0   | 0                      | 0    | -1                   | 3   | 0  | 0   | 0   | 0   | 4                     |
| 12 | Phillip, Tarik       |         | 4-8        | 3-6                             | 2-4    | 0   | 3                      | 3    | 1                    | 13  | 0  | - 1 | - 1 | - 1 | 25                    |
| 15 | West, Lamont         |         | 1-3        | 1-3                             | 0-0    | 0   | - 1                    | - 1  | -1                   | 3   | 0  | 0   | 0   | 0   | 13                    |
| 20 | Watkins, Brandon     |         | 0-0        | 0-0                             | 1-2    | 0   | 0                      | 0    | 1                    | - 1 | 0  | 0   | 0   | 0   | 5                     |
| 25 | Bender, Maciej       |         | 0-0        | 0-0                             | 0-0    | 0   | 0                      | 0    | 0                    | 0   | 0  | 0   | 0   | 0   | - 1                   |
| 50 | Konate, Sagaba       |         | 0-1        | 0-0                             | 0-0    | 1   | 5                      | 6    | 3                    | 0   | 0  | 2   | 2   | 0   | 10                    |
|    | Team                 |         |            |                                 |        | 1   | 2                      | 3    |                      |     |    |     |     |     |                       |
|    | Totals               |         | 16-60      | 9-28                            | 10-15  | 16  | 28                     | 44   | 20                   | 51  | 11 | 8   | 5   | 5   | 200                   |
| 31 | G % 1st Half: 4-17 2 | 3.5% 2r | nd half: 5 | )-28 35.<br>-11 45.<br>)-15 66. | 5% Ga  | me: | 16-60<br>9-28<br>10-15 | 3    | 6.7%<br>2.1%<br>6.7% |     |    |     |     |     | Deadbo<br>teboun<br>3 |

Attendance: 18972 2017 Phillips 66 Big 12 Men's Basketball Championship Semifinal

| Score by periods | 1st | 2nd | Total |
|------------------|-----|-----|-------|
| Kansas State     | 25  | 25  | 50    |
| West Virginia    | 16  | 35  | 51    |

Last FG - KS 2nd-02:07, WVU 2nd-01:45. Largest lead - KS by 12 2nd-16:24, WVU by 1 1st-10:41. KS led for 32:56. WVU led for 01:29. Game was fied for 0



Recap

West Virginia has made a name for itself with its tenacious, full court pressing style known as "Press Virginia."

The Mountaineers reached back to their past by using a 1-3-1 defense to pull out a hard-fought, 51-50 victory over Kansas State in the Phillips 66 Big 12 Championship semifinals in Kansas City.

The way West Virginia (26-7) was shooting the basketball, it had to do something different to change things up.

The Mountaineers shot an abysmal 18.7 percent in the first half (six of 32) by settling for jump shots - mostly from 3, they didn't force K-State to turn the basketball over, they didn't attempt a single foul shot and consequently was trailing the Wildcats by nine, 25-16 at the break.

The first-half hole West Virginia dug itself in became even deeper when a Wesley Iwundu 3 gave the Wildcats a 39-27 lead with 13:26 remaining.

Then finally Elijah Macon got a jumper to go down, Tarik Phillip hit a 3 and the Mountaineers made consecutive trips to the free throw line where Phillip and Carter were able to reduce K-State's lead to four.

The deficit was trimmed to two 39-37 when Esa Ahmad hit a

The K-State lead swelled back to five, 42-37, and then 44-39, before Ahmad's 3 with 6:24 left made it a two-point game, 44-42.

A D.J. Johnson free throw and then a Barry Brown 3 pushed K-State's lead back to six, but Carter answered with a 3 at the other end and then two Ahmad free throws with 2:18 remaining made it a onepoint game, 48-47.

Johnson's tip-in off a feed from Wesley Iwundu gave the Wildcats a 50-47 lead with 2:07 to go, but that was the final field goal K-State

Phillip answered with his third 3 with 1:45 to go to tie the game, and after three cracks at the basket. Ahmad was finally fouled by Johnson while rebounding Nathan Adrian's missed 3 with 19 seconds

Ahmad made one of two to give the Mountaineers the lead, forcing Kansas State coach Bruce Weber to call timeout with 10 seconds remaining.

Following the timeout, the best look K-State could get at the basket was a desperation, one-handed throw by Kamau Stokes from well beyond the 3-point arc with too little time left on the clock for Dean Wade to try to tip it in.

## Notebook

- West Virginia led for just 1:29 in the game.
- WVU has won seven of the last eight games vs. K-State.
- WVU won for the fourth time in school history by shooting 27 percent or less, and the first time away from home.









# No. 23/24 Iowa State 80, No. 11/11 West Virginia 74

March 11, 2017 ● Sprint Center

Kansas City, Mo. ● Phillips 66 Big 12 Championship

Iowa State 80 • 23-10, 12-6

|    |  |         | lotai      | 3-Ptr                        |        | . Ke | boun                   | as  |                      |    |    |     |     |     |                           |
|----|--|---------|------------|------------------------------|--------|------|------------------------|-----|----------------------|----|----|-----|-----|-----|---------------------------|
| 22 | Player   |         | FG-FGA     | FG-FGA                       | FT-FTA | Off  | Def                    | Tot | PF                   | TP | Α  | TO  | Blk | Stl | Min                       |
| 33 | Young, Solomon   | f       | 2-3        | 0-0                          | 2-2    | - 1  | 2                      | 3   | 4                    | 6  | 0  | 0   | 0   | 0   | 29                        |
| 11 | Morris, Monte  | 9       | 7-17       | 1-7                          | 2-3    | 2    | 4                      | 6   | 0                    | 17 | 3  | - 1 | 0   | 2   | 38                        |
| 15 | Mitrou-Long, Naz   | 9       | 4-9        | 0-5                          | 0-2    | 0    | 2                      | 2   | 2                    | 8  | 3  | 3   | 0   | 2   | 32                        |
| 21 | Thomas, Matt   | 9       | 4-6        | 2-3                          | 2-2    | - 1  | 4                      | 5   | 3                    | 12 | 0  | 0   | 0   | 0   | 30                        |
| 30 | Burton, Deonte   | 9       | 7-11       | 2-2                          | 0-0    | - 1  | 4                      | 5   | 5                    | 16 | 2  | 3   | - 1 | 3   | 34                        |
| 01 | Weiler-Babb, Nick  |         | 2-3        | 0-0                          | 1-1    | 0    | 0                      | 0   | 1                    | 5  | 1  | 2   | 0   | 3   | 13                        |
| 04 | Jackson, Donovan   |         | 2-5        | 1-2                          | 1-2    | 0    | 3                      | 3   | 3                    | 6  | 0  | 0   | 0   | 1   | 10                        |
| 10 | Bowie, Darrell   |         | 4-5        | 0-0                          | 2-3    | 3    | 3                      | 6   | 0                    | 10 | 2  | 2   | 1   | 0   | 14                        |
| 13 | Long, Jakolby  |         | 0-0        | 0-0                          | 0-0    | 0    | 0                      | 0   | 0                    | 0  | 0  | 0   | 0   | 0   | 0+                        |
|    | Team   |         |            |                              |        | 0    | 3                      | 3   |                      |    |    | 2   |     |     |                           |
|    | Totals   |         | 32-59      | 6-19                         | 10-15  | 8    | 25                     | 33  | 18                   | 80 | 11 | 13  | 2   | 11  | 200                       |
|    | FG % 1st Half: 15-28<br>FG % 1st Half: 2-7<br>FT % 1st Half: 3-6 | 28.6% 2 | nd half: 4 | -31 54.<br>-12 33.<br>-9 77. | 3% Ga  | ne:  | 32-59<br>6-19<br>10-15 | 3   | 4.2%<br>1.6%<br>6.7% |    |    |     |     |     | Deadball<br>Rebounds<br>3 |

West Virginia 74 • 26-8, 12-6

|    | •  |         | Total      | 3-Ptr                         |        | Re  | boun                  | ds  |                      |    |    |     |     |     |                           |
|----|--|---------|------------|-------------------------------|--------|-----|-----------------------|-----|----------------------|----|----|-----|-----|-----|---------------------------|
| 22 | Player   |         | FG-FGA     | FG-FGA                        | FT-FTA | Off | Def                   | Tot | PF                   | TP | Α  | то  | Blk | Stl | Min                       |
| 11 | Adrian, Nathan   | f       | 2-6        | 0-2                           | 0-0    | - 1 | 1                     | 2   | 3                    | 4  | 2  | 2   | 0   | 2   | 31                        |
| 23 | Ahmad, Esa   | f       | 4-5        | 0-1                           | 2-6    | - 1 | - 1                   | 2   | 0                    | 10 | 5  | 5   | - 1 | - 1 | 29                        |
| 45 | Macon, Elijah  | f       | 5-11       | 0-0                           | 0-1    | 2   | 4                     | 6   | 2                    | 10 | 0  | - 1 | - 1 | - 1 | 26                        |
| 02 | Carter, Jevon  | 9       | 6-10       | 4-8                           | 2-2    | 0   | 3                     | 3   | 0                    | 18 | 0  | - 1 | - 1 | 0   | 32                        |
| 04 | Miles Jr., Daxter  | 9       | 4-7        | 2-5                           | 0-0    | 0   | 3                     | 3   | 0                    | 10 | 0  | - 1 | 0   | 0   | 22                        |
| 00 | Myers, Teyvon  |         | 4-5        | 0-0                           | 1-4    | - 1 | 3                     | 4   | 3                    | 9  | 3  | 0   | 0   | 0   | 14                        |
| 03 | Bolden, James  |         | 1-2        | 1-2                           | 1-2    | 0   | 0                     | 0   | 0                    | 4  | 0  | 0   | 0   | - 1 | 3                         |
| 12 | Phillip, Tarik   |         | 3-5        | 1-2                           | 2-2    | 0   | - 1                   | - 1 | 0                    | 9  | 2  | 1   | 0   | 0   | 21                        |
| 15 | West, Lamont   |         | 0-4        | 0-3                           | 0-0    | - 1 | 0                     | - 1 | 0                    | 0  | 0  | 0   | 0   | 0   | 7                         |
| 20 | Watkins, Brandon   |         | 0-0        | 0-0                           | 0-0    | 0   | 2                     | 2   | 2                    | 0  | 0  | 0   | 0   | 0   | 5                         |
| 25 | Bender, Maciej   |         | 0-0        | 0-0                           | 0-0    | 0   | 0                     | 0   | 0                    | 0  | 0  | 0   | 0   | 0   | 2                         |
| 50 | Konate, Sagaba   |         | 0-1        | 0-0                           | 0-0    | 0   | - 1                   | - 1 | 4                    | 0  | 0  | 2   | 3   | 0   | 8                         |
|    | Team   |         |            |                               |        | 2   | 2                     | 4   | 1                    |    |    |     |     |     |                           |
|    | Totals   |         | 29-56      | 8-23                          | 8-17   | 8   | 21                    | 29  | 15                   | 74 | 12 | 13  | 6   | 5   | 200                       |
|    | FG % 1st Half: 12-25<br>IFG % 1st Half: 3-11<br>FT % 1st Half: 2-3 | 27.3% 2 | nd half: 5 | -31 54.<br>-12 41.<br>-14 42. | 7% Ga  | ne: | 29-56<br>8-23<br>8-17 | 3   | 1.8%<br>4.8%<br>7.1% |    |    |     |     |     | Deadball<br>Rebounds<br>3 |

officials: Joe DeRosa, John Higgins, Doug Sirmons echnical fouls: Iowa State-Burton, Deonte. West Virginia-Myers, Teyvon;

Attendance: 18972

2017 Phillips 66 Big 12 Men's Basketball Championship Fin.

Most Outstanding Player: M. Morris (ISU)

All-Tournament Team: D. Burton (ISU), M. Thomas (ISU), T. Phillip (WV

I. Carter (MVII)

| Score by periods | 1st | 2nd | Total |
|------------------|-----|-----|-------|
| Iowa State       | 35  | 45  | 80    |
| West Virginia    | 29  | 45  | 74    |

ISU 2nd-01:22, WVU 2nd-00:01.

| Points<br>ISU<br>WVU | In<br>Paint<br>38<br>32 | Off<br>T/O<br>14<br>15 | 2nd<br>Chance<br>14<br>10 | Fast<br>Break<br>15<br>4 | Benci<br>21<br>22 |
|----------------------|-------------------------|------------------------|---------------------------|--------------------------|-------------------|
|----------------------|-------------------------|------------------------|---------------------------|--------------------------|-------------------|

Score tied - 5 tin

#### Recap

For the second straight year, West Virginia advanced to the finals of the Phillips 66 Big 12 Championship, and for the second time the Mountaineers came up short, this time losing to lowa State 80-74.

In 2016, West Virginia reached the finals before falling to Kansas 81-71.

Playing before an overwhelmingly pro-lowa State crowd that cheered every good play made by the Cyclones, West Virginia (26-8) was unable to slow down lowa State's Monte Morris, who scored 17, and Deonte Burton, who contributed 16.

lowa State won the game, in part, because it got nearly every loose ball near its basket. The Cyclones also out-rebounded the much bigger and more physical Mountaineers, 33-29, and they got just enough 3-point shooting to hold off another second-half WVU surge.

After leading 35-29 at intermission, lowa State came out firing with back-to-back triples by Burton and Matt Thomas to open up a 10-point load.

The Cydone advantage swelled to 12 three different times, the latest coming with 13:14 remaining before the Mountaineers began chipping away.

An Esa Ahmad layup with nine minutes to go reduced lowa State's lead to seven, 60-53, and a Teyvon Myers driving layup made it a five-point game with 5:48 left.

But lowa State (23-10) answered with layups by Morris and Solomon Young to push the advantage back to nine, 69-60.

The Cyclones managed to keep it an eight-to-10-point game until Carter's 3 ahead of the horn made the final margin six.

WVU also hurt itself at the free throw line when it was chasing lowa State. During one stretch, the Mountaineers missed six consecutive free throws and finished the game converting only eight of 17 for 47.1

West Virginia got off to a strong start, building an early 12-4 lead on baskets by Elijah Macon, Daxter Miles Jr. and Jevon Carter - two of those 3s coming from Miles and Carter - and the Mountaineers led by eight, 16-8, following an Nathan Adrian steal and dunk.

lowa State took its first lead of the game with 5:12 remaining in the half when Darrell Bowie was fouled by Adrian while scoring dose to the basket. He converted the free throw to give Cydones a 23-22 advantage.

## Notebook

 Jevon Carter and Tarik Phillip were named to the Phillips 66 Big 12 All-Tournament Team.









# 2016-17 Mountaineer Basketball West Virginia Combined Team Statistics (as of Mar 12, 2017) All games



Overall record: 26-8 Conf: 12-6 Home: 16-2 Away: 6-4 Neutral: 4-2

|    |                   |       |      |      | Total    |      | 3-Point |      | F-Throw |      | Rebounds |     |      |      |     |    |     |     |     |     |      |      |
|----|-------------------|-------|------|------|----------|------|---------|------|---------|------|----------|-----|------|------|-----|----|-----|-----|-----|-----|------|------|
| ## | Player            | gp-gs | min  | avg  | fg-fga   | fg%  | 3fg-fga | 3fg% | ft-fta  | ft%  | off      | def | tot  | avg  | pf  | dq | a   | to  | blk | stl | pts  | avg  |
| 02 | Carter, Jevon     | 34-33 | 1079 | 31.7 | 150-337  | .445 | 62-167  | .371 | 82-106  | .774 | 34       | 133 | 167  | 4.9  | 84  | 0  | 132 | 63  | 8   | 89  | 444  | 13.1 |
| 23 | Ahmad, Esa        | 31-29 | 734  | 23.7 | 121-251  | .482 | 14-37   | .378 | 92-141  | .652 | 58       | 73  | 131  | 4.2  | 64  | 1  | 54  | 62  | 19  | 30  | 348  | 11.2 |
| 11 | Adrian, Nathan    | 34-34 | 1028 | 30.2 | 116-274  | .423 | 32-105  | .305 | 71-97   | .732 | 88       | 114 | 202  | 5.9  | 70  | 0  | 100 | 51  | 14  | 46  | 335  | 9.9  |
| 12 | Phillip, Tarik    | 34-15 | 830  | 24.4 | 101-245  | .412 | 33-85   | .388 | 83-115  | .722 | 22       | 77  | 99   | 2.9  | 65  | 1  | 106 | 53  | 11  | 62  | 318  | 9.4  |
| 04 | Miles Jr., Daxter | 30-23 | 613  | 20.4 | 96-213   | .451 | 37-110  | .336 | 34-59   | .576 | 33       | 33  | 66   | 2.2  | 60  | 0  | 46  | 26  | 2   | 38  | 263  | 8.8  |
| 45 | Macon, Elijah     | 32-24 | 492  | 15.4 | 79-140   | .564 | 0-0     | .000 | 39-63   | .619 | 53       | 77  | 130  | 4.1  | 70  | 1  | 18  | 28  | 13  | 8   | 197  | 6.2  |
| 00 | Myers, Teyvon     | 34-1  | 456  | 13.4 | 76-172   | .442 | 12-29   | .414 | 43-62   | .694 | 15       | 33  | 48   | 1.4  | 36  | 0  | 52  | 36  | 1   | 21  | 207  | 6.1  |
| 15 | West, Lamont      | 34-0  | 410  | 12.1 | 60-152   | .395 | 33-95   | .347 | 38-48   | .792 | 24       | 41  | 65   | 1.9  | 55  | 0  | 16  | 11  | 8   | 9   | 191  | 5.6  |
| 20 | Watkins, Brandon  | 33-9  | 405  | 12.3 | 63-106   | .594 | 0-0     | .000 | 23-44   | .523 | 33       | 60  | 93   | 2.8  | 59  | 1  | 8   | 20  | 18  | 12  | 149  | 4.5  |
| 50 | Konate, Sagaba    | 34-1  | 379  | 11.1 | 59-104   | .567 | 0-0     | .000 | 27-42   | .643 | 43       | 57  | 100  | 2.9  | 71  | 0  | 9   | 31  | 51  | 14  | 145  | 4.3  |
| 03 | Bolden, James     | 25-0  | 153  | 6.1  | 32-69    | .464 | 22-49   | .449 | 8-14    | .571 | 7        | 14  | 21   | 8.0  | 21  | 0  | 8   | 9   | 1   | 8   | 94   | 3.8  |
| 13 | Long, James       | 13-1  | 72   | 5.5  | 8-19     | .421 | 7-15    | .467 | 2-3     | .667 | 1        | 2   | 3    | 0.2  | 7   | 0  | 3   | 2   | 0   | 8   | 25   | 1.9  |
| 25 | Bender, Maciej    | 23-0  | 148  | 6.4  | 13-38    | .342 | 1-6     | .167 | 9-16    | .563 | 14       | 15  | 29   | 1.3  | 15  | 0  | 8   | 5   | 10  | 2   | 36   | 1.6  |
| 14 | Harler, Chase     | 16-0  | 95   | 5.9  | 8-28     | .286 | 4-13    | .308 | 3-7     | .429 | 1        | 5   | 6    | 0.4  | 11  | 0  | 8   | 4   | 0   | 6   | 23   | 1.4  |
| 21 | Routt, Logan      | 11-0  | 31   | 2.8  | 4-5      | .800 | 0-0     | .000 | 4-6     | .667 | 8        | 4   | 12   | 1.1  | 6   | 0  | 1   | 2   | 3   | 0   | 12   | 1.1  |
|    | Team              |       |      |      |          |      |         |      |         |      | 53       | 43  | 96   |      | 5   |    |     | 14  |     |     |      |      |
|    | Total             | 34    | 6925 |      | 986-2153 | .458 | 257-711 | .361 | 558-823 | .678 | 487      | 781 | 1268 | 37.3 | 699 | 4  | 569 | 417 | 159 | 353 | 2787 | 82.0 |
|    | Opponents         | 34    | 6925 |      | 759-1791 | .424 | 227-650 | .349 | 510-755 | .675 | 374      | 805 | 1179 | 34.7 | 724 | 23 | 410 | 695 | 132 | 190 | 2255 | 66.3 |

| TEAM STATISTICS        | WVU      | OPP      |    | Date     | Opponent                 |     | Score  | Att.  |
|------------------------|----------|----------|----|----------|--------------------------|-----|--------|-------|
| SCORING                | 2787     | 2255     | _  | 11/11/16 | MOUNT ST. MARY'S         | W   | 87-59  | 10510 |
| Points per game        | 82.0     | 66.3     |    | 11/14/16 | MISSISSIPPI VALLEY STATE | W   | 107-66 | 7807  |
| Scoring margin         | +15.6    | -        | +  | 11/20/16 | NEW HAMPSHIRE            | W   | 100-41 | 8842  |
| FIELD GOALS-ATT        | 986-2153 | 759-1791 | ^  | 11/24/16 | vs Illinois              | W   | 89-57  | 2451  |
| Field goal pct         | .458     | .424     | ^  | 11/25/16 | vs Temple                | L   | 77-81  | 3713  |
| 3 POINT FG-ATT         | 257-711  | 227-650  | +  | 11/28/16 | MANHATTAN                | W   | 108-61 | 8190  |
| 3-point FG pct         | .361     | .349     |    | 12/03/16 | at Virginia              | W   | 66-57  | 14623 |
| 3-pt FG made per game  | 7.6      | 6.7      | #  | 12/07/16 | vs Western Carolina      | W   | 90-37  | 8384  |
| FREE THROWS-ATT        | 558-823  | 510-755  |    | 12/10/16 | VMI                      | W   | 90-55  | 9023  |
| Free throw pct         | .678     | .675     |    | 12/17/16 | UMKC                     | W   | 112-67 | 8800  |
| F-Throws made per game | 16.4     | 15.0     |    | 12/20/16 | RADFORD                  | W   | 84-57  | 8311  |
| REBOUNDS               | 1268     | 1179     |    | 12/23/16 | NORTHERN KENTUCKY        | W   | 92-61  | 10197 |
| Rebounds per game      | 37.3     | 34.7     | *  | 12/30/16 | at Oklahoma State        | W   | 92-75  | 13611 |
| Rebounding margin      | +2.6     | -        | *  | 01/03/17 | at Texas Tech            | Lot | 76-77  | 10013 |
| ASSISTS                | 569      | 410      | *  | 01/07/17 | TCU                      | W   | 82-70  | 12568 |
| Assists per game       | 16.7     | 12.1     | *  | 01/10/17 | BAYLOR                   | W   | 89-68  | 14632 |
| TURNOVERS              | 417      | 695      | *  | 01/14/17 | at Texas                 | W   | 74-72  | 10751 |
| Turnovers per game     | 12.3     | 20.4     | *  | 01/18/17 | OKLAHOMA                 | Lot | 87-89  | 11895 |
| Turnover margin        | +8.2     | -        | *  | 01/21/17 | at Kansas State          | L   | 75-79  | 12528 |
| Assist/turnover ratio  | 1.4      | 0.6      | *  | 01/24/17 | KANSAS                   | W   | 85-69  | 13694 |
| STEALS                 | 353      | 190      | \$ | 01/28/17 | TEXAS A&M                | W   | 81-77  | 12836 |
| Steals per game        | 10.4     | 5.6      | *  | 01/31/17 | at Iowa State            | W   | 85-72  | 14384 |
| BLOCKS                 | 159      | 132      | *  | 02/04/17 | OKLAHOMA STATE           | L   | 75-82  | 14225 |
| Blocks per game        | 4.7      | 3.9      | *  | 02/08/17 | at Oklahoma              | W   | 61-50  | 8608  |
| ATTENDANCE             | 204742   | 186971   | *  | 02/11/17 | KANSAS STATE             | W   | 85-66  | 14074 |
| Home games-Avg/Game    | 18-11375 | 10-11551 | *  | 02/13/17 | at Kansas                | Lot | 80-84  | 16300 |
| Neutral site-Avg/Game  | -        | 6-11911  | *  | 02/18/17 | TEXAS TECH               | Wo2 | 83-74  | 14150 |
|                        |          |          | *  | 02/20/17 | TEXAS                    | W   | 77-62  | 10460 |
| Score by Periods 1st   |          |          | *  | 02/25/17 | at TCU                   | W   | 61-60  | 6486  |
| West Virginia 1338     |          | 3 2787   | *  | 02/27/17 | at Baylor                | L   | 62-71  | 8203  |
| Opponents 1029         | 1181 41  | 4 2255   | *  | 03/03/17 | IOWÁ STATE               | W   | 87-76  | 14528 |
|                        |          |          | !  | 03/09/17 | vs Texas                 | W   | 63-53  | 18972 |
|                        |          |          | ļ. | 03/10/17 | vs Kansas State          | W   | 51-50  | 18972 |

<sup>+</sup> NIT Season Tip-Off, Morgantown, W.Va. ^ NIT Season Tip-Off, Brooklyn, N.Y.

vs Iowa State

74-80

18972

. 03/11/17

<sup>#</sup> Charleston, W.Va.

<sup>\$</sup> SEC/Big 12 Challenge

<sup>!</sup> Phillips 66 Big 12 Championship, Kansas City, Mo.

<sup>\* =</sup> Conference game



# 2016-17 Mountaineer Basketball West Virginia Season Schedule/Results & Leaders (as of Mar 12, 2017) All games



| RECORD:        | OVERALL | HOME | AWAY | NEUTRAL |
|----------------|---------|------|------|---------|
| ALL GAMES      | 26-8    | 16-2 | 6-4  | 4-2     |
| CONFERENCE     | 12-6    | 7-2  | 5-4  | 0-0     |
| NON-CONFERENCE | 14-2    | 9-0  | 1-0  | 4-2     |

| Date     | Opponent                 |     | Score  |     | Att.  | High Points           | High Rebounds        |
|----------|--------------------------|-----|--------|-----|-------|-----------------------|----------------------|
| 11/11/16 | MOUNT ST. MARY'S         | W   | 87-59  |     | 10510 | (13)Adrian, Nathan    | (8)Watkins, Brandon  |
|          |                          |     |        |     |       |                       | (8)West, Lamont      |
| 11/14/16 | MISSISSIPPI VALLEY STATE | W   | 107-66 |     | 7807  | (15)Adrian, Nathan    | (14)Adrian, Nathan   |
| 11/20/16 | +NEW HAMPSHIRE           | W   | 100-41 |     | 8842  | (14)Ahmad, Esa        | (8)Ahmad, Esa        |
| 11/24/16 | ^vs Illinois             | W   | 89-57  |     | 2451  | (13)Adrian, Nathan    | (8)Adrian, Nathan    |
| 11/25/16 | ^vs Temple               |     | 77-81  | L   | 3713  | (19)Ahmad, Esa        | (7)Adrian, Nathan    |
| 11/28/16 | +MANHATTAN               | W   | 108-61 |     | 8190  | (19)Ahmad, Esa        | (7)Adrian, Nathan    |
| 12/03/16 | at Virginia              | W   | 66-57  |     | 14623 | (11)Carter, Jevon     | (7)Ahmad, Esa        |
| 12/07/16 | #vs Western Carolina     | W   | 90-37  |     | 8384  | (14)Ahmad, Esa        | (8)Ahmad, Esa        |
| 12/10/16 | VMI                      | W   | 90-55  |     | 9023  | (20)Miles Jr., Daxter | (10)Watkins, Brandon |
| 12/17/16 | UMKC                     | W   | 112-67 |     | 8800  | (13)Adrian, Nathan    | (7)Macon, Elijah     |
| 12/20/16 | RADFORD                  | W   | 84-57  |     | 8311  | (17)Ahmad, Esa        | (6)Adrian, Nathan    |
| 12/23/16 | NORTHERN KENTUCKY        | W   | 92-61  |     | 10197 | (16)Phillip, Tarik    | (8)Adrian, Nathan    |
| 12/30/16 | *at Oklahoma State       | W   | 92-75  |     | 13611 | (22)Miles Jr., Daxter | (8)Adrian, Nathan    |
| 01/03/17 | *at Texas Tech           |     | 76-77  | Lot | 10013 | (13)Ahmad, Esa        | (6)Ahmad, Esa        |
|          |                          |     |        |     |       |                       | (6)Adrian, Nathan    |
| 01/07/17 | *TCU                     | W   | 82-70  |     | 12568 | (22)Miles Jr., Daxter | (9)Adrian, Nathan    |
| 01/10/17 | *BAYLOR                  | W   | 89-68  |     | 14632 | (22)Adrian, Nathan    | (6)Adrian, Nathan    |
| 01/14/17 | *at Texas                | W   | 74-72  |     | 10751 | (17)Carter, Jevon     | (6)Adrian, Nathan    |
| 01/18/17 | *OKLAHOMA                |     | 87-89  | Lot | 11895 | (23)Carter, Jevon     | (11)Carter, Jevon    |
| 01/21/17 | *at Kansas State         |     | 75-79  | L   | 12528 | (20)Phillip, Tarik    | (10)Carter, Jevon    |
| 01/24/17 | *KANSAS                  | W   | 85-69  |     | 13694 | (27)Ahmad, Esa        | (8)Carter, Jevon     |
| 01/28/17 | \$TEXAS A&M              | W   | 81-77  |     | 12836 | (19)Carter, Jevon     | (9)Carter, Jevon     |
| 01/31/17 | *at Iowa State           | W   | 85-72  |     | 14384 | (23)Adrian, Nathan    | (11)Adrian, Nathan   |
| 02/04/17 | *OKLAHOMA STATE          |     | 75-82  | L   | 14225 | (21)West, Lamont      | (5)Macon, Elijah     |
| 02/08/17 | *at Oklahoma             | W   | 61-50  |     | 8608  | (17)Bolden, James     | (7)Adrian, Nathan    |
| 02/11/17 | *KANSAS STATE            | W   | 85-66  |     | 14074 | (19)Carter, Jevon     | (9)Carter, Jevon     |
|          |                          |     |        |     |       |                       | (9)West, Lamont      |
| 02/13/17 | *at Kansas               |     | 80-84  | Lot | 16300 | (20)Ahmad, Esa        | (8)Macon, Elijah     |
| 02/18/17 | *TEXAS TECH              | Wo2 | 83-74  |     | 14150 | (24)Carter, Jevon     | (12)Macon, Elijah    |
| 02/20/17 | *TEXAS                   | W   | 77-62  |     | 10460 | (24)Carter, Jevon     | (10)Carter, Jevon    |
| 02/25/17 | *at TCU                  | W   | 61-60  |     |       | (15)Carter, Jevon     | (8)Adrian, Nathan    |
| 02/27/17 | *at Baylor               |     | 62-71  | L   | 8203  | (18)Carter, Jevon     | (9)Carter, Jevon     |
| 03/03/17 | *IOWA STATE              | W   | 87-76  |     |       | (23)Miles Jr., Daxter | (8)Phillip, Tarik    |
|          |                          |     |        |     |       |                       | (8)Carter, Jevon     |
| 03/09/17 | !vs Texas                | W   | 63-53  |     | 18972 | (21)Carter, Jevon     | (10)Macon, Elijah    |
| 03/10/17 | !vs Kansas State         | W   | 51-50  |     |       | (15)Ahmad, Esa        | (10)Ahmad, Esa       |
|          |                          |     |        |     |       |                       | (10)Macon, Elijah    |
| 03/11/17 | !vs Iowa State           |     | 74-80  | L   | 18972 | (18)Carter, Jevon     | (6)Macon, Elijah     |

| Attendance Summary | Games | Attend | Avg/Game |
|--------------------|-------|--------|----------|
| Home               | 18    | 204742 | 11375    |
| Away               | 10    | 115507 | 11551    |
| Neutral            | 6     | 71464  | 11911    |
| Total              | 34    | 391713 | 11521    |

<sup>+</sup> NIT Season Tip-Off, Morgantown, W.Va.
^ NIT Season Tip-Off, Brooklyn, N.Y.
# Charleston, W.Va.
\$ SEC/Big 12 Challenge
! Phillips 66 Big 12 Championship, Kansas City, Mo.
\* = Conference game





# TEAM STATISTICS

|                        |          |        |     | Total    |      | 3-Point | ers  | Free thre | ows  |     | Rebou | ınds | - 1  |     |     |     |     |     |      |      |
|------------------------|----------|--------|-----|----------|------|---------|------|-----------|------|-----|-------|------|------|-----|-----|-----|-----|-----|------|------|
| Opponent               | Date     | Score  |     | fg-fga   | pct  | 3fg-fga | pct  | ft-fta    | pct  | off | def   | tot  | avg  | pf  | a   | t/o | blk | stl | pts  | avg  |
| MOUNT ST. MARY'S       | 11/11/16 | 87-59  | W   | 32-67    | .478 | 6-18    | .333 | 17-29     | .586 | 19  | 26    | 45   | 45.0 | 21  | 12  | 13  | 7   | 6   | 87   | 87.0 |
| MISSISSIPPI VALLEY STA | 11/14/16 | 107-66 | W   | 41-83    | .494 | 9-25    | .360 | 16-22     | .727 | 18  | 31    | 49   | 47.0 | 23  | 29  | 10  | 6   | 16  | 107  | 97.0 |
| NEW HAMPSHIRE          | 11/20/16 | 100-41 | W   | 37-68    | .544 | 15-32   | .469 | 11-20     | .550 | 10  | 26    | 36   | 43.3 | 16  | 24  | 11  | 4   | 19  | 100  | 98.0 |
| vs Illinois            | 11/24/16 | 89-57  | W   | 33-72    | .458 | 6-19    | .316 | 17-30     | .567 | 19  | 25    | 44   | 43.5 | 19  | 15  | 6   | 3   | 15  | 89   | 95.8 |
| vs Temple              | 11/25/16 | 77-81  | L   | 29-67    | .433 | 8-20    | .400 | 11-18     | .611 | 20  | 18    | 38   | 42.4 | 23  | 14  | 16  | 1   | 8   | 77   | 92.0 |
| MANHATTAN              | 11/28/16 | 108-61 | W   | 35-74    | .473 | 8-18    | .444 | 30-43     | .698 | 19  | 21    | 40   | 42.0 | 17  | 24  | 11  | 5   | 18  | 108  | 94.7 |
| at Virginia            | 12/03/16 | 66-57  | W   | 23-51    | .451 | 4-15    | .267 | 16-19     | .842 | 8   | 20    | 28   | 40.0 | 16  | 13  | 8   | 1   | 10  | 66   | 90.6 |
| vs Western Carolina    | 12/07/16 | 90-37  | W   | 30-61    | .492 | 8-26    | .308 | 22-31     | .710 | 13  | 23    | 36   | 39.5 | 13  | 24  | 13  | 8   | 21  | 90   | 90.5 |
| VMI                    | 12/10/16 | 90-55  | W   | 27-61    | .443 | 10-19   | .526 | 26-42     | .619 | 23  | 26    | 49   | 40.6 | 20  | 19  | 12  | 6   | 10  | 90   | 90.4 |
| UMKC                   | 12/17/16 | 112-67 | W   | 41-77    | .532 | 11-32   | .344 | 19-27     | .704 | 18  | 22    | 40   | 40.5 | 17  | 21  | 7   | 5   | 16  | 112  | 92.6 |
| RADFORD                | 12/20/16 | 84-57  | W   | 32-65    | .492 | 5-14    | .357 | 15-31     | .484 | 17  | 20    | 37   | 40.2 | 18  | 14  | 10  | 6   | 11  | 84   | 91.8 |
| NORTHERN KENTUCKY      | 12/23/16 | 92-61  | W   | 32-62    | .516 | 4-17    | .235 | 24-36     | .667 | 11  | 23    | 34   | 39.7 | 24  | 13  | 8   | 8   | 17  | 92   | 91.8 |
| at Oklahoma State      | 12/30/16 | 92-75  | W   | 33-60    | .550 | 6-16    | .375 | 20-26     | .769 | 13  | 20    | 33   | 39.2 | 29  | 24  | 12  | 6   | 8   | 92   | 91.8 |
| at Texas Tech          | 01/03/17 | 76-77  | Lot | 28-59    | .475 | 7-21    | .333 | 13-24     | .542 | 12  | 20    | 32   | 38.6 | 26  | 15  | 14  | 3   | 9   | 76   | 90.7 |
| TCU                    | 01/07/17 | 82-70  | W   | 33-72    | .458 | 7-23    | .304 | 9-14      | .643 | 20  | 18    | 38   | 38.6 | 18  | 23  | 9   | 5   | 8   | 82   | 90.1 |
| BAYLOR                 | 01/10/17 | 89-68  | W   | 33-69    | .478 | 9-20    | .450 | 14-23     | .609 | 14  | 18    | 32   | 38.2 | 20  | 20  | 12  | 6   | 15  | 89   | 90.1 |
| at Texas               | 01/14/17 | 74-72  | W   | 24-52    | .462 | 4-18    | .222 | 22-32     | .688 | 10  | 19    | 29   | 37.6 | 21  | 6   | 15  | 3   | 8   | 74   | 89.1 |
| OKLAHOMA               | 01/18/17 | 87-89  | Lot | 31-71    | .437 | 7-25    | .280 | 18-29     | .621 | 18  | 26    | 44   | 38.0 | 21  | 17  | 13  | 9   | 6   | 87   |      |
| at Kansas State        | 01/21/17 | 75-79  | L   | 23-55    | .418 | 8-21    | .381 | 21-24     | .875 | 14  | 23    | 37   | 37.9 | 30  | 11  | 23  | 2   | 7   | 75   | 88.3 |
| KANSAS                 | 01/24/17 | 85-69  | W   | 29-60    | .483 | 8-20    | .400 | 19-23     | .826 | 13  | 26    | 39   | 38.0 | 18  | 22  | 8   | 4   | 9   | 85   | 88.1 |
| TEXAS A&M              | 01/28/17 | 81-77  | W   | 29-65    | .446 | 11-26   | .423 | 12-23     | .522 | 17  | 19    | 36   | 37.9 | 13  | 19  | 14  | 4   | 11  | 81   | 87.8 |
| at Iowa State          | 01/31/17 | 85-72  | W   | 29-60    | .483 | 10-21   | .476 | 17-20     | .850 | 12  | 24    | 36   | 37.8 | 16  | 13  | 15  | 4   | 7   | 85   | 87.6 |
| OKLAHOMA STATE         | 02/04/17 | 75-82  | L   | 26-54    | .481 | 12-33   | .364 | 11-15     | .733 | 7   | 9     | 16   | 36.9 | 24  | 17  | 9   | 2   | 5   | 75   | 87.1 |
| at Oklahoma            | 02/08/17 | 61-50  | W   | 20-54    | .370 | 9-19    | .474 | 12-16     | .750 | 10  | 22    | 32   | 36.7 | 17  | 12  | 14  | 8   | 12  | 61   | 86.0 |
| KANSAS STATE           | 02/11/17 | 85-66  | W   | 32-64    | .500 | 4-12    | .333 | 17-21     | .810 | 13  | 34    | 47   | 37.1 | 30  | 15  | 18  | 2   | 6   | 85   | 86.0 |
| at Kansas              | 02/13/17 | 80-84  | Lot | 26-63    | .413 | 8-21    | .381 | 20-29     | .690 | 12  | 32    | 44   | 37.3 | 31  | 12  | 21  | 3   | 11  | 80   | 85.7 |
| TEXAS TECH             | 02/18/17 | 83-74  | Wot | 27-65    | .415 | 5-24    | .208 | 24-31     | .774 | 16  | 27    | 43   | 37.6 | 19  | 13  | 15  | 0   | 12  | 83   | 85.6 |
| TEXAS                  | 02/20/17 | 77-62  | W   | 28-61    | .459 | 10-24   | .417 | 11-13     | .846 | 10  | 22    | 32   | 37.4 | 18  | 20  | 12  | 5   | 7   | 77   | 85.3 |
| at TCU                 | 02/25/17 | 61-60  | W   | 24-65    | .369 | 3-14    | .214 | 10-15     | .667 | 17  | 19    | 36   | 37.3 | 20  | 14  | 11  | 5   | 12  | 61   | 84.5 |
| at Baylor              | 02/27/17 | 62-71  | L   | 22-59    | .373 | 3-15    | .200 | 15-19     | .789 | 9   | 14    | 23   | 36.8 | 29  | 15  | 8   | 3   | 8   | 62   | 83.7 |
| IOWA STATE             | 03/03/17 | 87-76  | W   | 29-67    | .433 | 8-19    | .421 | 21-26     | .808 | 18  | 30    | 48   | 37.2 | 18  | 21  | 15  | 7   | 9   | 87   | 83.8 |
| vs Texas               | 03/09/17 | 63-53  | W   | 23-54    | .426 | 7-13    | .538 | 10-20     | .500 | 13  | 29    | 42   | 37.3 | 19  | 15  | 13  | 7   | 6   | 63   | 83.2 |
| vs Kansas State        | 03/10/17 | 51-50  | W   | 16-60    | .267 | 9-28    | .321 | 10-15     | .667 | 16  | 28    | 44   | 37.5 | 20  | 11  | 8   | 5   | 5   | 51   | 82.2 |
| vs Iowa State          | 03/11/17 | 74-80  | L   | 29-56    | .518 | 8-23    | .348 | 8-17      | .471 | 8   | 21    | 29   | 37.3 | 15  | 12  | 13  | 6   | 5   | 74   | 82.0 |
| West Virginia          |          | 2787   |     | 986-2153 | .458 | 257-711 | .361 | 558-823   | .678 | 487 | 781   | 1268 | 37.3 | 699 | 569 | 417 | 159 | 353 | 2787 | 82.0 |
| Opponents              |          | 2255   |     | 759-1791 | .424 | 227-650 | .349 | 510-755   | .675 | 374 | 805   | 1179 | 34.7 | 724 | 410 | 695 | 132 | 190 | 2255 | 66.3 |

Games played: 34 Points/game: 82.0 FG Pct: 45.8 3FG Pct: 36.1 FT Pct: 67.8 Rebounds/game: 37.3 Assists/game: 16.7 Turnovers/game: 12.3 Assist/turnover ratio: 1.4 Steals/game: 10.4 Blocks/game: 4.7





# OPPONENT STATISTICS

|                        |          |        |     | Total    |      | 3-Point | ers  | Free thre | ows  |     | Rebou | ınds |      |     |     |     |     |     |      |      |
|------------------------|----------|--------|-----|----------|------|---------|------|-----------|------|-----|-------|------|------|-----|-----|-----|-----|-----|------|------|
| Opponent               | Date     | Score  |     | fg-fga   | pct  | 3fg-fga | pct  | ft-fta    | pct  | off | def   | tot  | avg  | pf  | a   | t/o | blk |     | pts  | avg  |
| MOUNT ST. MARY'S       | 11/11/16 | 87-59  | W   | 19-54    | .352 | 7-24    | .292 | 14-20     | .700 | 11  | 21    | 32   | 32.0 | 25  | 10  | 21  | 5   | 6   | 59   | 59.0 |
| MISSISSIPPI VALLEY STA | 11/14/16 | 107-66 | W   | 22-54    | .407 | 5-13    | .385 | 17-27     | .630 | 9   | 27    | 36   | 34.0 | 18  | 13  | 26  | 4   | 5   | 66   | 62.5 |
| NEW HAMPSHIRE          | 11/20/16 | 100-41 | W   | 14-46    | .304 | 4-21    | .190 | 9-12      | .750 | 8   | 28    | 36   | 34.7 | 18  | 8   | 34  | 2   | 4   | 41   | 55.3 |
| vs Illinois            | 11/24/16 | 89-57  | W   | 22-56    | .393 | 4-17    | .235 | 9-17      | .529 | 16  | 24    | 40   | 36.0 | 24  | 10  | 24  | 1   | 2   | 57   | 55.8 |
| vs Temple              | 11/25/16 | 77-81  | L   | 25-52    | .481 | 10-19   | .526 | 21-24     | .875 | 10  | 23    | 33   | 35.4 | 16  | 16  | 19  | 10  | 7   | 81   | 60.8 |
| MANHATTAN              | 11/28/16 |        | W   | 22-57    | .386 | 6-22    | .273 | 11-19     | .579 | 18  | 23    | 41   | 36.3 | 30  | 10  | 40  | 6   | 5   | 61   | 60.8 |
| at Virginia            | 12/03/16 | 66-57  | W   | 22-48    | .458 | 6-19    | .316 | 7-13      | .538 | 7   | 21    | 28   | 35.1 | 17  | 13  | 14  | 3   | 4   | 57   | 60.3 |
| vs Western Carolina    | 12/07/16 | 90-37  | W   | 13-50    | .260 | 4-18    | .222 | 7-10      | .700 | 14  | 22    | 36   | 35.2 | 25  | 10  | 34  | 2   | 5   | 37   | 57.4 |
| VMI                    | 12/10/16 | 90-55  | W   | 19-54    | .352 | 8-25    | .320 | 9-16      | .563 | 13  | 16    | 29   | 34.6 | 32  | 14  | 22  | 6   | 6   | 55   | 57.1 |
| UMKC                   | 12/17/16 | 112-67 | W   | 25-54    | .463 | 9-28    | .321 | 8-14      | .571 | 10  | 25    | 35   | 34.6 | 24  | 15  | 27  | 1   | 5   | 67   | 58.1 |
| RADFORD                | 12/20/16 | 84-57  | W   | 17-46    | .370 | 8-19    | .421 | 15-25     | .600 | 15  | 25    | 40   | 35.1 | 23  | 10  | 29  | 1   | 6   | 57   | 58.0 |
| NORTHERN KENTUCKY      | 12/23/16 | 92-61  | W   | 19-48    | .396 | 2-16    | .125 | 21-32     | .656 | 13  | 26    | 39   | 35.4 | 28  | 4   | 25  | 1   | 3   | 61   | 58.2 |
| at Oklahoma State      | 12/30/16 | 92-75  | W   | 24-53    | .453 | 7-19    | .368 | 20-33     | .606 | 14  | 18    | 32   | 35.2 | 20  | 15  | 19  | 3   | 3   | 75   | 59.5 |
| at Texas Tech          | 01/03/17 | 76-77  | Lot | 25-49    | .510 | 7-13    | .538 | 20-30     | .667 | 8   | 21    | 29   | 34.7 | 25  | 16  | 13  | 4   | 1   | 77   | 60.8 |
| TCU                    | 01/07/17 | 82-70  | W   | 24-52    | .462 | 5-14    | .357 | 17-21     | .810 | 11  | 22    | 33   | 34.6 | 15  | 14  | 18  | 0   | 5   | 70   | 61.4 |
| BAYLOR                 | 01/10/17 | 89-68  | W   | 25-56    | .446 | 4-14    | .286 | 14-23     | .609 | 17  | 24    | 41   | 35.0 | 21  | 12  | 29  | 4   | 6   | 68   | 61.8 |
| at Texas               | 01/14/17 | 74-72  | W   | 23-48    | .479 | 8-22    | .364 | 18-23     | .783 | 6   | 22    | 28   | 34.6 | 23  | 12  | 19  | 4   | 4   | 72   | 62.4 |
| OKLAHOMA               | 01/18/17 | 87-89  | Lot | 35-71    | .493 | 4-16    | .250 | 15-21     | .714 | 14  | 27    | 41   | 34.9 | 23  | 11  | 12  | 5   | 7   | 89   | 63.9 |
| at Kansas State        | 01/21/17 | 75-79  | L   | 28-56    | .500 | 6-17    | .353 | 17-31     | .548 | 12  | 19    | 31   | 34.7 | 19  | 14  | 16  | 1   | 12  | 79   | 64.7 |
| KANSAS                 | 01/24/17 | 85-69  | W   | 25-59    | .424 | 13-29   | .448 | 6-15      | .400 | 13  | 19    | 32   | 34.6 | 22  | 16  | 13  | 2   | 3   | 69   | 64.9 |
| TEXAS A&M              | 01/28/17 | 81-77  | W   | 27-57    | .474 | 10-21   | .476 | 13-18     | .722 | 15  | 26    | 41   | 34.9 | 20  | 15  | 23  | 7   | 6   | 77   | 65.5 |
| at Iowa State          | 01/31/17 | 85-72  | W   | 23-58    | .397 | 10-26   | .385 | 16-19     | .842 | 12  | 21    | 33   | 34.8 | 20  | 17  | 16  | 2   | 8   | 72   | 65.8 |
| OKLAHOMA STATE         | 02/04/17 | 75-82  | L   | 25-40    | .625 | 8-13    | .615 | 24-27     | .889 | 8   | 22    | 30   | 34.6 | 20  | 12  | 19  | 0   | 4   | 82   | 66.5 |
| at Oklahoma            | 02/08/17 | 61-50  | W   | 16-48    | .333 | 6-14    | .429 | 12-17     | .706 | 12  | 25    | 37   | 34.7 | 17  | 7   | 23  | 7   | 8   | 50   | 65.8 |
| KANSAS STATE           | 02/11/17 | 85-66  | W   | 16-46    | .348 | 7-21    | .333 | 27-40     | .675 | 5   | 21    | 26   | 34.4 | 24  | 10  | 19  | 0   | 9   | 66   | 65.8 |
| at Kansas              | 02/13/17 | 80-84  | Lot | 21-61    | .344 | 9-26    | .346 | 33-44     | .750 | 12  | 30    | 42   | 34.7 | 27  | 12  | 15  | 5   | 11  | 84   | 66.5 |
| TEXAS TECH             | 02/18/17 | 83-74  | Wot | 27-56    | .482 | 7-16    | .438 | 13-19     | .684 | 5   | 25    | 30   | 34.5 | 22  | 14  | 20  | 3   | 4   | 74   | 66.8 |
| TEXAS                  | 02/20/17 | 77-62  | W   | 22-49    | .449 | 3-13    | .231 | 15-20     | .750 | 7   | 24    | 31   | 34.4 | 15  | 9   | 15  | 7   | 6   | 62   | 66.6 |
| at TCU                 | 02/25/17 | 61-60  | W   | 20-46    | .435 | 8-17    | .471 | 12-20     | .600 | 9   | 29    | 38   | 34.5 | 18  | 14  | 21  | 9   | 6   | 60   | 66.4 |
| at Baylor              | 02/27/17 | 62-71  | L   | 21-45    | .467 | 3-10    | .300 | 26-34     | .765 | 14  | 29    | 43   | 34.8 | 19  | 11  | 18  | 7   | 3   | 71   | 66.5 |
| IOWA STATE             | 03/03/17 | 87-76  | W   | 23-60    | .383 | 13-31   | .419 | 17-21     | .810 | 8   | 21    | 29   | 34.6 | 22  | 14  | 14  | 4   | 8   | 76   | 66.8 |
| vs Texas               | 03/09/17 | 63-53  | W   | 20-57    | .351 | 5-17    | .294 | 8-19      | .421 | 15  | 24    | 39   | 34.7 | 19  | 11  | 14  | 8   | 5   | 53   | 66.4 |
| vs Kansas State        | 03/10/17 | 51-50  | W   | 18-46    | .391 | 5-21    | .238 | 9-16      | .563 | 5   | 30    | 35   | 34.7 | 15  | 10  | 11  | 6   | 2   | 50   | 65.9 |
| vs Iowa State          | 03/11/17 | 74-80  | L   | 32-59    | .542 | 6-19    | .316 | 10-15     | .667 | 8   | 25    | 33   | 34.7 | 18  | 11  | 13  | 2   | 11  | 80   | 66.3 |
| Opponents              |          | 2255   |     | 759-1791 | .424 | 227-650 | .349 | 510-755   | .675 | 374 | 805   | 1179 | 34.7 | 724 | 410 | 695 | 132 | 190 | 2255 | 66.3 |
| West Virginia          |          | 2787   |     | 986-2153 | .458 | 257-711 | .361 | 558-823   | .678 | 487 | 781   | 1268 | 37.3 | 699 | 569 | 417 | 159 | 353 | 2787 | 82.0 |
|                        |          |        |     |          |      |         |      |           |      |     |       |      |      |     |     |     |     |     |      |      |

Games played: 34 Points/game: 66.3 FG Pct: 42.4 3FG Pct: 34.9 FT Pct: 67.5 Rebounds/game: 34.7 Assists/game: 12.1 Turnovers/game: 20.4 Assist/turnover ratio: 0.6 Steals/game: 5.6 Blocks/game: 3.9



# 2016-17 Mountaineer Basketball West Virginia Points-Rebounds-Assists (as of Mar 12, 2017) All games



|  |  |   |   | 00  | 02   | 03  | 04  | 11  | 12  | 13  |
|--|--|---|---|---|--|---|---|---|---|---|
| Opponent   | Date   | Score   |   | MYERS,TEYV  | CARTER,JEV   | BOLDEN,JAM  | MILES JR.,  | ADRIAN,NAT  | PHILLIP,TA  | LONG, JAMES   |
| MOUNT ST. MARY'S   | 11/11/16   | 87-59   | W   | 8-1-1   | 10-2-2   | 6-2-0   | DNP   | 13-3-3  | 9-3-2   | 0-0-0   |
| MISSISSIPPI VALLEY STAT  |  |   | W   | 12-4-1  | 10-1-8   | 5-3-1   | DNP   | 15-14-6   | 9-5-3   | 0-0-0   |
| NEW HAMPSHIRE<br>vs Illinois   | 11/20/16<br>11/24/16   | 100-41<br>89-57   | W   | 11-3-2<br>8-2-1   | 12-3-3<br>10-6-5   | 6-0-2<br>3-1-0  | DNP<br>8-0-2  | 12-7-4<br>13-8-3  | 10-5-4<br>7-2-0   | 6-0-2<br>0-0-0  |
| vs Temple  | 11/25/16   | 77-81   | L   | 15-1-0  | 6-4-2  | DNP   | 3-2-3   | 13-7-4  | 13-3-1  | DNP   |
| MANHÁTTAN  | 11/28/16   | 108-61  | W   | 6-3-2   | 6-4-4  | 5-4-0   | 11-3-2  | 15-7-5  | 3-2-2   | 10-0-1  |
| at Virginia  | 12/03/16<br>12/07/16   | 66-57<br>90-37  | W   | 6-0-2<br>10-1-1   | 11-2-5<br>13-1-2   | DNP<br>5-0-1  | 7-1-0<br>7-2-3  | 10-5-4<br>2-1-4   | 7-2-2<br>8-3-5  | DNP   |
| vs Western Carolina<br>VMI   | 12/07/16   | 90-37   | W   | 9-0-1   | 4-4-7  | 9-2-0   | 7-2-3<br>20-2-3   | 2-1-4   | 6-3-3<br>5-3-3  | 0-0-0<br>0-1-0  |
| UMKC   | 12/17/16   | 112-67  | W   | 10-2-1  | 10-3-6   | 2-0-0   | 12-1-3  | 13-3-2  | 5-3-5   | 6-0-0   |
| RADFORD  | 12/20/16   | 84-57   | W   | 2-1-0   | 15-4-5   | 0-2-0   | 8-2-0   | 9-6-2   | 13-4-5  | 0-1-0   |
| NORTHERN KENTUCKY at Oklahoma State  | 12/23/16   | 92-61   | W   | 13-1-2  | 11-7-4<br>15-3-6   | 2-0-0   | 9-1-0<br>22-2-3   | 9-8-3   | 16-1-2<br>4-3-8   | 0-1-0   |
| at Texas Tech  | 12/30/16<br>01/03/17   | 92-75<br>76-77  | W   | 3-0-4<br>5-0-3  | 11-4-6   | DNP<br>DNP  | 4-3-1   | 9-8-3<br>10-6-3   | 4-3-8<br>9-1-0  | DNP<br>DNP  |
| TCU  | 01/07/17   | 82-70   | W   | 0-2-1   | 13-2-5   | DNP   | 22-7-2  | 4-9-5   | 3-0-6   | DNP   |
| BAYLOR   | 01/10/17   | 89-68   | W   | 6-0-2   | 17-3-7   | 3-0-0   | 5-1-3   | 22-6-2  | 11-2-2  | 0-0-0   |
| at Texas   | 01/14/17   | 74-72<br>87-89  | W   | 16-1-0<br>5-1-2   | 17-4-3<br>23-11-6  | DNP<br>DNP  | 7-1-1<br>8-2-2  | 8-6-0<br>14-7-2   | 12-4-1<br>9-7-0   | DNP<br>DNP  |
| OKLAHOMA<br>at Kansas State  | 01/18/17<br>01/21/17   | 75-79   | L<br>L  | 5-1-2<br>4-1-1  | 23-11-0<br>14-10-1   | 0-0-0   | 8-2-2<br>11-6-2   | 9-5-3   | 20-3-1  | DNP   |
| KANSAS   | 01/24/17   | 85-69   | W   | 0-1-1   | 9-8-9  | DNP   | 10-2-3  | 11-5-2  | 10-4-4  | DNP   |
| TEXAS A&M  | 01/28/17   | 81-77   | W   | 4-0-1   | 19-9-2   | 3-0-0   | 10-0-3  | 5-6-4   | 8-1-1   | DNP   |
| at Iowa State  | 01/31/17   | 85-72<br>75-82  | W   | 8-2-3   | 4-1-4  | 8-1-0   | 9-2-3<br>4-0-1  | 23-11-0<br>9-3-3  | 15-3-1<br>15-1-5  | DNP<br>DNP  |
| OKLAHOMA STATE at Oklahoma   | 02/04/17<br>02/08/17   | 61-50   | L<br>W  | 4-0-3<br>0-2-2  | 9-3-2<br>7-2-2   | 0-0-1<br>17-2-1   | 4-0-1<br>DNP  | 9-3-3<br>13-7-2   | 4-2-3   | DNP   |
| KANSAS STATE   | 02/11/17   | 85-66   | W   | 4-4-3   | 19-9-2   | 9-2-0   | 2-1-0   | 7-5-0   | 7-4-6   | 0-0-0   |
| at Kansas  | 02/13/17   | 80-84   | L   | 3-1-0   | 11-5-1   | 4-2-2   | 4-3-0   | 10-7-6  | 18-3-2  | DNP   |
| TEXAS TECH<br>TEXAS  | 02/18/17<br>02/20/17   | 83-74<br>77-62  | W   | 0-2-0<br>4-1-4  | 24-7-2<br>24-10-4  | 0-0-0<br>0-0-0  | 11-4-0<br>0-3-1   | 3-4-3<br>6-2-2  | 15-2-6<br>1-3-4   | DNP<br>DNP  |
| at TCU   | 02/25/17   | 61-60   | W   | 8-2-0   | 15-5-3   | DNP   | 3-1-1   | 13-8-5  | 4-3-3   | DNP   |
| at Baylor  | 02/27/17   | 62-71   | L   | 6-0-3   | 18-9-1   | 0-0-0   | 7-0-3   | 2-1-2   | 12-3-3  | DNP   |
| IOWÁ STATE   | 03/03/17   | 87-76   | W   | 4-3-2   | 13-8-4   | 0-0-0   | 23-7-1  | 16-7-3  | 7-8-10  | 3-0-0   |
| vs Texas<br>vs Kansas State  | 03/09/17<br>03/10/17   | 63-53<br>51-50  | W   | 4-1-0<br>0-1-0  | 21-3-3<br>5-7-6  | 0-0-0<br>3-0-0  | 6-4-0<br>0-0-0  | 6-9-4<br>5-3-1  | 7-2-4<br>13-3-0   | DNP<br>DNP  |
| vs Iowa State  | 03/10/17   | 74-80   | W   | 9-4-3   | 18-3-0   | 4-0-0   | 10-3-0  | 4-2-2   | 9-1-2   | DNP   |
|  |  |   |   |   |  |   |   |   |   |   |
|  |  |   |   | 1/  | 15   | 20  | 21  | າາ  | 25  | 45  |
| Opponent   | Date   | Score   |   | 14<br>HARLER,CHA  | 15<br>WEST,LAMON   | 20<br>WATKINS,BR  | 21<br>ROUTT,LOGA  | 23<br>AHMAD,ESA   | 25<br>BENDER,MAC  | 45<br>MACON,ELIJ  |
| MOUNT ST. MARY'S   | 11/11/16   | 87-59   | W   | HARLER,CHA<br>1-2-0   | WEST,LAMON<br>7-8-0  | WATKINS,BR<br>9-8-1   | ROUTT,LOGA<br>DNP   | AHMAD,ESA<br>8-3-2  | BENDER,MAC<br>0-1-0   | MACON,ELIJ<br>5-3-1   |
| MOUNT ST. MARY'S<br>MISSISSIPPI VALLEY STAT  | 11/11/16<br>11/14/16   | 87-59<br>107-66   | W   | 1-2-0<br>3-0-1  | 7-8-0<br>12-1-2  | 9-8-1<br>8-7-0  | DNP<br>0-0-0  | 8-3-2<br>10-5-3   | 0-1-0<br>9-1-1  | MACON,ELIJ<br>5-3-1<br>6-1-1  |
| MOUNT ST. MARY'S<br>MISSISSIPPI VALLEY STAT<br>NEW HAMPSHIRE   | 11/11/16<br>11/14/16<br>11/20/16   | 87-59<br>107-66<br>100-41   | W<br>W  | 1-2-0<br>3-0-1<br>9-1-2   | 7-8-0<br>12-1-2<br>13-2-3  | 9-8-1<br>8-7-0<br>DNP   | DNP<br>0-0-0<br>2-2-0   | 8-3-2<br>10-5-3<br>14-8-2   | 0-1-0<br>9-1-1<br>3-1-0   | 5-3-1<br>6-1-1<br>DNP   |
| MOUNT ST. MARY'S<br>MISSISSIPPI VALLEY STAT<br>NEW HAMPSHIRE<br>vs Illinois  | 11/11/16<br>11/14/16<br>11/20/16<br>11/24/16   | 87-59<br>107-66<br>100-41<br>89-57  | W<br>W<br>W   | 1-2-0<br>3-0-1<br>9-1-2<br>0-1-0  | 7-8-0<br>12-1-2<br>13-2-3<br>7-2-1   | 9-8-1<br>8-7-0<br>DNP<br>6-2-1  | DNP<br>0-0-0<br>2-2-0<br>0-0-0  | 8-3-2<br>10-5-3<br>14-8-2<br>9-5-2  | 0-1-0<br>9-1-1<br>3-1-0<br>4-4-0  | 5-3-1<br>6-1-1<br>DNP<br>9-6-0  |
| MOUNT ST. MARY'S MISSISSIPPI VALLEY STAT NEW HAMPSHIRE vs Illinois vs Temple MANHATTAN   | 11/11/16<br>11/14/16<br>11/20/16<br>11/24/16<br>11/25/16<br>11/28/16   | 87-59<br>107-66<br>100-41<br>89-57<br>77-81<br>108-61   | W<br>W<br>W<br>L<br>W   | 1-2-0<br>3-0-1<br>9-1-2<br>0-1-0<br>DNP<br>3-1-2  | 7-8-0<br>12-1-2<br>13-2-3<br>7-2-1<br>0-1-0<br>6-1-0   | 9-8-1<br>8-7-0<br>DNP<br>6-2-1<br>4-3-0<br>7-3-1  | DNP<br>0-0-0<br>2-2-0<br>0-0-0<br>DNP<br>3-3-0  | 8-3-2<br>10-5-3<br>14-8-2<br>9-5-2<br>19-6-3<br>19-0-2  | 0-1-0<br>9-1-1<br>3-1-0<br>4-4-0<br>DNP<br>4-1-2  | 5-3-1<br>6-1-1<br>DNP<br>9-6-0<br>4-3-1<br>3-0-1  |
| MOUNT ST. MARY'S MISSISSIPPI VALLEY STAT NEW HAMPSHIRE vs Illinois vs Temple MANHATTAN at Virginia   | 11/11/16<br>11/14/16<br>11/20/16<br>11/24/16<br>11/25/16<br>11/28/16<br>12/03/16   | 87-59<br>107-66<br>100-41<br>89-57<br>77-81<br>108-61<br>66-57  | W<br>W<br>W<br>L<br>W   | 1-2-0<br>3-0-1<br>9-1-2<br>0-1-0<br>DNP<br>3-1-2<br>DNP   | 7-8-0<br>12-1-2<br>13-2-3<br>7-2-1<br>0-1-0<br>6-1-0<br>8-2-0  | 9-8-1<br>8-7-0<br>DNP<br>6-2-1<br>4-3-0<br>7-3-1<br>6-3-0   | ROUTT,LOGA  DNP 0-0-0 2-2-0 0-0-0 DNP 3-3-0 DNP   | 8-3-2<br>10-5-3<br>14-8-2<br>9-5-2<br>19-6-3<br>19-0-2<br>9-7-0   | 0-1-0<br>9-1-1<br>3-1-0<br>4-4-0<br>DNP<br>4-1-2<br>DNP   | 5-3-1<br>6-1-1<br>DNP<br>9-6-0<br>4-3-1<br>3-0-1<br>2-1-0   |
| MOUNT ST. MARY'S MISSISSIPPI VALLEY STAT NEW HAMPSHIRE vs Illinois vs Temple MANHATTAN at Virginia vs Western Carolina   | 11/11/16<br>11/14/16<br>11/20/16<br>11/24/16<br>11/25/16<br>11/28/16<br>12/03/16<br>12/07/16   | 87-59<br>107-66<br>100-41<br>89-57<br>77-81<br>108-61<br>66-57<br>90-37   | W<br>W<br>W<br>L<br>W<br>W  | 1-2-0<br>3-0-1<br>9-1-2<br>0-1-0<br>DNP<br>3-1-2<br>DNP<br>1-1-0  | WEST,LAMON 7-8-0 12-1-2 13-2-3 7-2-1 0-1-0 6-1-0 8-2-0 7-3-2   | 9-8-1<br>8-7-0<br>DNP<br>6-2-1<br>4-3-0<br>7-3-1<br>6-3-0<br>4-3-1  | ROUTT,LOGA  DNP 0-0-0 2-2-0 0-0-0 DNP 3-3-0 DNP 0-2-1   | 8-3-2<br>10-5-3<br>14-8-2<br>9-5-2<br>19-6-3<br>19-0-2<br>9-7-0<br>14-8-3   | 0-1-0<br>9-1-1<br>3-1-0<br>4-4-0<br>DNP<br>4-1-2<br>DNP<br>5-1-1  | 5-3-1<br>6-1-1<br>DNP<br>9-6-0<br>4-3-1<br>3-0-1<br>2-1-0<br>9-3-0  |
| MOUNT ST. MARY'S MISSISSIPPI VALLEY STAT NEW HAMPSHIRE vs Illinois vs Temple MANHATTAN at Virginia vs Western Carolina VMI   | 11/11/16<br>11/14/16<br>11/20/16<br>11/24/16<br>11/25/16<br>11/28/16<br>12/03/16<br>12/07/16<br>12/10/16   | 87-59<br>107-66<br>100-41<br>89-57<br>77-81<br>108-61<br>66-57<br>90-37<br>90-55<br>112-67  | W<br>W<br>W<br>L<br>W<br>W  | 1-2-0<br>3-0-1<br>9-1-2<br>0-1-0<br>DNP<br>3-1-2<br>DNP   | 7-8-0<br>12-1-2<br>13-2-3<br>7-2-1<br>0-1-0<br>6-1-0<br>8-2-0  | 9-8-1<br>8-7-0<br>DNP<br>6-2-1<br>4-3-0<br>7-3-1<br>6-3-0   | ROUTT,LOGA  DNP 0-0-0 2-2-0 0-0-0 DNP 3-3-0 DNP   | 8-3-2<br>10-5-3<br>14-8-2<br>9-5-2<br>19-6-3<br>19-0-2<br>9-7-0   | 0-1-0<br>9-1-1<br>3-1-0<br>4-4-0<br>DNP<br>4-1-2<br>DNP   | 5-3-1<br>6-1-1<br>DNP<br>9-6-0<br>4-3-1<br>3-0-1<br>2-1-0<br>9-3-0<br>8-6-1   |
| MOUNT ST. MARY'S MISSISSIPPI VALLEY STAT NEW HAMPSHIRE vs Illinois vs Temple MANHATTAN at Virginia vs Western Carolina VMI UMKC RADFORD  | 11/11/16<br>11/14/16<br>11/20/16<br>11/24/16<br>11/25/16<br>11/28/16<br>12/03/16<br>12/07/16<br>12/10/16<br>12/17/16<br>12/20/16   | 87-59<br>107-66<br>100-41<br>89-57<br>77-81<br>108-61<br>66-57<br>90-37<br>90-55<br>112-67<br>84-57   | W<br>W<br>W<br>W<br>L<br>W<br>W<br>W  | 1-2-0<br>3-0-1<br>9-1-2<br>0-1-0<br>DNP<br>3-1-2<br>DNP<br>1-1-0<br>0-0-0<br>4-0-2<br>2-0-0                             | 7-8-0<br>12-1-2<br>13-2-3<br>7-2-1<br>0-1-0<br>6-1-0<br>8-2-0<br>7-3-2<br>7-1-0<br>10-5-0<br>2-1-1   | 9-8-1<br>8-7-0<br>DNP<br>6-2-1<br>4-3-0<br>7-3-1<br>6-3-0<br>4-3-1<br>11-10-0<br>12-2-0<br>7-5-0  | ROUTT,LOGA  DNP 0-0-0 2-2-0 0-0-0 DNP 3-3-0 DNP 0-2-1 0-0-0 4-3-0 1-1-0   | 8-3-2<br>10-5-3<br>14-8-2<br>9-5-2<br>19-6-3<br>19-0-2<br>9-7-0<br>14-8-3<br>12-7-1<br>12-3-0<br>17-4-1   | 0-1-0<br>9-1-1<br>3-1-0<br>4-4-0<br>DNP<br>4-1-2<br>DNP<br>5-1-1<br>1-1-0<br>0-4-0<br>3-4-0   | 5-3-1<br>6-1-1<br>DNP<br>9-6-0<br>4-3-1<br>3-0-1<br>2-1-0<br>9-3-0<br>8-6-1<br>8-7-0<br>2-1-0   |
| MOUNT ST. MARY'S MISSISSIPPI VALLEY STAT NEW HAMPSHIRE vs Illinois vs Temple MANHATTAN at Virginia vs Western Carolina VMI UMKC RADFORD NORTHERN KENTUCKY  | 11/11/16<br>11/14/16<br>11/20/16<br>11/24/16<br>11/25/16<br>11/28/16<br>12/03/16<br>12/07/16<br>12/10/16<br>12/10/16<br>12/17/16<br>12/20/16<br>12/23/16   | 87-59<br>107-66<br>100-41<br>89-57<br>77-81<br>108-61<br>66-57<br>90-37<br>90-55<br>112-67<br>84-57<br>92-61  | W<br>W<br>W<br>L<br>W<br>W<br>W<br>W  | 1-2-0<br>3-0-1<br>9-1-2<br>0-1-0<br>DNP<br>3-1-2<br>DNP<br>1-1-0<br>0-0-0<br>4-0-2<br>2-0-0<br>0-0-0                    | 7-8-0<br>12-1-2<br>13-2-3<br>7-2-1<br>0-1-0<br>6-1-0<br>8-2-0<br>7-3-2<br>7-1-0<br>10-5-0<br>2-1-1<br>2-0-1  | 9-8-1<br>8-7-0<br>DNP<br>6-2-1<br>4-3-0<br>7-3-1<br>6-3-0<br>4-3-1<br>11-10-0<br>12-2-0<br>7-5-0<br>8-5-0   | ROUTT,LOGA  DNP 0-0-0 2-2-0 0-0-0 DNP 3-3-0 DNP 0-2-1 0-0-0 4-3-0 1-1-0 0-0-0   | 8-3-2<br>10-5-3<br>14-8-2<br>9-5-2<br>19-6-3<br>19-0-2<br>9-7-0<br>14-8-3<br>12-7-1<br>12-3-0<br>17-4-1<br>12-2-1   | 0-1-0<br>9-1-1<br>3-1-0<br>4-4-0<br>DNP<br>4-1-2<br>DNP<br>5-1-1<br>1-1-0<br>0-4-0<br>3-4-0<br>1-1-0  | 5-3-1<br>6-1-1<br>DNP<br>9-6-0<br>4-3-1<br>3-0-1<br>2-1-0<br>9-3-0<br>8-6-1<br>8-7-0<br>2-1-0<br>3-4-0  |
| MOUNT ST. MARY'S MISSISSIPPI VALLEY STAT NEW HAMPSHIRE vs Illinois vs Temple MANHATTAN at Virginia vs Western Carolina VMI UMKC RADFORD NORTHERN KENTUCKY at Oklahoma State  | 11/11/16<br>11/14/16<br>11/20/16<br>11/24/16<br>11/25/16<br>11/28/16<br>12/03/16<br>12/07/16<br>12/10/16<br>12/17/16<br>12/20/16<br>12/23/16<br>12/30/16   | 87-59<br>107-66<br>100-41<br>89-57<br>77-81<br>108-61<br>66-57<br>90-37<br>90-55<br>112-67<br>84-57<br>92-61<br>92-75   | W<br>W<br>W<br>L<br>W<br>W<br>W<br>W<br>W   | HARLER,CHA  1-2-0 3-0-1 9-1-2 0-1-0 DNP 3-1-2 DNP 1-1-0 0-0-0 4-0-2 2-0-0 DNP   | 7-8-0<br>12-1-2<br>13-2-3<br>7-2-1<br>0-1-0<br>6-1-0<br>8-2-0<br>7-3-2<br>7-1-0<br>10-5-0<br>2-1-1<br>2-0-1<br>9-2-0   | 9-8-1<br>8-7-0<br>DNP<br>6-2-1<br>4-3-0<br>7-3-1<br>6-3-0<br>4-3-1<br>11-10-0<br>12-2-0<br>7-5-0<br>8-5-0<br>9-5-0  | ROUTT,LOGA  DNP 0-0-0 2-2-0 0-0-0 DNP 3-3-0 DNP 0-2-1 0-0-0 4-3-0 1-1-0 0-0-0 DNP                                     | 8-3-2<br>10-5-3<br>14-8-2<br>9-5-2<br>19-6-3<br>19-0-2<br>9-7-0<br>14-8-3<br>12-7-1<br>12-3-0<br>17-4-1<br>12-2-1<br>9-4-0  | 0-1-0<br>9-1-1<br>3-1-0<br>4-4-0<br>DNP<br>4-1-2<br>DNP<br>5-1-1<br>1-1-0<br>0-4-0<br>3-4-0<br>1-1-0<br>DNP   | 5-3-1<br>6-1-1<br>DNP<br>9-6-0<br>4-3-1<br>3-0-1<br>2-1-0<br>9-3-0<br>8-6-1<br>8-7-0<br>2-1-0<br>3-4-0<br>DNP   |
| MOUNT ST. MARY'S MISSISSIPPI VALLEY STAT NEW HAMPSHIRE vs Illinois vs Temple MANHATTAN at Virginia vs Western Carolina VMI UMKC RADFORD NORTHERN KENTUCKY at Oklahoma State at Texas Tech TCU  | 11/11/16<br>11/14/16<br>11/20/16<br>11/24/16<br>11/25/16<br>11/28/16<br>12/03/16<br>12/07/16<br>12/10/16<br>12/17/16<br>12/20/16<br>12/20/16<br>12/23/16<br>01/03/17<br>01/07/17   | 87-59<br>107-66<br>100-41<br>89-57<br>77-81<br>108-61<br>66-57<br>90-37<br>90-55<br>112-67<br>84-57<br>92-75<br>76-77<br>82-70  | W<br>W<br>W<br>L<br>W<br>W<br>W<br>W  | 1-2-0<br>3-0-1<br>9-1-2<br>0-1-0<br>DNP<br>3-1-2<br>DNP<br>1-1-0<br>0-0-0<br>4-0-2<br>2-0-0<br>0-0-0                    | 7-8-0 12-1-2 13-2-3 7-2-1 0-1-0 6-1-0 8-2-0 7-3-2 7-1-0 10-5-0 2-1-1 2-0-1 9-2-0 10-3-0 3-1-0  | 9-8-1<br>8-7-0<br>DNP<br>6-2-1<br>4-3-0<br>7-3-1<br>6-3-0<br>4-3-1<br>11-10-0<br>12-2-0<br>7-5-0<br>8-5-0<br>9-5-0<br>8-3-0<br>8-1-1  | ROUTT,LOGA  DNP 0-0-0 2-2-0 0-0-0 DNP 3-3-0 DNP 0-2-1 0-0-0 4-3-0 1-1-0 0-0-0 DNP DNP                                 | 8-3-2<br>10-5-3<br>14-8-2<br>9-5-2<br>19-6-3<br>19-0-2<br>9-7-0<br>14-8-3<br>12-7-1<br>12-3-0<br>17-4-1<br>12-2-1<br>9-4-0<br>13-6-1<br>16-5-2  | 0-1-0<br>9-1-1<br>3-1-0<br>4-4-0<br>DNP<br>4-1-2<br>DNP<br>5-1-1<br>1-1-0<br>0-4-0<br>3-4-0<br>1-1-0<br>DNP<br>DNP<br>DNP   | 5-3-1<br>6-1-1<br>DNP<br>9-6-0<br>4-3-1<br>3-0-1<br>2-1-0<br>9-3-0<br>8-6-1<br>8-7-0<br>2-1-0<br>3-4-0<br>DNP<br>0-1-1<br>0-0-0   |
| MOUNT ST. MARY'S MISSISSIPPI VALLEY STAT NEW HAMPSHIRE vs Illinois vs Temple MANHATTAN at Virginia vs Western Carolina VMI UMKC RADFORD NORTHERN KENTUCKY at Oklahoma State at Texas Tech TCU BAYLOR   | 11/11/16<br>11/14/16<br>11/20/16<br>11/24/16<br>11/25/16<br>11/28/16<br>12/03/16<br>12/07/16<br>12/10/16<br>12/17/16<br>12/20/16<br>12/23/16<br>12/30/16<br>01/03/17<br>01/07/17   | 87-59<br>107-66<br>100-41<br>89-57<br>77-81<br>108-61<br>66-57<br>90-37<br>90-55<br>112-67<br>84-57<br>92-61<br>92-77<br>82-70<br>89-68   | W<br>W<br>W<br>W<br>W<br>W<br>W<br>W<br>W<br>W<br>W<br>W<br>W<br>W<br>W<br>W<br>W<br>W<br>W   | HARLER,CHA  1-2-0 3-0-1 9-1-2 0-1-0 DNP 3-1-2 DNP 1-1-0 0-0-0 4-0-2 2-0-0 0-0-0 DNP DNP DNP DNP 0-0-0                   | 7-8-0 12-1-2 13-2-3 7-2-1 0-1-0 6-1-0 8-2-0 7-3-2 7-1-0 10-5-0 2-1-1 2-0-1 9-2-0 10-3-0 3-1-0 0-0-1  | 9-8-1<br>8-7-0<br>DNP<br>6-2-1<br>4-3-0<br>7-3-1<br>6-3-0<br>4-3-1<br>11-10-0<br>12-2-0<br>7-5-0<br>8-5-0<br>9-5-0<br>8-3-0<br>8-1-1  | ROUTT,LOGA  DNP 0-0-0 2-2-0 0-0-0 DNP 3-3-0 DNP 0-2-1 0-0-0 4-3-0 1-1-0 0-0-0 DNP DNP DNP DNP DNP                     | 8-3-2<br>10-5-3<br>14-8-2<br>9-5-2<br>19-6-3<br>19-0-2<br>9-7-0<br>14-8-3<br>12-7-1<br>12-3-0<br>17-4-1<br>12-2-1<br>9-4-0<br>13-6-1<br>16-5-2<br>8-3-1   | 0-1-0<br>9-1-1<br>3-1-0<br>4-4-0<br>DNP<br>4-1-2<br>DNP<br>5-1-1<br>1-1-0<br>0-4-0<br>3-4-0<br>1-1-0<br>DNP<br>DNP<br>DNP<br>DNP  | 5-3-1<br>6-1-1<br>DNP<br>9-6-0<br>4-3-1<br>3-0-1<br>2-1-0<br>9-3-0<br>8-6-1<br>8-7-0<br>2-1-0<br>3-4-0<br>DNP<br>0-1-1<br>0-0-0<br>6-4-1  |
| MOUNT ST. MARY'S MISSISSIPPI VALLEY STAT NEW HAMPSHIRE vs Illinois vs Temple MANHATTAN at Virginia vs Western Carolina VMI UMKC RADFORD NORTHERN KENTUCKY at Oklahoma State at Texas Tech TCU BAYLOR at Texas  | 11/11/16<br>11/14/16<br>11/20/16<br>11/24/16<br>11/25/16<br>11/28/16<br>12/03/16<br>12/07/16<br>12/17/16<br>12/17/16<br>12/20/16<br>12/23/16<br>01/03/17<br>01/07/17<br>01/10/17   | 87-59<br>107-66<br>100-41<br>89-57<br>77-81<br>108-61<br>66-57<br>90-37<br>90-55<br>112-67<br>84-57<br>92-61<br>92-75<br>76-77<br>82-70<br>89-68<br>74-72   | W<br>W<br>W<br>W<br>W<br>W<br>W<br>W<br>W<br>W<br>W<br>W<br>W<br>W<br>W<br>W<br>W<br>W<br>W   | HARLER,CHA  1-2-0 3-0-1 9-1-2 0-1-0 DNP 3-1-2 DNP 1-1-0 0-0-0 4-0-2 2-0-0 0-0-0 DNP DNP DNP DNP DNP DNP DNP DNP         | 7-8-0 12-1-2 13-2-3 7-2-1 0-1-0 6-1-0 8-2-0 7-3-2 7-1-0 10-5-0 2-1-1 2-0-1 9-2-0 10-3-0 3-1-0 0-0-1 3-2-0  | 9-8-1<br>8-7-0<br>DNP<br>6-2-1<br>4-3-0<br>7-3-1<br>6-3-0<br>4-3-1<br>11-10-0<br>12-2-0<br>7-5-0<br>8-5-0<br>9-5-0<br>8-3-0<br>8-1-1<br>11-4-0<br>2-4-1   | ROUTT,LOGA  DNP 0-0-0 2-2-0 0-0-0 DNP 3-3-0 DNP 0-2-1 0-0-0 4-3-0 1-1-0 0-0-0 DNP DNP DNP DNP DNP DNP                 | 8-3-2<br>10-5-3<br>14-8-2<br>9-5-2<br>19-6-3<br>19-0-2<br>9-7-0<br>14-8-3<br>12-7-1<br>12-3-0<br>17-4-1<br>12-2-1<br>9-4-0<br>13-6-1<br>16-5-2<br>8-3-1<br>4-5-0  | 0-1-0<br>9-1-1<br>3-1-0<br>4-4-0<br>DNP<br>4-1-2<br>DNP<br>5-1-1<br>1-1-0<br>0-4-0<br>3-4-0<br>1-1-0<br>DNP<br>DNP<br>DNP<br>DNP<br>DNP<br>0-0-0<br>2-0-0   | 5-3-1 6-1-1 DNP 9-6-0 4-3-1 3-0-1 2-1-0 9-3-0 8-6-1 8-7-0 2-1-0 3-4-0 DNP 0-1-1 0-0-0 6-4-1 0-0-0   |
| MOUNT ST. MARY'S MISSISSIPPI VALLEY STAT NEW HAMPSHIRE vs Illinois vs Temple MANHATTAN at Virginia vs Western Carolina vMI UMKC RADFORD NORTHERN KENTUCKY at Oklahoma State at Texas Tech TCU BAYLOR at Texas OKLAHOMA   | 11/11/16<br>11/14/16<br>11/20/16<br>11/24/16<br>11/25/16<br>11/28/16<br>12/03/16<br>12/07/16<br>12/10/16<br>12/17/16<br>12/20/16<br>12/23/16<br>12/30/16<br>01/03/17<br>01/07/17<br>01/10/17   | 87-59<br>107-66<br>100-41<br>89-57<br>77-81<br>108-61<br>66-57<br>90-35<br>112-67<br>84-57<br>92-61<br>92-75<br>76-77<br>82-70<br>89-68<br>74-72<br>87-89   | W<br>W<br>W<br>W<br>W<br>W<br>W<br>W<br>W<br>W<br>W<br>W<br>U<br>L  | HARLER,CHA  1-2-0 3-0-1 9-1-2 0-1-0 DNP 3-1-2 DNP 1-1-0 0-0-0 4-0-2 2-0-0 0-0-0 DNP DNP DNP DNP 0-0-0                   | 7-8-0 7-8-0 12-1-2 13-2-3 7-2-1 0-1-0 6-1-0 8-2-0 7-3-2 7-1-0 10-5-0 2-1-1 2-0-1 9-2-0 10-3-0 3-1-0 0-0-1 3-2-0 2-2-0  | 9-8-1<br>8-7-0<br>DNP<br>6-2-1<br>4-3-0<br>7-3-1<br>6-3-0<br>4-3-1<br>11-10-0<br>12-2-0<br>7-5-0<br>8-5-0<br>9-5-0<br>8-1-1<br>11-4-0<br>2-4-1<br>5-6-2   | ROUTT,LOGA  DNP 0-0-0 2-2-0 0-0-0 DNP 3-3-0 DNP 0-2-1 0-0-0 4-3-0 1-1-0 0-0-0 DNP DNP DNP DNP DNP DNP DNP             | 8-3-2<br>10-5-3<br>14-8-2<br>9-5-2<br>19-6-3<br>19-0-2<br>9-7-0<br>14-8-3<br>12-7-1<br>12-3-0<br>17-4-1<br>12-2-1<br>9-4-0<br>13-6-1<br>16-5-2<br>8-3-1<br>4-5-0<br>6-2-3   | 0-1-0<br>9-1-1<br>3-1-0<br>4-4-0<br>DNP<br>4-1-2<br>DNP<br>5-1-1<br>1-1-0<br>0-4-0<br>3-4-0<br>1-1-0<br>DNP<br>DNP<br>DNP<br>DNP<br>O-0-0<br>2-0-0  | 5-3-1<br>6-1-1<br>DNP<br>9-6-0<br>4-3-1<br>3-0-1<br>2-1-0<br>9-3-0<br>8-6-1<br>8-7-0<br>2-1-0<br>3-4-0<br>DNP<br>0-1-1<br>0-0-0<br>6-4-1<br>0-0-0<br>13-4-0                                 |
| MOUNT ST. MARY'S MISSISSIPPI VALLEY STAT NEW HAMPSHIRE vs Illinois vs Temple MANHATTAN at Virginia vs Western Carolina VMI UMKC RADFORD NORTHERN KENTUCKY at Oklahoma State at Texas Tech TCU BAYLOR at Texas OKLAHOMA at Kansas State KANSAS  | 11/11/16<br>11/14/16<br>11/20/16<br>11/24/16<br>11/25/16<br>11/28/16<br>12/03/16<br>12/07/16<br>12/10/16<br>12/10/16<br>12/10/16<br>12/23/16<br>12/30/16<br>01/03/17<br>01/07/17<br>01/10/17<br>01/14/17<br>01/14/17<br>01/24/17   | 87-59<br>107-66<br>100-41<br>89-57<br>77-81<br>108-61<br>66-57<br>90-37<br>90-55<br>112-67<br>84-57<br>92-61<br>92-75<br>76-77<br>82-70<br>89-68<br>74-72<br>87-89<br>75-79<br>85-69  | W<br>W<br>W<br>W<br>W<br>W<br>W<br>W<br>W<br>W<br>W<br>W<br>W<br>W<br>W<br>W<br>W<br>W<br>W   | HARLER,CHA  1-2-0 3-0-1 9-1-2 0-1-0 DNP 3-1-2 DNP 1-1-0 0-0-0 4-0-2 2-0-0 0-0-0 DNP | 7-8-0 7-8-0 12-1-2 13-2-3 7-2-1 0-1-0 6-1-0 8-2-0 7-3-2 7-1-0 10-5-0 2-1-1 2-0-1 9-2-0 10-3-0 3-1-0 0-0-1 3-2-0 2-2-0 8-1-1 3-1-0  | 9-8-1<br>8-7-0<br>DNP<br>6-2-1<br>4-3-0<br>7-3-1<br>6-3-0<br>4-3-1<br>11-10-0<br>12-2-0<br>7-5-0<br>8-5-0<br>9-5-0<br>8-1-1<br>11-4-0<br>2-4-1<br>5-6-2<br>0-0-0<br>0-3-0   | ROUTT,LOGA  DNP 0-0-0 2-2-0 0-0-0 DNP 3-3-0 DNP 0-2-1 0-0-0 4-3-0 1-1-0 0-0-0 DNP DNP DNP DNP DNP DNP DNP DNP DNP     | 8-3-2<br>10-5-3<br>14-8-2<br>9-5-2<br>19-6-3<br>19-0-2<br>9-7-0<br>14-8-3<br>12-7-1<br>12-3-0<br>17-4-1<br>12-2-1<br>9-4-0<br>13-6-1<br>16-5-2<br>8-3-1<br>4-5-0<br>6-2-3<br>3-2-2<br>27-5-2  | 9-1-1 3-1-0 4-4-0 DNP 4-1-2 DNP 5-1-1 1-1-0 0-4-0 3-4-0 1-1-0 DNP   | 5-3-1 6-1-1 DNP 9-6-0 4-3-1 3-0-1 2-1-0 9-3-0 8-6-1 8-7-0 2-1-0 3-4-0 DNP 0-1-1 0-0-0 6-4-1 0-0-0 13-4-0 2-3-0 7-5-1  |
| MOUNT ST. MARY'S MISSISSIPPI VALLEY STAT NEW HAMPSHIRE vs Illinois vs Temple MANHATTAN at Virginia vs Western Carolina VMI UMKC RADFORD NORTHERN KENTUCKY at Oklahoma State at Texas Tech TCU BAYLOR at Texas OKLAHOMA at Kansas State KANSAS TEXAS A&M  | 11/11/16<br>11/14/16<br>11/20/16<br>11/24/16<br>11/25/16<br>11/28/16<br>12/03/16<br>12/07/16<br>12/10/16<br>12/10/16<br>12/17/16<br>12/23/16<br>12/30/16<br>01/03/17<br>01/07/17<br>01/10/17<br>01/18/17<br>01/18/17<br>01/24/17<br>01/28/17   | 87-59<br>107-66<br>100-41<br>89-57<br>77-81<br>108-61<br>66-57<br>90-37<br>112-67<br>84-57<br>92-61<br>92-75<br>76-77<br>82-70<br>89-68<br>74-72<br>87-89<br>85-69<br>81-77   | W W W W W W W W W W W W W U L W W W W W   | HARLER,CHA  1-2-0 3-0-1 9-1-2 0-1-0 DNP 3-1-2 DNP 1-1-0 0-0-0 4-0-2 2-0-0 0-0-0 DNP | 7-8-0 12-1-2 13-2-3 7-2-1 0-1-0 6-1-0 8-2-0 7-3-2 7-1-0 10-5-0 2-1-1 2-0-1 9-2-0 10-3-0 3-1-0 0-0-1 3-2-0 2-2-0 8-1-1 3-1-0 3-1-0  | 9-8-1<br>8-7-0<br>DNP<br>6-2-1<br>4-3-0<br>7-3-1<br>6-3-0<br>4-3-1<br>11-10-0<br>12-2-0<br>7-5-0<br>8-5-0<br>9-5-0<br>8-3-0<br>8-1-1<br>11-4-0<br>2-4-1<br>5-6-2<br>0-0-0<br>0-3-0<br>7-1-0   | ROUTT,LOGA  DNP 0-0-0 2-2-0 0-0-0 DNP 3-3-0 DNP 0-2-1 0-0-0 4-3-0 1-1-0 0-0-0 DNP | 8-3-2 10-5-3 14-8-2 9-5-2 19-6-3 19-0-2 9-7-0 14-8-3 12-7-1 12-3-0 17-4-1 12-2-1 9-4-0 13-6-1 16-5-2 8-3-1 4-5-0 6-2-3 3-2-2 27-5-2 14-4-6  | 0-1-0<br>9-1-1<br>3-1-0<br>4-4-0<br>DNP<br>4-1-2<br>DNP<br>5-1-1<br>1-1-0<br>0-4-0<br>3-4-0<br>1-1-0<br>DNP<br>DNP<br>DNP<br>DNP<br>0-0-0<br>2-0-0<br>2-0-0<br>DNP<br>0-0-0                                 | 5-3-1 6-1-1 DNP 9-6-0 4-3-1 3-0-1 2-1-0 9-3-0 8-6-1 8-7-0 2-1-0 3-4-0 DNP 0-1-1 0-0-0 6-4-1 0-0-0 13-4-0 2-3-0 7-5-1 4-4-2  |
| MOUNT ST. MARY'S MISSISSIPPI VALLEY STAT NEW HAMPSHIRE vs Illinois vs Temple MANHATTAN at Virginia vs Western Carolina VMI UMKC RADFORD NORTHERN KENTUCKY at Oklahoma State at Texas Tech TCU BAYLOR at Texas OKLAHOMA at Kansas State KANSAS TEXAS A&M at Iowa State  | 11/11/16<br>11/14/16<br>11/20/16<br>11/24/16<br>11/25/16<br>11/28/16<br>12/03/16<br>12/07/16<br>12/10/16<br>12/10/16<br>12/17/16<br>12/20/16<br>12/30/16<br>01/03/17<br>01/07/17<br>01/10/17<br>01/10/17<br>01/18/17<br>01/21/17<br>01/24/17<br>01/28/17<br>01/31/17   | 87-59<br>107-66<br>100-41<br>89-57<br>77-81<br>108-61<br>66-57<br>90-37<br>90-55<br>112-67<br>84-57<br>92-61<br>92-75<br>76-77<br>82-70<br>89-68<br>74-72<br>87-89<br>75-79<br>85-69<br>81-77<br>85-72  | W W W W W W W W W W W W W W W W W W W   | HARLER,CHA  1-2-0 3-0-1 9-1-2 0-1-0 DNP 3-1-2 DNP 1-1-0 0-0-0 4-0-2 2-0-0 0-0-0 DNP | 7-8-0 12-1-2 13-2-3 7-2-1 0-1-0 6-1-0 8-2-0 7-3-2 7-1-0 10-5-0 2-1-1 2-0-1 9-2-0 10-3-0 3-1-0 0-0-1 3-2-0 2-2-0 8-1-1 3-1-0 0-1-0  | 9-8-1<br>8-7-0<br>DNP<br>6-2-1<br>4-3-0<br>7-3-1<br>6-3-0<br>4-3-1<br>11-10-0<br>12-2-0<br>7-5-0<br>8-5-0<br>9-5-0<br>8-3-0<br>8-1-1<br>11-4-0<br>2-4-1<br>5-6-2<br>0-0-0<br>0-3-0<br>7-1-0   | ROUTT,LOGA  DNP 0-0-0 2-2-0 0-0-0 DNP 3-3-0 DNP 0-2-1 0-0-0 4-3-0 1-1-0 0-0-0 DNP | 8-3-2 10-5-3 14-8-2 9-5-2 19-6-3 19-0-2 9-7-0 14-8-3 12-7-1 12-3-0 17-4-1 12-2-1 9-4-0 13-6-1 16-5-2 8-3-1 4-5-0 6-2-3 3-2-2 27-5-2 14-4-6 14-5-1   | 0-1-0<br>9-1-1<br>3-1-0<br>4-4-0<br>DNP<br>4-1-2<br>DNP<br>5-1-1<br>1-1-0<br>0-4-0<br>3-4-0<br>1-1-0<br>DNP<br>DNP<br>DNP<br>DNP<br>0-0-0<br>2-0-0<br>2-0-0<br>DNP<br>0-1-0<br>DNP                          | 5-3-1 6-1-1 DNP 9-6-0 4-3-1 3-0-1 2-1-0 9-3-0 8-6-1 8-7-0 2-1-0 3-4-0 DNP 0-1-1 0-0-0 6-4-1 0-0-0 13-4-0 2-3-0 7-5-1 4-4-2 0-1-0  |
| MOUNT ST. MARY'S MISSISSIPPI VALLEY STAT NEW HAMPSHIRE vs Illinois vs Temple MANHATTAN at Virginia vs Western Carolina VMI UMKC RADFORD NORTHERN KENTUCKY at Oklahoma State at Texas Tech TCU BAYLOR at Texas OKLAHOMA at Kansas State KANSAS TEXAS A&M  | 11/11/16<br>11/14/16<br>11/20/16<br>11/24/16<br>11/25/16<br>11/28/16<br>12/03/16<br>12/07/16<br>12/10/16<br>12/17/16<br>12/23/16<br>12/30/16<br>01/03/17<br>01/07/17<br>01/10/17<br>01/14/17<br>01/18/17<br>01/24/17<br>01/28/17<br>01/28/17<br>01/03/17   | 87-59<br>107-66<br>100-41<br>89-57<br>77-81<br>108-61<br>66-57<br>90-37<br>90-55<br>112-67<br>84-57<br>92-61<br>92-75<br>76-77<br>82-70<br>89-68<br>74-72<br>87-89<br>85-69<br>81-77<br>85-72<br>75-82  | W W W W W W W W W W W W W U L W W W W W   | HARLER,CHA  1-2-0 3-0-1 9-1-2 0-1-0 DNP 3-1-2 DNP 1-1-0 0-0-0 4-0-2 2-0-0 0-0-0 DNP | 7-8-0 12-1-2 13-2-3 7-2-1 0-1-0 6-1-0 8-2-0 7-3-2 7-1-0 10-5-0 2-1-1 2-0-1 9-2-0 10-3-0 3-1-0 0-0-1 3-2-0 8-1-1 3-1-0 0-1-0 21-0-1   | 9-8-1<br>8-7-0<br>DNP<br>6-2-1<br>4-3-0<br>7-3-1<br>6-3-0<br>4-3-1<br>11-10-0<br>12-2-0<br>7-5-0<br>8-5-0<br>9-5-0<br>8-3-0<br>8-1-1<br>11-4-0<br>2-4-1<br>5-6-2<br>0-0-0<br>0-3-0<br>7-1-0<br>0-0-0<br>5-1-0                                     | ROUTT,LOGA  DNP 0-0-0 2-2-0 0-0-0 DNP 3-3-0 DNP 0-2-1 0-0-0 4-3-0 1-1-0 0-0-0 DNP | 8-3-2<br>10-5-3<br>14-8-2<br>9-5-2<br>19-6-3<br>19-0-2<br>9-7-0<br>14-8-3<br>12-7-1<br>12-3-0<br>17-4-1<br>12-2-1<br>9-4-0<br>13-6-1<br>16-5-2<br>8-3-1<br>4-5-0<br>6-2-3<br>3-2-2<br>27-5-2<br>14-4-6<br>14-5-1<br>0-0-1   | 0-1-0 9-1-1 3-1-0 4-4-0 DNP 4-1-2 DNP 5-1-1 1-1-0 0-4-0 3-4-0 1-1-0 DNP DNP DNP DNP O-0-0 2-0-0 DNP 0-0-0 0-1-0 DNP DNP   | 5-3-1 6-1-1 DNP 9-6-0 4-3-1 3-0-1 2-1-0 9-3-0 8-6-1 8-7-0 2-1-0 3-4-0 DNP 0-1-1 0-0-0 6-4-1 0-0-0 13-4-0 2-3-0 7-5-1 4-4-2 0-1-0 6-5-0  |
| MOUNT ST. MARY'S MISSISSIPPI VALLEY STAT NEW HAMPSHIRE vs Illinois vs Temple MANHATTAN at Virginia vs Western Carolina VMI UMKC RADFORD NORTHERN KENTUCKY at Oklahoma State at Texas Tech TCU BAYLOR at Texas OKLAHOMA at Kansas State KANSAS TEXAS A&M at Iowa State oKLAHOMA STATE at Oklahoma KANSAS STATE  | 11/11/16<br>11/14/16<br>11/20/16<br>11/24/16<br>11/25/16<br>11/28/16<br>12/03/16<br>12/07/16<br>12/17/16<br>12/17/16<br>12/20/16<br>12/30/16<br>12/30/16<br>01/03/17<br>01/07/17<br>01/10/17<br>01/18/17<br>01/18/17<br>01/28/17<br>01/28/17<br>01/28/17<br>01/31/17<br>02/04/17<br>02/08/17<br>02/11/17   | 87-59<br>107-66<br>100-41<br>89-57<br>77-81<br>108-61<br>66-57<br>90-37<br>90-55<br>112-67<br>84-57<br>92-61<br>92-75<br>76-77<br>82-70<br>89-68<br>74-72<br>87-89<br>75-79<br>85-69<br>81-77<br>75-82<br>61-50<br>85-66  | W W W W W W W L L W W W W L L L W W W W   | HARLER,CHA  1-2-0 3-0-1 9-1-2 0-1-0 DNP 3-1-2 DNP 1-1-0 0-0-0 4-0-2 2-0-0 0-0-0 DNP | 7-8-0 7-8-0 12-1-2 13-2-3 7-2-1 0-1-0 6-1-0 8-2-0 7-3-2 7-1-0 10-5-0 2-1-1 2-0-1 9-2-0 10-3-0 3-1-0 0-0-1 3-2-0 2-2-0 8-1-1 3-1-0 3-1-0 0-1-0 21-0-1 3-2-0 6-9-0   | 9-8-1<br>8-7-0<br>DNP<br>6-2-1<br>4-3-0<br>7-3-1<br>6-3-0<br>4-3-1<br>11-10-0<br>12-2-0<br>7-5-0<br>8-5-0<br>9-5-0<br>8-1-1<br>11-4-0<br>2-4-1<br>5-6-2<br>0-0-0<br>0-3-0<br>7-1-0<br>0-0-0<br>5-1-0<br>2-2-0<br>4-3-0                            | ROUTT,LOGA  DNP 0-0-0 2-2-0 0-0-0 DNP 3-3-0 DNP 0-2-1 0-0-0 4-3-0 1-1-0 0-0-0 DNP | 8-3-2<br>10-5-3<br>14-8-2<br>9-5-2<br>19-6-3<br>19-0-2<br>9-7-0<br>14-8-3<br>12-7-1<br>12-3-0<br>17-4-1<br>12-2-1<br>9-4-0<br>13-6-1<br>16-5-2<br>8-3-1<br>4-5-0<br>6-2-3<br>3-2-2<br>27-5-2<br>14-4-6<br>14-5-1<br>0-0-1<br>9-3-1<br>11-1-3  | 0-1-0 9-1-1 3-1-0 4-4-0 DNP 4-1-2 DNP 5-1-1 1-1-0 0-4-0 3-4-0 1-1-0 DNP DNP DNP DNP O-0-0 2-0-0 2-0-0 DNP DNP 0-0-0 0-1-0 DNP   | 5-3-1 6-1-1 DNP 9-6-0 4-3-1 3-0-1 2-1-0 9-3-0 8-6-1 8-7-0 2-1-0 3-4-0 DNP 0-1-1 0-0-0 6-4-1 0-0-0 13-4-0 2-3-0 7-5-1 4-4-2 0-1-0 6-5-0 4-3-0 8-3-0  |
| MOUNT ST. MARY'S MISSISSIPPI VALLEY STAT NEW HAMPSHIRE vs Illinois vs Temple MANHATTAN at Virginia vs Western Carolina VMI UMKC RADFORD NORTHERN KENTUCKY at Oklahoma State at Texas Tech TCU BAYLOR at Texas OKLAHOMA at Kansas State KANSAS TEXAS A&M at Iowa State OKLAHOMA STATE at Oklahoma KANSAS STATE at Kansas  | 11/11/16<br>11/14/16<br>11/20/16<br>11/24/16<br>11/25/16<br>11/28/16<br>12/03/16<br>12/07/16<br>12/10/16<br>12/17/16<br>12/20/16<br>12/23/16<br>12/30/16<br>01/03/17<br>01/07/17<br>01/10/17<br>01/10/17<br>01/18/17<br>01/28/17<br>01/28/17<br>02/04/17<br>02/08/17<br>02/11/17   | 87-59<br>107-66<br>100-41<br>89-57<br>77-81<br>108-61<br>66-57<br>90-55<br>112-67<br>84-57<br>92-61<br>92-75<br>76-77<br>89-68<br>74-72<br>87-89<br>75-79<br>85-69<br>81-77<br>85-69<br>81-77<br>85-66<br>80-84   | W W W W W W W W W W W W W W W W W W W   | HARLER,CHA  1-2-0 3-0-1 9-1-2 0-1-0 DNP 3-1-2 DNP 1-1-0 0-0-0 4-0-2 2-0-0 0-0-0 DNP | 7-8-0 7-8-0 12-1-2 13-2-3 7-2-1 0-1-0 6-1-0 8-2-0 7-3-2 7-1-0 10-5-0 2-1-1 2-0-1 9-2-0 10-3-0 3-1-0 0-0-1 3-2-0 2-2-0 8-1-1 3-1-0 3-1-0 0-1-0 21-0-1 3-2-0 6-9-0 0-1-0                                     | 9-8-1<br>8-7-0<br>DNP<br>6-2-1<br>4-3-0<br>7-3-1<br>6-3-0<br>4-3-1<br>11-10-0<br>12-2-0<br>7-5-0<br>8-5-0<br>9-5-0<br>8-1-1<br>11-4-0<br>2-4-1<br>5-6-2<br>0-0-0<br>0-3-0<br>7-1-0<br>0-0-0<br>5-1-0<br>2-2-0<br>4-3-0<br>0-1-0                   | ROUTT,LOGA  DNP 0-0-0 2-2-0 0-0-0 DNP 3-3-0 DNP 0-2-1 0-0-0 4-3-0 1-1-0 0-0-0 DNP | 8-3-2 10-5-3 14-8-2 9-5-2 19-6-3 19-0-2 9-7-0 14-8-3 12-7-1 12-3-0 17-4-1 12-2-1 9-4-0 13-6-1 16-5-2 8-3-1 4-5-0 6-2-3 3-2-2 27-5-2 14-4-6 14-5-1 0-0-1 9-3-1 11-1-3 20-7-1   | 0-1-0 9-1-1 3-1-0 4-4-0 DNP 4-1-2 DNP 5-1-1 1-1-0 0-4-0 3-4-0 1-1-0 DNP DNP DNP 0-0-0 2-0-0 2-0-0 DNP DNP DNP DNP DNP O-0-0 0-1-0 DNP   | 5-3-1 5-3-1 6-1-1 DNP 9-6-0 4-3-1 3-0-1 2-1-0 9-3-0 8-6-1 8-7-0 2-1-0 3-4-0 DNP 0-1-1 0-0-0 6-4-1 0-0-0 13-4-0 2-3-0 7-5-1 4-4-2 0-1-0 6-5-0 4-3-0 8-3-0 8-8-0                              |
| MOUNT ST. MARY'S MISSISSIPPI VALLEY STAT NEW HAMPSHIRE vs Illinois vs Temple MANHATTAN at Virginia vs Western Carolina VMI UMKC RADFORD NORTHERN KENTUCKY at Oklahoma State at Texas Tech TCU BAYLOR at Texas OKLAHOMA at Kansas State KANSAS TEXAS A&M at Iowa State oKLAHOMA STATE at Oklahoma KANSAS STATE at Oklahoma KANSAS STATE at Kansas TEXAS TECH                    | 11/11/16<br>11/14/16<br>11/20/16<br>11/24/16<br>11/25/16<br>11/28/16<br>12/03/16<br>12/07/16<br>12/10/16<br>12/10/16<br>12/17/16<br>12/20/16<br>12/23/16<br>12/30/16<br>01/03/17<br>01/10/17<br>01/10/17<br>01/14/17<br>01/18/17<br>01/24/17<br>01/28/17<br>02/04/17<br>02/08/17<br>02/11/17<br>02/13/17   | 87-59<br>107-66<br>100-41<br>89-57<br>77-81<br>108-61<br>66-57<br>90-37<br>90-55<br>112-67<br>84-57<br>92-61<br>92-75<br>76-77<br>82-70<br>89-68<br>74-72<br>87-89<br>75-79<br>85-69<br>81-77<br>85-69<br>81-77<br>85-69<br>81-77<br>85-69<br>81-77<br>85-69<br>81-77<br>85-69<br>81-74 | W W W W W W W W W W W W W W W W W W W   | HARLER,CHA  1-2-0 3-0-1 9-1-2 0-1-0 DNP 3-1-2 DNP 1-1-0 0-0-0 4-0-2 2-0-0 0-0-0 DNP | 7-8-0 7-8-0 12-1-2 13-2-3 7-2-1 0-1-0 6-1-0 8-2-0 7-3-2 7-1-0 10-5-0 2-1-1 2-0-1 9-2-0 10-3-0 3-1-0 0-0-1 3-2-0 2-1-0 21-0-1 3-2-0 6-9-0 0-1-0 3-0-0   | 9-8-1<br>8-7-0<br>DNP<br>6-2-1<br>4-3-0<br>7-3-1<br>6-3-0<br>4-3-1<br>11-10-0<br>12-2-0<br>7-5-0<br>8-5-0<br>9-5-0<br>8-3-0<br>8-1-1<br>11-4-0<br>2-4-1<br>5-6-2<br>0-0-0<br>0-3-0<br>7-1-0<br>0-0-0<br>5-1-0<br>2-2-0<br>4-3-0<br>0-1-0<br>0-3-0 | ROUTT,LOGA  DNP 0-0-0 2-2-0 0-0-0 DNP 3-3-0 DNP 0-2-1 0-0-0 4-3-0 1-1-0 0-0-0 DNP | 8-3-2 10-5-3 14-8-2 9-5-2 19-6-3 19-0-2 9-7-0 14-8-3 12-7-1 12-3-0 17-4-1 12-2-1 9-4-0 13-6-1 16-5-2 8-3-1 4-5-0 6-2-3 3-2-2 27-5-2 14-4-6 14-5-1 0-0-1 9-3-1 11-1-3 20-7-1 6-2-1   | 0-1-0 9-1-1 3-1-0 4-4-0 DNP 4-1-2 DNP 5-1-1 1-1-0 0-4-0 3-4-0 1-1-0 DNP DNP DNP 0-0-0 2-0-0 DNP 0-0-0 0-1-0 DNP DNP DNP DNP DNP   | 5-3-1 6-1-1 DNP 9-6-0 4-3-1 3-0-1 2-1-0 9-3-0 8-6-1 8-7-0 2-1-0 3-4-0 DNP 0-1-1 0-0-0 6-4-1 0-0-0 13-4-0 2-3-0 7-5-1 4-4-2 0-1-0 6-5-0 4-3-0 8-8-0 17-12-1                                  |
| MOUNT ST. MARY'S MISSISSIPPI VALLEY STAT NEW HAMPSHIRE vs Illinois vs Temple MANHATTAN at Virginia vs Western Carolina VMI UMKC RADFORD NORTHERN KENTUCKY at Oklahoma State at Texas Tech TCU BAYLOR at Texas OKLAHOMA at Kansas State KANSAS TEXAS A&M at Iowa State oKLAHOMA STATE at Oklahoma KANSAS STATE at Oklahoma KANSAS STATE at Kansas TEXAS TECH TEXAS              | 11/11/16<br>11/14/16<br>11/20/16<br>11/24/16<br>11/25/16<br>11/28/16<br>12/03/16<br>12/07/16<br>12/10/16<br>12/10/16<br>12/10/16<br>12/20/16<br>12/30/16<br>01/03/17<br>01/03/17<br>01/10/17<br>01/14/17<br>01/14/17<br>01/24/17<br>01/28/17<br>01/28/17<br>02/04/17<br>02/08/17<br>02/13/17<br>02/18/17<br>02/18/17   | 87-59<br>107-66<br>100-41<br>89-57<br>77-81<br>108-61<br>66-57<br>90-37<br>90-55<br>112-67<br>84-57<br>92-61<br>92-75<br>76-77<br>82-70<br>87-68<br>74-72<br>87-89<br>75-79<br>85-69<br>81-77<br>85-72<br>75-82<br>61-50<br>85-66<br>80-84<br>83-74<br>77-62                            | W W W W W W W W W W W W W W W W W W W   | HARLER,CHA  1-2-0 3-0-1 9-1-2 0-1-0 DNP 3-1-2 DNP 1-1-0 0-0-0 4-0-2 2-0-0 0-0-0 DNP | 7-8-0 12-1-2 13-2-3 7-2-1 0-1-0 6-1-0 8-2-0 7-3-2 7-1-0 10-5-0 2-1-1 2-0-1 9-2-0 10-3-0 3-1-0 0-0-1 3-2-0 2-1-0 3-1-0 3-1-0 0-1-0 3-1-0 3-1-0 0-1-0 3-2-0 6-9-0 0-1-0 3-0-0 23-4-2                         | 9-8-1<br>8-7-0<br>DNP<br>6-2-1<br>4-3-0<br>7-3-1<br>6-3-0<br>4-3-1<br>11-10-0<br>12-2-0<br>7-5-0<br>8-5-0<br>9-5-0<br>8-1-1<br>11-4-0<br>2-4-1<br>5-6-2<br>0-0-0<br>0-3-0<br>7-1-0<br>0-0-0<br>5-1-0<br>2-2-0<br>4-3-0<br>0-1-0                   | ROUTT,LOGA  DNP 0-0-0 2-2-0 0-0-0 DNP 3-3-0 DNP 0-2-1 0-0-0 4-3-0 1-1-0 0-0-0 DNP | 8-3-2 10-5-3 14-8-2 9-5-2 19-6-3 19-0-2 9-7-0 14-8-3 12-7-1 12-3-0 17-4-1 12-2-1 9-4-0 13-6-1 16-5-2 8-3-1 4-5-0 6-2-3 3-2-2 27-5-2 14-4-6 14-5-1 0-0-1 9-3-1 11-1-3 20-7-1   | 0-1-0 9-1-1 3-1-0 4-4-0 DNP 4-1-2 DNP 5-1-1 1-1-0 0-4-0 3-4-0 1-1-0 DNP DNP DNP DNP 0-0-0 2-0-0 2-0-0 DNP   | 5-3-1 6-1-1 DNP 9-6-0 4-3-1 3-0-1 2-1-0 9-3-0 8-6-1 8-7-0 2-1-0 3-4-0 DNP 0-1-1 0-0-0 6-4-1 0-0-0 13-4-0 2-3-0 7-5-1 4-4-2 0-1-0 6-5-0 4-3-0 8-3-0 8-8-0 17-12-1 10-2-0                     |
| MOUNT ST. MARY'S MISSISSIPPI VALLEY STAT NEW HAMPSHIRE vs Illinois vs Temple MANHATTAN at Virginia vs Western Carolina VMI UMKC RADFORD NORTHERN KENTUCKY at Oklahoma State at Texas Tech TCU BAYLOR at Texas OKLAHOMA at Kansas State KANSAS TEXAS A&M at lowa State oKLAHOMA STATE at Oklahoma KANSAS STATE at Kansas TEXAS TECH TEXAS at TCU at Baylor                      | 11/11/16<br>11/14/16<br>11/20/16<br>11/24/16<br>11/25/16<br>11/28/16<br>12/03/16<br>12/07/16<br>12/10/16<br>12/10/16<br>12/10/16<br>12/23/16<br>12/30/16<br>01/03/17<br>01/07/17<br>01/10/17<br>01/10/17<br>01/18/17<br>01/21/17<br>01/28/17<br>01/28/17<br>02/04/17<br>02/08/17<br>02/13/17<br>02/25/17<br>02/27/17   | 87-59<br>107-66<br>100-41<br>89-57<br>77-81<br>108-61<br>66-57<br>90-37<br>90-55<br>112-67<br>84-57<br>92-61<br>92-75<br>76-77<br>82-70<br>89-68<br>74-72<br>87-89<br>81-77<br>85-72<br>75-82<br>61-50<br>85-66<br>80-84<br>83-74<br>77-62<br>61-60<br>62-71                            | W W W W W W W W L L W W W L L W W W L L W W W L L W W W L L W W W L L W W W L L W W W L L W W W L L W W W L L W W W L L W W W W L L W W W W L L W W W W L L W W W W L L W W W W L L W W W W L L W W W W L L W W W W L L W W W W L L W W W W L L W W W W L L W W W W L L W W W W W L L W W W W W L L W W W W W L L W W W W W L W W W W W L L W W W W W W L W | HARLER,CHA  1-2-0 3-0-1 9-1-2 0-1-0 DNP 3-1-2 DNP 1-1-0 0-0-0 4-0-2 2-0-0 0-0-0 DNP | 7-8-0 12-1-2 13-2-3 7-2-1 0-1-0 6-1-0 8-2-0 7-3-2 7-1-0 10-5-0 2-1-1 2-0-1 9-2-0 10-3-0 3-1-0 0-0-1 3-2-0 2-2-0 8-1-1 3-1-0 0-1-0 21-0-1 3-2-0 6-9-0 0-1-0 3-0-0 23-4-2 4-2-0                              | 9-8-1 8-7-0 DNP 6-2-1 4-3-0 7-3-1 6-3-0 4-3-1 11-10-0 12-2-0 7-5-0 8-5-0 9-5-0 8-3-0 8-1-1 11-4-0 2-4-1 5-6-2 0-0-0 0-3-0 7-1-0 0-0-0 5-1-0 2-2-0 4-3-0 0-1-0 0-3-0 0-1-0   | ROUTT,LOGA  DNP 0-0-0 2-2-0 0-0-0 DNP 3-3-0 DNP 0-2-1 0-0-0 4-3-0 1-1-0 0-0-0 DNP | 8-3-2 10-5-3 11-8-2 9-5-2 19-6-3 19-0-2 9-7-0 14-8-3 12-7-1 12-3-0 17-4-1 12-2-1 9-4-0 13-6-1 16-5-2 8-3-1 4-5-0 6-2-3 3-2-2 27-5-2 14-4-6 14-5-1 0-0-1 9-3-1 11-1-3 20-7-1 6-2-1 DNP DNP DNP   | 0-1-0 9-1-1 3-1-0 4-4-0 DNP 4-1-2 DNP 5-1-1 1-1-0 0-4-0 3-4-0 1-1-0 DNP DNP DNP DNP 0-0-0 2-0-0 2-0-0 DNP   | 5-3-1 6-1-1 DNP 9-6-0 4-3-1 3-0-1 2-1-0 9-3-0 8-6-1 8-7-0 2-1-0 3-4-0 DNP 0-1-1 0-0-0 6-4-1 0-0-0 13-4-0 2-3-0 7-5-1 4-4-2 0-1-0 6-5-0 4-3-0 8-3-0 8-8-0 17-12-1 10-2-0 8-5-2 11-4-1        |
| MOUNT ST. MARY'S MISSISSIPPI VALLEY STAT NEW HAMPSHIRE vs Illinois vs Temple MANHATTAN at Virginia vs Western Carolina VMI UMKC RADFORD NORTHERN KENTUCKY at Oklahoma State at Texas Tech TCU BAYLOR at Texas OKLAHOMA at Kansas State KANSAS TEXAS A&M at lowa State OKLAHOMA STATE at Oklahoma KANSAS STATE at Kansas TEXAS TECH TEXAS at TCU at Baylor IOWA STATE           | 11/11/16<br>11/14/16<br>11/20/16<br>11/24/16<br>11/25/16<br>11/28/16<br>11/28/16<br>12/03/16<br>12/10/16<br>12/10/16<br>12/10/16<br>12/20/16<br>12/30/16<br>12/30/16<br>12/30/16<br>01/03/17<br>01/07/17<br>01/10/17<br>01/14/17<br>01/18/17<br>01/21/17<br>01/24/17<br>01/28/17<br>01/21/17<br>01/28/17<br>02/08/17<br>02/18/17<br>02/18/17<br>02/18/17<br>02/18/17<br>02/20/17<br>02/25/17<br>03/03/17 | 87-59<br>107-66<br>100-41<br>89-57<br>77-81<br>108-61<br>66-57<br>90-37<br>90-55<br>112-67<br>84-57<br>92-61<br>92-75<br>76-77<br>82-70<br>89-68<br>74-72<br>87-89<br>75-79<br>85-69<br>81-77<br>85-66<br>80-84<br>83-74<br>77-60<br>62-71<br>87-76                                     | W W W W W W W W W W W W W W W W W W W   | HARLER,CHA  1-2-0 3-0-1 9-1-2 0-1-0 DNP 3-1-2 DNP 1-1-0 0-0-0 4-0-2 2-0-0 0-0-0 DNP | 7-8-0 12-1-2 13-2-3 7-2-1 0-1-0 6-1-0 8-2-0 7-3-2 7-1-0 10-5-0 2-1-1 2-0-1 9-2-0 10-3-0 3-1-0 0-0-1 3-2-0 2-2-0 8-1-1 3-1-0 3-1-0 0-1-0 21-0-1 3-2-0 6-9-0 0-1-0 3-0-0 23-4-2 4-2-0 2-1-0                  | 9-8-1 8-7-0 DNP 6-2-1 4-3-0 7-3-1 6-3-0 4-3-1 11-10-0 12-2-0 7-5-0 8-5-0 9-5-0 8-3-0 8-1-1 11-4-0 2-4-1 5-6-2 0-0-0 0-3-0 7-1-0 0-0-0 5-1-0 2-2-0 4-3-0 0-1-0 0-3-0 1-1-0 0-0-0   | ROUTT,LOGA  DNP 0-0-0 2-2-0 0-0-0 DNP 3-3-0 DNP 0-2-1 0-0-0 4-3-0 1-1-0 0-0-0 DNP | 8-3-2 10-5-3 14-8-2 9-5-2 19-6-3 19-0-2 9-7-0 14-8-3 12-7-1 12-3-0 17-4-1 12-2-1 9-4-0 13-6-1 16-5-2 8-3-1 4-5-0 6-2-3 3-2-2 27-5-2 14-4-6 14-5-1 0-0-1 9-3-1 11-1-3 20-7-1 6-2-1 DNP DNP DNP DNP DNP DNP DNP DNP DNP   | 0-1-0 9-1-1 3-1-0 4-4-0 DNP 4-1-2 DNP 5-1-1 1-1-0 0-4-0 3-4-0 1-1-0 DNP DNP DNP DNP 0-0-0 2-0-0 DNP DNP DNP DNP DNP DNP DNP DNP 0-1-0 DNP                               | 5-3-1 6-1-1 DNP 9-6-0 4-3-1 3-0-1 2-1-0 9-3-0 8-6-1 8-7-0 2-1-0 3-4-0 DNP 0-1-1 0-0-0 6-4-1 0-0-0 13-4-0 2-3-0 7-5-1 4-4-2 0-1-0 6-5-0 4-3-0 8-3-0 8-8-0 17-12-1 10-2-0 8-5-2 11-4-1 10-5-0 |
| MOUNT ST. MARY'S MISSISSIPPI VALLEY STAT NEW HAMPSHIRE vs Illinois vs Temple MANHATTAN at Virginia vs Western Carolina VMI UMKC RADFORD NORTHERN KENTUCKY at Oklahoma State at Texas Tech TCU BAYLOR at Texas OKLAHOMA at Kansas State KANSAS TEXAS A&M at lowa State oKLAHOMA STATE at Oklahoma KANSAS STATE at Ckansas TEXAS TECH TEXAS at TCU at Baylor IOWA STATE vs Texas | 11/11/16<br>11/14/16<br>11/20/16<br>11/24/16<br>11/25/16<br>11/28/16<br>12/03/16<br>12/03/16<br>12/17/16<br>12/10/16<br>12/17/16<br>12/20/16<br>12/30/16<br>12/30/16<br>12/30/16<br>12/30/16<br>12/30/17<br>01/03/17<br>01/10/17<br>01/18/17<br>01/18/17<br>01/28/17<br>01/28/17<br>01/28/17<br>02/04/17<br>02/08/17<br>02/13/17<br>02/13/17<br>02/20/17<br>02/20/17<br>03/03/17<br>03/09/17             | 87-59<br>107-66<br>100-41<br>89-57<br>77-81<br>108-61<br>66-57<br>90-37<br>90-55<br>112-67<br>84-57<br>92-61<br>92-75<br>76-77<br>82-70<br>89-68<br>74-72<br>87-89<br>75-79<br>85-69<br>81-77<br>75-82<br>61-50<br>85-66<br>80-84<br>83-74<br>77-62<br>61-61<br>87-76<br>63-53          | W W W W W W W W W W W W W W W W W W W   | HARLER,CHA  1-2-0 3-0-1 9-1-2 0-1-0 DNP 3-1-2 DNP 1-1-0 0-0-0 4-0-2 2-0-0 0-0-0 DNP | WEST,LAMON 7-8-0 12-1-2 13-2-3 7-2-1 0-1-0 6-1-0 8-2-0 7-3-2 7-1-0 10-5-0 2-1-1 2-0-1 9-2-0 10-3-0 3-1-0 0-0-1 3-2-0 2-2-0 8-1-1 3-1-0 0-1-0 21-0-1 3-2-0 6-9-0 0-1-0 3-0-0 23-4-2 4-2-0 4-2-0 2-1-0 0-1-1 | 9-8-1 8-7-0 DNP 6-2-1 4-3-0 7-3-1 6-3-0 4-3-1 11-10-0 12-2-0 7-5-0 8-5-0 9-5-0 8-3-0 8-1-1 11-4-0 2-4-1 5-6-2 0-0-0 0-3-0 7-1-0 0-0-0 2-1-0 0-1-0 0-0-0 2-1-0   | ROUTT,LOGA  DNP 0-0-0 2-2-0 0-0-0 DNP 3-3-0 DNP 0-2-1 0-0-0 4-3-0 1-1-0 0-0-0 DNP | 8-3-2<br>10-5-3<br>14-8-2<br>9-5-2<br>19-6-3<br>19-0-2<br>9-7-0<br>14-8-3<br>12-7-1<br>12-3-0<br>17-4-1<br>12-2-1<br>9-4-0<br>13-6-1<br>16-5-2<br>8-3-1<br>4-5-0<br>6-2-3<br>3-2-2<br>27-5-2<br>14-4-6<br>14-5-1<br>0-0-1<br>9-3-1<br>11-1-3<br>20-7-1<br>6-2-1<br>DNP<br>DNP<br>DNP<br>DNP<br>5-3-1<br>3-4-1 | BENDER,MAC  0-1-0 9-1-1 3-1-0 4-4-0 DNP 4-1-2 DNP 5-1-1 1-1-0 0-4-0 3-4-0 1-1-0 DNP DNP DNP 0-0-0 2-0-0 2-0-0 DNP 0-0-0 0-1-0 DNP DNP DNP DNP DNP DNP DNP DNP O-1-0 DNP | 5-3-1 6-1-1 DNP 9-6-0 4-3-1 3-0-1 2-1-0 9-3-0 8-6-1 8-7-0 2-1-0 3-4-0 DNP 0-1-1 0-0-0 13-4-0 2-3-0 7-5-1 4-4-2 0-1-0 6-5-0 4-3-0 8-3-0 8-8-0 17-12-1 10-2-0 8-5-2 11-4-1 10-5-0 8-10-2      |
| MOUNT ST. MARY'S MISSISSIPPI VALLEY STAT NEW HAMPSHIRE vs Illinois vs Temple MANHATTAN at Virginia vs Western Carolina VMI UMKC RADFORD NORTHERN KENTUCKY at Oklahoma State at Texas Tech TCU BAYLOR at Texas OKLAHOMA at Kansas State KANSAS TEXAS A&M at lowa State OKLAHOMA STATE at Oklahoma KANSAS STATE at Kansas TEXAS TECH TEXAS at TCU at Baylor IOWA STATE           | 11/11/16<br>11/14/16<br>11/20/16<br>11/24/16<br>11/25/16<br>11/28/16<br>11/28/16<br>12/03/16<br>12/10/16<br>12/10/16<br>12/10/16<br>12/20/16<br>12/30/16<br>12/30/16<br>12/30/16<br>01/03/17<br>01/07/17<br>01/10/17<br>01/14/17<br>01/18/17<br>01/21/17<br>01/24/17<br>01/28/17<br>01/21/17<br>01/28/17<br>02/08/17<br>02/18/17<br>02/18/17<br>02/18/17<br>02/18/17<br>02/20/17<br>02/25/17<br>03/03/17 | 87-59<br>107-66<br>100-41<br>89-57<br>77-81<br>108-61<br>66-57<br>90-37<br>90-55<br>112-67<br>84-57<br>92-61<br>92-75<br>76-77<br>82-70<br>89-68<br>74-72<br>87-89<br>75-79<br>85-69<br>81-77<br>85-66<br>80-84<br>83-74<br>77-60<br>62-71<br>87-76                                     | W W W W W W W W W W W W W W W W W W W   | HARLER,CHA  1-2-0 3-0-1 9-1-2 0-1-0 DNP 3-1-2 DNP 1-1-0 0-0-0 4-0-2 2-0-0 0-0-0 DNP | 7-8-0 12-1-2 13-2-3 7-2-1 0-1-0 6-1-0 8-2-0 7-3-2 7-1-0 10-5-0 2-1-1 2-0-1 9-2-0 10-3-0 3-1-0 0-0-1 3-2-0 2-2-0 8-1-1 3-1-0 3-1-0 0-1-0 21-0-1 3-2-0 6-9-0 0-1-0 3-0-0 23-4-2 4-2-0 2-1-0                  | 9-8-1 8-7-0 DNP 6-2-1 4-3-0 7-3-1 6-3-0 4-3-1 11-10-0 12-2-0 7-5-0 8-5-0 9-5-0 8-3-0 8-1-1 11-4-0 2-4-1 5-6-2 0-0-0 0-3-0 7-1-0 0-0-0 5-1-0 2-2-0 4-3-0 0-1-0 0-3-0 1-1-0 0-0-0   | ROUTT,LOGA  DNP 0-0-0 2-2-0 0-0-0 DNP 3-3-0 DNP 0-2-1 0-0-0 4-3-0 1-1-0 0-0-0 DNP | 8-3-2 10-5-3 14-8-2 9-5-2 19-6-3 19-0-2 9-7-0 14-8-3 12-7-1 12-3-0 17-4-1 12-2-1 9-4-0 13-6-1 16-5-2 8-3-1 4-5-0 6-2-3 3-2-2 27-5-2 14-4-6 14-5-1 0-0-1 9-3-1 11-1-3 20-7-1 6-2-1 DNP DNP DNP DNP DNP DNP DNP DNP DNP   | 0-1-0 9-1-1 3-1-0 4-4-0 DNP 4-1-2 DNP 5-1-1 1-1-0 0-4-0 3-4-0 1-1-0 DNP DNP DNP DNP 0-0-0 2-0-0 DNP DNP DNP DNP DNP DNP DNP DNP 0-1-0 DNP                               | 5-3-1 6-1-1 DNP 9-6-0 4-3-1 3-0-1 2-1-0 9-3-0 8-6-1 8-7-0 2-1-0 3-4-0 DNP 0-1-1 0-0-0 6-4-1 0-0-0 13-4-0 2-3-0 7-5-1 4-4-2 0-1-0 6-5-0 4-3-0 8-3-0 8-8-0 17-12-1 10-2-0 8-5-2 11-4-1 10-5-0 |



# 2016-17 Mountaineer Basketball West Virginia Points-Rebounds-Assists (as of Mar 12, 2017) All games



50

|                         |          |        |   | 30         |
|-------------------------|----------|--------|---|------------|
| Opponent                | Date     | Score  |   | KONATE,SAG |
| MOUNT ST. MARY'S        | 11/11/16 | 87-59  | W | 11-6-0     |
| MISSISSIPPI VALLEY STAT | 11/14/16 | 107-66 | W | 8-5-2      |
| NEW HAMPSHIRE           | 11/20/16 | 100-41 | W | 2-2-0      |
| vs Illinois             | 11/24/16 | 89-57  | W | 5-4-0      |
| vs Temple               | 11/25/16 | 77-81  | L | 0-0-0      |
| MANHÁTTAN               | 11/28/16 | 108-61 | W | 7-4-0      |
| at Virginia             | 12/03/16 | 66-57  | W | 0-1-0      |
| vs Western Carolina     | 12/07/16 | 90-37  | W | 5-4-0      |
| VMI                     | 12/10/16 | 90-55  | W | 2-2-0      |
| UMKC                    | 12/17/16 | 112-67 | W | 4-1-2      |
| RADFORD                 | 12/20/16 | 84-57  | W | 3-0-0      |
| NORTHERN KENTUCKY       | 12/23/16 | 92-61  | W | 6-2-0      |
| at Oklahoma State       | 12/30/16 | 92-75  | W | 12-3-0     |
| at Texas Tech           | 01/03/17 | 76-77  | L | 6-4-0      |
| TCU                     | 01/07/17 | 82-70  | W | 13-8-1     |
| BAYLOR                  | 01/10/17 | 89-68  | W | 0-2-1      |
| at Texas                | 01/14/17 | 74-72  | W | 3-1-0      |
| OKLAHOMA                | 01/18/17 | 87-89  | L | 0-0-0      |
| at Kansas State         | 01/21/17 | 75-79  | L | 4-4-0      |
| KANSAS                  | 01/24/17 | 85-69  | W | 8-4-0      |
| TEXAS A&M               | 01/28/17 | 81-77  | W | 4-4-0      |
| at Iowa State           | 01/31/17 | 85-72  | W | 4-4-1      |
| OKLAHOMA STATE          | 02/04/17 | 75-82  | L | 2-0-0      |
| at Oklahoma             | 02/08/17 | 61-50  | W | 2-4-1      |
| KANSAS STATE            | 02/11/17 | 85-66  | W | 6-4-1      |
| at Kansas               | 02/13/17 | 80-84  | L | 2-4-0      |
| TEXAS TECH              | 02/18/17 | 83-74  | W | 4-2-0      |
| TEXAS                   | 02/20/17 | 77-62  | W | 8-1-0      |
| at TCU                  | 02/25/17 | 61-60  | W | 4-2-0      |
| at Baylor               | 02/27/17 | 62-71  | L | 0-2-0      |
| IOWÁ STATE              | 03/03/17 | 87-76  | W | 4-5-0      |
| vs Texas                | 03/09/17 | 63-53  | W | 6-4-0      |
| vs Kansas State         | 03/10/17 | 51-50  | W | 0-6-0      |
| vs Iowa State           | 03/11/17 | 74-80  | L | 0-1-0      |
|                         |          |        |   |            |



# 2016-17 Mountaineer Basketball West Virginia Team High/Low Analysis (as of Mar 12, 2017) All games



# West Virginia - TEAM GAME HIGHS

| POINTS                | 112  |         | UMKC (12/17/16)                     |
|-----------------------|------|---------|-------------------------------------|
| 1 Oliv13              | 108  |         | MANHATTAN (11/28/16)                |
|                       | 107  |         | MISSISSIPPI VALLEY STATE (11/14/16) |
|                       | 100  |         | NEW HAMPSHIRE (11/20/16)            |
|                       | 92   |         | at Oklahoma State (12/30/16)        |
|                       | 92   |         | NORTHERN KENTUCKY (12/23/16)        |
| FIELD GOALS MADE      | 41   |         | UMKC (12/17/16)                     |
| I IEED GOALS WADE     | 41   |         | MISSISSIPPI VALLEY STATE (11/14/16) |
| FIELD GOAL ATTEMPTS   | 83   |         | MISSISSIPPI VALLEY STATE (11/14/16) |
| TILLED GOAL ATTEMPTS  | 77   |         | UMKC (12/17/16)                     |
| FIELD GOAL PERCENTAGE | .550 | (33-60) | at Oklahoma State (12/30/16)        |
| TIELD GOAL FERGENTAGE | .544 | (33-66) | NEW HAMPSHIRE (11/20/16)            |
| 3 PT FIELD GOALS MADE | 15   | (37-00) | NEW HAMPSHIRE (11/20/16)            |
| 31 11 IEED GOALS WADE | 12   |         | OKLAHOMA STATE (02/04/17)           |
| 3 PT FG ATTEMPTS      | 33   |         | OKLAHOMA STATE (02/04/17)           |
| 3 FTT GATTEMFT3       | 32   |         | UMKC (12/17/16)                     |
|                       | 32   |         | NEW HAMPSHIRE (11/20/16)            |
| 3 PT FG PERCENTAGE    | .538 | (7-13)  | vs Texas (03/09/17)                 |
| SFIIGFERCENTAGE       | .526 | (10-19) | VMI (12/10/16)                      |
| FREE THROWS MADE      | 30   | (10-17) | MANHATTAN (11/28/16)                |
| FREE THROWS MADE      | 26   |         | VMI (12/10/16)                      |
| FREE THROW ATTEMPTS   | 43   |         | MANHATTAN (11/28/16)                |
| FREE THROW ATTEMPTS   | 43   |         | VMI (12/10/16)                      |
| FREE THROW PERCENTAGE | .875 | (21-24) | at Kansas State (01/21/17)          |
| FREE THROW PERCENTAGE | .850 | (17-24) | at lowa State (01/31/17)            |
| REBOUNDS              | .630 | (17-20) | VMI (12/10/16)                      |
| REDOUNDS              | 49   |         | MISSISSIPPI VALLEY STATE (11/14/16) |
| ASSISTS               | 29   |         | MISSISSIPPI VALLEY STATE (11/14/16) |
| A331313               | 24   |         | at Oklahoma State (12/30/16)        |
|                       | 24   |         | vs Western Carolina (12/07/16)      |
|                       | 24   |         | MANHATTAN (11/28/16)                |
|                       | 24   |         | NEW HAMPSHIRE (11/20/16)            |
| STEALS                | 21   |         | vs Western Carolina (12/07/16)      |
| STEALS                | 19   |         | NEW HAMPSHIRE (11/20/16)            |
| BLOCKED SHOTS         |      |         | · ,                                 |
| BLOCKED SHOTS         | 9    |         | OKLAHOMA (01/18/17)                 |
|                       | 8    |         | at Oklahoma (02/08/17)              |
|                       | 8    |         | NORTHERN KENTUCKY (12/23/16)        |
| THENOVEDS             | 8    |         | vs Western Carolina (12/07/16)      |
| TURNOVERS             | 23   |         | at Kansas State (01/21/17)          |
| FOLLIS                | 21   |         | at Kansas (02/13/17)                |
| FOULS                 | 31   |         | at Kansas (02/13/17)                |
|                       | 30   |         | KANSAS STATE (02/11/17)             |
|                       | 30   |         | at Kansas State (01/21/17)          |



# 2016-17 Mountaineer Basketball West Virginia High/Low Analysis (as of Mar 12, 2017) All games



# Opponent - GAME HIGHS

| POINTS                | 89   |         | OKLAHOMA (01/18/17)            |
|-----------------------|------|---------|--------------------------------|
|                       | 84   |         | at Kansas (02/13/17)           |
|                       | 82   |         | OKLAHOMA STATÉ (02/04/17)      |
|                       | 81   |         | vs Temple (11/25/16)           |
|                       | 80   |         | vs Iowa State (03/11/17)       |
| FIELD GOALS MADE      | 35   |         | OKLAHOMA (01/18/17)            |
|                       | 32   |         | vs Iowa State (03/11/17)       |
| FIELD GOAL ATTEMPTS   | 71   |         | OKLAHOMA (01/18/17)            |
|                       | 61   |         | at Kansas (02/13/17)           |
| FIELD GOAL PERCENTAGE | .625 | (25-40) | OKLAHOMA STATE (02/04/17)      |
|                       | .542 | (32-59) | vs Iowa State (03/11/17)       |
| 3 PT FIELD GOALS MADE | 13   |         | IOWA STATE (03/03/17)          |
|                       | 13   |         | KANSAS (01/24/17)              |
| 3 PT FG ATTEMPTS      | 31   |         | IOWA STATE (03/03/17)          |
|                       | 29   |         | KANSAS (01/24/17)              |
| 3 PT FG PERCENTAGE    | .615 | (8-13)  | OKLAHOMA STATE (02/04/17)      |
|                       | .538 | (7-13)  | at Texas Tech (01/03/17)       |
| FREE THROWS MADE      | 33   |         | at Kansas (02/13/17)           |
|                       | 27   |         | KANSAS STATE (02/11/17)        |
| FREE THROW ATTEMPTS   | 44   |         | at Kansas (02/13/17)           |
|                       | 40   |         | KANSAS STATE (02/11/17)        |
| FREE THROW PERCENTAGE | .889 | (24-27) | OKLAHOMA STATE (02/04/17)      |
|                       | .875 | (21-24) | vs Temple (11/25/16)           |
| REBOUNDS              | 43   |         | at Baylor (02/27/17)           |
|                       | 42   |         | at Kansas (02/13/17)           |
| ASSISTS               | 17   |         | at Iowa State (01/31/17)       |
|                       | 16   |         | KANSAS (01/24/17)              |
|                       | 16   |         | at Texas Tech (01/03/17)       |
|                       | 16   |         | vs Temple (11/25/16)           |
| STEALS                | 12   |         | at Kansas State (01/21/17)     |
|                       | 11   |         | vs Iowa State (03/11/17)       |
|                       | 11   |         | at Kansas (02/13/17)           |
| BLOCKED SHOTS         | 10   |         | vs Temple (11/25/16)           |
|                       | 9    |         | at TCU (02/25/17)              |
| TURNOVERS             | 40   |         | MANHATTAN (11/28/16)           |
|                       | 34   |         | vs Western Carolina (12/07/16) |
|                       | 34   |         | NEW HAMPSHIRE (11/20/16)       |
| FOULS                 | 32   |         | VMI (12/10/16)                 |
|                       | 30   |         | MANHATTAN (11/28/16)           |



# 2016-17 Mountaineer Basketball West Virginia High/Low Analysis (as of Mar 12, 2017) All games



# West Virginia - GAME LOWS

| POINTS                     | 51   |         | vs Kansas State (03/10/17)     |
|----------------------------|------|---------|--------------------------------|
| 1 GIIV13                   | 61   |         | at Oklahoma (02/08/17)         |
|                            | 61   |         | at TCU (02/25/17)              |
|                            | 62   |         | at Baylor (02/27/17)           |
|                            | 63   |         | vs Texas (03/09/17)            |
| FIELD GOALS MADE           | 16   |         | vs Kansas State (03/10/17)     |
| TIELD GOTTES WITTEL        | 20   |         | at Oklahoma (02/08/17)         |
| FIELD GOAL ATTEMPTS        | 51   |         | at Virginia (12/03/16)         |
| TIELD GONE ATTENITY        | 52   |         | at Texas (01/14/17)            |
| FIELD GOAL PERCENTAGE      | .267 | (16-60) | vs Kansas State (03/10/17)     |
| TIEED GOVET ENGEWINGE      | .369 | (24-65) | at TCU (02/25/17)              |
| 3 PT FIELD GOALS MADE      | 3    | (2100)  | at TCU (02/25/17)              |
| 0.1.1.1223 007.120 111.132 | 3    |         | at Baylor (02/27/17)           |
| 3 PT FG ATTEMPTS           | 12   |         | KANSAS STATE (02/11/17)        |
|                            | 13   |         | vs Texas (03/09/17)            |
| 3 PT FG PERCENTAGE         | .200 | (3-15)  | at Baylor (02/27/17)           |
|                            | .208 | (5-24)  | TEXAS TECH (02/18/17)          |
| FREE THROWS MADE           | 8    | (3 )    | vs Iowa State (03/11/17)       |
|                            | 9    |         | TCU (01/07/17)                 |
| FREE THROW ATTEMPTS        | 13   |         | TEXAS (02/20/17)               |
|                            | 14   |         | TCU (01/07/17)                 |
| FREE THROW PERCENTAGE      | .471 | (8-17)  | vs Iowa State (03/11/17)       |
|                            | .484 | (15-31) | RADFORD (12/20/16)             |
| REBOUNDS                   | 16   |         | OKLAHOMA STATE (02/04/17)      |
|                            | 23   |         | at Baylor (02/27/17)           |
| ASSISTS                    | 6    |         | at Texas (01/14/17)            |
|                            | 11   |         | at Kansas State (01/21/17)     |
|                            | 11   |         | vs Kansas State (03/10/17)     |
| STEALS                     | 5    |         | OKLAHOMA STATE (02/04/17)      |
|                            | 5    |         | vs Kansas State (03/10/17)     |
|                            | 5    |         | vs Iowa State (03/11/17)       |
| BLOCKED SHOTS              | 0    |         | TEXAS TECH (02/18/17)          |
|                            | 1    |         | vs Temple (11/25/16)           |
|                            | 1    |         | at Virginia (12/03/16)         |
| TURNOVERS                  | 6    |         | vs Illinois (11/24/16)         |
|                            | 7    |         | UMKC (12/17/16)                |
| FOULS                      | 13   |         | vs Western Carolina (12/07/16) |
|                            | 13   |         | TEXAS A&M (01/28/17)           |
|                            |      |         |                                |



# 2016-17 Mountaineer Basketball West Virginia High/Low Analysis (as of Mar 12, 2017) All games



# Opponent - GAME LOWS

| POINTS                | 37   |         | vs Western Carolina (12/07/16)      |
|-----------------------|------|---------|-------------------------------------|
|                       | 41   |         | NEW HAMPSHIRE (11/20/16)            |
|                       | 50   |         | at Oklahoma (02/08/17)              |
|                       | 50   |         | vs Kansas State (03/10/17)          |
|                       | 53   |         | vs Texas (03/09/17)                 |
| FIELD GOALS MADE      | 13   |         | vs Western Carolina (12/07/16)      |
|                       | 14   |         | NEW HAMPSHIRE (11/20/16)            |
| FIELD GOAL ATTEMPTS   | 40   |         | OKLAHOMA STATE (02/04/17)           |
|                       | 45   |         | at Baylor (02/27/17)                |
| FIELD GOAL PERCENTAGE | .260 | (13-50) | vs Western Carolina (12/07/16)      |
|                       | .304 | (14-46) | NEW HAMPSHIRE (11/20/16)            |
| 3 PT FIELD GOALS MADE | 2    | (       | NORTHERN KENTUCKY (12/23/16)        |
|                       | 3    |         | TEXAS (02/20/17)                    |
|                       | 3    |         | at Baylor (02/27/17)                |
| 3 PT FG ATTEMPTS      | 10   |         | at Baylor (02/27/17)                |
|                       | 13   |         | MISSISSIPPI VALLEY STATE (11/14/16) |
|                       | 13   |         | at Texas Tech (01/03/17)            |
|                       | 13   |         | OKLAHOMA STATE (02/04/17)           |
|                       | 13   |         | TEXAS (02/20/17)                    |
| 3 PT FG PERCENTAGE    | .125 | (2-16)  | NORTHERN KENTUCKY (12/23/16)        |
|                       | .190 | (4-21)  | NEW HAMPSHIRE (11/20/16)            |
| FREE THROWS MADE      | 6    | (1)     | KANSAS (01/24/17)                   |
|                       | 7    |         | at Virginia (12/03/16)              |
|                       | 7    |         | vs Western Carolina (12/07/16)      |
| FREE THROW ATTEMPTS   | 10   |         | vs Western Carolina (12/07/16)      |
|                       | 12   |         | NEW HAMPSHIRE (11/20/16)            |
| FREE THROW PERCENTAGE | .400 | (6-15)  | KANSAS (01/24/17)                   |
|                       | .421 | (8-19)  | vs Texas (03/09/17)                 |
| REBOUNDS              | 26   | , ,     | KANSAS STATE (02/11/17)             |
|                       | 28   |         | at Virginia (12/03/16)              |
|                       | 28   |         | at Texas (01/14/17)                 |
| ASSISTS               | 4    |         | NORTHERN KENTUCKY (12/23/16)        |
|                       | 7    |         | at Oklahoma (02/08/17)              |
| STEALS                | 1    |         | at Texas Tech (01/03/17)            |
|                       | 2    |         | vs Illinois (11/24/16)              |
|                       | 2    |         | vs Kansas State (03/10/17)          |
| BLOCKED SHOTS         | 0    |         | TCU (01/07/17)                      |
|                       | 0    |         | OKLAHOMA STATE (02/04/17)           |
|                       | 0    |         | KANSAS STATE (02/11/17)             |
| TURNOVERS             | 11   |         | vs Kansas State (03/10/17)          |
|                       | 12   |         | OKLAHOMA (01/18/17)                 |
| FOULS                 | 15   |         | TCU (01/07/17)                      |
|                       | 15   |         | TEXAS (02/20/17)                    |
|                       | 15   |         | vs Kansas State (03/10/17)          |
|                       |      |         |                                     |



# 2016-17 Mountaineer Basketball West Virginia Player High/Low Analysis (as of Mar 12, 2017) All games



# West Virginia - INDIVIDUAL GAME HIGHS

| Points                         | 27       |          | Ahmad, Esa vs Kansas (01/24/17)   |
|--------------------------------|----------|----------|---|
|                                | 24       |          | Carter, Jevon vs Texas (02/20/17)   |
|                                | 24       |          | Carter, Jevon vs Texas Tech (02/18/17)  |
|                                | 23       |          | Miles Jr., Daxter vs Iowa State (03/03/17)                                      |
|                                | 23       |          | West, Lamont vs Texas (02/20/17)  |
|                                | 23       |          | Adrian, Nathan at Iowa State (01/31/17)   |
|                                | 23       |          | Carter, Jevon vs Oklahoma (01/18/17)  |
| Field Goals Made               | 10       |          | Ahmad, Esa vs Kansas (01/24/17)   |
| . Iola Coale Maas              | 9        |          | Carter, Jevon vs Texas (02/20/17)   |
|                                | 9        |          | Carter, Jevon vs Oklahoma (01/18/17)  |
|                                | 9        |          | Miles Jr., Daxter vs TCU (01/07/17)   |
|                                | 9        |          | Miles Jr., Daxter at Oklahoma State (12/30/16)                                  |
| Field Goal Att.                | 19       |          | Miles Jr., Daxter vs TCU (01/07/17)   |
| Tiola Coal Fitti               | 18       |          | Carter, Jevon vs Oklahoma (01/18/17)  |
| FG Pct (min 5 made)            | 1.000    | (7-7)    | Ahmad, Esa vs Manhattan (11/28/16)  |
| 1 o i et (illiii o illiade)    | 1.000    | (5-5)    | Carter, Jevon vs Radford (12/20/16)   |
| 3-Point FG Made                | 6        | (0 0)    | West, Lamont vs Texas (02/20/17)  |
| o i om i o made                | 6        |          | West, Lamont vs Oklahoma State (02/04/17)                                       |
| 3-Point FG Att.                | 12       |          | West, Lamont vs Oklahoma State (02/04/17)                                       |
| 3-1 OIIIL I O All.             | 9        |          | Carter, Jevon vs Oklahoma (01/18/17)  |
| 3-Pt FG Pct (min 2 made)       | 1.000    | (3-3)    | Adrian, Nathan vs Kansas (01/24/17)   |
| 3-1 (1 G 1 ct (IIIII 2 IIIauc) | 1.000    | (3-3)    | West, Lamont at Oklahoma State (12/30/16)                                       |
|                                | 1.000    | (2-2)    | Carter, Jevon at Kansas (02/13/17)  |
|                                | 1.000    | (2-2)    | Bolden, James vs Kansas State (02/11/17)  |
|                                | 1.000    | (2-2)    | Long, James vs UMKC (12/17/16)  |
|                                | 1.000    | (2-2)    |   |
| Free Throws Made               | 1.000    | (2-2)    | Long, James vs New Hampshire (11/20/16)  Phillip Tarik vs Tayas Tech (02/19/17) |
| Free Tillows Made              | 7        |          | Phillip, Tarik vs Texas Tech (02/18/17)   |
|                                | -        |          | Ahmad, Esa at Kansas (02/13/17)  Phillip Tarik at Kansas (02/13/17)             |
|                                | 7<br>7   |          | Phillip, Tarik at Kansas (02/13/17) Adrian, Nathan at Iowa State (01/31/17)     |
|                                | 7        |          | Ahmad, Esa vs Kansas (01/24/17)   |
|                                | 7        |          |   |
| Fron Throw Att                 |          |          | Myers, Teyvon at Texas (01/14/17) Ahmad, Esa vs Texas A&M (01/28/17)            |
| Free Throw Att.                | 12<br>10 |          |   |
|                                |          |          | Phillip, Tarik vs Texas Tech (02/18/17)   |
| ET Dat (min 2 made)            | 10       | (10, 10) | Myers, Teyvon at Texas (01/14/17)   |
| FT Pct (min 3 made)            | 1.000    | (10-10)  | Phillip, Tarik vs Texas Tech (02/18/17)   |
|                                | 1.000    | (7-7)    | Ahmad, Esa at Kansas (02/13/17)   |
|                                | 1.000    | (5-5)    | Carter, Jevon vs Kansas State (02/11/17)  |
|                                | 1.000    | (5-5)    | Myers, Teyvon vs Northern Kentucky (12/23/16)                                   |
|                                | 1.000    | (5-5)    | Carter, Jevon at Virginia (12/03/16)  |
|                                | 1.000    | (5-5)    | Adrian, Nathan vs Manhattan (11/28/16)  |
|                                | 1.000    | (4-4)    | Carter, Jevon at Baylor (02/27/17)  |
|                                | 1.000    | (4-4)    | Phillip, Tarik at Baylor (02/27/17)   |
|                                | 1.000    | (4-4)    | Phillip, Tarik at TCU (02/25/17)  |
|                                | 1.000    | (4-4)    | Carter, Jevon vs Texas (02/20/17)   |
|                                | 1.000    | (4-4)    | Phillip, Tarik vs Kansas (01/24/17)   |
|                                | 1.000    | (4-4)    | Phillip, Tarik vs Baylor (01/10/17)   |
|                                | 1.000    | (4-4)    | Adrian, Nathan at Virginia (12/03/16)   |
|                                | 1.000    | (4-4)    | Ahmad, Esa at Virginia (12/03/16)   |
|                                | 1.000    | (4-4)    | West, Lamont vs Mississippi Valley State (11/14/16)                             |
|                                | 1.000    | (3-3)    | West, Lamont vs Texas (02/20/17)  |
|                                | 1.000    | (3-3)    | Ahmad, Esa at Iowa State (01/31/17)   |
|                                | 1.000    | (3-3)    | West, Lamont at Kansas State (01/21/17)   |

|               | 1.000 | (3-3) | Carter, Jevon at Oklahoma State (12/30/16)            |
|---------------|-------|-------|---|
|               | 1.000 | (3-3) | Macon, Elijah vs Illinois (11/24/16)                  |
| Rebounds      | 14    |       | Adrian, Nathan vs Mississippi Valley State (11/14/16) |
|               | 12    |       | Macon, Elijah vs Texas Tech (02/18/17)                |
| Assists       | 10    |       | Phillip, Tarik vs Iowa State (03/03/17)               |
|               | 9     |       | Carter, Jevon vs Kansas (01/24/17)                    |
| Steals        | 6     |       | Phillip, Tarik at Kansas (02/13/17)                   |
|               | 6     |       | Carter, Jevon vs Western Carolina (12/07/16)          |
|               | 6     |       | Carter, Jevon vs Illinois (11/24/16)                  |
| Blocked Shots | 5     |       | Konate, Sagaba at Oklahoma (02/08/17)                 |
|               | 4     |       | Konate, Sagaba vs Northern Kentucky (12/23/16)        |
|               | 4     |       | Konate, Sagaba vs Western Carolina (12/07/16)         |
| Turnovers     | 5     |       | Ahmad, Esa vs Iowa State (03/11/17)                   |
|               | 5     |       | Ahmad, Esa at Texas (01/14/17)                        |
|               | 5     |       | Carter, Jevon vs Western Carolina (12/07/16)          |
| Fouls         | 5     |       | Ahmad, Esa at Kansas (02/13/17)                       |
|               | 5     |       | Phillip, Tarik at Kansas (02/13/17)                   |
|               | 5     |       | Macon, Elijah at Kansas State (01/21/17)              |
|               | 5     |       | Watkins, Brandon at Kansas State (01/21/17)           |
| Minutes       | 47    |       | Adrian, Nathan vs Texas Tech (02/18/17)               |



# 2016-17 Mountaineer Basketball West Virginia Opponent High/Low Analysis (as of Mar 12, 2017) All games



# OPPONENT INDIVIDUAL GAME HIGHS

| Points                   | 28    |         | Evans, Keenan vs Texas Tech (02/18/17)        |
|--------------------------|-------|---------|---|
|                          | 24    |         | Mason III, Frank at Kansas (02/13/17)         |
|                          | 24    |         | Gilder, Admon vs Texas A&M (01/28/17)         |
|                          | 23    |         | Motley, Johnathan at Baylor (02/27/17)        |
|                          | 22    |         | Mitrou-Long, Naz vs Iowa State (03/03/17)     |
|                          | 22    |         | Jackson, Josh vs Kansas (01/24/17)            |
|                          | 22    |         | Enechionyia, Obi vs Temple (11/25/16)         |
| Field Goals Made         | 9     |         | Evans, Keenan vs Texas Tech (02/18/17)        |
|                          | 8     |         | Hampton, JC vs Texas A&M (01/28/17)           |
|                          | 8     |         | Woodard, Jordan vs Oklahoma (01/18/17)        |
|                          | 8     |         | Enechionyia, Obi vs Temple (11/25/16)         |
| Field Goal Att.          | 17    |         | Morris, Monte vs Iowa State (03/11/17)        |
|                          | 17    |         | Woodard, Jordan vs Oklahoma (01/18/17)        |
| FG Pct (min 5 made)      | 1.000 | (6-6)   | McNeace, Jamuni vs Oklahoma (01/18/17)        |
|                          | 1.000 | (6-6)   | Thorne Jr., Mike vs Illinois (11/24/16)       |
| 3-Point FG Made          | 6     |         | Mitrou-Long, Naz vs Iowa State (03/03/17)     |
|                          | 5     |         | Graham, Devonte' at Kansas (02/13/17)         |
|                          | 5     |         | Thomas, Matt at Iowa State (01/31/17)         |
|                          | 5     |         | Hampton, JC vs Texas A&M (01/28/17)           |
|                          | 5     |         | Enechionyia, Obi vs Temple (11/25/16)         |
| 3-Point FG Att.          | 12    |         | Graham, Devonte' at Kansas (02/13/17)         |
|                          | 11    |         | Mitrou-Long, Naz vs Iowa State (03/03/17)     |
|                          | 11    |         | Ross, Isaiah vs UMKC (12/17/16)               |
| 3-Pt FG Pct (min 2 made) | 1.000 | (4-4)   | Jackson, Josh vs Kansas (01/24/17)            |
|                          | 1.000 | (3-3)   | Patrick, Brian vs Kansas State (02/11/17)     |
|                          | 1.000 | (2-2)   | Burton, Deonte vs Iowa State (03/11/17)       |
|                          | 1.000 | (2-2)   | Iwundu, Wesley vs Kansas State (02/11/17)     |
|                          | 1.000 | (2-2)   | Shepherd, Jordan at Oklahoma (02/08/17)       |
|                          | 1.000 | (2-2)   | Waters, Lindy vs Oklahoma State (02/04/17)    |
|                          | 1.000 | (2-2)   | Fisher, Jaylen vs TCU (01/07/17)              |
|                          | 1.000 | (2-2)   | Stevenson, Niem at Texas Tech (01/03/17)      |
| Free Throws Made         | 16    |         | Mason III, Frank at Kansas (02/13/17)         |
|                          | 11    |         | Motley, Johnathan at Baylor (02/27/17)        |
| Free Throw Att.          | 18    |         | Mason III, Frank at Kansas (02/13/17)         |
|                          | 16    |         | Brown, Barry vs Kansas State (02/11/17)       |
| FT Pct (min 3 made)      | 1.000 | (11-11) | Motley, Johnathan at Baylor (02/27/17)        |
|                          | 1.000 | (8-8)   | Evans, Keenan vs Texas Tech (02/18/17)        |
|                          | 1.000 | (8-8)   | Forte, Phil vs Oklahoma State (02/04/17)      |
|                          | 1.000 | (8-8)   | Moore II, Alani vs Temple (11/25/16)          |
|                          | 1.000 | (5-5)   | Odomes, Rashard vs Oklahoma (01/18/17)        |
|                          | 1.000 | (5-5)   | Bradford, Christian vs Radford (12/20/16)     |
|                          | 1.000 | (4-4)   | Mitrou-Long, Naz vs Iowa State (03/03/17)     |
|                          | 1.000 | (4-4)   | Jones, Andrew vs Texas (02/20/17)             |
|                          | 1.000 | (4-4)   | Brodziansky, Vlad vs TCU (01/07/17)           |
|                          | 1.000 | (4-4)   | Bolstad, Darius vs Radford (12/20/16)         |
|                          | 1.000 | (4-4)   | Rose, Quinton vs Temple (11/25/16)            |
|                          | 1.000 | (4-4)   | Alston Jr., Shizz vs Temple (11/25/16)        |
|                          | 1.000 | (4-4)   | Leissner, Tanner vs New Hampshire (11/20/16)  |
|                          | 1.000 | (4-4)   | Long, Elijah vs Mount St. Mary's (11/11/16)   |
|                          | 1.000 | (3-3)   | Iwundu, Wesley vs Kansas State (03/10/17)     |
|                          | 1.000 | (3-3)   | Thomas, Matt vs Iowa State (03/03/17)         |
|                          | 1.000 | (3-3)   | McGriff, Cameron vs Oklahoma State (02/04/17) |
|                          | 1.000 | (3-3)   | Carroll, Jeffrey vs Oklahoma State (02/04/17) |

|               | 1.000 | (3-3) | Freeman, Al vs Baylor (01/10/17)                   |
|---------------|-------|-------|--|
|               | 1.000 | (3-3) | Holland II, Lavone vs Northern Kentucky (12/23/16) |
| Rebounds      | 18    |       | Davis, Tyler vs Texas A&M (01/28/17)               |
|               | 14    |       | Lattin, Khadeem at Oklahoma (02/08/17)             |
| Assists       | 11    |       | Evans, Jawun at Oklahoma State (12/30/16)          |
|               | 10    |       | Burton, Deonte at Iowa State (01/31/17)            |
| Steals        | 5     |       | Jackson, Josh at Kansas (02/13/17)                 |
|               | 5     |       | Brown, Barry vs Kansas State (02/11/17)            |
| Blocked Shots | 5     |       | Enechionyia, Obi vs Temple (11/25/16)              |
|               | 4     |       | Brodziansky, Vlad at TCU (02/25/17)                |
|               | 4     |       | Banks, James vs Texas (02/20/17)                   |
|               | 4     |       | Davis, Tyler vs Texas A&M (01/28/17)               |
|               | 4     |       | Lattin, Khadeem vs Oklahoma (01/18/17)             |
| Turnovers     | 11    |       | Waterman, Zane vs Manhattan (11/28/16)             |
|               | 8     |       | Turner, Zavier vs Manhattan (11/28/16)             |
|               | 8     |       | Dingle, Daniel vs Temple (11/25/16)                |
|               | 8     |       | Love, Kijana vs New Hampshire (11/20/16)           |
|               | 8     |       | Long, Elijah vs Mount St. Mary's (11/11/16)        |
| Fouls         | 5     |       | Burton, Deonte vs Iowa State (03/11/17)            |
|               | 5     |       | Isom, Mareik vs Texas (03/09/17)                   |
|               | 5     |       | Thomas, Devon vs Texas Tech (02/18/17)             |
|               | 5     |       | Bragg Jr., Carlton at Kansas (02/13/17)            |
|               | 5     |       | Mykhailiuk, Svi at Kansas (02/13/17)               |
|               | 5     |       | Vick, Lagerald at Kansas (02/13/17)                |
|               | 5     |       | Mitrou-Long, Naz at Iowa State (01/31/17)          |
|               | 5     |       | Trocha-Morelos, Tonn vs Texas A&M (01/28/17)       |
|               | 5     |       | Jackson, Josh vs Kansas (01/24/17)                 |
|               | 5     |       | Lattin, Khadeem vs Oklahoma (01/18/17)             |
|               | 5     |       | Jones, Andrew at Texas (01/14/17)                  |
|               | 5     |       | Evans, Keenan at Texas Tech (01/03/17)             |
|               | 5     |       | Gray, Justin at Texas Tech (01/03/17)              |
|               | 5     |       | Faulkner, Mason vs Northern Kentucky (12/23/16)    |
|               | 5     |       | Murray, Cole vs Northern Kentucky (12/23/16)       |
|               | 5     |       | King, Dashawn vs UMKC (12/17/16)                   |
|               | 5     |       | Smith, Keith vs VMI (12/10/16)                     |
|               | 5     |       | Iruafemi, Fred vs VMI (12/10/16)                   |
|               | 5     |       | Gosselin, Marc vs Western Carolina (12/07/16)      |
|               | 5     |       | Hall, Devon at Virginia (12/03/16)                 |
|               | 5     |       | Walker Jr., Aaron vs Manhattan (11/28/16)          |
|               | 5     |       | Smith, Jaleen vs New Hampshire (11/20/16)          |
|               | 5     |       | Gomes, Ryan vs Mount St. Mary's (11/11/16)         |
|               |       |       |  |





# #00 Myers, Teyvon

|                        |          |    |     | Total  |      | 3-Poin  |       | Free th |       |     | Rebou | nds | - 1 |    |    |     |     |     |     |      |
|------------------------|----------|----|-----|--------|------|---------|-------|---------|-------|-----|-------|-----|-----|----|----|-----|-----|-----|-----|------|
| Opponent               | Date     | gs | min | fg-fga | pct  | 3fg-fga | pct   | ft-fta  | pct   | off | def   | tot | avg | pf | a  | t/o | blk | stl | pts | avg  |
| MOUNT ST. MARY'S       | 11/11/16 |    | 20  | 3-7    | .429 | 0-1     | .000  | 2-3     | .667  | 0   | 1     | 1   | 1.0 | 1  | 1  | 0   | 0   | 1   | 8   | 8.0  |
| MISSISSIPPI VALLEY STA |          |    | 16  | 4-7    | .571 | 2-3     | .667  | 2-2     | 1.000 | 1   | 3     | 4   | 2.5 | 1  | 1  | 0   | 0   | 1   | 12  | 10.0 |
| NEW HAMPSHIRE          | 11/20/16 |    | 16  | 5-8    | .625 | 1-2     | .500  | 0-1     | .000  | 0   | 3     | 3   | 2.7 | 1  | 2  | 1   | 0   | 1   | 11  | 10.3 |
| vs Illinois            | 11/24/16 |    | 20  | 3-9    | .333 | 0-0     | .000  | 2-4     | .500  | 2   | 0     | 2   | 2.5 | 2  | 1  | 0   | 0   | 1   | 8   | 9.8  |
| vs Temple              | 11/25/16 |    | 22  | 7-11   | .636 | 1-1     | 1.000 | 0-0     | .000  | 1   | 0     | 1   | 2.2 | 3  | 0  | 3   | 0   | 0   | 15  | 10.8 |
| MANHATTAN              | 11/28/16 |    | 12  | 1-2    | .500 | 1-1     | 1.000 | 3-4     | .750  | 1   | 2     | 3   | 2.3 | 0  | 2  | 1   | 0   | 0   | 6   | 10.0 |
| at Virginia            | 12/03/16 |    | 20  | 2-8    | .250 | 0-0     | .000  | 2-2     | 1.000 | 0   | 0     | 0   | 2.0 | 0  | 2  | 2   | 0   | 1   | 6   | 9.4  |
| vs Western Carolina    | 12/07/16 |    | 14  | 3-4    | .750 | 2-3     | .667  | 2-2     | 1.000 | 0   | 1     | 1   | 1.9 | 1  | 1  | 2   | 0   | 3   | 10  | 9.5  |
| VMI                    | 12/10/16 |    | 16  | 2-6    | .333 | 0-1     | .000  | 5-6     | .833  | 0   | 0     | 0   | 1.7 | 3  | 1  | 2   | 1   | 1   | 9   | 9.4  |
| UMKC                   | 12/17/16 |    | 19  | 4-6    | .667 | 1-1     | 1.000 | 1-1     | 1.000 | 0   | 2     | 2   | 1.7 | 3  | 1  | 0   | 0   | 0   | 10  | 9.5  |
| RADFORD                | 12/20/16 |    | 7   | 1-4    | .250 | 0-0     | .000  | 0-0     | .000  | 1   | 0     | 1   | 1.6 | 1  | 0  | 1   | 0   | 1   | 2   | 8.8  |
| NORTHERN KENTUCKY      | 12/23/16 |    | 14  | 4-8    | .500 | 0-1     | .000  | 5-5     | 1.000 | 1   | 0     | 1   | 1.6 | 2  | 2  | 0   | 0   | 1   | 13  | 9.2  |
| at Oklahoma State      | 12/30/16 |    | 19  | 1-5    | .200 | 0-2     | .000  | 1-2     | .500  | 0   | 0     | 0   | 1.5 | 3  | 4  | 3   | 0   | 0   | 3   | 8.7  |
| at Texas Tech          | 01/03/17 |    | 14  | 2-8    | .250 | 1-2     | .500  | 0-0     | .000  | 0   | 0     | 0   | 1.4 | 0  | 3  | 0   | 0   | 1   | 5   | 8.4  |
| TCU                    | 01/07/17 |    | 8   | 0-2    | .000 | 0-0     | .000  | 0-0     | .000  | 1   | 1     | 2   | 1.4 | 1  | 1  | 1   | 0   | 0   | 0   | 7.9  |
| BAYLOR                 | 01/10/17 |    | 10  | 2-4    | .500 | 1-2     | .500  | 1-3     | .333  | 0   | 0     | 0   | 1.3 | 1  | 2  | 1   | 0   | 0   | 6   | 7.8  |
| at Texas               | 01/14/17 |    | 24  | 4-9    | .444 | 1-3     | .333  | 7-10    | .700  | 1   | 0     | 1   | 1.3 | 1  | 0  | 2   | 0   | 2   | 16  | 8.2  |
| OKLAHOMA               | 01/18/17 |    | 14  | 2-5    | .400 | 0-0     | .000  | 1-2     | .500  | 1   | 0     | 1   | 1.3 | 1  | 2  | 0   | 0   | 0   | 5   | 8.1  |
| at Kansas State        | 01/21/17 |    | 9   | 1-2    | .500 | 0-0     | .000  | 2-2     | 1.000 | 0   | 1     | 1   | 1.3 | 0  | 1  | 4   | 0   | 0   | 4   | 7.8  |
| KANSAS                 | 01/24/17 |    | 4   | 0-2    | .000 | 0-0     | .000  | 0-0     | .000  | 0   | 1     | 1   | 1.3 | 0  | 1  | 1   | 0   | 0   | 0   | 7.5  |
| TEXAS A&M              | 01/28/17 |    | 11  | 2-4    | .500 | 0-0     | .000  | 0-0     | .000  | 0   | 0     | 0   | 1.2 | 0  | 1  | 2   | 0   | 1   | 4   | 7.3  |
| at Iowa State          | 01/31/17 |    | 16  | 3-6    | .500 | 0-0     | .000  | 2-2     | 1.000 | 0   | 2     | 2   | 1.2 | 0  | 3  | 2   | 0   | 1   | 8   | 7.3  |
| OKLAHOMA STATE         | 02/04/17 |    | 11  | 2-4    | .500 | 0-2     | .000  | 0-0     | .000  | 0   | 0     | 0   | 1.2 | 1  | 3  | 0   | 0   | 0   | 4   | 7.2  |
| at Oklahoma            | 02/08/17 |    | 12  | 0-3    | .000 | 0-0     | .000  | 0-0     | .000  | 0   | 2     | 2   | 1.2 | 0  | 2  | 1   | 0   | 0   | 0   | 6.9  |
| KANSAS STATE           | 02/11/17 |    | 11  | 2-6    | .333 | 0-0     | .000  | 0-0     | .000  | 1   | 3     | 4   | 1.3 | 1  | 3  | 2   | 0   | 0   | 4   | 6.8  |
| at Kansas              | 02/13/17 |    | 6   | 1-2    | .500 | 1-1     | 1.000 | 0-2     | .000  | 1   | 0     | 1   | 1.3 | 1  | 0  | 0   | 0   | 0   | 3   | 6.6  |
| TEXAS TECH             | 02/18/17 |    | 5   | 0-1    | .000 | 0-0     | .000  | 0-0     | .000  | 0   | 2     | 2   | 1.3 | 0  | 0  | 1   | 0   | 0   | 0   | 6.4  |
| TEXAS                  | 02/20/17 |    | 18  | 2-5    | .400 | 0-0     | .000  | 0-0     | .000  | 1   | 0     | 1   | 1.3 | 0  | 4  | 1   | 0   | 0   | 4   | 6.3  |
| at TCU                 | 02/25/17 |    | 13  | 4-6    | .667 | 0-1     | .000  | 0-1     | .000  | 1   | 1     | 2   | 1.3 | 0  | 0  | 1   | 0   | 3   | 8   | 6.3  |
| at Baylor              | 02/27/17 |    | 15  | 2-4    | .500 | 0-1     | .000  | 2-2     | 1.000 | 0   | 0     | 0   | 1.3 | 2  | 3  | 0   | 0   | 1   | 6   | 6.3  |
| IOWÁ STATE             | 03/03/17 | *  | 10  | 2-4    | .500 | 0-0     | .000  | 0-0     | .000  | 0   | 3     | 3   | 1.4 | 1  | 2  | 0   | 0   | 0   | 4   | 6.3  |
| vs Texas               | 03/09/17 |    | 11  | 1-2    | .500 | 0-0     | .000  | 2-2     | 1.000 | 0   | 1     | 1   | 1.3 | 1  | 0  | 2   | 0   | 0   | 4   | 6.2  |
| vs Kansas State        | 03/10/17 |    | 5   | 0-3    | .000 | 0-1     | .000  | 0-0     | .000  | 0   | 1     | 1   | 1.3 | 1  | 0  | 0   | 0   | 1   | 0   | 6.0  |
| vs Iowa State          | 03/11/17 |    | 14  | 4-5    | .800 | 0-0     | .000  | 1-4     | .250  | 1   | 3     | 4   | 1.4 | 3  | 3  | 0   | 0   | 0   | 9   | 6.1  |
| Totals                 |          | 1  | 456 | 76-172 | .442 | 12-29   | .414  | 43-62   | .694  | 15  | 33    | 48  | 1.4 | 36 | 52 | 36  | 1   | 21  | 207 | 6.1  |

Games played: 34 Minutes/game: 13.4 Points/game: 6.1 FG Pct: 44.2 3FG Pct: 41.4 FT Pct: 69.4 Rebounds/game: 1.4 Assists/game: 1.5 Turnovers/game: 1.1 Assist/turnover ratio: 1.4 Steals/game: 0.6 Blocks/game: 0.0





# #02 Carter, Jevon

|                        |          |    |      | Tota    | ı     | 3-Poin  | ters  | Free th | rows  |     | Rebou | nds | 1   |    |     |     |     |     |     |      |
|------------------------|----------|----|------|---------|-------|---------|-------|---------|-------|-----|-------|-----|-----|----|-----|-----|-----|-----|-----|------|
| Opponent               | Date     | gs | min  | fg-fga  | pct   | 3fg-fga | pct   | ft-fta  | pct   | off | def   | tot | avg | pf | a   | t/o | blk | stl | pts | avg  |
| MOUNT ST. MARY'S       | 11/11/16 | *  | 27   | 4-8     | .500  | 1-5     | .200  | 1-2     | .500  | 0   | 2     | 2   | 2.0 | 1  | 2   | 1   | 0   | 0   | 10  | 10.0 |
| MISSISSIPPI VALLEY STA | 11/14/16 | *  | 29   | 4-11    | .364  | 2-6     | .333  | 0-0     | .000  | 0   | 1     | 1   | 1.5 | 2  | 8   | 0   | 1   | 4   | 10  | 10.0 |
| NEW HAMPSHIRE          | 11/20/16 | *  | 29   | 5-10    | .500  | 2-6     | .333  | 0-0     | .000  | 0   | 3     | 3   | 2.0 | 1  | 3   | 3   | 1   | 5   | 12  | 10.7 |
| vs Illinois            | 11/24/16 | *  | 28   | 4-8     | .500  | 2-5     | .400  | 0-0     | .000  | 0   | 6     | 6   | 3.0 | 1  | 5   | 2   | 0   | 6   | 10  | 10.5 |
| vs Temple              | 11/25/16 | *  | 24   | 2-7     | .286  | 2-4     | .500  | 0-0     | .000  | 1   | 3     | 4   | 3.2 | 4  | 2   | 2   | 0   | 2   | 6   | 9.6  |
| MANHATTAN              | 11/28/16 | *  | 20   | 1-7     | .143  | 1-4     | .250  | 3-4     | .750  | 1   | 3     | 4   | 3.3 | 1  | 4   | 0   | 1   | 1   | 6   | 9.0  |
| at Virginia            | 12/03/16 | *  | 35   | 3-9     | .333  | 0-4     | .000  | 5-5     | 1.000 | 0   | 2     | 2   | 3.1 | 3  | 5   | 2   | 1   | 3   | 11  | 9.3  |
| vs Western Carolina    | 12/07/16 | *  | 19   | 5-9     | .556  | 1-4     | .250  | 2-2     | 1.000 | 0   | 1     | 1   | 2.9 | 1  | 2   | 5   | 0   | 6   | 13  | 9.8  |
| VMI                    | 12/10/16 | *  | 27   | 1-2     | .500  | 0-0     | .000  | 2-2     | 1.000 | 2   | 2     | 4   | 3.0 | 2  | 7   | 0   | 1   | 2   | 4   | 9.1  |
| UMKC                   | 12/17/16 | *  | 22   | 3-7     | .429  | 2-5     | .400  | 2-2     | 1.000 | 0   | 3     | 3   | 3.0 | 1  | 6   | 2   | 0   | 3   | 10  | 9.2  |
| RADFORD                | 12/20/16 | *  | 30   | 5-5     | 1.000 | 1-1     | 1.000 | 4-6     | .667  | 0   | 4     | 4   | 3.1 | 1  | 5   | 1   | 0   | 3   | 15  | 9.7  |
| NORTHERN KENTUCKY      | 12/23/16 | *  | 32   | 3-6     | .500  | 1-3     | .333  | 4-7     | .571  | 2   | 5     | 7   | 3.4 | 3  | 4   | 1   | 0   | 4   | 11  | 9.8  |
| at Oklahoma State      | 12/30/16 | *  | 24   | 5-10    | .500  | 2-4     | .500  | 3-3     | 1.000 | 0   | 3     | 3   | 3.4 | 4  | 6   | 1   | 0   | 4   | 15  | 10.2 |
| at Texas Tech          | 01/03/17 | *  | 40   | 4-12    | .333  | 0-5     | .000  | 3-4     | .750  | 2   | 2     | 4   | 3.4 | 3  | 6   | 1   | 0   | 4   | 11  | 10.3 |
| TCU                    | 01/07/17 | *  | 29   | 5-12    | .417  | 3-7     | .429  | 0-0     | .000  | 0   | 2     | 2   | 3.3 | 2  | 5   | 2   | 0   | 0   | 13  | 10.5 |
| BAYLOR                 | 01/10/17 | *  | 33   | 6-13    | .462  | 3-7     | .429  | 2-4     | .500  | 1   | 2     | 3   | 3.3 | 2  | 7   | 2   | 0   | 5   | 17  | 10.9 |
| at Texas               | 01/14/17 | *  | 35   | 6-10    | .600  | 0-3     | .000  | 5-6     | .833  | 0   | 4     | 4   | 3.4 | 3  | 3   | 2   | 0   | 1   | 17  | 11.2 |
| OKLAHOMA               | 01/18/17 | *  | 36   | 9-18    | .500  | 2-9     | .222  | 3-5     | .600  | 3   | 8     | 11  | 3.8 | 4  | 6   | 4   | 0   | 2   | 23  | 11.9 |
| at Kansas State        | 01/21/17 | *  | 35   | 3-12    | .250  | 2-7     | .286  | 6-8     | .750  | 2   | 8     | 10  | 4.1 | 4  | 1   | 2   | 0   | 5   | 14  | 12.0 |
| KANSAS                 | 01/24/17 | *  | 34   | 3-8     | .375  | 3-7     | .429  | 0-0     | .000  | 2   | 6     | 8   | 4.3 | 3  | 9   | 1   | 0   | 2   | 9   | 11.9 |
| TEXAS A&M              | 01/28/17 | *  | 34   | 6-10    | .600  | 4-5     | .800  | 3-4     | .750  | 2   | 7     | 9   | 4.5 | 1  | 2   | 2   | 0   | 2   | 19  | 12.2 |
| at Iowa State          | 01/31/17 | *  | 36   | 2-6     | .333  | 0-2     | .000  | 0-0     | .000  | 0   | 1     | 1   | 4.4 | 3  | 4   | 3   | 0   | 1   | 4   | 11.8 |
| OKLAHOMA STATE         | 02/04/17 | *  | 28   | 4-10    | .400  | 1-5     | .200  | 0-0     | .000  | 3   | 0     | 3   | 4.3 | 4  | 2   | 2   | 0   | 1   | 9   | 11.7 |
| at Oklahoma            | 02/08/17 | *  | 32   | 2-7     | .286  | 2-4     | .500  | 1-2     | .500  | 0   | 2     | 2   | 4.2 | 2  | 2   | 3   | 0   | 4   | 7   | 11.5 |
| KANSAS STATE           | 02/11/17 | *  | 31   | 6-11    | .545  | 2-4     | .500  | 5-5     | 1.000 | 1   | 8     | 9   | 4.4 | 2  | 2   | 4   | 0   | 2   | 19  | 11.8 |
| at Kansas              | 02/13/17 | *  | 32   | 3-6     | .500  | 2-2     | 1.000 | 3-4     | .750  | 0   | 5     | 5   | 4.4 | 4  | 1   | 2   | 0   | 3   | 11  | 11.8 |
| TEXAS TECH             | 02/18/17 | *  | 45   | 8-16    | .500  | 3-8     | .375  | 5-8     | .625  | 1   | 6     | 7   | 4.5 | 4  | 2   | 2   | 0   | 2   | 24  | 12.2 |
| TEXAS                  | 02/20/17 | *  | 38   | 9-17    | .529  | 2-6     | .333  | 4-4     | 1.000 | 0   | 10    | 10  | 4.7 | 2  | 4   | 1   | 0   | 1   | 24  | 12.6 |
| at TCU                 | 02/25/17 | *  | 37   | 6-16    | .375  | 2-5     | .400  | 1-2     | .500  | 1   | 4     | 5   | 4.7 | 4  | 3   | 1   | 1   | 3   | 15  | 12.7 |
| at Baylor              | 02/27/17 | *  | 38   | 6-14    | .429  | 2-4     | .500  | 4-4     | 1.000 | 4   | 5     | 9   | 4.9 | 4  | 1   | 2   | 0   | 3   | 18  | 12.9 |
| IOWÁ STATE             | 03/03/17 |    | 34   | 3-6     | .500  | 2-3     | .667  | 5-6     | .833  | 3   | 5     | 8   | 5.0 | 3  | 4   | 4   | 0   | 1   | 13  | 12.9 |
| vs Texas               | 03/09/17 | *  | 36   | 7-12    | .583  | 5-8     | .625  | 2-3     | .667  | 1   | 2     | 3   | 4.9 | 3  | 3   | 2   | 1   | 2   | 21  | 13.2 |
| vs Kansas State        | 03/10/17 | *  | 38   | 1-12    | .083  | 1-7     | .143  | 2-2     | 1.000 | 2   | 5     | 7   | 5.0 | 2  | 6   | 0   | 0   | 2   | 5   | 12.9 |
| vs Iowa State          | 03/11/17 | *  | 32   | 6-10    | .600  | 4-8     | .500  | 2-2     | 1.000 | 0   | 3     | 3   | 4.9 | 0  | 0   | 1   | 1   | 0   | 18  | 13.1 |
| Totals                 |          | 33 | 1079 | 150-337 | .445  | 62-167  | .371  | 82-106  | .774  | 34  | 133   | 167 | 4.9 | 84 | 132 | 63  | 8   | 89  | 444 | 13.1 |

Games played: 34 Minutes/game: 31.7 Points/game: 13.1 FG Pct: 44.5 3FG Pct: 37.1 FT Pct: 77.4 Rebounds/game: 4.9 Assists/game: 3.9 Turnovers/game: 1.9 Assist/turnover ratio: 2.1 Steals/game: 2.6 Blocks/game: 0.2





# #03 Bolden, James

|                        |            |    |     | Tota   | al    | 3-Poin  | ters  | Free th | rows  |     | Rebou | nds | 1   |    |   |     |     |     |     |     |
|------------------------|------------|----|-----|--------|-------|---------|-------|---------|-------|-----|-------|-----|-----|----|---|-----|-----|-----|-----|-----|
| Opponent               | Date       | gs | min | fg-fga | pct   | 3fg-fga | pct   | ft-fta  | pct   | off | def   | tot | avg | pf | a | t/o | blk | stl | pts | avg |
| MOUNT ST. MARY'S       | 11/11/16   |    | 14  | 2-5    | .400  | 2-4     | .500  | 0-0     | .000  | 1   | 1     | 2   | 2.0 | 2  | 0 | 0   | 0   | 0   | 6   | 6.0 |
| MISSISSIPPI VALLEY STA | A 11/14/16 |    | 9   | 2-4    | .500  | 1-3     | .333  | 0-0     | .000  | 0   | 3     | 3   | 2.5 | 0  | 1 | 1   | 0   | 0   | 5   | 5.5 |
| NEW HAMPSHIRE          | 11/20/16   |    | 7   | 2-3    | .667  | 2-3     | .667  | 0-0     | .000  | 0   | 0     | 0   | 1.7 | 0  | 2 | 1   | 0   | 0   | 6   | 5.7 |
| vs Illinois            | 11/24/16   |    | 5   | 1-3    | .333  | 1-3     | .333  | 0-0     | .000  | 0   | 1     | 1   | 1.5 | 1  | 0 | 0   | 0   | 0   | 3   | 5.0 |
| MANHATTAN              | 11/28/16   |    | 11  | 2-3    | .667  | 0-1     | .000  | 1-2     | .500  | 2   | 2     | 4   | 2.0 | 1  | 0 | 3   | 0   | 2   | 5   | 5.0 |
| vs Western Carolina    | 12/07/16   |    | 10  | 2-5    | .400  | 1-4     | .250  | 0-0     | .000  | 0   | 0     | 0   | 1.7 | 0  | 1 | 0   | 0   | 0   | 5   | 5.0 |
| VMI                    | 12/10/16   |    | 13  | 3-5    | .600  | 3-5     | .600  | 0-2     | .000  | 1   | 1     | 2   | 1.7 | 1  | 0 | 0   | 0   | 1   | 9   | 5.6 |
| UMKC                   | 12/17/16   |    | 13  | 1-2    | .500  | 0-1     | .000  | 0-0     | .000  | 0   | 0     | 0   | 1.5 | 4  | 0 | 0   | 0   | 1   | 2   | 5.1 |
| RADFORD                | 12/20/16   |    | 11  | 0-3    | .000  | 0-1     | .000  | 0-0     | .000  | 1   | 1     | 2   | 1.6 | 2  | 0 | 0   | 1   | 0   | 0   | 4.6 |
| NORTHERN KENTUCKY      | 12/23/16   |    | 2   | 0-1    | .000  | 0-0     | .000  | 2-2     | 1.000 | 0   | 0     | 0   | 1.4 | 0  | 0 | 0   | 0   | 1   | 2   | 4.3 |
| BAYLOR                 | 01/10/17   |    | 2   | 1-1    | 1.000 | 1-1     | 1.000 | 0-0     | .000  | 0   | 0     | 0   | 1.3 | 1  | 0 | 0   | 0   | 0   | 3   | 4.2 |
| at Kansas State        | 01/21/17   |    | 1   | 0-0    | .000  | 0-0     | .000  | 0-0     | .000  | 0   | 0     | 0   | 1.2 | 1  | 0 | 0   | 0   | 0   | 0   | 3.8 |
| TEXAS A&M              | 01/28/17   |    | 1   | 1-1    | 1.000 | 1-1     | 1.000 | 0-0     | .000  | 0   | 0     | 0   | 1.1 | 0  | 0 | 0   | 0   | 0   | 3   | 3.8 |
| at Iowa State          | 01/31/17   |    | 5   | 3-4    | .750  | 2-3     | .667  | 0-0     | .000  | 0   | 1     | 1   | 1.1 | 0  | 0 | 1   | 0   | 0   | 8   | 4.1 |
| OKLAHOMA STATE         | 02/04/17   |    | 3   | 0-0    | .000  | 0-0     | .000  | 0-0     | .000  | 0   | 0     | 0   | 1.0 | 1  | 1 | 0   | 0   | 0   | 0   | 3.8 |
| at Oklahoma            | 02/08/17   |    | 10  | 6-11   | .545  | 3-6     | .500  | 2-2     | 1.000 | 1   | 1     | 2   | 1.1 | 3  | 1 | 1   | 0   | 1   | 17  | 4.6 |
| KANSAS STATE           | 02/11/17   |    | 8   | 3-5    | .600  | 2-2     | 1.000 | 1-2     | .500  | 0   | 2     | 2   | 1.1 | 0  | 0 | 0   | 0   | 0   | 9   | 4.9 |
| at Kansas              | 02/13/17   |    | 14  | 1-5    | .200  | 1-4     | .250  | 1-2     | .500  | 1   | 1     | 2   | 1.2 | 1  | 2 | 0   | 0   | 0   | 4   | 4.8 |
| TEXAS TECH             | 02/18/17   |    | 3   | 0-2    | .000  | 0-2     | .000  | 0-0     | .000  | 0   | 0     | 0   | 1.1 | 1  | 0 | 2   | 0   | 0   | 0   | 4.6 |
| TEXAS                  | 02/20/17   |    | 0   | 0-1    | .000  | 0-1     | .000  | 0-0     | .000  | 0   | 0     | 0   | 1.1 | 0  | 0 | 0   | 0   | 0   | 0   | 4.4 |
| at Baylor              | 02/27/17   |    | 3   | 0-1    | .000  | 0-0     | .000  | 0-0     | .000  | 0   | 0     | 0   | 1.0 | 1  | 0 | 0   | 0   | 1   | 0   | 4.1 |
| IOWA STATE             | 03/03/17   |    | 0   | 0-0    | .000  | 0-0     | .000  | 0-0     | .000  | 0   | 0     | 0   | 1.0 | 0  | 0 | 0   | 0   | 0   | 0   | 4.0 |
| vs Texas               | 03/09/17   |    | 1   | 0-0    | .000  | 0-0     | .000  | 0-0     | .000  | 0   | 0     | 0   | 0.9 | 0  | 0 | 0   | 0   | 0   | 0   | 3.8 |
| vs Kansas State        | 03/10/17   |    | 4   | 1-2    | .500  | 1-2     | .500  | 0-0     | .000  | 0   | 0     | 0   | 0.9 | 1  | 0 | 0   | 0   | 0   | 3   | 3.8 |
| vs Iowa State          | 03/11/17   |    | 3   | 1-2    | .500  | 1-2     | .500  | 1-2     | .500  | 0   | 0     | 0   | 0.8 | 0  | 0 | 0   | 0   | 1   | 4   | 3.8 |
| Totals                 |            | 0  | 153 | 32-69  | .464  | 22-49   | .449  | 8-14    | .571  | 7   | 14    | 21  | 8.0 | 21 | 8 | 9   | 1   | 8   | 94  | 3.8 |

Games played: 25 Minutes/game: 6.1 Points/game: 3.8 FG Pct: 46.4 3FG Pct: 44.9 FT Pct: 57.1 Rebounds/game: 0.8 Assists/game: 0.3 Turnovers/game: 0.4 Assist/turnover ratio: 0.9 Steals/game: 0.3 Blocks/game: 0.0





# #04 Miles Jr., Daxter

|                     |          |    |     | Tota   | ıl    | 3-Poin  | ters  | Free th | rows  |     | Rebou | nds | - 1 |    |    |     |     |     |     |      |
|---------------------|----------|----|-----|--------|-------|---------|-------|---------|-------|-----|-------|-----|-----|----|----|-----|-----|-----|-----|------|
| Opponent            | Date     | gs | min | fg-fga | pct   | 3fg-fga | pct   | ft-fta  | pct   | off | def   | tot | avg | pf | a  | t/o | blk | stl | pts | avg  |
| vs Illinois         | 11/24/16 |    | 17  | 3-6    | .500  | 2-5     | .400  | 0-0     | .000  | 0   | 0     | 0   | 0.0 | 4  | 2  | 0   | 0   | 3   | 8   | 8.0  |
| vs Temple           | 11/25/16 |    | 20  | 1-4    | .250  | 1-3     | .333  | 0-1     | .000  | 1   | 1     | 2   | 1.0 | 2  | 3  | 1   | 0   | 1   | 3   | 5.5  |
| MANHATTAN           | 11/28/16 |    | 16  | 4-6    | .667  | 1-1     | 1.000 | 2-2     | 1.000 | 1   | 2     | 3   | 1.7 | 0  | 2  | 1   | 0   | 2   | 11  | 7.3  |
| at Virginia         | 12/03/16 | *  | 11  | 3-3    | 1.000 | 1-1     | 1.000 | 0-0     | .000  | 0   | 1     | 1   | 1.5 | 2  | 0  | 1   | 0   | 0   | 7   | 7.3  |
| vs Western Carolina | 12/07/16 | *  | 16  | 2-4    | .500  | 2-4     | .500  | 1-2     | .500  | 0   | 2     | 2   | 1.6 | 1  | 3  | 0   | 1   | 1   | 7   | 7.2  |
| VMI                 | 12/10/16 | *  | 19  | 6-9    | .667  | 5-6     | .833  | 3-6     | .500  | 1   | 1     | 2   | 1.7 | 2  | 3  | 2   | 0   | 0   | 20  | 9.3  |
| UMKC                | 12/17/16 | *  | 18  | 5-11   | .455  | 2-6     | .333  | 0-1     | .000  | 1   | 0     | 1   | 1.6 | 2  | 3  | 0   | 0   | 4   | 12  | 9.7  |
| RADFORD             | 12/20/16 | *  | 18  | 3-7    | .429  | 0-2     | .000  | 2-4     | .500  | 2   | 0     | 2   | 1.6 | 1  | 0  | 1   | 0   | 2   | 8   | 9.5  |
| NORTHERN KENTUCKY   | 12/23/16 | *  | 18  | 3-5    | .600  | 1-2     | .500  | 2-2     | 1.000 | 1   | 0     | 1   | 1.6 | 4  | 0  | 0   | 0   | 3   | 9   | 9.4  |
| at Oklahoma State   | 12/30/16 | *  | 24  | 9-14   | .643  | 1-2     | .500  | 3-5     | .600  | 1   | 1     | 2   | 1.6 | 4  | 3  | 0   | 1   | 1   | 22  | 10.7 |
| at Texas Tech       | 01/03/17 | *  | 31  | 2-5    | .400  | 0-2     | .000  | 0-2     | .000  | 1   | 2     | 3   | 1.7 | 4  | 1  | 1   | 0   | 1   | 4   | 10.1 |
| TCU                 | 01/07/17 | *  | 28  | 9-19   | .474  | 3-8     | .375  | 1-2     | .500  | 5   | 2     | 7   | 2.2 | 1  | 2  | 0   | 0   | 1   | 22  | 11.1 |
| BAYLOR              | 01/10/17 | *  | 19  | 2-7    | .286  | 1-3     | .333  | 0-0     | .000  | 1   | 0     | 1   | 2.1 | 3  | 3  | 0   | 0   | 1   | 5   | 10.6 |
| at Texas            | 01/14/17 | *  | 21  | 3-11   | .273  | 0-6     | .000  | 1-1     | 1.000 | 0   | 1     | 1   | 2.0 | 3  | 1  | 1   | 0   | 2   | 7   | 10.4 |
| OKLAHOMA            | 01/18/17 | *  | 23  | 2-4    | .500  | 1-3     | .333  | 3-4     | .750  | 1   | 1     | 2   | 2.0 | 2  | 2  | 1   | 0   | 1   | 8   | 10.2 |
| at Kansas State     | 01/21/17 | *  | 30  | 4-8    | .500  | 1-4     | .250  | 2-2     | 1.000 | 3   | 3     | 6   | 2.3 | 1  | 2  | 1   | 0   | 0   | 11  | 10.3 |
| KANSAS              | 01/24/17 | *  | 25  | 3-7    | .429  | 1-4     | .250  | 3-4     | .750  | 0   | 2     | 2   | 2.2 | 0  | 3  | 0   | 0   | 1   | 10  | 10.2 |
| TEXAS A&M           | 01/28/17 | *  | 21  | 4-9    | .444  | 2-7     | .286  | 0-0     | .000  | 0   | 0     | 0   | 2.1 | 1  | 3  | 3   | 0   | 3   | 10  | 10.2 |
| at Iowa State       | 01/31/17 | *  | 26  | 3-10   | .300  | 3-6     | .500  | 0-0     | .000  | 2   | 0     | 2   | 2.1 | 1  | 3  | 1   | 0   | 2   | 9   | 10.2 |
| OKLAHOMA STATE      | 02/04/17 | *  | 17  | 2-6    | .333  | 0-4     | .000  | 0-1     | .000  | 0   | 0     | 0   | 2.0 | 0  | 1  | 2   | 0   | 1   | 4   | 9.9  |
| KANSAS STATE        | 02/11/17 |    | 12  | 0-2    | .000  | 0-2     | .000  | 2-2     | 1.000 | 0   | 1     | 1   | 2.0 | 3  | 0  | 0   | 0   | 1   | 2   | 9.5  |
| at Kansas           | 02/13/17 |    | 24  | 2-5    | .400  | 0-2     | .000  | 0-2     | .000  | 1   | 2     | 3   | 2.0 | 3  | 0  | 1   | 0   | 0   | 4   | 9.2  |
| TEXAS TECH          | 02/18/17 |    | 33  | 5-8    | .625  | 1-4     | .250  | 0-2     | .000  | 3   | 1     | 4   | 2.1 | 3  | 0  | 1   | 0   | 1   | 11  | 9.3  |
| TEXAS               | 02/20/17 | *  | 13  | 0-2    | .000  | 0-2     | .000  | 0-0     | .000  | 1   | 2     | 3   | 2.1 | 2  | 1  | 3   | 0   | 2   | 0   | 8.9  |
| at TCU              | 02/25/17 | *  | 21  | 1-2    | .500  | 0-1     | .000  | 1-2     | .500  | 0   | 1     | 1   | 2.1 | 1  | 1  | 1   | 0   | 1   | 3   | 8.7  |
| at Baylor           | 02/27/17 | *  | 17  | 2-3    | .667  | 1-2     | .500  | 2-2     | 1.000 | 0   | 0     | 0   | 2.0 | 3  | 3  | 2   | 0   | 0   | 7   | 8.6  |
| IOWÁ STATE          | 03/03/17 |    | 26  | 7-17   | .412  | 4-8     | .500  | 5-6     | .833  | 6   | 1     | 7   | 2.2 | 3  | 1  | 0   | 0   | 2   | 23  | 9.1  |
| vs Texas            | 03/09/17 | *  | 20  | 2-8    | .250  | 1-3     | .333  | 1-4     | .250  | 1   | 3     | 4   | 2.3 | 3  | 0  | 0   | 0   | 1   | 6   | 9.0  |
| vs Kansas State     | 03/10/17 | *  | 7   | 0-4    | .000  | 0-2     | .000  | 0-0     | .000  | 0   | 0     | 0   | 2.2 | 1  | 0  | 1   | 0   | 0   | 0   | 8.7  |
| vs Iowa State       | 03/11/17 | *  | 22  | 4-7    | .571  | 2-5     | .400  | 0-0     | .000  | 0   | 3     | 3   | 2.2 | 0  | 0  | 1   | 0   | 0   | 10  | 8.8  |
| Totals              |          | 23 | 613 | 96-213 | .451  | 37-110  | .336  | 34-59   | .576  | 33  | 33    | 66  | 2.2 | 60 | 46 | 26  | 2   | 38  | 263 | 8.8  |

Games played: 30 Minutes/game: 20.4 Points/game: 8.8 FG Pct: 45.1 3FG Pct: 33.6 FT Pct: 57.6 Rebounds/game: 2.2 Assists/game: 1.5 Turnovers/game: 0.9 Assist/turnover ratio: 1.8 Steals/game: 1.3 Blocks/game: 0.1





# #11 Adrian, Nathan

|                        |          |    |      | Total   |      | 3-Poin  |       | Free th | rows  |     | Rebou | nds | - 1 |           |     |     |     |     |     |      |
|------------------------|----------|----|------|---------|------|---------|-------|---------|-------|-----|-------|-----|-----|-----------|-----|-----|-----|-----|-----|------|
| Opponent               | Date     | gs | min  | fg-fga  | pct  | 3fg-fga | pct   | ft-fta  | pct   | off | def   | tot | avg | <u>pf</u> | a   | t/o | blk | stl | pts | avg  |
| MOUNT ST. MARY'S       | 11/11/16 | *  | 22   | 4-6     | .667 | 1-2     | .500  | 4-5     | .800  | 1   | 2     | 3   | 3.0 | 3         | 3   | 2   | 0   | 0   | 13  | 13.0 |
| MISSISSIPPI VALLEY STA |          | *  | 29   | 5-11    | .455 | 2-5     | .400  | 3-4     | .750  | 5   | 9     | 14  | 8.5 | 2         | 6   | 0   | 0   | 2   | 15  | 14.0 |
| NEW HAMPSHIRE          | 11/20/16 | *  | 26   | 5-13    | .385 | 2-5     | .400  | 0-0     | .000  | 5   | 2     | 7   | 8.0 | 0         | 4   | 0   | 0   | 0   | 12  | 13.3 |
| vs Illinois            | 11/24/16 | *  | 22   | 4-7     | .571 | 0-0     | .000  | 5-8     | .625  | 2   | 6     | 8   | 8.0 | 2         | 3   | 0   | 0   | 1   | 13  | 13.3 |
| vs Temple              | 11/25/16 | *  | 32   | 4-13    | .308 | 1-6     | .167  | 4-6     | .667  | 5   | 2     | 7   | 7.8 | 4         | 4   | 3   | 0   | 2   | 13  | 13.2 |
| MANHATTAN              | 11/28/16 | *  | 23   | 5-11    | .455 | 0-1     | .000  | 5-5     | 1.000 | 5   | 2     | 7   | 7.7 | 0         | 5   | 0   | 0   | 2   | 15  | 13.5 |
| at Virginia            | 12/03/16 | *  | 33   | 3-7     | .429 | 0-4     | .000  | 4-4     | 1.000 | 2   | 3     | 5   | 7.3 | 1         | 4   | 0   | 0   | 2   | 10  | 13.0 |
| vs Western Carolina    | 12/07/16 | *  | 17   | 1-3     | .333 | 0-1     | .000  | 0-0     | .000  | 1   | 0     | 1   | 6.5 | 2         | 4   | 1   | 0   | 1   | 2   |      |
| VMI                    | 12/10/16 | *  | 26   | 1-6     | .167 | 0-2     | .000  | 0-0     | .000  | 3   | 3     | 6   | 6.4 | 1         | 3   | 1   | 0   | 1   | 2   | 10.6 |
| UMKC                   | 12/17/16 | *  | 25   | 5-10    | .500 | 1-5     | .200  | 2-3     | .667  | 2   | 1     | 3   | 6.1 | 1         | 2   | 1   | 1   | 1   | 13  | 10.8 |
| RADFORD                | 12/20/16 | *  | 24   | 4-8     | .500 | 1-2     | .500  | 0-1     | .000  | 4   | 2     | 6   | 6.1 | 1         | 2   | 3   | 0   | 1   | 9   | 10.6 |
| NORTHERN KENTUCKY      | 12/23/16 | *  | 32   | 3-9     | .333 | 0-3     | .000  | 3-4     | .750  | 5   | 3     | 8   | 6.3 | 1         | 3   | 1   | 0   | 3   | 9   | 10.5 |
| at Oklahoma State      | 12/30/16 | *  | 36   | 2-7     | .286 | 0-2     | .000  | 5-6     | .833  | 6   | 2     | 8   | 6.4 | 4         | 3   | 2   | 2   | 0   | 9   | 10.4 |
| at Texas Tech          | 01/03/17 | *  | 40   | 3-8     | .375 | 1-4     | .250  | 3-4     | .750  | 3   | 3     | 6   | 6.4 | 3         | 3   | 1   | 0   | 1   | 10  | 10.4 |
| TCU                    | 01/07/17 | *  | 34   | 1-6     | .167 | 0-2     | .000  | 2-3     | .667  | 3   | 6     | 9   | 6.5 | 2         | 5   | 1   | 0   | 2   | 4   | 9.9  |
| BAYLOR                 | 01/10/17 | *  | 30   | 7-10    | .700 | 2-4     | .500  | 6-9     | .667  | 1   | 5     | 6   | 6.5 | 3         | 2   | 3   | 0   | 3   | 22  | 10.7 |
| at Texas               | 01/14/17 | *  | 20   | 2-3     | .667 | 1-1     | 1.000 | 3-4     | .750  | 4   | 2     | 6   | 6.5 | 3         | 0   | 1   | 0   | 0   | 8   | 10.5 |
| OKLAHOMA               | 01/18/17 | *  | 38   | 5-10    | .500 | 3-6     | .500  | 1-2     | .500  | 3   | 4     | 7   | 6.5 | 1         | 2   | 3   | 2   | 0   | 14  | 10.7 |
| at Kansas State        | 01/21/17 | *  | 29   | 3-6     | .500 | 1-4     | .250  | 2-2     | 1.000 | 1   | 4     | 5   | 6.4 | 4         | 3   | 4   | 0   | 2   | 9   | 10.6 |
| KANSAS                 | 01/24/17 | *  | 29   | 4-6     | .667 | 3-3     | 1.000 | 0-0     | .000  | 2   | 3     | 5   | 6.4 | 2         | 2   | 2   | 1   | 1   | 11  | 10.7 |
| TEXAS A&M              | 01/28/17 | *  | 29   | 2-8     | .250 | 1-4     | .250  | 0-1     | .000  | 3   | 3     | 6   | 6.3 | 4         | 4   | 2   | 0   | 2   | 5   | 10.4 |
| at Iowa State          | 01/31/17 | *  | 35   | 7-10    | .700 | 2-3     | .667  | 7-8     | .875  | 5   | 6     | 11  | 6.5 | 4         | 0   | 3   | 1   | 1   | 23  | 11.0 |
| OKLAHOMA STATE         | 02/04/17 | *  | 37   | 2-5     | .400 | 2-4     | .500  | 3-4     | .750  | 1   | 2     | 3   | 6.4 | 0         | 3   | 0   | 0   | 2   | 9   | 10.9 |
| at Oklahoma            | 02/08/17 | *  | 35   | 5-8     | .625 | 2-3     | .667  | 1-2     | .500  | 2   | 5     | 7   | 6.4 | 3         | 2   | 1   | 0   | 1   | 13  | 11.0 |
| KANSAS STATE           | 02/11/17 | *  | 19   | 3-5     | .600 | 0-1     | .000  | 1-3     | .333  | 0   | 5     | 5   | 6.4 | 4         | 0   | 2   | 0   | 1   | 7   | 10.8 |
| at Kansas              | 02/13/17 | *  | 39   | 3-10    | .300 | 2-5     | .400  | 2-2     | 1.000 | 1   | 6     | 7   | 6.4 | 1         | 6   | 3   | 0   | 2   | 10  | 10.8 |
| TEXAS TECH             | 02/18/17 | *  | 47   | 1-8     | .125 | 0-3     | .000  | 1-2     | .500  | 2   | 2     | 4   | 6.3 | 0         | 3   | 1   | 0   | 4   | 3   | 10.5 |
| TEXAS                  | 02/20/17 | *  | 27   | 2-8     | .250 | 2-5     | .400  | 0-0     | .000  | 1   | 1     | 2   | 6.1 | 2         | 2   | 1   | 1   | 2   | 6   | 10.3 |
| at TCU                 | 02/25/17 | *  | 38   | 5-11    | .455 | 1-2     | .500  | 2-2     | 1.000 | 4   | 4     | 8   | 6.2 | 1         | 5   | 2   | 0   | 1   | 13  | 10.4 |
| at Baylor              | 02/27/17 | *  | 16   | 1-5     | .200 | 0-3     | .000  | 0-0     | .000  | 0   | 1     | 1   | 6.0 | 4         | 2   | 1   | 1   | 0   | 2   | 10.1 |
| IOWÁ STATE             | 03/03/17 | *  | 34   | 7-13    | .538 | 0-3     | .000  | 2-2     | 1.000 | 2   | 5     | 7   | 6.1 | 0         | 3   | 2   | 1   | 1   | 16  | 10.3 |
| vs Texas               | 03/09/17 | *  | 36   | 3-8     | .375 | 0-1     | .000  | 0-1     | .000  | 1   | 8     | 9   | 6.2 | 3         | 4   | 1   | 3   | 1   | 6   | 10.2 |
| vs Kansas State        | 03/10/17 | *  | 38   | 2-9     | .222 | 1-4     | .250  | 0-0     | .000  | 2   | 1     | 3   | 6.1 | 1         | 1   | 1   | 1   | 1   | 5   | 10.0 |
| vs Iowa State          | 03/11/17 | *  | 31   | 2-6     | .333 | 0-2     | .000  | 0-0     | .000  | 1   | 1     | 2   | 5.9 | 3         | 2   | 2   | 0   | 2   | 4   | 9.9  |
| Totals                 |          | 34 | 1028 | 116-274 | .423 | 32-105  | .305  | 71-97   | .732  | 88  | 114   | 202 | 5.9 | 70 1      | 100 | 51  | 14  | 46  | 335 | 9.9  |

Games played: 34 Minutes/game: 30.2 Points/game: 9.9 FG Pct: 42.3 3FG Pct: 30.5 FT Pct: 73.2 Rebounds/game: 5.9 Assists/game: 2.9 Turnovers/game: 1.5 Assist/turnover ratio: 2.0 Steals/game: 1.4 Blocks/game: 0.4





# #12 Phillip, Tarik

|                        |          |    |     | Tota    |       | 3-Poin  | ters  |        |       | Rebou | nds |     |     |    |     |     |     |     |     |     |
|------------------------|----------|----|-----|---------|-------|---------|-------|--------|-------|-------|-----|-----|-----|----|-----|-----|-----|-----|-----|-----|
| Opponent               | Date     | gs | min | fg-fga  | pct   | 3fg-fga | pct   | ft-fta | pct   | off   | def | tot | avg | pf | a   | t/o | blk | stl | pts | avg |
| MOUNT ST. MARY'S       | 11/11/16 | *  | 15  | 3-5     | .600  | 1-2     | .500  | 2-2    | 1.000 | 0     | 3   | 3   | 3.0 | 2  | 2   | 3   | 0   | 1   | 9   | 9.0 |
| MISSISSIPPI VALLEY STA |          | *  | 21  | 4-4     | 1.000 | 1-1     | 1.000 | 0-2    | .000  | 1     | 4   | 5   | 4.0 | 3  | 3   | 1   | 0   | 1   | 9   | 9.0 |
| NEW HAMPSHIRE          | 11/20/16 | *  | 27  | 3-6     | .500  | 0-2     | .000  | 4-6    | .667  | 0     | 5   | 5   | 4.3 | 1  | 4   | 1   | 0   | 2   | 10  | 9.3 |
| vs Illinois            | 11/24/16 | *  | 23  | 3-9     | .333  | 0-2     | .000  | 1-2    | .500  | 0     | 2   | 2   | 3.8 | 2  | 0   | 0   | 0   | 2   | 7   | 8.8 |
| vs Temple              | 11/25/16 | *  | 29  | 4-9     | .444  | 2-3     | .667  | 3-4    | .750  | 2     | 1   | 3   | 3.6 | 2  | 1   | 0   | 0   | 0   | 13  | 9.6 |
| MANHATTAN              | 11/28/16 | *  | 15  | 1-4     | .250  | 1-3     | .333  | 0-0    | .000  | 0     | 2   | 2   | 3.3 | 0  | 2   | 1   | 0   | 2   | 3   | 8.5 |
| at Virginia            | 12/03/16 |    | 23  | 3-7     | .429  | 0-1     | .000  | 1-4    | .250  | 1     | 1   | 2   | 3.1 | 3  | 2   | 0   | 0   | 1   | 7   | 8.3 |
| vs Western Carolina    | 12/07/16 |    | 17  | 3-5     | .600  | 2-3     | .667  | 0-0    | .000  | 0     | 3   | 3   | 3.1 | 0  | 5   | 1   | 0   | 5   | 8   | 8.3 |
| VMI                    | 12/10/16 |    | 20  | 2-4     | .500  | 0-1     | .000  | 1-2    | .500  | 1     | 2   | 3   | 3.1 | 2  | 3   | 3   | 0   | 3   | 5   | 7.9 |
| UMKC                   | 12/17/16 |    | 19  | 2-6     | .333  | 1-4     | .250  | 0-0    | .000  | 1     | 2   | 3   | 3.1 | 0  | 5   | 0   | 0   | 3   | 5   | 7.6 |
| RADFORD                | 12/20/16 |    | 19  | 5-7     | .714  | 2-3     | .667  | 1-2    | .500  | 0     | 4   | 4   | 3.2 | 0  | 5   | 2   | 0   | 2   | 13  | 8.1 |
| NORTHERN KENTUCKY      | 12/23/16 |    | 19  | 7-11    | .636  | 2-4     | .500  | 0-1    | .000  | 0     | 1   | 1   | 3.0 | 2  | 2   | 2   | 0   | 2   | 16  | 8.8 |
| at Oklahoma State      | 12/30/16 |    | 31  | 1-6     | .167  | 0-3     | .000  | 2-2    | 1.000 | 0     | 3   | 3   | 3.0 | 3  | 8   | 2   | 1   | 0   | 4   | 8.4 |
| at Texas Tech          | 01/03/17 |    | 24  | 2-5     | .400  | 2-3     | .667  | 3-6    | .500  | 0     | 1   | 1   | 2.9 | 4  | 0   | 3   | 2   | 0   | 9   | 8.4 |
| TCU                    | 01/07/17 |    | 27  | 1-6     | .167  | 0-3     | .000  | 1-2    | .500  | 0     | 0   | 0   | 2.7 | 2  | 6   | 0   | 0   | 2   | 3   | 8.1 |
| BAYLOR                 | 01/10/17 |    | 22  | 3-8     | .375  | 1-2     | .500  | 4-4    | 1.000 | 1     | 1   | 2   | 2.6 | 1  | 2   | 2   | 2   | 2   | 11  | 8.3 |
| at Texas               | 01/14/17 |    | 30  | 5-9     | .556  | 1-3     | .333  | 1-3    | .333  | 0     | 4   | 4   | 2.7 | 2  | 1   | 1   | 0   | 1   | 12  | 8.5 |
| OKLAHOMA               | 01/18/17 |    | 23  | 2-8     | .250  | 1-3     | .333  | 4-6    | .667  | 3     | 4   | 7   | 2.9 | 1  | 0   | 2   | 1   | 1   | 9   | 8.5 |
| at Kansas State        | 01/21/17 |    | 24  | 7-11    | .636  | 3-4     | .750  | 3-4    | .750  | 2     | 1   | 3   | 2.9 | 3  | 1   | 2   | 0   | 0   | 20  | 9.1 |
| KANSAS                 | 01/24/17 |    | 24  | 3-6     | .500  | 0-1     | .000  | 4-4    | 1.000 | 1     | 3   | 4   | 3.0 | 3  | 4   | 0   | 0   | 3   | 10  | 9.2 |
| TEXAS A&M              | 01/28/17 |    | 20  | 3-7     | .429  | 0-2     | .000  | 2-3    | .667  | 1     | 0   | 1   | 2.9 | 1  | 1   | 0   | 0   | 1   | 8   | 9.1 |
| at Iowa State          | 01/31/17 |    | 19  | 4-7     | .571  | 2-3     | .667  | 5-7    | .714  | 0     | 3   | 3   | 2.9 | 3  | 1   | 1   | 1   | 1   | 15  | 9.4 |
| OKLAHOMA STATE         | 02/04/17 |    | 23  | 5-8     | .625  | 3-4     | .750  | 2-2    | 1.000 | 0     | 1   | 1   | 2.8 | 2  | 5   | 2   | 0   | 1   | 15  | 9.6 |
| at Oklahoma            | 02/08/17 | *  | 25  | 1-8     | .125  | 0-3     | .000  | 2-2    | 1.000 | 0     | 2   | 2   | 2.8 | 2  | 3   | 1   | 1   | 4   | 4   | 9.4 |
| KANSAS STATE           | 02/11/17 | *  | 33  | 2-12    | .167  | 0-1     | .000  | 3-4    | .750  | 3     | 1   | 4   | 2.8 | 3  | 6   | 4   | 0   | 2   | 7   | 9.3 |
| at Kansas              | 02/13/17 | *  | 21  | 5-10    | .500  | 1-2     | .500  | 7-9    | .778  | 1     | 2   | 3   | 2.8 | 5  | 2   | 3   | 0   | 6   | 18  | 9.6 |
| TEXAS TECH             | 02/18/17 | *  | 41  | 2-8     | .250  | 1-5     | .200  | 10-10  | 1.000 | 0     | 2   | 2   | 2.8 | 2  | 6   | 1   | 0   | 4   | 15  | 9.8 |
| TEXAS                  | 02/20/17 | *  | 29  | 0-5     | .000  | 0-1     | .000  | 1-2    | .500  | 0     | 3   | 3   | 2.8 | 2  | 4   | 4   | 1   | 1   | 1   | 9.5 |
| at TCU                 | 02/25/17 | *  | 25  | 0-8     | .000  | 0-1     | .000  | 4-4    | 1.000 | 0     | 3   | 3   | 2.8 | 3  | 3   | 3   | 0   | 3   | 4   | 9.3 |
| at Baylor              | 02/27/17 | *  | 31  | 4-11    | .364  | 0-1     | .000  | 4-4    | 1.000 | 3     | 0   | 3   | 2.8 | 2  | 3   | 1   | 0   | 2   | 12  | 9.4 |
| IOWA STATE             | 03/03/17 | *  | 33  | 2-7     | .286  | 1-2     | .500  | 2-2    | 1.000 | 0     | 8   | 8   | 3.0 | 0  | 10  | 4   | 0   | 3   | 7   | 9.3 |
| vs Texas               | 03/09/17 | *  | 32  | 2-5     | .400  | 1-1     | 1.000 | 2-4    | .500  | 1     | 1   | 2   | 3.0 | 3  | 4   | 1   | 1   | 0   | 7   | 9.3 |
| vs Kansas State        | 03/10/17 |    | 25  | 4-8     | .500  | 3-6     | .500  | 2-4    | .500  | 0     | 3   | 3   | 3.0 | 1  | 0   | 1   | 1   | 1   | 13  | 9.4 |
| vs Iowa State          | 03/11/17 |    | 21  | 3-5     | .600  | 1-2     | .500  | 2-2    | 1.000 | 0     | 1   | 1   | 2.9 | 0  | 2   | 1   | 0   | 0   | 9   | 9.4 |
| Totals                 | 231.111  | 15 | 830 | 101-245 | .412  | 33-85   | .388  | 83-115 | .722  | 22    | 77  | 99  | 2.9 | 65 | 106 | 53  | 11  | 62  | 318 | 9.4 |

Games played: 34 Minutes/game: 24.4 Points/game: 9.4 FG Pct: 41.2 3FG Pct: 38.8 FT Pct: 72.2 Rebounds/game: 2.9 Assists/game: 3.1 Turnovers/game: 1.6 Assist/turnover ratio: 2.0 Steals/game: 1.8 Blocks/game: 0.3





# #13 Long, James

|                        |            |    |     | Tota   | al    | 3-Poin  | ters  | Free th | rows |     | Rebou | nds |     |    |   |     |     |     |     |     |
|------------------------|------------|----|-----|--------|-------|---------|-------|---------|------|-----|-------|-----|-----|----|---|-----|-----|-----|-----|-----|
| Opponent               | Date       | gs | min | fg-fga | pct   | 3fg-fga | pct   | ft-fta  | pct  | off | def   | tot | avg | pf | a | t/o | blk | stl | pts | avg |
| MOUNT ST. MARY'S       | 11/11/16   |    | 3   | 0-0    | .000  | 0-0     | .000  | 0-0     | .000 | 0   | 0     | 0   | 0.0 | 1  | 0 | 0   | 0   | 0   | 0   | 0.0 |
| MISSISSIPPI VALLEY STA | A 11/14/16 |    | 7   | 0-3    | .000  | 0-2     | .000  | 0-0     | .000 | 0   | 0     | 0   | 0.0 | 2  | 0 | 0   | 0   | 2   | 0   | 0.0 |
| NEW HAMPSHIRE          | 11/20/16   |    | 8   | 2-3    | .667  | 2-2     | 1.000 | 0-0     | .000 | 0   | 0     | 0   | 0.0 | 0  | 2 | 1   | 0   | 3   | 6   | 2.0 |
| vs Illinois            | 11/24/16   |    | 5   | 0-0    | .000  | 0-0     | .000  | 0-0     | .000 | 0   | 0     | 0   | 0.0 | 0  | 0 | 1   | 0   | 0   | 0   | 1.5 |
| MANHATTAN              | 11/28/16   |    | 8   | 3-4    | .750  | 2-3     | .667  | 2-3     | .667 | 0   | 0     | 0   | 0.0 | 1  | 1 | 0   | 0   | 1   | 10  | 3.2 |
| vs Western Carolina    | 12/07/16   |    | 12  | 0-3    | .000  | 0-3     | .000  | 0-0     | .000 | 0   | 0     | 0   | 0.0 | 2  | 0 | 0   | 0   | 1   | 0   | 2.7 |
| VMI                    | 12/10/16   |    | 3   | 0-0    | .000  | 0-0     | .000  | 0-0     | .000 | 0   | 1     | 1   | 0.1 | 0  | 0 | 0   | 0   | 0   | 0   | 2.3 |
| UMKC                   | 12/17/16   |    | 8   | 2-3    | .667  | 2-2     | 1.000 | 0-0     | .000 | 0   | 0     | 0   | 0.1 | 0  | 0 | 0   | 0   | 0   | 6   | 2.8 |
| RADFORD                | 12/20/16   |    | 9   | 0-1    | .000  | 0-1     | .000  | 0-0     | .000 | 1   | 0     | 1   | 0.2 | 0  | 0 | 0   | 0   | 0   | 0   | 2.4 |
| NORTHERN KENTUCKY      | 12/23/16   |    | 4   | 0-1    | .000  | 0-1     | .000  | 0-0     | .000 | 0   | 1     | 1   | 0.3 | 1  | 0 | 0   | 0   | 1   | 0   | 2.2 |
| BAYLOR                 | 01/10/17   |    | 1   | 0-0    | .000  | 0-0     | .000  | 0-0     | .000 | 0   | 0     | 0   | 0.3 | 0  | 0 | 0   | 0   | 0   | 0   | 2.0 |
| KANSAS STATE           | 02/11/17   |    | 2   | 0-0    | .000  | 0-0     | .000  | 0-0     | .000 | 0   | 0     | 0   | 0.3 | 0  | 0 | 0   | 0   | 0   | 0   | 1.8 |
| IOWA STATE             | 03/03/17   | *  | 2   | 1-1    | 1.000 | 1-1     | 1.000 | 0-0     | .000 | 0   | 0     | 0   | 0.2 | 0  | 0 | 0   | 0   | 0   | 3   | 1.9 |
| Totals                 |            | 1  | 72  | 8-19   | .421  | 7-15    | .467  | 2-3     | .667 | 1   | 2     | 3   | 0.2 | 7  | 3 | 2   | 0   | 8   | 25  | 1.9 |

Games played: 13 Minutes/game: 5.5 Points/game: 1.9 FG Pct: 42.1 3FG Pct: 46.7 FT Pct: 66.7 Rebounds/game: 0.2 Assists/game: 0.2 Turnovers/game: 0.2 Assist/turnover ratio: 1.5 Steals/game: 0.6





# #14 Harler, Chase

|                        |            |    |     | Tota   | al    | 3-Point | ers  | Free th | rows |     | Reboui | nds | 1   |    |   |     |     |     |     |     |
|------------------------|------------|----|-----|--------|-------|---------|------|---------|------|-----|--------|-----|-----|----|---|-----|-----|-----|-----|-----|
| Opponent               | Date       | gs | min | fg-fga | pct   | 3fg-fga | pct  | ft-fta  | pct  | off | def    | tot | avg | pf | a | t/o | blk | stl | pts | avg |
| MOUNT ST. MARY'S       | 11/11/16   |    | 14  | 0-4    | .000  | 0-0     | .000 | 1-2     | .500 | 0   | 2      | 2   | 2.0 | 2  | 0 | 1   | 0   | 0   | 1   | 1.0 |
| MISSISSIPPI VALLEY STA | A 11/14/16 |    | 5   | 1-1    | 1.000 | 0-0     | .000 | 1-2     | .500 | 0   | 0      | 0   | 1.0 | 0  | 1 | 1   | 0   | 1   | 3   | 2.0 |
| NEW HAMPSHIRE          | 11/20/16   |    | 14  | 3-5    | .600  | 3-5     | .600 | 0-0     | .000 | 0   | 1      | 1   | 1.0 | 3  | 2 | 1   | 0   | 2   | 9   | 4.3 |
| vs Illinois            | 11/24/16   |    | 6   | 0-2    | .000  | 0-0     | .000 | 0-0     | .000 | 0   | 1      | 1   | 1.0 | 2  | 0 | 0   | 0   | 1   | 0   | 3.3 |
| MANHATTAN              | 11/28/16   |    | 12  | 1-4    | .250  | 1-2     | .500 | 0-1     | .000 | 0   | 1      | 1   | 1.0 | 0  | 2 | 0   | 0   | 0   | 3   | 3.2 |
| vs Western Carolina    | 12/07/16   |    | 10  | 0-1    | .000  | 0-1     | .000 | 1-2     | .500 | 1   | 0      | 1   | 1.0 | 2  | 0 | 0   | 0   | 0   | 1   | 2.8 |
| VMI                    | 12/10/16   |    | 3   | 0-1    | .000  | 0-0     | .000 | 0-0     | .000 | 0   | 0      | 0   | 0.9 | 0  | 0 | 0   | 0   | 0   | 0   | 2.4 |
| UMKC                   | 12/17/16   |    | 5   | 2-4    | .500  | 0-1     | .000 | 0-0     | .000 | 0   | 0      | 0   | 8.0 | 0  | 2 | 0   | 0   | 1   | 4   | 2.6 |
| RADFORD                | 12/20/16   |    | 9   | 1-3    | .333  | 0-1     | .000 | 0-0     | .000 | 0   | 0      | 0   | 0.7 | 0  | 0 | 0   | 0   | 0   | 2   | 2.6 |
| NORTHERN KENTUCKY      | 12/23/16   |    | 3   | 0-0    | .000  | 0-0     | .000 | 0-0     | .000 | 0   | 0      | 0   | 0.6 | 0  | 0 | 0   | 0   | 1   | 0   | 2.3 |
| BAYLOR                 | 01/10/17   |    | 1   | 0-0    | .000  | 0-0     | .000 | 0-0     | .000 | 0   | 0      | 0   | 0.5 | 0  | 0 | 0   | 0   | 0   | 0   | 2.1 |
| at Iowa State          | 01/31/17   |    | 3   | 0-0    | .000  | 0-0     | .000 | 0-0     | .000 | 0   | 0      | 0   | 0.5 | 0  | 0 | 0   | 0   | 0   | 0   | 1.9 |
| KANSAS STATE           | 02/11/17   |    | 2   | 0-1    | .000  | 0-1     | .000 | 0-0     | .000 | 0   | 0      | 0   | 0.5 | 0  | 0 | 0   | 0   | 0   | 0   | 1.8 |
| TEXAS                  | 02/20/17   |    | 2   | 0-0    | .000  | 0-0     | .000 | 0-0     | .000 | 0   | 0      | 0   | 0.4 | 0  | 0 | 0   | 0   | 0   | 0   | 1.6 |
| at TCU                 | 02/25/17   |    | 4   | 0-1    | .000  | 0-1     | .000 | 0-0     | .000 | 0   | 0      | 0   | 0.4 | 1  | 0 | 1   | 0   | 0   | 0   | 1.5 |
| at Baylor              | 02/27/17   |    | 2   | 0-1    | .000  | 0-1     | .000 | 0-0     | .000 | 0   | 0      | 0   | 0.4 | 1  | 1 | 0   | 0   | 0   | 0   | 1.4 |
| Totals                 |            | 0  | 95  | 8-28   | .286  | 4-13    | .308 | 3-7     | .429 | 1   | 5      | 6   | 0.4 | 11 | 8 | 4   | 0   | 6   | 23  | 1.4 |

Games played: 16 Minutes/game: 5.9 Points/game: 1.4 FG Pct: 28.6 3FG Pct: 30.8 FT Pct: 42.9 Rebounds/game: 0.4 Assists/game: 0.5 Turnovers/game: 0.3 Assist/turnover ratio: 2.0 Steals/game: 0.4





# #15 West, Lamont

|                        |          |    |     | Tota   | ı     | 3-Poin  | ters  | Free th | rows  |     | Rebou | nds | - 1 |    |    |     |     |     |     |      |
|------------------------|----------|----|-----|--------|-------|---------|-------|---------|-------|-----|-------|-----|-----|----|----|-----|-----|-----|-----|------|
| Opponent               | Date     | gs | min | fg-fga | pct   | 3fg-fga | pct   | ft-fta  | pct   | off | def   | tot | avg | pf | a  | t/o | blk | stl | pts | avg  |
| MOUNT ST. MARY'S       | 11/11/16 |    | 14  | 3-8    | .375  | 1-3     | .333  | 0-0     | .000  | 5   | 3     | 8   | 8.0 | 4  | 0  | 1   | 1   | 1   | 7   | 7.0  |
| MISSISSIPPI VALLEY STA | 11/14/16 |    | 9   | 4-7    | .571  | 0-2     | .000  | 4-4     | 1.000 | 0   | 1     | 1   | 4.5 | 3  | 2  | 0   | 0   | 1   | 12  | 9.5  |
| NEW HAMPSHIRE          | 11/20/16 |    | 18  | 5-8    | .625  | 2-3     | .667  | 1-2     | .500  | 0   | 2     | 2   | 3.7 | 1  | 3  | 0   | 0   | 1   | 13  | 10.7 |
| vs Illinois            | 11/24/16 |    | 9   | 2-5    | .400  | 1-4     | .250  | 2-2     | 1.000 | 1   | 1     | 2   | 3.3 | 3  | 1  | 1   | 1   | 0   | 7   | 9.8  |
| vs Temple              | 11/25/16 |    | 6   | 0-3    | .000  | 0-1     | .000  | 0-0     | .000  | 1   | 0     | 1   | 2.8 | 1  | 0  | 0   | 0   | 0   | 0   | 7.8  |
| MANHATTAN              | 11/28/16 |    | 17  | 0-4    | .000  | 0-1     | .000  | 6-8     | .750  | 0   | 1     | 1   | 2.5 | 1  | 0  | 0   | 0   | 0   | 6   | 7.5  |
| at Virginia            | 12/03/16 |    | 9   | 3-4    | .750  | 2-3     | .667  | 0-0     | .000  | 0   | 2     | 2   | 2.4 | 0  | 0  | 0   | 0   | 0   | 8   | 7.6  |
| vs Western Carolina    | 12/07/16 |    | 17  | 2-5    | .400  | 0-3     | .000  | 3-4     | .750  | 1   | 2     | 3   | 2.5 | 1  | 2  | 0   | 1   | 1   | 7   | 7.5  |
| VMI                    | 12/10/16 |    | 9   | 2-4    | .500  | 1-2     | .500  | 2-2     | 1.000 | 1   | 0     | 1   | 2.3 | 1  | 0  | 0   | 0   | 1   | 7   | 7.4  |
| UMKC                   | 12/17/16 |    | 12  | 3-6    | .500  | 2-5     | .400  | 2-4     | .500  | 2   | 3     | 5   | 2.6 | 3  | 0  | 2   | 1   | 1   | 10  | 7.7  |
| RADFORD                | 12/20/16 |    | 5   | 1-2    | .500  | 0-0     | .000  | 0-1     | .000  | 1   | 0     | 1   | 2.5 | 1  | 1  | 0   | 1   | 0   | 2   | 7.2  |
| NORTHERN KENTUCKY      | 12/23/16 |    | 8   | 0-2    | .000  | 0-2     | .000  | 2-2     | 1.000 | 0   | 0     | 0   | 2.3 | 1  | 1  | 0   | 0   | 0   | 2   | 6.8  |
| at Oklahoma State      | 12/30/16 |    | 8   | 3-3    | 1.000 | 3-3     | 1.000 | 0-0     | .000  | 0   | 2     | 2   | 2.2 | 2  | 0  | 0   | 0   | 0   | 9   | 6.9  |
| at Texas Tech          | 01/03/17 |    | 16  | 3-6    | .500  | 2-4     | .500  | 2-2     | 1.000 | 1   | 2     | 3   | 2.3 | 2  | 0  | 1   | 0   | 0   | 10  | 7.1  |
| TCU                    | 01/07/17 |    | 5   | 1-4    | .250  | 1-3     | .333  | 0-0     | .000  | 1   | 0     | 1   | 2.2 | 2  | 0  | 1   | 0   | 0   | 3   | 6.9  |
| BAYLOR                 | 01/10/17 |    | 9   | 0-2    | .000  | 0-0     | .000  | 0-0     | .000  | 0   | 0     | 0   | 2.1 | 0  | 1  | 1   | 0   | 0   | 0   | 6.4  |
| at Texas               | 01/14/17 |    | 9   | 1-2    | .500  | 1-2     | .500  | 0-0     | .000  | 0   | 2     | 2   | 2.1 | 1  | 0  | 0   | 0   | 0   | 3   | 6.2  |
| OKLAHOMA               | 01/18/17 |    | 15  | 0-3    | .000  | 0-2     | .000  | 2-2     | 1.000 | 1   | 1     | 2   | 2.1 | 3  | 0  | 0   | 1   | 1   | 2   | 6.0  |
| at Kansas State        | 01/21/17 |    | 12  | 2-3    | .667  | 1-2     | .500  | 3-3     | 1.000 | 1   | 0     | 1   | 2.0 | 0  | 1  | 0   | 0   | 0   | 8   | 6.1  |
| KANSAS                 | 01/24/17 |    | 9   | 1-4    | .250  | 1-4     | .250  | 0-0     | .000  | 0   | 1     | 1   | 2.0 | 1  | 0  | 0   | 0   | 1   | 3   | 6.0  |
| TEXAS A&M              | 01/28/17 |    | 7   | 1-4    | .250  | 1-3     | .333  | 0-0     | .000  | 1   | 0     | 1   | 1.9 | 0  | 0  | 0   | 0   | 1   | 3   | 5.8  |
| at Iowa State          | 01/31/17 |    | 9   | 0-2    | .000  | 0-2     | .000  | 0-0     | .000  | 0   | 1     | 1   | 1.9 | 1  | 0  | 0   | 0   | 0   | 0   | 5.5  |
| OKLAHOMA STATE         | 02/04/17 |    | 27  | 6-12   | .500  | 6-12    | .500  | 3-4     | .750  | 0   | 0     | 0   | 1.8 | 4  | 1  | 1   | 1   | 0   | 21  | 6.2  |
| at Oklahoma            | 02/08/17 |    | 13  | 1-3    | .333  | 1-2     | .500  | 0-0     | .000  | 1   | 1     | 2   | 1.8 | 1  | 0  | 1   | 0   | 0   | 3   | 6.1  |
| KANSAS STATE           | 02/11/17 |    | 19  | 3-5    | .600  | 0-1     | .000  | 0-0     | .000  | 2   | 7     | 9   | 2.1 | 3  | 0  | 0   | 0   | 0   | 6   | 6.1  |
| at Kansas              | 02/13/17 |    | 16  | 0-4    | .000  | 0-3     | .000  | 0-0     | .000  | 1   | 0     | 1   | 2.0 | 4  | 0  | 0   | 0   | 0   | 0   | 5.8  |
| TEXAS TECH             | 02/18/17 |    | 7   | 1-2    | .500  | 0-1     | .000  | 1-1     | 1.000 | 0   | 0     | 0   | 2.0 | 3  | 0  | 0   | 0   | 0   | 3   | 5.7  |
| TEXAS                  | 02/20/17 |    | 23  | 7-10   | .700  | 6-8     | .750  | 3-3     | 1.000 | 1   | 3     | 4   | 2.0 | 1  | 2  | 0   | 1   | 0   | 23  | 6.4  |
| at TCU                 | 02/25/17 |    | 18  | 2-7    | .286  | 0-3     | .000  | 0-0     | .000  | 0   | 2     | 2   | 2.0 | 2  | 0  | 0   | 0   | 0   | 4   | 6.3  |
| at Baylor              | 02/27/17 |    | 22  | 1-7    | .143  | 0-3     | .000  | 2-2     | 1.000 | 0   | 2     | 2   | 2.0 | 3  | 0  | 0   | 0   | 0   | 4   | 6.2  |
| IOWÁ STATE             | 03/03/17 |    | 10  | 1-4    | .250  | 0-2     | .000  | 0-2     | .000  | 0   | 1     | 1   | 2.0 | 0  | 0  | 2   | 0   | 0   | 2   | 6.1  |
| vs Texas               | 03/09/17 |    | 3   | 0-0    | .000  | 0-0     | .000  | 0-0     | .000  | 1   | 0     | 1   | 2.0 | 1  | 1  | 0   | 0   | 0   | 0   | 5.9  |
| vs Kansas State        | 03/10/17 |    | 13  | 1-3    | .333  | 1-3     | .333  | 0-0     | .000  | 0   | 1     | 1   | 1.9 | 1  | 0  | 0   | 0   | 0   | 3   | 5.8  |
| vs Iowa State          | 03/11/17 |    | 7   | 0-4    | .000  | 0-3     | .000  | 0-0     | .000  | 1   | 0     | 1   | 1.9 | 0  | 0  | 0   | 0   | 0   | 0   | 5.6  |
| Totals                 |          | 0  | 410 | 60-152 | .395  | 33-95   | .347  | 38-48   | .792  | 24  | 41    | 65  | 1.9 | 55 | 16 | 11  | 8   | 9   | 191 | 5.6  |

Games played: 34 Minutes/game: 12.1 Points/game: 5.6 FG Pct: 39.5 3FG Pct: 34.7 FT Pct: 79.2 Rebounds/game: 1.9 Assists/game: 0.5 Turnovers/game: 0.3 Assist/turnover ratio: 1.5 Steals/game: 0.3 Blocks/game: 0.2





# #20 Watkins, Brandon

|                        |          |    |     | Tota   | al    | 3-Point | ers  | Free th | rows  |     | Rebou | nds | -   |    |   |     |     |     |     |     |
|------------------------|----------|----|-----|--------|-------|---------|------|---------|-------|-----|-------|-----|-----|----|---|-----|-----|-----|-----|-----|
| Opponent               | Date     | gs | min | fg-fga | pct   | 3fg-fga | pct  | ft-fta  | pct   | off | def   | tot | avg | pf | a | t/o | blk | stl | pts | avg |
| MOUNT ST. MARY'S       | 11/11/16 |    | 12  | 4-5    | .800  | 0-0     | .000 | 1-5     | .200  | 4   | 4     | 8   | 8.0 | 1  | 1 | 1   | 0   | 1   | 9   | 9.0 |
| MISSISSIPPI VALLEY STA |          |    | 13  | 4-9    | .444  | 0-0     | .000 | 0-0     | .000  | 3   | 4     | 7   | 7.5 | 1  | 0 | 0   | 2   | 2   | 8   | 8.5 |
| vs Illinois            | 11/24/16 |    | 13  | 3-3    | 1.000 | 0-0     | .000 | 0-0     | .000  | 0   | 2     | 2   | 5.7 | 0  | 1 | 0   | 1   | 1   | 6   | 7.7 |
| vs Temple              | 11/25/16 |    | 22  | 2-4    | .500  | 0-0     | .000 | 0-1     | .000  | 1   | 2     | 3   | 5.0 | 0  | 0 | 1   | 0   | 1   | 4   | 6.8 |
| MANHATTAN              | 11/28/16 |    | 13  | 3-6    | .500  | 0-0     | .000 | 1-2     | .500  | 2   | 1     | 3   | 4.6 | 3  | 1 | 1   | 1   | 2   | 7   | 6.8 |
| at Virginia            | 12/03/16 |    | 19  | 3-4    | .750  | 0-0     | .000 | 0-0     | .000  | 0   | 3     | 3   | 4.3 | 2  | 0 | 0   | 0   | 2   | 6   | 6.7 |
| vs Western Carolina    | 12/07/16 |    | 9   | 2-3    | .667  | 0-0     | .000 | 0-0     | .000  | 0   | 3     | 3   | 4.1 | 1  | 1 | 0   | 1   | 0   | 4   | 6.3 |
| VMI                    | 12/10/16 |    | 17  | 3-5    | .600  | 0-0     | .000 | 5-7     | .714  | 5   | 5     | 10  | 4.9 | 1  | 0 | 0   | 2   | 0   | 11  | 6.9 |
| UMKC                   | 12/17/16 |    | 10  | 4-4    | 1.000 | 0-0     | .000 | 4-5     | .800  | 2   | 0     | 2   | 4.6 | 1  | 0 | 1   | 0   | 0   | 12  | 7.4 |
| RADFORD                | 12/20/16 |    | 11  | 3-4    | .750  | 0-0     | .000 | 1-3     | .333  | 2   | 3     | 5   | 4.6 | 3  | 0 | 1   | 1   | 1   | 7   | 7.4 |
| NORTHERN KENTUCKY      | 12/23/16 | *  | 19  | 3-6    | .500  | 0-0     | .000 | 2-5     | .400  | 0   | 5     | 5   | 4.6 | 3  | 0 | 1   | 3   | 0   | 8   | 7.5 |
| at Oklahoma State      | 12/30/16 | *  | 25  | 4-6    | .667  | 0-0     | .000 | 1-2     | .500  | 1   | 4     | 5   | 4.7 | 3  | 0 | 2   | 0   | 0   | 9   | 7.6 |
| at Texas Tech          | 01/03/17 | *  | 15  | 4-4    | 1.000 | 0-0     | .000 | 0-0     | .000  | 1   | 2     | 3   | 4.5 | 3  | 0 | 2   | 0   | 0   | 8   | 7.6 |
| TCU                    | 01/07/17 | *  | 18  | 4-5    | .800  | 0-0     | .000 | 0-1     | .000  | 1   | 0     | 1   | 4.3 | 3  | 1 | 0   | 2   | 1   | 8   | 7.6 |
| BAYLOR                 | 01/10/17 | *  | 12  | 5-6    | .833  | 0-0     | .000 | 1-2     | .500  | 2   | 2     | 4   | 4.3 | 4  | 0 | 0   | 0   | 0   | 11  | 7.9 |
| at Texas               | 01/14/17 | *  | 18  | 1-2    | .500  | 0-0     | .000 | 0-0     | .000  | 1   | 3     | 4   | 4.3 | 1  | 1 | 0   | 0   | 0   | 2   | 7.5 |
| OKLAHOMA               | 01/18/17 | *  | 21  | 2-6    | .333  | 0-0     | .000 | 1-2     | .500  | 2   | 4     | 6   | 4.4 | 1  | 2 | 0   | 1   | 0   | 5   | 7.4 |
| at Kansas State        | 01/21/17 | *  | 11  | 0-2    | .000  | 0-0     | .000 | 0-0     | .000  | 0   | 0     | 0   | 4.1 | 5  | 0 | 2   | 0   | 0   | 0   | 6.9 |
| KANSAS                 | 01/24/17 |    | 10  | 0-3    | .000  | 0-0     | .000 | 0-0     | .000  | 2   | 1     | 3   | 4.1 | 1  | 0 | 1   | 0   | 0   | 0   | 6.6 |
| TEXAS A&M              | 01/28/17 |    | 13  | 3-4    | .750  | 0-0     | .000 | 1-1     | 1.000 | 0   | 1     | 1   | 3.9 | 0  | 0 | 1   | 1   | 0   | 7   | 6.6 |
| at Iowa State          | 01/31/17 |    | 2   | 0-0    | .000  | 0-0     | .000 | 0-0     | .000  | 0   | 0     | 0   | 3.7 | 0  | 0 | 0   | 0   | 0   | 0   | 6.3 |
| OKLAHOMA STATE         | 02/04/17 |    | 16  | 2-3    | .667  | 0-0     | .000 | 1-2     | .500  | 0   | 1     | 1   | 3.6 | 3  | 0 | 0   | 0   | 0   | 5   | 6.2 |
| at Oklahoma            | 02/08/17 |    | 7   | 1-3    | .333  | 0-0     | .000 | 0-0     | .000  | 0   | 2     | 2   | 3.5 | 0  | 0 | 0   | 0   | 0   | 2   | 6.0 |
| KANSAS STATE           | 02/11/17 |    | 9   | 2-3    | .667  | 0-0     | .000 | 0-0     | .000  | 2   | 1     | 3   | 3.5 | 2  | 0 | 0   | 0   | 0   | 4   | 6.0 |
| at Kansas              | 02/13/17 |    | 7   | 0-1    | .000  | 0-0     | .000 | 0-0     | .000  | 0   | 1     | 1   | 3.4 | 2  | 0 | 2   | 1   | 0   | 0   | 5.7 |
| TEXAS TECH             | 02/18/17 |    | 13  | 0-1    | .000  | 0-0     | .000 | 0-0     | .000  | 1   | 2     | 3   | 3.4 | 1  | 0 | 2   | 0   | 0   | 0   | 5.5 |
| TEXAS                  | 02/20/17 |    | 11  | 0-1    | .000  | 0-0     | .000 | 1-2     | .500  | 1   | 0     | 1   | 3.3 | 2  | 0 | 0   | 0   | 0   | 1   | 5.3 |
| at TCU                 | 02/25/17 |    | 5   | 0-0    | .000  | 0-0     | .000 | 2-2     | 1.000 | 0   | 0     | 0   | 3.2 | 3  | 0 | 0   | 0   | 1   | 2   | 5.2 |
| at Baylor              | 02/27/17 |    | 9   | 0-1    | .000  | 0-0     | .000 | 0-0     | .000  | 0   | 1     | 1   | 3.1 | 2  | 0 | 2   | 0   | 0   | 0   | 5.0 |
| IOWA STATE             | 03/03/17 | *  | 8   | 0-0    | .000  | 0-0     | .000 | 0-0     | .000  | 0   | 0     | 0   | 3.0 | 2  | 0 | 0   | 2   | 0   | 0   | 4.9 |
| vs Texas               | 03/09/17 |    | 7   | 1-2    | .500  | 0-0     | .000 | 0-0     | .000  | 0   | 1     | 1   | 2.9 | 2  | 0 | 0   | 0   | 0   | 2   | 4.8 |
| vs Kansas State        | 03/10/17 |    | 5   | 0-0    | .000  | 0-0     | .000 | 1-2     | .500  | 0   | 0     | 0   | 2.8 | 1  | 0 | 0   | 0   | 0   | 1   | 4.7 |
| vs Iowa State          | 03/11/17 |    | 5   | 0-0    | .000  | 0-0     | .000 | 0-0     | .000  | 0   | 2     | 2   | 2.8 | 2  | 0 | 0   | 0   | 0   | 0   | 4.5 |
| Totals                 |          | 9  | 405 | 63-106 | .594  | 0-0     | .000 | 23-44   | .523  | 33  | 60    | 93  | 2.8 | 59 | 8 | 20  | 18  | 12  | 149 | 4.5 |

Games played: 33 Minutes/game: 12.3 Points/game: 4.5 FG Pct: 59.4 FT Pct: 52.3 Rebounds/game: 2.8 Assists/game: 0.2 Turnovers/game: 0.6 Assist/turnover ratio: 0.4 Steals/game: 0.4 Blocks/game: 0.5





# #21 Routt, Logan

|                        |            |    |     | Tota   | al    | 3-Point | ers  | Free th | rows  |     | Rebou | nds |     |    |   |     |     |     |     |     |
|------------------------|------------|----|-----|--------|-------|---------|------|---------|-------|-----|-------|-----|-----|----|---|-----|-----|-----|-----|-----|
| Opponent               | Date       | gs | min | fg-fga | pct   | 3fg-fga | pct  | ft-fta  | pct   | off | def   | tot | avg | pf | a | t/o | blk | stl | pts | avg |
| MISSISSIPPI VALLEY STA | A 11/14/16 |    | 3   | 0-0    | .000  | 0-0     | .000 | 0-0     | .000  | 0   | 0     | 0   | 0.0 | 2  | 0 | 0   | 0   | 0   | 0   | 0.0 |
| NEW HAMPSHIRE          | 11/20/16   |    | 4   | 1-1    | 1.000 | 0-0     | .000 | 0-0     | .000  | 1   | 1     | 2   | 1.0 | 2  | 0 | 0   | 1   | 0   | 2   | 1.0 |
| vs Illinois            | 11/24/16   |    | 3   | 0-0    | .000  | 0-0     | .000 | 0-0     | .000  | 0   | 0     | 0   | 0.7 | 0  | 0 | 1   | 0   | 0   | 0   | 0.7 |
| MANHATTAN              | 11/28/16   |    | 5   | 1-2    | .500  | 0-0     | .000 | 1-2     | .500  | 2   | 1     | 3   | 1.3 | 2  | 0 | 1   | 0   | 0   | 3   | 1.3 |
| vs Western Carolina    | 12/07/16   |    | 5   | 0-0    | .000  | 0-0     | .000 | 0-0     | .000  | 1   | 1     | 2   | 1.4 | 0  | 1 | 0   | 0   | 0   | 0   | 1.0 |
| VMI                    | 12/10/16   |    | 1   | 0-0    | .000  | 0-0     | .000 | 0-0     | .000  | 0   | 0     | 0   | 1.2 | 0  | 0 | 0   | 0   | 0   | 0   | 0.8 |
| UMKC                   | 12/17/16   |    | 3   | 1-1    | 1.000 | 0-0     | .000 | 2-2     | 1.000 | 3   | 0     | 3   | 1.4 | 0  | 0 | 0   | 2   | 0   | 4   | 1.3 |
| RADFORD                | 12/20/16   |    | 2   | 0-0    | .000  | 0-0     | .000 | 1-2     | .500  | 0   | 1     | 1   | 1.4 | 0  | 0 | 0   | 0   | 0   | 1   | 1.3 |
| NORTHERN KENTUCKY      | 12/23/16   |    | 2   | 0-0    | .000  | 0-0     | .000 | 0-0     | .000  | 0   | 0     | 0   | 1.2 | 0  | 0 | 0   | 0   | 0   | 0   | 1.1 |
| BAYLOR                 | 01/10/17   |    | 1   | 0-0    | .000  | 0-0     | .000 | 0-0     | .000  | 0   | 0     | 0   | 1.1 | 0  | 0 | 0   | 0   | 0   | 0   | 1.0 |
| KANSAS STATE           | 02/11/17   |    | 2   | 1-1    | 1.000 | 0-0     | .000 | 0-0     | .000  | 1   | 0     | 1   | 1.1 | 0  | 0 | 0   | 0   | 0   | 2   | 1.1 |
| Totals                 |            | 0  | 31  | 4-5    | .800  | 0-0     | .000 | 4-6     | .667  | 8   | 4     | 12  | 1.1 | 6  | 1 | 2   | 3   | 0   | 12  | 1.1 |

Games played: 11 Minutes/game: 2.8 Points/game: 1.1 FG Pct: 80.0 FT Pct: 66.7 Rebounds/game: 1.1 Assists/game: 0.1 Turnovers/game: 0.2 Assist/turnover ratio: 0.5 Blocks/game: 0.3





# #23 Ahmad, Esa

|                        |          |    |     | Tota    | ı     | 3-Poin  | ters  | Free th | rows  |     | Rebou | nds |     |    |    |     |     |     |     |      |
|------------------------|----------|----|-----|---------|-------|---------|-------|---------|-------|-----|-------|-----|-----|----|----|-----|-----|-----|-----|------|
| Opponent               | Date     | gs | min | fg-fga  | pct   | 3fg-fga | pct   | ft-fta  | pct   | off | def   | tot | avg | pf | a  | t/o | blk | stl | pts | avg  |
| MOUNT ST. MARY'S       | 11/11/16 | *  | 21  | 4-10    | .400  | 0-0     | .000  | 0-0     | .000  | 1   | 2     | 3   | 3.0 | 1  | 2  | 1   | 0   | 0   | 8   | 8.0  |
| MISSISSIPPI VALLEY STA |          | *  | 19  | 4-11    | .364  | 0-2     | .000  | 2-2     | 1.000 | 2   | 3     | 5   | 4.0 | 2  | 3  | 3   | 0   | 1   | 10  | 9.0  |
| NEW HAMPSHIRE          | 11/20/16 | *  | 25  | 4-8     | .500  | 1-4     | .250  | 5-7     | .714  | 3   | 5     | 8   | 5.3 | 1  | 2  | 1   | 0   | 2   | 14  | 10.7 |
| vs Illinois            | 11/24/16 | *  | 20  | 3-6     | .500  | 0-0     | .000  | 3-7     | .429  | 3   | 2     | 5   | 5.3 | 1  | 2  | 0   | 0   | 0   | 9   | 10.3 |
| vs Temple              | 11/25/16 | *  | 30  | 8-13    | .615  | 1-2     | .500  | 2-4     | .500  | 3   | 3     | 6   | 5.4 | 4  | 3  | 2   | 1   | 1   | 19  | 12.0 |
| MANHATTAN              | 11/28/16 | *  | 18  | 7-7     | 1.000 | 1-1     | 1.000 | 4-6     | .667  | 0   | 0     | 0   | 4.5 | 0  | 2  | 2   | 1   | 5   | 19  | 13.2 |
| at Virginia            | 12/03/16 | *  | 34  | 2-7     | .286  | 1-2     | .500  | 4-4     | 1.000 | 3   | 4     | 7   | 4.9 | 3  | 0  | 3   | 0   | 1   | 9   | 12.6 |
| vs Western Carolina    | 12/07/16 | *  | 19  | 4-9     | .444  | 0-0     | .000  | 6-8     | .750  | 6   | 2     | 8   | 5.3 | 1  | 3  | 1   | 1   | 1   | 14  | 12.8 |
| VMI                    | 12/10/16 | *  | 19  | 3-11    | .273  | 1-2     | .500  | 5-8     | .625  | 3   | 4     | 7   | 5.4 | 2  | 1  | 1   | 0   | 1   | 12  | 12.7 |
| UMKC                   | 12/17/16 | *  | 20  | 5-8     | .625  | 0-1     | .000  | 2-2     | 1.000 | 1   | 2     | 3   | 5.2 | 0  | 0  | 1   | 1   | 2   | 12  | 12.6 |
| RADFORD                | 12/20/16 | *  | 24  | 6-8     | .750  | 1-2     | .500  | 4-8     | .500  | 2   | 2     | 4   | 5.1 | 3  | 1  | 0   | 0   | 0   | 17  | 13.0 |
| NORTHERN KENTUCKY      | 12/23/16 | *  | 25  | 5-8     | .625  | 0-1     | .000  | 2-4     | .500  | 0   | 2     | 2   | 4.8 | 2  | 1  | 1   | 1   | 1   | 12  | 12.9 |
| at Oklahoma State      | 12/30/16 | *  | 20  | 3-3     | 1.000 | 0-0     | .000  | 3-4     | .750  | 0   | 4     | 4   | 4.8 | 3  | 0  | 1   | 2   | 2   | 9   | 12.6 |
| at Texas Tech          | 01/03/17 | *  | 30  | 5-7     | .714  | 1-1     | 1.000 | 2-5     | .400  | 3   | 3     | 6   | 4.9 | 4  | 1  | 1   | 1   | 2   | 13  | 12.6 |
| TCU                    | 01/07/17 | *  | 29  | 7-11    | .636  | 0-0     | .000  | 2-2     | 1.000 | 2   | 3     | 5   | 4.9 | 3  | 2  | 2   | 0   | 2   | 16  | 12.9 |
| BAYLOR                 | 01/10/17 | *  | 29  | 4-10    | .400  | 0-1     | .000  | 0-0     | .000  | 2   | 1     | 3   | 4.8 | 2  | 1  | 1   | 2   | 3   | 8   | 12.6 |
| at Texas               | 01/14/17 | *  | 15  | 0-2     | .000  | 0-0     | .000  | 4-6     | .667  | 4   | 1     | 5   | 4.8 | 2  | 0  | 5   | 0   | 1   | 4   | 12.1 |
| OKLAHOMA               | 01/18/17 | *  | 26  | 3-6     | .500  | 0-1     | .000  | 0-2     | .000  | 1   | 1     | 2   | 4.6 | 3  | 3  | 3   | 1   | 0   | 6   | 11.7 |
| at Kansas State        | 01/21/17 | *  | 21  | 1-6     | .167  | 0-0     | .000  | 1-1     | 1.000 | 1   | 1     | 2   | 4.5 | 3  | 2  | 2   | 1   | 0   | 3   | 11.3 |
| KANSAS                 | 01/24/17 | *  | 32  | 10-17   | .588  | 0-1     | .000  | 7-9     | .778  | 2   | 3     | 5   | 4.5 | 1  | 2  | 0   | 0   | 1   | 27  | 12.1 |
| TEXAS A&M              | 01/28/17 | *  | 33  | 3-11    | .273  | 2-4     | .500  | 6-12    | .500  | 3   | 1     | 4   | 4.5 | 2  | 6  | 3   | 2   | 1   | 14  | 12.1 |
| at Iowa State          | 01/31/17 | *  | 29  | 5-10    | .500  | 1-2     | .500  | 3-3     | 1.000 | 2   | 3     | 5   | 4.5 | 1  | 1  | 3   | 0   | 1   | 14  | 12.2 |
| OKLAHOMA STATE         | 02/04/17 | *  | 14  | 0-3     | .000  | 0-2     | .000  | 0-0     | .000  | 0   | 0     | 0   | 4.3 | 1  | 1  | 2   | 1   | 0   | 0   | 11.7 |
| at Oklahoma            | 02/08/17 | *  | 27  | 2-6     | .333  | 1-1     | 1.000 | 4-6     | .667  | 0   | 3     | 3   | 4.3 | 1  | 1  | 2   | 2   | 1   | 9   | 11.6 |
| KANSAS STATE           | 02/11/17 | *  | 19  | 5-6     | .833  | 0-0     | .000  | 1-1     | 1.000 | 0   | 1     | 1   | 4.1 | 3  | 3  | 3   | 1   | 0   | 11  | 11.6 |
| at Kansas              | 02/13/17 | *  | 32  | 6-11    | .545  | 1-2     | .500  | 7-7     | 1.000 | 2   | 5     | 7   | 4.2 | 5  | 1  | 3   | 0   | 0   | 20  | 11.9 |
| TEXAS TECH             | 02/18/17 | *  | 20  | 2-9     | .222  | 0-1     | .000  | 2-2     | 1.000 | 0   | 2     | 2   | 4.1 | 2  | 1  | 3   | 0   | 0   | 6   | 11.7 |
| IOWA STATE             | 03/03/17 |    | 11  | 1-6     | .167  | 0-0     | .000  | 3-4     | .750  | 2   | 1     | 3   | 4.1 | 3  | 1  | 1   | 0   | 0   | 5   | 11.4 |
| vs Texas               | 03/09/17 |    | 16  | 1-6     | .167  | 0-0     | .000  | 1-4     | .250  | 2   | 2     | 4   | 4.1 | 1  | 1  | 3   | 0   | 0   | 3   | 11.1 |
| vs Kansas State        | 03/10/17 | *  | 28  | 4-10    | .400  | 2-3     | .667  | 5-7     | .714  | 4   | 6     | 10  | 4.3 | 4  | 2  | 3   | 0   | 0   | 15  | 11.3 |
| vs Iowa State          | 03/11/17 | *  | 29  | 4-5     | .800  | 0-1     | .000  | 2-6     | .333  | 1   | 1     | 2   | 4.2 | 0  | 5  | 5   | 1   | 1   | 10  | 11.2 |
| Totals                 |          | 29 | 734 | 121-251 | .482  | 14-37   | .378  | 92-141  | .652  | 58  | 73    | 131 | 4.2 | 64 | 54 | 62  | 19  | 30  | 348 | 11.2 |

Games played: 31 Minutes/game: 23.7 Points/game: 11.2 FG Pct: 48.2 3FG Pct: 37.8 FT Pct: 65.2 Rebounds/game: 4.2 Assists/game: 1.7 Turnovers/game: 2.0 Assist/turnover ratio: 0.9 Steals/game: 1.0 Blocks/game: 0.6





# #25 Bender, Maciej

|                        |            |        | Tot    | al    | 3-Poin  | ters  | Free th | rows |     | Rebou | nds | 1   |    |   |     |     |     |     |     |
|------------------------|------------|--------|--------|-------|---------|-------|---------|------|-----|-------|-----|-----|----|---|-----|-----|-----|-----|-----|
| Opponent               | Date       | gs min | fg-fga | pct   | 3fg-fga | pct   | ft-fta  | pct  | off | def   | tot | avg | pf | a | t/o | blk | stl | pts | avg |
| MOUNT ST. MARY'S       | 11/11/16   | 9      | 0-1    | .000  | 0-1     | .000  | 0-0     | .000 | 1   | 0     | 1   | 1.0 | 0  | 0 | 1   | 1   | 1   | 0   | 0.0 |
| MISSISSIPPI VALLEY STA | 4 11/14/16 | 10     | 3-4    | .750  | 1-1     | 1.000 | 2-4     | .500 | 1   | 0     | 1   | 1.0 | 2  | 1 | 0   | 0   | 0   | 9   | 4.5 |
| NEW HAMPSHIRE          | 11/20/16   | 10     | 1-1    | 1.000 | 0-0     | .000  | 1-2     | .500 | 0   | 1     | 1   | 1.0 | 4  | 0 | 1   | 1   | 0   | 3   | 4.0 |
| vs Illinois            | 11/24/16   | 8      | 2-4    | .500  | 0-0     | .000  | 0-0     | .000 | 3   | 1     | 4   | 1.8 | 0  | 0 | 0   | 0   | 0   | 4   | 4.0 |
| MANHATTAN              | 11/28/16   | 11     | 2-5    | .400  | 0-0     | .000  | 0-0     | .000 | 1   | 0     | 1   | 1.6 | 1  | 2 | 0   | 0   | 0   | 4   | 4.0 |
| vs Western Carolina    | 12/07/16   | 9      | 1-1    | 1.000 | 0-0     | .000  | 3-4     | .750 | 0   | 1     | 1   | 1.5 | 0  | 1 | 1   | 0   | 0   | 5   | 4.2 |
| VMI                    | 12/10/16   | 4      | 0-0    | .000  | 0-0     | .000  | 1-2     | .500 | 0   | 1     | 1   | 1.4 | 1  | 0 | 0   | 0   | 0   | 1   | 3.7 |
| UMKC                   | 12/17/16   | 5      | 0-2    | .000  | 0-1     | .000  | 0-0     | .000 | 0   | 4     | 4   | 1.8 | 0  | 0 | 0   | 0   | 0   | 0   | 3.3 |
| RADFORD                | 12/20/16   | 12     | 1-4    | .250  | 0-1     | .000  | 1-2     | .500 | 2   | 2     | 4   | 2.0 | 1  | 0 | 0   | 2   | 0   | 3   | 3.2 |
| NORTHERN KENTUCKY      | 12/23/16   | 3      | 0-0    | .000  | 0-0     | .000  | 1-2     | .500 | 0   | 1     | 1   | 1.9 | 0  | 0 | 0   | 0   | 0   | 1   | 3.0 |
| BAYLOR                 | 01/10/17   | 4      | 0-1    | .000  | 0-0     | .000  | 0-0     | .000 | 0   | 0     | 0   | 1.7 | 0  | 0 | 1   | 0   | 0   | 0   | 2.7 |
| at Texas               | 01/14/17   | 3      | 1-2    | .500  | 0-0     | .000  | 0-0     | .000 | 0   | 0     | 0   | 1.6 | 0  | 0 | 0   | 0   | 0   | 2   | 2.7 |
| OKLAHOMA               | 01/18/17   | 5      | 1-3    | .333  | 0-1     | .000  | 0-0     | .000 | 0   | 0     | 0   | 1.5 | 0  | 0 | 0   | 1   | 1   | 2   | 2.6 |
| KANSAS                 | 01/24/17   | 2      | 0-0    | .000  | 0-0     | .000  | 0-0     | .000 | 0   | 0     | 0   | 1.4 | 1  | 0 | 0   | 0   | 0   | 0   | 2.4 |
| TEXAS A&M              | 01/28/17   | 2      | 0-1    | .000  | 0-0     | .000  | 0-0     | .000 | 1   | 0     | 1   | 1.3 | 0  | 0 | 0   | 0   | 0   | 0   | 2.3 |
| at Oklahoma            | 02/08/17   | 5      | 0-0    | .000  | 0-0     | .000  | 0-0     | .000 | 0   | 0     | 0   | 1.3 | 2  | 0 | 0   | 0   | 0   | 0   | 2.1 |
| KANSAS STATE           | 02/11/17   | 4      | 0-0    | .000  | 0-0     | .000  | 0-0     | .000 | 0   | 1     | 1   | 1.2 | 1  | 0 | 0   | 0   | 0   | 0   | 2.0 |
| TEXAS                  | 02/20/17   | 10     | 0-4    | .000  | 0-1     | .000  | 0-0     | .000 | 2   | 2     | 4   | 1.4 | 0  | 3 | 0   | 1   | 0   | 0   | 1.9 |
| at TCU                 | 02/25/17   | 7      | 0-2    | .000  | 0-0     | .000  | 0-0     | .000 | 1   | 0     | 1   | 1.4 | 1  | 0 | 0   | 2   | 0   | 0   | 1.8 |
| at Baylor              | 02/27/17   | 17     | 1-3    | .333  | 0-0     | .000  | 0-0     | .000 | 1   | 0     | 1   | 1.4 | 1  | 1 | 0   | 2   | 0   | 2   | 1.8 |
| vs Texas               | 03/09/17   | 5      | 0-0    | .000  | 0-0     | .000  | 0-0     | .000 | 1   | 1     | 2   | 1.4 | 0  | 0 | 1   | 0   | 0   | 0   | 1.7 |
| vs Kansas State        | 03/10/17   | 1      | 0-0    | .000  | 0-0     | .000  | 0-0     | .000 | 0   | 0     | 0   | 1.3 | 0  | 0 | 0   | 0   | 0   | 0   | 1.6 |
| vs Iowa State          | 03/11/17   | 2      | 0-0    | .000  | 0-0     | .000  | 0-0     | .000 | 0   | 0     | 0   | 1.3 | 0  | 0 | 0   | 0   | 0   | 0   | 1.6 |
| Totals                 |            | 0 148  | 13-38  | .342  | 1-6     | .167  | 9-16    | .563 | 14  | 15    | 29  | 1.3 | 15 | 8 | 5   | 10  | 2   | 36  | 1.6 |

Games played: 23 Minutes/game: 6.4 Points/game: 1.6 FG Pct: 34.2 3FG Pct: 16.7 FT Pct: 56.3 Rebounds/game: 1.3 Assists/game: 0.3 Turnovers/game: 0.2 Assist/turnover ratio: 1.6 Steals/game: 0.1 Blocks/game: 0.4





# #45 Macon, Elijah

|                        |          |    |     | Tota   | ıl    | 3-Point | ers  | Free th | rows  |     | Rebou | nds |     |    |    |     |     |     |     |     |
|------------------------|----------|----|-----|--------|-------|---------|------|---------|-------|-----|-------|-----|-----|----|----|-----|-----|-----|-----|-----|
| Opponent               | Date     | gs | min | fg-fga | pct   | 3fg-fga | pct  | ft-fta  | pct   | off | def   | tot | avg | pf | a  | t/o | blk | stl | pts | avg |
| MOUNT ST. MARY'S       | 11/11/16 | *  | 17  | 2-3    | .667  | 0-0     | .000 | 1-4     | .250  | 1   | 2     | 3   | 3.0 | 1  | 1  | 1   | 3   | 1   | 5   | 5.0 |
| MISSISSIPPI VALLEY STA |          | *  | 11  | 2-3    | .667  | 0-0     | .000 | 2-2     | 1.000 | 1   | 0     | 1   | 2.0 | 3  | 1  | 1   | 0   | 0   | 6   | 5.5 |
| vs Illinois            | 11/24/16 | *  | 12  | 3-4    | .750  | 0-0     | .000 | 3-3     | 1.000 | 4   | 2     | 6   | 3.3 | 0  | 0  | 0   | 0   | 0   | 9   | 6.7 |
| vs Temple              | 11/25/16 | *  | 12  | 1-3    | .333  | 0-0     | .000 | 2-2     | 1.000 | 0   | 3     | 3   | 3.3 | 0  | 1  | 1   | 0   | 1   | 4   | 6.0 |
| MANHATTAN              | 11/28/16 | *  | 6   | 1-1    | 1.000 | 0-0     | .000 | 1-2     | .500  | 0   | 0     | 0   | 2.6 | 3  | 1  | 0   | 0   | 1   | 3   | 5.4 |
| at Virginia            | 12/03/16 | *  | 15  | 1-2    | .500  | 0-0     | .000 | 0-0     | .000  | 1   | 0     | 1   | 2.3 | 1  | 0  | 0   | 0   | 0   | 2   | 4.8 |
| vs Western Carolina    | 12/07/16 | *  | 13  | 3-4    | .750  | 0-0     | .000 | 3-5     | .600  | 1   | 2     | 3   | 2.4 | 1  | 0  | 1   | 0   | 0   | 9   | 5.4 |
| VMI                    | 12/10/16 | *  | 17  | 3-6    | .500  | 0-0     | .000 | 2-4     | .500  | 3   | 3     | 6   | 2.9 | 2  | 1  | 1   | 0   | 0   | 8   | 5.8 |
| UMKC                   | 12/17/16 | *  | 15  | 3-6    | .500  | 0-0     | .000 | 2-5     | .400  | 4   | 3     | 7   | 3.3 | 0  | 0  | 0   | 0   | 0   | 8   | 6.0 |
| RADFORD                | 12/20/16 | *  | 11  | 1-7    | .143  | 0-0     | .000 | 0-0     | .000  | 1   | 0     | 1   | 3.1 | 3  | 0  | 0   | 0   | 1   | 2   | 5.6 |
| NORTHERN KENTUCKY      | 12/23/16 |    | 11  | 1-2    | .500  | 0-0     | .000 | 1-2     | .500  | 0   | 4     | 4   | 3.2 | 3  | 0  | 2   | 0   | 0   | 3   | 5.4 |
| at Texas Tech          | 01/03/17 |    | 4   | 0-0    | .000  | 0-0     | .000 | 0-0     | .000  | 0   | 1     | 1   | 3.0 | 1  | 1  | 3   | 0   | 0   | 0   | 4.9 |
| TCU                    | 01/07/17 |    | 7   | 0-0    | .000  | 0-0     | .000 | 0-0     | .000  | 0   | 0     | 0   | 2.8 | 2  | 0  | 1   | 0   | 0   | 0   | 4.5 |
| BAYLOR                 | 01/10/17 |    | 16  | 3-5    | .600  | 0-0     | .000 | 0-1     | .000  | 1   | 3     | 4   | 2.9 | 1  | 1  | 0   | 0   | 0   | 6   | 4.6 |
| at Texas               | 01/14/17 |    | 11  | 0-0    | .000  | 0-0     | .000 | 0-0     | .000  | 0   | 0     | 0   | 2.7 | 1  | 0  | 1   | 2   | 1   | 0   | 4.3 |
| OKLAHOMA               | 01/18/17 |    | 19  | 5-7    | .714  | 0-0     | .000 | 3-4     | .750  | 2   | 2     | 4   | 2.8 | 2  | 0  | 0   | 1   | 0   | 13  | 4.9 |
| at Kansas State        | 01/21/17 |    | 9   | 0-1    | .000  | 0-0     | .000 | 2-2     | 1.000 | 2   | 1     | 3   | 2.8 | 5  | 0  | 2   | 1   | 0   | 2   | 4.7 |
| KANSAS                 | 01/24/17 | *  | 11  | 2-2    | 1.000 | 0-0     | .000 | 3-4     | .750  | 2   | 3     | 5   | 2.9 | 4  | 1  | 2   | 1   | 0   | 7   | 4.8 |
| TEXAS A&M              | 01/28/17 | *  | 14  | 2-4    | .500  | 0-0     | .000 | 0-2     | .000  | 0   | 4     | 4   | 2.9 | 1  | 2  | 1   | 0   | 0   | 4   | 4.8 |
| at Iowa State          | 01/31/17 | *  | 7   | 0-2    | .000  | 0-0     | .000 | 0-0     | .000  | 0   | 1     | 1   | 2.9 | 2  | 0  | 0   | 0   | 0   | 0   | 4.6 |
| OKLAHOMA STATE         | 02/04/17 | *  | 20  | 2-2    | 1.000 | 0-0     | .000 | 2-2     | 1.000 | 1   | 4     | 5   | 3.0 | 4  | 0  | 0   | 0   | 0   | 6   | 4.6 |
| at Oklahoma            | 02/08/17 | *  | 14  | 2-4    | .500  | 0-0     | .000 | 0-0     | .000  | 1   | 2     | 3   | 3.0 | 2  | 0  | 1   | 0   | 0   | 4   | 4.6 |
| KANSAS STATE           | 02/11/17 | *  | 16  | 3-4    | .750  | 0-0     | .000 | 2-2     | 1.000 | 1   | 2     | 3   | 3.0 | 4  | 0  | 1   | 0   | 0   | 8   | 4.7 |
| at Kansas              | 02/13/17 | *  | 21  | 4-5    | .800  | 0-0     | .000 | 0-0     | .000  | 2   | 6     | 8   | 3.2 | 3  | 0  | 4   | 1   | 0   | 8   | 4.9 |
| TEXAS TECH             | 02/18/17 | *  | 33  | 7-8    | .875  | 0-0     | .000 | 3-4     | .750  | 4   | 8     | 12  | 3.5 | 1  | 1  | 2   | 0   | 0   | 17  | 5.4 |
| TEXAS                  | 02/20/17 | *  | 14  | 4-4    | 1.000 | 0-0     | .000 | 2-2     | 1.000 | 1   | 1     | 2   | 3.5 | 4  | 0  | 0   | 0   | 0   | 10  | 5.5 |
| at TCU                 | 02/25/17 | *  | 20  | 4-10   | .400  | 0-0     | .000 | 0-1     | .000  | 5   | 0     | 5   | 3.5 | 3  | 2  | 0   | 1   | 0   | 8   | 5.6 |
| at Baylor              | 02/27/17 | *  | 23  | 5-8    | .625  | 0-0     | .000 | 1-5     | .200  | 1   | 3     | 4   | 3.5 | 3  | 1  | 0   | 0   | 1   | 11  | 5.8 |
| IOWÁ STATE             | 03/03/17 |    | 21  | 4-7    | .571  | 0-0     | .000 | 2-2     | 1.000 | 2   | 3     | 5   | 3.6 | 4  | 0  | 1   | 1   | 1   | 10  | 6.0 |
| vs Texas               | 03/09/17 | *  | 20  | 3-7    | .429  | 0-0     | .000 | 2-2     | 1.000 | 4   | 6     | 10  | 3.8 | 0  | 2  | 1   | 0   | 0   | 8   | 6.0 |
| vs Kansas State        | 03/10/17 | *  | 26  | 3-8    | .375  | 0-0     | .000 | 0-0     | .000  | 6   | 4     | 10  | 4.0 | 4  | 2  | 0   | 1   | 0   | 6   | 6.0 |
| vs Iowa State          | 03/11/17 | *  | 26  | 5-11   | .455  | 0-0     | .000 | 0-1     | .000  | 2   | 4     | 6   | 4.1 | 2  | 0  | 1   | 1   | 1   | 10  | 6.2 |
| Totals                 |          | 24 | 492 | 79-140 | .564  | 0-0     | .000 | 39-63   | .619  | 53  | 77    | 130 | 4.1 | 70 | 18 | 28  | 13  | 8   | 197 | 6.2 |

Games played: 32 Minutes/game: 15.4 Points/game: 6.2 FG Pct: 56.4 FT Pct: 61.9 Rebounds/game: 4.1 Assists/game: 0.6 Turnovers/game: 0.9 Assist/turnover ratio: 0.6 Steals/game: 0.3 Blocks/game: 0.4





# #50 Konate, Sagaba

|                        |          |    |     | Tota   | 1     | 3-Point | ters | Free th | rows  |     | Rebou | nds |     |    |   |     |     |    |     |      |
|------------------------|----------|----|-----|--------|-------|---------|------|---------|-------|-----|-------|-----|-----|----|---|-----|-----|----|-----|------|
| Opponent               | Date     | gs | min | fg-fga | pct   | 3fg-fga | pct  | ft-fta  | pct   | off | def   | tot | avg | pf | a | t/o | blk |    | pts | avg  |
| MOUNT ST. MARY'S       | 11/11/16 |    | 12  | 3-5    | .600  | 0-0     | .000 | 5-6     | .833  | 2   | 4     | 6   | 6.0 | 2  | 0 | 1   | 2   | 0  | 11  | 11.0 |
| MISSISSIPPI VALLEY STA |          |    | 19  | 4-8    | .500  | 0-0     | .000 | 0-0     | .000  | 2   | 3     | 5   | 5.5 | 0  | 2 | 3   | 3   | 1  | 8   | 9.5  |
| NEW HAMPSHIRE          | 11/20/16 | *  | 16  | 1-2    | .500  | 0-0     | .000 | 0-2     | .000  | 1   | 1     | 2   | 4.3 | 2  | 0 | 0   | 1   | 3  | 2   | 7.0  |
| vs Illinois            | 11/24/16 |    | 9   | 2-6    | .333  | 0-0     | .000 | 1-4     | .250  | 4   | 0     | 4   | 4.3 | 1  | 0 | 1   | 1   | 0  | 5   | 6.5  |
| vs Temple              | 11/25/16 |    | 3   | 0-0    | .000  | 0-0     | .000 | 0-0     | .000  | 0   | 0     | 0   | 3.4 | 2  | 0 | 1   | 0   | 0  | 0   | 5.2  |
| MANHATTAN              | 11/28/16 |    | 13  | 3-8    | .375  | 0-0     | .000 | 1-2     | .500  | 1   | 3     | 4   | 3.5 | 4  | 0 | 1   | 2   | 0  | 7   | 5.5  |
| at Virginia            | 12/03/16 |    | 1   | 0-0    | .000  | 0-0     | .000 | 0-0     | .000  | 0   | 1     | 1   | 3.1 | 1  | 0 | 0   | 0   | 0  | 0   | 4.7  |
| vs Western Carolina    | 12/07/16 |    | 13  | 2-5    | .400  | 0-0     | .000 | 1-2     | .500  | 0   | 4     | 4   | 3.3 | 0  | 0 | 1   | 4   | 2  | 5   | 4.8  |
| VMI                    | 12/10/16 |    | 6   | 1-2    | .500  | 0-0     | .000 | 0-1     | .000  | 1   | 1     | 2   | 3.1 | 1  | 0 | 2   | 2   | 0  | 2   | 4.4  |
| UMKC                   | 12/17/16 |    | 6   | 1-1    | 1.000 | 0-0     | .000 | 2-2     | 1.000 | 0   | 1     | 1   | 2.9 | 2  | 2 | 0   | 0   | 0  | 4   | 4.4  |
| RADFORD                | 12/20/16 |    | 8   | 1-2    | .500  | 0-0     | .000 | 1-2     | .500  | 0   | 0     | 0   | 2.6 | 1  | 0 | 1   | 1   | 0  | 3   | 4.3  |
| NORTHERN KENTUCKY      | 12/23/16 |    | 8   | 3-3    | 1.000 | 0-0     | .000 | 0-0     | .000  | 1   | 1     | 2   | 2.6 | 2  | 0 | 0   | 4   | 0  | 6   | 4.4  |
| at Oklahoma State      | 12/30/16 |    | 13  | 5-6    | .833  | 0-0     | .000 | 2-2     | 1.000 | 2   | 1     | 3   | 2.6 | 3  | 0 | 1   | 0   | 1  | 12  | 5.0  |
| at Texas Tech          | 01/03/17 |    | 11  | 3-4    | .750  | 0-0     | .000 | 0-1     | .000  | 1   | 3     | 4   | 2.7 | 2  | 0 | 0   | 0   | 0  | 6   | 5.1  |
| TCU                    | 01/07/17 |    | 15  | 5-7    | .714  | 0-0     | .000 | 3-4     | .750  | 6   | 2     | 8   | 3.1 | 0  | 1 | 1   | 3   | 0  | 13  | 5.6  |
| BAYLOR                 | 01/10/17 |    | 11  | 0-2    | .000  | 0-0     | .000 | 0-0     | .000  | 0   | 2     | 2   | 3.0 | 2  | 1 | 1   | 2   | 1  | 0   | 5.3  |
| at Texas               | 01/14/17 |    | 14  | 1-2    | .500  | 0-0     | .000 | 1-2     | .500  | 0   | 1     | 1   | 2.9 | 4  | 0 | 2   | 1   | 0  | 3   | 5.1  |
| OKLAHOMA               | 01/18/17 |    | 5   | 0-1    | .000  | 0-0     | .000 | 0-0     | .000  | 0   | 0     | 0   | 2.7 | 3  | 0 | 0   | 1   | 0  | 0   | 4.8  |
| at Kansas State        | 01/21/17 |    | 19  | 2-4    | .500  | 0-0     | .000 | 0-0     | .000  | 1   | 3     | 4   | 2.8 | 4  | 0 | 4   | 0   | 0  | 4   | 4.8  |
| KANSAS                 | 01/24/17 |    | 20  | 3-5    | .600  | 0-0     | .000 | 2-2     | 1.000 | 2   | 2     | 4   | 2.9 | 2  | 0 | 1   | 2   | 0  | 8   | 5.0  |
| TEXAS A&M              | 01/28/17 |    | 15  | 2-2    | 1.000 | 0-0     | .000 | 0-0     | .000  | 3   | 1     | 4   | 2.9 | 3  | 0 | 0   | 1   | 0  | 4   | 4.9  |
| at Iowa State          | 01/31/17 |    | 13  | 2-3    | .667  | 0-0     | .000 | 0-0     | .000  | 1   | 3     | 4   | 3.0 | 1  | 1 | 0   | 2   | 0  | 4   | 4.9  |
| OKLAHOMA STATE         | 02/04/17 |    | 4   | 1-1    | 1.000 | 0-0     | .000 | 0-0     | .000  | 0   | 0     | 0   | 2.8 | 3  | 0 | 0   | 0   | 0  | 2   | 4.7  |
| at Oklahoma            | 02/08/17 |    | 20  | 0-1    | .000  | 0-0     | .000 | 2-2     | 1.000 | 3   | 1     | 4   | 2.9 | 1  | 1 | 2   | 5   | 1  | 2   | 4.6  |
| KANSAS STATE           | 02/11/17 |    | 13  | 2-3    | .667  | 0-0     | .000 | 2-2     | 1.000 | 2   | 2     | 4   | 2.9 | 3  | 1 | 1   | 1   | 0  | 6   | 4.7  |
| at Kansas              | 02/13/17 |    | 13  | 1-4    | .250  | 0-0     | .000 | 0-1     | .000  | 2   | 2     | 4   | 3.0 | 2  | 0 | 0   | 1   | 0  | 2   | 4.6  |
| TEXAS TECH             | 02/18/17 |    | 3   | 1-2    | .500  | 0-0     | .000 | 2-2     | 1.000 | 2   | 0     | 2   | 2.9 | 2  | 0 | 0   | 0   | 1  | 4   | 4.6  |
| TEXAS                  | 02/20/17 |    | 15  | 4-4    | 1.000 | 0-0     | .000 | 0-0     | .000  | 1   | 0     | 1   | 2.9 | 3  | 0 | 1   | 1   | 1  | 8   | 4.7  |
| at TCU                 | 02/25/17 |    | 12  | 2-2    | 1.000 | 0-0     | .000 | 0-1     | .000  | 2   | 0     | 2   | 2.8 | 1  | 0 | 1   | 1   | 0  | 4   | 4.7  |
| at Baylor              | 02/27/17 |    | 7   | 0-1    | .000  | 0-0     | .000 | 0-0     | .000  | 0   | 2     | 2   | 2.8 | 3  | 0 | 0   | 0   | 0  | 0   | 4.5  |
| IOWÁ STATE             | 03/03/17 |    | 11  | 1-2    | .500  | 0-0     | .000 | 2-2     | 1.000 | 2   | 3     | 5   | 2.9 | 2  | 0 | 0   | 3   | 1  | 4   | 4.5  |
| vs Texas               | 03/09/17 |    | 13  | 3-4    | .750  | 0-0     | .000 | 0-0     | .000  | 0   | 4     | 4   | 2.9 | 2  | 0 | 1   | 2   | 2  | 6   | 4.5  |
| vs Kansas State        | 03/10/17 |    | 10  | 0-1    | .000  | 0-0     | .000 | 0-0     | .000  | 1   | 5     | 6   | 3.0 | 3  | 0 | 2   | 2   | 0  | 0   | 4.4  |
| vs Iowa State          | 03/11/17 |    | 8   | 0-1    | .000  | 0-0     | .000 | 0-0     | .000  | 0   | 1     | 1   | 2.9 | 4  | 0 | 2   | 3   | 0  | 0   | 4.3  |
| Totals                 |          | 1  | 379 | 59-104 | .567  | 0-0     | .000 | 27-42   | .643  | 43  | 57    | 100 | 2.9 | 71 | 9 | 31  | 51  | 14 | 145 | 4.3  |

Games played: 34 Minutes/game: 11.1 Points/game: 4.3 FG Pct: 56.7 FT Pct: 64.3 Rebounds/game: 2.9 Assists/game: 0.3 Turnovers/game: 0.9 Assist/turnover ratio: 0.3 Steals/game: 0.4 Blocks/game: 1.5



# 2017 NCAA DIVISION I MEN'S BASKETBALL CHAMPIONSHIP BRACKET

First Round

Second Round

Regional Semifinals MARCH 23-24 Regional Finals MARCH 25-26

National Semifinals APRIL 1 National Semifinals APRIL 1

Regional Finals MARCH 25-26

Regional Semifinals MARCH 23-24 Second Round MARCH 18-19 First Round MARCH 16-17

# FIRST FOUR

