

FOOTBALL

WVU ATHLETIC COMMUNICATIONS PO Box 877 | Morgantown, WV 26507-0877 304.293.2821

2016



MISSOURI September 3

F51

Morgantown W/26-11



September 10 Morgantown 2 p.m.



BYU

September 24 Landover, Md. **TBA**



KANSAS STATE*°

October 1 Morgantown TBA



TEXAS TECH*

October 15 Lubbock, Texas **TBA**



TCU*

October 22 Morgantown TBA



OKLAHOMA STATE*

October 29 Stillwater, Okla. TBA



KANSAS*

November 5 Morgantown ŤΒΑ



TEXAS*

November 12 Austin, Texas TBA

OKLAHOMA*

November 19



Morgantown TBA **IOWA STATE***

November 26 Ames, Iowa **TBA**



BAYLOR*

December 3 Morgantown TBA

GAME 2 // WEST VIRGINIA VS. YOUNGSTOWN STATE ,

SATURDAY, SEPT. 10, 2016 | 2 P.M. (ET) | MILAN PUSKAR STADIUM (60,000) | MORGANTOWN, W.VA.



THE SERIES WITH YOUNGSTOWN STATE

All-Time SeriesWest Virginia leads 1-0 In MorgantownWest Virginia leads 1-0 In Youngstown At Neutral Site

Dana Holgorsen vs. YSU...... First Meeting
Holgorsen vs. Bo Pelini First Meeting Pelini vs. West Virginia First Meeting Pelini vs. Holgorsen......First Meeting



WEST VIRGINIA

-0
en
3)
h)
h)

YOUNGSTOWN STATE

1-0
Bo Pelini
Ohio State ('90)
6-6 (2nd)
73-33 (9th)



Antonio CRAWFORD

NOTES TO REMEMBER

BIG 12 CONFERENCE GAME

HOMECOMING

- The 2016 season marks West Virginia's 125th year of football. WVU is No. 14 all-time in
- WVU is 1-0 all-time against Youngstown State in a series that dates back to 1938/1-0 in games at home
- more points in a contest/52-4 when scoring 40 or more points in a game
- In the Dana Holgorsen era, WVU has produced 62 games with 300 or more yards of total offense, 46 games with 400 or more yards of total offense, 23 games with more than 500
- In the Holgorsen era, WVU has scored 30 or more points in 44 games, 40 or more points in 23 games, 50 or more points in seven games and 60 or more points three times
- WVU is 75-11 since 2002 when winning the turnover battle
- WVU is 16-0 in games against NCAA FCS competition/5-0 under Holgorsen

- college football winning percentage
- Since 2000, WVU is 101-13 when scoring 30 or
 - yards and 11 with more than 600 yards
- - There are 34 juniors and seniors on the 2016 WVU depth chart
- decade

- The WVU defense hasn't allowed an opponent to complete better than 50 percent of its thirddown attempts in 26 straight games, longest streak in the Big 12
- West Virginia has a 10-game non-conference winning streak/10-1 non-conference home record in September under Holgorsen/12-1 all-time non-conference home record under Holgorsen
- The Mountaineers are 30-16 in day games under Holgorsen/18-4 in home day games under Holgorsen/161-61-4 at home since 1980/ 220-111-2 in days games since 1980
- West Virginia is 15-4 in September under Holgorsen/12-2 at home in September under Holgorsen/181-76-5 all-time in the month of September/123-27-5 all-time at home in September
- WVU is 225-98-4 on artificial turf since 1980/ 22-12 on turf at home under Holgorsen/29-24 on turf under Holgorsen/36-26 on turf this
- Daikiel Shorts Jr. finished with 131 yards on eight catches against Missouri, his first career 100-yard receiving game









GAME COVERAGE

NATIONAL RANKINGS

ASSOCIATED PRESS // (PRESEASON)

	UUINILU I KLUU // (I KLULNU	,	Prev.	
	School	Record	Points Ra	nk
1.	Alabama (33)	0-0	1469	
2.	Clemson (16)	0-0	1443	
3.	Oklahoma (4)	0-0	1352	
4.	Florida State (5)	0-0	1325	
5.	LSU (1)	0-0	1269	
6.	Ohio State (1)	0-0	1224	
7.	Michigan (1)	0-0	1147	
8.	Stanford	0-0	1029	
9.	Tennessee	0-0	1021	
10.		0-0	1006	
11.	Ole Miss	0-0	718	
12.	Michigan State	0-0	710	
13.	TCU	0-0	707	
14.	Washington	0-0	651	
15.	Houston	0-0	644	
16.	UCLA	0-0	496	
17.	lowa	0-0	484	
18.	Georgia	0-0	448	
19.	Louisville	0-0	447	
20.	USC	0-0	344	
21.	Oklahoma State	0-0	316	
22.	North Carolina	0-0	283	
23.	Baylor	0-0	280	
24.	Oregon	0-0	218	
25.	Florida	0-0	180	
ΔR\	I: Miami 150 Teyas Δ&M 83	1 Hah 74	Washinton State 68	2

ARV: Miami 159, Texas A&M 81, Utah 74, Washigton State 68, Boise State 49, San Diego State 46, Wisconsin 42, Auburn 22, Pitt 15, Arkansas 14, Texas 12, Nebraska 11, Navy 8, Northwestern 5, Western Kentucky 4, USF 2, Toledo 2

USA TODAY COACHES POLL // (PRESEASON)

UUN	TODAT CONCILCTOLL 7	/ (I KLULHUUN)		Prev.
	School	Record	Points	Rank
1.	Alabama (55)	0-0	1585	
2.	Clemson (7)	0-0	1524	
3.	Oklahoma	0-0	1398	
4.	Florida State (1)	0-0	1351	
5.	Ohio State	0-0	1321	
6.	LSU	0-0	1241	
7.	Stanford	0-0	1149	
8.	Michigan	0-0	1062	
9.	Notre Dame	0-0	1034	
10.	Tennessee	0-0	960	
11.	Michigan State	0-0	901	
12.	Ole Miss	0-0	792	
13.	Houston	0-0	668	
14.	TCU	0-0	649	
15.	lowa	0-0	579	
16.		0-0	525	
17.		0-0	468	
18.		0-0	454	
19.		0-0	426	
20.	North Carolina	0-0	422	
21.	Baylor	0-0	383	
22.	Oregon	0-0	361	
23.	Louisville	0-0	331	
24.	UCLA	0-0	296	
	Florida	0-0	245	
۸D۱	/ Miami 120 Micconci	n 92 Hah 72	laica Stata 72	

ARV: Miami 120, Wisconsin 82, Utah 73, Boise State 73, Washington State 47, Texas A&M 37, Texas 34, Arkansas 34, Northwestern 31, Navy 30, Mississippi State 19, San Diego State 18, Duke 3, USF 2, Arizona 2, Marshall 2, Toledo 2, Northern Illinois, Memphis, Indiana



STATISTICAL COMPARISONS

	WVU			Youngstown State
West Virginia	Opponents		Youngstown State	Opponents
26.0	11.0	Scoring Offense	45.0	10.2
24	26	First Downs	26	12
241.0	180.0	Rushing Offense	394.0	34.0
253.0	282.0	Passing Offense	216.0	188.0
494.0	462.0	Total Offense	610.0	222.0
32.0	19.7	Kick Return Average	12.0	17.6
1.8	2.0	Punt Return Average	1.5	-2.0
0-0.0	2-(-2)	INT-Return Average	0-0.0	0-0.0
1-1	1-1	Fumbles/Lost	2-1	1-1
4-45	6-51	Penalties/Yards	10-100	4-27
37.0	38.4	Net Punting Avg.	31.0	33.0
4-4	1-3	Field Goal-Attempts	1-1	1-1
34:13	25:47	Time of Possession	37:12	22:48
6-16(38%)	10-24 (42%)	3rd Down Conversion	7-11 (64%)	3-12 (25%)
0-0 (0%)	1-3 (33%)	4th Down Conversion	1-1 (1.000%)	0-1 (0%)
1-9	0-0	Sacks By-Yards	2-12	0-0
5-5 (100%)	2-5 (40%)	Red Zone Scoring	5-6 (83%)	1-1 (1.00%)
1-5 (20%)	1-5 (20%)	Red Zone TD	4-6 (67%)	1-1 (1.000%)

THE 2016 MOUNTAINEER ROSTER

- √The 2016 roster currently consists of 120 players from 15 different states.
- ✓ Leading the way is West Virginia (34), followed by Ohio (24), Pennsylvania (14), Florida (12), Maryland (7), New Jersey (7), North Carolina (5), Texas (5), Georgia (3), Virginia (3), Illinois (2), Michigan (1), Mississippi (1), Missouri (1) and Tennessee (1).

AGAINST THE BIG 12 CONFERENCE

✓ WVU is 24-25 all-time against current members of the Big 12 Conference. WVU is 2-2 vs. Baylor; 3-1 against lowa State; 4-1 against Kansas; 1-5 vs. Kansas State; 2-6 vs. Oklahoma; 4-3 vs. Oklahoma State; 3-2 vs. Texas; 2-3 vs. TCU and 3-2 vs. Texas Tech.

ON TURF

- ✓ Since 1980, West Virginia is 226-98-4 in games played on artificial turf surfaces. WVU was 57-29 on turf in the 1990s, 66-21 on turf in the 2000 decade and is 36-26 on turf in this decade
- √ The Mountaineers are 30-24 on turf under Dana Holgorsen. West Virginia is 1-0 in 2016, was 8-3 in 2015, 6-6 in 2014, was 3-7 in 2013, 5-5 in 2012 and was 7-3 during the 2011 season.

Non-Conference Play

- West Virginia faces three non-conference opponents in the 2016 season. The Mountaineers defeated Missouri, 26-11, on Sept. 3 in the season opener.
- ✓ WVU plays host to FCS opponent Youngstown State at home on Sept. 10, before playing BYU on Sept. 24 at FedExField in Landover, Md.

AT HOME

- √The 2016 season marks the 37th season of competition for West Virginia at Milan Puskar Stadium.
- ✓ WVU holds a 163-61-4 (.724) all-time mark at the facility, which opened in 1980.
- ✓ A sellout crowd of 60, 125 fans were in attendance for the season opener against Missouri. A total of 12,481,114 fans all time have watched a game at Mountaineer Field.

FIFTH-YEAR SENIORS

√ There are 17 fifth-year seniors on the 2016 roster: Justin Arndt (LB), Christian Brown (DL), Antonio Crawford (CB), Rasul Douglas (CB), Maurice Fleming (CB), Jarrod Harper (S), Nana Kyeremeh (CB), Josh Lambert (K), Devonte Mathis (WR), Tony Matteo (OL), Noble Nwachukwu (DL), Tyler Orlosky (OL), Adam Pankey (OL), Rushel Shell (RB), Khairi Shariff (S), Sylvester Townes (OL) and Sean Walters (LB)





GAME 1: WEST VIRGINIA 26, MISSOURI 11

MORGANTOWN, W.Va. (Sept. 3, 2016) - West Virginia opened the 2016 season with a solid 26-11 victory the SEC's Missouri, in front of 60,125 fans at Milan Puskar Stadium.

A beautiful Labor Day Saturday, with an 81 degree temperature, provided the setting for the start of the 125th year of West Virginia football. Festivities for the day included the retirement of Bruce Bosley's No. 77, recognition of WVU's five Olympic medalists from the 2016 Rio games, including Gold medalist Ginny Thrasher and the wearing of a special helmet logo celebrating the 125th year.

The Mountaineers wasted little time in setting the tone for the game and sending the home folks away happy. Racking up 10 first-quarter points and the game's first 13 points, West Virginia grabbed the lead and never reliniquished it.

At the 5:41 mark of the first quarter, redshirt junior Mike Molina kicked the first field goal of his career, a 19-yarder that started the scoring for the season, giving WVU a 3-0 lead.

Before the end of the quarter, senior tailback Rushel Shell III finished off a nine-play 88-yard drive with a 23-yard run, giving WVU its first touchdown of 2016 and a 10-0 advantage.

In the second quarter, Molina added his second field goal, this time from 26 yards, to give West Virginia a 13-0 cushion. Missouri did strike before the half ended as Tucker McCann's 24-yard field goal finished off a nine-play, 68-yard drive and provided the Tigers their first points of the season.

Leading 13-3 at the half, West Virginia started the third quarter strong and essentially put the game away by outscoring the Tigers 10-0 in the quarter.

The opening possession of the third quarter saw the Mountaineers turn in an eight-play, 70-yard scoring drive, which was finished off by tailback Justin Crawford's first career touchdown from one-yard away.

Later in the quarter, Molina was good on his third field goal, as his 21-yarder ended a 67-yard drive and upped West Virginia's advantage to 23-3 heading into the fourth.

Missouri outscored the Mountaineers in the fourth quarter by scoring eight points in the game's final two minutes, but it was far too little and too late.

Molina struck for the fourth time at the 7:26 mark with his longest field goal, 33 yards, to up the WVU margin to 26-3. The Tigers scored their first touchdown of 2016 with 1:49 left, as quarterback Drew Lock found receiver Chris Black for an eight-yard scoring toss. Lock then connected with receiver J'Mon Moore for the two-point conversion to end the scoring at 26-11 in favor of the Mountaineers

WVU's Skyler Howard finished with 253 yards passing, while Crawford made the most of his debut with 101 yards rushing and one score, averaging 4.8 yards per carry. Shell added 90

yards rushing and one touchdown, giving the Mountaineers a strong one-two combination in the running game

Receiver Daikiel Shorts turned in the first 100-yard receiving game of his career, and was Howard's favorite target with eight receptions for 131 yards with a long catch of 29 yards.

The Mountaineer defense received eight tackles each from Antonio Crawford and Justin Arndt to pace the unit.

Lock totalled 280 yards passing for Missouri and the Tigers had two 100-yard receivers. Moore caught eight passes for 104 yards, while Black added 102 yards on six receptions. Leading the Tiger defense was Michael Scherer with 10 stops.

Final numbers showed West Virginia with 241 yards rushing and 253 passing to total 494 yards of offense. Missouri turned in 180 yards on the ground to go along with 282 passing for 462 yards of offense.

Seven Mountaineers earned their first career start in the game and a whopping 21 players saw action for the first time in a West Virginia Uniform.

The win broke a five-game losing streak for the Mountaineers against SEC teams and now puts them at 6-5 in their last 11 games versus the conference. West Virginia is now 25-25-1 all-time against the SEC.

The victory also evened WVU's all-time series record against Missouri at 3-3, and marked the 13th straight year that the Mountaineers have won their home opener at Milan Puskar Stadium. Head coach Dana Holgorsen has won six of those 13 straight and now stands at 6-0 all-time in home openers.

SCORING AND STATISTICAL SUMMARY

	1	2	3	4	Total
Missouri	0	3	0	8	11
West Virginia	10	3	10	3	26

1st WVU - Mike Molina 19 FG

WVU - Rushel Shell 23 rush (Molina kick)

2nd WVU - Molina 26 FG

MO - Tucker McCann 24 FG

3rd WVU - Justin Crawford 1 rush (Molina kick)

WVU - Molina 21 FG

4th WVU - Molina 33 FG

MO - Chris Black 8 pass from Drew Lock (J'Mon Moore pass from Lock)

	MO	WVU
First Downs	26	24
Rushes/Yards	47/180	48/241
Passing Yardage	282	253
Passes	24/53/0	23/37/2
Punts	8/314/38.4	5/227/45.4
Fumbles/Lost	1/1	1/1
Return Yardage	65	71
Penalties/Yards	6/51	4/45
Time of Possession	25:47	34:13

WVU RUSHING: J. Crawford 21-101, Shell III 16-90; WVU PASSING: Howard 23-35-1-253; WVU RECEIVING: Shorts Jr. 8-131; WVU TACKLES (TFL/QS): A. Crawford 10 (1/0); Arndt 8, (2/1); White 7 (1/0); WVU INTERCEPTIONS: None

MO RUSHING: Ross 18-67; Zanders 7-47; MO PASSING: Lock 23-51-0-280; MO RECEIVING: Moore 8-104, Black 6-102; MO TACKLES (TFL/QS): Scherer 10 (1/0), Newsom 8, Sherrils 7 (1/0); MO INTERCEPTIONS: Sherrils, Penton

#HailWV

Attendance - 60.125







	Big 12	NCAA
Scoring Offense	6	70
Rushing Offense	2	37
Scoring Defense	T3	29
Rushing Defense	7	92
Passing Offense	7	45
Total Offense	6	40
Passes Had Intercepted	6	98
Pass Defense	6	97
Total Defense	9	98
Kickoff Returns	1	9
Punt Returns	9	79
Net Punting	7	73
Passing Efficiency	8	94
Turnover Margin	8	98
Interceptions	0	0
Pass Eff. Defense	3	45
First Downs	5	42
First Down Defense	9	106
Third Down Conv.	8	84
Opponent Third Down	5	81
Fourth Down Conv.	5	73
Opponent Fourth Down	7	64
Sacks By	8	75
Sacks Against	T1	T1
Tackles for Loss	9	108
Tackles for Loss Allowed	6	64
Penalties	1	17
Possession Time	1	27
Punt Return Defense	5	67
Kickoff Return Defense	7	59
Turnovers Gained	Т3	57
Fumbles Gained	T2	T21
Red Zone Offense	T1	T1
Red Zone Defense	Т3	T18

WVU'S RECORD WHEN WEARING ... (SINCE 2001)

Blue Jersey - Gold Pants: 27-9
Blue Jersey - White Pants: 6-5
Blue Jersey - Blue Pants: 23-8
White Jersey - Gold Pants: 11-9
White Jersey - White Pants: 18-15
White Jersey - Blue Pants: 16-8
Gold Jersey - Blue Pants: 7-1
Gold Jersey - Gold Pants: 5-3
Gold Jersey - White Pants: 4-1
Gold Jersey - Gray Pants: 0-1
Gray Jersey - Gray Pants: 1-0
Nike Pro Combat Uniforms: 1-1



True and Redshirt Freshmen

- √ Four true freshmen have seen saw action for the Mountaineers in 2016: Reese Donahue (DL), Adam Hensley (LB), Kennedy McKoy (RB) and Zach Sandwisch (LB).
- ✓ Eight redshirt freshmen have seen action for the Mountaineers in 2016: Jordan Adams (CB), Chris Chugunov (QB), Rob Dowdy (OL), David Long (LB), Colton McKivitz (OL), Alec Shriner (DL), Adam Shuler II (DL) and Stone Wolfley (OL)

FOR STARTERS

- ✓ In 2016, the Mountaineers have a total of 28 players with at least one game of starting experience.
- ✓ Tops on that list are senior offensive lineman Tyler Orlosky (30), senior defenisve lineman Noble Nwachukwu (27), senior offensive lineman Adam Pankey (25) and senior receiver Daikiel Shorts (24).

FIRST-TIME PLAYERS

√There are 21 Mountaineers who have seen their first WVU action during the 2016 season: Jordan Adams (CB), Toyous Avery (S), Elijah Battle (CB), Chris Chugunov (QB), Antonio Crawford (CB), Justin Crawford (RB), Mike Daniels (CB), Rob Dowdy (OL), Michael Ferns (TE/FB), Maurice Flemig (CB), Reese Donahue (DL), Adam Hensley (LB), Billy Kinney (P), David Long (LB), Colton McKivitz (OL), Kennedy McKoy (RB), Zach Sandwisch (LB), Alec Shriner (DL), Adam Shuler (DL), Kyzir White (S) and Stone Wolfley (TE/FB).

FIRST-TIME STARTERS

✓ Seven Mountaineers earned their first career start during the 2016 season: Justin Arndt (LB), Antonio Crawford (CB), Justin Crawford (RB), Maurice Fleming (CB), Darrien Howard (DL), Sean Walters (LB) and Kyzir White (S).

OVERTIME GAMES

- √The 33-26 overtime loss to Oklahoma State in 2015 marked the 15th overtime game in Wes Virginia history. The Mountaineers own a 6-8 record in overtime games.
- West Virginia played its first overtime game against Pitt in 1997, dropping a three-overtime thriller, 41-38.

Overtime Games

Oct. 10, 2015 Nov. 30, 2013 Nov. 9, 2013 Nov. 2, 2013 Nov. 2, 2010 Cet. 29, 2010 Sept. 10, 2010 Nov. 8, 2008 Sept. 18, 2008 Dec. 2, 2006 Oct. 15, 2005 Sept. 18, 2004 Nov. 11, 2000 Nov. 28, 1997 Oklahoma State 33, WVU 26, OT lowa State 52, WVU 44, 3OT Texas 47, WVU 40, OT WVU 30, TCU 27, OT TCU 39, WVU 38 2OT UConn 16, WVU 13 OT WVU 24, Marshall 21 OT Cincinnati 26, WVU 23 OT Colorado 17, WVU 14 OT WVU 41, Rutgers 39, 3OT WVU 46, Louisville 44, 3OT WVU 19, Maryland 16 OT WVU 31, Rutgers 24, 2OT Pitt 41, WVU 38, 3OT

Weekly Media Planner (Monday, Sept. 5 - Sunday, Sept. 11) Mon (5) Tue (6) Wed (7) Thu (18 Fri (9) Sat (10) Sun (11)

Big 12 football conference call -11:40 a.m. - 11:50 a.m. **Dana Holgorsen** Media Conference -12 p.m. (Team Room)

Football
Player/Assistant
Coach Interviews
PuskarTeam Room
12:30 p.m.

Dana Holgorsen Statewide Radio Show 7 p.m. (Kegler's)

XC at Texas Tech Invitational, TBA VB at Cal Tournament vs. California, 10 p.m.

MSOC vs. ETSU 7 p.m.

WSOC at Duke 7 p.m.

FB vs. Youngstown State, Root Sports

VB at Cal Tournament vs. Santa Clara, 3:30 p.m. vs. Grand Canyon, 8 p.m.

XC at Spiked Shoe Invitational State College, Pa. 10 a.m.





AGAINST THE FCS

2015

✓ West Virginia is 16-0 against schools which play at the NCAA FCS level:

WVU 41, Liberty 17

2014	WVU 54, Towson 0
2013	WVU 24, William & Mary 17
2012	WVU 42, JMU 12
2011	WVU 55, Norfolk State 12
2010	WVU 31, Coastal Carolina 0
2009	WVU 33, Liberty 20
2008	WVU 48, Villanova 21
2006	WVU 52, Eastern Washington 3
2005	WVU 35, Wofford 7
2004	WVU 45, JMU 10
2002	WVU 56, Chattanooga 7
1982	WVU 43, Richmond 10
1980	WVU 31, Richmond 28
1979	WVU 20, Richmond 18
1978	WVU 14, Richmond 12

30 IS ENOUGH

- ✓ Dating back to 1980, the Mountaineers hold a 182-17-1 record when scoring 30 or more points in a game. During the 1990s, the Mountaineers were 42-4 when scoring 30 or more points in a contest and were 40-2-1 in the '80s when reaching that mark.
- ✓ WVU is 100-13 since 2000 when scoring 30 points or more in a contest.

SCORING 40 OR MORE POINTS

✓ Under Dana Holgorsen, West Virginia is 18-4 when scoring 40 or more points. Since 2000, the Mountaineers are 51-4 when hitting the 40-point plateau, and WVU is 181-4 all-time when scoring at least 40 points in a game

AGAINST RANKED TEAMS

- ✓ Beginning with a 27-0 loss to Fordham on Oct. 18, 1941, West Virginia has played 147 games against nationally ranked teams. Of those, 41have been Mountaineer victories.
- ✓ Since 2001, WVU has posted 19 victories over ranked teams.

COACHING STAFF ASSIGNMENTS

Here's a breakdown of the WVU coaching staff assignments for the 2016 season:

Tony Gibson: DC/LB (Field) Joe Wickline: OC/TE-FB (Press Box) Blue Adams: CB (Field)

Tyron Carrier: WR (Field)
Matt Caponi: S (Field)
Ron Crook: OL (Field)

Mark Scott: Defense/Special Teams (Press Box)

Ja'Juan Seider: RB (Field) Bruce Tall: DL (Field)

WVU VS. 2016 SLATE

- ✓ West Virginia owns a 57-47-2 record against its 2015 opponents
- √ The Mountaineers have winning records over lowa State, Kansas, Oklahoma State, Texas, Texas Tech and Youngstown State and are even in their series with Baylor and Missouri.

2016 Opponent	Series Record
Baylor	2-2
BYÚ	
Iowa State	
Kansas	4-1
Kansas State	1-5
Missouri	3-3
Oklahoma	2-6
Oklahoma State	4-3
TCU	
Texas	3-2
Texas Tech	
Youngstown State	

MOUNTAINEER ENERGIZERS

- √When looking at career plays logged in by Mountaineer players, nine players have seen action in more than 1,000 plays and three players have more than 2,000.
- ✓ Leading the group in career plays are senior offensive lineman Tyler Orlosky, who has recorded 2,513 plays over his career, 2,389 defensive plays and 124 on special teams. Senior offensive lineman Adam Pannkey has seen action in 2,129 plays, 1,997 on offense and 132 on special teams. Senior wide receiver Daikiel Shorts has been used on 1,908 plays, 1,713 on offense and 195 on special teams.

ALREADY GRADUATED

✓ Eleven Mountaineers on the 2016 team already have earned their bachelor's degree; Christian Brown (DL), DJ Carozza (DL), Maurice Fleming (CB), Jarrod Harper (S), Skyler Howard (QB), Josh Lambert (K), Tony Matteo (OL), Tyler Orlosky (OL), Khairi Shariff (S), Sylvester Townes (OL) and Sean Walters (LB)

MOST GRADUATES ON ROSTER

<i>UUI</i>	JNADUAILU UN NUUILN	
1.	Virginia	15
2.	Pitt	13
3.	West Virginia	11
	Georgia Southern	- 11
	Illinois	- 11
	Northwestern	- 11
	Temple	- 11
8.	Iowa State	10
	Middle Tennessee State	10
10.	Alabama	9
	Kansas	9 9 9
	Michigan State	9

Average Per Down

- ✓ Here's a breakdown of how the 2016 West Virginia offense has operated on first, second, third and fourth down after game one:
- ✓ On first down, the Mountaineers have run 38 plays and gained 223 yards for a 5.9 average. On second down, the Mountaineers have run 31 plays for 207 yards and a 6.7 average. On third down, the Mountaineers have run 16 plays for 64 yards and a 4.0 average gain. West Virginia has not run a fourth down play yet in 2016.
- ✓ WVU's touchdowns have come 1 time on first down (1 rushing/0 passing), 0 times on second down (0 rushing/0 passing), 1 time on third down (1 rushing/0 passing), and no touchdowns on fourth down (0 rushing/0 passing).

OFFENSIVE ANALYSIS

- ✓ Breaking down the West Virginia offensive numbers for the 2016 season shows that the Mountaineers have run a total of 85 plays, 48 coming on the ground and 37 through the air. The rushing game has totaled 241 yards for an average of 5.0 yards per carry and two touchdowns. The passing attack has totaled 253, 0 touchdowns and an average of 11.0 yards per completion.
- ✓ Combine the two and the Mountaineers have turned in 494 yards of total offense, two touchdowns, an average of 5.8 yards per play, and an average of 26.0 points per game.
- ✓ Deeper analysis shows that the Mountaineer offense has gained nine first downs by the run and 11 via the pass. On average, West Virginia has totaled 241.0 yards per game on the ground, 253.0 yards per game passing and 494.0 yards per game of total offense.





#HailWV





ON NETWORK TELEVISION

√The ROOT Sports telecast of the WVU Youngstown State game marks the 226th network television game for West Virginia. All-time WVU is 114-110-1 in nationally televised games.

MOST TOTAL WINS OVER THE LAST 14 YEARS [2003-16]

Rk.	School	Wins
1.	Boise State	146
2.	Oklahoma	136
3.	LSU	132
4.	USC	130
5.	Oregon	129
6.	Ohio State	128
7.	TCU	126
8.	Wisconsin	125
	Georgia	125
10.	Virginia Tech	121
11.	Florida	120
12.	Texas	119
13.	Clemson	118
14.	Utah	115
15.	Auburn	114
16.	Northern Illinois	113
	West Virginia	113
	BYU	113
19.	Nebraska	110
20.	Missouri	109

BEST WINNING PERCENTAGE AWAY FROM HOME (ROAD OR NEUTRAL) OVER THE LAST 14 YEARS

Rk.	School	W-L	Winning %
1.	Boise State	65-21	.756
2.	USC	65-22	.747
3.	Ohio State	47-16	.746
4.	Texas	60-23	.723
5.	TCU	59-24	.711
6.	Oregon	56-26	.683
7.	LSU	53-25	.679
8.	Oklahoma	55-28	.663
9.	Georgia	56-30	.651
10.	Florida	51-32	.614
11.	Navy	53-35	.602
12.	Virginia Tech	51-34	.600
13.	West Virginia	46-34	.576
14.	Auburn	38-32	.543

BEST HOME WINNING PERCENTAGE OVER THE LAST 14 YEARS (2003-16)

OVER THE EAST IT TEARS (ESSO IS)				
Rk.	School	W-L	Winning %	
1.	Boise State	79-4	.952	
2.	Ohio State	85-9	.904	
3.	Oklahoma	74-8	.902	
4.	LSU	81-12	.871	
5.	Wisconsin	77-12	.865	
6.	Georgia	64-12	.842	
7.	TCU	69-13	.841	
8.	USC	67-14	.827	
9.	Florida	70-18	.795	
10.	Virginia Tech	65-18	.783	
11.	West Virginia	67-20	.770	
12.	lowa	60-19	.759	
13.	Texas	61-22	.735	
14.	Texas Tech	60-24	.714	
15.	Troy	46-19	.708	



JustinCRAWFORD

WEST VIRGINIA OFFENSE

- ✓ WVU's offensive roster includes 19 true freshman, eight redshirt freshman, three sophomores, seven redshirt sophomores, one junior, eight redshirt juniors, two seniors and six redshirt seniors
- Twenty-four offensive players were used against Missouri, including three quarterbacks, three running backs, three tight ends/fullbacks, six wide receivers and nine offensive linemen
- Ten players saw action on 50 or more plays against Missouri, 11 with 40 or more plays and 13 with 30 or more plays
- Kennedy McKoy was the only true freshman offensively who saw time and four redshirt freshman saw action.
- ✓ In the Holgorsen era, WVU has thrown for 300 or more yards 30 times, 400 or more 11 times and 500 or more three times
- WVU and Missouri combined for 185 plays, setting a game-high output by two teams at Milan Puskar Stadium, besting the previous mark of 180 vs. Baylor on Sept. 29, 2012
- The top games for amount of plays during the Holgorsen era:

 - 1. 108 Maryland (2014)
 2. 98 Oklahoma State (2015)
 - 96 Maryland (2015)
 - 96 Towson (2014)
 - 94 Texas Tech (2014)
 - 91 Texas Tech (2012)
 - 91 Oklahoma State (2012)
 - 90 Texas (2014)
 - 90 Oklahoma State (2013)
 - 90 TCU (2012)
- ✓ WVU ran for 241 yards against Missouri and has ran for 150 or more yards in 14 of its last 15 games and 200 or more yards in five of its last seven games
- WVU is ranked No. 2 in the Big 12 Conference in rushing offense
- In the Holgorsen era, WVU has rushed for 200 or more yards 21 times, 300 or more six times and 400 or more twice
- WVU finished with 494 yards of total offense against Missouri, marking the fifth straight game with more than 400 yards of total offense and four of the past five with 450 or more yards of total offense
- West Virginia was 5-of-5 on its trips to the red zone against Missouri and is tied for No. 1 in the

- The top games for total first downs in school history
 - 1. 37 Maryland (2015)
 - 2. 36 Washington & Lee (1923)
 - 35 Syracuse (1993)
 - 34 Colorado State (1980)
 - 33 Maryland (2014)
 - 33 Towson (2014)
 - 33 Baylor (2014)
 - 33 Baylor (2012)

√When WVU has passed for 300 or more yards in the past 10 years, its record is 22-10.

300 or More Yards Passing (Last 11 years)

656	Baylor (2012)	70-63/W	
511	Maryland (2014)	40-37/W	
469	Connecticut (2011)	43-16/W	
463	LSU (2011)	21-47/L	
448	James Madison (2012)	42-12/W	
431	Norfolk State (2011)	55-12/W	
410	Louisville (2011)	35-28/L	
407	Kansas (2012)	59-10/W	
407	Clemson (2011)	70-33/W	
401	Oklahoma State (2012)	55-34/L	
388	at Maryland (2011)	37-31/W	
376	Oklahoma (2014)	45-33/L	
372	at Cincinnati (2011)	24-21/W	
365	vs. Alabama (2014)	33-23/L	
359	Georgia Southern (2015)	44-0/W	
	Georgia State (2013)	41-7/W	
355	Towson (2014)	54-0/W	
356	Iowa State (2013)	44-52/L	
352	Rutgers (2010)	35-10/W	
346	Texas A&M (2014)	45-37/L	
338	Maryland (2012)	31-21/W	
338	at Syracuse (2011)	49-23/L	
334	East Carolina (2009)	35-20/W	
332	North Carolina (2008)	31-30/W	
323	Marshall (2012)	69-34/W	
322	Baylor (2014)	41-27/W	
320	Oklahoma (2012)	50-49/L	
316	Marshall (2010)	24-21/W (OT)	
313	Liberty (2015)	41-17/W	
310	Kansas State (2012)	26-20/L	
302	Kansas (2014)	33-14/W	
302	Auburn (2009)	30-41/L	
301	Texas Tech (2014)	37-34/W	
Bold = Holgorsen Era			





WEST VIRGINIA DEFENSE

- ✓WVU's defensive roster includes 20 true freshmen, 10 redshirt freshman, one sophomore, three redshirt sophomores, nine juniors, four redshirt juniors, two seniors and 10 redshirt seniors
- √Twenty-three defensive players were used against Missouri, including six defensive linemen, seven linebackers, four cornerbacks and six safeties
- √ Four players were used on 80 or more plays, six saw action on 70 or more plays and 11 were used on 60 or more plays
- √Ten players saw their first action for WVU against Missouri: Toyous Avery (S), Antonio Crawford (CB), Reese Donahue (DL), Maurice Fleming (CB), Adam Hensley (LB), David Long (LB), Zach Sandwisch (LB), Alec Shriner (DL), Adam Shuler (DL) and Kyzir White (S)
- ✓WVU has not allowed an opponent to complete more than 50 percent of its third-down attempts for the past 26 games, best the Big 12
- WVU held opponent's out of the end zone in 32 of 57 quarters and/or overtime periods; 56 percent of the time
- ✓ The WVU defense is ranked No. 4 in the Big 12 in pass efficiency defense

- ✓WVU has held its opponent to under 300 yards passing 18 times in the past 27 games, including six of the last seven games
- ✓ Since the beginning of the 2014 season, WVU held its opponents under 100 yards rushing eight times, 12 times under 150 yards and 18 times under 200 yards
- ✓ During the past two seasons, WVU held its opponents to under 35 percent on third down 21 times; under 30 percent 11 times
- ✓ WVU held Missouri to 2-of-5 red zone chances for 40 percent, ranking No. 4 in the Big 12 and No. 18 nationally
- ✓ The Mountaineer defense held Missouri to 11 points, ranking No. 4 in the Big 12 in scoring defense and No. 29 nationally
- ✓ The defense forced a fumble against Missouri and is ranked No. 4 in the Big 12 in turnovers gained

 ✓ The defense forced a fumble against Missouri
 and is ranked No. 4 in the Big 12 in turnovers

 or defense forced a fumble against Missouri
 and is ranked No. 4 in the Big 12 in turnovers

 or defense forced a fumble against Missouri
 and is ranked No. 4 in the Big 12 in turnovers

 or defense forced a fumble against Missouri
 and is ranked No. 4 in the Big 12 in turnovers

 or defense forced a fumble against Missouri
 and is ranked No. 4 in the Big 12 in turnovers

 or defense forced a fumble against Missouri
 and is ranked No. 4 in the Big 12 in turnovers

 or defense forced a fumble against Missouri
 and is ranked No. 4 in the Big 12 in turnovers

 or defense forced a fumble against Missouri
 and is ranked No. 4 in the Big 12 in turnovers

 or defense forced a fumble against Missouri
 and Is ranked No. 4 in the Big 12 in turnovers

 or defense forced a fumble against Missouri

 or defense forced a fumble against Missouri
 and Is ranked No. 4 in the Big 12 in turnovers

 or defense forced a fumble against Missouri

 or defense forced a fumble

SCORING 20 OR MORE IN A QUARTER

- ✓ West Virginia scored 28 points in the first quarter at Kansas, marking the second time in 2015 in which WVU scored at least 20 points in a quarter.
- ✓ WVU has scored 20 or more points in a quarter 50 times since 2001 and has done it in two quarters of a game eight different times

Kansas 2015	28	
Kansas 2015		1st
Maryland 2015	21	1st
Texas A&M 2014	20	1st
lowa State 2014	20	2nd
Towson 2014	21	2nd
Baylor 2013	21	4th
Georgia State 2013	21	4th
Kansas 2012	21	2nd
TCU 2012	21	2nd
Baylor 2012	21	3rd
Baylor 2012	21	2nd
James Madison 2012	21	1st
Marshall 2012	21	3rd
Marshall 2012	21	2nd
vs. Clemson 2011	35	2nd
Connecticut 2011	23	3rd
Bowling Green 2011	21	2nd
Norfolk State 2011	28	3rd
UNLV 2010	21	1st
Auburn 2009	21	1st
North Carolina 2008	21	1st
Louisville 2008	21	3rd
UConn 2008	21	3rd
UConn 2007	21	4th
UConn 2007	21 28	3rd 1st
Miss. State 2007 at Marshall 2007	26 21	3rd
at Marshall 2007	21	4th
W. Michigan 2007	21	3rd
vs. Ga. Tech 2006	21	3rd
Cincinnati 2006	21	2nd
Cincinnati 2006	21	3rd
Syracuse 2006	21	3rd
at Miss. State 2006	21	4th
Maryland 2006	21	1st
vs. Georgia 2005	21	1st
Pitt 2005	21	4th
UConn 2005	21	2nd
at Maryland 2005	24	4th
James Madison 2004	21	2nd
East Carolina 2004	28	2nd
Temple 2003	21	1st
at East Carolina 2003	20	2nd
at East Carolina 2003	21	3rd
at Temple 2002	21	1st
UT-Chattanooga 2002	21	2nd
UT-Chattanooga 2002	21	4th
Rutgers 2001	28	1st
Rutgers 2001 Kent State 2001	31 21	2nd 3rd
Kent State 2001	21	Siu

2016 HOME AND AWAY

Rushing Home (1-0) Away (0-0)	Att-Yds-Avg 48-241-5.0	Avg/Gm 241.00.0
Passing Home (1-0) Away (0-0)	Comp-Att-Yds-TD-Int 23-37-253-0-2	Avg/Gm 253.00.0
	Rush-Pass-Total 241-253-494 0-0-0	
Rush Defense Home (1-0) Away (0-0)	Att-Yds-Avg 47-180-3.8 0-0-0.0.	Avg/Gm 180.00.0
	Comp-Att-Yds-TD-Int 24-53-282-1-00-0-0-0-0.	
	Rush-Pass-Total 180-282-462 0-0-0	



#HailWV



WEST VIRGINIA SPECIAL TEAMS

- ✓ Senior Josh Lambert (K) returns in 2016 to lead the WVU special teams
- ✓ Lambert holds the NCAA record for most FGs made of 40 yards or more (16) in a season (2014)
- ✓ Lambert tied the NCAA season record in 2014 for most contests with multiple field goals made in a game (10) and tied the mark for most with three field goals made in a game (6)
- ✓ Lambert has made 68 career field goals and is No. 2 on WVU's all-time list
- ✓ Lambert has made 133 career extra points and is No. 5 on WVU's all-time list
- ✓ Lambert will miss the first three games of 2016 due to a suspension
- ✓ In the season opener vs. Missouri, West Virginia put out on the field a new long snapper (Nick Meadows), holder (Billy Kinney), kicker (Mike Molina) and punter (Billy Kinney)
- ✓ Key note about the new specialists is that all three hail from West Virginia. Meadows (Williamstown), Kinney (Morgantown) and Molina (Hurricane))
- ✓ Molina was 4-for-4 on field goals with a long of 33 yards vs. Missouri
- √ Kinney punted five times for 227 yards and a 45.4 avg. His long kick went for 53 yards, and he placed one punt inside the 20
- ✓ Shelton Gibson topped WVU's kick return effort vs. Missouri with two kickoff returns for 64 yards. Gibson's long return vs. the Tigers went for 34 yards and he added another return of 30 yards
- ✓ Gary Jennings handled the punt return duties vs. Missouri, returning four punts with a long of eight yards
- ✓ West Virginia had seven kickoffs vs. Missouri, totalling 435 yards and a 62.1 average. All seven kickoffs were kicked by Molina and he totalled four touchbacks



HUNN ALL IIMIL LLAULNU DI VIGIUNILU					LJ
Те	am	Years	Games	Record	Pct.
1.	Michigan	138	1,293	926-331-36	.730
2.	Notre Dame***	129	1,247	892-313-42	.732
3.	Texas ****	125	1,272	886-353-33	.710
4.	Nebraska	129	1,289	881-368-40	.699
5.	Ohio State	129	1,249	876-320-53	.723
6.	Alabama	123	1,235	865-326-43	.718
7.	Oklahoma	123	1,234	861-320-53	.719
8.	Penn State	131	1,281	857-382-41	.685
9.	Tennessee	121	1,245	821-371-53	.681
10	. USC	124	1,201	813-334-54	.699
11	. Georgia	124	1,255	788-413-54	.649
12	.LSU	124	1,222	770-405-47	.649
13	. Auburn	125	1,216	741-428-47	.629
14	. West Virginia	125	1,255	728-482-45	.598
15	. Virginia Tech	124	1,222	719-458-46	.607
16. Texas A&M		123	1,232	718-466-48	.602
17. Georgia Tech		125	1,244	715-486-43	.592
18	. Pitt	128	1,262	706-515-43	.576



KyzirWHITE

MauriceFLEMING

PRONUNCIATION GUIDE

LAST NAMES	LAST	NA	MES
------------	------	----	-----

LACT IVAIILO	
Arndt (Justin)	like Yarn-dt
Behrndt (Chase)	like parent
Buccigossi (Jacob)	Bootch-i-grose-E
Cajuste (Yodny)	ka-JUST
Carozza (D.J.)	
Chugunov (Chris)	
Durante (Jovon)	
Groh (John)	
Gross (Marvin)	
Kyeremeh (Nana)	
Lazard (Marcell)	
Mahone (Sean)	muh-hone
Matteo (Tony)	
Nwachukwu (Noble)	
Orlosky (Tyler)	
Pegues (Xavier)	
Sandwisch (Zach)	
Seider (Ja'HShaun)	
Sharif (Khairi)	
Thimons (Logan)	
Vucelik (Matt)	
v accint (iviati)	VOO 301010

FIRST NAMES

Daikiel (Shorts)	da-Keel
Deamonte (Lindsay)	Dee-a-monty
Dontae (Angus)	
Dravon (Henry)	Dray-vaughn
Hodari (Christian)	hoe-Darr-E
Jaleel (Fields)	jah-leel
Ja'HShaun (Seider)	Ja-Shaun
Jacquez (Adams)	Jock-ez
Jashawn (Banks)	Juh-shawn
Jovon (Durante)	Joe-vaughn
Ka'Raun (White)	kuh-ron
Khairi (Shariff)	
Kyzir (White)	
Rasul (Douglas)	Ra-sewell
Rushel (Shell)	rush-ell
Toyous (Avery)	Toy-es
Trevon (Wesco)	Trev-on
Xavier (Pegues)	X-zay-vee-err
Xavier (Preston)	X-zay-vee-err

Online Prounciation Guide

✓ A pronunciation guide provided by TheNameEngine.com also can be found at WVUsports.com on the football roster page. To hear a pronunciation of these names, click on the ear icon beside the name and a correct pronounciation will be provided.

125 YEARS OF WVU FOOTBALL

- √The 2016 football season marks the 125th year
 of football at West Virginia.
- ✓ As part of the 125th year celebration, fans can visit a website devoted to the special season – WVUsports.com/125 - which has special features, classic videos, interactive graphics and fan poll voting.
- √ Fans are also encouraged to use the hashtag #WVU125 when posting photos and videos throughout the season.

2016 GAME PROMOTIONS

- ✓ This week's honorary captain is Owen Schmitt (RB) from Fairfax, Va. He lettered for the Mountaineers from 2005-07 and helped lead WVU to a 33-5 record, three-straight 11-win seasons, three bowl wins, including two BCS bowl wins.
- √The Youngstown State game is Family Day at Milan Puskar Stadium. Fans can buy four tickets and get a \$25 food voucher for only \$150.00.
- ✓ The WVU Sports Hall of Fame will induct its 26th class, which includes consensus All American and WVU's all-time tackle leader, Grant Wiley, along with longtime football coaching staff member Donnie Young, prior to the game. Other members of the prestigious class include tennis three-time All-American Joby Foley, All-American rifle standout David Johson, four-year basketball starter Damian Owens, three-year guard Don Vincent and WVU's first female cross country All-American Charity Wachera.
- √ The WVU rifle team will be honored with an on-field national championship ring presentation. In 2016, the rifle team earned its fourth straight national championship and 18th title overall.
- ✓ All local first responders will be honored.

2016 SEASON PROMOTIONS

- √ Kansas State (10/1) Homecoming; Stripe the Stadium presented by Staples
- √ TCU (10/22) Breast Cancer Awareness presented by WVU Medicine
- √Kansas (11/5) Mountaineer Week presented by Shoney's
- ✓ Oklahoma (11/19) True Blue presented by GoMart
- ✓ Baylor Senior Day presented by Dan Ryan Builders





VEST VIRGINIA TOP OFFENSIVE PERFORMANCES

11201	Timoinini Tol	OTT EMOTTE I EM		
MOUNTAI	NEER TOP RUSHING M	ARKS		
1. 569	Washington & Lee	November 10, 1923		
2. 536	East Carolina	September 28, 2002		
3. 517	Connecticut	November 24, 2007		
4. 478	East Carolina	September 4, 2004		
5. 457	Syracuse	October 14, 2006		
6. 458	Oklahoma	November 17, 2012		
7. 451	Pitt	November 24, 2005		
8. 446	Syracuse	October 30, 1993		
446	Rutgers	November 3, 2001		
10. 437	Pitt	November 16, 2006		
11. 427	Cincinnati	October 17, 1987		
12. 426	Kansas	November 21, 2015		
13 397	East Carolina	September 22, 2007		
14. 394	Eastern Washington	September 9, 2006		
15. 382	Georgia	January 2, 2006		
16. 379	Washington & Lee	November 10, 1923		
379	East Carolina	November 7, 1992		
18. 378	Pitt	September 29, 1990		
19. 376	West Virginia Wesleya	n October 1, 1938		
376	Louisville	November 22, 2008		
MOUNTAINEED TOD DAGGING MADICO				

MOUNTAINEER TOP PASSING MARKS

IVI	JUNI MII	TLLK IUI I AUUINU MAK	Nυ
1.	656	Baylor	September 29, 2012
2.	532	Arizona State	January 2, 2016
3.	511	Maryland	September 13, 2014
4.	469	UConn	October 8, 2011
5.	463	LSU	September 24, 2011
6.	452	Missouri	December 26, 1998
7.	448	James Madison	September 15, 2012
8.	431	Norfolk State	September 10, 2011
9.	416	Pitt	September 28, 1968
10.	410	Louisville	November 5, 2011

12. 409 13. 407	Pitt Kansas	November 27, 1998 December 1, 2012
407	Clemson	January 4, 2012
15. 401	Oklahoma State	November 10, 2012
16. 396	Pitt	October 15, 1994
17390	Purdue	September 2, 1995
18. 388	Maryland	September 17, 2011
19. 380	Miami	October 24, 1998
20. 376	Oklahoma	September 20, 2014
21. 372	Cincinnati	November 12, 2011
22. 371	Rutgers	November 9, 1996
23. 365	Boston College	October 5, 1996
365	Alabama	August 31, 2014

MOUNTAINEER TOP TOTAL OFFENSE

IVI	JUNI I AII	ILEK IUF TUTAL UFFEND.	
1.	807	Baylor	September 29, 2012
2.	778	Oklahoma	November 17, 2012
3.	694	Maryland	September 13, 2014
4.	676	Arizona State	January 2, 2016
5.	674	Washington & Lee	November 10, 1920
6.	655	Marshall	September 1, 2012
7.	654	Syracuse	October 30, 1993
8.	647	Kansas	December 1, 2012
9.	643	Bowling Green	October 1, 201
10.	641	Pitt	October 2, 1965
	641	Pitt	November 16, 2006
12.	630	Kansas	November 21, 2015
13.	627	Rutgers	November 3, 200
14.	624	Connecticut	November 24, 2007
15.	623	Pitt	November 27, 1999
16.	621	East Carolina	September 4, 2004
	614	Temple	November 13, 1993
18.	606	Towson	September 6, 2014

WEST VIRGINIA BESTS

Rushing Yards	.569 vs. Washington & Lee	1923
Passing Yards	656 vs. Baylor	2012
Total Yards	807 vs. Baylor	2012
Total First Downs	37 vs. Maryland	2015
Low Rushing Yards All	30 vs. Florida	1981
Low Passing Yards All	0 vs. Pitt	1981
Low Total Yards Allowed	d14 vs. Maryland	1919
Fewest First Downs All.	0 vs. Maryland	1919
Longest TD run		1986
Longest Non-TD Run	79 vs. Louisville	2008
Longest TD Reception	96 vs. Penn State	1973
Longest Non-TD Recep	tion84 vs. Miami	2003
Points (Game)	92 vs. Marshall	1916
	89 vs. Geneva	

WEST VIRGINIA BESTS - 2010 DECADE

Rushing Yards	458 vs. Oklahoma '12
Passing Yards	
Total Yards	807 vs. Baylor '12
Total First Downs	37 vs Maryland '15
First Downs Rushing	19 vs. Cincinnati '10
First Downs Passing	
Low Rushing Yards All	10 vs. Maryland '10
Low Passing Yards All	29 vs. Ga. Southern '14
Low Total Yards Allowed	122 vs. Towson '14
Fewest First Downs All	7 vs. Towson '14
Fewest 1st Downs Rushing All.	0 vs, Kansas St. '14
Fewest 1st Downs Passing All	2 vs. KU'13,GSU '15
Longest TD run	80 vs. Rutgers '11
Longest Non-TD Run	70 vs. Marshall '12
Longest TD Reception	87 vs. Baylor '12
Longest Non-TD Reception	75 vs. Okla. St. '12
Points (Game)70 vs	s. Clemson '11, Baylor '12
Points (Half)49 vs	s. Clemson '11 (First Half)
Points (Qtr)35	
Victory Margin	54 vs. Towson '14
-	

WEST VIRGINIA BESTS - HOLGORSEN ERA

WEOT VINOIMIA DEGTO TIGEGORGEN ENA
Rushing Yards458 vs. Oklahoma '12
Passing Yards656 vs. Baylor '12
Total Yards807 vs. Baylor '12
Total First Downs
First Downs Rushing 18 vs. Kansas '15
First Downs Passing
Low Rushing Allowed1 vs. Kansas State '14
Low Passing Yards Allowed 29 vs. Ga. Southern '15
Low Total Yards Allowed122 vs. Towson '14
Fewest 1st Downs Allowed7 vs. Towson '14
Fewest 1st Downs Rushing All 0 vs. Kansas St. '14
Fewest 1st Downs Passing All2 vs.KU'13,GSU'15
Longest TD run
Longest Non-TD Run
Longest TD Reception87 vs. Baylor '12
Longest Non-TD Reception 75 vs. Okla. St. '12
Points (Game)70 vs. Clemson '11, Baylor '12
Points (Half)49 (First Half) vs. Clemson '11
Points (Qtr)35 (Second) vs. Clemson '11
Victory Margin54 vs. Towson '14

CHARTING WVU PLAYERS OF THE WEEK

Game	O-Champ	D-Champ	ST-Champ	O-Scout	D-Scout	Big 12
Missouri	D. Shorts	J. Arndt	M. Molina	A. Marenco	C. Behrndt	
Youngstown State						
vs. BYU						
Kansas State						
at Texas Tech						
TCU						
at Oklahoma State						
Kansas						
at Texas						
Oklahoma						
at Iowa State						
Baylor						

2016 BIG 12 STANDINGS

	Big 12	Pct.	Overall	Pct.
Baylor	0-0	1.000	1-0	1.000
Kansas	0-0	.000	1-0	1.000
Oklahoma State	0-0	.000	1-0	1.000
TCU	0-0	.000	1-0	1.000
Texas	0-0	.000	1-0	1.000
Texas Tech	0-0	.000	1-0	1.000
West Virginia	0-0	.000	1-0	1.000
Iowa State	0-0	.000	0-1	.000
Kansas State	0-0	.000	0-1	.000
Oklahoma	0-0	.000	0-1	.000











SPECIAL TEAMS/DEFENSIVE TOUCHDOWNS SINCE 2000

2015

Terrell Chestnut 32 interception return at Kansas Jared Barber 42 fumble return vs. Texas Shelton Gibson 100 kickoff return at Baylor

2014

KJ Dillon 35 interception return vs. Texas A&M Terrell Chestnut 35 fumble recovery vs. TCU Dravon Henry 52 interception return at Oklahoma State

Mario Alford 94 kickoff return vs. Kansas Mario Alford 100 kickoff return vs. Alabama

2013

Karl Joseph 38 fumble return vs. Iowa State Karl Joseph 0 fumble return at Baylor Darwin Cook 32 interception return at Baylor Ishmael Banks 58 interception return vs. Oklahoma State

2012

Tavon Austin 76 punt return vs. TCU Tavon Austin 100 kickoff return vs. Kansas State Doug Rigg 51 fumble return vs. Maryland Isaiah Bruce 43 fumble return vs. Marshall

2011

Darwin Cook 99 fumble return vs. Clemson Pat Miller 52 interception return at USF Tavon Austin 90 kickoff return at USF Julian Miller 0 fumble recovery at Cincinnati Terence Garvin 37 interception return at Maryland Tavon Austin 100 kickoff return vs. Marshall

วกกด

Sidney Glover 24 interception return at Rutgers Tavon Austin 98 kickoff return vs. UConn

2008

Mortty Ivy 29 interception return vs. Villanova

2007

Reed Williams 0 fumble recovery vs. UConn Eric Wicks 44 fumble return vs. Louisville Keilen Dykes 19 interception return vs. Syracuse

2006

Vaughn Rivers 50 punt return vs. Mississippi State Darius Reynaud 96 kickoff return vs. Maryland

2005

Jamille Addae 40 interception return vs. Pitt Thandi Smith 1 punt return vs. Rutgers Antonio Lewis 77 punt return vs. East Carolina Eric Wicks 31 interception return vs. Syracuse

2004

Mike Lorello 21 interception return vs. Connecticut Eric Wicks 34 interception return vs. Virginia Tech Adam Lehnortt 21 fumble return vs. James Madison

Adam Jones 76 punt return vs. East Carolina

2003

Lance Frazier 64 punt return vs. Temple Adam Jones 47 fumble return vs. Temple Adam Jones 49 interception return vs. Boston College

Adam Jones 87 kickoff return vs. BC Joe Hunter 0 punt return vs. UCF

2002

Arthur Harrison 0 fumble recovery vs. East Carolina

Angel Estrada 43 interception return vs. Rutgers

2001

Shawn Terry 100 kickoff return vs. Maryland Shawn Hackett 10 fumble return vs. Rutgers Shawn Hackett 50 interception return vs. Rutgers

2000

Grant Wiley 22 interception return vs. Boston College

Shawn Hackett 41 interception return vs. Boston College

Grant Wiley 15 interception return vs. Idaho Ben Meighan 36 fumble return vs. VT Shawn Terry 100 kickoff return vs. Syracuse Bryant 49 interception return vs. Rutgers Jason Davis 0 fumble return vs. East Carolina Shawn Terry 89 kickoff return vs. Pitt Lance Frazier 32 interception return vs. Pitt Shawn Terry 99 kickoff return vs. Ole Miss

NFL MOUNTAINEERS

✓ There are 23 former Mountaineers on NFL rosters in 2016, playing for 18 different teams.



Shaq Riddick
Marquis Lucas
Daryl Worley
Nick Kwiatkoski
Kevin White
Will Clarke
Adam Jones
Don Barclay
KJ Dillon
Pat McAfee
Tavon Austin
Will Johnson
J.T. Thomas
Geno Smith
Bruce Irvin
Karl Joseph
Wendell Smallwood
Terrell Chestnut
Mark Glowinski
Charles Sims
Keith Tandy
Quinton Spain
Terence Garvin

Arizona Cardinals
Buffalo Bills
Carolina Panthers
Chicago Bears
Chicago Bears
Cincinnati Bengals
Cincinnati Bengals
Cincinnati Bengals
Green Bay Packers
Houston Texans
Indianapolis Colts
Los Angeles Rams
New York Giants
New York Giants
New York Giants
New York Jets
Oakland Raiders
Oakland Raiders
Oakland Raiders
Philadelphia Eagles
San Diego Chargers
Seattle Seahawks
Tampa Bay Buccaneers
Tampa Bay Buccaneers
Tennessee Titans
Washington Redskins



MOUNTAINEER 250-YARD PASSING GAMES



SkylerHOWARD

Skyleinov	VAND
A/C/Yds	Name
45/51/656	Geno Smith
28/51/532	Skyler Howard
37/49/511	Clint Trickett
38/65/463	Geno Smith
27/45/450	Geno Smith
34/50/429	Marc Bulger
27/37/416	Mike Sherwood
34/39/411	Geno Smith
31/44/410	Geno Smith
26/37/409	Marc Bulger
23/24/407	Geno Smith
32/43/407	Geno Smith
16/39/396	Chad Johnston
22/35/390	Chad Johnston
36/49/388	Geno Smith
32/43/380	Marc Bulger
25/41/376	Clint Trickett
29/43/372	Geno Smith
20/34/371	Geno Smith
29/45/365	Clint Trickett
36/54/364	Geno Smith
34/48/360	Oliver Luck
16/25/359	Skyler Howard
25/41/359	Ford Childress
21/37/356	Clint Trickett
24/36/354	Marc Bulger
18/31/354	Chad Johnston
23/28/352	Geno Smith
25/40/353	Marc Bulger

Clint Trickett

35/40/348

Opponent	Date
Baylor	9/29/2012
Arizona State	1/2/2016
Maryland	9/13/2014
LSU	9/24/2011
Connecticut	10/8/2011
Missouri	12/26/98
Pitt	9/28/68
James Madison	9/15/2012
Louisville	11/5/2011
Pitt	11/27/98
Kansas	12/1/2012
Clemson	1/4/2012
Pitt	10/15/94
Purdue	9/2/95
Maryland	9/17/2011
Miami	10/24/98
Oklahoma	9/20/2014
Cincinnati	11/12/2011
Norfolk State Alabama	9/10/2011 8/30/2014
Oklahoma State	11/10/2012
Syracuse	11/21/81
Georgia Southern	9/5/2015
Georgia State	9/14/2013
lowa State	11/30/2012
Navy	10/3/98
Boston College	10/5/96
Rutgers	12/4/2010
Georgia Tech	12/29/97
Towson	9/6/2014
	3.3/2011

A/C/Yds Name 26/43/348 Marc Bulger 20/45/346 Skyler Howard 32/48/346 Marc Bulger 21/37/341 Bernie Galiffa 30/43/338 Geno Smith Geno Smith 24/41/338 24/31/334 Jarrett Brown 16/21/334 Chad Johnston 32/26/332 Pat White 30/20/331 Marc Bulger 32/36/323 Geno Smith 23/35/322 Clint Trickett 17/37/321 Jeff Hostetler 20/35/320 Geno Smith 18/28/320 Allen McCune 15/21/318 **Brad Lewis** 32/45/316 Geno Smith 20/25/314 Oliver Luck 18/37/314 Bernie Galiffa 20/28/312 Marc Bulger 24/50/309 Clint Trickett 21/34/309 Dan Kendra Darren Studstill 23/41/308 20/33/306 Mike Sherwood 20/35/302 Clint Trickett 28/44/301 Clint Trickett 13/19/298 Bernie Galiffa 15/21/297 Major Harris Allen McCune 15/18/296 21/33/294 Skyler Howard 20/25/293 Marc Bulger 28/45/293 Dan Kendra Chad Johnston 17/25/291 12/20/290 **Brad Lewis** 27/34/286 **Brad Lewis** 21/40/285 Skyler Howard 19/37/285 Jeff Hostetler 19/42/281 Skyler Howard 17/31/281 Bernie Galiffa 16/30/280 Kevin White 31/52/279 **Brad Lewis** 17/28/279 Jeff Hostetler 30/56/278 Geno Smith 17/28/274 Darren Studstill 18/29/273 Jeff Hostetler 14/25/271 Rasheed Marshall 15/19/270 Jake Kelchner 12/20/269 Oliver Luck 25/35/268 Geno Smith 19/29/268 Geno Smith 25/41/267 Clint Trickett 11/18/267 Bernie Galiffa 29/16/266 Marc Bulger 17/27/265 Oliver Luck 21/26/263 Skyler Howard 32/54/260 Geno Smith 16/32/259 Paul Millard 13/28/257 Scott McBrien 15/31/257 Marc Bulger 14/20/257 Marc Bulger Oliver Luck 21/32/257 17/35/256 Dan Kendra 27/43/254 Clint Trickett 19/30/254 Richard Longfellow 23/35/253 **Skyler Howard** 21/36/253 Marc Bulger Scott McBrien 13/31/252 12/23/250 Major Harris

Opponent Date Pitt 11/28/97 Texas A&M 12/29/2014 Miami 10/30/99 Penn State 10/28/72 Maryland 9/22/2012 Syracuse 10/21/2011 East Carolina 9/12/2009 Rutgers 11/4/95 North Carolina 12/27/2008 11/27/99 Pitt Marshall 9/1/2012 Baylor 10/18/2014 Oklahoma 9/11/82 Oklahoma 11/17/2012 Pitt 10/2/65 Mississippi 12/28/2000 Marshall 9/10/2010 Temple 11/8/80 Pitt 11/4/72 **Boston College** 11/21/98 Oklahoma State 9/28/2013 Villanova 10/29/77 Miami, Fla 10/31/92 East Carolina 11/7/70 Kansas 10/4/2014 Texas Tech 10/11/2014 Virginia 9/23/72 **Boston College** 10/22/88 William & Mary 9/25/65 Maryland 9/26/2015 9/19/98 Maryland Syracuse 11/25/75 Missouri 10/1/94 East Carolina 11/18/2000 Kent State 9/22/2001 Iowa State 11/29/2014 Marvland 9/18/82 Kansas State 12/5/2015 Syracuse 11/20/71 TCU 12/31/84 Maryland 9/29/2001 Rutgers 11/12/83 Texas Tech 10/13/2012 Temple 11/13/93 Penn State 10/22/83 11/22/2003 Syracuse Maryland 9/13/93 Colorado State 9/13/80 10/6/2012 Texas Maryland 9/18/2010 **TCU** 11/2/2013 Svracuse 11/18/72 Temple 10/23/99 Virginia Tech 10/17/81 Liberty 9/12/2015 TCU 11/3/2012 Texas 11/9/2013 Pitt 11/24/2000 Syracuse 11/7/98 Temple 10/10/98 East Carolina 10/31/81 **Boston College** 10/16/76 10/19/2013 Texas Tech Boston U. 10/11/58 Missouri 9/3/2016 Tulsa 9/26/98 Notre Dame 10/21/2000 Pitt 9/30/89



19/37/250



10/23/82

Jeff Hostetler

Penn State



MOUNTAINEER 100-YARD RECEIVERS

MOONTAINLEN 2	.00 MAD RESERVER				
Name	Yards/Catches	Team/Year	Name	Yards/Catches	Team/Year
Stedman Bailey Stedman Bailey	303/13 225/14	Baylor/2012 Oklahoma State/2012	Tavon Austin Chris Henry	123/12 123/5	Clemson/2012 UCF/2003
Kevin White	215/13	Maryland/2014	Zach Abraham	122/3	Temple/1994
Mario Alford	215/8	Iowa State/2013	Tavon Austin	122/11	Maryland/2011
Tavon Austin Chris Henry	215/14 209/6	Baylor/2012 Syracuse/2003	Jovon Durante Stedman Bailey	121/3 121/8	Georgia Southern/2015 Syracuse/2012
Pat Greene	205/12	Pitt/1997	Tavon Austin	121/6	Rutgers/2010
Stedman Bailey	205/13	Oklahoma/2012	Ross Herron	121/7	Western Reserve/1950
Rahsaan Vanterpool	205/9 191/8	Pitt/1994	Chris Henry Shelton Gibson	119/4 118/6	Rutgers/2004 Maryland/2015
David Saunders Calvin Phillips	191/6	Boston College/1996 Cal-Fullerton/1988	Stedman Bailey	118/8	Louisville/2011
Oscar Patrick	190/10	Penn State/1968	Chris Henry	118/8	Boston College/2004
Shawn Foreman	189/11	Missouri/1998	Bob Dunlevy	118/4	Syracuse/1965
Tavon Austin Zach Abraham	187/11 180/6	LSU/2011 Pitt/1994	Travis Garvin Phil Braxton	117/3 117/3	Virginia Tech/2003 Pitt/2000
Tavon Austin	179/13	Maryland/2012	Ka'Raun White	116/4	Arizona State/2016
Antonio Brown	179/6	East Carolina/2000	Antonio Brown	116/8	Kent State/2001
Stedman Bailey David Saunders	178/7 178/11	Connecticut/2011 Rutgers/1996	Stedman Bailey Jock Sanders	115/8 115/12	LSU/2011 Auburn/2009
Chris Henry	176/4	Rutgers/2003	Shawn Foreman	115/5	Pitt/1998
Kevin White	173/10	Oklahoma/2014	Rahsaan Vanterpool	115/10	Ball State/1994
Stedman Bailey Mike Baker	173/13 172/8	James Madison/2012 Rutgers/1993	Steve Lewis Danny Buggs	115/5 115/5	California/1978 Pitt/1972
Shawn Foreman	164/6	Rutgers/1996	Tom Yeater	115/3	Oregon State/1962
Stedman Bailey	159/11	Kansas/2012	J.D. Woods	114/13	Baylor/2012
Antonio Brown	156/6	Ole Miss/2000	Calvin Phillips	114/4	Penn State/1988
Shawn Foreman Khori Ivy	158/9 155/7	Miami/1998 Temple/2000	Tavon Austin Stedman Bailey	113/11 113/8	James Madison/2012 Maryland/2011
Shawn Foreman	153/10	Boston College/1997	Khori Ivy	113/6	Pitt/1998
Rahsaan Vanterpool	152/9	Boston College/1996	David Saunders	113/7	Syracuse/1996
Willie Drewrey Gary Mullen	152/6 152/7	TCU/1984 Virginia/1984	John Talley Oscar Patrick	113/4 113/7	Syracuse/1987 Virginia Tech/1968
Danny Buggs	152/7	Illinois/1973	Oscar Patrick	113/7	Penn State/1967
Lovett Purnell	149/8	Purdue/1995	Stedman Bailey	112/4	Bowling Green/2011
David Saunders	149/8	Rutgers/1995	Steve Lewis	112/7	Colorado State/1978
Shelton Gibson Rich Hollins	148/6 148/6	Iowa State/2015 Virginia Tech/1981	Rahsaan Vanterpool Ed Hill	111/3 111/4	Louisiana Tech/1994 Temple/1993
Rich Hollins	148/8	Maryland/1981	Danny Buggs	111/4	Boston College/1973
Reggie Rembert	145/5	Pitt/1989	Oscar Patrick	111/7	Villanova/1968
Kevin White Shelton Gibson	143/9 143/4	Alabama/2014 Arizona State/2016	Tavon Austin Darius Reynaud	111/4 110/5	Kansas/2012 East Carolina/2006
Khori Ivy	142/9	Miami/1999	David Saunders	110/5	Syracuse/1998
Cedric Thomas	142/7	Temple/1980	Shawn Foreman	110/12	Georgia Tech/1997
Darrell Miller	141/8	Virginia/1981	Rahsaan Vanterpool	110/8	Purdue/1996
Danny Buggs Jerry Porter	140/6 139/3	William & Mary/1972 Pitt/1999	Scott MacDonald Jordan Thompson	110/5 109/6	N.C. State/1975 Texas Tech/2014
Bob Dunlevy	139/5	William & Mary/1965	Devon Brown	109/4	Norfolk State/2011
Milt Clegg	139/8	Syracuse/1964	Jay Kearney	109/5	Penn State/1992
Jim Braxton Terry Fairbanks	138/5 138/4	East Carolina/1970 Boston U./1958	Rich Hollins Oscar Patrick	109/4 109/5	Maryland/1983 Richmond/1968
Mario Alford	136/7	Oklahoma State/2014	Oscar Patrick	109/5	Villanova/1967
Rahsaan Vanterpool	135/6	Temple/1995	Phil Braxton	108/2	Pitt/2002
James Jett Darius Reynaud	135/5 134/9	Cincinnati/1990 Marshall/2007	Phil Braxton Antonio Brown	108/4 108/10	Virginia/2002 Maryland/2001
Lovett Purnell	134/3	Rutgers/1995	Zach Abraham	108/10	South Carolina/1994
Reggie Rembert	134/5	Ball State/1989	Tavon Austin	106/7	Maryland/2010
Kevin White	132/16	Texas/2014	Miquelle Henderson	106/5	Wisconsin/2002
Kevin White Kevin White	132/8 132/6	Baylor/2014 Kansas/2014	Jay Kearney Jay Kearney	106/4 106/5	Rutgers/1993 Boston College/1993
Chris Henry	132/5	Boston College/2003	Harvey Smith	106/4	Syracuse/1985
Marshall Mills	132/7	Virginia/1972	Charles Becca	106/3	Temple/1948
Daikiel Shorts Mario Alford	131/8 131/11	Missouri/2016 Maryland/2014	Miquelle Henderson Anthony Becht	105/8 105/5	Cincinnati/2002 Boston College/1999
Ivan McCartney	131/6	Connecticut/2011	David Saunders	105/8	East Carolina/1996
Shelton Gibson	130/3	Georgia Southern/2015	Randy Swinson	105/7	Penn State/1977
Kevin White	130/7	Baylor/2013	Stedman Bailey	104/9	Marshall/2012
Stedman Bailey Steve Slaton	130/7 130/6	Syracuse/2011 Pitt/2006	Stedman Bailey Jay Kearney	104/6 104/3	Cincinnati/2011 Maryland/1993
David Saunders	130/9	North Carolina/1996	Reggie Rembert	104/5	Syracuse/1989
David Saunders	130/6	Purdue/1995	John Talley	104/7	Syracuse/1986
Ed Hill Cedric Thomas	130/9 130/7	Miami/1992 Villanova/1977	Danny Buggs Tavon Austin	103/8 102/10	Temple/1974 Texas/2012
Kevin White	129/7	Texas A&M/2014	James Jett	102/10	Maryland/1990
Greg Dykes	128/5	South Carolina/1989	Tavon Austin	102/10	Pitt/2011
Jordan Thompson	127/5	Kansas State/2015	Mario Alford	101/7	Oklahoma/2014
Tavon Austin Shawn Foreman	126/9 126/7	Cincinnati/2011 East Carolina/1997	Kevin White Ivan McCartney	101/10 101/8	Towson/2014 Maryland/2011
Mike Baker	126/8	Maryland/1993	David Saunders	101/8	Temple/1998
Danny Buggs	126/7	Penn State/1972	James Jett	101/3	Louisiana Tech/1992
Bill Marker	126/5	Penn State/1953	Tavon Austin	101/11	TCU/2012
Jay Kearney Cedric Thomas	125/3 125/3	Missouri/1993 Colorado State/1980	Rich Hollins Steve Lewis	101/3 101/5	Oklahoma/1982 Boston College/1976
Nate Stephens	125/5	William & Mary/1971	Richard Rader	101/3	Pitt/1965
Jerry Porter	124/4	Georgia Tech/1997	Darrell Miller	100/5	Florida State/1982
Kevin White	123/13	Texas Tech/2014	Brad Starks	100/4	UNLV/2010



WEST VIRGINIA DEPTH CHART

CAREER GAMES PLAYED/STARTS

CAREER DAMES I LA	I EU/	JIARI	J		
	GP/GS	2016	2015	2014	2013
*Christian Brown, r-Jr., DL	41/15	1/1	13/13	12/1	4/0
Jarrod Harper, r-Jr. S	39/10	1/1	13/9	13/0	12/0
Daikiel Shorts, Jr., WR	39/24	1/1	13/10	13/4	12/9
Josh Lambert, r-Jr., K	37/0	1/0	12/0	13/0	11/0
Tyler Orlosky, r-Jr., OL	38/30	1/1	13/13	13/13	11/3
Justin Arndt, r-Jr., LB	36/1	1/1	13/0	13/0	9/0
Noble Nwachukwu, r-Jr., DL	36/27	1/1	13/13	13/13	9/0
Adam Pankey, r-Jr., OL	33/25	0/0	12/12	13/13	8/0
Jeremy Tyler, Jr., S	34/2	1/1	12/0	13/0	8/1
Sean Walters, r-Jr., LB	31/1	1/1	12/0	6/0	12/0
*Nana Kyeremeh, r-Jr., CB	31/1	1/0	13/0	4/0	0/0
Devonte Mathis, r-Jr., WR	27/2	1/0	10/2	8/0	8/0
Al-Rasheed Benton, r-So., LB	27/2	1/1	13/1	13/0	
Dravon Askew-Henry, So., S	26/26	0/0	13/13	13/13	
Rushel Shell, r-Jr., RB	26/12	1/1	13/3	12/8	
Elijah Wellman, r-So., RB/FB	26/5	1/0	13/5	12/0	
Shelton Gibson, r-So., WR	26/14	1/1	13/13	12/0	
Darrien Howard, Sr., DL	26/1	1/1	13/0	8/0	4/0
Marvin Gross, r-So., LB	25/0	1/0	13/0	0/0	11/0
Xavier Preston, So., LB	22/0	0/0	13/0	9/0	
Tony Matteo, r-Jr., OL	18/3	1/1	12/1	5/1	
Skyler Howard, Jr., QB	18/16	1/1	13/13	4/2	
Jon Lewis, r-So., DL	15/0	1/0	6/0	8/0	
Grant Lingafelter, r-So., OL	15/0	1/0	9/0	5/0	
Marcell Lazard, r-So., OL	15/7	1/1	12/6	2/0	
Kyle Bosch, r-So., OL	14/14	1/1	13/13		
Jovon Durante, Fr., WR	13/9	1/0	12/9		
Gary Jennings, Fr., WR	14/0	1/0	13/0		
Khairi Shariff, r-Jr., CB	14/0	1/0	13/0		
William Crest, Jr., r-Fr., QB	13/0	1/0	11/0	1/0	
Rasul Douglas, Jr., CB	12/0	1/0	11/0		
Hodari Christian, r-So., LB	10/0	1/0	7/0	2/0	
Ka'Raun White, r-So., WR	10/3	1/1	9/2		
Yodny Cajuste, r-Fr., OL	8/7	1/1	7/6		
Mike Molina, r-So., K	6/0	1/0	3/0	2/0	
Shane Commodore, r-So., S	6/0	1/0	5/0		
Jaleel Fields, r-Fr., DL	4/0	0/0	4/0		
Nick Meadows, r-So., LS	4/0	1/0	2/0	1/0	
Sylvester Townes, r-Jr., OL	4/0	1/0	3/0		
Ricky Rogers, r-Fr., WR	1/0	0/0	1/0		
Jordan Adams, r-Fr., CB	1/0	1/0			
Toyous Avery, r-So., S	1/0	1/0			
Elijah Battle, Jr., CB	1/0	1/0			
Chris Chugunov, r-Fr., QB	1/0	1/0			
Antonio Crawford, r-Sr., CB	1/1	1/1			
Justin Crawford, Jr., RB	1/1	1/1			
Mike Daniels, Jr., CB	1/0	1/0			
Reese Donahue, Fr., DL	1/0	1/0			
Rob Dowdy, r-Fr., TE/OL	1/0	1/0			
Michael Ferns, r-So., TE/FB	1/0	1/0			
Maurice Fleming, r-Sr., CB	1/1	1/1			
Adam Hensley, Fr., LB	1/0	1/0			
Billy Kinney, r-So., P	1/0	1/0			
David Long, r-Fr., LB	1/0	1/0			
Colton McKivitz, r-Fr., OL	1/0	1/0			
Kennedy McKoy, Fr., RB	1/0	1/0			
Zach Sandwisch, Fr., LB	1/0	1/0			
Alec Shriner, r-Fr., DL	1/0	1/0			
Adam Shuler, r-Fr., DL	1/0	1/0			
Kyzir White, Jr., S	1/1	1/1			
Stone Wolfley, r-Fr., TE/FB	1/0	1/0			

^{* -} includes 2012 totals for Nana Kyeremeh (13/1)

OFFENSE								
Position	No.	Name	Ht.	Wt.	CI.	GP	GS	Hometown
WR (X)	1	Shelton Gibson	5-11	195	r-Jr.	26	14	Cleveland, Ohio
LT	12 53	Gary Jennings Colton McKivitz	6-1 6-7	207 295	So. r-Fr.	14 1	0	Stafford, Va. Jacobsburg, Ohio
	74	Sylvester Townes	6-6	310	r-Sr.	4	0	Memphis, Tenn.
LG	70	Tony Matteo	6-4	294	r-Sr.	18	3	Clinton, Ohio
•	57	Adam Pankey	6-5	316	r-Sr.	33	25	Hamilton, Ohio
С	65 79	Tyler Orlosky Matt Jones	6-4 6-3	296 316	r-Sr. r-Fr.	38 0	30 0	Cleveland, Ohio Hubbard, Ohio
RG	*62	Kyle Bosch	6-5	310	r-Jr.	20	17	St. Charles, III.
	56	Grant Lingafelter	6-6	306	r-Jr.	15	0	Chagrin Falls, Ohio
RT	77	Marcell Lazard	6-5	306	r-Jr.	15	7	Bloomfield, N.J.
ID 00	73	Josh Sills	6-5	316	Fr.	0	0	Sarahsville, Ohio
IR (Y)	6 5	Daikiel Shorts Jr. Jovon Durante	6-1 6-0	204 165	Sr. So.	39 13	24 9	Clayton, N.J Miami. Fla.
WR (Z)	2	Ka'Raun White	6-1	198	r-Jr.	10	3	Macungie, Pa.
. ,	82	Devonte Mathis	6-1	220	r-Sr.	27	2	Miami, Fla.
QB	3	Skyler Howard	6-0	207	Sr.	18	16	Fort Worth, Texas
	11	Chris Chugunov William Crest Jr.	6-1	203 210	r-Fr. r-So.	1 13	0	Skillman, N.J.
TE	16 89	Rob Dowdy	6-2 6-4	290	r-Fr.	1	0	Baltimore, Md. Westerville, Ohio
	87	Stone Wolfley	6-4	247	r-Fr.	1	0	Morgantown, W.Va.
FB	28	Elijah Wellman	6-1	235	r-Jr.	26	5	Huntington, W.Va.
	47	Michael Ferns	6-2	245	r-So.	1	0	St. Clairsville, Ohio
RB	7 25	Rushel Shell III Justin Crawford	5-10 6-1	220 190	r-Sr. Jr.	26 1	12 1	Hopewell, Pa. Columbus, Ga.
	4	Kennedy McKoy	6-0	201	Fr.	1	0	Lexington, N.C.
B								3 ,
DEFENSE								
Position DE	No. 97	Name Noble Nwachukwu	Ht. 6-2	Wt. 275	CI. r-Sr.	GP 36	GS 27	Hometown Wylie, Texas
DE	88	Adam Shuler II	6-4	270	r-Fr.	1	0	Longwood, Fla.
NT	49	Darrien Howard	6-1	297	Sr.	26	1	Dayton, Ohio
	67	Alec Shriner	6-4	286	r-Fr.	1	0	Oviedo, Fla.
DE	95	Christian Brown	6-2	298	r-Sr.	41	15	Fort Myers, Fla.
SAM	92 30	Jon Lewis Justin Arndt	6-3 5-11	265 215	r-Jr. r-Sr.	15 36	0 1	Morgantown, W.Va. Martinsburg, W.Va.
SAW	5	Xavier Preston	6-2	240	Jr.	22	0	Stuart, Fla.
MIKE	3	Al-Rasheed Benton	6-1	235	r-Jr.	27	2	Newark, N.J.
	44	Hodari Christian	6-0	225	r-Jr.	10	0	McKeesport, Pa.
WILL	27	Sean Walters	6-2	228	r-Sr.	31	1	Hollywood, Fla.
FCB	11 1	David Long Antonio Crawford	5-11 5-10	225 185	r-Fr. r-Sr.	1 1	0 1	Cincinnati, Ohio Miami, Fla.
. 02	14	Nana Kyeremeh	5-11	192	r-Sr.	31	i	Worthington, Ohio
FS	2	Jeremy Tyler	5-11	210	Sr.	34	2	Lithonia, Ga.
OBUB	16	Toyous Avery	5-10	200	r-So.	1	0	Covington, Ga.
SPUR	8 18	Kyzir White Marvin Gross Jr.	6-3 6-3	212 208	Jr. r-Jr.	1 25	0	Macungie, Pa. Baltimore, Md.
BS	22	Jarrod Harper	6-0	210	r-Sr.	39	10	Frostburg, Md.
	7	Khairi Sharif	5-8	184	r-Sr.	14	0	Houston, Texas
ВСВ	13	Rasul Douglas	6-2	208	r-Sr.	12	0	East Orange, N.J.
	24	Maurice Fleming	5-11	203	r-Sr.	1	1	Chicago, III.
CDECIAL '	TEALA	0						
SPECIAL Position	I EAM No.) Name	Ht.	Wt.	CI.	GP	GS	Hometown
K	48	Mike Molina	5-8	180	r-Jr.	6	0	Hurricane, W.Va.
	86	Josh Lambert	6-0	203	r-Sr.	37	0	Garland, Texas
P	15	Billy Kinney	6-4	207	r-So.	1	0	Morgantown, W.Va.
	80	Jonn Young	6-0	202	Fr.	0	0	Advance, N.C.
LS	46	Nick Meadows	5-11	238	r-Jr.	4	0	Princeton, W.Va.
Н	43 15	R.C. Brunstetter Billy Kinney	6-3 6-4	230 207	r-So r-So.	0 1	0	Mocksville, N.C. Morgantown, W.Va.
**	80	Jonn Young	6-0	202	Fr.	0	0	Advance, N.C.
ко	48	Mike Molina	5-8	180	r-Jr.	6	Ö	Hurricane, W.Va.
	15	Billy Kinney	6-4	207	r-So.	1	0	Morgantown, W.Va.
PR	12	Gary Jennings	6-2	207	So.	14	0	Stafford, Va.
KR	1 12	Shelton Gibson	5-11 6-2	195 207	r-Jr. So	26 14	0	Cleveland, Ohio Stafford, Va
	1/	COUNTRY VIEW			-50	14	L)	SIGUIOIO VA

^{* -} Bosch's Games Played/Started include Michigan numbers (6/3)

Gary Jennings







Stafford, Va.

^{* -} Includes 2012 totals for Christian Brown (11/0)



RECORD UNDER HOLGORSEN

overall	37-28
playing at home	22-12
playing on the roadplaying at a neutral site	
vs. ranked opponents	
in bowl games	2-2
in overtime	1-4
more than 7 days to preparein August	14-9
in September	15-4
in October	
in November	9-10
in December	
in Januaryoutrushing opponent	2-0 25-7
when rushing for 200 yards	16-4
when rushing for 300 yards	5-1
outrushed by opponent	12-21
outpassing opponent	27-14
when passing for 300 yardswhen passing for 400 yards	20-10 2
when passing for 500 yards	3-0
when passing for 600 yards	1-0
outpassed by opponent	10-14
when allowing 200 yards passing	20-22
when allowing 250 yards passingwhen allowing 300+ yards passing	14-16
more total offense than opponent	31-10
when having 400+ total offense	30-15
when having 500+ total offense	18-5
when having 600+ total offense	9-1
when having 700+ total offense	1-1
when having 800+ total offensesame total offense as opponent	1-0
less total offense than opponent	5-18
when allowing 400+ total offense	15-20
when allowing 500+ total offense	
committing fewer turnovers	16-7
committing fewer turnovers	16-7 12-18
committing fewer turnovers committing more turnovers turnovers are even	16-7 12-18 9-3
committing fewer turnovers committing more turnovers turnovers are even 0-30:00 of time of possession	16-7 12-18 9-3 20-20
committing fewer turnovers	16-7 12-18 9-3 20-20 17-8 32-8
committing fewer turnovers	16-7 12-18 9-3 20-20 17-8 32-8 11-20
committing fewer turnovers committing more turnovers turnovers are even 0-30:00 of time of possession scoring first opponent scores first leading after the 1st quarter	16-7 12-18 9-3 20-20 17-8 32-8 11-20
committing fewer turnovers committing more turnovers turnovers are even 0-30:00 of time of possession scoring first opponent scores first leading after the 1st quarter trailing after the 1st quarter.	16-7 12-18 9-3 20-20 17-8 32-8 11-20 21-8
committing fewer turnovers committing more turnovers turnovers are even 0-30:00 of time of possession scoring first opponent scores first leading after the 1st quarter	16-7 12-18 9-3 20-20 17-8 32-8 11-20 21-8 10-19
committing fewer turnovers committing more turnovers turnovers are even 0-30:00 of time of possession. 30:01-plus of time of possession scoring first opponent scores first leading after the 1st quarter trailing after the 1st quarter. tied after the 1st quarter leading at halftime trailing at halftime	16-712-189-320-2017-832-811-2021-810-196-129-67-19
committing fewer turnovers committing more turnovers turnovers are even 0-30:00 of time of possession. 30:01-plus of time of possession scoring first opponent scores first leading after the 1st quarter trailing after the 1st quarter. tied after the 1st quarter leading at halftime trailing at halftime tied at halftime	16-712-189-320-2017-832-811-2021-810-196-129-67-19
committing fewer turnovers committing more turnovers turnovers are even 0-30:00 of time of possession. 30:01-plus of time of possession scoring first opponent scores first leading after the 1st quarter trailing after the 1st quarter. tied after the 1st quarter leading at halftime trailing at halftime tied at halftime leading after the 3rd quarter.	16-712-189-320-2017-832-811-2021-810-196-129-67-191-3
committing fewer turnovers committing more turnovers turnovers are even 0-30:00 of time of possession 30:01-plus of time of possession scoring first opponent scores first leading after the 1st quarter trailing after the 1st quarter. tied after the 1st quarter leading at halftime trailing at halftime tied at halftime leading after the 3rd quarter trailing after the 3rd quarter	16-712-189-320-2017-832-811-2021-810-196-129-67-191-329-5
committing fewer turnovers committing more turnovers turnovers are even 0-30:00 of time of possession	16-712-189-320-2017-832-811-2021-810-196-129-67-191-329-56-23
committing fewer turnovers committing more turnovers turnovers are even 0-30:00 of time of possession 30:01-plus of time of possession scoring first opponent scores first leading after the 1st quarter trailing after the 1st quarter trailing at halftime trailing at halftime tied at halftime leading after the 3rd quarter trailing after the 3rd quarter trailing after the 3rd quarter scoring 0-10 points scoring 11-20 points	16-712-189-320-2017-832-811-2021-810-196-129-67-1929-529-537-28
committing fewer turnovers committing more turnovers turnovers are even 0-30:00 of time of possession. 30:01-plus of time of possession scoring first opponent scores first leading after the 1st quarter trailing after the 1st quarter tied after the 1st quarter leading at halftime trailing at halftime tied at halftime leading after the 3rd quarter trailing after the 3rd quarter trailing after the 3rd quarter scoring 0-10 points scoring 11-20 points scoring 21-30 points	16-712-189-320-2017-832-811-2010-196-129-67-191-329-537-28
committing fewer turnovers committing more turnovers turnovers are even 0-30:00 of time of possession. 30:01-plus of time of possession scoring first opponent scores first leading after the 1st quarter trailing after the 1st quarter tied after the 1st quarter leading at halftime trailing at halftime trailing after the 3rd quarter trailing after the 3rd quarter trailing after the 3rd quarter scoring 0-10 points scoring 11-20 points scoring 21-30 points scoring 31-40 points	16-712-189-320-2017-832-811-2021-810-196-129-67-191-329-537-2837-2537-2032-10
committing fewer turnovers committing more turnovers turnovers are even 0-30:00 of time of possession. 30:01-plus of time of possession. scoring first opponent scores first leading after the 1st quarter trailing after the 1st quarter tied after the 1st quarter leading at halftime trailing at halftime trailing after the 3rd quarter scoring 0-10 points scoring 11-20 points scoring 21-30 points scoring 31-40 points scoring 41-plus points.	16-712-189-320-2017-832-811-206-129-67-191-329-537-2837-2037-1032-10
committing fewer turnovers committing more turnovers turnovers are even 0-30:00 of time of possession 30:01-plus of time of possession scoring first opponent scores first leading after the 1st quarter trailing after the 1st quarter tied after the 1st quarter leading at halftime trailing at halftime trailing after the 3rd quarter trailing after the 3rd quarter. trailing after the 3rd quarter scoring 0-10 points scoring 21-30 points scoring 31-40 points scoring 41-plus points opponent scores 0-10 points	16-712-189-320-2017-832-811-2021-810-196-129-67-191-329-56-232-037-2837-2537-2032-1018-3
committing fewer turnovers committing more turnovers turnovers are even 0-30:00 of time of possession 30:01-plus of time of possession scoring first opponent scores first leading after the 1st quarter trailing after the 1st quarter tied after the 1st quarter leading at halftime trailing at halftime trailing after the 3rd quarter tried after the 3rd quarter tried after the 3rd quarter scoring 0-10 points scoring 11-20 points scoring 21-30 points scoring 31-40 points scoring 41-plus points opponent scores 0-10 points opponent scores 0-10 points	16-712-189-320-2017-832-811-206-19-67-196-2329-56-232-037-2837-2837-2032-1018-337-2837-2837-20
committing fewer turnovers committing more turnovers turnovers are even 0-30:00 of time of possession 30:01-plus of time of possession scoring first opponent scores first leading after the 1st quarter trailing after the 1st quarter tied after the 1st quarter leading at halftime trailing at halftime trailing after the 3rd quarter trailing after the 3rd quarter trailing after the 3rd quarter scoring 0-10 points scoring 11-20 points scoring 21-30 points scoring 31-40 points scoring 41-plus points opponent scores 0-10 points opponent scores 11-20 points opponent scores 21-30 points opponent scores 21-30 points	16-712-189-320-2017-832-811-206-16-19-67-191-329-537-2837-2031-2837-2837-2837-2837-2837-2837-28
committing fewer turnovers committing more turnovers turnovers are even 0-30:00 of time of possession 30:01-plus of time of possession scoring first opponent scores first leading after the 1st quarter trailing after the 1st quarter tied after the 1st quarter leading at halftime trailing at halftime trailing after the 3rd quarter trailing after the 3rd quarter tied after the 3rd quarter scoring 0-10 points scoring 11-20 points scoring 21-30 points scoring 31-40 points scoring 41-plus points opponent scores 21-30 points opponent scores 21-30 points opponent scores 21-30 points opponent scores 31-40 points opponent scores 31-40 points	16-712-189-320-2017-832-811-206-129-67-196-2329-537-2837-2837-2032-1018-337-2837-2837-2837-2837-2837-2837-28
committing fewer turnovers committing more turnovers turnovers are even 0-30:00 of time of possession. 30:01-plus of time of possession. scoring first opponent scores first leading after the 1st quarter trailing after the 1st quarter. tied after the 1st quarter. leading at halftime trailing at halftime trailing after the 3rd quarter tried after the 3rd quarter tried after the 3rd quarter scoring 0-10 points scoring 11-20 points scoring 21-30 points scoring 31-40 points scoring 41-plus points opponent scores 21-30 points opponent scores 21-30 points opponent scores 31-40 points opponent scores 41-plus points individual 100-yard rusher	16-712-189-320-2017-832-811-206-129-67-196-2329-537-2837-2537-2031-2018-328-2818-279-26
committing fewer turnovers committing more turnovers turnovers are even 0-30:00 of time of possession 30:01-plus of time of possession scoring first opponent scores first leading after the 1st quarter trailing after the 1st quarter tied after the 1st quarter leading at halftime trailing at halftime trailing at halftime tied at halftime leading after the 3rd quarter trailing after the 3rd quarter trailing after the 3rd quarter trailing after the 3rd quarter scoring 0-10 points scoring 11-20 points scoring 21-30 points scoring 31-40 points opponent scores 0-10 points opponent scores 21-30 points opponent scores 21-30 points opponent scores 41-plus points opponent 100-yard rusher	16-712-189-320-2017-832-811-2021-810-196-129-67-1929-56-232-037-2837-2537-2032-1018-337-2828-2818-2718-331318-7
committing fewer turnovers committing more turnovers turnovers are even 0-30:00 of time of possession. 30:01-plus of time of possession. scoring first opponent scores first leading after the 1st quarter trailing after the 1st quarter. tied after the 1st quarter. leading at halftime trailing at halftime trailing after the 3rd quarter tried after the 3rd quarter tried after the 3rd quarter scoring 0-10 points scoring 11-20 points scoring 21-30 points scoring 31-40 points scoring 41-plus points opponent scores 21-30 points opponent scores 21-30 points opponent scores 31-40 points opponent scores 41-plus points individual 100-yard rusher	16-712-189-320-2017-832-811-2021-810-196-129-67-191-329-56-232-037-2837-2537-2032-1018-337-2838-2837-2838-3137-3838-3138-3138-3712-12
committing fewer turnovers committing more turnovers turnovers are even 0-30:00 of time of possession	16-712-189-320-2017-832-811-206-16-19-67-191-329-56-232-037-2837-2837-2032-1018-337-2818-279-2618-2718-318-718-719-2618-719-26
committing fewer turnovers committing more turnovers turnovers are even 0-30:00 of time of possession	16-712-189-320-2017-832-811-2021-810-196-129-67-191-329-56-232-037-2837-2837-2031-318-337-2818-318-318-718-718-718-719-263-1318-710-224-1310-2
committing fewer turnovers committing more turnovers turnovers are even 0-30:00 of time of possession	16-712-189-320-2017-832-810-196-129-67-191-32-037-2837-2837-2031-337-2837-2031-318-712-1210-224-1310-221-16
committing fewer turnovers committing more turnovers turnovers are even 0-30:00 of time of possession	16-712-189-320-2017-832-811-206-129-67-196-2037-2837-2537-2032-1018-337-2837-2837-2837-2931318-712-1210-22-1612-1612-16

WEST VIRGINIA HEAD COACH DANA HOLGORSEN - SIXTH YEAR



COACHING HIGHLIGHTS

West Virginia

- ✓ Has had 14 players earn All-America honors
- ✓ Has had four NFL Top-15 draft picks during the past five years, only coach nationally to accomplish that feat
- ✓ Has had nine NFL draft picks in first three rounds in the past five years, most in Big 12
- ✓ Has had 17 players drafted in five years at WVU, third-most in the Big 12
 ✓ Has had four wide receivers drafted since 2013, tied nationally for most during that time
- ✓ Since becoming offensive coordinator at Texas Tech in 2005, his offenses have averaged an outstanding 37.4 points per game over that 11-year period
- ✓ His passing offenses and total offensive output have ranked in the Top 10 nationally all but three years during the 11 year span since he became offensive coordinator at Texas Tech in 2005
- ✓ His former pupils have earned 10 national awards and also has had 10 earn finalist honors.
- ✓ Had eight quarterbacks pass for 4,000 or more yards and throw for 30 or more touchdowns in a season
 ✓ Had 14 receivers finish with 1,000 or more yards in a season, including 10 finish with 90 or more receptions and 12
- finish with double figure TD receptions in a season
- ✓ Has had six wins over Top 25 opponents in his five-year tenure at WVU
- ✓ His 37 wins puts him in sixth place on the all-time WVU coaching win list; needs six more to move past Bobby Bowden into fifth place
- ✓ Only coach in West Virginia history to have coached a team with at least 450 rushing yards in a game (Oklahoma, 2012) and at least 450 yards passing in a game (five times)
- ✓ Has six wins over Top 25 opponents in his five-year tenure at WVU

- ✓ Finished the season with an 8-5 overall record and a 4-5 mark in the Big 12 Conference, tying for fifth
- ✓ The eight wins were the most in a season since becoming a member of the Big 12 Conference
- ✓ Led the Mountaineers to a 43-42 victory in the Motel 6 Cactus Bowl, his fourth bowl appearance in five years
- ✓ Tied or broke 19 individual or team, school and Cactus Bowl records and produced 11 NCAA Top 10 Bowl Rankings
- ✓ Seventeen players had their degrees in hand when the Cactus bowl was played, ranking among the Top 10 nationally in number of graduates playing in a bowl game
- / Seven All-Big 12 Academic Team selections
- ✓ Twenty-Nine players were named to the Big 12 Commissioner's Honor Roll for the fall semester
- ✓ Twenty-Six players were named to the Big 12 Commissioner's Honor Roll for the spring semester ✓ Twenty-Six players were named to the Big 12 Commissioner's Honor Roll for the spring semester ✓ Two All-American selections, Nick Kwiatkoski and Karl Joseph, named to three teams
- ✓ WVU had nine players named to the coaches' All-Big 12 team selections, including three on the first team
- ✓ Led Mountaineers to a Top 25 national ranking for the fourth year, reaching as high as No. 21 in the Coaches' Poll ✓ Wendell Smallwood became Holgorsen's second WVU running back and fourth overall to hit the 1,000-yard rushing plateau (1.519)
- WVU's offense was No. 17 nationally in rushing offense, No. 18 in first down offense and No. 23 in total offense
- ✓ WVU's defense was ranked No. 2 nationally in interceptions, No. 5 in turnovers gained, tied for No. 8 in number of defensive three-and-outs, No. 11 in opponents third-down defense and No. 15 in turnover margin
- ✓ WVU's special teams were ranked No. 11 in kickoff returns, No. 22 in net punting and punt return defense

2014

- ✓ Finished with a 7-6 overall record and a 5-4 record in Big 12 play, tying for fourth place, WVU's highest league finish in the Big 12
- ✓ Led the Mountaineers to a Liberty Bowl berth, his third bowl appearance in four seasons at WVU
- ✓ Four Mountaineers earned 28 All-America honors.
- ✓ WVU had four players named to the coaches' All-Big 12 teams and five players selected to the Associated Press
- ✓ Kevin White was a finalist for the Fred Biletnikoff Award and a semifinalist for the Maxwell Award.
- ✓ White was No. 6 nationally in receptions per game, receiving yards, No. 8 in receiving yards per game and No. 19 in receiving touchdowns.
- ✓ White was the third Mountaineer to finish with more than 100 receptions in a season and the eighth to have 1,000 or more receiving yards.
- / White's 109 receptions were third most in the nation and his 1,447 yards were sixth most
- Three receivers have had seven straight 100-yard receiving performances since 2000, Michael Crabtree, Justin Blackmon and Kevin White, all three coached by Holgorsen.
- ✓ Kickoff returner Mario Alford was No. 8 nationally in kickoff return yards per game.



WEST VIRGINIA HEAD COACH DANA HOLGORSEN - SIXTH YEAR

WILU	I VINDINIA IILAD OU	TOIL DANA HOLOUKULN VIXIN ILAK	
Year	School	Position	Record
2016	West Virginia	Head Coach	1-0
2015	West Virginia	Head Coach	8-5
		Cactus Bowl Champions	
2014	West Virginia	Head Coach	7-6
		Liberty Bowl	
2013	West Virginia	Head Coach	4-8
2012	West Virginia	Head Coach	7-6
		Pinstripe Bowl	
2011	West Virginia	Head Coach	10-3
		Big East Champions	
		Orange Bowl Champions	
2010	Oklahoma State	Offensive Coordinator/Quarterbacks	11-2
		Alamo Bowl Champions	
2009	Houston	Offensive Coordinator/Quarterbacks	10-4
		Armed Forces Bowl	
2008	Houston	Offensive Coordinator/Quarterbacks	8-5
		Armed Forces Bowl Champions	
2007	Texas Tech	Co-Offensive Coordinator/Inside Receivers	9-4
		Gator Bowl Champions	
2006	Texas Tech	Co-Offensive Coordinator/Inside Receivers	<u>8-5</u>
		Insight.com Bowl Champions	
2005	Texas Tech	Co-Offensive Coordinator/Inside Receivers	9-3
0004	Tarres Tarres	Cotton Bowl	0.4
2004	Texas Tech	Inside Receivers	8-4
0000	Tawaa Taab	Holiday Bowl Champions	0.5
2003	Texas Tech	Inside Receivers Houston Bowl Champions	8-5
2002	Texas Tech	Inside Receivers	9-5
2002	Texas Tech	Tangerine Bowl Champions	9-3
2001	Texas Tech	Inside Receivers	7-5
2001	TEXAS TECH	Alamo Bowl	1-3
2000	Texas Tech	Inside Receivers	7-6
2000	Texas Tech	Galleryfurniture.com Bowl	7-0
1999	Wingate	Quarterbacks/Wide Receivers	3-8
1998	Mississippi College	Quarterbacks/Wide Receivers /Special Teams	4-6
1997	Mississippi College	Quarterbacks/Wide Receivers /Special Teams	8-2
1007	wildonsonppi Gonlege	American Southwest Conference Champions	<u> </u>
1996	Mississippi College	Quarterbacks/Wide Receivers /Special Teams	4-8
1995	Valdosta State	Quarterbacks/Wide Receivers /Special Teams	6-5
1994	Valdosta State	Quarterbacks/Wide Receivers /Special Teams	11-2
		NCAA II National Quarterfinalist	
1993	Valdosta State	Quarterbacks/Wide Receivers /Special Teams	8-3
		a - 37-28 Overall - 37-28 (Sixth Season)	

- ✓ Josh Lambert was a finalist for the Lou Groza Award, college football's top kicker
- ✓ Lambert finished No. 1 nationally in field goals per game and No. 8 in scoring
- \checkmark Lambert set the NCAA record for most field goals made of 40 yards or more in a season (16) and tied the mark for games with the most multiple field goals (10).
- ✓ Lambert's 30 field goals made in the season tied the school record for most made in a season and was the most made in the nation.
- ✓ Clint Trickett was a semifinalist for the Davey O'Brien Award
- ✓ Trickett was No. 6 in the nation in completions per game, No. 10 in passing yards per game, No. 11 in completion percentage, No. 21 in total offense, No. 22 in passing yards, No. 33 in passing efficiency and No. 54 in passing touchdowns.
- ✓ Trickett was the third Mountaineer to finish with more than 3,000 yards passing in a season
- ✓ Austin was the recipient of the Jet Award, the nation's top returner
- ✓ Shaq Riddick was named the Big 12 Conference Defensive Newcomer of the Year
- ✓ Defeated No. 4 Baylor for his sixth win over a Top 25 and first over a Top 10 team
- ✓ WVU was ranked in the Top 25 for three weeks, including as high as No. 20

2013

- ✓ Defeated No. 11 Oklahoma State for his fifth win over a Top 25 team at WVU
- ✓ Had six players earn All-Big 12 Conference honors, including Charles Sims who was a first-team
- Sims also was named the Big 12 Conference Newcomer of the Year
- ✓ Sims and Will Clarke were drafted in the third round of the NFL Draft, giving him six players drafted in the Top three rounds

2012

- ✓ Served as West Virginia's Campaign Chair for United Way, raising more than \$330,000, exceeding the goal
- ✓ Led football program into its first year of competition in the Big 12 Conference
- ✓ Guided West Virginia to a 7-6 overall record in 2012 and an appearance in the New Era Pinstripe Bowl
 ✓ Earned national rankings in 10-of-16 weeks during the 2012 season in both the AP and USA Today Coaches' Polls, reaching as high as No. 4 in USA Today Coaches' Poll and No. 5 in the AP Poll
- ✓ Five Mountaineer players earned 25 All-America honors

HOLGORSEN'S OFFENSIVE OUTPUT

✓ Since 2005, Dana Holgorsen has been the mastermind behind some of the nation's most prolific offenses. Starting as the offensive coordinator at Texas Tech, then Houston and Oklahoma State, and now as the head coach at West Virginia, his offensive units are known for their ability to move the ball, pile up yardage and score

a plethora of points.	yaraage ar	10 30010
4,000-Yard Passers	222	5 7 00
Graham Harrell/Texas Tech Case Keenum/Houston	2007	5,706
Case Keenum/Houston	2009 2008	5,671 5,020
Graham Harrell/Texas Tech	2006	4,555
Geno Smith/West Virginia	2011	4,385
Brandon Weeden/Oklahoma State	2010	4,277
Cody Hodges/Texas Tech	2005	4,238
Geno Smith/West Virginia	2012	4,205
30+ Passing Touchdowns		
Graham Harrell/Texas Tech	2007	48
Case Keenum/Houston	2009	44
Case Keenum/Houston	2008	44
Geno Smith/West Virginia Graham Harrell/Texas Tech	2012	42 38
Brandon Weeden/Oklahoma State	2006 2010	34
Geno Smith/West Virginia	2011	31
Cody Hodges/Texas Tech	2005	31
1 000 Yard Buchero		
1,000-Yard Rushers Kendall Hunter/Oklahoma State	2010	1,548
Wendell Smallwood/West Virginia	2015	1,519
Bryce Beall/Houston	2008	1,247
Charles Sims/West Virginia	2013	1,095
1,000-Yard Receivers		
Michael Crabtree/Texas Tech	2007	1,962
Justin Blackmon/Oklahoma State	2010	1,782
Stedman Bailey/West Virginia	2012	1,622
Kevin White, West Virginia	2014	1,447
Joe Filani/Texas Tech	2006	1,300
Tavon Austin/West Virginia	2012	1,289
Stedman Bailey/West Virginia	2011 2007	1,279
Danny Amendola/Texas Tech James Cleveland/Houston	2007	1,245 1,214
Tavon Austin/West Virginia	2011	1,186
Joe Filani/Texas Tech	2005	1,048
Tyron Carrier/Houston	2009	1,029
Tyron Carrier/Houston	2008	1,026
Patrick Edwards/Houston	2009	1,021
90+ Receptions		
Michael Crabtree/Texas Tech	2007	134
Tavon Austin, West Virginia	2012	114
Stedman Bailey/West Virginia	2012	114
Justin Blackmon/Oklahoma State	2010	111
Kevin White/West Virginia	2014 2007	109 109
Danny Amendola/Texas Tech James Cleveland/Houston	2007	109
Tavon Austin/West Virginia	2011	101
Tyron Carrier/Houston	2009	91
Joe Filani/Texas Tech	2006	91
Double-Digit Receiving Touchdowns		
Stedman Bailey/West Virginia	2012	25
Michael Crabtree/Texas Tech	2007	22
Justin Blackmon/Oklahoma State	2010	20
James Cleveland/Houston	2009	14
Joe Filani/Texas Tech Tavon Austin/West Virginia	2006 2012	13 12
Stedman Bailey/West Virginia	2012	12
Mario Alford/West Virginia	2014	11
Mark Hafner/Houston	2009	11
Robert Johnson/Texas Tech	2006	11
Kevin White/West Virginia	2014	10
Jarrett Hicks/Texas Tech	2005	10
Double-Digit Rushing Touchdowns		
Taureen Henderson/Texas Tech	2005	17
Kendall Hunter/Oklahoma State	2010	16
Bryce Beall/Houston	2008	13
Shawne Alston/West Virginia	2011	12
Charles Sims/West Virginia Shannon Woods/Texas Tech	2013 2006	11 10
		10
1,800-Yard All-Purpose Yards	0010	0.040
Tavon Austin/West Virginia Tavon Austin/West Virginia	2012 2011	2,910 2,574
Tyrone Carrier/Houston	2009	2,213
Michael Crabtree/Texas Tech	2007	1,978
Justin Blackmon/Oklahoma Stato	2010	1 966





Justin Blackmon/Oklahoma State

Tyron Carrier/Houston Shannon Woods/Texas Tech

#HailWV

1,866

1,844

1.808

2010

2008

2006



Offensive Output Under Holgorsen (Continued)

Team Rankings 2015 (West Virginia)

Turnover Margin - No. 15 Rushing Offense - No. 17 First Down Offense - No. 18
Passing Yards Per Completion - No. 20 Total Offense - No. 23

Scoring Offense - No. 35

2014 (West Virginia)

Passing Offense - No. 9 First Down Offense - No. 11 Total Offense - No. 12 Completion Percentage - No. 23

2012 (West Virginia)

Passing Efficiency – No. 5 Scoring Offense - No. 9 Passing Offense - No. 10 Total Offense – No. 10 First Down Offense - No. 14

2011 (West Virginia)

Passing Offense - No. 6 Red Zone Offense - No. 11 Scoring Offense - No. 13 Total Offense – No. 15 Passing Efficiency – No. 19 First Down Offense – No. 27

2010 (Oklahoma State)

Red Zone Offense – No. 1 Passing Offense – No. 2 Total Offense – No. 3 Scoring Offense - No. 3 First Down Offense - No. 4 Tackles for Loss Allowed - No. 6 Sacks Allowed - No. 7 Passing Efficiency - No. 12

2009 (Houston)

Passing Offense – No. 1 Total Offense – No. 1 Scoring Offense - No. 1 First Down Offense – No. 1 Tackles for Loss Allowed - No. 2 Third Down Efficiency - No. 3 Passing Efficiency - No. 7 Sacks Allowed - No. 24 Red Zone Offense - No. 28

2008 (Houston)

Passing Offense - No. 2 Total Offense - No. 2 First Down Offense - No. 4 Passing Efficiency - No. 8 Scoring Offense – No. 10 Third Down Efficiency – No. 11

2007 (Texas Tech)

Passing Offense - No. 1 Total Offense - No. 2 Passing Efficiency – No. 5 Scoring Offense – No. 7 Tackles for Loss Allowed - No. 12 Third Down Efficiency - No. 13 Sacks Allowed - No. 22

2006 (Texas Tech)
Passing Offense – No. 3 Tackles for Loss Allowed – No. 3 Total Offense - No. 6 Scoring Offense - No. 13 Passing Efficiency - No. 23 Sacks Allowed - No. 24

2005 (Texas Tech)Passing Offense – No. 1

Scoring Offense - No. 4 Total Offense - No. 6 Passing Efficiency - No. 14

WEST VIRGINIA HEAD COACH DANA HOLGORSEN - SIXTH YEAR

- ✓ Three Mountaineer players were drafted in the Top 3 rounds of the NFL Draft, including the No. 8 selection, Tavon
- ✓ Holgorsen has had a first-round NFL draft choice for two straight years, the only WVU coach to accomplish that
- ✓ Tavon Austin and Stedman Bailey were one of four sets of 1,000-yard receivers nationally
- ✓ WVU was one of only two schools nationally to have a 4,000-yard passer and a pair of 1,000-yard receivers
- ✓ WVU was ranked No. 9 nationally in scoring offense and No. 10 in passing offense and total offense.
- ✓ Geno Smith led the nation in passing touchdowns (42)
- ✓ Smith was one of only two quarterbacks to throw for more than 4,000 yards for two straight years
- ✓ Smith was one of five quarterbacks nationally to throw for 30 or more touchdowns in two straight years
- ✓ Bailey led the nation in receiving touchdowns (25) and finished with the second highest amount in a season
- ✓ Austin was the only player nationally to finish with 100 or more receptions for two straight years
- 🗸 Austin was the only player nationally to finish with more than 2,000 all-purpose yards for two straight years
- ✓ Austin was the only player in NCAA history to finish his career with more than 3,000 receiving yards and more than 1,000 yards rushing

 ✓ Austin was named the Big 12 Conference co-Special Teams Player of the Year
- ✓ Bailey was a finalist for the Fred Biletnikoff Award
- ✓ Smith was a finalist for the Johnny Unitas Golden Arm and Manning Awards

- ✓ Named FWAA First-Year Head Coach of the Year

- ✓ Posted a 10-3 mark in his first season as head coach, only WVU coach to win 10 games in his first year
 ✓ Led West Virginia to Big East Championship and BCS win, first WVU coach to accomplish that feat
 ✓ Earned national rankings in 13-of-16 weeks of 2011 season in both the AP and USA Today Coaches Polls, reaching as high as No. 11 in the AP Poll and tied for No. 14 in the USA Today Coaches Poll
 ✓ Tied for fourth in wins among first-year head coaches nationally
- One of seven coaches to take his program to a BCS Bowl in his first year as a head coach, and only one of three (Larry Coker, 2001; Chris Peterson, 2007) to win the bowl game.
- Fourth WVU coach to make a bowl appearance and win in his first season (Bill Stewart, Dudley DeGroot, Marshall Glenn)
- ✓ Three Mountaineer players earned seven All-America honors
- ✓ Three Mountaineer players drafted in the NFL Draft, including the No. 15 pick, Bruce Irvin
- ✓ WVU led the BIG EAST with 10 all-conference honorees and the Special Teams Player of the Year, Austin
- ✓ WVU finished No. 6 nationally in passing offense, No. 13 in scoring offense and No. 15 in total offense.
 ✓ The Mountaineer offense ranked No. 67 in total offense in 2010, the year before Holgorsen arrived, and he took it to No. 15 in 2011.
- ✓ In 2011, Austin and Bailey were the fourth pair of 1,000-yard receivers nationally (Houston, USC, SMU).
- ✓ WVU was one of two schools nationally to have a 4,000-yard passer and two 1,000-yard receivers (Houston).
- ✓ Quarterback Geno Smith finished No. 5 nationally in passing yards per game, No. 8 in completions per game and total offense and No. 17 in passing efficiency.
- ✓ Austin finished No. 1 nationally in all-purpose yardage (198.0), No. 6 in punt returns, No. 8 in receptions per game, No. 20 in kickoff returns and No. 23 in receiving yards per game.
- ✓ Bailey finished No. 13 nationally in receiving yards per game.

Oklahoma State

- ✓ In 2010, was named a finalist for the Frank Broyles Award, signifying the top assistant coach in college football and named the rivals.com national offensive coordinator of the year
- ✓ In 2010, the Cowboys led the nation in total offense during the regular season and finished No. 2 in passing offense and No. 3 in total and scoring offense.
- ✓ OSU averaged 520.23 yards per game in total offense, including 345.9 passing yards and 44.23 points per game.
- ✓ The Cowboy offense ranked No. 61 nationally in total offense in 2009, the year before Holgorsen arrived, and he took it to the No. 1 spot in 2010.
- ✓ Quarterback Brandon Weeden became the first OSU passer to earn first team all-Big 12 honors. He was a finalist for the Manning Award, given to the top guarterback in the nation.
- ✓ Receiver Justin Blackmon was named the recipient of the 2010 Biletnikoff Award, given to the top receiver in the nation, and running back Kendall Hunter was a finalist for the Doak Walker Award, given to the nation's top
- ✓ Weeden, Hunter and Blackmon became only the second trio in NCAA history to pass for at least 3,000 yards, run for more than 1,500 yards and finish with more than 1,500 yards receiving in the same season.

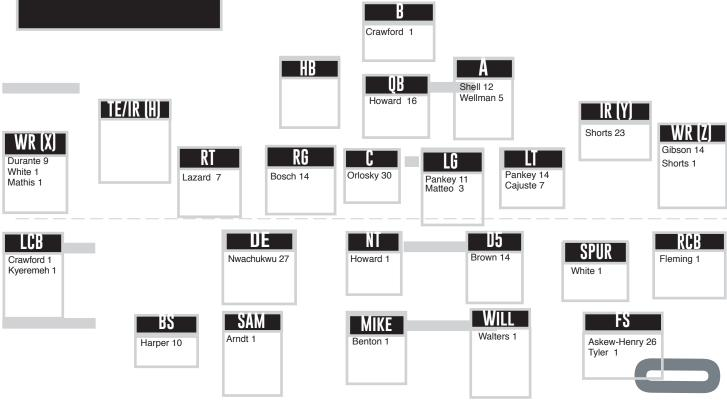
Houston

- √ In 2009, UH led the nation in total offense with 563 yards per game, scoring offense with 42.2 points per game, and passing offense with 433.7 yards per game.
- ✓ In 2008, his first year at Houston, the Cougars ranked second in the nation in passing offense (401.6) and total offense (562.77). UH scored 40.62 points per game to rank 10th nationally.
- ✓ Houston quarterback Case Keenum led the nation in total offense in 2008 and 2009, with 403.15 yards of total offense per game as a sophomore and 416.36 yards of offense as a junior.
- ✓ Keenum ranked among the nation's top-10 passing efficiency leaders each of his two seasons under Holgorsen's watch.

- ✓ During his tenure as offensive coordinator, the Red Raiders increased their offensive numbers from 324.8 yards per game to 529.6 yards per game.
- In 2007, Texas Tech led the nation in passing offense (470.31 yards per game), ranked second in total offense (529.62 yards per game) and was seventh in scoring offense (40.92 points per game).
- ✓ Quarterback Graham Harrell led the nation in total offense and receiver Michael Crabtree led the nation in receptions per game and receiving yards per game. □Crabtree won the Biletnikoff Award as America's top receiver in 2007
- ✓ In 2006, the Red Raiders ranked third nationally in passing offense and sixth in total offense. Harrell was third nationally in total offense with 344.38 yards per game.
- ✓ In 2005, Texas Tech led the nation in passing offense with 388.83 yards per game, was fourth in scoring offense at 39.42 points per game and was sixth in total offense with 495.83 yards per contest.
- ✓ Quarterback Cody Hodges ranked second in the country with 369.08 yards per game.







5

2016 OFFENSE GAME-BY-GAME STARTERS

Game	WR (X)	TE/IR (H)	IR (Y)	WR (Z)	LT	LG	С	RG	RT	НВ	RB	QB
Missouri	Gibson		Shorts	White	Cajuste	Matteo	Orlosky	Bosch	Lazard	Crawford	Shell	Howard
Youngstown State												
BYU												
Kansas State												
at Texas Tech												
TCU												
at Oklahoma State												
Kansas												
at Texas												
Oklahoma												
at Iowa State												
Raylor												

2016 DEFENSE GAME-BY-GAME STARTERS

Game	DE	NG	DE	SAM	MIKE	WILL	ВСВ	SPUR	FS	BS	ВСВ
Missouri	Brown	Howard	Nwachukwu	Arndt	Benton	Walters	Crawford	White	Tyler	Harper	Fleming
Youngstown State											
BYU											
Kansas State											
at Texas Tech											
TCU											
at Oklahoma State											
Kansas											
at Texas											
Oklahoma											
at Iowa State											
Baylor											



#HailWV





JUSTINCRAWFORD

Height: 5-11 | Weight: 198 | Class: Junior Last School: NW Mississippi CC | Hometown: Columbus, Ga.

2016 Notes

- ✓ Earned first start against Missouri, his first game at West Virginia after transferring from Northwest Mississippi CC ✓ Finished with 101 yards rushing on 21 carries against Missouri, becoming the first Mountaineer to gain 100+ yards rushing in his career debut since Charles Sims ran for 120 yards on 23 attempts against William & Mary on Aug. 31, 2013
- ✓ Scored first career TD against Mizzou, a one-yard run in the third quarter

2016 Game-By-Game

2016 Game-by	/-Gai	ne						
Opponent	Att.	Yds	Avg.	TDs	Long	Rec	Yds	TDs
Missouri	21	101	4.8	1	29	5	9	_0
Youngstown St.								
BYU								
Kansas State								
Texas Tech								
Kansas								
TCU								
Oklahoma State								
Texas								
Oklahoma								
Iowa State								
Baylor								
Totals	21	101	4.8	11	29	5	9	_0

2016 Single-Game Bests


Rushing Yards 101 vs	s. Missouri
Rushing Attempts21 vs	s. Missouri
Rushing Touchdowns 1 vs	s. Missouri
Long Rush29 vs	s. Missouri
Receptions5 v	s. Missouri
Receiving Yards9 v	s. Missouri
Receiving Touchdowns	
Long Reception10 v	s. Missouri

Crawford's Rushing Statistics

Year	Games	Att.	Yards	Avg.	TD	Long
2016	1	21	101	4.8	1	29

Crawford's Receiving Statistics

Year	Games	No.	Yards	Avg.	TD	Long
2016	1	5	9	1.8	0	10



WILLIAM CREST JR.

Height: 6-1 | Weight: 214 | Class: Redshirt Sophomore Last School: Dunbar | Hometown: Baltimore, Md.

2016 Notes

✓ Has played in 13 career games

2016 Game-By-Game

0		0	0
0	0	0	0

2016 Single-Game Bests

Rushing Yards	7 vs. Missouri
Rushing Attempts	1 vs. Missouri
Rushing Touchdowns	
Long Rush	0 vs. Missouri
Passing Attempts	
Passing Completions	
Passing Yards	
Passing Touchdowns	
Long Completion	
-	

Career Bests

Crest Jr.'s Passing Statistics

0.00.0	,,, o , acc	g o.a.					
Year	Games	C/A	Pct.	Yards	TD	Int.	Long
2016	1	0	0	0	0	0	0
2015	11	11/25	.440	124	0	1	45
2014	1	3/4	.750	7	0	0	9
Totals	13	14/29	.483	131	0	1	45

Crest Jr.'s Rushing Statistics

Year	Games	Att.	Yards	Avg.	TD	Long
2016	1	1	-7	-7.0	0	0
2015	11	20	125	5.3	1	28
2014	1	5	27	5.4	1	13
Totals	13	26	135	5.19	1	28

Crest Jr's Receiving Statistics

Year	Games	No.	Yards	Avg.	TD	Long
2016	1	0	0	0	0	0
2015	11	4	29	7.2	0	9
2014	1	0	0	0	0	0
Totals	13	4	29	7.2	0	9



JOVONDURANTE

Height: 6-0 | Weight: 172 | Class: Sophomore Last School: Miramar | Hometown: Hollywood, Fla.

2016 Notes

√ Has played in 13 career games

2016 Game-Ry-Game

2016 Game-By-Gan	ne				
Opponent	No.	Yards	Avg.	TDs	Long
Missouri	00	00	0	0	0
Youngstown St.					
BYU					
Kansas State					
Texas Tech					
Kansas					
TCU					
Oklahoma State					
Texas					
Oklahoma					
Iowa State					
Baylor					
Totals	0	0	0	00	00

2016 Single-Game Bests

2010 Single-Gaine Desis
Receptions
Receiving Yards
Receiving Touchdowns
Long Reception
3

Career Bests

Receptions	6 vs. Liberty ('15)
Receiving Yards	. 121 vs. Georgia Southern ('15)
Receiving Touchdowns	1(5 times)
Long Reception	57 vs. Georgia Southern ('15)

Durante's Receiving Statistics

Year	Games	No.	Yards	Avg.	TD	Long
2016	1	0	0	0	0	0
2015	12	24	378	15.8	5	57
Totals	13	24	378	15.8	5	57





Height: 6-0 | Weight: 198 | Class: Redshirt Junior Last School: Cleveland Heights | Hometown: Cleveland, Ohio

✓ Has played in 26 games and started 14

2016 Game-By-Game

Lord dailed by dai					
Opponent	No.	Yards	Avg.	TDs	Long
Missouri	6	39	6.5	0	11
Youngstown St.					
BYU					
Kansas State					
Texas Tech					
Kansas					
TCU					
Oklahoma State					
Texas					
Oklahoma					
Iowa State					
Baylor					
Totals	6	39	6.5	0	11

2016 Single-Game Bests

Receptions	6 vs. Missouri
Receiving Yards	39 vs. Missouri
Receiving Touchdowns	
Long Reception	11 vs. Missouri

Career Bests

Receptions	6 (3 times)
Receiving Yards	148 vs. Iowa State ('15)
Receiving Touchdowns	2 vs. Maryland ('15)
Long Reception	70 at Baylor ('15)

Gibson's Receiving Statistics

Year	Games	No.	Yards	Avg.	TD	Long
2016	1	6	39	6.5	0	11
2015	13	37	887	24.0	9	70
2014	12	4	60	15.0	0	47
Totals	26	47	986	20.98	9	70



Height: 6-0 | Weight: 210 | Class: Senior Last School: Riverside City Coll. I Hometown: Ft. Worth, Texas

Has played in 18 career games and started 16
Finished with a career-high 23 pass completions in 2016 opener vs. Missouri

2016 Game-B	y-Game	•					
Opponent	Comp.	Att.	Int.	Pct.	Yards	TDs	Long
Missouri	23	35	_1_	.657	253	0	29
Youngstown S	it.						
BYU							
Kansas State							
Texas Tech							
Kansas							
TCU							
Oklahoma Sta	te						
Texas							
Oklahoma							
Iowa State							
Baylor							
Totals	23	35	_1_	.657	253	0	29

2016 Single-Game Bests

Rushing Yards	35 vs. Missouri
Rushing Attempts	7 vs. Missouri
Rushing Touchdowns	
Long Rush	
Passing Attempts	35 vs. Missouri
Passing Completions	23 vs. Missouri
Passing Yards	253 vs. Missouri
Passing Touchdowns	
Long Completion	
• .	

Career Bests

Rushing Yards	129 at Kansas ('15)
Rushing Attempts	. 19 vs. Oklahoma State ('15)
Rushing Touchdowns	1 (6 times)
Long Rush	50 at Oklahoma ('15)
Passing Attempts	45 vs. Texas A&M ('14)
Passing Completions	23 vs. Missouri ('16)
Passing Yards35	59 vs. Georgia Southern (15)
Passing Touchdowns 4 vs. I	Maryland ('15), at Baylor ('15)
Long Completion	70 at Baylor ('15)

Howard's Passing Statistics

Year	Games	C/A	Pct.	Yards	TD	Int.	Long
2016	1	23/35	.657	253	0	1	29
2015	13	221/403	.548	3,145	26	14	70
2014	4	56/110	.509	829	8	0	53
Totals	18	300/548	.547	4,227	34	15	70

Howard's Rushing Statistics

Year	Games	Att.	Yards	Avg.	TD	Long
2016	1	7	35	5.0	0	20
2015	13	157	502	3.2	6	50
2014	4	22	140	6.4	0	24
Totals	18	186	366	3.6	6	50



Height: 6-2 | Weight: 203 | Class: Sophomore Last School: Colonial Forge | Hometown: Stafford, Va.

2016 Notes

√ Has played in 14 career games

2016 Game-By-Gar	ne				
Opponent	No.	Yards	Avg.	TDs	Long
Missouri	0	0	0	0	0
Youngstown St.					
BYU					
Kansas State					
Texas Tech					
Kansas					
TCU					
Oklahoma State					
Texas					
Oklahoma					
Iowa State					
Baylor					
Totals	0	0	0	0	0

2016 Single-Game Bests

Receptions
Receiving Yards
Receiving Touchdowns
Long Reception

Career Bests

Receptions	4 vs. Liberty ('15)
Receiving Yards	
Receiving Touchdowns	1 vs. Arizona State ('15)
Long Reception	64 vs. Arizona State ('15)

Jennings' Receiving Statistics

Year	Games	No.	Yards	Avg.	TD	Long
2016	1	0	0	0	0	0
2015	13	7	116	16.6	1	64
Totals	14	7	116	16.6	1	64









Height: 6-1 | Weight: 221 | Class: Redshirt Senior Last School: Miramar I Hometown: Miami, Fla.

- Has played in 27 career games and started two
 Grabbed a career-long reception of 20 yards against Missouri

2016 Game-By-Game

2010 Gaille-by-Gai	iie				
Opponent	No.	Yards	Avg.	TDs	Long
Missouri	1_	20	20.0	00	20
Youngstown St.					
BYU					
Kansas State					
Texas Tech					
Kansas					
TCU					
Oklahoma State					
Texas					
Oklahoma					
Iowa State					
Baylor					
Totals	1	20	20.0	0	20

2016 Single-Game Bests

Receptions	1 vs. Missouri
Receiving Yards	
Receiving Touchdowns	
Long Reception	

Career Bests

Ourcer Bests	
Receptions4 vs.	William & Mary ('13)
Receiving Yards44 vs.	William & Mary ('13)
Receiving Touchdowns	
Long Reception	20 vs. Missouri ('16)

Mathis' Receiving Statistics

Year	Games	No.	Yards	Avg.	TD	Long
2016	1	1	20	20.0	0	20
2015	10	6	47	7.8	0	14
2014	8	0	0	0	0	0
2013	8	7	82	11.7	0	19
Totals	27	14	149	10.6	0	20



Height: 5-10 | Weight: 225 | Class: Redshirt Senior Last School: Pitt | Hometown: Hopewell, Pa.

- Has played in 26 career games and started 12
 Finished second on team with 90 yards rushing against
- Hauled in a career-long reception of 22 yards against Missouri

2016 Game-By-Game

	,							
Opponent	Att.	Yds	Avg.	TDs	Long	Rec	Yds	TDs
Missouri	16	90	5.6	1	23	1	22	0
Youngstown St.								
BYU								
Kansas State								
Texas Tech								
Kansas								
TCU								
Oklahoma State								
Texas								
Oklahoma								
Iowa State								
Baylor								
Totals	16	90	5.6	1	23	1	22	0

2016 Single-Game Bests

Rushing Yards	90 vs. Missouri
Rushing Attempts	16 vs. Missouri
Rushing Touchdowns	1 vs. Missouri
Long Rush	23 vs. Missouri
Receptions	1 vs. Missouri
Receiving Yards	22 vs. Missouri
Receiving Touchdowns	
Long Reception	22 vs. Missouri

Career Bests

Rushing Yards	146 at Iowa State ('14)
Rushing Attempts	27 at Maryland ('14)
Rushing Touchdowns	2 (three times)
Long Rush	54 at Iowa State ('14)
Receptions	4 vs. Towson ('14)
Receiving Yards	47 vs. Towson ('14)
Receiving Touchdowns	
Long Reception	22 vs. Missouri ('16)

Shell's Rushing Statistics

Year	Games	Att.	Yards	Avg.	TD	Long
2016	1	16	90	5.6	1	23
2015	13	161	708	4.4	8	43
2014	12	176	788	4.5	7	54
Totals	26	353	1586	4.5	16	54

Shell's Receiving Statistics

Year	Games	No.	Yards	Avg.	TD	Long
2016	1	1	22	22.0	0	22
2015	13	16	101	6.3	0	17
2014	12	21	140	6.7	0	19
Totals	26	38	263	6.9	0	22



Height: 6-1 | Weight: 202 | Class: Senior Last School: Eastern Christian | Hometown: Clayton, N.J.

2016 Notes

Has played in 39 career games and started 24 In season opener against Missouri, catching eight

passes for a career-best 131 yards, his first career 100-yard receiving game

2016 Game-By-Game

2010 Gaille-Dy-Gai	iie				
Opponent	No.	Yards	Avg.	TDs	Long
Missouri	8	131	16.4	0	29
Youngstown St.					
BYU					
Kansas State					
Texas Tech					
Kansas					
TCU					
Oklahoma State					
Texas					
Oklahoma					
Iowa State					
Baylor					
Totals	8	131	16.38	0	29

2016 Single-Game Bests

Receptions	8 vs. Missouri
Receiving Yards	131 vs. Missouri
Receiving Touchdowns	
Long Reception	29 vs. Missouri
- · ·	

Career Bests

Receptions	9 vs. Texas Tech ('13)
Receiving Yards	131 vs. Missouri ('16)
Receiving Touchdowns	2 vs. Georgia State ('13)
Long Reception	38 at TCU ('13)

Shorts Jr.'s Receiving Statistics

Year	Games	No.	Yards	Avg.	TD	Long
2016	1	8	131	16.38	0	29
2015	13	45	528	11.7	5	29
2014	13	24	346	14.4	2	29
2013	12	45	495	11.0	2	38
Totals	39	122	1500	12.3	9	38





ELIJAHWELLMAN

Height: 6-1 | Weight: 240 | Class: Redshirt Junior Last School: Spring Valley | Hometown: Huntington, W.Va.

2016 Notes

✓ Has played in 26 career games and started five

2016 Game-By-Game

Opponent	Att.	Yds	Avg.	TDs	Long	Rec	Yds	TDs
Missouri	3	22	7.3	00	11	0_	0	_0_
Youngstown St.								
BYU								
Kansas State								
Texas Tech								
Kansas								
TCU								
Oklahoma State								
Texas								
Oklahoma								
Iowa State								
Baylor								
Totals	3	22	7.3	0	- 11	0	0	_0_

Rushing Yards	22 vs. Missouri
Rushing Attempts	3 vs. Missouri
Rushing Touchdowns	
Long Rush	11 vs. Missouri
Receptions	
Receiving Yards	
Receiving Touchdowns	
Long Reception	

Career Bests

Rushing Yards	35 vs. Iowa State ('15)
Rushing Attempts	. 5 at Kansas, vs. Iowa State ('15)
Rushing Touchdowns	1 vs. Texas ('15)
Long Rush	14 vs. Iowa State ('15)
Receptions	1 (8 times)
Receiving Yards	10 vs. Alabama ('14)
Receiving Touchdowns	1 (3 times)
Long Reception	10 vs. Alabama ('14)

Wellman's Rushing Statistics

Year	Games	Att.	Yards	Avg.	TD	Long	
2016	1	3	22	7.3	0	11	
2015	13	14	73	5.2	1	17	
2014	12	2	4	2.0	0	2	
Totals	26	19	99	5.2	1	17	

Wellman's Receiving Statistics

Year	Games	No.	Yards	Avg.	TD	Long
2016	1	0	0	0	0	0
2015	13	5	16	3.1	2	7
2014	12	4	11	2.8	1	10
Totals	26	9	27	3.0	3	10



KA'RAUNWHITE

Height: 6-1 | Weight: 200 | Class: Redshirt Junior Last School: Lackawanna College | Hometown: Macungie, Pa.

2016 Notes

✓ Has played in 10 career games and started three

2016	Gam	ıe-B۱	/-Gar	ne

Opponent	No.	Yards	Avg.	TDs	Long
Missouri	2	32	16.0	0	25
Youngstown St.					
BYU					
Kansas State					
Texas Tech					
Kansas					
TCU					
Oklahoma State					
Texas					
Oklahoma					
Iowa State					
Baylor					
Totals	2	32	16.0	0	25

2016 Single-Game Bests

Receptions	2 vs. Missouri
Receiving Yards	
Receiving Touchdowns	
Long Reception	25 vs. Missouri

Career Bests

Receptions4 v	s. Liberty, Arizona State ('15)
Receiving Yards	116 vs. Arizona State ('15)
Receiving Touchdowns	1 vs. Arizona State ('15)
Long Reception	64 vs. Arizona State (15)

White's Receiving Statistics

Year	Games	No.	Yards	Avg.	TD	Long
2016	1	2	32	16.0	0	25
2015	9	15	275	18.3	0	53
Totals	10	17	307	18.1	0	53

WVU'S I	MULTI 100-Y	ARD RECEIVING	G GAMES
Season	2 100-yard	3 100-yard	Total
	Receivers	Receivers	
2015	1	0	1
2014	3	0	3
2012	2	1	3
2011	3	1	4
1998	1	0	1
1997	1	0	1
1996	2	0	2
1995	2	0	2
1994	1	0	1
1993	2	0	2
1972	1	0	1

	ILTI 100-YARD RECEIVING	
9/5/15	Georgia Southern Shelton Gibson (3/130/1)	W/44-0
	Jovon Durante (3/121/1)	
10/11/14	at Texas Tech	W, 37-34
	Kevin White (13/123/1)	,
	Jordan Thompson (6/109/1)	
9/20/14	Oklahoma	L, 33-45
	Kevin White (10/173/1)	
0/12/14	Mario Alford (7/101/1)	W 40 27
9/13/14	at Maryland Kevin White (13/216/1)	W, 40-37
	Mario Alford (11/131/2)	
12/1/12	Kansas	W, 59-10
	Stedman Bailey (11/159/2)	,
	Tavon Austin (4/110/0)	
9/29/12	Baylor	W, 70-63
	Stedman Bailey (13/303/5)	
	Tavon Austin (14/215/2)	
0/15/12	J.D. Woods (13/114/1)	W 42 42
9/15/12	James Madison Stodman Bailoy (13/173/3)	W, 42-12
	Stedman Bailey (13/173/3) Tavon Austin (11/113/1)	
11/12/11	at Cincinnati	W, 24-21
,	Tavon Austin (9/126/0)	,
	Stedman Bailey (6/104/1)	
10/8/11	Connecticut	W, 43-16
	Stedman Bailey (7/178/2)	
	Ivan McCartney (6/131/0)	
9/24/11	LSU (44 (407 (6)	L, 21-47
	Tavon Austin (11/187/0)	
9/17/11	Stedman Bailey (8/115/1) at Maryland	W, 37-31
9/17/11	Tavon Austin (11/122/0)	W, 37-31
	Stedman Bailey (8/113/1)	
	Ivan McCartney (8/101/0)	
11/27/98	at Pitt	W, 52-14
	Shawn Foreman (5/115/1)	
	Khori Ivy (6/113/2)	
12/29/97	Georgia Tech	L, 30-35
	Jerry Porter (4/124/2)	
11/9/96	Shawn Foreman (12/110/0) at Rutgers	W, 55-14
11/5/50	David Saunders (11/178/2)	11,55 14
	Shawn Foreman (6/164/2)	
10/5/96	Boston College	W, 34-17
	David Saunders (8/191/1)	
	Rahsaan Vanterpool (9/152/1)	
11/4/95	Rutgers	W, 59-26
	David Saunders (8/149/2)	
9/2/95	Lovett Purnell (3/134/2) Purdue	L, 24-26
312133	Lovett Purnell (8/149/0)	L, 24-20
	David Saunders (6/130/0)	
10/15/94	at Pitt	W, 47-41
	Rahsaan Vanterpool (9/205/2)	
	Zach Abraham (6/180/2)	
11/6/93	Rutgers	W, 58-22
	Mike Baker (8/172/2)	
9/18/93	Jay Kearney (4/106/0)	W 42.27
2/10/23	at Maryland Mike Baker (8/126/1)	W, 42-37
	Jay Kearney (3/104/1)	
9/23/72	at Virginia	W, 48-10
	Marshall Mills (7/132/1)	
	Danny Buggs (3/113/2)	



#HailWV







Height: 5-11 | Weight: 214 | Class: Redshirt Senior Last School: Martinsburg | Hometown: Martinsburg, W.Va.

2016 Notes

- Has played in 36 career games with one start
 Recorded a team-high-tying eight tackles, six solo, with
 a team-best two TFLs and a sack, in his first career
 start against Missouri

2016 Game-By-Game

Opponent	UT/AT/TT	TFL	Sacks	FF	FR	Int	PBU
Missouri	6/2/8	2/11	1/9	0	0	0	0
Youngstown St.							
BYU							
Kansas State							
Texas Tech							
TCU.							
Oklahoma State)						
Kansas							
Texas							
Oklahoma							
Iowa State							
Baylor							
Totals	6/2/8	2/11	1/9	0	0	0	0

2016 Season-Game Bests

2010 Scason-Gaine Desis	
Unassisted Tackles	6 vs. Missouri
Assisted Tackles	2 vs. Missouri
Total Tackles	8 vs. Missouri
Tackles For Loss	2 vs. Missouri
Sacks	1 vs. Missouri
Forced Fumbles	
Fumble Recoveries	
Interceptions	
Pass Breakups	
•	

Career Bests Unassisted Tackles Assisted Tackles	
Total Tackles	8 vs. Missouri ('16)
Tackles For Loss	
Forced Fumbles	,
Fumble Recoveries Interceptions Pass Breakups	
•	

Arndt's Defensive Statistics

Year	GP	T/A/TT	TFL	Sacks	INT	PB	FF	FR	
2016	1	6/2/8	2/11	1/9	0	0	0	0	
2015	13	5/5/10	0	0	0	0	0	1	Ξ
2014	13	9/3/12	0	0	0	0	1	0	
2013	9	3/2/5	0	0	0	0	0	0	
Totals	35	23/12/35	2/11	1/9	0	0	1	1	Ξ



Height: 5-10 | Weight: 200 | Class: Redshirt Sophomore Last School: Coffeyville CC | Hometown: Covington, Ga.

2016 Notes

- Has played in one career game
 Had four solo tackles and a pass-breakup in his career debut against Missouri

2016 Game-By-Game

Opponent	UT/AT/TT	TFL	Sacks	FF	FR	Int	PBU
Missouri	4/0/4	0	0	0	0	0	1
Youngstown St.							
BYU							
Kansas State							
Texas Tech							
TCU.							
Oklahoma State	9						
Kansas							
Texas							
Oklahoma							
Iowa State							
Baylor							
Totals	4/0/4	0	0	0	0	0	1

2016 Season-Game Bests

Unassisted Tackles	4 vs. Missouri
Assisted Tackles	
Total Tackles	4 vs. Missouri
Tackles For Loss	
Sacks	
Forced Fumbles	
Fumble Recoveries	
Interceptions	
Pass Breakups	1 vs. Missouri

Avery's Defensive Statistics

Year	GP	T/A/TT	TFL	Sacks	INT	PB	FF	FR
2016	1	4/0/4	0	0	0	1	0	0



Height: 6-1 | Weight: 237 | Class: Redshirt Junior Last School: Shabazz I Hometown: Newark, N.J.

- 2016 Notes

 ✓ Has played in 27 career games and started two
 ✓ Notched five tackles, four solo, against Missouri

Opponent	UT/AT/TT	TFL	Sacks	FF	FR	Int	PBU
Missouri	4/1/5	0	0	0	0	0	0
Youngstown St.							
BYU							
Kansas State							
Texas Tech							
TCU.							
Oklahoma State)						
Kansas							
Texas							
Oklahoma							
Iowa State							
Baylor							
Totals	4/1/5	0	0	0	0	0	0

2016 Season-Game Bests

Unassisted Tackles	4 vs. Missour
Assisted Tackles	1 vs. Missour
Total Tackles	5 vs. Missour
Tackles For Loss	
Sacks	
Forced Fumbles	
Fumble Recoveries	
Interceptions	
Pass Breakups	
·	

Career Bests

Career Desis	
Unassisted Tackles	5 vs. Liberty ('15)
Assisted Tackles	3 at TCÚ ('15)
Total Tackles	7 vs. Liberty ('15)
Tackles For Loss	2 vs. Georgia Southern (15)
Sacks	
Forced Fumbles	
Interceptions	
Pass Breakups	

Benton's Defensive Statistics

DCIILOI		ICHSIVE C	lulion	U-J					
Year	GP	T/A/TT	TFL	Sacks	INT	PB	FF	FR	
2016	1	4/1/5	0	0	0	0	0	0	Ī
2015	13	14/7/21	4/8	0	0	0	0	0	
2014	13	3/3/6	0	0	0	0	0	0	
Totals	27	21/11/32	4/8	0	0	0	0	0	

MOUNTAINEER DEFENSE





Height: 6-2 | Weight: 305 | Class: Redshirt Senior Last School: Bridgeton | Hometown: Ft. Myers, Fla.

2016 Notes

Has played in 41 career games and started 15
Recovered his first career fumble and recorded three tackles, one solo, against Missouri

2016 Game-By-Game

2010 dame-by-dame									
UT/AT/TT	TFL	Sacks	FF	FR	Int	PBU			
1/2/3	0	0	0	1/0	0	0			
Э									
1/2/3	0	0	0	1/0	0	0			
	<u>UT/AT/TT</u> 1/2/3	UT/AT/TT TFL 1/2/3 0	<u>UT/AT/IT TFL Sacks</u> 1/2/3 0 0	UT/AT/TT TFL Sacks FF 1/2/3 0 0 0	UT/AT/TT TFL Sacks FF FR 1/2/3 0 0 0 0 1/0	UT/AT/TT TFL Sacks FF FR Int 1/2/3 0 0 0 1/0 0			

2016 Season-Game Bests

Unassisted Tackles	1 vs. Missouri
Assisted Tackles	2 vs. Missouri
Total Tackles	3 vs. Missouri
Tackles For Loss	
Sacks	
Forced Fumbles	
Fumble Recoveries	1 vs. Missouri
Interceptions	
Pass Breakups	
•	

Career Bests	
Unassisted Tackles	5 vs. Texas A&M ('14)
Assisted Tackles	3 at TCU ('15)
Total Tackles	7 vs. Texas A&M ('14)
Tackles For Loss	1.5 vs. lowa State ('15)
Sacks	1 at Kansas ('15)
	vs. Iowa State ('15)
Forced Fumbles	1 vs. Oklahoma ('12)
Fumble Recoveries	1 vs. Missouri ('16)

Brown's Defensive Statistics

GP	I/A/II	ILL	Sacks	IIV I	PD	ГГ	ГR
1	1/2/3	0	0	0	0	0	1/0
13	24/9/33	4.5/20	2/15	0	0	0	0
12	13/8/21	0	0	0	1	0	0
4	1/2/3	0	0	0	0	0	0
10	7/3/11	2/2	0	0	0	1	0
40	47/24/71	6.5/22	2/15	0	1	1	1/0
	1 13 12 4 10	1 1/2/3 13 24/9/33 12 13/8/21 4 1/2/3 10 7/3/11	1 1/2/3 0 13 24/9/33 4.5/20 12 13/8/21 0 4 1/2/3 0 10 7/3/11 2/2	1 1/2/3 0 0 13 24/9/33 4.5/20 2/15 12 13/8/21 0 0 4 1/2/3 0 0 10 7/3/11 2/2 0	1 1/2/3 0 0 0 13 24/9/33 4.5/20 2/15 0 12 13/8/21 0 0 0 4 1/2/3 0 0 0 10 7/3/11 2/2 0 0	1 1/2/3 0 0 0 0 13 24/9/33 4.5/20 2/15 0 0 12 13/8/21 0 0 0 1 4 1/2/3 0 0 0 0 10 7/3/11 2/2 0 0 0	1 1/2/3 0 0 0 0 0 13 24/9/33 4.5/20 2/15 0 0 0 12 13/8/21 0 0 0 1 0 4 1/2/3 0 0 0 0 0 10 7/3/11 2/2 0 0 0 1

Pass Breakups 1 at Maryland ('14)



Height: 5-10 | Weight: 185 | Class: Redshirt Senior Last School: Miami | Hometown: Tampa, Fla.

2016 Notes

- ✓ Has played in one career game with one start
- ✓ Led the team with eight tackles, all solo, in his career debut against Missouri

2016	Game-B	y-Game
------	--------	--------

2016 Game-by-							
Opponent	UT/AT/TT	TFL	Sacks	FF	FR	Int	PBU
Missouri	8/0/8	0	0	0	0	0	1
Youngstown St.							
BYU							
Kansas State							
Texas Tech							
TCU.							
Oklahoma State)						
Kansas							
Texas							
Oklahoma							
Iowa State							
Baylor							
Totals	8/0/8	0	0	0	0	0	1

2016 Season-Game Bests

Unassisted Tackles	8 vs. Missouri
Assisted Tackles	
Total Tackles	8 vs. Missouri
Tackles For Loss	
Sacks	
Forced Fumbles	
Fumble Recoveries	
Interceptions	
Pass Breakups	

Crawford's Defensive Statistics Year GP T/A/TT TFL Sa

2016	1	8/0/8	0	0	0	1	0	0	



Height: 6-2 | Weight: 203 | Class: Redshirt Senior Last School: Nassau CC | Hometown: East Orange, N.J.

- 2016 Notes

 ✓ Has played in 12 career games
 ✓ Had a career-high-tying three tackles, all solo, vs Missouri

2016 Game-By-Game

Guille						
UT/AT/TT	TFL	Sacks	FF	FR	Int	PBU
3/0/3	0	0	0	0	0	1
)						
3/0/3	0	0	0	0	0	1
	3/0/3	UT/AT/TT TFL 3/0/3 0	UT/AT/TT TFL Sacks 3/0/3 0 0	UT/AT/TT TFL Sacks FF 3/0/3 0 0 0	UT/AT/TT	UT/AT/TT TFL Sacks FF FR Int 3/0/3 0 0 0 0 0 0 0

2016 Season-Game Rests

2010 Season-Gaine Desis	
Unassisted Tackles	3 vs. Missour
Assisted Tackles	
Total Tackles	3 vs. Missour
Tackles For Loss	
Sacks	
Forced Fumbles	
Fumble Recoveries	
Interceptions	
Pass Breakups	

Career Bests

Unassisted Tackles	
Assisted Tackles	1 vs. Oklahoma State ('15)
Total Tackles	3 at Baylor ('15)
Tackles For Loss	
Forced Fumbles Fumble Recoveries Interceptions Pass Breakups 1 at	1 at Baylor ('15) 1 at Kansas ('15)
	(), ()


Douglas' Defensive Statistics

Year	GP	T/A/TT	TFL	Sacks	INT	PB	FF	FR	
2016	1	3/0/3	0	0	0	1	0	0	_
2015	11	6/2/8	0	0	1	1	1	0	
Totals	12	9/2/11	0	0	1	2	1	0	









Height: 5-11 | Weight: 203 | Class: Redshirt Senior Last School: Iowa | Hometown: Chicago, III

2016 Notes

Has played in one career game at WVU with one start
Had a tackle in his career debut against Missouri

2016 Game-By-Game

Zo io dailic by	aumo						
Opponent	UT/AT/TT	TFL	Sacks	FF	FR	Int	PBU
Missouri	1/0/1	0	0	0	0	0	0
Youngstown St.							
BYU							
Kansas State							
Texas Tech							
TCU.							
Oklahoma State)						
Kansas							
Texas							
Oklahoma							
Iowa State							
Baylor							
Totals	1/0/1	0	0	0	0	0	0

2016 Season-Game Bests

2010 Season-dame Desis	
Unassisted Tackles	1 vs. Missouri
Assisted Tackles	
Total Tackles	1 vs. Missouri
Tackles For Loss	
Sacks	
Forced Fumbles	
Fumble Recoveries	
Interceptions	
Pass Breakups	

Fleming's Defensive Statistics

Year	GP	T/A/TT	TFL	Sacks	INT	PB	FF	FR	
2016	1	1/0/1	0	0	0	0	0	0	



Height: 6-0 | Weight: 210 | Class: Redshirt Senior Last School: Mountain Ridge | Hometown: Frostburg, Md.

- 2016 Notes

 ✓ Has played in 39 career games with 10 starts
- ✓ Recorded four solo tackles and a pass breakup vs. Missouri

2016 Game-By-Game

2016 Game-By	-Game						
Opponent	UT/AT/TT	TFL	Sacks	FF	FR	Int	PBU
Missouri	4/0/4	0	0	0	0	0	1
Youngstown St.							
BYU							
Kansas State							
Texas Tech							
TCU.							
Oklahoma State)						
Kansas							
Texas							
Oklahoma							
Iowa State							
Baylor							
Totals	4/0/4	0	0	0	0	0	1

2016 Season-Game Bests


Unassisted Tackles	
Assisted Tackles	
Total Tackles	4 vs. Missouri
Tackles For Loss	
Sacks	
Forced Fumbles	
Fumble Recoveries	
Interceptions	
Pass Breakups	

Career Bests

Career Desis	
Unassisted Tackles	5 vs. OSU ('15),
	vs. Iowa State ('15)
Assisted Tackles	
Total Tackles	6 vs. OSU ('15)
Tackles For Loss	1 (4 times)
Sacks	1 vs. Towson ('14)
Forced Fumbles	1 at Kansas ('13)
Fumble Recoveries	1 at Kansas ('15)
Interceptions	
Pass Breakups2 vs.	

Harper's Defensive Statistics

Year	GP	T/A/TT	TFL	Sacks	INT	PB	FF	FR
2016	1	4/0/4	0	0	0	1	0	0
2015	13	29/7/36	3/10	0	0	4	0	1
2014	13	9/4/13	1/9	1/9	0	0	0	0
2013	12	6/4/10	0	0	0	0	1	0
Totals	39	48/15/63	4/19	1/9	0	5	1	1



Height: 6-1 | Weight: 300 | Class: Senior Last School: Chaminade-Julienne I Hometown: Dayton, Ohio.

2016 Notes

Has played in 26 career games with one start ✓ Earned his first career start and had six tackles, four solo, against Missouri

2016 Game-By-Game

Gaine						
UT/AT/TT	TFL	Sacks	FF	FR	Int	PBU
4/2/6	0	0	0	0	0	0
)						
4/2/6	0	0	0	0	0	0
	4/2/6	<u>UT/AT/TT</u> <u>TFL</u> 4/2/6 0	UT/AT/TT TFL Sacks 4/2/6 0 0	UT/AT/TT TFL Sacks FF 4/2/6 0 0 0	UT/AT/TT TFL Sacks FF FR 4/2/6 0 0 0 0 0	UT/AT/TT TFL Sacks FF FR Int 4/2/6 0 0 0 0 0 0

2016 Season-Game Bests

Unassisted Tackles	4 vs. Missouri
Assisted Tackles	2 vs. Missouri
Total Tackles	6 vs. Missouri
Tackles For Loss	
Sacks	
Forced Fumbles	
Fumble Recoveries	
Interceptions	
Pass Breakups	
·	


Career Bests

Unassisted Tackles	4 vs. Missouri ('15)
Assisted Tackles	2 at Oklahoma State ('14),
	vs. Missouri ('15)
Total Tackles	6 vs. Missouri ('15)
Tackles For Loss	1 (3 times)
Sacks	1 vs. Maryland ('15)
Forced Fumbles	
Fumble Recoveries	
	1 vs Liberty ('15)

Howard's Defensive Statistics

Year	GP	T/A/TT	TFL	Sacks	INT	PB	FF	FR
2016	1	4/2/6	0	0	0	0	0	0
2015	13	13/3/16	3/12	1/3	0	1	0	0
2014	8	2/2/4	0.5/1	0	0	0	0	0
2013	4	4/2/6	0	0	0	0	0	0
Totals	26	23/9/32	3.5/13	1/3	0	1	0	0





Height: 5-10 | Weight: 191 | Class: Redshirt Senior Last School: Thomas Worthington | Hometown: Worthington, Ohio.

2016 Notes

✓ Has played in 31 career games

✓ Had a solo tackle and a pass breakup vs. Missouri

2016 Game-By-Game

2010 Gaille-Dy	-Gaille						
Opponent	UT/AT/TT	TFL	Sacks	FF	FR	Int	PBU
Missouri	1/0/1	0	0	0	0	0	1
Youngstown St.							
BYU							
Kansas State							
Texas Tech							
TCU.							
Oklahoma State	9						
Kansas							
Texas							
Oklahoma							
Iowa State							
Baylor							
Totals	1/0/1	0	0	0	0	0	1

2016 Season-Game Bests	
Unaccipted Tookloo	

Unassisted fackles	I VS. IVIISSOUTI
Assisted Tackles	
Total Tackles	1 vs. Missouri
Tackles For Loss	
Sacks	
Forced Fumbles	
Fumble Recoveries	
Interceptions	
Pass Breakups	
•	

Assisted Tackles Total Tackles	
Tackles For Loss	0.5 vs. Georgia Southern ('15)
Forced FumblesFumble Recoveries	1 vs. Texas ('15) 1 vs. TCU ('12) 1 vs. Kansas ('15)

Kyeremeh's Defensive Statistics

Year	GP	T/A/TT	TFL	Sacks	INT	PB	FF	FR	
2016	1	1/0/1	0	0	0	1	0	0	
2015	13	15/5/20	0.5/1	0	1	1	1	0	
2014	4	1/0/1	0	0	0	0	0	0	
2012	13	11/5/16	0	0	0	2	0	1	
Totals	31	28/10/38	0.5/1	0	1	4	1	1	



Height: 5-11 | Weight: 223 | Class: Redshirt Freshman Last School: Winton Woods | Hometown: Cincinnati, Ohio

2016 Notes

✓ Has played in one career game

✓ Had four solo tackles in his career debut against Missouri

2016 Game-By-Game

Opponent	UT/AT/TT	TFL	Sacks	FF	FR	Int	PBU
Missouri	4/0/4	0	0	0	0	0	0
Youngstown St.							
BYU							
Kansas State							
Texas Tech							
TCU.							
Oklahoma State	!						
Kansas							
Texas							
Oklahoma							
Iowa State							
Baylor							
Totals	4/0/4	0	0	0	0	0	0

2016 Season-Game Bests

Unassisted Tackles	4 vs. Missouri
Assisted Tackles	
Total Tackles	4 vs. Missouri
Tackles For Loss	
Sacks	
Forced Fumbles	
Fumble Recoveries	
Interceptions	
Pass Breakups	

Long's Defensive Statistics

Year	GP	T/A/TT	TFL	Sacks	INT	PB	FF	FR	
2016	1	4/0/4	0	0	0	0	0	0	



Height: 6-2 | Weight: 275 | Class: Redshirt Senior Last School: Wylie I Hometown: Wylie, Texas

2016 Notes

✓ Has played in 36 career games and started 27

✓ Had a solo tackle against Missouri

2016 Game-By	-Game						
Opponent	UT/AT/TT	TFL	Sacks	FF	FR	Int	PBU
Missouri	1/0/1	0	0	0	0	0	0
Youngstown St.							
BYU							
Kansas State							
Texas Tech							
TCU.							
Oklahoma State	Э						
Kansas							
Texas							
Oklahoma							
Iowa State							
Baylor							
Totals	1/0/1	0	0	0	0	0	0

2016 Season-Game Bests

Lo 10 Codoon Gamo Booto	
Unassisted Tackles	1 vs. Missouri
Assisted Tackles	
Total Tackles	1 vs. Missouri
Tackles For Loss	
Sacks	
Forced Fumbles	
Fumble Recoveries	
Interceptions	
Pass Breakups	
·	

Career Bests	
Unassisted Tackles	6 at Kansas State ('15)
Assisted Tackles	5 vs. Alabama ('14)
Total Tackles	7 at TCU ('15)
Tackles For Loss	3 vs. TTU ('15)
	at K-State ('15)
Sacks	3 vs. Texas (15)
Forced Fumbles	
Fumble Recoveries	
Interceptions	
Pass Breakups	

Nwachukwu's Defensive Statistics

Year	GP	T/A/TT	TFL	Sacks	INT	PB	FF	FR	
2016	1	1/0/1	0	0	0	0	0	0	
2015	13	37/10/47	13/52	8.5/46	0	1	1	0	
2014	13	21/13/34	8/30	2/16	0	4	0	0	
2013	9	4/1/5	1/8	1/8	0	0	1	0	
Totals	36	63/24/87	22/90	11.5/70	0	5	2	0	



#HailWV







Height: 6-2 | Weight: 240 | Class: Junior Last School: Jensen Beach | Hometown: Stuart, Fla.

2016 Notes

√ Has played in 22 career games

2016 C	3ame-By	/-Game
Oppon	ent	UT/AT/

Opponent	UT/AT/TT	TFL	Sacks	FF	FR	Int	PBU
Missouri			DNP				
Youngstown St.							
BYU							
Kansas State							
Texas Tech							
TCU.							
Oklahoma State	Э						
Kansas							
Texas							
Oklahoma							
Iowa State							
Baylor							
Totals							

2016 Season-Game Bests

Preston's Defensive Statistics

10/8/18

11/9/20

T/A/TT TFL

3/7

GP

Year

2015 2014

Totals

Unassisted Tackles
Tackles For Loss
Sacks
Forced Fumbles
Fumble Recoveries
Interceptions
Pass Breakups
Career Bests

Unassisted Tackles	3 at Baylor ('15)
Assisted Tackles	3 at Baylor ('15)
Total Tackles	6 at Baylor ('15)
Tackles For Loss	2 at Baylor ('15)
Sacks	
Forced Fumbles	
Fumble Recoveries	
Interceptions	
Pass Breakups	

INT PB



Height: 5-8 | Weight: 184 | Class: Redshirt Senior Last School: Cisco JC | Hometown: Houston, Texas

2016 Notes

- Has played in 14 career games
 Had two tackles, both solo, against Missouri

2016 Game-By-Game

Opponent	UT/AT/TT	TFL	Sacks	FF	FR	Int	PBU
Missouri	2/0/2	0	0	0	0	0	0
Youngstown St.							
BYU							
Kansas State							
Texas Tech							
TCU.							
Oklahoma State)						
Kansas							
Texas							
Oklahoma							
Iowa State							
Baylor							
Totals	2/0/2	0	0	0	0	0	0

2016 Season-Game Bests

Unassisted Tackles	2 vs. Missouri
Assisted Tackles	
Total Tackles	2 vs. Missouri
Tackles For Loss	
Sacks	
Forced Fumbles	
Fumble Recoveries	
Interceptions	
Pass Breakups	
•	
Career Bests	

Unassisted Tackles	
Assisted Tackles	1 at TCU ('15)
Total Tackles	2 vs. Missouri ('16)
	at TCU ('15)
Tackles For Loss	
Sacks	
Forced Fumbles	
Fumble Recoveries	
Interceptions	
Pass Breakups	

Sharif's Defensive Statistics

Year	GP	T/A/TT	TFL	Sacks	INT	PB	FF	FR	
2016	1	2/0/2	0	0	0	0	0	0	
2015	13	5/1/6	0	0	0	0	0	0	
Totals	14	7/1/8	0	0	0	0	0	0	



Height: 6-4 | Weight: 267 | Class: Redshirt Freshman Last School: Lyman I Hometown: Longwood, Fla.

2016 Notes

- Has played in one career game
 Had six tackles, five solo, and forced a fumble in his career debut against Missouri

2016 Game-By-Game

Opponent	UT/AT/TT	TFL	Sacks	FF	FR	Int	PBU
Missouri	5/1/6	0	0	1	0	0	0
Youngstown St.							
BYU							
Kansas State							
Texas Tech							
TCU.							
Oklahoma State							
Kansas							
Texas							
Oklahoma							
Iowa State							
Baylor							
Totals	5/1/6	0	0	1	0	0	0

2016 Season-Game Bests

Unassisted Tackles	5 vs. Missouri
Assisted Tackles	1 vs. Missouri
Total Tackles	6 vs. Missouri
Tackles For Loss	
Sacks	
Forced Fumbles	
Fumble Recoveries	
Interceptions	
Pass Breakups	

Shuler	s Dete	ensive St	atistic	S					
Year	GP	T/A/TT	TFL	Sacks	INT	PB	FF	FR	
2016	1	5/1/6	0	0	0	0	1	0	





Height: 5-11 | Weight: 207 | Class: Senior Last School: Martin Luther King | Hometown: Lithonia, Ga.

2016 Notes

- ✓ Has played in 34 career games and started two
- ✓ Had five tackles, four solo, against Missouri

2016 Game-By-Game							
UT/AT/TT	TFL	Sacks	FF	FR	Int	PBU	
4/1/5	0	0	0	0	0	1	
Э							
4/1/5	0	0	0	0	0	1_	
	<u>UT/AT/TT</u> 4/1/5	<u>UT/AT/TT</u> <u>TFL</u> 4/1/5 0	<u>UT/AT/TT TFL Sacks</u> <u>4/1/5</u> 0 0	UT/AT/TT TFL Sacks FF 4/1/5 0 0 0	UT/AT/TT TFL Sacks FF FR 4/1/5 0 0 0 0 0	UT/AT/TT TFL Sacks FF FR Int 4/1/5 0 0 0 0 0 0	

2016 Season-Game Bests **Unassisted Tackles**

Unassisted Tackles	4 vs. Missouri
Assisted Tackles	1 vs. Missouri
Total Tackles	5 vs. Missouri
Tackles For Loss	
Sacks	
Forced Fumbles	
Fumble Recoveries	
Interceptions	
Pass Breakups	
•	

Career Bests Unassisted Tackles......7 vs. lowa State ('13)

13)
3)
(3)
3),
5)
5)
5)
es)

Tyler's Defensive Statistics

Year	GP	T/A/TT	TFL	Sacks	INT	PB	FF	FR
2016	1	4/1/5	0	0	0	1	0	0
2015	12	19/1/20	0	0	1/16	2	1	1
2014	13	7/2/9	0	0	0	0	0	0
2013	8	12/5/17	3/8	0	0	1	1	0
Totals	34	42/9/51	3/8	0	1/16	3	2	1



Height: 6-2 | Weight: 227 | Class: Redshirt Senior Last School: Hallandale | Hometown: Hollywood, Fla.

2016 Notes

✓ Has played in 31 career games with one start
✓ Made his first career start against Missouri

2016 Game-By	-Game						
Opponent	UT/AT/TT	TFL	Sacks	FF	FR	Int	PBU
Missouri	1/0/1	0	0	0	0	0	0
Youngstown St.							
BYU							
Kansas State							
Texas Tech							
TCU.							
Oklahoma State	9						
Kansas							
Texas							
Oklahoma							
Iowa State							
Baylor							
Totals	1/0/1	0	0	0	0	0	0

2016 Season-Game Bests

2010 Season-dame Desis	
Unassisted Tackles	1 vs. Missouri
Assisted Tackles	
Total Tackles	1 vs. Missouri
Tackles For Loss	
Sacks	
Forced Fumbles	
Fumble Recoveries	
Interceptions	
Pass Breakups	
•	
Career Bests	
Unassisted Tackles7 vs.	lowa State ('13)
Assisted Tackles 3 vs.	

Uliassisieu lackies	1 VS. 10Wa State (13)
Assisted Tackles	3 vs. Iowa State ('13)
Total Tackles	10 vs. Iowa State ('13)
Tackles For Loss	2.5 vs. lowa State ('13)
Sacks	
Forced Fumbles	1 vs. Iowa State ('13)
	vs. Iowa State ('15)
Fumble Recoveries	1. vs. Iowa State ('15)
Interceptions	1 vs. Maryland ('15)
Pass Breakups	1 vs. Iowa State ('13)
	at Kansas ('15)

Walter's Defensive Statistics

Year	GP	T/A/TT	TFL	Sacks	INT	PB	FF	FR	
2016	1	1/0/1	0	0	0	0	0	0	
2015	12	15/3/18	1/10	1/10	0	0	0	0	
2014	6	1/0/1	0	0	0	0	0	0	
2013	12	3/0/3	0	0	0	0	0	0	
Totals	31	20/3/23	1/10	1/10	0	0	0	0	



Height: 6-3 | Weight: 212 | Class: Junior Last School: Lackawanna College I Hometown: Macungie, Pa..

2016 Notes

✓ Has played in one career game with one start ✓ Was third on the team with seven tackles, all solo, including a tackle for a loss of two yards while making

2016 Game-By-Game

his first career start vs. Missouri

2016 Game-By-Game								
Opponent	UT/AT/TT	TFL	Sacks	FF	FR	Int	PBU	
Missouri	7/0/7	1/2	0	0	0	0	0	
Youngstown St.								
BYU								
Kansas State								
Texas Tech								
TCU.								
Oklahoma State)							
Kansas								
Texas								
Oklahoma								
Iowa State								
Baylor								
Totals	7/0/7	1/2	0	0	0	0	0	

2016 Season-Game Rests

2010 Season-Gaine Desis	
Unassisted Tackles	7 vs. Missour
Assisted Tackles	
Total Tackles	7 vs. Missour
Tackles For Loss	1 vs. Missour
Sacks	
Forced Fumbles	
Fumble Recoveries	
Interceptions	
Pass Breakups	

White's Defensive Statistics

Year	GP	T/A/TT	TFL	Sacks	INT	PB	FF	FR
2016	1	7/0/7	1/2	0	0	0	0	0





MOUNTAINEER SPECIAL TEAMS





Height: 5-8 | Weight: 180 | Class: Redshirt Junior Last School: Hurricane | Hometown: Hurricane, W.Va.

- Has played in six career games

 4-for-4 in field goals vs. Missouri with a long of 33 yards Seven kickoffs vs. Missouri, totalling 435 yards for a
- 62.1 average with four touchbacks

2016 FG SEQUEN	CE
Missouri	(19), (26), (21), (33)
Youngstown St.	
BYU	
Kansas State	
Texas Tech	
TCU.	
Oklahoma State	
Kansas	
Texas	
Oklahoma	
Iowa State	
Baylor	
Numbers in (paren	theses) indicate FG was made.

2016 Season-Game Bests

4 vs. Missouri
4 vs. Missouri
1.000 vs. Missouri
33 vs. Missouri
2 vs. Missouri
2 vs. Missouri
435 vs. Missouri
62.1 vs. Missouri
4 vs. Missouri

Molina's Field Goal Statistics

Year	FG/A	Pct.	1/29	30/39	40/49	50+	LG	
2016	4/4	1,000	3/3	1/1	0	0	33	
2015	0	0	0	0	0	0	0	
Totals	4/4	1,000	3/3	1/1	0	0	33	

Molina's Kickoff Statistics

Kickotts	Yards	Avg.	IB
7	435	62.1	4
8	510	63.8	3
15	945	63.0	7
	7 8	7 435 8 510	7 435 62.1 8 510 63.8



Height: 6-4 | Weight: 213 | Class: Redshirt Sophomore Last School: University | Hometown: Morgantown, W.Va.

- ✓ Played in his first career game vs. Missouri
- ✓ Booted five punts vs. Missouri for 227 yards and a 45.4 average
- ✓ Long punt went for 53 yards, and placed one punt .. inside the 20

2016 Game-By-Game

Opponent	Punts	Yds.	Avg.	Lg.	TB	FC	50+	I-20
Missouri	5	227	45.4	53	2	1	1	1
Youngstown St.								
BYU								
Kansas State								
Texas Tech								
TCU.								
Oklahoma State								
Kansas								
Texas								
Oklahoma								
Iowa State								
Baylor								
Totals	5	227	45.4	53	2	1	1	1

2016 Season-Game Bests

Most Punts	5 vs. Missouri
Longest Punt	53 vs Missouri
Best Punting Average	45.4 vs. Missouri
Punts Inside the 20-Yard Line	1 vs. Missouri
Punts of More Than 50 Yards	1 vs. Missouri

Kinney's Punting Statistics

Year	Punts	Yards	Avg.	Long	TB	FC	50+	I-20	
2016	5	227	45.4	53	2	1	1	1	_



Height: 6-0 | Weight: 198 | Class: Redshirt Junior Last School: Cleveland Heights | Hometown: Cleveland, Ohio

- Has played in 26 career games
 Returned two kickoffs vs. Missouri for 64 yards. Long return went for 34 yards

e Kick	off Retur	n Statis	tics	
No.	Yards	Avg.	TDs	Long
2	64	32.0	0	34
	No. 2	No. Yards 2 64	No. Yards Avg. 2 64 32.0	2 64 32.0 0

2016 Single-Game Bests

KICKOTT Heturns	2 vs. Missouri
Kickoff Return Yards	64 vs. Missouri
Touchdowns	0
Long Return	34 vs. Missouri

Career Bests

Baylor Totals

Kickoff Returns	5	at	Baylor	('15)
Kickoff Return Yards				
Touchdowns				
Long Return				

Gibson's Kickoff Return Statistics

Year	Games	No.	Yards	Avg.	TD	Long	
2016	1	2	64	32.0	0	34	
2015	13	11	361	32.8	1	100	
2014	12	13	250	19.2.	0	42	
Totals	26	26	675	26.0	1	100	_





Height: 6-2 | Weight: 203 | Class: Sophomore Last School: Colonial Forge | Hometown: Stafford, Va.

- 2016 Notes

 ✓ Has played in 14 career games
 ✓ Returned four punts vs. Missouri with a long of eight

2016	Game-By	/-Game	Punt	Return	Statistics

2010 Gaine-by-Gaine Full neturn Statistics									
Opponent	No.	Yards	Avg.	TDs	Long				
Missouri	4	7	1.8	0	8				
Youngstown St.									
BYU									
Kansas State									
Texas Tech									
Kansas									
TCH									
Oklahoma State									
Texas									
Oklahoma									
Iowa State									
Baylor									
Totals	4	7	1.8	0	8				

2016 Game-By-Game Kickoff Return Statistics

2016 Game-By-Gan	пе кіск	on Retur	n Statis	tics	
Opponent	No.	Yards	Avg.	TDs	Long
Missouri	0	00	0.0	0	0
Youngstown St.					
BYU					
Kansas State					
Texas Tech					
Kansas					
TCU					
Oklahoma State					
Texas					
Oklahoma					
Iowa State					
Baylor					
Totals	0	0	0.0	0	0

2016 Single-Game Bests

Punt Returns	4 VS. IVIISSOURI
Punt Return Yards	7 vs. Missouri
Touchdowns	0
Long Return	8 vs. Missouri
Kickoff Returns	0
Kickoff Return Yards	0
Touchdowns	0
Long Return	0
-	

Onwer Deale	
Career Bests	
Punt Returns	4 vs. Missouri ('16)
Punt Return Yards	21 vs. Arizona State ('15)
Touchdowns	
Long Return	21 vs. Arizona State ('15)
Kickoff Returns	3 at Baylor ('15)
Kickoff Return Yards	64 at Baylor ('15)
Touchdowns	
Long Return	35 at Kansas State ('15)

Jennings' Punt Return Statistics

Year	Games	No.	Yards	Avg.	TD	Long	
2016	1	4	7	1.8	0	8	
2015	13	13	69	5.3	0	21	
Totals	14	17	76	4.5	0	21	

Jennings' Kickoff Return Statistics

Year	Games	No.	Yards	Avg.	TD	Long
2016	0	0	0	0	0	0
2015	13	5	117	23.4	0	35
Totals	13	5	117	23.4	0	35









By The Mountaineers ...

30 Rushing Attempts: 31 by Andrew Buie at Texas/Oct. 6, 2012 40 Rushing Attempts: 40 by Quincy Wilson vs. Rutgers/Oct. 11, 2003 100 Rushing Yards: 101 by Justin Crawford vs. Missouri/Sept. 3, 2016 200 Rushing Yards: 344 by Tavon Austin vs. Oklahoma/Nov. 17, 2012 300 Rushing Yards: 344 by Tavon Austin vs. Oklahoma/Nov. 17, 2012

75-Yard Run (no touchdown): 79 by Noel Devine at Louisville/Nov. 22, 2008 75-Yard Touchdown Run: 76 by Charles Sims vs. Iowa State/Nov. 30, 2013 50-Yard Run (no touchdown): 52 by Wendell Smallwood at Baylor/Oct. 17, 2015 50-Yard Touchdown Run: 50 by Skyler Howard at Oklahoma/Oct. 3, 2015

2 Rushing Touchdowns: 2 by Wendell Smallwood and Rushel Shell at Kansas /Nov. 21, 2015

2 Rushing Touchdowns in Back-to-Back Games: 2 by Andrew Buie at Texas/ Oct. 6, 2012 and vs. Baylor/Sept. 29, 2012

3 Rushing Touchdowns: 3 by Charles Sims vs. Texas/Nov. 9, 2013

Double 100-Yard Rushers: 163 by Wendell Smallwood and 111 by Rushel Shell vs. Texas Tech/Nov. 7, 2015

Three 100-Yard Rushers: 129 by Skyler Howard, 115 by Wendell Smallwood and 108 by Rushel Shell at Kansas/Nov. 21, 2015

Double 200-Yard Rushers: by Pat White (220) and Steve Slaton (215) at Pitt/ Nov. 16, 2006

Two 100-Yard Rushers and Two 100-Yard Receivers: 123 by Wendell Smallwood and 110 by Rushel Shell and 123 by Kevin White and 109 by Jordan Thompson at Texas Tech/Oct. 11, 2014

30 Pass Completions: 36 by Clint Trickett at Texas/Nov. 8, 2014 20 Pass Completions: 23 by Skyler Howard vs. Missouri/Sept. 3, 2016 15 Pass Completions: 23 by Skyler Howard vs. Missouri/Sept. 3, 2016 Consecutive Completions: 21 by Geno Smith vs. Kansas/Dec. 1, 2012 60 Pass Attempts: 65 by Geno Smith vs. LSU/Sept. 24, 2011

50 Pass Attempts: 51 by Skyler Howard vs. Arizona State/Jan. 2, 2016 40 Pass Attempts: 51 by Skyler Howard vs. Arizona State/Jan. 2, 2016

35 Pass Attempts: 35 by Skyler Howard vs. Missouri/Sept. 3, 2016 30 Pass Attempts: 35 by Skyler Howard vs. Missouri/Sept. 3, 2016

3 Touchdown Passes: 5 by Skyler Howard vs. Arizona State/Jan. 2, 2016 4 Touchdown Passes: 5 by Skyler Howard vs. Arizona State/Jan. 2, 2016

5 Touchdown Passes: 5 by Skyler Howard vs. Arizona State/Jan. 2, 2016

6 Touchdown Passes: 8 by Geno Smith vs. Baylor/Sept. 29, 2012

300 Yards Passing: 532 by Skyler Howard vs. Arizona State/Jan. 2, 2016 **400 Yards Passing:** 532 by Skyler Howard vs. Arizona State/Jan. 2, 2016 500 Yards Passing: 532 by Skyler Howard vs. Arizona State/Jan. 2, 2016 600 Yards Passing: 656 by Geno Smith vs. Baylor/Sept. 29, 2012

100 Yards Rushing and Passing: by Skyler Howard (129/133) at Kansas/ Nov. 21, 2015

200 Yards Rushing and Passing: by Pat White (220/204) at Pitt/Nov. 16, 2006 100 Yards Rushing and Receiving: by Steve Slaton (215/130) at Pitt/Nov. 16, 2006 300 Yards Total Offense: 555 by Skyler Howard vs. Arizona State/Jan. 2, 2016 400 Yards Total Offense: 555 by Skyler Howard vs. Arizona State/Jan. 2, 2016

500 Yards Total Offense: 555 by Skyler Howard vs. Arizona State/Jan. 2, 2016

100 Yards Total Offense: 687 by Geno Smith vs. Baylor/Sept. 29, 2012 **15 Receptions:** 16 by Kevin White at Texas/Nov. 8, 2014 **10 Receptions:** 16 by Kevin White at Texas/Nov. 8, 2014 9 Receptions: 16 by Kevin White at Texas/Nov. 8, 2014

4 Touchdown Receptions: 4 by Stedman Bailey vs. Oklahoma/Nov. 17, 2012 3 Touchdown Receptions: 4 by Stedman Bailey vs. Oklahoma/Nov. 17, 2012

2 Touchdown Receptions: 2 by Shelton Gibson vs. Maryland/Sept. 26, 2015

Two Players with 2 Touchdown Receptions: 5 by Stedman Bailey and 2 by Tavon Austin vs. Baylor/Sept. 29, 2012

Double 100-Yard Receivers: 143 by Shelton Gibson and 116 by Ka'Raun White vs. Arizona State/ Jan. 2, 2016

Three 100-Yard Receivers: 303 by Stedman Bailey, 215 by Tavon Austin and 114 by J.D. Woods vs. Baylor/Sept. 29, 2012

100 Yards Receiving: 131 by Daikiel Shorts vs. Missouri/Sept. 3, 2016 150 Yards Receiving: 173 by Kevin White vs. Oklahoma/Sept. 20, 2014 200 Yards Receiving: 216 by Kevin White at Maryland/Sept. 13, 2014 75-Yard Touchdown Reception: 79 by Mario Alford from Clint Trickett at Oklahoma State/Oct. 25, 2014

50-Yard Touchdown Reception: 64 by Gary Jennings from Skyler Howard vs. Arizona State /Jan. 2, 2016 50-Yard Reception (no touchdown): 53 by Ka'Raun White from Skyler Howard vs. Arizona

State/Jan. 2, 2016

Rushing and Receiving Touchdown: by Charles Sims at TCU/Nov. 2, 2013 2 Rushing and 2 Receiving Touchdowns: by Steve Slaton at Pitt/Nov. 16, 2006 Kickoff Return For Touchdown: 100 yards by Shelton Gibson at Baylor/Oct. 17, 2015 Recovered an On-Sides Kick: Josh Lambert kicked the ball 11 yards, recovered by Jarrod Harper at Baylor/Oct. 17, 2015



ChristianBROWN





Returned Opening Kick for a Touchdown: 98 yards by Tavon Austin vs. UConn/ Oct. 24, 2009

Punt Return For Touchdown: 76 yards by Tavon Austin vs. TCU/Nov. 3, 2012

Punt Blocked and Returned For Touchdown: 1 yard by Thandi Smith

(blocked, picked up and returned) at Rutgers/Oct. 8, 2005

Punt Blocked: by Jarrod Harper at Maryland/Sept. 13, 2014

Punt Blocked For Touchdown: Blocked by Jerry White and recovered by Joe Hunter vs. UCF/Nov. 1, 2003

Punt Blocked For Safety: by Jarrod Harper at Maryland/Sept. 13, 2014 Interception Return For Touchdown: 32 yards by Terrell Chestnut at Kansas /Nov. 21, 2015

Interception Return For Touchdown by a Defensive Lineman: 19 yards by Keilen Dykes at Syracuse/Oct. 6, 2007

Two Interceptions Returned for Touchdown: by Shawn Hackett (41) and

Grant Wiley (22) vs. Boston College/Sept. 2, 2000 50-Yard Field Goal: 51 by Josh Lambert at TCU/Oct. 29, 2015 Field Goal Blocked: by Kyle Rose vs. Kansas State/Nov. 20, 2014 Missed an Extra Point: by Josh Lambert at Kansas State/Oct. 26, 2013

Two Interceptions in a Game: 3 by Karl Joseph vs. Georgia Southern/Sept. 5, 2015 Three Interceptions in a Game: 3 by Karl Joseph vs. Georgia Southern/Sept. 5, 2015 Three Interceptions in a Quarter: 3 by Karl Joseph vs. Georgia Southern/Sept. 5, 2015

Four Interceptions in a Game: 4 by Mike Slater vs. Kentucky/Nov. 1, 1969 Intercepted Fumble Returned For Touchdown: no instance yet found Fumble Returned For Touchdown: 42 yards by Jared Barber vs. Texas/ Nov. 14, 2014

Fumble Recovered For Touchdown: 0 yards by Karl Joseph at Baylor/ Oct. 4, 2013

Two-Point Conversion By Rush: Tavon Austin at Iowa State/Nov. 23, 2012 Two-Point Conversion By Pass: Jock Sanders from Geno Smith at Marshall/ Sept. 10, 2010

Defensive Extra Point: Matt Taffoni interception return at Pitt/Oct. 15, 1994

Extra Point Blocked: by Rick Sherrod at Maryland/Sept. 29, 2001 Team Gained 300 Yards Rushing: 426 at Kansas/Nov. 21, 2015

Team Gained 400 Yards Rushing: 426 at Kansas/Nov. 21, 2015

Team Gained 500 Yards Rushing: 517 vs. Connecticut/Nov. 24, 2007

Team Failed To Gain 100 Yards Rushing: 28 vs. Alabama/Aug. 30, 2014 Team Failed To Gain 50 Yards Rushing: 28 vs. Alabama/Aug. 30, 2014 Team Gained 300 Yards Passing: 532 vs. Arizona State/Jan. 2, 2016

Team Gained 400 Yards Passing: 532 vs. Arizona State/Jan. 2, 2016

Team Gained 500 Yards Passing: 532 vs. Arizona State/Jan. 2, 2016

Team Failed To Gain 100 Yards Passing: 62 vs. Maryland/Sept. 21, 2012 Team Gained 500 Yards Total Offense: 676 vs. Arizona State/Jan. 2, 2016

Team Gained 600 Yards Total Offense: 676 vs. Arizona State/Jan. 2, 2016

Team Gained 700 Yards Total Offense: 778 vs. Oklahoma/Nov. 17, 2012 Team Gained 800 Yards Total Offense: 807 vs. Baylor/Sept. 29, 2012

Team Failed To Gain 200 Yards Total Offense: 175 vs. Maryland/Sept. 21, 2013

Team Failed To Get A First Down: no instance yet found

Team Failed To Get A Rushing First Down: vs. Texas Western/Nov. 25, 1950 Team Failed To Get A Passing First Down: vs. South Carolina/Dec. 30, 1969

Team Failed to Get a Third Down Conversion: vs. Syracuse (0/10)/Dec. 29, 2012

Team Had Six Turnovers: two interceptions, four fumbles vs. Maryland/Sept. 21, 2013 Team Had Five Turnovers: three interceptions, two fumbles at Oklahoma/Oct. 3, 2015

Successful Fake Punt: 13-yard run by Nick O'Toole vs. Maryland/Sept. 26, 2015

Scored 70+ Points: 70 vs. Baylor/Sept. 29, 2012

Scored 60+ Points: 70 vs. Baylor/Sept. 29, 2012 Scored 50+ Points: 54 vs. Towson/Sept. 6, 2014

Scored 40+ Points: 43 vs. Arizona State/Jan. 2, 2016

Scored 30+ Points: 43 vs. Arizona State/Jan. 2, 2016

Scored 40+ points in a Half: 42 at Kansas/Nov. 21, 2015 Scored 30+ points in a Half: 42 at Kansas/Nov. 21, 2015

Scored 30+ points in a Quarter: 35 vs. Clemson (2nd)/Jan. 4, 2012

Shutout Recorded: 49-0 at Kansas/Nov. 21, 2015

Forced Four Turnovers in a Game: 4 at Kansas/Nov. 21, 2015 Forced Five Turnovers in a Game: 5 vs. Texas/Nov. 14, 2015

Forced Six Turnovers in a Game: 6 vs. Maryland/Sept. 26, 2015 Forced Eight Turnovers in a Game: 8 vs. Rutgers/Nov. 3, 2001

Safety Scored: Kyle Rose tackled Mason Rudolph of Oklahoma State in the end zone /Oct. 10, 2015

Two Safeties Scored: at Syracuse/Sept. 25, 2000

Played An Overtime Game: L/26-33 (OT) vs. Oklahoma State/Oct. 10, 2015 Played back-to-back Overtime Games: L 47-40 (1OT) vs. Texas/Nov. 9, 2013;

W 30-27 (1OT) at TCU/Nov. 2, 2013

Won Game Without An Offensive TD: at Syracuse/Sept. 5, 2005 Won Game Without a Rushing TD: vs. Arizona State/Jan. 2, 2016











#HailWV





Versus West Virginia ...

30 Rushing Attempts: 34 by Samaje Perine of Oklahoma/Sept. 20, 2014 100 Rushing Yards: 147 by D'Onta Foreman of Texas/Nov. 14, 2015 200 Rushing Yards: 242 by Samaje Perine of Oklahoma/Sept. 20, 2014

75-Yard Run: 75 by C.J. Brown of Maryland/Sept. 13, 2014

50-Yard Touchdown Run: 65 by D'Onta Foreman of Texas/Nov. 14, 2015 50-Yard Non-Touchdown Run: 55 by Brandon Ross of Maryland/Sept. 26, 2015

4 Rushing Touchdowns: 4 by Samaie Perine of Oklahoma/Sept. 20, 2014 3 Rushing Touchdowns: 3 by Johnathan Gray of Texas/Nov. 8, 2014 2 Players Rushing for 100 Yards: 126 by T.J. Yeldon and 113 by Derrick

Henry of Alabama/Aug. 30, 2014

20 Pass Completions: 23 by Drew Lock of Missouri/Sept. 3, 2016 30 Pass Completions: 32 by Trevone Boykin of TCU/Oct. 29, 2015 50 Pass Attempts: 51 by Drew Lock of Missouri/Sept. 3, 2016

40 Pass Attempts: 51 by Drew Lock of Missouri/Sept. 3, 2016 30 Pass Attempts: 51 by Drew Lock of Missouri/Sept. 3, 2016

3 Touchdown Passes: 4 by Mike Bercovici of Arizona State/Jan. 2, 2016 4 Touchdown Passes: 4 by Mike Bercovici of Arizona State/Jan. 2, 2016 5 Touchdown Passes: 5 by Seth Russell of Baylor/Oct. 17, 2015 300 Yards Passing: 418 by Mike Bercovici of Arizona State/Jan. 2, 2016

400 Yards Passing: 418 by Mike Bercovici of Arizona State/Jan. 2, 2016 500 Yards Passing: 554 by Landry Jones of Oklahoma/Nov. 17, 2012 100 Yards Rushing & 300 Yards Passing: by Seth Russell of Baylor (160/380)/Oct. 17, 2015

100 Yards Rushing & 200 Yards Passing: by Seth Russell of Baylor (160/380)/Oct. 17, 2015

100 Yards Rushing & 100 Yards Passing: by Seth Russell of Baylor (160/380)/Oct. 17, 2015

300 Yards Total Offense: 309 by Drew Lock of Missouri/Sept. 3, 2016 400 Yards Total Offense: 428 by Mike Bercovici of Arizona State/Jan. 2, 2016

500 Yards Total Offense: 540 by Seth Russell of Baylor/Oct. 17, 2015

10 Receptions: 11 by Josh Doctson of TCU/Oct. 29, 2015

2 Touchdown Receptions: 2 by Tim White of Arizona State/Jan. 2, 2016 3 Touchdown Receptions: 3 by Corey Coleman of Baylor/Oct. 17, 2015 4 Touchdown Receptions: 4 by Kenny Stills of Oklahoma/Nov. 17, 2012

100 Yards Receiving: 104 by J'Mon Moore and 102 by Chris Black of Missouri/ Sept. 3, 2016

150 Yards Receiving: 199 by Corey Coleman of Baylor/Oct. 17, 2015 200 Yards Receiving: 314 by Terrance Williams of Baylor/Sept. 29, 2012

Double 100-Yard Receivers: 104 by J'Mon Moore and 102 by Chris Black of Missouri/ Sept. 3, 2016

50-Yard Touchdown Reception: 58 by Gary Chambers of Arizona State/Jan. 2, 2016 75-Yard Touchdown Reception: 77 by Deante Burton of Kansas State/Dec. 5, 2015 50-Yard Reception (no touchdown): 50 by Corey Coleman of Baylor/Oct. 17, 2015 Rushing and Receiving Touchdown: 1 rushing & 1 receiving by Aaron Wimberly of Iowa State/Nov. 29, 2014

Passing and Rushing Touchdown: by Kody Cook of Kansas State/Dec. 5. 2015 Passing and Receiving Touchdown: by Trevor Knight of Oklahoma/ Sept. 20, 2014

Kickoff Return For Touchdown: 97 yards Morgan Burns of Kansas State/Dec. 5, 2015 Opening Kickoff Return for Touchdown: 100 yards by Mardy Gilyard of Cincinnati/Nov. 8, 2008

Punt Return For Touchdown: 43 yards by Tyler Lockett of Kansas State/ Nov. 20, 2014

2 Players Return Punts For Touchdown: by DeJuan Tribble (41) and Will Blackmon (71) of Boston College/Nov. 13, 2004

Punt Blocked: blocked by Morgan Burns of Kansas State/Dec. 5, 2015 Punt Blocked/Recovered in End Zone For Touchdown: blocked by Alex Lewis and recovered in end zone by Kareem Timbers of Wisconsin/ Aug. 30, 2003

Punt Blocked/Returned For Touchdown: blocked by Marcus Gildersleeve and returned 17 yards by Ricky Hall of Virginia Tech/ Oct. 31, 1998

Interception Return For Touchdown: 28 yards by A.J. Hendy of Maryland/ Sept. 21, 2013

50-Yard Field Goal: 57 by Jaden Oberkrom of TCU/Oct. 29, 2014 Field Goal Blocked: by Brandon Stewart of Kansas/Nov. 21, 2015



AdamPANKE)



MarcellLAZARD



Blocked Field Goal Returned For Touchdown: 82 yards by Andrew Johnson of Louisville/Nov. 5, 2011

Intercepted Fumble Returned For Touchdown: 75 yards by Tim Quense of Pitt/Oct. 1, 1983

Fumble Recovered/Returned For Touchdown: 41 yards by Jordan Thomas of Oklahoma/Oct. 3, 2015

Two-Point Conversion By Rush: by Davin Meggett of Maryland/ Sept. 17, 2011

Two-Point Conversion By Pass: by E.J. Bibbs from Grant Rohach of Iowa State/Nov. 30, 2013

Defensive Extra Point: Tim White of Arizona State returned a blocked extra point 98 yards for a two-point conversion/Jan. 2, 2016

Extra Point Blocked: by Ishmael Murphy-Richardson of Arizona State/Jan. 2, 2016

Punt Blocked For Safety: by Chris Nofoaiga of Idaho/Oct. 7, 2000 Team Gained 400 Yards Rushing: 468 by Baylor/Oct. 4, 2013 Team Gained 300 Yards Rushing: 304 by Baylor/Oct. 17, 2015 Team Gained 200 Yards Rushing: 304 by Baylor/Oct. 17, 2015

Team Failed To Gain 100 Yards Rushing: 98 at Kansas State/Dec. 5, 2015
Team Finished With Negative Rushing Yards: Minus-10 by Maryland/
Sept. 18, 2010

Team Gained 300 Yards Passing: 418 by Arizona State/Jan. 2, 2016 Team Gained 400 Yards Passing: 418 by Arizona State/Jan. 2, 2016

Team Failed To Gain 100 Yards Passing: 29 by Georgia Southern/Sept. 5, 2015 Team Failed To Gain 50 Yards Passing: 29 by Georgia Southern/Sept. 5, 2015 Team Gained 500 Yards Total Offense: 520 by Arizona State/Jan. 2, 2016 Team Gained 600 Yards Total Offense: 616 by TCU/Oct. 29, 2015

Team Gained 600 Yards Total Offense: 616 by TCU/Oct. 29, 2015
Team Gained 700 Yards Total Offense: 872 by Baylor/Oct. 5, 2013
Team Gained 800 Yards Total Offense: 872 by Baylor/Oct. 5, 2013
Team Failed To Gain 250 Yards Total Offense: 221 at Kansas/Nov. 21, 2015

Team Failed To Gain 200 Yards Total Offense: 221 at Kansas/Nov. 21, 2015
Team Failed To Gain 200 Yards Total Offense: 176 by Kansas/Oct. 4, 2014
Team Failed To Gain 100 Yards Total Offense: 90 by Putgers/

Team Failed To Gain 100 Yards Total Offense: 90 by Rutgers/ Oct. 12, 2002

Team Finished with 35 or more First Downs: 35 by TCU/Oct. 29, 2015 Team Finished with 30 or more First Downs: 35 by TCU/Oct. 29, 2015

Team Failed To Get A First Down: no instance yet found

Team Failed To Get A Rushing First Down: by Western Michigan/ Sept. 7, 1996

Team Failed To Get A Passing First Down: by Pitt/Oct. 10, 1981

Successful Fake Punt: by Kirby Van Der Kamp of Iowa State/Nov. 30, 2012

Team Scored 70+ Points: 73 by Baylor/Oct. 5, 2013
Team Scored 60+ Points: 62 by Baylor/Oct. 17, 2015
Team Scored 50+ Points: 62 by Baylor/Oct. 17, 2015
Team Scored 40+ Points: 42 by Arizona State/Jan. 2, 2016
Team Scored 30+ Points: 42 by Arizona State/Jan. 2, 2016
Shutout Recorded: 37-0 by Maryland/Sept. 21, 2013

Safety Scored: When WVU's Clint Trickett was sacked in the end zone by Texas' Cedric Reed/Nov. 8, 2014

Two Safeties Scored: When WVU's Geno Smith was tackled in the end zone by Syracuse's Cameron Lynch and Siriki Diabate, and when Smith was called for intentional grounding when he was being tackled by Brandon Sharpe/Dec. 29, 2012



MikeMOLINA





2016 MOUNTAINEER ROSTER

	2010 MUUNTAINEEK KU	ISIEK					
No.	Name	Pos.	Ht.	Wt.	CI.	Exp.	Hometown/High School/Previous College
1	Antonio Crawford	СВ	5-10	185	r-Sr.	RS	Tampa, Fla./H.B. Plant/Miami
1	Shelton Gibson	WR	6-0	198	r-Jr.	2vl	Cleveland, Ohio/Cleveland Heights
2	Jeremy Tyler	S	5-11	207	Sr.	3vl	Lithonia, Ga./Martin Luther King
2	Ka'Raun White	WR	6-1	200	r-Jr.	1vl	Macungie, Pa./Lackawanna College/Emmaus
3	Al-Rasheed Benton	LB	6-1	237	r-Jr.	2vl	Newark, N.J./Shabazz
3	Skyler Howard	QB	6-0	210	Sr.	2vl	Fort Worth, Texas/Brewer/Riverside City College
4	Mike Daniels	CB	5-10	205	Jr.	JC	Miami, Fla./South Dade/Globe Tech CC
4	Kennedy McKoy	RB	6-0	204	Fr.	HS	Lexington, N.C./North Davidson
5	Jovon Durante	WR	6-0	172	So.	1vl	Hollywood, Fla./Miramar
5	Xavier Preston	LB	6-2	240	Jr.	2vl	Stuart, Fla./Jensen Beach
6	Dravon Askew-Henry	S	5-11	200	Jr.	2vl	Aliquippa, Pa./Aliquippa
6	Daikiel Shorts Jr.	WR	6-1	202	Sr.	3vl	Clayton, N.J./Eastern Christian
7	Khairi Sharif	S	5-8	184	r-Sr.	1vl	Houston, Texas/Bellaire/Cisco JC
7	Brendan Ferns	LB	6-2	228	Fr.	HS	St. Clairsville, Ohio/St. Clairsville
7	Rushel Shell	RB	5-10	225	r-Sr.	2vl	
	Marcus Simms	WR	6-1	202	1-31. Fr.	HS	Hopewell, Pa./Hopewell/Pitt
8							Sandy Spring, Md./Sherwood
8	Kyzir White	S	6-3	212	Jr.	JC	Macungie, Pa./Emmaus/Lackawanna College
9	Steven Smothers	WR	5-9	158	Fr.	HS	Baltimore, Md./Franklin
9	Jovanni Stewart	S	5-8	195	Fr.	HS	Katy, Texas/Katy
10	Cody Saunders	QB	6-1	210	Fr.	HS	Panama City Beach, Fla./Arnold
10	Dylan Tonkery	S	6-0	208	Fr.	HS	Bridgeport, W.Va./Bridgeport
11	Chris Chugunov	QB	6-1	206	r-Fr.	RS	Skillman, N.J./Montgomery
11	David Long	LB	5-11	223	r-Fr.	RS	Cincinnati, Ohio/Winton Woods
12	Gary Jennings	WR	6-2	203	So.	1vl	Stafford, Va./Colonial Forge
13	Will Grier	QB	6-1	212	r-So.	TR	Davidson, N.C./Davidson Day School/Florida
13	Rasul Douglas	СВ	6-2	203	r-Sr.	1vl	East Orange, N.J./ East Orange/Nassau CC
14	Nana Kyeremeh	CB	5-10	191	r-Sr.	2vl	Worthington, Ohio/Thomas Worthington
15	Billy Kinney	K/P	6-4	213	r-So.	SQ	Morgantown, W.Va./University
15	Kody Shearer	S	5-9	163	Fr.	HS	Morgantown, W.Va./Morgantown
16	Toyous Avery	S	5-10	200	r-So.	HS	Covington, Ga./Newton/Coffeyville CC
16	William Crest Jr.	QB/RB	6-1	214	r-So.	1vl	Baltimore, Md./Dunbar
17	Mitch Chugunov	WR	6-0	168	Fr.	HS	Skillman, N.J./Montgomery
18	Marvin Gross Jr.	S	6-3	195	r-Jr.	2vl	Baltimore, Md./Dunbar
18	Chase Ridley	WR	5-8	142	Fr.	HS	Charlotte, N.C./Stone Bridge (Va.)
19	Elijah Battle	CB	5-11	189	Jr.	HS	Linden, N.J./Barringer/Dodge City CC
19	Evan Staley	K	6-0	177	Fr.	HS	Romney, W.Va./Hampshire
20	Elijah Drummond	TE/FB	6-0	220	Fr.	HS	Bridgeport, W.Va./Bridgeport
20	Jacquez Adams	CB	5-10	166	Fr.	HS	Reisterstown, Md./Milford Academy
22	Jarrod Harper	S	6-0	210	r-Sr.	3vl	Frostburg, Md./Mountain Ridge
23	Jordan Adams	СВ	5-11	176	r-Fr.	RS	Reisterstown, Md./Franklin
23	Jashawn Banks	RB	5-10	206	Fr.	TR	Ashburn, Va./Broad Run/Fork Union
24	Zayvion Lawson	RB	5-8	189	Fr.	HS	Lewisburg, W.Va./Greenbrier East
24	Maurice Fleming	СВ	5-11	203	r-Sr.	JC	Chicago, III./Currie Metropolitan/Iowa
25	Justin Crawford	RB	5-11	198	Jr.	JC	Columbus, Ga./Hardaway/Northwest Mississippi CC
26	Conner Watts	WR	5-10	206	Fr.	HS	Hurricane, W.Va./Hurricane
26	Deamonte Lindsay	S	6-2	197	r-Fr.	RS	Martinsburg, W.Va./Martinsburg
27	Chris Parry	WR	5-9	182	r-So.	SQ	Niles, Ohio/Niles
27	Sean Walters	LB	6-2	227	r-Sr.	2vl	Hollywood, Fla./Hallandale
28	Elijah Wellman	TE/FB	6-1	240	r-Jr.	2vl	Huntington, W.Va./Spring Valley
28	Jake Long	СВ	5-11	185	Fr.	HS	Columbus, Ohio/Hamilton Township
29	Sean Mahone	CB	5-11	202	Fr.	HS	Liberty Township, Ohio/Lakota West
30	Druw Bowen	WR	6-2	217	Fr.	HS	Charleston, W.Va./George Washington
30	Justin Arndt	LB	5-11	214	r-Sr.	3vl	Martinsburg, W.Va./Martinsburg
31	Zach Sandwisch	LB	6-2	222	Fr.	HS	Woodville, Ohio/Central Catholic
32	Dante Bonamico	S	5-8	180	Fr.	HS	Bridgeport, W.Va./Bridgeport
32	Martell Pettaway	RB	5-10	203	Fr.	HS	Detroit, Mich./Martin Luther King
33	Brandan Rivers	S	6-0	185	r-So.	SQ	Hubbard, Ohio/Hubbard
34	Jonah Campbell	LB	6-0	235	Fr.	HS	Morgantown, W.Va./Morgantown
	-	RB				RS	
35 36	Brady Watson		5-7	204	r-Fr.		Ridgeley, W.Va./Frankfort
36	Carter Walburn	LB CB	6-1 5-11	217	Fr.	HS	Martinsburg, W.Va./Martinsburg
37	Kevin Williams	CD	5-11	196	r-Fr.	RS	Pompano Beach, Fla./Blanche Ely



2016 MOUNTAINEER ROSTER

No	Namo	Doo	LI+	\A/+	CI	Evn	Hamatown/High School/Drovious College
38	Name Shane Commodore	Pos. S	Ht. 6-0	Wt. 207	CI. r-Jr.	Exp. SQ	Hometown/High School/Previous College Morgantown, W.Va./Morgantown
39	Mark Shaver	S	5-10	195	r-Jr.	RS	Huntington, W.Va./Huntington/Marshall
40	Shea Campbell	LB	6-0	226	r-Fr.	RS	Morgantown, W.Va./Morgantown
41	Osman Kamara	S	6-0	197	Fr.	HS	Harrisburg, Pa./Bishop McDevitt
41	Alex Brooks	TE/FB	5-11	235	r-Jr.	SQ	Cleveland, Ohio/Mayfield
42	Logan Thimons	LB	6-1	235	Fr.	HS	Sarver, Pa./Freeport Area
43	Luke Williams	LB	6-0	222	Fr.	HS	Parkersburg, W.Va./Parkersburg South
43	R.C. Brunstetter	LS	6-3	235	r-So.	RS	Mocksville, N.C./Davie
44	Hodari Christian II	LB	6-0	225	r-Jr.	SQ	McKeesport, Pa./McKeesport
45	Adam Hensley	LB	6-2	225	Fr.	HS	Centerville, Ohio/Centerville
46	Reese Donahue	DL	6-4	260	Fr.	HS	Ona, W.Va./Cabell Midland
47	Michael Ferns	TE/FB	6-2	245	r-So.	RS	St. Clairsville, Ohio/Michigan
48	Mike Molina	K	5-8	180	r-Jr.	SQ	Hurricane, W.Va./Hurricane
49	Darrien Howard	DL	6-1	300	Sr.	3vl	Dayton, Ohio/Chaminade-Julienne
50	Troy Lilly	LB	6-0	220	r-Fr.	RS	Beckley, W.Va./Woodrow Wilson
51	Kyle Poland	LS	6-1	230	Fr.	HS	Morgantown, W.Va./Morgantown
52	Max Chefren	LB	6-1	215	r-Fr.	RS	Parkersburg, W.Va./Parkersburg
52	Nick Meadows	LS	5-11	236	r-Jr.	SQ	Williamstown, W.Va./Williamstown
53	Colton McKivitz	OL	6-7	304	r-Fr.	RS	Jacobsburg, Ohio/Union Local
54	Ja'HShaun Seider	OL	6-3	287	r-Fr.	RS	Belle Glade, Fla./Glades Central
55 56	Yodny Cajuste	OL	6-5	304	r-So.	1vl	Miami, Fla./Miramar
56	Grant Lingafelter Adam Pankey	OL OL	6-6 6-5	308 316	r-Jr. r-Sr.	1vl 3vl	Chagrin Falls, Ohio/Chagrin Falls
57 59	Jonathan Szymczek	DL	6-3 6-2	215	1-31. Fr.	HS	Hamilton, Ohio/Hamilton Erie, Pa./Cathedral Prep
61	Zach Davis	OL	6-2	299	Fr.	HS	St. Mary's, W.Va./St. Mary's
62	Kyle Bosch	OL	6-5	304	r-Jr.	1vl	St. Charles, III./St. Francis/Michigan
63	Kyle Ayers	DL	5-11	301	Fr.	HS	Beckley, W.Va./Woodrow Wilson
65	Tyler Orlosky	OL	6-4	296	r-Sr.	3vl	Cleveland, Ohio/St. Edward
67	Alec Shriner	DL	6-4	300	r-Fr.	RS	Oviedo, Fla./Oviedo
68	Dontae Angus	OL	6-6	328	r-So.	SQ	Philadelphia, Pa./Martin Luther King
69	Brendan Willis	OL	6-3	282	r-Jr.	SQ	Centreville, Va./Centreville
70	D.J. Carozza	DL	5-11	305	r-Jr.	SQ	Parkersburg, W.Va./Parkersburg
70	Tony Matteo	OL	6-4	302	r-Sr.	2vl	Clinton, Ohio/Manchester
73	Josh Sills	OL	6-5	316	Fr.	HS	Byesville, Ohio/Meadowbrook
74	Sylvester Townes	OL	6-6	310	r-Sr.	SQ	Memphis, Tenn./Germantown/Coahoma CC
76	Chase Behrndt	DL	6-4	308	Fr.	HS	Wildwood, Mo./Lafayette
77	Marcell Lazard	OL	6-6	306	r-Jr.	1vl	Bloomfield, N.J./Bloomfield
78	Jacob Buccigossi	OL	6-3	294	Fr.	HS	Pittsburgh, Pa./North Hills
79	Matt Jones	OL	6-3	316	r-Fr.	RS	Hubbard, Ohio/Hubbard
80	Jonn Young	K/P	6-0	202	Fr.	HS	Advance, N.C./Davie
81	Trevon Wesco	TE/FB	6-4	261	r-So.	JC	Martinsburg, W.Va./Musselman/Lackawanna College
82	Devonte Mathis	WR	6-1	221	r-Sr.	2vl	Miami, Fla./Miramar
83	Seth Aungst	WR	6-2	200	Fr.	HS	Hollidaysburg, Pa./Hollidaysburgz
84	Matt Bezjak	TE/FB	6-5	245	Fr.	HS	Loveland, Ohio/Loveland
85	Ricky Rogers	WR	6-1	203	r-So.	SQ	Monroeville, Pa./Gateway
86	Josh Lambert	K	5-11	203	r-Sr.	3vl	Garland, Texas/Garland Fairmont, W.Va./Fairmont Senior
86	Nick Davisson Stone Wolfley	WR TE/FB	5-9 6-4	148 252	Fr. r-Fr.	HS	•
87 88	Adam Shuler II	DL	6-4 6-4	252 267	r-Fr. r-Fr.	RS RS	Morgantown, W.Va./Morgantown Longwood, Fla./Lyman
89	Rob Dowdy	OL	6-5	296	r-Fr.	RS	Westerville, Ohio/Westerville South
90	Matt Vucelik	TE/FB	5-11	221	r-Fr.	RS	McMechen, W.Va./Bishop Donahue
91	Nate Green	TE/FB	6-4	257	Fr.	HS	Wellsburg, W.Va./Brooke
92	Jon Lewis	DL	6-3	270	r-Jr.	SQ	Morgantown, W.Va./University
93	John Groh	DL	6-2	240	r-Fr.	RS	Lebanon, Pa./Lebanon Catholic
95	Christian Brown	DL	6-2	305	r-Sr.	3vl	Fort Myers, Fla./Bridgeton
96	Jaleel Fields	DL	6-1	295	r-So.	SQ	Aliquippa, Pa./Aliquippa
97	Noble Nwachukwu	DL	6-2	275	r-Sr.	3vl	Wylie, Texas/Wylie
98	Jeffery Pooler	DL	6-2	284	Fr.	HS	Dayton, Ohio/Dunbar
99	Xavier Pegues	DL	6-2	280	r-Jr.	RS	Oxford, Miss./ Oxford/Itawamba CC
	<u>-</u>						









WEST VIRGINIA'S 20-YARD PLAYS IN 2016

OFFENSE

29	J. Crawford rush (Missouri)
	Shorts pass from Howard (Missouri)
24	Shorts pass from Howard (Missouri)
23/TD	Shell rush (Missouri
22	Shell pass from Howard (Missouri)
20	Howard rush (Missouri)
20	Shell rush (Missouri)
20	Mathis pass from Howard (Missouri)

DEFENSE

SPECIAL TEAMS

34	Gibson kickoff return (Missouri)
33/FG	Molina field goal (Missouri)
	Gibson kickoff return (Missouri)
26/FG	Molina 26 field goal(Missouri)
	Molina field goal (Missouri)



WEST VIRGINIA OPPONENT'S 20-YARD PLAYS IN 2016

OFFENSE

42	Moore pass from Lock (Missouri)
	Black pass from Lock (Missouri)
25	Black pass from Lock (Missouri)
	Collins pass from Lock (Missouri)
	Zanders rush (Missouri)

DEFENSE

SPECIAL TEAMS

McCann field goal (Missouri)
Ross kickoff return (Missouri)
Crockett kickoff return (Missouri)







WEST VIRGINIA'S 2016 SCORING DRIVES

Opponent	Plavs	Yds	Time	Result
Missouri	11	60	4:59	Molina 19 FG
Missouri	9	88	2:50	Shell 23 rush
Missouri	10	67	3:25	Molina 26 FG
Missouri	8	70	2:19	J. Crawford 1 rush
Missouri	12	67	4:41	Molina 21 FG
Missouri	9	60	3:21	Molina 33 FG



WEST VIRGINIA OPPONENT'S 2016 SCORING DRIVES

Opponent	Plavs	Yds	Time	Result
Missouri	9	68	2:30	McCann 24 FG
Missouri	10	80	2:01	Black 8 pass from Lock











TOP GAME PERFORMANCES ...

WEST VIRGINIA 100-YARD RUSHERS

DateOpponentPlayerAtt. YardsAvg. TDLong9/3MissouriJustin Crawford211014.8129

100-YARD RECEIVERS

DateOpponentPlayerRec.YardsAvg.TDLong9/3MissouriDaikiel Shorts813116.4029

300-YARD PASSERS

Date Opponent Player Comp. Att. Yards TD Long

10+ TACKLES

Date Opponent Player Solo Assist Total TFL Sacks

OPPONENT 100-YARD RUSHERS

Date Opponent Player Att. Yards Avg. TD Long

100-YARD RECEIVERS

DateOpponent PlayerRec. YardsAvg. TDLong9/3MissouriJ'Mon Moore810413.00429/3MissouriChris Black610217.0126

300-YARD PASSERS

Date Opponent Player Comp. Att. Yards TD Long

10+ TACKLES

DateOpponentPlayerSoloAssistTotalTFLSacks9/3MissouriMichael Scherer10101/100

SPECIAL TEAMS TACKLES

Player	Total	UA/A	KO	Р	MO	YSU	BYU	KS	TT	TCU	OSU	KU	TX	OK	ISU	BU
Toyous Avery	1	1/0	0	1	1/0	0	0	0	0	0	0	0	0	0	0	0
Nana Kyeremeh	1	1/0	1	0	1/0	0	0	0	0	0	0	0	0	0	0	0
David Long	1	1/0	1	0	1/0	0	0	0	0	0	0	0	0	0	0	0
Khairi Sharif	1	1/0	1	0	1/0	0	0	0	0	0	0	0	0	0	0	0

				Overall	Conference		
Date	Opponent	S	core	Record	Record	Time	Attend
		-					
Sep 3, 2016	MISSOURI	W 2	6-11	1- 0- 0	0- 0- 0	3:27	60125

* indicates conference game

			FIRST I	OOWNS		RUSHING	PASSING		TOTAL OFFENSE	Return	Turn-
Opponent	Score	Total	Rush	Pass	Pen	Number-Yards	Comp-Att-Int	Yards	Plays-Yards	Yards	Overs
		/	/	/	/	/	/	/	/	/	/
MISSOURI	26-11	24/26	9/13	13/11	2/2	48-241 / 47-180	23-37- 2 / 24-53- 0	253/282	85-494 / 100-462	71/57	3/1
Totals	26-11	24/26	9/13	13/11	2/2	48-241 / 47-180	23-37- 2 / 24-53- 0	253/282	85-494 / 100-462	71/57	3/1

Note: Game totals are displayed in the format TEAM/OPPONENT for each category

The Automated ScoreBook West Virginia Overall Team Statistics (as of Sep 05, 2016) All games

Team Statistics	WVU	OPP
SCORING	26	11
Points Per Game	26.0	11.0
Points Off Turnovers	3	0
FIRST DOWNS	24	26
Rushing	9	13
Passing	13	11
Penalty	2	2
RUSHING YARDAGE	241	180
Yards gained rushing	262	193
Yards lost rushing	21	13
Rushing Attempts	48	47
Average Per Rush	5.0	3.8
Average Per Game	241.0	180.0
TDs Rushing	2	0
PASSING YARDAGE	253	282
Comp-Att-Int	23-37-2	24-53-0
	6.8	5.3
Average Per Pass		11.8
Average Per Catch	11.0	282.0
Average Per Game	253.0	
TDs Passing	0	1
TOTAL OFFENSE	494	462
Total Plays	85	100
Average Per Play	5.8	4.6
Average Per Game	494.0	462.0
KICK RETURNS: #-Yards	2-64	3-59
PUNT RETURNS: #-Yards	4-7	1-2
INT RETURNS: #-Yards	0-0	24
KICK RETURN AVERAGE	32.0	19.7
PUNT RETURN AVERAGE	1.8	2.0
INT RETURN AVERAGE	0.0	-2.0
FUMBLES-LOST	1-1	1-1
PENALTIES-Yards	4-45	6-51
Average Per Game	45.0	51.0
PUNTS-Yards	5-227	8-314
Average Per Punt	45.4	39.2
Net punt average	37.0	38.4
KICKOFFS-Yards	7-435	2-122
Average Per Kick	62.1	61.0
Net kick average	39.4	29.0
TIME OF POSSESSION/Game	34:13	25:47
3RD-DOWN Conversions	6/16	10/24
3rd-Down Pct	38%	42%
4TH-DOWN Conversions	0/0	1/3
4th-Down Pct	0%	33%
SACKS BY-Yards	1-9	0-0
MISC YARDS	0	0-0
TOUCHDOWNS SCORED	2	1
FIELD GOALS-ATTEMPTS	4-4	1-3
	0-0	1-3
ON-SIDE KICKS		
RED-ZONE SCORES	(5-5) 100%	(2-5) 40%
RED-ZONE TOUCHDOWNS	(1-5) 20%	(1-5) 20%
PAT-ATTEMPTS	(2-2) 100%	(0-0) 0%
ATTENDANCE	60125	0
Games/Avg Per Game	1/60125	0/0
Neutral Site Games		0/0

Score by Quarters	1st	2nd	3rd	4th	ОТ	Total
West Virginia	10	3	10	3	0	26
Opponents	0	3	0	8	0	11

The Automated ScoreBook West Virginia Overall Individual Statistics (as of Sep 05, 2016) All games

Rushing	gp att	gain loss	net avg td	lg avg/g	Punt Returns	no.	yds av	td	lg
Crawford, Justin	1 21	110 9	101 4.8 1	29 101.0	Jennings, Gary	4	7 1.8	0	8
Shell III, Rushel	1 16	95 5	90 5.6 1	23 90.0	Total	4	7 1.8	0	8
Howard, Skyler	1 7	35 0	35 5.0 0	20 35.0	Opponents	1	2 2.0	0	2
Wellman, Elijah	1 3	22 0	22 7.3 0	11 22.0					
Crest, William	1 1	0 7	-7 -7.0 0	0 -7.0	Interceptions	no.	yds av	td	lg
Total	1 48	262 21	241 5.0 2	29 241.0	Total	0	0.0	0	0
Opponents	1 47	193 13	180 3.8 0	21 180.0	Opponents	2	-4 -2.0	0	0
Passing	gp eff	ic comp-att-in	it pct yds	td lg avg/g	Kick Returns	no.	yds avç	td	lg
Howard, Skyler	1 120.7	72 23-35-1	65.7 253	0 29 253.0	Gibson, Shelton	2	64 32.0	0	34
Chugunov, Chris	1 -100.0	00 0-2-1	0.0 0	0 0 0.0	Total	2	64 32.0	0	34
Total	1 108.7	79 23-37-2	62.2 253	0 29 253.0	Opponents	3	59 19.7	0	23
Opponents	1 96.2	20 24-53-0	45.3 282	1 42 282.0					
					Fumble Returns	no.	yds avg	td	lg
Receiving	gp no.	yds avg	td lg avg/		Total	0	0.0	0	0
Shorts Jr., Daikiel	1 8	131 16.4	0 29 131.	.0	Opponents	0	0.0	0	0
Gibson, Shelton	1 6	39 6.5	0 11 39.	0					
Crawford, Justin	1 5	9 1.8	0 10 9.	0					
White, Ka'Raun	1 2	32 16.0	0 25 32.	0					
Shell III, Rushel	1 1	22 22.0	0 22 22.	0					
Mathis, Devonte	1 1	20 20.0	0 20 20.	0					
Total	1 23	253 11.0	0 29 253.						
Opponents	1 24	282 11.8	1 42 282.	0					

The Automated ScoreBook West Virginia Overall Individual Statistics (as of Sep 05, 2016) All games

				PAT				
Scoring	td	fg	kick	rush	rcv pass	dxp	saf	pts
Molina, Mike	-	4-4	2-2	-		-	-	14
Shell III, Rushel	1	-	-	-		-	-	6
Crawford, Justin	1	-	-	-		-	-	6
Total	2	4-4	2-2	-		-	-	26
Opponents	1	1-3	-	-	1 1-1	-	-	11

Total Offices	_	mlassa	مامدس		tatal	
Total Offense	g	plays	rush	pass	total	avg/g
Howard, Skyler	1	42	35	253	288	288.0
Crawford, Justin	1	21	101	0	101	101.0
Shell III, Rushel	1	16	90	0	90	90.0
Wellman, Elijah	1	3	22	0	22	22.0
Crest, William	1	1	-7	0	-7	-7.0
Total	1	85	241	253	494	494.0
Opponents	1	100	180	282	462	462.0

Field Goals	fg	pct. 01-19	20-29	30-39	40-49	50-99	lg	blk
Molina, Mike	4-4	100.0 1-1	2-2	1-1	0-0	0-0	33	0
FG Sequence	West \	Virginia		Орро	nents			
Missouri	(19),(2	26),(21),(33)		(24),2	24,42			

no.	yas	avg	ıg	เม	IC	120	50+	DIK
5	227	45.4	53	2	1	1	1	0
5	227	45.4	53	2	1	1	1	0
8	314	39.2	50	0	0	3	1	0
	5 5	5 227 5 227	5 227 45.4 5 227 45.4	5 227 45.4 53 5 227 45.4 53	5 227 45.4 53 2 5 227 45.4 53 2	5 227 45.4 53 2 1 5 227 45.4 53 2 1	5 227 45.4 53 2 1 1 5 227 45.4 53 2 1 1	5 227 45.4 53 2 1 1 1 5 227 45.4 53 2 1 1 1 5 227 45.4 53 2 1 1 1 8 314 39.2 50 0 0 3 1

Kickoffs	no.	yds	avg	tb	ob	retn	net	ydin	
Molina, Mike	7	435	62.1	4	0				
Total	7	435	62.1	4	0	19.7	39.4	25	
Opponents	2	122	61.0	0	0	32.0	29.0	36	

Numbers in (parentheses) indicate field goal was made.

The Automated ScoreBook West Virginia Overall Individual Statistics (as of Sep 05, 2016) All games

All Purpose	g	rush	rcv	pr	kr	ir	total	avg/g
Shorts Jr., Daiki	1	0	131	0	0	0	131	131.0
Shell III, Rushel	1	90	22	0	0	0	112	112.0
Crawford, Justin	1	101	9	0	0	0	110	110.0
Gibson, Shelton	1	0	39	0	64	0	103	103.0
Howard, Skyler	1	35	0	0	0	0	35	35.0
White, Ka'Raun	1	0	32	0	0	0	32	32.0
Wellman, Elijah	1	22	0	0	0	0	22	22.0
Mathis, Devonte	1	0	20	0	0	0	20	20.0
Jennings, Gary	1	0	0	7	0	0	7	7.0
Crest, William	1	-7	0	0	0	0	-7	-7.0
Total	1	241	253	7	64	0	565	565.0
Opponents	1	180	282	2	59	-4	519	519.0

The Automated ScoreBook West Virginia Overall Defensive Statistics (as of Sep 05, 2016) All games

				Ta	ckles		Sacks	Pass d	efense		Fumbles		blkd	
##	Defensive Leaders	gp	ua	a	tot	tfl/yds	no-yds	int-yds	brup	qbh	rcv-yds	ff	kick	saf
30	Arndt, Justin	1	6	2	8	2.0-11	1.0-9							
1D	Crawford, Antonio	1	8		8				1					
8D	White, Kyzir	1	7		7	1.0-2								
49	Howard, Darrien	1	4	2	6									
88	Shuler, Adam	1	5	1	6							1		
3D	Benton, Al-Rasheed	1	4	1	5									
2D	Tyler, Jeremy	1	4	1	5				1					
1E	Long, David	1	4		4									
1B	Avery, Toyous	1	4		4				1					
22	Harper, Jarrod	1	4		4				1					
95	Brown, Christian	1	1	2	3						1-0			
13	Douglas, Rasul	1	3		3				1					
92	Lewis, Jon	1	1	1	2									
2E	Shariff, Khairi	1	2		2									
46	Donahue, Reese	1	1		1									
44	Christian II, Hodari	1	1		1									
97	Nwachukwu, Noble	1	1		1									
5	Durante, Jovon	1	1		1									
31	Sandwisch, Zach	1	1		1									
24	Fleming, Maurice	1	1		1									
27	Walters, Sean	1	1		1									
14	Kyeremeh, Nana	1	1		1				1					
	Total	1	65	10	75	3-13	1-9		6		1-0	1		
	Opponents	1	69	6	75	6-15	0-0	24	1		1-0			

The Automated ScoreBook West Virginia Individual Season/Career Statistics (as of Sep 05, 2016) All games

	SEASON	CAREER
Rushing	gp att gain loss net avg td lg avg/g	gp att gain loss net avg td lg avg/g
Crawford, Justin	1 21 110 9 101 4.8 1 29 101.0	1 21 110 9 101 4.8 1 29 101.0
Shell III, Rushel	1 16 95 5 90 5.6 1 23 90.0	26 353 1666 80 1586 4.5 16 54 61.0
Howard, Skyler	1 7 35 0 35 5.0 0 20 35.0	18 186 933 256 677 3.6 6 50 37.6
Wellman, Elijah	1 3 22 0 22 7.3 0 11 22.0	26 19 104 5 99 5.2 1 17 3.8
Crest, William	1 1 0 7 -7 -7.0 0 0 -7.0	13 26 158 31 127 4.9 2 28 9.8
Total	1 48 262 21 241 5.0 2 29 241.0	13 20 130 31 127 4.7 2 20 7.0
Opponents	1 47 193 13 180 3.8 0 21 180.0	
Passing	gp effic comp-att-int pct yds td lg avg	
Howard, Skyler	1 120.72 23-35-1 65.7 253 0 29 253	
Chugunov, Chris		<u>0.0</u> 1 -100.00 0-2-1 0.0 0 0 0.0
Total	1 108.79 23-37-2 62.2 253 0 29 253	
Opponents	1 96.20 24-53-0 45.3 282 1 42 282	2.0
Receiving	gp no. yds avg td lg avg/g	gp no. yds avg td lg avg/g
Shorts Jr., Daikiel	1 8 131 16.4 0 29 131.0	39 122 1500 12.3 9 38 38.5
Gibson, Shelton	1 6 39 6.5 0 11 39.0	26 47 986 21.0 9 70 37.9
Crawford, Justin	1 5 9 1.8 0 10 9.0	1 5 9 1.8 0 10 9.0
White, Ka'Raun	1 2 32 16.0 0 25 32.0	10 17 307 18.1 0 53 30.7
Shell III, Rushel	1 1 22 22.0 0 22 22.0	26 38 263 6.9 0 22 10.1
Mathis, Devonte	1 1 20 20.0 0 20 20.0	27 14 149 10.6 0 20 5.5
Total	1 23 253 11.0 0 29 253.0	
Opponents	1 24 282 11.8 1 42 282.0	
Total Offense	a playe much page total avada	a place such page total guala
Howard, Skyler	g plays rush pass total avg/g 1 42 35 253 288 288.0	g plays rush pass total avg/g 18 734 677 4227 4904 272.4
	1 21 101 0 101 101.0	1 21 101 0 101 101.0
Crawford, Justin		
Shell III, Rushel		26 353 1586 0 1586 61.0 26 19 99 0 99 3.8
Wellman, Elijah		
Crest, William	1 1 -7 0 -7 -7.0 1 85 241 253 494 494.0	13 55 127 131 258 19.8
Total		
Opponents	1 100 180 282 462 462.0	
	PAT	PAT
Scoring	td fg kick rush rcv pass dxp saf pts	td fg kick rush rcv pass dxp saf pts
Molina, Mike	- 4-4 2-2 14	- 4-4 4-4 16
Shell III, Rushel	1 - 6	16 96
Crawford, Justin	1 6	1 6
Total	2 4-4 2-2 26	
Opponents	1 1-3 1 1-1 11	
Punt Returns	no. yds avg td lg	no. yds avg td lg
Jennings, Gary	4 7 1.8 0 8	no. yds avg td lg 17 76 4.5 0 21
Total	4 7 1.8 0 8	
Opponents	1 2 2.0 0 2	
Kick Returns	no. yds avg td lg	no. yds avg td lg
Gibson, Shelton	2 64 32.0 0 34	26 675 26.0 1 100
Total	2 64 32.0 0 34	
Opponents	3 59 19.7 0 23	
Interceptions	no. yds avg td lg	no. yds avg td lg
Total	0 0 0.0 0 0	. <i>)</i>
Opponents	2 -4 -2.0 0 0	
Орропопіз	2 1 2.0 0	
Fumble Returns	no. yds avg td Ig	no. yds avg td lg
Total	0 0 0.0 0 0	
Opponents	0 0 0.0 0 0	

The Automated ScoreBook West Virginia Individual Season/Career Statistics (as of Sep 05, 2016) All games

									9								
			SEAS	SON								CAREE	R				
All Purpose	g	rush	rcv	pr	kr	ir	total	avg/g		g	rush	rcv	pr	kr	ir	total	avg/g
Shorts Jr., Daikie	1	0	131	0	0	0	131	131.0		39	0	1500	0	0	0	1500	38.5
Shell III, Rushel	1	90	22	0	0	0	112	112.0		26	1586	263	3	61	0	1913	73.6
Crawford, Justin	1	101	9	0	0	0	110	110.0		1	101	9	0	0	0	110	110.0
Gibson, Shelton	1	0	39	0	64	0	103	103.0		26	0	986	0	675	0	1661	63.9
Howard, Skyler	1	35	0	0	0	0	35	35.0		18	677	0	0	0	0	677	37.6
White, Ka'Raun	1	0	32	0	0	0	32	32.0		10	0	307	0	0	0	307	30.7
Wellman, Elijah	1	22	0	0	0	0	22	22.0		26	99	27	0	0	0	126	4.8
Mathis, Devonte	1	0	20	0	0	0	20	20.0		27	0	149	0	0	0	149	5.5
Jennings, Gary	1	0	0	7	0	0	7	7.0		14	0	116	76	117	0	309	22.1
Crest, William	1	-7	0	0	0	0	-7	-7.0		13	127	29	0	0	0	156	12.0
Total	1	241	253	7	64	0	565										
Opponents	1	180	282	2	59	-4	519	519.0									
Field Goals Molina, Mike Total			tt good 4 4 4 4	33	B 0 B 0					<u>att</u> 4	good 4	long 33	blkd 0				
Opponents			3 1	24	1 0												
Punting				no.	yds av	g Ig	blk			no.	yds	avg l	j blk				
Kinney, Billy					227 45.4		0			5	227	45.4 53					
Total				5	227 45.4	4 53	0										
Opponents				8	314 39.2	2 50	0										
Kickoffs		no.	yds av	vg tb	ob					no.	yds	avg tl	o ob				
Molina, Mike		7	435 62		0					15			7 0				
Total		7	435 62	.1 4	0												
Opponents		2	122 61	.0 0	0												
## Defensive Le	ader	s	gp	ua	a total	tf	Lsac	k int pbu	fr	ff blk	gp	ua	a tota	al tfl	sack	int pb	u fr 1
30 Arndt, Justin			9F	6	2 8						36			5 2.0	1.0		. 1
1D Crawford, Ar		0	1	8	. 8			1			1	8		8 0.0			1 .
8D White, Kyzir		-	1	7	. 7						1	7		7 1.0			
88 Shuler, Adan	n		1	5	1 6					1 .	1	5		6 0.0			
49 Howard Dar			1	4	2 6						26	23		2 3.5	1.0		1

##	Defensive Leaders	gp	ua	а	total	tfl	sack	int p	bu	fr	ff I	blk	gp	ua	а	total	tfl	sack	int p	bu	fr	ff b	blk
30	Arndt, Justin	1	6	2	8	2.0	1.0						36	23	12	35	2.0	1.0			1	1	
1D	Crawford, Antonio	1	8		8	0.0			1				1	8		8	0.0			1			
8D	White, Kyzir	1	7		7	1.0							1	7		7	1.0						
88	Shuler, Adam	1	5	1	6	0.0					1		1	5	1	6	0.0					1	
49	Howard, Darrien	1	4	2	6	0.0							26	23	9	32	3.5	1.0		1			
2D	Tyler, Jeremy	1	4	1	5	0.0			1				34	42	9	51	3.0		1	4	1	2	
3D	Benton, Al-Rasheed	1	4	1	5	0.0							27	21	11	32	4.0						
22	Harper, Jarrod	1	4		4	0.0			1				39	48	15	63	4.0	1.0		5	1	1	1
1B	Avery, Toyous	1	4		4	0.0			1				1	4		4	0.0			1			
1E	Long, David	1	4		4	0.0							1	4		4	0.0						
95	Brown, Christian	1	1	2	3	0.0				1			41	47	24	71	6.5	2.0		1	1	1	
13	Douglas, Rasul	1	3		3	0.0			1				12	9	2	11	0.0		1	2		1	
92	Lewis, Jon	1	1	1	2	0.0							15	4	6	10	0.0						
2E	Shariff, Khairi	1	2		2	0.0							14	7	1	8	0.0						
14	Kyeremeh, Nana	1	1		1	0.0			1				31	28	10	38	0.5		1	4	1	1	
27	Walters, Sean	1	1		1	0.0							31	20	3	23	1.0	1.0					
44	Christian II, Hodari	1	1		1	0.0							10	4		4	0.0					1	
31	Sandwisch, Zach	1	1		1	0.0							1	1		1	0.0						
97	Nwachukwu, Noble	1	1		1	0.0							36	63	24	87	22.0	11.5		5		2	
5	Durante, Jovon	1	1		1	0.0							13	1		1	0.0						
46	Donahue, Reese	1	1		1	0.0							1	1		1	0.0						
24	Fleming, Maurice	1	1		1	0.0							1	1		1	0.0						
	Total	1	65	10	75	3	1		6	1	1												
	Opponents	1	69	6	75	6	0	2	1	1													

The Automated ScoreBook West Virginia Team Game-by-Game (as of Sep 05, 2016) All games

TEAM STATISTICS

			Rushin	g	ı	Receivir	ng	Pas	sing		K	ick Ret	urns		Pu	nt Reti	urns		tot
Date	Opponent	no.	yds	td Ig	no.	yds	td Ig	cmp-att-int	yds	td I	g no.	yds	td	Ig	no.	yds	td	Ig	off
Sep 3	MISSOURI	48	241	2 29	23	253	0 29	23-37-2	253	0 2	9 2	64	0	34	4	7	0	8	494
		48	241	2 29	23	253	0 29	23-37-2	253	0 2	9 2	64	0	34	4	7	0	8	494
Opponent	ts	47	180	0 21	24	282	1 42	24-53-0	282	1 4	2 3	59	0	23	1	2	0	2	462

Games: 1 • Avg/rush: 5.0 • Avg/catch: 11.0 • Pass effic: 108.79 • KR avg: 32.0 • PR avg: 1.8 • All purpose avg/game: 565.0 • Total offense avg/gm: 494.0

		Ta	ckles		Sacks	Fur	mble	Pass	Defens	e	blkd	PAT A	Attempt	ts		off	
Date Opponent	ua	a	total	tfl-yds	no-yds	ff	fr-yds	int-yds	qbh	brup	kick	kick	rush	rcv	saf	t/o	pts
Sep 3 MISSOURI	65	10	75	3.0-13	1.0-9	1	1-0	0-0	0	6	0	2-2	0	0	0	3	26
-	65	10	75	3.0-13	1.0-9	1	1-0	0-0	0	6	0	2-2	0	0	0	3	26
Opponents	69	6	75	6.0-15	0.0-0	0	1-0	24	0	1	0	0-0	0	1	0	0	11

				Pun	iting					Field	Goals			Kid	ckoffs		
Date Opponent	no.	yds	avg	long	blkd	tb	fc	50+	i20	md-att	long b	lkd	no.	yds	avg	tb	ob
Sep 3 MISSOURI	5	227	45.4	53	0	2	1	1	1	4-4	33	0	7	435	62.1	4	0
	5	227	45.4	53	0	2	1	1	1	4-4	33	0	7	435	62.1	4	0
Opponents	8	314	39.2	50	0	0	0	1	3	1-3	24	0	2	122	61.0	0	0

The Automated ScoreBook West Virginia Opponent Game-by-Game (as of Sep 05, 2016) All games

OPPONENT STATISTICS

			Rushin	g		F	Receivir	ng		Pas	sing			Kic	k Reti	urns		Pu	nt Reti	urns		tot
Date	Opponent	no.	yds	td	lg	no.	yds	td	lg	cmp-att-int	yds	td	lg	no.	yds	td	Ig	no.	yds	td	Ig	off
Sep 3	MISSOURI	47	180	0	21	24	282	1	42	24-53-0	282	1	42	3	59	0	23	1	2	0	2	462
		47	180	0	21	24	282	1	42	24-53-0	282	1	42	3	59	0	23	1	2	0	2	462
West Virg	jinia	48	241	2	29	23	253	0	29	23-37-2	253	0	29	2	64	0	34	4	7	0	8	494

Games: 1 • Avg/rush: 3.8 • Avg/catch: 11.8 • Pass effic: 96.20 • KR avg: 19.7 • PR avg: 2.0 • All purpose avg/game: 519.0 • Total offense avg/gm: 462.0

		Ta	ckles		Sacks	Fur	mble	Pass	Defens	e	blkd	PAT A	Attempt	ts		off	
Date Opponent	ua	a	total	tfl-yds	no-yds	ff	fr-yds	int-yds	qbh	brup	kick	kick	rush	rcv	saf	t/o	pts
Sep 3 MISSOURI	69	6	75	6.0-15	0.0-0	0	1-0	24	0	1	0	0-0	0	1	0	0	11
-	69	6	75	6.0-15	0.0-0	0	1-0	24	0	1	0	0-0	0	1	0	0	11
West Virginia	65	10	75	3.0-13	1.0-9	1	1-0	0-0	0	6	0	2-2	0	0	0	3	26

				Pun	iting					Field	Goals		Ki	ckoffs		
Date Opponent	no.	yds	avg	long	blkd	tb	fc	50+	i20	md-att	long blkd	no.	yds	avg	tb	ob
Sep 3 MISSOURI	8	314	39.2	50	0	0	0	1	3	1-3	24 C	2	122	61.0	0	0
	8	314	39.2	50	0	0	0	1	3	1-3	24 C	2	122	61.0	0	0
West Virginia	5	227	45.4	53	0	2	1	1	1	4-4	33 0	7	435	62.1	4	0

The Automated ScoreBook West Virginia Red-Zone Results (as of Sep 05, 2016) All games

West Virginia Inside Opponent Red-Zone

				Times	Times	Total		Rush	Pass	FGs		Failed	to scor	re inside	RZ	
Date	Opponent		Score	In RZ	Scored	Pts	TDs	TDs	TDs	Made	FGA	Down	Int	Fumb	Half	Game
Sep 3, 2016	MISSOURI	W	26-11	5	5	19	1	1	0	4	0	0	0	0	0	0
	Totals			5	5	19	1	1	0	4	0	0	0	0	0	0
	5 of 5 (100.0%)									·						

Opponents Inside West Virginia Red-Zone

				Times	Times	Total		Rush	Pass	FGs		Failed	to sco	re inside	· RZ	
Date	Opponent		Score	In RZ	Scored	Pts	TDs	TDs	TDs	Made	FGA	Down	Int	Fumb	Half	Game
Sep 3, 2016	MISSOURI	W	26-11	5	2	11	1	0	1	1	2	1	0	0	0	0
	Totals			5	2	11	1	0	1	1	2	1	0	0	0	0

2 of 5 (40.0%)

The Automated ScoreBook West Virginia By-Quarter Statistics (as of Sep 05, 2016) All games

3rd-Down Conversions

Date	Opponent		Score	Overa	all	1st Q	tr .	2nd C	2tr	3rd Q)tr	4th C	tr	Overtin	ne
Sep 3, 2016	MISSOURI	W	26-11	6-16	37.5	2-4	50.0	1-5	20.0	3-5	60.0	0-2	0.0		
•	West Virginia			6-16	37.5	2-4	50.0	1-5	20.0	3-5	60.0	0-2	0.0	0-0	0.0
	Opponents			10-24	41.7	1-5	20.0	3-6	50.0	1-4	25.0	5-9	55.6	0-0	0.0

4th-Down Conversions

Date	Opponent		Score	Overa	ıll	1st Qt	tr	2nd Q	tr	3rd Qt	tr	4th Q	tr	Overtin	ne
Sep 3, 2016	MISSOURI	W	26-11	0-0	0.0	0-0	0.0	0-0	0.0	0-0	0.0	0-0	0.0		
	West Virginia			0-0	0.0	0-0	0.0	0-0	0.0	0-0	0.0	0-0	0.0	0-0	0.0
	Opponents			1-3	33.3	0-0	0.0	0-0	0.0	0-0	0.0	1-3	33.3	0-0	0.0

Time of Possession

Date	Opponent		Score	Overall	1st Qtr	2nd Qtr	3rd Qtr	4th Qtr	Overtime
Sep 3, 2016	MISSOURI	W	26-11	34:13	10:17	7:46	10:19	5:51	
	West Virginia		Total	34:13	10:17	7:46	10:19	5:51	0:00
	·		Avg.	34:13	10:17	7:46	10:19	5:51	0:00
	Opponents		Total	25:47	4:43	7:14	4:41	9:09	0:00
	• •		Avg.	25:47	4:43	7:14	4:41	9:09	0:00

##	PLAYER	GP-GS	MU
23	Adams, Jordan	1/-	XXX
30	Arndt, Justin	1/1	START
1B	Avery, Toyous	1/-	XXX
19	Battle, Elijah	1/-	XXX
3D	Benton, Á	1/1	START
62	Bosch, Kyle	1/1	START
95	Brown, C	1/1	START
55	Cajuste, Yodny	1/1	START
44	Christian, H	1/-	XXX
11	Chugunov, Chris	1/-	XXX
38	Commodore, S	1/-	XXX
1D	Crawford, A.	1/1	START
25	Crawford, J	1/1	START
16	Crest, William	1/-	XXX
40	Daniels, Mike	1/-	XXX
46	Donahue, Reese	1/-	XXX
13	Douglas, Rasul	1/-	XXX
89	Dowdy, Rob	1/-	XXX
5	Durante, Jovon	1/-	XXX
47	Ferns, Michael	1/-	XXX
24	Fleming, M	1/1	START
1	Gibson, Shelton	1/1	START
18	Gross, Marvin	1/-	XXX
22	Harper, Jarrod	1/1	START
45	Hensley, Adam	1/-	XXX
49	Howard, Darrien	1/1	START
3	Howard, Skyler	1/1	START
12	Jennings, Gary	1/-	XXX
15	Kinney, Billy	1/-	XXX
14	Kyeremeh, Nana	1/-	XXX
77	Lazard, Marcell	1/1	START
92	Lewis, Jon	1/-	XXX
56	Lingafelter, G	1/-	XXX
1E	Long, David	1/-	XXX
82	Mathis, Devonte	1/-	XXX
70	Matteo, Tony	1/1	START
53	McKivitz, C	1/-	XXX
4	McKoy, Kennedy	1/-	XXX
52	Meadows, Nick	1/-	XXX
48	Molina, Mike	1/-	XXX
97	Nwachukwu, N	1/1	START
65	Orlosky, Tyler	1/1	START
31	Sandwisch, Zach	1/-	XXX
2E	Shariff, Khairi	1/-	XXX
7	Shell, Rushel	1/1	START
6	Shorts, Daikiel	1/1	START
67	Shriner, Alec	1/-	XXX

##	PLAYER	GP-GS	MU
88	Shuler, Adam	1/-	XXX
74	Townes, S	1/-	XXX
2D	Tyler, Jeremy	1/1	START
27	Walters, Sean	1/1	START
28	Wellman, Elijah	1/-	XXX
2	White, Ka'Raun	1/1	START
8D	White, Kyzir	1/1	START
87	Wolfley, Stone	1/-	XXX

INDIVIDUAL GAME HIGHS

Rushes	21	Crawford, Justin vs Missouri (Sep 3, 2016)
Yards Rushing	101	Crawford, Justin vs Missouri (Sep 3, 2016)
TD Rushes	1	Crawford, Justin vs Missouri (Sep 3, 2016)
	1	Shell III, Rushel vs Missouri (Sep 3, 2016)
Long Rush	29	Crawford, Justin vs Missouri (Sep 3, 2016)
Pass attempts	35	Howard, Skyler vs Missouri (Sep 3, 2016)
Pass completions	23	Howard, Skyler vs Missouri (Sep 3, 2016)
Yards Passing	253	Howard, Skyler vs Missouri (Sep 3, 2016)
Long Pass	29	Howard, Skyler vs Missouri (Sep 3, 2016)
Receptions	8	Shorts Jr., Daikiel vs Missouri (Sep 3, 2016)
Yards Receiving	131	Shorts Jr., Daikiel vs Missouri (Sep 3, 2016)
Long Reception	29	Shorts Jr., Daikiel vs Missouri (Sep 3, 2016)
Field Goals	4	Molina, Mike vs Missouri (Sep 3, 2016)
Long Field Goal	33	Molina, Mike vs Missouri (Sep 3, 2016)
Punts	5	Kinney, Billy vs Missouri (Sep 3, 2016)
Punting Avg	45.4	Kinney, Billy vs Missouri (Sep 3, 2016)
Long Punt	53	Kinney, Billy vs Missouri (Sep 3, 2016)
Punts inside 20	1	Kinney, Billy vs Missouri (Sep 3, 2016)
Long Punt Return	8	Jennings, Gary vs Missouri (Sep 3, 2016)
Long Kickoff Return	34	Gibson, Shelton vs Missouri (Sep 3, 2016)
Tackles	8	Crawford, Antonio vs Missouri (Sep 3, 2016)
	8	Arndt, Justin vs Missouri (Sep 3, 2016)
Sacks	1.0	Arndt, Justin vs Missouri (Sep 3, 2016)
Tackles For Loss	2.0	Arndt, Justin vs Missouri (Sep 3, 2016)

TEAM GAME HIGHS

Rushes	48	vs Missouri (Sep 3, 2016)
Yards Rushing	241	vs Missouri (Sep 3, 2016)
Yards Per Rush	5.0	vs Missouri (Sep 3, 2016)
TD Rushes	2	vs Missouri (Sep 3, 2016)
Pass attempts	37	vs Missouri (Sep 3, 2016)
Pass completions	23	vs Missouri (Sep 3, 2016)
Yards Passing	253	vs Missouri (Sep 3, 2016)
Yards Per Pass	6.8	vs Missouri (Sep 3, 2016)
Total Plays	85	vs Missouri (Sep 3, 2016)
Total Offense	494	vs Missouri (Sep 3, 2016)
Yards Per Play	5.8	vs Missouri (Sep 3, 2016)
Points	26	vs Missouri (Sep 3, 2016)
Sacks By	1	vs Missouri (Sep 3, 2016)
First Downs	24	vs Missouri (Sep 3, 2016)
Penalties	4	vs Missouri (Sep 3, 2016)
Penalty Yards	45	vs Missouri (Sep 3, 2016)
Turnovers	3	vs Missouri (Sep 3, 2016)
Punts	5	vs Missouri (Sep 3, 2016)
Punting Avg	45.4	vs Missouri (Sep 3, 2016)
Long Punt	53	vs Missouri (Sep 3, 2016)
Punts inside 20	1	vs Missouri (Sep 3, 2016)
Long Punt Return	8	vs Missouri (Sep 3, 2016)

OPPONENT INDIVIDUAL GAME HIGHS

Rushes	18	Ross, Alex, vs Missouri (Sep 3, 2016)
Yards Rushing	67	Ross, Alex, vs Missouri (Sep 3, 2016)
Long Rush	21	Zanders, Marvin, vs Missouri (Sep 3, 2016)
Pass attempts	51	Lock, Drew, vs Missouri (Sep 3, 2016)
Pass completions	23	Lock, Drew, vs Missouri (Sep 3, 2016)
Yards Passing	280	Lock, Drew, vs Missouri (Sep 3, 2016)
TD Passes	1	Lock, Drew, vs Missouri (Sep 3, 2016)
Long Pass	42	Lock, Drew, vs Missouri (Sep 3, 2016)
Receptions	8	Moore, J'Mon, vs Missouri (Sep 3, 2016)
Yards Receiving	104	Moore, J'Mon, vs Missouri (Sep 3, 2016)
TD Receptions	1	Black, Chris, vs Missouri (Sep 3, 2016)
Long Reception	42	Moore, J'Mon, vs Missouri (Sep 3, 2016)
Field Goals	1	McCann, Tucker, vs Missouri (Sep 3, 2016)
Long Field Goal	24	McCann, Tucker, vs Missouri (Sep 3, 2016)
Punts	8	Fatony, Corey, vs Missouri (Sep 3, 2016)
Punting Avg	39.2	Fatony, Corey, vs Missouri (Sep 3, 2016)
Long Punt	50	Fatony, Corey, vs Missouri (Sep 3, 2016)
Punts inside 20	3	Fatony, Corey, vs Missouri (Sep 3, 2016)
Long Punt Return	2	Johnson, J, vs Missouri (Sep 3, 2016)
Long Kickoff Return	23	Ross, Alex, vs Missouri (Sep 3, 2016)
Tackles	10	Scherer, M, vs Missouri (Sep 3, 2016)
Tackles For Loss	1.0	Lee, Brandon, vs Missouri (Sep 3, 2016)
	1.0	Augusta, Josh, vs Missouri (Sep 3, 2016)
	1.0	Sherrils, A, vs Missouri (Sep 3, 2016)
	1.0	Hall, Terez, vs Missouri (Sep 3, 2016)
	1.0	Scherer, M, vs Missouri (Sep 3, 2016)
	1.0	Burkett, Joey, vs Missouri (Sep 3, 2016)
Interceptions	1	Penton, Aarion, vs Missouri (Sep 3, 2016)
	1	Sherrils, A, vs Missouri (Sep 3, 2016)

OPPONENT TEAM GAME HIGHS

Rushes	47	vs Missouri (Sep 3, 2016)
Yards Rushing	180	vs Missouri (Sep 3, 2016)
Yards Per Rush	3.8	vs Missouri (Sep 3, 2016)
Pass attempts	53	vs Missouri (Sep 3, 2016)
Pass completions	24	vs Missouri (Sep 3, 2016)
Yards Passing	282	vs Missouri (Sep 3, 2016)
Yards Per Pass	5.3	vs Missouri (Sep 3, 2016)
TD Passes	1	vs Missouri (Sep 3, 2016)
Total Plays	100	vs Missouri (Sep 3, 2016)
Total Offense	462	vs Missouri (Sep 3, 2016)
Yards Per Play	4.6	vs Missouri (Sep 3, 2016)
Points	11	vs Missouri (Sep 3, 2016)
First Downs	26	vs Missouri (Sep 3, 2016)
Penalties	6	vs Missouri (Sep 3, 2016)
Penalty Yards	51	vs Missouri (Sep 3, 2016)
Turnovers	1	vs Missouri (Sep 3, 2016)
Interceptions By	2	vs Missouri (Sep 3, 2016)
Punts	8	vs Missouri (Sep 3, 2016)
Punting Avg	39.2	vs Missouri (Sep 3, 2016)
Long Punt	50	vs Missouri (Sep 3, 2016)
Punts inside 20	3	vs Missouri (Sep 3, 2016)
Long Punt Return	2	vs Missouri (Sep 3, 2016)