

## FOOTBALL

WVU ATHLETIC COMMUNICATIONS
PO Box 877 | Morgantown, WV 26507-0877
304.293.2821

VVVUS COM

## **2016**



#### **MISSOURI** September 3 Morgantown

F51

ESFN 2

₩

**BIG 12 CONFERENCE GAME** 

HOMECOMING

MOUNTAINEER WEEK

Morgantown
W/26-11

YOUNGSTOWN STATE





## BYU

September 24 Landover, Md. 3:30 p.m.



## KANSAS STATE\*°

October 1 Morgantown 3:30 p.m.



## TEXAS TECH\*

October 15 Lubbock, Texas TBA



## TCU\*

October 22 Morgantown TBA



#### OKLAHOMA STATE\*

October 29 Stillwater, Okla. TBA



#### KANSAS\*\*

November 5 Morgantown TBA



## TEXAS\*

November 12 Austin, Texas TBA



OKLAHOMA\* November 19 Morgantown TBA



## **IOWA STATE\***

November 26 Ames, Iowa TBA



# BAYLOR\* December 3 Morgantown TBA

## GAME 3 // WEST VIRGINIA VS. BYU

SATURDAY, SEPT. 24, 2016 | 3:30 P.M. (ET) | FEDEXFIELD FIELD (79,000) | LANDOVER, MD.



THE SERIES WITH BYU



#### WEST VIRGINIA

AAFOI AII/OIIIIV	
2016 Record	2-0
Head Coach	Dana Holgorsen
Alma Mater/Year	Iowa Wesleyan ('93)
Record at WVU	38-28 (6th)
Overall Record	38-28 (6th)
	, ,

 BYU

 2016 Record
 1-2

 Head Coach
 Kalani Sitake

 Alma Mater/Year
 BYU ('00)

 Record at BYU
 1-2 (1st)

 Overall Record
 1-2 (1st)



Al-RasheedBENTON

#### NOTES TO REMEMBER

SheltonGIBSON

- ✓ The 2016 season marks West Virginia's 125th year of football. WVU is No. 14 all-time in college football winning percentage
- ✓ Since 2000, WVU is 102-13 when scoring 30 or more points in a contest/52-4 when scoring 40 or more points in a game
- ✓ In the Dana Holgorsen era, WVU has produced 63 games with 300 or more yards of total offense, 47 games with 400 or more yards of total offense, 24 games with more than 500 yards and 12 with more than 600 yards
- ✓ In the Holgorsen era, WVU has scored 30 or more points in 45 games, 40 or more points in 23 games, 50 or more points in seven games and 60 or more points three times
- ✓ WVU is 75-11 since 2002 when winning the turnover battle
- The WVU defense hasn't allowed an opponent to complete better than 50 percent of its thirddown attempts in 27 straight games, longest streak in the Big 12
- ✓ There are 32 juniors and seniors on the 2016 WVU depth chart

- ✓ West Virginia has a six-game non-conference winning streak/3-1 non-conference road record in September under Holgorsen/5-4 all-time non-conference road record under Holgorsen
- ✓ The Mountaineers are 31-16 in day games under Holgorsen/13-12 in road day games under Holgorsen
- ✓ West Virginia is 16-4 in September under Holgorsen/3-2 on the road in September under Holgorsen/182-76-5 all-time in the month of September/58-49 all-time on the road in September
- ✓ Since 1980, West Virginia is 50-59 in games played on natural grass/9-6 this decade and 8-4 under Holgorsen.
- ✓ WVU's offense is No. 1 nationally in sacks allowed, No. 7 in total offense, No. 12 in tackles for loss allowed, No. 16 in third-down conversions, No. 18 in passing offense, No. 18 in passing yards per completion and No. 23 in rushing offense
- ✓ The Mountaineer defense is No. 8 nationally in red zone defense, No. 20 in team passing efficiency defense, No. 21 in scoring defense and No. 35 in first down defense









#### GAME COVERAGE

#### **NATIONAL RANKINGS**

#### ASSOCIATED PRESS // (SEPT. 18)

	School	Record	Prev. Points	Donk
_				Rank
1.	Alabama (50)	3-0	1510	1
2.	Ohio State (4)	3-0	1442	3
3.	Louisville (6)	3-0	1406	10
4.	Michigan (1)	3-0	1277	4
5.	Clemson	3-0	1258	5
6.	Houston	3-0	1245	6
7.	Stanford	2-0	1195	7
8.	Michigan State	2-0	1084	12
9.	Washington	3-0	1040	8
10.	Texas A&M	3-0	890	17
11.	Wisconsin	3-0	828	9
12.	Georgia	3-0	726	16
13.	Florida State	2-1	722	2
14.	Tennessee	3-0	707	15
15.	Miami	3-0	565	25
16.	Baylor	3-0	529	21
17.	Arkansas	3-0	528	24
18.	LSU	2-1	517	20
19.	Florida	3-0	479	23
20.	Nebraska	3-0	420	NR
21.	Texas	2-1	196	11
22.	San Diego State	3-0	183	NR
23.	Ole Miss	1-2	172	19
24.	Utah	3-0	154	NR
25.		1-2	139	14

ARV: TCU 132, North Dakota State 74, UCLA 74, Boise State 69, Iowa 47, California 44, Oklahoma State 42, Notre Dame 32, Oregon 23, Georgia Tech 17, North Carolina 17, Central Michigan 16, USF 7, Toledo 6, Western Michigan 6, Arizona State 3, Maryland 3, Vircinia Tech.

#### USA TODAY COACHES POLL // (SEPT. 18)

1. Alabama (59)       3-0       1571       1         2. Ohio State (3)       3-0       1482       4         3. Clemson (1)       3-0       1405       3         4. Louisville       3-0       1331       10         5. Michigan       3-0       1302       5         6. Stanford       2-0       1273       6         7. Houston       3-0       1235       7         8. Michigan State       2-0       1156       8         9. Washington       3-0       1065       9         10. Wisconsin       3-0       872       12         11. Georgia       3-0       847       13         12. Tennessee       3-0       805       15         13. Texas A&M       3-0       791       20         14. Florida State       2-1       742       2         15. Baylor       3-0       658       19         16. Florida       3-0       598       23         17. LSU       2-1       522       22         18. Arkansas       3-0       500       24         19. Miami       3-0       441       25         20. Nebraska       3-0       37	OUR TOURT CORUMES TOLE // (OLT 1. 10)				
2. Ohio State (3)         3-0         1482         4           3. Clemson (1)         3-0         1405         3           4. Louisville         3-0         1331         10           5. Michigan         3-0         1302         5           6. Stanford         2-0         1273         6           7. Houston         3-0         1235         7           8. Michigan State         2-0         1156         8           9. Washington         3-0         1065         9           10. Wisconsin         3-0         872         12           11. Georgia         3-0         847         13           12. Tennessee         3-0         805         15           13. Texas A&M         3-0         791         20           14. Florida State         2-1         742         2           15. Baylor         3-0         658         19           16. Florida         3-0         598         23           17. LSU         2-1         522         22           18. Arkansas         3-0         500         24           19. Miami         3-0         441         25           20. Nebraska		School	Record	Points	Rank
3. Clemson (1)         3-0         1405         3           4. Louisville         3-0         1331         10           5. Michigan         3-0         1302         5           6. Stanford         2-0         1273         6           7. Houston         3-0         1235         7           8. Michigan State         2-0         1156         8           9. Washington         3-0         1065         9           10. Wisconsin         3-0         872         12           11. Georgia         3-0         847         13           12. Tennessee         3-0         805         15           13. Texas A&M         3-0         791         20           14. Florida State         2-1         742         2           15. Baylor         3-0         658         19           16. Florida         3-0         598         23           17. LSU         2-1         522         22           18. Arkansas         3-0         500         24           19. Miami         3-0         441         25           20. Nebraska         3-0         373         NF           21. Ole Miss		Alabama (59)	3-0	1571	1
4. Louisville         3-0         1331         10           5. Michigan         3-0         1302         5           6. Stanford         2-0         1273         6           7. Houston         3-0         1235         7           8. Michigan State         2-0         1156         8           9. Washington         3-0         1065         9           10. Wisconsin         3-0         872         12           11. Georgia         3-0         847         13           12. Tennessee         3-0         805         15           13. Texas A&M         3-0         791         20           14. Florida State         2-1         742         2           15. Baylor         3-0         658         19           16. Florida         3-0         598         23           17. LSU         2-1         522         22           18. Arkansas         3-0         500         24           19. Miami         3-0         441         25           20. Nebraska         3-0         373         NF           21. Ole Miss         1-2         166         21           23. Utah		Ohio State (3)	3-0	1482	4
5. Michigan         3-0         1302         5           6. Stanford         2-0         1273         6           7. Houston         3-0         1235         7           8. Michigan State         2-0         1156         8           9. Washington         3-0         1065         9           10. Wisconsin         3-0         872         12           11. Georgia         3-0         847         13           12. Tennessee         3-0         805         15           13. Texas A&M         3-0         791         20           14. Florida State         2-1         742         2           15. Baylor         3-0         658         19           16. Florida         3-0         598         23           17. LSU         2-1         522         22           18. Arkansas         3-0         500         24           19. Miami         3-0         441         25           20. Nebraska         3-0         373         NF           21. Ole Miss         1-2         166         17           TCU         2-1         166         21           23. Utah         3-0			3-0	1405	3
6. Stanford         2-0         1273         6           7. Houston         3-0         1235         7           8. Michigan State         2-0         1156         8           9. Washington         3-0         1065         9           10. Wisconsin         3-0         872         12           11. Georgia         3-0         847         13           12. Tennessee         3-0         805         15           13. Texas A&M         3-0         791         20           14. Florida State         2-1         742         2           15. Baylor         3-0         658         19           16. Florida         3-0         598         23           17. LSU         2-1         522         22           18. Arkansas         3-0         500         24           19. Miami         3-0         441         25           20. Nebraska         3-0         373         NF           21. Ole Miss         1-2         166         17           TCU         2-1         166         21           23. Utah         3-0         155         NF			3-0	1331	10
7. Houston         3-0         1235         7           8. Michigan State         2-0         1156         8           9. Washington         3-0         1065         9           10. Wisconsin         3-0         872         12           11. Georgia         3-0         847         13           12. Tennessee         3-0         805         15           13. Texas A&M         3-0         791         20           14. Florida State         2-1         742         2           15. Baylor         3-0         658         19           16. Florida         3-0         598         23           17. LSU         2-1         522         22           18. Arkansas         3-0         500         24           19. Miami         3-0         441         25           20. Nebraska         3-0         373         NF           21. Ole Miss         1-2         166         21           TCU         2-1         166         21           23. Utah         3-0         155         NF					5
8. Michigan State         2-0         1156         8           9. Washington         3-0         1065         9           10. Wisconsin         3-0         872         12           11. Georgia         3-0         847         13           12. Tennessee         3-0         805         15           13. Texas A&M         3-0         791         20           14. Florida State         2-1         742         2           15. Baylor         3-0         658         19           16. Florida         3-0         598         23           17. LSU         2-1         522         22           18. Arkansas         3-0         500         24           19. Miami         3-0         441         25           20. Nebraska         3-0         373         NF           21. Ole Miss         1-2         166         21           TCU         2-1         166         21           23. Utah         3-0         155         NF		Stanford	2-0	1273	6
9. Washington     3-0     1065     9       10. Wisconsin     3-0     872     12       11. Georgia     3-0     847     13       12. Tennessee     3-0     805     15       13. Texas A&M     3-0     791     20       14. Florida State     2-1     742     2       15. Baylor     3-0     658     19       16. Florida     3-0     598     23       17. LSU     2-1     522     22       18. Arkansas     3-0     500     24       19. Miami     3-0     441     25       20. Nebraska     3-0     373     NF       21. Ole Miss     1-2     166     21       TCU     2-1     166     21       23. Utah     3-0     155     NF		Houston	3-0	1235	7
10. Wisconsin         3-0         872         12           11. Georgia         3-0         847         13           12. Tennessee         3-0         805         15           13. Texas A&M         3-0         791         20           14. Florida State         2-1         742         2           15. Baylor         3-0         658         19           16. Florida         3-0         598         23           17. LSU         2-1         522         22           18. Arkansas         3-0         500         24           19. Miami         3-0         441         25           20. Nebraska         3-0         373         NF           21. Ole Miss         1-2         166         17           TCU         2-1         166         21           23. Utah         3-0         155         NF		Michigan State	2-0	1156	8
11. Georgia     3-0     847     13       12. Tennessee     3-0     805     15       13. Texas A&M     3-0     791     20       14. Florida State     2-1     742     2       15. Baylor     3-0     658     15       16. Florida     3-0     598     23       17. LSU     2-1     522     22       18. Arkansas     3-0     500     24       19. Miami     3-0     441     25       20. Nebraska     3-0     373     NF       21. Ole Miss     1-2     166     17       TCU     2-1     166     21       23. Utah     3-0     155     NF		Washington	3-0	1065	9
12. Tennessee     3-0     805     15       13. Texas A&M     3-0     791     20       14. Florida State     2-1     742     2       15. Baylor     3-0     658     19       16. Florida     3-0     598     23       17. LSU     2-1     522     22       18. Arkansas     3-0     500     24       19. Miami     3-0     441     25       20. Nebraska     3-0     373     NF       21. Ole Miss     1-2     166     21       TCU     2-1     166     21       23. Utah     3-0     155     NF		Wisconsin	3-0	872	12
13. Texas A&M     3-0     791     20       14. Florida State     2-1     742     2       15. Baylor     3-0     658     19       16. Florida     3-0     598     23       17. LSU     2-1     522     22       18. Arkansas     3-0     500     24       19. Miami     3-0     441     25       20. Nebraska     3-0     373     NF       21. Ole Miss     1-2     166     17       TCU     2-1     166     21       23. Utah     3-0     155     NF	11.	Georgia	3-0	847	13
14. Florida State     2-1     742     2       15. Baylor     3-0     658     19       16. Florida     3-0     598     23       17. LSU     2-1     522     22       18. Arkansas     3-0     500     24       19. Miami     3-0     441     25       20. Nebraska     3-0     373     NF       21. Ole Miss     1-2     166     17       TCU     2-1     166     21       23. Utah     3-0     155     NF			3-0	805	15
15. Baylor     3-0     658     19       16. Florida     3-0     598     23       17. LSU     2-1     522     22       18. Arkansas     3-0     500     24       19. Miami     3-0     441     25       20. Nebraska     3-0     373     NF       21. Ole Miss     1-2     166     17       TCU     2-1     166     21       23. Utah     3-0     155     NF			3-0	791	20
16. Florida     3-0     598     23       17. LSU     2-1     522     22       18. Arkansas     3-0     500     24       19. Miami     3-0     441     25       20. Nebraska     3-0     373     NF       21. Ole Miss     1-2     166     17       TCU     2-1     166     21       23. Utah     3-0     155     NF	14.	Florida State	2-1	742	2
17. LSU     2-1     522     22       18. Arkansas     3-0     500     24       19. Miami     3-0     441     25       20. Nebraska     3-0     373     NF       21. Ole Miss     1-2     166     17       TCU     2-1     166     21       23. Utah     3-0     155     NF			3-0	658	19
18. Arkansas     3-0     500     24       19. Miami     3-0     441     25       20. Nebraska     3-0     373     NF       21. Ole Miss     1-2     166     17       TCU     2-1     166     21       23. Utah     3-0     155     NF			3-0	598	23
19. Miami     3-0     441     25       20. Nebraska     3-0     373     NF       21. Ole Miss     1-2     166     17       TCU     2-1     166     21       23. Utah     3-0     155     NF	17.	LSU	2-1	522	22
20. Nebraska     3-0     373     NF       21. Ole Miss     1-2     166     17       TCU     2-1     166     21       23. Utah     3-0     155     NF	18.	Arkansas	3-0	500	24
21. Ole Miss     1-2     166     17       TCU     2-1     166     21       23. Utah     3-0     155     NF			3-0	441	25
TCU 2-1 166 21 23. Utah 3-0 155 NF	20.	Nebraska	3-0	373	NR
23. Utah 3-0 155 NF	21.	Ole Miss	1-2	166	17
		TCU	2-1	166	21
24. Texas 2-1 143 16	23.	Utah	3-0	155	NR
	24.	Texas	2-1	143	16
25. lowa 2-1 140 11					11

ARV: Oklahoma 105, North Carolina 95, San Diego State 87, UCLA 81, Boise State 62, Oregon 50, Oklahoma State 46, Arizona State 34, USF 32, Georgia Tech 28, Notre Dame 23, West Virginia 19, Western Michigan 16, Minnesota 11, Navy 10, Toledo 6, Central Michigan 6, California 6, Maryland 4, Memphis 4, Kansas State 4, Army 2, Auburn 2, Western Kentucky 2



#### STATISTICAL COMPARISONS

	WVU			BYU
West Virginia	Opponents		BYU	Opponents
32.0	16.0	Scoring Offense	17.0	17.7
54	47	First Downs	61	55
238.0	182.5	Rushing Offense	126.3	111.3
321.0	251.0	Passing Offense	212.3	238.0
559.0	433.5	Total Offense	338.7	349.3
25.5	23.7	Kick Return Average	18.3	15.3
4.0	7.7	Punt Return Average	8.7	2.6
1-13.0	3-(-0.7)	INT-Return Average	6-2.0	4-10.5
1-1	2-1	Fumbles/Lost	3-0	8-3
10-94	11-115	Penalties/Yards	20-192	18-154
37.9	36.6	Net Punting Avg.	37.9	42.9
5-6	1-3	Field Goal-Attempts	4-5	4-6
31:12	28:48	Time of Possession	30:50	29:10
16-31 (52%)	15-38 (39%)	3rd Down Conversion	19-47 (40%)	17-42(40%)
0-0 (0%)	2-4 (50%)	4th Down Conversion	2-3 (67.0%)	0-0 (0%)
1-9	0-0	Sacks By-Yards	5-38	7-43
7-8 (88%)	4-7 (57%)	Red Zone Scoring	7-7(100%)	4-6 (67.0%)
2-8 (25%)	3-7 (43%)	Red Zone TD	4-7 (57%)	2-6 (33.0%)

#### THE 2016 MOUNTAINEER ROSTER

- √The 2016 roster currently consists of 120 players from 15 different states.
- Leading the way is West Virginia (34), followed by Ohio (24), Pennsylvania (14), Florida (12), Maryland (7), New Jersey (7), North Carolina (5), Texas (5), Georgia (3), Virginia (3), Illinois (2), Michigan (1), Mississippi (1), Missouri (1) and Tennessee (1).

#### AGAINST THE BIG 12 CONFERENCE

✓ WVU is 24-25 all-time against current members of the Big 12 Conference. WVU is 2-2 vs. Baylor; 3-1 against lowa State; 4-1 against Kansas; 1-5 vs. Kansas State; 2-6 vs. Oklahoma; 4-3 vs. Oklahoma State; 3-2 vs. Texas; 2-3 vs. TCU and 3-2 vs. Texas Tech.

#### ON TURF

- ✓ Since 1980, West Virginia is 226-98-4 in games played on artificial turf surfaces. WVU was 57-29 on turf in the 1990s, 66-21 on turf in the 2000 decade and is 36-26 on turf in this decade
- ✓ The Mountaineers are 30-24 on turf under Dana Holgorsen. West Virginia is 1-0 in 2016, was 8-3 in 2015, 6-6 in 2014, was 3-7 in 2013, 5-5 in 2012 and was 7-3 during the 2011 season

#### **NON-CONFERENCE PLAY**

- West Virginia faces three non-conference opponents in the 2016 season. The Mountaineers defeated Missouri, 26-11, on Sept. 3 in the season opener.
- ✓ On Sept. 10, WVU defeated FCS opponent Youngstown State, 38-21, at home on Sept. 10. WVU closes out its non-confereence schedule' on Sept. 24 against BYU at FedExField in Landover, Md.

#### AT HOME

- √The 2016 season marks the 37th season of competition for West Virginia at Milan Puskar Stadium.
- ✓ WVU holds a 164-61-4 (.725) all-time mark at the facility, which opened in 1980.
- A sellout crowd of 60, 125 fans were in attendance for the season opener against Missouri. In week two, 56,261 fans were in attendance for the Youngstown State game, giving WVU an average home attendance of 58,193 for the 2016 season A total of 12,537,375 fans all time have watched a game at Mountaineer Field.

#### NN GRASS

✓ Since 1980, West Virginia is 50-59 in games played on natural grass. The Mountaineers are 9-6 this decade and 8-4 under Holgorsen.





## **WVU'S LAST GAME: WEST VIRGINIA 38, YOUNGSTOWN STATE 21**

MORGANTOWN, W.Va. (Sept. 3, 2016) - West Virginia used five touchdown passes, including three of more than 50 yards to defeat Youngstown State, 38-21, at Milan Puskar Stadium.

Quarterback Skyler Howard threw all five touchdown passes, which tied his career-best, and his 389 yards passing were the second-best of his career. He finished the day with 20 completions and added 50 yards rushing.

Youngstown State played the Mountaineers to a draw in the first half. However, the 91 degree temperatures for the day could have taken a toll on the Penguins as the Mountaineers depth dominated YSU to the tune of 24-7 in the second half.

West Virginia struck first with 3:16 left in the first quarter on a 53-yard pass play from Howard to Ka'Raun White to end an 80-yard drive.

Youngstown State came back to score the next 14 points to take a 14-7 lead at the 10:13 mark of the second quarter.

The Penguins' first score came early in the second quarter on a one-yard run by Martin Ruiz, capping a 72-yard drive.

YSU took the lead on a Ricky Davis 74-yard touchdown pass to Alvin Bailey that finished off an 80-yard drive in just three plays.

The Youngstown State game plan was working at this point with a methodical approach and ball-control offense to keep the ball away from the Mountaineers.

To counter, West Virginia had to strike when it had its chances and the big play worked on this day for the home team.

A 54-yard touchdown pass from Howard to Shelton Gibson took care of the deficit with 3:15 left in the half.

The Mountaineers had a chance to take the lead into the locker room, but a last-second missed field goal by Mike Molina kept the gamed knotted at 14.

Third-quarter action saw the Mountaineers rack up 17 points to take a 31-14 advantage. West Virginia's first possession in the quarter provided a nine-play, 86-yard drive and ended on a Howard 11-yard pass to Daikiel Shorts Jr.

Leading 21-14, West Virginia scored on its next two possessions as Molina made good on a 32-yard field goal. That scoring drive covered 65 yards, and the Mountaineers were starting to tally big numbers on the offensive side of the ball as

their depth continued to wear down the Penguins in the scorching heat.

Taking advantage of their scoring chances, WVU's last touchdown of the third was a 57-yard touchdown pass from Howard to Gibson as the duo connected on their second score in the game.

YSU's backup quarterback, Trent Hosick, entered the game in the fourth quarter and engineered a nine-play drive that ended on his 15-yard scoring run, cutting WVU's lead to 31-21 with 8:44 left to play.

The Mountaineers added a score with 3:18 left to play, when Howard went to the air one more time and found true freshman tailback Kennedy McKoy for a 21-yard reception, the first TD of McKoy's WVI J career

Aside from Howard's numbers, tailback Rushel Shell III was strong with 84 yards rushing and a 5.2 average. Gibson turned in a career day with 171 yards receiving, followed by Shorts with 93 and White with 88 receiving yards. Defensive back Rasul Douglas led the defensive effort with 11 tackles, while Al-Rasheed Benton pulled in the first interception of his career.

For Youngstown State, Davis finished with 189 yards passing, and his top target was Bailey with three catches for 92 yards. Davis also led the Penguins in rushing with 62 yards and a 4.8 yards per carry average. Jameel Smith led the Youngstown State defense with 12 stops.

Final numbers showed West Virginia with 235 yards rushing and 389 passing to total 624 yards of total offense. Youngstown State's final numbers came in at 185 yards on the ground and 220 passing for 405 total yards.

The victory gave West Virginia a 2-0 record all-time against Youngstown State and upped the Mountaineers' record to 17-0 all-time against FCS teams and 6-0 vs. the FCS under head coach Dana

## **SCORING AND STATISTICAL SUMMARY**

		ļ.	2	3	4	Iotai
Youngstown State		0	14	0	7	21
West	Virginia	7	7	17	7	38
1st 2nd	1st WVU - Ka'Raun V 2nd YSU - Martin Rui YSU - Alvin Baile		Zak Kenned from Ricky	y kick)	edy kick)	lina kick)
3rd	WVU - Daikiel SI WVU - Molina 32	norts 11 pa				

WVU - Gibson 57 pass from Howard (Molina kick) YSU - Trent Hosick 15 rush (Kennedy kick) WVU - Kennedy McCoy 21 pass from Howard (Molina kick)

		YSU	WVU
- [	First Downs	21	30
- [	Rushes/Yards	41/185	46/235
- [	Passing Yardage	220	389
- [	Passes	15/32/1	20/33/1
- [	Punts	8/356/44.5	4/197/49.2
- [	Fumbles/Lost	1/0	0/0
- [	Return Yardage	130	68
1	Penalties/Yards	5/64	6/49
	Time of Possession	31:49	28:11

WVU RUSHING: Shell 16-84, Howard 8-50, Crawford 12-40; WVU PASSING: Howard 20-33-1-389; WVU RECEIVING: Gibson 6-171, Short 6-93, White 5-88; WVU TACKLES (TFL/QS): Douglas 11 (1/0), Benton 7, Harper 6; WVU INTERCEPTIONS: Benton.

YSU RUSHING: Davis 13-62, Ruiz 11-48, McCaster 12-41, Hosick 4-37; YSU PASSING: Davis 11-26-0-189; YSU RECEIVING: Bailey 3-92; YSU TACKLES (TFL/QS): Smith 12, Alexander 7, Dellovade 7; YSU INTERCEPTIONS: Thompson.

#HailWV

Attendance - 56,261







#### Comparing the Two Nationally ...

	WVU	BYU
Scoring Offense	64	119
Rushing Offense	27	107
Scoring Defense	33	31
Rushing Defense	94	37
Passing Offense	20	78
Total Offense	13	105
Passes Had Intercepted	T95	T107
Pass Defense	92	78
Total Defense	100	49
Kickoff Returns	28	99
Punt Returns	85	54
Net Punting	66	62
Passing Efficiency	39	119
Turnover Margin	T88	8
Interceptions	T66	T5
Pass Eff. Defense	36	67
First Downs	20	64
First Down Defense	100	57
Third Down Conv.	28	65
Opponent Third Down	T84	T84
Fourth Down Conv.	-	T36
Opponent Fourth Down	T58	-
Sacks By	110	77
Sacks Against	T1	T84
Tackles for Loss	117	40
Tackles for Loss Allowed	_14	T58
Penalties	T38	68
Possession Time	49	55
Punt Return Defense	_85	29
Kickoff Return Defense	T102	18
Turnovers Gained	77	T5
Fumbles Gained	T49	15
Red Zone Offense	T56	T1
Red Zone Defense	T15	14



Blue Jersey - Gold Pants: 28-9 Blue Jersey - White Pants: 6-5 Blue Jersey - Blue Pants: 23-8 White Jersey - Gold Pants: 11-9 White Jersey - White Pants: 18-15 White Jersey - Blue Pants: 16-8 Gold Jersey - Blue Pants: 7-1 Gold Jersey - Gold Pants: 5-3 Gold Jersey - White Pants: 4-1 Gold Jersey - Gray Pants: 0-1 Gray Jersey - Gray Pants: 1-0

Nike Pro Combat Uniforms: 1-1



Jeremy**TYLER** 

#### True and Redshirt Freshmen

✓ Six true freshmen have seen saw action for the Mountaineers in 2016: Reese Donahue (DL), Adam Hensley (LB), Kennedy McKoy (RB), Zach Sandwisch (LB), Steven Smothers (WR) and Jovanni Stewart (S).

Eight redshirt freshmen have seen action for the Mountaineers in 2016: Jordan Adams (CB), Chris Chugunov (QB), Rob Dowdy (OL), David Long (LB), Colton McKivitz (OL), Alèc Shriner (DL), Adam Shuler II (DL) and Stone Wolfley (TE/FB).

#### FOR STARTERS

- In 2016, the Mountaineers have a total of 30 players with at least one game of starting experience.
- Tops on that list are senior offensive lineman Tyler Orlosky (31), senior defenisve lineman Noble Nwachukwu (28), senior offensive lineman Adam Pankey (25) and senior receiver Daikiel Shorts

#### FIRST-TIME STARTERS

✓ Eight Mountaineers earned their first career start during the 2016 season: Justin Arndt (LB), Antonio Crawford (CB), Justin Crawford (RB), Maurice Fleming (CB), Darrien Howard (DL), Colton McKivitz (OL), Sean Walters (LB) and Kyzir White (S).

#### FIRST-TIME PLAYERS

There are 23 Mountaineers who have seen their first WVU action during the 2016 season: Jordan Adams (CB), Toyous Avery (S), Elijah Battle (CB), Chris Chugunov (QB), Antonio Crawford (CB), Justin Crawford (RB), Mike Daniels (CB), Rob Dowdy (OL), Michael Ferns (TE/FB), Maurice Flemig (CB), Reese Donahue (DL), Adam Hensley (LB), Billy Kinney (P), David Long (LB), Colton McKivitz (OL), Kennedy McKoy (RB), Zach Sandwisch (LB), Alec Shriner (DL), Adam Shuler II (DL), Steven Smothers (Wr), Jovanni Stewart (S), Kyzir White (S) and Stone Wolfley (TE/FB).

#### **OVERTIME GAMES**

- √ The 33-26 overtime loss to Oklahoma State in 2015 marked the 14th overtime game in West Virginia history. The Mountaineers own a 6-8 record in overtime games.
- West Virginia played its first overtime game against Pitt in 1997, dropping a three-overtime thriller, 41-38.

#### **Overtime Games**

Oct. 10, 2015 Nov. 30, 2013 Nov. 9, 2013 Nov. 2, 2013 Nov. 3, 2012 Oct. 29, 2010 Sept. 10, 2010 Nov. 8, 2008 Sept. 18, 2008 Dec. 2, 2006 Oct. 15, 2005 Sept. 18, 2004 Nov 28 1997

Oklahoma State 33, WVU 26, OT lowa State 52, WVU 44, 3OT Texas 47, WVU 40, OT WVU 30, TCU 27, OT TCU 39, WVU 38 2OT UConn 16, WVU 13 OT WVU 24, Marshall 21 OT Cipcipart 26, WVU 13 OT Cincinnati 26, WVU 23 OT Colorado 17, WVU 14 OT WVU 41, Rutgers 39, 3OT WVU 46, Louisville 44, 3OT WVU 19, Maryland 16 OT WVU 31, Rutgers 24, 20T Pitt 41, WVU 38, 30T

# WEEKLY MEDIA PLANNER (MONDAY, SEPT. 19 - SUNDAY, SEPT. 25) B) TUE (20) WED (21) THU (22) FRI (23) SAT (24) SU

Big 12 football conference call -11:40 a.m. - 11:50 a.m.

Golf at Janney/VCU Shootout - Country Club of Virginia Richmond, Va. 8 a.m.

Dana Holgorsen Media Conference -12 p.m. (Team Room)

FB Player/Assistant Coach Interviews PuskarTeam Room 12:30 p.m.

Golf at Janney/VCU Shootout, 8 a.m.

VB vs. Texas, 6 p.m. MSOC vs. American, 7 p.m.

Dana Holgorsen Statewide Radio Show 7 p.m. (Kegler's)

WSOC at Richmond 7:30 p.m.

WTN at Little Rock Classic, TBA

FB vs. BYU, ESPN2

VB at Texas Tech, 2 p.m.

MSOC at UNC Greensboro, 7 p.m.

WTN at Little Rock Classic, TBA

WTN at Little Rock Classic, TBA





#### FIFTH-YEAR SENIORS

✓ There are 17 fifth-year seniors on the 2016 roster: Justin Arndt (LB), Christian Brown (DL), Antonio Crawford (CB), Rasul Douglas (CB), Maurice Fleming (CB), Jarrod Harper (S), Nana Kyeremeh (CB), Josh Lambert (K), Devonte Mathis (WR), Tony Matteo (OL), Noble Nwachukwu (DL), Tyler Orlosky (OL), Adam Pankey (OL), Rushel Shell (RB), Khairi Shariff (S), Sylvester Townes (OL) and Sean Walters (LB)

#### *30 IS ENOUGH*

- ✓ Dating back to 1980, the Mountaineers hold a 183-17-1 record when scoring 30 or more points in a game. During the 1990s, the Mountaineers were 42-4 when scoring 30 or more points in a contest and were 40-2-1 in the '80s when reaching that mark.
- ✓ WVU is 101-13 since 2000 when scoring 30 points or more in a contest.

#### SCORING 40 OR MORE POINTS

✓ Under Dana Holgorsen, West Virginia is 18-4 when scoring 40 or more points. Since 2000, the Mountaineers are 51-4 when hitting the 40-point plateau, and WVU is 181-4 all-time when scoring at least 40 points in a game

#### IN PRO STADUIMS

- ✓ Since 1980, the Mountaineers hold a 28-21 mark in stadiums that also house a professional football team at the time.
- √ WVU is 4-2 under Dana Holgorsen in professional footbal venues.
- ✓ WVU is 1-0 at FedExField, defeating James Madison, 42-12, in 2012
- ✓ The overall record includes games played at Atlanta's Georgia Dome, University of Phoenix Stadium in Glendale, Ariz., Raymond James Stadium in Tampa Fla., Pittsburgh's Heniz Field, Giants Stadium, Veterans Stadium, Atlanta Fulton
- Giants Stadium, Veterans Stadium, Atlanta Fulton County Stadium, the Houston Astrodome, Miami's Orange Bowl, Riverfront Stadium in Cincinnati, Tempe's Sun Devil Stadium, The Louisiana Superdome, Jacksonville's Gator Bowl, Dolphins Stadium in Miami, Adelphia Coliseum in Nashville, Charlotte Bank of America Stadium, Cincinnati's Paul Brown Stadium, Three Rivers Stadium in Pittsburgh and Washington's FedExField.

#### **COACHES TO CURE MD**



✓ This week the West Virginia coaching staff will be wearing special arm patches in honor of the AFCA's Coach to Cure MD program. This is the ninth year coaches around the country join togethe to raise funding and awareness of Duchenne muscular dystrophy. Fans are

encouraged to donate by texting "CURE" to 90999 or visiting www.CoachtoCureMD.org.

- Coach to Cure MD is a partnership between the American Football Coaches Association (AFCA) and Parent Project MD.
- ✓ The program has raised more than \$1.2 million over the last eight years.
- ✓ Last year, more than 10,000 coaches at 525 colleges at all levels participated.

#### **COACHING STAFF ASSIGNMENTS**

✓ Here's a breakdown of the WVU coaching staff assignments for the 2016 season:

Tony Gibson: DC/LB (Field)

Joe Wickline: OC/TE-FB (Press Box)

Blue Adams: CB (Field) Tyron Carrier: WR (Field) Matt Caponi: S (Field) Ron Crook: OL (Field)

Mark Scott: Defense/Special Teams (Press Box)

Ja'Juan Seider: RB (Field) Bruce Tall: DL (Field)

#### WVU VS. 2016 SLATE

- ✓ West Virginia owns a 58-47-2 record against its 2015 opponents
- √The Mountaineers have winning records over lowa State, Kansas, Oklahoma State, Texas, Texas Tech and Youngstown State and are even in their series with Baylor and Missouri.

# 2016 Opponent Series Record Baylor 2-2 BYU First Meeting Iowa State 3-1 Kansas 4-1 Kansas State 1-5 Missouri 3-3 Oklahoma 2-6 Oklahoma State 4-3 TCU 2-3 Texas 3-2 Texas Tech 3-2 Youngstown State 2-0

#### ALREADY GRADUATED

✓ Eleven Mountaineers on the 2016 team already have earned their bachelor's degree; Christian Brown (DL), DJ Carozza (DL), Maurice Fleming (CB), Jarrod Harper (S), Skyler Howard (QB), Josh Lambert (K), Tony Matteo (OL), Tyler Orlosky (OL), Khairi Shariff (S), Sylvester Townes (OL) and Sean Walters (LB)

#### MOST GRADUATES ON ROSTER

1.	Virginia	15
2.	Pitt	13
3.	West Virginia	11
	Georgia Šouthern	11
	Illinois	- 11
	Northwestern	11
	Temple	11
8.	Iowa State	10
	Middle Tennessee State	10
10.	Alabama	9
	Kansas	9
	Michigan State	9

#### Average Per Down

- ✓ Here's a breakdown of how the 2016 West Virginia offense has operated on first, second, third and fourth down:
- ✓ On first down, the Mountaineers have run 75 plays and gained 502 yards for a 6.7 average. On second down, the Mountaineers have run 58 plays for 432 yards and a 7.4 average. On third down, the Mountaineers have run 31 plays for 184 yards and a 5.9 average gain. West Virginia has not run a fourth down play yet in 2016.
- ✓ WVU's touchdowns have come four times on first down (1 rushing/3 passing), one time on second down (0 rushing/1 passing), 2 times on third down (1 rushing/1 passing), and no touchdowns on fourth down (0 rushing/0 passing).

#### OFFENSIVE ANALYSIS

- ✓ Breaking down the West Virginia offensive numbers for the 2016 season shows that the Mountaineers have run a total of 164 plays, 94 coming on the ground and 70 through the air. The rushing game has totaled 476 yards for an average of 5.1 yards per carry and two touchdowns. The passing attack has totaled 642 yards, five touchdowns and an average of 14.9 yards per completion.
- ✓ Combine the two and the Mountaineers have turned in 1,118 yards of total offense, seven touchdowns, an average of 6.8 yards per play, and an average of 32.0 points per game.
- ✓ Deeper analysis shows that the Mountaineer offense has gained 20 first downs by the run and 29 via the pass. On average, West Virginia has totaled 238.0 yards per game on the ground, 321.0 yards per game passing and 559.0 yards per game of total offense.

#### AGAINST RANKED TEAMS

- Beginning with a 27-0 loss to Fordham on Oct. 18, 1941, West Virginia has played 147 games against nationally ranked teams. Of those, 41have been Mountaineer victories.
- ✓ Since 2001, WVU has posted 19 victories over ranked teams.









## ON NETWORK TELEVISION

√The ESPN2 telecast of the WVU-BYU game marks the 227th network television game for West Virginia. All-time WVU is 115-110-1 in nationally televised games.

#### MOST TOTAL WINS OVER THE LAST 14 YEARS [2003-16]

Rk.	School	Wins
1.	Boise State	149
2.	Oklahoma	137
3.	LSU	135
4.	USC	131
5.	Oregon	130
	Ohio State	130
7.	TCU	129
8.	Wisconsin	128
	Georgia	128
10.	Virginia Tech	123
11.	Florida	122
12.	Clemson	121
13.	Texas	119
14.	Utah	118
15.	Auburn	116
	West Virginia	114
	BYU	114
16.	Northern Illinois	113
	Nebraska	113
20.	Louisville	112

## BEST WINNING PERCENTAGE AWAY FROM HOME (ROAD OR NEUTRAL) OVER THE LAST 14 YEARS

,,				
Rk.	School	W-L	Winning %	
1.	Boise State	65-21	.756	
2.	Ohio State	48-16	.750	
3.	USC	65-23	.739	
4.	Texas	60-24	.714	
5.	TCU	59-24	.711	
6.	Oregon	56-27	.675	
7.	LSU	53-25	.679	
8.	Oklahoma	55-28	.663	
9.	Georgia	57-30	.655	
10.	Florida	51-32	.614	
11.	Navy	54-35	.607	
12.	Virginia Tech	51-35	.593	
13.	West Virginia	46-34	.576	
14.	Auburn	38-32	.543	

#### **BEST HOME WINNING PERCENTAGE** OVER THE LAST 14 YEARS (2003-16)

Rk.	School	W-L	Winning %			
1.	Boise State	80-4	.952			
2.	Ohio State	85-9	.904			
3.	Oklahoma	75-9	.893			
4.	LSU	84-12	.875			
5.	Wisconsin	79-12	.868			
6.	Georgia	65-12	.844			
7.	TCU	70-14	.833			
8.	USC	68-14	.829			
9.	Florida	72-18	.800			
10.	Virginia Tech	66-18	.786			
11.	West Virginia	68-20	.773			
12.	lowa	61-20	.753			
13.	Texas	62-22	.738			
14.	Texas Tech	61-24	.718			
15.	Troy	46-19	.708			



**EliiahWELLMAN** 

RushelSHELL III

#### **WEST VIRGINIA OFFENSE**

- ✓ WVU's offensive roster includes 19 true freshman, eight redshirt freshman, three sophomores, seven redshirt sophomores, one junior, eight redshirt juniors, two seniors and six redshirt seniors
- Twenty-four offensive players were used against Youngstown State, including two quarterbacks, three running backs, two tight ends/fullbacks, eight wide receivers and nine offensive linemen
- Nine players saw action on 50 or more plays against Youngstown State, 10 with 40 or more plays and 14 with 30 or more plays
- Kennedy McKoy and Steven Smothers were the only true freshmen offensively who saw time against YSU and two redshirt freshman saw
- In the Holgorsen era, WVU has thrown for 300 or more yards 31 times, 400 or more 11 times and 500 or more three times
- In 2016, Skyler Howard has completed 22 passes for more than 10 yards, 12 for more than 20 and four for more than 40 yards
- WVU and Missouri combined for 185 plays, setting a game-high output by two teams at Milan Puskar Stadium, besting the previous mark of 180 vs. Baylor on Sept. 29, 2012
- The top games for amount of plays during the Holgorsen era:
  - 108 Maryland (2014)
  - 98 Oklahoma State (2015)
  - 96 Maryland (2015)
    - 96 Towson (2014)
  - 94 Texas Tech (2014)
  - 91 Texas Tech (2012)
    - 91 Oklahoma State (2012)
  - 90 Texas (2014)
  - 90 Oklahoma State (2013)
    - 90 TCU (2012)
- WVU ran for 235 yards against Youngstown State and has ran for 150 or more yards in 15 of its last 16 games and 200 or more yards in six of its last eight games
- WVU is ranked No. 2 in the Big 12 Conference in rushing offense and No. 23 nationally
- In the Holgorsen era, WVU has rushed for 200 or more yards 22 times, 300 or more six times and 400 or more twice
- WVU finished with 624 yards of total offense against Youngstown State, marking the sixth straight game with more than 400 yards of total offense and five of the past six with 450 or more vards of total offense

- WVU ranked No. 7 nationally and No. 3 in the Big 12 in total offense, averaging 559.0 yards per game
- The top games for total first downs in school history
  - 1. 37 Maryland (2015)
  - 36 Washington & Lee (1923)
  - 35 Syracuse (1993)
  - 34 Colorado State (1980)
  - 33 Maryland (2014)
    - 33 Towson (2014)
    - 33 Baylor (2014)
  - 33 Baylor (2012)

✓ When WVU has passed for 300 or more yards in the past 10 years, its record is 23-10.

#### 200 or Moro Varde Passing (Last 11 years)

300 or More Yards Passing (Last 11 years)					
656	Baylor (2012)	70-63/W			
511	Maryland (2014)	40-37/W			
469	Connecticut (2011)	43-16/W			
463	LSU (2011)	21-47/L			
448	James Madison (2012)	42-12/W			
431	Norfolk State (2011)	55-12/W			
410	Louisville (2011)	35-28/L			
407	Kansas (2012)	59-10/W			
407	Clemson (2011)	70-33/W			
401	Oklahoma State (2012)	55-34/L			
389	Youngstown State (2016)	38-21/W			
388	at Maryland (2011)	37-31/W			
376	Oklahoma (2014)	45-33/L			
372	at Cincinnati (2011)	24-21/W			
365	vs. Alabama (2014)	33-23/L			
359	Georgia Southern (2015)	44-0/W			
	Georgia State (2013)	41-7/W			
355	Towson (2014)	54-0/W			
356	Iowa State (2013)	44-52/L			
352	Rutgers (2010)	35-10/W			
346	Texas A&M (2014)	45-37/L			
338	Maryland (2012)	31-21/W			
338	at Syracuse (2011)	49-23/L			
334	East Carolina (2009)	35-20/W			
332	North Carolina (2008)	31-30/W			
323	Marshall (2012)	69-34/W			
322	Baylor (2014)	41-27/W			
320	Oklahoma (2012)	50-49/L			
316	Marshall (2010)	24-21/W (OT)			
313	Liberty (2015)	41-17/W			
310	Kansas State (2012)	26-20/L			
302	Kansas (2014)	33-14/W			
302	Auburn (2009)	30-41/L			
301	Texas Tech (2014)	37-34/W			





AdamSHULER I

SeanWALTERS

## **WEST VIRGINIA OFFENSE**

- √ WVU has converted 51.6 percent of its thirddown attempts in 2016 ranking No. 16 nationally and No. 2 in the Big 12
- ✓ WVU is averaging 321 passing yards per game in 2016, ranking No. 18 nationally and No. 4 in the Big 12
- ✓ WVU is averaging 14.9 yards per completion, ranking No. 18 nationally
- ✓ The Mountaineer offense hasn't allowed a sack in 2016, tying for No. 1 nationally
- ✓ WVU has allowed an average of 3.5 tackles for loss a game, ranking No. 12 nationally
- ✓ The Mountaineers offense is averaging 27.0 first downs per game, ranking No. 3 in the Big 12

#### **WEST VIRGINIA DEFENSE**

- ✓WVU's defensive roster includes 20 true freshmen, 10 redshirt freshman, one sophomore, three redshirt sophomores, nine juniors, four redshirt juniors, two seniors and 10 redshirt seniors
- √ Twenty defensive players were used against Youngstown State, including seven defensive linemen, five linebackers, three cornerbacks and five safeties
- √Three players were used on 70 or more plays, six saw action on 60 or more plays and 10 were used on 50 or more plays
- √Ten players saw their first action for WVU against Missouri: Toyous Avery (S), Antonio Crawford (CB), Reese Donahue (DL), Maurice Fleming (CB), Adam Hensley (LB), David Long (LB), Zach Sandwisch (LB), Alec Shriner (DL), Adam Shuler (DL) and Kyzir White (S)
- WVU has not allowed an opponent to complete more than 50 percent of its third-down attempts for the past 27 games, best the Big 12
- ✓ The WVU defense is ranked No. 20 nationally and No.3 in the Big 12 in pass efficiency defense
- √WVU has held its opponent to under 300 yards passing 19 times in the past 28 games, including seven of the last eight games
- ✓ Since the beginning of the 2014 season, WVU held its opponents under 100 yards rushing eight times, 12 times under 150 yards and 19 times under 200 yards
- ✓ During the past two seasons, WVU held its opponents to under 35 percent on third down 21 times; under 30 percent 11 times

- ✓ With a fourth-quarter interception against Youngstown State, the defense has forced a turnover in both games in 2016 and seven of the last eight games,
- ✓ Dating back to 2014 under Tony Gibson, the defense has forced a turnover in 21 of 28 games.
- √ WVU's defense ranks No. 20 nationally in pass efficiency defense and No. 3 in the Big 12
- ✓ The Mountaineers defense is ranked No. 8
  nationally and No. 2 in the Big 12 on its red zone
  chances, holding its opponents to 4-of-7
  opportunities, 57.1 percent
- ✓ WVU's defense is giving up 16.0 points per game during the 2016 season, ranking No. 21 nationally and No. 2 in the Big 12 in scoring defense

## **WEST VIRGINIA SPECIAL TEAMS**

- ✓ Senior Josh Lambert (K) returns in 2016 to lead the WVU special teams
- ✓ Lambert holds the NCAA record for most FGs made of 40 yards+ (16) in a season (2014)
- ✓ Lambert tied the NCAA season record in 2014 for most contests with multiple field goals made in game (10) and tied the mark for most with three field goals made in a game (6)
- ✓ Lambert has made 68 career field goals and is No. 2 on WVU's all-time list
- ✓ Lambert has made 133 career extra points and is No. 5 on WVU's all-time list
- ✓ Lambert will miss the first three games of 2016 due to a suspension
- ✓ In the season opener vs. Missouri, West Virginia put out on the field a new long snapper (Nick Meadows), holder (Billy Kinney), kicker (Mike Molina) and punter (Billy Kinney)
- Key note about the new specialists is that all three hail from West Virginia. Meadows (Williamstown), Kinney (Morgantown) and Molina (Hurricane)
- ✓ Molina is 5-of-6 on field goals after two games with a long of 33 yards. He is No. 2 in Big 12 FG% and No. 28 nationally and tops in the conference in FGs made per game
- Kinney was outstanding vs. Youngstown State, punting four times for a 49.2 average and a long of 55 yards
- ✓ In two games, Kinney is averaging 47.1 yards per punt as his Missouri outing netted him a 45.4 average on five punts. He is No. 2 in the Big 12 and No. 7 nationally in punting

## SCORING 20 OR MORE IN A QUARTER

- ✓ West Virginia scored 28 points in the first quarter at Kansas, marking the second time in 2015 in which WVU scored at least 20 points in a quarter.
- ✓ WVU has scored 20 or more points in a quarter 50 times since 2001 and has done it in two quarters of a game eight different times

Game Kansas	<b>Year</b> 2015	Points 28	Quarter 1st
Maryland	2015	20 21	1st
Texas A&M	2013	20	1st
Iowa State	2014	20	2nd
Towson	2014	21	2nd
Baylor	2013	21	4th
Georgia State	2013	21	4th
Kansas	2012	21	2nd
TCU	2012	21	2nd
Baylor	2012	21	3rd
Baylor	2012	21	2nd
James Madison	2012	21	1st
Marshall	2012	21	3rd
Marshall	2012	21	2nd
vs. Clemson	2011	35	2nd
Connecticut	2011	23	3rd
Bowling Green	2011	21	2nd
Norfolk State	2011	28	3rd
UNLV	2010	21	1st
Auburn	2009	21	1st
North Carolina	2008	21	1st
Louisville	2008	21	3rd
UConn	2008	21	3rd
UConn UConn	2007	21 21	4th 3rd
Miss. State	2007 2007	28	1st
at Marshall	2007	21	3rd
at Marshall	2007	21	4th
W. Michigan	2007	21	3rd
vs. Ga. Tech	2006	21	3rd
Cincinnati	2006	21	2nd
Cincinnati	2006	21	3rd
Syracuse	2006	21	3rd
at Miss. State	2006	21	4th
Maryland	2006	21	1st
vs. Georgia	2005	21	1st
Pitt	2005	21	4th
UConn	2005	21	2nd
at Maryland	2005	24	4th
James Madison	2004	21	2nd
East Carolina	2004	28	2nd
Temple	2003	21	1st
at East Carolina	2003	20	2nd
at East Carolina	2003	21	3rd
at Temple	2002	21	1st
UT-Chattanooga	2002	21 21	2nd 4th
UT-Chattanooga Rutgers	2002 2001	28	401 1st
Rutgers	2001	31	2nd
ridigora	2001	01	Zilu

- √Top return efforts vs. YSU were turned in by Gary Jennings with an 18-yard punt return and a 21-yard kickoff return. Shelton Gibson added a 17-yard kickoff return
- ✓ Shelton Gibson ranks No. 5 in the Big 12 and No. 21 nationally in kickoff returns (27.0)
- √The top national ranking for West Virginia in special teams categories is No. 24 in kickoff returns
- √ The top Big 12 rankings for the Mountaineers in special teams categories are No. 3 in kickoff returns and No. 6 in punt return defense







## PRONUNCIATION GUIDE

LAST NAMES	
Arndt (Justin)	like Yarn-dt
Behrndt (Chase)	
Buccigossi (Jacob)	
Cajuste (Yodny)	ka-JUST
Carozza (D.J.)	kuh-rose-uh
Chugunov (Chris)	chug-uh-nov
Durante (Jovon)	duh-rant
Groh (John)	Grow
Gross (Marvin)	Grose
Kyeremeh (Nana)	Ky-rum
Lazard (Marcell)	Lah-zard
Mahone (Sean)	muh-hone
Matteo (Tony)	muh-TAY-O
Nwachukwu (Noble)	wah-Chew-coo
Orlosky (Tyler)	or-Losk-E
Pegues (Xavier)	pah-Geese
Sandwisch (Zach)	sandwich
Seider (Ja'HShaun)	Sy-der
Sharif (Khairi)	share-EEf
Thimons (Logan)	timmons
Vucelik (Matt)	Voo-selek

## FIRST NAMES

FINOI NAIVIES	
Daikiel (Shorts)	da-Keel
Deamonte (Lindsay)	Dee-a-monty
Dontae (Angus)	
Dravon (Henry)	
Hodari (Christian)	
Jaleel (Fields)	
Ja'HShaun (Seider)	
Jacquez (Adams)	
Jashawn (Banks)	Juh-shawn
Jovon (Durante)	
Ka'Raun (White)	
Khairi (Shariff)	
Kyzir (White)	
Rasul (Douglas)	
Rushel (Shell)	
Toyous (Avery)	Toy-es
Trevon (Wesco)	Trev-on
Xavier (Pegues)	X-zay-vee-err
Xavier (Preston)	

#### **Online Prounciation Guide**

✓ A pronunciation guide provided by TheNameEngine.com also can be found at WVUsports.com on the football roster page. To hear a pronunciation of these names, click on the ear icon beside the name and a correct pronounciation will be provided.

## NCAA ALL-TIME LEADERS BY VICTORIES

110/1/1 / ILL 1/11	/	DENU B	' I I I I I I I I I I I I I I I I I I I	
Team	Years	Games	Record	Pct.
<ol> <li>Michigan</li> </ol>	138	1,294	928-331-36	.730
2. Notre Dame	129	1,250	894-314-42	.732
<ol><li>Texas</li></ol>	125	1,275	888-354-33	.709
<ol><li>Nebraska</li></ol>	129	1,291	883-368-40	.699
<ol><li>Ohio State</li></ol>	129	1,251	878-320-53	.723
6. Alabama	123	1,237	867-326-43	.718
<ol><li>Oklahoma</li></ol>	123	1,236	862-321-53	.718
8. Penn State	131	1,283	858-383-41	.684
9. Tennessee	121	1,247	823-371-53	.681
10. USC	124	1,203	814-335-54	.699
11. Georgia	124	1,257	790-413-54	.649
12. LSU	124	1,224	772-405-47	.649
13. Auburn	125	1,217	742-429-47	.629
14. West Virginia	125	1,256	729-482-45	.598
15. Virginia Tech	124	1,224	720-459-46	.607
Texas A&M	123	1,234	720-466-48	.602
17. Georgia Tech	125	1,246	717-486-43	.592
18. Pitt	128	1,266	707-516-43	.575



#### 125 Years of WVU Football

√The 2016 football season marks the 125th year of football at West Virginia.

✓ As part of the 125th year celebration, fans can visit a website devoted to the special season -WVUsports.com/125 - which has special features, classic videos, interactive graphics and fan poll voting.

✓ Fans are also encouraged to use the hashtag. #WVU125 when posting photos and videos throughout the season.

#### **MOUNTAINEER ENERGIZERS**

✓ When looking at career plays logged in by Mountaineer players, nine players have seen action in more than 1,000 plays and three players have more than 2,000.

✓ Leading the group in career plays are senior offensive lineman Tyler Orlosky, who has recorded 2,513 plays over his career, 2,554 offensive plays and 124 on special teams. Senior offensive lineman Adam Pankey has seen action on 2,188 plays, 2,049 on offense and 139 on special teams. Senior wide receiver Daikiel Shorts has been used on 2,057 plays. 1,855 on offense and 202 on special teams.

## **NFL MOUNTAINEERS**

√There are 23 former Mountaineers on NFL rosters in 2016, playing for 17 different teams.



Shaq Riddick Daryl Worley Nick Kwiatkoski Kevin White Will Clarke Adam Jones Don Barclay KJ Dillon Pat McAfee Will Johnson J.T. Thomas Geno Smith Bruce Irvin Karl Joseph Najee Goode Wendell Smallwood Terrell Chestnut Mark Glowinski Tavon Austin Charles Sims Keith Tandy Quinton Spain Terence Garvin

Arizona Cardinals Carolina Panthers Chicago Bears Chicago Bears Chicago Bears Cincinnati Bengals Cincinnati Bengals Green Bay Packers Houston Texans Indianapolis Colts New York Giants New York Giants New York Giants New York Jets Oakland Raiders Oakland Haiders
Oakland Raiders
Philadelphia Eagles
Philadelphia Eagles
San Diego Chargers
Seattle Seahawks
St. Louis Rams
Tampa Bay Buccaneers
Tampa Bay Buccaneers Washington Redskins

#### 2016 HOME AND AWAY

	•••	
Rushing Home (2-0)	<b>Att-Yds-Avg</b> 94-476-5.1	<b>Avg/Gm</b> 238.0
Away (0-0)	0-0-0.0.	0.0
Passing	Comp-Att-Yds-TD-Int	Avg/Gm
Home (2-0)		321.0
Away (0-0)	0-0-0-0-0	0.0
()		
Total Offense	Rush-Pass-Total	Avg/Gm
Home (2-0)	476-642-1,118	559.0
	0-0-0	
Rush Defense	Att-Yds-Avg	Avg/Gm
Home (2-0)	88-365-4.1	182.5
Away (0-0)	0-0-0.0	0.0
Pass Defense	Comp-Att-Yds-TD-Int	Avg/Gm
Home (2-0)	Comp-Att-Yds-TD-Int 39-85-502-2-1	251.0
Away (0-0)	0-0-0-0-0	0.0
,		
Total Defense	Rush-Pass-Total	Avg/Gm
Home (2-0)	365-502-867	433.5
Away (0-0)		0.0





## **VEST VIRGINIA TOP OFFENSIVE PERFORMANCES**

	ILLUI	TINOIMIN TO	OII LIIOITE I LIII
M	OUNTAII	NEER TOP RUSHING M	<i>larks</i>
1.	569	Washington & Lee	November 10, 1923
2.	536	East Carolina	September 28, 2002
3.	517	Connecticut	November 24, 2007
4.	478	East Carolina	September 4, 2004
5.	457	Syracuse	October 14, 2006
6.	458	Oklahoma	November 17, 2012
7.	451	Pitt	November 24, 2005
8.	446	Syracuse	October 30, 1993
	446	Rutgers	November 3, 2001
	437	Pitt	November 16, 2006
	427	Cincinnati	October 17, 1987
	426	Kansas	November 21, 2015
	397	East Carolina	September 22, 2007
	394	Eastern Washington	September 9, 2006
	382	Georgia	January 2, 2006
16.	379	Washington & Lee	November 10, 1923
	379	East Carolina	November 7, 1992
18.	378	Pitt	September 29, 1990
19.	376	West Virginia Wesleya	
	376	Louisville	November 22, 2008
MOUNTAINEER TOP PASSING MARKS			

IVI	JUNI MII	TLLK IUI I AUUINU MAKI	NU
1.	656	Baylor	September 29, 2012
2.	532	Arizona State	January 2, 2016
3.	511	Maryland	September 13, 2014
4.	469	UConn	October 8, 2011
5.	463	LSU	September 24, 2011
6.	452	Missouri	December 26, 1998
7.	448	James Madison	September 15, 2012
8.	431	Norfolk State	September 10, 2011
9.	416	Pitt	September 28, 1968
10.	410	Louisville	November 5, 2011

12. 409	Pitt	November 27, 1998
13. 407	Kansas	December 1, 2012
407	Clemson	January 4, 2012
15. 401	Oklahoma State	November 10, 2012
16. 396	Pitt	October 15, 1994
17390	Purdue	September 2, 1995
18. 389	Youngstown State	September 10, 2016
19. 388	Maryland	September 17, 2011
20. 380	Miami	October 24, 1998
21. 376	Oklahoma	September 20, 2014
22. 372	Cincinnati	November 12, 2011
23. 371	Rutgers	November 9, 1996
24. 365	Boston College	October 5, 1996
365	Alabama	August 31, 2014

#### MOUNTAINEER TOP TOTAL OFFENSE

1. 807 2. 778 3. 694	Baylor Oklahoma Maryland	September 29, 2012 November 17, 2012 September 13, 2014
4. 676 5. 674	Arizona State Washington & Lee	January 2, 2016 November 10, 1923
6. 655	Marshall	September 1, 2012
7. 654	Syracuse	October 30, 1993
8. 647	Kansas	December 1, 2012
9. 643	Bowling Green	October 1, 2011
10. 641	Pitt	October 2, 1965
641	Pitt	November 16, 2006
12. 630	Kansas	November 21, 2015
13. 627	Rutgers	November 3, 2001
14. 624	Youngstown State	September 10, 2016
624	Connecticut	November 24, 2007
16. 623	Pitt	November 27, 1999
17. 621	East Carolina	September 4, 2004
18. 614	Temple	November 13, 1993

## **CHARTING WVU PLAYERS OF THE WEEK**

Game	O-Champ	D-Champ	ST-Champ	O-Scout	D-Scout	Big 12
Missouri	D. Shorts	J. Arndt	M. Molina	A. Marenco	C. Behrndt	
Youngstown State	S. Howard	K. Sharif	B. Kinney	W. Grier	A. Marenco	
vs. BYU						
Kansas State						
at Texas Tech						
TCU						
at Oklahoma State						
Kansas						
at Texas						
Oklahoma						
at Iowa State						
Baylor						

## **WEST VIRGINIA BESTS**

Rushing Yards	.569 vs. Washington & Lee	1923
Passing Yards	656 vs. Baylor	2012
Total Yards	807 vs. Baylor	2012
Total First Downs	37 vs. Maryland	2015
Low Rushing Yards All.	30 vs. Florida	1981
Low Passing Yards All.	0 vs. Pitt	1981
Low Total Yards Allowe	d14 vs. Maryland	1919
Fewest First Downs All.	0 vs. Maryland	1919
Longest TD run	96 vs. N. Illinois	1986
Longest Non-TD Run	79 vs. Louisville	2008
Longest TD Reception.	96 vs. Penn State	1973
Longest Non-TD Recep	otion84 vs. Miami	2003
Points (Game)	92 vs. Marshall	1916
	89 vs. Geneva	

## WEST VIRGINIA BESTS - 2010 DECADE

Rushing Yards	458 vs. Oklahoma '12
Passing Yards	659 vs. Baylor '12
Total Yards	
Total First Downs	37 vs Maryland '15
First Downs Rushing	19 vs. Cincinnati '10
First Downs Passing	23 vs. LSU '11
Low Rushing Yards All	10 vs. Maryland '10
Low Passing Yards All	29 vs. Ga. Southern '14
Low Total Yards Allowed	122 vs. Towson '14
Fewest First Downs All	7 vs. Towson '14
Fewest 1st Downs Rushing All.	0 vs, Kansas St. '14
Fewest 1st Downs Passing All	2 vs. KU'13,GSU '15
Longest TD run	80 vs. Rutgers '11
Longest Non-TD Run	70 vs. Marshall '12
Longest TD Reception	
Longest Non-TD Reception	75 vs. Okla. St. '12
Points (Game)70 vs	. Clemson '11, Baylor '12
Points (Half) 49 vs	. Clemson '11 (First Half)
Points (Qtr)35 v	
Victory Margin	

#### WEST VIRGINIA BESTS - HOLGORSEN ERA

TILOT TIMOTHIM DEGTO HOLDONG	LII LIVI
Rushing Yards	458 vs. Oklahoma '12
Passing Yards	656 vs. Baylor '12
Total Yards	807 vs. Baylor '12
Total First Downs	37 vs. Maryland '15
First Downs Rushing	
First Downs Passing	23 vs. LSU '11
Low Rushing Allowed	.1 vs. Kansas State '14
Low Passing Yards Allowed	29 vs. Ga.Southern '15
Low Total Yards Allowed	122 vs. Towson '14
Fewest 1st Downs Allowed	7 vs. Towson '14
Fewest 1st Downs Rushing All	0 vs. Kansas St. '14
Fewest 1st Downs Passing All	2 vs.KU'13,GSU'15
Longest TD run	80 vs. Rutgers '11
Longest Non-TD Run	70 vs. Marshall '12
Longest TD Reception	87 vs. Baylor '12
Longest Non-TD Reception	75 vs. Okla. St. '12
Points (Game) 70 vs. 0	Clemson '11, Baylor '12
Points (Half)49 (First	
Points (Qtr)35 (Se	econd) vs. Clemson '11
Victory Margin	

## 2016 Big 12 Standings

	Big 12	Pct.	Overall	Pct.
TCU	1-0	1.000	2-1	.667
Baylor	0-0	1.000	3-0	1.000
West Virginia	0-0	.000	2-0	1.000
Oklahoma State	0-0	.000	2-1	.667
Texas	0-0	.000	2-1	.667
Texas Tech	0-0	.000	2-1	.667
Kansas State	0-0	.000	1-1	.500
Kansas	0-0	.000	1-2	.333
Oklahoma	0-0	.000	1-2	.333
Iowa State	0-1	.000	0-3	.000











## **SPECIAL TEAMS/DEFENSIVE TOUCHDOWNS SINCE 2000**

#### 2015

Terrell Chestnut 32 interception return at Kansas Jared Barber 42 fumble return vs. Texas Shelton Gibson 100 kickoff return at Baylor

#### 2014

KJ Dillon 35 interception return vs. Texas A&M Terrell Chestnut 35 fumble recovery vs. TCU Dravon Henry 52 interception return at Oklahoma State

Mario Alford 94 kickoff return vs. Kansas Mario Alford 100 kickoff return vs. Alabama

#### 2013

Karl Joseph 38 fumble return vs. Iowa State Karl Joseph 0 fumble return at Baylor Darwin Cook 32 interception return at Baylor Ishmael Banks 58 interception return vs. Oklahoma State

#### 2012

Tavon Austin 76 punt return vs. TCU Tavon Austin 100 kickoff return vs. Kansas State Doug Rigg 51 fumble return vs. Maryland Isaiah Bruce 43 fumble return vs. Marshall

#### 2011

Darwin Cook 99 fumble return vs. Clemson Pat Miller 52 interception return at USF Tavon Austin 90 kickoff return at USF Julian Miller 0 fumble recovery at Cincinnati Terence Garvin 37 interception return at Maryland Tavon Austin 100 kickoff return vs. Marshall

#### 2009

Sidney Glover 24 interception return at Rutgers Tavon Austin 98 kickoff return vs. UConn

#### 2008

Mortty Ivy 29 interception return vs. Villanova

#### 2007

Reed Williams 0 fumble recovery vs. UConn Eric Wicks 44 fumble return vs. Louisville Keilen Dykes 19 interception return vs. Syracuse

#### 2006

Vaughn Rivers 50 punt return vs. Mississippi State Darius Reynaud 96 kickoff return vs. Maryland

#### 2005

Jamille Addae 40 interception return vs. Pitt Thandi Smith 1 punt return vs. Rutgers Antonio Lewis 77 punt return vs. East Carolina Eric Wicks 31 interception return vs. Syracuse

#### 2004

Mike Lorello 21 interception return vs. Connecticut Eric Wicks 34 interception return vs. Virginia Tech Adam Lehnortt 21 fumble return vs. James Madison

Adam Jones 76 punt return vs. East Carolina

#### 2003

Lance Frazier 64 punt return vs. Temple Adam Jones 47 fumble return vs. Temple Adam Jones 49 interception return vs. Boston College Adam Jones 87 kickoff return vs. BC

Joe Hunter 0 punt return vs. UCF

#### 2002

Arthur Harrison 0 fumble recovery vs. East Carolina

Angel Estrada 43 interception return vs. Rutgers

#### 2001

Shawn Terry 100 kickoff return vs. Maryland Shawn Hackett 10 fumble return vs. Rutgers Shawn Hackett 50 interception return vs. Rutgers

#### 2000

Grant Wiley 22 interception return vs. Boston College

Shawn Hackett 41 interception return vs. Boston College

Grant Wiley 15 interception return vs. Idaho Ben Meighan 36 fumble return vs. VT Shawn Terry 100 kickoff return vs. Syracuse Bryant 49 interception return vs. Rutgers Jason Davis 0 fumble return vs. East Carolina Shawn Terry 89 kickoff return vs. Pitt Lance Frazier 32 interception return vs. Pitt Shawn Terry 99 kickoff return vs. Ole Miss

WVU'S Season	MULTI 100-Y/ 2 100-yard Receivers	ARD RECEIVING 3 100-yard Receivers	G GAMES Total
2015	1	0	1
2014	3	0	3
2012	2	1	3
2011	3	1	4
1998	1	0	1
1997	1	0	1
1996	2	0	2
1995	2	0	2
1994	1	0	1
1993	2	0	2
1972	1	0	1

1972	1 0	1
	JLTI 100-YARD RECEIVING	
9/5/15	Georgia Southern Shelton Gibson (3/130/1)	W/44-0
	Jovon Durante (3/121/1)	
10/11/14	at Texas Tech	W, 37-34
	Kevin White (13/123/1)	,
	Jordan Thompson (6/109/1)	
9/20/14	Oklahoma	L, 33-45
	Kevin White (10/173/1)	
9/13/14	Mario Alford (7/101/1) at Maryland	W, 40-37
2/13/14	Kevin White (13/216/1)	W, 40-37
	Mario Alford (11/131/2)	
12/1/12	Kansas	W, 59-10
	Stedman Bailey (11/159/2)	
0/20/12	Tavon Austin (4/110/0)	W 70 63
9/29/12	Baylor Stedman Bailey (13/303/5)	W, 70-63
	Tavon Austin (14/215/2)	
	J.D. Woods (13/114/1)	
9/15/12	James Madison	W, 42-12
	Stedman Bailey (13/173/3)	
11/12/11	Tavon Austin (11/113/1) at Cincinnati	W 24 21
11/12/11	Tavon Austin (9/126/0)	W, 24-21
	Stedman Bailey (6/104/1)	
10/8/11	Connecticut	W, 43-16
	Stedman Bailey (7/178/2)	
	Ivan McCartney (6/131/0)	
9/24/11	LSU	L, 21-47
	Tavon Austin (11/187/0) Stedman Bailey (8/115/1)	
9/17/11	at Maryland	W, 37-31
	Tavon Austin (11/122/0)	, ,
	Stedman Bailey (8/113/1)	
44/07/00	Ivan McCartney (8/101/0)	
11/27/98	at Pitt Shawn Foreman (5/115/1)	W, 52-14
	Khori Ivy (6/113/2)	
12/29/97	Georgia Tech	L, 30-35
	Jerry Porter (4/124/2)	
	Shawn Foreman (12/110/0)	
11/9/96	at Rutgers David Saunders (11/178/2)	W, 55-14
	Shawn Foreman (6/164/2)	
10/5/96	Boston College	W, 34-17
	David Saunders (8/191/1)	
	Rahsaan Vanterpool (9/152/1)	
11/4/95	Rutgers	W, 59-26
	David Saunders (8/149/2) Lovett Purnell (3/134/2)	
9/2/95	Purdue	L, 24-26
	Lovett Purnell (8/149/0)	
	David Saunders (6/130/0)	
10/15/94	at Pitt	W, 47-41
	Rahsaan Vanterpool (9/205/2) Zach Abraham (6/180/2)	
11/6/93	Rutgers	W, 58-22
	Mike Baker (8/172/2)	,
	Jay Kearney (4/106/0)	
9/18/93	at Maryland	W, 42-37
	Mike Baker (8/126/1) Jay Kearney (3/104/1)	
9/23/72	at Virginia	W, 48-10
	Marshall Mills (7/132/1)	., ., .,
	Danny Buggs (3/113/2)	



#### **MOUNTAINEER 250-YARD PASSING GAMES**



SkylerHOWARD

A/C/Yds 45/51/656 28/51/532 37/49/511 38/65/463 27/45/450 34/50/429 27/37/416 34/39/411 31/44/410 26/37/409 23/24/407 32/43/407 16/39/396 22/35/390 20/33/389 36/49/388 32/43/380 25/41/376 29/43/372 20/34/371 29/45/365 36/54/364 34/48/360 16/25/359 25/41/359 21/37/356 24/36/354 18/31/354 23/28/352 25/40/353

35/40/348

Name Opponent Geno Smith Baylor Skyler Howard Arizona State Clint Trickett Maryland Geno Smith LSU Geno Smith Connecticut Marc Bulger Missouri Mike Sherwood Pitt Geno Smith Geno Smith Louisville Marc Bulger Pitt Kansas Geno Smith Geno Smith Clemson Chad Johnston Pitt Chad Johnston Purdue **Skyler Howard** Geno Smith Maryland Marc Bulger Miami Clint Trickett Oklahoma Geno Smith Cincinnati Geno Smith Norfolk State Clint Trickett Alabama Geno Smith Oliver Luck Syracuse Skyler Howard Ford Childress Clint Trickett Iowa State Marc Bulger Navy Chad Johnston Geno Smith Rutgers Marc Bulger Georgia Tech Clint Trickett

Date 9/29/2012 1/2/2016 9/13/2014 9/24/2011 10/8/2011 12/26/98 9/28/68 James Madison 9/15/2012 11/5/2011 11/27/98 12/1/2012 1/4/2012 10/15/94 9/2/95 Youngstown State 9/10/2016 9/17/2011 10/24/98 9/20/2014 11/12/2011 9/10/2011 8/30/2014 Oklahoma State 11/10/2012 11/21/81 Georgia Southern 9/5/2015 Georgia State 9/14/2013 11/30/2012 10/3/98 Boston College 10/5/96 12/4/2010 12/29/97 Towson 9/6/2014

A/C/Yds 26/43/348 20/45/346 32/48/346 21/37/341 30/43/338 24/41/338 24/31/334 16/21/334 32/26/332 30/20/331 32/36/323 23/35/322 17/37/321 20/35/320 18/28/320 15/21/318 32/45/316 20/25/314 18/37/314 20/28/312 24/50/309 21/34/309 23/41/308 20/33/306 20/35/302 28/44/301 13/19/298 15/21/297 15/18/296 21/33/294 20/25/293 28/45/293 17/25/291 12/20/290 27/34/286 21/40/285 19/37/285 19/42/281 17/31/281 16/30/280 31/52/279 17/28/279 30/56/278 17/28/274 18/29/273 14/25/271 15/19/270 12/20/269 25/35/268 19/29/268 25/41/267 11/18/267 29/16/266 17/27/265 21/26/263 32/54/260 16/32/259 13/28/257 15/31/257 14/20/257 21/32/257 17/35/256 27/43/254 19/30/254 23/35/253 21/36/253 13/31/252 Name Marc Bulger Skyler Howard Marc Bulger Bernie Galiffa Geno Smith Geno Smith Jarrett Brown Chad Johnston Pat White Marc Bulger Geno Smith Clint Trickett Jeff Hostetler Geno Smith Allen McCune **Brad Lewis** Geno Smith Oliver Luck Bernie Galiffa Marc Bulger Clint Trickett Dan Kendra Darren Studstill Mike Sherwood Clint Trickett Clint Trickett Bernie Galiffa Major Harris Allen McCune Skyler Howard Marc Bulger Dan Kendra Chad Johnston Brad Lewis **Brad Lewis** Skyler Howard Jeff Hostetler Skyler Howard Bernie Galiffa Kevin White **Brad Lewis** Jeff Hostetler Geno Smith Darren Studstill Jeff Hostetler Rasheed Marshall Jake Kelchner Oliver Luck Geno Smith Geno Smith Clint Trickett Bernie Galiffa Marc Bulger Oliver Luck Skyler Howard Geno Smith Paul Millard Scott McBrien Marc Bulger Marc Bulger Oliver Luck Dan Kendra Clint Trickett Richard Longfellow **Skyler Howard** Marc Bulger Scott McBrien

Opponent Date 11/28/97 Pitt Texas A&M 12/29/2014 Miami 10/30/99 Penn State 10/28/72 Maryland 9/22/2012 Syracuse 10/21/2011 East Carolina 9/12/2009 Rutgers 11/4/95 North Carolina 12/27/2008 11/27/99 Pitt Marshall 9/1/2012 Baylor 10/18/2014 Oklahoma 9/11/82 Oklahoma 11/17/2012 Pitt 10/2/65 12/28/2000 Mississippi Marshall 9/10/2010 Temple 11/8/80 Pitt 11/4/72 **Boston College** 11/21/98 Oklahoma State 9/28/2013 Villanova 10/29/77 Miami, Fla 10/31/92 East Carolina 11/7/70 Kansas 10/4/2014 Texas Tech 10/11/2014 Virginia 9/23/72 **Boston College** 10/22/88 William & Mary 9/25/65 Maryland 9/26/2015 Maryland 9/19/98 Syracuse 11/25/75 Missouri 10/1/94 East Carolina 11/18/2000 Kent State 9/22/2001 Iowa State 11/29/2014 Marvland 9/18/82 Kansas State 12/5/2015 Syracuse 11/20/71 TCU 12/31/84 Maryland 9/29/2001 Rutgers 11/12/83 Texas Tech 10/13/2012 11/13/93 Temple Penn State 10/22/83 11/22/2003 Syracuse Maryland 9/13/93 Colorado State 9/13/80 10/6/2012 Texas Maryland 9/18/2010 **TCU** 11/2/2013 Svracuse 11/18/72 Temple 10/23/99 Virginia Tech 10/17/81 Liberty 9/12/2015 TCU 11/3/2012 Texas 11/9/2013 Pitt 11/24/2000 Syracuse 11/7/98 Temple 10/10/98 East Carolina 10/31/81 **Boston College** 10/16/76 10/19/2013 Texas Tech Boston U. 10/11/58 Missouri 9/3/2016 Tulsa 9/26/98 10/21/2000 Notre Dame Pitt 9/30/89



12/23/250

19/37/250



Penn State

10/23/82

Major Harris

Jeff Hostetler



## **Mountaineer 100-Yard Receivers**

MOUNTAINEER 100	IAND NEGEIVENS	
Name	Yards/Catches	Team/Year
Stedman Bailey	303/13	Baylor/2012
Stedman Bailey	225/14	Oklahoma State/2012
Kevin White Mario Alford	215/13 215/8	Maryland/2014 Iowa State/2013
Tavon Austin	215/14	Baylor/2012
Chris Henry	209/6	Syracuse/2003
Pat Greene	205/12	Pitt/1997
Stedman Bailey	205/13	Oklahoma/2012
Rahsaan Vanterpool David Saunders	205/9 191/8	Pitt/1994 Boston College/1996
Calvin Phillips	190/5	Cal-Fullerton/1988
Oscar Patrick	190/10	Penn State/1968
Shawn Foreman	189/11	Missouri/1998
Tavon Austin	187/11	LSU/2011
Zach Abraham Tavon Austin	180/6 179/13	Pitt/1994 Maryland/2012
Antonio Brown	179/6	East Carolina/2000
Stedman Bailey	178/7	Connecticut/2011
David Saunders	178/11	Rutgers/1996
Chris Henry	176/4	Rutgers/2003
Kevin White Stedman Bailey	173/10 173/13	Oklahoma/2014 James Madison/2012
Mike Baker	173/13	Rutgers/1993
Shelton Gibson	171/6	Youngstown State/2016
Shawn Foreman	164/6	Rutgers/1996
Stedman Bailey	159/11	Kansas/2012 Ole Miss/2000
Antonio Brown Shawn Foreman	156/6 158/9	Miami/1998
Khori Ivy	155/7	Temple/2000
Shawn Foreman	153/10	Boston College/1997
Rahsaan Vanterpool	152/9	Boston College/1996
Willie Drewrey	152/6	TCU/1984
Gary Mullen Danny Buggs	152/7 151/6	Virginia/1984 Illinois/1973
Lovett Purnell	149/8	Purdue/1995
David Saunders	149/8	Rutgers/1995
Shelton Gibson	148/6	Iowa State/2015
Rich Hollins Rich Hollins	148/6 148/8	Virginia Tech/1981 Maryland/1981
Reggie Rembert	145/5	Pitt/1989
Kevin White	143/9	Alabama/2014
Shelton Gibson	143/4	Arizona State/2016
Khori Ivy	142/9	Miami/1999
Cedric Thomas Darrell Miller	142/7 141/8	Temple/1980 Virginia/1981
Danny Buggs	140/6	William & Mary/1972
Jerry Porter	139/3	Pitt/1999
Bob Dunlevy	139/5	William & Mary/1965
Milt Clegg Jim Braxton	139/8 138/5	Syracuse/1964 East Carolina/1970
Terry Fairbanks	138/4	Boston U./1958
Mario Alford	136/7	Oklahoma State/2014
Rahsaan Vanterpool	135/6	Temple/1995
James Jett Darius Reynaud	135/5 134/9	Cincinnati/1990 Marshall/2007
Lovett Purnell	134/3	Rutgers/1995
Reggie Rembert	134/5	Ball State/1989
Kevin White	132/16	Texas/2014
Kevin White	132/8	Baylor/2014
Kevin White Chris Henry	132/6 132/5	Kansas/2014 Boston College/2003
Marshall Mills	132/7	Virginia/1972
Daikiel Shorts	131/8	Missouri/2016
Mario Alford	131/11	Maryland/2014
Ivan McCartney Shelton Gibson	131/6 130/3	Connecticut/2011 Georgia Southern/2015
Kevin White	130/7	Baylor/2013
Stedman Bailey	130/7	Syracuse/2011
Steve Slaton	130/6	Pitt/2006
David Saunders	130/9	North Carolina/1996
David Saunders Ed Hill	130/6 130/9	Purdue/1995 Miami/1992
Cedric Thomas	130/7	Villanova/1977
Kevin White	129/7	Texas A&M/2014
Greg Dykes	128/5	South Carolina/1989
Jordan Thompson Tavon Austin	127/5 126/9	Kansas State/2015 Cincinnati/2011
Shawn Foreman	126/9	East Carolina/1997
Mike Baker	126/8	Maryland/1993
Danny Buggs	126/7	Penn State/1972
Bill Marker	126/5	Penn State/1953
Jay Kearney Cedric Thomas	125/3 125/3	Missouri/1993 Colorado State/1980
Nate Stephens	125/5	William & Mary/1971
Jerry Porter	124/4	Georgia Tech/1997
Kevin White	123/13	Texas Tech/2014

Name	Yards/Catches	Team/Year
Tavon Austin Chris Henry	123/12 123/5	Clemson/2012 UCF/2003
Zach Abraham	122/3	Temple/1994
Tavon Austin	122/11	Maryland/2011
Jovon Durante	121/3	Georgia Southern/2015
Stedman Bailey Tavon Austin	121/8 121/6	Syracuse/2012 Rutgers/2010
Ross Herron	121/7	Western Reserve/1950
Chris Henry	119/4	Rutgers/2004
Shelton Gibson Stedman Bailey	118/6 118/8	Maryland/2015 Louisville/2011
Chris Henry	118/8	Boston College/2004
Bob Dunlevy	118/4	Syracuse/1965
Travis Garvin	117/3	Virginia Tech/2003
Phil Braxton Ka'Raun White	117/3 116/4	Pitt/2000 Arizona State/2016
Antonio Brown	116/8	Kent State/2001
Stedman Bailey	115/8	LSU/2011
Jock Sanders Shawn Foreman	115/12	Auburn/2009 Pitt/1998
Rahsaan Vanterpool	115/5 115/10	Ball State/1994
Steve Lewis	115/5	California/1978
Danny Buggs	115/5	Pitt/1972
Tom Yeater J.D. Woods	115/3 114/13	Oregon State/1962 Baylor/2012
Calvin Phillips	114/13	Penn State/1988
Tavon Austin	113/11	James Madison/2012
Stedman Bailey	113/8	Maryland/2011
Khori Ivy David Saunders	113/6 113/7	Pitt/1998 Syracuse/1996
John Talley	113/4	Syracuse/1987
Oscar Patrick	113/7	Virginia Tech/1968
Oscar Patrick Stedman Bailey	113/5 112/4	Penn State/1967 Bowling Green/2011
Steve Lewis	112/7	Colorado State/1978
Rahsaan Vanterpool	111/3	Louisiana Tech/1994
Ed Hill	111/4	Temple/1993
Danny Buggs Oscar Patrick	111/4 111/7	Boston College/1973 Villanova/1968
Tavon Austin	111/4	Kansas/2012
Darius Reynaud	110/5	East Carolina/2006
David Saunders Shawn Foreman	110/6 110/12	Syracuse/1998 Georgia Tech/1997
Rahsaan Vanterpool	110/12	Purdue/1996
Scott MacDonald	110/5	N.C. State/1975
Jordan Thompson	109/6	Texas Tech/2014
Devon Brown Jay Kearney	109/4 109/5	Norfolk State/2011 Penn State/1992
Rich Hollins	109/4	Maryland/1983
Oscar Patrick	109/5	Richmond/1968
Oscar Patrick Phil Braxton	109/5 108/2	Villanova/1967 Pitt/2002
Phil Braxton	108/4	Virginia/2002
Antonio Brown	108/10	Maryland/2001
Zach Abraham Tavon Austin	107/7 106/7	South Carolina/1994
Miguelle Henderson	106/5	Maryland/2010 Wisconsin/2002
Jay Kearney	106/4	Rutgers/1993
Jay Kearney	106/5	Boston College/1993
Harvey Smith Charles Becca	106/4 106/3	Syracuse/1985 Temple/1948
Miguelle Henderson	105/8	Cincinnati/2002
Anthony Becht	105/5	Boston College/1999
David Saunders	105/8	East Carolina/1996
Randy Swinson Stedman Bailey	105/7 104/9	Penn State/1977 Marshall/2012
Stedman Bailey	104/6	Cincinnati/2011
Jay Kearney	104/3	Maryland/1993
Reggie Rembert John Tallev	104/5 104/7	Syracuse/1989 Syracuse/1986
Danny Buggs	103/8	Temple/1974
Tavon Austin	102/10	Texas/2012
James Jett	102/5	Maryland/1990
Tavon Austin Mario Alford	102/10 101/7	Pitt/2011 Oklahoma/2014
Kevin White	101/10	Towson/2014
Ivan McCartney	101/8	Maryland/2011
David Saunders	101/5	Temple/1998
James Jett Tavon Austin	101/3 101/11	Louisiana Tech/1992 TCU/2012
Rich Hollins	101/3	Oklahoma/1982
Steve Lewis	101/5	Boston College/1976
Richard Rader Darrell Miller	101/3 100/5	Pitt/1965 Florida State/1982

100/5

100/4

Darrell Miller

**Brad Starks** 

UNLV/2010

Florida State/1982



## **WEST VIRGINIA DEPTH CHART**

## **CAREER GAMES PLAYED/STARTS**

CAKEEK DAMES I LA	I EV/	JIARI	J		
	GP/GS	2016	2015	2014	2013
*Christian Brown, r-Jr., DL	42/16	2/2	13/13	12/1	4/0
Jarrod Harper, r-Jr. S	40/11	2/2	13/9	13/0	12/0
Daikiel Shorts, Jr., WR	40/25	2/2	13/10	13/4	12/9
Tyler Orlosky, r-Jr., OL	39/31	2/2	13/13	13/13	11/3
Justin Arndt, r-Jr., LB	37/2	2/2	13/0	13/0	9/0
Josh Lambert, r-Jr., K	37/0	1/0	12/0	13/0	11/0
Noble Nwachukwu, r-Jr., DL	37/28	2/2	13/13	13/13	9/0
Jeremy Tyler, Jr., S	35/3	2/2	12/0	13/0	8/1
Adam Pankey, r-Jr., OL	34/25	1/0	12/12	13/13	8/0
Sean Walters, r-Jr., LB	32/2	2/2	12/0	6/0	12/0
*Nana Kyeremeh, r-Jr., CB	32/1	2/0	13`/0	4/0	0/0
Devonte Mathis, r-Jr., WR	28/2	2/0	10/2	8/0	8/0
Al-Rasheed Benton, r-So., LB	28/3	2/2	13/1	13/0	
Shelton Gibson, r-So., WR	27/15	2/2	13/13	12/0	
Darrien Howard, Sr., DL	27/2	2/2	13/0	8/0	4/0
Rushel Shell, r-Jr., RB	27/13	2/2	13/3	12/8	
Elijah Wellman, r-So., RB/FB	27/5	2/0	13/5	12/0	
Dravon Askew-Henry, So., S	26/26	0/0	13/13	13/13	
Marvin Gross, r-So., LB	26/0	2/0	13/0	0/0	11/0
Xavier Preston, So., LB	23/0	1/0	13/0	9/0	
Tony Matteo, r-Jr., OL	19/4	2/2	12/1	5/1	
Skyler Howard, Jr., QB	19/17	2/2	13/13	4/2	
Jon Lewis, r-So., DL	16/0	2/0	6/0	8/0	
Grant Lingafelter, r-So., OL	16/0	2/0	9/0	5/0	
Marcell Lazard, r-So., OL	16/8	2/2	12/6	2/0	
Kyle Bosch, r-So., OL	15/15	2/2	13/13		
Gary Jennings, Fr., WR	15/0	2/0	13/0		
Khairi Shariff, r-Jr., CB	15/0	2/0	13/0		
William Crest, Jr., r-Fr., QB	14/0	2/0	11/0	1/0	
Jovon Durante, Fr., WR	14/10	2/1	12/9		
Rasul Douglas, Jr., CB	13/1	2/0	11/0		
Hodari Christian, r-So., LB	11/0	2/0	7/0	2/0	
Ka'Raun White, r-So., WR	11/4	2/2	9/2		
Yodny Cajuste, r-Fr., OL	8/7	1/1	7/6		
Mike Molina, r-So., K	7/0	2/0	3/0	2/0	
Shane Commodore, r-So., S	7/0	2/0	5/0		
Nick Meadows, r-So., LS	5/0	2/0	2/0	1/0	
Sylvester Townes, r-Jr., OL	5/0	2/0	3/0		
Jaleel Fields, r-Fr., DL	4/0	0/0	4/0		
Antonio Crawford, r-Sr., CB	2/2	2/2			
Justin Crawford, Jr., RB	2/1	2/1	1/0		
Ricky Rogers, r-Fr., WR	2/0	1/0	1/0		
Toyous Avery, r-So., S	2/0	2/0			
Reese Donahue, Fr., DL Rob Dowdy, r-Fr., TE/OL	2/0	2/0			
*, ,	2/0	2/0			
Michael Ferns, r-So., TE/FB	2/0	2/0			
Maurice Fleming, r-Sr., CB	2/1	2/1			
Billy Kinney, r-So., P	2/0	2/0			
David Long, r-Fr., LB	2/0	2/0			
Colton McKivitz, r-Fr., OL	2/1	2/1			
Kennedy McKoy, Fr., RB	2/0	2/0			
Alec Shriner, r-Fr., DL	2/0	2/0			
Adam Shuler, r-Fr., DL	2/0	2/0			
Kyzir White, Jr., S Jordan Adams, r-Fr., CB	2/2 1/0	2/2			
, ,		1/0			
Elijah Battle, Jr., CB	1/0	1/0			
Chris Chugunov, r-Fr., QB	1/0	1/0			
Mike Daniels, Jr., CB	1/0	1/0			
Adam Hensley, Fr., LB	1/0	1/0			
Zach Sandwisch, Fr., LB	1/0	1/0			
Steve Smothers, Fr., WR	1/0	1/0			
Stone Wolfley, r-Fr., TE/FB	1/0	1/0			

<sup>\* -</sup> includes 2012 totals for Nana Kyeremeh (13/1)

OFFENSE								
Position	No.	Name	Ht.	Wt.	CI.	GP	GS	Hometown
WR (X)	1	Shelton Gibson	5-11	195	r-Jr.	27	15	Cleveland, Ohio
	12	Gary Jennings	6-1	207	So.	15	0	Stafford, Va.
LT	53 74	Colton McKivitz Sylvester Townes	6-7	295	r-Fr.	2	1	Jacobsburg, Ohio
LG	74 70	Tony Matteo	6-6 6-4	310 294	r-Sr. r-Sr.	5 19	0 4	Memphis, Tenn. Clinton, Ohio
LG	57	Adam Pankey	6-5	316	r-Sr.	34	25	Hamilton, Ohio
С	65	Tyler Orlosky	6-4	296	r-Sr.	39	31	Cleveland, Ohio
Ü	79	Matt Jones	6-3	316	r-Fr.	0	0	Hubbard, Ohio
RG	*62	Kyle Bosch	6-5	310	r-Jr.	21	18	St. Charles, III.
	56	Grant Lingafelter	6-6	306	r-Jr.	16	0	Chagrin Falls, Ohio
RT	77	Marcell Lazard	6-5	306	r-Jr.	16	8	Bloomfield, N.J.
	73	Josh Sills	6-5	316	Fr.	0	0	Sarahsville, Ohio
IR (Y)	6	Daikiel Shorts Jr.	6-1	204	Sr.	40	25	Clayton, N.J
WD (7)	5	Jovon Durante	6-0	165	So.	14	10	Miami, Fla.
WR (Z)	2 82	Ka'Raun White	6-1 6-1	198 220	r-Jr. r-Sr.	11 28	4 2	Macungie, Pa.
QB	3	Devonte Mathis Skyler Howard	6-0	207	1-51. Sr.	28 19	17	Miami, Fla. Fort Worth, Texas
QD	11	Chris Chugunov	6-1	203	r-Fr.	1	0	Skillman, N.J.
	16	William Crest Jr.	6-2	210	r-So.	14	0	Baltimore, Md.
TE	89	Rob Dowdy	6-4	290	r-Fr.	2	0	Westerville, Ohio
	87	Stone Wolfley	6-4	247	r-Fr.	1	0	Morgantown, W.Va.
FB	28	Elijah Wellman	6-1	235	r-Jr.	27	5	Huntington, W.Va.
	47	Michael Ferns	6-2	245	r-So.	2	0	St. Clairsville, Ohio
RB	7	Rushel Shell III	5-10	220	r-Sr.	27	13	Hopewell, Pa.
	25	Justin Crawford	6-1	190	Jr.	2	1	Columbus, Ga.
	4	Kennedy McKoy	6-0	201	Fr.	2	0	Lexington, N.C.
DEFENSE								
	No.	Name	ш	Wt.	CI.	GP	GS	Hamataum
Position DE	97	Noble Nwachukwu	<b>Ht.</b> 6-2	275	r-Sr.	37	28	Hometown Wylie, Texas
DL	88	Adam Shuler II	6-4	270	r-Fr.	2	0	Longwood, Fla.
NT	49	Darrien Howard	6-1	297	Sr.	27	2	Dayton, Ohio
	67	Alec Shriner	6-4	286	r-Fr.	2	0	Oviedo, Fla.
DE	95	Christian Brown	6-2	298	r-Sr.	42	16	Fort Myers, Fla.
	92	Jon Lewis	6-3	265	r-Jr.	16	0	Morgantown, W.Va.
SAM	30	Justin Arndt	5-11	215	r-Sr.	37	2	Martinsburg, W.Va.
	5	Xavier Preston	6-2	240	Jr.	23	0	Stuart, Fla.
MIKE	3	Al-Rasheed Benton	6-1	235	r-Jr.	28	3	Newark, N.J.
WILL	44 27	Hodari Christian Sean Walters	6-0 6-2	225 228	r-Jr. r-Sr.	11 32	0 2	McKeesport, Pa.
WILL	11	David Long	5-11	225	r-Fr.	2	0	Hollywood, Fla. Cincinnati, Ohio
FCB	1	Antonio Crawford	5-10	185	r-Sr.	2	2	Miami, Fla.
105	14	Nana Kyeremeh	5-11	192	r-Sr.	32	1	Worthington, Ohio
FS	2	Jeremy Tyler	5-11	210	Sr.	35	3	Lithonia, Ga.
	16	Toyous Avery	5-10	200	r-So.	2	Ö	Covington, Ga.
SPUR	8	Kyzir White	6-3	212	Jr.	2	2	Macungie, Pa.
	18	Marvin Gross Jr.	6-3	208	r-Jr.	26	0	Baltimore, Md.
BS	22	Jarrod Harper	6-0	210	r-Sr.	40	11	Frostburg, Md.
	7	Khairi Sharif	5-8	184	r-Sr.	15	0	Houston, Texas
ВСВ	13	Rasul Douglas	6-2	208	r-Sr.	13	1	East Orange, N.J.
	24	Maurice Fleming	5-11	203	r-Sr.	2	1	Chicago, III.
SPECIAL T	[FAL46	n						
					٠.			
Position	No.	Name	Ht.	Wt.	CI.	GP	GS	Hometown
K	48	Mike Molina	5-8	180	r-Jr.	7	0	Hurricane, W.Va.
Р	86	Josh Lambert	6-0	203	r-Sr.	37	0	Garland, Texas
r	15 80	Billy Kinney Jonn Young	6-4 6-0	207 202	r-So. Fr.	2	0	Morgantown, W.Va. Advance, N.C.
LS	46	Nick Meadows	5-11	238	r-Jr.	5	0	Princeton, W.Va.
_0	43	R.C. Brunstetter	6-3	230	r-So	0	0	Mocksville, N.C.
н	15	Billy Kinney	6-4	207	r-So	2	0	Morgantown, W.Va.
	80	Jonn Young	6-0	202	Fr.	0	0	Advance, N.C.
ко	48	Mike Molina	5-8	180	r-Jr.	7	0	Hurricane, W.Va.
	15	Billy Kinney	6-4	207	r-So.	2	0	Morgantown, W.Va.
PR	12	Gary Jennings	6-2	207	So.	15	0	Stafford, Va.
KR	1	Shelton Gibson	5-11	195	r-Jr.	27	0	Cleveland, Ohio
	12	Gary Jennings	6-2	207	So.	15	0	Stafford, Va.

<sup>\* -</sup> Bosch's Games Played/Started include Michigan numbers (6/3)



#HailWV

<sup>\* -</sup> Includes 2012 totals for Christian Brown (11/0)



#### RECORD UNDER HOLGORSEN

overallplaying at homeplaying on the road	
playing at home	.38-28
	.23-12
playing at a neutral site	3-4
vs. ranked opponents	6-14
in bowl gamesin overtime	2-2
more than 7 days to prepare	14-9
in August	1-1
in September	
in Octoberin November	8-10 9-10
in December	
in January	2-0
outrushing opponentwhen rushing for 200 yards	26-7 17-4
when rushing for 300 yards	5-1
outrushed by opponent	.12-21
outpassing opponentwhen passing for 300 yards	28-14
when passing for 400 yards	8-3
when passing for 500 yards	3-0
when passing for 600 yards	
outpassed by opponentwhen allowing 200 yards passing	21-22
when allowing 250 yards passing	.14-16
when allowing 300+ yards passing	7-10
more total offense than opponentwhen having 400+ total offense	.32-10
when having 500+ total offense	19-5
when having 600+ total offense	10-1
when having 700+ total offensewhen having 800+ total offense	1-1
same total offense as opponent	1-0
less total offense than opponent	5-18
when allowing 400+ total offense	.16-20
when allowing 500+ total offensecommitting fewer turnovers	
committing more turnovers	.12-18
turnovers are even	10-3
0-30:00 of time of possession	.21-20
scoring first	
opponent scores first	.11-20
leading after the 1st quarter	22-8
trailing after the 1st quartertied after the 1st quarter	
leading at halftime	
leading at halftimetrailing at halftime	29-6 7-19
leading at halftimetrailing at halftimetied at halftime	29-6 7-19 2-3
leading at halftimetrailing at halftimetied at halftimeleading after the 3rd quarter	29-6 7-19 2-3 30-5
leading at halftime trailing at halftime tied at halftime leading after the 3rd quarter trailing after the 3rd quarter	29-6 7-19 2-3 30-5 6-23
leading at halftime	29-6 7-19 2-3 30-5 6-23 2-0 .38-28
leading at halftime trailing at halftime tied at halftime leading after the 3rd quarter trailing after the 3rd quarter tied after the 3rd quarter scoring 0-10 points	29-6 7-19 30-5 6-23 2-0 .38-28 .38-25
leading at halftime trailing at halftime tied at halftime leading after the 3rd quarter trailing after the 3rd quarter tied after the 3rd quarter scoring 0-10 points scoring 11-20 points scoring 21-30 points scoring 31-40 points	29-6 7-19 30-5 6-23 2-0 .38-28 .38-25 .38-20 .33-10
leading at halftime trailing at halftime tied at halftime leading after the 3rd quarter trailing after the 3rd quarter tied after the 3rd quarter tied after the 3rd quarter scoring 0-10 points scoring 11-20 points scoring 21-30 points scoring 31-40 points scoring 41-plus points	29-67-192-330-56-232-0 .38-28 .38-25 .38-20 .33-1018-3
leading at halftime trailing at halftime tied at halftime leading after the 3rd quarter trailing after the 3rd quarter tied after the 3rd quarter tied after the 3rd quarter scoring 0-10 points scoring 11-20 points scoring 21-30 points scoring 31-40 points scoring 41-plus points opponent scores 0-10 points	29-67-192-330-56-232-0 .38-28 .38-25 .38-20 .33-1018-3 .38-28
leading at halftime trailing at halftime tied at halftime leading after the 3rd quarter trailing after the 3rd quarter tied after the 3rd quarter tied after the 3rd quarter scoring 0-10 points scoring 11-20 points scoring 21-30 points scoring 31-40 points scoring 41-plus points	29-67-192-330-56-232-0 .38-28 .38-25 .38-2018-3 .38-28 .29-28
leading at halftime trailing at halftime tied at halftime leading after the 3rd quarter trailing after the 3rd quarter trailing after the 3rd quarter tied after the 3rd quarter scoring 0-10 points scoring 11-20 points scoring 21-30 points scoring 31-40 points scoring 41-plus points opponent scores 0-10 points opponent scores 11-20 points opponent scores 21-30 points opponent scores 31-40 points	29-67-192-330-56-232-0 .38-28 .38-25 .38-20 .33-1018-3 .38-28 .29-28 .18-279-26
leading at halftime trailing at halftime tied at halftime leading after the 3rd quarter trailing after the 3rd quarter trailing after the 3rd quarter tied after the 3rd quarter scoring 0-10 points scoring 11-20 points scoring 21-30 points scoring 31-40 points scoring 41-plus points opponent scores 0-10 points opponent scores 11-20 points opponent scores 21-30 points opponent scores 31-40 points opponent scores 31-40 points opponent scores 41-plus points	29-67-192-330-56-232-0 .38-28 .38-20 .33-1018-3 .38-28 .29-28 .18-279-26
leading at halftime trailing at halftime tied at halftime leading after the 3rd quarter trailing after the 3rd quarter trailing after the 3rd quarter trailing after the 3rd quarter scoring 0-10 points scoring 11-20 points scoring 21-30 points scoring 31-40 points scoring 41-plus points opponent scores 0-10 points opponent scores 11-20 points opponent scores 21-30 points opponent scores 31-40 points opponent scores 41-plus points individual 100-yard rusher	29-67-192-330-56-232-0 .38-28 .38-20 .33-1018-3 .38-28 .29-28 .18-279-263-13
leading at halftime trailing at halftime tied at halftime leading after the 3rd quarter trailing after the 3rd quarter trailing after the 3rd quarter tied after the 3rd quarter scoring 0-10 points scoring 11-20 points scoring 21-30 points scoring 31-40 points scoring 41-plus points opponent scores 0-10 points opponent scores 11-20 points opponent scores 21-30 points opponent scores 21-30 points opponent scores 31-40 points opponent scores 41-plus points individual 100-yard rusher opponent less than 100-yards rushing	29-67-192-330-56-232-0 .38-28 .38-25 .38-20 .33-1018-3 .38-28 .29-28 .18-279-263-1318-7 .12-12
leading at halftime trailing at halftime leading after the 3rd quarter trailing after the 3rd quarter trailing after the 3rd quarter tied after the 3rd quarter scoring 0-10 points scoring 11-20 points scoring 21-30 points scoring 31-40 points scoring 41-plus points scoring 41-plus points opponent scores 0-10 points opponent scores 11-20 points opponent scores 21-30 points opponent scores 31-40 points opponent scores 41-plus points midividual 100-yard rusher opponent less than 100-yards rushing individual 1 100-yard receiver.	29-67-192-330-56-232-0 .38-28 .38-25 .38-20 .33-1018-3 .38-28 .29-28 .18-279-263-1318-7 .12-1210-2 .25-13
leading at halftime trailing at halftime tied at halftime leading after the 3rd quarter trailing after the 3rd quarter trailing after the 3rd quarter tied after the 3rd quarter scoring 0-10 points scoring 11-20 points scoring 21-30 points scoring 31-40 points scoring 41-plus points scoring 41-plus points opponent scores 0-10 points opponent scores 11-20 points opponent scores 21-30 points opponent scores 31-40 points opponent scores 41-plus points opponent scores 41-plus points opponent scores 41-plus points opponent scores 41-plus points individual 100-yard rusher opponent less than 100-yards rushing individual 1 100-yard receiver individual 2 100-yard receivers	29-67-192-330-56-232-0 .38-28 .38-25 .38-20 .33-1018-3 .38-28 .29-28 .18-279-263-1318-7 .12-1210-225-13
leading at halftime trailing at halftime leading after the 3rd quarter trailing after the 3rd quarter trailing after the 3rd quarter tied after the 3rd quarter scoring 0-10 points scoring 11-20 points scoring 21-30 points scoring 31-40 points scoring 41-plus points scoring 41-plus points opponent scores 0-10 points opponent scores 11-20 points opponent scores 21-30 points opponent scores 31-40 points opponent scores 41-plus points midividual 100-yard rusher opponent less than 100-yards rushing individual 1 100-yard receiver.	29-67-192-330-56-232-0 .38-28 .38-25 .38-20 .33-1018-3 .38-28 .29-28 .18-279-263-1318-7 .12-1210-225-1310-2
leading at halftime trailing at halftime tied at halftime leading after the 3rd quarter trailing after the 3rd quarter trailing after the 3rd quarter trailing after the 3rd quarter scoring 0-10 points scoring 11-20 points scoring 21-30 points scoring 31-40 points scoring 41-plus points opponent scores 0-10 points opponent scores 11-20 points opponent scores 21-30 points opponent scores 31-40 points opponent scores 41-plus points individual 100-yard rusher opponent loes than 100-yards rushing individual 1 100-yard receiver individual 2 100-yard receivers individual 3 100-yard receivers	29-67-192-330-56-232-0 .38-28 .38-25 .38-20 .33-1018-3 .38-28 .29-28 .18-27 .12-1210-2 .25-1310-22-0 .12-16 .19-11

#### **WEST VIRGINIA HEAD COACH DANA HOLGORSEN - SIXTH YEAR**



#### COACHING HIGHLIGHTS

#### West Virginia

- ✓ Has had 14 players earn All-America honors
- ✓ Has had at least one Top 15 draft pick in four of the past five years, only coach to accomplish this feat
- ✓ Has had four NFL Top-15 draft picks during the past five years, tying for No. 2 nationally
- ✓ Has had nine NFL draft picks in first three rounds in the past five years, most in Big 12
   ✓ Has had 17 players drafted in five years at WVU, third-most in the Big 12

- ✓ Has had four wide receivers drafted since 2013, tied nationally for most during that time
   ✓ Since becoming offensive coordinator at Texas Tech in 2005, his offenses have averaged an outstanding 37.4 points per game over that 11-year period
- His passing offenses and total offensive output have ranked in the Top 10 nationally all but three years during the 11 year span since he became offensive coordinator at Texas Tech in 2005
- ✓ His former pupils have earned 10 national awards and also has had 10 earn finalist honors
- ✓ Had eight quarterbacks pass for 4,000 or more yards and throw for 30 or more touchdowns in a season
- ✓ Had 14 receivers finish with 1,000 or more yards in a season, including 10 finish with 90 or more receptions and 12 finish with double figure TD receptions in a season
- Has had six wins over Top 25 opponents in his five-year tenure at WVU
- ✓ His 38 wins puts him in sixth place on the all-time WVU coaching win list; needs five more to move past Bobby Bowden into fifth place
- ✓ Only coach in West Virginia history to have coached a team with at least 450 rushing yards in a game (Oklahoma, 2012) and at least 450 yards passing in a game (five times)
- ✓ Has six wins over Top 25 opponents in his six-year tenure at WVU

✓ Has led the Mountaineers to a 2-0 start for the 2016 season; WVU is receiving votes in both national polls

- Finished the season with an 8-5 overall record and a 4-5 mark in the Big 12 Conference, tying for fifth
- ✓ The eight wins were the most in a season since becoming a member of the Big 12 Conference
  ✓ Led the Mountaineers to a 43-42 victory in the Motel 6 Cactus Bowl, his fourth bowl appearance in five years
- ✓ Tied or broke 19 individual or team, school and Cactus Bowl records and produced 11 NCAA Top 10 Bowl Rankings
  ✓ Seventeen players had their degrees in hand when the Cactus bowl was played, ranking among the Top 10
- nationally in number of graduates playing in a bowl game
- ✓ Seven All-Big 12 Academic Team selections
- ✓ Twenty-Nine players were named to the Big 12 Commissioner's Honor Roll for the fall semester
  ✓ Twenty-Six players were named to the Big 12 Commissioner's Honor Roll for the spring semester
  ✓ Two All-American selections, Nick Kwiatkoski and Karl Joseph, named to three teams
- ✓ WVU had nine players named to the coaches' All-Big 12 team selections, including three on the first team
- ✓ Led Mountaineers to a Top 25 national ranking for the fourth year, reaching as high as No. 21 in the Coaches' Poll
- ✓ Wendell Smallwood became Holgorsen's second WVU running back and fourth overall to hit the 1,000-yard rushing plateau (1,519)
- 🗸 WVU's offense was No. 17 nationally in rushing offense, No. 18 in first down offense and No. 23 in total offense
- ✓ WVU's defense was ranked No. 2 nationally in interceptions, No. 5 in turnovers gained, tied for No. 8 in number of defensive three-and-outs, No. 11 in opponents third-down defense and No. 15 in turnover margin
- ✓ WVU's special teams were ranked No. 11 in kickoff returns, No. 22 in net punting and punt return defense

- ✓ Finished with a 7-6 overall record and a 5-4 record in Big 12 play, tying for fourth place, WVU's highest league finish in the Bia 12
- ✓ Led the Mountaineers to a Liberty Bowl berth, his third bowl appearance in four seasons at WVU
- ✓ Four Mountaineers earned 28 All-America honors.
- ✓ WVU had four players named to the coaches' All-Big 12 teams and five players selected to the Associated Press
- ✓ Kevin White was a finalist for the Fred Biletnikoff Award and a semifinalist for the Maxwell Award.
- ✓ White was No. 6 nationally in receptions per game, receiving yards, No. 8 in receiving yards per game and No. 19 in receiving touchdowns.
- ✓ White was the third Mountaineer to finish with more than 100 receptions in a season and the eighth to have 1,000 or more receiving yards.



## **West Virginia Head Coach Dana Holgorsen - Sixth Year**

Year	School	Position	Record
2016	West Virginia	Head Coach	2-0
2015	West Virginia	Head Coach	8-5
		Cactus Bowl Champions	
2014	West Virginia	Head Coach	7-0
		Liberty Bowl	
2013	West Virginia	Head Coach	4-8
2012	West Virginia	Head Coach	7-6
		Pinstripe Bowl	
2011	West Virginia	Head Coach	10-3
		Big East Champions	
		Orange Bowl Champions	
2010	Oklahoma State	Offensive Coordinator/Quarterbacks	11-2
		Alamo Bowl Champions	
2009	Houston	Offensive Coordinator/Quarterbacks	10-4
		Armed Forces Bowl	
2008	Houston	Offensive Coordinator/Quarterbacks	8-
		Armed Forces Bowl Champions	
2007	Texas Tech	Co-Offensive Coordinator/Inside Receivers	9-4
		Gator Bowl Champions	
2006	Texas Tech	Co-Offensive Coordinator/Inside Receivers	8-
		Insight.com Bowl Champions	
2005	Texas Tech	Co-Offensive Coordinator/Inside Receivers	9-3
		Cotton Bowl	_
2004	Texas Tech	Inside Receivers	8-4
		Holiday Bowl Champions	
2003	Texas Tech	Inside Receivers	8-4
		Houston Bowl Champions	
2002	Texas Tech	Inside Receivers	9-5
0004		Tangerine Bowl Champions	
2001	Texas Tech	Inside Receivers	7-5
0000	Torres Torres	Alamo Bowl	7.
2000	Texas Tech	Inside Receivers	7-6
1000	Minanto	Galleryfurniture.com Bowl	0.0
<u>1999</u> 1998	Wingate Mississippi College	Quarterbacks/Wide Receivers	3-8 4-6
		Quarterbacks/Wide Receivers /Special Teams	8-2
1997	Mississippi College	Quarterbacks/Wide Receivers /Special Teams	8-4
1996	Mississippi Callaga	American Southwest Conference Champions	4-8
	Mississippi College Valdosta State	Quarterbacks/Wide Receivers /Special Teams	6-5
<u>1995</u> 1994	Valdosta State Valdosta State	Quarterbacks/Wide Receivers /Special Teams Quarterbacks/Wide Receivers /Special Teams	11-2
1994	vaidosta State	NCAA II National Quarterfinalist	11-4
1993	Valdosta State	Quarterbacks/Wide Receivers /Special Teams	8-3
1220	vaiuusta State	Quarterbacks/wide neceivers/opecial feams	0-0

- ✓ White's 109 receptions were third most in the nation and his 1,447 yards were sixth most
- √ Three receivers have had seven straight 100-yard receiving performances since 2000, Michael Crabtree, Justin Blackmon and Kevin White, all three coached by Holgorsen.
- ✓ Kickoff returner Mario Alford was No. 8 nationally in kickoff return yards per game.
- ✓ Josh Lambert was a finalist for the Lou Groza Award, college football's top kicker
- ✓ Lambert finished No. 1 nationally in field goals per game and No. 8 in scoring
   ✓ Lambert set the NCAA record for most field goals made of 40 yards or more in a season (16) and tied the mark for games with the most multiple field goals (10).

  Lambert's 30 field goals made in the season tied the school record for most made in a season and was
- the most made in the nation.
- ✓ Clint Trickett was a semifinalist for the Davey O'Brien Award
- ✓ Trickett was No. 6 in the nation in completions per game, No. 10 in passing yards per game, No. 11 in completion percentage, No. 21 in total offense, No. 22 in passing yards, No. 33 in passing efficiency and No. 54 in passing touchdowns.
- ✓ Trickett was the third Mountaineer to finish with more than 3,000 yards passing in a season
- Austin was the recipient of the Jet Award, the nation's top returner
- ✓ Shaq Riddick was named the Big 12 Conference Defensive Newcomer of the Year
- ✓ Defeated No. 4 Baylor for his sixth win over a Top 25 and first over a Top 10 team
- ✓ WVU was ranked in the Top 25 for three weeks, including as high as No. 20

- ✓ Defeated No. 11 Oklahoma State for his fifth win over a Top 25 team at WVU
- ✓ Had six players earn All-Big 12 Conference honors, including Charles Sims who was a first-team.
- ✓ Sims also was named the Big 12 Conference Newcomer of the Year
- ✓ Sims and Will Clarke were drafted in the third round of the NFL Draft, giving him six players drafted in the Top three rounds

- √ Served as West Virginia's Campaign Chair for United Way, raising more than \$330,000, exceeding the goal
- Led football program into its first year of competition in the Big 12 Conference reaching as high as No. 4 in USA Today Coaches' Poll and No. 5 in the AP Poll

## **HOLGORSEN'S OFFENSIVE OUTPUT**

✓ Since 2005, Dana Holgorsen has been the mastermind behind some of the nation's most prolific offenses. Starting as the offensive coordinator at Texas Tech, then Houston and Oklahoma State, and now as the head coach at West Virginia, his offensive units are known for their ability to move the ball, pile up yardage and score

a plethora of points.		
4,000-Yard Passers		
Graham Harrell/Texas Tech	2007	5,706
Case Keenum/Houston Case Keenum/Houston	2009 2008	5,671
Graham Harrell/Texas Tech	2006	5,020 4,555
Geno Smith/West Virginia	2011	4,385
Brandon Weeden/Oklahoma State	2010	4,277
Cody Hodges/Texas Tech	2005	4,238
Geno Smith/West Virginia	2012	4,205
30+ Passing Touchdowns		
Graham Harrell/Texas Tech	2007	48
Case Keenum/Houston Case Keenum/Houston	2009 2008	44 44
Geno Smith/West Virginia	2012	42
Graham Harrell/Texas Tech	2006	38
Brandon Weeden/Oklahoma State	2010	34
Geno Smith/West Virginia	2011	31
Cody Hodges/Texas Tech	2005	31
1,000-Yard Rushers		
Kendall Hunter/Oklahoma State	2010	1,548
Wendell Smallwood/West Virginia Bryce Beall/Houston	2015 2008	1,519 1,247
Charles Sims/West Virginia	2013	1,095
	20.0	1,000
1,000-Yard Receivers Michael Crabtree/Texas Tech	2007	1.060
Justin Blackmon/Oklahoma State	2007 2010	1,962 1,782
Stedman Bailey/West Virginia	2012	1,622
Kevin White, West Virginia	2014	1,447
Joe Filani/Texas Tech	2006	1,300
Tavon Austin/West Virginia	2012 2011	1,289
Stedman Bailey/West Virginia Danny Amendola/Texas Tech	2007	1,279 1,245
James Cleveland/Houston	2009	1,214
Tavon Austin/West Virginia	2011	1,186
Joe Filani/Texas Tech	2005	1,048
Tyron Carrier/Houston	2009 2008	1,029
Tyron Carrier/Houston Patrick Edwards/Houston	2008	1,026 1,021
90+ Receptions Michael Crabtroe/Toyas Toch	2007	12/
Michael Crabtree/Texas Tech	2007	134 114
	2007 2012 2012	134 114 114
Michael Crabtree/Texas Tech Tavon Austin, West Virginia Stedman Bailey/West Virginia Justin Blackmon/Oklahoma State	2012 2012 2010	114 114 111
Michael Crabtree/Texas Tech Tavon Austin, West Virginia Stedman Bailey/West Virginia Justin Blackmon/Oklahoma State Kevin White/West Virginia	2012 2012 2010 2014	114 114 111 109
Michael Crabtree/Texas Tech Tavon Austin, West Virginia Stedman Bailey/West Virginia Justin Blackmon/Oklahoma State Kevin White/West Virginia Danny Amendola/Texas Tech	2012 2012 2010 2014 2007	114 114 111 109 109
Michael Crabtree/Texas Tech Tavon Austin, West Virginia Stedman Bailey/West Virginia Justin Blackmon/Oklahoma State Kevin White/West Virginia Danny Amendola/Texas Tech James Cleveland/Houston	2012 2012 2010 2014	114 114 111 109
Michael Crabtree/Texas Tech Tavon Austin, West Virginia Stedman Bailey/West Virginia Justin Blackmon/Oklahoma State Kevin White/West Virginia Danny Amendola/Texas Tech	2012 2012 2010 2014 2007 2009	114 114 111 109 109 104
Michael Crabtree/Texas Tech Tavon Austin, West Virginia Stedman Bailey/West Virginia Justin Blackmon/Oklahoma State Kevin White/West Virginia Danny Amendola/Texas Tech James Cleveland/Houston Tavon Austin/West Virginia	2012 2012 2010 2014 2007 2009 2011	114 114 111 109 109 104
Michael Crabtree/Texas Tech Tavon Austin, West Virginia Stedman Bailey/West Virginia Justin Blackmon/Oklahoma State Kevin White/West Virginia Danny Amendola/Texas Tech James Cleveland/Houston Tavon Austin/West Virginia Tyron Carrier/Houston Joe Filani/Texas Tech	2012 2012 2010 2014 2007 2009 2011 2009	114 114 111 109 109 104 101
Michael Crabtree/Texas Tech Tavon Austin, West Virginia Stedman Bailey/West Virginia Justin Blackmon/Oklahoma State Kevin White/West Virginia Danny Amendola/Texas Tech James Cleveland/Houston Tavon Austin/West Virginia Tyron Carrier/Houston Joe Filani/Texas Tech  Double-Digit Receiving Touchdowns Stedman Bailey/West Virginia	2012 2012 2010 2014 2007 2009 2011 2009	114 114 111 109 109 104 101 91 91
Michael Crabtree/Texas Tech Tavon Austin, West Virginia Stedman Bailey/West Virginia Justin Blackmon/Oklahoma State Kevin White/West Virginia Danny Amendola/Texas Tech James Cleveland/Houston Tavon Austin/West Virginia Tyron Carrier/Houston Joe Filani/Texas Tech  Double-Digit Receiving Touchdowns Stedman Bailey/West Virginia Michael Crabtree/Texas Tech	2012 2012 2010 2014 2007 2009 2011 2009 2006	114 114 111 109 109 104 101 91 91
Michael Crabtree/Texas Tech Tavon Austin, West Virginia Stedman Bailey/West Virginia Justin Blackmon/Oklahoma State Kevin White/West Virginia Danny Amendola/Texas Tech James Cleveland/Houston Tavon Austin/West Virginia Tyron Carrier/Houston Joe Filani/Texas Tech  Double-Digit Receiving Touchdowns Stedman Bailey/West Virginia Michael Crabtree/Texas Tech Justin Blackmon/Oklahoma State	2012 2012 2010 2014 2007 2009 2011 2009 2006	114 114 111 109 109 104 101 91 91 25 22 20
Michael Crabtree/Texas Tech Tavon Austin, West Virginia Stedman Bailey/West Virginia Justin Blackmon/Oklahoma State Kevin White/West Virginia Danny Amendola/Texas Tech James Cleveland/Houston Tavon Austin/West Virginia Tyron Carrier/Houston Joe Filani/Texas Tech  Double-Digit Receiving Touchdowns Stedman Bailey/West Virginia Michael Crabtree/Texas Tech Justin Blackmon/Oklahoma State James Cleveland/Houston	2012 2012 2010 2014 2007 2009 2011 2009 2006	114 114 111 109 109 104 101 91 91 25 22 20 14
Michael Crabtree/Texas Tech Tavon Austin, West Virginia Stedman Bailey/West Virginia Justin Blackmon/Oklahoma State Kevin White/West Virginia Danny Amendola/Texas Tech James Cleveland/Houston Tavon Austin/West Virginia Tyron Carrier/Houston Joe Filani/Texas Tech  Double-Digit Receiving Touchdowns Stedman Bailey/West Virginia Michael Crabtree/Texas Tech Justin Blackmon/Oklahoma State	2012 2012 2010 2014 2007 2009 2011 2009 2006	114 114 111 109 109 104 101 91 91 25 22 20
Michael Crabtree/Texas Tech Tavon Austin, West Virginia Stedman Bailey/West Virginia Justin Blackmon/Oklahoma State Kevin White/West Virginia Danny Amendola/Texas Tech James Cleveland/Houston Tavon Austin/West Virginia Tyron Carrier/Houston Joe Filani/Texas Tech  Double-Digit Receiving Touchdowns Stedman Bailey/West Virginia Michael Crabtree/Texas Tech Justin Blackmon/Oklahoma State James Cleveland/Houston Joe Filani/Texas Tech Tavon Austin/West Virginia Stedman Bailey/West Virginia	2012 2012 2010 2014 2007 2009 2011 2009 2006 2012 2007 2010 2009 2006 2012 2011	114 114 1111 109 109 104 101 101 91 91 91 25 22 20 14 13 12 12
Michael Crabtree/Texas Tech Tavon Austin, West Virginia Stedman Bailey/West Virginia Justin Blackmon/Oklahoma State Kevin White/West Virginia Danny Amendola/Texas Tech James Cleveland/Houston Tavon Austin/West Virginia Tyron Carrier/Houston Joe Filani/Texas Tech  Double-Digit Receiving Touchdowns Stedman Bailey/West Virginia Michael Crabtree/Texas Tech Justin Blackmon/Oklahoma State James Cleveland/Houston Joe Filani/Texas Tech Tavon Austin/West Virginia Stedman Bailey/West Virginia Mario Alford/West Virginia Mario Alford/West Virginia	2012 2012 2010 2014 2007 2009 2011 2009 2006 2012 2007 2010 2009 2006 2012 2012 2011 2014	114 114 111 109 109 104 101 91 91 25 22 20 14 13 12 12
Michael Crabtree/Texas Tech Tavon Austin, West Virginia Stedman Bailey/West Virginia Justin Blackmon/Oklahoma State Kevin White/West Virginia Danny Amendola/Texas Tech James Cleveland/Houston Tavon Austin/West Virginia Tyron Carrier/Houston Joe Filani/Texas Tech  Double-Digit Receiving Touchdowns Stedman Bailey/West Virginia Michael Crabtree/Texas Tech Justin Blackmon/Oklahoma State James Cleveland/Houston Joe Filani/Texas Tech Tavon Austin/West Virginia Stedman Bailey/West Virginia Stedman Bailey/West Virginia Mario Alford/West Virginia Mario Alford/West Virginia Mark Hafner/Houston	2012 2012 2010 2014 2007 2009 2011 2009 2006 2012 2007 2010 2009 2006 2012 2011 2011 2014 2009	114 114 111 109 109 104 101 91 91 25 22 20 14 13 31 12 12
Michael Crabtree/Texas Tech Tavon Austin, West Virginia Stedman Bailey/West Virginia Justin Blackmon/Oklahoma State Kevin White/West Virginia Danny Amendola/Texas Tech James Cleveland/Houston Tavon Austin/West Virginia Tyron Carrier/Houston Joe Filani/Texas Tech  Double-Digit Receiving Touchdowns Stedman Bailey/West Virginia Michael Crabtree/Texas Tech Justin Blackmon/Oklahoma State James Cleveland/Houston Joe Filani/Texas Tech Tavon Austin/West Virginia Stedman Bailey/West Virginia Stedman Bailey/West Virginia Mario Alford/West Virginia Mario Alford/West Virginia Mark Hafner/Houston Robert Johnson/Texas Tech	2012 2012 2010 2014 2007 2009 2011 2009 2006 2012 2007 2010 2009 2006 2012 2011 2014 2009 2006	114 114 111 109 109 104 101 101 91 91 25 22 20 14 13 12 12 11 11
Michael Crabtree/Texas Tech Tavon Austin, West Virginia Stedman Bailey/West Virginia Justin Blackmon/Oklahoma State Kevin White/West Virginia Danny Amendola/Texas Tech James Cleveland/Houston Tavon Austin/West Virginia Tyron Carrier/Houston Joe Filani/Texas Tech  Double-Digit Receiving Touchdowns Stedman Bailey/West Virginia Michael Crabtree/Texas Tech Justin Blackmon/Oklahoma State James Cleveland/Houston Joe Filani/Texas Tech Tavon Austin/West Virginia Stedman Bailey/West Virginia Stedman Bailey/West Virginia Mario Alford/West Virginia Mario Alford/West Virginia Mark Hafner/Houston	2012 2012 2010 2014 2007 2009 2011 2009 2006 2012 2007 2010 2009 2006 2012 2011 2011 2014 2009	114 114 111 109 109 104 101 91 91 25 22 20 14 13 31 12 12
Michael Crabtree/Texas Tech Tavon Austin, West Virginia Stedman Bailey/West Virginia Justin Blackmon/Oklahoma State Kevin White/West Virginia Juny Amendola/Texas Tech James Cleveland/Houston Tavon Austin/West Virginia Tyron Carrier/Houston Joe Filani/Texas Tech  Double-Digit Receiving Touchdowns Stedman Bailey/West Virginia Michael Crabtree/Texas Tech Justin Blackmon/Oklahoma State James Cleveland/Houston Joe Filani/Texas Tech Tavon Austin/West Virginia Stedman Bailey/West Virginia Stedman Bailey/West Virginia Mark Hafner/Houston Mark Hafner/Houston Hafne	2012 2012 2010 2014 2007 2009 2011 2009 2006 2012 2007 2010 2009 2006 2011 2014 2009 2006 2011	114 114 111 109 109 104 101 91 91 25 22 20 14 13 12 12 12 11 11
Michael Crabtree/Texas Tech Tavon Austin, West Virginia Stedman Bailey/West Virginia Justin Blackmon/Oklahoma State Kevin White/West Virginia Juny Amendola/Texas Tech James Cleveland/Houston Tavon Austin/West Virginia Tyron Carrier/Houston Joe Filani/Texas Tech  Double-Digit Receiving Touchdowns Stedman Bailey/West Virginia Michael Crabtree/Texas Tech Justin Blackmon/Oklahoma State James Cleveland/Houston Joe Filani/Texas Tech Tavon Austin/West Virginia Stedman Bailey/West Virginia Mario Alford/West Virginia Mario Alford/West Virginia Mark Hafner/Houston Robert Johnson/Texas Tech Kevin White/West Virginia	2012 2010 2014 2007 2009 2011 2009 2006 2012 2007 2010 2009 2006 2011 2014 2009 2006 2014 2009	114 114 111 109 109 104 101 91 91 25 22 20 14 13 12 12 12 11 11
Michael Crabtree/Texas Tech Tavon Austin, West Virginia Stedman Bailey/West Virginia Justin Blackmon/Oklahoma State Kevin White/West Virginia Danny Amendola/Texas Tech James Cleveland/Houston Tavon Austin/West Virginia Tyron Carrier/Houston Joe Filani/Texas Tech  Double-Digit Receiving Touchdowns Stedman Bailey/West Virginia Michael Crabtree/Texas Tech Justin Blackmon/Oklahoma State James Cleveland/Houston Joe Filani/Texas Tech Tavon Austin/West Virginia Stedman Bailey/West Virginia Mario Alford/West Virginia Mario Alford/West Virginia Mark Hafner/Houston Robert Johnson/Texas Tech Kevin White/West Virginia Jarrett Hicks/Texas Tech	2012 2012 2010 2014 2007 2009 2011 2009 2006 2012 2007 2010 2009 2006 2011 2014 2009 2006 2011	114 114 111 109 109 104 101 91 91 25 22 20 11 13 12 12 11 11 11 10 10
Michael Crabtree/Texas Tech Tavon Austin, West Virginia Stedman Bailey/West Virginia Justin Blackmon/Oklahoma State Kevin White/West Virginia Junya Amendola/Texas Tech James Cleveland/Houston Tavon Austin/West Virginia Tyron Carrier/Houston Joe Filani/Texas Tech  Double-Digit Receiving Touchdowns Stedman Bailey/West Virginia Michael Crabtree/Texas Tech Justin Blackmon/Oklahoma State James Cleveland/Houston Joe Filani/Texas Tech Tavon Austin/West Virginia Markas Tech Tavon Austin/West Virginia Mario Alford/West Virginia Mario Alford/West Virginia Marrett Hicks/Texas Tech Kevin White/West Virginia Jarrett Hicks/Texas Tech  Double-Digit Rushing Touchdowns Taureen Henderson/Texas Tech Kendall Hunter/Oklahoma State Bryce Beall/Houston	2012 2010 2014 2007 2009 2011 2009 2006 2012 2007 2010 2009 2006 2011 2014 2009 2006 2014 2005 2014 2005	114 114 111 109 109 100 104 101 91 91 25 22 20 11 13 12 12 12 11 11 11 10 10
Michael Crabtree/Texas Tech Tavon Austin, West Virginia Justin Blackmon/Oklahoma State Kevin White/West Virginia Justin Blackmon/Oklahoma State Kevin White/West Virginia Danny Amendola/Texas Tech James Cleveland/Houston Tavon Austin/West Virginia Tyron Carrier/Houston Joe Filani/Texas Tech  Double-Digit Receiving Touchdowns Stedman Bailey/West Virginia Michael Crabtree/Texas Tech Justin Blackmon/Oklahoma State Jumes Cleveland/Houston Joe Filani/Texas Tech Tavon Austin/West Virginia Stedman Bailey/West Virginia Mark Hafner/Houston Robert Johnson/Texas Tech Kevin White/West Virginia Jarrett Hicks/Texas Tech  Double-Digit Rushing Touchdowns Taureen Henderson/Texas Tech Kendall Hunter/Oklahoma State Bryce Beall/Houston Shawne Alston/West Virginia	2012 2010 2014 2007 2009 2011 2009 2006 2012 2007 2010 2009 2006 2012 2011 2014 2009 2006 2014 2005	114 114 111 109 109 104 101 91 91 25 22 20 14 13 12 12 11 11 11 10 10
Michael Crabtree/Texas Tech Tavon Austin, West Virginia Stedman Bailey/West Virginia Justin Blackmon/Oklahoma State Kevin White/West Virginia Junya Amendola/Texas Tech James Cleveland/Houston Tavon Austin/West Virginia Tyron Carrier/Houston Joe Filani/Texas Tech  Double-Digit Receiving Touchdowns Stedman Bailey/West Virginia Michael Crabtree/Texas Tech Justin Blackmon/Oklahoma State James Cleveland/Houston Joe Filani/Texas Tech Tavon Austin/West Virginia Markas Tech Tavon Austin/West Virginia Mario Alford/West Virginia Mario Alford/West Virginia Marrett Hicks/Texas Tech Kevin White/West Virginia Jarrett Hicks/Texas Tech  Double-Digit Rushing Touchdowns Taureen Henderson/Texas Tech Kendall Hunter/Oklahoma State Bryce Beall/Houston	2012 2010 2014 2007 2009 2011 2009 2006 2012 2007 2010 2009 2006 2011 2014 2009 2006 2014 2005 2014 2005	114 114 111 109 109 104 101 91 91 25 22 20 11 13 12 12 12 11 11 10 10
Michael Crabtree/Texas Tech Tavon Austin, West Virginia Justin Blackmon/Oklahoma State Kevin White/West Virginia Justin Blackmon/Oklahoma State Kevin White/West Virginia Juny Amendola/Texas Tech James Cleveland/Houston Tavon Austin/West Virginia Tyron Carrier/Houston Joe Filani/Texas Tech  Double-Digit Receiving Touchdowns Stedman Bailey/West Virginia Michael Crabtree/Texas Tech Justin Blackmon/Oklahoma State James Cleveland/Houston Joe Filani/Texas Tech Tavon Austin/West Virginia Stedman Bailey/West Virginia Mark Hafner/Houston Robert Johnson/Texas Tech Kevin White/West Virginia Jarrett Hicks/Texas Tech  Double-Digit Rushing Touchdowns Taureen Henderson/Texas Tech Kendall Hunter/Oklahoma State Bryce Beall/Houston Shawne Alston/West Virginia Charles Sims/West Virginia Shannon Woods/Texas Tech	2012 2012 2010 2014 2007 2011 2009 2011 2009 2006 2012 2010 2009 2006 2012 2011 2014 2009 2006 2014 2005 2010 2008 2010 2008 2011 2011 2011 2011	114 114 111 109 109 104 101 91 91 25 22 20 14 13 12 12 11 11 10 10
Michael Crabtree/Texas Tech Tavon Austin, West Virginia Stedman Bailey/West Virginia Justin Blackmon/Oklahoma State Kevin White/West Virginia Danny Amendola/Texas Tech James Cleveland/Houston Tavon Austin/West Virginia Tyron Carrier/Houston Joe Filani/Texas Tech  Double-Digit Receiving Touchdowns Stedman Bailey/West Virginia Michael Crabtree/Texas Tech Justin Blackmon/Oklahoma State James Cleveland/Houston Joe Filani/Texas Tech Tavon Austin/West Virginia Stedman Bailey/West Virginia Stedman Bailey/West Virginia Stedman Bailey/West Virginia Mario Alford/West Virginia Mario Alford/West Virginia Mark Hafner/Houston Robert Johnson/Texas Tech Kevin White/West Virginia Jarrett Hicks/Texas Tech Foundal Hunter/Oklahoma State Bryce Beall/Houston Shawne Alston/West Virginia Charles Sims/West Virginia Shannon Woods/Texas Tech	2012 2011 2014 2007 2014 2009 2011 2009 2006 2012 2007 2010 2009 2006 2012 2011 2014 2009 2006 2014 2005 2014 2005	114 114 111 109 109 104 101 91 91 25 22 20 14 13 31 12 12 11 10 10 10 10 10 10 10 10 10 10 10 10
Michael Crabtree/Texas Tech Tavon Austin, West Virginia Stedman Bailey/West Virginia Justin Blackmon/Oklahoma State Kevin White/West Virginia Juny Amendola/Texas Tech James Cleveland/Houston Tavon Austin/West Virginia Tyron Carrier/Houston Joe Filani/Texas Tech  Double-Digit Receiving Touchdowns Stedman Bailey/West Virginia Michael Crabtree/Texas Tech Justin Blackmon/Oklahoma State James Cleveland/Houston Joe Filani/Texas Tech Tavon Austin/West Virginia Michael Crabtree/Texas Tech Tavon Austin/West Virginia Stedman Bailey/West Virginia Mark Hafner/Houston Robert Johnson/Texas Tech Kevin White/West Virginia Jarrett Hicks/Texas Tech Double-Digit Rushing Touchdowns Taureen Henderson/Texas Tech Kendall Hunter/Oklahoma State Bryce Beall/Houston Shawne Alston/West Virginia Shannon Woods/Texas Tech	2012 2012 2010 2014 2007 2011 2009 2011 2009 2006 2012 2010 2009 2006 2012 2011 2014 2009 2006 2014 2005 2010 2008 2010 2008 2011 2011 2011 2011	114 114 111 109 109 100 104 101 91 91 25 22 20 11 13 12 12 12 11 11 11 10 10
Michael Crabtree/Texas Tech Tavon Austin, West Virginia Stedman Bailey/West Virginia Justin Blackmon/Oklahoma State Kevin White/West Virginia Danny Amendola/Texas Tech James Cleveland/Houston Tavon Austin/West Virginia Tyron Carrier/Houston Joe Filani/Texas Tech  Double-Digit Receiving Touchdowns Stedman Bailey/West Virginia Michael Crabtree/Texas Tech Justin Blackmon/Oklahoma State James Cleveland/Houston Joe Filani/Texas Tech Tavon Austin/West Virginia Michael Crabtree/Texas Tech Tavon Austin/West Virginia Stedman Bailey/West Virginia Stedman Bailey/West Virginia Mario Alford/West Virginia Mario Alford/West Virginia Mario Alford/West Virginia Jarrett Hicks/Texas Tech Kevin White/West Virginia Jarrett Hicks/Texas Tech Kendall Hunter/Oklahoma State Bryce Beall/Houston Shawne Alston/West Virginia Charles Sims/West Virginia Shannon Woods/Texas Tech  1,800-Yard All-Purpose Yards Tavon Austin/West Virginia Tavon Austin/West Virginia Tavon Austin/West Virginia	2012 2012 2010 2014 2007 2009 2011 2009 2006 2012 2007 2010 2009 2006 2014 2009 2006 2014 2005 2014 2005 2010 2008 2011 2008 2011 2008 2011 2008 2011 2009 2006	114 114 111 109 109 104 101 91 91 25 22 20 14 13 31 12 12 11 10 10 10 10 10 10 10 10 10 10 10 10
Michael Crabtree/Texas Tech Tavon Austin, West Virginia Stedman Bailey/West Virginia Justin Blackmon/Oklahoma State Kevin White/West Virginia Justin Blackmon/Oklahoma State Kevin White/West Virginia Junny Amendola/Texas Tech James Cleveland/Houston Tavon Austin/West Virginia Tyron Carrier/Houston Joe Filani/Texas Tech  Double-Digit Receiving Touchdowns Stedman Bailey/West Virginia Michael Crabtree/Texas Tech Justin Blackmon/Oklahoma State James Cleveland/Houston Joe Filani/Texas Tech Tavon Austin/West Virginia Stedman Bailey/West Virginia Mario Alford/West Virginia Mario Alford/West Virginia Mario Alford/West Virginia Jarrett Hicks/Texas Tech Kevin White/West Virginia Jarrett Hicks/Texas Tech Stendall Hunter/Oklahoma State Bryce Beall/Houston Shawne Alston/West Virginia Shannon Woods/Texas Tech  1,800-Yard All-Purpose Yards Tavon Austin/West Virginia Tavon Austin/West Virginia Tavon Austin/West Virginia Tavon Austin/West Virginia Tavon Carrier/Houston Michael Crabtree/Texas Tech	2012 2011 2014 2007 2009 2011 2009 2006 2012 2007 2010 2009 2006 2011 2014 2009 2006 2014 2005 2014 2005 2010 2008 2011 2018 2019 2006 2011 2019 2006 2011 2009 2009 2006 2011 2009 2006 2011 2009 2006 2011 2009 2006 2011 2009 2006 2011 2009 2006 2011 2009 2006 2011 2009 2006 2001 2009 2006 2001 2009 2009 2009 2009 2009 2009 2009	114 114 111 109 109 100 101 91 91 25 22 20 14 13 12 12 11 11 11 10 10 10 10 10 10 10 10 10 10
Michael Crabtree/Texas Tech Tavon Austin, West Virginia Stedman Bailey/West Virginia Justin Blackmon/Oklahoma State Kevin White/West Virginia Juny Amendola/Texas Tech James Cleveland/Houston Tavon Austin/West Virginia Tyron Carrier/Houston Joe Filani/Texas Tech  Double-Digit Receiving Touchdowns Stedman Bailey/West Virginia Michael Crabtree/Texas Tech Justin Blackmon/Oklahoma State James Cleveland/Houston Joe Filani/Texas Tech Tavon Austin/West Virginia Mario Alford/West Virginia Mario Alford/West Virginia Mario Alford/West Virginia Mario Houston Robert Johnson/Texas Tech Kevin White/West Virginia Jarrett Hicks/Texas Tech Double-Digit Rushing Touchdowns Taureen Henderson/Texas Tech Kendall Hunter/Oklahoma State Bryce Beall/Houston Shawne Alston/West Virginia Charles Sims/West Virginia Charles Sims/West Virginia Tavon Austin/West Virginia Tyrone Carrier/Houston Michael Crabtree/Texas Tech Justin Blackmon/Oklahoma State	2012 2011 2014 2007 2009 2011 2009 2006 2012 2007 2010 2009 2006 2011 2014 2009 2006 2011 2014 2005 2011 2013 2006 2011 2013 2006 2011 2013 2006	114 114 111 109 109 100 101 91 91 25 22 20 14 13 12 12 11 11 11 10 10 10 10 10 10 10 10 10 10
Michael Crabtree/Texas Tech Tavon Austin, West Virginia Stedman Bailey/West Virginia Justin Blackmon/Oklahoma State Kevin White/West Virginia Justin Blackmon/Oklahoma State Kevin White/West Virginia Junny Amendola/Texas Tech James Cleveland/Houston Tavon Austin/West Virginia Tyron Carrier/Houston Joe Filani/Texas Tech  Double-Digit Receiving Touchdowns Stedman Bailey/West Virginia Michael Crabtree/Texas Tech Justin Blackmon/Oklahoma State James Cleveland/Houston Joe Filani/Texas Tech Tavon Austin/West Virginia Stedman Bailey/West Virginia Mario Alford/West Virginia Mario Alford/West Virginia Mario Alford/West Virginia Jarrett Hicks/Texas Tech Kevin White/West Virginia Jarrett Hicks/Texas Tech Stendall Hunter/Oklahoma State Bryce Beall/Houston Shawne Alston/West Virginia Shannon Woods/Texas Tech  1,800-Yard All-Purpose Yards Tavon Austin/West Virginia Tavon Austin/West Virginia Tavon Austin/West Virginia Tavon Austin/West Virginia Tavon Carrier/Houston Michael Crabtree/Texas Tech	2012 2011 2014 2007 2009 2011 2009 2006 2012 2007 2010 2009 2006 2011 2014 2009 2006 2014 2005 2014 2005 2010 2008 2011 2018 2019 2006 2011 2019 2006 2011 2009 2009 2006 2011 2009 2006 2011 2009 2006 2011 2009 2006 2011 2009 2006 2011 2009 2006 2011 2009 2006 2011 2009 2006 2001 2009 2006 2001 2009 2009 2009 2009 2009 2009 2009	114 114 111 109 109 100 101 91 91 25 22 20 14 13 12 12 11 11 11 10 10 10 10 10 10 10 10 10 10



#HailWV





#### Offensive Output Under Holgorsen (Continued)

#### Team Rankings 2015 (West Virginia)

Turnover Margin - No. 15 Rushing Offense - No. 17 First Down Offense - No. 18
Passing Yards Per Completion - No. 20
Total Offense - No. 23

Scoring Offense - No. 35

#### 2014 (West Virginia)

Passing Offense - No. 9 First Down Offense - No. 11 Total Offense - No. 12 Completion Percentage - No. 23

#### 2012 (West Virginia)

Passing Efficiency – No. 5 Scoring Offense - No. 9 Passing Offense - No. 10 Total Offense – No. 10 First Down Offense - No. 14

#### 2011 (West Virginia)

Passing Offense - No. 6 Red Zone Offense - No. 11 Scoring Offense - No. 13 Total Offense – No. 15 Passing Efficiency – No. 19 First Down Offense – No. 27

#### 2010 (Oklahoma State)

Red Zone Offense – No. 1 Passing Offense – No. 2 Total Offense – No. 3 Scoring Offense - No. 3 First Down Offense – No. 4
Tackles for Loss Allowed – No. 6 Sacks Allowed - No. 7 Passing Efficiency - No. 12

#### 2009 (Houston)

Passing Offense – No. 1 Total Offense – No. 1 Scoring Offense - No. 1 First Down Offense – No. 1 Tackles for Loss Allowed - No. 2 Third Down Efficiency - No. 3 Passing Efficiency - No. 7 Sacks Allowed - No. 24 Red Zone Offense - No. 28

#### 2008 (Houston)

Passing Offense - No. 2 Total Offense - No. 2 First Down Offense - No. 4 Passing Efficiency - No. 8 Scoring Offense – No. 10 Third Down Efficiency – No. 11

#### 2007 (Texas Tech)

Passing Offense - No. 1 Total Offense - No. 2 Passing Efficiency – No. 5 Scoring Offense – No. 7 Tackles for Loss Allowed - No. 12 Third Down Efficiency - No. 13 Sacks Allowed - No. 22

**2006 (Texas Tech)**Passing Offense – No. 3
Tackles for Loss Allowed – No. 3 Total Offense - No. 6 Scoring Offense - No. 13 Passing Efficiency – No. 23 Sacks Allowed – No. 24

## **2005 (Texas Tech)**Passing Offense – No. 1

Scoring Offense - No. 4 Total Offense - No. 6 Passing Efficiency - No. 14

#### **WEST VIRGINIA HEAD COACH DANA HOLGORSEN - SIXTH YEAR**

- ✓ Guided West Virginia to a 7-6 overall record in 2012 and an appearance in the New Era Pinstripe Bowl
- ✓ Earned national rankings in 10-of-16 weeks during the 2012 season in both the AP and USA Today Coaches' Polls,
- Five Mountaineer players earned 25 All-America honors

  Three WVU players were drafted in the Top 3 rounds of the NFL Draft, including the No. 8 selection, Tavon Austin

  Holgorsen has had a first-round NFL draft choice for two straight years, the only WVU coach to accomplish that

  Tavon Austin and Stedman Bailey were one of four sets of 1,000-yard receivers nationally

  WVU was one of only two schools nationally to have a 4,000-yard passer and a pair of 1,000-yard receivers

  WVU was ranked No. 9 nationally in scoring offense and No. 10 in passing offense and total offense.

  Geno Smith led the nation in passing touchdowns (42)

- ✓ Smith was one of only two quarterbacks to throw for more than 4,000 yards for two straight years
- ✓ Smith was one of five quarterbacks nationally to throw for 30 or more touchdowns in two straight years
- ✓ Bailey led the nation in receiving touchdowns (25) and finished with the second highest amount in a season
- ✓ Austin was the only player nationally to finish with 100 or more receptions for two straight years
- ✓ Austin was the only player nationally to finish with more than 2,000 all-purpose yards for two straight years
- ✓ Austin was the only player in NCAA history to finish his career with more than 3,000 receiving yards and more than 1,000 yards rushing
- Austin was named the Big 12 Conference co-Special Teams Player of the Year
- ✓ Bailey was a finalist for the Fred Biletnikoff Award
- ✓ Smith was a finalist for the Johnny Unitas Golden Arm and Manning Awards

- ✓ Named FWAA First-Year Head Coach of the Year

- ✓ Named FWAA First-Year Head Coach of the Year
   ✓ Posted a 10-3 mark in his first season as head coach, only WVU coach to win 10 games in his first year
   ✓ Led West Virginia to Big East Championship and BCS win, first WVU coach to accomplish that feat
   ✓ Earned national rankings in 13-of-16 weeks of 2011 season in both the AP and USA Today Coaches Polls, reaching as high as No. 11 in the AP Poll and tied for No. 14 in the USA Today Coaches Poll
   ✓ Tied for fourth in wins among first-year head coaches nationally
   ✓ One of seven coaches to take his program to a BCS Bowl in his first year as a head coach, and only one of three (Larry Coker, 2001; Chris Peterson, 2007) to win the bowl game.
   ✓ Fourth WVU coach to make a bowl appearance and win in his first season (Stewart, DeGroot, Glenn)
   ✓ Three Mountaineer players earned seven All-America honors
   ✓ Three Mountaineer players drafted in the NFI Draft including the No. 15 pick Bruce Irvin

- ✓ Three Mountaineer players drafted in the NFL Draft, including the No. 15 pick, Bruce Irvin
- ✓ WVU led the BIG EAST with 10 all-conference honorees and the Special Teams Player of the Year. Austin
- ✓ WVO find the Bid Land with 10 alrectified inclines and the special reality rivers and No. 15 in total offense.
   ✓ WVU finished No. 6 nationally in passing offense, No. 13 in scoring offense and No. 15 in total offense.
   ✓ The Mountaineer offense ranked No. 67 in total offense in 2010, the year before Holgorsen arrived, and he took it to No. 15 in 2011.
- ✓ In 2011, Austin and Bailey were the fourth pair of 1,000-yard receivers nationally (Houston, USC, SMU).
- ✓ WVU was one of two schools nationally to have a 4,000-yard passer and two 1,000-yard receivers (Houston). ✓ Quarterback Geno Smith finished No. 5 nationally in passing yards per game, No. 8 in completions per game and total offense and No. 17 in passing efficiency.
- 🗸 Austin finished No. 1 nationally İn all-purpose yardage (198.0), No. 6 in punt returns, No. 8 in receptions per game, No. 20 in kickoff returns and No. 23 in receiving yards per game.
- ✓ Bailey finished No. 13 nationally in receiving yards per game.

#### Oklahoma State

- ✓ In 2010, was named a finalist for the Frank Broyles Award, signifying the top assistant coach in college football and named the rivals.com national offensive coordinator of the year
- ✓ In 2010, the Cowboys led the nation in total offense during the regular season and finished No. 2 in passing offense and No. 3 in total and scoring offense.
- ✓ OSU averaged 520.23 yards per game in total offense, including 345.9 passing yards and 44.23 points per game.
  ✓ The Cowboy offense ranked No. 61 nationally in total offense in 2009, the year before Holgorsen arrived, and he
- took it to the No. 1 spot in 2010.
  ✓ Quarterback Brandon Weeden became the first OSU passer to earn first team all-Big 12 honors. He was a finalist
- for the Manning Award, given to the top quarterback in the nation.
- ✓ Receiver Justin Blackmon was named the recipient of the 2010 Biletnikoff Award, given to the top receiver in the nation, and running back Kendall Hunter was a finalist for the Doak Walker Award, given to the nation's top running back.
- ✓ Weeden, Hunter and Blackmon became only the second trio in NCAA history to pass for at least 3,000 yards, run for more than 1,500 yards and finish with more than 1,500 yards receiving in the same season.

- ✓ In 2009, UH led the nation in total offense with 563 yards per game, scoring offense with 42.2 points per game, and passing offense with 433.7 yards per game.
- ✓ In 2008, his first year at Houston, the Cougars ranked second in the nation in passing offense (401.6) and total offense (562.77). UH scored 40.62 points per game to rank 10th nationally.
- ✓ Houston quarterback Case Keenum led the nation in total offense in 2008 and 2009, with 403.15 yards of total
- offense per game as a sophomore and 416.36 yards of offense as a junior.

  ✓ Keenum ranked among the nation's top-10 passing efficiency leaders each of his two seasons under Holgorsen's watch.

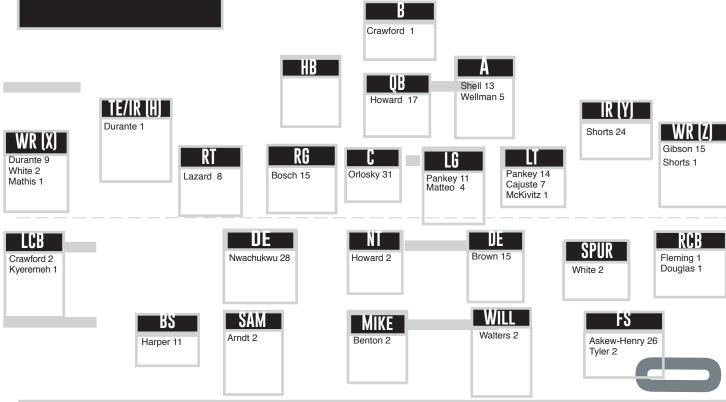
#### **Texas Tech**

- ✓ During his tenure as offensive coordinator, the Red Raiders increased their offensive numbers from 324.8 yards per game to 529.6 yards per game.
- ✓ In 2007, Texas Tech led the nation in passing offense (470.31 yards per game), ranked second in total offense (529.62 yards per game) and was seventh in scoring offense (40.92 points per game).
   ✓ Quarterback Graham Harrell led the nation in total offense and receiver Michael Crabtree led the nation in
- receptions per game and receiving yards per game.

  Crabtree won the Biletnikoff Award as America's top receiver in 2007
- ✓ In 2006, the Red Raiders ranked third nationally in passing offense and sixth in total offense. Harrell was third nationally in total offense with 344.38 yards per game.
- ✓ In 2005, Texas Tech led the nation in passing offense with 388.83 yards per game, was fourth in scoring offense at 39.42 points per game and was sixth in total offense with 495.83 yards per contest.
  ✓ Quarterback Cody Hodges ranked second in the country with 369.08 yards per game.







# 5

## **2016 OFFENSE GAME-BY-GAME STARTERS**

Game	WR (X)	TE/IR (H)	IR (Y)	WR (Z)	LT	LG	С	RG	RT	НВ	RB	QB
Missouri	Gibson		Shorts	White	Cajuste	Matteo	Orlosky	Bosch	Lazard	Crawford	Shell	Howard
Youngstown State	Gibson	Durante	Shorts	White	McKivitz	Matteo	Orlosky	Bosch	Lazard		Shell	Howard
BYU												
Kansas State												
at Texas Tech												
TCU												
at Oklahoma State												
Kansas												
at Texas												
Oklahoma												
at Iowa State												
Baylor												

## **2016 DEFENSE GAME-BY-GAME STARTERS**

Game	DE	NG	DE	SAM	MIKE	WILL	ВСВ	SPUR	FS	BS	всв
Missouri	Brown	Howard	Nwachukwu	Arndt	Benton	Walters	Crawford	White	Tyler	Harper	Fleming
Youngstown State	Brown	Howard	Nwachukwu	Arndt	Benton	Walters	Crawford	White	Tyler	Harper .	Douglas
BYU											
Kansas State											
at Texas Tech											
TCU											
at Oklahoma State											
Kansas											
at Texas											
Oklahoma											
at Iowa State											
Baylor											



## **MOUNTAINEER OFFENSE**





## JUSTINCRAWFORD

Height: 5-11 | Weight: 198 | Class: Junior Last School: NW Mississippi CC | Hometown: Columbus, Ga.

#### 2016 Notes

- ✓ Earned first start against Missouri, his first game at West
  Virginia after transferring from Northwest Mississippi CC

  ✓ Page No. 5 in Rig 10 in rephing with 70.5 years (rome)
- ✓ Ranks No. 5 in Big 12 in rushing with 70.5 yards/game avg.
- Avg.
  Finished with 101 yards rushing on 21 carries against Missouri, becoming the first Mountaineer to gain 100+ yards rushing in his career debut since Charles Sims ran for 120 yards on 23 attempts against William & Mary on Aug. 31, 2013
- ✓ Scored first career TD against Mizzou, a one-yard run in the third quarter

#### 2016 Game-By-Game

ZOTO GUITIC Dy	Gui							
Opponent	Att.	Yds	Avg.	TDs	Long	Rec	Yds	TDs
Missouri	21	101	4.8	_1	29	5	9	0
Youngstown St.	12	40	3.3	0	6	0	0	0
BYU								
Kansas State								
Texas Tech								
Kansas								
TCU								
Oklahoma State								
Texas								
Oklahoma								
Iowa State								
Baylor								
Totals	33	141	4.3	1	29	5	9	0

#### 2016 Single-Game Bests

Rushing Yards	101 vs. Missouri
Rushing Attempts	21 vs. Missouri
Rushing Touchdowns	1 vs. Missouri
Long Rush	29 vs. Missouri
Receptions	5 vs. Missouri
Receiving Yards	9 vs. Missouri
Receiving Touchdowns	
Long Reception	10 vs. Missouri

#### Crawford's Rushing Statistics

Year	Games	Ätt.	Yards	Avg.	TD	Long	
2016	2	33	141	4.3	1	29	

#### **Crawford's Receiving Statistics**

Year	Games	No.	Yards	Avg.	TD	Long	
2016	2	5	9	1.8	0	10	



## WILLIAMCREST JR.

Height: 6-1 | Weight: 214 | Class: Redshirt Sophomore Last School: Dunbar | Hometown: Baltimore, Md.

#### 2016 Notes

✓ Has played in 14 career games

#### 2016 Game-By-Game

2010 Gaine-by							
Opponent	Comp.	Att.	Int.	Pct.	Yards	TDs	Long
Missouri	0	0	0	0	0	0	0
Youngstown St.	. 0	0	0	0	0	0	0
BYU							
Kansas State							
Texas Tech							
Kansas							
TCU							
Oklahoma State	Э						
Texas							
Oklahoma							
Iowa State							
Baylor							
Totals	0	0	0	0	0	0	0

#### 2016 Single-Game Bests

Rushing Yards	17 vs. Youngstown State
Rushing Attempts	3 vs. Youngstown State
Rushing Touchdowns	
	9 vs. Youngstown State
Passing Attempts	
- 5 1	

#### **Career Bests**

Rushing Yards	56 at Kansas ('15)
Rushing Attempts	5 vs. Liberty; at Kansas ('15)
Rushing Touchdowns	.1 vs. Georgia Southern ('15)
Long Rush	28 at Kansas ('15)
Passing Attempts	10 at Kansas ('15)
Passing Completions	6 vs. Liberty ('15)
Passing Yards	71 at Kansas ('15)
Passing Touchdowns	
Long Completion	45 at Kansas ('15)

#### Crest Jr.'s Passing Statistics

Year	Games	C/A	Pct.	Yards	TD	Int.	Long
2016	2	0	0	0	0	0	0
2015	11	11/25	.440	124	0	1	45
2014	1	3/4	.750	7	0	0	9
Totals	14	14/29	.483	131	0	1	45

#### Crest Jr.'s Rushing Statistics

Year	Games	Att.	Yards	Avg.	TD	Long	
2016	2	4	10	2.5	0	9	
2015	11	20	125	5.3	1	28	
2014	1	5	27	5.4	1	13	
Totals	14	29	144	5.0	2	28	

#### Crest Jr's Receiving Statistics

Year	Games	No.	Yards	Avg.	TD	Long
2016	2	0	0	0	0	0
2015	11	4	29	7.2	0	9
2014	1	0	0	0	0	0
Totals	14	4	29	7.2	0	9



## JOVONDURANTE

Height: 6-0 | Weight: 172 | Class: Sophomore Last School: Miramar | Hometown: Hollywood, Fla.

#### 2016 Notes

√ Has played in 14 career games

#### 0010 O---- B-- O----

2016 Game-By-Ga	me				
Opponent	No.	Yards	Avg.	TDs	Long
Missouri	0	00	0	0	0
Youngstown St.	0	0	0	0	0
BYU					
Kansas State					
Texas Tech					
Kansas					
TCU					
Oklahoma State					
Texas					
Oklahoma					
Iowa State					
Baylor					
Totals	0	0	0	0	0

#### 2016 Single-Game Bests

2010 Single-daille Desis
Receptions
Receiving Yards
Receiving Touchdowns
Long Reception
3

#### Career Bests

Receptions	6 vs. Liberty ('15)
Receiving Yards	. 121 vs. Georgia Southern (15)
Receiving Touchdowns	1(5 times)
Long Reception	57 vs. Georgia Southern ('15)

#### **Durante's Receiving Statistics**

Year	Games	No.	Yards	Avg.	TD	Long
2016	2	0	0	0	0	0
2015	12	24	378	15.8	5	57
Totals	14	24	378	15.8	5	57





Height: 6-0 | Weight: 198 | Class: Redshirt Junior Last School: Cleveland Heights | Hometown: Cleveland, Ohio

- ✓ Has played in 27 games and started 15
  ✓ Ranks No. 18 nationally and No. 5 in the Big 12 in receiving yards per game
- ✓ Ranks No. 28 nationally and No. 3 in the Big 12 in all-purpose yards
- ✓ Ranks No. 30 nationally and No. 5 in the Big 12 in receptions per game
- Career day against Youngstown State, catching six passes, including two touchdowns, for a career-high 171 yards receiving, his fifth career 100-yard day; it was the 24th-best receiving day in program history

#### 2016 Game-By-Game

Opponent	No.	Yards	Avg.	TDs	Long
Missouri	6	39	6.5	0	11
Youngstown St.	6	171	28.5	2	57_
BYU					
Kansas State					
Texas Tech					
Kansas					
TCU					
Oklahoma State					
Texas					
Oklahoma					
Iowa State					
Baylor					
Totals	12	210	17.5	2	57

#### 2016 Single-Game Bests

Receptions	6 vs. Missouri, Youngstown State
Receiving Yards	171 vs. Youngstown State
Receiving Touchdow	ns2 vs. Youngstown State
Long Reception	57 vs. Youngstown State

#### **Career Bests**

Receptions	6 (4 times)
Receiving Yards	171 vs. Youngstown State ('16)
Receiving Touchdowns	2 vs. Maryland ('15), vs.
Youngstown State ('16)	
Long Reception	70 at Baylor ('15)

#### Gibson's Receiving Statistics

Year	Games	No.	Yards	Avg.	TD	Long
2016	2	12	210	17.5	2	57
2015	13	37	887	24.0	9	70
2014	12	4	60	15.0	0	47
Totals	27	53	1157	21.8	11	70



Height: 6-0 | Weight: 210 | Class: Senior Last School: Riverside City Coll. I Hometown: Ft. Worth, Texas

- ✓ Has played in 19 career games and started 17
  ✓ Ranks No. 8 nationally and No. 3 in the Big 12 in total offense
- ✓ Ranks No. 12 nationally and No. 4 in the Big 12 in passing yards per game
- Ranks No. 12 nationally and No. 2 in the Big 12 in yards per completion
- ✓ Ranks No. 12 nationally and No. 2 in the Big 12 in yards per pass attempt
- ✓ Ranks No. 23 nationally and No. 4 in the Big 12 in completions per game
- ✓ Ranks No. 25 nationally and No. 3 in the Big 12 in passing efficiency
- ✓ Matched a career high with five touchdown passes in win over Youngstown State; also completed 20 passes for season-high 389 yards
- √ Finished with a season-high 23 pass completions in 2016 opener vs. Missouri

#### 2016 Game-By-Game


2010 Game-	by-Game	,					
Opponent	Comp.	Att.	Int.	Pct.	Yards	TDs	Long
Missouri	23	35	1	.657	253	0	29
Youngstown	St. 20	33	_1_	.606	389	5	57
BYU							
Kansas State	Э						
Texas Tech							
Kansas							
TCU							
Oklahoma S	tate						
Texas							
Oklahoma							
Iowa State							
Baylor							
Totals	43	68	2	.632	642	5	57

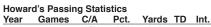
#### 2016 Single-Game Bests

Rusning yards	50 vs. Youngstown State
Rushing Attempts	8 vs. Youngstown State
Rushing Touchdowns	
Long Rush	20 vs. Missouri
Passing Attempts	35 vs. Missouri
Passing Completions	23 vs. Missouri
Passing Yards	389 vs. Youngstown State
Passing Touchdowns	5 vs. Youngstown State
Long Completion	57 vs. Youngstown State

#### Career Rests

Calcel Desis	
Rushing Yards	129 at Kansas ('15)
Rushing Attempts	. 19 vs. Oklahoma State ('15)
Rushing Touchdowns	1 (6 times)
Long Rush	50 at Oklahoma ('15)
Passing Attempts	51 vs. Arizona State ('15)
Passing Completions	28 vs. Arizona State ('15)
Passing Yards	532 vs. Arizona State ('15)
Passing Touchdowns	5 vs. Arizona State ('15),
	vs. Youngstown State ('16)
Long Completion	70 at Baylor ('15)





2016 43/68 .632 642 2015 2014 221/403 .548 3,145 26 56/110 .509 829 0 8 320/581 .551 Totals 19 4616 39 16

#### Howard's Rushing Statistics

Year	Games	Att.	Yards	Avg.	TD	Long	
2016	2	15	85	5.7	0	20	
2015	13	157	502	3.2	6	50	
2014	4	22	140	6.4	0	24	
Totals	19	194	727	3.7	6	50	











Height: 6-2 | Weight: 203 | Class: Sophomore Last School: Colonial Forge I Hometown: Stafford, Va.

#### 2016 Notes

√ Has played in 15 career games

2016 Game-By-Game

2010 Gaille-Dy-Gai	IIIC				
Opponent	No.	Yards	Avg.	TDs	Long
Missouri	0	0	0	0	0
Youngstown St.	1_	11	11.0	0	11
BYU					
Kansas State					
Texas Tech					
Kansas					
TCU					
Oklahoma State					
Texas					
Oklahoma					
Iowa State					
Baylor					
Totals	1_	11	11.0	0	11

2016 Single-Game Bests

Receptions	1	VS.	Youngstown	State
Receiving Yards	11	VS.	Youngstown	State
Receiving Touchdowns				
Long Reception	11	VS.	Youngstown	State

#### **Career Bests**

Receptions	4 vs. Liherty (*15)
Receiving Yards	
Receiving Touchdowns	1 vs. Arizona State ('15)
Long Reception	64 vs. Arizona State ('15)

Jennings' Receiving Statistics

Year	Games	No.	Yards	Avg.	TD	Long
2016	2	1	11	11.0	0	11
2015	13	7	116	16.6	1	64
Totals	15	8	127	15.9	1	64



Height: 6-1 | Weight: 221 | Class: Redshirt Senior Last School: Miramar I Hometown: Miami, Fla.

- ✓ Has played in 28 career games and started two
- ✓ Grabbed a career-long reception of 20 yards against Missouri

2016 Game-By-Game

ZUTU Gairie-Dy-Gai	116				
Opponent	No.	Yards	Avg.	TDs	Long
Missouri	1_	20	20.0	0	20
Youngstown St.	0	0	0	0	0
BYU					
Kansas State					
Texas Tech					
Kansas					
TCU					
Oklahoma State					
Texas					
Oklahoma					
Iowa State					
Baylor					
Totals	1_	20	20.0	0	20

#### 2016 Single-Game Bests

2010 Onigic danic Desis	
Receptions	1 vs. Missouri
Receiving Yards	20 vs. Missouri
Receiving Touchdowns	
Long Reception	20 vs. Missouri

#### **Career Bests**

Receptions	4 vs. William & Mary ('13)
Receiving Yards	44 vs. William & Mary ('13)
Receiving Touchdowns	
Long Reception	

Mathis' Receiving Statistics

Year	Games	No.	Yards	Avg.	TD	Long
2016	2	1	20	20.0	0	20
2015	10	6	47	7.8	0	14
2014	8	0	0	0	0	0
2013	8	7	82	11.7	0	19
Totals	28	14	149	10.6	0	20



Height: 5-10 | Weight: 225 | Class: Redshirt Senior Last School: Pitt I Hometown: Hopewell, Pa.

#### 2016 Notes

- Has played in 27 career games and started 13
  Ranks No. 1 in the Big 12 in rushing yards and also No. 1 in rushing yards per game
- ✓ Paced the field with 84 rushing yards in win over Youngstown State
- √ Finished second on team with 90 yards rushing against Missouri
- √ Hauled in a career-long reception of 22 yards against Missouri

2016 Game-By-Game

ZOTO GUITIC D	, au	1110						
Opponent	Att.	Yds	Avg.	TDs	Long	Rec	Yds	TDs
Missouri	16	90	5.6	1	23	1	22	0
Youngstown St.	16	84	5.2	0	21	1	5	0
BYU								
Kansas State								
Texas Tech								
Kansas								
TCU								
Oklahoma State								
Texas								
Oklahoma								
Iowa State								
Baylor								
Totals	32	174	5.4	1	23	2	27	0

2016 Single-Game Bests

Rushing Yards	90 vs. Missouri
Rushing Attempts 16 vs. Missouri, vs.	Youngstown State
Rushing Touchdowns	1 vs. Missouri
Long Rush	23 vs. Missouri
Receptions 1 vs. Missouri, vs.	Youngstown State
Receiving Yards	22 vs. Missouri
Receiving Touchdowns	
Long Reception	22 vs. Missouri

Career Bests

Ourcer Desis	
Rushing Yards	146 at Iowa State ('14)
Rushing Attempts	27 at Maryland ('14)
Rushing Touchdowns	2 (three times)
Long Rush	54 at Iowa State ('14)
Receptions	4 vs. Towson ('14)
Receiving Yards	47 vs. Towson ('14)
Receiving Touchdowns	
Long Reception	22 vs. Missouri ('16)

**Shell's Rushing Statistics** 

Year	Games	Att.	Yards	Avg.	TD	Long
2016	2	32	174	5.4	1	23
2015	13	161	708	4.4	8	43
2014	12	176	788	4.5	7	54
Totals	27	369	1670	4.5	16	54

**Shell's Receiving Statistics** 

Year	Games	No.	Yards	Avg.	TD	Long
2016	2	2	27	13.5	0	22
2015	13	16	101	6.3	0	17
2014	12	21	140	6.7	0	19
Totals	27	39	268	6.9	0	22





Height: 6-1 | Weight: 202 | Class: Senior Last School: Eastern Christian I Hometown: Clayton, N.J.

#### 2016 Notes

- ✓ Has played in 40 career games and started 25
- Ranks No. 12 nationally and No. 2 in the Big 12 in receptions per game
- ✓ Ranks No. 14 nationally and No. 4 in the Big 12 in receiving yards per game
- ✓ Hauled in six passes for 93 yards, including an 11-yard TD, in win vs. Youngstown State
- ✓ In season opener against Missouri, caught eight passes for a career-best 131 yards, his first career 100-yard receiving game

#### 2016 Game-By-Game

ZUTU Gaille-Dy-Gai	116				
Opponent	No.	Yards	Avg.	TDs	Long
Missouri	8	131	16.4	0	29
Youngstown St.	6	93	15.5	1	22
BYU					
Kansas State					
Texas Tech					
Kansas					
TCU					
Oklahoma State					
Texas					
Oklahoma					
Iowa State					
Baylor					
Totals	14	224	16.0	1	29

#### 2016 Single-Game Bests

Receptions	8 vs. Missouri
Receiving Yards	131 vs. Missouri
Receiving Touchdowns	1 vs. Youngstown State
Long Reception	29 vs. Missouri

#### Career Bests

Receptions	9 vs. iexas iecn ( 13)
Receiving Yards	131 vs. Missouri ('16)
Receiving Touchdowns	2 vs. Georgia State ('13)
Long Reception	38 at TCU ('13)

#### Shorts Jr.'s Receiving Statistics

Year	Games	No.	Yards	Avg.	TD	Long
2016	2	14	224	16.0	1	29
2015	13	45	528	11.7	5	29
2014	13	24	346	14.4	2	29
2013	12	45	495	11.0	2	38
Totals	40	128	1593	12.4	10	38



Height: 6-1 | Weight: 240 | Class: Redshirt Junior Last School: Spring Valley | Hometown: Huntington, W.Va.

2016 Notes

✓ Has played in 27 career games and started five

#### 2016 Game-By-Game

Opponent	Att.	Yds	Avg.	TDs	Long	Rec	Yds	TDs
Missouri	3	22	7.3	0	11	0	0	0
Youngstown St.	3	6	2.0	0	4	0	0	0
BYU								
Kansas State								
Texas Tech								
Kansas								
TCU								
Oklahoma State								
Texas								
Oklahoma								
Iowa State								
Baylor								
Totals	6	28	4.7	0	0	0	0	

#### 2016 Single-Game Rests

2010 Single-dame Desis	
Rushing Yards	22 vs. Missouri
Rushing Attempts3 vs. Missouri, vs	. Youngstown State
Rushing Touchdowns	
Long Rush	11 vs. Missouri
Receptions	
Receiving Yards	
Receiving Touchdowns	
Long Reception	

#### **Career Bests**

Rushing Yards	
Rushing Attempts	5 at Kansas, vs. Iowa State ('15)
Rushing Touchdowns	1 vs. Texas ('15)
Long Rush	14 vs. Iowa State ('15)
Receptions	1 (8 times)
Receiving Yards	10 vs. Alabama ('14)
Receiving Touchdowns	1 (3 times)
Long Reception	10 vs. Alabama ('14)

#### **Wellman's Rushing Statistics**

Year	Games	Att.	Yards	Avg.	TD	Long	
2016	2	6	28	4.7	0	11	
2015	13	14	73	5.2	1	17	
2014	12	2	4	2.0	0	2	
Totals	27	22	105	4.8	1	17	

#### Wellman's Receiving Statistics

Year	Games	No.	Yards	Avg.	TD	Long	
2016	2	0	0	0	0	0	
2015	13	5	16	3.1	2	7	
2014	12	4	11	2.8	1	10	
Totals	27	9	27	3.0	3	10	



Height: 6-1 | Weight: 200 | Class: Redshirt Junior Last School: Lackawanna College | Hometown: Macungie, Pa.

- 2016 Notes

  ✓ Has played in 11 career games and started four

  ✓ Ranks No. 14 in the Big 12 in receiving yards/game
- ✓ Career outing in win vs. Youngstown State, catching five passes, a single-game career best, for 88 yards and one touchdown

#### 2016 Game-By-Game

2010 Gaille-by-C	aanne				
Opponent	No.	Yards	Avg.	TDs	Long
Missouri	2	32	16.0	0	25
Youngstown St.	5	88	17.6	1	53
BYU					
Kansas State					
Texas Tech					
Kansas					
TCU					
Oklahoma State					
Texas					
Oklahoma					
Iowa State					
Baylor					
Totals	7	120	17.1	1	53

#### 2016 Single-Game Bests

Receptions	5 vs.	Youngstown	State
Receiving Yards	. 88 vs.	Youngstown	State
Receiving Touchdowns	1 vs.	Youngstown	State
Long Reception	. 53 vs.	Youngstown	State


#### **Career Bests**

Receptions	5 vs. Youngstown State ('16)
	116 vs. Arizona State ('15)
Receiving Touchdowns	1 vs. Arizona State ('15), vs.
Youngstown State ('16)	
Long Reception	64 vs. Arizona State ('15)

#### White's Receiving Statistics

Year	Games	No.	Yards	Ava.	TD	Long
2016	2	7	120	17.1	1	53
2015	9	15	275	18.3	0	53
Totale	11	22	395	18.0	1	53

## **MOUNTAINEER DEFENSE**



Height: 5-11 | Weight: 214 | Class: Redshirt Senior Last School: Martinsburg | Hometown: Martinsburg, W.Va.

#### 2016 Notes

- ✓ Has played in 37 career games with two starts
- ✓ Had five tackles and assisted on a TFL vs. Youngstown
- Recorded a team-high-tying eight tackles, six solo, with a team-best two TFLs and a sack, in his first career start against Missouri

2016 Game-By-Game

Opponent	UT/AT/TT	TFL	Sacks	FF	FR	Int	PBU
Missouri	6/2/8	2/11	1/9	0	0	0	0
Youngstown St.	3/2/5	0.5/1	0	0	0	0	0
BYU							
Kansas State							
Texas Tech							
TCU.							
Oklahoma State							
Kansas							
Texas							
Oklahoma							
Iowa State							
Baylor							
Totals	9/4/13	2.5/12	1/9	0	0	0	0

#### 2016 Season-Game Bests

Unassisted Tackles	6 vs. Missouri
Assisted Tackles2 vs. Missouri, vs.	. Youngstown State
Total Tackles	8 vs. Missouri
Tackles For Loss	2 vs. Missouri
Sacks	1 vs. Missouri
Forced Fumbles	
Fumble Recoveries	
Interceptions	
Pass Breakups	

#### Caroor Booto

Career Bests	
Unassisted Tackles	6 vs. Missouri ('16)
Assisted Tackles	2 (3 times)
Total Tackles	8 vs. Missouri ('16)
Tackles For Loss	2 vs. Missouri (16)
Sacks	1 vs. Missouri ('16)
Forced Fumbles	1 vs. Kansas State (14)
Fumble Recoveries	1 vs. Texas ('15)
Interceptions	

Arndt's Defensive Statistics

Icai	uг	I/AVII	11.5	Jacks	1141	гы		rn.
2016	2	9/4/13	2.5/12	1/9	0	0	0	0
2015	13	5/5/10	0	0	0	0	0	1
2014	13	9/3/12	0	0	0	0	1	0
2013	9	3/2/5	0	0	0	0	0	0
Totals	37	26/14/40	2.5/12	1/9	0	0	1	1



Height: 5-10 | Weight: 200 | Class: Redshirt Sophomore Last School: Coffeyville CC | Hometown: Covington, Ga.

#### 2016 Notes

- ✓ Has played in two career games
- ✓ Had four solo tackles and a pass-breakup in his career debut against Missouri

2016 Game-By-Game

Opponent	UT/AT/TT	TFL	Sacks	FF	FR	Int	PBU
Missouri	4/0/4	0	0	0	0	0	1
Youngstown St.	1/0/1	0	0	0	0	0	0
BYU							
Kansas State							
Texas Tech							
TCU.							
Oklahoma State							
Kansas							
Texas							
Oklahoma							
Iowa State							
Baylor							
Totals	5/0/5	0	0	0	0	0	1

## 2016 Season-Game Bests

Unassisted Tackles	4 vs. Missouri
Assisted Tackles	
Total Tackles	4 vs. Missouri
Tackles For Loss	
Sacks	
Forced Fumbles	
Fumble Recoveries	
Interceptions	
Pass Breakups	

**Avery's Defensive Statistics** 

Year	GP	T/A/TT	TFL	Sacks	INT	PB	FF	FR	
2016	2	5/0/5	0	0	0	1	0	0	



Height: 6-1 | Weight: 237 | Class: Redshirt Junior Last School: Shabazz I Hometown: Newark, N.J.

- 2016 Notes

  ✓ Has played in 29 career games and started three
  ✓ Ranks No. 3 in the Big 12 in interceptions

  ✓ Was second on the team with seven tackles and had his first career interception against Youngstown State
- ✓ Notched five tackles, four solo, against Missouri

2016 Game-By-Game

Opponent	UT/AT/TT	TFL	Sacks	FF	FR	Int	PBU
Missouri	4/1/5	0	0	0	0	0	0
Youngstown St.	6/1/7	0	0	0	0	1/13	0
BYU							
Kansas State							
Texas Tech							
TCU.							
Oklahoma State	)						
Kansas							
Texas							
Oklahoma							
Iowa State							
Baylor							
Totals	10/2/12	0	0	0	0	1/13	0

#### 2016 Season-Game Bests

Unassisted Tackles6 vs. Youngstown State
Assisted Tackles 1 vs. Missouri, vs. Youngstown State
Total Tackles7 vs. Youngstown State
Tackles For Loss
Sacks
Forced Fumbles
Fumble Recoveries
Interceptions
Pass Breakups
•

#### Caroor Booto

Career besis	
Unassisted Tackles	6 vs. Youngstown State ('16)
Assisted Tackles	3 at TCU ('15)
Total Tackles 7 vs. Liberty ('15	), vs. Youngstown State ('16)
Tackles For Loss	2 vs. Liberty ('15)
Sacks	
Forced Fumbles	
Fumble Recoveries	
Interceptions	1 vs. Youngstown State ('16)
Pass Breakups	- , ,

#### **Benton's Defensive Statistics**

Year	GP	T/A/TT	TFL	Sacks	INT	PB	FF	FR	
2016	2	10/2/12	0	0	1/13	0	0	0	
2015	13	14/7/21	4/8	0	0	0	0	0	
2014	13	3/3/6	0	0	0	0	0	0	
Totals	27	27/12/39	4/8	0	1/13	0	0	0	





## CHRISTIANBROWN

Height: 6-2 | Weight: 305 | Class: Redshirt Senior Last School: Bridgeton | Hometown: Ft. Myers, Fla.

#### 2016 Notes

- ✓ Has played in 42 career games and started 16
- Ranks No. 16 nationally and No. 4 in the Big 12 in fumbles recovered
- ✓ Had two tackles, including a TFL, vs. Youngstown State
- √ Recovered his first career fumble and recorded three tackles, one solo, against Missouri

2016 Game-By-Game

Guillo						
UT/AT/TT	TFL	Sacks	FF	FR	Int	PBU
1/2/3	0	0	0	1/0	0	0
2/0/2	1/1	0	0	0	0	0
3/2/5	1/1	0	0	1/0	0	0
	1/2/3 2/0/2	UT/AT/TT TFL 1/2/3 0 2/0/2 1/1	UT/AT/TT TFL Sacks 1/2/3 0 0 2/0/2 1/1 0	UT/AT/TT         TFL         Sacks         FF           1/2/3         0         0         0           2/0/2         1/1         0         0	UT/AT/TT         TFL         Sacks         FF         FR           1/2/3         0         0         0         1/0           2/0/2         1/1         0         0         0	UT/AT/IT         TFL         Sacks         FF         FR         Int           1/2/3         0         0         0         1/0         0           2/0/2         1/1         0         0         0         0         0

#### 2016 Season-Game Bests

Unassisted Tackles	2 vs. Youngstown State
Assisted Tackles	2 vs. Missouri
Total Tackles	3 vs. Missouri
Tackles For Loss	1 vs. Youngstown State
Sacks	-
Forced Fumbles	
Fumble Recoveries	1 vs. Missouri
Interceptions	
Pass Breakups	
•	

#### Career Bests

Career Bests	
Unassisted Tackles	5 vs. Texas A&M ('14)
Assisted Tackles	3 at TCU ('15)
Total Tackles	7 vs. Texas A&M ('14)
Tackles For Loss	1.5 vs. lowa State ('15)
Sacks	1 at Kansas ('15)
	vs. lowa State ('15)
Forced Fumbles	1 vs. Oklahoma ('12)
Fumble Recoveries	1 vs. Missouri ('16)
Interceptions	
Pass Breakups	1 at Maryland ('14)

**Brown's Defensive Statistics** 

Year	GP	T/A/TT	TFL	Sacks	INT	PB	FF	FR
2016	2	3/2/5	1/1	0	0	0	0	1/0
2015	13	24/9/33	4.5/20	2/15	0	0	0	0
2014	12	13/8/21	0	0	0	1	0	0
2013	4	1/2/3	0	0	0	0	0	0
2012	11	7/3/11	2/2	0	0	0	1	0
Totals	42	49/24/73	7.5/23	2/15	0	1	1	1/0



## ANTONIOCRAWFORD

Height: 5-10 | Weight: 185 | Class: Redshirt Senior Last School: Miami | Hometown: Tampa, Fla.

#### 2016 Notes

- ✓ Has played in two career games with two starts
- Ranks No. 33 nationally and No. 1 in the Big 12 in passes defended
- √ Recorded three solo tackles, including a TFL, with two
  pass breakups, vs. Youngstown State
- ✓ Led the team with eight tackles, all solo, in his WVU debut against Missouri

2016 Game-By-Game

UT/AT/TT	TFL	Sacks	FF	FR	Int	PBU
8/0/8	0	0	0	0	0	1
3/0/3	1/3	0	0	0	0	2
1						
11/0/11	1/3	0	0	Ω	0	3
	8/0/8 3/0/3	UT/AT/TT TFL 8/0/8 0 3/0/3 1/3	UT/AT/TT         TFL         Sacks           8/0/8         0         0           3/0/3         1/3         0	UT/AT/TT         TFL         Sacks         FF           8/0/8         0         0         0           3/0/3         1/3         0         0	UT/AT/TT         TFL         Sacks         FF         FR           8/0/8         0         0         0         0           3/0/3         1/3         0         0         0	UT/AT/TT         TFL         Sacks         FF         FR         Int           8/0/8         0         0         0         0         0         0           3/0/3         1/3         0         0         0         0         0

#### 2016 Season-Game Bests

Unassisted Tackles	8 vs. Missouri
Assisted Tackles	
Total Tackles	8 vs. Missouri
Tackles For Loss	1 vs. Youngstown State
Sacks	
Forced Fumbles	
Fumble Recoveries	
Interceptions	
Pass Breakups	. 2 vs. Youngstown State

#### **Crawford's Defensive Statistics**

Year	GP	T/A/TT	TFL	Sacks	INT	PB	FF	FR	
2016	2	11/0/11	1/3	0	0	3	0	0	



## RASIII DOUGLAS

Height: 6-2 | Weight: 203 | Class: Redshirt Senior Last School: Nassau CC | Hometown: East Orange, N.J.

#### 2016 Notes

- ✓ Has played in 13 career games with one start
- Ranks No. 22 nationally and No. 1 in the Big 12 in solo tackles
- √ Ranks No. 33 nationally and No. 1 in the Big 12 in passes defended
- ✓ Led the team with a career-best 11 tackles, nine solo, and assisted on a TFL and added two pass breakups against Youngstown State
- ✓ Had a career-high-tying three tackles, all solo, vs Missouri

2016 Game-By-Game

Opponent	UT/AT/TT	TFL	Sacks	FF	FR	Int	PBU
Missouri	3/0/3	0	0	0	0	0	1
Youngstown St.	9/2/11	0.5/0	0	0	0	0	2
BYU							
Kansas State							
Texas Tech							
TCU.							
Oklahoma State							
Kansas							
Texas							
Oklahoma							
Iowa State							
Baylor							
Totals	12/2/14	0.5/0	0	0	0	0	3

#### 2016 Season-Game Bests

Unassisted Tackles	9 vs. Youngstown State
Assisted Tackles	2 vs. Youngstown State
Total Tackles	11 vs. Youngstown State
Tackles For Loss	0.5 vs. Youngstown State
Sacks	-
Forced Fumbles	
Fumble Recoveries	
Interceptions	
Pass Breakups	
•	· ·
SacksForced FumblesFumble RecoveriesInterceptions	

#### **Career Bests**

#HailWV

Unassisted fackles	9 vs. Youngstown State (16)
Assisted Tackles	2 vs. Youngstown State ('16)
Total Tackles	11 vs. Youngstown State ('16)
Tackles For Loss	0.5 vs. Youngstown State ('16)
Sacks	
Forced Fumbles	1 at Baylor ('15)
Fumble Recoveries	1 at Baylor ('15)
Interceptions	1 at Kansas ('15)
Pass Breakups	2 vs. Youngstown State ('16)

## Douglas' Defensive Statistics

Year	GP	T/A/TT	TFL	Sacks	INT	PB	FF	FR	
2016	2	12/2/14	0.5/0	0	0	3	0	0	_
2015	11	6/2/8	0	0	1	1	1	0	
Totals	13	18/4/22	0.5/0	0	1	4	1	0	Τ









Height: 5-11 | Weight: 203 | Class: Redshirt Senior Last School: Iowa | Hometown: Chicago, III

#### **2016 Notes**

- ✓ Has played in two career games at WVU with one start
- ✓ Recorded a pair of solo tackles and a pass breakup against Youngstown State

  Had a tackle in his career debut against Missouri

2016 Game-By-Game

Opponent	UT/AT/TT	TFL	Sacks	FF	FR	Int	PBU
Missouri	1/0/1	0	0	0	0	0	0
Youngstown St.	2/0/2	0	0	0	0	0	1
BYU							
Kansas State							
Texas Tech							
TCU.							
Oklahoma State	•						
Kansas							
Texas							
Oklahoma							
Iowa State							
Baylor							
Totals	3/0/3	0	0	0	0	0	1

#### 2016 Season-Game Bests

2016 Season-Game Bests	
Unassisted Tackles	2 vs. Youngstown State
Assisted Tackles	
Total Tackles	2 vs. Youngstown State
Tackles For Loss	-
Sacks	
Forced Fumbles	
Fumble Recoveries	
Interceptions	
Pass Breakups	1 vs. Youngstown State
· ·	•

Fleming's Defensive Statistics

Year	GP	T/A/TT	TFL	Sacks	INT	PB	FF	FR	_
2016	2	3/0/3	0	0	0	1	0	0	_



Height: 6-0 | Weight: 210 | Class: Redshirt Senior Last School: Mountain Ridge | Hometown: Frostburg, Md.

- 2016 Notes

  ✓ Has played in 40 career games with 11 starts

  ✓ Third on the team with six tackles vs. Youngstown State
- ✓ Recorded four solo tackles and a pass breakup vs. Missouri

2016 Game-By-Game

Opponent	UT/AT/TT	TFL	Sacks	FF	FR	Int	PBU
Missouri	4/0/4	0	0	0	0	0	1
Youngstown St.	5/1/6	0	0	0	0	0	0
BYU							
Kansas State							
Texas Tech							
TCU.							
Oklahoma State	1						
Kansas							
Texas							
Oklahoma							
Iowa State			-				
Baylor							
Totals	9/1/10	0	0	0	0	0	1


#### 2016 Season-Game Bests

Unassisted Tackles	5 vs. Youngstown State
Assisted Tackles	1 vs. Youngstown State
Total Tackles	6 vs. Youngstown State
Tackles For Loss	-
Sacks	
Forced Fumbles	
Fumble Recoveries	
Interceptions	
Pass Breakups	
•	

Career Bests	
Unassisted Tackles	5 (3 times)
Assisted Tackles	3 vs. Missouri ('16)
Total Tackles 6 vs. OSU ('15), vs. Y	oungstown State ('16)
Tackles For Loss	1 (4 times)
Sacks	1 vs. Towson ('14)
Forced Fumbles	1 at Kansas ('13)
Fumble Recoveries	1 at Kansas ('15)
Interceptions	
Pass Breakups2 vs. OSU	

Harper's Defensive Statistics

Year	GP	T/A/TT	TFL	Sacks	INT	PB	FF	FR
2016	2	9/1/10	0	0	0	1	0	0
2015	13	29/7/36	3/10	0	0	4	0	1
2014	13	9/4/13	1/9	1/9	0	0	0	0
2013	12	6/4/10	0	0	0	0	1	0
Totals	40	53/16/69	4/19	1/9	0	5	1	1



Height: 6-1 | Weight: 300 | Class: Senior Last School: Chaminade-Julienne I Hometown: Dayton, Ohio.

#### 2016 Notes

- ✓ Has played in 27 career games with two starts
- ✓ Earned his first career start and had six tackles, four solo, against Missouri

2016 Game-By-Game

2010 Guille Dy							
Opponent	UT/AT/TT	TFL	Sacks	FF	FR	Int	PBU
Missouri	4/2/6	0	0	0	0	0	0
Youngstown St.	0/1/1	0	0	0	0	0	0
BYU							
Kansas State							
Texas Tech							
TCU.							
Oklahoma State							
Kansas							
Texas							
Oklahoma							
Iowa State							
Baylor							
Totals	4/3/7	0	0	0	0	0	0

#### 2016 Season-Game Bests

Unassisted Tackles	4 vs. Missour
Assisted Tackles	2 vs. Missour
Total Tackles	6 vs. Missour
Tackles For Loss	
Sacks	
Forced Fumbles	
Fumble Recoveries	
Interceptions	
Pass Breakups	
•	


#### **Career Bests**

Unassisted Tackles	4 vs. Missouri ('15)
Assisted Tackles	2 at Oklahoma State (14),
	vs. Missouri ('15)
Total Tackles	6 vs. Missouri ('15)
Tackles For Loss	1 (3 times)
Sacks	1 vs. Maryland ('15)
Forced Fumbles	
Fumble Recoveries	
Interceptions	
Pass Breakups	1 vs Liberty ('15)

#### **Howard's Defensive Statistics**

Year	GP	T/A/TT	TFL	Sacks	INT	PB	FF	FR
2016	2	4/3/7	0	0	0	0	0	0
2015	13	13/3/16	3/12	1/3	0	1	0	0
2014	8	2/2/4	0.5/1	0	0	0	0	0
2013	4	4/2/6	0	0	0	0	0	0
Totals	27	23/10/33	3.5/13	1/3	0	1	0	0





Height: 5-10 | Weight: 191 | Class: Redshirt Senior Last School: Thomas Worthington | Hometown: Worthington, Ohio.

2016 Notes

Has played in 32 career games

✓ Had a solo tackle and a pass breakup vs. Missouri

2016 Game-By-Game

2016 Game-by-Game									
Opponent	UT/AT/TT	TFL	Sacks	FF	FR	Int	PBU		
Missouri	1/0/1	0	0	0	0	0	1		
Youngstown St.	1/0/1	0	0	0	0	0	0		
BYU									
Kansas State									
Texas Tech									
TCU.									
Oklahoma State	)								
Kansas									
Texas									
Oklahoma									
Iowa State									
Baylor									
Totals	2/0/2	0	0	0	0	0	1		

Unassisted Tackles1 vs. Missouri, vs. Youngstown State	е
Assisted Tackles	
Total Tackles 1 vs. Missouri, vs. Youngstown State	е
Tackles For Loss	
Sacks	
Forced Fumbles	
Fumble Recoveries	
Interceptions	
Pass Breakups 1 vs. Missour	
•	

Career	Bests
11.00	1000

Assisted Tackles Total Tackles	5 at TCU ('15) 2 vs. James Madison ('12) 5 at TCU ('15), 5 at Kansas ('15)
Tackles For Loss	0.5 vs. Georgia Southern ('15)
Forced Fumbles Fumble Recoveries Interceptions	1 vs. Texas ('15) 1 vs. TCU ('12) 1 vs. Kansas ('15) 1 (4 times)

Kyeremeh's Defensive Statistics

rear	GP	I/A/II	ILL	Sacks	11/1	PD	ГГ	ГH	
2016	2	2/0/2	0	0	0	1	0	0	
2015	13	15/5/20	0.5/1	0	1	1	1	0	Ξ
2014	4	1/0/1	0	0	0	0	0	0	
2012	13	11/5/16	0	0	0	2	0	1	
Totals	32	29/10/39	0.5/1	0	1	4	1	1	



Height: 5-11 | Weight: 223 | Class: Redshirt Freshman Last School: Winton Woods | Hometown: Cincinnati, Ohio

2016 Notes

✓ Has played in two career games

✓ Had four solo tackles in his career debut against ..... Missouri

2016 Game-By-Game

Opponent	UT/AT/TT	TFL	Sacks	FF	FR	Int	PBU
Missouri	4/0/4	0	0	0	0	0	0
Youngstown St.	0/0/0	0	0	0	0	0	0
BYU							
Kansas State							
Texas Tech							
TCU.							
Oklahoma State							
Kansas							
Texas							
Oklahoma							
Iowa State							
Baylor							
Totals	4/0/4	0	0	0	0	0	0

#### 2016 Season-Game Bests

Unassisted Tackles	4 vs. Missouri
Assisted Tackles	
Total Tackles	4 vs. Missouri
Tackles For Loss	
Sacks	
Forced Fumbles	
Fumble Recoveries	
Interceptions	
Pass Breakups	

#### Long's Defensive Statistics

Year	GP	T/A/TT	TFL	Sacks	INT	PB	FF	FR	
2016	2	4/0/4	0	0	0	0	0	0	



Height: 6-2 | Weight: 275 | Class: Redshirt Senior Last School: Wylie I Hometown: Wylie, Texas

2016 Notes

✓ Has played in 37 career games and started 28

✓ Recorded four solo tackles against Youngstown State

✓ Had a solo tackle against Missouri

2016 Game-Ry-Game

2010 Gaille-by	-Gaille						
Opponent	UT/AT/TT	TFL	Sacks	FF	FR	Int	PBU
Missouri	1/0/1	0	0	0	0	0	0
Youngstown St.	4/0/4	0	0	0	0	0	0
BYU							
Kansas State							
Texas Tech							
TCU.							
Oklahoma State	)						
Kansas							
Texas							
Oklahoma							
Iowa State							
Baylor							
Totals	5/0/5	0	0	0	0	0	0

2010 Season-Game Desis	
Unassisted Tackles	4 vs. Youngstown State
Assisted Tackles	
	4 vs. Youngstown State
Tackles For Loss	-
Sacks	
Fumble Recoveries	
Interceptions	
Pass Breakups	

#### **Career Bests**

	6 at Kansas State ('15)
Assisted Tackles	5 vs. Alabama ('14)
Total Tackles	7 at TCU ('15)
Tackles For Loss	3 vs. Texas ('15), at K-State ('15)
Sacks	3 vs. Texas ('15)
Forced Fumbles	1 vs. Georgia Southern ('15)
Fumble Recoveries	
Interceptions	
	1 (5 times)

#### Nwachukwu's Defensive Statistics

Year	GP	T/A/TT	TFL	Sacks	INT	PB	FF	FR	
2016	2	5/0/5	0	0	0	0	0	0	
2015	13	37/10/47	13/52	8.5/46	0	1	1	0	
2014	13	21/13/34	8/30	2/16	0	4	0	0	
2013	9	4/1/5	1/8	1/8	0	0	1	0	
Totals	7	68/24/92	22/90	11 5/70	0	5	2	0	









Height: 6-2 | Weight: 240 | Class: Junior Last School: Jensen Beach | Hometown: Stuart, Fla.

#### 2016 Notes

- ✓ Has played in 23 career games
- ✓ Made his season debut and had a pair of solo tackles vs. Youngstown State

2016 Game-By-Game

Opponent	UT/AT/TT	TFL	Sacks	FF	FR	Int	PBU
Missouri			DNP				
Youngstown St.	2/0/2	0	0	0	0	0	0
BYU							
Kansas State							
Texas Tech							
TCU.							
Oklahoma State	)						
Kansas							
Texas							
Oklahoma							
Iowa State							
Baylor							
Totals	2/0/2	0	0	0	0	0	0

#### 2016 Season-Game Bests

Unassisted Tackles	2 vs. Youngstown State
Assisted Tackles	-
Total Tackles	2 vs. Youngstown State
Tackles For Loss	-
Sacks	
Forced Fumbles	
Fumble Recoveries	
Interceptions	
Pass Breakups	
-	

#### Caroor Boote

Career Bests	
Unassisted Tackles	3 at Baylor ('15)
Assisted Tackles	3 at Baylor ('15)
Total Tackles	6 at Baylor ('15)
Tackles For Loss	2 at Baylor ('15)
Sacks	
Forced Fumbles	
Fumble Recoveries	
Interceptions	
Pass Breakups	

## **Preston's Defensive Statistics**

Year	GP	T/A/TT	TFL	Sacks	INT	PB	FF	FR	
2016	1	2/0/2	0	0	0	0	0	0	_
2015	13	10/8/18	3/7	0	0	0	0	0	Ξ
2014	9	1/1/2	0	0	0	0	0	0	_
Totals	23	13/9/22	3/7	0	0	0	0	0	_



Height: 5-8 | Weight: 184 | Class: Redshirt Senior Last School: Cisco JC | Hometown: Houston, Texas

#### 2016 Notes

- Has played in 15 career games
  Had two tackles, both solo, against Missouri

2016 Game-By-Game

Gairie						
UT/AT/TT	TFL	Sacks	FF	FR	Int	PBU
2/0/2	0	0	0	0	0	0
1/0/1	0	0	0	0	0	0
1						
3/0/3	0	0	0	0	0	0
	2/0/2 1/0/1	UT/AT/TT TFL 2/0/2 0 1/0/1 0	UT/AT/TT TFL Sacks 2/0/2 0 0 1/0/1 0 0	UT/AT/TT TFL Sacks FF 2/0/2 0 0 0 0 1/0/1 0 0 0	UT/AT/TT	UT/AT/TT         TFL         Sacks         FF         FR         Int           2/0/2         0         0         0         0         0           1/0/1         0         0         0         0         0

## 2016 Season-Game Bests

Unassisted Tackles	2 vs. Missouri
Assisted Tackles	
Total Tackles	
Tackles For Loss	
Sacks	
Forced Fumbles	
Fumble Recoveries	
Interceptions	
Pass Breakups	
One or Books	

#### **Career Bests**

Unassisted Tackles	
Total Tackles	
Tackles For Loss	
Sacks	
Forced Fumbles	
Fumble Recoveries	
Interceptions	
Pass Breakups	

#### **Sharif's Defensive Statistics**

Year	GP	T/A/TT	TFL	Sacks	INT	PB	FF	FR	
2016	2	3/0/3	0	0	0	0	0	0	
2015	13	5/1/6	0	0	0	0	0	0	
Totals	15	8/1/9	0	0	0	0	0	0	Ξ



Height: 6-4 | Weight: 267 | Class: Redshirt Freshman Last School: Lyman I Hometown: Longwood, Fla.

#### 2016 Notes

- Has played in two career games
  Had six tackles, five solo, and forced a fumble in his career debut against Missouri

2016 Game-By-Game

2010 Gaille-by	Gaine						
Opponent	UT/AT/TT	TFL	Sacks	FF	FR	Int	PBU
Missouri	5/1/6	0	0	1	0	0	0
Youngstown St.	0/0/0	0	0	0	0	0	0
BYU							
Kansas State							
Texas Tech							
TCU.							
Oklahoma State	)						
Kansas							
Texas							
Oklahoma							
Iowa State							
Baylor							
Totals	5/1/6	0	0	1	0	0	0

#### 2016 Season-Game Bests

Unassisted Tackles	5 vs. Missouri
Assisted Tackles	1 vs. Missouri
Total Tackles	6 vs. Missouri
Tackles For Loss	
Sacks	
Forced Fumbles	
Fumble Recoveries	
Interceptions	
Pass Breakups	

#### **Shuler's Defensive Statistics**

Year	GP	T/A/TT	TFL	Sacks	INT	PB	FF	FR
2016	2	5/1/6	0	0	0	0	1	0





Height: 5-11 | Weight: 207 | Class: Senior Last School: Martin Luther King I Hometown: Lithonia, Ga.

#### 2016 Notes

- ✓ Has played in 35 career games and started three
  ✓ Had five solo tackles vs. Youngstown State
  ✓ Had five tackles, four solo, against Missouri

2016 Game-By-Game

Opponent	UT/AT/TT	TFL	Sacks	FF	FR	Int	PBU
Missouri	4/1/5	0	0	0	0	0	1
Youngstown St.	5/0/5	0	0	0	0	0	1
BYU							
Kansas State							
Texas Tech							
TCU.							
Oklahoma State							
Kansas							
Texas							
Oklahoma							
Iowa State							
Baylor							
Totals	9/1/10	0	0	0	0	0	2

#### 2016 Season-Game Bests

Unassisted Tackles	5 vs. Youngstown State
Assisted Tackles	1 vs. Missouri
Total Tackles	5 vs. Missouri, vs. Youngstown State
Tackles For Loss	
Sacks	
Forced Fumbles	
Fumble Recoveries	S
Interceptions	
Pass Breakups	1 vs. Missouri, vs. Youngstown State

Career Bests Unassisted Tackles Assisted Tackles Total Tackles	3 vs. Iowa State ('13)
Tackles For LossSacks	2.5 vs. lowa State ('13)
Forced Fumbles	vs. Iowa State ('15)
Interceptions	1 vs. Maryland ('15)

Tyler's Defensive Statistics

Year	GP	T/A/TT	TFL	Sacks	INT	PB	FF	FR
2016	2	9/1/10	0	0	0	2	0	0
2015	12	19/1/20	0	0	1/16	2	1	1
2014	13	7/2/9	0	0	0	0	0	0
2013	8	12/5/17	3/8	0	0	1	1	0
Totals	35	47/9/56	3/8	0	1/16	5	2	1



Height: 6-2 | Weight: 227 | Class: Redshirt Senior Last School: Hallandale | Hometown: Hollywood, Fla.

#### 2016 Notes

- ✓ Has played in 32 career games with two starts
- ✓ Recorded three solo tackles, including one TFL, against Youngstown State
- ✓ Made his first career start against Missouri

2016 Game-By-Game

ZUTU Gaine-Dy	Gaine						
Opponent	UT/AT/TT	TFL	Sacks	FF	FR	Int	PBU
Missouri	1/0/1	0	0	0	0	0	0
Youngstown St.	3/0/3	1/3	0	0	0	0	0
BYU							
Kansas State							
Texas Tech							
TCU.							
Oklahoma State	)						
Kansas							
Texas							
Oklahoma							
Iowa State							
Baylor							
Totals	4/0/4	1/3	0	0	0	0	0

#### 2016 Season-Game Bests

Unassisted Tackles	3 vs. Youngstown State
Assisted Tackles	
Total Tackles	3 vs. Youngstown State
Tackles For Loss	1 vs. Youngstown State
Sacks	
Forced Fumbles	
Fumble Recoveries	
Interceptions	
Pass Breakups	
•	

#### **Career Bests**

Unassisted Tackles	3 at Baylor ('15
Assisted Tackles	2 at Kansas ('15
Total Tackles	4 at Baylor ('15), at Kansas ('15
Tackles For Loss	1 vs. Maryland ('15
Sacks	1 vs. Maryland ('15
Forced Fumbles	
Fumble Recoveries	
Interceptions	
•	

#### Walters' Defensive Statistics

Year	GP	T/A/TT	TFL	Sacks	INT	PB	FF	FR	
2016	2	4/0/4	1/3	0	0	0	0	0	
2015	12	15/3/18	1/10	1/10	0	0	0	0	
2014	6	1/0/1	0	0	0	0	0	0	
2013	12	3/0/3	0	0	0	0	0	0	
Totals	32	23/3/26	2/13	1/10	0	0	0	0	



Height: 6-3 | Weight: 212 | Class: Junior Last School: Lackawanna College I Hometown: Macungie, Pa..

#### 2016 Notes

- ✓ Has played in two career game with two starts
- ✓ Was third on the team with seven tackles, all solo, including a tackle for a loss of two yards while making his first career start vs. Missouri

2016 Game-Ry-Game

2010 Gaille-Dy-	Gaine						
Opponent	UT/AT/TT	TFL	Sacks	FF	FR	Int	PBU
Missouri	7/0/7	1/2	0	0	0	0	0
Youngstown St.	1/1/2	0	0	0	0	0	0
BYU							
Kansas State							
Texas Tech							
TCU.							
Oklahoma State	1						
Kansas							
Texas							
Oklahoma							
Iowa State							
Baylor							
Totals	8/1/9	1/2	0	0	0	0	0

#### 2016 Season-Game Bests

Unassisted Tackles	7 vs. Missouri
Assisted Tackles	1 vs. Youngstown State
Total Tackles	7 vs. Missouri
Tackles For Loss	1 vs. Missouri
Sacks	
Forced Fumbles	
Fumble Recoveries	
Interceptions	
Pass Breakups	

#### White's Defensive Statistics

Year	GP	T/A/TT	TFL	Sacks	INT	PB	FF	FR
2016	2	0/1/0	1/0	0	0	0	0	

## **MOUNTAINEER SPECIAL TEAMS**





Height: 5-8 | Weight: 180 | Class: Redshirt Junior Last School: Hurricane | Hometown: Hurricane, W.Va.

- Has played in seven career games
  Ranks No. 5 nationally and No. 1 in the Big 12 in field goals per game
- ✓ Ranks No. 20 nationally and No. 4 in the Big 12 in scoring
- ✓ Ranks No. 28 nationally and No. 2 in the Big 12 in field goal percentage
- ✓ Seven kickoffs vs. Youngstown State for a 63.0 average to go along with a 33-yard field goal
- ✓4-for-4 in field goals vs. Missouri with a long of 33 yards
- Seven kickoffs vs. Missouri, totalling 435 yards for a 62.1 average with four touchbacks

#### 2016 Game-By-Game

Opponent	FGM/FGA	Pct.	Long	XP/XPA	Pts.
Missouri	4/4	1.000	33	2/2	14
Youngstown St.	1/2	.500	32	5/5	8
BYU					
Kansas State					
Texas Tech					
TCU.					
Oklahoma State					
Kansas					
Texas					
Oklahoma					
Iowa State					
Baylor					
Totals	5/6	.833	33	7/0	22

#### 2016 FG SEQUENCE

Missouri	(19), (26), (21), (33)	
Youngstown St.	30, (32)	
BYU		
Kansas State		
Texas Tech		
TCU.		
Oklahoma State		
Kansas		
Texas		
Oklahoma		
Iowa State		
Baylor		

## Numbers in (parentheses) indicate FG was made.

2016 Season-Game Rosts

2010 Season-Game Desis	
Field Goals Made	4 vs. Missouri
Field Goals Attempted	4 vs. Missouri
Field Goal Percentage	1.000 vs. Missouri
Longest Field Goal	33 vs. Missouri
Extra Points Made	5 vs. Youngstown State
Extra Points Attempted	5 vs. Youngstown State
Most Kickoff Yards	441 vs. Youngstown State
Best Kickoff Average	63.0 vs. Youngstown State
Most Touchbacks	4 vs. Missouri

Molina's Field Goal Statistics

Year	FG/A	Pct.	1/29	30/39	40/49	50+	LG	
2016	5/6	.833	3/3	2/3	0	0	33	
2015	0	0	0	0	0	0	0	
Totals	5/6	.833	3/3	2/3	0	0	33	

#### Molina's Kickoff Statistics

Year	Kickoffs	Yards	Avg.	TB
2016	14	876	63.0	7
2015	8	510	63.8	3
Totals	15	945	63.0	7



Height: 6-4 | Weight: 213 | Class: Redshirt Sophomore Last School: University | Hometown: Morgantown, W.Va.

#### 2016 Notes

- Played in his first career game vs. Missouri
  Ranks No. 7 nationally and No. 2 in the Big 12 in
- punting

  Great day punting against Youngstown State with four punts for a 49.2 avg. Long punt went for 55 yards
- ✓ Booted five punts vs. Missouri for 227 yards and a 45.4
- ✓ Long punt went for 53 yards, and placed one punt inside the 20 vs. Missouri

2016 Game-By-Game

Opponent	Punts	Yds.	Avg.	Lg.	TB	FC	50+	I-20
Missouri	5	227	45.4	53	2	1	1	1
Youngstown St.	4	197	49.2	55	1	0	2	1
BYU								
Kansas State								
Texas Tech								
TCU.								
Oklahoma State								
Kansas								
Texas								
Oklahoma								
Iowa State								
Baylor								
Totals	9	424	47.1	55	3	1	3	2


#### 2016 Season-Game Bests

MOST Punts	5 VS. IVIISSOUTI
Longest Punt	55 vs Youngstown St.
Best Punting Average	49.2 vs. Youngstown St.
Punts Inside the 20-Yard Line	.1 vs. Missouri, Youngstown
St.	
Punts of More Than 50 Yards	2 vs. Youngstown St.

**Kinney's Punting Statistics** 

Year	Punts	Yards	Avg.	Long	TB	FC	50+	I-20	
2016	9	424	47 1	55	3	1	3	2	





Height: 6-0 | Weight: 198 | Class: Redshirt Junior Last School: Cleveland Heights | Hometown: Cleveland, Ohio

- Has played in 27 career games
  Ranks No. 21 nationally and No. 5 in the Big 12 in kickoff return average
- ✓One kickoff return vs. Youngstown St. for 17 yards
- ✓ Returned two kickoffs vs. Missouri for 64 yards. Long return went for 34 yards

2016 Game-By-Gar	ne Kick	off Retur	n Statis	tics	
Opponent	No.	Yards	Avg.	TDs	Long
Missouri	2	64	32.0	0	34
Youngstown St.	1_	17	17.0	0	17
BYU					
Kansas State					
Texas Tech					
Kansas					
TCU					
Oklahoma State					
Texas					
Oklahoma					
Iowa State					
Baylor					
Totals	3	81	27 N	Λ	34

2016	Single-Game	Bests
Kioko	ff Doturno	

KICKOTT Heturns	2 VS. MISSOURI
Kickoff Return Yards	64 vs. Missouri
Touchdowns	0
Long Return	34 vs. Missouri

#### **Career Bests**

Kickoff Returns	5 at Baylor ('15)
Kickoff Return Yards	185 at Baylor (15)
Touchdowns	
Long Return	100 at Baylor (15)

#### Gibson's Kickoff Return Statistics

Year	Games	No.	Yards	Avg.	TD	Long
2016	2	3	81	27.0	0	34
2015	13	11	361	32.8	1	100
2014	12	13	250	19.2.	0	42
Totals	27	27	692	25.6	1	100



Height: 6-2 | Weight: 203 | Class: Sophomore Last School: Colonial Forge | Hometown: Stafford, Va.

#### 2016 Notes

- Has played in 15 career games
  One kickoff return vs. Youngstown St. for 21 yards to go along with a long punt return of 18 yards
- ✓ Returned four punts vs. Missouri with a long of eight

2016	Camp-I	Rv_Cama	Dunt	Return	Statistics

Opponent	No.	Yards	Avg.	TDs	Long
Missouri	4	7	1.8	0	8
Youngstown St.	2	17	8.5	0	18
BYU					
Kansas State					
Texas Tech					
Kansas					
TCU					
Oklahoma State					
Texas					
Oklahoma					
Iowa State					
Baylor					
Totals	6	24	4.0	0	18

#### 2016 Game-By-Game Kickoff Return Statistics

Opponent	No.	Yards	Avg.	TDs	Long
Missouri	0	0	0.0	0	0
Youngstown St.	1	21	21.0	0	21
BYU					
Kansas State					
Texas Tech					
Kansas					
TCU					
Oklahoma State					
Texas					
Oklahoma					
Iowa State					
Baylor					
Totals	1	21	21.0	0	21_

#### 2016 Single-Game Bests

Punt Returns	4 vs. Missouri
Punt Return Yards	17 vs. Youngstown St.
Touchdowns	0
Long Punt Return	18 vs. Youngstown St
Kickoff Returns	1 vs. Youngstown St.
Kickoff Return Yards	21 vs. Youngstown St.
Touchdowns	0
Long Kickoff Return	21 vs. Youngstown St.

#### **Career Bests**

Punt Returns	4 vs. Missouri ('16)
Punt Return Yards	21 vs. Arizona State ('15)
Touchdowns	
Long Return	21 vs. Arizona State ('15)
Kickoff Returns	3 at Baylor ('15)
Kickoff Return Yards	64 at Baylor ('15)
Touchdowns	Long Return
Long Kickoff Return	35 at Kansas State ('15)

#### Jennings' Punt Return Statistics

rear	Gailles	NO.	Tarus	Avg.	עו	Long	
2016	2	6	24	4.0	0	18	
2015	13	13	69	5.3	0	21	
Totals	15	19	93	4.9	0	21	

#### Jennings' Kickoff Return Statistics

Year	Games	No.	Yards	Avg.	TD	Long	
2016	2	1	21	21.0	0	21	
2015	13	5	117	23.4	0	35	
Totals	15	6	138	23.0	0	35	









By The Mountaineers ...

30 Rushing Attempts: 31 by Andrew Buie at Texas/Oct. 6, 2012 40 Rushing Attempts: 40 by Quincy Wilson vs. Rutgers/Oct. 11, 2003 100 Rushing Yards: 101 by Justin Crawford vs. Missouri/Sept. 3, 2016 200 Rushing Yards: 344 by Tavon Austin vs. Oklahoma/Nov. 17, 2012 300 Rushing Yards: 344 by Tavon Austin vs. Oklahoma/Nov. 17, 2012

75-Yard Run (no touchdown): 79 by Noel Devine at Louisville/Nov. 22, 2008 **75-Yard Touchdown Run:** 76 by Charles Sims vs. Iowa State/Nov. 30, 2013 50-Yard Run (no touchdown): 52 by Wendell Smallwood at Baylor/Oct. 17, 2015 50-Yard Touchdown Run: 50 by Skyler Howard at Oklahoma/Oct. 3, 2015

2 Rushing Touchdowns: 2 by Wendell Smallwood and Rushel Shell at Kansas /Nov. 21, 2015 2 Rushing Touchdowns in Back-to-Back Games: 2 by Andrew Buie at Texas/

Oct. 6, 2012 and vs. Baylor/Sept. 29, 2012 3 Rushing Touchdowns: 3 by Charles Sims vs. Texas/Nov. 9, 2013

Double 100-Yard Rushers: 163 by Wendell Smallwood and 111 by Rushel Shell vs. Texas Tech/Nov. 7, 2015

Three 100-Yard Rushers: 129 by Skyler Howard, 115 by Wendell Smallwood and 108 by Rushel Shell at Kansas/Nov. 21, 2015

Double 200-Yard Rushers: by Pat White (220) and Steve Slaton (215) at Pitt/ Nov. 16, 2006

Two 100-Yard Rushers and Two 100-Yard Receivers: 123 by Wendell Smallwood and 110 by Rushel Shell and 123 by Kevin White and 109 by Jordan Thompson at Texas Tech/Oct. 11, 2014

30 Pass Completions: 36 by Clint Trickett at Texas/Nov. 8, 2014

20 Pass Completions: 20 by Skyler Howard vs. Youngstown State/Sept. 10, 2016 15 Pass Completions: 20 by Skyler Howard vs. Youngstown State/Sept. 10, 2016

Consecutive Completions: 21 by Geno Smith vs. Kansas/Dec. 1, 2012

60 Pass Attempts: 65 by Geno Smith vs. LSU/Sept. 24, 2011

50 Pass Attempts: 51 by Skyler Howard vs. Arizona State/Jan. 2, 2016 40 Pass Attempts: 51 by Skyler Howard vs. Arizona State/Jan. 2, 2016 35 Pass Attempts: 35 by Skyler Howard vs. Missouri/Sept. 3, 2016

30 Pass Attempts: 33 by Skyler Howard vs. Youngstown State/Sept. 10, 2016
3 Touchdown Passes: 5 by Skyler Howard vs. Youngstown State/Sept. 10, 2016
4 Touchdown Passes: 5 by Skyler Howard vs. Youngstown State/Sept. 10, 2016

5 Touchdown Passes: 5 by Skyler Howard vs. Youngstown State/Sept. 10, 2016

6 Touchdown Passes: 8 by Geno Smith vs. Baylor/Sept. 29, 2012

**300 Yards Passing:** 389 by Skyler Howard vs. Youngstown State/Sept. 10, 2016 **400 Yards Passing:** 532 by Skyler Howard vs. Arizona State/Jan. 2, 2016

500 Yards Passing: 532 by Skyler Howard vs. Arizona State/Jan. 2, 2016 600 Yards Passing: 656 by Geno Smith vs. Baylor/Sept. 29, 2012

100 Yards Rushing and Passing: by Skyler Howard (129/133) at Kansas/ Nov. 21, 2015

200 Yards Rushing and Passing: by Pat White (220/204) at Pitt/Nov. 16, 2006 100 Yards Rushing and Receiving: by Steve Slaton (215/130) at Pitt/Nov. 16, 2006 300 Yards Total Offense: 439 by Skyler Howard vs. Youngstown State/Sept 10, 2016 400 Yards Total Offense: 439 by Skyler Howard vs. Youngstown State/Sept 10, 2016

500 Yards Total Offense: 555 by Skyler Howard vs. Arizona State/Jan. 2, 2016

**100 Yards Total Offense:** 687 by Geno Smith vs. Baylor/Sept. 29, 2012 **15 Receptions:** 16 by Kevin White at Texas/Nov. 8, 2014 **10 Receptions:** 16 by Kevin White at Texas/Nov. 8, 2014

9 Receptions: 16 by Kevin White at Texas/Nov. 8, 2014

4 Touchdown Receptions: 4 by Stedman Bailey vs. Oklahoma/Nov. 17, 2012

3 Touchdown Receptions: 4 by Stedman Bailey vs. Oklahoma/Nov. 17, 2012 2 Touchdown Receptions: 2 by Shelton Gibson vs. Youngstown State/Sept. 10, 2016

Two Players with 2 Touchdown Receptions: 5 by Stedman Bailey and 2 by Tavon Austin vs. Baylor/Sept. 29, 2012

Double 100-Yard Receivers: 143 by Shelton Gibson and 116 by Ka'Raun White vs. Arizona State/ Jan. 2, 2016

Three 100-Yard Receivers: 303 by Stedman Bailey, 215 by Tavon Austin and 114 by J.D. Woods vs. Baylor/Sept. 29, 2012

100 Yards Receiving: 171 by Shelton Gibson vs. Youngstown State/Sept. 10, 2016

150 Yards Receiving: 171 by Shelton Gibson vs. Youngstown State/Sept. 10, 2016

200 Yards Receiving: 216 by Kevin White at Maryland/Sept. 13, 2014

75-Yard Touchdown Reception: 79 by Mario Alford from Clint Trickett at Oklahoma State/Oct. 25, 2014

50-Yard Touchdown Reception: 57 by Shelton Gibson from Skyler Howard vs. Youngstown State/Sept. 10, 2016

50-Yard Reception (no touchdown): 53 by Ka'Raun White from Skyler Howard vs. Arizona State/Jan. 2, 2016

Rushing and Receiving Touchdown: by Charles Sims at TCU/Nov. 2, 2013 2 Rushing and 2 Receiving Touchdowns: by Steve Slaton at Pitt/Nov. 16, 2006 Kickoff Return For Touchdown: 100 yards by Shelton Gibson at Baylor/Oct. 17, 2015 Recovered an On-Sides Kick: Josh Lambert kicked the ball 11 yards, recovered by Jarrod Harper at Baylor/Oct. 17, 2015



ChristianBROWN



**Antonio CRAWFORD** 



Returned Opening Kick for a Touchdown: 98 yards by Tavon Austin vs. UConn/ Oct. 24, 2009

Punt Return For Touchdown: 76 yards by Tavon Austin vs. TCU/Nov. 3, 2012

Punt Blocked and Returned For Touchdown: 1 yard by Thandi Smith (blocked, picked up and returned) at Rutgers/Oct. 8, 2005

Punt Blocked: by Jarrod Harper at Maryland/Sept. 13, 2014

Punt Blocked For Touchdown: Blocked by Jerry White and recovered by

Joe Hunter vs. UCF/Nov. 1, 2003

Punt Blocked For Safety: by Jarrod Harper at Maryland/Sept. 13, 2014 Interception Return For Touchdown: 32 yards by Terrell Chestnut at Kansas /Nov. 21, 2015

Interception Return For Touchdown by a Defensive Lineman: 19 yards by Keilen Dykes at Syracuse/Oct. 6, 2007

Two Interceptions Returned for Touchdown: by Shawn Hackett (41) and

Grant Wiley (22) vs. Boston College/Sept. 2, 2000 50-Yard Field Goal: 51 by Josh Lambert at TCU/Oct. 29, 2015 Field Goal Blocked: by Kyle Rose vs. Kansas State/Nov. 20, 2014 Missed an Extra Point: by Josh Lambert at Kansas State/Oct. 26, 2013

Two Interceptions in a Game: 3 by Karl Joseph vs. Georgia Southern/Sept. 5, 2015 Three Interceptions in a Game: 3 by Karl Joseph vs. Georgia Southern/Sept. 5, 2015 Three Interceptions in a Quarter: 3 by Karl Joseph vs. Georgia Southern/Sept. 5, 2015

Four Interceptions in a Game: 4 by Mike Slater vs. Kentucky/Nov. 1, 1969 Intercepted Fumble Returned For Touchdown: no instance yet found Fumble Returned For Touchdown: 42 yards by Jared Barber vs. Texas/ Nov. 14, 2014

Fumble Recovered For Touchdown: 0 yards by Karl Joseph at Baylor/ Oct. 4, 2013

Two-Point Conversion By Rush: Tavon Austin at Iowa State/Nov. 23, 2012 Two-Point Conversion By Pass: Jock Sanders from Geno Smith at Marshall/ Sept. 10, 2010

Defensive Extra Point: Matt Taffoni interception return at Pitt/Oct. 15, 1994

Extra Point Blocked: by Rick Sherrod at Maryland/Sept. 29, 2001 Team Gained 300 Yards Rushing: 426 at Kansas/Nov. 21, 2015

Team Gained 400 Yards Rushing: 426 at Kansas/Nov. 21, 2015

Team Gained 500 Yards Rushing: 517 vs. Connecticut/Nov. 24, 2007 Team Failed To Gain 100 Yards Rushing: 28 vs. Alabama/Aug. 30, 2014 Team Failed To Gain 50 Yards Rushing: 28 vs. Alabama/Aug. 30, 2014

Team Gained 300 Yards Passing: 389 vs. Youngstown State/Sept. 10, 2016

Team Gained 400 Yards Passing: 532 vs. Arizona State/Jan. 2, 2016 Team Gained 500 Yards Passing: 532 vs. Arizona State/Jan. 2, 2016

Team Failed To Gain 100 Yards Passing: 62 vs. Maryland/Sept. 21, 2012

Team Gained 500 Yards Total Offense: 624 vs. Youngstown State/Sept. 10, 2016 Team Gained 600 Yards Total Offense: 624 vs. Youngstown State/Sept. 10, 2016

Team Gained 700 Yards Total Offense: 778 vs. Oklahoma/Nov. 17, 2012 Team Gained 800 Yards Total Offense: 807 vs. Baylor/Sept. 29, 2012

Team Failed To Gain 200 Yards Total Offense: 175 vs. Maryland/Sept. 21, 2013

Team Failed To Get A First Down: no instance yet found

Team Failed To Get A Rushing First Down: vs. Texas Western/Nov. 25, 1950

Team Failed To Get A Passing First Down: vs. South Carolina/Dec. 30, 1969 Team Failed to Get a Third Down Conversion: vs. Syracuse (0/10)/Dec. 29, 2012

Team Had Six Turnovers: two interceptions, four fumbles vs. Maryland/Sept. 21, 2013 Team Had Five Turnovers: three interceptions, two fumbles at Oklahoma/Oct. 3, 2015

Successful Fake Punt: 13-yard run by Nick O'Toole vs. Maryland/Sept. 26, 2015

Scored 70+ Points: 70 vs. Baylor/Sept. 29, 2012

Scored 60+ Points: 70 vs. Baylor/Sept. 29, 2012 Scored 50+ Points: 54 vs. Towson/Sept. 6, 2014

Scored 40+ Points: 43 vs. Arizona State/Jan. 2, 2016

Scored 30+ Points: 38 vs. Youngstown State/Sept. 10, 2016 Scored 40+ points in a Half: 42 at Kansas/Nov. 21, 2015 Scored 30+ points in a Half: 42 at Kansas/Nov. 21, 2015

Scored 30+ points in a Quarter: 35 vs. Clemson (2nd)/Jan. 4, 2012

Shutout Recorded: 49-0 at Kansas/Nov. 21, 2015

Forced Four Turnovers in a Game: 4 at Kansas/Nov. 21, 2015 Forced Five Turnovers in a Game: 5 vs. Texas/Nov. 14, 2015 Forced Six Turnovers in a Game: 6 vs. Maryland/Sept. 26, 2015 Forced Eight Turnovers in a Game: 8 vs. Rutgers/Nov. 3, 2001

Safety Scored: Kyle Rose tackled Mason Rudolph of Oklahoma State in the end zone /Oct. 10, 2015

Two Safeties Scored: at Syracuse/Sept. 25, 2000

Played An Overtime Game: L/26-33 (OT) vs. Oklahoma State/Oct. 10, 2015 Played back-to-back Overtime Games: L 47-40 (1OT) vs. Texas/Nov. 9, 2013; W 30-27 (1OT) at TCU/Nov. 2, 2013

Won Game Without An Offensive TD: at Syracuse/Sept. 5, 2005 Won Game Without a Rushing TD: vs. Youngstown State/Sept. 10, 2016













Versus West Virginia ...

30 Rushing Attempts: 34 by Samaje Perine of Oklahoma/Sept. 20, 2014 100 Rushing Yards: 147 by D'Onta Foreman of Texas/Nov. 14, 2015 200 Rushing Yards: 242 by Samaje Perine of Oklahoma/Sept. 20, 2014

75-Yard Run: 75 by C.J. Brown of Maryland/Sept. 13, 2014

50-Yard Touchdown Run: 65 by D'Onta Foreman of Texas/Nov. 14, 2015 50-Yard Non-Touchdown Run: 55 by Brandon Ross of Maryland/Sept. 26, 2015

4 Rushing Touchdowns: 4 by Samaje Perine of Oklahoma/Sept. 20, 2014 3 Rushing Touchdowns: 3 by Johnathan Gray of Texas/Nov. 8, 2014 2 Players Rushing for 100 Yards: 126 by T.J. Yeldon and 113 by Derrick Henry of Alabama/Aug. 30, 2014

20 Pass Completions: 23 by Drew Lock of Missouri/Sept. 3, 2016 30 Pass Completions: 32 by Trevone Boykin of TCU/Oct. 29, 2015 50 Pass Attempts: 51 by Drew Lock of Missouri/Sept. 3, 2016

40 Pass Attempts: 51 by Drew Lock of Missouri/Sept. 3, 2016 30 Pass Attempts: 51 by Drew Lock of Missouri/Sept. 3, 2016

3 Touchdown Passes: 4 by Mike Bercovici of Arizona State/Jan. 2, 2016 4 Touchdown Passes: 4 by Mike Bercovici of Arizona State/Jan. 2, 2016 5 Touchdown Passes: 5 by Seth Russell of Baylor/Oct. 17, 2015 300 Yards Passing: 418 by Mike Bercovici of Arizona State/Jan. 2, 2016 400 Yards Passing: 418 by Mike Bercovici of Arizona State/Jan. 2, 2016 500 Yards Passing: 554 by Landry Jones of Oklahoma/Nov. 17, 2012

100 Yards Rushing & 300 Yards Passing: by Seth Russell of Baylor (160/380)/Oct. 17, 2015

100 Yards Rushing & 200 Yards Passing: by Seth Russell of Baylor (160/380)/Oct. 17, 2015

100 Yards Rushing & 100 Yards Passing: by Seth Russell of Baylor (160/380)/Oct. 17, 2015

300 Yards Total Offense: 309 by Drew Lock of Missouri/Sept. 3, 2016 400 Yards Total Offense: 428 by Mike Bercovici of Arizona State/Jan. 2, 2016

500 Yards Total Offense: 540 by Seth Russell of Baylor/Oct. 17, 2015

10 Receptions: 11 by Josh Doctson of TCU/Oct. 29, 2015

2 Touchdown Receptions: 2 by Tim White of Arizona State/Jan. 2, 2016 3 Touchdown Receptions: 3 by Corey Coleman of Baylor/Oct. 17, 2015 4 Touchdown Receptions: 4 by Kenny Stills of Oklahoma/Nov. 17, 2012 100 Yards Receiving: 104 by J'Mon Moore and 102 by Chris Black of Missouri/

Sept. 3, 2016

150 Yards Receiving: 199 by Corey Coleman of Baylor/Oct. 17, 2015 200 Yards Receiving: 314 by Terrance Williams of Baylor/Sept. 29, 2012

Double 100-Yard Receivers: 104 by J'Mon Moore and 102 by Chris Black of Missouri/ Sept. 3, 2016

50-Yard Touchdown Reception: 74 by Alvin Bailey from Ricky Davis of Youngstown State /Sept. 10, 2016

75-Yard Touchdown Reception: 77 by Deante Burton of Kansas State/Dec. 5, 2015 50-Yard Reception (no touchdown): 50 by Corey Coleman of Baylor/Oct. 17, 2015 Rushing and Receiving Touchdown: 1 rushing & 1 receiving by Aaron Wimberly of Iowa State/Nov. 29, 2014

Passing and Rushing Touchdown: by Kody Cook of Kansas State/Dec. 5, 2015 Passing and Receiving Touchdown: by Trevor Knight of Oklahoma/ Sept. 20, 2014

Kickoff Return For Touchdown: 97 yards Morgan Burns of Kansas State/Dec. 5, 2015 Opening Kickoff Return for Touchdown: 100 yards by Mardy Gilyard of Cincinnati/Nov. 8, 2008

Punt Return For Touchdown: 43 yards by Tyler Lockett of Kansas State/ Nov 20 2014

2 Players Return Punts For Touchdown: by DeJuan Tribble (41) and Will Blackmon (71) of Boston College/Nov. 13, 2004

Punt Blocked: blocked by Morgan Burns of Kansas State/Dec. 5, 2015 Punt Blocked/Recovered in End Zone For Touchdown: blocked by Alex Lewis and recovered in end zone by Kareem Timbers of Wisconsin/ Aug. 30, 2003

Punt Blocked/Returned For Touchdown: blocked by Marcus Gildersleeve and returned 17 yards by Ricky Hall of Virginia Tech/ Oct. 31, 1998

Interception Return For Touchdown: 28 yards by A.J. Hendy of Maryland/ Sept. 21, 2013

50-Yard Field Goal: 57 by Jaden Oberkrom of TCU/Oct. 29, 2014 Field Goal Blocked: by Brandon Stewart of Kansas/Nov. 21, 2015



**JarrodHARPER** 



DaikielSHORTS JR



Blocked Field Goal Returned For Touchdown: 82 yards by Andrew Johnson of Louisville/Nov. 5, 2011

Intercepted Fumble Returned For Touchdown: 75 yards by Tim Quense of Pitt/Oct. 1, 1983

Fumble Recovered/Returned For Touchdown: 41 yards by Jordan Thomas of Oklahoma/Oct. 3, 2015

Two-Point Conversion By Rush: by Davin Meggett of Maryland/ Sept. 17, 2011

Two-Point Conversion By Pass: by E.J. Bibbs from Grant Rohach of Iowa State/Nov. 30, 2013

**Defensive Extra Point:** Tim White of Arizona State returned a blocked extra point 98 yards for a two-point conversion/Jan. 2, 2016

Extra Point Blocked: by Ishmael Murphy-Richardson of Arizona State/Jan. 2, 2016

Punt Blocked For Safety: by Chris Nofoaiga of Idaho/Oct. 7, 2000 Team Gained 400 Yards Rushing: 468 by Baylor/Oct. 4, 2013 Team Gained 300 Yards Rushing: 304 by Baylor/Oct. 17, 2015 Team Gained 200 Yards Rushing: 304 by Baylor/Oct. 17, 2015

Team Failed To Gain 100 Yards Rushing: 98 at Kansas State/Dec. 5, 2015 Team Finished With Negative Rushing Yards: Minus-10 by Maryland/ Sept. 18, 2010

Team Gained 300 Yards Passing: 418 by Arizona State/Jan. 2, 2016 Team Gained 400 Yards Passing: 418 by Arizona State/Jan. 2, 2016

Team Failed To Gain 100 Yards Passing: 29 by Georgia Southern/Sept. 5, 2015 Team Failed To Gain 50 Yards Passing: 29 by Georgia Southern/Sept. 5, 2015 Team Gained 500 Yards Total Offense: 520 by Arizona State/Jan. 2, 2016 Team Gained 600 Yards Total Offense: 616 by TCU/Oct. 29, 2015

Team Gained 800 Yards Total Offense: 872 by Baylor/Oct. 5, 2013
Team Gained 800 Yards Total Offense: 872 by Baylor/Oct. 5, 2013
Team Failed To Gain 250 Yards Total Offense: 221 at Kansas/Nov. 21, 2015

Team Failed To Gain 200 Yards Total Offense: 176 by Kansas/Oct. 4, 2014
Team Failed To Gain 100 Yards Total Offense: 90 by Rutgers/

Team Failed To Gain 100 Yards Total Offense: 90 by Rutgers/ Oct. 12, 2002

Team Finished with 35 or more First Downs: 35 by TCU/Oct. 29, 2015 Team Finished with 30 or more First Downs: 35 by TCU/Oct. 29, 2015

Team Failed To Get A First Down: no instance yet found

Team Failed To Get A Rushing First Down: by Western Michigan/ Sept. 7, 1996

Team Failed To Get A Passing First Down: by Pitt/Oct. 10. 1981

Successful Fake Punt: by Kirby Van Der Kamp of Iowa State/Nov. 30, 2012

Team Scored 70+ Points: 73 by Baylor/Oct. 5, 2013
Team Scored 60+ Points: 62 by Baylor/Oct. 17, 2015
Team Scored 50+ Points: 62 by Baylor/Oct. 17, 2015
Team Scored 40+ Points: 42 by Arizona State/Jan. 2, 2016
Team Scored 30+ Points: 42 by Arizona State/Jan. 2, 2016
Shutout Recorded: 37-0 by Maryland/Sept. 21, 2013

Safety Scored: When WVU's Clint Trickett was sacked in the end zone by Texas' Cedric Reed/Nov. 8, 2014

Two Safeties Scored: When WVU's Geno Smith was tackled in the end zone by Syracuse's Cameron Lynch and Siriki Diabate, and when Smith was called for intentional grounding when he was being tackled by Brandon Sharpe/Dec. 29, 2012



BillyKINNEY









## 2016 MOUNTAINEER ROSTER

	<b>ZUID MUUNIAINEEK KU</b>	ISIEK					
No.	Name	Pos.	Ht.	Wt.	CI.	Exp.	Hometown/High School/Previous College
1	Antonio Crawford	СВ	5-10	185	r-Sr.	RS	Tampa, Fla./H.B. Plant/Miami
1	Shelton Gibson	WR	6-0	198	r-Jr.	2vl	Cleveland, Ohio/Cleveland Heights
2	Jeremy Tyler	S	5-11	207	Sr.	3vl	Lithonia, Ga./Martin Luther King
2	Ka'Raun White	WR	6-1	200	r-Jr.	1vl	Macungie, Pa./Lackawanna College/Emmaus
3	Al-Rasheed Benton	LB	6-1	237	r-Jr.	2vl	Newark, N.J./Shabazz
3	Skyler Howard	QB	6-0	210	Sr.	2vl	Fort Worth, Texas/Brewer/Riverside City College
4	Mike Daniels	СВ	5-10	205	Jr.	JC	Miami, Fla./South Dade/Globe Tech CC
4	Kennedy McKoy	RB	6-0	204	Fr.	HS	Lexington, N.C./North Davidson
5	Jovon Durante	WR	6-0	172	So.	1vl	Hollywood, Fla./Miramar
5	Xavier Preston	LB	6-2	240	Jr.	2vl	Stuart, Fla./Jensen Beach
6	Dravon Askew-Henry	S	5-11	200	Jr.	2vl	Aliquippa, Pa./Aliquippa
6	Daikiel Shorts Jr.	WR	6-1	202	Sr.	3vl	Clayton, N.J./Eastern Christian
7	Khairi Sharif	S	5-8	184	r-Sr.	1vl	Houston, Texas/Bellaire/Cisco JC
7	Brendan Ferns	LB	6-2	228	Fr.	HS	St. Clairsville, Ohio/St. Clairsville
7	Rushel Shell	RB	5-10	225	r-Sr.	2vl	Hopewell, Pa./Hopewell/Pitt
8	Marcus Simms	WR	6-1	202	Fr.	HS	Sandy Spring, Md./Sherwood
8	Kyzir White	S	6-3	212	Jr.	JC	Macungie, Pa./Emmaus/Lackawanna College
9	Steven Smothers	WR	5-9	158	Fr.	HS	Baltimore, Md./Franklin
	Jovanni Stewart	S	5-9 5-8	195	Fr.	HS	•
9							Katy, Texas/Katy
10	Cody Saunders	QB	6-1	210	Fr.	HS	Panama City Beach, Fla./Arnold
10	Dylan Tonkery	S	6-0	208	Fr.	HS	Bridgeport, W.Va./Bridgeport
11	Chris Chugunov	QB	6-1	206	r-Fr.	RS	Skillman, N.J./Montgomery
11	David Long	LB	5-11	223	r-Fr.	RS	Cincinnati, Ohio/Winton Woods
12	Gary Jennings	WR	6-2	203	So.	1vl	Stafford, Va./Colonial Forge
13	Will Grier	QB	6-1	212	r-So.	TR	Davidson, N.C./Davidson Day School/Florida
13	Rasul Douglas	CB	6-2	203	r-Sr.	1vl	East Orange, N.J./ East Orange/Nassau CC
14	Nana Kyeremeh	CB	5-10	191	r-Sr.	2vl	Worthington, Ohio/Thomas Worthington
15	Billy Kinney	K/P	6-4	213	r-So.	SQ	Morgantown, W.Va./University
15	Kody Shearer	S	5-9	163	Fr.	HS	Morgantown, W.Va./Morgantown
16	Toyous Avery	S	5-10	200	r-So.	HS	Covington, Ga./Newton/Coffeyville CC
16	William Crest Jr.	QB/RB	6-1	214	r-So.	1vl	Baltimore, Md./Dunbar
17	Mitch Chugunov	WR	6-0	168	Fr.	HS	Skillman, N.J./Montgomery
18	Marvin Gross Jr.	S	6-3	195	r-Jr.	2vl	Baltimore, Md./Dunbar
18	Chase Ridley	WR	5-8	142	Fr.	HS	Charlotte, N.C./Stone Bridge (Va.)
19	Elijah Battle	СВ	5-11	189	Jr.	HS	Linden, N.J./Barringer/Dodge City CC
19	Evan Staley	K	6-0	177	Fr.	HS	Romney, W.Va./Hampshire
20	Elijah Drummond	TE/FB	6-0	220	Fr.	HS	Bridgeport, W.Va./Bridgeport
20	Jacquez Adams	СВ	5-10	166	Fr.	HS	Reisterstown, Md./Milford Academy
22	Jarrod Harper	S	6-0	210	r-Sr.	3vl	Frostburg, Md./Mountain Ridge
23	Jordan Adams	СВ	5-11	176	r-Fr.	RS	Reisterstown, Md./Franklin
23	Jashawn Banks	RB	5-10	206	Fr.	TR	Ashburn, Va./Broad Run/Fork Union
24	Zayvion Lawson	RB	5-8	189	Fr.	HS	Lewisburg, W.Va./Greenbrier East
24	Maurice Fleming	CB	5-11	203	r-Sr.	JC	Chicago, III./Currie Metropolitan/Iowa
25	Justin Crawford	RB	5-11	198	Jr.	JC	Columbus, Ga./Hardaway/Northwest Mississippi CC
26	Conner Watts	WR	5-10	206	Fr.	HS	Hurricane, W.Va./Hurricane
26	Deamonte Lindsay	S	6-2	197	r-Fr.	RS	Martinsburg, W.Va./Martinsburg
27	Chris Parry	WR	5-9	182	r-So.	SQ	Niles, Ohio/Niles
27	Sean Walters	LB	6-2	227	r-Sr.	2vl	Hollywood, Fla./Hallandale
28	Elijah Wellman	TE/FB	6-1	240	r-Jr.	2vl	Huntington, W.Va./Spring Valley
28	Jake Long	CB	5-11	185	Fr.	HS	Columbus, Ohio/Hamilton Township
29	Sean Mahone	CB	5-11	202	Fr.	HS	Liberty Township, Ohio/Lakota West
30	Druw Bowen	WR	6-2	217	Fr.	HS	Charleston, W.Va./George Washington
30	Justin Arndt	LB	5-11	214	r-Sr.	3vl	Martinsburg, W.Va./Martinsburg
31	Zach Sandwisch	LB	6-2	222	Fr.	HS	Woodville, Ohio/Central Catholic
32	Dante Bonamico	S	5-8	180	Fr.	HS	Bridgeport, W.Va./Bridgeport
32	Martell Pettaway	RB	5-10	203	Fr.	HS	Detroit, Mich./Martin Luther King
33	Brandan Rivers	S	6-0	185	r-So.	SQ	Hubbard, Ohio/Hubbard
34	Jonah Campbell	LB	6-0	235	Fr.	HS	Morgantown, W.Va./Morgantown
35	Brady Watson	RB	5-7	204	r-Fr.	RS	Ridgeley, W.Va./Frankfort
36	Carter Walburn	LB	6-1	217	Fr.	HS	Martinsburg, W.Va./Martinsburg
37	Kevin Williams	CB	5-11	196	r-Fr.	RS	Pompano Beach, Fla./Blanche Ely



## **2016 MOUNTAINEER ROSTER**

No. Name								
198							-	
40   Sane Campbell   LB   6-0   226   F.Fr.   RS   Morganitown, W.V.a.Morganitown								
1								
1								
42   Logan Thimons								•
A3   Luke Williams								•
43 R.C. Brunstetter		•						·
44   Adam Hensley   B								
AB Adam Hensley								
68   Reese Donahue								·
47         Michael Ferns         TE/FB         6-2         2 45         r-So         RS         St. Calarsville, Oho/Michigan           48         Mike Molina         K         5-8         180         r-Jr.         SQ         Hurricane, WW.A-Hurricane           49         Darrien Howard         DL         6-1         300         Sr.         341         Dayton, Ohio/Chaminade-Julianne           51         Kyle Poland         LS         6-1         200         r-Fr.         RIS         Beeleky, W.Ya./Morgantown           51         Kyle Poland         LS         6-1         215         r-Fr.         RIS         Morgantown, W.Va./Morgantown           52         Max Cheffren         LB         6-1         215         r-Fr.         RIS         Parkersburg, W.Va./Morgantown           53         Colton McKvitz         OL         6-5         304         r-Fr.         RIS         Jarkillianstown, W.Va./Millianstown           54         Jark Sham Seder         OL         6-5         304         r-Fs.         RIS         Jacobaburg, Ohio/Union Local           55         Yodny Cajuste         OL         6-6         304         r-Fs.         S.         14         Millianstown, W.Wa./Millianstown           5		-						
84   Mike Molina								•
Ag   Darrien Howard   DL   6-1   300   Sr.   3vl   Dayton, Onloin/Chaminade-Julienne								· · · · · · · · · · · · · · · · · · ·
50 Troy LIII V								
51         Kyle Poland         LS         6-1         230         Fr.         HS         Morgantown, W.Va./Morgantown           52         Max Chefren         LB         6-1         215         r-Fr.         RS         Williamstown, W.Va./Williamstown           53         Colton McKvitz         OL         6-7         304         r-Fr.         RS         Jacobsburg, Ohio/Union Local           54         JathShan Selder         OL         6-6         304         r-Fr.         RS         Jacobsburg, Ohio/Union Local           55         Yodny Cajuste         OL         6-6         304         r-Sr.         1V         Miami, Fla./Miramar           57         Adam Pankey         OL         6-5         316         r-Sr.         3V         Hamilton, Ohio/Hamilton           59         Jonathan Szymczek         DL         6-2         299         Fr.         HS         St. Mars, N.Wa./St. Mary's           61         Zach Davis         OL         6-5         316         r-Sr.         3V         Hamilton, Ohio/Hamilton           61         Zach Davis         OL         6-6         299         Fr.         HS         St. Mars, W.Va./St. Mary's           61         Zyel Parkersburg         OL								
52         Nax Chefren         LB         6-1         215         r-Fr.         RS         Parkersburg, W.Var/Parkersburg           52         Nick Meadows         LS         6-11         236         r-Fr.         RS         Jacobsburg, Ohio/Union Local           53         Colton McKivitz         OL         6-3         287         r-Fr.         RS         Belle Glade, Fia./Glades Central           54         JarlShanu Sesider         OL         6-6         308         r-Jr.         1VI         Miam, Fia./Mimmar           56         Grant Lingafelter         OL         6-6         308         r-Jr.         1VI         Chagrin Falls, Ohio/Chagrin Falls           57         Adam Pankey         OL         6-2         215         Fr.         HS         Erie, Par/Cathedral Prep           59         Jonathan Szymczek         DL         6-2         215         Fr.         HS         Erie, Par/Cathedral Prep           61         Zach Dawis         OL         6-5         304         r-Jr.         1VI         St. Charles, III./St. Francis/Michigan           62         Kyle Ayers         DL         5-11         301         Fr.         HS         Beckley, W.Va./Modrow Wilson           67         Alec Shrin								•
Second		-						
Sal Colton McKivitz								
54 Jahlsbaun Seider         OL         6-3 billion         287 refr.         RS         Belle Glade, Flaz/Glades Central           55 Yodny Cajuste         OL         6-5 sold         304 reso.         11/1         Maim, Flaz/Miramar           56 Grant Lingafeiter         OL         6-5 sold         308 resp.         11/1         11/1         Chagrin Falls, Chio/Chagrin Falls           57 Adam Pankey         OL         6-5 sold         7-17.         11/1         Chagrin Falls, Chio/Chagrin Falls           57 Jana Pankey         OL         6-5 sold         7-17.         11/1         Hamilton, Ohio/Hamilton           57 Jana Pankey         OL         6-6 sold         229 pl         Fr.         HS         St. Marys, W.Wa./St. Marys           61 Zach Davis         OL         6-5 sold         7-17.         Tvl         St. Charled Herbert Prep           62 Kyle Bosch         OL         6-4 sold         296 resp.         rest.         HS         St. Charles Glader Charled Prep           63 Kyle Ayers         DL         5-11 sold         301 resp.         NS         Schleyel, W.Va./Parkersburg           64 Cashiner         DL         6-4 sold         290 resp.         rest.         NS         Octedelay, M.Va./Parkersburg           70 Jost Sacrosca								
55         Vordny Cajuste         OL         6-5         304         r-So.         1VI         Miami, Fla./Miramar           56         Grant Lingafelter         OL         6-5         308         r-Jr.         1VI         Chagrin Falls, Ohio/Chagrin Falls           57         Adam Pankey         OL         6-5         316         r-Sr.         3VI         Hamilton, Ohio/Hamilton           59         Jonathan Szymczek         DL         6-2         215         Fr.         HS         Erie, Pa./Cathedral Prep           61         Zach Davis         OL         6-5         304         r-Jr.         1VI         St. Charles, III./St. Francis/Michigan           62         Kyle Bosch         OL         6-5         304         r-Jr.         1VI         St. Charles, III./St. Francis/Michigan           63         Kyle Ayers         DL         5-11         301         Fr.         HS         St. Charles, III./St. Evalvad           67         Alec Shriner         DL         6-4         236         r-Sr.         3VI         Cleveland, Ohio/St. Edward           67         Alec Shriner         DL         6-3         282         r-Sr.         RSo.         Orbital, Pa./Avinth Luther King           67         Alec								•
56         Grant Lingafelter         OL         6-6         308         r_Jr.         1VI         Chagrin Falls, Ohio/Chagrin Falls           57         Adam Pankey         OL         6-5         316         r-Sr.         3VI         Hamilton, Ohio/Hamilton           59         Jonathan Szymczek         DL         6-2         215         Fr.         HS         Eric, Pa./Cathedral Prep           61         Zach Davis         OL         6-2         299         Fr.         HS         Eric, Pa./Cathedral Prep           61         Zach Davis         OL         6-5         304         r.Jr.         TVI         St. Marry s., Waz/St. Mary's           62         Kyle Bosch         OL         6-5         304         r.Jr.         TVI         St. Marry s., Waz/Moodrow Wilson           63         Kyle Ayers         DL         5-11         301         Fr.         HS         Beckley, W.Ya./Woodrow Wilson           67         Told Orlosty         OL         6-4         200         r-Sr.         3VI         Cleveland, Ohio/Mathat         Little Fr.           67         Alec Shriner         DL         6-4         300         r-Fr.         RS         Oviedo, Fla./Oviedo         Oba.           70								
67         Adam Pankey         OL         6-5         316         r-Str.         SW         Hamilton, Ohio/Hamilton           59         Jonathan Szymczek         DL         6-2         215         Fr.         HS         Erie, Pa./Cathedral Prep           61         Zach Davis         OL         6-2         299         Fr.         HS         St. Marys, W.Var/St. Mary's           62         Kyle Bosch         OL         6-5         304         r-Jr.         1VI         VIV         St. Charles, III./St. Francis/Michigan           63         Kyle Ayers         DL         6-11         301         Fr.         HS         Beckley, W.A./Woodrow Wilson           65         Tyler Orlosky         OL         6-4         296         r-Str.         3VI         Cleveland, Ohio/St. Edward           67         Alec Shriner         DL         6-6         328         r-Str.         3VI         Cleveland, Ohio/St. Edward           68         Bortae Angus         OL         6-6         328         r-Str.         SQ         Centreville, Na/Centreville           69         Brandan Willis         OL         6-3         328         r-Jr.         SQ         Centreville, Na/Centreville           70         D.J.								•
Solumithan Szymczek								
61         Zach Davis         OL         6-2         299         Fr.         HS         St. Mary's, W/a./St. Mary's           62         Kyle Bosch         OL         6-5         304         r-Jr.         IVI         St. Charles, Ill./St. Francis/Michigan           63         Kyle Ayers         DL         6-11         301         Fr.         HS         Beckley, W.Va./Woodrow Wilson           65         Tyler Orlosky         OL         6-4         296         r-Sr.         3V         Cleveland, Ohio/St. Edward           67         Alec Shriner         DL         6-4         300         r-Fr.         RS         Ovided, Fla./OvideO           68         Dontae Angus         OL         6-6         328         r-So.         SQ         Philadelphia, Pa./Martin Luther King           69         Brendan Willis         OL         6-3         282         r-Jr.         SQ         Centreville, Va./Zentreville           70         D.J. Carozza         DL         6-1         302         r-Sr.         2V         Clinton, Ohio/Manchester           70         Tony Mattee         OL         6-6         310         r-Sr.         EV         Clinton, Ohio/Manchester           74         Sylvester Townes								
62         Kyle Bosch         OL         6-51         304         r-Jr.         1 vl         St. Charles, Ill./St. Francis/Michigan           63         Kyle Ayers         DL         5-11         301         Fr.         HS         Beckley, W.Va./Woodrow Wilson           65         Tyler Orlosky         OL         6-4         296         r-Sr.         3vl         Cleveland, Ohio/St. Edward           67         Alec Shriner         DL         6-4         300         r-Fr.         RS         Oviedo, Fla./Oviedo           68         Dontae Angus         OL         6-6         328         r-So.         SQ         Philadelphia, Pa./Martin Luther King           69         Brendan Willis         OL         6-3         282         r-Jr.         SQ         Centreville, Pa./Ovieto           70         D.J. Carozza         DL         5-11         305         r-Jr.         SQ         Parkersburg, W.Va./Parkersburg           71         Tony Matteo         OL         6-6         310         r-Sr.         SQ         Parkersburg, W.Va./Parkersburg           73         Josh Sills         OL         6-5         316         Fr.         HS         Byesville, Ohio/Meadowbrook           74         Sylvester Townes <td></td> <td>-</td> <td></td> <td></td> <td></td> <td></td> <td></td> <td>•</td>		-						•
63         Kyle Ayers         DL         5-11         301         Fr.         HS         Beckley, W.Va./Woodrow Wilson           65         Tyler Orlosky         OL         6-4         296         r-Sr.         3vl         Cleveland, Ohio/St. Edward           67         Alec Shriner         DL         6-4         300         r-Fr.         RS         Oviedo, Fla./Oviedo           68         Dontae Angus         OL         6-6         328         r-So.         SQ         Philadelphia, Pa./Martin Luther King           69         Brendan Willis         OL         6-3         282         r-Jr.         SQ         Centreville, Va./Centreville           70         D.J. Carozza         DL         5-11         305         r-Jr.         SQ         Parkersburg, W.Va./Parkersburg           70         Tony Matteo         OL         6-4         302         r-Sr.         2U         Clinton, Ohio/Manchester           73         Josh Sills         OL         6-6         316         Fr.         HS         Byesville, Ohio/Meadowbrook           74         Sylvester Townes         OL         6-6         306         r-Jr.         HS         Wildwood, Mo./Lafayette           74         Marcell Lazard								•
65         Tyler Orlosky         OL         6-4         296         r-Sr.         3vl         Cleveland, Ohio/St. Edward           67         Alec Shriner         DL         6-4         300         r-Fr.         RS         Oviedo, Fla./Oviedo           68         Dontae Angus         OL         6-6         328         r-So.         SQ         Polhiadelphia, Pa./Martin Luther King           69         Brendan Willis         OL         6-3         282         r-Jr.         SQ         Centreville, Va./Centreville           70         D.J. Carozza         DL         5-11         302         r-Jr.         SQ         Parkersburg, W.Ya./Parkersburg           71         Tory Matteo         OL         6-6         302         r-Sr.         2Vl         Clinton, Ohio/Manchester           73         Josh Sills         OL         6-6         310         Fr.         HS         Byesville, Ohio/Meadowbrook           74         Sylvester Townes         OL         6-6         306         r-Jr.         HS         Byesville, Ohio/Meadowbrook           75         Matt Jones         OL         6-6         306         r-Jr.         Ivl         Bloomfield, N.J./Bloomfield           78         Jacob Buccigossi		,						· · · · · · · · · · · · · · · · · · ·
67         Álec Shriner         DL         6-4         300         r-Fr.         RS         Oviedo, Fla./Oviedo           68         Dontae Angus         OL         6-6         328         r-So.         SQ         Philadelphia, Pa./Martin Luther King           68         Brendan Willis         OL         6-3         282         r-Jr.         SQ         Parkersburg, W.Va./Zentreville           70         D.J. Carozza         DL         5-11         305         r-Jr.         SQ         Parkersburg, W.Va./Parkersburg           70         Tony Matteo         OL         6-4         302         r-Sr.         2V         Clinton, Ohio/Manchester           73         Josh Sills         OL         6-6         316         Fr.         HS         Wildwood, Mo./Lafayette           74         Sylvester Townes         OL         6-6         306         r-Jr.         1V         Bloomfield, N.J./Bloomfield           75         Chase Behmdt         DL         6-4         308         Fr.         HS         Wildwood, Mo./Lafayette           78         Jacob Buccigossi         OL         6-3         316         r-Fr.         HS         Pittsburgh, Pa./North Hills           79         Matt Jones         OL </td <td></td> <td></td> <td></td> <td></td> <td></td> <td></td> <td></td> <td>•</td>								•
68         Dontae Angus         OL         6-6         328         r-So.         SQ         Philadelphia, Pa./Martin Luther King           69         Brendan Willis         OL         6-3         282         r-Jr.         SQ         Centreville, Va./Centreville           70         D.J. Carozza         DL         6-11         305         r-Jr.         SQ         Centreville, Va./Centreville           70         Tony Matteo         OL         6-4         302         r-Sr.         2vl         Clinton, Ohio/Manchester           73         Josh Sills         OL         6-5         316         Fr.         HS         Byesville, Ohio/Meadowbrook           74         Sylvesster Townes         OL         6-6         306         Fr.         HS         Byesville, Ohio/Meadowbrook           75         Sylvester Townes         OL         6-6         306         r-Jr.         1vl         Bloomfield, N.J./Bloomfield           76         Chase Behrndt         DL         6-4         308         Fr.         HS         Wildwood, Mo./Lafayette           77         Marcell Lazard         OL         6-3         316         r-Fr.         HS         Pittsburgh, Pa./North Hills           78         Jacob Buccigossi <td></td> <td></td> <td></td> <td></td> <td></td> <td></td> <td></td> <td></td>								
69         Brendan Willis         OL         6-3         282         r-Jr.         SQ         Centreville, Va./Centreville           70         D.J. Carozza         DL         5-11         305         r-Jr.         SQ         Parkersburg, W.Va./Parkersburg           70         Tony Matteo         OL         6-4         302         r-Sr.         2VI         Clinton, Ohio/Manchester           73         Josh Sills         OL         6-5         316         Fr.         HS         Bylesville, Ohio/Meadowbrook           74         Sylvester Townes         OL         6-6         310         r-Sr.         SQ         Memphis, Tenn./Germantown/Coahoma CC           76         Chase Behrndt         DL         6-4         308         Fr.         HS         Wildwood, Mo./Lafayette           77         Marcell Lazard         OL         6-6         306         r-Jr.         1VI         Bloomfield, N.J./Bloomfield           78         Jacob Buccigossi         OL         6-3         316         r-Fr.         HS         Pittsburgh, Pa./North Hills           79         Matt Jones         OL         6-3         316         r-Fr.         HS         Hubbard, Ohio/Lowalnd           80         Jonn Young								
70         D.J. Carozza         DL         5-11         305         r-Jr.         SQ         Parkersburg, W.Va./Parkersburg           70         Tony Matteo         OL         6-4         302         r-Sr.         2vl         Clinton, Ohio/Manchester           73         Josh Sills         OL         6-5         316         Fr.         HS         Byesville, Ohio/Madowbrook           74         Sylvester Townes         OL         6-6         310         r-Sr.         SQ         Memphis, Tenn./Germantown/Coahoma CC           76         Chase Behrndt         DL         6-4         308         Fr.         HS         Wildwood, Mo./Lafayette           77         Marcell Lazard         OL         6-6         306         r-Jr.         1vl         Bloomfield, N.J./Bloomfield           78         Jacob Buccigossi         OL         6-3         316         r-Fr.         HS         Pittsburgh, Pa./North Hills           79         Matt Jones         OL         6-3         316         r-Fr.         RS         Hubbard, Ohio/Lubard           80         Jonn Young         K/P         6-0         202         Fr.         HS         Hdubbard, Ohio/Lubard           81         Trevon Wesco         TE/FB <td></td> <td>_</td> <td></td> <td></td> <td></td> <td></td> <td></td> <td>•</td>		_						•
70         Tony Matteo         OL         6-4         302         r-Sr.         2vl         Clinton, Ohio/Manchester           73         Josh Sills         OL         6-5         316         Fr.         HS         Byesville, Ohio/Meadowbrook           74         Sylvester Townes         OL         6-6         310         r-Sr.         SQ         Memphis, Tenn./Germantown/Coahoma CC           76         Chase Behrndt         DL         6-4         308         Fr.         HS         Wildwood, Mo./Latayette           77         Marcell Lazard         OL         6-6         306         r-Jr.         1vl         Bloomfield, N.J./Bloomfield           78         Jacob Buccigossi         OL         6-3         294         Fr.         HS         Pittsburgh, Pa./North Hills           79         Matt Jones         OL         6-3         316         Fr.F.         HS         Hubbard, Ohio/Hubbard           80         Jonn Young         K/P         6-0         202         Fr.         HS         Hubbard, Ohio/Lubbard           81         Trevon Wesco         TE/FB         6-4         261         r-So.         JC         Martinsburg, W.Va./Musselman/Lackawanna College           81         Teyron Wesco								
73         Josh Sills         OL         6-5         316         Fr.         HS         Byesville, Ohio/Meadowbrook           74         Sylvester Townes         OL         6-6         310         r-Sr.         SQ         Memphis, Tenn./Germantown/Coahoma CC           76         Chase Behrndt         DL         6-4         308         Fr.         HS         Wildwood, Mo./Lafayette           77         Marcell Lazard         OL         6-6         306         r-Jr.         Ivl         Bloomfield, N.J./Bloomfield           78         Jacob Buccigossi         OL         6-3         294         Fr.         HS         Pittsburgh, Pa./North Hills           79         Matt Jones         OL         6-3         394         Fr.         HS         Pittsburgh, Pa./North Hills           79         Matt Jones         OL         6-3         394         Fr.         HS         Pittsburgh, Pa./North Hills           79         Matt Jones         OL         6-3         394         Fr.         HS         Hubbard, Ohio/Hubbard           80         Jonn Young         K/P         6-0         202         Fr.         HS         Hubbard, Ohio/Hubbard           81         Trevon Wesco         TE/FB         <								
74         Sylvester Townes         OL         6-6         310         r-Sr.         SQ         Memphis, Tenn./Germantown/Coahoma CC           76         Chase Behrndt         DL         6-4         308         Fr.         HS         Wildwood, Mo./Lafayette           77         Marcell Lazard         OL         6-6         306         r-Fr.         HS         Wildwood, Mo./Lafayette           78         Jacob Buccigossi         OL         6-3         294         Fr.         HS         Pittsburgh, Pa./North Hills           79         Matt Jones         OL         6-3         316         r-Fr.         RS         Hubbard, Ohio/Hubbard           80         Jonn Young         K/P         6-0         202         Fr.         HS         Advance, N.C./Davie           81         Trevon Wesco         TE/FB         6-4         261         r-So.         JC         Martinsburg, W.Va./Musselman/Lackawanna College           82         Devonte Mathis         WR         6-1         221         r-So.         JC         Martinsburg, W.Va./Musselman/Lackawanna College           83         Seth Aungst         WR         6-2         200         Fr.         HS         Hollidaysburg, Pa./Hollidaysburgz           84		-						
76         Chase Behrndt         DL         6-4         308         Fr.         HS         Wildwood, Mo./Lafayette           77         Marcell Lazard         OL         6-6         306         r-Jr.         1 vl         Bloomfield, N.J./Bloomfield           78         Jacob Buccigossi         OL         6-3         294         Fr.         HS         Pittsburgh, Pa./North Hills           79         Matt Jones         OL         6-3         316         r-Fr.         RS         Hubbard, Ohio/Hubbard           80         Jonn Young         K/P         6-0         202         Fr.         HS         Advance, N.C./Davie           81         Trevon Wesco         TE/FB         6-4         261         r-So.         JC         Martinsburg, W.Va./Musselman/Lackawanna College           82         Devonte Mathis         WR         6-1         221         r-Sr.         2V         Miami, Fla./Miramar           83         Seth Aungst         WR         6-5         245         Fr.         HS         Hollidaysburg, Pa./Hollidaysburgz           84         Matt Bezjak         TE/FB         6-5         245         Fr.         HS         Loveland, Ohio/Loveland           85         Ricky Rogers         WR </td <td></td> <td></td> <td></td> <td></td> <td></td> <td></td> <td></td> <td>•</td>								•
77         Marcell Lazard         OL         6-6         306         r-Jr.         1vl         Bloomfield, N.J./Bloomfield           78         Jacob Buccigossi         OL         6-3         294         Fr.         HS         Pittsburgh, Pa./North Hills           79         Matt Jones         OL         6-3         316         r-Fr.         HS         Pittsburgh, Pa./North Hills           80         Jonn Young         K/P         6-0         202         Fr.         HS         Advance, N.C./Davie           81         Trevon Wesco         TE/FB         6-4         261         r-So.         JC         Martinsburg, W.Va./Musselman/Lackawanna College           82         Devonte Mathis         WR         6-1         221         r-Sr.         2vl         Miami, Fla./Miramar           83         Seth Aungst         WR         6-1         220         Fr.         HS         Hollidaysburg, Pa./Hollidaysburgz           84         Matt Bezjak         TE/FB         6-5         245         Fr.         HS         Loveland, Ohio/Loveland           85         Ricky Rogers         WR         6-1         203         r-So.         SQ         Monroeville, Pa./Hollidaysburg.           86         Josh Lambert		-						•
78         Jacob Buccigossi         OL         6-3         294         Fr.         HS         Pittsburgh, Pa./North Hills           79         Matt Jones         OL         6-3         316         r-Fr.         RS         Hubbard, Ohio/Hubbard           80         Jonn Young         K/P         6-0         202         Fr.         HS         Advance, N.C./Davie           81         Trevon Wesco         TE/FB         6-4         261         r-So.         JC         Martinsburg, W.Va./Musselman/Lackawanna College           80         Devonte Matthis         WR         6-1         221         r-Sr.         2V         Miami, Fla./Miramar           83         Seth Aungst         WR         6-2         200         Fr.         HS         Hollidaysburg, Pa./Hollidaysburgz           84         Matt Bezjak         TE/FB         6-5         245         Fr.         HS         Loveland, Ohio/Loveland           85         Ricky Rogers         WR         6-1         203         r-So.         SQ         Monroeville, Pa./Gateway           86         Josh Lambert         K         5-11         203         r-Sr.         3V         Garland, Texas/Garland           86         Nick Davisson         WR								•
79         Matt Jones         OL         6-3         316         r-Fr.         RS         Hubbard, Ohio/Hubbard           80         Jonn Young         K/P         6-0         202         Fr.         HS         Advance, N.C./Davie           81         Trevon Wesco         TE/FB         6-4         261         r-So.         JC         Martinsburg, W.Va./Musselman/Lackawanna College           82         Devonte Mathis         WR         6-1         221         r-Sr.         2vl         Miami, Fla./Miramar           83         Seth Aungst         WR         6-2         200         Fr.         HS         Hollidaysburg, Pa./Hollidaysburgz           84         Matt Bezjak         TE/FB         6-5         245         Fr.         HS         Loveland, Ohio/Loveland           85         Ricky Rogers         WR         6-1         203         r-So.         SQ         Monroeville, Pa./Gateway           86         Josh Lambert         K         5-11         203         r-Sr.         3vl         Garland, Texas/Garland           86         Nick Davisson         WR         5-9         148         Fr.         HS         Fairmont, W.Va./Fairmont Senior           87         Stone Wolfley         TE/FB </td <td></td> <td></td> <td></td> <td></td> <td></td> <td></td> <td></td> <td></td>								
80         Jonn Young         K/P         6-0         202         Fr.         HS         Advance, N.C./Davie           81         Trevon Wesco         TE/FB         6-4         261         r-So.         JC         Martinsburg, W.Va./Musselman/Lackawanna College           82         Devonte Mathis         WR         6-1         221         r-Sr.         2VI         Miami, Fla./Miramar           83         Seth Aungst         WR         6-2         200         Fr.         HS         Hollidaysburg, Pa./Hollidaysburgz           84         Matt Bezjak         TE/FB         6-5         245         Fr.         HS         Loveland, Ohio/Loveland           85         Ricky Rogers         WR         6-1         203         r-So.         SQ         Monroeville, Pa./Gateway           86         Josh Lambert         K         5-11         203         r-Sr.         3vl         Garland, Texas/Garland           86         Nick Davisson         WR         5-9         148         Fr.         HS         Fairmont, W.Va./Eairmont Senior           87         Stone Wolfley         TE/FB         6-4         252         r-Fr.         RS         Morgantown, W.Va./Morgantown           88         Adam Shuler II		•						
81         Trevon Wesco         TE/FB         6-4         261         r-So.         JC         Martinsburg, W.Va./Musselman/Lackawanna College           82         Devonte Mathis         WR         6-1         221         r-Sr.         2vl         Miami, Fla./Miramar           83         Seth Aungst         WR         6-2         200         Fr.         HS         Hollidaysburg, Pa./Hollidaysburgz           84         Matt Bezjak         TE/FB         6-5         245         Fr.         HS         Loveland, Ohio/Loveland           85         Ricky Rogers         WR         6-1         203         r-So.         SQ         Monroeville, Pa./Gateway           86         Josh Lambert         K         5-11         203         r-So.         SQ         Monroeville, Pa./Gateway           86         Josh Lambert         K         5-11         203         r-So.         SQ         Monroeville, Pa./Gateway           86         Josh Lambert         K         5-11         203         r-So.         SQ         Monroeville, Pa./Gateway           86         Josh Lambert         K         5-91         148         Fr.         HS         Forein         HS         Loveland, Ohio/Loveland         Device Availation of Marcian								
82         Devonte Mathis         WR         6-1         221         r-Sr.         2vl         Miami, Fla./Miramar           83         Seth Aungst         WR         6-2         200         Fr.         HS         Hollidaysburg, Pa./Hollidaysburgz           84         Matt Bezjak         TE/FB         6-5         245         Fr.         HS         Loveland, Ohio/Loveland           85         Ricky Rogers         WR         6-1         203         r-So.         SQ         Monroeville, Pa./Gateway           86         Josh Lambert         K         5-11         203         r-Sr.         3vl         Garland, Texas/Garland           86         Nick Davisson         WR         5-9         148         Fr.         HS         Fairmont, W.Va./Fairmont Senior           87         Stone Wolfley         TE/FB         6-4         252         r-Fr.         RS         Morgantown, W.Va./Morgantown           88         Adam Shuler II         DL         6-4         267         r-Fr.         RS         Longwood, Fla./Lyman           89         Rob Dowdy         OL         6-5         296         r-Fr.         RS         Westerville, Ohio/Westerville South           90         Matt Vucelik         TE/FB </td <td></td> <td>•</td> <td></td> <td></td> <td></td> <td></td> <td></td> <td></td>		•						
83Seth AungstWR6-2200Fr.HSHollidaysburg, Pa./Hollidaysburgz84Matt BezjakTE/FB6-5245Fr.HSLoveland, Ohio/Loveland85Ricky RogersWR6-1203r-So.SQMonroeville, Pa./Gateway86Josh LambertK5-11203r-Sr.3vlGarland, Texas/Garland86Nick DavissonWR5-9148Fr.HSFairmont, W.Va./Fairmont Senior87Stone WolfleyTE/FB6-4252r-Fr.RSMorgantown, W.Va./Morgantown88Adam Shuler IIDL6-4267r-Fr.RSLongwood, Fla./Lyman89Rob DowdyOL6-5296r-Fr.RSWesterville, Ohio/Westerville South90Matt VucelikTE/FB5-11221r-Fr.RSMcMechen, W.Va./Bishop Donahue91Nate GreenTE/FB6-4257Fr.HSWellsburg, W.Va./Brooke92Jon LewisDL6-3270r-Jr.SQMorgantown, W.Va./University93John GrohDL6-2240r-Fr.RSLebanon, Pa./Lebanon Catholic95Christian BrownDL6-2305r-Sr.3vlFort Myers, Fla./Bridgeton96Jaleel FieldsDL6-1295r-So.SQAliquippa, Pa./Aliquippa97Noble NwachukwuDL6-2275r-Sr.3vlWylie, Texas/Wyl								0.
84         Matt Bezjak         TE/FB         6-5         245         Fr.         HS         Loveland, Ohio/Loveland           85         Ricky Rogers         WR         6-1         203         r-So.         SQ         Monroeville, Pa./Gateway           86         Josh Lambert         K         5-11         203         r-Sr.         3vl         Garland, Texas/Garland           86         Nick Davisson         WR         5-9         148         Fr.         HS         Fairmont, W.Va./Fairmont Senior           87         Stone Wolfley         TE/FB         6-4         252         r-Fr.         RS         Morgantown, W.Va./Morgantown           88         Adam Shuler II         DL         6-4         267         r-Fr.         RS         Longwood, Fla./Lyman           89         Rob Dowdy         OL         6-5         296         r-Fr.         RS         Westerville, Ohio/Westerville South           90         Matt Vucelik         TE/FB         5-11         221         r-Fr.         RS         McMechen, W.Va./Bishop Donahue           91         Nate Green         TE/FB         6-4         257         Fr.         HS         Wellsburg, W.Va./Brooke           92         Jon Lewis         DL <td></td> <td></td> <td></td> <td></td> <td></td> <td></td> <td></td> <td>•</td>								•
Ricky Rogers WR 6-1 203 r-So. SQ Monroeville, Pa./Gateway  86 Josh Lambert K 5-11 203 r-Sr. 3vl Garland, Texas/Garland  86 Nick Davisson WR 5-9 148 Fr. HS Fairmont, W.Va./Fairmont Senior  87 Stone Wolfley TE/FB 6-4 252 r-Fr. RS Morgantown, W.Va./Morgantown  88 Adam Shuler II DL 6-4 267 r-Fr. RS Longwood, Fla./Lyman  89 Rob Dowdy OL 6-5 296 r-Fr. RS Westerville, Ohio/Westerville South  90 Matt Vucelik TE/FB 5-11 221 r-Fr. RS McMechen, W.Va./Bishop Donahue  91 Nate Green TE/FB 6-4 257 Fr. HS Wellsburg, W.Va./Brooke  92 Jon Lewis DL 6-3 270 r-Jr. SQ Morgantown, W.Va./University  93 John Groh DL 6-2 240 r-Fr. RS Lebanon, Pa./Lebanon Catholic  95 Christian Brown DL 6-2 305 r-Sr. 3vl Fort Myers, Fla./Bridgeton  96 Jaleel Fields DL 6-1 295 r-So. SQ Aliquippa, Pa./Aliquippa  97 Noble Nwachukwu DL 6-2 284 Fr. HS Dayton, Ohio/Dunbar		•						
86         Josh Lambert         K         5-11         203         r-Sr.         3vl         Garland, Texas/Garland           86         Nick Davisson         WR         5-9         148         Fr.         HS         Fairmont, W.Va./Fairmont Senior           87         Stone Wolfley         TE/FB         6-4         252         r-Fr.         RS         Morgantown, W.Va./Morgantown           88         Adam Shuler II         DL         6-4         267         r-Fr.         RS         Longwood, Fla./Lyman           89         Rob Dowdy         OL         6-5         296         r-Fr.         RS         Westerville, Ohio/Westerville South           90         Matt Vucelik         TE/FB         5-11         221         r-Fr.         RS         McMechen, W.Va./Bishop Donahue           91         Nate Green         TE/FB         6-4         257         Fr.         HS         Wellsburg, W.Va./Brooke           92         Jon Lewis         DL         6-3         270         r-Jr.         SQ         Morgantown, W.Va./University           93         John Groh         DL         6-2         240         r-Fr.         RS         Lebanon, Pa./Lebanon Catholic           95         Christian Brown		-						,
Nick Davisson  WR 5-9 148 Fr. HS Fairmont, W.Va./Fairmont Senior  TE/FB 6-4 252 r-Fr. RS Morgantown, W.Va./Morgantown  Adam Shuler II  DL 6-4 267 r-Fr. RS Longwood, Fla./Lyman  Property of the property of t								·
87 Stone Wolfley  Rob Dowdy  OL  6-4  267 r-Fr.  RS  Longwood, Fla./Lyman  Nate Green  DL  6-4  252 r-Fr.  RS  Westerville, Ohio/Westerville South  Fe/FB  Fr.  HS  Wellsburg, W.Va./Brooke  DL  6-3  270 r-Jr.  RS  Westerville, Ohio/Westerville South  McMechen, W.Va./Bishop Donahue  Parallel South  McMechen, W.Va./Bishop Donahue  Fe/FB  Fr.  HS  Wellsburg, W.Va./Brooke  Morgantown, W.Va./Brooke  Parallel South  McMechen, W.Va./Bishop Donahue  Fe/FB  Fr.  HS  Wellsburg, W.Va./Brooke  Fr.  Fr.  RS  Lebanon, Pa./Lebanon Catholic  Fort Myers, Fla./Bridgeton  For								•
88 Adam Shuler II  BL 6-4 267 r-Fr. RS Longwood, Fla./Lyman  OL 6-5 296 r-Fr. RS Westerville, Ohio/Westerville South  Matt Vucelik TE/FB 5-11 221 r-Fr. RS McMechen, W.Va./Bishop Donahue  Nate Green TE/FB 6-4 257 Fr. HS Wellsburg, W.Va./Brooke  Jon Lewis DL 6-3 270 r-Jr. SQ Morgantown, W.Va./University  John Groh DL 6-2 240 r-Fr. RS Lebanon, Pa./Lebanon Catholic  Christian Brown DL 6-2 305 r-Sr. 3vl Fort Myers, Fla./Bridgeton  Aliquippa, Pa./Aliquippa  Noble Nwachukwu DL 6-2 275 r-Sr. 3vl Wylie, Texas/Wylie  Jeffery Pooler DL 6-2 284 Fr. HS Dayton, Ohio/Dunbar								•
89Rob DowdyOL6-5296r-Fr.RSWesterville, Ohio/Westerville South90Matt VucelikTE/FB5-11221r-Fr.RSMcMechen, W.Va./Bishop Donahue91Nate GreenTE/FB6-4257Fr.HSWellsburg, W.Va./Brooke92Jon LewisDL6-3270r-Jr.SQMorgantown, W.Va./University93John GrohDL6-2240r-Fr.RSLebanon, Pa./Lebanon Catholic95Christian BrownDL6-2305r-Sr.3vlFort Myers, Fla./Bridgeton96Jaleel FieldsDL6-1295r-So.SQAliquippa, Pa./Aliquippa97Noble NwachukwuDL6-2275r-Sr.3vlWylie, Texas/Wylie98Jeffery PoolerDL6-2284Fr.HSDayton, Ohio/Dunbar								5 , 5
90 Matt Vucelik TE/FB 5-11 221 r-Fr. RS McMechen, W.Va./Bishop Donahue 91 Nate Green TE/FB 6-4 257 Fr. HS Wellsburg, W.Va./Brooke 92 Jon Lewis DL 6-3 270 r-Jr. SQ Morgantown, W.Va./University 93 John Groh DL 6-2 240 r-Fr. RS Lebanon, Pa./Lebanon Catholic 95 Christian Brown DL 6-2 305 r-Sr. 3vl Fort Myers, Fla./Bridgeton 96 Jaleel Fields DL 6-1 295 r-So. SQ Aliquippa, Pa./Aliquippa 97 Noble Nwachukwu DL 6-2 275 r-Sr. 3vl Wylie, Texas/Wylie 98 Jeffery Pooler DL 6-2 284 Fr. HS Dayton, Ohio/Dunbar								
91 Nate Green TE/FB 6-4 257 Fr. HS Wellsburg, W.Va./Brooke 92 Jon Lewis DL 6-3 270 r-Jr. SQ Morgantown, W.Va./University 93 John Groh DL 6-2 240 r-Fr. RS Lebanon, Pa./Lebanon Catholic 95 Christian Brown DL 6-2 305 r-Sr. 3vl Fort Myers, Fla./Bridgeton 96 Jaleel Fields DL 6-1 295 r-So. SQ Aliquippa, Pa./Aliquippa 97 Noble Nwachukwu DL 6-2 275 r-Sr. 3vl Wylie, Texas/Wylie 98 Jeffery Pooler DL 6-2 284 Fr. HS Dayton, Ohio/Dunbar		•						
92 Jon Lewis DL 6-3 270 r-Jr. SQ Morgantown, W.Va./University 93 John Groh DL 6-2 240 r-Fr. RS Lebanon, Pa./Lebanon Catholic 95 Christian Brown DL 6-2 305 r-Sr. 3vl Fort Myers, Fla./Bridgeton 96 Jaleel Fields DL 6-1 295 r-So. SQ Aliquippa, Pa./Aliquippa 97 Noble Nwachukwu DL 6-2 275 r-Sr. 3vl Wylie, Texas/Wylie 98 Jeffery Pooler DL 6-2 284 Fr. HS Dayton, Ohio/Dunbar								
93 John Groh DL 6-2 240 r-Fr. RS Lebanon, Pa./Lebanon Catholic 95 Christian Brown DL 6-2 305 r-Sr. 3vl Fort Myers, Fla./Bridgeton 96 Jaleel Fields DL 6-1 295 r-So. SQ Aliquippa, Pa./Aliquippa 97 Noble Nwachukwu DL 6-2 275 r-Sr. 3vl Wylie, Texas/Wylie 98 Jeffery Pooler DL 6-2 284 Fr. HS Dayton, Ohio/Dunbar								
95 Christian Brown 96 Jaleel Fields 97 Noble Nwachukwu 98 Jeffery Pooler 99 Christian Brown 90 DL 90 6-2 90 7-So. 90 Aliquippa, Pa./Aliquippa 91 Wylie, Texas/Wylie 92 DL 93 Dayton, Ohio/Dunbar								
96 Jaleel Fields DL 6-1 295 r-So. SQ Aliquippa, Pa./Aliquippa 97 Noble Nwachukwu DL 6-2 275 r-Sr. 3vl Wylie, Texas/Wylie 98 Jeffery Pooler DL 6-2 284 Fr. HS Dayton, Ohio/Dunbar								
97 Noble Nwachukwu DL 6-2 275 r-Sr. 3vl Wylie, Texas/Wylie 98 Jeffery Pooler DL 6-2 284 Fr. HS Dayton, Ohio/Dunbar								
98 Jeffery Pooler DL 6-2 284 Fr. HS Dayton, Ohio/Dunbar								
99 Xavier regues DL 6-2 280 r-Jr. HS Oxford, Miss./ Oxford/Itawamba CC								
	99	Aavier Pegues	DL	6-2	280	r-Jr.	HS	Oxiora, Miss./ Oxtora/Itawamba CC









## WEST VIRGINIA'S 20-YARD PLAYS IN 2016

## OFFENSE

OI I LIIOL	
57/TD	Gibson pass from Howard (YSU)
54/TD	
53/TD	White pass from Howard (YSU
45	Gibson pass from Howard (YSU)
29	
	Shorts pass from Howard (Missouri)
25	White pass from Howard (Missouri)
24	Shorts pass from Howard (Missouri)
23/TD	Shell rush (Missouri
22	Shell pass from Howard (Missouri)
	Shorts pass from Howard (YSU)
22	McKoy rush (YSU)
	Shell rush (YSU)
	McKoy pass from Howard (YSU)
20	Howard rush (Missouri)
20	Shell rush (Missouri)
20	Mathis pass from Howard (Missouri)
20	Objects as a section of Manager (MOLI)

## **DEFENSE**

## **SPECIAL TEAMS**

34	Gibson kickoff return (Missouri)
33/FG	Molina field goal (Missouri)
32/FG	Molina field goal (YSU)
30	Gibson kickoff return (Missouri)
26/FG	Molina 26 field goal(Missouri)
21/FG	Molina field goal (Missouri)
	Jennings kickoff return (YSU)



#### WEST VIRGINIA OPPONENT'S 20-YARD PLAYS IN 2016

#### OFFENSE

74/TD	Bailey pass from Davis (YSU)
	Moore pass from Lock (Missouri)
26	Black pass from Lock (Missouri)
25	Black pass from Lock (Missouri)
22	Collins pass from Lock (Missouri)
22	Scott pass from Davis (YSU)
21	Zanders rush (Missouri)
21	Scott pass from Davis (YSU)

#### **DEFENSE**

#### **SPECIAL TEAMS**

39	Towsend kickoff return (YSU)
	Townsend kickoff return (YSU)
24	McCann field goal (Missouri)
	Bailey kickoff return (YSU)
	Ross kickoff return (Missouri)
21	Crockett kickoff return (Missouri)









#### **WEST VIRGINIA'S 2016 SCORING DRIVES**

Opponent	Plavs	Yds	Time	Result
Missouri	11	60	4:59	Molina 19 FG
Missouri	9	88	2:50	Shell 23 rush
Missouri	10	67	3:25	Molina 26 FG
Missouri	8	70	2:19	J. Crawford 1 rush
Missouri	12	67	4:41	Molina 21 FG
Missouri	9	60	3:21	Molina 33 FG
YSU	8	80	2:43	White 53 pass from Howard
YSU	6	86	2:09	Gibson 54 pass from Howard
YSU	9	86	3:05	Shorts 11 pass from Howard
YSU	14	65	4:42	Molina 32 FG
YSU	1	57	0:09	Gibson 57 pass from Howard
YSU	7	75	3:07	McKov 21 pass from Howard



### WEST VIRGINIA OPPONENT'S 2016 SCORING DRIVES

Opponent	Plavs	Yds	Time	Result
Missouri	9	68	2:30	McCann 24 FG
Missouri	10	80	2:01	Black 8 pass from Lock
YSU	9	72	4:21	Ruiz 1 rush
YSU	3	80	1:17	Bailey 74 pass from Davis
YSU	9	57	3:18	Hosick 15 rush







#### TOP GAME PERFORMANCES ...

WEST VIRGINIA 100-YARD RUSHERS

DateOpponentPlayerAtt. YardsAvg. TDLong9/3MissouriJustin Crawford211014.8129

100-YARD RECEIVERS

DateOpponentPlayerRec.YardsAvg.TDLong9/3MissouriDaikiel Shorts813116.40299/10YSUShelton Gibson617128.5257

300-YARD PASSERS

DateOpponentPlayerComp.Att.YardsTDLong9/10YSUSkyler Howard2033389557

10+ TACKLES

DateOpponentPlayerSoloAssistTotalTFLSades9/10YSUDouglas92110.5/00

OPPONENT 100-YARD RUSHERS

Date Opponent Player Att. Yards Avg. TD Long

100-YARD RECEIVERS

 Date
 Opponent
 Player
 Rec.
 Yards
 Avg.
 TD
 Long

 9/3
 Missouri
 J'Mon Moore
 8
 104
 13.0
 0
 42

 9/3
 Missouri
 Chris Black
 6
 102
 17.0
 1
 26

300-YARD PASSERS

Date Opponent Player Comp. Att. Yards TD Long

10+ TACKLES

Player Date Opponent Solo Assist Total TFL Sacks Michael Scherer 10 9/3 Missouri 0 10 1/1 0 9/10 YSU Jameel Smith 10 2 12 0 0

#### SPECIAL TEAMS TACKLES

Player	Total	UA/A	ко	Р	МО	YSU	BYU	KS	TT	TCU	osu	KU	TX	ОК	ISU	BU
Marvin Gross	2	1/1	2	0	0	1/1	0	0	0	0	0	0	0	0	0	0
Nana Kyeremeh	2	2/0	1	1	1/0	1/0	0	0	0	0	0	0	0	0	0	0
Khairi Sharif	2	2/0	2	0	1/0	1/0	0	0	0	0	0	0	0	0	0	0
Toyous Avery	1	1/0	0	1	1/0	0	0	0	0	0	0	0	0	0	0	0
Shane Commodore	1	0/1	1	0	0	0/1	0	0	0	0	0	0	0	0	0	0
Shelton Gibson	1	1/0	1	0	0	1/0	0	0	0	0	0	0	0	0	0	0
David Long	1	1/0	1	0	1/0	0	0	0	0	0	0	0	0	0	0	0
Flijah Wellman	1	1/0	Ω	1	Ω	1/0	Ο	Ω	Ω	Ω	Ω	Ω	Ω	Ω	Ω	Ω





#### GAME 1: WEST VIRGINIA 26, MISSOURI 11

MORGANTOWN, W.Va. (Sept. 3, 2016) - West Virginia opened the 2016 season with a solid 26-11 victory the SEC's Missouri, in front of 60,125 fans at Milan Puskar Stadium.

A beautiful Labor Day Saturday, with an 81 degree temperature, provided the setting for the start of the 125th year of West Virginia football. Festivities for the day included the retirement of Bruce Bosley's No. 77, recognition of WVU's five Olympic medalists from the 2016 Rio games, including Gold medalist Ginny Thrasher and the wearing of a special helmet logo celebrating the 125th year.

The Mountaineers wasted little time in setting the tone for the game and sending the home folks away happy. Racking up 10 first-quarter points and the game's first 13 points, West Virginia grabbed the lead and never reliniquished it.

At the 5:41 mark of the first quarter, redshirt junior Mike Molina kicked the first field goal of his career, a 19-yarder that started the scoring for the season, giving WVU a 3-0 lead.

Before the end of the quarter, senior tailback Rushel Shell III finished off a nine-play 88-yard drive with a 23-yard run, giving WVU its first touchdown of 2016 and a 10-0 advantage.

In the second quarter, Molina added his second field goal, this time from 26 yards, to give West Virginia a 13-0 cushion. Missouri did strike before the half ended as Tucker McCann's 24-yard field goal finished off a nine-play, 68-yard drive and provided the Tigers their first points of the season.

Leading 13-3 at the half, West Virginia started the third quarter strong and essentially put the game away by outscoring the Tigers 10-0 in the quarter.

The opening possession of the third quarter saw the Mountaineers turn in an eight-play, 70-yard scoring drive, which was finished off by tailback Justin Crawford's first career touchdown from one-yard away.

Later in the quarter, Molina was good on his third field goal, as his 21-yarder ended a 67-yard drive and upped West Virginia's advantage to 23-3 heading into the fourth.

Missouri outscored the Mountaineers in the fourth quarter by scoring eight points in the game's final two minutes, but it was far too little and too late.

Molina struck for the fourth time at the 7:26 mark with his longest field goal, 33 yards, to up the WVU margin to 26-3. The Tigers scored their first touchdown of 2016 with 1:49 left, as quarterback Drew Lock found receiver Chris Black for an eight-yard scoring toss. Lock then connected with receiver J'Mon Moore for the two-point conversion to end the scoring at 26-11 in favor of the Mountaineers

WVU's Skyler Howard finished with 253 yards passing, while Crawford made the most of his debut with 101 yards rushing and one score, averaging 4.8 yards per carry. Shell added 90

yards rushing and one touchdown, giving the Mountaineers a strong one-two combination in the running game

Receiver Daikiel Shorts turned in the first 100-yard receiving game of his career, and was Howard's favorite target with eight receptions for 131 yards with a long catch of 29 yards.

The Mountaineer defense received eight tackles each from Antonio Crawford and Justin Arndt to pace the unit.

Lock totalled 280 yards passing for Missouri and the Tigers had two 100-yard receivers. Moore caught eight passes for 104 yards, while Black added 102 yards on six receptions. Leading the Tiger defense was Michael Scherer with 10 stops.

Final numbers showed West Virginia with 241 yards rushing and 253 passing to total 494 yards of offense. Missouri turned in 180 yards on the ground to go along with 282 passing for 462 yards of offense.

Seven Mountaineers earned their first career start in the game and a whopping 21 players saw action for the first time in a West Virginia Uniform.

The win broke a five-game losing streak for the Mountaineers against SEC teams and now puts them at 6-5 in their last 11 games versus the conference. West Virginia is now 25-25-1 all-time against the SEC.

The victory also evened WVU's all-time series record against Missouri at 3-3, and marked the 13th straight year that the Mountaineers have won their home opener at Milan Puskar Stadium. Head coach Dana Holgorsen has won six of those 13 straight and now stands at 6-0 all-time in home openers.

### **SCORING AND STATISTICAL SUMMARY**

	1	2	3	4	Total
Missouri	0	3	0	8	11
West Virginia	10	3	10	3	26

1st WVU - Mike Molina 19 FG

WVU - Rushel Shell 23 rush (Molina kick)

2nd WVU - Molina 26 FG

MO - Tucker McCann 24 FG

3rd WVU - Justin Crawford 1 rush (Molina kick)

WVU - Molina 21 FG

4th WVU - Molina 33 FG

MO - Chris Black 8 pass from Drew Lock (J'Mon Moore pass from Lock)

	MO	WVU
First Downs	26	24
Rushes/Yards	47/180	48/241
Passing Yardage	282	253
Passes	24/53/0	23/37/2
Punts	8/314/38.4	5/227/45.4
Fumbles/Lost	1/1	1/1
Return Yardage	65	71
Penalties/Yards	6/51	4/45
Time of Possession	25:47	34:13

WVU RUSHING: J. Crawford 21-101, Shell III 16-90; WVU PASSING: Howard 23-35-1-253; WVU RECEIVING: Shorts Jr. 8-131; WVU TACKLES (TFL/QS): A. Crawford 10 (1/0); Arndt 8, (2/1); White 7 (1/0); WVU INTERCEPTIONS: None

MO RUSHING: Ross 18-67; Zanders 7-47; MO PASSING: Lock 23-51-0-280; MO RECEIVING: Moore 8-104, Black 6-102; MO TACKLES (TFL/QS): Scherer 10 (1/0), Newsom 8, Sherrils 7 (1/0); MO INTERCEPTIONS: Sherrils, Penton

#HailWV

Attendance - 60,125







Date	Opponent		Score	Overall Record	Conference Record	Time	Attend
Sep 3, 2016	MISSOURI	W	26-11	1- 0- 0	0- 0- 0	3:27	60125
Sep 10, 2016	YOUNGSTOWN STATE	W	38-21	2- 0- 0	0- 0- 0	3:38	56261

<sup>\*</sup> indicates conference game

			FIRST I	DOWNS		RUSHING	PASSING		TOTAL OFFENSE	Return	Turn-
Opponent	Score	Total	Rush	Pass	Pen	Number-Yards	Comp-Att-Int	Yards	Plays-Yards	Yards	Overs
		/	/	/	/	/		/	/	/	/
MISSOURI	26-11	24/26	9/13	13/11	2/2	48-241 / 47-180	23-37- 2 / 24-53- 0	253/282	85-494 / 100-462	71/57	3/1
YOUNGSTOWN STATE	38-21	30/21	11/10	16/10	3/1	46-235 / 41-185	20-33- 1 / 15-32- 1	389/220	79-624 / 73-405	68/130	1/1
Totals	64-32	54/47	20/23	29/21	5/3	94-476 / 88-365	43-70- 3 / 39-85- 1	642/502	164-1118/ 173-867	139/187	4/2

Note: Game totals are displayed in the format TEAM/OPPONENT for each category

#### The Automated ScoreBook West Virginia Overall Team Statistics (as of Sep 10, 2016) All games

Team Statistics	WVU	OPP
SCORING	64	32
Points Per Game	32.0	16.0
Points Off Turnovers	3	0
FIRST DOWNS	54	47
Rushing	20	23
Passing	29	21
Penalty	5	3
RUSHING YARDAGE	476	365
Yards gained rushing	497	386
Yards lost rushing	21	21
Rushing Attempts	94	88
Average Per Rush	5.1	4.1
Average Per Game	238.0	182.5
TDs Rushing	230.0	2
PASSING YARDAGE	642	502
Comp-Att-Int	43-70-3	39-85-1
·	9.2	5.9
Average Per Catch	14.9	12.9
Average Per Catch		
Average Per Game	321.0	251.0
TDs Passing	5	2
TOTAL OFFENSE	1118	867
Total Plays	164	173
Average Per Play	6.8	5.0
Average Per Game	559.0	433.5
KICK RETURNS: #-Yards	4-102	7-166
PUNT RETURNS: #-Yards	6-24	3-23
INT RETURNS: #-Yards	1-13	32
KICK RETURN AVERAGE	25.5	23.7
PUNT RETURN AVERAGE	4.0	7.7
INT RETURN AVERAGE	13.0	-0.7
FUMBLES-LOST	1-1	2-1
PENALTIES-Yards	10-94	11-115
Average Per Game	47.0	57.5
PUNTS-Yards	9-424	16-670
Average Per Punt	47.1	41.9
Net punt average	37.9	36.6
KICKOFFS-Yards	14-876	6-379
Average Per Kick	62.6	63.2
Net kick average	38.2	37.8
TIME OF POSSESSION/Game	31:12	28:48
3RD-DOWN Conversions	16/31	15/38
3rd-Down Pct	52%	39%
4TH-DOWN Conversions	0/0	2/4
4th-Down Pct	0%	50%
SACKS BY-Yards	1-9	0-0
MISC YARDS	0	0
TOUCHDOWNS SCORED	7	4
FIELD GOALS-ATTEMPTS	5-6	1-3
ON-SIDE KICKS	0-0	1-1
RED-ZONE SCORES	(7-8) 88%	(4-7) 57%
RED-ZONE TOUCHDOWNS	(2-8) 25%	(3-7) 43%
PAT-ATTEMPTS	(7-7) 100%	(3-3) 100%
ATTENDANCE		
	116386	0
Games/Avg Per Game Neutral Site Games	2/58193	0/0 0/0

Score by Quarters	1st	2nd	3rd	4th	ОТ	Total
West Virginia	17	10	27	10	0	64
Opponents	0	17	0	15	0	32

#### The Automated ScoreBook West Virginia Overall Individual Statistics (as of Sep 10, 2016) All games

Rushing	gp	att	gain	loss	net	avg	td	lg	avg	/g
Shell III, Rushel	2	32	179	5	174	5.4	1	23	87	.0
Crawford, Justin	2	33	150	9	141	4.3	1	29	70	1.5
Howard, Skyler	2	15	85	0	85	5.7	0	20	42	5
McKoy, Kennedy	2	3	34	0	34	11.3	0	22	17	.0
Wellman, Elijah	2	6	28	0	28	4.7	0	11	14	.0
Crest, William	2	4	17	7	10	2.5	0	9	5	.0
Durante, Jovon	2	1	4	0	4	4.0		4	2	.0
Total	2	94	497	21	476	5.1	2	29	238	3.0
Opponents	2	88	386	21	365	4.1	2	21	182	5
Passing	gp			p-att-in		ct	yds	td	lg	avg/g
Howard, Skyler	2	160.92		3-68-2	63		642	5	57	321.0
Chugunov, Chris		-100.00	) (	)-2-1		.0	0	0	0	0.0
Total	2	153.47		3-70-3	61		642	5	57	321.0
Opponents	2	100.90	30	9-85-1	45	.9	502	2	74	251.0
Receiving	gp	no.	yds	avg	td	lg				
Shorts Jr., Daikiel	2	14	224	16.0	1	29				
Gibson,Shelton	2	12	210	17.5	2	57	105.			
White, Ka'Raun	2	7	120	17.1	1	53				
Crawford, Justin	2	5	9	1.8	0	10				
Shell III, Rushel	2	2	27	13.5	0	22				
McKoy, Kennedy	2	1	21	21.0	1	21	10.			
Mathis, Devonte	2	1	20	20.0	0	20				
Jennings, Gary	2	1	11	11.0	0	11	5.	_		
Total	2	43	642	14.9	5	57				
Opponents	2	39	502	12.9	2	74	251.	0		

Punt Returns	no.	yds	avg	td	lg
Jennings, Gary	6	24	4.0	0	18
Total	6	24	4.0	0	18
Opponents	3	23	7.7	0	19
Interceptions	no.	yds	avg	td	lg
Benton, Al-Rasheed	1	13	13.0	0	13
Total	1	13	13.0	0	13
Opponents	3	-2	-0.7	0	2
Kick Returns	no.	yds	avg	td	lg
Gibson, Shelton	3	81	27.0	0	34
Jennings, Gary	1	21	21.0	0	21
Total	4	102	25.5	0	34
Opponents	7	166	23.7	0	39
Fumble Returns	no.	yds	avg	td	lg
Total	0	0	0.0	0	0
Opponents	0	0	0.0	0	0

#### The Automated ScoreBook West Virginia Overall Individual Statistics (as of Sep 10, 2016) All games

				PAT				
Scoring	td	fg	kick	rush	rcv pass	dxp	saf	pts
Molina, Mike	-	5-6	7-7	-		-	-	22
Gibson,Shelton	2	-	-	-		-	-	12
Crawford, Justin	1	-	-	-		-	-	6
McKoy, Kennedy	1	-	-	-		-	-	6
Shell III, Rushel	1	-	-	-		-	-	6
White, Ka'Raun	1	-	-	-		-	-	6
Shorts Jr., Daikiel	1	-	-	-		-	-	6
Total	7	5-6	7-7	-		-	-	64
Opponents	4	1-3	3-3	-	1 1-1	-	-	32

g	plays	rush	pass	total	avg/g
2	83	85	642	727	363.5
2	32	174	0	174	87.0
2	33	141	0	141	70.5
2	3	34	0	34	17.0
2	6	28	0	28	14.0
2	4	10	0	10	5.0
2	1	4	0	4	2.0
2	164	476	642	1118	559.0
2	173	365	502	867	433.5
	2 2 2 2 2 2 2	2 83 2 32 2 33 2 3 2 6 2 4 2 1 2 164	2 83 85 2 32 174 2 33 141 2 3 34 2 6 28 2 4 10 2 1 4 2 164 476	2 83 85 642 2 32 174 0 2 33 141 0 2 3 34 0 2 6 28 0 2 4 10 0 2 1 4 0 2 164 476 642	2 83 85 642 727 2 32 174 0 174 2 33 141 0 141 2 3 34 0 34 2 6 28 0 28 2 4 10 0 10 2 1 4 0 4 2 164 476 642 1118

Field Goals	fg	pct. 01-19	20-29	30-39	40-49	50-99	lg	blk
Molina, Mike	5-6	83.3 1-1	2-2	2-3	0-0	0-0	33	0
FG Sequence	West V	irginia		Oppo	nents			
Missouri	(19),(2	6),(21),(33)		(24),2	4,42			
Youngstown State	30,(32)	)		-				
•	` '							

Punting	no.	yas	avg	ıg	เม	IC	120	50+	DIK
Kinney, Billy	9	424	47.1	55	3	1	2	3	0
Total	9	424	47.1	55	3	1	2	3	0
Opponents	16	670	41.9	59	3	0	6	4	0
Kickoffs	no.	yds	avg	tb	ob	retn	n	et	ydln
Kickoffs Molina, Mike	no. 14		avg 62.6	tb 7	<b>ob</b>	retn	n	et	<u>ydln</u>
	14	876		7	0				<u>ydln</u> 26
Molina, Mike	14 14	876 876	62.6	7 7	0	23.7	38	.2	_

Numbers in (parentheses) indicate field goal was made.

#### The Automated ScoreBook West Virginia Overall Individual Statistics (as of Sep 10, 2016) All games

All Purpose	g	rush	rcv	pr	kr	ir	total	avg/g
Gibson, Shelton	2	0	210	0	81	0	291	145.5
Shorts Jr., Daiki	2	0	224	0	0	0	224	112.0
Shell III, Rushel	2	174	27	0	0	0	201	100.5
Crawford, Justin	2	141	9	0	0	0	150	75.0
White, Ka'Raun	2	0	120	0	0	0	120	60.0
Howard, Skyler	2	85	0	0	0	0	85	42.5
Jennings, Gary	2	0	11	24	21	0	56	28.0
McKoy, Kenned	2	34	21	0	0	0	55	27.5
Wellman, Elijah	2	28	0	0	0	0	28	14.0
Mathis, Devonte	2	0	20	0	0	0	20	10.0
Benton, Al-Rash	2	0	0	0	0	13	13	6.5
Crest, William	2	10	0	0	0	0	10	5.0
Durante, Jovon	2	4	0	0	0	0	4	2.0
Total	2	476	642	24	102	13	1257	628.5
Opponents	2	365	502	23	166	-2	1054	527.0

#### The Automated ScoreBook West Virginia Overall Defensive Statistics (as of Sep 10, 2016) All games

			Tackles				Sacks	Pass o	lefense		Fumbles		blkd	
##	Defensive Leaders	gp	ua	a	tot	tfl/yds	no-yds	int-yds	brup	qbh	rcv-yds	ff	kick	saf
13	Douglas, Rasul	2	12	2	14	0.5-0			3					
30	Arndt, Justin	2	9	4	13	2.5-12	1.0-9							
3D	Benton, Al-Rasheed	2	10	2	12			1-13		1				
1D	Crawford, Antonio	2	11		11	1.0-3			3					
22	Harper, Jarrod	2	9	1	10				1					
2D	Tyler, Jeremy	2	9	1	10				2					
8D	White, Kyzir	2	8	1	9	1.0-2								
49	Howard, Darrien	2	4	3	7									
88	Shuler, Adam	2	5	1	6							1		
1B	Avery, Toyous	2	5		5				1					
95	Brown, Christian	2	3	2	5	1.0-1					1-0			
97	Nwachukwu, Noble	2	5		5									
1E	Long, David	2	4		4									
27	Walters, Sean	2	4		4	1.0-3								
2E	Shariff, Khairi	2	3		3									
24	Fleming, Maurice	2	3		3				1					
14	Kyeremeh, Nana	2	2		2				1					
18	Gross Jr., Marvin	2	1	1	2									
5D	Preston, Xavier	1	2		2									
92	Lewis, Jon	2	1	1	2									
5	Durante, Jovon	2	2		2									
31	Sandwisch, Zach	1	1		1									
38	Commodore, Shane	2		1	1									
44	Christian II, Hodari	2	1		1									
46	Donahue, Reese	2	1		1									
28	Wellman, Elijah	2	1		1									
1	Gibson, Shelton	2	1		1									
	Total	2	117	20	137	7-21	1-9	1-13	12	1	1-0	1		
	Opponents	2	130	14	144	7-16	0-0	32	5	3	1-0			

# The Automated ScoreBook West Virginia Individual Season/Career Statistics (as of Sep 10, 2016) All games

	SEASON	CAREER	
Rushing	gp att gain loss net avg td lg avg/g	gp att gain loss net avg td lg	avala
Shell III, Rushel	gp att gain loss net avg td lg avg/g 2 32 179 5 174 5.4 1 23 87.0	gp att gain loss net avg td lg 27 369 1750 80 1670 4.5 16 54	avg/g 61.9
Crawford, Justin			70.5
			38.3
Howard, Skyler			
McKoy, Kennedy	2 3 34 0 34 11.3 0 22 17.0	2 3 34 0 34 11.3 0 22	17.0
Wellman, Elijah	2 6 28 0 28 4.7 0 11 14.0	27 22 110 5 105 4.8 1 17	3.9
Crest, William	2 4 17 7 10 2.5 0 9 5.0	14 29 175 31 144 5.0 2 28	10.3
Durante, Jovon	2 1 4 0 4 4.0 0 4 2.0	14 1 4 0 4 4.0 0 4	0.3
Total	2 94 497 21 476 5.1 2 29 238.0		
Opponents	2 88 386 21 365 4.1 2 21 182.5		
Passing	gp effic comp-att-int pct yds td lg avg/g	gp effic comp-att-int pct yds td lg	
Howard, Skyler	2 160.92 43-68-2 63.2 642 5 57 321.0	19 138.46 320-581-16 55.1 4616 39 70	
Chugunov, Chris	1 -100.00	1 -100.00 0-2-1 0.0 0 0	0.0
Total	2 153.47 43-70-3 61.4 642 5 57 321.0		
Opponents	2 100.90 39-85-1 45.9 502 2 74 251.0		
Receiving	gp no. yds avg td lg avg/g	gp no. yds avg td lg avg/g	
Shorts Jr., Daikiel	2 14 224 16.0 1 29 112.0	40 128 1593 12.4 10 38 39.8	
Gibson, Shelton	2 12 210 17.5 2 57 105.0	27 53 1157 21.8 11 70 42.9	
White, Ka'Raun	2 7 120 17.1 1 53 60.0	11 22 395 18.0 1 53 35.9	
Crawford, Justin	2 5 9 1.8 0 10 4.5	2 5 9 1.8 0 10 4.5	
Shell III, Rushel	2 2 27 13.5 0 22 13.5	27 39 268 6.9 0 22 9.9	
McKoy, Kennedy	2 1 21 21.0 1 21 10.5	2 1 21 21.0 1 21 10.5	
Mathis, Devonte	2 1 20 20.0 0 20 10.0	28 14 149 10.6 0 20 5.3	
Jennings, Gary	2 1 11 11.0 0 11 5.5	15 8 127 15.9 1 64 8.5	
Total	2 43 642 14.9 5 57 321.0		
Opponents	2 39 502 12.9 2 74 251.0		
Total Offense	g plays rush pass total avg/g	g plays rush pass total avg/g	
Howard, Skyler	2 83 85 642 727 363.5	19 775 727 4616 5343 281.2	
Shell III, Rushel	2 32 174 0 174 87.0	27 369 1670 0 1670 61.9	
Crawford, Justin	2 33 141 0 141 70.5	2 33 141 0 141 70.5	
McKoy, Kennedy	2 3 34 0 34 17.0	2 3 34 0 34 17.0	
Wellman, Elijah	2 6 28 0 28 14.0	27 22 105 0 105 3.9	
Crest, William	2 4 10 0 10 5.0	14 58 144 131 275 19.6	
Durante, Jovon	2 1 4 0 4 2.0	14 1 4 0 4 0.3	
Total	2 164 476 642 1118 559.0	14 1 4 0 4 0.5	
	2 173 365 502 867 433.5		
Opponents			
Scoring	PAT td fg kick rush rcv pass dxp saf pts	PAT td fg kick rush rcv pass dxp saf pts	
Molina, Mike	- 5-6 7-7 22	- 5-6 9-9 24	
Gibson, Shelton	2 -   12	12 72	
Shorts Jr., Daikiel	1 6	10 60	
McKoy, Kennedy	1 -   6	1 6	
Crawford, Justin	1 -   6	1 6	
White, Ka'Raun	1 6	1 6	
Shell III, Rushel	1 6	16 96	
Total	7 5-6 7-7 64	10 70	
Opponents	4 1-3 3-3 - 1 1-1 - 32		
	7 13   33   111   32		
Punt Returns	no. yds avg td lg	no. yds avg td lg	
Jennings, Gary	6 24 4.0 0 18	19 93 4.9 0 21	
Total	6 24 4.0 0 18		
Opponents	3 23 7.7 0 19		
Kick Returns	no. yds avg td lg	no. yds avg td lg	
Gibson, Shelton	3 81 27.0 0 34	27 692 25.6 1 100	
Jennings, Gary	1 21 21.0 0 21	6 138 23.0 0 35	
Total	4 102 25.5 0 34		
Opponents	7 166 23.7 0 39		

# The Automated ScoreBook West Virginia Individual Season/Career Statistics (as of Sep 10, 2016) All games

			SEA	SON							CARE	ER				
Interceptions		no.	yds	avg		g			no.	yds	avg	td lg	J			
Benton, Al-Rashee	d	1	13		0 1				1	13	13.0	0 13	3			
Total		1	13	13.0	0 1	3										
Opponents		3	-2	-0.7	0	2										
Fumble Returns		no.	yds	avg		g			no.	yds	avg	td lg	1			
Total		0	0	0.0	-	0										
Opponents		0	0	0.0	0	0										
All Purpose	g	rush	rcv	pr	kr	ir	total	avg/g	g	rush	rcv	pr	kr	ir	total	avg/g
Gibson, Shelton	2	0	210	0	81	0	291	145.5	27	0	1157	0	692	0	1849	68.5
Shorts Jr., Daikie	2	0	224	0	0	0		112.0	40	0	1593	0	0	0	1593	39.8
Shell III, Rushel	2	174	27	0	0	0		100.5	27	1670	268	3	61	0	2002	74.1
Crawford, Justin	2	141	9	0	0	0	150	75.0	2	141	9	0	0	0	150	75.0
White, Ka'Raun	2	0	120	0	0	0	120	60.0	11	0	395	0	0	0	395	35.9
Howard, Skyler	2	85	0	0	0	0	85	42.5	19	727	0	0	0	0	727	38.3
Jennings, Gary	2	0	11	24	21	0	56	28.0	15	0	127	93	138	0	358	23.9
McKoy, Kennedy	2	34	21	0	0	0	55	27.5	2	34	21	0	0	0	55	27.5
Wellman, Elijah	2	28	0	0	0	0	28	14.0	27	105	27	0	0	0	132	4.9
Mathis, Devonte	2	0	20	0	0	0	20	10.0	28	0	149	0	0	0	149	5.3
Benton, Al-Rash	2	0	0	0	0	13	13	6.5	28	0	0	0	0	13	13	0.5
Crest, William	2	10	0	0	0	0	10	5.0	14	144	29	0	0	0	173	12.4
Durante, Jovon	2	476	642	24	102	13	1257	2.0	14	4	378	14	316	0	712	50.9
Total	2	365	502	23	166	-2		527.0								
Opponents	2	300	502	23	100	-2	1054	527.0								
Field Goals		a	tt goo			d			att	good	long	blkd				
Molina, Mike						0			6	5	33	0				
Total						0										
Opponents			3	1 2	24	0										
Punting				no.			blk		no.	yds		lg blk				
Kinney, Billy				9	424 4				9	424	47.1	55 0				
Total				9	424 4											
Opponents				16	670 4	1.9 59	0									
Kickoffs			yds a		ob				no.	yds		tb ob				
Molina, Mike			876 62						22	1386	63.0	10 0				
Total			876 62													
Opponents		6	379 63	3.2 2	2 0											

## The Automated ScoreBook West Virginia Individual Season/Career Statistics (as of Sep 10, 2016) All games

		SEA	ASON	l									(	CARE	ER							
## De	efensive Leaders	gp	ua	а	total	tfl	sack	int p	bu	fr	ff I	blk	gp	ua	a	total	tfl	sack	int p	bu	fr	ff blk
13 D	ouglas, Rasul	2	12	2	14	0.5			3				13	18	4	22	0.5		1	4		1 .
	rndt, Justin	2	9	4	13	2.5	1.0						37	26	14	40	2.5	1.0			1	1 .
	enton, Al-Rasheed	2	10	2	12	0.0		1					28	27	12	39	4.0		1			
	rawford, Antonio	2	11		11	1.0			3				2	11		11	1.0			3		
2D Ty	yler, Jeremy	2	9	1	10	0.0			2				35	47	9	56	3.0		1	5	1	2 .
	arper, Jarrod	2	9	1	10	0.0			1				40	53	16	69	4.0	1.0		5	1	1 1
	/hite, Kyzir	2	8	1	9	1.0							2	8	1	9	1.0					
	oward, Darrien	2	4	3	7	0.0							27	23	10	33	3.5	1.0		1		
	huler, Adam	2	5	1	6	0.0					1		2	5	1	6	0.0					1 .
	very, Toyous	2	5		5	0.0			1				2	5		5	0.0	•		1		
	wachukwu, Noble	2	5		5	0.0							37	67	24	91	22.0	11.5		5		2 .
	rown, Christian	2	3	2	5	1.0				1			42	49	24	73	7.5	2.0		1	1	1 .
	ong, David	2	4		4	0.0							2	4		4	0.0					
	lalters, Sean	2	4		4	1.0							32	23	3	26	2.0	1.0				
	hariff, Khairi	2	3		3	0.0							15	8	1	9	0.0					
	leming, Maurice	2	3		3	0.0			1				2	3		3	0.0	•		1		
	ross Jr., Marvin	2	1	1	2	0.0							26	20	11	31	1.5					
	urante, Jovon	2	2		2	0.0							14	2		2	0.0					
	ewis, Jon	2	1	1	2	0.0							16	4	6	10	0.0					
	reston, Xavier	1	2		2	0.0							23	13	9	22	3.0					
	yeremeh, Nana	2	2		2	0.0			1				32	29	10	39	0.5		1	4	1	1 .
	hristian II, Hodari	2	1		1	0.0							11	4		4	0.0					1 .
	/ellman, Elijah	2	1		1	0.0							27	1		1	0.0					
	onahue, Reese	2	1		1	0.0							2	1		1	0.0					
	ibson,Shelton	2	1		1	0.0							27	12	3	15	0.0					1 .
	ommodore, Shane	2		1	1	0.0							8	1	3	4	0.0					
	andwisch, Zach	1	1		1_	0.0							1	1		1	0.0					
	otal .	2	117	20	137	7	1	1	12	1	1											
O	pponents	2	130	14	144	/	0	3	5	1												

#### The Automated ScoreBook West Virginia Team Game-by-Game (as of Sep 10, 2016) All games

#### TEAM STATISTICS

			Rushin	g	1	Receivir	ng	Pa	ssing		Ki	ck Ret	urns		Pui	nt Reti	urns		tot
Date	Opponent	no.	yds	td lo	no.	yds	td I	cmp-att-int	yds	td Ig	no.	yds	td	Ig	no.	yds	td	Ig	off
Sep 3	MISSOURI	48	241	2 29	23	253	0 2	23-37-2	253	0 29	2	64	0	34	4	7	0	8	494
Sep 10	YOUNGSTOWN STATE	46	235	0 22	20	389	5 5	7 20-33-1	389	5 57	2	38	0	21	2	17	0	18	624
West Virg	jinia	94	476	2 29	43	642	5 5	7 43-70-3	642	5 57	4	102	0	34	6	24	0	18	1118
_		88	365	2 21	39	502	2 7	39-85-1	502	2 74	. 7	166	0	39	3	23	0	19	867

Games: 2 • Avg/rush: 5.1 • Avg/catch: 14.9 • Pass effic: 153.47 • KR avg: 25.5 • PR avg: 4.0 • All purpose avg/game: 628.5 • Total offense avg/gm: 559.0

	Tackles			Sacks	Fur	nble	Pass	Defens	е	blkd	PAT A	Attempt	S		off		
Date Opponent	ua	a	total	tfl-yds	no-yds	ff	fr-yds	int-yds	qbh	brup	kick	kick	rush	rcv	saf	t/o	pts
Sep 3 MISSOURI	65	10	75	3.0-13	1.0-9	1	1-0	0-0	0	6	0	2-2	0	0	0	3	26
Sep 10 YOUNGSTOWN STATE	52	10	62	4.0-8	0.0-0	0	0-0	1-13	1	6	0	5-5	0	0	0	0	38
West Virginia	117	20	137	7.0-21	1.0-9	1	1-0	1-13	1	12	0	7-7	0	0	0	3	64
Ü	130	14	144	7.0-16	0.0-0	0	1-0	32	3	5	0	3-3	0	1	0	0	32

				Pur	iting					Field	Goals			Ki	ckoffs		
Date Opponent	no.	yds	avg	long	blkd	tb	fc	50+	i20	md-att	long b	olkd	no.	yds	avg	tb	ob
Sep 3 MISSOURI	5	227	45.4	53	0	2	1	1	1	4-4	33	0	7	435	62.1	4	0
Sep 10 YOUNGSTOWN STATE	4	197	49.2	55	0	1	0	2	1	1-2	32	0	7	441	63.0	3	0
West Virginia	9	424	47.1	55	0	3	1	3	2	5-6	33	0	14	876	62.6	7	0
_	16	670	41.9	59	0	3	0	4	6	1-3	24	0	6	379	63.2	2	0

#### The Automated ScoreBook West Virginia Opponent Game-by-Game (as of Sep 10, 2016) All games

#### OPPONENT STATISTICS

			Rushin	g		Re	eceivin	ıg		Pass	sing			Kid	k Reti	urns	- 1	Pu	nt Reti	urns	- 1	tot
Date	Opponent	no.	yds	td 1	g	no.	yds	td	lg	cmp-att-int	yds	td	lg	no.	yds	td	Ig	no.	yds	td	Ig	off
Sep 3	MISSOURI	47	180	0 2	1	24	282	1	42	24-53-0	282	1	42	3	59	0	23	1	2	0	2	462
Sep 10	YOUNGSTOWN STATE	41	185	2 1	6	15	220	1	74	15-32-1	220	1	74	4	107	0	39	2	21	0	19	405
Opponent	ls	88	365	2 2	1	39	502	2	74	39-85-1	502	2	74	7	166	0	39	3	23	0	19	867
		94	476	2 2	9	43	642	5	57	43-70-3	642	5	57	4	102	0	34	6	24	0	18	1118

Games: 2 • Avg/rush: 4.1 • Avg/catch: 12.9 • Pass effic: 100.90 • KR avg: 23.7 • PR avg: 7.7 • All purpose avg/game: 527.0 • Total offense avg/gm: 433.5

		Ta	ckles		Sacks	Fur	nble	Pass	Defens	e	blkd	PAT A	Attempt	S		off	
Date Opponent	ua	a	total	tfl-yds	no-yds	ff	fr-yds	int-yds	qbh	brup	kick	kick	rush	rcv	saf	t/o	pts
Sep 3 MISSOURI	69	6	75	6.0-15	0.0-0	0	1-0	24	0	1	0	0-0	0	1	0	0	11
Sep 10 YOUNGSTOWN STATE	61	8	69	1.0-1	0.0-0	0	0-0	1-2	3	4	0	3-3	0	0	0	0	21
Opponents	130	14	144	7.0-16	0.0-0	0	1-0	32	3	5	0	3-3	0	1	0	0	32
	117	20	137	7.0-21	1.0-9	1	1-0	1-13	1	12	0	7-7	0	0	0	3	64

				Pur	iting					Field	Goals			Ki	ckoffs		
Date Opponent	no.	yds	avg	long	blkd	tb	fc	50+	i20	md-att	long b	lkd	no.	yds	avg	tb	ob
Sep 3 MISSOURI	8	314	39.2	50	0	0	0	1	3	1-3	24	0	2	122	61.0	0	0
Sep 10 YOUNGSTOWN STATE	8	356	44.5	59	0	3	0	3	3	0-0	0	0	4	257	64.2	2	0
Opponents	16	670	41.9	59	0	3	0	4	6	1-3	24	0	6	379	63.2	2	0
	9	424	47.1	55	0	3	1	3	2	5-6	33	0	14	876	62.6	7	0

#### The Automated ScoreBook West Virginia Red-Zone Results (as of Sep 10, 2016) All games

#### West Virginia Inside Opponent Red-Zone

				Times	Times	Total		Rush	Pass	FGs		Failed	to sco	re inside	RZ	
Date	Opponent		Score	In RZ	Scored	Pts	TDs	TDs	TDs	Made	FGA	Down	Int	Fumb	Half	Game
Sep 3, 2016	MISSOURI	W	26-11	5	5	19	1	1	0	4	0	0	0	0	0	0
Sep 10, 2016	YOUNGSTOWN STATE	W	38-21	3	2	10	1	0	1	1	1	0	0	0	0	0
	Totals			8	7	29	2	1	1	5	1	0	0	0	0	0
	7 of 8 (87.5%)									•						

#### Opponents Inside West Virginia Red-Zone

				Times	Times	Total		Rush	Pass	FGs		Failed	to sco	re inside	RZ	
Date	Opponent		Score	In RZ	Scored	Pts	TDs	TDs	TDs	Made	FGA	Down	Int	Fumb	Half	Game
Sep 3, 2016	MISSOURI	W	26-11	5	2	11	1	0	1	1	2	1	0	0	0	0
Sep 10, 2016	YOUNGSTOWN STATE	W	38-21	2	2	14	2	2	0	0	0	0	0	0	0	0
	Totals			7	4	25	3	2	1	1	2	1	0	0	0	0
	4 of 7 (57.1%)		·							•						

#### The Automated ScoreBook West Virginia By-Quarter Statistics (as of Sep 10, 2016) All games

#### 3rd-Down Conversions

Date	Opponent		Score	Overa	all	1st C	Ωtr	2nd C	Ωtr	3rd C	)tr	4th C	tr	Overtir	ne
Sep 3, 2016	MISSOURI	W	26-11	6-16	37.5	2-4	50.0	1-5	20.0	3-5	60.0	0-2	0.0		
Sep 10, 2016	YOUNGSTOWN STATE	W	38-21	10-15	66.7	2-3	66.7	3-5	60.0	5-6	83.3	0-1	0.0		
	West Virginia			16-31	51.6	4-7	57.1	4-10	40.0	8-11	72.7	0-3	0.0	0-0	0.0
	Opponents			15-38	39.5	3-9	33.3	4-9	44.4	3-9	33.3	5-11	45.5	0-0	0.0

#### 4th-Down Conversions

Date	Opponent		Score	Overa	all	1st Q	tr	2nd C	Ωtr	3rd Q	tr	4th C	Σtr	Overtir	ne
Sep 3, 2016	MISSOURI	W	26-11	0-0	0.0	0-0	0.0	0-0	0.0	0-0	0.0	0-0	0.0		
Sep 10, 2016	YOUNGSTOWN STATE	W	38-21	0-0	0.0	0-0	0.0	0-0	0.0	0-0	0.0	0-0	0.0		
	West Virginia			0-0	0.0	0-0	0.0	0-0	0.0	0-0	0.0	0-0	0.0	0-0	0.0
	Opponents			2-4	50.0	0-0	0.0	0-0	0.0	0-0	0.0	2-4	50.0	0-0	0.0

#### Time of Possession

Date	Opponent		Score	Overall	1st Qtr	2nd Qtr	3rd Qtr	4th Qtr	Overtime
Sep 3, 2016	MISSOURI	W	26-11	34:13	10:17	7:46	10:19	5:51	
Sep 10, 2016	YOUNGSTOWN STATE	W	38-21	28:11	5:28	7:54	7:56	6:53	
	West Virginia		Total	62:24	15:45	15:40	18:15	12:44	0:00
			Avg.	31:12	7:52	7:50	9:07	6:22	0:00
	Opponents		Total	57:36	14:15	14:20	11:45	17:16	0:00
			Avg.	28:48	7:07	7:10	5:52	8:38	0:00

##	PLAYER	GP-GS	MU	YSU
23	Adams, Jordan	1/-	XXX	
30	Arndt, Justin	2/2	START	START
1B	Avery, Toyous	2/-	XXX	XXX
19	Battle, Elijah	1/-	XXX	
3D	Benton, A	2/2	START	START
62	Bosch, Kyle	2/2	START	START
95	Brown, C	2/2	START	START
55	Cajuste, Yodny	1/1	START	
44	Christian, H	2/-	XXX	XXX
11	Chugunov, Chris	1/-	XXX	
38	Commodore, S	2/-	XXX	XXX
1D	Crawford, A.	2/2	START	START
25	Crawford, J	2/1	START	XXX
16	Crest, William	2/-	XXX	XXX
40	Daniels, Mike	1/-	XXX	
46	Donahue, Reese	2/-	XXX	XXX
13	Douglas, Rasul	2/1	XXX	START
89	Dowdy, Rob	2/-	XXX	XXX
5	Durante, Jovon	2/1	XXX	START
47	Ferns, Michael	2/-	XXX	XXX
24	Fleming, M	2/1	START	XXX
1	Gibson, Shelton	2/2	START	START
18	Gross, Marvin	2/-	XXX	XXX
22	Harper, Jarrod	2/2	START	START
45	Hensley, Adam	1/-	XXX	
49	Howard, Darrien	2/2	START	START
3	Howard, Skyler	2/2	START	START
12	Jennings, Gary	2/-	XXX	XXX
15	Kinney, Billy	2/-	XXX	XXX
14	Kyeremeh, Nana	2/-	XXX	XXX
77	Lazard, Marcell	2/2	START	START
92	Lewis, Jon	2/-	XXX	XXX
56	Lingafelter, G	2/-	XXX	XXX
1E	Long, David	2/-	XXX	XXX
82	Mathis, Devonte	2/-	XXX	XXX
70	Matteo, Tony	2/2	START	START
53	McKivitz, C	2/1	XXX	START
4	McKoy, Kennedy	2/-	XXX	XXX
52	Meadows, Nick	2/-	XXX	XXX
48	Molina, Mike	2/-	XXX	XXX
97	Nwachukwu, N	2/2	START	START
65	Orlosky, Tyler	2/2	START	START
57	Pankey, Adam	1/-		XXX
5D	Preston, Xavier	1/-		XXX
85	Rogers, Ricky	1/-		XXX
31	Sandwisch, Zach	1/-	XXX	
2E	Shariff, Khairi	2/-	XXX	XXX

##	PLAYER	GP-GS	MU	YSU
7	Shell, Rushel	2/2	START	START
6	Shorts, Daikiel	2/2	START	START
67	Shriner, Alec	2/-	XXX	XXX
88	Shuler, Adam	2/-	XXX	XXX
9	Smothers, S	1/-		XXX
9D	Stewart, J	1/-		XXX
74	Townes, S	2/-	XXX	XXX
2D	Tyler, Jeremy	2/2	START	START
27	Walters, Sean	2/2	START	START
28	Wellman, Elijah	2/-	XXX	XXX
2	White, Ka'Raun	2/2	START	START
8D	White, Kyzir	2/2	START	START
87	Wolfley, Stone	1/-	XXX	

#### INDIVIDUAL GAME HIGHS

Rushes	21	Crawford, Justin vs Missouri (Sep 3, 2016)
Yards Rushing	101	Crawford, Justin vs Missouri (Sep 3, 2016)
TD Rushes	1	Crawford, Justin vs Missouri (Sep 3, 2016)
	1	Shell III, Rushel vs Missouri (Sep 3, 2016)
Long Rush	29	Crawford, Justin vs Missouri (Sep 3, 2016)
Pass attempts	35	Howard, Skyler vs Missouri (Sep 3, 2016)
Pass completions	23	Howard, Skyler vs Missouri (Sep 3, 2016)
Yards Passing	389	Howard, Skyler vs Youngstown State (Sep 10, 2016)
TD Passes	5	Howard, Skyler vs Youngstown State (Sep 10, 2016)
Long Pass	57	Howard, Skyler vs Youngstown State (Sep 10, 2016)
Receptions	8	Shorts Jr., Daikiel vs Missouri (Sep 3, 2016)
Yards Receiving	171	Gibson, Shelton vs Youngstown State (Sep 10, 2016)
TD Receptions	2	Gibson, Shelton vs Youngstown State (Sep 10, 2016)
Long Reception	57	Gibson, Shelton vs Youngstown State (Sep 10, 2016)
Field Goals	4	Molina, Mike vs Missouri (Sep 3, 2016)
Long Field Goal	33	Molina, Mike vs Missouri (Sep 3, 2016)
Punts	5	Kinney, Billy vs Missouri (Sep 3, 2016)
Punting Avg	49.2	Kinney, Billy vs Youngstown State (Sep 10, 2016)
Long Punt	55	Kinney, Billy vs Youngstown State (Sep 10, 2016)
Punts inside 20	1	Kinney, Billy vs Missouri (Sep 3, 2016)
	1	Kinney, Billy vs Youngstown State (Sep 10, 2016)
Long Punt Return	18	Jennings, Gary vs Youngstown State (Sep 10, 2016)
Long Kickoff Return	34	Gibson, Shelton vs Missouri (Sep 3, 2016)
Tackles	11	Douglas, Rasul vs Youngstown State (Sep 10, 2016)
Sacks	1.0	Arndt, Justin vs Missouri (Sep 3, 2016)
Tackles For Loss	2.0	Arndt, Justin vs Missouri (Sep 3, 2016)
Interceptions	1	Benton, Al-Rasheed vs Youngstown State (Sep 10, 2016)

#### OPPONENT INDIVIDUAL GAME HIGHS

Rushes	18	Ross, Alex, vs Missouri (Sep 3, 2016)
Yards Rushing	67	Ross, Alex, vs Missouri (Sep 3, 2016)
TD Rushes	1	Hosick, Trent, vs Youngstown State (Sep 10, 2016)
	1	Ruiz, Martin, vs Youngstown State (Sep 10, 2016)
Long Rush	21	Zanders, Marvin, vs Missouri (Sep 3, 2016)
Pass attempts	51	Lock, Drew, vs Missouri (Sep 3, 2016)
Pass completions	23	Lock, Drew, vs Missouri (Sep 3, 2016)
Yards Passing	280	Lock, Drew, vs Missouri (Sep 3, 2016)
TD Passes	1	Lock, Drew, vs Missouri (Sep 3, 2016)
	1	Davis, Ricky, vs Youngstown State (Sep 10, 2016)
Long Pass	74	Davis, Ricky, vs Youngstown State (Sep 10, 2016)
Receptions	8	Moore, J'Mon, vs Missouri (Sep 3, 2016)
Yards Receiving	104	Moore, J'Mon, vs Missouri (Sep 3, 2016)
TD Receptions	1	Black, Chris, vs Missouri (Sep 3, 2016)
	1	Bailey, Alvin, vs Youngstown State (Sep 10, 2016)
Long Reception	74	Bailey, Alvin, vs Youngstown State (Sep 10, 2016)
Field Goals	1	McCann, Tucker, vs Missouri (Sep 3, 2016)
Long Field Goal	24	McCann, Tucker, vs Missouri (Sep 3, 2016)
Punts	8	Fatony, Corey, vs Missouri (Sep 3, 2016)
	8	Schuler, Mark, vs Youngstown State (Sep 10, 2016)
Punting Avg	44.5	Schuler, Mark, vs Youngstown State (Sep 10, 2016)
Long Punt	59	Schuler, Mark, vs Youngstown State (Sep 10, 2016)
Punts inside 20	3	Fatony, Corey, vs Missouri (Sep 3, 2016)
	3	Schuler, Mark, vs Youngstown State (Sep 10, 2016)
Long Punt Return	19	Townsend, Darien, vs Youngstown State (Sep 10, 2016)
Long Kickoff Return	39	Townsend, Darien, vs Youngstown State (Sep 10, 2016)
Tackles	12	Smith, Jameel, vs Youngstown State (Sep 10, 2016)
Tackles For Loss	1.0	Lee, Brandon, vs Missouri (Sep 3, 2016)
	1.0	Augusta, Josh, vs Missouri (Sep 3, 2016)
	1.0	Sherrils, A, vs Missouri (Sep 3, 2016)
	1.0	Hall, Terez, vs Missouri (Sep 3, 2016)
	1.0	Scherer, M, vs Missouri (Sep 3, 2016)
	1.0	Burkett, Joey, vs Missouri (Sep 3, 2016)
	1.0	Bishop, Kenny, vs Youngstown State (Sep 10, 2016)
Interceptions	1	Penton, Aarion, vs Missouri (Sep 3, 2016)
	1	Sherrils, A, vs Missouri (Sep 3, 2016)
	1	Thompson, Eric, vs Youngstown State (Sep 10, 2016)

#### TEAM GAME HIGHS

	1	
Rushes	48	vs Missouri (Sep 3, 2016)
Yards Rushing	241	vs Missouri (Sep 3, 2016)
Yards Per Rush	5.1	vs Youngstown State (Sep 10, 2016)
TD Rushes	2	vs Missouri (Sep 3, 2016)
Pass attempts	37	vs Missouri (Sep 3, 2016)
Pass completions	23	vs Missouri (Sep 3, 2016)
Yards Passing	389	vs Youngstown State (Sep 10, 2016)
Yards Per Pass	11.8	vs Youngstown State (Sep 10, 2016)
TD Passes	5	vs Youngstown State (Sep 10, 2016)
Total Plays	85	vs Missouri (Sep 3, 2016)
Total Offense	624	vs Youngstown State (Sep 10, 2016)
Yards Per Play	7.9	vs Youngstown State (Sep 10, 2016)
Points	38	vs Youngstown State (Sep 10, 2016)
Sacks By	1	vs Missouri (Sep 3, 2016)
First Downs	30	vs Youngstown State (Sep 10, 2016)
Penalties	6	vs Youngstown State (Sep 10, 2016)
Penalty Yards	49	vs Youngstown State (Sep 10, 2016)
Turnovers	3	vs Missouri (Sep 3, 2016)
Interceptions By	1	vs Youngstown State (Sep 10, 2016)
Punts	5	vs Missouri (Sep 3, 2016)
Punting Avg	49.2	vs Youngstown State (Sep 10, 2016)
Long Punt	55	vs Youngstown State (Sep 10, 2016)
Punts inside 20	1	vs Missouri (Sep 3, 2016)
	1	vs Youngstown State (Sep 10, 2016)
Long Punt Return	18	vs Youngstown State (Sep 10, 2016)

#### OPPONENT TEAM GAME HIGHS

Rushes	47	vs Missouri (Sep 3, 2016)
Yards Rushing	185	vs Youngstown State (Sep 10, 2016)
Yards Per Rush	4.5	vs Youngstown State (Sep 10, 2016)
TD Rushes	2	vs Youngstown State (Sep 10, 2016)
Pass attempts	53	vs Missouri (Sep 3, 2016)
Pass completions	24	vs Missouri (Sep 3, 2016)
Yards Passing	282	vs Missouri (Sep 3, 2016)
Yards Per Pass	6.9	vs Youngstown State (Sep 10, 2016)
TD Passes	1	vs Missouri (Sep 3, 2016)
	1	vs Youngstown State (Sep 10, 2016)
Total Plays	100	vs Missouri (Sep 3, 2016)
Total Offense	462	vs Missouri (Sep 3, 2016)
Yards Per Play	5.5	vs Youngstown State (Sep 10, 2016)
Points	21	vs Youngstown State (Sep 10, 2016)
First Downs	26	vs Missouri (Sep 3, 2016)
Penalties	6	vs Missouri (Sep 3, 2016)
Penalty Yards	64	vs Youngstown State (Sep 10, 2016)
Turnovers	1	vs Missouri (Sep 3, 2016)
	1	vs Youngstown State (Sep 10, 2016)
Interceptions By	2	vs Missouri (Sep 3, 2016)
Punts	8	vs Missouri (Sep 3, 2016)
	8	vs Youngstown State (Sep 10, 2016)
Punting Avg	44.5	vs Youngstown State (Sep 10, 2016)
Long Punt	59	vs Youngstown State (Sep 10, 2016)
Punts inside 20	3	vs Missouri (Sep 3, 2016)
	3	vs Youngstown State (Sep 10, 2016)
Long Punt Return	19	vs Youngstown State (Sep 10, 2016)