

# West Virginia Mountaineers Senior Recap

### **Contents**

West Virginia's Players In The Professional Ranks81
West Virginia's All-Time NFL Draft Selections78
2016 Season In Review
2015 Season In Review
2014 Season In Review
2013 Season In Review
Mountaineer Senior Reviews3 Highlights, honors, superlatives and final statistics for the 22 Mountaineers who completed their careers in 2016.
either completed their eligibility for West Virginia or entered the NFL draft early following the 2016 season. It contains updated information through the conclusion of the 2016 campaign

This information guide was prepared by the West Virginia University Athletic Communications Office. For additional information contact Director of Football Communications Mike Montoro or Senior Associate Athletic Director for Athletic Communications, Michael Fragale.

Athletic Communications Office: 304-293-2821 Athletics Internet Site: www.WVUsports.com Email Address: mike.montoro@mail.wvu.edu or michael.fragale@mail.wvu.edu



# 2016 Mountaineer Senior Reviews

# 30 Justin Arndt

LB, 5-11, 214, r-Sr. Martinsburg, W.Va.



#### 2016 (r-Sr.)

- ✓Played in 48 career games with 13 starts
- ✓Led the team in tackles (84), tied for first in TFLs (7.5) and tied for second in sacks (3.0)
- √Finished with four tackles against Miami in the Russell Athletic Bowl
- ✓Led the team with nine tackles against Baylor
- √Forced a fumble and was second on the team
  with eight tackles, including a TFL at lowa
  State
- √Had five tackles, all solo, with a TFL against Oklahoma
- ✓Led the team with a career-best 12 tackle and added a sack and his first career PBU at Texas
- √Tied for the team lead with seven tackles at OSU
- √Recorded a team-best and career-high-tying six solo tackles against TCU
- √Had a team-high-tying five tackles, three solo, at TTU
- ✓Led the team with 1.5 TFLs with a sack for a loss of 12 yards and totaled five tackles against Kansas State
- ✓ Recorded five tackles vs. BYU
- √Had five tackles and assisted on a TFL vs. Youngstown State
- ✓Recorded a team-high-tying eight tackles, six solo, with a team-best two TFLs and a sack, in his first career start against Missouri

#### 2015 (r-Jr.)

- ✓Added depth at the Mike linebacker position
- ✓Played in all 13 games
- ✓ Season-high 32 plays against Iowa State
- ✓Played 20+ snaps against Iowa State, Baylor, Oklahoma State, Oklahoma, Maryland and Georgia Southern
- √Shows 10 tackles, including five solo stops
- ✓ Recorded two tackles against Georgia Southern and Iowa State
- √First career fumble recovery against Texas



#### 2014 (r-So.)

- ✓Added depth at the Will linebacker position
- ✓ Also used on special teams
- ✓ Played in all 13 games
- ✓WVU Special Teams Champion (Oklahoma State)
- ✓Saw time on a season-high 23 plays against Towson
- ✓ Played 21 snaps against Texas A&M
- √Shows 12 total tackles in 2014, including nine solo stops
- ✓ Season-high four tackles against Texas A&M, including season-high three solo tackles
- √Finished with two tackles against Oklahoma State and against Kansas State; total matched career high
- √Finished with two solo tackles at Oklahoma State and against Kansas State
- ✓ Assisted on one tackle against Towson and at lowa State
- ✓ First career forced fumble against Kansas
  State

#### 2013 (r-Fr.)

- ✓Played in nine games, primarily on special teams
- ✓Academic All-Big 12 Conference First Team
- ✓WVU Defensive Scout Team Player of the Year
- ✓WVU Defensive Scout Team Champion: William & Mary
- √Finished with five tackles
- √Season-high two solo tackles at TCU and a solo tackle at Kansas

#### 2012 (Fr.)

- ✓ Redshirted
- ✓WVU Defensive Scout Team Champion: Oklahoma State

#### **High School**

- ✓Played for Coach David Walker at Martinsburg High
- √Helped lead Martinsburg to a 28-0 record and two Class 3A state championships as a junior and senior
- √Two-time state championship MVP
- ✓Named all-state first team as a senior
- ✓Led team in tackles for loss (15) as a senior
- ✓Returned interception 97 yards for touchdown against Morgantown
- ✓Led team with 959 yards rushing and scored 22 touchdowns

#### Personal

- ✓Birthday is March 25
- ✓Son of Jeff and Brenda Arndt
- ✓One of two children
- ✓ Graduated in December 2016 with a bachelor's degree in in exercise physiology
- ✓ Garrett Ford Academic Honor Roll
- ✓Big 12 Commissioner's Honor Roll

#### **Justin Arndt's Defensive Statistics**

Year	GP/GS	T/A/TT	TFL	Sacks	Int.	PBU	FF	FR
2016	13/13	56/28/84	7.5/37	3/28	0	1	1	0
2015	13/0	5/5/10	0	0	0	0	0	1
2014	13/0	9/3/12	0	0	0	0	1	0
2013	9/0	3/2/5	0	0	0	0	0	0
Totals	48/13	73/38/111	7.5/37	3/28	0	1	2	1

# 95 Christian Brown

DL, 6-2, 305, r-Sr. Fort Myers, Fla.



- ✓ Played in 53 career games and started 27
- ✓ Ranked No. 30 nationally and No. 4 in the Big 12 in fumbles recovered (2)
- √Registered two tackles, including a sack against Miami in the Russell Athletic Bowl
- √Had a career-high-tying seven tackles vs. Baylor



- √Recovered a fumble and assisted on a TFL while posting two tackles at Iowa State
- √Had a season-high six tackles at Texas with one PBU
- ✓Posted a pair of solo tackles against Kansas
- √Had three tackles against TCU
- √Recorded a sack with four total tackles at Texas Tech
- ✓Notched a TFL and three total tackles against Kansas State
- √Had a tackle and a pass break-up against BYU
- √Had two tackles, including a TFL, vs. Youngstown State
- ✓Recovered his first career fumble and recorded three tackles, one solo, against Missouri

#### 2015 (r-Jr.)

- √Had 33 tackles, including 24 solo stops, two sacks and 4.5 tackles for loss
- ✓Used on 638 plays, including 571 on defense
- √ Had three tackles vs. Arizona State
- √Had a tackle for loss with a season-high four solo tackles at Kansas State



- ✓Posted his second career sack for a loss of seven yards, assisted on a tackle for a loss and totaled a season best five tackles vs. lowa State
- √Recorded his first career sack for a loss of eight yards with two total tackles at Kansas
- √Finished with three tackles, including two solo at Baylor
- ✓ Recorded one tackle for loss vs. Liberty
- √Had four tackles, three solo, vs. Georgia Southern

#### 2014 (r-So.)

- ✓ Played in 12 games and started one
- √Had 21 tackles, including 13 solo stops and a pass breakup
- √Saw action on 385 total plays, including 344 plays on defense
- ✓Played a season-high 50 defensive snaps against Texas A&M
- ✓ Season-high seven tackles against Texas A&M, including season-high five unassisted tackles
- ✓ Registered two tackles against lowa State
- √Earned first career start against Baylor
- √Finished with season-high four tackles against Kansas
- √Had a season-high two solo stops against Kansas

#### 2013 (So.)

- √Received medical redshirt
- ✓Played in four games before sustaining a season-ending foot injury
- √Finished with three tackles with a season-high two tackles at Oklahoma

#### 2012 (Fr.)

- √Saw action in 11 games
- √Finished with 11 tackles, including eight solo tackles, two tackles for loss and a forced fumble

#### **High School**

- ✓Played for coach Dave Ellen at Bridgeton High
- √Finished the season with 35 tackles (14 solo, 21 assisted) and two sacks
- ✓As a junior, finished with 40 tackles and three sacks
- ✓ Completed 2009 with 22 tackles (12 solo, 10 assisted), one sack and one forced fumble

#### Personal

- ✓Birthday is August 31
- ✓Son of Ronnie Brown and Ansanette Holland
- ✓One of five children
- ✓ Graduated in December 2016 with a regents bachelor's of arts degree

#### **Christian Brown's Defensive Statistics**

Year	GP/GS	T/A/TT	TFL	Sacks	Int.	PBU	FF FR	
2016	13/13	19/16/35	4.5/16	2/11	0	3	0 2	
2015	13/13	24/9/33	4.5/20	2/15	0	0	0 0	
2014	12/1	13/8/21	0	0	0	1	0 0	_
2013	4/0	1/2/3	0	0	0	0	0 0	
2012	11/0	8/3/11	2/2	0	0	0	1 0	_
<b>Totals</b>	53/27	65/38/103	11/38	4/26	0	4	1 2	

# 1 Antonio Crawford

CB, 5-10, 185, r-Sr. Tampa, Fla.



#### 2016 (r-Sr.)

- ✓Played in nine career games at WVU with five starts
- √Finished with four tackles, including three solo stops against Miami in the Russell Athletic Bowl
- ✓ Recorded a pair of solo tackles at Oklahoma State
- √Had two tackles, with one for a loss of three yards vs. TCU
- √ Had a solo tackle against Texas Tech
- √Had four tackles and a pass break-up vs.
  BYU
- ✓Recorded three solo tackles, including a TFL, with two pass breakups, vs. Youngstown State
- ✓Led the team with eight tackles, all solo, in his WVU debut against Missouri

#### 2015 (Sr.)

- ✓Sat out to complete transfer eligibility requirements
- ✓WVU Scout Team Defensive Champion: Maryland
- ✓Played three years at Miami before transferring to West Virginia

#### Miami (2012-14) 2014 (Jr.)

✓ Played in all 13 games as a junior in 2014



- √Finished with 19 tackles, including 17 solo stops, five pass breakups, one sack, one forced fumble and one fumble recovery
- ✓ Credited with four tackles (three solo) in Duck Commander Independence Bowl against South Carolina
- √Tied season high with three tackles and added two PBUs in action against North Carolina
- √Recorded three tackles all solo stops and career-first forced fumble against FAMU

#### 2013 (So.)


- ✓Played in all 13 games, making two starts as a sophomore
- √Tallied 32 tackles including 27 solo stops with three PBUs and one interception
- ✓ Registered four solo tackles in season opener vs. Florida Atlantic
- √Tallied five tackles three solo in comeback road win at UNC
- ✓ Sealed Hurricanes win over Wake Forest with late fourth-quarter interception first of career
- √ Recorded five solo tackles against Virginia
- ✓Notched career-high seven tackles all solo in road win at Pitt
- ✓Made two solo tackles vs. Louisville in Russell Athletic Bowl

#### 2012 (Fr.)

- ✓Played in all 12 games as a true freshman, primarily on special teams and as reserve defensive back
- √Tallied seven tackles all solo

#### **High School**

- √Two-time captain for coach Robert Weiner at H.B. Plant High
- √Helped lead Plant to a 40-4 record and three state championships
- ✓Played running back, wide receiver and defensive back
- √Two-time All-State First-Team selection
- ✓As senior, registered 599 rushing yards with five touchdowns, 139 receiving yards and touchdown, 61 tackles, four interceptions, 26 pass deflections and forced fumble helping to lead Plant to No. 13 national ranking



#### Personal

- ✓Birthday is February 2
- ✓Son of Bernard and Shawanda Rogers
- ✓One of 19 children
- ✓ Majoring in sociology and anthropology

#### **Antonio Crawford's Defensive Statistics**

 Year
 GP/GS
 T/A/TT
 TFL
 Sacks
 Int.
 PBU
 FF
 FR

 2016
 9/5
 22/3/25
 2/6
 0
 0
 6
 0
 0

# 13 RASUL DOUGLAS

CB, 6-2, 203, r-Sr. East Orange, N.J.



- ✓ Played in 13 games and started 12
- ✓ Earned All-American Second-Team honors from Associated Press, Football Writers' Association of America, Walter Camp Football Foundation, Pro Football Focus, USA Today, CBSSports.com
- ✓Named All-American Third-Team by SB Nation
- √Big 12 Defensive Player of the Year (ESPN.com)
- ✓WVU Defensive Player of the Year
- ✓Unanimous All-Big 12 First Team honoree (Coaches, AP, ESPN.com)
- ✓WVU Defensive Champion (Texas)
- ✓ Led the nation with eight interceptions (8)
- ✓ Ranked No. 3 in the Big 12 and No. 19 nationally in passes defended per game (1.2)
- √Fourth-leading tackler for WVU with 70 tackles
- √Finished with eight tackles and a pass brea up against Miami in the Russell Athletic Bowl
- ✓ Registered an interception and a forced fumble while leading the team with nine tackles at Iowa State
- √Had an interception and one solo tackle vs. Oklahoma
- √Recorded nine tackles and an interception at Texas
- √Had a career-best two interceptions and added a TFL and four total tackles against Kansas
- √Finished with five solo tackles and a pass breakup at OSU

- ✓ Returned an interception 37 yards and added four tackles against TCU
- ✓ Registered three tackles, including first career sack at TTU
- ✓ Had an interception, assisted on a TFL and recorded five tackles against Kansas State
- √Recorded his second career interception and returned it 54 yards for a touchdown and added six tackles vs. BYU
- ✓Led the team with a career-best 11 tackles, nine solo, and assisted on a TFL and added two pass breakups against Youngstown State

#### 2015 (r-Jr.)

- ✓ Played in 11 games
- ✓Added depth at cornerback and was used on special teams
- √Finished with eight tackles, including six unassisted tackles, a pass breakup, an interception and a forced fumble
- ✓Saw time on a season-high 60 snaps at Baylor
- ✓Played 20-plus snaps against Kansas, Texas Tech, TCU and Baylor
- ✓ Recorded a season-best three tackles at Baylor, including two unassisted tackles, also a career high
- √Tallied first career fumble recovery at Baylor
- ✓ Earned his first pass breakup at TCU
- ✓ Registered first career interception at Kansas

#### **Nassau Community College (2012-14)**

- ✓Played for coach Joseph Osovet at Nassau Community College
- ✓NJCAA All-American First Team
- ✓ PrepStar JUCO All-American
- √Helped team to a 10-0 record, No. 6 national ranking and a victory in the Valley of the Sun Bowl in 2014
- √Registered 43 tackles in 2014 as a sop more, including 33 unassisted and 7.5 tackles for loss
- ✓Also had two interceptions, 15 pass breakups, one forced fumble and one fumble recovery
- ✓Ranked fifth nationally in pass breakups
- ✓ Made five or more tackles in five games
- ✓ Collected 11 stops, including 10 solo and 1.5 tackles for loss against Lackawanna
- ✓2014 All-Northeast Football Conference (NFC) Defensive MVP
- ✓2014 All-NFC First Team Offense
- ✓As a freshman in 2013, he compiled 40 tackles, including 27 unassisted tackles, three interceptions and three pass breakups

#### **High School**

- ✓ Played for Marion Bell at East Orange High
- ✓Played in the New Jersey East-West All-Star Classic
- √Finished with 117 career tackles, including 90 solo stops, four interceptions and four fumble recoveries



#### Personal


- ✓Birthday is August 29
- √Son of Carletter Williams
- ✓One of seven children
- ✓ Majoring in multidisciplinary studies

#### **Rasul Douglas' Defensive Statistics**

Year	GP/GS	T/A/TT	TFL	Sacks	Int.	PBU	FF F	R_
2016	13/12	49/21/80	3.5/14	1/11	8/101	8	1	0
2015	11/0	6/2/8	0	0	1/0	1	1	0
Totals	24/0	55/23/88	3.5/14	1/11	8/101	9	2	0

# 24 Maurice Fleming

CB, 5-11, 203, r-Sr. Chicago, III.



#### 2016 (r-Sr.)

- ✓Played in 12 games and has six starts
- √Finished with two tackles, including a tackle
  for loss against Miami in the Russell Athletic
  Bowl
- ✓ Recovered first career fumble, had two PBUs and added three tackles at Iowa State
- √Had a career-high-tying eight solo tackles and a PBU against Oklahoma
- √Had a career-best nine tackles and two PBUs at Texas
- ✓ Notched four solo tackles against Kansas
- √Had six solo tackles, with one for a loss, at Oklahoma State
- ✓ Recorded three tackles at Texas Tech
- √Had three tackles against Kansas State
- √Forced a fumble, had a game-saving interception and added seven tackles, all career-bests, against BYU
- √Recorded a pair of solo tackles and a pass breakup against Youngstown State
- √Had a tackle in his WVU debut vs. Missouri

#### 2015 (r-Jr.) - Iowa


- ✓Played in 14 games, recording 17 tackles and five pass breakups
- ✓ Recorded three solo tackles and two pass break-ups vs. Illinois State
- √Had one assisted tackle against lowa State
  as defense allowed no points and just 66
  vards total offense in the second half
- ✓ Registered one solo tackle, two assists and two pass breakups against North Texas

- √Recorded two tackles at Illinois, including one solo stop and one assist
- √ Had one assisted tackle against Maryland
- √Finished with one solo tackle and one pas breakup against Indiana
- √Recorded two solo tackles and one assist against Purdue
- √Started at cornerback in 28-20 win at Nebraska for second career start, recording one assisted tackle
- ✓Saw action in 45-16 Rose Bowl loss to Stanford, recording one assisted tackle

#### 2014 (r-So.) - Iowa

- ✓Played in 11 games, recording eight solo tackles, three assists and one pass breakup
- ✓Started at cornerback in 24-20 win at Pitt, for first career start as defense allowed just three points in the second half
- ✓ Finished with one solo stop and one assist at
- √Had one solo tackle and one pass breakup against Northwestern as defense allowed just 180 yards total offense
- √ Had one solo tackle against Wisconsin
- √Recorded career-high five tackles vs.

  Tennessee, including four solo stops and one assist



#### 2013 (r-Fr.) - Iowa

- ✓Played in eight games, recording three solo tackles and one forced fumble
- ✓ Recorded first career action against Western Michigan, recording two solo tackles and a forced fumble
- √Finished with one solo tackle against LSU in the Outback Bowl

#### 2012 (Fr.) - Iowa

✓ Redshirted

#### **High School**


- ✓Played for coach Tyson LeBlanc at Curie Metropolitan High
- ✓Earned four letters as defensive back and guarterback
- ✓Named all-state as a senior
- √First team all-conference and all-city as a junior after earning second team all-conference honors as a sophomore
- √Team won Chicago Public League title in 2010 and advanced to state playoffs four straight years
- √Team captain as a junior and senior
- ✓ Completed 19-of-29 passes for 273 yards and three touchdowns as a senior, while rushing for 103 yards and a touchdown and recording 15 tackles and one interception on defense
- ✓As a junior rushed for 1,003 yards and 17 touchdowns while completing 165-of-265 passes for 2,011 yards and 18 touchdowns
- ✓ Recorded 47 tackles and three interceptions on defense
- ✓As a sophomore completed 102-of-198 passes for 1,409 yards and 14 touchdowns and rushed for 502 yards and 11 scores
- ✓Rushed 49 times for 195 yards and a touchdown as a freshman

#### **Personal**

- ✓Birthday is December 6
- ✓Son of Maurice Flemming Sr. and Rochelle Harper
- ✓One of two children
- ✓ Graduated with a bachelor's degree in sports studies at lowa
- ✓Pursuing a master's degree in corporate communications

#### **Maurice Fleming's Defensive Statistics**

<u>Year</u>	GP/GS	T/A/TT	TFL	Sacks	Int.	PBU	FF	<u>FR</u>
2016	12/6	43/5/48	2/6	0	1/2	9	1	1



## 1 SHELTON GIBSON

WR, 6-0, 198, r-Jr. Cleveland, Ohio



#### 2016 (r-Jr.)

- ✓ Played in 38 career games and started 26
- ✓ Declared for the NFL Draft in January 2017
- ✓Ranked No. 4 nationally and No. 1 in the Big 12 in yards per reception at 22.6 per-catch average
- ✓Ranked No. 43 nationally and No. 4 in the Big 12 in all-purpose yards with a 124.1 per-game average
- ✓Ranked No. 5 in the Big 12 with eight receiving touchdowns
- ✓Ranked No. 6 in the Big 12 in receiving yards, with 951
- ✓Ranked No. 8 in the Big 12 in receiving yards per game (73.2)

- √ Had nine career 100-yard receiving games
- ✓Ranked No. 9 all-time at WVU with 17 career touchdown receptions
- √Had three catches for 161 yards with two touchdowns, including a career-long reception of 71 yards, at Iowa State
- ✓ Had two catches for 65 yards with a seaso long reception of 61 yards vs. Oklahoma
- ✓ Netted 65 yards on four receptions at Texas
- √Had a career-best two TD receptions vs. Kansas; also finished with 102 yards receiving on four catches
- √ Hauled in a 19-yard TD reception at OSU
- √Scored third TD of the season 22-yard catch vs. TCU
- √Tallied third straight 100-yard receiving game with game-high 104 yards on three catches vs. K-State
- √Hauled in a 52-yard reception against the Wildcats, his second-longest catch of the season and his third reception of 50 yards or more in as many games
- ✓Paced the field with 144 yards receiving on four catches in BYU win; second straight 100yard receiving game
- ✓Career day against Youngstown State, catching six passes, including two touchdowns, for a career-high 171 yards receiving, his fifth career 100-yard day; it was the 24th-best receiving day in program history

#### 2015 (r-So.)

- ✓ Started all 13 games at wide receiver
- ✓Ranked No. 2 in NCAA, No. 1 in the Big 12, in yards per catch (23.97)
- ✓Ranked No. 11 in NCAA, No. 3 in the Big 12, in kickoff returns for touchdowns (1)
- ✓Ranked No. 28 in NCAA, No. 6 in Big 12, in receiving touchdowns (9)
- ✓Ranked No. 7 in Big 12 in receiving yard game (68.2)
- ✓Ranked No. 13 in Big 12 in all-purpose yards/game (96.0)
- √Game-high 143 yards on four catches, including a 59-yard touchdown reception against Arizona State in the Cactus Bowl
- √Caught a career-high-tying six passes for a career-best and team-high 148 yards with a 60-yard touchdowngrab against lowa State
- ✓Also had a 53-yard kickoff return for 201 all-purpose yards vs. Iowa State
- √Two catches for 36 yards, a touchdown and a long reception of 32 yards at TCU
- √Had a career-long 70-yard touchdown reception at Baylor; score came on WVU's third play of the game
- √Finished with a game-high 277 all-purpose yards at Baylor; had a 100-yard return for a touchdown at Baylor; ninth Mountaineer to have a 100-yard kickoff return



- √Had six catches for more than 20 yards; 10 catches of 15 yards or more; 12 receptions of 10 yards or more
- ✓ Second most receptions (5) against Oklahoma State with 84 yards and his fifth touchdown of the season
- ✓Doubled his career touchdown numbers with two against Maryland; first Mountaineer to catch two TDs in one game since Mario Alford did so at Iowa State on Nov. 29, 2014
- √Finished with a career-high six catches vs. Maryland
- ✓Second touchdown of season was a 52-yard pass from Skyler Howard for team's first touchdown against Liberty; finished with a game-best 81 yards receiving
- ✓Along with Jovon Durante (121), netted first 100-yard receiving game vs. Ga. Southern
- ✓ Connected with Skyler Howard for a 26-yard touchdown against Georgia Southern for first career score; also caught a career-long 57 yard reception

#### 2014 (r-Fr.)

- ✓Played in 12 games
- √Finished with a season-best 47-yard reception against Texas A&M in the Liberty Bowl
- √Season-high two catches against Towson
- ✓Saw first collegiate action against Alabama and had one catch
- ✓Proved to be productive on kickoff returns as teams tried to kick away from Mario Alford
- √Had two kickoff returns for 30 yards, including a 19-yarder against Texas A&M
- ✓ Best day came against Kansas State with six kickoff returns for 130 yards; long return went for 42 yards
- ✓A strong effort vs. Baylor with four kickoff returns for 81 yards; long return of 28 yards

#### 2013 (Fr.)

✓ Redshirted

#### **High School**

- ✓ Played three seasons for coach Jeff Rotsky at Cleveland Heights High
- ✓ Played in the U.S. Army All-American Bowl
- √Finished with more than 700 receiving yards
  as a senior and scored 11 total touchdowns
- ✓Scored touchdowns as a receiver, rusher, kickoff returner, punt returner and passed for a touchdown



- √Grabbed 27 passes for 518 yards and four touchdowns as a junior
- ✓ Recorded 45 receptions for 532 yards and 21 touchdowns as a sophomore
- ✓No. 6 on the 2012 Cleveland Plain Dealer Top 50 Northeast Ohio football players
- ✓ Named to the 2012 Cleveland Plain Dealer Special Mention team
- ✓ Earned Northeast Lakes All-District Third Team Offense in 2011

#### Personal

- ✓Birthday is March 20
- ✓Son of Shelton Gibson and Shalett Morris
- ✓One of five children
- ✓ Majoring in multidisciplinary studies
- ✓ Garrett Ford Academic Honor Roll
- ✓Big 12 Commissioner's Honor Roll

#### Shelton Gibson's Receiving Statistics

<u>Year</u>	GP/GS	No.	Yards	Avg,	TD	Long
2016	13/13	43	951	22.1	8	71
2015	13/13	37	887	24.0	9	70
2014	12/0	4	60	15.0	0	47
Totals	38/26	84	1.898	22.6	17	71

#### **Shelton Gibson's Kickoff Return Statistics**

Year	GP/GS	No.	Yards	Ava,	TD	Lona	
2016	13/13	29	633	21.8	0	51	
2015	13/13	11	361	32.8	1	100	
2014	12/0	13	250	19.2	0	42	
Totals	38/26	53	1.244	23.5	1	100	

# 22 Jarrod Harper

S, 6-0, 210, r-Sr. Frostburg, Md.



#### 2016 (r-Sr.)

- ✓ Played in 51 career games with 22 starts
- √Third on the team in tackles with 71
- ✓Second on the team in unassisted tackles with 54
- √Finished with five solo tackles, including one for loss vs. Miami in the Russell Athletic Bowl
- √Tied for second on the team with seven tackles vs. Baylor
- √Recorded seven tackles, including one tackle
  for loss at lowa State
- ✓ Recorded six tackles, all solo, at Texas
- ✓Led the team with career-best seven solo tackles vs. Kansas
- √Had five tackles with a tackle for loss at Oklahoma State
- ✓ Notched four tackles, all solo, at Texas Tech
- ✓Led the team with a career-high-tying eight tackles, six solo, vs. Kansas State
- ✓Second on the team with a career-best eight tackles vs. BYU
- √Third on the team with six tackles vs. Youngstown State
- √Recorded four solo tackles and a pass breakup vs. Missouri

#### 2015 (r-Jr.)

- ✓Played in 13 games in 2015 with nine starts
- ✓Became the starter at spur safety after Karl Joseph sustained a season-ending knee injury after the Oklahoma game
- √Finished with 36 tackles, including 29 solo stops, three tackles for loss, four pass breakups and a fumble recovery
- ✓ Recorded three tackles, all solo, vs. Arizona State
- √Had a career-high-tying five solo tackles vs. lowa State
- ✓ Recovered his first career fumble and had two solo tackles at Kansas
- √ Had three tackles vs. Texas
- ✓Posted five tackles, his second-highest total of the season, with one for a loss of three yards vs. Texas Tech

- ✓ Recorded three tackles and two pass breakups at TCU
- √ Had three tackles, one for a loss at Baylor
- ✓ Made his first career start and had a career best six tackles with two pass break-ups vs. Oklahoma State
- √ Had three tackles against Georgia Southern

#### 2014 (r-So.)

- ✓Played in 13 games in 2014 and had 13 tackles, including nine unassisted tackles, a sack and blocked a punt
- ✓Used on 368 plays, including 93 on defense and 275 on special teams
- √Season-high 45 plays against Towson
- √Two tackles at Iowa State
- √Tied his season high with two solo tackles vs.

  Kansas
- ✓Blocked a punt through the end zone for a safety at Maryland
- √First career sack against Towson
- √Two tackles against Alabama and Towson



#### 2013 (r-Fr.)

- ✓Academic All-Big 12 Conference Second Team
- ✓Played in all 12 games
- ✓Added depth at free safety and was used primarily on special teams
- √Finished with 10 tackles, including six solo stops and one forced fumble
- ✓Saw season-high action on 35 plays at Kansas and 17 on special teams
- ✓Season-high five tackles at Kansas, including season-high three solo tackles and a forced fumble
- ✓ Registered two solo tackles at TCU

#### 2012 (Fr.)

✓ Redshirted

#### High School

- ✓Three-year, two-way starter for coach Roy Devore at Mountain Ridge High
- ✓As a senior, he recorded 52 tackles, five tackles for loss, three interceptions, five fumble recoveries and three forced fumbles
- ✓ Maryland small school first team defense
- ✓As a junior, Maryland small school second team defense
- ✓ Cumberland Times-News Co-Defensive Player of the Year
- ✓As a sophomore, Cumberland Times-News first team defense and second team offense
- ✓2010 Mineral Times Daily News-Tribune Player of the Year
- ✓2009 Cumberland Times-News honorable mention offense

#### Personal

- ✓Birthday is March 28
- ✓Son of Boyd and Jane Harper
- ✓One of six children
- ✓ Majoring in criminology
- ✓Big 12 Commissioner's Honor Roll
- ✓ Garrett Ford Academic Honor Roll

#### **Jarrod Harper's Defensive Statistics**

Year	GP/GS	T/A/TT	TFL	Sacks	Int.	PBU	FF	FR
2016	13/13	54/17/71	3/5	0	0	1	0	0
2015	13/9	29/7/36	3/10	0	0	4	0	1
2014	13/0	9/4/13	1/9	1/9	0	0	0	0
2013	12/0	6/4/10	0	0	0	0	1	0
Totals	51/22	34/15/59	4/19	1/9	0	4	1	1



# 49 Darrien Howard

DL, 6-1, 300, r-Sr. Dayton, Ohio



- ✓ Played in 38 career games with 13 starts
- ✓Ranked No. 30 nationally and No. 4 in the Big 12 in fumbles recovered (2)
- √Finished with seven tackles, including a career-high six assisted tackles and a tackle for loss against Miami in the Russell Athletic Bowl
- ✓ Recovered first two career fumbles and added four tackles against Baylor
- √Had six tackles, including a sack at lowa State
- ✓ Recorded a career-best 10 tackles against Oklahoma



- ✓Posted a then career-best seven tackles at Texas
- ✓Finished with six tackles at Oklahoma State
- √ Had a sack and four total tackles vs. TCU
- √Forced his first career fumble, had a career best two TFLs, including a sack for a loss of 22 yards, at TTU
- √Tied a career best with a TFL and four solo tackles vs. Kansas State
- ✓ Notched four tackles against BYU
- ✓Earned his first career start and had six tackles, four solo, against Missouri

#### 2015 (Jr.)

- ✓Played in 13 games
- ✓Added depth at nose tackle
- ✓ Participated in 335 plays, including 304 defensive plays
- ✓Saw most playing time at TCU, tallying 44 plays
- ✓Averaged 26.4 plays per game
- ✓Totaled 16 tackles, including 13 solo stops, one sack, three tackles for loss and one pass breakup
- √Two tackles each against Georgia Southern, Oklahoma State and Iowa State
- ✓One sack for a three-yard loss against Maryland
- ✓Also recorded a pass breakup against Liberty and a quarterback hurry at Kansas

#### 2014 (So.)

- ✓Added depth on the defensive line
- ✓Used on 46 plays with 43 coming on defense and three on special teams
- ✓Participated in a season-high 26 plays against Oklahoma State
- ✓Posted four total tackles (two solo) and 0.5 tackles for loss against Oklahoma State
- ✓ Has appeared in seven games this season, including seven straight appearances
- √Tallied six solo stops in his career

#### 2013 (Fr.)

- ✓Added depth at nose tackle
- ✓ Made debut at Kansas State and saw action in four games
- √Finished with six tackles, including four solo stops
- √Season-high three tackles against Iowa State
- ✓ Season-high two solo tackles against Iowa State

#### **High School**

- √Three-year starter for coach Marcus Colvin at Dayton's Chaminade-Julienne High
- ✓Earned Division IV All-Ohio first-team honors in 2012
- ✓Amassed 75 tackles and scored five touchdowns on offense as a senior

- √Rushed for 131 yards and totaled 77 yards receiving, helping team to a 6-4 record
- ✓ Collected 154 tackles, eight tackles for loss, five sacks, three interceptions and four fumble recoveries as a junior
- ✓Named Division IV All-Ohio first team selection and District Player of the Year as a junior
- ✓On offense as a fullback and tight end, he scored 15 touchdowns and rushed for 270 yards
- √Helped lead Chaminade-Julienne to a 10-4 record and the third round of the state playoffs
- ✓Named first team all-league, all-district, allarea and special mention all-state as a sophomore

#### **Personal**

- ✓ Birthday is February 15
- ✓Son of Darrell Howard and Michelle Jackson
- ✓One of five children
- √ Majoring in communication studies

#### **Darrien Howard's Defensive Statistics**

<u>Year</u>	GP/GS	T/A/TT	TFL	Sacks	Int.	PBU	FF	FR
2016	13/13	39/27/66	6/31	3/28	0	0	1	2
2015	13/0	13/3/16	3/12	1/3	0	1	0	0
2014	8/0	2/2/4	0.5/1	0	0	0	0	0
2013	4/0	4/2/6	0	0	0	0	0	0
Totals	38/13	58/34/92	9.5/44	4/31	0	1	1	2

# 3 SKYLER HOWARD

QB, 6-0, 208, Sr. Fort Worth, Texas



- ✓ Played in 30 career games and started 28
- ✓Ranked No. 19 nationally and No. 3 in the Big 12 in points responsible for (216)
- ✓Ranked No. 19 nationally and No. 3 in the Big 12 in points responsible for per game (16.6)
- ✓Ranked No. 23 nationally and No. 5 in the Big 12 in total offense (291.6 avg.)
- ✓Ranked No. 25 nationally and No. 4 in the Big 12 in passing touchdowns (26)
- ✓Ranked No. 26 nationally and No. 3 in the Big 12 in passing yards per completion (13.5 avg.)
- ✓Ranked No. 27 nationally and No. 4 in the Big 12 in passing yards (3,328)
- ✓Ranked No. 28 nationally and No. 4 in the Big 12 in yards per pass attempt (8.2)
- ✓Ranked No. 28 nationally and No. 4 in the Big 12 in passing efficiency (146.6)



- ✓Ranked No. 32 nationally and No. 4 in the Big 12 in passing yards per game (256.0 avg.)
- ✓Ranked No. 42 nationally and No. 6 in the Big 12 in completions per game (19.0 avg.)
- ✓Ranked No. 45 nationally and No. 4 in the Big 12 in completion percentage (.611)
- ✓Ranked No. 9 in the Big 12 in rushing touchdowns (10)
- √Has completed 10 passes of 50 yards or more this season, including one in four straight games (Youngstown State-Texas Tech)
- ✓With five touchdown passes at lowa State, moved into third place all-time in career touchdown passes, passing Pat White (2005-08); he now has 58 career touchdow passes, needing one to tie Marc Bulger for second place
- ✓With 7,168 passing yards, moved past Pat White for third place on the all-time list
- ✓With 507 career passing completions, tied Pat White for third place on the all-time list
- ✓With 75 touchdowns responsible for, moved passed Rasheed Marshall for third place on the all-time list
- √Threw for 111 yards with two passing touchdowns and one rushing against Baylor
- ✓ Eclipsed 3,000 yards passing on the season with 330 yards and five touchdowns at lowa State, including a career-long touchdown pass of 71 yards

- ✓Completed 12-of-27 with a long of 61 and two passing touchdowns and two rushing touchdowns against Oklahoma, becoming the first Mountaineer to run for at least two touchdowns and pass for at least two touchdowns in a game twice in a season since Pat White in 2007
- √Connected with Ka'Raun White on a 29-yard touchdown at Texas
- ✓ Responsible for five touchdowns against Kansas, three passing, two rushing
- ✓Ran for and threw one touchdown at Oklahoma State
- √Threw four touchdowns in win against TCU
- √Threw one touchdown and ran for two more at Texas Tech for his first career multiple rushing touchdown game
- √Finished with a career-high 41 pass attempts against Kansas State
- √Tallied a career-high 31 pass completions in win vs. BYU; also accounted for two touchdowns (one passing, one rushing)
- ✓ Matched a career high with five touchdown passes in win over Youngstown State
- ✓Also completed 20 passes for season-high 389 yards
- √Finished with a season-high 23 pass completions in 2016 opener vs. Missouri



#### 2015 (Jr.)

- ✓ Team captain
- ✓ All-Big 12 Academic Second-Team selection
- ✓ Ranked No. 9 nationally, No. 2 in the Big 12, in passing yards per completion (14.2)
- ✓ Ranked No. 28 in the NCAA, No. 5 in the Big 12, in total offense (280.5)
- ✓ Also ranked No. 24 in NCAA, No. 5 in Big 12, in passing TDs (26) and No. 37 in NCAA, No. 5 in Big 12 in passing yards per game (241.9)
- ✓ Ranked No. 38 in the NCAA, No. 5 in the Big 12, in yards per pass attempt (7.8)
- ✓ Ranked No. 54 in the NCAA, No. 5 in the Big 12, in passing efficiency (134.7)
- ✓ Earned Cactus Bowl Offensive MVP honors after setting the bowl passing record with the second-highest mark in school history (532) and five touchdowns in win over Arizona State
- ✓ Set bowl record for total offense (555) and tied record for most touchdown passes (5)
- ✓ Set season and career highs in pass completions (28), attempts (51), yards (532) and touchdowns (5) vs. Arizona State
- ✓ Attempted a then season-high 42 passes at Kansas State and finished with 281 yards passing and one touchdown, a 24-yard connection with Jovon Durante
- ✓Was 12-26 for 202 yards with one 60-yard touchdown pass against Iowa State
- ✓ Against the Cylcones, he ran for a team-high 73 yards, including a 32-yard touchdown
- ✓ Ran for a career-best 129 yards and a touchdown at Kansas; had a long run of 42 yards; also had 35- and 17-yard runs
- ✓ Completed 13-of-22 passes for 133 yards and a touchdown at Kansas; long of 20 yards
- ✓ Efficient in win vs. Texas, completing 10 of 12 passes and tossing two TDs, including a 53 yard beauty to Jovon Durante; also scored on a two-yard run late in the fourth quarter
- ✓ Finished with 176 yards of total offense in win over Texas Tech
- ✓ Ran for 40 yards on 10 carries, averaging 4.0 yards per carry at TCU
- ✓ Finished with four touchdown passes at Baylor, including a career-long scoring toss of 70 yards to Shelton Gibson
- ✓ Threw a touchdown and ran for one against Oklahoma State
- ✓ Finished with 47 yards rushing with a long of 15 yards against Oklahoma State



- ✓ Earned first career rushing touchdown with 50-yard run on fourth-and-two in third quarter at Oklahoma; it was a career-long run and WVU's longest rush that year
- ✓ Threw a career-high four touchdowns against Maryland; also completed a career-high 21 passes for second straight week
- ✓ Completed a career-high 21 passes against Liberty, including a string of 14 straight completions
- ✓ Went 16-of-25 for a career-best 359 passing yards and threw two touchdowns against Georgia Southern in first career start at Milan Puskar Stadium
- ✓ Connected with Shelton Gibson and Jovon Durante on 57-yard tosses against Georgia Southern

#### 2014 (So.)

- ✓ Played in four games and started two
- ✓ Threw for 346 yards and three touchdown against Texas A&M in the Liberty Bowl
- ✓ Ran for 33 yards with a long of 18 against the Aggies

- ✓ Made first career start at Iowa State, completing 21 passes at Iowa State for 285 yards and three touchdowns in the come-from-behind victory
- ✓ Gained 69 yards on seven rushes at Iowa State, the most rushing yards for a WVU quarterback since Jarrett Brown finished with 73 yards against East Carolina in 2009
- ✓ Completed 15-of-23 passes for 198 yards against Kansas State, with two touchdowns and a long of 53 yards in relief of an injured Clint Trickett
- ✓ Made first career appearance against Kansas and finished with 22 rushing yards on two carries with a long run of 20
- ✓ Enrolled at West Virginia in January 2014

#### 2013 (Riverside City College)

- √Transferred from Stephen F. Austin after spring 2013
- ✓ Starting quarterback for coach Tom Craft at Riverside City
- ✓ Helped lead Riverside to a 10-2 record, the National Division Central Conference Championship and advance to an appearance in the California State Championship game
- ✓ Completed 219-of-325 passes (67.4 percent) for 3,151 yards and 33 touchdowns
- ✓ Averaged 262.6 yards per game and 9.7 yards per attempt and only threw six interceptions
- ✓ Completed 17-of-19 passes for 198 yards and three touchdowns against Golden West in the Southern California Bowl Game
- √ Threw for 249 yards and two touchdowns and ran for 39 yards against Mt. San Antonio in the conference championship game
- ✓ Completed 27-of-35 passes for a season high 448 yards and a season-high seven touchdowns against Los Angeles Harbor
- ✓ Completed a season-high 28-of-41 passes for 296 yards and four touchdown against Desert College
- √Threw for 359 yards and three touchdowns and ran for two more against El Camino in a 48-25 victory

#### **High School**

- ✓ Played for coach Paul Sharr at Brewer High
- ✓ Named 2012 All-District 5-4A First Team Offense

- √Completed 126-of-238 passes for 1,377 yards and 13 touchdowns as a senior
- ✓Also ran for 597 yards on 120 carries, averaging 5.0 yards per rush and scored eight touchdowns
- ✓During his three-year career, threw for 4,171 yards and 32 touchdowns
- ✓ Also ran for 1,268 yards and 13 touchdowns

#### Personal

- ✓ Birthday is November 6
- √Son of Deidre Kelley
- ✓Working on his master's degree in integrated marketing communications
- ✓ Graduated in August 2015 with his bachelor's degree in communication studies
- √Garrett Ford Academic Honor Roll
- ✓Big 12 Commissioner's Honor Roll

**Skyler Howard's Passing Statistics** 


Year	GP/GS	C/A	Pct.	Yards	TD.	Int	Long
2016	13/13	247/404	.611	3.328	26	10	71
2015	13/13	221/403	.548	3.145	26	14	70
2014	4/2	56/110	.509	829	8	0	53
Totals	30/28	524/917	.571	7.302	60	24	71

#### **Skyler Howard's Rushing Statistics**

Year	GP/GS	No.	Yards	Ava,	TD	Long	
2016	13/13	142	463	3.3	10	38	
2015	13/13	157	502	3.2	6	50	
2014	4/2	22	140	6.4	0	24	
Totals	30/28	321	1,105	3.4	16	50	

# 14 NANA KYEREMEH

CB, 5-10, 191, r-Sr. Worthington, Ohio



#### 2016 (r-Sr.)

- ✓ Played in 43 career games
- ✓Notched three tackles, all solo, against Kansas
- √Recovered his second career fumble against TCU
- ✓ Recorded three tackles against Kansas State
- √Had a season-best four tackles against BYU
- √Had a solo tackle and a pass breakup vs.

  Missouri

#### 2015 (r-Jr.)

- ✓Played in 13 games
- ✓Added depth at cornerback and was used on special teams

- ✓Saw action on 333 plays, 112 on defense and 221 on special teams
- ✓Participated in a season-high 73 plays at TCU
- ✓Recorded 20 tackles, including 15 unassisted stops, assisted on a tackle for loss, had an interception, a pass breakup and forced a fumble
- ✓Registered four tackles, including three solo stops against Arizona State in the Cactus Bowl
- √Four tackles and one assist in victory at Kansas
- ✓Also recorded his first career interception against the Jayhawks
- √Three tackles and a forced fumble in victory over Texas
- ✓ Best game came at TCU with five unassisted tackles and one pass breakup
- ✓ Recorded one tackle against Georgia Southern and Baylor

#### 2014 (r-So.)

- ✓Saw limited action, appearing in four games
- ✓ Also used on special teams
- √Finished with a solo tackle against Baylor4
- ✓ Season-high 10 plays at Oklahoma State

#### 2013 (So.)


- ✓Received a medical hardship after sustaining a season-ending shoulder injury during pr season camp
- ✓ Academic All-Big 12 Conference First Team

#### 2012 (Fr.)

- ✓Added depth at boundary cornerback and was used on special teams
- ✓ Played in all 13 games and started one
- ✓ Earned first career start against Kansas State
- ✓ Made two tackles versus Syracuse
- √Finished with a solo tackle and a forced fumble against TCU
- ✓Registered three tackles against Kansas State, including two solo stops and a pass breakup
- ✓Assisted on two tackles and had a pass breakup against James Madison
- ✓ Season-high three solo tackles against Marshall in his first career game

#### **High School**

√Three-year starter for coach Scott Gordon at Thomas Worthington High



- √Finished 2011 with 73 tackles, six interceptions that totaled 145 return yards and two touchdowns, four blocked punts with two being returned for touchdowns and two blocked extra points
- ✓ Registered four interceptions in 2010 and three interceptions in 2009
- √Two-time All-OCC Central Division First-Team honoree
- ✓2011 Columbus Dispatch All-Metro First-Team defense

#### Personal


- ✓Birthday is May 16
- ✓Son of Richmond and Mary Kyeremeh
- ✓One of four children
- ✓Will graduate in May 2017 with a bachelor's degree in industrial engineering with a minor in leadership studies
- √Garrett Ford Academic Honor Roll
- ✓Big 12 Conference Commissioner's Honor Roll

#### **Nana Kyeremeh's Defensive Statistics**

Year	GP/GS	T/A/TT	TFL	Sacks	Int.	PBU	FF FR
2016	13	10/3/13	0	0	0	1	0 1
2015	13	15/5/20	0.5/1	0	1	1	1 0
2014	4	1/0/1	0	0	0	0	0 0
2012	13	11/5/16	0	0	0	2	0 1
<b>Totals</b>	s 43	37/13/50	0.5/1	0	1	4	1 2

# 82 Devonte Mathis

WR, 6-1, 221, r-Sr. Miami, Fla.



#### 2016 (r-Sr.)

- ✓ Played in 39 career games and started three
- ✓ Had an 11-yard catch against Miami in the Russell Athletic Bowl
- ✓ Season-high 39 offensive plays agaisnst Baylor
- √Finished with a 13-yard reception against BYU and at Oklahoma State
- √Grabbed a career-long reception of 20 yards against Missouri

#### 2015 (r-Jr.)

- ✓Played in 10 games
- ✓Added depth on wide receiver and was used on special teams
- ✓Used on 199 plays, including 181 offensive plays
- √Finished with six catches for 47 yards for the season with a long of 14 yards
- ✓ Grabbed two catches for the third straight week with a pair of receptions at Oklahoma
- √Finished with 23 yards receiving at Oklahoma, including season-long catch of 14 yards
- √Caught two receptions against Liberty
- √Finished with two catches for 20 yards against Maryland with a season-long reception of 13 yards

#### 2014 (r-So.)

- ✓Saw action in eight games at receiver and was used on special teams
- ✓Saw action on 35 plays, including 23 on special teams
- √Season-high eight plays at Oklahoma State

#### 2013 (r-Fr.)

- ✓Played in eight games at wide receiver
- ✓Also used on special teams
- √Finished with seven catches for 82 yards
- √ Hauled in a 12-yard grab at Kansas
- √Had season-long 19 yard reception vs. Texas
- ✓Season-best four catches for a season-best 44 yards with long of 15 against William & Mary

#### 2012 (Fr.)

- ✓ Redshirted
- ✓Offensive Scout Team Champion: Kansas State

#### **High School**

- √Two-year starter for former Mountaineer linebacker Damon Cogdell at Miramar High
- √Finished 2011 with 35 receptions for 552 yards and eight touchdowns
- ✓Spent 2010 between quarterback, running back and wide receiver
- ✓ Represented the South Florida squad in the Nike South Florida All-Star game
- ✓Named Miami Herald All-Broward County Second-Team Offense
- ✓Member of the 2011 Sun Sentinel Class 8A-7A-6A Second-Team Offense
- ✓No. 12 on Miami Herald Top 25 2012 recruit list
- ✓Came in at No. 39 on Miami Herald 2012 Florida Top 101
- ✓ Ranked No. 44 on Orlando Sentinel 2012 Florida Top 100
- √Previously played for Carol City High



#### **Personal**

- √Birthday is January 8
- ✓Son of Delone and Maureen Mathis
- ✓ Graduated in December 2016 with a bachelor's degree in criminology

#### **Devonte Mathis' Receiving Statistics**

<u>Year</u>	GP/GS	No.	Yards	Avq,	TD	Long	
2016	13/1	4	57	14.2	0	20	
2015	10/2	6	47	7.8	0	14	
2014	8/0	0	0	0	0	0	
2013	8/0	7	82	11.7	0	19	
Totals	39/3	17	186	10.9	0	20	

# 70 Tony Matteo

OL, 6-4, 302, r-Sr. Clinton, Ohio



#### 2016 (r-Sr.)

- ✓Played in 30 career games with 13 starts
- ✓ Played in 13 games and started 11
- √Saw action on 755 offensive plays
- ✓ Member of Top five nationally ranked offensive line (Pro Football Focus)
- ✓ Member of offensive line which was No. 2 in the Big 12 in fewest sacks allowed
- √Helped pave the way for the offense to average 485.5 yards per game of total offense (No. 17 nationally), 228.4 yards rushing (No. 25 nationally) and 257.2 yards passing (No. 42)
- ✓Offense rushed for more than 200 yards in eight games; more than 300 yards in four games
- ✓Offense produced four different running backs with 100 or more yards in a game
- ✓Offense passed for more than 300 yards in four games
- ✓Offense produced more than 500 yards of total offense in five games

#### 2015 (r-Jr.)

- ✓Played in 12 games and started one at right guard
- ✓Added depth at right guard
- ✓Used on 510 plays, including 470 offensive snaps
- √Season-high 76 snaps at TCU
- ✓Also used on 71 plays at Baylor



- ✓Helped pave the way for the offense to average 479.7 yards per game of total offense, 34.0 points per game, 228.2 yards rushing per game and 251.5 passing yards per game
- ✓Part of an offense that ranked No. 17 nationally in rushing offense, No. 18 in first down offense, No. 23 in total offense and No. 35 in scoring offense

#### 2014 (r-So.)

- ✓Added depth at left guard
- ✓Saw action in five games and started one in 2014
- ✓ Earned first start at Iowa State
- ✓Used on 91 plays for the season, including 88 offensive
- √Season-high 58 plays at Iowa State

#### 2013 (r-Fr.)

✓ Did not see game action

#### 2012 (Fr.)

✓ Redshirted

#### **High School**

- ✓Played three seasons for coach Jim France at Manchester High
- √ Finished career without delivering a bad snap
- ✓ Graded out at 97 percent in blocking efficiency on a team that amassed more than 4,000 yards
- ✓ Earned Division IV All-Ohio first team offense honors in 2011, after being named special mention in 2010
- √Two-time Northeastern Inland All-District first team offense and All-Pac 7 first team offense
- ✓2011 Cleveland Plain Dealer Offensive All-Star
- ✓2011 Akron Beacon Journal Football All-Star
- ✓No. 20 on the 2011 Cleveland Plain Dealer Top 50 Northeast Ohio football players
- ✓Served as a team captain and earned team MVP award in 2011, while being named the school's top lineman in 2010

#### Personal

- √Birthday is September 8
- ✓Son of Kevin and Michelle Todd
- ✓One of four children
- ✓ Majoring in multidisciplinary studies
- √Garrett Ford Academic Honor Roll
- ✓Big 12 Commissioner's Honor Roll

# 97 Noble Nwachukwu

DL, 6-2, 275, r-Sr. Wylie, Texas



#### 2016 (r-Sr.)

- ✓Played in 47 career games and started 38
- ✓Led the team with four sacks and tied for the team lead with 7.5 TFLs
- √Finished with a career-high six assisted tackles against Miami in the Russell Athletic Bowl
- √Forced his third career fumble and had a sack for a loss of seven yards against Baylor
- ✓Recorded first career fumble recovery and added a PBU and two tackles while assisting on a tackle for loss at lowa State
- √ Had three tackles vs. Oklahoma
- ✓Posted four tackles against Kansas



- √Had a career-high-tying seven tackles, with one for a loss, at Oklahoma State
- ✓Notched three solo tackles, including a sack vs. TCU
- √Had a TFL for a loss of four yards with two tackles at Texas Tech
- ✓Picked up a sack and three total tackles against K-State
- ✓ Had a sack for a loss of six yards and three tackles vs. BYU
- ✓ Recorded four solo tackles against Youngstown State

#### 2015 (r-Jr.)

- ✓ Started all 13 games at defensive end
- √Finished with 47 tackles, including 37 solo stops, a team-leading 8.5 sacks and a team leading 13 tackles for loss, one pass breakup, six quarterback hurries and a forced fumble
- ✓Saw action on 873 plays, including 785 defensive snaps
- ✓Ranked No. 5 in the Big 12; No. 39 nationally in sacks (0.65)
- √Recorded five tackles, all solo, vs. Arizona State

- ✓Led the team with a career-high-tying three tackles for loss with a sack and six solo tackles at Kansas State
- √Had a sack for a loss of eight yards, assisted on a tackle for a loss of a yard and had six total tackles vs. Iowa State
- ✓Posted a career-best three sacks with four tackles vs. Texas
- ✓Recorded a sack for a loss of five yards and five tackles, his second highest total of the season, vs. Texas Tech
- √Had a sack, two tackles for loss and seven total tackles at TCU
- √Had a tackle for loss and three total tackles vs. Oklahoma State
- ✓Assisted on a sack and had four tackles at Oklahoma
- ✓Posted three tackles and a pass breakup vs. Maryland
- ✓ Recorded three tackles vs. Liberty
- √Had one sack for a loss of four yards and forced a fumble vs. Georgia Southern

#### 2014 (r-So.)

- ✓Started all 13 games
- √Had 34 tackles for the season, including 21 unassisted tackles, 2.0 sacks, 8.0 tackles for loss and four pass breakups
- ✓Used on 710 plays, including 643 on defense
- ✓ Season-high 77 plays against Texas A&M
- √Had three solo tackles and a pass breakup at lowa State

- √Registered three tackles against Texas A&M
  in the Liberty Bowl, including 1.5 sacks
- √Had three solo tackles and a pass breakup at lowa State
- √Finished with a tackle for loss and a pass breakup against Kansas State
- √Tied his career high with five tackles at Texas, including a career-high four unassisted tackles and a team and career high two tackles for loss
- √Had four tackles against Baylor, including two solo stops and a tackle for loss
- √Registered a season-high three tackles, including a tackle for loss at Texas Tech
- √Finished with three tackles against Kansas
- ✓ Earned first career start against Alabama
- √Career-high 1.5 tackles for loss at Maryland
- √Had three tackles at Maryland, including season high two unassisted tackles
- √Finished with a career-high five tackles against the Tide

#### 2013 (r-Fr.)

- √Finished with five tackles, including four unassisted tackles, one sack and a forced fumble
- √Forced first career fumble vs. Iowa State
- ✓ Set a career high in solo (2) and total tackles (2) against Iowa State
- √Collected first career sack at TCU
- √Tied career highs in solo and total tackles at TCU



✓ Made first solo tackle at Baylor

√First career tackle vs. William & Mary

#### 2012 (Fr.)

✓ Redshirted

#### **High School**

- ✓ Started two seasons for coach Bill Howard at Wylie High
- √Two-time unanimous All-District 10-4A first team defense member
- ✓ Recorded 53 tackles, eight tackles for loss, four sacks, nine quarterback hurries and one forced fumble in 2011
- √Five-time Wylie News Player of the Week
- ✓Dallas Morning News Player of the Week honor in 2010

#### Personal

- ✓Birthday is November 30
- √Son of Emmanuel and Isabel Nwachukwu
- ✓ Graduated in December 2016 with a bachelor's degree in multidisciplinary studies

#### **Noble Nwachukwu's Defensive Statistics**

<u>Year</u>	GP/GS	T/A/TT	TFL	Sacks	Int.	PBU	FF	FR
2016	12/12	27/13/40	7.5/32	4/24	0	2	1	1
2015	13/13	37/10/47	13/52	8.5/46	0	1	1	0
2014	13/13	21/13/34	8/30	2/16	0	4	0	0
2013	9/0	4/1/5	1/8	1/8	0	0	1	0
Totals	47/38	89/37/126	29.5/122	115.5/94	0	7	3	1

# 65 Tyler Orloksy

OL, 6-4, 296, r-Sr. Cleveland, Ohio



- ✓Played in 50 career games and started 42, all at center
- √Two-time WVU team captain
- √Three-time Academic All-Big 12 selection
- ✓Saw action on 3,549 career plays, including 3,379 offensive plays


- ✓ Member of Top five nationally ranked offensive line (Pro Football Focus)
- ✓Rimington Trophy Finalist (one of three)
- ✓ Senior CLASS Award Finalist (one of 10)
- ✓ Named Senior CLASS Award All-American First Team
- ✓Earned All-American Second team honors (Associated Press, FWAA, USA Today, CBSSports.com, SI.com)
- ✓Named All-American Fourth team selection (SBNation)



- ✓Unanimous All-Big 12 First Team (Coaches, AP, ESPN.com)
- ✓WVU Offensive Champion: TCU
- ✓Used on 1,031 plays, including 990 on offense
- ✓Saw action on more than 60 plays in all 13 games, on more than 70 plays in 10 games, on more than 80 plays in seven games and one game with more than 90 plays
- ✓ Member of offensive line which was No. 2 in the Big 12 in fewest sacks allowed
- ✓Helped pave the way for the offense to average 485.5 yards per game of total offense (No. 17 nationally), 228.4 yards rushing (No. 25 nationally) and 257.2 yards passing (No. 42)
- ✓Offense rushed for more than 200 yards in eight games and more than 300 yards in four games
- ✓Offense produced four different running backs with 100 or more yards in a game
- ✓Offense passed for more than 300 yards in four games
- ✓Offense produced more than 500 yards of total offense in five games

#### 2015 (r-Jr.)

- √Team Captain
- ✓ All-Big 12 First Team (ESPN.com)
- ✓ All-Big 12 Second Team (Coaches)
- ✓ All-Big 12 Academic First Team
- ✓Started all 13 games at center in 2014 and 2015
- ✓Used on 1,019 plays, including 965 offensive plays
- ✓ Season-high 104 against Oklahoma State
- ✓ Used on 91 plays at Oklahoma
- ✓Used on 86 plays against Arizona State in the Cactus Bowl
- ✓Used on 84 plays at Kansas State and Texas Tech
- ✓Saw action on 70 or more offensive plays in eight games
- ✓Used on 80 or more offensive plays in six games
- ✓WVU Offensive Player of the Week (Liberty)
- ✓Helped pave the way for the offense to average 479.7 yards per game of total offense, 34.0 points per game, 228.2 yards rushing per game and 251.5 passing yards per game



✓Part of an offense that ranked No. 17 nationally in rushing offense, No. 18 in first down offense, No. 23 in total offense and No. 35 in scoring offense

#### 2014 (r-So.)

- ✓Academic All-Big 12 Second Team
- √Started all 13 games
- ✓Used on 1,159 plays, including 1,089 offensive plays
- √Season-high 108 plays at Maryland
- ✓Named WVU Offensive Player of the Game (Texas Tech)
- ✓Helped pave the way for the offense to average 499.8 yards per game of total offense, 33.5 points per game, 182.8 rushing yards and 317.0 passing yards
- ✓Part of the offense that ranked No. 9 in passing offense, No. 11 in first down offense, No. 12 in total offense, No. 34 in scoring offense, No. 43 in rushing offense and No. 45 in third-down offense

#### 2013 (r-Fr.)

- ✓ Academic All-Big 12 Conference First Team
- ✓Played in 11 games and started three
- ✓ Moved from guard to center during the spring

✓Used on 335 offensive plays

✓Saw action on a season-high 74 plays against William & Mary

#### 2012 (Fr.)

✓ Redshirted

#### High School

- ✓Played two seasons for coach Rick Finotti at St. Edward High
- ✓Division I All-Ohio special mention honors in 2011
- √Two-time Northeastern Lakes All-District First Team Offense
- √Two-time Cleveland Plain Dealer Offensive All-Star
- ✓No. 3 on the 2011 Cleveland Plain Dealer Top 50 Northeast Ohio football players
- ✓Named to the Division I All-Ohio second team offense in 2010

#### Personal

- ✓Birthday is February 15
- ✓Son of John and Debbie Orlosky
- ✓One of two children
- ✓ Graduated in August 2016 with a bachelor's degree in sport and exercise psychology
- ✓ Currently working on a master's degree in corporate communications
- ✓Big 12 Commissioner's Honor Roll
- ✓ Garrett Ford Academic Honor Roll

# 57 ADAM PANKEY

OL, 6-5, 316, r-Sr. Hamilton, Ohio

# MI

- ✓Played in 45 career games and started 36 at tackle and guard
- ✓ Member of Top five nationally ranked offensive line (Pro Football Focus)
- ✓ All-Big 12 Second Team (AP, ESPN.com)
- ✓ All-Big 12 Third Team (Phil Steele)
- ✓ Used on 830 offensive plays
- ✓ Member of offensive line which was No. 2 in the Big 12 in fewest sacks allowed
- √Helped pave the way for the offense to average 485.5 yards per game of total offense (No. 17 nationally), 228.4 yards rushing (No. 25 nationally) and 257.2 yards passing (No. 42)
- ✓Offense rushed for more than 200 yards in eight games and more than 300 yards in four games
- ✓Offense produced four different running backs with 100 or more yards in a game
- ✓Offense passed for more than 300 yards in four games



✓Offense produced more than 500 yards of total offense in five games

#### 2015 (r-Jr.)

- ✓ Started all 12 games at left guard in which he played in 2015
- ✓ Missed Iowa State and majority of Kansas game with ankle injury
- ✓Used on 816 plays, including 779 offensive plays
- ✓ Season-high 86 plays against Oklahoma State and Arizona State in the Cactus Bowl
- ✓ Used on 84 plays against Texas Tech
- ✓Saw action on 70 or more offensive plays in seven games
- ✓Used on 80 or more offensive plays in four games
- ✓Helped pave the way for the offense to average 479.7 yards per game of total offense, 34.0 points per game, 228.2 yards rushing per game and 251.5 passing yards per game
- ✓Part of an offense that ranked No. 17 nationally in rushing offense, No. 18 in first down offense, No. 23 in total offense and No. 35 in scoring offense

#### 2014 (r-So.)

- ✓Started all 13 games
- ✓Used on 1,177 plays, including 1,092 offensive plays, most among offensive players
- ✓ Season-high 108 plays at Maryland
- ✓Helped pave the way for the offense to average 499.8 yards per game of total offense, 33.5 points per game, 182.8 rushing yards and 317.0 passing yards
- ✓Part of the offense that ranked No. 9 in passing offense, No. 11 in first down offense, No. 12 in total offense, No. 34 in scoring offense, No. 43 in rushing offense and No. 45 in third-down offense

#### 2013 (r-Fr.)

- ✓Played in eight games, adding depth at tackle
- ✓ Missed the first four games after having offseason knee surgery
- ✓ Used on 126 offensive plays
- ✓ Season-high 43 offensive plays at Kansas
- ✓Saw action on 25 plays against Texas Tech
- √Helped pave the way for the offense to average 148.7 rushing yards a game



✓WVU had a 1,000-yard rusher for the first time since 2009

#### 2012 (Fr.)

✓ Redshirted

#### **High School**

- ✓Three-year starter for coach Bob Jacoby at Hamilton High
- ✓ Earned Division I All-Ohio Third Team Offense honors as a senior
- ✓ Southwest All-District first team offense in 2011, after earning second-team honors in 2010
- √Three-time All-Greater Miami first team offense member

#### **Personal**

- √Birthday is February 2
- √Son of Leslie Campbell
- ✓ Graduated in December 2016 with a bachelor's degree in multidisciplinary studies

# / Khairi Sharif

S, 5-8, 184, r-Sr. Hamilton, Ohio



#### 2016 (r-Sr.)

- ✓Played in 25 career games
- ✓ Finished with two tackles against Miami in the Russell Athletic Bowl
- √ Had two tackles at Iowa State
- √ Had a solo tackle against Oklahoma
- √Had a solo tackle at Oklahoma State
- ✓ Notched a solo tackle against Texas Tech
- ✓Recovered first career fumble and added a solo tackle vs. BYU
- √ Had two solo tackles against Missouri

#### 2015 (r-Jr.)

- ✓ All-Big 12 Academic Second Team
- ✓Played in all 13 games
- ✓Added depth at safety and was used on special teams
- √Finished with six tackles, including five unassisted tackles
- √ Had a solo tackle against Arizona State in the Cactus Bowl
- √Had a solo tackle on a kickoff against lowa
- ✓Notched a solo tackle on a kickoff in two consecutive games against Texas Tech and
- √Had a career-best two tackles at TCU, including his first as a Mountaineer

#### 2014 (Jr.)

- ✓ Redshirted
- ✓WVU Scout Team Defensive Champion: Texas Tech

#### Cisco JC (2013)

- ✓ Played for Dionte Dean at Cisco JC
- √Finished with 10 tackles, one interception and three pass breakups
- ✓ Dean's List

#### Victor Valley (2012)

√Helped lead Victor Valley to a 6-4 record and a No. 8 ranking in the Southern Region √Earned honor roll honors





#### **High School**

- ✓ Played for Coach Trey Herrmann at Bellaire High
- √ Team captain
- ✓ Started seven games as a senior
- ✓ Was an all-district performer

#### Personal

- √Birthday is January 11
- ✓Son of Reginald Washington and Rachel Solomon
- ✓One of six children
- ✓ Graduated in May 2016 with a bachelor's degree in multidisciplinary studies
- ✓ Currently pursing a second bachelor's degree in political science

#### **Khairi Sharif's Defensive Statistics**

Year	GP/GS	T/A/TT	TFL	Sacks	Int.	PBU	FF FR	_
2016	12/0	10/2/12	0	0	0	0	0 1	
2015	13/0	5/1/6	0	0	0	0	0 0	
Totals	25/0	15/3/18	0	0	0	0	0 1	

## 7 RUSHEL SHELL III

RB, 5-10, 225, r-Sr. Hopewell, Pa.



#### 2016 (r-Sr.)

- ✓ Played in 35 career games and started 20
  ✓ Tied for No. 10 on WVU's career rushing
  - touchdown list with 20
- ✓Ranked No. 12 in the Big 12 in rushing yards per game (51.4)
- ✓Ranked No. 20 in the Big 12 in rushing touchdowns (5)
- ✓Shows 2,010 career rushing yards, No. 17 on WVU's all-time career list
- ✓ Recorded 100-yard rushing games in back-to back weeks at Texas Tech and vs. TCU
- ✓Ran for 38 yards at Oklahoma State before being sidelined with an injury
- √Season- and game-high 117 rushing yards against TCU
- ✓Scored two rushing TDs at Texas Tech for his fifth career game with two or more TDs
- ✓Went over 100 yards rushing at Texas Tech for the first time this season and the first time since gaining 146 yards at Iowa State in 2014

- √First two-TD game of 2016 in win vs. BYU
- ✓ Paced the field with 84 rushing yards in win over Youngstown State
- √Finished second on team with 90 yards rushing against Missouri
- √ Hauled in a career-long reception of 22 yards against Missouri

#### 2015 (r-Jr.)

- ✓Played in 13 games and started three
- ✓WVU's second-leading rusher with 708 yards on 161 carries, eight touchdowns and a long run of 43 yards
- ✓Averaged 4.4 yards per carry
- ✓Ranked No. 9 in the Big 12 in rushing yards (708); also ranks No. 12 in the league in rushing yards per game (54.5) and No. 11 in rushing yards per carry (4.4) and No. 12 in rushing TDs (8)
- √Finished with 16 catches for 101 yards and a long reception of 17 yards
- √Had nine carries for 31 yards and a long run
  of 14 yards vs. Arizona State in Cactus Bowl
- ✓Rushed for 41 yards against Iowa State, including a nine yard touchdown run
- ✓WVU Offensive Player of the Game after finishing with 108 yards rushing at Kansas on 14 carries, averaging 7.7 yards a carry; two touchdowns, long of 26 yards





- ✓Added 53 yards to WVU's run attack against Texas; finished second on the team with 56 all-purpose yards
- ✓Career day against Texas Tech, rushing for two touchdowns and finishing with 111 yards on the ground, his first 100-yard rushing game of the season and the fourth of his career
- ✓Also netted a season-long run of 43 yards against TTU
- ✓Ran for 46 yards on 15 carries at Baylor
- √Finished with 47 yards rushing against
  Oklahoma State with\ a long of eight yards;
  also had a 12-yard catch
- ✓Netted 72 yards on a season-high 20 carries at Oklahoma; day included a 5-yard TD run, WVU's first score of game
- ✓Productive against Maryland, gaining a season-high 77 yards on 15 rushes, also a season high, and scored on a two-yard run
- √ Had 110 all-purpose yards against the Terps
- ✓Also gained a season-high 33 yards on two catches against Maryland

✓ Gained 42 yards on eight carries, including a six-yard score, against Georgia Southern

#### 2014 (r-So.)

- ✓ Played in 12 games and started eight
- ✓WVU's leading rusher with 176 carries for 788 yards and seven touchdowns; had 21 catches for 140 yards
- ✓Saw action on 477 plays, including 460 on offense
- ✓In the Big 12, ranked No. 5 in rushing yards and No. 6 in rushing yards per game, No. 7 in rushing TDs and No. 15 in all-purpose yards
- ✓ Career day at Iowa State, running for a season-best 146 yards, his third 100-yard rushing game of the season
- ✓Scored the game's opening touchdown at ISU on a 54-yard run, the Mountaineers' longest scoring run of the season
- ✓Paced team with 62 rushing yards against Kansas State
- √Finished with five carries for 22 yards at Texas, averaging 4.4 yards per carry and a long run of 11 yards
- √Returned to the field against TCU and had a long run of 14 yards
- ✓ Missed Oklahoma State game with injury
- √Three carries before suffering game-ending injury against Baylor
- ✓ Recorded 100 or more rushing yards for the second straight week at Texas Tech, finishing with 110 yards and two touchdowns.
- ✓ Along with Wendell Smallwood (123 yards) at Texas Tech, became the first two WVU running back to have 100 yards rushing each in a game since Pat White (200) and Noel Devine (154) at Louisville in 2008
- ✓Scored one rushing touchdown in five straight games from Towson through a season-high two at Texas Tech
- ✓ Registered first 100-yard rushing game as a Mountaineer against Kansas, gaining a game best 113 yards on 21 attempts
- √Tallied a one-yard rushing touchdown against the Jayhawks
- √Scored third touchdown of the season with a five-yard run vs. Oklahoma; first rushing score against OU in 2014
- ✓Netted team-best 60 yards rushing against the Sooners, the game's second-best total
- √Gained a team- and season-best 98 yards rushing at Maryland; day included a 1-yard scoring run on the team's first drive

- ✓ Scored first TD on a two-yard rush vs. Towson
- ✓Ran for a game-best 71 yards against the Tigers
- ✓ Earned first career start as a Mountaineer against Alabama
- ✓Tallied a team-best 38 rushing yards vs. Alabama and caught two passes for 19 yards

#### 2013 (r-Fr.)

- ✓ Redshirted to fulfill NCAA transfer requirements
- ✓WVU Defensive Scout Team Champion: OSU
- ✓Transferred to WVU from Pitt in summer 2013

#### 2012 (Pitt)

- ✓As the primary backup to Ray Graham at Pitt in 2012, rushed for 641 yards and four touchdowns as a true freshman
- ✓Both of those totals were good for second on the team, and tops among returning backs

#### **High School**

- ✓Played for Coach Dave Vestal at Hopewell High
- ✓USA TODAY first team All-USA
- ✓ Sports Illustrated and ESPNHS All-American
- √Finished his career as the most prolific rusher in Pennsylvania history
- √Four-time Pennsylvania Sports Writers
  All-State Class AAA selection, including first
  team honors his final three years

  ✓

- ✓Pennsylvania Sports Writers and Pennsylvania Football News Class AAA Player of the Year
- √Two-time Pittsburgh Post-Gazette Player of the Year
- ✓ Pittsburgh Tribune-Review Player of the Year
- ✓Beaver County Times and Tribune-Review Male Athlete of the Year
- ✓ Pittsburgh Post-Gazette West Male Athlete of the Year
- √Two-time winner of the Pittsburgh Athletic Association's "Mercury Award," annually presented to the High School Player of the Year
- ✓Led Hopewell to four WPIAL Class AAA playoff berths, including a title game appearance his sophomore year
- ✓ Selected to play in the Semper Fidelis All American Bowl at Chase Field in Phoenix
- ✓ Played in the Big 33 Football Classic
- ✓In four seasons at Hopewell, rushed for a state-record 9,078 yards on 1,107 carries (8.2 avg.)
- ✓Scored 110 career touchdowns, the most in WPIAL history
- ✓Set a national record with 39 consecutive 100-yard games, eclipsing former Oklahoma Sooners great Billy Sims' mark of 38 (1975)
- √Rushed for 200 yards or more in 25 games In 44 career contests, averaged 206 yards per game



- √Rushed for more than 2,000 yards in each of his final three seasons
- ✓As a senior, rushed for 2,312 yards on 311 attempts (7.4 avg.) and scored 28 touchdowns
- √His junior year he totaled 2,510 yards and 32 touchdows
- ✓Rushed for 2,740 yards as a sophomore and 1,516 as a freshman

#### Personal

- ✓ Birthday is September 7
- ✓Son of Rushel Shell Jr. and Toni Zuccaro
- ✓One of three children
- ✓ Graduated in December 2016 with a bachelor's degree in sociology and anthropolgy

**Rushel Shell's Rushing Statistics** 

<u>Year</u>	GP/GS	No.	Yards	Ava,	TD	Lona	
2016	10/8	113	514	4.5	5	23	
2015	13/3	161	708	4.4	8	43	
2014	12/8	176	788	4.5	7	54	
Totals	35/19	450	2.010	4.5	20	54	

#### **Rushel Shell's Receiving Statistics**


<u>Year</u>	GP/GS	No.	Yards	Avg,	TD	Long	
2016	10/8	12	100	8.3	0	28	
2015	13/3	16	101	6.3	0	17	
2014	12/8	21	140	6.7	0	19	
2015	35/19	49	341	7.0	0	28	



WR, 6-1, 202, Sr. Clayton, N.J.



- ✓ Played in 51 career games and started 35
- ✓Started all 13 games at receiver
- ✓Ranked No. 7 in the Big 12 in receiving yards (894)
- ✓ Ranked No. 10 in the Big 12 in receiving yards per game (68.8 avg.)
- ✓ Ranked No. 12 in the Big 12 in catches per game (4.8 avg.)
- ✓Ranked No. 17 in the Big 12 in yards per reception (14.2 avg.)
- ✓ Ranked No. 15 in the Big 12 with five receiving touchdowns
- √Tied with Jock Sanders (2007-10) for No. 14
  all-time with 14 WVU career touchdown
  receptions



- ✓Sits in fifth place all-time in career receptions with 177
- ✓Ranked No. 6 on WVU's career receiving yards chart with 2,263 yards
- √Finished career at WVU with at least one catch in the past 26 games
- √Finished with five catches for 61 yards against Miami in the Russell Athletic Bowl with a long of 26 yards
- ✓ Caught a TD pass and totalled three catches vs. Baylor
- ✓ Netted 75 yards on five catches at Texas
- √Had a team-best seven catches for 104 yards with a touchdown against Kansas
- ✓Paced offense at Oklahoma State with 82 yards on eight catches
- ✓ Game-high 74 yards receiving on four catches and a touchdown vs. TCU
- √Finished with his second 100-yard receiving game of the season at Texas Tech with three catches for 100 yards
- √Had a season and career long 53-yard reception at Texas Tech

- √His 31-yard catch against Kansas State was a season long and his longest reception since hauling in a 38-yard catch at TCU on Nov. 2, 2013
- √Fourth-quarter TD reception vs. BYU proved to be the difference in the win
- √Hauled in six passes for 93 yards, including an 11-yard touchdown, in win vs. Youngstown State
- ✓In season opener against Missouri, caught eight passes for a career-best 131 yards, his first career 100-yard receiving game

#### 2015 (Jr.)

- ✓Played in 13 games and started 10 at inside receiver
- √Finished with a team-best 45 catches for 528 yards, five touchdowns and a long reception of 29 yards
- √Team-high six catches for 97 yards and a team-high two touchdowns against Arizona State in the Cactus Bowl
- √His 97 yards were a season high and the two touchdowns tied a career high
- ✓Strong showing at Kansas State, catching a game- and season-high seven passes for 68 yards
- √Finished with three catches for 36 yards at Kansas; long reception of 14 yards
- ✓ Connected with Howard on an eight-yard TD catch in the third quarter against Texas

- ✓ Caught second touchdown of season on a five-yard grab at Baylor
- √Tied his season high with five catches against Oklahoma State with 41 yards and a long of 12 yards
- √Had three catches for 33 yards, a touchdown and a long of 17 yards against Maryland
- ✓ Grabbed a season-high four catches against Liberty and finished second on the team with 78 yards receiving
- √Finished third on the team with 55 receiving yards against Georgia Southern

#### 2014 (So.)

- ✓ Played in 13 games and started four
- √Had 24 catches for 346 yards and two touchdowns
- √Saw action on 572 plays, including 482 on offense
- √Season-high 85 plays at Maryland
- √Hauled in his second TD of the season at lowa State, catching a 15-yard pass from Skyler Howard
- √Finished with a season-high 72 yards on four catches, against Kansas State, including season-long catch of 29 yards
- ✓ Grabbed season-long catch of 23 yards at Texas Tech
- ✓ Earned first start of the season at Maryland
- ✓ Caught first score of the season at Maryland, an 11-yard connection with Clint Trickett



✓Made season-best catch of 21 yards against Towson

### 2013 (Fr.)

- ✓Played in 12 games and started nine at wide receiver
- ✓Also used on special teams
- √Tied for team lead with 45 receptions
- √ Had five or more catches in six games
- √Third on squad with 495 yards and had two touchdowns
- ✓Ranked No. 14 in the Big 12 in receptions per game and No. 22 in receiving yards
- ✓Ranked No. 19 in the Big 12 Conference in receiving yards per game
- √Caught a game-high six passes at Kansas
- ✓Led WVU with six catches for a career-high 98 yards at TCU
- √Season-best catch of 38 yards at TCU
- ✓ Grabbed three catches at Kansas State
- √Career day against Texas Tech, catching a game-best nine passes for a team-best 78 yards
- √First Mountaineer to catch at least nine passes since Stedman Bailey (11 vs. Kansas, 12/1/12)
- √Caught a career-long 28-yard catch at Baylor
- √Caught a team-best five catches for 32 yards vs. Oklahoma State
- ✓WVU Offensive Champion: Georgia State
- ✓Made five catches, including two touchdowns, for a game-best 88 yards vs. Georgia State
- √First Mountaineer to catch at least two TDs in a game since Stedman Bailey (vs. Syracuse, 12/29/12)
- √First career TD reception, a 21-yard catch in the first quarter vs. Georgia State, also was first career TD pass for Ford Childress
- √Hauled in a team-best seven catches in his WVU debut vs. William & Mary, including a long of 15
- ✓ Enrolled at West Virginia in January

### **High School**

- ✓ Coached by Dwayne Thomas at Eastern Christian Academy
- ✓Played in three games in 2012, recording 16 catches for 342 yards, an average of 21.4 yards per reception, and four touchdowns
- ✓Previously lettered for three seasons at Red Lion Christian Academy

### Personal


- ✓Birthday is October 6
- √Son of Daikiel Jr., and Kheesha Shorts
- ✓One of four children
- ✓ Majoring in communication studies

### **Daikiel Shorts Jr. Receiving Statistics**

Year	GP/GS	No.	Yards	Avg,	TD	Long	
2016	13/13	63	894	14.2	5	53	
2015	13/10	45	528	11.7	5	29	
2014	13/4	24	346	14.4	2	29	
2013	12/9	45	495	11.0	2	38	
Totals	51/36	114	1,369	12.0	9	38	

# 74 Sylvester Townes

OL, 6-6, 310, r-Sr. Memphis, Tenn.



### 2016 (r-Sr.)

- ✓Played in six career games
- ✓Added depth at tackles
- √Season-high seven plays against Missouri

### 2015 (Sr.)

- ✓Played in three games
- ✓ Added depth at tackle
- √Saw action on a season-high 14 plays at Kansas
- ✓ Used on 11 plays against Georgia Southern

### 2014 (Jr.)

- ✓ Redshirted
- ✓WVU Offensive Scout Team Champion: Kansas
- ✓ Enrolled at WVU in January 2014

### Coahoma CC

- ✓Played two seasons for coach Freeman Horton at Coahoma Community College in Clarksdale, Miss.
- ✓Named to the All-Region 23 First-Team Offense
- ✓ Earned All-State North Division First-Team Offense in 2013

### High School

- ✓Three-year starter for coach Charlie White at Germantown High
- √Second team All-State

- √ First Team All-Region
- ✓ Played in the 2011 AutoZone Liberty Bowl High School All-Star Game
- ✓Named to the 2011 Commercial Appeal Best of the Preps Tennessee County Team

### Personal

- ✓Birthday is Jan. 13
- ✓Son of Sylvester and Clezel Townes
- ✓One of three children
- ✓ Graduated with a bachelor's degree in multidisciplinary studies in May 2016
- ✓Pursuing a master's degree in sport management



# 2 Jeremy Tyler

S, 5-11, 207, Sr. Lithonia, Ga.



### 2016 (Sr.)

- ✓ Played in 46 career games and started 13
- ✓ Had an interception and five tackles against Baylor
- √Recorded a season-best seven tackles with a career-high-tying two PBUs at Iowa State
- √ Had six tackles, all solo, against Oklahoma
- ✓Posted five tackles and a PBU at Texas
- √Had two tackles against Kansas, both solo
- ✓ Recorded three solo tackles at Oklahoma State
- ✓ Had two tackles and a career-best two pass breakups vs. TCU
- √Tied for the team lead with five tackles at Texas Tech
- √Had a TFL and six total tackles against Kansas State
- √Forced a fumble, had an interception and added five tackles and a pass breakup vs. BYII
- ✓ Had five solo tackles vs. Youngstown State
  ✓ Had five tackles, four solo, against Missouri

### 2015 (Jr.)

- ✓Played in 12 games
- ✓Added depth at safety
- ✓ Used on special teams
- ✓Saw action on 404 plays, including 279 defensive plays
- √Finished with 20 tackles, including 19 solo stops, one interception, two pass breakups, a forced fumble and a fumble recovery
- ✓ Recorded a season-best four solo tackles vs. Arizona State
- √Had a season-high-tying three solo tackles at Kansas State
- √Forced his second career fumble and recovered his first vs. Iowa State
- ✓ Recorded a solo tackle and a pass breakup at Kansas
- ✓ Notched two solo tackles vs. Texas
- ✓ Missed the Texas Tech game due to a death in his family

- ✓ Had a pair of solo tackles at TCU
- √ Had three solo tackles at Baylor
- ✓ Recorded first career interception vs. Maryland and returned it 19 yards
- √ Had four tackles vs. Georgia Southern

### 2014 (So.)

- ✓Played in 13 games
- ✓Used on 145 plays, including 59 on defense
- √Season-high 25 against Oklahoma
- √Season-high three tackles against Oklahoma
- √Season-high two solo stops against the Sooners

### 2013 (Fr.)

- ✓Played in eight games and started one
- ✓Added depth at boundary safety
- ✓Also used on special teams
- √Finished with 17 tackles, including 12 solo stops, three tackles for loss, a pass breakup and a forced fumble
- ✓ Season-high 10 tackles, including 10 unassisted tackles, 2.5 tackles for loss, a pass breakup and a forced fumble against lowa State
- √Registered three tackles and assisted on a tackle for loss at Kansas
- ✓Posted a solo tackle against Texas
- √ Had two solo tackles at TCU

### **High School**

- √Two-year starter for coaches Michael Carson and Rober Freeman at Martin Luther King High
- √Class 5-A all-state and all-region selection, as well as all-area and all-region as a senior
- ✓Played in the Georgia All-Star game and finished with three tackles and an interception

### Personal


- ✓Birthday is March 23
- ✓Son of Al and Renee Tyler
- ✓One of four children
- ✓Will graduate in May 2017 with a bachelor's degree in communication studies

**Jeremy Tyler's Defensive Statistics** 

<u>Year</u>	GP/GS	T/A/TT	TFL	Sacks	Int.	PBU	FF	FR
2016	13/12	48/11/57	1/3	0	2/0	8	1	0_
2015	12/0	19/1/20	0	0	1/16	2	1	1
2014	13/0	7/2/9	0	0	0	0	0	0
2013	8/1	12/5/17	3/8	0	0	1	1	0
Totals	46/13	86/19/103	4/11	0	3/16	11	3	1








### 2016 (r-Sr.)

- ✓Played in 43 career games with three starts
- √Tied a career high with two assisted tackles vs. Baylor
- ✓Notched a career-high-tying four tackles and his first career PBU at Iowa State
- √ Had three tackles, all solo, against Oklahoma
- ✓Posted a career-high-tying three solo tackle against Kansas
- √ Had his first career interception at Texas Tech
- ✓ Collected three solo tackles at Texas Tech, including a nine-yard sack
- ✓ Notched two tackles vs. BYU
- ✓ Recorded three solo tackles, including one tackle for loss against Youngstown State
- ✓ Made his first career start against Missouri

### 2015 (r-Jr.)

- ✓Played in 12 games
- ✓Added depth at will linebacker
- ✓Also used on special teams
- ✓Saw action on 199 plays, 68 on defense and 131 on special teams
- √Finished with 18 tackles, including 15 solo stops and a sack in 2015
- ✓Led the team with 10 special teams tackles, nine coming on kickoffs
- √Had a career-high-tying four tackles at Kansas
- ✓Named WVU Special Teams Champion against Texas Tech, recording two solo tackles
- ✓Notched a career-high four tackles, three solo, at Baylor
- ✓Posted his first career sack for a loss of 10 yards with two solo tackles vs. Maryland
- √ Had two solo tackles vs. Liberty



### 2014 (r-So.)

- √Saw action in six games
- ✓Used on 33 plays, including 25 on special teams
- √Saw action on 12 plays against Kansas

### 2013 (r-Fr.)

- ✓Played in 12 games at Sam linebacker
- ✓Also used on special teams
- √ Finished with three tackles
- ✓Set a career-high in solo (2) and total tackles (2) against lowa State
- ✓ Made his first tackle against Texas
- √Saw his first action in a Mountaineer uniform against William & Mary

### 2012 (Fr.)

- ✓ Redshirted
- ✓ Defensive Scout Team Champion: Baylor TCU, Kansas
- ✓ Enrolled at West Virginia in January

### **High School**

- ✓Played one season for coach Dameon Jones at Hallandale High
- ✓Sun Sentinel Honorable Mention All-Broward County Defense
- ✓Ranked as the No. 5 safety on Miami Herald Top Players by Position list
- ✓ Played for the South Florida All-Stars in the 2011 Nike South Florida All-Star Game
- ✓Invited to the FACA North-South All-Star Game

### Personal

- ✓Birthday is October 19
- √Son of Bobby Walters and Octavia Lawson
- ✓One of four children
- ✓ Brother Jermaine played football at Colorado State
- ✓ Graduated with a bachelor's degree in mult disciplinary studies
- ✓ Pursuing a second bachelor's degree in political science
- ✓Big 12 Commissioner's Honor Roll

### Sean Walter's Defensive Statistics

Year	GP/GS	T/A/TT	TFL	Sacks	Int.	PBU	FF	FR
2016	13/3	16/7/23	2/12	1/9	1/0	1	0	0
2015	12/0	15/3/18	1/10	1/10	0	0	0	0
2014	6/0	1/0/1	0	0	0	0	0	0
2013	12/0	3/0/3	0	0	0	0	0	0
Totals	43/3	35/10/45	3/22	2/19	1/0	1	0	0

# 69 BRENDAN WILLIS

OL, 6-3, 282, Sr. Centreville, Va.



### 2016 (r-Sr.)

✓ Did not see game action

### 2015 (r-So.)

✓ Did not see game action ✓ WVU Offensive Scout Team Champion:

Arizona State

### 2014 (r-Fr.)

✓Did not see game action

✓WVU Offensive Scout Team Champion: lowa State

### 2013 (Fr.)

✓ Redshirted

### **High School**

✓Played offensive and defensive line for coach Chris Haddock at Centreville High

✓Named All-Concorde District Second Team

### Personal

✓Birthday is December 7

✓Son of Ron and Stacey Willis

✓One of two children

✓Will graduate in December 2017 with a bachelor's degree in agribusiness management and rural development

✓ Garrett Ford Academic Honor Roll

√Big 12 Conference Commissioner's Honor Roll





# Season Reviews and Statistical Totals 2013-16

# 2013 Season Review

Three words that come to mind when summing up the 2013 West Virginia football season were inexperience, inconsistency and injuries, and the Mountaineers had plenty of each, resulting in a 4-8 record and tying for seventh place in the second year of Big 12 competition.

That mark halted a streak of 11 straight winning seasons and bowl appearances that included three 11-win seasons, a 10-win season, four nine-win seasons, six conference championships and three BCS bowl wins.

Heading into 2013, the offense faced the heaviest losses, missing three top-three round NFL draft choices, two of them All-Americans. Quarterback Geno Smith and receivers Tavon Austin and Stedman Bailey were headliners and record setters. Three starters on the interior offensive line were gone and so was running back Shawn Alston.

Not having enough game experience and inconsistency played a role in the offensive misfortunes, and the team could never put back-to-back winning performances together. Three quarterbacks and a plethora of receivers were used throughout the season but the right mix never emerged.

The defense returned most of its starters from the year before, but was still young and didn't have enough depth. It showed

improvement, but as the unending injuries mounted, so did opponents' output

On special teams, the kicker and punter had to be replaced and so did the return positions. While the coverage, field goal and punt units were improved, the return never got on track.

A tough slate of nationally ranked teams awaited the Mountaineers, and at one point, five of six teams WVU faced came into the game with an unblemished record.

One thing that Dana Holgorsen and his staff never questioned was player effort, as they continued to play hard. Even though the record didn't reflect it, there were bright spots during the season.

Wanting to step up a level and play in one of the premier conferences, Charles Sims transferred to West Virginia after three all-conference seasons at Houston and gave the Mountaineer running game a lift. He was named Big 12 Newcomer of the Year after posting 1,549 all-purpose yards, 1,095 yards and 11 touchdowns on the ground and 45 catches for 401 yards and three touchdowns receiving. He was WVU's first 1,000-yard rusher since Noel Devine ran for 1,465 in 2009. The All-Big 12 Conference first-team performer finished No. 2 in the Big 12 in all-purpose yards and scoring touchdowns and was No. 3 in rushing yards.





Junior college transfer Dreamius Smith ran for 494 yards on 103 carries and scored five touchdowns, while freshman Wendell Smallwood showed promise, averaging 5.7 yards per rush and scored a touchdown.

Defensive lineman Will Clarke added All-Big 12 Conference second-team honors to close out his career. He finished with 49 tackles, including 36 unassisted, six sacks, 17 tackles for loss and three pass breakups. He was No. 3 in the Big 12 in tackles for loss and No. 7 in sacks.

Safety Darwin Cook also was selected to the conference's second team. He led the Mountaineers in interceptions with four, had two fumble recoveries and was second in tackles with 74, including a team-leading 55 solo stops.

Punter Nick O'Toole, a newcomer in 2013, earned All-Big 12 Conference second-team honors. He finished with a 44.1 yards per punt average, placed 22 punts inside the opponent's 20-yard line, hit 26 kicks of 50 yards or more and had 23 punts that resulted in a fair catch.

Offensive lineman Quinton Spain was a second-team selection on several Big 12 lists, as was linebacker Nick Kwiatkoski, the Mountaineers' leading tackler with 86 stops,

including 54 solo tackles, two sacks, two forced fumbles and 6.5 tackles for loss. Linebacker Brandon Golson, also a first-year player, finished with a team-leading five forced fumbles to lead the Big 12, four sacks, seven tackles for loss and tallied 41 tackles.

Safety Karl Joseph earned All-Big 12 Conference honorable-mention accolades after finishing with 68 tackles, including 56 solo stops, three tackles for loss, four fumble recoveries, two forced fumbles and four pass breakups. Linebacker Jared Barber had 71 tackles, including five for loss, while defensive end Kyle Rose finished with 49 tackles, including a sack, 8.5 tackles for loss and had a fumble recovery.

Freshman receiver Daikiel Shorts showed promise, tying Sims for the team lead with 45 catches, to go with 495 yards and two touchdowns, Kevin White led the receiving corps with five touchdowns and Mario Alford came on strong late, averaging 20.4 yards per catch, with 552 yards and two touchdowns.

The Mountaineers started the season winning two of its first three games over William & Mary (24-17) and Georgia State (41-7). Against William & Mary, Paul Millard completed 19-of-25 for 237 yards and a touchdown in his first collegiate start, Sims ran for 120 yards in his first game at WVU, and Shorts finished with a team-high seven catches for 63 yards, but the Mountaineers needed 17 second-half points to beat the Tribe after being down by 10 at halftime.

Sandwiched between the two wins was the Big 12 Conference opening game at Oklahoma. A 75-yard run by Smith gave the Mountaineers the early lead, but it was short-lived, as the Sooners used a 316-yard rushing attack and 16 straight points to lead them to the victory. White finished with a game-high seven catches for 80 vards.

Ford Childress saw his first action as the starting signal caller against Georgia State, completing 25-of-41 passes for 359 yards and three touchdowns. Sims once again was strong for the Mountaineers with 116 yards on 18 carries and a touchdown. KJ Myers led all receivers with six catches for 64 yards, and Shorts collected 88 yards receiving.

Unfortunately, Childress' season ended the next week, as he sustained a season-ending

arm injury in a shutout loss against Maryland.

Then came the emergence of Clint Trickett for the conference home opener against Big 12 preseason favorite, Oklahoma State. Even though his shoulder was injured before half, Trickett finished the game, completing 24-of-50 passes for 309 yards and a touchdown to lead the Mountaineers to a 30-21 upset of then No. 11-ranked OSU.

Sims finished with 60 yards rushing and a touchdown and had five catches for 82 yards. Ronald Carswell and Shorts contributed five catches each. The Mountaineer defense forced three turnovers, including two interceptions, had nine tackles for loss and 10 pass breakups. Jared Barber led the WVU defense with nine tackles and Travis Bell and Cook each contributed eight tackles. Golson finished with a sack, two tackles for loss and a forced fumble and Ishmael Banks turned an interception into a 58-yard touchdown return.

Sitting at 3-2, the Mountaineers traveled to Waco, Texas, to face Baylor. The Bears put a





decisive victory together that night to proclaim their stake as a dominant team not only in the Big 12 but in the nation. The Mountaineer defense finished with four turnovers, including three interceptions. Barber registered a gamehigh 11 tackles, and Cook finished with nine solo tackles, including a sack, an interception and took a lateral from a Bell interception and returned it 32 yards for a touchdown.

The Mountaineers came home to face Texas Tech, but a big Red Raider second-half comeback spoiled Homecoming, 37-27.

Trailing 13-0, West Virginia came to life in the second quarter, scoring 20 straight points, taking a 20-13 lead, on a Smith 38-yard run, a four-yard pass from Trickett to Sims and two Lambert field goals. After a third Texas Tech field goal cut the WVU lead to four in the middle of the third quarter, Smith scored his second touchdown of the game on a 12-yard run, giving the Mountaineers' an 11-point lead with 4:36 left in the third quarter.

The Red Raiders then put the stranglehold on the Mountaineer offense, holding it scoreless the rest of the way to take the victory. Two rushing touchdowns and a touchdown reception gave Tech the 10-point come-from-behind victory.

WVU headed to Manhattan, Kan., to try to turn its fortunes around, but once again, the early lead enjoyed by the Mountaineers was short-lived, and the result was the same. Leading 12-7 in the third quarter, the Mountaineers saw Kansas State roar back to score 28 unanswered points for the victory.

Each game became more important as the Mountaineers needed wins to qualify for a bowl berth, and it was no different for TCU as WVU invaded Fort Worth in early November. After an early Lambert field goal, TCU scored 17 straight points and looked to be in control. However, a 31-yard run by Sims midway through the second quarter stopped the bleeding and pulled the Mountaineers within seven.

TCU intercepted Trickett for the second time at the end of the third quarter and returned it to the two-yard line and were set to increase its lead to two touchdowns, when Trevone Boykin took the snap and was headed around the right side when WVU's Isaiah Bruce belted him and forced a fumble.

That was the break the Mountaineers needed as they embarked on a 17-point scoring streak, giving them a 10-point lead midway through the final stanza. After a second Lambert field goal at the beginning of the quarter, Cody Clay was on the receiving end of his first touchdown of the season set up by a second straight TCU turnover and a third straight Horned Frog turnover sparked a 13-yard scoring reception by Sims.

However, TCU wasn't done and marched down the field and scored with just over three minutes left in the game, and then went 39 more yards in the final 1:19 to tie the game on a field goal from 45-yards out with just 19 seconds left.

The overtime period belonged to the Mountaineers as the defense pushed the Horned Frogs back and forced them to try an unsuccessful 62-yard field goal, before Lambert converted the game winner from 34-yards.

Riding a five-game win streak and looking to aid its Big 12 Championship cause, Texas came to Morgantown on Nov. 9. West Virginia started strong in its upset bid, scoring nine points on a safety and a three-yard run by Sims, before the Longhorns returned the favor, scoring the next 10 points to take a one-point lead in the second quarter.

Two more touchdowns by Sims and a Lambert field goal gave WVU a 10-point cushion midway through the third quarter, before Texas struck again for two touchdowns, giving the Longhorns their second lead of the game, 30-26, at the end of the third quarter.

Back-and-forth the game went throughout the fourth quarter. First, WVU scored on an eight-yard run by Smith to give the Mountaineers the lead, before Texas took it back on its next drive with a 10-yard pass play from Case McCoy to Jaxon Shipley. Less than a minute later, West Virginia regained the lead when Millard found Alford on a quick slant, and he raced 72 yards into the end zone, giving WVU the slim three-point lead midway through the fourth quarter.

WVU then had to run the final 6:34 off the clock to earn the hard-fought victory. After gaining a first down, the Mountaineers could not convert a second-and-one and a third-and-one and were forced to punt. A 30-yard punt set Texas up with 2:35 left in the game and 57 yards for either a field goal to tie or a touchdown for the win. The Longhorns converted a 4th-and-7 on their way down to the seven-yard line, where the WVU defense held,





forcing a 24-yard game-tying field goal with seconds left.

Texas got the ball first in overtime. The Mountaineer defense held on the first two downs, before a 14-yard pass play took the Longhorns down to the five-yard line. Three plays later, Texas found the end zone. Then West Virginia rode an Alford reverse 20 yards to the five-yard line, before two incomplete passes and an interception ended the game for WVU.

With its proverbial back against the wall, the Mountaineers had to win both remaining games to earn the bowl bid. Kansas, who struggled all year, had other plans, and rode James Sims, to 211 rushing yards and three touchdowns en route to the 31-19 upset victory. Millard replaced the injured Trickett and finished 24-of-43 for 245 yards and two touchdowns, and Sims ran for 99 yards and scored two touchdowns. Clarke led WVU with 10 tackles, including two for loss, and Kwiatkoski finished with eight tackles, including 1.5 tackles for loss and recovered a fumble.

West Virginia returned home to play its final game of the season against Iowa State in hopes of finishing with a win to honor its 14 seniors. The Mountaineers took a 31-14 halftime lead on two Sims touchdown runs,

a White 17-yard touchdown reception from Trickett and a 38-yard fumble return by Joseph.

However, Iowa State outscored WVU 24-7 in the fourth quarter, including a 19-yard touchdown pass with a minute left in regulation to tie the game and force the third overtime game for West Virginia in its last four games.

The game remained tied after two overtimes, and Justin Coleman, who tied the game in regulation, caught the winning touchdown on the first play of the third overtime period and the Cyclones converted the two-point conversion. WVU, like in its game against Texas, moved down to the three-yard line on its first offensive play, but two runs each netted negative yards, an incomplete pass and a completed pass that was stopped at the two-yard line thwarted the Mountaineers chances.

The inexperience, inconsistency and injuries slowed the Mountaineers the entire season, but enough experience was established throughout the year to give the program positive building blocks to forge a solid foundation that will prove beneficial heading into the 2014 season.

# **2013 Statistical Totals**

Date Opponent A31 WILLIAM & MARY S7 at Oklahoma * S14 GEORGIA STATE S21 vs. Maryland #	Result Scor W 24-1 L 7-16 W 41-7 L 0-37	7 56,350 8 84,692 7 57,440	Scoring By Quarte West Virginia Opponents	ers 1 <sup>st</sup> 2 <sup>nd</sup> 81 77 99 112	<b>3</b> <sup>rd</sup> 44 65	<b>4</b> <sup>th</sup> 105 103	<b>OT</b> 9 21	<b>Total</b> 316 400
S28 #11 OKLAHOMA STATE*	W 30-2	,	Rushing	GP	Att.	Net	Avg.	TD Long
O5 at #17 Baylor *	L 42-7	,	Sims, Charles	12	208	1,095	5.3	11 76
O19 #16 TEXAS TECH *	L 27-3	7 54,084	Smith, Dreamius	12	103	494	4.8	5 75
O26 at Kansas State *	L 12-3	,	Smallwood, Wende		39	221	5.7	1 38
N2 at TCU *	W 30-27 (	,	Alford, Mario		5	47	9.4	0 24
N9 TEXAS *	L 40-47 (	,	Davis, Vernon		4	35	8.8	0 18
N16 at Kansas * N30 IOWA STATE *	L 19-3 L 44-52 (3	,	Garrison, Dustin Thompson, Jordan.		4 1	19 6	4.8 6.0	0 14 0 6
NOO IOWASTATE	L 44-32 (C	001) 00,700	Molinari, Mike		1	4	4.0	0 4
* - Big 12 Conference Game			TEAM		7	-15	-2.1	0 0
# - M&T Bank Stadium, Baltimore,	Md.		Trickett, Clint		36	-29	-0.8	1 12
			Childress, Ford		6	-41	-6.8	0 3
Team Statistics	WVU	OPP	Millard, Paul		13	-52	-4.0	0 3
SCORING		316 400	Totals		427	1,784	4.2	18 76 23 80
Points Per Game FIRST DOWNS		33.3 254	Opponents	12	519	2,300	4.4	23 60
Rushing		103	Passing	CmpAt	tInt.	Pct.	Yards	TD Long
Passing		136	Trickett, Clint			52.8	1,605	7 76
Penalty	27	15	Millard, Paul	93-168	3-6	55.4	1,122	6 72
RUSHING YARDAGE	,	2,300	Childress, Ford			57.1	421	3 45
Yards gained rushing	,	2,620	TEAM			0.0	0	0 0
Yards lost rushing		320	Totals			54.2	3,148	16 76 24 73
Rushing Attempts Average Per Rush		519 4.4	Opponents	244-40	1-12	60.8	3160	24 73
Average Per Game		191.7	Total Offense	Plavs	Rush/	Pass	Tot	tal Avg.
TDs Rushing		23	Trickett, Clint	. ,	-29/1		1,5	•
PASSING YARDAGE		3,160	Sims, Charles	208	1,09	5/0	1,0	95 91.2
Comp-Att-Int	252-465-16	244-401-12	Millard, Paul		-52/1		1,0	
Average Per Pass		7.9	Smith, Dreamius		494		49	
Average Per Catch		13.0	Childress, Ford		-41/4		38	
Average Per Game TDs Passing		263.3 24	Smallwood, Wende Alford, Mario		221 47		22 4	
TOTAL OFFENSE		5,460	Davis, Vernon		35		3	
Total Plays		920	Garrison, Dustin		19		19	
Average Per Play		5.9	Thompson, Jordan.	1	6/		6	
Average Per Game		455.0	Molinari, Mike		4/		4	
KICK RETURNS: #-Yards		42-963	TEAM		-15		-1	
PUNT RETURNS: #-YardsINT RETURNS: #-Yards		29-147 16-230	Totals Opponents		1,784/ 2,300/	,	4,9 5,4	
KICK RETURN AVERAGE		22.9	Орроненали	520	2,000/	0,100	3,4	00 455.0
PUNT RETURN AVERAGE		5.1	Receiving	No.	Yards	s Avg	g. TI	D Long
INT RETURN AVERAGE		14.4	Shorts, Daikiel		495	11.		
FUMBLES-LOST		28-16	Sims, Charles		401	8.8		
PENALTIES-Yards		86-720	White, Kevin		507	14.		
Average Per Game PUNTS-Yards		60.0 68-2,701	Alford, Mario Thompson, Jordan.		552 178	20. 7.7		
Average Per Punt	,	39.7	Carswell, Ronald		413	20.		
Net punt average		37.4	McCartney, Ivan		160	13.		
KICKOFFS-Yards	60-3,771	78-4,867	Smallwood, Wende		132	12.		
Average Per Kick		62.4	Myers, KJ		111	10.		
Net kick average		42.4	Clay, Cody		73	8.1		
TIME OF POSSESSION/Game		31:41	Mathis, Devonte		82	11.		
3RD-DOWN Conversions 3rd-Down Pct		85/199 43%	Davis, Vernon Smith, Dreamius		33 11	6.6 5.5		
4TH-DOWN Conversions		6/8	Totals		3148			
4th-Down Pct		75%	Opponents		244	316		
SACKS BY-Yards		28-170						
MISC YARDS		-5	Punt Returns	No.	Yds		Avg	TD Long
TOUCHDOWNS SCORED		48	Thompson, Jordan.		18		1.8 7.5	0 7
FIELD GOALS-ATTEMPTS ON-SIDE KICKS		21-29 0-0	Carswell, Ronald TEAM		45 -15		7.5 15.0	0 22 0 0
RED-ZONE SCORES		(50-60) 83%	Snow, Jewone		15		15.0	0 0
RED-ZONE TOUCHDOWNS	` ,	(32-60) 53%	Alford, Mario		-2		-2.0	0 0
PAT-ATTEMPTS		(47-47) 100%	Totals		61		3.2	0 22
ATTENDANCE	317,459	255,498	Opponents	29	147	7	5.1	0 36
Games/Avg Per Game		5/51,100						
Neutral Site Games		1/55,677						
			1					

Field Goals	Att.	Pct.	1-39	40-49	50+	Lg Blk
Lambert, Josh	17-23	73.9	11-12	5-6	1-5	50 2
FG SEQUENCE	10	loct V	irginia		Onno	nents
William & Mary						),42
Oklahoma			<i>22)</i>	(/		),(32),35
Georgia State			3 (33)	(-	++),(∠ 1	),(UZ),UU -
Maryland					(50) (3	- 86),(30)
Oklahoma State	(45)	50.34	(27) (3	24)		,23
Baylor	(+3)	,50,04	·,( <i>∠1</i> ),(∪	,¬,		,20 ),37
Texas Tech			(30)			36),(26)
Kansas State					(= 1),(0	-
TCU					(22).(	45),62
Texas				(3		,(29),(24)
Kansas		,	,	(-		25)
Iowa State				) 42.	28,(31	),(40),(26)
	`	,, ,,	,,,			,,, ,,, ,
Numbers in (parenthes	ses) inc	licate	field go	al was r	nade.	
PUNTING	No. Y	ds	Avg L	ong T	B FC	I20 Blkd
O'Toole, Nick			44.1	68	5 23	22 0
Totals			44.1	68	5 23	22 0
Opponents	.68 27	701	39.7	64	5 23	22 1
				DAT		
Scoring T	D F	G	Kick	PAT Rush	Rec I	Pass Pts
Lambert, Josh			35-36	0-0	0	0-0 86
Sims, Charles1			0-0	0-0	Ö	0-0 84
White, Kevin			0-0	0-0	Ö	0-0 30
Smith, Dreamius		0	0-0	0-0	0	0-0 30
Carswell, Ronald	2 0-	0	0-0	0-0	0	0-0 12
Shorts, Daikiel		0	0-0	0-0	0	0-0 12
Alford, Mario	2 0-	0	0-0	0-0	0	0-0 12
Joseph, Karl		0	0-0	0-0	0	0-0 12
Clay, Cody			0-0	0-0	0	0-0 6
Smallwood, Wend			0-0	0-0	0	0-0 6
Banks, Ishmael			0-0	0-0	0	0-0 6
Cook, Darwin			0-0	0-0	0	0-0 6
McCartney, Ivan	1 0-		0-0	0-0	0	0-0 6
Trickett, Clint			0-0	0-0	0	0-0 6
TEAM Millard, Paul			0-0	0-0 0-0	0	0-0 2 0-2 0
Totals3			0-0 <b>35-36</b>	0-0 0-0	0	0-2 316
Opponents4			17-47	0-0	1	1-1 400
	-				-	
Kick Returns	No		Yds	Avg	TD	Long
Smallwood, Wendell			541	18.0	0	38
Alford, Mario			229	20.8	0	43
Carswell, Ronald			131	18.7	0	38
Sims, Charles			53	13.2	0	16
Davis, Vernon			14 16	14.0	0	14
Bruce, Isaiah  Totals			984	0.0 <b>18.6</b>	0 <b>0</b>	16 <b>43</b>
Opponents			963	22.9	0	52
• •					-	
Fumble Returns	No		Yds	Avg	TD	- 3
Bruce, Isaiah	1		0	0.0	0	0
Joseph, Karl			38	38.0	2	38
Totals Opponents			38 27	19.0 27.0	2 0	38 27
Opponents	1		21	21.0	U	21

Interceptions Cook, Darwin Kwiatkoski, Nick Banks, Ishmael Joseph, Karl Bell, Travis	3 2 1	Yds 65 13 58 11 -1	Avg 16.2 4.3 29.0 11.0 -1.0	<b>TD</b> 1 0 1 0 0	Long 32 8 58 11 0
Worley, Daryl		37	37.0	0	37
Totals Opponents		183 230	15.2 14.4	2 1	58 54
Орроненкъ	10	230	14.4	'	34
All-Purpose	Rush/Rec	PR/	KR/IR	Total	Avg.
Sims, Charles			53/0	1,549	129.1
Smallwood, Wend			41/0	894	74.5
Alford, Mario			229/0	826	68.8
Carswell, Ronald			131/0	589	73.6
White, Kevin			0/0	507	46.1
Smith, Dreamius			0/0	505	42.1
Shorts, Daikiel			0/0	495	41.2
Thompson, Jordan			/0/0	202	20.2
McCartney, Ivan			0/0	160	14.5
Myers, KJ			0/0	111	9.2
Davis, Vernon			14/0	82	13.7
Mathis, Devonte			0/0	82	10.2
Clay, Cody			0/0	73	6.1
Cook, Darwin			0/65	65	5.9
Banks, Ishmael			0/58	58	4.8
Worley, Daryl			0/37	37	3.4
Garrison, Dustin			0/0	19	6.3
Bruce, Isaiah			16/0	16	1.5
Snow, Jewone	0/0		/0/0	15	1.7
Kwiatkoski, Nick			0/13	13	1.3
Joseph, Karl			0/11	11	0.9
Molinari, Mike			0/0	4	0.3
Bell, Travis			0/-1	-1	-0.1
Trickett, Clint			0/0	-29	-3.6
TEAM			5/0/0	-30 -41	-3.3 -20.5
Childress, Ford Millard, Paul			′0/0 ′0/0	-41 -52	-20.5 -7.4
Total			84/183	6,160	13.3
Opponents			63/230	6,800	566.7
орронония	,000.0,100		00,200	0,000	
	o. Yds Avç			etn Ne	t YdLn
Molinari, Mike 5			1		
O'Toole, Nick 6			0		
Totals 6	,			63 39.	
Opponents7	8 4,867 62.4	4 23	2 9	84 42.	4 22

Def	Defense					Sacks	Pass [	Fumbl	Blkd.				
		GP	Solo	Ast.	Total	TFL/Yds	No./Yards	Int./Yards	BrUp.	Rcv./Yds.	FF	Kick	Saf.
35	Kwiatkoski, Nick	10	54	32	86	6.5/20	2/14	3/13		1/0	2		
<u> 25</u>	Cook, Darwin	11	55	19	74	4/19	1/7	4/65	3	2/0			
33	Barber, Jared	10	43	28	71	5/14			2	1/0	1		
8	Joseph, Karl	12	56	12	68	3/11		1/11	4	4/38	2		
<u>93</u>	Rose, Kyle	12	29	20	49	8.5/31	1/7		11	1/0			
<u>98</u>	Clarke, Will	12	36	13	49	17/77	6/44		3	1/0	1		
<u>90</u>	Rowell, Shaq	12	22	25	47	4/7							<u> </u>
26	Bell, Travis	12	38	7	45	1/3		1/-1	4				
7	Worley, Daryl	11	36	9	45	3/6		1/37	5				
<u>31</u>	Bruce, Isaiah	11	26	17	43	5/18				2/0	3		
2	Golson, Brandon	12	31	10	41	7/48	4/38		2		5		
<u>47</u>	Rigg, Doug	8	24	15	39	2.5/10	1/7		3				
<u>34</u>	Banks, Ishmael	12	28	4	32	0		2/58	11	1/0			
9	Dillon, KJ	9	23	5	28	3/8			6	1/0			
<u>53</u>	Anderson, Tyler	12	9	9	18	0.5/1							
<u>99</u>	Hyman, Dontrill	12	8	10	18	3.5/12			11	1/0			
<u>24</u>	Tyler, Jeremy	8	12	5	17	3/8			11		1		
<u>45</u>	Kinsey, Eric	10	8	7	15	3/7	1/4		11				
<u>18</u>	Gross, Marvin	11	9	5	14	1.5/7							
<u> 16</u>	Chestnut, Terrell	10	7	3	10						1		
<u>43</u>	Harper, Jarrod	12	6	4	10						11		
<u>37</u>	Tonkery, Wes	5	6	3	9								
<u>2C</u>	Rumph, Ricky	9	3	3	6								
<u>49</u>	Howard, Darrien	4	4	2	6								
27	Marable, W.	9	4	1	5		•						<del></del>
<u>97</u>	Nwachukwu, Noble	9	4	1	5	1/8	1/8				1		<del></del>
<u>30</u>	Arndt, Justin	9	3	2	5		•						<del></del>
<u>56</u>	Snow, Jewone	9	44		4							1	<del></del>
92	Demko, Trevor	8	2	2	4	1/1							<del></del>
4	Smallwood, Wendell	12	2	1	3								<del></del>
48	Molinari, Michael	12	2	1	3		•				•		
14	Millard, Paul	7	2	1	3		•				•		
22	Williams, Avery	6	2	1	3		•				•	1	
3	Sims, Charles	12	3		3		•				•		
20	Napoleon, Brandon	10	2	1	3		•			1/0	•		
<u>95</u>	Brown, Christian	4	1	2	3				•		•		
<u>13</u>	Walters, Sean	12	3		3		•				•		
85	McCartney, Ivan	11	1	1	2	•	•						
67	Spain, Ouinton	12	2		2		•				•	•	
<u>11</u>	White, Kevin	11	2		2								<del></del>
<u>32</u>	Nash, Carlton	6	1		1		•				•	•	
<u>79</u>	Kindler, Nick	12		1	1								<del></del>
9	Trickett, Clint	8	1		1								<del></del>
64	Glowinski, Mark	12	1		1	•	•	•	· ·		· · ·	· ·	<del></del> -
<u>42</u>	Hope, Garrett	11	11		1								
87	DePalma, John	12	•	1	1		•				•	•	
<u>70</u>	Gayeski, James	1	•	1	1	•	•		•	•		•	
<u>17</u>	Ezemma, Dozie	1	•			•	•		•	•		•	
<u>TM</u>	TEAM	9	•				•				•	•	1
	Totals	12	616	284	900	83/316	16/111	12/183	37	16/38	18	2	1
	Opponents	12	-	-		-	28/170	16/230	57	24	16/27	19	3

# **2014 Season Review**

West Virginia played the toughest schedule in school history during the 2014 season, facing five teams ranked in the Top 12 nationally.

However, facing such a tough schedule still didn't hinder WVU from showing improvement, as it finished with a 7-6 record, had a 5-4 mark in its third year in the Big 12 Conference, its highest conference finish, and made an appearance in the AutoZone Liberty Bowl.

Kevin White and Josh Lambert were finalists for national awards and Clint Trickett was a national semifinalist.

Mario Alford, Dravon Henry, Lambert and White earned numerous All-America accolades, six players were named to the All-Big 12 Conference teams and seven players were named to the Academic All-Big 12 team.

The defense showed marked improvement, especially in the area of opponent third-down efficiency, as the Mountaineers held the opposition to 31 percent for the season, ranking No. 9 nationally, including 29 percent in conference games. They also finished No. 15 nationally in average amount of three-and-out drives each game, registering 4.5 per game and No. 28 in passing efficiency defense.

The defense had season high performances of four sacks against Baylor and three against Texas A&M and had four games with seven or more tackles for loss, including 10 at Maryland

and against Kansas State.

Nick Kwiatkoski led the defense with 103 tackles and 11.5 tackles for loss, Karl Joseph finished with 92 tackles, 4.5 tackles for loss and a team-leading three forced fumbles. Shaq Riddick led the team with seven sacks and had 11 tackles for loss, and KJ Dillon and Daryl Worley finished with a team-leading three interceptions.

West Virginia opened its season with a hardfought 33-23 loss to No. 2 Alabama in Atlanta at the Chick-fil-A Kickoff Game. White had his coming out party on the national stage, finishing with 143 yards receiving and a touchdown. Trickett also put up big numbers with 365 yards on 29 completions and a touchdown.

Down by seven points and time running out in the first half, WVU's Alford tied the game with a 100-yard kickoff return, the eighth-such performance in school history. Alabama responded with a field goal to take a three-point lead at the half, then scored first in the second half with a touchdown to run its lead to 10 points. Single field goals by each team in the third and fourth quarters concluded the scoring.

The Mountaineers evened their record with a 54-0 win over Towson, the 2013 FCS national runner-up. Trickett and White again were impressive, finishing with 348 yards on 35 completions and two touchdowns and having 10 catches for 101 yards, respectively. WVU





ran for 251 yards and five touchdowns, giving the home team more than 600 yards of total offense and scoring seven touchdowns. Joseph had a season-high 18 tackles and Worley and Kwiatkoski added 11 tackles each to lead the defense.

The next week, West Virginia won its second straight game with a 40-37 thriller at Maryland, as Lambert hit a 47-yard field goal as time expired, the first of his two game-winning field goals for the season.

The offense flexed its muscles against the Terps, running 108 plays and totaling 694 yards. Trickett earned national player of the week honors, throwing for 511 yards, the second-most in school history and four touchdowns. White and Alford had impressive games, finishing with 216 yards, third-highest total in WVU history on a then career-best 13 catches and having 131 yards on 11 catches and two touchdowns, respectively.

The Mountaineers took a 28-6 lead with 6:09 left in the first half on two passing touchdowns to Alford, one to White and a one-yard run by Rushel Shell, looking like they were going to run away. The Terps roared back with two

touchdowns before halftime and a 75-yard touchdown run to open the second half to cut the WVU lead to one.

West Virginia upped its advantage to 10 points to end the third quarter, but Maryland tied the game with 9:43 left. WVU held the ball for the final 2:35, before hitting the game-winning field goal. Kwiatkoski finished with game-high tackle honors with 12, including 10 solo stops and tied for a game-high three tackles for loss.

No. 4 Oklahoma, the Mountaineers' second Top-10 opponent in three games, came to town to open conference play, and behind 242 yards rushing by freshman Samaje Perine, left with a 45-33 win. Tied 24-24 at the half, the Sooners rode a strong running game to victory.

Trickett threw for 376 yards and two touch-downs, White finished with 173 receiving yards on 10 catches and a touchdown and Alford had 101 yards on seven receptions and a touchdown. Joseph led the defense with a game-high 13 tackles and a forced fumble, and Tonkery had eight tackles, including six solo stops and a team-high 1.5 tackles for loss.

West Virginia went 4-0 in October, running its record to 6-2 and 3-1 in the conference standings, earning a No. 20 national ranking, heading into November.

WVU scored a 33-14 Homecoming win over Kansas for its third victory and evened its conference record at 1-1. Lambert hit three field goals, Shell ran for a game-high 113 yards and a touchdown, Trickett completed 20 passes for 302 yards and a touchdown and White collected six receptions for 132 yards and a touchdown.

Lambert hit a 53-yard field goal, the second longest in school history to give WVU a 26-0 halftime lead en route to the 19-point victory. Alford ran 94 yards for his second kickoff return for a touchdown on the season.

The next week at Texas Tech, Lambert nailed his second game-winner as time expired in a 37-34 win. The 55-yarder tied for the longest field goal in school history and was the longest by a Mountaineer on the road.

WVU was down by two touchdowns early in the fourth quarter before mounting its comeback. A 26-yard Trickett pass to White and oneyard Shell run tied the game at 34-34 with just over two minutes remaining.

The Mountaineer defense held Texas Tech

in six plays, giving the ball back to the offense with :52 seconds left. WVU drove 42 yards to set up the game-winning field goal with three seconds left.

West Virginia set a school record for having two runners and two receivers finish with more than 100 yards each. Wendell Smallwood finished with 123 yards rushing, and Shell had 110 yards and two touchdowns. White finished with 123 receiving yards on 13 catches and a touchdown, and Jordan Thompson hauled in six passes for 109 yards and a touchdown.

Kwiatkoski finished with a team-high 11 tackles, including nine solo tackles and two tackles for loss, and Joseph added seven unassisted tackles.

The Mountaineers came home to face their third Top-five opponent, Baylor, who was undefeated and had the top offense in the nation. Trickett once again had a big performance, finishing with 322 yards passing on 23 completions and three touchdowns. White had 132





yards on eight catches and scored two touchdowns, and Lambert hit two field goals, including the second longest in school history from 54 yards. With the 54-yard field goal, he tied Paul Woodside for most 50-yard WVU field goals hit in a season.

Riddick had five tackles, including a seasonhigh three sacks and four tackles for loss and Wes Tonkery had a team-high eight tackles. The defense finished with four sacks and had a season-high 10 tackles for loss.

The game was a back-and-forth affair for the first three quarters with each team holding the lead several times. Tied 27-27 heading into the fourth quarter, the Mountaineers scored the final 14 points on Trickett touchdown passes to White and Alford to earn the 41-27 victory. The defense had an outstanding second half, holding the Bears to seven points and 161 total yards.

Fresh off its appearance in the national polls, West Virginia hit the road to Stillwater, Oklahoma. Two second half touchdowns, including Henry's 52-yard fourth quarter interception return for a score, and two Lambert field goals led the Mountaineers from a four-point halftime advantage to the 34-10 win.

Wendell Smallwood led the ground game with 132 yards, and Alford was the top receiver with 136 yards on seven catches and a touchdown. Henry finished with two interceptions for the game, and the defense added two sacks and seven tackles for loss.

This game marked the end of two WVU record-setting streaks, as White's 100-yard receiving yard streak was snapped at seven games, and Trickett's streak of 300-yard passing games was halted at eight.

Attention then turned to No. 10 TCU, as the league-leading Horned Frogs came to Morgantown, along with ESPN College GameDay. It was GameDay's first visit since 2011 and second overall, making the atmosphere even more electric.

Even though the 31-30 outcome disappointed the West Virginia faithful, the game didn't. Three fumbles and two interceptions plagued WVU throughout the game, but when the dust settled, the Mountaineers held the lead through most of the second half only to lose as time expired.

The Mountaineers raced out to a 13-0 first quarter lead on a 23-yard Trickett to Alford pass and two Lambert field goals. TCU then made its run at the end of the second quarter and start to the third, scoring two touchdowns to take a one-point lead, 14-13.

The Mountaineers answered, scoring two touchdowns to take a 13-point lead with 6:36 left in the third quarter. WVU capped a seven-play drive with a five-yard run by Dreamius Smith. Then on TCU's first play on its next drive, the Horned Frogs completed a screen pass, before Terrell Chestnut knocked the ball loose, scooped it up and returned it 35 yards for the score.

After WVU held TCU on its following drive, another turnover set up the Horned Frogs on the WVU 28-yard line. Four plays later, a 23-yard scoring run cut the Mountaineer lead to 27-21 with just over two minutes left in the quarter.

On West Virginia's next possession, Trickett hit Alford for a 42-yard pass play, as WVU marched the ball down to the six-yard line, before Lambert hit his third field goal this one from 23 yards out, pushing the lead to nine points.

TCU cut the West Virginia lead to two points on its next possession, this time from six yards out. The Mountaineers were stopped on their next two possessions, giving the Frogs the ball at its 24-yard line with 2:07 left. TCU drove 56 yards on seven plays and won as time expired on a 37-yard field goal.

The emotional loss to TCU had lingering effects, as WVU dropped a 33-16 decision the next week at Texas. The Longhorns held a 24-3 halftime lead behind 266 yards of offense, including 178 on the ground.

WVU started the fourth quarter with a Smith nine-yard run to cut into the Longhorn lead, before a UT safety and a UT rushing touchdown secured the victory. Smith finished with a 100 yards rushing and a touchdown, and White set the school record with 16 receptions and collected 132 yards receiving.

Having dropped two straight, the Mountaineers had a rare home Thursday night contest against Kansas State. WVU was looking to regroup on senior night, playing against its fifth Top 12 team.

The Wildcats compiled a 17-3 halftime lead. However, WVU's first possession of the second half looked promising, as the Mountaineers moved to the K-State 27-yard line, before Trickett was intercepted. The Wildcats knocked Trickett out with a concussion and finished their drive with a 44-yard field goal.




Skyler Howard took over under center, leading the Mountaineers down the field and hitting White for a seven-yard touchdown to cut the Wildcat lead to 10 points midway through the third quarter.

After a third Kansas State field goal, West Virginia opened the fourth quarter with Howard's second touchdown pass, a 53-yarder to Alford to cut the deficit to six points halfway through the quarter. Both teams traded field goals to end the 26-20 Kansas State victory.

The Mountaineers closed the regular season at lowa State. In his first career start at WVU, Howard threw for 285 yards and three touchdowns. Shell ran for a career-high 146 yards and a touchdown, Alford led WVU with five catches for 86 yards and two touchdowns, and Lambert booted three field goals. With the three field goals, Lambert set the NCAA single-season record for most field goals of 40 yards or more (15).

Shell's 54-yard touchdown run opened the scoring, before Iowa State scored three touchdowns to take a 21-7 lead. Two Howard touchdown passes to Alford and two Lambert field goals propelled the Mountaineers from 14 down to a six-point halftime lead.





holding ISU to a 34-yard field goal. The offense did its part, scoring 10 points to post the 13-point victory. Howard completed his third touchdown pass from 15 yards to Shorts, and Lambert hit a 45-yarder to close the scoring.

Three Mountaineer defenders posted double-figure tackles, led by Tonkery's 12 stops, including a sack and 1.5 tackles for loss. Kwiatkoski and each finished with 11 tackles.

West Virginia's invite to the 56th AutoZone Liberty Bowl marked its third bowl invite during Holgorsen's tenure and the 12th in the last 13 years. The bowl matched Holgorsen with Texas A&M's Kevin Sumlin, Holgorsen's former boss at Houston.

A&M used a balance attack, running for 235 yards and passing for 294 yards. The Mountaineers collected 472 total yards, including 346 passing yards from Howard. He also threw three touchdowns. White, WVU's offensive MVP, closed his career with 129 yards on seven catches and a touchdown, and Alford closed out career with 57 yards on three catches and a touchdown. Lambert hit three field goals (32, 40, 31) to tie the NCAA record for most multiple field goal games in a season (10).

Offensive fireworks started early with both

teams combining for 34 first quarter points. After A&M scored on a 44-yard pass, WVU answered with a Lambert 32-yard field goal, a 45-yard pass play from Howard to Alford and a 35-yard interception return by KJ Dillon to take a 10-point lead.

The Aggies cut the WVU lead to three with a 40-yard touchdown pass with 1:28 left in the quarter, before Lambert hit his second field goal from 40-yards out to give the Mountaineers the six-point lead at the end of the first quarter.

The teams exchanged touchdowns at the beginning of the second quarter with the Aggies scoring on an 11-yard touchdown pass, and then White matching it, hauling in a 49-yard pass from Howard. A&M closed out the first half with a 14-yard rushing touchdown, giving the Aggies the one-point lead.

The Aggies scored the first 10 points of the second half to take an 11-point lead midway through the third quarter on a 26-yard field goal and scoring an 18-yard rushing touchdown.

Lambert's third field goal cut the A&M lead to eight points with 5:10 left in the third quarter, before A&M closed the quarter with a





touchdown, hitting on a pass from nine yards away, giving the Aggies a 15-point lead. WVU's Elijah Wellman provided the final outcome with a four-yard touchdown reception with 2:32 left in the game.

Dillon was named WVU's defensive MVP by the Liberty Bowl, finishing with five solo tackles, a pass breakup and the interception returned for a touchdown. Joseph led the defense with 10 tackles and forced a fumble.

The Mountaineers showed marked improvement in 2014, as they finished with seven wins, had their highest conference finish since joining the Big 12 three years ago and earned a trip to postseason play after missing it in 2013.

As a member of one of the best conferences in the nation, West Virginia once again will face another tough schedule in 2015. After taking another step in the building process, the Mountaineers look to continue the upward climb next season.

# **2014 Statistical Totals**

Date	Opponent		core	Attend.	Scoring By Qua							
^A30 S6	vs. (#2) Alabama TOWSON		3-33 54-0	70,502 56,414	West Virginia	<b>1</b> st 117	<b>2</b> <sup>nd</sup> 130	3 <sup>rd</sup> 71	4 <sup>th</sup> 117	Total 435		
S13	at Maryland		0-37	48,154	Opponents	82	130	91	56	359		
*S20	(#4) OKLAHOMA		3-45	61,908	Оррополю	02	100	01	00	000		
*04	KANSAS		3-14	52,164	Rushing		GP	Att.	Net	Avg.	TD	Long
*011	at Texas Tech	W 3	7-34	58,502	Shell, Rushel		12	176	788	4.5	7	54
*O18	(#4) BAYLOR	W 4	1-27	60,758	Smallwood, Wer			148	722	4.9	2	35
*O25	at Oklahoma State	W 3	4-10	59,124	Smith, Dreamius	;	13	80	451	5.6	5	62
*N1	(#10) TCU		0-31	61,190	Buie, Andrew		12	55	232	4.2	2	26
*N8	at Texas		6-33	95,714	Howard, Skyler.			22	140	6.4	0	24
*N20	(#12) KANSAS STATE		0-26	47,683	Garrison, Dustin			20	92	4.6	0	28
*N29	at Iowa State		7-24	50,059	Thompson, Jord	an	13	6	37	6.2	0	29
!D29	vs. Texas A&M 12 Conference Game	L 3	7-45	51,282	Crest, William Alford, Mario			5 2	27 14	5.4 7.0	1 0	13 19
	c-fil-A Kickoff Game, Atlanta	a Ga			Clay, Cody			1	4	4.0	0	4
	Zone Liberty Bowl, Memph				Wellman, Elijah.			2	4	2.0	Ö	2
		,			TEAM			4	-29	-7.2	Ö	0
Team 9	Statistics	WVU		OPP	Trickett, Clint			42	-106	-2.5	1	14
SCORI	NG	435		359	Totals			563	2,376	4.2	18	62
Point	s Per Game	33.5		27.6	Opponents		13	502	2,186	4.4	20	75
Point	s Off Turnovers	81		183								
	DOWNS			257	Passing		npAtt		Pct.	Yards	TI	_
	ing			99	Trickett, Clint				67.1	3,285	18	
	ing			135	Howard, Skyler.				50.9	829	8	
	lty			23	Crest, William				75.0	7	0	
	NG YARDAGE			2,186	TEAM				0.0 <b>63.7</b>	0 4 1 2 1	0 <b>2</b> 6	
	s gained rushings lost rushing			2,501 315	Totals Opponents				53.0	4,121 3,006	18	
	ing Attempts			502	Орропена	2	41-433	-12	33.0	3,000	10	, ,,
	age Per Rush			4.4	Total Offense	PI	lays	Rush	/Pass	To	tal	Avg.
	age Per Game			168.2	Trickett, Clint		-		3,285	3,1		289.0
	Rushing			20	Howard, Skyler.				/829	96		242.2
PASSII	NG YARDAGE	4,121		3,006	Shell, Rushel			78	8/0	78	88	65.7
Com	p-Att-Int	340-534-1	0	241-455-12	Smallwood, Wer				2/0	72		55.5
	age Per Pass			6.6	Smith, Dreamius				1/0	45		34.7
	age Per Catch			12.5	Buie, Andrew				2/0	23		19.3
	age Per Game			231.2	Garrison, Dustin				2/0	9:		7.7
	Passing			18	Thompson, Jord				7/0 7/7	3		2.8
	OFFENSE			5,192 957	Crest, William Alford, Mario				7/7 1/0	3. 1.		34.0 1.1
	age Per Play			5.4	Wellman, Elijah.				/0	4		0.3
Avera	age Per Game	499.8		399.4	Clay, Cody				/0	4		0.3
	RETURNS: #-Yards			49-1,094	TEAM				9/0	-2		-2.2
	RETURNS: #-Yards			17-232	Totals	1,	097	2,376	/4,121	6,4	97	499.8
INT RE	TURNS: #-Yards	12-106		10-110	Opponents	g	957	2,186	/3,006	5,1	92	399.4
	RETURN AVERAGE			22.3								
	RETURN AVERAGE			13.6	Receiving		No.	Yard				Long
	TURN AVERAGE	8.8		11.0	White, Kevin				7 13			68
	ES-LOST			13-2	Alford, Mario			945				79 50
	TIES-Yards			108-1,072	Thompson, Jord			598				56 50
	age Per Game 3-Yards			82.5 91-3,818	Smallwood, Wer Shorts, Daikiel			326 346				50 29
	age Per Punt			42.0	Shell, Rushel		21	140				19
	ount average			38.5	Smith, Dreamius	·············	11	41	3.			13
	FFS-Yards			75-4,588	Buie, Andrew		7	74	10			42
	age Per Kick			61.2	Clay, Cody			65	9.			21
	ick average			37.2	Gibson, Shelton		4	60	15	.0 0		4
TIME C	OF POSSESSION/Game	29:53		30:07	Myers, KJ		4	15	3.	8 0		5
3RD-D	OWN Conversions	97/229		65/207	Wellman, Elijah.			11	2.	8 1		10
	own Pct			31%	Davis, Vernon			38	19			26
	OWN Conversions			7/23	Garrison, D			15	7.			13
	own Pct			30%	Totals			4,12				79 77
	BY-Yards			31-228	Opponents		241	3,00	6 12	.5 18	5	77
	/ARDS HDOWNS SCORED			22 42								
	GOALS-ATTEMPTS			42 21-25								
	DE KICKS			0-1								
	ONE SCORES		%	(35-41) 85%								
	ONE TOUCHDOWNS	` ,		(24-41) 59%								
	TEMPTS			42-42) 100%								
		•	`	•								

Punt Returns	No.	Yds	Avg	TD	Long			
Thompson, Jordan		52	4.3	0	30			
Davis, Vernon		18	2.6	0	16			
Alford, Mario		-11	-5.5	0	0			
Myers, Jaylon		-11 -1	-0.5	0	0			
Shell, Rushel		3	3.0	0	3			
Worldy Dord	I	-1	-1.0	0	0			
Worley, Daryl								
Harper, Jarrod		18	18.0	0	0			
Totals.		78	3.0	0	30			
Opponents	17	232	13.6	3	76			
Field Goals Lambert, Josh 3		<b>ct. 1-39</b> 6.9 14-15	<b>40-49</b> 12-19	<b>50+</b> 4-5	<b>Lg Blk</b> 55 2			
FG SEQUENCE N	West Vir			Opponents ),(41),(27),(45)				
Towson			, ,,	-	,,,			
Maryland	43,(47	7)	(46	3),(41)	,(30)			
Oklahoma		,	`	(42)				
Kansas(42)				`- ′				
Texas Tech(4				(21),(2	25)			
Baylor				(38),(3				
Oklahoma State				(40),3	,			
TCU				(37)				
Texas				46,(39				
Kansas State			(36) 34		9),22,(32)			
Iowa State49			(00),04,	(34)	,, ,,			
Texas A&M				(26)				
TOXAG / IAIVI	(02),(40)	,(01)		(20)				
Numbers in (parenthese	,							
PUNTING No.	Yds	_	ong TB		I20 Blkd			
O'Toole, Nick 57	2383		59 2	21	24			
Totals 57	2383	110	59 2		24 0			
				21				
Opponents91	3818		71 12	23	29 1			
			71 12					
Opponents91	3818	42.0	71 12 PAT	23	29 1			
Opponents91 Scoring TE	3818 FG	42.0 Kick	71 12 PAT Rush	23 Rec F	29 1 Pass Pts			
Opponents91  Scoring TE Lambert, Josh0	3818 FG 30-39	<b>Kick</b> 45-45	71 12 PAT Rush 0-0	23 Rec F	29 1 Pass Pts 0-0 135			
Opponents	3818 FG 30-39 0-0	<b>Kick</b> 45-45 0-0	PAT Rush 0-0 0-0	23 Rec F	29 1  Pass Pts 0-0 135 0-0 78			
Scoring TE Lambert, Josh0 Alford, Mario13 White, Kevin10	3818 FG 30-39 0-0 0-0	<b>Kick</b> 45-45 0-0 0-0	PAT Rush 0-0 0-0 0-0	23 Rec F 0 0 0	29 1  Pass Pts 0-0 135 0-0 78 0-0 60			
Scoring TE Lambert, Josh0 Alford, Mario13 White, Kevin10 Shell, Rushel7	3818 FG 30-39 0-0 0-0 0-0	<b>Kick</b> 45-45 0-0 0-0 0-0	PAT Rush 0-0 0-0 0-0 0-0	23 Rec F 0 0 0	29 1  Pass Pts 0-0 135 0-0 78 0-0 60 0-0 42			
Opponents	3818 FG 30-39 0-0 0-0 0-0 0-0	<b>Kick</b> 45-45 0-0 0-0 0-0 0-0	PAT Rush 0-0 0-0 0-0 0-0 0-0 0-0	23 Rec I 0 0 0 0	29 1  Pass Pts 0-0 135 0-0 78 0-0 60 0-0 42 0-0 30			
Opponents	3818 FG 30-39 0-0 0-0 0-0 0-0 0-0	<b>Kick</b> 45-45 0-0 0-0 0-0 0-0 0-0	PAT Rush 0-0 0-0 0-0 0-0 0-0 0-0 0-0 0-0	23 Rec F 0 0 0 0 0 0 0 0 0 0 0	29 1  Pass Pts 0-0 135 0-0 78 0-0 60 0-0 42 0-0 30 0-0 12			
Opponents	3818 FG 30-39 0-0 0-0 0-0 0-0 0-0 0-0	<b>Kick</b> 45-45 0-0 0-0 0-0 0-0 0-0 0-0	PAT Rush 0-0 0-0 0-0 0-0 0-0 0-0 0-0 0-0 0-0 0-	23 Rec F	29 1  Pass Pts 0-0 135 0-0 78 0-0 60 0-0 60 0-0 42 0-0 30 0-0 12 0-0 12			
Opponents	3818 FG 30-39 0-0 0-0 0-0 0-0 0-0 0-0	<b>Kick</b> 45-45 0-0 0-0 0-0 0-0 0-0 0-0 0-0	PAT Rush 0-0 0-0 0-0 0-0 0-0 0-0 0-0 0-0 0-0 0-	23 Rec F	29 1  Pass Pts 0-0 135 0-0 78 0-0 60 0-0 42 0-0 30 0-0 12 0-0 12 0-0 12			
Opponents	3818 FG 30-39 0-0 0-0 0-0 0-0 0-0 0-0 0-0	<b>Kick</b> 45-45 0-0 0-0 0-0 0-0 0-0 0-0 0-0 0-0 0-0 0-	PAT Rush 0-0 0-0 0-0 0-0 0-0 0-0 0-0 0-0 0-0 0-	23 Rec F 0 0 0 0 0 0 0 0 0 0 0 0 0 0 0 0 0 0	29 1  Pass Pts 0-0 135 0-0 78 0-0 60 0-0 42 0-0 30 0-0 12 0-0 12 0-0 12 0-0 12			
Opponents	3818 FG 30-39 0-0 0-0 0-0 0-0 0-0 0-0 0-0	<b>Kick</b> 45-45 0-0 0-0 0-0 0-0 0-0 0-0 0-0 0-0 0-0 0-	71 12  PAT Rush 0-0 0-0 0-0 0-0 0-0 0-0 0-0 0-0 0-0 0-	23 Rec F 0 0 0 0 0 0 0 0 0 0 0 0 0 0 0 0 0 0	29 1  Pass Pts 0-0 135 0-0 78 0-0 60 0-0 42 0-0 30 0-0 12 0-0 12 0-0 12 0-0 12 0-0 6			
Opponents	3818  FG 30-39 0-0 0-0 0-0 0-0 0-0 0-0 0-0 0-0 0-0 0-	<b>Kick</b> 45-45 0-0 0-0 0-0 0-0 0-0 0-0 0-0 0-0 0-0 0-	71 12  PAT Rush 0-0 0-0 0-0 0-0 0-0 0-0 0-0 0-0 0-0 0-	23 Rec F 0 0 0 0 0 0 0 0 0 0 0 0 0 0 0 0 0 0	29 1  Pass Pts 0-0 135 0-0 78 0-0 60 0-0 42 0-0 30 0-0 12 0-0 12 0-0 12 0-0 12 0-0 6 0-2 6			
Opponents	3818 FG 30-39 0-0 0-0 0-0 0-0 0-0 0-0 0-0 0-0	<b>Kick</b> 45-45 0-0 0-0 0-0 0-0 0-0 0-0 0-0 0-0 0-0 0-	71 12  PAT Rush 0-0 0-0 0-0 0-0 0-0 0-0 0-0 0-0 0-0 0-	23 Rec F 0 0 0 0 0 0 0 0 0 0 0 0 0 0 0 0 0 0	29 1  Pass Pts 0-0 135 0-0 78 0-0 60 0-0 42 0-0 30 0-0 12 0-0 12 0-0 12 0-0 6 0-2 6 0-0 6			
Opponents	3818  FG 30-39 0-0 0-0 0-0 0-0 0-0 0-0 0-0 0-0 0-0 0-	<b>Kick</b> 45-45 0-0 0-0 0-0 0-0 0-0 0-0 0-0 0-0 0-0 0-	71 12  PAT Rush 0-0 0-0 0-0 0-0 0-0 0-0 0-0 0-0 0-0 0-	23 Rec F 0 0 0 0 0 0 0 0 0 0 0 0 0 0 0 0 0 0	29 1  Pass Pts 0-0 135 0-0 78 0-0 60 0-0 42 0-0 12 0-0 12 0-0 12 0-0 12 0-0 6 0-2 6 0-0 6			
Opponents	3818  FG 30-39 0-0 0-0 0-0 0-0 0-0 0-0 0-0 0-0 0-0 0-	<b>Kick</b> 45-45 0-0 0-0 0-0 0-0 0-0 0-0 0-0 0-0 0-0 0-	71 12  PAT Rush 0-0 0-0 0-0 0-0 0-0 0-0 0-0 0-0 0-0 0-	23 Rec F 0 0 0 0 0 0 0 0 0 0 0 0 0 0 0 0 0 0	29 1  Pass Pts 0-0 135 0-0 78 0-0 60 0-0 42 0-0 30 0-0 12 0-0 12 0-0 12 0-0 6 0-0 6 0-0 6 0-0 6			
Opponents	3818  FG 30-39 0-0 0-0 0-0 0-0 0-0 0-0 0-0 0-0 0-0 0-	<b>Kick</b> 45-45 0-0 0-0 0-0 0-0 0-0 0-0 0-0 0-0 0-0 0-	71 12  PAT Rush 0-0 0-0 0-0 0-0 0-0 0-0 0-0 0-0 0-0 0-	23 Rec F 0 0 0 0 0 0 0 0 0 0 0 0 0 0 0 0 0 0	29 1  Pass Pts 0-0 135 0-0 78 0-0 60 0-0 42 0-0 30 0-0 12 0-0 12 0-0 12 0-0 6 0-0 6 0-0 6 0-0 6 0-0 6			
Opponents	3818  FG 30-39 0-0 0-0 0-0 0-0 0-0 0-0 0-0 0-0 0-0 0-	<b>Kick</b> 45-45 0-0 0-0 0-0 0-0 0-0 0-0 0-0 0-0 0-0 0-	71 12  PAT Rush 0-0 0-0 0-0 0-0 0-0 0-0 0-0 0-0 0-0 0-	23 Rec F 0 0 0 0 0 0 0 0 0 0 0 0 0 0 0 0 0 0	29 1  Pass Pts 0-0 135 0-0 78 0-0 60 0-0 42 0-0 30 0-0 12 0-0 12 0-0 12 0-0 12 0-0 6 0-0 6 0-0 6 0-0 6 0-0 6 0-0 6			
Opponents	3818  FG 30-39 0-0 0-0 0-0 0-0 0-0 0-0 0-0 0-0 0-0 0-	<b>Kick</b> 45-45 0-0 0-0 0-0 0-0 0-0 0-0 0-0 0-0 0-0 0-	71 12  PAT Rush 0-0 0-0 0-0 0-0 0-0 0-0 0-0 0-0 0-0 0-	23 Rec F 0 0 0 0 0 0 0 0 0 0 0 0 0 0 0 0 0 0	29 1  Pass Pts 0-0 135 0-0 78 0-0 60 0-0 42 0-0 30 0-0 12 0-0 12 0-0 12 0-0 6 0-0 6 0-0 6 0-0 6 0-0 6 0-0 6 0-0 4 0-0 2			
Opponents	3818  FG 30-39 0-0 0-0 0-0 0-0 0-0 0-0 0-0 0-0 0-0 0-	Kick 45-45 0-0 0-0 0-0 0-0 0-0 0-0 0-0 0-0 0-0 0-	71 12  PAT Rush 0-0 0-0 0-0 0-0 0-0 0-0 0-0 0-0 0-0 0-	23 Rec F 0 0 0 0 0 0 0 0 0 0 0 0 0 0 0 0 0 0 0	29 1  Pass Pts 0-0 135 0-0 78 0-0 60 0-0 42 0-0 30 0-0 12 0-0 12 0-0 12 0-0 6 0-0 6 0-0 6 0-0 6 0-0 6 0-0 6 0-0 4 0-0 2 0-0 4 0-0 2 0-0 4 0-0 2			
Opponents	3818  FG 30-39 0-0 0-0 0-0 0-0 0-0 0-0 0-0 0-0 0-0 0-	<b>Kick</b> 45-45 0-0 0-0 0-0 0-0 0-0 0-0 0-0 0-0 0-0 0-	71 12  PAT Rush 0-0 0-0 0-0 0-0 0-0 0-0 0-0 0-0 0-0 0-	23 Rec F 0 0 0 0 0 0 0 0 0 0 0 0 0 0 0 0 0 0	29 1  Pass Pts 0-0 135 0-0 78 0-0 60 0-0 42 0-0 30 0-0 12 0-0 12 0-0 12 0-0 6 0-0 6 0-0 6 0-0 6 0-0 6 0-0 6 0-0 4 0-0 2			
Scoring TE Lambert, Josh	3818  FG 30-39 0-0 0-0 0-0 0-0 0-0 0-0 0-0 0-0 0-0 0-	42.0  Kick 45-45 0-0 0-0 0-0 0-0 0-0 0-0 0-0 0-0 0-0 0-	71 12  PAT Rush 0-0 0-0 0-0 0-0 0-0 0-0 0-0 0-0 0-0 0-	23  Rec F 0 0 0 0 0 0 0 0 0 0 0 0 0 0 0 0 0 0 0	29 1  Pass Pts 0-0 135 0-0 78 0-0 60 0-0 42 0-0 12 0-0 12 0-0 12 0-0 6 0-0 6 0-0 6 0-0 6 0-0 6 0-0 6 0-0 4 0-0 2 0-0 4 0-0 2 0-0 4 0-0 2 0-0 4 0-0 2 0-0 4 0-0 359			
Opponents	3818  FG 30-39 0-0 0-0 0-0 0-0 0-0 0-0 0-0 0-0 0-0 0-	42.0  Kick 45-45 0-0 0-0 0-0 0-0 0-0 0-0 0-0 0-0 0-0 0-	71 12  PAT Rush 0-0 0-0 0-0 0-0 0-0 0-0 0-0 0-0 0-0 0-	23  Rec F 0 0 0 0 0 0 0 0 0 0 0 0 0 0 0 0 TD	29 1  Pass Pts 0-0 135 0-0 78 0-0 60 0-0 42 0-0 12 0-0 12 0-0 12 0-0 6 0-0 6 0-0 6 0-0 6 0-0 6 0-0 6 0-0 6 0-0 4 0-0 2 0-0 4 0-0 2 0-0 2 435 0-0 359  Long			
Opponents	3818  FG 30-39 0-0 0-0 0-0 0-0 0-0 0-0 0-0 0-0 0-0 0-	42.0  Kick 45-45 0-0 0-0 0-0 0-0 0-0 0-0 0-0 0-0 0-0 0-	71 12  PAT Rush 0-0 0-0 0-0 0-0 0-0 0-0 0-0 0-0 0-0 0-	23  Rec 6 0 0 0 0 0 0 0 0 0 0 0 0 0 0 0 0 0 TD 2	29 1  Pass Pts 0-0 135 0-0 78 0-0 60 0-0 42 0-0 12 0-0 12 0-0 12 0-0 12 0-0 6 0-0 6 0-0 6 0-0 6 0-0 6 0-0 6 0-0 6 0-0 6 0-0 2 0-2 435 0-0 359  Long			
Opponents	3818  FG 30-39 0-0 0-0 0-0 0-0 0-0 0-0 0-0 0-0 0-0 0-	42.0  Kick 45-45 0-0 0-0 0-0 0-0 0-0 0-0 0-0 0-0 0-0 0-	71 12  PAT Rush 0-0 0-0 0-0 0-0 0-0 0-0 0-0 0-0 0-0 0-	23  Rec 6 0 0 0 0 0 0 0 0 0 0 0 0 0 0 0 0 0 0 0	29 1  Pass Pts 0-0 135 0-0 78 0-0 60 0-0 42 0-0 12 0-0 12 0-0 12 0-0 12 0-0 6 0-0 6 0-0 6 0-0 6 0-0 6 0-0 6 0-0 6 0-0 6 0-0 4 0-0 2 0-2 435 0-0 359  Long 100 42			
Opponents	3818  FG 30-39 0-0 0-0 0-0 0-0 0-0 0-0 0-0 0-0 0-0 0-	Kick 45-45 0-0 0-0 0-0 0-0 0-0 0-0 0-0 0-	71 12  PAT Rush 0-0 0-0 0-0 0-0 0-0 0-0 0-0 0-0 0-0 0-	23  Rec F 0 0 0 0 0 0 0 0 0 0 0 0 0 0 0 0 0 0 0	29 1  Pass Pts 0-0 135 0-0 78 0-0 60 0-0 42 0-0 12 0-0 12 0-0 12 0-0 12 0-0 6 0-0 6 0-0 6 0-0 6 0-0 6 0-0 6 0-0 6 0-0 4 0-0 2 0-0 435 0-0 359  Long 100 42 29			
Opponents	3818  FG 30-39 0-0 0-0 0-0 0-0 0-0 0-0 0-0 0-0 0-0 0-	<b>Kick</b> 45-45 0-0 0-0 0-0 0-0 0-0 0-0 0-0 0-0 0-0 0-	71 12  PAT Rush 0-0 0-0 0-0 0-0 0-0 0-0 0-0 0-0 0-0 0-	23  Rec F 0 0 0 0 0 0 0 0 0 0 0 0 0 0 0 0 0 0 0	29 1  Pass Pts 0-0 135 0-0 60 0-0 60 0-0 12 0-0 12 0-0 12 0-0 12 0-0 6 0-0 6 0-0 6 0-0 6 0-0 6 0-0 6 0-0 4 0-0 2 0-0 435 0-0 359  Long 100 42 29 8			
Scoring TE Lambert, Josh	3818  FG 30-39 0-0 0-0 0-0 0-0 0-0 0-0 0-0 0-0 0-0 0-	Kick 45-45 0-0 0-0 0-0 0-0 0-0 0-0 0-0 0-	71 12  PAT Rush 0-0 0-0 0-0 0-0 0-0 0-0 0-0 0-0 0-0 0-	23  Rec I 0 0 0 0 0 0 0 0 0 0 0 0 0 0 0 0 0 0 0	29 1  Pass Pts 0-0 135 0-0 78 0-0 60 0-0 42 0-0 12 0-0 12 0-0 12 0-0 6 0-0 6 0-0 6 0-0 6 0-0 6 0-0 6 0-0 6 0-0 4 0-0 2 0-0 435 0-0 359  Long 100 42 29 8 13			
Opponents	3818  FG 30-39 0-0 0-0 0-0 0-0 0-0 0-0 0-0 0-0 0-0 0-	<b>Kick</b> 45-45 0-0 0-0 0-0 0-0 0-0 0-0 0-0 0-0 0-0 0-	71 12  PAT Rush 0-0 0-0 0-0 0-0 0-0 0-0 0-0 0-0 0-0 0-	23  Rec F 0 0 0 0 0 0 0 0 0 0 0 0 0 0 0 0 0 0 0	29 1  Pass Pts 0-0 135 0-0 78 0-0 42 0-0 12 0-0 12 0-0 12 0-0 6 0-0 6 0-0 6 0-0 6 0-0 6 0-0 6 0-0 6 0-0 4 2 0-0 2 0-0 435 0-0 359  Long 100 42 29 8 13 9			
Opponents	3818  FG 30-39 0-0 0-0 0-0 0-0 0-0 0-0 0-0 0-0 0-0 0-	<b>Kick</b> 45-45 0-0 0-0 0-0 0-0 0-0 0-0 0-0 0-0 0-0 0-	71 12  PAT Rush 0-0 0-0 0-0 0-0 0-0 0-0 0-0 0-0 0-0 0-	23  Rec F 0 0 0 0 0 0 0 0 0 0 0 0 0 0 0 0 0 0 0	29 1  Pass Pts 0-0 135 0-0 78 0-0 42 0-0 12 0-0 12 0-0 12 0-0 6 0-0 6 0-0 6 0-0 6 0-0 6 0-0 6 0-0 4 0-0 2 0-0 4 0-0 2 0-0 359  Long 100 42 29 8 13 9 17			
Opponents	3818  FG 30-39 0-0 0-0 0-0 0-0 0-0 0-0 0-0 0-0 0-0 0-	<b>Kick</b> 45-45 0-0 0-0 0-0 0-0 0-0 0-0 0-0 0-0 0-0 0-	71 12  PAT Rush 0-0 0-0 0-0 0-0 0-0 0-0 0-0 0-0 0-0 0-	23  Rec I 0 0 0 0 0 0 0 0 0 0 0 0 0 0 0 0 0 0 0	29 1  Pass Pts 0-0 135 0-0 78 0-0 60 0-0 42 0-0 12 0-0 12 0-0 12 0-0 6 0-0 6 0-0 6 0-0 6 0-0 6 0-0 6 0-0 6 0-0 4 0-0 2 0-2 435 0-0 359  Long 100 42 29 8 13 9 17 100			
Opponents	3818  FG 30-39 0-0 0-0 0-0 0-0 0-0 0-0 0-0 0-0 0-0 0-	<b>Kick</b> 45-45 0-0 0-0 0-0 0-0 0-0 0-0 0-0 0-0 0-0 0-	71 12  PAT Rush 0-0 0-0 0-0 0-0 0-0 0-0 0-0 0-0 0-0 0-	23  Rec F 0 0 0 0 0 0 0 0 0 0 0 0 0 0 0 0 0 0 0	29 1  Pass Pts 0-0 135 0-0 78 0-0 42 0-0 12 0-0 12 0-0 12 0-0 6 0-0 6 0-0 6 0-0 6 0-0 6 0-0 6 0-0 4 0-0 2 0-0 4 0-0 2 0-0 359  Long 100 42 29 8 13 9 17			
Opponents	3818  FG 30-39 0-0 0-0 0-0 0-0 0-0 0-0 0-0 0-0 0-0 0-	<b>Kick</b> 45-45 0-0 0-0 0-0 0-0 0-0 0-0 0-0 0-0 0-0 0-	71 12  PAT Rush 0-0 0-0 0-0 0-0 0-0 0-0 0-0 0-0 0-0 0-	23  Rec I 0 0 0 0 0 0 0 0 0 0 0 0 0 0 0 0 0 0 0	29 1  Pass Pts 0-0 135 0-0 78 0-0 60 0-0 42 0-0 12 0-0 12 0-0 12 0-0 12 0-0 6 0-0 6 0-0 6 0-0 6 0-0 6 0-0 6 0-0 6 0-0 4 0-0 2 0-2 435 0-0 359  Long 100 42 29 8 13 9 17 100 100			
Opponents	3818  FG 30-39 0-0 0-0 0-0 0-0 0-0 0-0 0-0 0-0 0-0 0-	42.0  Kick 45-45 0-0 0-0 0-0 0-0 0-0 0-0 0-0 0-0 0-0 0-	71 12  PAT Rush 0-0 0-0 0-0 0-0 0-0 0-0 0-0 0-0 0-0 0-	23  Rec F 0 0 0 0 0 0 0 0 0 0 0 0 0 0 0 0 0 0 0	29 1  Pass Pts 0-0 135 0-0 78 0-0 60 0-0 42 0-0 12 0-0 12 0-0 12 0-0 6 0-0 6 0-0 6 0-0 6 0-0 6 0-0 6 0-0 6 0-0 4 0-0 2 0-2 435 0-0 359  Long 100 42 29 8 13 9 17 100			
Scoring TE Lambert, Josh	3818  FG 30-39 0-0 0-0 0-0 0-0 0-0 0-0 0-0 0-0 0-0 0-	42.0  Kick 45-45 0-0 0-0 0-0 0-0 0-0 0-0 0-0 0-0 0-0 0-	71 12  PAT Rush 0-0 0-0 0-0 0-0 0-0 0-0 0-0 0-0 0-0 0-	23  Rec F 0 0 0 0 0 0 0 0 0 0 0 0 0 0 0 0 0 0 0	29 1  Pass Pts 0-0 135 0-0 78 0-0 60 0-0 42 0-0 12 0-0 12 0-0 12 0-0 12 0-0 6 0-0 6 0-0 6 0-0 6 0-0 6 0-0 6 0-0 6 0-0 4 0-0 2 0-2 435 0-0 359  Long 100 42 29 8 13 9 17 100 100  Long			

Interceptions		No.	Yds	A۱		TD	Long
Dillon, KJ			35	11		1	35
Worley, Daryl			13	4.	-	0	9
Henry, Dravon			53	26		1	52
Rumph, Ricky			5	5.		0	5
Tonkery, Wes			0	0.		0	0
Joseph, Karl			0	0.		0	0
Chestnut, Terrell			0	0.	-	0	0
Totals			106	8.	-	2	52
Opponents		10	110	11	.0	0	29
All-Purpose	Rush	/Rec	PR	/KR/I	R	Total	Avg.
Alford, Mario	14/9	45	-11	/743/	0	1,691	130.1
White, Kevin			(	0/0/0		1,447	111.3
Smallwood, Wendell			(	0/9/0		1,057	81.3
Shell, Rushel			3	/61/0		992	82.7
Thompson, Jordan			52	2/13/0	1	700	53.8
Smith, Dreamius			(	0/0/0		492	37.8
Shorts, Daikiel	0/34	46	(	0/0/0		346	26.6
Buie, Andrew	232/	74	0	/17/0		323	26.9
Gibson, Shelton	0/6	0	0/	250/0	1	310	25.8
Howard, Skyler	140	/0	(	0/0/0		140	35.0
Garrison, D	92/ <sup>-</sup>	15	(	0/0/0		107	8.9
Clay, Cody	4/6	5	(	0/0/0		69	0.3
Davis, Vernon	0/3	8	1	8/0/0		56	5.6
Henry, Dravon	0/0	)	0	/0/53		53	4.1
Dillon, KJ			0	/0/35		35	2.7
Crest, William			(	0/0/0		27	27.0
Myers, KJ			(	0/8/0		23	0.9
Harper, Jarrod			1	8/0/0		18	1.4
Wellman, Elijah				0/0/0		15	1.2
Worley, Daryl				1/0/13		12	1.1
Rumph, Ricky			(	0/0/5		5	0.4
Myers, Jaylon	0/0	)	-	1/0/0		-1	-0.1
TEAM				0/0/0		-29	-2.2
Trickett, Clint				0/0/0		-106	-9.6
Totals				,101/1		7,782	598.6
Opponents	. 2,186/	3,006	232/1	1,094/	110	6,628	509.8
KICKOFFS No.	Yds	Avg	ТВ	ОВ	Reti	n Ne	t YdLr
Molinari, Mike 84	5,158	61.4	31	2			
Totals 84	5,158	61.4	31	2	1,09	4 39.	2 25
Opponents75	4,588	61.2	28	0	1,10	1 37.	2 27

Defe	Defense		II			ISacksI IPass DefI			IFumbles	-I	Blkd.		
		GP	Solo	Ast.	Total	TFL/Yds	No./Yards	Int./Yards	BrUp.	Rcv./Yds.	FF	Kick	Saf.
35	Kwiatkoski, Nick	13	71	32	103	11.5-24	0.5-3		4				
}	Joseph, Karl	13	62	30	92	4.5-11		1-0	3		3		
7	Tonkery, Wes	12	45	24	69	10.5-44	2.5-28	1-0	4				
)	Dillon, KJ	13	43	19	62	7.5-18	0.5-4	3-35	7				
7	Worley, Daryl	11	44	8	52	4.5-12		3-13	4				
3	Henry, Dravon	13	36	9	45	1.0-3		2-53	2				
36	Petteway, Shaq	13	32	7	39	4.0-10	1.0-4		2				
93	Rose, Kyle	13	19	16	35	1.0-1						1	
16	Chestnut, Terrell	12	25	10	35			1-0	7	1-35	1		
97	Nwachukwu, Noble	13	21	13	34	8.0-30	2.0-16		4				
2	Golson, Brandon	12	23	11	34	6.0-23	3.5-18				_1_		
20	Muldrow, Edward	13	23	7	30	4.0-10	1.5-6		2				
1	Riddick, Shaq	13	24	3	27	11.0-55	7.0-47	•				-	
5	Rumph, Ricky	13	17	5	22			1-5		<u>.</u>			
95	Brown, Christian	12	13	8	21				1				
34	Banks, Ishmael	8	17	2	19				1				
99	Hyman, Dontrill	11	5	11	16	2.5-9	0.5-5						
31	Bruce, Isaiah	13	11	4	15	3.5-11			1				
2	Harper, Jarrod	13	9	4	13	1.0-9	1.0-9					1	
30	Arndt, Justin	13	9	3	12						11		
24	Tyler, Jeremy	13	7	2	9								
25	Wilson, Dayron	13	7	1	8					1-0			
27	Myers, Jaylon	11	6	1	7								
	Gibson, Shelton	12	6		6							_	
7	Benton, Al-Rasheed	13	3	3	6							_	
3	Christian, Cullen	12	4	1	5								
15	Kinsey, Eric	9	2	3	5	1.0-7						_	
26	Bell, Travis	3	2	2	4								
19	Howard, Darrien	8	2	2	4	0.5-0							
92	Lewis, Jon	8	2	1	3								
53	Preston, Xavier	9	1	1	2								
<del>1</del> 7	Snow, Jewone	13	1	11	2								
13	Buie, Andrew	12	2		2								
10	Thompson, Jordan	13	2		2								
18	Molinari, Michael	13	2		2								
11	White, Kevin	13	2		2								
)	Trickett, Clint	11	2		2								
52	Grose, Tanner	1	1		1								
91	O'Toole, Nick	13	1		1								
1	Smallwood, Wendell	13	1		1								
96	Arndt, Darren	1	1		1								
13	Walters, Sean	6	1		1								
38	Kyeremeh, Nana	4	1		1								
37	DePalma, John	13	1		1	1.0-1							
ГМ	TEAM	13											2
	Totals	13	609	244	853	83-278	20-140	12-106	42	2-35	6	2	2
	Opponents	13	_	_	_	_	31-228	10-110	45	19-13	18	2	1

## **2015 Season Review**

One of the top accomplishments for the Mountaineer senior class in 2015 was to finish with the most wins (8) by a WVU football team since becoming a Big 12 Conference member. The WVU seniors also led the program to a bowl game for the third time during their career and won the Cactus Bowl.

WVU finished with an 8-5 record, tied for fifth in the Big 12 Conference and earned the 15th bowl win in the school's history.

Eight Mountaineers were named to All-Big 12 Conference teams. Nick Kwiatkoski, Tyler Orlosky, Nick O'Toole and Daryl Worley were first-team selections, and KJ Dillon, Noble Nwachukwu, Kyle Rose and Wendell Smallwood were second-team honorees. Kwiatkoski also garnered first-team All-American honors from ProFootballFocus, and Karl Joseph finished with CBS Sports second-team All-American honors.

The offense was led by a strong rushing attack, ranking No. 17 nationally, averaging 228.2 yards per game, and an improved passing game, averaging 251.5 yards per game.

Smallwood led the Mountaineers in rushing with 1,519 yards, fourth-best in school single-season history, and nine touchdowns. He ranked No. 13 nationally in rushing yards, No. 15 in rushing yards per game and No. 22 in

rushing yards per carry.

Skyler Howard, ranked No. 9 nationally in passing yards per completion, No. 28 in passing yards and total offense, passed for 3,145 yards and 26 touchdowns, while Shelton Gibson, No. 2 nationally in yards per reception, finished with 37 catches for 887 yards and nine touchdowns.

The opportunistic defense was a strength once again as it gave up 24.6 points and 396.5 total yards per game. WVU was No. 2 nationally in interceptions (23), No. 5 in turnovers gained (31) and No. 15 in turnover margin. It held opponents to 32 percent on its third-down attempts, ranked No. 13 nationally and tied for No. 8 nationally in holding opponents to the highest number of three-and-outs, forcing five per game.

Worley was No. 7 nationally in interceptions and No. 8 in passes defended per game, and Nwachukwu was No. 38 in sacks. Kwiatkoski led West Virginia for the third straight year in tackles with 86 stops.

Several phases of the special teams were outstanding, ranking No. 11 nationally in kickoff returns, No. 22 in net punting and punt return defense. O'Toole was No. 9 nationally in punting yards per game, and Josh Lambert was No. 17 in field goals per game.

West Virginia opened its season with a 3-0





September with wins over Georgia Southern (44-0), Liberty (41-17) and Maryland (45-6).

In the opener against Georgia Southern, WVU racked up 44 points and 544 total yards, while holding the Eagles to 224 yards in the first season-opening back-to-back home shutouts (Towson, 2014) since 1967 (Villanova) and 1968 (Richmond). GSU didn't complete a pass until late in the third quarter and had just two completions and 29 yards passing, the fifth-best defensive showing in school history.

Howard threw for a then-career high 359 yards on 16-of-25 passing. Gibson finished with 130 yards on three catches and a touchdown, while true freshman Jovon Durante finished with 121 yards on three catches and a touchdown. Gibson and Durante became the first duo to finish with 100 or more yards receiving in their first start.

Joseph earned conference and national player of the week honors for his performance, finishing with eight tackles, including seven solo stops, had a fumble recovery and three third-quarter interceptions.

The Mountaineers used an efficient offense and solid defensive play to defeat Liberty in week two. The offense put up 172 rushing yards and 313 passing yards. Howard completed 21-of-26 passes for 263 yards and three touchdowns to lead the offense.

West Virginia scored on four of its first five drives and accounted for 601 yards of total

offense to dominate Maryland from the start. Smallwood ran for 147 of WVU's 304 rushing yards, and Howard threw for 294 yards and four touchdowns. Gibson finished with six catches for 118 yards and two touchdowns. The defense held Maryland to 326 yards and finished with five interceptions.

Heading into October, the Mountaineers were back in the national rankings at No. 23 in the Associated Press Poll and No. 21 in the coaches' poll.

October also brought the start of Big 12 Conference action. WVU faced another challenging schedule; especially early on with each of the first four opponents ranked in the Top 25.

The Mountaineers dropped their first game of the season at No. 15 Oklahoma, 44-24, as two fumbles and three interceptions were too much to overcome.

Down 24-7 at halftime, the Mountaineers scored 17 third-quarter points to pull within three, 27-24, with 1:36 remaining in the quarter, before the Sooners erupted for the final 17 points.

WVU ran for 196 yards, led by Smallwood's 111 yards and Rushel Shell's 72. Howard threw for 173 yards and a touchdown and ran for a 50-yard score in the third quarter. Kwiatkoski led the defense with 11 tackles, and Joseph came away with an interception, his fifth of the season.



The following week started on a down note with defensive leader, Joseph, sustaining a season-ending knee injury during practice.

West Virginia trailed, 17-2, at halftime against No. 21 Oklahoma State, and was down by 14 points in the third quarter, before erasing the deficit and forcing overtime. Howard's three-yard run late in the fourth quarter provided the tying points.

On its first possession of overtime, the Cowboys rushed in from two yards out on fourth down. The Mountaineers moved the ball down to the three-yard line but couldn't advance any farther, giving OSU the 33-26 victory.

Smallwood ran for a game-high 147 yards, Howard passed for 188 yards and a touchdown and Gibson had five catches for 84 yards. WVU finished with three interceptions and Shaq Petteway had eight tackles.

The Mountaineers saw their record drop to 3-3 after suffering a third straight loss at No. 2 Baylor, 62-38. The game went back and forth in the first half with the Bears holding a 10-point halftime lead. Baylor scored 21 points in the third quarter and 14 more in the fourth to secure the win.

Howard threw for 289 yards and four touchdowns, and Gibson had 92 yards receiving and returned a kickoff 100 yards for a

touchdown. Petteway once again led the WVU defense with eight tackles.

On a nationally televised Thursday night game at No. 5/3 TCU, the Horned Frogs stayed undefeated, winning 40-10. TCU took a 17-0 first quarter lead and 23-10 halftime lead, before adding 17 second-half points to earn the victory.

Smallwood rushed for more than 100 yards for the fourth time, finishing with 113. Dillon, Kwiatkoski and Nwachukwu led the defense with seven tackles each. Dillon and Nwachukwu each had two tackles for loss.

After winning the entire month of September and going through the extremely tough Big 12 schedule winless in October, West Virginia was sitting at 3-4 entering November.

A renewed commitment by the WVU players showed as the Mountaineers went undefeated in November, winning games against Texas Tech (31-26), Texas (38-20), Kansas (49-0) and Iowa State (30-6).

The one-two punch of Smallwood (163) and Shell (111) combined for 274 of West Virginia's 300 rushing yards to lead of the offense against the Red Raiders. Smallwood found the end zone once, and Shell hit paydirt twice. Dillon led the defense with nine tackles, including one for loss.

West Virginia held a slim 17-14 halftime advantage and 24-20 edge after three quarters. Howard marched the Mountaineers 59 yards and punched in the final score to give WVU a 31-20 lead with just more than 11 minutes left in the game. Texas Tech added its final score with 6:47 left in the fourth quarter, but never got the ball back.


The Mountaineer defense flexed its muscles against Texas, forcing five turnovers, which led to 24 points.

Smallwood led a very potent rushing game, finishing with a career-high 165 yards and hit the 1,000-yard mark for the season. The rushing attack was so strong that Howard only threw 12 passes in the victory.

Jared Barber started the Mountaineer scoring with a 42-yard fumble recovery scoop and score, giving the defense its first touchdown of the season. Texas took a 10-7 lead in the first quarter, before WVU scored 14 unanswered points in the second quarter for a 21-10 halftime advantage.

Texas came out strong in the third quarter, taking the opening possession for a touchdown





and cutting the WVU lead to four points. However, it was all West Virginia from that point on as the Mountaineers outscored the Longhorns, 17-3, to close out the game.

At Kansas, the Mountaineers scored 28 points in the first quarter and never looked back, putting the game out of reach. With the win, WVU became bowl eligible en route to its 35th bowl invitation in school history, accomplishing one of the team's goals.

Three Mountaineer players topped 100 yards rushing for the first time since 1969, as the ground game amassed an impressive 426 yards. Howard was strong with his legs, leading the team with 129 yards rushing and a 14.3 average per carry. Smallwood recorded his fourth straight 100-yard rushing performance with 115 yards, and Shell added another 106 yards.

The defense recorded its second shutout of the year, first time it had two shutouts in the same season since 1996. WVU held the Jayhawks to 94 yards rushing, and 2-of-15 on third-down attempts, while registering three

interceptions. Terrell Chestnut took the first interception 32 yards to the end zone for the Mountaineers second defensive score of the season.

West Virginia celebrated senior day, earning its fourth win in a row and seventh of the season with a 30-6 win over lowa State. After starting Big 12 play 0-4, the Mountaineers evened their record at 4-4.

WVU fought through a tough first half only holding a 13-6 lead. However, the Mountaineers scored 17 second-half points and kept lowa State off the board to complete the victory.

The Mountaineer defense finished with five sacks, 10 tackles for loss, two interceptions, two forced fumbles and five pass breakups in recording a second straight game of holding an opponent without a touchdown.

Howard finished with 200 yards passing and ran for 73 more yards, scoring on a 32-yard touchdown run and throwing a 60-yard pass to Shelton Gibson for the first score of the game. Lambert added three field goals and Shell finished with 72 yards rushing and scored a nine-yard touchdown.

Petteway led WVU with eight tackles, including 1.5 sacks and 2.5 tackles for loss and Worley and Kwiatkoski each finished with seven tackles.





The Mountaineers played their only game in December on the road against a Kansas State team looking to get bowl eligible.

Unfortunately, Kansas State overcame deficits of 10 points in the first half and six points in the fourth quarter to edge WVU, 24-23, and end the four-game winning streak.

The Mountaineers took a 13-3 halftime lead and were holding the Wildcat offense until the first play of the third quarter when quarterback Joe Hubener was injured and left the game. Receiver Kody Cook entered the game and led the Wildcat offense on two straight touchdown drives to take a 17-13 lead with 11:06 left in the quarter.

West Virginia regained the lead with 6:16 left in the third when Smallwood scored on a 14-yard run and then a Lambert 28-yard field goal with 13:07 left in the game stretched the lead to 23-17. Kansas State's Morgan Burns, who already returned a kickoff 67 yards earlier in the game returned the ensuing kickoff 97 yards for the game-winning touchdown.

Smallwood was outstanding, running for 141 yards and a touchdown, Howard threw for 281 yards and a touchdown and Jordan Thompson finished with a career-high 127 yards. Worley collected his team-leading sixth interception of the season.


At 7-5, WVU headed to Phoenix to face


Arizona State in the Motel 6 Cactus Bowl. In one of the wildest bowl games of the year, West Virginia rallied from a six-point deficit late the fourth quarter to grab the exciting 43-42 victory, earning its eighth win of the season.

Despite outgaining the Sun Devils, 395-256, in total first-half yards, West Virginia only held a four-point advantage. The two teams combined for 28 points in the explosive third quarter, and matched the combined scoring output of the second, marking 56 total points by the two teams in the middle two quarters of play.

Arizona State pulled to within 36-35 at the 14:09 mark of the fourth quarter and regained the lead with just 4:56 left, at 42-36. However, the Mountaineer offense clicked all night, and the game was far from over.

On its next possession, West Virginia got 11 yards on a rush from Howard, a 20-yard completion to Thompson, a 13-yard completion to Daikiel Shorts Jr. and a big 24-yard run from Smallwood on third-and-23 to move to the ASU 15-yard line. Howard then connected with David Sills for a 15-yard touchdown and a 43-42 WVU lead. The Mountaineer defense went on to hold





ASU on six plays to break a two-game bowl losing streak for West Virginia.

Howard was the game's offensive MVP, throwing for a career-best 532 yards and five scores. The Mountaineers had two 100-yard receivers in Gibson with 143 yards and White with 116. The two were followed closely by Shorts Jr. with 97 yards receiving. Petteway earned defensive MVP honors with six tackles, two TFLs and one pass deflection.

Final numbers showed West Virginia with 144 yards rushing and 532 passing to total 676 yards of total -offense. Arizona State netted 102 yards rushing and 418 passing for 520 yards of offense.

For the season, Smallwood was the West Virginia Offensive Most Valuable Player, Kwiatkoski earned the defensive MVP and O'Toole won the Special Teams MVP. Howard, Joseph, Kwiatkoski and Orlosky were selected as the team captains.

# **2015 Statistical Totals**

Date	Onnonont	Result	Score	Attend.	Ι ;	Scoring By Qua	arters						
	Opponent GEORGIA SOUTHERN	W	44-0	55,182			1 <sup>st</sup>	2 <sup>nd</sup>	3 <sup>rd</sup>	4 <sup>th</sup>	ОТ	T	otal
	LIBERTY	W	41-17	52,899	'	West Virginia	105	133	118	86	0	4	142
	MARYLAND	W	45-6	61,174	(	Opponents	68	74	96	75	7	3	320
	at (15) Oklahoma	Ë	24-44	84,384									
	(21) OKLAHOMA STATE	L/OT	26-33	60,410		Rushing		GP	Att.	Net	Avg.	TD	Long
	at (2) Baylor	L	38-62	,	;	Smallwood, Wer	ndell	13	238	1,549	6.4	9	52
	at (3) TCU	Ē	10-40	- ,		Shell, Rushel			161	708	4.4	8	43
	TEXAS TECH	W	31-26	- , -		Howard, Skyler.		13	157	502	3.2	6	50
	TEXAS	W	38-20	56,736	(	Crest, William		11	20	107	5.3	1	28
	at Kansas	W	49-0	21,415	١ ،	Wellman, Elijah.		13	14	73	5.2	1	17
	IOWA STATE	W	30-6	42,446	Ι.	Thomas-Williams,	, Donte	4	14	43	3.1	0	12
	at Kansas State	L	23-24			Marcellus, Jacky	<i>'</i>	4	8	18	2.2	0	8
	vs Arizona State	W	43-42	,		O'Toole, Nick			1	13	13.0	0	13
* - Big 1:	2 Conference Game			,	'	TEAM		13	9	-16	-1.8	0	0
	Motel 6 Cactus Bowl, Pho	enix, Ariz.				Totals			622	2,967	4.8	25	52
					'	Opponents		13	523	2,064	3.9	9	
Team St		WVU	-	OPP	١.	Doooing	Cmr	Λ++	Int	Dot	Vordo	TD	Long
	١G			320		Passing		Att			Yards		Long
	Per Game		)	24.6		Howard, Skyler.				54.8	3,145	26 0	70
	Off Turnovers			45		Crest, William				44.0	124 0	0	45 0
	OOWNS			257		TEAM <b>Totals</b>			16	0.0		-	<b>70</b>
	ng			99	Ι,	10tais	202	1429-	าอ วว	54.1 51.6	3,269 3090	24	70 77
	ng		)	129	l '	Opponents	230	J-440-	23	51.0	3090	24	11
	ty		_	29	Ι.	Total Offense	DI		Duch	/Dooo	То	tal	Ανα
	IG YARDAGE			2064		Total Offense		ays		/Pass			Avg.
	gained rushing			2372		Howard, Skyler.				3,145		347	280.5
	lost rushing			308		Smallwood, Wer			,	19/0		519	116.8
	ng Attempts			523		Shell, Rushel				B/0		08	54.5
	ge Per Rush			3.9		Crest, William				/124		31	21.0
	ge Per Game		2	158.8		Wellman, Elijah.				3/0		3	5.6
	ushing			9		Thomas-William				3/0		3	10.8
	G YARDAGE			3090		Marcellus, Jacky				3/0		8	4.5
	-Att-Int			230-446-23		O'Toole, Nick				3/0		3	1.0 -1.2
	ge Per Pass			6.9		TEAM				6/0 /2.260		16	
	ge Per Catch			13.4		Totals				/3,269		236	479.7
	ge Per Game		5	237.7	l '	Opponents	9	9	2,064	3,090	5,	154	396.5
	assing			24	Ι.	Danakalaa		NI.	Vand	- A.		_	
	OFFENSE			5154		Receiving		No.	Yard				Long
	Plays			969		Shorts, Daikiel			528			5	29
	ge Per Play			5.3		Gibson, Shelton			887			9	70
	ge Per Game			396.5		Thompson, Jord			509			)	51
	ETURNS: NoYards			59-1405		Smallwood, Wer			160				15
	ETURNS: NoYards			19-89		Durante, Jovon.			378			5	57
	ΓURNS: NoYards			15-191		Shell, Rushel			101	6.		)	17
	ETURN AVERAGE			23.8		White, Ka'Raun.			275			)	53
	ETURN AVERAGE			4.7		Sills, David			131	18		2	35
	TURN AVERAGE			12.7		Jennings, Gary.			116 47	16 7.		)	64 14
	ES-LOST			20-8		Mathis, Devonte						-	7
	TES-Yards			82-796		Wellman, Elijah.			16 29	3. 7.		2	9
,	ge Per Game			61.2		Crest, William Bogers, Bicky			29 51	7. 25		)	9 45
	·Yards			80-3358		Rogers, Ricky Clay, Cody			8	25 4.		2	6
	ge Per Punt			42.0		Marcellus, Jacky			23	23		<u>^</u> )	23
	ınt average			38.1		Thomas-William			23 7	23 7.		)	23 7
	FS-Yards			70-4361		Myers, KJ			7	7. 7.		)	7
	ge Per Kick			62.3		Underwood, Sto			-4	-4			0
	ck average			38.4		Totals			3,26			6	70
	F POSSESSION/Game			30:37		Opponents			3,09				77
	WN Conversions			65/204	'	орронента		. 200	0,00	, 10	. 7 2	-	• •
	own Pct			32%									
	WN Conversions			12/28									
	own Pct			43%									
	BY-Yards		<b>3</b>	32-209									
	ARDS			0									
	DOWNS SCORED		0	36									
	GOALS-ATTEMPTS		0	23-27									
	E KICKS		020/	0-0									
	NE SCORES	` ,		(38-43) 88%									
	NE TOUCHDOWNS	` ,		(21-43) 49%									
				1 2 2 2/11 (1/0/.	1								
	TEMPTS			(33-34) 97%									
	DANCE	38377	79	250034									
Game		38377 7/548	79										

Punt Returns	No.	Yds	Avg	TD	Le	ong
Jennings, Gary		69	5.3	0		21
Dillon, KJ		50	6.2	0		19
Durante, Jovon		14	4.7	0		11
Totals		133	5.5	0	:	21
Opponents		89	4.7	0	:	27
Field Goals Lambert, Josh 21	Att. Po		<b>40-49</b> 3-6	<b>50+</b> 1-3	<b>Lg</b> 51	Blk 2
,						
FG SEQUENCE		t Virginia		Oppo	nent	S
Georgia Southern					<u>-</u>	
Liberty				46,52,	31,(4	9)
Maryland	51	,(48),44		(40) (	- )E) (4	4)
Oklahoma Oklahoma State				(40),(2		4)
Baylor					),(22) ),(36)	
TCU			(2	0),(23)		(43)
Texas Tech			(_		,(27)	,(10)
Texas					,(34)	
Kansas				` ′	-	
Iowa State	(40)	,(30),(34)		(33)	,(49)	
Kansas State					10)	
Arizona State				,(19),(	35),4	0,(48)
Numbers in (parenthese	s) indica	te field go	al was r	nade.		
PUNTING No.	Yds	Avg Lo	ong TB	FC	120	Blkd
O'Toole, Nick 71	3.223	•	<b>ong TB</b> 35 15		25	261
TEAM1	28		28 0	0	1	00
Totals72	3,251		55 15		26	261
Opponents 80	3,358		62 9	12	20	140
			PAT	_	_	
Scoring TD	FG	Kick	Rush	Rec		Pts
Lambert, Josh0	21-28	53-54	0-0	0	0-0	116
Gibson, Shelton10	0-0	0-0 0-0	0-0	0	0-0 0-0	60 54
Smallwood, Wendell9 Shell, Rushel8	0-0 0-0	0-0	0-0 0-0	0	0-0	48
Howard, Skyler6	0-0	0-0	0-0	0	0-0	36
Shorts, Daikiel5	0-0	0-0	0-0	0	0-0	30
Durante, Jovon5	0-0	0-0	0-0	Ö	0-0	30
Wellman, Elijah3	0-0	0-0	0-0	0	0-0	18
Sills, David2	0-0	0-0	0-0	0	0-0	12
Clay, Cody2	0-0	0-0	0-0	0	0-0	12
Crest, William1	0-0	0-0	0-0	0	0-0	6
Chestnut, Terrell1	0-0	0-0	0-0	0	0-0	6
Jennings, Gary1	0-0					
		0-0	0-0	0	0-0	6
Barber, Jared1	0-0	0-0	0-0	0	0-0	6
Rose, Kyle0	0-0 0-0	0-0 0-0	0-0 0-0	0	0-0 0-0	6 6 *2
Rose, Kyle0 <b>Totals54</b>	0-0 0-0 <b>21-28</b>	0-0 0-0 <b>53-54</b>	0-0 0-0 <b>0-0</b>	0 0 <b>0</b>	0-0 0-0 <b>0-0</b>	6 6 *2 <b>442</b>
Rose, Kyle 0 <b>Totals54 Opponents36</b>	0-0 0-0	0-0 0-0	0-0 0-0	0	0-0 0-0	6 6 *2
Rose, Kyle0 <b>Totals54</b>	0-0 0-0 <b>21-28</b>	0-0 0-0 <b>53-54</b>	0-0 0-0 <b>0-0</b>	0 0 <b>0</b>	0-0 0-0 <b>0-0</b>	6 6 *2 <b>442</b>
Rose, Kyle 0 <b>Totals54 Opponents36</b>	0-0 0-0 <b>21-28</b>	0-0 0-0 <b>53-54</b>	0-0 0-0 <b>0-0</b>	0 0 <b>0</b>	0-0 0-0 <b>0-0</b> <b>0-0</b>	6 6 *2 <b>442</b>
Rose, Kyle	0-0 0-0 <b>21-28</b> <b>23-27</b> <b>No.</b> 14	0-0 0-0 <b>53-54</b> <b>33-34</b> <b>Yds</b> 316	0-0 0-0 <b>0-0</b> <b>0-2</b> Avg 22.6	0 0 0 0	0-0 0-0 <b>0-0</b> <b>0-0</b>	6 6 *2 <b>442</b> <b>320</b> ong 43
Rose, Kyle	0-0 0-0 <b>21-28</b> <b>23-27</b> <b>No.</b> 14	0-0 0-0 <b>53-54</b> <b>33-34</b> <b>Yds</b> 316 361	0-0 0-0 0-0 0-2 Avg 22.6 32.8	0 0 0 0 TD 0	0-0 0-0 <b>0-0</b> <b>0-0</b>	6 6 *2 <b>442</b> <b>320</b> ong 43 00
Rose, Kyle	0-0 0-0 <b>21-28 23-27</b> <b>No.</b> 14 11	0-0 0-0 <b>53-54</b> <b>33-34</b> <b>Yds</b> 316 361 117	0-0 0-0 0-0 0-2 Avg 22.6 32.8 23.4	0 0 0 0 0	0-0 0-0 <b>0-0</b> <b>0-0</b>	6 6 8 *2 442 320 ong 43 00 35
Rose, Kyle	0-0 0-0 <b>21-28 23-27</b> <b>No.</b> 14 11 5 2	0-0 0-0 <b>53-54</b> <b>33-34</b> <b>Yds</b> 316 361 117 26	0-0 0-0 0-0 0-2 Avg 22.6 32.8 23.4 13.0	0 0 0 0 TD 0 1	0-0 0-0 <b>0-0</b> <b>0-0</b>	6 6 72 442 320 ong 43 00 35 25
Rose, Kyle	0-0 0-0 <b>21-28</b> <b>23-27</b> <b>No.</b> 14 11 5 2	0-0 0-0 53-54 33-34 Yds 316 361 117 26 820	0-0 0-0 0-0 0-2 Avg 22.6 32.8 23.4 13.0 25.6	0 0 0 0 1	0-0 0-0 <b>0-0</b> <b>0-0</b> 1	6 6 72 442 320 ong 43 00 35 25 00
Rose, Kyle	0-0 0-0 <b>21-28</b> <b>23-27</b> <b>No.</b> 14 11 5 2	0-0 0-0 <b>53-54</b> <b>33-34</b> <b>Yds</b> 316 361 117 26	0-0 0-0 0-0 0-2 Avg 22.6 32.8 23.4 13.0	0 0 0 0 TD 0 1	0-0 0-0 <b>0-0</b> <b>0-0</b> 1	6 6 72 442 320 ong 43 00 35 25
Rose, Kyle	0-0 0-0 <b>21-28</b> <b>23-27</b> <b>No.</b> 14 11 5 2	0-0 0-0 53-54 33-34 Yds 316 361 117 26 820	0-0 0-0 0-0 0-2 Avg 22.6 32.8 23.4 13.0 25.6	0 0 0 0 1	0-0 0-0 <b>0-0</b> <b>0-0</b>	6 6 72 442 320 ong 43 00 35 25 00
Rose, Kyle	0-0 0-0 21-28 23-27 No 14 15 2 32 59 No.	0-0 0-0 53-54 33-34 Yds 316 361 117 26 820 1405	0-0 0-0 0-0 0-2 Avg 22.6 32.8 23.4 13.0 25.6 23.8 Avg 42.0	0 0 0 0 0 1 0 0 1 1	0-0 0-0 <b>0-0</b> <b>0-0</b>	6 6 72 442 320 ong 43 00 35 25 00
Rose, Kyle	0-0 0-0 21-28 23-27 No. 14 5 2 32 59 No. 1	0-0 0-0 53-54 33-34 Yds 316 361 117 26 820 1405 Yds	0-0 0-0 0-0 0-2 Avg 22.6 32.8 23.4 13.0 25.6 23.8 Avg	0 0 0 0 0 1 0 0 1 1 1	0-0 0-0 <b>0-0</b> <b>0-0</b>	6 6 8 *2 442 320 ong 43 00 35 25 00 97

Interceptions Worley, Daryl	2	5 7 3 32 3 0 2 25 1 0 1 16 1 0 1 0 2 3 80 5 19	0 1 1 12 10 10 11 12 11	.0 .4 .0.7 .0 .0 .2.5 .0 .0 .0 .0 .0	TD 0 0 1 0 0 0 0 0 0 0 1 0 0	Long 0 7 32 0 25 0 16 0 32 38
All-Purpose Smallwood, Wendell Gibson, Shelton Shell, Rushel Durante, Jovon Shorts, Daikiel Thompson, Jordan Howard, Skyler Jennings, Gary White, Ka'Raun Crest, William Sills, David Dillon, KJ Wellman, Elijah Rogers, Ricky Thomas-Williams, Don Mathis, Devonte Marcellus, Jacky Chestnut, Terrell Tyler, Jeremy O'Toole, Nick Clay, Cody Myers, KJ Joseph, Karl Underwood, Stone TEAM Totals Opponents		600 7 7 7 7 7 7 8 8 9 9 1 1 8 8 9 9 1 1 8 8 9 9 1 1 8 8 9 9 1 1 8 1 9 1 1 9 1 1 8 1 8	PR/KR// 0/0/0 0/361/( 0/0/0 14/316/ 0/0/0 0/0/0 0/0/0 69/117/ 0/0/0	1 1 1 8 1 8 1 8 1 8 1 8 1 8 1 8 1 8 1 8	otal (679) (679) (679) (679) (798) (	Avg. 129.2 96.0 62.2 59.0 40.6 39.2 38.6 23.2 30.6 12.4 16.4 7.8 51.0 12.5 4.7 10.2 2.7 1.3 1.0 0.6 0.5 1.8 -0.4 -1.2 559.2 559.2
KICKOFFS No. O'Toole, Nick	4,583 510 86 <b>5,179</b>	Avg TE 61.9 18 63.8 3 43.0 0 61.7 21 62.3 34	3 3 0 0 0 3	1,405 820	38.7 38.4	

Defense		IIackles			ISacksI	IPass D	efl IFuml		blesl Blk		d.		
		GP	Solo	Ast.	Total	TFL/Yds	No./Yards	Int./Yards	BrUp.	Rcv./Yds.	FF	Kick	Saf.
35	Kwiatkoski, Nick	13	63	23	86	10.0-44	3.0-25	3-0	7	1-0	1		
36	Petteway, Shaq	13	50	14	64	11.5-32	3.5-21		3				
12	Barber, Jared	12	47	17	64	11.0-27	2.5-11		1	1-42			
3D	Askew-Henry, Dravon	13	47	12	59	1.0-2		1-0	4				
)	Dillon, KJ	13	45	10	55	7.5-21		2-25	8		1	_	
7	Worley, Daryl	12	46	3	49	2.0-7		6-0	12	1-0	2	_	
97	Nwachukwu, Noble	13	37	10	47	13.0-52	8.5-46		1		1		
93	Rose, Kyle	13	39	7	46	5.0-30	4.0-28				_	_	
22	Harper, Jarrod	13	29	7	36	3.0-10			4	1-0			
16	Chestnut, Terrell	12	31	4	35	1.0-2		3-32	11		2		
95	Brown, Christian	13	24	9	33	4.5-20	2.0-15						
20	Muldrow, Edward	12	22	7	29	3.0-15	2.0-12				1		
3	Rumph, Rick	12	19	3	22	1.0-1			3				
17	Benton, Al-Rasheed	13	14	7	21	4.0-8							
24	Tyler, Jeremy	12	19	1	20			1-16	2	1-0	1		
<del>- · -</del> 3	Joseph, Karl	4	15	5	20	2.0-9	1.0-8	5-7	1	1-0			
14	Kveremeh, Nana	13	15	5	20	0.5-1		1-0	1		1		
5	Preston, Xavier	13	10	8	18	3.0-7	•			•	•	•	
27	Walters, Sean	12	15	3	18	1.0-10	1.0-10			•			
5	Kinsev. Eric	12	7	11	18	3.0-8	0.5-4		1	•		•	
19	Howard, Darrien	13	13	3	16	3.0-12	1.0-3		1	•		•	
18	Gross, Marvin	13	10	5	15	3.0-12	1.0-5					•	
31	Bruce, Isaiah	13	10	2	12	1.0-2	•	•	•		•	•	
30	Arndt. Justin	13	5	5	10	1.0-2				1-0			
96	Fields, Jaleel	<u> 13</u> 4	3	<u>5</u>	8		•			1-0	-	-	
	Douglas, Rasul	11	6	2	8		•	1-0	1	•	1	-	
13_	<u> </u>	13	5	3	<u> </u>	•		1-0		•	1	•	
1	Gibson, Shelton					•			•			-	
10	Shariff, Khairi	13	5	1	6							-	
92	Lewis, Jon	6	1	4	5					•			
14_	Christian, Hodari	7	3		3						1		
38	Commodore, Shane	6		2	3		•		· · ·	•		•	
91_	O'Toole, Nick	13	2		2								
90_	Jefferson, Larry	9	1	1	2					•			
57	Pankey, Adam	12	2		2					•	-		
55	0 4 1 4 4 4 4 4 4 4 4 4 4 4 4 4 4 4 4 4	7	2		2								
10	Thompson, Jordan	13	2		2								
1	Brooks, Alex	1	1		1								
38	Clay, Cody	13	1		1								
7	Lazard, Marcell	12	1		1					•			
3	Howard, Skyler	13		1	1								
18	Molina, Mike	3	1		1								
1	Smallwood, Wendell	13	1		1								
TM	TEAM	13								1-0			
	Totals	13	670	200	870	91-320	29-183	23-80	61	8-42	13		
	Opponents	13	-	-	-	-	32-209	15-191	44	7-49	10	4	

# **2016 Season Review**

Coming into the 2016 season, West Virginia had won five of its last six games, including an exciting 43-42 win over Arizona State in the Cactus Bowl.

The offense returned most of its starters, but the defense lost eight starters and the special teams had holes to fill for the upcoming season.

The program believed, that even though it had endured a tough October, the momentum from the end of the season would carry into the new season.

However, due to the defensive rebuilding and playing in the always tough Big 12 Conference, the Mountaineers were not given the respect they believed they deserved.

During the preseason, WVU was picked seventh in the Big 12 and even some said WVU wouldn't be good enough to make a bowl.

West Virginia used those predictions to its benefit and took a "fly under the radar" mentality, playing with a constant chip on its shoulder.

The Mountaineers were out to prove the doubters wrong.

At the end of the season, all those doubts were put to rest as the Mountaineers won their first six games en route to a 10-win season, finished 7-2 in the league, tying for second place and ranked in the nation's Top 20 in both polls.

WVU coach Dana Holgorsen, his coaching staff and players did a remarkable job of

continually preparing each week to prove the doubters wrong and show the world how good this Mountaineer team could be.

West Virginia opened the season by winning the first three games of the season against its non-conference opponents, defeating Missouri (26-11), Youngstown State (38-21) and BYU (38-35).

Against Missouri, WVU posted a 13-3 halftime lead and put the game away by outscoring the Tigers 10-0 in the third quarter and adding a fourth quarter field goal.

Justin Crawford ran for 101 yards in his WVU debut and Rushel Shell III added 90 more, as the Mountaineers produced 241 yards on the ground. Skyler Howard finished with 253 yards, including 131 yards to Daikiel Shorts Jr., marking his first career 100-yard receiving performance.

Against Youngstown State, Howard had a season-high 389 passing yards and five touch-downs to lead WVU in the win. The ground game was strong once again as the Mountain-eers produced 235 yards, while Shelton Gibson led all receivers with 171 yards, Shorts Jr. had 93 and Ka'Raun White finished with 88. Senior cornerback Rasul Douglas led the defense with 11 tackles, while Al-Rasheed Benton turned in his first interception of the season.

At FedExField, neither BYU nor WVU disap-





pointed in the exciting matchup, producing big plays time and time again, but it was two big interceptions by the WVU defense that sealed the win for the Mountaineers.

After WVU put up a 35-19 lead with 11:20 left in the game, BYU went to work, scoring the game's final 13 points, pulling to within three points. The Cougars took over with 4:23 left and were stopped, when Jeremy Tyler intercepted a pass 25 yards downfield. After a WVU turnover, BYU drove the length of the field, but Maurice Fleming made the game-sealing pick with one minute left when BYU attempted a throw into the end zone for the winning touchdown.

Howard threw for 332 yards, including a game-high 144 yards to Gibson. The defense forced two fumbles and finished with three interceptions. Kyzir White led WVU with nine tackles, and Douglas had his first interception of the season, returning it 54 yards for a touchdown.

The Mountaineers ran their record to 6-0 for the first time since 2007 by opening Big 12 Conference play with three straight wins. WVU avenged previous losses to Kansas State (17-16) and TCU (34-10) and won at Texas Tech (48-17) for the second straight time. WVU made its first appearance in the national rankings at No. 22 after its win over K-State and moved into the top 10 after beating TCU.

Trailing 16-3 at the end of the third quarter against Kansas State, West Virginia scored 14 fourth-quarter points and watched a 43-yard


Wildcat field goal go wide left with a little more than two minutes left in the game to earn their first league win against Kansas State.

A strong Wildcat defense shutout WVU for the first half, giving K-State a 13-0 lead. A 37-yard WVU field goal in the third quarter, a one-yard Crawford touchdown run at the beginning of the fourth quarter and a seven-yard touchdown pass from Howard to Jovon Durante with 6:11 left in the game gave WVU the needed points for the win.

Crawford ran for 104 yards and a touchdown, Howard passed for 298 yards and a touchdown and Gibson registered 104 receiving yards to lead the Mountaineer offense. Safeties Jarrod Harper, Kyzir White and Tyler led the defense with eight tackles.

The Mountaineer defense dominated Texas Tech's offense, holding it to a season low in points, breaking its 50-point home scoring streak and limiting its rushing attack to just 34 yards. Meanwhile, the offense was clicking on all cylinders with a 100-yard receiver and rusher, the highest scoring output of the season and outgaining the Red Raiders by 271 yards.

West Virginia took a 24-7 halftime lead, both teams scored a field goal in the third quarter before the Mountaineers scored 28 fourth-quarter points to TTU's seven to earn the final point total. WVU registered a season-high 650 total yards, including 332 on the ground and 318 through the air. The defense collected four





sacks and eight tackles for loss.

Shell finished with 104 yards rushing and two touchdowns, freshman Kennedy McKoy had 99 yards and Howard finished with 89 yards and two touchdowns. Howard completed 21-of-31 for 318 yards and a touchdown. Five Mountaineer defenders led the WVU defense with five tackles each, four different players had a sack and Darrien Howard led with two tackles for loss.

West Virginia played one of its most complete games of the season against TCU. Howard completed 70 percent of his passes and threw four touchdown passes while Shell finished with a season-high 117 yards rushing in the victory. The special teams forced two fumbles, with one leading to a touchdown.

Once again, the defense played a big part, shutting out the Frogs in the second half and holding TCU to 300 total yards, 152 on the ground and 148 through the air. Benton led WVU with eight tackles, Justin Arndt finished with six and Douglas had an interception.

At Oklahoma State in WVU's first true road contest, the Cowboys turned three WVU turnovers into 17 points, giving the Mountaineers their first loss of the season, 37-20.

The Mountaineers held early leads but the turnovers proved to be too much as OSU took

a 10-point lead at halftime and pushed it to 17 in the third quarter. WVU cut the lead to seven at the beginning of the fourth quarter, but a Cowboy touchdown with 5:15 left in the game and a field goal with 1:39 left provided the final outcome.

McKoy ran for 83 yards and Crawford finished with 80 yards to lead the WVU ground game, and Howard finished with 212 yards passing and ran for a touchdown. Shorts finished with eight catches for 82 yards and Ka'Raun White had six catches for 60 yards. The Mountaineer defense held OSU to 85 yards rushing and 358 total yards.

West Virginia ran off wins against Kansas (48-21) and at Texas (24-20).

Against Kansas, WVU ran off a 31-0 halftime lead, pushed its lead to 45-14 after the third quarter and cruised to the 27-point win. Crawford ran for 129 yards and McKoy finished with 127 yards, Shorts had 104 receiving yards and Gibson had 102 yards. Douglas finished with two interceptions, and Harper had seven solo tackles.

The Mountaineers jumped out to a 17-3 first-half lead at Texas and survived several Longhorn comebacks attempts to hang on for the four-point win. Despite committing four turn-overs, WVU got a strong effort from its defense,





keeping the Longhorns scoreless on all four drives after the turnovers.

McKoy led WVU's ground game with 73 yards and two touchdowns, and even though he threw three interceptions, Howard completed 21-of-35 passes for 269 yards and a touchdown. Arndt led the WVU defense with 12 tackles and a sack, David Long had 10 tackles and a sack and Kyzir White had five tackles, including two sacks, a forced fumble and a fumble recovery.

Wins against Kansas and at Texas, , setting up a top 10 matchup with Oklahoma for a chance to win the Big 12 and a possible trip to the College Football Playoff.

All eyes of the nation were on Morgantown for the first top 10 matchup at Milan Puskar Stadium since 1993 with ESPN's top broadcast crew covering the cold, snowy November event. No. 8 Oklahoma handled the conditions better than the hometown team, defeating No. 10/9 WVU, 56-28.

Four WVU turnovers resulted in 21 points for the Sooners, who jumped out to a 34-0 first-half lead and never looked back. The loss overshadowed an impressive performance from Crawford, who rushed for a career-high 331 yards on 34 carries. He sprung for runs of 36, 36, 45, 45 and 61 yards on his way to the third-best rushing performance in school history.

Howard ran for two touchdowns in the contest and passed for two more.

The Mountaineers cut the Sooner lead to 41-28 with 10:06 left in the game on a 37-yard touchdown catch by Ka'Raun White, but two Baker Mayfield touchdown runs closed OU's win.

West Virginia closed the regular season with wins at lowa State (49-19) and against Baylor (24-21) to push its win total to 10, having double-figure wins for the first time since 2011 and the ninth time in school history.

The Mountaineers scored 21 points off Iowa State turnovers, made the Cyclones pay even more by scoring seven points after an unsuccessful onside kick in the first quarter and another 14 points from stopping ISU on two first-half fourth down plays from near midfield. Between turnovers and missed ISU opportunities, the Mountaineers pounced for 35 points to break open the game.

Due to injuries, freshman Martell Pettaway broke his redshirt and had a career day, running for 181 yards and a touchdown. Howard threw for five touchdowns, including a 71-yard scoring play to Gibson in the third quarter, which was WVU's longest play from scrimmage of the season. That marked Howard's third career game of throwing five touchdown passes. Gibson





finished with 161 yards on three receptions and a touchdown, and Marcus Simms had three catches for 76 yards and a touchdown.

Douglas had nine tackles, an interception, a forced fumble and a pass breakup, marking his fourth game in a row with an interception and nation-tying eighth of the season. Arndt had eight tackles, including a tackle for loss and a forced fumble.

West Virginia sent out its 21 seniors victorious in their final home game at Milan Puskar Stadium with a win against the Bears. Crawford ignited the Mountaineer offense, rushing for 209 yards, becoming the first WVU player since 2006 to produce 200 or more yards rushing in a game twice in the same season.

The Mountaineers were down 14-3 in the second quarter but scored touchdowns in each of the second, third and fourth quarters on receptions by Shorts and Jennings and a run by Howard to go up by 10 points. Baylor scored a touchdown with 2:40 left in the game but couldn't recover the onsides kick. WVU couldn't run out the clock, giving Baylor one last possession but Noble Nwachukwu forced and recovered a fumble to seal the win.

Arndt led the defense with nine tackles. Marvin Gross Jr. had to replace the injured Kyzir White at safety and had a career day, finishing with six tackles, including two sacks, an inter-

ception, a forced fumble and a pass breakup.

West Virginia made its 35th bowl trip to compete in the Russell Athletic Bowl in Orlando, Florida, for the fourth time in school history against traditional-rich and former Big East foe Miami.

The Hurricanes defense kept the WVU running attack in check and made it difficult for Howard to get anything going in the passing game. The Mountaineers did jump out to a 7-0 lead but could not overcome Miami's stingy defense and streaky offense in falling to the Hurricanes, 31-14.

Even though the Mountaineers didn't win their bowl game, WVU won 10 games for the ninth time in school history and made its 35th bowl appearance.

Looking at the season, the offense was led by a strong rushing attack, averaging 228.4 yards per game and a passing attack, averaging 257.2 yards per game. The Mountaineers were ranked No. 17 in total offense, No. 20 in first down offense, No. 25 in rushing offense, No. 31 in passing efficiency, No. 37 in passing yards per completion, No. 38 in turnover margin and No. 42 in passing offense nationally.

Crawford, the Big 12 Newcomer of the Year, finished with 1,184 yards and four touchdowns. Shell finished with 514 yards and five touch-





downs, McKoy with 472 and four touchdowns and Howard with 463 yards and 10 touchdowns. Four WVU runners had 100 or more yards in at least one game during the season.

Howard completed 247-of-404 passes for 3,328 yards and 26 touchdowns. He finished No. 2 in the WVU record books for touchdowns responsible for in a season (36), No. 3 for most total offense in a season (3,791), No. 4 in passing yards and No. 5 in completions. He posted a 19-9 career record as the WVU starting quarterback and finished No. 2 on the school's career touchdown pass chart (60) and No. 3 in passing yards (7,302), total offense (8,407) and completions (524).

Center Tyler Orlosky was a finalist for the Rimington Trophy, signifying the top center in the nation, was a Senior CLASS Award finalist and was named to several All-American teams.

Once again, the defense was a strength for the Mountaineers, finishing No. 1 in conference games in scoring defense, total defense, rushing defense and opponent first downs and No. 3 in opponent third-down defense.

The unit finished No. 24 nationally in fumbles recovered (11) and turnovers gained (25) and No. 35 in pass interceptions (14) and scoring defense (24.0).

Gibson finished with 951 receiving yards and eight touchdowns, while Shorts Jr. led the team

with 63 receptions and five touchdowns.

Douglas led the nation in interceptions with eight, had eight pass breakups and was No. 19 nationally in passes defended. He was named the Big 12 Defensive Player of the Year by ESPN.com and also was named to several All-American teams.

Arndt led the defense with 84 tackles, tied for the lead in tackles for loss (7.5) and was tied with Howard and Kyzir White for second on the team with three sacks. Nwachukwu tied with Arndt for the team lead in tackles for loss and led WVU in sacks (4.0).

Holgorsen was named the Big 12 Coach of the Year by ESPN.com and Athlon Sports, AFCA District 4 Regional Coach of the Year and was a finalist for national coach of the year. He was a finalist for the Paul "Bear" Bryant National Coach of the Year.

Nine players earned All-Big 12 recognition and 10 players earned spots on the Academic All-Big 12 teams.

Howard was named the WVU Offensive Player of the Year, Douglas defensive player of the year and Gross was named the special teams player of the year.

Even though most of the country doubted the 2016 Mountaineer team's ability to achieve success at the beginning of the season, no one doubted it by the end of the season.



## **2016 Statistical Totals**

Total

405 312

7.3 4.5

6.5

3.3

5.3 3.1

14.5

5.0

2.5 0 -2.0 0

-2.0

5.2

4.2

Yards TD

3,328 26 15 0 **3,343 26** 

3,350 21

Total

3,791 1,184

514

472

260

44

29

15

15 10

-2

-20

6,312

5,537

**TD** 5 5

8

2

1

0

0

0

0

1 26

4 5

10

24

Long

23

44 38 23

11

25

20

9

0

63

56

Long

71 11 **71** 

75

**Avg.** 291.6

91.1

51.4

36.3

86.7

3.4

2.2

5.0 1.2

1.1

-0.2

-1.5

485.5

425.9

Long 53

53

71

51

17

28

21 48

20 25

4 6

71

				Т	Seering By Ouer	oro				_
Date Opponent		Score	Attend.		Scoring By Quart		Ond	Ord	#th	-
S3 Missouri	W 2	26-11	60,125			1st	2 <sup>nd</sup>	3 <sup>rd</sup>	4 <sup>th</sup>	
S10 Youngstown State	W 3	38-21	56,261		West Virginia	95	101	106	103	
^S24 vs. BYU	W 3	35-32	38,207		Opponents	67	111	60	74	
*O1 Kansas State		17-16	61,701							
*O15 at Texas Tech		18-17	54,111		Rushing		GP	Att.	Net	Α
					Justin Crawford		13	163	1,184	7
*O22 TCU		34-10	61,780		Rushel Shell III			113	514	4
*O29 at Oklahoma State		20-37	59,584							
*N5 Kansas		18-21	56,343		Kennedy McKoy			73	472	6
*N12 at Texas	W 2	24-20	98,673		Skyler Howard			142	463	3
*N19 (8) Oklahoma	L 2	28-56	57,645		Martell Pettaway		3	49	260	5
*N26 at Iowa State		19-19	51,365		Elijah Wellman		13	14	44	3
*D3 Baylor		24-21	49,229		Shelton Gibson			2	29	- 1
					Jovon Durante			3	15	5
!D28 Miami	L 1	14-31	48,625		William Crest Jr			4	10	
* Big 12 Conference game										2
^ FedExField, Landover, Md.					Tyler Orlosky			1	-2	-2
! Russell Athletic Bowl, Orlan	do, Fla.				Team		13	10	-20	-2
, , , , ,	,				Total		13	574	2,969	5
Team Statistics	WVU		OPP		Opponents		13	517	2,187	4
SCORING			312		• •					
Points Per Game			24.0		Passing	Cm	pAtt.	-Int	Pct.	Va
Points Off Turnovers			68		Skyler Howard			10	61.1	3,
FIRST DOWNS			284	1	Chris Chugunov				40.0	_ 1
Rushing	135		118	1	Total	24	9-409-	11	60.9	3,
Passing	152		144	1	Opponents	27	1-478-	14	56.7	3,
Penalty			22		••					,
RUSHING YARDAGE			2,187	1						
Yards gained rushing			2,429		Total Offense	DI	01/0	Duch	/Pass	
			242		Total Offense		ays			
Yards lost rushing					Skyler Howard				3,328	
Rushing Attempts			517		Justin Crawford	1	63	1,18	34/0	
Average Per Rush	5.2		4.2		Rushel Shell III	1	13	514	4/0	
Average Per Game	228.4		168.2		Kennedy McKoy		73	47	2/0	
TDs Rushing	24		14		Martell Pettaway				0/0	
PASSING YARDAGE	3,343		3,350		Elijah Wellman				<del>-</del> /0	
Comp-Att-Int	,	11	271-478-14		•					
Average Per Pass		-	7.0		Shelton Gibson			29		
Average Per Catch			12.4		Chris Chugunov			0/		
					Jovon Durante		3	15	5/0	
Average Per Game			257.7		William Crest Jr		4	10	/0	
TDs Passing			21		Tyler Orlosky			-2	/0	
TOTAL OFFENSE			5,537		Team			-20		
Total Plays	983		995							
Average Per Play	6.4		5.6		Total			2,969/		
Average Per Game			425.9		Opponents	٠ ٤	195	2,187	3,350	
KICK RETURNS: NoYards.			49-1,125							
PUNT RETURNS: NoYards			18-108		Receiving		No.	Yard	s Av	g.
INT RETURNS: NoYards			11-185		Daikiel Shorts Jr		63	894	14	.2
					Ka'Raun White			583		
KICK RETURN AVERAGE			23.0		Shelton Gibson			951	22	
PUNT RETURN AVERAGE			6.0							
INT RETURN AVERAGE			16.8		Jovon Durante			331	9.	
FUMBLES-LOST	13-10		20-11	1	Justin Crawford			68	4.	
PENALTIES-Yards	85-823		95-891	1	Rushel Shell III		12	100	8.	3
Average Per Game	63.3		68.5	1	Gary Jennings		10	165	16	.5
PUNTS-Yards	59-2 462	2	68-2,765	1	Kennedy McKoy			64	7.	
Average Per Punt		-	40.7	1	Marcus Simms			95	15	
				1				57		
Net punt average		,	38.3	1	Devonte Mathis				14	
KICKOFFS-Yards		,	64-3,995	1	Martell Pettaway			21	10	
Average Per Kick			62.4	1	Elijah Wellman		2	8	4.	0
Net kick average			40.1	1	Trevon Wesco		1	6	6.	0
TIME OF POSSESSION/Gar	ne29:07		30:53	1	Total			3,343		
3RD-DOWN Conversions			83/206	1	Opponents			3,35		
3rd-Down Pct			40%	1	орронона		21 1	0,001		.7
4TH-DOWN Conversions			7/20	1						
4th-Down Pct			35%	1						
				1						
SACKS BY-Yards			25-195	1						
MISC YARDS			0	1						
TOUCHDOWNS SCORED			37	1						
FIELD GOALS-ATTEMPTS	16-24		18-23	1						
ON-SIDE KICKS	0-0		1-3	1						
RED-ZONE SCORES		%	(42-50) 84%	1						
RED-ZONE TOUCHDOWNS			(25-50) 50%	1						
PAT-ATTEMPTS			(32-33) 97%	1						
				1						
ATTENDANCE			263,733	1						
Games/Avg Per Game		)	4/65,933	1						
Neutral Site Games			2/43,416	1						
				1						

Punt Returns Gary Jennings Total Opponents	21	Yds 39 <b>39</b> 108	Avg 1.9 1.9 6.0	<b>TD</b> 0 <b>0</b> <b>0</b>	Long 18 18 27
Mike Molina 15	5-22 68	ct. 1-39 3.2 6-7 0.0 0-0	<b>40-49</b> 7-10 1-2	<b>50+</b> 1-4 0-0	<b>Lg Blk</b> 1-1 50 0-0 37
FG SEQUENCE Missouri	.(19), (2			<b>Oppo</b> (24), 2	
Youngstown State		 0, (37) (34), (22) (38), (26) 0, 39, (21) 0, 27, (39) (44)  (50), 31	(32	(42 (30 ), (25), - (27), (1 - , (28), - (30	(22), 43 2) 0) 38, (22) 9), 37 (32), (31)
PUNTING         No.           Billy Kinney         59           Total         59           Opponents         68	Yds 2,462 <b>2,462</b> <b>2,765</b>	41.7 6 <b>41.7</b> 6	ong TB 63 5 63 5 62 6	22 <b>22</b>	120 Blkd 17 0 17 0 24 0
Scoring TD Mike Molina 0 Skyler Howard 10 Shelton Gibson 8 Kennedy McKoy 5 Daikiel Shorts Jr 5 Justin Crawford 5 Rushel Shell III 5 Ka'Raun White 5 Gary Jennings 2 Jovon Durante 2 Trevon Wesco 1 Martell Pettaway 1 Marcus Simms 1 Rasul Douglas 1 Josh Lambert 0 Total 51 Opponents 37 *-Safety	FG 15-22 0-0 0-0 0-0 0-0 0-0 0-0 0-0 0-0 0-0	Kick 51-51 0-0 0-0 0-0 0-0 0-0 0-0 0-0 0-0 0-0 0-	PAT Rush 0-0 0-0 0-0 0-0 0-0 0-0 0-0 0-0 0-0 0-	0 0 0 0 0 0 0 0 0 0 0	Pass Pts 0-0 96 0-0 60 0-0 48 0-0 30 0-0 30 0-0 30 0-0 30 0-0 12 0-0 12 0-0 6 0-0 6 0-0 6 0-0 6 0-0 3 0-0 3 0-0 33 0-0 405 2-4 312
Kick Returns Shelton Gibson Gary Jennings Jovon Durante Total Opponents	2 1 <b>32</b>	Yds 633 28 16 <b>677</b> 1,125	Avg 21.8 14.0 16.0 <b>21.2</b> <b>23.0</b>	TD 0 0 0 0 0	Long 51 21 16 51 97
Fumble Returns Totals Opponents		Yds 0 5	Avg 0.0 2.5	TD 0 0	Long 0 5

Interceptions	No.	Yds	Avg	TD	Long
Rasul Douglas	8	101	12.6	1	54
Jeremy Tyler	2	0	0.0	0	0
Marvin Gross Jr		18	18.0	0	18
Al-Rasheed Benton		13	13.0	0	13
Maurice Fleming	1	2	2.0	0	2
Sean Walters	1	0	0.0	0	0
Total		134 9.6		1	54
Opponents	11	185	16.8	1	80
All-Purpose	Rush/Rec	PR/I	KR/IR	Total	Avg.
Shelton Gibson	29/951	0/6	33/0	1,613	124.1
Justin Crawford		0/	0/0	1,252	96.3
Daikiel Shorts Jr		0/	0/0	894	68.8
Rushel Shell III		0/	0/0	614	64.4
Ka'Raun White		0/	0/0	583	53.0
Kennedy McKoy		0/	0/0	536	41.2
Skyler Howard			0/0	463	35.6
Jovon Durante			6/0	362	27.8
Martell Pettaway			0/0	281	93.7
Gary Jennings			28/0	232	17.8
Rasul Douglas			/101	101	7.9
Marcus Simms			0/0	95	9.5
Elijah Wellman			0/0	52	4.0
Devonte Mathis			0/0	57	4.4
Marvin Gross Jr			0/18	18	1.4
Al-Rasheed Benton			0/13	13	1.0
William Crest Jr			0/0	10	1.1
Trevon Wesco			0/0	6	0.6
Maurice Fleming			0/2	2	0.2
Tyler Orlosky			0/0	-2	-0.2
Team			0/0	-20	-1.5
Total			77/134	7,162	550.9
Opponents	. 2,187/3,350	107/1,	125/185	6,955	535.0
KICKOFFS No.	Yds Avg		OB Re	tn Net	YdLn
Mike Molina 79	4,608 58.3	25	4		
Josh Lambert 1	42 42.0	0	0		
Total 80	4,608 58.3	25	4 1,1		
Opponents 64	3,995 62.4	30	2 67	7 40.1	1 24

Defe	ense		I	Та	ckles	I	ISacksI IPass DefI		IFumble	sI	Blkd.		
		GP	Solo	Ast.	Total	TFL/Yds	No./Yards	Int./Yards	BrUp.	Rcv./Yds.	FF	Kick	Saf.
30	Justin Arndt	13	56	28	84	7.5/37	3/28		1		1		
3	Al-Rasheed Benton	13	43	37	80	1/1		1/13		1/0			
22	Jarrod Harper	13	54	17	71	3/5			1				
13	Rasul Douglas	13	49	21	70	3.5/14	1/11	8/101	8		1		
49	Darrien Howard	13	39	27	66	6/31	3/28			2/0	1		
11	David Long	13	37	28	65	4.5/21	2/9				1		
8	Kyzir White	12	47	11	58	7/26	3/19		5	1/0	2		
2	Jeremy Tyler	13	46	11	57	1/3		2/0	8		1		
24	Maurice Fleming	12	43	5	48	2/6		1/2	9	1/0	1		
97	Noble Nwachukwu	12	27	13	40	7.5/32	4/24		2	1/0	1		
95	Christian Brown	13	19	16	35	4.5/16	2/11		3	2/0		1	
88	Adam Shuler II	13	18	15	33	2/2	1/1				1		
1	Antonio Crawford	9	22	3	25	2/6			6				
13	Toyous Avery	11	21	3	24	1/1			4				
18	Marvin Gross Jr.	13	13	11	24	3/15	2/9	1/18	1		2		
27	Sean Walters	13	16	7	23	2/12	1/9	1/0	1				
19	Elijah Battle	11	21	2	23	0.5/1			11				
14	Nana Kyeremeh	13	10	3	13				11	1/0			
7	Khairi Sharif	12	10	2	12					1/0			
<u>46</u>	Reese Donahue	12	6	6	12								
5	Xavier Preston	10	8	3	11	1/5	1/5						
38	Shane Commodore	13	4	5	9					1/0	1		
92	Jon Lewis	13	3	1	4								
44	Hodari Christian II	9	4		4	2/4							
5	Jovon Durante	13	2		2								
9	Jovanni Stewart	12	2		2								
12	Gary Jennings	13	11	1	2								
52	Nick Meadows	13	2		2								
<u>53</u>	Colton McKivitz	13	2		2								
67	Alec Shriner	6		2	2								
28	Elijah Wellman	13	1	1	2								
<u>40</u>	Mike Daniels	6	1		1								
62	Kyle Bosch	13	1		1								
<u>56</u>	Grant Lingafelter	8	1		1								
31	Zach Sandwisch	1	1		1								
4	Kennedy McKoy	13		1	1								
2	Ka'Raun White	11	1		1								
<u>45</u>	Adam Hensley	7	1		1								
48	Mike Molina	13	1		1								
1	Shelton Gibson	13	1		1								
	Total	13	634	280	914	61/238	23/154	14/134	51	11/0	13	1	
	Opponents	13	_		-	-	25/195	11/185	32	10/5	8		




## Professional Football 1920 - 2016

## **WVU Players In The Draft**

Player	Round	Team
1936		
-	1st	Chicago Bears
1937	746	Dhiladalahia Faslas
него вагла <b>1938</b>	/tn	Philadelphia Eagles
	5th	New York Giants
1939		
	18th	Cleveland Browns
1940		
		Chicago Bears
	13th	Brooklyn
1941	17th	Philadelphia Eagles
1943	17 111	Filliadelphia Eagles
	17th	Detroit Lions
		Brooklyn
1944		•
Eddie Kulakowski	19th	Philadelphia Eagles
	28th	Detroit Lions
1945	07th	Philadelphia Eagles
<b>1946</b>	∠/ UI	Filliaueipilia Eagles
	17th	Pittsburgh Steelers
1948		<u> </u>
Tom Keene	2nd	. Los Angeles Rams/NFL
		Chicago Cardinals/NFL
Jim Walthall	11th	Philadelphia/NFL
Jim Waithaii	16th	Buffalo/AAFC .Chicago Rockets/AAFC
1950	∠011	. Chicago hockets/AAFC
	9th	San Frabcisco 49ers
		Los Angeles Rams
Jack Morton	13th	New York Bulldogs
	15th	Los Angeles Rams
1951	400-	Distributation Familia
Jack Bove	19th	Philadelphia Eagles Detroit Lions
1952	∠011	Detroit Lions
	15th	New York Giants
1953		
	13th	Green Bay Packers
1954		
Iommy Allman	4th	Green Bay Packers
		Washington Redskins New York Giants
Ren Dunkerly	ou1 12th	Washington Redskins
		Los Angeles Rams
Bill Jarrett	24th	Chicago Bears
Ed Brookman	24th	Los Angeles Rams
	29th	Philadelphia Eagles
1955	- II	Distributation Facility
		Philadelphia Eagles
		New York GiantsLos Angeles Rams
		Washington Redskins
1956	0.0	
Joe Marconi	1st	Los Angeles Rams
Bruce Bosley	2nd	San Francisco 49ers

		New York Giants
Fred Wyant	3rd	Washington Redskins
		Cleveland Browns
Bill Underdonk	11th	Cleveland Browns
1957		
Tony Hosek	15th	Chicago Bears
Joe Kopnisky	21st	Chicago Cardinals
Ron Klim	24th	Chicago Cardinals
Bill Trozzo	29th	Cleveland Browns
1958		
Chuck Howley	1st	Chicago Bears
Larry Krutko	2nd	Pittsburgh Steelers
Joe Nicely	3rd	Baltimore Colts
Mickey Trimarki	13th	Philadelphia Eagles
		Chicago Bears
1959		_
Dick Guessman	6th	Detroit Lions
Bill Lopasky	13th	San Francisco 49ers
Mel Reight	21st	Washington Redskins
Glenn Shamblin	22nd	Chicago Cardinals
1960		-
Ray Peterson	14th	Philadelphia Eagles
		Buffalo Bills (AFL)
		Los Angeles Chargers




1060		
1962	6th	San Francisco 40oro
		San Francisco 49ers New York Titans (AFL)
1963	1∠ί/1	New fork mans (AFL)
	4th	Buffalo Bills (AFL)
Tom Woodoobiok	OIII	San Diego Chargers
im Moss	OIII	Philadelphia Eagles New York Giants
Stove Perzoneley	1011	Oakland Raiders (AFL) Baltimore Colts
Stove Berzansky	1911 20th 9	San Diego Chargers (AFL)
1964	20tii (	Ball Diego Chargers (AFL)
	Eth (	San Diego Chargers (AFL)
Pete Goimarae	5III . (	Philadelphia Eagles
		Priliadelphia Eagles
1965	10111.	Detroit Lions
	1 E+h	San Francisco 49ers
	13111.	San Francisco 49ers
1966	1.0+	Dittoburgh Stooloro
		Pittsburgh Steelers
Pob Duplovy	4III	Miami Dolphins (AFL)
DOD Durilevy	OIII	Dallas Cowboys
Bob Dunlow	1011 10th	
1968	19111.	. Karisas Gity Griefs (AFL)
	Ord	Denver Broncos
		Philadelphia Eagles
Don Williams	10111 14th	Dallas Cowboys
		Philadelphia Eagles
1970	14111.	Frilladelprila Eagles
	Oth	Pittsburgh Steelers
<b>1971</b>	9111	Fillsburgh Steelers
	Ord	Buffalo Bills
JIII DIAXIOII	oru	Dulialo dilis
Dolo Earloy	Ord	Miami Dalphina
		Miami Dolphins
Bob Gresham		New Orleans Saints
Bob Gresham	8th	New Orleans Saints
Bob Gresham 1972 Leon Jenkins	8th	Miami Dolphins
Bob Gresham 1972 Leon Jenkins 1973	8th 16th .	New Orleans SaintsDetroit Lions
Bob Gresham 1972 Leon Jenkins 1973 Ed Williams	8th 16th .	New Orleans Saints
Bob Gresham 1972 Leon Jenkins 1973 Ed Williams 1975	8th 16th . 14th .	
Bob Gresham 1972 Leon Jenkins 1973 Ed Williams 1975 Danny Buggs	8th 16th . 14th . 3rd	Miami DolphinsNew Orleans SaintsDetroit LionsBaltimore ColtsNew York Giants
Bob Gresham 1972 Leon Jenkins 1973 Ed Williams 1975 Danny Buggs John Adams	8th 16th . 14th . 3rd 8th	Miami DolphinsNew Orleans SaintsDetroit LionsBaltimore ColtsNew York GiantsSt. Louis Cardinals
Bob Gresham	8th16th14th3rd8th	
Bob Gresham 1972 Leon Jenkins 1973 Ed Williams 1975 Danny Buggs John Adams Charles Miller Marshall Mills	8th16th14th3rd8th8th	
Bob Gresham 1972 Leon Jenkins 1973 Ed Williams 1975 Danny Buggs John Adams Charles Miller Marshall Mills Jeff Merrow	8th16th14th3rd8th8th10th	
Bob Gresham 1972 Leon Jenkins 1973 Ed Williams 1975 Danny Buggs John Adams Charles Miller Marshall Mills Jeff Merrow Kerry Marbury	8th16th14th3rd8th8th10th	
Bob Gresham	8th16th14th3rd8th8th10th11th	Miami Dolphins New Orleans Saints Detroit Lions Baltimore Colts New York Giants St. Louis Cardinals Cleveland Browns Atlanta Falcons Atlanta Falcons New England Patriots
Bob Gresham	8th16th14th3rd8th10th11th16th	
Bob Gresham 1972 Leon Jenkins 1973 Ed Williams 1975 Danny Buggs John Adams Charles Miller Marshall Mills Jeff Merrow Kerry Marbury 1976 Ron Lee Artie Owens	8th16th14th3rd8th8th10th11th16th16th3rd	
Bob Gresham 1972 Leon Jenkins 1973 Ed Williams 1975 Danny Buggs John Adams Charles Miller Marshall Mills Jeff Merrow Kerry Marbury 1976 Ron Lee Artie Owens Charles Braswell	8th16th14th3rd8th8th10th11th16th4th3rd	Miami Dolphins New Orleans Saints  Detroit Lions  Baltimore Colts  New York Giants  St. Louis Cardinals  Cleveland Browns  Atlanta Falcons  Atlanta Falcons  New England Patriots  Baltimore Colts  San Diego Chargers  Detroit Lions
Bob Gresham 1972 Leon Jenkins 1973 Ed Williams 1975 Danny Buggs John Adams Charles Miller Marshall Mills Jeff Merrow Kerry Marbury 1976 Ron Lee Artie Owens Charles Braswell Al Gluchoski	8th16th14th3rd8th10th11th16th3rd4th3rd	
Bob Gresham 1972 Leon Jenkins 1973 Ed Williams 1975 Danny Buggs John Adams Charles Miller Marshall Mills Jeff Merrow Kerry Marbury 1976 Ron Lee Artie Owens Charles Braswell Al Gluchoski Rich Lukowski	8th16th14th3rd8th10th11th16th3rd4th3rd16th17th	
Bob Gresham 1972 Leon Jenkins 1973 Ed Williams 1975 Danny Buggs John Adams Charles Miller Marshall Mills Jeff Merrow Kerry Marbury 1976 Ron Lee Artie Owens Charles Braswell Al Gluchoski Rich Lukowski Scott MacDonald	8th16th14th3rd8th10th11th16th3rd4th3rd16th17th	
Bob Gresham	8th16th14th3rd8th10th11th16th3rd4th16th17th17th	Miami Dolphins New Orleans Saints Detroit Lions Baltimore Colts New York Giants St. Louis Cardinals Cleveland Browns Atlanta Falcons Atlanta Falcons New England Patriots Baltimore Colts San Diego Chargers Detroit Lions New York Jets Minnesota Vikings New Orleans Saints
Bob Gresham 1972 Leon Jenkins 1973 Ed Williams 1975 Danny Buggs John Adams Charles Miller Marshall Mills Jeff Merrow Kerry Marbury 1976 Ron Lee Artie Owens Charles Braswell Al Gluchoski Rich Lukowski Scott MacDonald 1978 Tom Pridemore	8th16th14th3rd8th10th11th16th3rd4th16th17th17th	Miami Dolphins New Orleans Saints Detroit Lions Baltimore Colts New York Giants St. Louis Cardinals Cleveland Browns Atlanta Falcons Atlanta Falcons New England Patriots Baltimore Colts San Diego Chargers Detroit Lions New York Jets Minnesota Vikings New Orleans Saints Atlanta Falcons
Bob Gresham 1972 Leon Jenkins 1973 Ed Williams 1975 Danny Buggs John Adams Charles Miller Marshall Mills Jeff Merrow Kerry Marbury 1976 Ron Lee Artie Owens Charles Braswell Al Gluchoski Rich Lukowski Scott MacDonald 1978 Tom Pridemore Dave Riley	8th16th14th3rd8th10th11th16th3rd4th16th17th17th	Miami Dolphins New Orleans Saints Detroit Lions Baltimore Colts New York Giants St. Louis Cardinals Cleveland Browns Atlanta Falcons Atlanta Falcons New England Patriots Baltimore Colts San Diego Chargers Detroit Lions New York Jets Minnesota Vikings New Orleans Saints
Bob Gresham 1972 Leon Jenkins 1973 Ed Williams 1975 Danny Buggs John Adams Charles Miller Marshall Mills Jeff Merrow Kerry Marbury 1976 Ron Lee Artie Owens Charles Braswell Al Gluchoski Al Gluchoski Scott MacDonald 1978 Tom Pridemore Dave Riley 1981	8th16th14th3rd8th10th11th16th3rd4th16th17th17th17th	Miami Dolphins New Orleans Saints  Detroit Lions  Baltimore Colts  New York Giants  St. Louis Cardinals  Cleveland Browns  Atlanta Falcons  New England Patriots  Baltimore Colts  San Diego Chargers  Detroit Lions  New York Jets  Minnesota Vikings  New Orleans Saints  Atlanta Falcons
Bob Gresham 1972 Leon Jenkins 1973 Ed Williams 1975 Danny Buggs John Adams Charles Miller Marshall Mills Jeff Merrow Kerry Marbury 1976 Ron Lee Artie Owens Charles Braswell Al Gluchoski Al Gluchoski Scott MacDonald 1978 Tom Pridemore Dave Riley Delbert Fowler	8th16th14th3rd8th10th11th16th14th17th17th17th17th	Miami Dolphins New Orleans Saints  Detroit Lions  Baltimore Colts  New York Giants  St. Louis Cardinals  Cleveland Browns  Atlanta Falcons  Atlanta Falcons  New England Patriots  Baltimore Colts  San Diego Chargers  Detroit Lions  New York Jets  Minnesota Vikings  New Orleans Saints  Atlanta Falcons  New Orleans Saints  Houston Oilers
Bob Gresham  1972 Leon Jenkins  1973 Ed Williams  1975 Danny Buggs John Adams Charles Miller Marshall Mills  Yeff Merrow Kerry Marbury  1976 Ron Lee Artie Owens Charles Braswell Al Gluchoski Al Gluchoski  Tom Pridemore  Tom Pridemore Dave Riley  1981 Delbert Fowler  Fulton Walker	8th16th14th3rd8th10th10th11th16th17th17th17th17th	Miami Dolphins New Orleans Saints  Detroit Lions  Baltimore Colts  New York Giants  St. Louis Cardinals  Cleveland Browns  Atlanta Falcons  Atlanta Falcons  New England Patriots  Baltimore Colts  San Diego Chargers  Detroit Lions  New York Jets  Minnesota Vikings  New Orleans Saints  Atlanta Falcons  New Orleans Saints  Houston Oilers  Miami Dolphins
Bob Gresham 1972 Leon Jenkins	8th16th14th3rd8th10th10th11th16th17th17th17th17th11th	Miami Dolphins New Orleans Saints  Detroit Lions  Baltimore Colts  New York Giants  St. Louis Cardinals  Cleveland Browns  Atlanta Falcons  Atlanta Falcons  New England Patriots  Baltimore Colts  San Diego Chargers  Detroit Lions  New York Jets  Minnesota Vikings  New Orleans Saints  Atlanta Falcons  New Orleans Saints  Houston Oilers
Bob Gresham 1972 Leon Jenkins	8th16th14th3rd8th8th10th11th16th17th17th17th17th11th	Miami Dolphins New Orleans Saints  Detroit Lions  Baltimore Colts  New York Giants  St. Louis Cardinals  Cleveland Browns  Atlanta Falcons  Atlanta Falcons  New England Patriots  Baltimore Colts  San Diego Chargers  Detroit Lions  New York Jets  Minnesota Vikings  New Orleans Saints  Atlanta Falcons  New Orleans Saints  Houston Oilers  Miami Dolphins



1983		
Darryl Talley	2nd	Buffalo Bills
Mark Raugh	11th	Pittsburgh Steelers
1984		9
Jeff Hostetler	3rd	New York Giants
Rich Hollins	9th	Detroit Lions
Steve Hathaway	12th.	Indianapolis Colts
1985		
Ron Wolfley	4th	St. Louis Cardinals
		Houston Oilers
Paul Woodside	12th .	Buffalo Bills
1986		
Brian Jozwiak	1st	Kansas City Chiefs
Fred Smalls	7th	San Diego Chargers
	12th .	Buffalo Bills
1987		
	12th .	Cincinnati Bengals
1988		
	4th	Cincinnati Bengals
1989		
Bo Orlando	6th	Houston Oilers
Craig Taylor	6th	Cincinnati Bengals
		Atlanta Falcons
		Detroit Lions
		New York Jets
		Houston Oilers
		New York Jets
	11tn	Houston Oilers
1990	4.4	Now Orleans Caints
		New Orleans Saints
Mike Fox	∠IIU	New York Jets
IVIIKE FOX	∠⊓d	New York Giants


Player	Round	Team
Pooil Prootor	7th	New York Jets
Lock Linn	/ l/I	New York Jets
Jack Linn	9th	Detroit Lions
Lonnie Brockman	9tn	New Orleans Saints
	12tn	Los Angeles Raiders
1992	7.1.	Name England Dateleta
Jim Gray	/tn	New England Patriots
	10th	Indianapolis Colts
1993	01	Detroit Liene
		Detroit Lions
	5เท	New York Jets
1994	01	A .:
Rich Branam	3ra	Arizona Cardinals
Jay Kearney	btn	Green Bay Packers
	ธ์เท	Dallas Cowboys
1995	0 1	01.
	2na	Chicago Bears
1996		
Aaron Beasley	3rd	Jacksonville Jaguars
John Browning	3rd	Kansas City Chiefs
Kantroy Barber	4th	New England Patriots
	7th	New England Patriots
1997		
Mike Logan	2nd	Jacksonville Jaguars
	6th	Cincinnati Bengals
1998		
	7th	Atlanta Falcons
1999		
Charles Fisher	2nd	Cincinnati Bengals
Solomon Page	2nd	Dallas Cowboys
		Tennessee Titans
		Kansas City Chiefs
		Pittsburgh Steelers
	4th	Jacksonville Jaguars
2000		
Anthony Becht	1st	New York Jets
		Oakland Raiders
		Detroit Lions
	6th	New Orleans Saints
2003		
Lance Nimmo	4th	Tampa Bay Buccaneers
	5th	Detroit Lions
2004		
	7th	Atlanta Falcons
2005		
Adam Jones	1st	Tennessee Titans
		Cincinnati Bengals
	l5th	San Francisco 49ers
2007		
Dee McCann	6th	Detroit Lions
2008		
Steve Slaton	3rd	Houston Texans
Owen Schmitt	5th	Seattle Seahawks
Ryan Mundy	6th	Pittsburgh Steelers
2009		
Pat White	2nd	Miami Dolphins
		Buffalo Bills
	7th	Indianapolis Colts
2010		
Selvish Capers	7th	Washington Redskins




2011		
Brandon Hogan	5th	Carolina Panthers
		Cincinnati Bengals
J.T. Thomas	6th	Chicago Bears
Chris Neild	7th	Washington Redskins
2012		-
Bruce Irvin	1st	Seattle Seahawks
Najee Goode	5th	Tampa Bay Buccaneers
		Tampa Bay Buccaneers
2013		
Tavon Austin	1st	St. Louis Rams
Geno Smith	2nd	New York Jets
Stedman Bailey	3rd	St. Louis Rams
2014		
Charles Sims	3rd	Tampa Bay Buccaneers
Will Clarke	3rd	
2015		
		Chicago Bears
		Seattle Seahawks
Shaq Riddick	5th	Arizona Cardinals
Mario Alford	7th	Cincinnati Bengals
2016		
		Oakland Raiders
Daryl Worley	3rd	
Nick Kwiatkoski	4th	Chicago Bears
		Houston Texans
Wendell Smallwoo	od .5th	Philaddelphia Eagles

## WVU Players In The Pro Ranks

Name (Years Lettered at WVU)	
Team/League	Years
Alexander, Robert (77-78-79-80)	
Los Angeles Rams (NFL) Los Angeles Express (USFL)	1981-83
Alford, Mario (2013-14)	1965
Cincinnati Bengals (NFL)	2015-16
New York Jets (NFL)	2016
New York Jets (NFL)Cleveland Browns (NFL)	2016
Anderson, William (43)	
Boston Yanks (NFL)	1945
Atty, Alexander (36-37-38)	
New York Giants (NFL)	1948
Austin, Tavon (2009-10-11-12)	0010 15
St. Louis Rams (NFL)Los Angeles Rams (NFL)	2013-15
Railey Russell (15-16-17-19)	2010
Bailey, Russell (15-16-17-19) Akron Pros (APFA)	1920-21
Bailey, Stedman (2010-11-12)	
St. Louis Rams (NFL)	2013-15
Raisi Albert (37-38-39)	
Chicago Bears (NFL)	. 1940-41,46
Philadelphia Eagles (NFL)	1947
Baker, Mike (90-91-93)	1000
St. Louis Stampede (AFL)	1007
Grand Rapids Rampage (AFL)	1998-2002
Barber, Kantroy (94-95)	1000 2002
New England Patriots (NFL)	1996
Carolina Panthers (NFL)	1997
Miami Dolphins (NFL)	1998-99
Barclay, Don (2008-09-10-11C) Green Bay Packers	
Green Bay Packers	2012-16
Barnum, Pete (22-23-25-26)	1006
Columbus Tigers (NFL)	1926
Detroit Lions (NFL)	1986-87
Detroit Lions (NFL)	1000 07
Orlando Thunder (WLAF)	1991
Miami Dolphins (NFL)	1991
New England Patriots (NFL)	
Orlando Predators (AFL)	1996-97
Beasley, Aaron (92-93-94-95)	1000 0001
Jacksonville Jaguars (NFL)	1996-2001
New York Jets (NFL)	2002-03
Becht, Anthony (96-97-98-99)	2004
New York Jets (NFL)	2000-04
Tampa Bay Buccaneers (NFL)	2005-07
St. Louis Rams (NFL)	2008
Arizona Cardinals (NFL)	2009
Kansas City Chiefs (NFL)	2011
Beck, Carl (20)	1001
Buffalo All-Americans (APFA)	1921
Bell, Grantis (85-86-87-88) Orlando Thunder (WLAF)	1002
Detroit Drive (AFI)	1992
Detroit Drive (AFL)	1994
Tampa Bay Storm (AFL)	1994
Bischoff, Paul (50-51-52)	
Hamilton Tiger-Cats (CFL)	1955




Name (Years Lettered at WVU)
Team/League Years
Bosley, Bruce (52-53-54-55)
San Francisco 49ers (NFL)
Atlanta Falcons (NFL)1969
Bove, John (48-49-50)
Ottawa Rough Riders (CFL) 1951-53,55, 58-59
Braham, Rich (90-91-92-93)
Arizona Cardinals (NFL)
Cincinnati Bengals (NFĹ)
Braxton, Jim (68-69-70) Buffalo Bills (NFL)
Miami Dolphins (NFL)
Brewster, Walter (27-28)
Buffalo Bisons (NFL)1929
Briggs, Tom (91-92)
Anaheim Piranhas (AFL)1997
Portland Forest Dragons (AFL) 1997-99
Oklahoma Wranglers (AFL) 2000-01
Dallas Desperados (AFL)
Austin Wranglers (AFL)2004-06
Tampa Bay Štorm (AFL)
Brown, Anthony (87-88)
New York Jets (NFL)
Brown, Antonio (98-99-2000-01)
Buffalo Bills (NFL)2003 Washington Redskins (NFL)2004-05
Washington Neuskins (W. L)



Name (Years Lettered at WVU)	
Team/League	Years
Brown, Tim (92-93)	
Anaheim Piranhas (AFL)	1997
Albany Firebirds (AFL)	1998-2000
Chicago Rush (AFL)	2001
Browning, John (93-94-95)	
Kansas City Chiefs (NFL)	1996-2005
Bruder, Woodruff (24)	
Buffalo Bisons (NFL)	1925
Frankford Yellowjackets (NFL)	1925-26
Buggs, Danny (72-73-74)	
New York Giants (NFL)	1975-76
Washington Redskins (NFL)	1976-79
Edmonton Eskimos (CFL)	1980
Tampa Bay Bandits (USFL)	1983
San Antonio Gunslingers (USFL)	1984-85
Bulger, Marc (96-97-98-99)	
St. Louis Rams (NFL)	2001-09
Baltimore Ravens (NFL)	2010
Bumgardner, Rex (46-47)	
Buffalo Bills (AAFC)	1948-49
Cleveland Browns (NFL)	1950-52
Burke, Mark (73-74-75)	
Philadelphia Eagles (NFL)	1976
Campbell, Todd (79-80-81-82)	
Arizona Wranglers (USFL)	1983
Capers, Selvish (2005-06-07-08)	
Washington Redskins (NFL)	2010
New York Giants (NFL)	2011-12
Edmonton Eskimos (CFL)	2014
Carliss, John (38-39-40)	
Richmond Rebels (DFL)	1941


Name (Years Lettered at WVU) Team/League	Years
•	10010
Clarke, Harry (37-38-39)	1040 42
Chicago Bears (NFL) San Diego Bombers (PCFL)	1045
Los Angeles Dons (AAFC)	1946-48
Chicago Rockets (AAFC)	1948
Clarke, Will (2011-12-13C)	
Cincinnati Bengals (NFL)	2014-16
Cobourne, Avon (99-2000-01C-02C)	
Detroit Lions (NFL)Cologne Centurions (NFLE)	2003-04
Cologne Centurions (NFLE)	2004
Miami Dolphins (NFL)	2005
Miami Dolphins (NFL) Montreal Alouettes (CFL) Hamilton Tiger-Cats (CFL)	2005-10
Hamilton Tiger-Cats (CFL)	2011-13
Collins, Mike (90-91-92-93C) St. Louis Stampede AFL)	1005
Compton, Mike (89-90-91-92)	1995
Detroit Lione (NEL)	1003-2000
Detroit Lions (NFL)	2001-03
Jacksonville Jaguars (NFL)	2004
Crennel, Carl (67-68-69)	
Pittsburgh Steelers (NFL)	1970
Winnipeg Blue Bombers (CFL)	1971
Montreal Alouettes (CFL)	1972-79
Edmonton Eskimos (CFL)	1979
Hamilton Tiger-Cats (CFL)	1980
Saskatchewan Roughriders (CFL)	1981
Curtis, Canute (93-94-95-96)	4007.0000
Cincinnati Bengals (NFL)	1997-2002
Curtis, Travis (83-84-85-86) St. Louis Cardinals (NFL)	1007
Phoenix Cardinals (NFL)	1000
Minnesota Vikings (NFL)	1980
New York Jets (NFL)	1990
Barcelona Dragons (WLAF)	1992
Davis, Carl (22-23-24-25)	
Newark Bears (AFL)Frankford Yellowjackets (NFL)	1926
Frankford Yellowjackets (NFL)	1927
Davis, James (99-2000-01-02C)	
Detroit Lions (NFL)	2003-05
Davis, Jason (1999-2000-01-02)	0000
Berlin Thunder (NFLE)	2006
De Groh, Eric (95-96-97-98) Tampa Bay Buccaneers (NFL)	1000
Devine, Noel (2007-08-09-10C)	1999
Edmonton Eskimos (NFL)	2014
Montreal Alouettes (CFL)	
Omaha Nighthawks (UFL)	2011
Dillon, KJ (2012-13-14-15)	
Houston Texans (NFL)	2016
Doggette, Cecil (90-91)	
Detroit Drive (AFL)	1993
Arizona Rattlers (ÁFL)	
Grand Rapids Rampage (AFL)	2003-05
Columbus Destroyers (AFL)	2006
Dolly, Richard (37-38-39) Pittsburgh Steelers (NFL)	10/1 /5
Drewrey, Willie (81-82-83-84)	1941,43
Houston Oilers (NFL)	1985-88
Tampa Bay Buccaneers (NFL)	1989-92
Houston Oilers (NFL)	1993
Durrette, Mike (80-81)	
Los Angeles Express (USFL)	1983-85
San Francisco 49ers (NFL)	1986-87

Name (Years Lettered at WVU) Team/League	Years
Easley, Walter (76-77-79-80)	
San Francisco 49ers (NFL)	1981-82
Chicago Blitz (LISEL)	1983
Chicago Blitz (USFL)Pittsburgh Maulers (USFL)	1984
Eckberg, Gustavus (22-23-24)	
Cleveland Bulldogs (NFL) Edmonds, Chris (1997-98-99-2000)	1925
Edmonds, Chris (1997-98-99-2000)	
Cincinnati Bengals (NFL)	2002-03
Eller, Charlie (36-37-38)	
Newark Bears (AA)	1939-41
Newark Bears (AA) Emanuel, Charles (93-94-95-96)	
Minnesota Vikings (NFL) Philadelphia Eagles (NFL)	1997
Philadelphia Eagles (NFL)	1997
Rhein Fire (NFLE)	1999
Rhein Fire (NFLE) Estrada, Angel (2002-03)	
Ohio Valley Greyhounds (NIFL)	2004
New York Dragons (AFL)	2005-08
Farley, Dale (68-69-70)	
Miami Dolphins (NFL)	1971
Buffalo Bills (NFL)	1972-73
Buffalo Bills (NFL) Toronto Argonauts (CFL)	1974
Feigt, Curtis (2011-12-13)	
Kansas City Chiefs (NFL)	2014
Fisher, Charles (95-96-97-98)	
Cincinnati Bengals (NFL)	. 1999-2000
Ford, Garrett (65-66-67)	
Denver Broncos (AFL)	1968
Ford, Larry (2009-10)	
Florida Tarpons (UIFL)	2011-12
San Antonio Talons (ÁFL)	2012
Orlando Predators (AFL)	
Cleveland Gladiators (AFL)	
	Tierence



Name (Years Lettered at WVU)	
Team/League	Years
Lehigh Valley Steelhawks (AFL)	2014-16
High Country Grizzlies (NAL)	
Foreman, Shawn (95-96-97-98)	
Oklahoma Wranglers (AFL)	2001
Dallas Desperados (AFL)	2002
Fowler, Delbert (77-78-79-80)	1000 00
Montreal Alouettes (CFL)	1982-83
Fowlkes, Dennis (79-80-81-82)	34, 86-89
Minnesota Vikings (NFL)	1002 05
Fox, Mike (86-87-88-89)	1903-03
New York Giants (NFL)	1990-94
Carolina Panthers (NFL)	1995-98
Frazier, Lance (2000-01-02-03C)	1000 00
Dallas Cowboys (NFL)	2004
Cologne Centurions (NFLE)	2006
Saskatchewan Rough Riders (CFL)	.2007-11
Frver. Kenneth (40-43)	
Newport News (DFL)	1941
Brooklyn Tigers (NFL)	1944
Garvin, Terence (2009-10-11-12)	
Pittsburgh Steelers (NFL)	2013-15
Washington Redskins (NFL)	2016
Gilliam, Rick (97-98-99-2000) Indiana Firebirds (AFL)	0000
Gist, Andre (80-81-82)	2002
Tampa Bay Bandits (USFL)	1093
Glowinski, Mark (2013-14)	1900
Seattle Seahawks (NFL)	2015-16
Goode, Najee (2008-09-10-11C)	2010 10
Tampa Bay Buccaneeers (NFL)	2012
Philadelphia Eagles (NFL)	2013-16
Coodman Hanni (40 44)	
Detroit Lions (NFL)	1942
Goodwin, Charles Tod (32-33-34)	
New York Giants (NFL)	1935-36
Wilmington Clippers (DFL)	
Wilmington Clippers (AA)	1938-40
Graham, Frederick (21-22-23-24)	1000
Frankford Yellowjackets (NFL) Providence Steam Rollers (AFL)	1026
Grant, David (84-85-86-87)	1920
Cincinnati Bengals (NFL)	1988-92
Tampa Bay Buccaneers (NFL)	1992
Green Bay Packers (NFL)	1993
Grant, Stephen (88-89-90-91)	
Indianapolis Colts (NFL)	1992-97
Green, Anthony (96-97-98-99)	
New York Giants (NFL)	2001
Green, Barrett (96-97-98-99)	
Detroit Lions (NFL) New York Giants (NFL)	2000-03
New York Glants (NFL)	2004-05
Gresham, Bob (68-69-70)	1071 70
New Orleans Saints (NFL) Houston Oilers (NFL)	
New York Jets (AFL)	
Guseman, Richard (56-57-58)	1373-70
New York Titans (AFL)	1960-62
New York Jets (AFL)	
Denver Broncos (AFL)	1964
Gussie, Michael (37-38-39)	
Brooklyn Dodgers (NFL)	1940
Haering, Chris (86-87-88-89)	
New York/New Jersey Knights (WLAF)	1991

Name (Vacya Lattered at W//II)		Name (Veers Lettered at W/VII)	
Name (Years Lettered at WVU) Team/League	Years	Name (Years Lettered at WVU) Team/League	Years
Hagberg, Rudolph (27-28)		Ivy, Mortty (2005-06-07-08)	
Buffalo Bisons (NFL)		Carolina Panthers (NFL)	2009
Brooklyn Dodgers (NFL)	1930	Pittsburgh Steeleers (NFL)	2011-12
Harris, Chuck (81)		Jenkins, Leon (69-70-71)	
Denver Dynamite (AFL)	1987	Detroit Lions (NFL)	1972
Los Angeles Cobras (AFL)	1988	Shreveport Steamers (WFL)	1975
Maryland Commandos (AFL)		Jett, James (89-90-91-92)	1000 0000
Washington Commandos (AFL)		Oakland Raiders (NFL)	1993-2002
Albany Firebirds (AFL) Chicago Bears (NFL%)	1007	Johnson, Undra (85-86-87-88) Atlanta Falcons (NFL)	1000
Harris, Kay-Jay (2004-05)	1907	San Antonio Riders (WLAF)	
St. Louis Rams (NFL)	2006-07	Johnson, Will (2007-08-09-10)	1991
New York Giants (NFL)	2008	Pittsburgh Steelers (NFL)	2012-15
Harris, Harry (17)		New York Giants (NFL)	2016
Akron Pros (APFA)	1920	Johnston, Chad (94-95-96)	
Harris, Major (87-88-89)		Orlando Predators (AFL)	1998
British Columbia Lions (CFL)	1990	Jones, Adam (2002-03-04)	
Columbus Thunderbolts (AFL)	1991	Tennessee Titans (NFL)	2005-06
Cleveland Thunderbolts (AFL)	1992	Dallas Cowboys (NFL)	2008
Hathaway, Steve (81-82-83)		Cincinnati Bengals (NFL)	2010-16
Indianapolis Colts (NFL)	1984	Jones, Greg (88-90)	
Hedrick, Olan (35-36-37)		London Monarchs (WFL)	1992
Newark Bears (AA)	1939	Joseph, Karl (2012-13-14C-15)	0010
Heeter, Eugene (60-61-62) New York Jets (AFL)	1000.05	Oakland Raiders (NFL)	2016
	1963-65	Jozwiak, Brian (83-84-85-86) Kansas City Chiefs (NFL)	1006 00
Henry, Chris (2003-04) Cincinnati Bengals (NFL)	2005-00	Karr, William (30-31-32)	1900-00
Herock, Kenneth (60-61-62)	2003-09	Chicago Bears (NFL)	1033-38
Oakland Raiders (AFL)	1963-67	Keane, Thomas (46-47)	1000 00
Cincinnati Bengals (AFL)	1968	Los Angeles Rams (NFL)	1948-51
Boston Patriots (AFL)		Dallas, Texans (NFL)	1952
Hill, Ed (90-91-92-93)		Baltimore Colts (NFL)	1953-54
St. Louis Stampede (AFL)	1995-96	Chicago Cardinals (NFL)	1955
Milwaukee Mustangs (AFL)	1997	Kelchner, Jake (92-93)	
Holifield, John (84-85-86)		Las Vegas Posse (CFL)	1994
Cincinnati Bengals (NFL)	1989	Tampa Bay Storm (AFL)	1995
Holmes, Jerry (78-79)	1000.00	Milwaukee Mustangs (AFL)	1996
New York Jets (NFL)		Florida Bobcats (AFL)	
Pittsburgh Maulers (USFL)		Grand Rapids Rampage (AFL)	1998
New Jersey Generals (USFL) New York Jets (NFL)	1086-87	Kidd, Harold (91-92-93-94) Orlando Predators (AFL)	1006
Detroit Lions (NFL)		Kimble, Frank (41)	1990
Green Bay Packers (NFL)	1990-91	Pittsburgh Steelers (NFL)	1945
Hostetler, Jeff (82-83)	1000 01	King, Andrew (15-16-17-19)	
New York Giants (NFL)	1984-92	Akron Pros (APFA)	1920-22
Oakland Raiders (NFL)	1993-96	Milwaukee Badgers (NFL)	1922
Washington Redskins (NFL)	1997-98	Chicago Cardinals (NFL)	1923-24
Howley, Chuck (55-56-57)		Hammond Pros (NFL)	1925
Chicago Bears (NFL)		Krutko, Lawrence (55-56-57)	
Dallas Cowboys (NFL)	1961-73	Pittsburgh Steelers (NFL)	1958-60
Huff, Sam (52-53-54-55)#		Kwiatkoski, Nick (2012-13-14-15)	
New York Giants (NFL)	1956-63	Chicago Bears (NFL)	2016
Washington Redskins (NFL)	1964-67,69	Lake, Antwan (98-99-2000-01)	0000
Hunter, Ernest (2002-03-04-05)	TI 0\ 0007	Detroit Lions (NFL)	2002
Wilkes-Barre/Scranton Pioneers (Al Los Angeles Avengers (AFL)	7L2)2007	Atlanta Falcons (NFL) New Orleans Saints (NFL)	2004-05
Igono, David (2005)	2006	Lambert, Gordon (64-65)	2000-06
Central Valley Coyotes (AFL2)	2008	Denver Broncos (AFL)	1968-69
Irvin, Bruce (2010-11)	2000	Landolt, Kevin (95-96-97-98)	1000-09
Seattle Seahawks (NFL)	2012-15	Jacksonville Jaguars (NFL)	1999
Oakland Raiders (NFL)		Lankster, Ellis (2007-08)	
lvy, Khori (1997-98-99-2000C)		Buffalo Bills (NFL)	2009
Barcelona Dragons (NFLE)		New York Jets (NFL)	2011-14
Los Angeles Avengers (AFL)		, ,	
		1	



Name (Years Lettered at WVU)	
Team/League	Years
Lee, Ron (72-74-75)	
Baltimore Colts (NFL)19	976-78
Leftridge, Dick (63-64-65)	
Pittsburgh Steelers (NFL)	1966
Lester, Ray (48)	
Patterson Panthers (AFL)	1949
Linn, Jack (86-87-88-89)	1001
Indianapolis Colts (NFL)	
Detroit Lions (NFL)	192-93
Cincinnati Bengais (NFL)	1993
Logan, Mike (93-94-95-96) Jacksonville Jaguars (NFL)	7 2000
Pittsburgh Steelers (NFL)	
Lopasky, William (58-59)	00-100
San Francisco 49ers (NFL)	1961
Lucas, Jeff (83-84-85-86)	1501
Pittsburgh Steelers (NFL%)	1987
Lucente, John (43)	
Pittsburgh Steelers (NFL)	1945
Richmond Rebels (DFL)	1946
Wilmington Clippers (AÁ)	
Luck, Oliver (78-79-80-81)	
Houston Oilers (NFL)	982-86
Madsen, Joe (2009-10-11-12)	
Los Angeles KISS (AFL)	2014
Cleveland Gladiators (AFL)20	)15-17
Mahan, Walter (22-23-24-25)	4000
Frankford Yellowjackets (NFL)	1926
Chicago Bulls (AFL)	1926
Mahrt, Armin (22-23)	204 25
Dayton Triangles (NFL)	1005
Pottstown Maroons (NFL)	1923
Philadelphia Eagles (NFL)	1968
	1300


Name (Years Lettered at WVU)	
Team/League	Years
Atlantic Falcons (NFL)	1969-71
Houston Texans (WFL)	1974
Shreveport Steamers (WFL) Mantooth, Billy Joe (71-72)	19/4-/5
Philadelphia Eagles (NFL)	1973
Houston Oilers (NFL)	1974-75
Marbury, Kerry (71-72)	4070
Toronto Argonauts (CFL)	1973
Ottawa Rough Riders (CFL) Birmingham Vulcans (WFL)	1975
Marconi, Joe (52-53-54-55)	
Los Angeles Rams (NFL)	1956-61
Chicago Bears (NFL) Marker, Henry (29-30-31-32)	
Pittsburgh Pirates (NFL)	1934
Marlatt, Pat (85-86-87-88)	
New York/New Jersey Knights (WLAF Marshall, Rasheed (2001-02-03-04C)	-) 1991-92
San Francisco 49ers (NFL)	2005
Columbus Destroyers (AFL)	2007
Mays, Alvoid (88)	
Washington Redskins (NFL) Pittsburgh Steelers (NFL)	1990-94
Tampa Bay Storm (AFL)	1998-2001
McAfee Pat (2005-06-07-08)	
Indianapolis Colts (NFL)	2009-16
McCann, Dee (2004-05)  Detroit Lions (NFL)	2006
McIntyre, Corey (1998-99-2000-01)	
Cleveland Browns (NFL)	2005
Atlanta Falcons (NFL) New Orleans Saints (NFL)	2006-07
New Orleans Saints (NFL)	2006
Buffalo Bills (NFL) Mclee, Boo (2003-04-05-06)	2000-12
Green Bay Blizzard (AFL2)	2008
Meredith, Russell (17-20-21-22)	1000
Louisville Brecks (NFL) Cleveland Bulldogs (NFL)	1923
Merritts, Jim (82-83)	1020
Indianapolis Colts (NFL%)	1987
Merrow, Jeff (72-73-74)	1077
Oakland Raiders (NFL) Atlanta Falcons (NFL)	1975-83
Miler, Julian (2008-09-10-11)	
Cleveland Gladiators (AFL)	2014
Utah Blaze (AFL)	2013
Cincinnati Bengals (NFL) Miller, Pat (2009-10-11-12)	
Portland Thunder (AFL)	2014
Moan, Emmett "Kelly" (35-36-37)	
New Jersey Giants (AA)Cleveland Rams (NFL)	1938
Moran, James (46-47-48)	1939
Wilkes-Barre Barons (AFL)	1949
Morrison, Edward (24-25-26)	1007
Frankford Yellowjackets (NFL)	1927
Chicago Bears (NFL%)	1987
Denver Dynamite (AFL)	1987
Los Angeles Cobras (AFL)	1988
Detroit Drive (AFL)	1989-92
Tampa Bay Storm (AFL)	1993
Tampa Bay Storm (ÀFL)Milwaukee Mustangs (AFL)	1995

Name (Veers Lettered at W/VII)	
Name (Years Lettered at WVU) Team/League	Years
•	icais
Mundy, Ryan (2007)	0000 10
Pittsburgh Steelers (NFL)	2009-12
New York Giants (NFL) Chicago Bears (NFL)	
Murrell, Adrian (90-91-92)	2014-13
New York Jets (NFL)	1993-97
Arizona Cardinals (NFL)	1998-99
Washington Redskins (NFL)	2000
Napoleon, Eugene (87-88-89)	
Tampa Bay Storm (AFL)	1992
Orlando Predators (AFL)	1992
Cleveland Bulldogs (NFL)	1025
Nicely, Joseph (56-57)	1923
Montreal Alouettes (CFL)	1958
Neild. Chris (2007-08-09-10C)	
Neild, Chris (2007-08-09-10C) Washington Redskins (NFL)	2011-14
Nimmo, Lance (99-2000-01-02)	
Cologne Centurions (NFLE)	2004
Oliker, Aaron (24-25-26)	
Pottsville Maroons (NFL)	1926
Orlando, Bo (85-86-87-88)  Houston Oilers (NFL)	1000.04
San Diego Chargers (NFL)	1990-94
Cincinnati Bengals (NFL)	1996-97
Pittsburgh Steelers (NFL)	1998
Orr, Thomas (90-91-92-93)	
Connecticut Coyotes (AFL)	1996
New York CityHawks (AFL)	1997
Ours, Wes (98-98-200)	
Indianapolis Colts (NFL)	2001
Tennessee Titans (NFL)	2001
Amsterdam Admirals (NFLE) Los Angeles Avengers (AFL)	2003
Los Angeles Avengers (AFL)	2004-05
Philadelphia Soul (AFL)	2006-08
San Diego Chargers (NFL)	1976-78
Buffalo Bills (NFL)	1980
New England Patriots (NFL)	1980
Philadelphia Stars (USFL)	1983
Page, Solomon (96-97-98)	
Dallas Cowboys (NFL) San Diego Chargers (NFL)	. 1999-2002
San Diego Chargers (NFL)	2003
Parriott, William (30-31-32)	
Cincinnati Reds (NFL)	1934
Perkins, Steve (92-93-94) St. Louis Stampede AFL)	1006
Porter, Jerry (97-98-99)	1996
Oakland Raiders (NFL)	2000-07
Jacksonville Jaguars (NFL)	2008
Pridemore, Tom (75-76-77)	2000
Atlanta Falcons (NFL)	1978-85
Proctor, Basil (88-89)	
Sacramento Surge (WLAF)	
Saskatchewan Roughriders (CFL)	1993
Sacramento Gold Miners (CFL)	1993
Florida Bobcats (AFL)	1996
Now Jorgey Ded Dess (AFL)	1996
New Jersey Red Dogs (AFL) Grand Rapids Rampage (AFL)	1009
lowa Barnstormers (AFL)	1000
New York Dragons (AFL)	2002



Name (Years Lettered at WVU)	
Team/League	Years
Purnell, Lovett (93-94-95)	
New England Patriots (NFL)	1996-98
Baltimore Ravens (NFL)	1999
Chicago Enforcers (XFL)	2001
Raugh, Mark (79-80-81-82)	
Pittsburgh Maulers (USFL)	
Memphis Showboats (USFL)	1985
Ray, John (89-90-91)	
Indianapolis Colts (NFL)	1993
Rembert, Reggie (88-89)	
Cincinnati Bengals (NFL)	1990-93
Reynaud, Darius (2005-06-07)	0000 00
Minnesota Vikings (NFL)	2008-09
New York Giants (NFL)	2010-11
Tennessee Titans (NFL)	2012
New York Jets (NFL)	2013
Richardson, Kent (2006-07-08-09)	2011 15
Philadelphia Soul (AFL) Orlando Predators (AFL)	2011-13
Cleveland Gladiators (AFL)	2017
Riddick, Shaq (2014)	2017
Arizona Cardinals (NFL)	2015-16
Pittsburgh Steelers (NFL)	2016
Riley, Dave (75-76-77)	
Philadelphia Stars (USFL)	. 1983-84
Baltimore Stars (USFL)	1985
Robsock, Tom (92-93-94)	
Oakland Raiders (NFL)	1995
Russ, Bernard (95-96)	
New England Patriots (NFL)	1997-99
Scottish Claymores (NFLE)	1999
• • • • • • • • • • • • • • • • • • • •	

Name (Years Lettered at WVU)	Vasus
Team/League	Years
Ryan, Clarence (26-27-28)	
Buffalo Bisons (NFL)	1929
Sanders, Jock (2007-08-09-10)	
British Columbia Lions (CFL)	2011-12
Saskatchewan Roughriders (CFL)	
Calgary Stampeders (CFL)	2014
Sands, Robert (2008-09-10)	
Cincinnati Bengals (NFL)	2011-12
Edmonton Eskimos (CFL)	2014
Saskatchewan Roughriders (CFL)	2016
Sauerbrun, Todd (91-92-93-94)	
Chicago Bears (NFL)	1995-99
Chicago Bears (NFL) Kansas City Chiefs (NFL)	2000
Carolina Panthers (NFL)	2001-04
Denver Broncos (NFL)	2005, 07
New England Patriots (NFL)	2006
Saunders, David (95-96-98)	
New Jersey Red Dogs (AFL)	2000
New Jersey Gladiators (AFL)	2001
Tampa Bay Storm (AFL)2002	-03, 2007-08
Columbus Destroyers (AFL)	
Schmitt, Owen (2005-06-07)	
Seattle Seahwaks (NFL)	2008-09
Philadelphia Eagles (NFL)	
Oakland Raiders (NFL)	2012
Seabright, Charles (38-39-40)	
Cleveland Rams (NFL)	1941
Pittsburgh Steelers (NFL)	1946-50



Name (Years Lettered at WVU) Team/League	Years
•	rears
Setron, Joseph (19-20-21)	
Cleveland Indians (NFL)	1923
Sheffey, Jeremy (2003-04-05-06)	
New York Dragons (AFL) Green Bay Blizzard (AFL2)	2008
Green Bay Blizzard (AFL2)	2008
Shonk, John (39-40)	
Philadelphia Eagles (NFL)	1941
Sims, Charles (2013C)	
Tampa Bay Buccaneers (NFL)	2014-16
Slaton, Steve (2005-06-07)	
Houston Texans (NFL)	2008-11
Miami Dolphins (NFL)	2011
Toronto Argonauts (CFL)	2014
Slav Henry (94-95-96-97)	
Berlin Thunder (NFLE)	1999
New Jersey Red Dogs (AFL)	2000
New Jersey Gladiators (AFL)	2001
New York/New Jersey Hitmen (XFI	2001
Florida Bobcats (AFL)	2001
Smalls, Fred (82-83-84-85)	
Philadelphia Eagles (NFL%)	1987
Pitteburgh Gladiatore (AFI)	1007
Pittsburgh Gladiators (AFL) Washington Commandos (AFL)	1000
Albany Firebirds (AFL)	1001
Smallwood Wandall (2012 14 15)	1331
Smallwood, Wendell (2013-14-15)	2016
Philadelphia Eagles (NFL)	2016
Smider, Brian (85-86-87-88)	1001
San Ántonio Riders (WLAF)	1991
Smith, Derrick (2002)	0004
Winnipeg Blue Bombers (CFL)	2004
Smith, Dreamius (2013-14)	0045.40
San Diego Chargers (NFL)	2015-16
Pittsburgh Steelers (NFL)	2016
Smith, Geno (2009-10-11C-12)	0010.10
New York Jets (NFL)	2013-16
Smith, Matt (83-84-85-86)	1007
Denver Broncos (NFL%)	1987
Sniffen, Jeff 89-90)	1001
Albany Firebirds (AFL)	1991
Sortet, Wilbur (30-31-32)	1000 10
Pittsburgh Pirates (NFL)	1933-40
Spain, Quinton (2011-14)	0045.40
Tennessee Titans (NFL)	2015-16
Stephenson, J. Davidson (48-40)	1050
Los Angeles Rams (NFL)	
Green Bay Packers (NFL)	1951-55
Stills, Gary (96-97-98)	
Frankfurt Galaxy (NFLE)	2001
Kansas City Chiers (NFL)	1999-2005
Baltimore Ravens (NFL)	2006-07
St. Louis Rams (NFL)	2008
Las Vegas Locomotives (UFL)	2009
Studstill, Darren (90-91-92-93)	
Dallas Cowboys (NFL)	1994
Jacksonville Jaguars (NFL)	1995-96
Stydahar, Joseph (33-34-35)#	
Chicago Bears (NFL)	1936-42.45-46
Chicago Bears (NFL)	
Houston Oilers (NFL%)	1987
Taffoni, Joseph (64-65)	
Cleveland Browns (NFL)	1967-70
New York Giants (NFL)	1972-73

Name (Years Lettered at WVU)
Team/League Years
Talley, Darryl (79-80-81-82)
Buffalo Bills (NFL)
Atlanta Falcons (NFL)
Minnesota Vikings (NFL)
<b>Talley, John (85-86-87)</b> Cleveland Browns (NFL)
Tallman, Charles (21-22-23)
Cleveland Indians (NFL)1924
Tandy, Keith (2008-09-10-11C)
Tampa Bay Buccaneeers (NFL) 2012-16
<b>Taylor, Craig (85-86-87-88)</b> Cincinnati Bengals (NFL)
Milwaukee Mustangs (AFL)
New Jersey Red Dogs (AFL) 1997-98
Taylor, Jay (96-97-98-99)
Orlando Rage (XFL)2001
Rhein Fire (NFLE)2003 Orlando Predators (AFL)2004, 2006, 2008
Tampa Bay Buccaneers (NFL)2004, 2006, 2006
Terry. Nate (97-99)
Saskatchewan Rough Riders (CFL)2000
Scottish Claymores (NFLE)2001
Calgary Stampeders (CFL)2004
<b>Thomas, J.T. (2007-08-09-10C)</b> Chicago Bears (NFL)2011-12
Jacksonville Jaguars (NFL)
New York Giants (NFL) 2015-16
Thompkins, Gary (97-98-99-2000)
Frankfurt Galaxy (NFLE)2001
Thornton, John (95-96-97-98) Tennessee Titans (NFL)
Cincinnati Bengals (NFL)
Trimarki, Mickey (55-56-57)
Hamilton Tiger-Cats (CFL)1958
Turnbull, Renaldo (87-88-89)
New Orleans Saints (NFL)
Turner, Calvin (78-79-80-81)
Denver Gold (USFL) 1983-85
Pittsburgh Galdiators (AFL)1988
Vanderjagt, Mike (91-92)
Saskatchewan Roughriders (CFL) 1993-95 Minnesota Fighting Pike (AFL)1996
Toronto Argonauts (CFL)
Indianapolis Colts (NFL)
Dallas Cowboys (NFL)2006 Walker, Fulton (77-78-79-80)
Walker, Fulton (77-78-79-80)
Miami Dolphins (NFL)
Washington, Vann (93-94-95-96)
Kansas City Chiefs (NFL)1997
White Kevin (2013-14)
Chicago Bears (NFL)
White, Pat (2005-06-07-08)
Miami Dolphins (NFL)
Williams, Dale (91-92-93)
Cleveland Thunderbolts (AFL)1994
Williams, Edward (69-70)
Winnipeg Blue Bombers (CFL) 1971-72
Wilson, Quincy (1999-2001-02-03C) Cincinnati Bengals (NFL)2004, 2006
22

Name (Years Lettered at WVU) Team/League Years
•
Wolfley, Ron (81-82-83-84) St. Louis Cardinals (NFL)
Phoenix Cardinals (NFL)
Cleveland Browns (NFL)
Woodeshick, Tom (60-61-62)
Philadelphia Eagles (NFL)
St. Louis Cardinals (NFL)1972
Woods, J.D. (2008-09-10-11)
Tri-Cities Fever (IFL)2014
Woods, Harold (76-77)
Saskatchewan Roughriders (CFL)1978
Hamilton Tiger-Cats (CFL)
Toronto Argonauts (CFL)1982
Montreal Alouettes (CFL)1983
Worley, Daryl (2013-14-15)
Carolina Panthers (NFL)2016
Wyant, Fred (52-53-54-55)
Washington Redskins (NFL)1956
Toronto Argonauts (CFL)1957
Young, Warren (2004-05-06)
Green Bay Blizzard (AFL2)2008
Zereoue, Amos (96-97-98)
Pittsburgh Steelers (NFL)
Oakland Raiders (NFL)
New England Pathots (NFL)2005
# - Member of Pro Football Hall of Fame % - Replacement Player during the 1987 NFL Strike
Abbreviations: AAFC - All-American Football Conference (1946-49) AFL - American Football League (1926) AFL - American Football League (1936) AFL - American Football League (1960-69) APFA - American Professional Football Association (1920-21)
NFL - National Football League (1920-2015) USFL - United States Football League (1983-85) WFL - World Football League (1974-75) CFL - Canadian Football League AA - American Association (1936-41) AFL - American Football League (1937-41)
AFL - American Football League (1946-50) DFL - Dixie Football League (1936-47) NFLE - National Football League Europe (1998-2003) PCFL - Pacific Coast Football League (1940-48) AFL - Arena Football League (1987-2014) WLAF - World League of American Football (1991-97) AFL2 - Arena Football League2 (2000-09) XFL - Xtreme Football League UFL - United Football League (2011) UIFL - United Indoor Football League (2011-12) IFL - Indoor Football League (2014)

This list was compiled by the West Virginia University Athletic Communications Office. Any corrections or additions are requested. This list is complete through the 2016 professional football season. Inclusion is based on at least one game of active service on the roster of any professional football team recognized by the Pro Football Researchers Association. Research on the Canadian Football League was supplied by independent researcher Jay Langhammer of Fort Worth, Texas. Arena Football League listings were supplied by Jennifer Boehm and Neil Boudreaux.