

2015

West Virginia Mountaineers Senior Recap

Contents

This publication has been produced to provide information on the 22 Mountaineers who either completed their eligibility for West Virginia or entered the NFL draft early following the 2015 season. It contains updated information through the conclusion of the 2015 campaign.

West Virginia's All-Time NFL Draft Selections72	
West Virginia's Players In The Professional Ranks	

This information guide was prepared by the West Virginia University Athletic Communications Office. For additional information contact Director of Football Communications Mike Montoro or Associate Athletic Director for Athletic Communications, Michael Fragale.

> Athletic Communications Office: 304-293-2821 Athletics Internet Site: www.WVUsports.com Email Address: mike.montoro@mail.wvu.edu or michael.fragale@mail.wvu.edu



2015 Mountaineer Senior Reviews

89 Darren Arndt WR, 5-9, 177, Sr.



2015 (Sr.)

Greenville, Ga.

- All-Big 12 Academic First Team
- Saw time in a career-high 13 games
- > Added depth at tight end
- Also used on special teams
- Earned time on a season-high 24 plays against Maryland
- Played 10+ snaps against lowa State, Liberty, Maryland, Texas, Kansas and Georgia Southern
- Moved to tight end/fullback during the spring

2014 (r-Jr.)

Did not see game action

2013 (r-So.)

- Saw limited action, making an appearance at Kansas
- Academic All-Big 12 First Team

2012 (r-Fr.)

> Sat out to meet transfer eligibility requirements

2011 (Fr.)

- Member of Shepherd football team
- Earned Dean's List distinction

High School


- Played for coach David Walker at Martinsburg High
- Lettered in football, basketball and track
- Helped lead Martinsburg to the 2010 Class 3A State Championship
- Earned 3A All-State honors as a senior
- Finalist for the Hunt and Huff Awards
- Played in the West Virginia North-South All-Star Game

Personal

- Birthday is Dec. 22
- Son of Doug and Beth Arndt
- One of five children
- Graduated in December 2015 with a bachelor's degree in sport management
- Garrett Ford Academic Honor Roll
- Big 12 Commissioner's Honor Roll
- Dean's List



42 Jared Barber LB, 6-0, 232, r-Sr.



LB, 6-0, 232, r-Sr. Mocksville, N.C.

2015 (r-Sr.)

- Played in 44 career games and started 25
- Posted a tackle for loss and a team-high-tying seven tackles with one pass breakup vs. Arizona State
- Had a sack for a loss of seven yards, two tackles for loss and was second on the team with seven tackles at Kansas State
- Notched five tackles, one for a loss, vs. lowa State
- Returned a fumble 42 yards for a touchdown and had six solo tackles vs. Texas
- Recorded a season-high-tying seven tackles vs. Texas Tech
- ▶ Had six tackles at TCU

- Had three tackles, including one for loss at Baylor
- ► Had a sack, three tackles for loss and seven total tackles, all season bests, vs. Oklahoma State
- Had six tackles and assisted on a sack at Oklahoma
- Had a team-high five tackles with a tackle for loss vs. Maryland
- Missed Liberty game after sustaining shoulder injury against Georgia Southern
- Had 1.5 tackles for loss of five yards and totalled three

2014 (Sr.)

- Redshirted
- Recipient of the Curtis Jones Jr., Achievement Award for demonstrating excellence in all areas of his college career

2013 (Jr.)

- Played in 10 games at Will linebacker, including seven starts
- Third on the team with 71 tackles
- No. 11 in the Big 12 in tackles per game
- Fourth on the team with five tackles for loss
- Sustained season-ending knee injury vs. Texas
- Led WVU with a career-high eight solo tackles, six assisted tackles and 14 total tackles vs. Texas
- Tied a career high in assisted tackles (5) and had first fumble recovery of the season at TCU
- Led WVU with a team-high nine tackles, including 1.5 for loss, vs. Texas Tech

- Led the team in unassisted tackles (8) and total tackles (11) at Baylor
- Led WVU with nine tackles vs. Oklahoma State
- Second on the team with seven tackles vs. Maryland
- Second on the team with five tackles vs. Georgia State

2012 (So.)

- Played in 12 games in 2012 at Will linebacker, including four starts
- Finished with 34 tackles for the season, including 18 solo tackles, one sack, 2.5 tackles for loss, a pass breakup and a fumble recovery
- Finished with five tackles against Syracuse in the Pinstripe Bowl
- Made four total tackles, including one solo against Kansas
- Against Oklahoma, tied or set season bests in solo stops (3), assisted tackles (4), total tackles (7) and pass breakups (1)
- Had first career fumble recovery and four total tackles against TCU
- Against Kansas State, recorded first career sack, two tackles for loss and two solo tackles

2011 (Fr.)

- Saw action at middle linebacker as a true freshman
- ▶ Played in 12 games and started two
- Finished with 23 total tackles, including two for loss and had three pass breakups
- WVU Special Teams Champion: Maryland



• Season-high six tackles against Clemson in the Orange Bowl, including one for loss and two pass breakups

High School

- Coached by Doug Illing at Davie High
- Four-year starter who helped lead Davie to a record of 27-24, including a 9-7 mark in 2010 and an appearance in the North Carolina 4 state championship game
- ▶ Finished career with 529 total tackles, 78 tackles for loss, 18.5 sacks and one interception

Personal

- Birthdav is October 20
- Son of Lee and Dreama Barber
- Graduated in August 2015 with a bachelor's degree in multidisciplinary studies
- One of four children
- Garrett Ford Academic Honor Roll

Jared Barber's Defensive Statistics

Year	GP/GS	T/A/TT	TFL	Sacks	Int.	PBU	FF FR
2015	12/12	47/17/64	11/27	2.5/11	0	1	0 1
2013	10/7	43/28/71	5/14	0	0	2	1 1
2012	10/4	18/16/34	2.5/13	1/9	0	1	0 1
2011	12/2	13/10/23	2/6	0	0	3	0 0
Totals	44/25	121/71/192	20.5/60	3.5/20	0	7	1 3







DE, 6-1, 238, r-Sr. Jacksonville, Fla.

2015 (r-Sr.)

- ▶ Played in 50 career games and started 20
- Had a pair of solo tackles vs. Arizona State
- Had a season-best four solo tackles vs. lowa State
- Assisted on season-best two tackles at Kansas
- ▶ Had a tackle for a loss of two yards vs. Texas
- ▶ Had a solo tackle vs. Texas Tech
- Recorded one solo tackle at Baylor
- Posted one tackle vs. Maryland

2014 (r-Jr.)

- Played in 13 games and started one
- ▶ Had 15 tackles, including 11 solo tackles and 3.5 tackles for loss and a pass breakup
- Used on 199 plays, including 110 on defense
- Saw action on a season-high 76 plays at Maryland, including 57 on defense
- Finished with two tackles at Oklahoma State, including assisting on a tackle for loss
- Season-high five solo tackles at Maryland
- Tied his career high with two tackles for loss at Maryland
- ▶ Had four tackles against Towson, including three solo tackles and a tackle for loss

2013 (r-So.)

- ▶ Iron Mountaineer honoree (2013) for excellence in the weight room
- Played in 11 games and started seven at Spur linebacker
- ▶ Finished with 43 tackles, including 26 solo tackles, five tackles for loss, three forced fumbles and two fumble recoveries
- ▶ Tied a career high in tackles for loss (2) at Kansas
- Set season highs in solo tackles (4) and total tackles (6) at Kansas State

2012 (r-Fr.)

- Played in all 13 games at Sam linebacker, starting 12
- Named Freshman All-American (collegefootballnews.com, FoxSports.com, Phil Steele)
- ▶ Named All-Big 12 Conference Second Team (San Antonio Express-News) and Honorable Mention (AP)

- Led WVU in assisted tackles (43) and tied for the lead in fumbles recovered (2) and interceptions (2); also was second in total tackles (94), third in solo tackles (51) and fourth in TFLs (6.5)
- Registered game highs in tackles (16), assisted tackles (9) and fumble recoveries (1); also had seven solo tackles and one tackle for loss versus Marshall; also scored the first touchdown, returning a fumble 43 yards
- Was named the Big 12 Defensive Player of the Week after his performance versus Marshall

2011 (Fr.)

Redshirted

High School

- Coached by Paul Peterson at Providence High
- Four-year starter who helped lead Providence to a record of 33-11 over his career
- > 2010 Jacksonville Times-Union Super 24
- ▶ Three-time first team all-city


Personal

- Birthday is September 11
- Son of Robert Spenser and Virginia Bruce
- One of three children
- Graduated in August 2015 with a bachelor's degree in business management

Isaiah Bruce's Defensive Statistics

Year	GP/GS	T/A/TT	TFL	Sacks	Int.	PBU	FF FR
2015	13/0	10/2/12	1/2	0	0	0	0 0
2014	13/1	11/4/15	3.5/11	0	0	1	0 0
2013	11/7	26/17/43	5/18	0	0	0	32
2012	13/12	51/43/94	6.5/17	0.5/1	2/12	3	02
Totals	50/20	98/66/164	16/48	0.5/1	2/12	4	3 4






CB, 5-11, 193, r-Sr. Pottstown, Pa.

2015 (r-Sr.)

- ▶ Played in 40 career games and started 26
- Ranked No. 3 in the Big 12 and No. 27 nationally in passes defended (1.2) and is No. 7 in the Big 12 in interceptions per game (0.3) and No. 8 in total interceptions (3)
- Recorded two pass breakups vs. Arizona State
- Notched a career-high-tying five solo tackles with a pass breakup at Kansas State
- Returned an interception 32 yards for a touchdown, forced a fumble and had two solo tackles at Kansas



- Had five tackles, four solo, vs. Texas
- Posted two solo tackles, before leaving game with shoulder injury at Baylor
- Had an interception, five pass break-ups and seven tackles, all career bests, vs. Oklahoma State
- Had an interception, forced a fumble and recorded two tackles with one TFL vs. Maryland
- Forced fumble against Maryland; turned sure touchdown into touchback
- Posted three tackles and one pass breakup vs. Liberty
- Tied a career-high with five solo tackles vs. Georgia Southern

2014 (r-Jr.)

- Started all 12 games in which he played
- Had 35 tackles, including 25 solo stops, an interception, seven pass breakups, forced a fumble and returned a fumble recovery 35 yards for a touchdown
- Saw action on 721 plays, including 611 on defense
- Used on a season-high 91 defensive plays at lowa State
- Three solo tackles against Texas A&M in the Liberty Bowl, along with tying career-high two pass breakups
- Finished with three solo tackles and had his first career interception at Iowa State

- Registered three tackles against Kansas State
- Had five tackles at Texas; including four unassisted tackles and a career-high two pass breakups
- Finished with two solo tackles against TCU; also forced and returned fumble 35 yards for a touchdown
- Missed the Oklahoma State game with injury
- Finished with three tackles against Kansas
- Tied his season high six tackles against Oklahoma
- Career-high five unassisted tackles against Oklahoma
- Season-high six tackles at Maryland
- Season-high three unassisted tackles at Maryland
- Finished with four tackles against Alabama

2013 (r-So.)

- Played in 10 games
- Added depth at cornerback and used on special teams
- Finished with 10 tackles, including seven unassisted tackles and a forced fumble
- Set a career high in unassisted tackles (2) vs. Texas
- Set a career high in solo tackles (3) and total tackles (3) at TCU
- Recorded two tackles vs. Texas Tech
- ▶ First career forced fumble vs. Texas Tech

2012 (r-Fr.)

- Saw action at boundary cornerback
- Played in six games and started three
- Assisted on a tackle against Syracuse in the Pinstripe Bowl before leaving the game with a knee injury
- Tied season high with two tackles against Kansas, including a tackle for loss
- Season-high two tackles and a pass breakup at lowa State
- Earned first career start against Oklahoma, finishing with a solo tackle and a pass breakup
- Saw first career action against TCU

2011 (Fr.)

Redshirted

High School

- Coached by former Mountaineer Rick Pennypacker at Pottsgrove High
- As a four-year starter, helped lead Pottsgrove to a four-year record of 46-9, including a 10-3 mark in 2010
- ▶ Four-time first team all-state
- Played in the 2011 Big 33 Game between Ohio and Pennsylvania



- Two time PAC-10 MVP of the Year
- Two-time Pottstown Mercury Area Player of the Year
- Two time All-Southeastern Pennsylvania
- ▹ Four-time first team All-Pioneer Athletic Conference
- > 2010 Maxwell Football Club Mini Maxwell Award
- > 2010 PAC-10 Defensive Player of the Year

Personal

- Birthday is December 10
- ► Son of Charlotte Barnes
- One of seven children
- Graduated in August 2015 with a bachelor's degree in sociology and anthropology
- Working on degree in legal studies
- Awarded the 2015 Curtis Jones Jr. Award for demonstrating excellence in all facets of his collegiate career, including academics, athletics and community service.
- ▶ Big 12 Commissioner's Honor Roll

Terrell Chestnut's Defensive Statistics

Year	GP/GS	T/A/TT	TFL	Sacks	Int.	PBU	FF FF	R_
2015	12/12	31/4/35	1/2	0	3	11	2 0)
2014	12/12	25/10/35	0	0	1	7	0 1	
2013	10/0	7/3/10	0	0	0	0	1 0)
2012	6/3	3/3/6	1/4	0	0	2	0 0)
Totals	40/27	66/20/86	2/6	0	4	20	3 1	_

88 Cody Clay TE/FB, 6-4, 262, r-Sr.



TE/FB, 6-4, 262, r-Sr. Alum Creek, W.Va..

2015 (r-Sr.)

- Played in 51 career games and started 24
- Second catch was a two-yard touchdown at Kansas, giving him two catches for two toucdowns
- First catch of 2015 was a six-yard touchdown at Baylor

2014 (r-Jr.)

- Iron Mountaineer honoree (2014) for excellence in the weight room
- Played in 13 games and started seven
- Used on 763 plays, including 593 on offense
- Season-high 97 plays against Oklahoma
- Finished with seven catches for 65 yards and one rush for four yards
- Career-long 21-yard reception at Iowa State
- One catch for nine yards against Kansas State
- One catch for six yards at Texas
- Earned first career carry at Texas Tech and gained four yards
- > Tallied first reception of season against Towson

2013 (r-So.)

- Academic All-Big 12 Conference Second Team
- All-Big 12 Conference Honorable Mention (Coaches)
- Played in 12 games at tight end and fullback, starting nine
- Finished with nine catches for 73 yards and a touchdown
- Recorded first career touchdown at TCU, turning an 11-yard catch into a score to jump-start WVU's fourth-quarter comeback
- Career day vs. Oklahoma State, pulling in three catches for 27 yards
- Hauled in a seven-yard catch vs. Georgia State
- Finished with a two-yard catch at Oklahoma

2012 (r-Fr.)

- ▶ Played in 13 games and started six
- Grabbed second catch of season vs. Syracuse in the Pinstripe Bowl; also earned starting nod
- Hauled in first career catch vs. Oklahoma, a 19 yard gain
- Earned second career start at Texas
- Earned first career playing time and start against Marshall

2011 (Fr.)

- Redshirted
- ▶ Offensive Scout Team Champion: Marshall



High School

- Coached by Steve Edwards at George Washington High
- Helped lead George Washington to a combined record of 32-6 as a three-year starter, including an 11-1 record as a senior
- Finalist for Hunt Award, given to the top lineman in West Virginia
- Selected to play in the Chesapeake Bowl, a regional all-star game in Baltimore
- Invited to play in the West Virginia North-South All-Star Game
- Participated in the US Army National Combine.


Personal

- Birthday is January 10
- Son of Chuck and Roxanne Clay
- Graduated in December 2015 with a bachelor's degree in computer science
- ▶ Garrett Ford Academic Honor Roll
- ▶ Big 12 Commissioner's Honor Roll

Cody Clay's Receiving Statistics

Year	GP/GS	No.	Yards	Ava,	TD	Long	
2015	13/2	2	8	4.0	2	6	
2014	13/7	7	65	9.3	0	21	
2013	12/9	9	73	8.1	1	12	
2012	13/6	2	29	14.5	0	19	
Totals	51/24	20	175	8.8	3	21	

87 John DePalma



LS, 6-6, 252, Sr. Cumming, Ga.

2015 (Sr.)

- ▶ Has snapped in 50 games in his career
- Handled snaps for punts, field goals and extra points
- Finished his career with 548 snaps, including a season-high 144 snaps in 2015
- WVU did not have a punt, field goal or extra point blocked due to a bad snap from DePalma
- All-Big 12 Academic First Team
- Played in 12 games, missing the Liberty game due to a back injury
- Logged time on a season-high 16 plays at Kansas State

2014 (Jr.)

- Academic All-Big 12 Second Team
- Handled all field goal, punting and extra point snapping duties
- Played in all 13 games

- WVU Special Teams Champion (Iowa State)
- Logged time in a season-high 13 plays against Texas A&M

2013 (So.)

- Academic All-Big 12 First Team
- Played in all 12 games
- Handled the field goal, punting and extra point snapping duties
- WVU Special Teams Most Valuable Player

2012 (Fr.)

- ▶ Played in all 13 games
- Handled the field goal, punting and extra point snapping duties

High School

- Started at tight end, defensive end and long snapper for coach Charles Wiggins at Pinecrest
- An all-county tight end as a senior
- At the Rubio Long Snapping Nationals in 2012, his 15-yard snap time was .69
- Ranked No. 6 nationally by Chris Rubio Long Snapping in 2012
- Helped lead team to an 11-2 record and the region championship as a sophomore
- Four-year starter in basketball
- Was an all-region and two time all-county peformer
- Scored more than 1,000 points in his career
- Member of the national honor society




- Named for the school's Top Athlete Award
- Earned a spot on the high honor roll

Personal

- Birthday is September 16
- Son of Paul and Cheryl DePalma
- One of two children
- Will graduate in May 2016 with a bachelor's degree in finance
- Garrett Ford Academic Honor Roll
- Big 12 Commissioner's Honor Roll





Apopka, Fla.

2015 (Sr.)

- All-Big 12 Conference Second Team (Coaches)
- ▶ All-Big 12 Conference Third Team (Phil Steele)
- Played in 48 career games and started 29
- Posted four solo tackles vs. Arizona State
- Had three tackles and a pair of pass breakups at Kansas State
- Returned an interception 25 yards and had two tackles vs. Iowa State
- WVU Defensive Champion for performance against Texas Tech; led the team with a career best nine tackles, including one for loss
- Had a team-high seven solo tackles, two for loss, at TCU
- Had five solo tackles and a pass breakup at **Baylor**
- Had two tackles for loss and six tackles vs. Oklahoma State
- Recorded seven tackles and one pass breakup at Oklahoma
- Had an interception, one tackle for loss and one pass breakup vs. Maryland
- Had four tackles, assisted on one tackle for loss and had one pass breakup vs. Georgia Southern

2014 (Jr.)

- Played in 13 games and started 12
- ▶ Fourth-leading tackler, finishing with 62 tackles, including 43 unassisted tackles, 0.5 sacks, 7.5 tackles for loss,
- > Tied for the team lead with three interceptions and seven pass breakups
- Used on 998 plays, including 904 on defense
- Saw action on a season-high 84 defensive plays against Alabama and Texas A&M



- Earned WVU's Defensive MVP honors against Texas A&M in the Liberty Bowl, finishing with five solo tackles, a pass breakup and returning an interception 35 yards for a touchdown
- Registered a career-high 11 tackles at lowa State, including five solo tackles, 1.5 tackles for los and a pass breakup
- Also had a career-high six assisted tackles at ISU
- Finished with a career-high eight tackles against Kansas State, including career-high seven solo stops and one pass breakup
- ▶ Had five tackles at Texas; including four solo stops
- Registered five tackles against TCU, including three solo stops and had an interception and a pass breakup
- Finished with four tackles, including one for loss at Oklahoma State
- Three solo tackles and two pass breakups vs. Baylor
- Registered first career interception at Texas Tech
- Also had four tackles against the Red Raiders, including three solo tackles and a pass breakup
- Finished with four tackles against Kansas; including three solo stops

- Two solo tackles against Oklahoma
- Finished with three tackles, including one for loss at Maryland
- Registered six tackles (four solo) and a tackle for loss vs. Alabama

2013 (So.)

- Played in nine games and started four at safety
- Finished the season with 28 tackles, including 23 solo stops, three tackles for loss, a fumble recovery and six pass breakups
- Led the team with six pass breakups
- Career high in pass breakups (2) vs. Texas and at Oklahoma
- Set career highs in unassisted tackles (6) and total tackles (6) at Baylor
- Recovered first career fumble vs. Maryland

2012 (Fr.)

- Added depth at boundary safety and was used on special teams
- Played in all 13 games
- Finished with 20 tackles, including 14 solo tackles and a forced fumble

High School


- Three-year starter for coach Rick Darlington at Apopka High
- 2011 Orlando Sentinel All-Central Florida Second Team Defense
- Played in the 2011 Central Florida All-Star Game for the East Side

Personal

- Birthday is May 11
- Son of Kimberly Dillon
- One of three children
- Majoring in communication studies

KJ Dillon's Defensive Statistics

Year	GP/GS	T/A/TT	TFL	Sacks	Int.	PBU	FF FR
2015	13/13	44/10/54	6.5/15	0	2	8	0 0
2014	13/12	43/19/62	7.5/18	0.5/4	3	7	0 0
2013	9/4	23/5/28	3/8	0	0	6	0 1
2012	13/0	14/6/20	0	0	0	0	1 0
Totals	48/29	124/40/164	17/41	0.5/4	5	21	1 1



8 Karl **Joseph** *S*, *5-11*, *200*, *Sr*.



Orlando, Fla.

2015 (Sr.)

- ▶ Team Captain
- CBSSports All-American (second team)
- SI.com All-American Honorable-Mention
- All-Big 12 Honorable-Mention (Coaches)
- Sustained season-ending right knee injury on Oct. 6 in a non-contact drill during practice
- Started all 42 games of his career
- ▶ At the time of his injury, ranked No. 1 nationally with 1.3 interceptions per game, No. 27 nationally with one fumble recovered and was No. 23 in the NCAA, No. 1 in the Big 12 with 1.5 passes defended per game
- ▶ Had an interception and a sack with five tackles at Oklahoma

- Finished with four tackles, had an interception and onetackle for loss vs. Maryland
- Recorded three solo tackles against Liberty
- Named FWAA National Player of the Week for performance against Georgia Southern; also Jim Thorpe National and Big 12 Defensive Player of the Week
- Had a career-best three interceptions and led the team with eight tackles, seven solo vs. Georgia Southern
- First WVU player since 1994 to have three interceptions in a game and third all-time to have three in a quarter

2014 (Jr.)

- > 2014 WVU Team Captain
- All-Big 12 Conference First Team selection by coaches and ESPN.com
- All-Big 12 Conference Second Team selection by Phil Steele and The Associated Press
- Started all 13 games
- ♦ WVU's second-leading tackler with 92 tackles, including 62 solo stops, 4.5 tackles for loss, three pass breakups, three forced fumbles and an interception
- Used on 1,053 plays, including 947 defensive snaps, most of any player on defense
- Season-high 91 plays at Iowa State
- Tied for No. 4 in the Big 12 in forced fumbles
- ▶ Tied for No. 9 in the Big 12 in solo tackles
- Tied for No. 16 in the Big 12 in total tackles
- Holds school record for career forced fumbles

- ▶ No. 13 on the WVU career solo tackles list (194)
- Finished with 10 tackles, including seven solo stops and assisted on a tackle for loss and forced a fumble against Texas A&M in the Liberty Bowl
- Had eight tackles, including four solo stops at lowa State
- Also had an interception and two pass breakups at ISU
- Registered four tackles against Kansas State, including three solo stops, two tackles for loss and a PBU
- Finished with four tackles at Texas; including three solo stops
- Had six solo tackles and forced a fumble against TCU
- Finished with a team-high eight tackles, including four solo stops at Oklahoma State
- ► Had five solo tackles, including one for loss against Baylor
- Registered seven solo stops at Texas Tech
- Finished with a game-high 13 tackles against Oklahoma
- Season-high 10 solo stops against the Sooners
- Had a forced fumble against OU
- Registered a career-high 18 total tackles and 11 assisted tackles against Alabama

2013 (So.)

- ▶ All-Big 12 Conference Honorable Mention
- Started all 12 games at free safety
- Led the team with four fumble recoveries and was No. 1 in the Big 12 and No. 2 nationally
- Third on the team with four pass breakups



- Fourth on the team with 68 tackles
- Finished with five or more tackles in seven games
- Registered five or more solo tackles in six games
- Third on the team in tackles (9) and recovered a fumble for a touchdown against Iowa State
- > Fourth on the team with six tackles vs. Texas and forced a fumble
- Second on the team with nine tackles at TCU
- Led the team with 12 tackles at Kansas State
- ▶ Tied career highs in solo tackles (12), tackles for loss (2), forced fumbles (1) and fumble recoveries (1) at Kansas State
- Three solo tackles at Baylor and recovered a fumble for a touchdown
- Made a career-high two pass breakups vs. Oklahoma State
- Led the Mountaineers with nine tackles vs. Maryland
- Recovered a fumble vs. Georgia State
- Had his third career interception at Oklahoma

2012 (Fr.)

- WVU Defensive Player of the Year
- Freshman All-America (Phil Steele, collegefootballnews.com, FoxSports.com)
- ▶ All-Big 12 Conference Honorable-Mention Team (AP)
- Started all 13 games at free safety
- ▶ First true freshman to start at safety since Robert Sands (2008)
- ▶ Tied nationally for No. 14 in solo tackles, No. 59 in forced fumbles and No. 85 in total tackles
- Tied for fifth in the Big 12 in total tackles and fifth in forced fumbles
- ▶ Led WVU in solo tackles (76) and in total tackles (104) and tied for the team lead in forced fumbles (3) and interceptions (2); also was second in pass breakups (6) and third in tackles for loss (7)
- Recovered a fumble in the end zone that was forced by Darwin Cook to help seal the victory at Iowa State
- At lowa State, set or tied career highs in total tackles (13), solo stops (12), tackles for loss (1) and fumbles recovered (1)
- Against Oklahoma, had 10 total tackles and one tackle for loss
- Had nine tackles, including eight solo stops vs. TCU, while also recording one tackle for loss and forcing a fumble
- At Texas Tech, had nine solo tackles, first interception of his career and one pass breakup
- Forced first fumble of his career and notched eight total tackles, six solo stops and one pass breakup at Texas

- > Against Maryland, established a career high with one sack and had 1.5 tackles for loss; also collected seven total tackles and five solo stops
- Tied a game high with two tackles for loss against Marshall; also collected seven total tackles, including five solo stops

High School


- Coached by Zac Yarbrough at Edgewater High
- Finished 2011 with 126 tackles (97 solo), three sacks, four forced fumbles, three fumble recoveries, four blocked punts and two blocked field goals
- Two-time Orlando Sentinel Defensive Player of the Year

Personal

- Birthday is September 8
- Son of Marie Joseph
- One of two children
- Graduated in December 2015 with a bachelor's degree in multidisciplinary studies
- ▶ Garrett Ford Academic Honor Roll
- Big 12 Commissioner's Honor Roll

Karl Joseph's Defensive Statistics

Year	GP/GS	T/A/TT	TFL	Sacks	Int.	PBU	FF	FR
2015	4/4	15/5/20	2/9	1/8	5/7	1	0	1
2014	13/13	62/30/92	4.5/11	0	0	1	3	0
2013	12/12	56/12/68	3/11	0	1/11	4	2	4
2012	13/13	76/28/104	7/25	1/12	2/22	6	3	1
Totals	42/42	209/75/284	16.5/56	2/20	8/40	12	8	6





Miami, Fla.

- 2015 (Sr.)
- Played in 44 career games and started four
- ▶ Had a tackle for loss with two solo tackles, both tying career highs, at Kansas State
- Assisted on a sack for a loss of four yards vs. Iowa State
- Recorded a solo tackle at Kansas
- Had one tackle for loss with two total tackles at TCU
- Assisted on three tackles at Oklahoma
- Recorded three tackles and a pass breakup vs. Maryland
- Posted a career-best five tackles vs. Georgia Southern



2014 (Jr.)

- Played in nine games
- Had five tackles, including two unassisted tackles and a tackle for loss
- Used on 126 plays, including 117 on defense
- Season-high 36 plays at Texas Tech
- Finished with a career-high four tackles, including one tackle for loss for seven yards against Kansas
- Had a season-high two solo tackles against Kansas

2013 (So.)

- Played in 10 games and started three at defensive end
- Registered 15 tackles, including eight unassisted tackles, one sack, three tackles for loss and a pass breakup
- Had a four-yard sack against lowa State
- Finished with two assisted tackles, including one for loss and a pass breakup vs. Oklahoma State
- Three tackles vs. Maryland and against Georgia State
- Three tackles, including two solo stops and one for loss at Oklahoma
- Three tackles, including an assisted tackle for loss against William & Mary
- Set and tied a career high in total tackles (3) in first four games

2012 (Fr.)

- ▶ Played in all 13 games
- Finished with four tackles and two pass breakups
- Had a tackle and a pass breakup against James Madison
- Had a solo tackle against Marshall and at Iowa State

High School

- Played for coach Billy Rolle at Miami Northwestern HS
- Finished with 87 tackles, including 24 for loss, and 10 sacks as a senior
- Also forced five fumbles and had three fumble recoveries
- Named All-Dade County 8A-6A first team by the Miami Herald

Personal

- ▶ Birthday is March 6
- Son of Lakika Newsome and Eric Kinsey
- One of three children
- Graduated in August 2015 with a bachelor's degree in multidisciplinary studies

Eric Kinsey's Defensive Statistics

	i li li se j						
Year	GP/GS	T/A/TT	TFL	Sacks	Int.	PBU	FF FR
2015	12/0	7/11/18	3/8	0.5/4	0	1	0 0
2014	8/0	2/3/5	1/7	0	0	0	0 0
2013	10/3	8/7/15	3/8	1	0	1	0 0
2012	13/1	2/2/4	0	0	0	2	0 0
Totals	44/4	19/23/42	7/23	1.5/4	0	4	0 0

35 Nick Kwiatkoski



LB, 6-2, 238, r-Sr. Bethel Park, Pa.

2015 (r-Sr.)

- Team Captain
- WVU Defensive Player of the Year
- All-American First Team (ProFootballFocus)
- ► All-Big 12 Conference First Team (Coaches, Phil Steele, ESPN.com)
- ► All-Big 12 Conference Second Team (AP)
- ▶ Played in the Senior Bowl
- Played in 48 career games and started 37
- Led the WVU defense in tackles with 86 tackles
- Was invited to play in the Senior Bowl
- ▶ Ranked No. 8 in the Big 12 in interceptions (3)
- Was third on the team with six solo tackles vs. Arizona State

- Had an interception, a season-best two TFL, a sack and a team- and season-high eight solo tackles at Kansas State
- Was second on the team with seven tackles and had two pass breakups vs. Iowa State
- Had a sack for a loss of 12 yards with three tackles at Kansas
- Had an interception, forced a fumble and led the team with nine tackles, one for a loss, vs. Texas
- Recorded seven tackles, tied for his second highest total of the season, and assisted on a tackle for loss vs. Texas Tech
- ▶ Had a team-high-tying seven tackles at TCU
- ► Had six tackles, including five solo and one for loss, at .Baylor
- ▶ Had a sack, recovered a fumble and led the team with 11 tackles at Oklahoma
- Had four solo tackles, one for a loss, vs. Maryland
- Posted seven tackles, five solo with one tackle for loss for four yards vs. Liberty
- Had seven tackles and 1.5 TFLs vs. Georgia Southern

2014 (r-Jr.)

- Started all 13 games
- Led the Mountaineers with 103 tackles, including ateam-high 71 solo stops, a team-high 11.5 tackles for loss, assisted on a sack and four

pass breakups

- Used on 993 plays, including 891 on defense
- No. 5 in the Big 12 Conference in solo tackles
- Tied for No. 9 in the Big 12 in total tackles
- Tied for No. 12 in the Big 12 Conference in tackles for loss
- Registered seven tackles, including assisting on a sack, a tackle for loss and four solo stops against Texas A&M
- Had 11 tackles, including eight unassisted tackles and a tackle for loss and two pass breakups at lowa State
- Finished with six tackles vs. K-State, assisted on a TFL
- Registered his fourth double-digit tackle performance at Texas, including six solo stops
- Tied with a team-leading seven tackles against TCU
- Had six solo tackles and a tackle for loss vs. the Frogs
- Second on the team with seven tackles at Oklahoma State, including five unassisted tackles
- Second on the team with seven tackles against Baylor; including four solo stops and a tackle for loss
- Team-high 11 tackles at Texas Tech, including nine solo tackles and two tackles for loss
- Team-high seven tackles and two TFL against Kansas
- Finished with a team-high six solo tackles against Kansas



- Finished with six tackles against Oklahoma
- ► Had season-high five assisted tackles against OU
- Named WVU Defensive POW for the Maryland game
- Season-high 12 tackles, including 10 solo stops at Maryland
- Also had a career-high three tackles for loss and two pass breakups against the Terps
- Registered his fourth career double-figure tackle performance with 11 stops against Alabama
- Tied his career high with seven unassisted tackles against Alabama; four assisted tackles

2013 (r-So.)

- > All-Big 12 Conference Second-Team (Phil Steele)
- Started all 10 games he played
- Moved to Will linebacker in spring
- No. 6 in the Big 12 Conference and No. 30 nationally in solo tackles
- No. 5 in the Big 12 Conference in total tackles
- Led the team with 86 tackles
- Second on the team with three interceptions
- Led team with a career-high 14 tackles vs. lowa State
- Recovered his first fumble at Kansas and was second on the team with eight tackles
- Recorded second career interception and second on the team with nine tackles vs. Texas
- Made first career interception and was third on the team with seven tackles at TCU
- Set career high in solo tackles (9) and tied career high in total tackles (11) at Kansas State
- Second on the team with eight tackles vs. Texas Tech
- Led WVU with nine tackles (eight solo) vs. Georgia State
- Led WVU with 11 tackles at Oklahoma
- Set career highs in assisted tackles (five), total tackles (11) and one tackle for loss at Oklahoma
- Finished with team-leading seven tackles vs. W&M

2012 (r-Fr.)

- Saw action in 12 games at Sam linebacker, including one start against Kansas
- Finished with three tackles, including one solo stop and a pass breakup vs. Kansas
- ▶ Tied his season high with five tackles against Oklahoma, including three unassisted tackles
- Season-high five tackles, all solo, at Texas Tech
- Finished with two tackles against Baylor
- Assisted on three tackles and had a pass breakup against Marshall

2011 (Fr.)

Redshirted



High School

- Coached by Jeff Metheny at Bethel Park High
- Played wide receiver and safety
- Missed first two months of senior season with back injury
- Returned in November to help lead Bethel Park to the second round of the WPIAL playoffs and a Top-10 ranking in the state
- Selected to play in the Chesapeake Bowl
- No. 32 on 2011 rivals.com Pennsylvania Postseason top 40
- Named to the 2010 Pittsburgh Post-Gazette Preseason Fabulous 22 list

Personal

- Birthday is May 26
- Son of Frank and Pam Kwiatkoski
- One of two children
- Graduated in August 2015 with a bachelor's degree in Multidisciplinary Studies

Nick Kwiatkoski's Defensive Statistics

Year	GP/GS	T/A/TT	TFL	Sacks	Int.	PBU	FF F	R
2015	13/0	63/23/86	10/44	3/25	3	7	1	1
2014	13/13	71/32/103	11.5/25	0.5/1	0	4	0	0
2013	10/10	54/32/86	6.5/20	2/2	3	0	2	1
2012	12/1	17/11/28	0	0	0	3	0	0
Totals	48/24	205/98/303	28/89	5.5/28	6	14	3	2

78 Marquis Lucas OL, 6-4, 315, r-Sr.



2015 (r-Sr.)

Miami, Fla.

- Played in 37 career games and started 30
- Started all 13 games in 2015, first seven at right tackles; last six at left tackle
- Used on 1,069 plays, including 1,014 offensive plays
- Season-high 104 plays against Oklahoma State
- Also used on 94 plays against Arizona State in the Cactus Bowl
- Saw action on 93 plays at Oklahoma
- Saw action on 70 or more plays in nine games
- Used on 80 or more plays in six games
- Helped pave the way for the offense to average 479.7 yards per game of total offense, 34.0 points per game, 228.2 yards rushing per game and 251.5 passing yards per game
- Part of an offense that ranked No. 17 nationally in rushing offense, No. 18 in first down offense, No. 23 in total offense and No. 35 in scoring offense

2014 (r-Jr.)

- Started all 13 games in 2014
- Used on 1,080 plays, including 1,060 offensive plays
- Season-high 108 plays at Maryland
- Helped pave the way for the offense to average 499.8 yards per game of total offense, 33.5 points per game, 182.8 rushing yards and 317.0 passing yards
- Part of the offense that ranked No. 9 in passing offense, No. 11 in first down offense, No. 12 in total offense, No. 34 in scoring offense, No. 43 in rushing offense and No. 45 in third-down offense

2013 (r-So.)

- Played in nine games and started four at guard
- Also used on special teams
- Saw action on 271 offensive snaps
- Used on a season-high 85 offensive plays against Georgia State

2012 (r-Fr.)

- Added depth at both guard positions
- Saw action against Kansas



2011 (Fr.)

- Redshirted
- WVU Scout Team Offensive Champion: Maryland, Cincinnati

High School

- Coached by Telly Lockette at Miami Central High
- Miami Herald All-Dade County First Team Offense
- Played in the 2011 Nike South Florida All-Star Football Game presented by the Tournament of Championships

Personal

- Birthday is March 25
- Son of Tommy Lucas
- One of four children
- Majoring in multidisciplinary studies


20 Edward Muldrow III



LB, 6-3, 210, Sr. Snellville, Ga.

2015 (r-Sr.)

- Played in 25 career games and started 10
- ► Had three solo tackles and a forced fumble vs. lowa State
- Recorded a career-high-tying four tackles at Kansas, tied for second on the team
- Season and career-high six tackles against Texas Tech
- Finished with a sack for six yards against Texas Tech
- Four solo tackles at Baylor, including a sack for six yards
- Had three tackles at Oklahoma



 Finished with a tackle for loss for three yards against Liberty

2014 (Jr.)

- Played in 13 games and started eight
- Had 30 tackles for the season, including 23 unassisted tackles, 1.5 sacks, four tackles for loss and two pass breakups
- Used on 503 plays, including 430 on defense
- > Season-high 63 plays at Oklahoma State
- Finished with two tackles against Texas A&M in the Liberty Bowl
- Had three solo tackles and two pass breakups at lowa State
- Registered two solo tackles at Texas
- Finished with four tackles, including a sack against TCU
- Tied his career high with four tackles at Oklahoma State
- Also had career highs, assisting on a sack an had two tackles for loss at Oklahoma State
- Earned his first start against Kansas
- Finished with two solo tackles against the Jayhawks
- Saw first action for WVU against Alabama
- ▶ Season-high four solo tackles against Oklahoma
- Finished with three tackles against the Tide
- Enrolled in January 2014

Copiah-Lincoln CC 2013 (r-So.)

- Played for coach Glenn Davis at Copiah-Lincoln CC in Wesson, Miss.
- Registered 56 tackles as a sophomore, including 38 unassisted, 4.5 sacks, 7.5 tackles for loss, five pass breakups, an interception and a forced fumble
- Finished with five or more tackles in seven games
- Collected nine stops, including seven solo, 1.5 sacks, 2.5 tackles for loss and a forced fumble against Northeast Mississippi

2011 (r-Fr.)

- Had 12 tackles, including nine unassisted stops, two pass breakups and a tackle for loss against Jones JC
- As a freshman, he compiled 19 tackles, including 14 unassisted tackles, four sacks, six tackles for loss and a pass breakup

South Carolina 2010 (Fr.)

- Originally signed at South Carolina
- Redshirted as a true freshman

High School


- Played linebacker for coach John Small at South Gwinnett High in Snellville, Ga.
- Coming out of high school, he was rated a three star prospect, the 49th-best outside linebacker in the country and the 42nd-best player in the state of Georgia by Rivals
- Regarded as a three-star prospect and the 30th best outside linebacker by Scout
- Three-star prospect, according to 247Sports PrepStar's All-Southeast Region class

Personal

- Birthday is December 3
- Son of Edward Muldrow Jr.
- One of two children
- Majoring in strategic communications

Edward Muldrow III's Defensive Statistics

Year	GP/GS	T/A/TT	TFL	Sacks	Int.	PBU	FF	FR
2015	12/2	21/7/28	3/15	2/12	0	0	0	0
2014	13/8	23/7/30	4/10	1.5/6	0	2	0	0
Totals	25/10	44/14/58	7/25	3.5/18	0	2	0	0







2015 (r-Sr.)

- Played all 13 games in 2015 and 47 for his career
- Saw most of his action on special teams in 2015
- Participated in 37 offensive plays and 86 special teams plays for a total of 123 plays
- Saw action on a season-high 19 plays at Kansas
- Recorded one catch vs. Maryland for seven yards
- ▶ Finished with 18 catches during his career for 142 yards and a touchdown

2014 (r-Jr.)

- > Played in all 12 games as a receiver
- Totaled four catches for 15 yards
- Totaled 23 all-purpose yards for the season
- Two catches vs, Kansas for seven yards
- Two catches vs. Kansas State for eight years
- One kickoff return at Texas Tech for eight yards

2013 (r-So.)

- Finished with 11 catches for 111 yards with a long reception of 22 yards
- Tallied two catches at Baylor for 17 yards
- Caught a game-high six catches versus Georgia State for a career-best 64 yards
- Finished with three catches for 30 yards with a long of 16 yards against William & Mary
- Earned first career start vs. William & Mary

2012 (r-Fr.)

- Played in nine games
- Finished with two catches for nine yards and touchdown with a long catch of six yards

2011 (Fr.)

- ▶ Redshirted
- ▶ Offensive Scout Team Champion: Rutgers, USF

High School

- Coached by Marty Lee at First Coast High
- ▶ 2010 Florida Times-Union Super 75 recruit
- 2010 Florida Times-Union Super 24
- 2010 All-First Coast Second-Team Offense
- 2010 first team all-conference

Personal


- Birthday is November 19
- Son of Kenneth and Andria Myers

- One of three children
- Majoring in sociology and anthropology
- ▶ Big 12 Commissioner's Honor Roll
- Garrett Ford Academic Honor Roll

KJ Myers' Receiving Statistics

Year	GP/GS	No.	Yards	Ava,	TD	Lona	
2015	13/0	1	7	7.0	0	7	
2014	12/0	4	15	3.8	0	5	
2013	12/2	11	111	10.1	0	22	
2012	10/0	2	9	4.5	1	6	
Totals	47/2	18	142	7.9	1	22	





Corona, Calif.

2015 (Sr.)

- Named Academic All-Big 12 Second Team
- Ranked No. 1 in Big 12 punting and No. 9 nationally
- ▶ Long punt on the year was 65 yards vs. Ga. Southern followed by a 64-yarder at Kansas
- Best punting average on the year was 53.0 yards vs. Kansas
- Best kickoff average was 64.8 vs. Oklahoma State
- > 26 punts on the year of more than 50 yards
- > 25 punts on the year inside the opponents 20 vard line
- For his career, had 22 games placing multiple punts inside the opponents 20-yard line
- ▶ For his career, had five games with at least four punts of 50 yards or more (latest K-State '15)
- ▶ For his career, had 19 games with at least two 50-yard punts
- Avg. 42.5 yards on six punts against Arizona State in the Catcus Bowl with a long of 47 yards
- Nine punts for 426 yards at Kansas State, finishing with a 47.3 avg. Day included four punts of 50+ yards (53, 51, 51 and 51) and placed two inside the Wildcat 20-yard line
- ▶ Long punt of 53 yards vs. Iowa State, finishing with two punts of 50+ yards and two inside the Cyclone 20-yard line
- Great day punting at Kansas with five punts for 265 yards and an average of 53.0 yards per punt. Long punt went for 64 yards and had three punts of more than 50 yards
- Long punt of 51 yards vs. Texas. Finished with two punts of 50 yards or more and placed three punts inside the 20



- ▶ Avg. 45.6 yards at TCU on seven punts with two going for more than 50 yards and placed three inside the 20
- Four punts at Baylor for 190 yards and a 47.5 average
- Great day vs. Oklahoma State with eight punts for a 47.6 avg.
- Long punt went for 57 yards with three placed inside the 20
- Day against the Cowboys included punts of 49, 56, 50, 56, 46 and 57 yards and a season high kickoff avg. of 64.8 yards
- Strong day at Oklahoma averaging 46.6 yards per punt with a long of 60 yards. Four punts went for more than 50 yards and he placed two inside the Sooner 20-yard line
- ▶ Four punts vs. Maryland for an average of 45.2 yards, placing two punts inside the 20 with a \ long of 56 yards
- Converted a fake punt for 13 yards and a first down against Maryland on 4th-and-12
- Great day vs. Liberty with three punts for 149 yards, averaging 49.7 yards per kick with a long punt of 57 yards
- Game against Liberty included two punts downed inside the Flame three-yard line
- Four punts vs. Ga. Southern for 177 yards. Averaged 44.2 yards per punt and placed two punts inside the 20

2014 (Jr.)

- Named Academic All-Big 12 Second Team
- Had 11 punts of 50 yards or more and placed 24 punts inside the 20
- Ranked No. 6 in Big 12 punting (41.8)
- ▶ High average on the season was 45.4 vs. TCU
- Long punt on the season was 59 yards vs. TCU
- Placed one punt inside the 20 and had a long of 45 yards vs. Texas A&M in the AutoZone Liberty Bowl
- Long punt of 56 yards at lowa State and placed two punts inside the 20
- Long punt of 44 yards in frigid weather vs. K State
- Finished with seven punts for 318 yards and a 45.4 average against TCU. Day included three punts of 50 or more yards (55, 59, 50)
- Great day at Oklahoma State placing a career best five punts inside the Cowboy 20 with another two being fair caught. Day included two punts traveling more than 50 yards (56, and 51)
- Six punts vs. Baylor for 256 yards and a 42.7 average. Day included a long punt of 55 yards and three punts placed inside the 20
- Strong day in the wind at Texas Tech with four punts for 172 yards and a long of 51.
- Placed two punts inside the 20 at Tech and averaged 43.0 yards per punt
- Then-highest punting average of the season vs. Kansas with four punts for 181 yards and a 45.2 average
- Five punts vs. Oklahoma with a long of 52 yards and placed three punts inside the 20
- ► Three punts at Maryland for a 41.7 average with a long of 49 yards
- Punted one time vs. Towson for 42 yards and placed the lone punt inside the 20
- Four punts vs. Alabama for 175 yards and a 43.8 average
- Long punt vs. Alabama went for 58 yards and placed all four punts inside the 20


2013 (So.)

- ▶ All-Big 12 Conference Second Team (Coaches, AP, Phil Steele)
- Finished with 73 punts for an average of 44.1 yards
- Ranked No. 15 nationally in punting and No. 2 in the Big 12
- Had 26 punts on the season of 50 yards or more and placed 22 punts inside the opponent 20
- His 26 punts of 50 yards or more were the most since Todd Sauerbrun had 33 in 1994
- Averaged 56.0 yards on three punts vs. lowa State; day included punts of 68 (career high), 52 and 48 yards

- 56.0 punting average against lowa State was the highest game average since Ralph Anastasio's 57.0 against Virginia in 1957
- Averaged 44.6 yards on eight punts at Kansas
- Averaged 46.7 yards on seven punts vs. Texas
- Long punt vs. Texas Tech went for 55 yards
- Seven punts at Baylor for 306 yards
- ▶ Big 12 Special Teams Player of the Week (9/30)
- Eight punts vs. OSU for 357 yards and a 44.6 average
- Strong day in the rain vs. Maryland with eight punts for 369 yards and a 46.1 average
- Finished with seven punts at Oklahoma and a 45.3 average
- Long punt at OU went for 54 yards and placed three punts inside the Sooner's 20-yard line
- Mountaineer debut resulted in five punts for 253 yards and a long of 60 yards
- Averaged an impressive 50.5 punting average in his WVU debut; O'Toole's punts traveled 48, 57, 56, and 60 yards

Fullerton College

- Played one season for coach Tim Byrnes at Fullerton College, helping the team to a 7-4 record
- Punted 49 times for 2,050 yards with 15 punts downed inside the 20-yard line
- Named to the 2012 Southern California Football Association All-Conference First Team



High School

- Two-year starter for national powerhouse Mater Dei High
- Recorded 37 punts for 1,427 yards with a long of 64 as a senior, including 19 inside the 20-yard line
- Finished with 42 punts for 1,377 yards in 2010
- > 2011 All-Trinity League First Team Defense

Personal

- ▶ Birthday is May 17
- Son of Sean and Mariella O'Toole
- One of three children
- Graduated in December 2015 with a bachelor's degree in psychology
- Garrett Ford Academic Honor Roll
- Big 12 Commissioner's Honor Roll


Nick O'Toole's Punting Statistics

Year	Punts	Yards	Ava.	La	TB	FC	50+	I-20
2015	71	3,223	45.4	65	15	18	26	25
2014	57	2,383	41.8	59	2	21	11	24
2013	73	3,218	44.1	68	5	23	26	22
Totals	201	8,824	43.9	68	22	62	63	71

Nick O'Toole's Kickoff Statistics

Year	No.	Yards	Avg.	TB	OB
2015	74	4,583	61.9	18	3

36 Shaq Petteway



LB, 6-0, 232, r-Sr. Steubenville, Ohio

2015 (Sr.)

- > Played in 52 career games and has 12 starts
- Earned Cactus Bowl Defensive MVP honors finishing with two tackles for loss, totalling six tackles vs. Arizona State
- Had a career-high-tying 1.5 sacks, a career-best 2.5 tackles for loss and eight tackles, all team highs, vs. lowa State
- ▶ Was second on the team with a season-high tying eight tackles, one for a loss, vs. Texas
- Posted three solo tackles, with one for a loss, vs. Texas Tech
- Recorded two tackles, one for a loss, at TCU
- Led the team with a career-best eight solo tackles at Baylor
- Had eight tackles with a pass breakup vs. Oklahoma State
- Had two tackles for loss, including a sack, with five tackles at Oklahoma



- ▶ Had one sack and three tackles vs. Maryland
- ▶ Had three tackles, all solo, vs. Liberty
- ▶ Had four tackles vs. Georgia Southern

2014 (r-Jr.)

- Played in 13 games and started one
- ▶ Used on 513 plays, including 380 on defense
- Season-high 59 plays against Kansas State
- Saw action in 30 or more plays in nine games
- Registered two solo tackles against Texas A&M in the Liberty Bowl
- Had 39 tackles for the season, including 32 solo stops, one sack, four tackles for loss and two pass breakups
- Finished with a season-high six tackles at lowa Stat
- Had four solo tackles against Kansas State, including a tackle for loss
- Finished with a solo tackle and a pass breakup at Texas
- Another five-tackle performance at Oklahoma State, giving him 15 tackles in three games
- Tied his season-high of five solo tackles against Baylor, giving him 10 in his last two games
- Finished with a season-high five solo tackles at Texas Tech, including a tackle for loss



- Registered three solo tackles, including a tackle for loss and a pass breakup against Kansas
- Finished with three solo tackles, including a sack against Towson

2013 (r-So.)

 Redshirted after sustaining a season-ending knee injury during preseason

2012 (So.)

- Saw action in all 13 games, adding depth at Sam linebacker
- Moved from safety to the Star linebacker position in the new 3-4 defensive system
- Finished with 42 total tackles, including 26 sol stops, 1.5 sacks, 4.5 tackles for loss and three pass breakups
- Made seven stops, including five solo tackles against Kansas
- At Iowa State, recorded four total tackles, including three solo stops
- Had a career-high two pass breakups, two assisted tackles and an assist on a tackle for loss against Oklahoma
- Set career highs in solo tackles (6), assisted tackles (4), total tackles (10), tackles for loss (1.5), sacks (1.5) and pass breakups (1) against TCU
- Established a game and career high with three assisted tackles against Maryland; also assisted on a tackle for loss

- Set career highs in solo tackles (3) and total tackles (5) vs. JMU
- Had two solo tackles and made first career tackle for loss versus Marshall

2011 (Fr.)

- Played in 12 games
- Added depth at bandit safety and was used extensively on special teams

High School

- Coached by Reno Saccoccia at Steubenville High
- All-Valley captain as a senior
- Two-time All-Ohio First Team
- Two-time Wheeling Intelligencer All-Valley First Team
- Earned Dapper Dan Special Achievement Award

Personal

- Birthday is February 2
- Son of Keisha Petteway
- One of three children
- Graduated in December 2015 with a bachelor's degree in multidisciplinary studies
- ▶ Garrett Ford Academic Honor Roll

Shaq Petteway's Defensive Statistics

						-	
Year	GP/GS	T/A/TT	TFL	Sacks	Int.	PBU	FF FR
2015	13/11	50/14/64	11.5/32	3.5/21	0	2	0 0
2014	13/1	32/7/39	4/10	1/4	0	1	0 0
2012	13/0	26/16/42	4.5/17	1.5/14	0	3	0 0
2011	13/0	5/3/8	0	0	0	0	0 0
Totals	52/12	113/40/153		6/39	0	6	0 0

93 Kyle Rose DL, 6-4, 295, r-Sr. Centerville, Ohio



2015 (r-Sr.)

- Played in 51 career games and started 33
- Had three solo tackles vs. Arizona State
- Posted a tackle for loss and four solo tackles at Kansas State
- Recorded a sack for a loss of 14 yards and had three solo tackles vs. Iowa State
- Had a career-high two sacks and three total solo tackles at Kansas
- > Posted three tackles vs. Texas
- Had four solo tackles vs. Texas Tech
- Finished with four tackles at TCU
- Recorded a sack and five tackles vs. Oklahoma State

- Had three tackles at Oklahoma
- Had six solo tackles vs. Liberty
- Posted six tackles, third on the team, vs. Georgia Southern

2014 (r-Sr.)

- Started all 13 games
- Used on 793 plays, including 720 on defense
- Finished with two tackles against Texas A&M in the Liberty Bowl
- Tied his season high with six tackles and two quarterback hurries at Iowa State
- Blocked a field goal against Kansas State
- Finished with three solo tackles against TCU
- Season-high six tackles, including a season-high four unassisted tackles at Oklahoma State
- Registered three solo tackles, including one for loss at Texas Tech
- > Finished with five tackles against Alabama

2013 (r-So.)

- Played in 12 games and started six at defensive end
- Fifth-leading tackler on the team with 49 tackles, including 29 solo stops
- Third on the team with 8.5 tackles for loss
- ▶ Had at least one tackle for loss in six games



- Tied a career high with five assisted tackles vs. lowa State
- Made a career-high five solo tackles at Kansas
- Tied a career high in solo tackles (3) and recorded his first fumble recovery of his career vs. Texas
- Set a career high in assisted tackles (5) and total tackles (7) at TCU
- Tied season high in assisted tackles (3) vs. Oklahoma State
- Tied a career-high three solo tackles vs. Maryland
- Second on the team with a career-high six tackles vs. Georgia State, including 1.5 tackles for loss and a sack
- Recorded a career-high two tackles for loss at Oklahoma

2012 (r-Fr.)

- Added depth at defensive end
- Played in all 13 games, making first career start against Kansas State
- ▶ Tied a season high in solo tackles (3) and total tackles (4) against TCU
- Against Kansas State, set career high with three solo stops; tied career high with four tackles
- Against James Madison, had career highs in assisted tackles (4) and total tackles (4); also had first career pass breakup
- Saw first action of his career versus Marshall, registering three tackles, including two assisted tackles, versus the Herd

2011 (Fr.)

Redshirted

High School

- Coached by Ron Ullery at Centerville High
- Finished 2010 season with 86.5 tackles, 11 tackles for loss, 8.5 sacks, one forced fumble, three fumble recoveries and one interception
- ▶ Invited to play in the Penn.-Ohio Big 33 Game
- Scout.com Top 75 defensive end
- ▶ rivals.com Ohio Postseason Top 60

Personal

- Birthday is October 2
- ▶ Son of Todd and Theresa Rose
- Graduated in December 2015 with a bachelor's degree in criminology

Kyle Rose's Defensive Statistics

Year	GP/GS	T/A/TT	TFL	Sacks	Int.	PBU	FF FR
2015	13/13	39/7/46	5/30	4/28	0	0	0 0
2014	13/13	19/16/35	1/1	0	0	0	0 0
2013	12/6	29/20/49	8.5/31	1/7	0	1	0 1
2012	13/1	14/11/25	0	0	0	2	0 0
Totals	51/33	101/54/155	14.5/62	5/35	0	3	0 1

3 Rick Rumph III CB, 5-11, 185, Sr.



2015 (Sr.)

Daytona Beach, Fla.

- Played in 42 career games with three starts
- ► Had four solo tackles and a pass breakup vs. Arizona State
- Made his second career start and had a tackle vs. lowa State
- Recorded a pair of solo tackles vs. Texas
- Made his first career start against Texas Tech and had a career-high-tying six tackles with his first tackle for loss
- Missed TCU game due to a death in his family-
- Had two tackles vs. Oklahoma State
- Posted two tackles vs. Maryland
- Notched his first tackle of the year vs. Liberty

2014 (Jr.)

- Played in 13 games
- ► Had 22 tackles for the season, including 17 unassisted tackles and an interception
- Second on the team in special teams tackles with nine, seven unassisted and two assisted
- Used on 355 plays, including 149 on defense
- Season-high 74 plays against Baylor, including 51 on defense
- Finished with five tackles, including four solo stops against Texas A&M in the Liberty Bowl
- Registered his first career interception against Kansas State
- Had four tackles at Oklahoma State, including three solo stops
- Career-high six solo tackles against Baylor; also set his career high for total tackles
- Finished with three tackles against Towson

2013 (So.)

- Played in nine games
- Added depth at boundary safety
- Also used on special teams
- Finished with six tackles for the season, including three solo stops
- Matched a career high with two unassisted tackles against Georgia State
- Set career highs in assisted tackles (3) and total tackles (3) at Oklahoma



2012 (Fr.)

- Added depth at boundary cornerback and was used on special teams
- Played in nine games, finishing with nine tackles, including six unassisted tackles and a fumble recovery

High School

- Starter for coach Scott Wilson as a senior at Mainland High
- Named 6A all-state, all-county and Top 10 Grid Iron Performance Player for Volusia County
- ▶ Played in the Central Florida All-Star game


Personal

- Birthday is August 19
- Son of Kenya Wallace
- One of four children
- Expected to graduate with his bachelor's degree in anthropology and sociology in December 2016

Rick Rumph III's Defensive Statistics

Year	GP/GS	T/A/TT	TFL	Sacks	Int.	PBU	<u>FF FR</u>
2015	12/3	19/3/22	1/1	0	0	1	0 0
2014	13/0	17/5/22	0	0	1	0	0 0
2013	9/0	3/3/6	0	0	0	0	0 0
2012	9/0	6/3/9	0	0	0	0	0 1
Totals	42/3	44/14/58	1/1	0	1	1	0 1

4 Wendell Smallwood



RB, 5-11, 202, Jr. Wilmington, Del.

2015 (Sr.)

- Played in 38 games and started 22
- WVU Offensive Player of the Year
- All-Big 12 Conference Second-Team (Coaches, Phil Steele, AP)
- Finished No. 4 on WVU's single-season rushing list (1,519) and No. 9 on the school's career list (2,462)
- ▶ Ranked No. 10 on WVU's single-season all-purpose yards list (1,679) and No. 9 on the school's career list (3,630)
- Ranked No. 13 in the nation, No. 1 in the Big 12, in rushing yards (1,519); also ranks No. 15 nationally, No. 1 in the Big 12 in rushing yards per game (116.8)
- Finished No. 4 on WVU's career running back receptions (68) and No. 5 on the school's career receiving yards chart (618)
- ▶ Set the WVU junior rushing record (1,519)
- ▶ Ranked No. 22 nationally, No. 4 in the Big 12, in rushing yards per carry (6.4)

- Ranked No. 9 in Big 12, in rushing TDs (9)
- Ranked No. 25 nationally, No. 3 in the Big 12 in all-purpose yards per game (129.2) and No. 12 in the Big 12 in total offense (116.8)
- Turned in streaks of three and four straight games of 100-yard performances
- Registered 72 yards rushing on 13 caries against Arizona State in the Cactus Bowl, a 5.5 yards per rush average with a long of 24 yards
- Big 12 Co-Offensive Player of the Week for his performance at Kansas State
- Netted eighth 100-yard rushing game of season at Kansas State, pacing the field with 141 yards on a season- and career-high 25 attempts
- Ran for a 14-yard touchdown against the Wildcats, his ninth rushing TD of the season
- Ran for 72 yards on 15 carries and caught one pass for a season-long 15 yards vs. Iowa State
- Registered 115 yards on 18 carries at Kansas, averaging 6.4 yards per carry; scored two touchdowns
- Also had a season-long 14-yard reception at Kansas
- Finished with a career-high 165 yards rushing on a career-best 24 carries in Texas win, pushing him past the 1,000-yard total for the season at WVU, his first career 1,000-yard rushing season
- Was second player under coach Dana Holgorsen to rush for more than 1,000 yards in a season, and first since Charles Sims ran for 1,095 yards in 2013



- Has gained at least 100 yards rushing in six of last seven games
- Finished with a game-high 173 all-purpose yards, his ninth 100-yard plus all-purpose performance of the season
- Explosive in win over Texas Tech, netting a career-high 163 yards rushing on 22 carries
- Finished with his fourth 100-yard rushing performance at TCU, netting 113 yards on 20 carries
- Second most all-purpose yards in the game with 114
- Netted a career-long run of 52 yards at Baylor; finished with 101 all-purpose yards
- ➤ Tied his career-high 147 rushing yards against Oklahoma State on 19 carries, averaging 7.7 yards per carry and a touchdown
- Ran for 147 yards against Oklahoma State, giving him his third-straight 100-yard rushing performance; first Mountaineer to net three straight 100+-yard games since Noel Devine openend the 2010 season with three straight
- Ran for 100+ yards for the second straight game with a team-best 111 yards at Oklahoma
- Gained a career-high 147 yards on 22 rushes against Maryland; also added a four-yard rushing TD
- Finished with a game-best 170 all-purpose yards vs. UMD
- Finished with a game-high 112 all-purpose yards against Liberty, including a game-high 88 yards rushing
- Single-game career best two touchdowns against Liberty, including a fumble recovery in the end zone
- Netted 119 all-purpose yards against Georgia Southern, including a game-best 96 yards rushing
- First touchdown of season came on 19-yard run against Georgia Southern

2014 (So.)

- Played in 13 games and started nine
- Mountaineers' No. 2 rusher with 148 carries for 722 yards and two touchdowns; fourth-leading receiver with 31 catches for 326 yards
- Saw action on 575 plays, including 555 on offense
- Ranked No. 7 in the Big 12 in rushing yards, No. 9 in rushing yards per game and No. 17 in all-purpose yards
- Led the Mountaineers with eight carries for 77 yards rushing with a season-long run of 35 against Texas A&M in the Liberty Bowl; averaged 9.6 yards per carry
- Gained 33 yards on the ground at lowa State, including a long run of 11 yards



- Had 13 carries for 45 yards and a touchdown at Texas; also finished with four catches for 10 yards
- Finished with 72 all-purpose yards against TCU
- Career day at Oklahoma State, gaining a game best 132 yards on 23 carries; finished with 146 all-purpose yards
- ▶ Team-leading 66 rushing yards on a career-high 20 attempts against Baylor; also had a 23-yard reception
- Registered first career 100-yard rushing game at Texas Tech with a team-best 123 yards on a season-high 15 carries, including a season-long rush of 25 yards
- Along with Rushel Shell (110 yards) at Texas Tech, became the first two WVU runners to have 100 yards rushing each in a game since Pat White (200) and Noel Devine (154) at Louisville in 2008
- Second on the team with 47 rushing yards vs. Kansas
- Finished with 82 all-purpose yards against Oklahoma, including a season-high 38 yards rushing
- Second on team with 55 receiving yards against Towson

 Caught a career-best six receptions for 73 yards, also a career high, against Alabama

2013 (Fr.)

- Enrolled at West Virginia in January 2013
- Played in 12 games and started one at running back
- Also used extensively on special teams as a kick returner
- ▶ Ranked No. 9 in the Big 12 Conference in kickoff returns
- Finished with 39 carries for 221 yards
- ▶ Had 11 catches for 132 yards, averaging 12.0 yards per catch
- Career-long reception of 30 yards at Kansas; finished with a career-high 42 yards receiving
- Rushed for 18 yards on four carries against Texas, while also recording a career-high 37 yards receiving on two receptions
- ▶ Finished with 36 all-purpose yards at TCU
- Averaged 23.0 yards per kickoff return at Kansas State
- Finished with seven kickoff returns for 155 yards at Baylor
- ▶ Long return of 38 yards at Baylor
- ▶ Tallied a 30-yard run vs. Maryland
- Finished second on the team with 62 yards rushing vs. Georgia State



- Ran five times and gained 25 yards at Oklahoma, with a long of 16 yards
- Also had first two receptions for 24 yards at OU, with a long of 12 yards
- Scored on a two-yard rush in his Mountaineer debut against William & Mary

High School

- Coached by Dwayne Thomas at Eastern Christian Academy
- Previously lettered for three seasons at Red Lion Christian Academy
- Team co-offensive most valuable player as a sophomore and junior
- > Special teams' most valuable player as a freshman, finishing with six touchdowns

Personal

- Birthday is January 26
- Son of Nichelle Barber
- Majoring in criminology

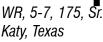
Wendell Smallwood's Rushing Statistics


Year	GP/GS	Att.	Yards	Avg.	TD	Long
2015	13/12	238	1,519	6.4	9	52
2014	13/9	148	722	4.9	2	35
2013	12/1	39	221	5.7	1	38
Totals	38/22	425	2,462	5.8	12	52

Wendell Smallwood's Receiving Statistics

Year	GP/GS	No.	Yards	Avg,	TD	Long	
2015	13/12	26	160	6.2	0	15	
2014	13/9	31	326	10.5	0	50	
2013	12/1	11	132	12.0	0	30	
Totals	38/22	68	618	9.1	0	50	

10 Jordan **Thompson** *WR, 5-7, 175, Sr.*





2015 (Sr.)

- Played in 49 career games and started 19
- Ranked No. 11 in the Big 12 in yards per reception (15.9)
- Finished with four catches for 80 yards with a long reception of 32 yards against Arizona State in the Cactus Bowl
- Career day at Kansas State, catching five passes for a career-high 127 yards; day included a season-long reception of 51 yards
- Had one catch for 12 yards vs. Iowa State
- Leading receiver at Kansas with a season-best six catches for 68 yards; long of 20 yards

- Second on the team with two catches against Texas Tech
- Hauled in a season-long reception of 47 yards at Baylor, his only catch of the game
- Paced the team with a season-high 46 yards receiving at Oklahoma
- ▶ Netted 42 yards receiving against Maryland
- Averaged 10 yards per catch against Georgia Southern

2014 Notes

- Played in 13 games and started nine
- Third-leading receiver for WVU with 49 catches for 598 yards and two touchdowns
- Used on 594 plays in 2014, including 549 on offense
- Ranked No. 17 in the Big 12 in receptions per game
- ▹ Finished with three catches for 84 yards against Texas A&M in the Liberty Bowl with a long of 43 yards
- Tallied 65 yards on four catches at Iowa State, including a long of 28 yards
- Hauled in two passes for 20 yards against Kansas State before exiting with an injury
- Finished with five catches for 43 yards at Texas, including a long grab of 15 yards
- Paced team with a game-best seven catches against TCU
- Second on team with five catches at Oklahoma State
- Finished with three catches for 18 yards against Baylor

- Played critical role in WVU's win at Texas Tech, catching a career-best six catches for a career high 109 yards; first career 100-yard receiving game
- Day against the Red Raiders included a TD of 56 yards, a career-long reception; his score jump-started WVU's come back late in the third quarter
- Two catches against Kansas, including a long of 19
- Two catches against Oklahoma, including a long of 25
- First career touchdown against Towson, a 19 yard pass from Clint Trickett
- Second on team with five catches against the Tigers
- Career day against Alabama with five catches for 62 yards, including a long of 32

2013 (So.)

- Played in 10 games and started two at wide receiver
- Also used on special teams
- Missed the first two games from a preseason shoulder injury
- Three catches at Kansas
- ▶ Hauled in a career-best five catches at TCU
- Caught three catches for a career-best 41 yards at Kansas State, including a career-long catch of 17 yards
- Had his third straight multi-catch game against Texas Tech





- ▶ Tallied two catches at Baylor
- Made first significant appearance of the season against Oklahoma State and caught three passes for 30 yards, including a career long of 17

2012 (Fr.)

- Earned starting nod at inside receiver during first fall camp after enrolling in January 2012
- Saw time in 13 games and started two
- Nabbed an 11-yard catch vs. Oklahoma and finished with one three-yard rush
- Had a career day at Texas Tech, catching three passes for 27 yards, including a career-long reception of 15 yards
- Two catches at Texas
- Earned first career start in Baylor win and caught two passes for 18 yards
- ► Had two catches for 10 yards vs. Maryland, including a 12-yard reception
- Caught two passes in Mountaineer debut against Marshall

High School

- Coached by Gary Joseph at Katy High
- Ranked ninth in the Houston area in receiving yards and fifth in receiving touchdowns
- Houston Chronicle Texas Top 100 recruit

- Houston Chronicle All-Greater Houston Second Team Offense in 2011
- ▶ 19-5A All-District Special Teams Player of the Year and unanimous first-team wide receiver and first-team return specialist in 2011

Personal

- ▶ Birthday is June 30
- Son of Curtis and Adele Thompson
- Oldest of three children
- Graduated in August 2015 with his bachelor's degree in criminology
- Garrett Ford Academic Honor Roll

Jordan Thompson's Receiving Statistics

Year	GP/GS	No.	Yards	Avq,	TD	Long	
2015	13/6	32	509	15.9	0	51	
2014	13/9	49	598	12.2	2	56	
2013	10/2	23	178	7.7	0	17	
2012	13/2	13	85	6.5	0	15	
<u>Totals</u>	49/19	117	1,370	11.7	2	56	

59 Stone Underwood



OL, 6-4, 298, r-Sr. Brookhaven, Miss.

2015 (r-Sr.)

- Played in 16 career games and started one
- Played in 11 games and started one in 2015
- Added depth at center and started at left guard against lowa State
- Used on 252 plays, including 208 offensive plays
- Season-high 63 plays at Kansas
- Also used on 50 plays against iowa State
- Helped pave the way for the offense to average 479.7 yards per game of total offense, 34.0 points per game, 228.2 yards rushing per game and 251.5 passing yards per game
- Part of an offense that ranked No. 17 nationally in rushing offense, No. 18 in first down offense, No. 23 in total offense and No. 35 in scoring offense

2014 (r-Jr.)

- Added depth at guard and center
- Played in four games

2013 (r-So.)

Did not see game action



Copiah-Lincoln CC 2012 (r-Fr.)

- Started all 12 games for Glenn Davis at Copiah Lincoln CC in 2012
- All-NJCAA Region 23 First Team
- All-Mississippi Association of Community/Junior Colleges First Team

Southeastern Louisiana 2011 (Fr.)

▶ Redshirted

High School

- Played for coach Tucker Peavey at Brookhaven High
- Clarion Ledger All-State Second Team
- Named a first-team member on the MAC Class 5A and Region 3 5A MVP team

- Member of the Daily Leader All-Lincoln County team
- One of the top 125 seniors in Mississippi by the Jackson Clarion Ledger
- Played in the Mississippi-Alabama All-Star Game

Personal

- Birthday is December 29
- Son of Don and Sarah Underwood
- Graduated in August 2015 with a bachelor's degree in multidisciplinary studies
- Garrett Ford Academic Honor Roll
- Big 12 Commissioner's Honor Roll

25 Dayron Wilson S, 5-10, 202, r-Sr. Woodbridge, Va.



2015 (r-Sr.)

Sustained an career-ending injury during the offseason

2014 (r-Jr.)

- Added depth at safety
- Key member of special teams units
- Played in all 13 games
- Saw action on 197 plays, including 194 on special teams
- Played season-high 23 plays against TCU
- Recorded eight tackles, including seven solo stops
- Registered a season-high two solo stops at Maryland
- Recorded a fumble recovery against Kansas State
- Solo tackles against Maryland, Oklahoma, Kansas, Texas Tech, Baylor and Texas

2013 (Jr.)

Redshirted

Lackawanna College 2012 (So.)

- Played linebacker for coach Mark Duda at Lackawanna College
- All-Northeast Conference First Team
- Two-time All-Northeast Conference Player of the Week
- Led team in tackles with 68, including 2.5 sacks and 13.5 tackles for loss as a sophomore

 Also had a forced fumble, an interception, a pass breakup and a blocked kick

2011 (Fr.)

- Finished with 21 tackles, including a sack and three tackles for loss
- Also had a forced fumble

High School


- Played linebacker for coach Cortez Whiting at Garfield High
- Finished with 63 tackles, including five sacks as a senior

Personal

- Birthday is June 9
- Son of Sharon Wilson and Lindon Fraser
- One of six children
- Graduated in December 2015 with a bachelor's degree in sociology and anthropology







2015 (Jr.)

- > Played in 34 career games and started 27
- Ranked No. 8 nationally, No. 1 in the Big 12, in passes defended (1.5)
- Ranked No. 2 in the Big 12 and No. 7 nationally in total interceptions (6) and is No. 2 in the Big 12 and No. 8 nationally in interceptions per game (0.5)
- Recorded his sixth interception of the season and added four solo tackles and a pass breakup at Kansas State
- Had an interception, a tackle for loss and was second on the team with seven tackles vs. lowa State
- Finished with two tackles at Kansas, along with his second career forced fumble
- Had is first career fumble recovery, an interception and was tied for second on the team with a season-best eight tackles vs. Texas
- Recorded an interception and was tied for second on the team with a season-best seven tackles vs. Texas Tech
- ► Had two tackles, one for loss, with a pair of PBU's at TCU
- Had a career-best three PBU's with four tackles at Baylor
- Had an interception with three tackles vs. Okl homa State
- Forced a fumble and had five tackles at Okl homa
- ► Had an interception and three tackles vs. Maryland
- Recorded three solo tackles and two PBU's vs. Liberty

2014 (So.)

- Named Iron Mountaineer honoree (2014) for excellence in the weight room
- Started all 11 games in which he played
- Fifth-leading tackler on the defense with 52 tackles, including 44 solo stops, 4.5 tackles for loss and four pass breakups
- Team-leading three interceptions
- Used on 837 plays, including 737 on defense
- Season-high 91 plays at Iowa State



 Registered 11 tackles against Alabama, including a career-high nine solo stops and a tackle for loss

2013 (Fr.)

- Played in 11 games and started five games
- Used on special teams
- Finished with 45 tackles, including 36 solo stops
- Also had three tackles for loss and an interception
- Second on the team with five pass breakups
- Registered seven tackles, including four unassisted against lowa State
- Set a career high with three assisted tackles against lowa State
- Fourth on the team in tackles at Kansas with five
- ▶ Set a career high in total tackles (8) at TCU
- Set a career high in solo tackles (7) vs. Texas Tech
- ► Had three solo tackles and first interception at Baylor
- Three tackles against Oklahoma State, including a tackle for loss and a pass breakup
- Four tackles and a pass breakup vs. Georgia State

High School

- Played safety and receiver for coach Jeff Humble at William Penn Charter
- All-Southeastern Pennsylvania First-Team defensive back
- Two-time Penn Inter-Ac League First Team
- Earned first-team honors as a receiver and defensive back as a senior and first team receiver accolades as a junior
- Rated as Southeastern Pennsylvania's top cornerback by the Philadelphia Inquirer

Personal

- Birthday is February 22
- Son of Kenneth and Dirice Worley
- One of three children
- Majoring in media

Daryl Worley's Defensive Statistics

Year	GP/GS	T/A/TT	TFL	Sacks	Int.	PBU	FF	FR
2015	12/11	46/3/49	2/7	0	6/0	12	2	1
2014	11/11	44/8/52	4.5/13	0	3/13	4	0	0
2013	11/5	36/9/45	3/6	0	1/0	5	0	0
Totals	34/27	126/20/146	9.5/26	0	10/13	21	2	1



Season Reviews and Statistical Totals 2012-15

2012 Season Review

West Virginia head coach Dana Holgorsen led the Mountaineer football program into uncharted territory in year two of his coaching tenure, beginning an affiliation as a new member of the Big 12 conference, one of the top leagues in the nation.

When the season ended, WVU had a 7-6 record, earning its 11th straight winning season and making a school record 11th straight bowl appearance.

Even though the final record wasn't what everyone associated with the program envisioned, the Mountaineers set numerous offensive records, had several players earn postseason honors and established a solid foundation in its new conference home.

When practice began in August, the expectations and buzz about the football program were at an all-time high. Nationally ranked No. 11, there was much excitement surrounding quarterback Geno Smith and receivers Tavon Austin and Stedman Bailey and how these players were going to lead the program into the new conference.

The Mountaineers started the season 5-0 and were ranked as high as No. 4 in one poll and No. 5 in the other.

Against Marshall in the "Friends of Coal Bowl", WVU exploded offensively, racing to a 34-10 halftime lead and never looked back, scoring 69 points and cumulating 655 offensive yards, including 331 on the ground and 324 through the air, in the 69-34 win. Smith completed 32-of-36 passes for 323 yards and four touchdowns, while Austin collected 10 receptions and a touchdown, Bailey finished with nine catches for 104 and two touchdowns and J.D. Woods had a personal-best seven receptions for 75 yards and a score. Running back Shawne Alston ran for a career-high 123 yards and two touchdowns, and senior linebacker Terence Garvin finished with 12 tackles, including a sack, two tackles for loss and forced a fumble.

In game two against James Madison at FedEx Field in Landover, Md., the Mountaineers picked up where they left off from game one, scoring on the first four possessions, leading 28-3 at halftime and never looking back, winning 42-12.

The offense put up stellar numbers, totaling 569 yards, including 448 yards passing. Smith was outstanding once again, completing 34-of-39 passes for 411 yards and five touchdowns. Bailey led the receiving corps with 13 catches for 173 yards and three touchdowns, while Austin had 11 receptions for 113 yards and a touchdown. This marked the first time since 1981 that two receivers finished with 10 or more catches in a game.

The defense collected four sacks and nine tackles for loss and had five pass breakups, led by Isaiah Bruce with nine tackles and two for loss.

By the time Maryland came to town, the Mountaineers had risen to No. 8/7 in the national rankings. The Terps came in with a game plan to slow



the tempo in an attempt to shut down the highscoring WVU offense.

West Virginia scored two touchdowns early, behind a Doug Rigg 51-yard fumble return and a 44-yard pass play from Smith to Austin. The Terps struck for 14 straight points to tie the game on two pass plays from Hills. However, the Maryland surge ended as the Mountaineers tacked on 10 points before the half and added a touchdown late to earn the win, 31-21.

September 29 was the red letter date in West Virginia football history as No. 25 Baylor came to town for the first-ever Big 12 Conference contest for the Mountaineers. The game didn't disappoint as an old fashioned shootout broke out and introduced WVU fans to Big 12 football in an explosive way. The game featured 133 combined points, more than 17 records were broken and there were gaudy statistics on display for the nation to see in the 70-63 WVU victory.

The game featured great offensive performances from both sides, but none better than Smith's 656 yards passing and eight touchdowns. Smith's performance earned him the Walter Camp National Player of the Week honor and gave WVU its historic first win in the Big 12.

To go along with Smith's outstanding schoolrecord totals, Bailey set WVU receiving marks with 303 yards and five touchdowns. Austin turned in a 215-yard receiving performance and two touchdowns, while Woods hauled in 13 catches for 114 yards. Baylor was in on the record-setting, too, as quarterback Nick Florence passed for 581 yards and five scores, with a stadium-record 314 yards going to Terrance Williams. The combined points were a Big 12 and WVU record, while Baylor's 63 points were a stadium record. The teams combined for a stadium record of 1,507 yards (as West Virginia finished with 807 to Baylor's 700).

The next week featured another red letter date as West Virginia took to the road to play its first Big 12 Conference road contest. It was a perfect weather night, and the Mountaineers were battling the Texas Longhorns in one of the great stadiums in college football.

Andrew Buie turned in his best performance to date in a Mountaineer uniform, rushing for 207 yards and two scores, while registering three catches for 66 more yards. West Virginia's defense came up big when it needed to on several occasions, holding the Longhorns to field goal attempts on two drives, while making key fourthquarter stops on third and fourth downs to thwart another Texas scoring threat.

After WVU closed the deficit to one, 28-27, at the half, the Longhorns extended that lead to 31-27 on the first possession of the third quarter on an Anthony Fera 38-yard field goal.

But the Mountaineers never flinched in front of the huge crowd and regained the lead, when Smith hit Bailey for a nine-yard touchdown pass. Just before the end of the third, Bergeron scored his fourth TD, giving the Longhorns a 38-34 lead.





Smith took control, directing two straight late scoring drives of 76 yards, as his offense was 5-for-5 on fourth-down conversions in the game. Buie rushed for 102 yards in the final two drives, and the Mountaineers opened up a 48-38 lead and came away with a 48-45 victory.

The Mountaineers were the talk of the country, sitting 5-0 with a Top five national ranking in both polls, and Smith was the Heisman trophy front runner. It was the start of a great season.

Then the proverbial wheels fell off the cart, as WVU dropped its next five games. And with it, the unblemished record evened at 5-5.

First, the second straight trip to Texas proved disastrous, as Texas Tech dismantled WVU, 49-14. Red Raider quarterback Seth Doege threw for 499 yards, five touchdowns and hit 11 different receivers to give the home team control of the contest from start to finish.

Then conference leader Kansas State came to Morgantown and gave WVU much of the same as the previous week's result, downing the Mountaineers, 55-14.

Quarterback Collin Klein was responsible for seven touchdowns, and the senior's big night consisted of four rushing touchdowns and three passing. His favorite target, receiver Tyler Lockett, hauled in nine catches for 194 yards and two scores, as the Wildcats jumped out to a 24-0 lead, 31-7 halftime advantage and never looked back. For West Virginia, Austin accounted for both TDs and 233 all-purpose yards. Karl Joseph and Bruce had nine tackles each for the WVU defense.

After an open week, the Mountaineers came into November feeling better about their improvement and were looking to end the losing skid against TCU.

However, the Horned Frogs erased a 10-point second half deficit and overcame several big plays from West Virginia to earn a 39-38 double-overtime victory. The Horned Frogs also overcame a late fourth-quarter punt return by Austin, a missed field goal in overtime, a seven-point deficit in the second overtime and then finally grabbed victory from the jaws of defeat with a gutsy two-point conversion on the game's final play.

The heartbreaking loss for WVU came on the heels of an improved defensive effort that held the Horned Frogs to just 4-of-17 on third down conversions and forced three TCU turnovers.

The game was tied at the 3:19 mark, when Austin returned a punt 76 yards for a touchdown. It was his first career punt return for a score, and seemed to be the game-winner, when the WVU defense next forced TCU out on downs. But the Horned Frogs had one last possession, with just over two minutes to play, and made the most of it, when Boykin hit Boyce for a 94-yard touchdown pass with just 1:28 left.

WVU missed a field goal with 18 seconds left



in regulation, but TCU returned the favor with a missed attempt in the first overtime. West Virginia's shot at the win ended, when Jason Verrett blocked Bitancurt's 29-yard field goal attempt.

In the second overtime, WVU struck on its first play, as Smith hit Bailey for a 25-yard touchdown. Not to be outdone, TCU scored on its first play with a reverse pass to Corey Fuller. TCU elected to go for two and got the win, when Boyce hauled in Boykin's pass just off the turf for the successful two-point conversion.

WVU's Austin finished with 101 receiving yards and 202 all-purpose yards to lead the Mountaineers. Shaq Petteway led the West Virginia defense 10 tackles.

The Mountaineers then travelled to Oklahoma State to face the Cowboys, Holgorsen's last coaching stop before coming to Morgantown. OSU used the big play and took advantage of West Virginia special team miscues en route to a 55-34 victory

Bailey led the Mountaineers with 14 passes for 225 yards, and Smith finished with 364 yards passing. Pat Miller, Jorge Wright and Bruce led the WVU defense with a combined 16 tackles, one sack and three TFLs.

West Virginia looked to break the four-game losing skid, as perennial Big 12-power Oklahoma came to town. In an entertaining back-and-forth game, highlighted by one of the best individual performances in WVU football history, the Sooners made one more play count, defeating the Mountaineers, 50-49. Austin played tailback for the first time since high school and responded with a WVU record 344-rushing yards, coupled with 82 yards receiving and 146 on kickoff returns, and ending his night with an impressive 572 all-purpose yards. Aside from the school single-game rushing mark, Austin's all-purpose yards were the most in school and Big 12 history, and the most in college football in 2012. It was second most in NCAA history, as he fell just six yards shy of the record.

With his two rushing touchdowns in the game, Austin became the first Mountaineer in school history to score a TD four different ways in a season (receiving, rushing, punt and kickoff return).

Austin got offensive help from Bailey, who had 13 catches for 205 yards and four touchdowns. It was Bailey's second straight 200-yard receiving effort, and it came with the help of Smith's 320-yard passing day against the Sooners.

West Virginia had two games left and was looking to win out to help their bowl chances. First up was a Thanksgiving weekend game at lowa State.

The return of a healthy Alston certainly helped the Mountaineer cause, as a running game was established behind his 130 yards rushing and one touchdown. Alston averaged 6.8 yards per carry, and his powerful running allowed Smith to have more options.

A strong wind plagued both teams for the entire game, but West Virginia was able to use the wind to its advantage, taking a 10-0 lead before lowa State got on the board. The Mountaineers built a 17-14 halftime lead, only to see the Cyclones take a 21-20 lead in the third quarter. Austin took charge and gave the Mountaineers the lead once again, taking a flip pass from Smith and racing 75 yards for the winning score.

The Cyclones would threaten again, and reached the West Virginia seven-yard line, but safety Cook forced a fumble, that was recovered by Karl Joseph in the end zone to preserve the Mountaineer victory.

Aside from Alston's big day, Smith finished with 236 yards passing and two scores. Austin came in with six catches for 99 yards, along with 74-yards rushing for a total of 261 all-purpose yards. Joseph led the defense with 13 stops.

West Virginia closed the 2012 regular season in impressive fashion with a 59-10 victory over Kansas on senior day. The seventh win of the season came on the heels of yet another strong performance by Smith. Playing in his final game at Milan Puskar Stadium, Smith was near perfect, completing 23-of-24 passes for 407 yards and three touchdowns. After a first-half interception, Smith completed 21 straight passes, which set the WVU consecutive pass completion mark, breaking the old record of 14 that he set earlier in the season. Also, his completion percentage of 95.8 percent tied the NCAA record (min. 20 attempts).

His usual targets came through for him once again. Receiver Stedman Bailey caught 11 passes for 159 yards and two scores, while Tavon Austin had four catches for 110 yards, along with 77 rushing yards. With his 187 all-purpose yards, Austin broke his own mark from 2011 and set the singleseason school record for that category.

The Mountaineers started strong, taking a 21-0 advantage in the second quarter, and never looked back. West Virginia put up 17 more points in the third quarter, en route to the 59-10 victory.

Aside from WVU's fine offensive day, Joseph led the defense with seven tackles and one interception and Cook and Petteway combined for 14 tackles.

West Virginia finished its season in its school record 11th straight bowl game, facing former Big East rival Syracuse in the New Era Pinstripe Bowl at Yankee Stadium.

Playing through wintry conditions with a strong wind and snow, the Orange used a powerful ground game that produced 369 rushing yards, and their defense took advantage of the slippery conditions to slow the Mountaineers' sixth-ranked passing attack in a 38-14 win.

Both West Virginia touchdowns were produced by Bailey, who broke free on a screen pass for a 32-yard TD in the second quarter and then beat a Syracuse defender down the sideline for a 29-yard touchdown third quarter.

The loss represented a disappointing ending to the fabulous careers of Smith, Bailey and Austin.

Austin and Bailey were named to the All-Big 12 Conference First Team as receivers and Austin as a





return specialist. Smith and Madsen were secondteam selections. Austin and Bailey earned spots on numerous All-America teams, and Joseph and Bruce were named to several freshman All-American teams.

Austin was named the Big 12 Special Teams Co-Player of the Year, the recipient of the Paul Hornung Award for the nation's most versatile player and the Jet Award honoree for the top return man in college football. Bailey was named a finalist for the Fred Biletnikoff Award, for the top receiver in college football, and Smith was a finalist for the Johnny Unitas Golden Arm Award and the Manning Award.

This talented group will go down as the best trio of offensive players in West Virginia University history, tying or setting 55 game, season and career records.



2012 Statistical Totals

Date	Opponent	Result	Score	Attend.
S1	MARSHALL	W	69-34	59,120
S15	vs. James Madison	Ŵ	42-12	45,511
S22	MARYLAND	Ŵ	31-21	58,504
S29	#25 BAYLOR *	Ŵ	70-63	60,012
06	at #11 Texas *	Ŵ	48-45	101,851
013	at Texas Tech *	L	14-49	57,328
020	#4 KANSAS STATE *	Ĺ	14-55	60,101
N3	TCU *	Ĺ	38-39 20	
N10	at Oklahoma State *	Ĺ	34-55	57,799
N17	#13 OKLAHOMA *	Ĺ	49-50	50,238
N23	at Iowa State *	Ŵ	31-24	53,792
D1	KANSAS *	Ŵ	59-10	51,112
D29	vs. Syracuse !	Ĺ	14-38	39,098
02)	vs. Syracuse :	L	14 50	57,070
	2 Conference Game New Era Pinstripe Bowl			
	tatistics	WVU		OPP
	۱G			495
	Per Game			38.1
	DOWNS			303
	ng			123
	g		5	163
Penalt	y		-	17
RUSHI	NG YARDAGE		4	2,079
Yards	gained rushing	2,55	6	2,410
	ost rushing			331
Rushir	ng Attempts	461		548
	ge Per Rush			3.8
	ge Per Game		8	159.9
	ishing		_	23
	IG YARDAGE			4,063
	-Att-Int			277-434-10
	ge Per Pass			9.4
	ge Per Catch			14.7
Averag	ge Per Game		2	312.5
	issing			38
TOTAL	OFFENSE	6,52	6	6,142
	lays			982
	ge Per Play			6.3
Averag	ge Per Game	502.	0	472.5
KICK R	ETURNS: #-Yards	57-1, 1	18	66-1,556
PUNT F	RETURNS: #-Yards	15-10	65	19-143
INT RE	TURNS: #-Yards	10-12	23	7-83
KICK R	ETURN AVERAGE	19.0	5	23.6
PUNT F	RETURN AVERAGE	11.0	0	7.5
	TURN AVERAGE			11.9
	ES-LOST			19-10
	TIES-Yards			88-785
Averag	ge Per Game		2	60.4
	-Yards			52-2,173
	ge Per Punt			41.8
Net pu	Int average		3	38.2
	FFS-Yards			86-5,030
	ge Per Kick			58.5
Net ki	ck average		3	37.6
	F POSSESSION/Game			31:22
	OWN Conversions			89/195
3rd-Do	own Pct		ó	46%
4TH-D	OWN Conversions	17/3	4	15/26
	own Pct			58%
	BY-Yards		51	22-139
MISC Y	ARDS	11		1
TOUCH	IDOWNS SCORED	69		64
	GOALS-ATTEMPTS		9	14-22
ON-SIC	DE KICKS	0-1		1-3
	ONE SCORES			53-64) 83%
	ONE TOUCHDOWNS			11-64) 64%
PAT-AT	TEMPTS	(64-66)	97% (6	1-61) 100%
ATTEN	DANCE	3914	09	270,770
	s/Avg Per Game			4/67,692
	al Site Games			2/42,304

Scoring By Quar							
	1 st	2 nd	3 rd	4 th	ΟΤ		otal
West Virginia	110	166	116	114	7	5	13
Opponents	93	172	111	111	8	4	95
			_		_		-
Rushing		GP	Att.	Net	Avg.	TD	Long
Buie, Andrew			179	851	4.8	7	30
Austin, Tavon			72	643	8.9	3	74
Alston, Shawne			75	386	5.1	7	21
Garrison, Dustin			46	207	4.5	2	26
Smith, Geno			66	151	2.3	2	28
Woods, J.D			1	16	16.0	0	16
Bailey, Stedman			2	13	6.5	0	13
Clarke, Ryan			2	12	6.0	0	11
Thompson, Jorda			3	4	1.3	0	3
Millard, Paul		7	4	-11	-2.8	0	1
TEAM		13	11	-38	-3.5	0	0
Totals		. 13	461	2,234	4.8	21	74
Opponents	•••••	. 13	548	2,079	3.8	23	67
Dessing	C			Det	Yards	т) ang
Passing		pAti		Pct. 71.2	4,205) Long 2 87
Smith, Geno				47.4	4,203		
Millard, Paul Totals					0/ 4,292	2	
Opponents				70.4 63.8	4,292	44 38	
opponents	21	/-43-	+-10	05.0	4005	50	5 74
Total Offense	Pla	ays	Rush	/Pass	То	tal	Avg.
Smith, Geno	5	84	151/	4,205	4,3	56	335.1
Buie, Andrew	1	79	85	1/0	8	51	65.5
Austin, Tavon	7	'2	64	3/0	64	43	49.5
Alston, Shawne	7	'5	38	6/0	38	36	48.2
Garrison, Dustin	4	6	20	7/0	20)7	20.7
Millard, Paul	2	23	-11	/87	7	6	10.9
Woods, J.D			16	5/0	1	6	1.2
Bailey, Stedman			13	3/0	1	3	1.0
Clarke, Ryan			12	2/0	1	2	1.0
Thompson, Jorda			4	/0	4	4	0.3
TEAM			-3	8/0	-3	88	-3.8
Totals	9	98	2,234	/4,292	6,5	26	502.0
Opponents	9	82	2,079	/4,063	6,1	42	472.5
Receiving		No.	Yard	ام ا	g. T		ong
Bailey, Stedman			1,62				87
Austin, Tavon			1,02				75
Woods, J.D.			637			2 	50
Buie, Andrew			318				42
			85				15
Thompson, Jorda			55	5.			13
Copeland, Travare McCartney, Ivan			112				52
Garrison, Dustin			43	4.			11
			43				14
Arlia, Connor				6. 5.			
Nehlen, Ryan			37				9
Clay, Cody			29				19
Campbell, Dante.			13	6. 4.			9
Myers, K.J.			9				6
Totals Opponents			4,29 4,06				87 94
ohhousura	•••••	/ /	4,00	5 14	., 5	-	74
Punt Returns		No.	Yd	ls .	Avg	TD	Long
Austin, Tavon			16		11.0	1	76
Totals			16	5	11.0	1	76
Opponents	•••••	19	14	3	7.5	0	45

Field Goals	Att.	Pct.	1-39	40-49	5	0+	Lg	Blk	Interceptions
Bitancurt, Tyler	11-19	57.9	6-8	4-7	1	-4	52	3	Bruce, Isaiah
					_				Joseph, Karl
FG SEQUENCE		Nest V					onen		Cook, Darwin
Marshall James Madison),(29) 33)		Garvin, Terence. Tonkery, Wes
Maryland						-	12		Rigg, Doug
Baylor							,46		Anderson, Tyler.
Texas							3),41		Jenkins, Brodrick
Texas Tech						-	41 1		Totals
Kansas State						(33)),(42)		Opponents
TCU				б			5),37		
Oklahoma State						· · ·),(32)		All-Purpose
Oklahoma				1			2),37		Austin, Tavon
Iowa State)			(49) 20)		Bailey, Stedman Buie, Andrew
Kansas Syracuse							32)),(36)		Woods, J.D.
Syracuse	•••••		0			(2)	,,(30)		Alston, Shawne.
Numbers in (parent	heses) i	ndicat	e field	aoal w	as r	nad	e.		Garrison, Dustin
i tainib eib in (pai eite				900.11					Thompson, Jord
PUNTING	No.	Yds	Avg L	.ong	ΤВ	FC	120	Blkd	Smith, Geno
Bitancurt, Tyler	32 1	222	38.2	57	2	10	6	0	McCartney, Ivan
Smith, Corey		426	42.6	54	0	0	2	1	Copeland, Trava
TEAM			13.0	26	0	0	0	1	Rigg, Doug
Molinari, Mike			31.0	31	0	0	0	0	Arlia, Connor
Totals			37.9	57	2	10	8	2	Garvin, Terence.
Opponents	52 2	,1/3 4	41.8	74	1	17	16	0	Nehlen, Ryan
				PAT					Clay, Cody Clarke, Ryan
Scoring	TD F	G	Kick	Rush	R	ec	Pass	Pts	Joseph, Karl
Bailey, Stedman)-0	0-0	0-0		0	0-0	150	Campbell, Dante
Austin, Tavon)-0	0-0	1-1	(0	0-0	104	Bruce, Isaiah
Bitancurt, Tyler	0 11	-19 6	54-66	0-0	(0	0-0	97	Hope, Garrett
Buie, Andrew		0-0	0-0	0-0	(0	0-0	42	Myers, K.J
Alston, Shawne		0-0	0-0	0-0	(0	0-0	42	Kyeremeh, Nana
Woods, J.D		0-0	0-0	0-0		0	0-0	24	Tonkery, Wes
Garrison, Dustin)-0	0-0	0-0		0	0-0	12	Millard, Paul
Smith, Geno)-0	0-0	0-1		0	0-1	12	TEAM
Myers, K.J.)-0	0-0	0-0		0	0-0	6	Totals
Campbell, Dante Nehlen, Ryan)-0)-0	0-0 0-0	0-0 0-0		0 0	0-0 0-0	6 6	Opponents
Rigg, Doug)-0	0-0	0-0		0	0-0	6	KICKOFFS
Bruce, Isaiah)-0	0-0	0-0		0	0-0	6	Smith, Corey
Totals		-19 6		1-2		0	0-1	513	Bitancurt, Tyler
Opponents				0-0	•	1		495	Totals
									Opponents
Kick Returns			Yds	Avg		TD		ong	
Austin, Tavon			813	25.4		1		00	
Bailey, Stedman			146	14.6		0		23	
Thompson, Jordan.			67 47	13.4		0		21 15	
Buie, Andrew Woods, J.D			12	11.8 6.0		0 0		8	
Kyeremeh, Nana			5	5.0		0		5	
Hope, Garrett			12	12.0		0		12	
Clarke, Ryan			16	16.0		0		16	
TEAM			0	0.0		0		0	
Totals	5	57 1	118	19.6	5	1	1	00	
Opponents	6	66 1	556	23.6	5	1		96	
Fumble Returns			Yds	Avg		TD		ong	
Bruce, Isaiah			43	43.0		1		43	
Garvin, Terence			6	6.0		0		6	
Rigg, Doug			51	51.0		1		51	
Totals			100 15	33.3		2 2		51 15	
Opponents	•••••	•	15	15.0	,	2		13	
									I

nterceptions	No.	Yds	Avg	TD	Long
ruce, Isaiah	2	12	6.0	0	12
oseph, Karl	2	22	11.0	0	22
ook, Darwin		0	0.0	0	0
iarvin, Terence	1	42	42.0	0	42
onkery, Wes		1	1.0	0	1
igg, Doug	1	46	46.0	0	46
nderson, Tyler		0	0.0	0	0
enkins, Brodrick		0	0.0	0	0
otals	10	123	12.3	0	46
pponents	7	83	11.9	0	30
ll-Purpose Rus	h/Rec	PR/KF	R/IR	Total	Avg.
ustin, Tavon		165/8		2,910	223.8
ailey, Stedman 13/		0/146		1,781	137.0
uie, Andrew851		0/47		1,216	93.5
Voods, J.D16		0/4/		665	51.2
lston, Shawne		0/0/		386	48.2
arrison, Dustin20		0/0/		250	25.0
hompson, Jordan 4		0/0/		156	12.0
mith, Geno15		0/0/		150	12.0
12/1/10/12/12/12/12/12/12/12/12/12/12/12/12/12/		0/0/		112	14.0
opeland, Travares 0		0/0/		55	14.0
igg, DougC		0/0/		46	3.5
irlia, Connor0		0/0/4		40	5.5 4.8
-		0/0/		45 42	4.0 3.2
iarvin, Terence0 Iehlen, Ryan0		0/0/4		42 37	5.2 2.8
				37 29	2.8 2.2
lay, Cody0		0/0/			
larke, Ryan 1		0/16		28	2.3
oseph, Karl		0/0/2		22	1.7
ampbell, Dante 0		0/0/		13	1.2
ruce, Isaiah		0/0/		12	0.9
lope, Garrett0		0/12		12	1.0
Ayers, K.J.		0/0/		9	1.0
yeremeh, Nana0		0/5/		5	0.4
onkery, Wes		0/0/		1	0.1
۱illard, Paul1		0/0/		-11	-1.6
EAM3		0/0/		-38	-3.8
otals2,234 Opponents2,079		65/1,11 43/1,5		7,932 7,924	
	, 1,000	,.,.	,	•	
	Yds Avg		OB Re	tn Ne	t YdLr
	3,564 60.4		2		
	2,020 59.4		1	FC 35	
otals93 5				56 37.	
)pponents86 5	,030 58.	5 27	2 1,1	18 37.	6 27

Def	ense			Tac	kles		Sacks	Pass [Def	Fumble	es	Blkd.	
		GP	Solo	Ast.	Total	TFL/Yds	No./Yards	Int./Yards	BrUp.	Rcv./Yds.	FF	Kick	Saf.
8	Joseph, Karl	13	76	28	104	7.0-25	1.0-12	2-22	6	1-0	3		
<u>31</u>	Bruce, Isaiah	13	51	43	94	6.5-17	0.5-1	2-12	3	2-43			
28	Garvin, Terence	13	47	30	77	11.5-56	6.0-39	1-42	4	2-6	2		
25	Cook, Darwin	12	56	19	75	3.0-11	1.0-8	1-0	5		3		
47	Rigg, Doug	13	32	26	58	2.5-6	1.0-5	1-46		1-51	1		
4	Francis, Josh	13	40	17	57	15.0-53	4.5-33				1		
6	Miller, Pat	13	41	9	50	4.0-26	1.0-7		9				
90	Rowell, Shaq	13	18	24	42	2.0-4			2				
<u>36</u>	Petteway, Shaq	13	26	16	42	4.5-17	1.5-14		3				
33	Barber, Jared	10	18	16	34	2.5-13	1.0-9		1	1-0			
23	Jenkins, Brodrick	10	29	4	33	1.0-3		1-0	2				
99	Wright, Jorge	13	19	11	30	6.5-29	2.0-10						
<u>35</u>	Kwiatkoski, Nick	12	17	11	28				3				<u> </u>
98	Clarke, Will	12	13	13	26	6.5-16	1.5-8		3				<u> </u>
<u>93</u>	Rose,Kyle	13	14	11	25				2				
<u>34</u>	Banks, Ishmael	11	18	2	20								
9	Dillon, K.J.	13	14	6	20				•		1		
24	Level, Cecil	13	15	3	18	2.0-8				1-0	1		
7	Kyeremeh, Nana	13	11	5	16				2	1-0			
42	Hope, Garrett	12	10	4	14	2.0-2							
95	Brown, Christian	11	8	3	11	2.0-2					1		
37	Tonkery, Wes	13	7	3	10	0.5-3		1-1	1				
3	Bailey, Stedman	13	7	3	10								
53	Anderson, Tyler	10	6	3	9	0.5-0		1-0	1	•			
41	Rumph, Ricky	9	6	3	9			•	•	1-0		•	
26	Bell, Travis	3	4	5	9	1.5-4	1.0-4	•	1	•			
16	Chestnut, Terrell	6	3	3	6	1.0-4			2				
2A	Copeland, Austin	7	3	2	5				•				
17	Ezemma, Dozie	12	3	2	5	1.0-1	1.0-1						
50	Redman, Taige	13	2	3	5	2.5-9							
45	Kinsev, Eric	13	2	2	4			•	2				
96	Harris, Korev	10	3	1	4								
88	Clay, Cody	13	2		2								
49	Gloster, Troy	5	1	1	2								
87	DePalma, John	13	•	2	2				•				
10	Thompson, Jordan	13	2		2								
83	Arlia, Connor	9	1		1								
91	Lageman, J.B.	11		1	1								
57	Braun, Jeff	13		1	1	0.5-1							
44	Smith, Corey	11	1		1								
40	Bitancurt, Tyler	13	1		1								
32	Clarke, Ryan	12	1		1								
12	Smith, Geno	13	1		1								
56	Snow, Jewone	4	1		1								
2	Copeland, Travares	3		1	1								·
39	Cadwell, Nick	1	1		1								
1	Austin, Tavon	13		1	1								· ·
Tota		13	631	338	969	86-310	23-151	10-123	52	10-100	13		
	onents	13	664	262	926	97-316	22-139	7-83	51	5-15	9	5	

2013 Season Review

Three words that come to mind when summing up the 2013 West Virginia football season were inexperience, inconsistency and injuries, and the Mountaineers had plenty of each, resulting in a 4-8 record and tying for seventh place in the second year of Big 12 competition.

That mark halted a streak of 11 straight winning seasons and bowl appearances that included three 11-win seasons, a 10-win season, four nine-win seasons, six conference championships and three BCS bowl wins.

Heading into 2013, the offense faced the heaviest losses, missing three top-three round NFL draft choices, two of them All-Americans. Quarterback Geno Smith and receivers Tavon Austin and Stedman Bailey were headliners and record setters. Three starters on the interior offensive line were gone and so was running back Shawn Alston.

Not having enough game experience and inconsistency played a role in the offensive misfortunes, and the team could never put backto-back winning performances together. Three quarterbacks and a plethora of receivers were used throughout the season but the right mix never emerged.

The defense returned most of its starters from the year before, but was still young and didn't have enough depth. It showed improvement, but as the unending injuries mounted, so did opponents' output

On special teams, the kicker and punter had to be replaced and so did the return positions. While the coverage, field goal and punt units were improved, the return never got on track.

A tough slate of nationally ranked teams awaited the Mountaineers, and at one point, five of six teams WVU faced came into the game with an unblemished record.

One thing that Dana Holgorsen and his staff never questioned was player effort, as they continued to play hard. Even though the record didn't reflect it, there were bright spots during the season.

Wanting to step up a level and play in one of the premier conferences, Charles Sims transferred to West Virginia after three allconference seasons at Houston and gave the Mountaineer running game a lift. He was named Big 12 Newcomer of the Year after posting 1,549 all-purpose yards, 1,095 yards and 11 touchdowns on the ground and 45 catches for 401 yards and three touchdowns receiving. He was WVU's first 1,000-yard rusher since Noel Devine ran for 1,465 in 2009. The All-Big 12 Conference first-team performer finished No. 2 in the Big 12 in all-purpose yards and scoring





touchdowns and was No. 3 in rushing yards.

Junior college transfer Dreamius Smith ran for 494 yards on 103 carries and scored five touchdowns, while freshman Wendell Smallwood showed promise, averaging 5.7 yards per rush and scored a touchdown.

Defensive lineman Will Clarke added All-Big 12 Conference second-team honors to close out his career. He finished with 49 tackles, including 36 unassisted, six sacks, 17 tackles for loss and three pass breakups. He was No. 3 in the Big 12 in tackles for loss and No. 7 in sacks.

Safety Darwin Cook also was selected to the conference's second team. He led the Mountaineers in interceptions with four, had two fumble recoveries and was second in tackles with 74, including a team-leading 55 solo stops.

Punter Nick O'Toole, a newcomer in 2013, earned All-Big 12 Conference second-team honors. He finished with a 44.1 yards per punt average, placed 22 punts inside the opponent's 20-yard line, hit 26 kicks of 50 yards or more and had 23 punts that resulted in a fair catch.

Offensive lineman Quinton Spain was a second-team selection on several Big 12 lists, as was linebacker Nick Kwiatkoski, the Mountaineers' leading tackler with 86 stops, including 54 solo tackles, two sacks, two forced fumbles and 6.5 tackles for loss. Linebacker Brandon Golson, also a first-year player, finished with a team-leading five forced fumbles to lead the Big 12, four sacks, seven tackles for loss and tallied 41 tackles.

Safety Karl Joseph earned All-Big 12 Conference honorable-mention accolades after finishing with 68 tackles, including 56 solo stops, three tackles for loss, four fumble recoveries, two forced fumbles and four pass breakups. Linebacker Jared Barber had 71 tackles, including five for loss, while defensive end Kyle Rose finished with 49 tackles, including a sack, 8.5 tackles for loss and had a fumble recovery.

Freshman receiver Daikiel Shorts showed promise, tying Sims for the team lead with 45 catches, to go with 495 yards and two touchdowns, Kevin White led the receiving corps with five touchdowns and Mario Alford came on strong late, averaging 20.4 yards per catch, with 552 yards and two touchdowns.

The Mountaineers started the season winning two of its first three games over William & Mary (24-17) and Georgia State (41-7). Against William & Mary, Paul Millard completed 19-of-25 for 237 yards and a touchdown in his first collegiate start, Sims ran for 120 yards in his first game at WVU, and Shorts finished with a team-high seven catches for 63 yards, but the Mountaineers needed 17 second-half points to beat the Tribe after being down by 10 at halftime.

Sandwiched between the two wins was the Big 12 Conference opening game at Oklahoma. A 75-yard run by Smith gave the Mountaineers the early lead, but it was short-lived, as the Sooners used a 316-yard rushing attack and 16 straight points to lead them to the victory. White finished with a game-high seven catches for 80 yards.

Ford Childress saw his first action as the starting signal caller against Georgia State, completing 25-of-41 passes for 359 yards and three touchdowns. Sims once again was strong for the Mountaineers with 116 yards on 18 carries and a touchdown. KJ Myers led all receivers with six catches for 64 yards, and Shorts collected 88 yards receiving.


Unfortunately, Childress' season ended the next week, as he sustained a season-ending arm

injury in a shutout loss against Maryland.

Then came the emergence of Clint Trickett for the conference home opener against Big 12 preseason favorite, Oklahoma State. Even though his shoulder was injured before half, Trickett finished the game, completing 24-of-50 passes for 309 yards and a touchdown to lead the Mountaineers to a 30-21 upset of then No. 11-ranked OSU.

Sims finished with 60 yards rushing and a touchdown and had five catches for 82 yards. Ronald Carswell and Shorts contributed five catches each. The Mountaineer defense forced three turnovers, including two interceptions, had nine tackles for loss and 10 pass breakups. Jared Barber led the WVU defense with nine tackles and Travis Bell and Cook each contributed eight tackles. Golson finished with a sack, two tackles for loss and a forced fumble and Ishmael Banks turned an interception into a 58-yard touchdown return.

Sitting at 3-2, the Mountaineers traveled to Waco, Texas, to face Baylor. The Bears put a





decisive victory together that night to proclaim their stake as a dominant team not only in the Big 12 but in the nation. The Mountaineer defense finished with four turnovers, including three interceptions. Barber registered a gamehigh 11 tackles, and Cook finished with nine solo tackles, including a sack, an interception and took a lateral from a Bell interception and returned it 32 yards for a touchdown.

The Mountaineers came home to face Texas Tech, but a big Red Raider second-half comeback spoiled Homecoming, 37-27.

Trailing 13-0, West Virginia came to life in the second quarter, scoring 20 straight points, taking a 20-13 lead, on a Smith 38-yard run, a four-yard pass from Trickett to Sims and two Lambert field goals. After a third Texas Tech field goal cut the WVU lead to four in the middle of the third quarter, Smith scored his second touchdown of the game on a 12-yard run, giving the Mountaineers' an 11-point lead with 4:36 left in the third quarter.

The Red Raiders then put the stranglehold on the Mountaineer offense, holding it scoreless the rest of the way to take the victory. Two rushing touchdowns and a touchdown reception gave Tech the 10-point come-from-behind victory. WVU headed to Manhattan, Kan., to try to turn its fortunes around, but once again, the early lead enjoyed by the Mountaineers was short-lived, and the result was the same. Leading 12-7 in the third quarter, the Mountaineers saw Kansas State roar back to score 28 unanswered points for the victory.

Each game became more important as the Mountaineers needed wins to qualify for a bowl berth, and it was no different for TCU as WVU invaded Fort Worth in early November. After an early Lambert field goal, TCU scored 17 straight points and looked to be in control. However, a 31-yard run by Sims midway through the second quarter stopped the bleeding and pulled the Mountaineers within seven.

TCU intercepted Trickett for the second time at the end of the third quarter and returned it to the two-yard line and were set to increase its lead to two touchdowns, when Trevone Boykin took the snap and was headed around the right side when WVU's Isaiah Bruce belted him and forced a fumble.

That was the break the Mountaineers needed as they embarked on a 17-point scoring streak, giving them a 10-point lead midway through the final stanza. After a second Lambert field goal at the beginning of the quarter, Cody Clay was on the receiving end of his first touchdown of the season set up by a second straight TCU turnover and a third straight Horned Frog turnover sparked a 13-yard scoring reception by Sims.

However, TCU wasn't done and marched down the field and scored with just over three minutes left in the game, and then went 39 more yards in the final 1:19 to tie the game on a field goal from 45-yards out with just 19 seconds left.

The overtime period belonged to the Mountaineers as the defense pushed the Horned Frogs back and forced them to try an unsuccessful 62-yard field goal, before Lambert converted the game winner from 34-yards.

Riding a five-game win streak and looking to aid its Big 12 Championship cause, Texas came to Morgantown on Nov. 9. West Virginia started strong in its upset bid, scoring nine points on a safety and a three-yard run by Sims, before the Longhorns returned the favor, scoring the next 10 points to take a one-point lead in the second quarter.

Two more touchdowns by Sims and a

Lambert field goal gave WVU a 10-point cushion midway through the third quarter, before Texas struck again for two touchdowns, giving the Longhorns their second lead of the game, 30-26, at the end of the third quarter.

Back-and-forth the game went throughout the fourth quarter. First, WVU scored on an eightyard run by Smith to give the Mountaineers the lead, before Texas took it back on its next drive with a 10-yard pass play from Case McCoy to Jaxon Shipley. Less than a minute later, West Virginia regained the lead when Millard found Alford on a quick slant, and he raced 72 yards into the end zone, giving WVU the slim threepoint lead midway through the fourth quarter.

WVU then had to run the final 6:34 off the clock to earn the hard-fought victory. After gaining a first down, the Mountaineers could not convert a second-and-one and a third- and-one and were forced to punt. A 30-yard punt set Texas up with 2:35 left in the game and 57 yards for either a field goal to tie or a touchdown for the win. The Longhorns converted a 4th-and-7 on their way down to the seven-yard line, where the WVU defense held, forcing a 24-yard game-tying field goal with seconds left.



Texas got the ball first in overtime. The Mountaineer defense held on the first two downs, before a 14-yard pass play took the Longhorns down to the five-yard line. Three plays later, Texas found the end zone. Then West Virginia rode an Alford reverse 20 yards to the five-yard line, before two incomplete passes and an interception ended the game for WVU.

With its proverbial back against the wall, the Mountaineers had to win both remaining games to earn the bowl bid. Kansas, who struggled all year, had other plans, and rode James Sims, to 211 rushing yards and three touchdowns en route to the 31-19 upset victory. Millard replaced the injured Trickett and finished 24-of-43 for 245 yards and two touchdowns, and Sims ran for 99 yards and scored two touchdowns. Clarke led WVU with 10 tackles, including two for loss, and Kwiatkoski finished with eight tackles, including 1.5 tackles for loss and recovered a fumble.

West Virginia returned home to play its final game of the season against lowa State in hopes of finishing with a win to honor its 14 seniors. The Mountaineers took a 31-14 halftime lead





on two Sims touchdown runs, a White 17-yard touchdown reception from Trickett and a 38yard fumble return by Joseph.

However, Iowa State outscored WVU 24-7 in the fourth quarter, including a 19-yard touchdown pass with a minute left in regulation to tie the game and force the third overtime game for West Virginia in its last four games.

The game remained tied after two overtimes, and Justin Coleman, who tied the game in regulation, caught the winning touchdown on the first play of the third overtime period and the Cyclones converted the two-point conversion. WVU, like in its game against Texas, moved down to the three-yard line on its first offensive play, but two runs each netted negative yards, an incomplete pass and a completed pass that was stopped at the two-yard line thwarted the Mountaineers chances.

The inexperience, inconsistency and injuries slowed the Mountaineers the entire season, but enough experience was established throughout the year to give the program positive building blocks to forge a solid foundation that will prove beneficial heading into the 2014 season.

2013 Statistical Totals

Data	0			Decult	Coord	Attend
Date	Opponen		,	Result	Score	
A31	WILLIAM 8		ſ	W	24-17	/
S7	at Oklahoi			L	7-16	84,692
S14	GEORGIA	STATE		W	41-7	57,440
S21	vs. Maryla	nd #		L	0-37	55,677
S28	#11 OKLAI		STATF*	W	30-21	
05	at #17 Bay		0	Ë	42-73	
019	#16 TEXAS		*	Ĺ	27-37	
026	at Kansas	state "		L	12-35	
N2	at TCU *			W	30-27 (0	
N9	TEXAS *			L	40-47 (0	
N16	at Kansas ⁻			L	19-31	30,809
N30	IOWA STAT	TE *		L ·	44-52 (3	OT) 33,735
* - Big 1.	2 Conference	e Game				
# - M&T	Bank Stadiu	m, Balti	more, Md	l.		
			,			
Team S	tatistics			W		OPP
CODI	VG			21	16	400
	Per Game.					33.3
	DOWNS					254
	ng					103
Passin	g				12	136
Penalt	ý			2	7	15
RUSHI	ŃG YARDA	GE		1 <i>.</i> 7	'84	2,300
Yards	gained rush	nina		21	28	2,620
Yardel	lost rushing	1		ر	14	320
Ruchie	ng Attempt	, c	••••••	-ر ۱۲)7	519
						4.4
Averag	ge Per Rush	•••••	••••••		.2	
Averag	ge Per Gam	e	••••••	14	8./	191.7
TDs Ru	ūshing			1	8	23
	IG YARDAG					3,160
Comp	-Att-Int			252-4	65-16	244-401-12
	ge Per Pass.					7.9
Avera	ge Per Catcl	h			2.5	13.0
Avera	ge Per Gam	P		26	23	263.3
	assing					203.5
ΤΟΤΛΙ	OFFENSE.	•••••	••••••	л о	22	5,460
Tatal		• • • • • • • • • • • • •	•••••	·······••,2		
Total P	lays	•••••	•••••		12	920
	ge Per Play					5.9
	ge Per Gam					455.0
KICK R	ETURNS: #	-Yards		53-	984	42-963
PUNT F	RETURNS: #	#-Yards	5	19·	-61	29-147
INT RE	TURNS: #-Y	′ards…		12-	183	16-230
KICK R	ETURN AVI	ERAGE		18	3.6	22.9
PUNT F	RETURN AV	ERAG	E		.2	5.1
	TURN AVE					14.4
	ES-LOST					28-16
	TIES-Yards					86-720
	ge Per Gam	······	•••••			60.0
PUNIS	-Yards	•••••	•••••	/ 3-3	,218	68-2,701
	ge Per Punt					39.7
Net pi	unt average	•••••••		40)./	37.4
KICKOI	FFS-Yards.	•••••	•••••	60-3	,771	78-4,867
Averag	ge Per Kick.			62	2.8	62.4
Net ki	ck average .				9.7	42.4
TIME O	F POSSESS	SION/G	iame		:19	31:41
	OWN Conv					85/199
	own Pct					43%
4TH-D	OWN Conv	arcion	c	ے / ۵	18	6/8
	own Pct					75%
	BY-Yards					28-170
	ARDS					-5
	DOWNS S					48
	GOALS-AT					21-29
ON-SIC	DE KICKS		•••••	1 .	-3	0-0
RED-ZO	ONE SCORE	S		(32-40) 80%	(50-60) 83%
RED-ZO	ONE TOUCH	HDOW	NS	(21-40) 52%	(32-60) 53%
	TEMPTS					(47-47) 100%
	DANCE					255,498
	s/Avg Per G					5/51,100
					טוכו	
neutra	al Site Game	es	••••••	•••••		1/55,677
. .						
Scorin	g By Quart	ers				
		1 st	2 nd	3 rd 4		Total
West Vi	irginia	81	77	44 10		316
Oppon		99	112	65 10	3 21	400
				-		

Rushing	GP	Att.	Net	Avg.	TD	Long
Sims, Charles		208	1,095	5.3	11	76
Smith, Dreamius		103	494	4.8	5	75
Smallwood, Wendell		39	221	5.7	1	38
Alford, Mario Davis, Vernon		5 4	47 35	9.4 8.8	0 0	24 18
Garrison, Dustin		4	19	0.0 4.8	0	14
Thompson, Jordan		1	6	6.0	0	6
Molinari, Mike		1	4	4.0	Õ	4
TEAM		7	-15	-2.1	0	0
Trickett, Clint	8	36	-29	-0.8	1	12
Childress, Ford		6	-41	-6.8	0	3
Millard, Paul		13	-52	-4.0	0	3
Totals		427	1,784		18	76
Opponents	12	519	2,300	4.4	23	80
Passing	CmpAtt	Int.	Pct.	Yards	т) Long
Trickett, Clint			52.8	1,605		
Millard, Paul			55.4	1,122	6	72
Childress, Ford	36-63	-3	57.1	421	3	45
TEAM			0.0	0	0	
Totals Opponents			54.2 60.8	3,148 3160		
opponents	. 244-40	1-12	00.0	5100	2.	+ /3
Total Offense	Plays		n/Pass		tal	Avg.
Trickett, Clint			1,605		576	197.0
Sims, Charles			95/0	, .)95	91.2
Millard, Paul Smith, Dreamius	181		1,122	,)70 24	152.9
Childress, Ford			94/0 /421		94 30	41.2 190.0
Smallwood, Wendell			21/0		21	190.0
Alford, Mario			7/0		.7	3.9
Davis, Vernon			5/0		5	5.8
Garrison, Dustin			9/0		9	6.3
Thompson, Jordan	1	6	5/0	(5	0.6
Molinari, Mike			ŀ/0		4	0.3
TEAM			5/0		15	-1.7
Totals Opponents			k/3,148)/3,160		932 160	411.0 455.0
opponents	920	2,500	,,,,,,,,,,,,,,,,,,,,,,,,,,,,,,,,,,,,,,,	5,-	100	455.0
Receiving	No.	Yare		-		Long
Shorts, Daikiel		49		.0 2		38
Sims, Charles		40		.9 3		38
White, Kevin Alford, Mario		50 55		.5 5		43 76
Thompson, Jordan		17		.7 (-	17
Carswell, Ronald		41				69
McCartney, Ivan		16		.3 1		45
Smallwood, Wendell		13	2 12	.0 0)	30
Myers, KJ		11	1 10).1 ()	22
Clay, Cody		73	8	.1 1		12
Mathis, Devonte		82		.7 (19
Davis, Vernon		33		.6 (11
Smith, Dreamius		11)	9
Totals Opponents		314 24		.5 1 60 13		76 24
Punt Returns	No.		ds	Avg	TD	Long
Thompson, Jordan Carswell, Ronald			8 5	1.8 7.5	0 0	7 22
TEAM				-15.0	0	0
Snow, Jewone			5	15.0	0	0
Alford, Mario			2	-2.0	Ő	0
Totals			1	3.2	Ő	22
Opponents		14	17	5.1	0	36

Field Goals	Att.			40-49	50+	Lg	Blk
Lambert, Josh	17-23	73.9	11-12	5-6	1-5	50	2
	14				0		
FG SEQUENCE	V V	est vi	i rgini a		Oppo	nen	[S
William & Mary		55,(2	22)		(29),42	
Oklahoma				(4	44),(21),(32)),35
Georgia State		(42),53	3,(23)			-	
Maryland					(50),(3	36),(3	0)
Oklahoma State				4)	44	,23	
Baylor					(36),37	
Texas Tech					(21),(3	36),(2	6)
Kansas State		(21),	(50)			-	
TCU	(24),(42	2),(34)		(22),(45),6	2
Texas				(3	7),(25)	,(29),	(24)
Kansas		42	2		(2	25)	
lowa State	(49	9),51,(4	41),(26) 42	,28,(31),(40)),(26)

Numbers in (parentheses) indicate field goal was made.

PUNTING	No.	Yds	Avg	Long	тв	FC	120	Blkd
O'Toole, Nick	73	3,218	44.1	68	5	23	22	0
Totals	73	3218	44.1	68	5	23	22	0
Opponents	68	2701	39.7	64	5	23	22	1

			PAT			
Scoring TD	FG	Kick	Rush	Rec	Pass	Pts
Lambert, Josh 0	17-23	35-36	0-0	0	0-0	86
Sims, Charles14	0-0	0-0	0-0	0	0-0	84
White, Kevin5	0-0	0-0	0-0	0	0-0	30
Smith, Dreamius 5	0-0	0-0	0-0	0	0-0	30
Carswell, Ronald 2	0-0	0-0	0-0	0	0-0	12
Shorts, Daikiel	0-0	0-0	0-0	0	0-0	12
Alford, Mario2	0-0	0-0	0-0	0	0-0	12
Joseph, Karl2	0-0	0-0	0-0	0	0-0	12
Clay, Cody1	0-0	0-0	0-0	0	0-0	6
Smallwood, Wend 1	0-0	0-0	0-0	0	0-0	6
Banks, Ishmael 1	0-0	0-0	0-0	0	0-0	6
Cook, Darwin1	0-0	0-0	0-0	0	0-0	6
McCartney, Ivan 1	0-0	0-0	0-0	0	0-0	6
Trickett, Clint 1	0-0	0-0	0-0	0	0-0	6
TEAM0	0-0	0-0	0-0	0	0-0	2
Millard, Paul 0	0-0	0-0	0-0	0	0-2	0
Totals	17-23	35-36	0-0	0	0-2	316
Opponents48	21-29	47-47	0-0	1	1-1	400
Kick Returns	No.	Yds	Avg	TI	D Lo	ong
Smallwood, Wendell	30	541	18.0	0)]	38
Alford Maria	11	220	20 0	0	۱. I	10

Alford, Mario	11	229	20.8	0	43
Carswell, Ronald	7	131	18.7	0	38
Sims, Charles	4	53	13.2	0	16
Davis, Vernon	1	14	14.0	0	14
Bruce, Isaiah	0	16	0.0	0	16
Totals	53	984	18.6	0	43
Opponents	42	963	22.9	0	52
opponents		203	22.7	Ŭ	52
Fumble Returns	42 No.	Yds	Avg	TD	Long
	No.				
Fumble Returns	No. 1	Yds	Avg	TD	Long
Fumble Returns Bruce, Isaiah	No. 1 1	Yds 0	Avg 0.0	TD 0	Long 0

Interceptions	No.	Yds	A.v.e.	TD	Long
Cook, Darwin		65	Avg 16.2	1	Long 32
Kwiatkoski, Nick		13	4.3	0	8
Banks, Ishmael		58	29.0	1	58
Joseph, Karl		11	11.0	0	11
		-1	-1.0	0	0
Bell, Travis Worley, Daryl		37	37.0	0	37
Totals		183	15.2	2	57 58
Opponents		230	14.4	1	54
opponents		250	1-11-1	•	54
All-Purpose	Rush/Rec	PR/M	(R/IR	Total	Avg.
Sims, Charles	1,095/401	0/5	3/0	1,549	129.1
Smallwood, Wend	l221/132	0/54	41/0	894	74.5
Alford, Mario		-2/2	29/0	826	68.8
Carswell, Ronald	0/413	45/1	31/0	589	73.6
White, Kevin	0/507	0/0	0/0	507	46.1
Smith, Dreamius .		0/0	0/0	505	42.1
Shorts, Daikiel	0/495	0/0	0/0	495	41.2
Thompson, Jorda	n 6/178	18/	0/0	202	20.2
McCartney, Ivan	0/160	0/0	0/0	160	14.5
Myers, KJ	0/111	0/0	0/0	111	9.2
Davis, Vernon		0/1	4/0	82	13.7
Mathis, Devonte	0/82	0/0	0/0	82	10.2
Clay, Cody	0/73	0/0	0/0	73	6.1
Cook, Darwin	0/0	0/0	/65	65	5.9
Banks, Ishmael	0/0	0/0	/58	58	4.8
Worley, Daryl	0/0	0/0	/37	37	3.4
Garrison, Dustin	19/0	0/0	0/0	19	6.3
Bruce, Isaiah		0/1	6/0	16	1.5
Snow, Jewone			0/0	15	1.7
Kwiatkoski, Nick		0/0	/13	13	1.3
Joseph, Karl		0/0	/11	11	0.9
Molinari, Mike		0/0	0/0	4	0.3
Bell, Travis)/-1	-1	-0.1
Trickett, Clint			0/0	-29	-3.6
TEAM			/0/0	-30	-3.3
Childress, Ford			0/0	-41	-20.5
Millard, Paul			0/0	-52	-7.4
Total			4/183	6,160	13.3
Opponents	2,300/3,160	147/9	53/230	6,800	566.7
KICKOFFS	No. Yds Avg	ј ТВ	OB Re	tn Ne	t YdLn

RICKOFFS	110.	ius	Avy	ID	OB	neui	INEL	IULII
Molinari, Mike	54	3,412	63.2	14	1			
O'Toole, Nick	6	359	59.8	3	0			
Totals	60	3,771	62.8	17	1	963	39.7	25
Opponents	78	4,867	62.4	23	2	984	42.4	22
	Molinari, Mike O'Toole, Nick Totals	Molinari, Mike 54 O'Toole, Nick6 Totals60	Molinari, Mike 3,412 O'Toole, Nick 359 Totals 3,771	Molinari, Mike 54 3,412 63.2 O'Toole, Nick 359 59.8 Totals 3,771 62.8	Molinari, Mike 54 3,412 63.2 14 O'Toole, Nick 359 59.8 3 Totals 3,771 62.8 17	Molinari, Mike	Molinari, Mike	

Def	Defense			Тас	kles		Sacks	Pass [Def	Fumbl	es	Blkd.	
		GP	Solo	Ast.		TFL/Yds	No./Yards	Int./Yards	BrUp.	Rcv./Yds.	FF	Kick	Saf
<u>35</u>	Kwiatkoski, Nick	10	54	32	86	6.5/20	2/14	3/13	•	1/0	2		
<u>25</u>	Cook, Darwin	11	55	19	74	4/19	1/7	4/65	3	2/0			
<u>33</u>	Barber, Jared	10	43	28	71	5/14			2	1/0	1		
8	Joseph, Karl	12	56	12	68	3/11	•	1/11	4	4/38	2	•	
93	Rose, Kyle	12	29	20	49	8.5/31	1/7	•	1	1/0	•	•	
<u>98</u>	Clarke, Will	12	36	13	49	17/77	6/44	•	3	1/0	1	•	
<u>90</u>	Rowell, Shaq	12	22	25	47	4/7	•	•	•	•	•	•	
<u>26</u>	Bell, Travis	12	38	7	45	1/3		1/-1	4	•			
7	Worley, Daryl	11	36	9	45	3/6		1/37	5				
<u>31</u>	Bruce, Isaiah	11	26	17	43	5/18				2/0	3		
2	Golson, Brandon	12	31	10	41	7/48	4/38	•	2		5		
<u>47</u>	Rigg, Doug	8	24	15	39	2.5/10	1/7		3		•		
<u>34</u>	Banks, Ishmael	12	28	4	32	0		2/58	1	1/0			
9	Dillon, KJ	9	23	5	28	3/8	•	•	6	1/0		•	
<u>53</u>	Anderson, Tyler	12	9	9	18	0.5/1		•			•	•	
<u>99</u>	Hyman, Dontrill	12	8	10	18	3.5/12			1	1/0			
<u>24</u>	Tyler, Jeremy	8	12	5	17	3/8		•	1	•	1	•	
<u>45</u>	Kinsey, Eric	10	8	7	15	3/7	1/4		1		•		
<u>18</u>	Gross, Marvin	11	9	5	14	1.5/7							
<u>16</u>	Chestnut, Terrell	10	7	3	10	•	•	•	•	•		•	
<u>43</u>	Harper, Jarrod	12	6	4	10	•	•	•	•	•	1	•	
<u>37</u>	Tonkery, Wes	5	6	3	9			•	•	•		•	
<u>2C</u>	Rumph, Ricky	9	3	3	6			•					
<u>49</u>	Howard, Darrien	4	4	2	6			•	•	•	•	•	
<u>27</u>	Marable, W.	9	4	1	5			•	•	•	•	•	
<u>97</u>	Nwachukwu, Noble	9	4		5	1/8	1/8	•	•	•	1	•	
<u>30</u>	Arndt, Justin	9	3	2	5	•	•	•	•	•	•		
<u>56</u>	Snow, Jewone	9	4		4		•	•	•	•	•	1	
<u>92</u>	Demko, Trevor	8	2	2	4	1/1	•	•	•	•			
4	Smallwood, Wendell	12	2	1	3	•	•	•	•	•	•	•	
<u>48</u>	Molinari, Michael	<u>12</u> 7	2	1	3						•		
<u>14</u>	Millard, Paul	,		1	3	•	•	•	•	•	•		
22	Williams, Avery	6	2		3		•	•	•	•	•	1	
3	Sims, Charles Napoleon, Brandon	<u>12</u> 10	3	. 1	3			•	•	. 1/0	•	•	
<u>20</u>		<u>10</u> 4		2	3	•	•	•	•	1/0		•	<u> </u>
<u>95</u>	Brown, Christian Walters, Sean	<u>4</u> 12	3		3	·	•	•	•	•		•	
<u>13</u>	McCartney, Ivan	12	<u> </u>	. 1	2	•	•	•	•	•		•	
<u>85</u> 67	Spain, Ouinton	12	2		2	•	•	•	•	•	•	•	·
	White, Kevin	12	2	•	2	•	•	•	•	•	•	•	·
<u>11</u>	Nash, Carlton	6		•	<u> </u>	•	•	•	•	•	•	•	
<u>32</u>	Kindler, Nick	<u> </u>		. 1	1	•	•	•	•	•		•	<u> </u>
<u>79</u> 9	Trickett, Clint	8			1	·	•	•		•		•	
<u>9</u> 64	Glowinski, Mark	<u> </u>	1		1	•	•	•		•		•	
	Hope, Garrett	12	1		1	•	•	•		•		•	<u> </u>
<u>42</u> 97	DePalma, John	12	I	. 1	1	·	•	•	•	•		•	
<u>87</u>		<u>12</u>	•	1	1	•	•	•	•	•		•	
<u>70</u>	Gayeski, James		•			•	•	•	•	•	•	•	
<u>17</u>	Ezemma, Dozie TEAM	9				·	•	•	•	•		•	<u> </u>
<u>TM</u>	Tetals	<u> </u>	616	284	900		16/111	12/183	. 37	16/38	18	. 2	
	Opponents	12		<u>- 284</u>	- 900	<u>83/316</u> -	28/170	16/230	<u>37</u> 57		18 16/27	<u>2</u> 19	3

2014 Season Review

West Virginia played the toughest schedule in school history during the 2014 season, facing five teams ranked in the Top 12 nationally.

However, facing such a tough schedule still didn't hinder WVU from showing improvement, as it finished with a 7-6 record, had a 5-4 mark in its third year in the Big 12 Conference, its highest conference finish, and made an appearance in the AutoZone Liberty Bowl.

Kevin White and Josh Lambert were finalists for national awards and Clint Trickett was a national semifinalist.

Mario Alford, Dravon Henry, Lambert and White earned numerous All-America accolades, six players were named to the All-Big 12 Conference teams and seven players were named to the Academic All-Big 12 team.

The defense showed marked improvement, especially in the area of opponent third-down efficiency, as the Mountaineers held the opposition to 31 percent for the season, ranking No. 9 nationally, including 29 percent in conference games. They also finished No. 15 nationally in average amount of three-and-out drives each game, registering 4.5 per game and No. 28 in passing efficiency defense.

The defense had season high performances of four sacks against Baylor and three against Texas A&M and had four games with seven or more tackles for loss, including 10 at Maryland and against Kansas State.

Nick Kwiatkoski led the defense with 103 tackles and 11.5 tackles for loss, Karl Joseph finished with 92 tackles, 4.5 tackles for loss and a teamleading three forced fumbles. Shaq Riddick led the team with seven sacks and had 11 tackles for loss, and KJ Dillon and Daryl Worley finished with a team-leading three interceptions.

West Virginia opened its season with a hardfought 33-23 loss to No. 2 Alabama in Atlanta at the Chick-fil-A Kickoff Game. White had his coming out party on the national stage, finishing with 143 yards receiving and a touchdown. Trickett also put up big numbers with 365 yards on 29 completions and a touchdown.

Down by seven points and time running out in the first half, WVU's Alford tied the game with a 100-yard kickoff return, the eighth-such performance in school history. Alabama responded with a field goal to take a three-point lead at the half, then scored first in the second half with a touchdown to run its lead to 10 points. Single field goals by each team in the third and fourth quarters concluded the scoring.

The Mountaineers evened their record with a 54-0 win over Towson, the 2013 FCS national runner-up. Trickett and White again were impressive, finishing with 348 yards on 35 completions





and two touchdowns and having 10 catches for 101 yards, respectively. WVU ran for 251 yards and five touchdowns, giving the home team more than 600 yards of total offense and scoring seven touchdowns. Joseph had a season-high 18 tackles and Worley and Kwiatkoski added 11 tackles each to lead the defense.

The next week, West Virginia won its second straight game with a 40-37 thriller at Maryland, as Lambert hit a 47-yard field goal as time expired, the first of his two game-winning field goals for the season.

The offense flexed its muscles against the Terps, running 108 plays and totaling 694 yards. Trickett earned national player of the week honors, throwing for 511 yards, the second-most in school history and four touchdowns. White and Alford had impressive games, finishing with 216 yards, third-highest total in WVU history on a then career-best 13 catches and having 131 yards on 11 catches and two touchdowns, respectively.

The Mountaineers took a 28-6 lead with 6:09 left in the first half on two passing touchdowns to Alford, one to White and a one-yard run by Rushel Shell, looking like they were going to run away. The Terps roared back with two touchdowns before halftime and a 75-yard touchdown run to open the second half to cut the WVU lead to one.

West Virginia upped its advantage to 10 points to end the third quarter, but Maryland tied the game with 9:43 left. WVU held the ball for the final 2:35, before hitting the game-winning field goal. Kwiatkoski finished with game-high tackle honors with 12, including 10 solo stops and tied for a game-high three tackles for loss.

No. 4 Oklahoma, the Mountaineers' second Top-10 opponent in three games, came to town to open conference play, and behind 242 yards rushing by freshman Samaje Perine, left with a 45-33 win. Tied 24-24 at the half, the Sooners rode a strong running game to victory.

Trickett threw for 376 yards and two touchdowns, White finished with 173 receiving yards on 10 catches and a touchdown and Alford had 101 yards on seven receptions and a touchdown. Joseph led the defense with a game-high 13 tackles and a forced fumble, and Tonkery had eight tackles, including six solo stops and a team-high 1.5 tackles for loss.

West Virginia went 4-0 in October, running its record to 6-2 and 3-1 in the conference standings, earning a No. 20 national ranking, heading into November.

WVU scored a 33-14 Homecoming win over Kansas for its third victory and evened its conference record at 1-1. Lambert hit three field goals, Shell ran for a game-high 113 yards and a touchdown, Trickett completed 20 passes for 302 yards and a touchdown and White collected six receptions for 132 yards and a touchdown.

Lambert hit a 53-yard field goal, the second longest in school history to give WVU a 26-0 halftime lead en route to the 19-point victory. Alford ran 94 yards for his second kickoff return for a touchdown on the season.


The next week at Texas Tech, Lambert nailed his second game-winner as time expired in a 37-34 win. The 55-yarder tied for the longest field goal in school history and was the longest by a Mountaineer on the road.

WVU was down by two touchdowns early in the fourth quarter before mounting its comeback. A 26-yard Trickett pass to White and oneyard Shell run tied the game at 34-34 with just over two minutes remaining. The Mountaineer defense held Texas Tech in six plays, giving the ball back to the offense with :52 seconds left. WVU drove 42 yards to set up the game-winning field goal with three seconds left.

West Virginia set a school record for having two runners and two receivers finish with more than 100 yards each. Wendell Smallwood finished with 123 yards rushing, and Shell had 110 yards and two touchdowns. White finished with 123 receiving yards on 13 catches and a touchdown, and Jordan Thompson hauled in six passes for 109 yards and a touchdown.

Kwiatkoski finished with a team-high 11 tackles, including nine solo tackles and two tackles for loss, and Joseph added seven unassisted tackles.

The Mountaineers came home to face their third Top-five opponent, Baylor, who was undefeated and had the top offense in the nation. Trickett once again had a big performance, finishing with 322 yards passing on 23 completions





and three touchdowns. White had 132 yards on eight catches and scored two touchdowns, and Lambert hit two field goals, including the second longest in school history from 54 yards. With the 54-yard field goal, he tied Paul Woodside for most 50-yard WVU field goals hit in a season.

Riddick had five tackles, including a seasonhigh three sacks and four tackles for loss and Wes Tonkery had a team-high eight tackles. The defense finished with four sacks and had a season-high 10 tackles for loss.

The game was a back-and-forth affair for the first three quarters with each team holding the lead several times. Tied 27-27 heading into the fourth quarter, the Mountaineers scored the final 14 points on Trickett touchdown passes to White and Alford to earn the 41-27 victory. The defense had an outstanding second half, holding the Bears to seven points and 161 total yards.

Fresh off its appearance in the national polls, West Virginia hit the road to Stillwater, Oklahoma. Two second half touchdowns, including Henry's 52-yard fourth quarter interception return for a score, and two Lambert field goals led the Mountaineers from a four-point halftime advantage to the 34-10 win. Wendell Smallwood led the ground game with 132 yards, and Alford was the top receiver with 136 yards on seven catches and a touchdown. Henry finished with two interceptions for the game, and the defense added two sacks and seven tackles for loss.

This game marked the end of two WVU recordsetting streaks, as White's 100-yard receiving yard streak was snapped at seven games, and Trickett's streak of 300-yard passing games was halted at eight.

Attention then turned to No. 10 TCU, as the league-leading Horned Frogs came to Morgantown, along with ESPN College GameDay. It was GameDay's first visit since 2011 and second overall, making the atmosphere even more electric.

Even though the 31-30 outcome disappointed the West Virginia faithful, the game didn't. Three fumbles and two interceptions plagued WVU throughout the game, but when the dust settled, the Mountaineers held the lead through most of the second half only to lose as time expired.

The Mountaineers raced out to a 13-0 first quarter lead on a 23-yard Trickett to Alford pass and two Lambert field goals. TCU then made its run at the end of the second quarter and start to the third, scoring two touchdowns to take a onepoint lead, 14-13.

The Mountaineers answered, scoring two touchdowns to take a 13-point lead with 6:36 left in the third quarter. WVU capped a sevenplay drive with a five-yard run by Dreamius Smith. Then on TCU's first play on its next drive, the Horned Frogs completed a screen pass, before Terrell Chestnut knocked the ball loose, scooped it up and returned it 35 yards for the score.

After WVU held TCU on its following drive, another turnover set up the Horned Frogs on the WVU 28-yard line. Four plays later, a 23-yard scoring run cut the Mountaineer lead to 27-21 with just over two minutes left in the quarter.

On West Virginia's next possession, Trickett hit Alford for a 42-yard pass play, as WVU marched the ball down to the six-yard line, before Lambert hit his third field goal this one from 23 yards out, pushing the lead to nine points.

TCU cut the West Virginia lead to two points on its next possession, this time from six yards out. The Mountaineers were stopped on their next two possessions, giving the Frogs the ball at its 24-yard line with 2:07 left. TCU drove 56 yards on seven plays and won as time expired on a 37-yard field goal.

The emotional loss to TCU had lingering effects, as WVU dropped a 33-16 decision the next week at Texas. The Longhorns held a 24-3 halftime lead behind 266 yards of offense, including 178 on the ground.

WVU started the fourth quarter with a Smith nine-yard run to cut into the Longhorn lead, before a UT safety and a UT rushing touchdown secured the victory. Smith finished with a 100 yards rushing and a touchdown, and White set the school record with 16 receptions and collected 132 yards receiving.

Having dropped two straight, the Mountaineers had a rare home Thursday night contest against Kansas State. WVU was looking to regroup on senior night, playing against its fifth Top 12 team.

The Wildcats compiled a 17-3 halftime lead. However, WVU's first possession of the second half looked promising, as the Mountaineers moved to the K-State 27-yard line, before Trickett was intercepted. The Wildcats knocked Trickett out with a concussion and finished their drive



with a 44-yard field goal.

Skyler Howard took over under center, leading the Mountaineers down the field and hitting White for a seven-yard touchdown to cut the Wildcat lead to 10 points midway through the third quarter.

After a third Kansas State field goal, West Virginia opened the fourth quarter with Howard's second touchdown pass, a 53-yarder to Alford to cut the deficit to six points halfway through the quarter. Both teams traded field goals to end the 26-20 Kansas State victory.

The Mountaineers closed the regular season at lowa State. In his first career start at WVU, Howard threw for 285 yards and three touchdowns. Shell ran for a career-high 146 yards and a touchdown, Alford led WVU with five catches for 86 yards and two touchdowns, and Lambert booted three field goals. With the three field goals, Lambert set the NCAA single-season record for most field goals of 40 yards or more (15).

Shell's 54-yard touchdown run opened the scoring, before Iowa State scored three touchdowns to take a 21-7 lead. Two Howard touchdown passes to Alford and two Lambert field goals propelled the Mountaineers from 14 down to a six-point halftime lead.





WVU's defense stiffened in the second half, holding ISU to a 34-yard field goal. The offense did its part, scoring 10 points to post the 13-point victory. Howard completed his third touchdown pass from 15 yards to Shorts, and Lambert hit a 45-yarder to close the scoring.

Three Mountaineer defenders posted doublefigure tackles, led by Tonkery's 12 stops, including a sack and 1.5 tackles for loss. Kwiatkoski and each finished with 11 tackles.

West Virginia's invite to the 56th AutoZone Liberty Bowl marked its third bowl invite during Holgorsen's tenure and the 12th in the last 13 years. The bowl matched Holgorsen with Texas A&M's Kevin Sumlin, Holgorsen's former boss at Houston.

A&M used a balance attack, running for 235 yards and passing for 294 yards. The Mountaineers collected 472 total yards, including 346 passing yards from Howard. He also threw three touchdowns. White, WVU's offensive MVP, closed his career with 129 yards on seven catches and a touchdown, and Alford closed out career with 57 yards on three catches and a touchdown. Lambert hit three field goals (32, 40, 31) to tie the NCAA record for most multiple field goal games in a season (10). Offensive fireworks started early with both teams combining for 34 first quarter points. After A&M scored on a 44-yard pass, WVU answered with a Lambert 32-yard field goal, a 45-yard pass play from Howard to Alford and a 35-yard interception return by KJ Dillon to take a 10-point lead.

The Aggies cut the WVU lead to three with a 40-yard touchdown pass with 1:28 left in the quarter, before Lambert hit his second field goal from 40-yards out to give the Mountaineers the six-point lead at the end of the first quarter.

The teams exchanged touchdowns at the beginning of the second quarter with the Aggies scoring on an 11-yard touchdown pass, and then White matching it, hauling in a 49-yard pass from Howard. A&M closed out the first half with a 14-yard rushing touchdown, giving the Aggies the one-point lead.

The Aggies scored the first 10 points of the second half to take an 11-point lead midway through the third quarter on a 26-yard field goal and scoring an 18-yard rushing touchdown.

Lambert's third field goal cut the A&M lead to





eight points with 5:10 left in the third quarter, before A&M closed the quarter with a touchdown, hitting on a pass from nine yards away, giving the Aggies a 15-point lead. WVU's Elijah Wellman provided the final outcome with a fouryard touchdown reception with 2:32 left in the game.

Dillon was named WVU's defensive MVP by the Liberty Bowl, finishing with five solo tackles, a pass breakup and the interception returned for a touchdown. Joseph led the defense with 10 tackles and forced a fumble.

The Mountaineers showed marked improvement in 2014, as they finished with seven wins, had their highest conference finish since joining the Big 12 three years ago and earned a trip to postseason play after missing it in 2013.

As a member of one of the best conferences in the nation, West Virginia once again will face another tough schedule in 2015. After taking another step in the building process, the Mountaineers look to continue the upward climb next season.

2014 Statistical Totals

Data	Onnonant	Desult	Conno	ام مر م م م
Date	Opponent	Result	Score	Attend.
^A30	vs. (#2) Alabama	L	23-33	70,502
S6	TOWSON	W	54-0	56,414
S13	at Maryland	Ŵ	40-37	48,154
*S20				
	(#4) OKLAHOMA	L	33-45	61,908
*04	KANSAS	W	33-14	52,164
*011	at Texas Tech	W	37-34	58,502
*018	(#4) BAYLOR	W	41-27	60,758
*025	at Óklahoma State	Ŵ	34-10	59,124
*N1		L		
	(#10) TCU	-	30-31	61,190
*N8	at Texas	L	16-33	95,714
*N20	(#12) KANSAS STATE	L	20-26	47,683
*N29	at Iowa State	W	37-24	50,059
!D29	vs. Texas A&M	L	37-45	51,282
	2 Conference Game	-	57 15	51,202
	fil-A Kickoff Game, Atlanta, G			
! - Autoz	Cone Liberty Bowl, Memphis,	Tenn.		
Team S	tatistics	WV	J	OPP
SCORIN	NG	435		359
	s Per Game)	27.6
	s Off Turnovers			183
FIRST D	DOWNS	337	,	257
Rushi	ng			99
	ng			135
Domal	19			
	ty			23
RUSHI	NG YARDAGE		6	2,186
Yards	gained rushing	2,70	8	2,501
Yards	lost rushing	332)	315
Ruchi	ng Attempts	563		502
			,	
Avera	ige Per Rush		~	4.4
Avera	ige Per Game		8	168.2
TDs R	ushing	18		20
PASSIN	IG YARDAGE		1	3,006
Comr	o-Att-Int	340-53	4-10	241-455-12
Avora	ige Per Pass	77		6.6
				12.5
Avera	ige Per Catch			
	ige Per Game		0	231.2
IDS P	assing		_	18
	OFFENSE			5,192
Total	Plays	1,09	7	957
Avera	ige Per Play	5.9		5.4
	ge Per Game		8	399.4
	ĔTURNS: #-Yards			49-1,094
PUNTE	RETURNS: #-Yards	26-7	8	17-232
	TURNS: #-Yards			10-110
	ETURN AVERAGE		50	22.3
			2	
PUNIF	RETURN AVERAGE			13.6
INT RE	TURN AVERAGE	8.8		11.0
	ES-LOST			13-2
PENAL	TIES-Yards		57	108-1,072
	ige Per Game			82.5
PUNTS	-Yards	57-2,3	83	91-3,818
Avera	ige Per Punt	41 8	3	42.0
	unt average			38.5
	FS-Yards			75-4,588
	ige Per Kick			61.2
Net k	ick average		2	37.2
TIME O	F POSSESSION/Game		3	30:07
3RD-D	OWN Conversions	97/22	29	65/207
3rd-D	own Pct		ó	31%
4TH-DO	OWN Conversions		2	7/23
	own Pct			30%
	BY-Yards			31-228
			+0	
	ARDS			22
	IDOWNS SCORED			42
	GOALS-ATTEMPTS			21-25
ON-SID	E KICKS	1-4		0-1
RED-ZO	ONE SCORES	(40-50)	80%	(35-41) 85%
RED-70	ONE TOUCHDOWNS	(26-50)	52%	(24-41) 59%
ΡΑΤ-ΔΤ	TEMPTS	(47-47)	100% (42-42) 100%
Scoring	g By Quarters			
Scound	1 st 2 nd	3 rd 4 th	Total	1
Most V				I
West Vi		71 117		
Oppon	ents 82 130	91 56	359	

Rushing	GP	Att.	Net	Avg.	TD	Long
Shell, Rushel		176	788	4.5	7	54
Smallwood, Wendell		148	722	4.9	2	35
Smith, Dreamius		80	451	5.6	5	62
Buie, Andrew		55	232	4.2	2	26
Howard Classer	I∠ ⊿					
Howard, Skyler		22	140	6.4	0	24
Garrison, Dustin	12	20	92	4.6	0	28
Thompson, Jordan	13	6	37	6.2	0	29
Crest, William		5	27	5.4	1	13
Alford, Mario	13	2	14	7.0	0	19
Clay, Cody	13	1	4	4.0	0	4
Wellman, Elijah		2	4	2.0	0	2
TEAM		4	-29	-7.2	0	0
Trickett, Clint		42	-106	-2.5	1	14
Totals		563	2,376	4.2	18	62
Opponents		502	2,186	4.4	20	75
opponents	13	502	2,100	4.4	20	/5
Dessing			Det	Va ·····l		N 1 4 11 1
	CmpAt		Pct.	Yards		
Trickett, Clint			67.1	3,285	18	
Howard, Skyler			50.9	829	8	53
Crest, William)	75.0	7	0	9
TEAM	0-1-(C	0.0	0	0	0
Totals	340-534	4-10	63.7	4,121	26	5 79
Opponents	241-45	5-12	53.0	3,006	18	3 77
				-		
Total Offense	Plays	Rusł	n/Pass	То	tal	Avg.
Trickett, Clint			/3,285	3,1		289.0
Howard, Skyler)/829	96		242.2
Shell, Rushel	170		38/0	78		65.7
Smallwood, Wendell			22/0	72		55.5
Smith, Dreamius			51/0	45		34.7
Buie, Andrew			32/0	23	32	19.3
Garrison, Dustin		9	2/0	9	2	7.7
Thompson, Jordan		3	7/0	3	7	2.8
Crest, William	9	2	7/7	3	4	34.0
Alford, Mario		1	4/0	1	4	1.1
Wellman, Elijah		4	1/0	2	1	0.3
Clay, Cody			i/0	2	-	0.3
TEAM			.9/0	-2		-2.2
Totals			5/4,121	6,4		499.8
Opponents			5/3,006	5,1		399.4
opponents		2,100	,,,,,,,,,,,,,,,,,,,,,,,,,,,,,,,,,,,,,,,	5,1	92	399.4
Receiving	No.	Yare	de Av	a. Tl		000
				5		long
White, Kevin		1,44				68
Alford, Mario		94				79
Thompson, Jordan		59				56
Smallwood, Wendell		320				50
Shorts, Daikiel		340	6 14	.4 2	-	29
Shell, Rushel	21	140	06.	70)	19
Smith, Dreamius	11	41	3.	7 0)	13
Buie, Andrew		74	10	.6 0)	42
Clay, Cody		65				21
Gibson, Shelton		60				4
Myers, KJ		15				5
		11				10
Wellman, Elijah						
Davis, Vernon		38				26
Garrison, D.		15				13
Totals		4,12				79
Opponents	241	3,00	06 12	.5 18	8	77

Punt Returns	No.	Yds	Avg	TD	Long
Thompson, Jordan		52	4.3	0	30
Davis, Vernon		18	2.6	0	16
Alford, Mario	2	-11	-5.5	0	0
Myers, Jaylon	2	-1	-0.5	0	0
Shell, Rushel	1	3	3.0	0	3
Worley, Daryl		-1	-1.0	0	0
Harper, Jarrod		18	18.0	0	0
Totals.		78	3.0	0	30
Opponents	17	232	13.6	3	76
Field Goals Lambert, Josh		ct. 1-39 5.9 14-18			Lg Blk 55 2
FG SEQUENCE	Nest Vir	ginia	O	opone	ents
Alabama(2			(47),(41),(2	27),(45)
Towson				-	
Maryland			(46	5),(41)	
Oklahoma				(42)	
Kansas				-	
Texas Tech(4				(21),(2)	
Baylor Oklahoma State	(34),(2 (20) (4	4) 3)		(38),(3)	
TCU				(40),3 (37)	
Texas				46,(39	
Kansas State					9),22,(32)
Iowa State49			(00),04,	(34)	
Texas A&M				(26)	
Numbers in (parenth			eld goal	. ,	
PUNTING No	. Yds		ona TB	FC	I20 Blkd
O'Toole, Nick 57			59 2		24
Totals 57			59 <u>2</u>		24 0
Opponents 91		42.0	71 12	23	29 1
0			PAT		
Scoring T	-	Kick	Rush		Pass Pts
Lambert, Josh) 30-39	45-45	Rush 0-0	0	0-0 135
Lambert, Josh0 Alford, Mario1) 30-39 3 0-0	45-45 0-0	Rush 0-0 0-0	0 0	0-0 135 0-0 78
Lambert, Josh0 Alford, Mario1 White, Kevin1) 30-39 3 0-0 0 0-0	45-45 0-0 0-0	Rush 0-0 0-0 0-0	0 0 0	0-0 135 0-0 78 0-0 60
Lambert, Josh0 Alford, Mario1 White, Kevin1 Shell, Rushel7) 30-39 3 0-0 0 0-0 7 0-0	45-45 0-0 0-0 0-0	Rush 0-0 0-0 0-0 0-0	0 0 0 0	0-0 135 0-0 78 0-0 60 0-0 42
Lambert, Josh0 Alford, Mario1 White, Kevin1 Shell, Rushel7 Smith, Dreamius5) 30-39 3 0-0 0 0-0 7 0-0 5 0-0	45-45 0-0 0-0 0-0 0-0	Rush 0-0 0-0 0-0 0-0 0-0	0 0 0 0	0-0 135 0-0 78 0-0 60 0-0 42 0-0 30
Lambert, Josh0 Alford, Mario1 White, Kevin1 Shell, Rushel7 Smith, Dreamius5 Shorts, Daikiel2) 30-39 3 0-0 0 0-0 7 0-0 5 0-0 2 0-0	45-45 0-0 0-0 0-0 0-0 0-0	Rush 0-0 0-0 0-0 0-0 0-0 0-0	0 0 0 0 0	0-0 135 0-0 78 0-0 60 0-0 42 0-0 30 0-0 12
Lambert, Josh0 Alford, Mario1 White, Kevin1 Shell, Rushel7 Smith, Dreamius5 Shorts, Daikiel2 Buie, Andrew2	30-39 30-0 00-0 00-0 </td <td>45-45 0-0 0-0 0-0 0-0</td> <td>Rush 0-0 0-0 0-0 0-0 0-0</td> <td>0 0 0 0 0 0</td> <td>0-0 135 0-0 78 0-0 60 0-0 42 0-0 30</td>	45-45 0-0 0-0 0-0 0-0	Rush 0-0 0-0 0-0 0-0 0-0	0 0 0 0 0 0	0-0 135 0-0 78 0-0 60 0-0 42 0-0 30
Lambert, Josh0 Alford, Mario1 White, Kevin1 Shell, Rushel7 Smith, Dreamius5 Shorts, Daikiel2 Buie, Andrew2 Smallwood, W2	30-39 3 0-0 0 0-0 7 0-0 5 0-0 2 0-0 2 0-0 2 0-0 2 0-0 2 0-0	45-45 0-0 0-0 0-0 0-0 0-0 0-0	Rush 0-0 0-0 0-0 0-0 0-0 0-0 0-0	0 0 0 0 0 0 0 0	0-0 135 0-0 78 0-0 60 0-0 42 0-0 30 0-0 12 0-0 12
Lambert, Josh0 Alford, Mario1 White, Kevin1 Shell, Rushel7 Smith, Dreamius5 Shorts, Daikiel2 Buie, Andrew2	30-39 30-0 000	45-45 0-0 0-0 0-0 0-0 0-0 0-0 0-0	Rush 0-0 0-0 0-0 0-0 0-0 0-0 0-0 0-0	0 0 0 0 0 0 0 0 0	0-0 135 0-0 78 0-0 60 0-0 42 0-0 30 0-0 12 0-0 12 0-0 12 0-0 12 0-0 12
Lambert, Josh0 Alford, Mario1 White, Kevin1 Shell, Rushel7 Smith, Dreamius5 Shorts, Daikiel2 Buie, Andrew2 Smallwood, W2 Thompson, J2 Crest, William1	30-39 30-0 000	45-45 0-0 0-0 0-0 0-0 0-0 0-0 0-0 0-0	Rush 0-0 0-0 0-0 0-0 0-0 0-0 0-0 0-0 0-0	0 0 0 0 0 0 0 0 0 0	$\begin{array}{cccc} 0.0 & 135 \\ 0.0 & 78 \\ 0.0 & 60 \\ 0.0 & 42 \\ 0.0 & 30 \\ 0.0 & 12 \\ 0.0 & 12 \\ 0.0 & 12 \\ 0.0 & 12 \\ 0.0 & 12 \\ 0.0 & 12 \end{array}$
Lambert, Josh0 Alford, Mario1 White, Kevin1 Shell, Rushel7 Smith, Dreamius5 Shorts, Daikiel2 Buie, Andrew2 Smallwood, W2 Thompson, J2 Crest, William1	30-39 30-0 000	45-45 0-0 0-0 0-0 0-0 0-0 0-0 0-0 0-0 0-0	Rush 0-0 0-0 0-0 0-0 0-0 0-0 0-0 0-0 0-0 0-	0 0 0 0 0 0 0 0 0 0 0 0 0	$\begin{array}{cccc} 0.0 & 135 \\ 0.0 & 78 \\ 0.0 & 60 \\ 0.0 & 42 \\ 0.0 & 30 \\ 0.0 & 12 \\ 0.0 & 12 \\ 0.0 & 12 \\ 0.0 & 12 \\ 0.0 & 12 \\ 0.0 & 6 \\ 0.2 & 6 \\ 0.0 & 6 \end{array}$
Lambert, Josh0 Alford, Mario1 White, Kevin1 Shell, Rushel7 Smith, Dreamius5 Shorts, Daikiel2 Buie, Andrew2 Smallwood, W2 Thompson, J2 Crest, William1 Trickett, Clint1 Wellman, Elijah1	30-39 30-0 000	45-45 0-0 0-0 0-0 0-0 0-0 0-0 0-0 0-0 0-0 0-	Rush 0-0 0-0 0-0 0-0 0-0 0-0 0-0 0-0 0-0 0-	0 0 0 0 0 0 0 0 0 0 0 0 0 0	$\begin{array}{cccc} 0.0 & 135 \\ 0.0 & 78 \\ 0.0 & 60 \\ 0.0 & 42 \\ 0.0 & 30 \\ 0.0 & 12 \\ 0.0 & 12 \\ 0.0 & 12 \\ 0.0 & 12 \\ 0.0 & 12 \\ 0.0 & 6 \\ 0.2 & 6 \\ 0.0 & 6 \\ 0.0 & 6 \end{array}$
Lambert, Josh0 Alford, Mario1 White, Kevin1 Shell, Rushel7 Smith, Dreamius5 Shorts, Daikiel2 Buie, Andrew2 Smallwood, W2 Thompson, J2 Crest, William1 Trickett, Clint1 Wellman, Elijah1 Henry, Dravon1 Dillon, KJ1	30-39 30-0 000	45-45 0-0 0-0 0-0 0-0 0-0 0-0 0-0 0-0 0-0 0-	Rush 0-0 0-0 0-0 0-0 0-0 0-0 0-0 0-	0 0 0 0 0 0 0 0 0 0 0 0 0 0 0	$\begin{array}{cccc} 0.0 & 135 \\ 0.0 & 78 \\ 0.0 & 60 \\ 0.0 & 42 \\ 0.0 & 30 \\ 0.0 & 12 \\ 0.0 & 12 \\ 0.0 & 12 \\ 0.0 & 12 \\ 0.0 & 12 \\ 0.0 & 6 \\ 0.2 & 6 \\ 0.0 & 6 \\ 0.0 & 6 \\ 0.0 & 6 \\ 0.0 & 6 \end{array}$
Lambert, Josh0 Alford, Mario1 White, Kevin1 Shell, Rushel7 Smith, Dreamius5 Shorts, Daikiel2 Buie, Andrew2 Smallwood, W2 Thompson, J2 Crest, William1 Trickett, Clint1 Wellman, Elijah1 Henry, Dravon1 Dillon, KJ1	30-39 30-0 000	45-45 0-0 0-0 0-0 0-0 0-0 0-0 0-0 0-0 0-0 0-	Rush 0-0 0-0 0-0 0-0 0-0 0-0 0-0 0-	0 0 0 0 0 0 0 0 0 0 0 0 0 0 0 0	$\begin{array}{cccc} 0.0 & 135 \\ 0.0 & 78 \\ 0.0 & 60 \\ 0.0 & 42 \\ 0.0 & 30 \\ 0.0 & 12 \\ 0.0 & 12 \\ 0.0 & 12 \\ 0.0 & 12 \\ 0.0 & 12 \\ 0.0 & 6 \\ 0.2 & 6 \\ 0.0 & 6 \\ 0.0 & 6 \\ 0.0 & 6 \\ 0.0 & 6 \\ 0.0 & 6 \\ 0.0 & 6 \end{array}$
Lambert, Josh0 Alford, Mario1 White, Kevin1 Shell, Rushel7 Smith, Dreamius5 Shorts, Daikiel2 Buie, Andrew2 Smallwood, W2 Thompson, J2 Crest, William1 Trickett, Clint1 Wellman, Elijah1 Henry, Dravon1 Dillon, KJ1 Chestnut, Terrell1	30-39 30-0 000	45-45 0-0 0-0 0-0 0-0 0-0 0-0 0-0 0-0 0-0 0-	Rush 0-0 0-0 0-0 0-0 0-0 0-0 0-0 0-	0 0 0 0 0 0 0 0 0 0 0 0 0 0 0 0 0	$\begin{array}{ccccc} 0.0 & 135 \\ 0.0 & 78 \\ 0.0 & 60 \\ 0.0 & 42 \\ 0.0 & 30 \\ 0.0 & 12 \\ 0.0 & 12 \\ 0.0 & 12 \\ 0.0 & 12 \\ 0.0 & 12 \\ 0.0 & 6 \\ 0.2 & 6 \\ 0.0 & 6 \\ 0.0 & 6 \\ 0.0 & 6 \\ 0.0 & 6 \\ 0.0 & 4 \end{array}$
Lambert, Josh0 Alford, Mario1 White, Kevin1 Shell, Rushel7 Smith, Dreamius5 Shorts, Daikiel2 Buie, Andrew2 Smallwood, W2 Crest, William1 Trickett, Clint1 Wellman, Elijah1 Henry, Dravon1 Dillon, KJ1 Chestnut, Terrell1 TEAM0 Molina, Mike0	30-39 30-0 000	45-45 0-0 0-0 0-0 0-0 0-0 0-0 0-0 0-0 0-0 0-	Rush 0-0 0-0 0-0 0-0 0-0 0-0 0-0 0-	0 0 0 0 0 0 0 0 0 0 0 0 0 0 0 0 0 0	$\begin{array}{ccccc} 0.0 & 135 \\ 0.0 & 78 \\ 0.0 & 60 \\ 0.0 & 42 \\ 0.0 & 30 \\ 0.0 & 12 \\ 0.0 & 12 \\ 0.0 & 12 \\ 0.0 & 12 \\ 0.0 & 12 \\ 0.0 & 12 \\ 0.0 & 6 \\ 0.2 & 6 \\ 0.0 & 6 \\ 0.0 & 6 \\ 0.0 & 6 \\ 0.0 & 6 \\ 0.0 & 4 \\ 0.0 & 2 \end{array}$
Lambert, Josh0 Alford, Mario1 White, Kevin1 Shell, Rushel7 Smith, Dreamius5 Shorts, Daikiel2 Buie, Andrew2 Smallwood, W2 Thompson, J2 Crest, William1 Trickett, Clint1 Wellman, Elijah1 Henry, Dravon1 Dillon, KJ1 Chestnut, Terrell1 TEAM0 Molina, Mike0	30-39 30-0 000 <t< td=""><td>45-45 0-0 0-0 0-0 0-0 0-0 0-0 0-0 0-0 0-0 0-</td><td>Rush 0-0 0-0 0-0 0-0 0-0 0-0 0-0 0-</td><td>0 0 0 0 0 0 0 0 0 0 0 0 0 0 0 0 0 0 0</td><td>$\begin{array}{ccccc} 0.0 & 135 \\ 0.0 & 78 \\ 0.0 & 60 \\ 0.0 & 42 \\ 0.0 & 30 \\ 0.0 & 12 \\ 0.0 & 6 \\ 0.0 & 4 \\ 0.0 & 2 \\ 0.2 & 435 \end{array}$</td></t<>	45-45 0-0 0-0 0-0 0-0 0-0 0-0 0-0 0-0 0-0 0-	Rush 0-0 0-0 0-0 0-0 0-0 0-0 0-0 0-	0 0 0 0 0 0 0 0 0 0 0 0 0 0 0 0 0 0 0	$\begin{array}{ccccc} 0.0 & 135 \\ 0.0 & 78 \\ 0.0 & 60 \\ 0.0 & 42 \\ 0.0 & 30 \\ 0.0 & 12 \\ 0.0 & 12 \\ 0.0 & 12 \\ 0.0 & 12 \\ 0.0 & 12 \\ 0.0 & 6 \\ 0.0 & 6 \\ 0.0 & 6 \\ 0.0 & 6 \\ 0.0 & 6 \\ 0.0 & 6 \\ 0.0 & 4 \\ 0.0 & 2 \\ 0.2 & 435 \end{array}$
Lambert, Josh0 Alford, Mario1 White, Kevin1 Shell, Rushel7 Smith, Dreamius5 Shorts, Daikiel2 Buie, Andrew2 Smallwood, W2 Crest, William1 Trickett, Clint1 Wellman, Elijah1 Henry, Dravon1 Dillon, KJ1 Chestnut, Terrell1 TEAM0	30-39 30-0 000 <t< td=""><td>45-45 0-0 0-0 0-0 0-0 0-0 0-0 0-0 0-0 0-0 0-</td><td>Rush 0-0 0-0 0-0 0-0 0-0 0-0 0-0 0-</td><td>0 0 0 0 0 0 0 0 0 0 0 0 0 0 0 0 0 0 0</td><td>$\begin{array}{ccccc} 0.0 & 135 \\ 0.0 & 78 \\ 0.0 & 60 \\ 0.0 & 42 \\ 0.0 & 30 \\ 0.0 & 12 \\ 0.0 & 6 \\ 0.2 & 6 \\ 0.0 & 4 \\ 0.0 & 2 \end{array}$</td></t<>	45-45 0-0 0-0 0-0 0-0 0-0 0-0 0-0 0-0 0-0 0-	Rush 0-0 0-0 0-0 0-0 0-0 0-0 0-0 0-	0 0 0 0 0 0 0 0 0 0 0 0 0 0 0 0 0 0 0	$\begin{array}{ccccc} 0.0 & 135 \\ 0.0 & 78 \\ 0.0 & 60 \\ 0.0 & 42 \\ 0.0 & 30 \\ 0.0 & 12 \\ 0.0 & 12 \\ 0.0 & 12 \\ 0.0 & 12 \\ 0.0 & 12 \\ 0.0 & 12 \\ 0.0 & 6 \\ 0.2 & 6 \\ 0.0 & 6 \\ 0.0 & 6 \\ 0.0 & 6 \\ 0.0 & 6 \\ 0.0 & 4 \\ 0.0 & 2 \end{array}$
Lambert, Josh0 Alford, Mario1 White, Kevin1 Shell, Rushel7 Smith, Dreamius5 Shorts, Daikiel2 Buie, Andrew2 Smallwood, W2 Thompson, J2 Crest, William1 Trickett, Clint1 Wellman, Elijah1 Henry, Dravon1 Dillon, KJ1 Chestnut, Terrell1 TEAM0 Molina, Mike0 Totals4 Opponents4	30-39 30-0 000 <t< td=""><td>45-45 0-0 0-0 0-0 0-0 0-0 0-0 0-0 0-0 0-0 0-</td><td>Rush 0-0 0-0 0-0 0-0 0-0 0-0 0-0 0-0 0-0 0-</td><td>0 0 0 0 0 0 0 0 0 0 0 0 0 0 0 0 0 0 0</td><td>0-0 135 0-0 78 0-0 60 0-0 42 0-0 30 0-0 12 0-0 12 0-0 12 0-0 12 0-0 12 0-0 6 0-0 6 0-0 6 0-0 6 0-0 6 0-0 6 0-0 6 0-0 6 0-0 6 0-0 2 0-0 2 0-0 359</td></t<>	45-45 0-0 0-0 0-0 0-0 0-0 0-0 0-0 0-0 0-0 0-	Rush 0-0 0-0 0-0 0-0 0-0 0-0 0-0 0-0 0-0 0-	0 0 0 0 0 0 0 0 0 0 0 0 0 0 0 0 0 0 0	0-0 135 0-0 78 0-0 60 0-0 42 0-0 30 0-0 12 0-0 12 0-0 12 0-0 12 0-0 12 0-0 6 0-0 6 0-0 6 0-0 6 0-0 6 0-0 6 0-0 6 0-0 6 0-0 6 0-0 2 0-0 2 0-0 359
Lambert, Josh0 Alford, Mario1 White, Kevin1 Shell, Rushel7 Smith, Dreamius5 Shorts, Daikiel2 Buie, Andrew2 Smallwood, W2 Thompson, J2 Crest, William1 Trickett, Clint1 Wellman, Elijah1 Henry, Dravon1 Dillon, KJ1 Chestnut, Terrell1 TEAM0 Molina, Mike0) 30-39 3 0-0 0 0-0 5 0-0 2 0-0 2 0-0 2 0-0 2 0-0 2 0-0 2 0-0 0 -0 0 -0 2 0-0 2 0-0 2 0-0 2 0-0 2 0-0 2 0-0 0 -0 0 -0	45-45 0-0 0-0 0-0 0-0 0-0 0-0 0-0 0-0 0-0 0-	Rush 0-0 0-0 0-0 0-0 0-0 0-0 0-0 0-	0 0 0 0 0 0 0 0 0 0 0 0 0 0 0 0 0 0 0	$\begin{array}{ccccc} 0.0 & 135 \\ 0.0 & 78 \\ 0.0 & 60 \\ 0.0 & 42 \\ 0.0 & 30 \\ 0.0 & 12 \\ 0.0 & 12 \\ 0.0 & 12 \\ 0.0 & 12 \\ 0.0 & 12 \\ 0.0 & 6 \\ 0.0 & 6 \\ 0.0 & 6 \\ 0.0 & 6 \\ 0.0 & 6 \\ 0.0 & 6 \\ 0.0 & 4 \\ 0.0 & 2 \\ 0.2 & 435 \end{array}$
Lambert, JoshO Alford, Mario1 White, Kevin1 Shell, Rushel7 Smith, Dreamius5 Shorts, Daikiel2 Buie, Andrew2 Buie, Andrew2 Smallwood, W2 Thompson, J2 Crest, William1 Trickett, Clint1 Wellman, Elijah1 Henry, Dravon1 Dillon, KJ1 Chestnut, Terrell1 TEAM0 Molina, Mike0 Totals4 Opponents4 Kick Returns Alford, Mario6) 30-39 3 0-0 0 0-0 5 0-0 2 0-0 2 0-0 2 0-0 2 0-0 2 0-0 0 -0 0	45-45 0-0 0-0 0-0 0-0 0-0 0-0 0-0 0-0 0-0 0-	Rush 0-0 0-0 0-0 0-0 0-0 0-0 0-0 0-0 0-0 0-	0 0 0 0 0 0 0 0 0 0 0 0 0 0 0 0 0 0 0	0-0 135 0-0 78 0-0 60 0-0 42 0-0 30 0-0 12 0-0 12 0-0 12 0-0 12 0-0 12 0-0 6 0-0 6 0-0 6 0-0 6 0-0 6 0-0 6 0-0 6 0-0 4 0-0 2 0-2 435 0-0 359 Long
Lambert, JoshO Alford, Mario1 White, Kevin1 Shell, Rushel7 Smith, Dreamius5 Shorts, Daikiel2 Buie, Andrew2 Buie, Andrew2 Smallwood, W2 Thompson, J2 Crest, William1 Trickett, Clint1 Wellman, Elijah1 Henry, Dravon1 Dillon, KJ1 Chestnut, Terrell1 TEAM0 Molina, Mike0 Molina, Mike0 Totals4 Opponents4 Kick Returns Alford, Mario Shell, Rushel) 30-39 3 0-0 0 0-0 5 0-0 2 0-0 2 0-0 2 0-0 2 0-0 2 0-0 0 -0 0	45-45 0-0 0-0 0-0 0-0 0-0 0-0 0-0 0-0 0-0 0-	Rush 0-0 0-0 0-0 0-0 0-0 0-0 0-0 0-0 0-0 0-	0 0 0 0 0 0 0 0 0 0 0 0 0 0 0 0 0 0 0	0-0 135 0-0 78 0-0 60 0-0 42 0-0 30 0-0 12 0-0 12 0-0 12 0-0 12 0-0 12 0-0 6 0-0 6 0-0 6 0-0 6 0-0 6 0-0 6 0-0 4 0-0 2 0-2 435 0-0 359 Long 100 42 29
Lambert, JoshO Alford, Mario1 White, Kevin1 Shell, Rushel7 Smith, Dreamius5 Shorts, Daikiel2 Buie, Andrew2 Buie, Andrew2 Smallwood, W2 Thompson, J2 Crest, William1 Trickett, Clint1 Wellman, Elijah1 Henry, Dravon1 Dillon, KJ1 Chestnut, Terrell1 TEAM0 Molina, Mike0 Molina , Mike0 Totals4 Opponents4 Kick Returns Alford, Mario Shell, Rushel Myers, KJ) 30-39 3 0-0 0 0-0 7 0-0 5 0-0 2 0-0 2 0-0 2 0-0 2 0-0 2 0-0 0 -0 0 -0	45-45 0-0 0-0 0-0 0-0 0-0 0-0 0-0 0-0 0-0 0-	Rush 0-0 0-0 0-0 0-0 0-0 0-0 0-0 0-	0 0 0 0 0 0 0 0 0 0 0 0 0 0 0 0 0 0 0	0-0 135 0-0 78 0-0 60 0-0 42 0-0 30 0-0 12 0-0 12 0-0 12 0-0 12 0-0 12 0-0 6 0-0 6 0-0 6 0-0 6 0-0 6 0-0 6 0-0 4 0-0 2 0-2 435 0-0 359 Long 100 42 29 8
Lambert, Josh0 Alford, Mario1 White, Kevin1 Shell, Rushel7 Smith, Dreamius5 Shorts, Daikiel2 Buie, Andrew2 Buie, Andrew2 Smallwood, W2 Thompson, J2 Crest, William1 Trickett, Clint1 Wellman, Elijah1 Henry, Dravon1 Dillon, KJ1 Chestnut, Terrell1 TEAM0 Molina, Mike0 Molina, Mike0 Totals4 Opponents4 Kick Returns Alford, Mario Shell, Rushel Myers, KJ Thompson, Jordan.) 30-39 3 0-0 0 0-0 5 0-0 2 0-0 2 0-0 2 0-0 2 0-0 2 0-0 2 0-0 0 -0 0 -0	45-45 0-0 0-0 0-0 0-0 0-0 0-0 0-0 0-0 0-0 0-	Rush 0-0 0-0 0-0 0-0 0-0 0-0 0-0 0-	0 0 0 0 0 0 0 0 0 0 0 0 0 0 0 0 0 0 0	0-0 135 0-0 78 0-0 60 0-0 42 0-0 30 0-0 12 0-0 12 0-0 12 0-0 12 0-0 12 0-0 6 0-0 6 0-0 6 0-0 6 0-0 6 0-0 6 0-0 6 0-0 6 0-0 4 0-0 2 0-2 435 0-0 359 Long 100 42 29 8 13
Lambert, Josh0 Alford, Mario1 White, Kevin1 Shell, Rushel7 Smith, Dreamius5 Shorts, Daikiel2 Buie, Andrew2 Buie, Andrew2 Smallwood, W2 Thompson, J2 Crest, William1 Trickett, Clint1 Wellman, Elijah1 Henry, Dravon1 Dillon, KJ1 Chestnut, Terrell1 TEAM0 Molina, Mike0 Molina, Mike0 Totals4 Opponents4 Kick Returns Alford, Mario Shell, Rushel Myers, KJ Thompson, Jordan Smallwood, Wendell) 30-39 3 0-0 0 0-0 7 0-0 5 0-0 2 0-0 2 0-0 2 0-0 2 0-0 0 -0 0 -0 13 13 1 1	45-45 0-0 0-0 0-0 0-0 0-0 0-0 0-0 0-0 0-0 0-	Rush 0-0 0-0 0-0 0-0 0-0 0-0 0-0 0-	0 0 0 0 0 0 0 0 0 0 0 0 0 0 0 0 0 0 0	$\begin{array}{ccccccccc} 0.0 & 135 \\ 0.0 & 78 \\ 0.0 & 78 \\ 0.0 & 60 \\ 0.0 & 42 \\ 0.0 & 30 \\ 0.0 & 12 \\ 0.0 & 12 \\ 0.0 & 12 \\ 0.0 & 12 \\ 0.0 & 12 \\ 0.0 & 12 \\ 0.0 & 12 \\ 0.0 & 12 \\ 0.0 & 6 \\ 0.0 & 0 \\ 0.0 & 0 \\ 0.0 & 0 \\ 0.0 & 0 \\ 0.0 & 0 \\ 0.0 & 0 \\ 0.0 & 0 \\ 0.0 & 0 \\ 0.0 & $
Lambert, JoshO Alford, Mario1 White, Kevin1 Shell, Rushel7 Smith, Dreamius5 Shorts, Daikiel2 Buie, Andrew2 Buie, Andrew2 Smallwood, W2 Thompson, J2 Crest, William1 Trickett, Clint1 Wellman, Elijah1 Henry, Dravon1 Dillon, KJ1 Chestnut, Terrell1 TEAM0 Molina, Mike0 Molina, Mike0 Totals4 Opponents4 Opponents4 Kick Returns Alford, Mario Shell, Rushel Myers, KJ Thompson, Jordan Smallwood, Wendell Buie, Andrew) 30-39 3 0-0 0 0-0 7 0-0 5 0-0 2 0-0 2 0-0 2 0-0 2 0-0 0 -0 0 -0 13 1 1 1 1	45-45 0-0 0-0 0-0 0-0 0-0 0-0 0-0 0-0 0-0 0-	Rush 0-0 0-0 0-0 0-0 0-0 0-0 0-0 0-	0 0 0 0 0 0 0 0 0 0 0 0 0 0 0 0 0 0 0	$\begin{array}{cccccccccccccccccccccccccccccccccccc$
Lambert, JoshO Alford, Mario1 White, Kevin1 Shell, Rushel7 Smith, Dreamius5 Shorts, Daikiel2 Buie, Andrew2 Smallwood, W2 Thompson, J2 Crest, William1 Trickett, Clint1 Wellman, Elijah1 Henry, Dravon1 Dillon, KJ1 Chestnut, Terrell1 TEAM0 Molina, Mike0 Molina, Mike0 Totals4 Opponents4 Opponents4 Kick Returns Alford, Mario Shell, Rushel Myers, KJ Thompson, Jordan Smallwood, Wendell Buie, Andrew Totals) 30-39 3 0-0 0 0-0 7 0-0 5 0-0 2 0-0 2 0-0 2 0-0 2 0-0 0 -0 0 -0 1 -2 1 -2 1 1 1 1 1 1 1 1 1 	45-45 0-0 0-0 0-0 0-0 0-0 0-0 0-0 0-0 0-0 0-	Rush 0-0 0-0 0-0 0-0 0-0 0-0 0-0 0-	0 0 0 0 0 0 0 0 0 0 0 0 0 0 0 0 0 0 0	0-0 135 0-0 78 0-0 78 0-0 42 0-0 30 0-0 12 0-0 12 0-0 12 0-0 12 0-0 12 0-0 6 0-0 6 0-0 6 0-0 6 0-0 6 0-0 6 0-0 6 0-0 6 0-0 4 0-0 2 0-2 435 0-0 359 Long 100 42 29 8 13 9 17 100
Lambert, JoshO Alford, Mario1 White, Kevin1 Shell, Rushel7 Smith, Dreamius5 Shorts, Daikiel2 Buie, Andrew2 Buie, Andrew2 Smallwood, W2 Thompson, J2 Crest, William1 Trickett, Clint1 Wellman, Elijah1 Henry, Dravon1 Dillon, KJ1 Chestnut, Terrell1 TEAM0 Molina, Mike0 Molina, Mike0 Totals4 Opponents4 Opponents4 Kick Returns Alford, Mario Shell, Rushel Myers, KJ Thompson, Jordan Smallwood, Wendell Buie, Andrew) 30-39 3 0-0 0 0-0 7 0-0 5 0-0 2 0-0 2 0-0 2 0-0 2 0-0 0 -0 0 -0 1 -2 1 -2 1 1 1 1 1 1 1 1 1 	45-45 0-0 0-0 0-0 0-0 0-0 0-0 0-0 0-0 0-0 0-	Rush 0-0 0-0 0-0 0-0 0-0 0-0 0-0 0-	0 0 0 0 0 0 0 0 0 0 0 0 0 0 0 0 0 0 0	$\begin{array}{cccccccccccccccccccccccccccccccccccc$

Yds

35

35

13

Yds

35

13

53

5

0

0

0

106

110

No.

No.

Rush/Rec

Fumble Returns

Interceptions

All-Purpose

Chestnut, Terrell1

Totals 1

Opponents.....2

Dillon, KJ3

Worley, Daryl3

Henry, Dravon.....2

Rumph, Ricky1

Tonkery, Wes1

Joseph, Karl.....1

Chestnut, Terrell1

Totals.....12

Opponents.....10

Alford, Mario 14/945

White, Kevin0/1,447

Smallwood, Wendell..722/326

Shell, Rushel788/140

Thompson, Jordan......37/598

Smith, Dreamius 451/41

Shorts, Daikiel0/346

Buie, Andrew 232/74

Gibson, Shelton.....0/60

Howard, Skyler 140/0

Clay, Cody 4/65

Davis, Vernon 0/38

Henry, Dravon.....0/0

Dillon, KJ 0/0

Crest, William 27/0

Myers, KJ.....0/15

Harper, Jarrod.....0/0

Wellman, Elijah...... 4/11

Worley, Daryl0/0

Rumph, Ricky 0/0

Myers, Jaylon0/0

TEAM.....--29/0

Trickett, Clint..... -106/0

Molinari, Mike 84 5,158 61.4 31

Opponents......75 4,588 61.2 28

KICKOFFS

TD

1

1

0

TD

1

0

1

0

0

0

0

2

0

1,057

992

700

492

346

323

310

140

107

69

56

53

35

27

23

18

15

12

5

-1

-29

-106

1,094 39.2 25

0 1,101 37.2 27

Long

35

35

7

Long

35

9

52

5

0

0

0 52

29

81.3

82.7

53.8

37.8

26.6

26.9

25.8

35.0

8.9

0.3

5.6

4.1

2.7

27.0

0.9

1.4

1.2

1.1

0.4

-0.1

-2.2

-9.6

Total Avg.

1,691 130.1

1,447 111.3

Avg

35.0

35.0

6.5

Avg

11.7

4.3

26.5

5.0

0.0

0.0

0.0

8.8

11.0

PR/KR/IR

-11/743/0

0/0/0

0/9/0

3/61/0

52/13/0

0/0/0

0/0/0

0/17/0

0/250/0

0/0/0

0/0/0

0/0/0

18/0/0

0/0/53

0/0/35

0/0/0

0/8/0

18/0/0

0/0/0

-1/0/13

0/0/5

-1/0/0

0/0/0

0/0/0

No. Yds Avg TB OB Retn Net YdLn

2 2

De	fense			Ta	ckles		Sacks	Pass [Def	Fumble	es	Blkc	l.
		GP	Solo	Ast.	Total	TFL/Yds	No./Yards	Int./Yards	BrUp.	Rcv./Yds.	FF	Kick	Saf
35	Kwiatkoski, Nick	13	71	32	103	11.5-24	0.5-3		4				
8	Joseph, Karl	13	62	30	92	4.5-11		1-0	3		3		
37	Tonkery, Wes	12	45	24	69	10.5-44	2.5-28	1-0	4				
9	Dillon, KJ	13	43	19	62	7.5-18	0.5-4	3-35	7				
7	Worley, Daryl	11	44	8	52	4.5-12		3-13	4				
6	Henry, Dravon	13	36	9	45	1.0-3		2-53	2				
36	Petteway, Shaq	13	32	7	39	4.0-10	1.0-4		2				
93	Rose, Kyle	13	19	16	35	1.0-1						1	
16	Chestnut, Terrell	12	25	10	35			1-0	7	1-35	1		
97	Nwachukwu, Noble	13	21	13	34	8.0-30	2.0-16		4				
2	Golson, Brandon	12	23	11	34	6.0-23	3.5-18				1		
20	Muldrow, Edward	13	23	7	30	4.0-10	1.5-6		2				
4	Riddick, Shaq	13	24	3	27	11.0-55	7.0-47						
5	Rumph, Ricky	13	17	5	22			1-5					
95	Brown, Christian	12	13	8	21				1				
34	Banks, Ishmael	8	17	2	19				1				
99	Hyman, Dontrill	11	5	11	16	2.5-9	0.5-5						
31	Bruce, Isaiah	13	11	4	15	3.5-11			1				
22	Harper, Jarrod	13	9	4	13	1.0-9	1.0-9					1	
30	Arndt, Justin	13	9	3	12						1		
24	Tyler, Jeremy	13	7	2	9								
25	Wilson, Dayron	13	7	1	8					1-0			
27	Myers, Jaylon	11	6	1	7								
1	Gibson, Shelton	12	6		6								
17	Benton, Al-Rasheed	13	3	3	6								
3	Christian, Cullen	12	4	1	5								
45	Kinsey, Eric	9	2	3	5	1.0-7	•	•			•		•
26	Bell, Travis	3	2	2	4		•	•	•	·	·	•	•
49	Howard, Darrien	8	2	2	4	0.5-0	•	•	·	·	•	•	•
92	Lewis, Jon	8	2	1	3	0.0 0			•		·	·	•
53	Preston, Xavier	9	1	1	2		•	•	·	·	•	•	•
47	Snow, Jewone	13	1	1	2	•			•		•	·	•
13	Buie, Andrew	12	2	1	2	•			•		•	·	•
10	Thompson, Jordan	13	2	÷	2	•			•		•	·	•
48	Molinari, Michael	13	2		2	•			•		•	•	•
40 11	White, Kevin	13	2	•	2	•	•	•	•		•	•	•
9	Trickett, Clint	11	2	•	2	•	•	•	·	•	•	·	•
				•		•	•	•	·	•	•	·	•
52 91	Grose, Tanner O'Toole, Nick	1 13	1 1	•	1 1						•	·	·
91 4		13	1	•	1	•		•	•	·	•	•	•
	Smallwood, Wendell			•		•		•	•	·	•	•	•
96	Arndt, Darren	1	1	•	1	·	•	·	•	•	·	•	·
13	Walters, Sean	6	1	•	1	•					•	·	·
38	Kyeremeh, Nana	4	1	•	1						•	•	•
87	DePalma, John	13	1		1	1.0-1			•	•	•		•
ТМ	TEAM	13							•		•	•	2
	Totals	13	609	244	853	83-278	20-140	12-106	42	2-35	6	2	2
	Opponents	13	-	-	-	-	31-228	10-110	45	19-13	18	2	1

2015 Season Review

One of the top accomplishments for the Mountaineer senior class in 2015 was to finish with the most wins (8) by a WVU football team since becoming a Big 12 Conference member. The WVU seniors also led the program to a bowl game for the third time during their career and won the Cactus Bowl.

WVU finished with an 8-5 record, tied for fifth in the Big 12 Conference and earned the 15th bowl win in the school's history.

Eight Mountaineers were named to All-Big 12 Conference teams. Nick Kwiatkoski, Tyler Orlosky, Nick O'Toole and Daryl Worley were first-team selections, and KJ Dillon, Noble Nwachukwu, Kyle Rose and Wendell Smallwood were second-team honorees. Kwiatkoski also garnered first-team All-American honors from ProFootballFocus, and Karl Joseph finished with CBS Sports second-team All-American honors.

The offense was led by a strong rushing attack, ranking No. 17 nationally, averaging 228.2 yards per game, and an improved passing game, averaging 251.5 yards per game.

Smallwood led the Mountaineers in rushing with 1,519 yards, fourth-best in school singleseason history, and nine touchdowns. He ranked No. 13 nationally in rushing yards, No. 15 in rushing yards per game and No. 22 in rushing yards per carry. Skyler Howard, ranked No. 9 nationally in passing yards per completion, No. 28 in passing yards and total offense, passed for 3,145 yards and 26 touchdowns, while Shelton Gibson, No. 2 nationally in yards per reception, finished with 37 catches for 887 yards and nine touchdowns.

The opportunistic defense was a strength once again as it gave up 24.6 points and 396.5 total yards per game. WVU was No. 2 nationally in interceptions (23), No. 5 in turnovers gained (31) and No. 15 in turnover margin. It held opponents to 32 percent on its third-down attempts, ranked No. 13 nationally and tied for No. 8 nationally in holding opponents to the highest number of three-and-outs, forcing five per game.

Worley was No. 7 nationally in interceptions and No. 8 in passes defended per game, and Nwachukwu was No. 38 in sacks. Kwiatkoski led West Virginia for the third straight year in tackles with 86 stops.

Several phases of the special teams were outstanding, ranking No. 11 nationally in kickoff returns, No. 22 in net punting and punt return defense. O'Toole was No. 9 nationally in punting yards per game, and Josh Lambert was No. 17 in field goals per game.

West Virginia opened its season with a 3-0 September with wins over Georgia Southern (44-





0), Liberty (41-17) and Maryland (45-6).

In the opener against Georgia Southern, WVU racked up 44 points and 544 total yards, while holding the Eagles to 224 yards in the first season-opening back-to-back home shutouts (Towson, 2014) since 1967 (Villanova) and 1968 (Richmond). GSU didn't complete a pass until late in the third quarter and had just two completions and 29 yards passing, the fifth-best defensive showing in school history.

Howard threw for a then-career high 359 yards on 16-of-25 passing. Gibson finished with 130 yards on three catches and a touchdown, while true freshman Jovon Durante finished with 121 yards on three catches and a touchdown. Gibson and Durante became the first duo to finish with 100 or more yards receiving in their first start.

Joseph earned conference and national player of the week honors for his performance, finishing with eight tackles, including seven solo stops, had a fumble recovery and three thirdquarter interceptions.

The Mountaineers used an efficient offense and solid defensive play to defeat Liberty in week two. The offense put up 172 rushing yards and 313 passing yards. Howard completed 21-of-26 passes for 263 yards and three touchdowns to lead the offense.

West Virginia scored on four of its first five drives and accounted for 601 yards of total

offense to dominate Maryland from the start. Smallwood ran for 147 of WVU's 304 rushing yards, and Howard threw for 294 yards and four touchdowns. Gibson finished with six catches for 118 yards and two touchdowns. The defense held Maryland to 326 yards and finished with five interceptions.

Heading into October, the Mountaineers were back in the national rankings at No. 23 in the Associated Press Poll and No. 21 in the coaches' poll.

October also brought the start of Big 12 Conference action. WVU faced another challenging schedule; especially early on with each of the first four opponents ranked in the Top 25.

The Mountaineers dropped their first game of the season at No. 15 Oklahoma, 44-24, as two fumbles and three interceptions were too much to overcome.

Down 24-7 at halftime, the Mountaineers scored 17 third-quarter points to pull within three, 27-24, with 1:36 remaining in the quarter, before the Sooners erupted for the final 17 points.

WVU ran for 196 yards, led by Smallwood's 111 yards and Rushel Shell's 72. Howard threw for 173 yards and a touchdown and ran for a 50yard score in the third quarter. Kwiatkoski led the defense with 11 tackles, and Joseph came away with an interception, his fifth of the season.



The following week started on a down note with defensive leader, Joseph, sustaining a season-ending knee injury during practice.

West Virginia trailed, 17-2, at halftime against No. 21 Oklahoma State, and was down by 14 points in the third quarter, before erasing the deficit and forcing overtime. Howard's threeyard run late in the fourth quarter provided the tying points.

On its first possession of overtime, the Cowboys rushed in from two yards out on fourth down. The Mountaineers moved the ball down to the three-yard line but couldn't advance any farther, giving OSU the 33-26 victory.

Smallwood ran for a game-high 147 yards, Howard passed for 188 yards and a touchdown and Gibson had five catches for 84 yards. WVU finished with three interceptions and Shaq Petteway had eight tackles.

The Mountaineers saw their record drop to 3-3 after suffering a third straight loss at No. 2 Baylor, 62-38. The game went back and forth in the first half with the Bears holding a 10-point halftime lead. Baylor scored 21 points in the third quarter and 14 more in the fourth to secure the win.

Howard threw for 289 yards and four touchdowns, and Gibson had 92 yards

receiving and returned a kickoff 100 yards for a touchdown. Petteway once again led the WVU defense with eight tackles.

On a nationally televised Thursday night game at No. 5/3 TCU, the Horned Frogs stayed undefeated, winning 40-10. TCU took a 17-0 first quarter lead and 23-10 halftime lead, before adding 17 second-half points to earn the victory.

Smallwood rushed for more than 100 yards for the fourth time, finishing with 113. Dillon, Kwiatkoski and Nwachukwu led the defense with seven tackles each. Dillon and Nwachukwu each had two tackles for loss.

After winning the entire month of September and going through the extremely tough Big 12 schedule winless in October, West Virginia was sitting at 3-4 entering November.

A renewed commitment by the WVU players showed as the Mountaineers went undefeated in November, winning games against Texas Tech (31-26), Texas (38-20), Kansas (49-0) and Iowa State (30-6).

The one-two punch of Smallwood (163) and Shell (111) combined for 274 of West Virginia's 300 rushing yards to lead of the offense against the Red Raiders. Smallwood found the end zone once, and Shell hit paydirt twice. Dillon led the defense with nine tackles, including one for loss. West Virginia held a slim 17-14 halftime advantage and 24-20 edge after three quarters. Howard marched the Mountaineers 59 yards and punched in the final score to give WVU a 31-20 lead with just more than 11 minutes left in the game. Texas Tech added its final score with 6:47 left in the fourth quarter, but never got the ball back.


The Mountaineer defense flexed its muscles against Texas, forcing five turnovers, which led to 24 points.

Smallwood led a very potent rushing game, finishing with a career-high 165 yards and hit the 1,000-yard mark for the season. The rushing attack was so strong that Howard only threw 12 passes in the victory.

Jared Barber started the Mountaineer scoring with a 42-yard fumble recovery scoop and score, giving the defense its first touchdown of the season. Texas took a 10-7 lead in the first quarter, before WVU scored 14 unanswered points in the second quarter for a 21-10 halftime advantage.

Texas came out strong in the third quarter, taking the opening possession for a touchdown





and cutting the WVU lead to four points. However, it was all West Virginia from that point on as the Mountaineers outscored the Longhorns, 17-3, to close out the game.

At Kansas, the Mountaineers scored 28 points in the first quarter and never looked back, putting the game out of reach. With the win, WVU became bowl eligible en route to its 35th bowl invitation in school history, accomplishing one of the team's goals.

Three Mountaineer players topped 100 yards rushing for the first time since 1969, as the ground game amassed an impressive 426 yards. Howard was strong with his legs, leading the team with 129 yards rushing and a 14.3 average per carry. Smallwood recorded his fourth straight 100-yard rushing performance with 115 yards, and Shell added another 106 yards.

The defense recorded its second shutout of the year, first time it had two shutouts in the same season since 1996. WVU held the Jayhawks to 94 yards rushing, and 2-of-15 on third-down attempts, while registering three interceptions. Terrell Chestnut took the first interception 32 yards to the end zone for the Mountaineers second defensive score of the season.

West Virginia celebrated senior day, earning its fourth win in a row and seventh of the season with a 30-6 win over Iowa State. After starting Big 12 play 0-4, the Mountaineers evened their record at 4-4.

WVU fought through a tough first half only holding a 13-6 lead. However, the Mountaineers scored 17 second-half points and kept lowa State off the board to complete the victory.

The Mountaineer defense finished with five sacks, 10 tackles for loss, two interceptions, two forced fumbles and five pass breakups in recording a second straight game of holding an opponent without a touchdown.

Howard finished with 200 yards passing and ran for 73 more yards, scoring on a 32-yard touchdown run and throwing a 60-yard pass to Shelton Gibson for the first score of the game. Lambert added three field goals and Shell finished with 72 yards rushing and scored a nine-yard touchdown.

Petteway led WVU with eight tackles, including 1.5 sacks and 2.5 tackles for loss and Worley and Kwiatkoski each finished with seven tackles. The Mountaineers played their only game in December on the road against a Kansas State team looking to get bowl eligible.

Unfortunately, Kansas State overcame deficits of 10 points in the first half and six points in the fourth quarter to edge WVU, 24-23, and end the four-game winning streak.

The Mountaineers took a 13-3 halftime lead and were holding the Wildcat offense until the first play of the third quarter when quarterback Joe Hubener was injured and left the game. Receiver Kody Cook entered the game and led the Wildcat offense on two straight touchdown drives to take a 17-13 lead with 11:06 left in the quarter.

West Virginia regained the lead with 6:16 left in the third when Smallwood scored on a 14yard run and then a Lambert 28-yard field goal with 13:07 left in the game stretched the lead to 23-17. Kansas State's Morgan Burns, who already returned a kickoff 67 yards earlier in the game returned the ensuing kickoff 97 yards for the game-winning touchdown.

Smallwood was outstanding, running for 141 yards and a touchdown, Howard threw for 281 yards and a touchdown and Jordan Thompson finished with a career-high 127 yards. Worley collected his team-leading sixth interception of the season.



At 7-5, WVU headed to Phoenix to face Arizona State in the Motel 6 Cactus Bowl. In one of the wildest bowl games of the year, West Virginia rallied from a six-point deficit late the fourth quarter to grab the exciting 43-42 victory, earning its eighth win of the season.

Despite outgaining the Sun Devils, 395-256, in total first-half yards, West Virginia only held a four-point advantage. The two teams combined for 28 points in the explosive third quarter, and matched the combined scoring output of the second, marking 56 total points by the two teams in the middle two quarters of play.

Arizona State pulled to within 36-35 at the 14:09 mark of the fourth quarter and regained the lead with just 4:56 left, at 42-36. However, the Mountaineer offense clicked all night, and the game was far from over.

On its next possession, West Virginia got 11 yards on a rush from Howard, a 20-yard completion to Thompson, a 13-yard completion to Daikiel Shorts Jr. and a big 24-yard run from Smallwood on third-and-23 to move to the ASU 15-yard line. Howard then connected with David





Sills for a 15-yard touchdown and a 43-42 WVU lead. The Mountaineer defense went on to hold ASU on six plays to break a two-game bowl losing streak for West Virginia.

Howard was the game's offensive MVP, throwing for a career-best 532 yards and five scores. The Mountaineers had two 100-yard receivers in Gibson with 143 yards and White with 116. The two were followed closely by Shorts Jr. with 97 yards receiving. Petteway earned defensive MVP honors with six tackles, two TFLs and one pass deflection.

Final numbers showed West Virginia with 144 yards rushing and 532 passing to total 676 yards of total -offense. Arizona State netted 102 yards rushing and 418 passing for 520 yards of offense.

For the season, Smallwood was the West Virginia Offensive Most Valuable Player, Kwiatkoski earned the defensive MVP and O'Toole won the Special Teams MVP. Howard, Joseph, Kwiatkoski and Orlosky were selected as the team captains.

2015 Statistical Totals

Data	0			Decult	S ector	Attond
Date	Opponent			Result	Score	
S5	GÉÓRGIA S	OUTHE	KIN	W	44-0	55,182
S12	LIBERTY	-		W	41-17	52,899
S26	MARYLAN			W	45-6	61,174
03	at (15) Okl	ahoma		L	24-44	84,384
010	(21) OKLAI	HOMA S	TATE	L/OT	26-33	60,410
017	at (2) Baylo			L	38-62	45,370
029	at (3) TCU			Ē	10-40	45,947
N7	TEXAS TEC	ц		Ŵ	31-26	54,932
				Ŵ		
N14	TEXAS				38-20	56,736
N21	at Kansas	-		W	49-0	21,415
N28	IOWA STAT			W	30-6	42,446
D5	at Kansas S	state		L	23-24	52,918
J2	vs Arizona	State		W	43-42	39,321
* - Big 1	12 Conferer	ice Gam	e			
^ - 201	6 Motel 6 C	actus Bo	wl Ph	oenix A	riz	
201			,,,,,,,,,,,,,,,,,,,,,,,,,,,,,,,,,,,,,,,	o crinky / t		
Toom S	tatistics			14/1	VU	OPP
	VG			VV A	10	
						320
	s Per Game					24.6
	s Off Turno\					45
	DOWNS					257
Rushi	ing			1	53	99
Passii	ng				39	129
	lty					29
RUSHI	NG YARDA(ΞF			67	2064
Yards	gained rus	hina.		33	08	2372
Vards	lost rushin	n	•••••	رون رو	11	308
Duchi	ing Attempt	9 .c	•••••		11 12	523
Avera	ng Attempt		•••••	02	0	3.9
Avera	age Per Rush	1	•••••	4	.0	
Avera	age Per Gam	ie	•••••		8.2	158.8
IDS R	lushing	<u> </u>			5	9
PASSIN	IG YAŘDAG	Ε	•••••		69	3090
Comp	o-Att-Int			232-4	29-15	230-446-23
Avera	age Per Pass			7	.6	6.9
Avera	age Per Cato	h		14	4.1	13.4
Avera	age Per Gam	ne		25	1.5	237.7
TDs P	assing			2	6	24
TOTAL	OFFENSE				36	5154
	Plays					969
Avora	age Per Play		•••••		0	5.3
Avera	age Per Gam		•••••	J 17	.9	396.5
	ETURNS: N	0Tarus	•••••		02U 122	59-1405
	RETURNS: N					19-89
INI KE	TURNS: No.	-Yards.	•••••	23	-80	15-191
KICK R	ETURN AVE	RAGE	•••••	25	5.6	23.8
PUNT F	RETURN AV	ERAGE.	•••••	5	.5	4.7
INT RE	TURN AVEF	AGE		3	.5	12.7
	.ES-LOST					20-8
PENAL	TIES-Yards.			87-	910	82-796
	age Per Gam					61.2
	-Yards					80-3358
	ge Per Pun					42.0
	unt average					38.1
	FFS-Yards					70-4361
	ge Per Kick					62.3
	ick average F POSSESS)./	38.4
						30:37
	OWN Conv					65/204
3rd-D	own Pct				1%	32%
	OWN Conve					12/28
	own Pct					43%
SACKS	BY-Yards			29-	183	32-209
	ARDS					0
TOUCH	DOWNS SO	ORED.		5	4	36
FIELD O	GOALS-ATT	EMPTS			-28	23-27
	DE KICKS					0-0
RED_7	ONE SCORE	с	•••••	I (ДО_БС	2) 830/	(38-43) 88%
DED 7	ONE SCORE		c	(70-30) 63%) 670/	
DAT AT			J	(33-38	0) 0/ %	(21-43) 49%
	TEMPTS					(33-34) 97%
ALTEN	DANCE		•••••	<u>38</u> 3	//9	250034
	es/Avg Per C					5/50007
Neuti	ral Site Gam	es		•••••		1/39321
_						
Scoring	g By Quart					
	-	1 st	2 nd	3 rd 4	th OT	Total
Wort Vi		105 1	122 1		< 0	4.42
VVESL VI	rginia	105 1	33 1	118 8	6 0	442
	rginia ents				6 0 5 7	442 320
Oppon						

Rushing	GP	Att.	Net	Avg.	TD	Long
Smallwood, Wend	-ll 13	238	1,549	6.4	9	52
Shell, Rushel		161	708	4.4	8	43
Howard, Skyler		157	502	3.2	6	50
Crest, William		20	107	5.3	1	28
Wellman, Elijah	13	14	73	5.2	1	17
Thomas-Williams, D	onte4	14	43	3.1	0	12
Marcellus, Jacky		8	18	2.2	0	8
O'Toole, Nick		1	13	13.0	Ő	13
TEAM		9	-16	-1.8	0	0
Totals		622	2,967	4.8	25	52
Opponents	13	523	2,064	3.9	9	
Passing	CmpAtt.	-Int.	Pct.	Yards	TD	Long
Howard, Skyler			54.8	3,145	26	70
Crest, William			44.0	124	0	45
		1				
TEAM			0.0	0	0	0
Totals			54.1	3,269		70
Opponents	230-446 [.]	-23	51.6	3090	24	77
Total Offense	Plays	Rush	/Pass	То	tal	Avg.
Howard, Skyler			3,145		47	280.5
				- / -		
Smallwood, Wend		'	19/0	,	19	116.8
Shell, Rushel			8/0)8	54.5
Crest, William	45	107	/124	23	31	21.0
Wellman, Elijah	14	73	3/0	7	3	5.6
Thomas-Williams,		43	3/0	4	3	10.8
Marcellus, Jacky			3/0		8	4.5
O'Toole, Nick			3/0 3/0		3	
,						1.0
TEAM			6/0		6	-1.2
Totals	1,051		/3,269		36	479.7
Opponents	969	2,064	/3,090	5,1	54	396.5
Receiving	No	Yard	ls Av	_		
	No.	raru	IS AV	g. T		Long
						Long 29
Shorts, Daikiel		528	3 11	.7 5	,	29
Shorts, Daikiel Gibson, Shelton		528 887	8 11 7 24	.7 5 .0 9)	29 70
Shorts, Daikiel Gibson, Shelton Thompson, Jordar		528 887 509	8 11 7 24 9 15	.7 5 .0 9 .9 0	;))	29 70 51
Shorts, Daikiel Gibson, Shelton Thompson, Jordar Smallwood, Wend		528 887 509 160	8 11 7 24 9 15 9 6.	.7 5 .0 9 .9 0 2 0	;))	29 70 51 15
Shorts, Daikiel Gibson, Shelton Thompson, Jordar		528 887 509	8 11 7 24 9 15 9 6.	.7 5 .0 9 .9 0 2 0	;))	29 70 51
Shorts, Daikiel Gibson, Shelton Thompson, Jordar Smallwood, Wend Durante, Jovon	45 	528 887 509 160	8 11 7 24 9 15 9 6. 8 15	.7 5 .0 9 .9 0 2 0 .8 5	;)) ;	29 70 51 15
Shorts, Daikiel Gibson, Shelton Thompson, Jordar Smallwood, Wend Durante, Jovon Shell, Rushel		528 887 509 160 378 101	3 11 7 24 9 15 9 6. 3 15 6. 6.	.7 5 .0 9 .9 0 2 0 .8 5 3 0)))	29 70 51 15 57 17
Shorts, Daikiel Gibson, Shelton Thompson, Jordar Smallwood, Wende Durante, Jovon Shell, Rushel White, Ka'Raun		528 887 509 160 378 101 275	3 11 7 24 9 15 9 6. 3 15 6. 18	.7 5 .0 9 .9 0 2 0 .8 5 3 0 .3 0))))	29 70 51 15 57 17 53
Shorts, Daikiel Gibson, Shelton Thompson, Jordar Smallwood, Wende Durante, Jovon Shell, Rushel White, Ka'Raun Sills, David		528 887 509 160 378 101 275 131	3 11 7 24 9 15 9 6. 3 15 6. 18 1 18	.7 5 .0 9 .9 0 2 0 .8 5 3 0 .3 0 .7 2		29 70 51 15 57 17 53 35
Shorts, Daikiel Gibson, Shelton Thompson, Jordar Smallwood, Wende Durante, Jovon Shell, Rushel White, Ka'Raun Sills, David Jennings, Gary		528 887 509 160 378 101 275 131 116	3 11 7 24 9 15 9 6. 15 6. 15 18 16 16	.7 5 .0 9 .9 0 2 0 .8 5 3 0 .3 0 .7 2 .6 1		29 70 51 15 57 17 53 35 64
Shorts, Daikiel Gibson, Shelton Thompson, Jordar Smallwood, Wende Durante, Jovon Shell, Rushel White, Ka'Raun Sills, David Jennings, Gary Mathis, Devonte	45 37 22 26 21 24 16 	528 887 509 160 378 101 275 131 116 47	3 11 7 24 9 15 9 6. 3 15 6 18 5 18 5 16 7 7.	.7 5 .0 9 2 0 .8 5 .3 0 .7 2 .6 1 8 0		29 70 51 15 57 17 53 35 64 14
Shorts, Daikiel Gibson, Shelton Thompson, Jordar Smallwood, Wende Durante, Jovon Shell, Rushel White, Ka'Raun Sills, David Jennings, Gary Mathis, Devonte Wellman, Elijah	45 37 22 26 21 26 24 16 15 7 7 7 6 5	528 887 509 160 378 101 275 131 116 47 16	3 11 7 24 9 15 9 6. 15 6. 16 18 16 16 7. 3.	.7 5 .0 9 2 0 .8 5 3 0 .3 0 .7 2 .6 1 8 0 2 2		29 70 51 15 57 17 53 35 64 14 7
Shorts, Daikiel Gibson, Shelton Thompson, Jordar Smallwood, Wende Durante, Jovon Shell, Rushel White, Ka'Raun Sills, David Jennings, Gary Mathis, Devonte	45 37 22 26 21 26 24 16 15 7 7 7 6 5	528 887 509 160 378 101 275 131 116 47	3 11 7 24 9 15 9 6. 15 6. 16 18 5 16 7 3.	.7 5 .0 9 2 0 .8 5 3 0 .3 0 .7 2 .6 1 8 0 2 2		29 70 51 15 57 17 53 35 64 14
Shorts, Daikiel Gibson, Shelton Thompson, Jordar Smallwood, Wende Durante, Jovon Shell, Rushel White, Ka'Raun Sills, David Jennings, Gary Mathis, Devonte Wellman, Elijah Crest, William	45 37 22 26 24 24 16 5 7 7 7 6 5 4	528 887 509 160 378 101 275 131 116 47 16	3 11 7 24 9 15 9 6. 15 6. 16 18 16 16 7. 3.	.7 5 .0 9 .9 0 2 0 .8 5 3 0 .3 0 .7 2 .6 1 8 0 2 2 2 2 2 0		29 70 51 15 57 17 53 35 64 14 7
Shorts, Daikiel Gibson, Shelton Thompson, Jordar Smallwood, Wenda Durante, Jovon Shell, Rushel White, Ka'Raun Sills, David Jennings, Gary Mathis, Devonte Wellman, Elijah Crest, William Rogers, Ricky	45 37 32 ell26 24 16 7 7 7 6 5 4 2	528 887 509 160 378 101 275 131 116 47 16 29 51	3 11 7 24 9 15 9 15 15 6. 15 18 18 18 5 16 7. 3. 7. 25	.7 5 .0 9 .9 0 .2 0 .3 0 .6 1 .8 0 .2 2 .6 1 .2 2 .2 0 .5 0		29 70 51 15 57 17 53 35 64 14 7 9 45
Shorts, Daikiel Gibson, Shelton Thompson, Jordar Smallwood, Wende Durante, Jovon Shell, Rushel White, Ka'Raun Sills, David Jennings, Gary Mathis, Devonte Wellman, Elijah Crest, William Rogers, Ricky Clay, Cody	45 37 22 26 24 24 16 5 7 7 7 6 5 4 2 2 2	528 887 509 160 378 101 275 131 116 47 16 29 51 8	3 11 7 24 9 15 9 15 10 6. 3 15 1 6. 5 18 1 18 5 16 7. 7. 25 25 4. 4.	.7 5 .0 9 .9 0 2 0 .8 5 .3 0 .6 1 .8 0 .2 0 .2 0 .5 0 .5 0 .2 0		29 70 51 15 57 17 53 35 64 14 7 9 45 6
Shorts, Daikiel Gibson, Shelton Thompson, Jordar Smallwood, Wende Durante, Jovon Shell, Rushel White, Ka'Raun Sills, David Jennings, Gary Mathis, Devonte Wellman, Elijah Crest, William Rogers, Ricky Clay, Cody Marcellus, Jacky	45 37 22 26 24 24 16 5 7 7 7 6 5 4 2 2 2 2 1	528 887 509 160 378 101 275 131 116 47 16 29 51 8 23	3 111 7 24 9 15 9 15 10 6. 15 18 16 7. 3. 7. 25 25 4. 23	.7 5 .0 9 .9 0 2 0 .8 5 .3 0 .7 2 .6 1 8 0 2 2 .6 1 .7 2 .6 1 .7 2 .6 1 .7 2 .0 2 .0 0		29 70 51 15 57 17 53 35 64 14 7 9 45 6 23
Shorts, Daikiel Gibson, Shelton Thompson, Jordar Smallwood, Wende Durante, Jovon Shell, Rushel White, Ka'Raun Sills, David Jennings, Gary Mathis, Devonte Wellman, Elijah Crest, William Rogers, Ricky Clay, Cody Marcellus, Jacky Thomas-Williams, J	45 37 22 26 21 26 24 24 16 5 7 7 7 7 6 5 4 2 2 2 2 1 D. 1	528 887 509 160 378 101 275 131 116 47 16 29 51 8 23 7	3 111 7 24 9 15 9 15 15 6. 15 18 16 7. 3. 7. 25 4. 23 7.	.7 5 .0 9 .9 0 2 0 .3 0 .7 2 .6 1 8 0 22 0 .5 0 .5 0 .0 0 0 0		29 70 51 15 57 17 53 35 64 14 7 9 45 6 23 7
Shorts, Daikiel Gibson, Shelton Thompson, Jordan Smallwood, Wendy Durante, Jovon Shell, Rushel White, Ka'Raun Sills, David Jennings, Gary Mathis, Devonte Wellman, Elijah Crest, William Rogers, Ricky Clay, Cody Marcellus, Jacky Thomas-Williams, Myers, KJ	45 37 32 26 24 16 26 24 16 7 7 7 5 7 5 	528 887 509 160 378 101 275 131 116 47 16 29 51 8 23 7 7 7	3 111 7 24 9 15 9 15 15 6. 15 18 16 7. 7. 25 4. 23 7. 7. 7. 7.	.7 5 .0 9 .9 0 2 0 .3 0 .7 2 .6 1 8 0 2 0 .5 0 .5 0 .0 0 0 0 0 0		29 70 51 15 57 17 53 35 64 14 7 9 45 6 23 7 7
Shorts, Daikiel Gibson, Shelton Thompson, Jordan Smallwood, Wendy Durante, Jovon Shell, Rushel White, Ka'Raun Sills, David Sills, David White, Ka'Raun White, Ka'Raun Sills, David White, Ka'Raun Carest, William Crest, William Rogers, Ricky Clay, Cody Marcellus, Jacky Thomas-Williams, Myers, KJ Underwood, Stone	45 37 32 26 24 	528 887 509 160 378 101 275 131 116 47 16 29 51 8 8 23 7 7 7 -4	3 111 7 24 9 15 9 15 15 6. 5 18 6 18 6 16 7. 7. 23 23 7. 7. 7. 7. -4. -4.	.7 5 .0 9 .9 0 2 0 .3 0 .7 2 .6 1 8 0 2 0 .5 0 .5 0 .0 0 0 0 0 0 0 0		29 70 51 15 57 17 53 35 64 14 7 9 45 6 23 7 7 0
Shorts, Daikiel Gibson, Shelton Thompson, Jordan Smallwood, Wendy Durante, Jovon Shell, Rushel White, Ka'Raun Sills, David Jennings, Gary Mathis, Devonte Wellman, Elijah Crest, William Crest, William Crest, William Clay, Cody Marcellus, Jacky Thomas-Williams, Myers, KJ Underwood, Stone Totals	45 37 32 26 24 26 26 24 16 7 7 6 5 6 5 6 5 	528 887 509 160 378 101 275 131 116 47 16 29 51 8 23 7 7 7	3 111 7 24 9 15 9 15 15 6. 5 18 6 18 6 16 7. 7. 23 23 7. 7. 7. 7. -4. -4.	.7 5 .0 9 .9 0 2 0 .3 0 .7 2 .6 1 8 0 2 0 .5 0 .5 0 .0 0 0 0 0 0 0 0		29 70 51 15 57 17 53 35 64 14 7 9 45 6 23 7 7
Shorts, Daikiel Gibson, Shelton Thompson, Jordan Smallwood, Wendy Durante, Jovon Shell, Rushel White, Ka'Raun Sills, David Sills, David White, Ka'Raun White, Ka'Raun Sills, David White, Ka'Raun Carest, William Crest, William Rogers, Ricky Clay, Cody Marcellus, Jacky Thomas-Williams, Myers, KJ Underwood, Stone	45 37 32 26 24 26 26 24 16 7 7 6 5 6 5 6 5 	528 887 509 160 378 101 275 131 116 47 16 29 51 8 8 23 7 7 7 -4	3 111 7 24 9 15 9 15 10 6. 15 18 16 7. 3 16 5 18 18 16 5 16 7. 7. 23 23 7. 7. 9 14	.7 5 .0 9 .9 0 2 0 .3 0 .7 2 .6 1 8 0 2.2 0 .6 1 0 2 0.0 0 0.0 0 0.0 0 0.0 0 0.0 0 0.0 0 0.0 0 0.0 0 0.0 0		29 70 51 15 57 17 53 35 64 14 7 9 45 6 23 7 7 0

Punt Returns	No.	Yds	Avg	TD	Lo	ng	Interceptions	No.	Yds	Avg	TD	Long
Jennings, Gary	13	69	5.3	0	2	21	Worley, Daryl	6	0	0.0	0	0
Dillon, KJ		50	6.2	0		9	Joseph, Karl		7	1.4	0	7
Durante, Jovon		14	4.7	0	1		Chestnut, Terrell		32	10.7	1	32
Totals		133	5.5	Ő		21			0	0.0	0	0
					2		Kwiatkoski, Nick					25
Opponents	19	89	4.7	0	2		Dillon, KJ		25	12.5	0	
							Kyeremeh, Nana		0	0.0	0	0
		ct. 1-39		50+		Blk	Tyler, Jeremy		16	16.0	0	16
Lambert, Josh2	21-28 75	5.0 17-19	9 3-6	1-3	51	2	Askew-Henry, Dravon	1	0	0.0	0	0
							Douglas, Rasul		0	0.0	0	0
FG SEQUENCE	West	t Virginia	a	Oppo	onents	s	Totals	23	80	3.5	1	32
Georgia Southern				•••	-		Opponents		191	12.7	0	38
Liberty				46,52,	31 (49	2)						
Maryland				10,52,	-	- /	All-Purpose	Rush/Rec	PR	/KR/IR	Total	Avg.
Oklahoma				(40),(2	25) (77	1)	Smallwood, Wendell)/0/0	1,679	129.2
Oklahoma State						T)	Gibson, Shelton			361/0	1,248	96.0
),(22)						-	
Baylor			(-),(36)		Shell, Rushel)/0/0	809	62.2
TCU			(2	0),(23)),(57),((43)	Durante, Jovon		14	/316/0	708	59.0
Texas Tech				(34)),(27)		Shorts, Daikiel	0/528	C	0/0/0	528	40.6
Texas		. (19)		(31)),(34)		Thompson, Jordan	0/509	C	0/0/0	509	39.2
Kansas		41			-		Howard, Skyler		C	0/0/0	502	38.6
Iowa State				(33)),(49)		Jennings, Gary			/117/0	302	23.2
Kansas State					40)		White, Ka'Raun	0/275)/0/0	75	30.6
Arizona State),(19),(') (/0)	Crest, William)/0/0	136	12.4
),(40)						
Numbers in (parenthe	ses) India	ate neid	goal wa	s mad	ie.		Sills, David)/0/0	131	16.4
				_	_		Dillon, KJ			/26/25	101	7.8
PUNTING No.	. Yds	Avg L	ong TB	FC	120 E	Blkd	Wellman, Elijah	73/16	C	0/0/0	89	6.8
O'Toole, Nick71	3,223	45.4	65 15	18	25	261	Rogers, Ricky	0/51	C)/0/0	51	51.0
TEAM1	28	28.0	28 0	0	1	00	Thomas-Williams, Dor	nte 43/7	C)/0/0	50	12.5
Totals 72	3.251		65 15	18	26	261	Mathis, Devonte			0/0/0	47	4.7
Opponents 80			62 9	12		140	Marcellus, Jacky)/0/0	41	10.2
opponents 00	3,330	72.0	<u>, 2</u>	12	20	140	Chestnut, Terrell			/0/32	32	2.7
			PAT								16	1.3
Caracia a Tr		17: -I-		D	D	D4-	Tyler, Jeremy			/0/16		
Scoring TL		Kick	Rush		Pass		O'Toole, Nick			0/0/0	13	1.0
Lambert, Josh0		53-54	0-0	0		116	Clay, Cody			0/0/0	8	0.6
Gibson, Shelton10		0-0	0-0	0	0-0	60	Myers, KJ	0/7	C)/0/0	7	0.5
Smallwood, Wendell9	0-0	0-0	0-0	0	0-0	54	Joseph, Karl	0/0	C)/0/7	7	1.8
Shell, Rushel8	0-0	0-0	0-0	0	0-0	48	Underwood, Stone	0/-4	C)/0/0	-4	-0.4
Howard, Skyler6	0-0	0-0	0-0	0	0-0	36	TEAM	16/0	C)/0/0	-16	-1.2
Shorts, Daikiel 5		0-0	0-0	0	0-0	30	Totals			/820/80	7,269	559.2
Durante, Jovon 5		0-0	0-0	Õ	0-0	30	Opponents			,405/191		526.1
Wellman, Elijah		0-0	0-0	0	0-0	18		.2,004/3,090	02/1	,105/171	0,035	520.1
								Vala Assa	TD		ten Nie	• Val
Sills, David 2		0-0	0-0	0	0-0	12		Yds Avg			etn Ne	
Clay, Cody2		0-0	0-0	0	0-0	12	O'Toole, Nick74			3		
Crest, William1	0-0	0-0	0-0	0	0-0	6	Molina, Mike8	510 63.8		0		
Chestnut, Terrell 1	0-0	0-0	0-0	0	0-0	6	Lambert, Josh2	86 43.0		0		
Jennings, Gary1	0-0	0-0	0-0	0	0-0	6	Totals84	5,179 61.7	21	3 1,4	405 38.	7 26
Barber, Jared 1	0-0	0-0	0-0	0	0-0	6	Opponents	4,361 62.3	34	-	20 38.	
Rose, Kyle0		0-0	0-0	0	0-0	*2						
Totals54			0-0	-		442						
Opponents			0-2	-	0-0							
*-Safety	, 23-21	55-54	0-2	0	0-0	520						
,			-									
Kick Returns	No.	Yds	Avg	TD		ng						
Durante, Jovon		316	22.6	0	4	3						
Gibson, Shelton	11	361	32.8	1	10	00						
Jennings, Gary		117	23.4	0	3	5						
Dillon, KJ		26	13.0	0	2							
Totals		820	25.6			00						
Opponents		1405	23.8			7						
Fumble Returns	No.	Yds	Avg	TD		ng						
			-									
Barber, Jared		42	42.0	1		2						
Totals		42	42.0			2						
Opponents	2	49	24.5	2	4	1						

Def	ense			Tao	ckles		Sacks	Pass [Def	Fumble	es	Blkd.	
		GP	Solo	Ast.	Total	TFL/Yds	No./Yards	Int./Yards	BrUp.	Rcv./Yds.	FF	Kick Sa	ı f.
35	Kwiatkoski, Nick	13	63	23	86	10.0-44	3.0-25	3-0	7	1-0	1		
36	Petteway, Shaq	13	50	14	64	11.5-32	3.5-21		3				
42	Barber, Jared	12	47	17	64	11.0-27	2.5-11		1	1-42			
6D	Askew-Henry, Dravon	13	47	12	59	1.0-2		1-0	4				
9	Dillon, KJ	13	45	10	55	7.5-21		2-25	8		1		
7	Worley, Daryl	12	46	3	49	2.0-7		6-0	12	1-0	2		
97	Nwachukwu, Noble	13	37	10	47	13.0-52	8.5-46		1		1		
93	Rose, Kyle	13	39	7	46	5.0-30	4.0-28						1
22	Harper, Jarrod	13	29	7	36	3.0-10			4	1-0			
16	Chestnut, Terrell	12	31	4	35	1.0-2		3-32	11		2		
95	Brown, Christian	13	24	9	33	4.5-20	2.0-15						
20	Muldrow, Edward	12	22	7	29	3.0-15	2.0-12				1		
3	Rumph, Rick	12	19	3	22	1.0-1			3				
17	Benton, Al-Rasheed	13	14	7	21	4.0-8							
24	Tyler, Jeremy	12	19	1	20			1-16	2	1-0	1		
8	Joseph, Karl	4	15	5	20	2.0-9	1.0-8	5-7	1	1-0			
14	Kyeremeh, Nana	13	15	5	20	0.5-1		1-0	1		1		
5	Preston, Xavier	13	10	8	18	3.0-7							
27	Walters, Sean	12	15	3	18	1.0-10	1.0-10						
45	Kinsey, Eric	12	7	11	18	3.0-8	0.5-4		1				
49	Howard, Darrien	13	13	3	16	3.0-12	1.0-3		1				
18	Gross, Marvin	13	10	5	15								
31	Bruce, Isaiah	13	10	2	12	1.0-2							
30	Arndt, Justin	13	5	5	10					1-0			
96	Fields, Jaleel	4	3	5	8								
13	Douglas, Rasul	11	6	2	8			1-0	1		1		
1	Gibson, Shelton	13	5	3	8						1		
10	Shariff, Khairi	13	5	1	6								
92	Lewis, Jon	6	1	4	5								
44	Christian, Hodari	7	3		3						1		
38	Commodore, Shane	6	1	2	3	•	•	•	•		•	•	
91	O'Toole, Nick	13	2		2	•	•	•	•		•	•	
90	Jefferson, Larry	9	1	1	2								
57	Pankey, Adam	12	2		2	•		•	•	•		•	
55	Cajuste, Yodny	7	2		2	•		•	•	•		•	
10	Thompson, Jordan	13	2		2								
41	Brooks, Alex	1	1		1								
88	Clay, Cody	13	1		1								
77	Lazard, Marcell	12	1		1								
3	Howard, Skyler	13		1	1								
48	Molina, Mike	3	1		1								
4	Smallwood, Wendell	13	1		1								
ТМ	TEAM	13								1-0			
	Totals		670	200	870	91-320	29-183	23-80	61	8-42	13	•	1
	Opponents	13	-	-	-	-	32-209	15-191	44	7-49	10	4	



Professional Football 1920-2015

WVU Players In The Draft


Player Rou	und	Team
1936		
Joe Stydahar1	st C	hicago Bears
1937		
Herb Barna71	thPhilad	elphia Eagles
1938		
Kelly Moan5	thNev	w York Giants
1939		
Alex Atty18	othClev	eland Browns
1940		
Harry Clarke11	thC	hicago Bears
Mike Gussie13	stn	Brooklyn
1941 John Shonk17		alabia Fadlaa
1943	un Philad	eipnia ⊏agies
Vic Peelish17	'th	Detroit Lions
Quentin Barnette 19		
1944		DIOORIYII
Eddie Kulakowski 19	th Philad	elphia Fagles
Dick McElwee		
1945		Dottoit Liono
Leo Benjamin27	th Philad	elphia Eagles
1946		
Russ Lopez17	'th Pittsb	urgh Steelers
1948		-
Tom Keene2r	ndLos Angel	es Rams/NFL
Gene Corum91	thChicago C	Cardinals/NFL
Jim Walthall11		
Jim Walthall16		
Gene Corum26	oth Chicago F	Rockets/AAFC
1950		
Pete Zinach91	thSan Fra	abcisco 49ers
Fred Stuvek11		
Jack Morton		
Dave Stephenson15	othLos A	ingeles Rams
1951 Jack Bove		alabia Fadlaa
Frank Kazmierski26		
1952	ou i	Dell'OIL LIONS
Paul Bischoff15	th No	N Vork Giants
1953		
Bob Orders13	th Green	Bay Packers
1954		Buy I donoro
Tommy Allman41	h Green	Bay Packers
Bill Marker81	th Washind	ton Redskins
Ralph Starkey81	thNev	w York Giants
Ben Dunkerly12		
Jerry Cooper21	stLos Ă	ngeles Rams
Bill Jarrett24	thC	hicago Bears
Ed Brookman24	thLos A	ngeles Rams
Jack Stone29	th Philad	elphia Eagles
1955		
Gene Lamone5	hPhilad	elphia Eagles
Bill Hillen11	thNev	w York Giants
Clyde Sweeney18	thLos A	ngeles Rams
Chuck Donaldson 23	ord Washing	ton Redskins
1956		
Joe Marconi1		
Bruce Bosley 2r	naSan Fra	ancisco 49ers

Sam Huff	3rd	New York Giants
Fred Wyant	3rd	Washington Redskins
Bobby Moss	4th	Cleveland Browns
		Cleveland Browns
1957		
Tony Hosek	15th	Chicago Bears
Joe Kopnisky	21st	Chicago Cardinals
Ron Klim	24th	Chicago Cardinals
Bill Trozzo	29th	Cleveland Browns
1958		
Chuck Howley	1st	Chicago Bears
		Pittsburgh Steelers
Joe Nicely	3rd	Baltimore Colts
		Philadelphia Eagles
		Chicago Bears
1959 [´]		5
Dick Guessman	6th	Detroit Lions
		San Francisco 49ers
		Washington Redskins
		Chicago Cardinals
1960		
	14th	Philadelphia Eagles
		Buffalo Bills (AFL)
		Los Angeles Chargers



1962 ...

Bill Winter6thSan Francisco 49ers Bill Winter12th New York Titans (AFL) 1963 ... Tom Woodeshick4thBuffalo Bills (AFL) Gene Heeter8th San Diego Chargers Tom Woodeshick8th Philadelphia Eagles Jim Moss13th New York Giants Jim Moss16thOakland Raiders (AFL) Steve Berzansky.....19th Baltimore Colts Steve Berzansky.....28th San Diego Chargers (AFL) 1964 ... Pete Goimarac......5th . San Diego Chargers (AFL) Pete Goimarac......7th Philadelphia Eagles Glenn Holton......10th Detroit Lions 1965 ... Joe Pabian......15thSan Francisco 49ers 1966 ... Dick Leftridge......1st..... Pittsburgh Steelers Dick Leftridge......4th Miami Dolphins (AFL) Bob Dunlevy6thDallas Cowboys Bill Sullivan15th Detroit Lions 1968 ... Garrett Ford......3rdDenver Broncos John Mallory10th Philadelphia Eagles Ron Williams......14thDallas Cowboys Dan Williamson.....14th Philadelphia Eagles 1970 ... Carl Crennel9thPittsburgh Steelers 1971 Jim Braxton......3rdBuffalo Bills Dale Farley3rd Miami Dolphins Bob Gresham8thNew Orleans Saints 1972 ... Leon Jenkins16th Detroit Lions 1973 Ed Williams......14th Baltimore Colts 1975 ... Danny Buggs......3rd New York Giants John Adams......8th St. Louis Cardinals Charles Miller......8thCleveland Browns Marshall Mills......10thAtlanta Falcons Jeff Merrow......11th.....Atlanta Falcons Kerry Marbury......16th New England Patriots 1976 ... Ron Lee3rd Baltimore Colts Artie Owens4th San Diego Chargers Charles Braswell.....8th Detroit Lions Al Gluchoski......14thNew York Jets Rich Lukowski......17thMinnesota Vikings Scott MacDonald17thNew Orleans Saints 1978 ... Tom Pridemore9thAtlanta Falcons Dave Riley 11th..... New Orleans Saints 1981 ... Delbert Fowler5thHouston Oilers Fulton Walker6th Miami Dolphins Robert Alexander....10thLos Angeles Rams 1982 Oliver Luck...... 2nd Houston Oilers



1983 ...

Darryl Talley	2nd	Buffalo Bills
		Pittsburgh Steelers
1984 [°]		C C
Jeff Hostetler	3rd	New York Giants
Rich Hollins	9th	Detroit Lions
		Indianapolis Colts
1985		-
Ron Wolfley	4th	St. Louis Cardinals
		Houston Oilers
Paul Woodside	12th	Buffalo Bills
1986		
Brian Jozwiak	1st	Kansas City Chiefs
		San Diego Chargers
	12th	Buffalo Bills
1987		
	12th	Cincinnati Bengals
1988		
	4th	Cincinnati Bengals
1989		
		Houston Oilers
		Cincinnati Bengals
		Atlanta Falcons
		Detroit Lions
		New York Jets
		Houston Oilers
		New York Jets
	11th	Houston Oilers
1990		
Renaldo Turnbull	1St	New Orleans Saints
		New York Jets
IVIIKE FOX	∠na	New York Giants

Player	Round	Team
Basil Proctor	7th	New York Jets
look Linn	0th	Detroit Lions
Jack LIIII	9ti1	Now Orleans Sainte
Lonnie Brockman.	9th	New Orleans Saints
	12th	Los Angeles Raiders
1992		
Jim Gray	7th	New England Patriots
Steve Grant	10th	Indianapolis Colts
1993		-
Mike Compton	3rd	Detroit Lions
		New York Jets
1994		
	3rd	Arizona Cardinals
		Green Bay Packers
1995	0011	Dallas Cowboys
	Out of	Obies as Deere
	2na	Chicago Bears
1996	<u> </u>	
Aaron Beasley	3rd	Jacksonville Jaguars
		Kansas City Chiefs
Kantroy Barber	4th	New England Patriots
Lovett Purnell	7th	New England Patriots
1997		
Mike Logan	2nd	Jacksonville Jaguars
Canute Curtis	6th	Cincinnati Bengals
1998		-
Henry Slay	7th	Atlanta Falcons
1999		
Charles Fisher	2nd	Cincinnati Bengals
Solomon Page	2nd	Dallas Cowboys
John Thornton	2nd	Tennessee Titans
Gary Stills	3rd	Kansas City Chiefs
	3rd	Pittsburgh Steelers
Kevin Landolt	۵th	Jacksonville Jaguars
2000		
	1 et	New York Jets
Jerry Porter	2nd	Oakland Raiders
		Detroit Lions
	6th	New Orleans Saints
2003	4.1	T D D
		Tampa Bay Buccaneers
	5th	Detroit Lions
2004		
	7th	Atlanta Falcons
2005		
Adam Jones	1st	Tennessee Titans
Chris Henry	3rd	Cincinnati Bengals
Rasheed Marshall	5th	San Francisco 49ers
2007		
Dee McCann	6th	Detroit Lions
2008		
Steve Slaton	3rd	Houston Texans
Owen Schmitt	5th	Seattle Seahawks
		Pittsburgh Steelers
2009		
	2nd	Miami Dolphins
Filis Lankster	7th	Buffalo Bills
		Indianapolis Colts
2010		
	7th	Washington Redskins
2011		Washington Reuskins
-	5th	Carolina Panthers



		Cincinnati Bengals
J.T. Thomas	6th	Chicago Bears
Chris Neild	7th	Washington Redskins
2012		-
Bruce Irvin	1st	Seattle Seahawks
Najee Goode	5th	Tampa Bay Buccaneers
		Tampa Bay Buccaneers
2013		
Tavon Austin	1st	St. Louis Rams
Geno Smith	2nd	New York Jets
Stedman Bailey	3rd	St. Louis Rams
2014		
Charles Sims	3rd	Tampa Bay Buccaneers
Will Clarke	3rd	Cincinnati Bengals
2015		C C
Kevin White	1st	Chicago Bears
		Seattle Seahawks
Shaq Riddick	5th	Arizona Cardinals
		Cincinnati Bengals


WVU Players In The Pro Ranks

Name (Years Lettered at WVU)

Team/League	Years
Alexander, Robert (77-78-79-80)	
Los Angeles Rams (NFL) Los Angeles Express (USFL)	1981-83
Los Angeles Express (USFL)	1985
Alford, Mario (2013-14)	
Cincinnati Bengals (NFL)	
Anderson William (43)	
Boston Yanks (NFL)	1945
Atty, Alexander (36-37-38)	
New York Giants (NFL)	1948
Austin, Tavon (2009-10-11-12)	
St Louis Rame (NEL)	2013-15
St. Louis Rams (NFL) Bailey, Russell (15-16-17-19)	
Akron Bros (ADEA)	1020 21
Akron Pros (APFA) Bailey, Stedman (2010-11-12)	1920-21
St. Louis Rams (NFL)	2042.45
St. LOUIS RAITIS (INFL)	2013-15
Baisi, Albert (37-38-39)	4040 44 40
Chicago Bears (NFL)	1940-41,46
Philadelphia Eagles (NFL)	1947
Baker, Mike (90-91-93)	
St. Louis Stampede (AFL)	1996
Albany Firebirds (AFL) Grand Rapids Rampage (AFL)	1997
Grand Rapids Rampage (AFL)	1998-2002
Barber, Kantroy (94-95)	
New England Patriots (NFL)	1996
Carolina Panthers (NFL)	1997
Miami Dolphins (NFL)	1998-99
Barclay, Don (2008-09-10-11C)	
Barclay, Don (2008-09-10-11C) Green Bay Packers	2012-15
Barnum, Pete (22-23-25-26)	
Columbus Tigers (NFL)	1926
Barrows, Scott (82-83-84)	
Detroit Lions (NFL)	1986-87
Baumann Charlie (85-86-87-88)	
Baumann, Charlie (85-86-87-88) Orlando Thunder (WLAF)	1001
Miami Dolphins (NFL)	1001
New England Patriots (NFL)	1001 02
Orlando Predators (AFL)	1006 07
Peopley Agrop (02.02.04.05)	1990-97
Beasley, Aaron (92-93-94-95)	1000 0001
Jacksonville Jaguars (NFL)	1996-2001
New York Jets (NFL)	2002-03
Atlanta Falcons (NFL)	2004
Becht, Anthony (96-97-98-99)	0000.04
New York Jets (NFL) Tampa Bay Buccaneers (NFL)	2000-04
Tampa Bay Buccaneers (NFL)	2005-07
St. Louis Rams (NFL)	2008
Arizona Cardinals (NFL)	2009
Kansas City Chiefs (NFL)	2011
Beck, Carl (20)	
Buffalo All-Ámericans (APFA)	1921
Bell, Grantis (85-86-87-88)	
Orlando Thunder (WLAF)	1992
Detroit Drive (AFL)	
Detroit Drive (AFL) Massachusetts Marauders (AFL)	
Tampa Bay Storm (AFL)	1994
Bischoff, Paul (50-51-52)	
Hamilton Tiger-Cats (CFL)	1955
Bosley, Bruce (52-53-54-55)	
San Francisco 49ers (NFL)	1056-69
Atlanta Falcons (NFL)	1060
Audita i alcoris (INFL)	



Name (Years Lettered at WVU)	
Team/League	Years
Bove, John (48-49-50)	
Ottawa Rough Riders (CFL) 195	1-53,55, 58-59
Braham, Rich (90-91-92-93)	, ,
Arizona Cardinals (NFL)	1994
Cincinnati Bengals (NFL)	1994-2006
Braxton, Jim (68-69-70)	
Buffalo Bills (NFL)	1971-78
Miami Dolphins (ŃFL)	1978
Brewster, Walter (27-28)	
Buffalo Bisons (NFL)	1929
Briggs, Tom (91-92)	
Anaheim Piranhas (AFL)	1997
Portland Forest Dragons (AFL)	1997-99
Oklahoma Wranglers (AFL)	
Dallas Desperados (AFL)	
Austin Wranglers (AFL)	2004-06
Tampa Bay Storm (AFL)	2007-08
Brown, Anthony (87-88)	
New York Jets (NFL)	1989-92
Brown, Antonio (98-99-2000-01)	
Buffalo Bills (NFL)	2003
Washington Redskins (NFL)	2004-05
Brown, Tim (92-93)	
Anaheim Piranhas (AFL)	1997
Albany Firebirds (AFL)	
Chicago Rush (AFL)	2001




Years

Browning, John (93-94-95)	
Kansas City Chiefs (NFL)	1996-2005
Bruder, Woodruff (24)	
Buffalo Bisons (NFL)	
Frankford Yellowjackets (NFL)	1925-26
Buggs, Danny (72-73-74)	
New York Giants (NFL)	1975-76
Washington Redskins (NFL)	1976-79
Edmonton Eskimos (CFL)	1980
Tampa Bay Bandits (USFL)	1083
San Antonio Gunslingers (USFL)	108/-85
Bulger, Marc (96-97-98-99)	1304-03
St. Louis Rams (NFL)	2001-00
Baltimore Ravens (NFL)	2001-09
Bumgardner, Rex (46-47)	2010
	1049 40
Buffalo Bills (AAFC) Cleveland Browns (NFL)	1050 52
	1950-52
Burke, Mark (73-74-75) Philadelphia Eagles (NFL)	1076
Comphall Todd (70 90 91 92)	
Campbell, Todd (79-80-81-82) Arizona Wranglers (USFL)	1002
Anzona Wrangiers (USFL)	
Capers, Selvish (2005-06-07-08)	0040
Washington Redskins (NFL)	
New York Giants (NFL)	2011-12
Edmonton Eskimos (CFL)	
Carliss, John (38-39-40)	10.11
Richmond Rebels (DFL)	1941
Clarke, Harry (37-38-39)	
Chicago Bears (NFL)	1940-43
San Diego Bombers (PCFL)	1945
Los Angeles Dons (AAFC)	1946-48
Chicago Rockets (AAFC)	1948

Y	ea	rs
Y	ea	rs

Clarke, Will (2011-12-13C)	
Cincinnati Dangala (NEL)	2014 45
Cincinnati Bengals (NFL)	
Cobourne, Avon (99-2000-01C-02C)	
Detroit Lions (NFL) Cologne Centurions (NFLE)	2003-04
Cologno Conturiono (NELE)	2000 04
Cologne Centurions (INFLE)	2004
Miami Dolphins (NFL)	
Miami Dolphins (NFL) Montreal Alouettes (CFL) Hamilton Tiger-Cats (CFL)	2005-10
Hemilten Tiger Cate (CEL)	2011 12
Hamilion figer-Cais (CFL)	2011-13
Collins. Mike (90-91-92-93C)	
St. Louis Stampede AFL)	1995
Compton, Mike (89-90-91-92)	
Detroit Lions (NFL)	1993-2000
Detroit Lions (NFL) New England Patriots (NFL)	
Jacksonville Jaguars (NFL)	2004
	2004
Crennel, Carl (67-68-69)	
Pittsburgh Steelers (NFL)	
Winning Blue Bombers (CEL)	1071
Winnipeg Blue Bombers (CFL) Montreal Alouettes (CFL)	4070 70
Montreal Alouettes (CFL)	
Edmonton Eskimos (CFL)	
Hamilton Tiger-Cats (CFL)	1980
Cooketebowen Doughridere (CEL)	1000
Saskatchewan Roughriders (CFL)	
Curtis, Canute (93-94-95-96)	
Cincinnati Bengals (NFL)	1997-2002
Curtic Trovic (02.04.05.00)	
Curtis, Travis (83-84-85-86) St. Louis Cardinals (NFL)	
St. Louis Cardinals (NFL)	
Phoenix Cardinals (NFL)	1988
Minnesota Vikings (NFL)	1000
New York Jets (NFL)	1990
Barcelona Dragons (WLAF)	
Newark Bears (AFL)	1000
Newark Bears (AFL)	
Frankford Yellowjackets (NFL)	
Davis James (99-2000-01-02C)	
Davis, James (99-2000-01-02C)	2002.05
Davis, James (99-2000-01-02C) Detroit Lions (NFL)	2003-05
Detroit Lions (NFL) Davis Jason (1999-2000-01-02)	2003-05
Detroit Lions (NFL) Davis Jason (1999-2000-01-02)	
Detroit Lions (NFL) Davis, Jason (1999-2000-01-02) Berlin Thunder (NFLE)	2003-05 2006
Detroit Lions (NFL) Davis, Jason (1999-2000-01-02) Berlin Thunder (NFLE) De Groh. Eric (95-96-97-98)	
Detroit Lions (NFL) Davis, Jason (1999-2000-01-02) Berlin Thunder (NFLE) De Groh, Eric (95-96-97-98) Tampa Bay Buccaneers (NFL)	
Detroit Lions (NFL) Davis, Jason (1999-2000-01-02) Berlin Thunder (NFLE) De Groh, Eric (95-96-97-98) Tampa Bay Buccaneers (NFL)	
Detroit Lions (NFL) Davis, Jason (1999-2000-01-02) Berlin Thunder (NFLE) De Groh, Eric (95-96-97-98) Tampa Bay Buccaneers (NFL) Devine, Noel (2007-08-09-10C)	
Detroit Lions (NFL) Davis, Jason (1999-2000-01-02) Berlin Thunder (NFLE) De Groh, Eric (95-96-97-98) Tampa Bay Buccaneers (NFL) Devine, Noel (2007-08-09-10C) Edmonton Eskimos (NFL)	
Detroit Lions (NFL) Davis, Jason (1999-2000-01-02) Berlin Thunder (NFLE) De Groh, Eric (95-96-97-98) Tampa Bay Buccaneers (NFL) Devine, Noel (2007-08-09-10C) Edmonton Eskimos (NFL)	
Detroit Lions (NFL) Davis, Jason (1999-2000-01-02) Berlin Thunder (NFLE) De Groh, Eric (95-96-97-98) Tampa Bay Buccaneers (NFL) Devine, Noel (2007-08-09-10C) Edmonton Eskimos (NFL)	
Detroit Lions (NFL) Davis, Jason (1999-2000-01-02) Berlin Thunder (NFLE) De Groh, Eric (95-96-97-98) Tampa Bay Buccaneers (NFL) Devine, Noel (2007-08-09-10C) Edmonton Eskimos (NFL) Montreal Alouettes (CFL) Omaha Nighthawks (UFL)	
Detroit Lions (NFL) Davis, Jason (1999-2000-01-02) Berlin Thunder (NFLE) De Groh, Eric (95-96-97-98) Tampa Bay Buccaneers (NFL) Devine, Noel (2007-08-09-10C) Edmonton Eskimos (NFL) Montreal Alouettes (CFL) Omaha Nighthawks (UFL) Doggette, Cecil (90-91)	
Detroit Lions (NFL) Davis, Jason (1999-2000-01-02) Berlin Thunder (NFLE) De Groh, Eric (95-96-97-98) Tampa Bay Buccaneers (NFL) Devine, Noel (2007-08-09-10C) Edmonton Eskimos (NFL) Montreal Alouettes (CFL) Omaha Nighthawks (UFL) Doggette, Cecil (90-91) Detroit Drive (AFL)	
Detroit Lions (NFL) Davis, Jason (1999-2000-01-02) Berlin Thunder (NFLE) De Groh, Eric (95-96-97-98) Tampa Bay Buccaneers (NFL) Devine, Noel (2007-08-09-10C) Edmonton Eskimos (NFL) Montreal Alouettes (CFL) Omaha Nighthawks (UFL) Doggette, Cecil (90-91) Detroit Drive (AFL) Arizona Rattlers (AFL)	
Detroit Lions (NFL) Davis, Jason (1999-2000-01-02) Berlin Thunder (NFLE) De Groh, Eric (95-96-97-98) Tampa Bay Buccaneers (NFL) Devine, Noel (2007-08-09-10C) Edmonton Eskimos (NFL) Montreal Alouettes (CFL) Omaha Nighthawks (UFL) Doggette, Cecil (90-91) Detroit Drive (AFL) Arizona Rattlers (AFL)	
Detroit Lions (NFL) Davis, Jason (1999-2000-01-02) Berlin Thunder (NFLE) De Groh, Eric (95-96-97-98) Tampa Bay Buccaneers (NFL) Devine, Noel (2007-08-09-10C) Edmonton Eskimos (NFL) Montreal Alouettes (CFL) Omaha Nighthawks (UFL) Doggette, Cecil (90-91) Detroit Drive (AFL) Arizona Rattlers (AFL) Grand Rapids Rampage (AFL)	
Detroit Lions (NFL) Davis, Jason (1999-2000-01-02) Berlin Thunder (NFLE) De Groh, Eric (95-96-97-98) Tampa Bay Buccaneers (NFL) Devine, Noel (2007-08-09-10C) Edmonton Eskimos (NFL) Montreal Alouettes (CFL) Omaha Nighthawks (UFL) Doggette, Cecil (90-91) Detroit Drive (AFL) Arizona Rattlers (AFL) Grand Rapids Rampage (AFL)	
Detroit Lions (NFL) Davis, Jason (1999-2000-01-02) Berlin Thunder (NFLE) De Groh, Eric (95-96-97-98) Tampa Bay Buccaneers (NFL) Devine, Noel (2007-08-09-10C) Edmonton Eskimos (NFL) Montreal Alouettes (CFL) Omaha Nighthawks (UFL) Doggette, Cecil (90-91) Detroit Drive (AFL) Arizona Rattlers (AFL) Grand Rapids Rampage (AFL) Columbus Destroyers (AFL) Dolly, Richard (37-38-39)	
Detroit Lions (NFL) Davis, Jason (1999-2000-01-02) Berlin Thunder (NFLE) De Groh, Eric (95-96-97-98) Tampa Bay Buccaneers (NFL) Devine, Noel (2007-08-09-10C) Edmonton Eskimos (NFL) Montreal Alouettes (CFL) Omaha Nighthawks (UFL) Doggette, Cecil (90-91) Detroit Drive (AFL) Arizona Rattlers (AFL) Grand Rapids Rampage (AFL) Columbus Destroyers (AFL) Dolly, Richard (37-38-39)	
Detroit Lions (NFL) Davis, Jason (1999-2000-01-02) Berlin Thunder (NFLE) De Groh, Eric (95-96-97-98) Tampa Bay Buccaneers (NFL) Devine, Noel (2007-08-09-10C) Edmonton Eskimos (NFL) Montreal Alouettes (CFL) Omaha Nighthawks (UFL) Doggette, Cecil (90-91) Detroit Drive (AFL) Arizona Rattlers (AFL) Grand Rapids Rampage (AFL) Columbus Destroyers (AFL) Dolly, Richard (37-38-39) Pittsburgh Steelers (NFL)	
Detroit Lions (NFL) Davis, Jason (1999-2000-01-02) Berlin Thunder (NFLE) De Groh, Eric (95-96-97-98) Tampa Bay Buccaneers (NFL) Devine, Noel (2007-08-09-10C) Edmonton Eskimos (NFL) Montreal Alouettes (CFL) Omaha Nighthawks (UFL) Omaha Nighthawks (UFL) Doggette, Cecil (90-91) Detroit Drive (AFL) Grand Rapids Rampage (AFL) Columbus Destroyers (AFL) Dolly, Richard (37-38-39) Pittsburgh Steelers (NFL) Drewrey, Willie (81-82-83-84)	
Detroit Lions (NFL) Davis, Jason (1999-2000-01-02) Berlin Thunder (NFLE) De Groh, Eric (95-96-97-98) Tampa Bay Buccaneers (NFL) Devine, Noel (2007-08-09-10C) Edmonton Eskimos (NFL) Montreal Alouettes (CFL) Omaha Nighthawks (UFL) Omaha Nighthawks (UFL) Doggette, Cecil (90-91) Detroit Drive (AFL) Grand Rapids Rampage (AFL) Grand Rapids Rampage (AFL) Columbus Destroyers (AFL) Dolly, Richard (37-38-39) Pittsburgh Steelers (NFL) Drewrey, Willie (81-82-83-84) Houston Oilers (NFL)	
Detroit Lions (NFL) Davis, Jason (1999-2000-01-02) Berlin Thunder (NFLE) De Groh, Eric (95-96-97-98) Tampa Bay Buccaneers (NFL) Devine, Noel (2007-08-09-10C) Edmonton Eskimos (NFL) Montreal Alouettes (CFL) Omaha Nighthawks (UFL) Omaha Nighthawks (UFL) Doggette, Cecil (90-91) Detroit Drive (AFL) Grand Rapids Rampage (AFL) Grand Rapids Rampage (AFL) Columbus Destroyers (AFL) Dolly, Richard (37-38-39) Pittsburgh Steelers (NFL) Drewrey, Willie (81-82-83-84) Houston Oilers (NFL)	
Detroit Lions (NFL) Davis, Jason (1999-2000-01-02) Berlin Thunder (NFLE) De Groh, Eric (95-96-97-98) Tampa Bay Buccaneers (NFL) Devine, Noel (2007-08-09-10C) Edmonton Eskimos (NFL) Montreal Alouettes (CFL) Omaha Nighthawks (UFL) Omaha Nighthawks (UFL) Doggette, Cecil (90-91) Detroit Drive (AFL) Grand Rapids Rampage (AFL) Grand Rapids Rampage (AFL) Columbus Destroyers (AFL) Dolly, Richard (37-38-39) Pittsburgh Steelers (NFL) Drewrey, Willie (81-82-83-84) Houston Oilers (NFL) Tampa Bay Buccaneers (NFL)	
Detroit Lions (NFL) Davis, Jason (1999-2000-01-02) Berlin Thunder (NFLE) De Groh, Eric (95-96-97-98) Tampa Bay Buccaneers (NFL) Devine, Noel (2007-08-09-10C) Edmonton Eskimos (NFL) Montreal Alouettes (CFL) Omaha Nighthawks (UFL) Doggette, Cecil (90-91) Detroit Drive (AFL) Grand Rapids Rampage (AFL) Grand Rapids Rampage (AFL) Columbus Destroyers (AFL) Dolly, Richard (37-38-39) Pittsburgh Steelers (NFL) Drewrey, Willie (81-82-83-84) Houston Oilers (NFL) Tampa Bay Buccaneers (NFL)	
Detroit Lions (NFL) Davis, Jason (1999-2000-01-02) Berlin Thunder (NFLE) De Groh, Eric (95-96-97-98) Tampa Bay Buccaneers (NFL) Devine, Noel (2007-08-09-10C) Edmonton Eskimos (NFL) Montreal Alouettes (CFL) Omaha Nighthawks (UFL) Omaha Nighthawks (UFL) Doggette, Cecil (90-91) Detroit Drive (AFL) Grand Rapids Rampage (AFL) Columbus Destroyers (AFL) Dolly, Richard (37-38-39) Pittsburgh Steelers (NFL) Drewrey, Willie (81-82-83-84) Houston Oilers (NFL) Tampa Bay Buccaneers (NFL) Houston Oilers (NFL)	
Detroit Lions (NFL) Davis, Jason (1999-2000-01-02) Berlin Thunder (NFLE) De Groh, Eric (95-96-97-98) Tampa Bay Buccaneers (NFL) Devine, Noel (2007-08-09-10C) Edmonton Eskimos (NFL) Montreal Alouettes (CFL) Omaha Nighthawks (UFL) Omaha Nighthawks (UFL) Doggette, Cecil (90-91) Detroit Drive (AFL) Grand Rapids Rampage (AFL) Grand Rapids Rampage (AFL) Columbus Destroyers (AFL) Dolly, Richard (37-38-39) Pittsburgh Steelers (NFL) Drewrey, Willie (81-82-83-84) Houston Oilers (NFL) Tampa Bay Buccaneers (NFL) Durrette, Mike (80-81) Los Angeles Express (USFL)	
Detroit Lions (NFL) Davis, Jason (1999-2000-01-02) Berlin Thunder (NFLE) De Groh, Eric (95-96-97-98) Tampa Bay Buccaneers (NFL) Devine, Noel (2007-08-09-10C) Edmonton Eskimos (NFL) Montreal Alouettes (CFL) Omaha Nighthawks (UFL) Omaha Nighthawks (UFL) Doggette, Cecil (90-91) Detroit Drive (AFL) Grand Rapids Rampage (AFL) Grand Rapids Rampage (AFL) Columbus Destroyers (AFL) Dolly, Richard (37-38-39) Pittsburgh Steelers (NFL) Drewrey, Willie (81-82-83-84) Houston Oilers (NFL) Tampa Bay Buccaneers (NFL) Durrette, Mike (80-81) Los Angeles Express (USFL)	
Detroit Lions (NFL) Davis, Jason (1999-2000-01-02) Berlin Thunder (NFLE) De Groh, Eric (95-96-97-98) Tampa Bay Buccaneers (NFL) Devine, Noel (2007-08-09-10C) Edmonton Eskimos (NFL) Montreal Alouettes (CFL) Omaha Nighthawks (UFL) Doggette, Cecil (90-91) Detroit Drive (AFL) Grand Rapids Rampage (AFL) Grand Rapids Rampage (AFL) Columbus Destroyers (AFL) Dolly, Richard (37-38-39) Pittsburgh Steelers (NFL) Drewrey, Willie (81-82-83-84) Houston Oilers (NFL) Tampa Bay Buccaneers (NFL) Durrette, Mike (80-81) Los Angeles Express (USFL) San Francisco 49ers (NFL)	
Detroit Lions (NFL) Davis, Jason (1999-2000-01-02) Berlin Thunder (NFLE) De Groh, Eric (95-96-97-98) Tampa Bay Buccaneers (NFL) Devine, Noel (2007-08-09-10C) Edmonton Eskimos (NFL) Montreal Alouettes (CFL) Omaha Nighthawks (UFL) Doggette, Cecil (90-91) Detroit Drive (AFL) Grand Rapids Rampage (AFL) Grand Rapids Rampage (AFL) Columbus Destroyers (AFL) Dolly, Richard (37-38-39) Pittsburgh Steelers (NFL) Drewrey, Willie (81-82-83-84) Houston Oilers (NFL) Tampa Bay Buccaneers (NFL) Durrette, Mike (80-81) Los Angeles Express (USFL) Easley, Walter (76-77-79-80)	
Detroit Lions (NFL) Davis, Jason (1999-2000-01-02) Berlin Thunder (NFLE) De Groh, Eric (95-96-97-98) Tampa Bay Buccaneers (NFL) Devine, Noel (2007-08-09-10C) Edmonton Eskimos (NFL) Montreal Alouettes (CFL) Omaha Nighthawks (UFL) Doggette, Cecil (90-91) Detroit Drive (AFL) Grand Rapids Rampage (AFL) Grand Rapids Rampage (AFL) Columbus Destroyers (AFL) Dolly, Richard (37-38-39) Pittsburgh Steelers (NFL) Drewrey, Willie (81-82-83-84) Houston Oilers (NFL) Tampa Bay Buccaneers (NFL) Durrette, Mike (80-81) Los Angeles Express (USFL) San Francisco 49ers (NFL) Easley, Walter (76-77-79-80) San Francisco 49ers (NFL)	
Detroit Lions (NFL) Davis, Jason (1999-2000-01-02) Berlin Thunder (NFLE) De Groh, Eric (95-96-97-98) Tampa Bay Buccaneers (NFL) Devine, Noel (2007-08-09-10C) Edmonton Eskimos (NFL) Montreal Alouettes (CFL) Omaha Nighthawks (UFL) Doggette, Cecil (90-91) Detroit Drive (AFL) Grand Rapids Rampage (AFL) Grand Rapids Rampage (AFL) Columbus Destroyers (AFL) Dolly, Richard (37-38-39) Pittsburgh Steelers (NFL) Drewrey, Willie (81-82-83-84) Houston Oilers (NFL) Tampa Bay Buccaneers (NFL) Durrette, Mike (80-81) Los Angeles Express (USFL) San Francisco 49ers (NFL) Easley, Walter (76-77-79-80) San Francisco 49ers (NFL)	
Detroit Lions (NFL) Davis, Jason (1999-2000-01-02) Berlin Thunder (NFLE) De Groh, Eric (95-96-97-98) Tampa Bay Buccaneers (NFL) Devine, Noel (2007-08-09-10C) Edmonton Eskimos (NFL) Montreal Alouettes (CFL) Omaha Nighthawks (UFL) Doggette, Cecil (90-91) Detroit Drive (AFL) Grand Rapids Rampage (AFL) Grand Rapids Rampage (AFL) Columbus Destroyers (AFL) Dolly, Richard (37-38-39) Pittsburgh Steelers (NFL) Drewrey, Willie (81-82-83-84) Houston Oilers (NFL) Tampa Bay Buccaneers (NFL) Durrette, Mike (80-81) Los Angeles Express (USFL) San Francisco 49ers (NFL) Easley, Walter (76-77-79-80) San Francisco 49ers (NFL)	
Detroit Lions (NFL) Davis, Jason (1999-2000-01-02) Berlin Thunder (NFLE) De Groh, Eric (95-96-97-98) Tampa Bay Buccaneers (NFL) Devine, Noel (2007-08-09-10C) Edmonton Eskimos (NFL) Montreal Alouettes (CFL) Omaha Nighthawks (UFL) Omaha Nighthawks (UFL) Doggette, Cecil (90-91) Detroit Drive (AFL) Grand Rapids Rampage (AFL) Grand Rapids Rampage (AFL) Columbus Destroyers (AFL) Dolly, Richard (37-38-39) Pittsburgh Steelers (NFL) Drewrey, Willie (81-82-83-84) Houston Oilers (NFL) Tampa Bay Buccaneers (NFL) Durrette, Mike (80-81) Los Angeles Express (USFL) San Francisco 49ers (NFL) Easley, Walter (76-77-79-80) San Francisco 49ers (NFL) Chicago Blitz (USFL) Pittsburgh Maulers (USFL)	
Detroit Lions (NFL) Davis, Jason (1999-2000-01-02) Berlin Thunder (NFLE) De Groh, Eric (95-96-97-98) Tampa Bay Buccaneers (NFL) Devine, Noel (2007-08-09-10C) Edmonton Eskimos (NFL) Montreal Alouettes (CFL) Omaha Nighthawks (UFL) Doggette, Cecil (90-91) Detroit Drive (AFL) Grand Rapids Rampage (AFL) Grand Rapids Rampage (AFL) Columbus Destroyers (AFL) Dolly, Richard (37-38-39) Pittsburgh Steelers (NFL) Drewrey, Willie (81-82-83-84) Houston Oilers (NFL) Tampa Bay Buccaneers (NFL) Durrette, Mike (80-81) Los Angeles Express (USFL) San Francisco 49ers (NFL) Easley, Walter (76-77-79-80) San Francisco 49ers (NFL) Pittsburgh Maulers (USFL) Pittsburgh Maulers (USFL)	
Detroit Lions (NFL) Davis, Jason (1999-2000-01-02) Berlin Thunder (NFLE) De Groh, Eric (95-96-97-98) Tampa Bay Buccaneers (NFL) Devine, Noel (2007-08-09-10C) Edmonton Eskimos (NFL) Montreal Alouettes (CFL) Omaha Nighthawks (UFL) Doggette, Cecil (90-91) Detroit Drive (AFL) Grand Rapids Rampage (AFL) Grand Rapids Rampage (AFL) Columbus Destroyers (AFL) Dolly, Richard (37-38-39) Pittsburgh Steelers (NFL) Drewrey, Willie (81-82-83-84) Houston Oilers (NFL) Tampa Bay Buccaneers (NFL) Durrette, Mike (80-81) Los Angeles Express (USFL) San Francisco 49ers (NFL) Easley, Walter (76-77-79-80) San Francisco 49ers (NFL) Pittsburgh Maulers (USFL) Pittsburgh Maulers (USFL)	
Detroit Lions (NFL) Davis, Jason (1999-2000-01-02) Berlin Thunder (NFLE) De Groh, Eric (95-96-97-98) Tampa Bay Buccaneers (NFL) Devine, Noel (2007-08-09-10C) Edmonton Eskimos (NFL) Montreal Alouettes (CFL) Omaha Nighthawks (UFL) Doggette, Cecil (90-91) Detroit Drive (AFL) Grand Rapids Rampage (AFL) Grand Rapids Rampage (AFL) Columbus Destroyers (AFL) Dolly, Richard (37-38-39) Pittsburgh Steelers (NFL) Drewrey, Willie (81-82-83-84) Houston Oilers (NFL) Tampa Bay Buccaneers (NFL) Durrette, Mike (80-81) Los Angeles Express (USFL) San Francisco 49ers (NFL) Easley, Walter (76-77-79-80) San Francisco 49ers (NFL) Pittsburgh Maulers (USFL) Pittsburgh Maulers (USFL)	
Detroit Lions (NFL) Davis, Jason (1999-2000-01-02) Berlin Thunder (NFLE) De Groh, Eric (95-96-97-98) Tampa Bay Buccaneers (NFL) Devine, Noel (2007-08-09-10C) Edmonton Eskimos (NFL) Montreal Alouettes (CFL) Omaha Nighthawks (UFL) Omaha Nighthawks (UFL) Doggette, Cecil (90-91) Detroit Drive (AFL) Grand Rapids Rampage (AFL) Grand Rapids Rampage (AFL) Columbus Destroyers (AFL) Dolly, Richard (37-38-39) Pittsburgh Steelers (NFL) Drewrey, Willie (81-82-83-84) Houston Oilers (NFL) Tampa Bay Buccaneers (NFL) Durrette, Mike (80-81) Los Angeles Express (USFL) San Francisco 49ers (NFL) Easley, Walter (76-77-79-80) San Francisco 49ers (NFL) Chicago Blitz (USFL) Pittsburgh Maulers (USFL)	

Team/League	Years
Eller, Charlie (36-37-38)	
Newark Bears (AA)	1939-41
Emanuel, Charles (93-94-95-96)	
Minnesota Vikings (NFL) Philadelphia Eagles (NFL)	
Philadelphia Eagles (NFL)	
Rhein Fire (NFLE) Estrada, Angel (2002-03)	
Ohio Valley Greyhounds (NIFL)	
New York Dragons (AFL)	
Farley, Dale (68-69-70)	
Miami Dolphins (NFL)	
Buffalo Bills (NFL) Toronto Argonauts (CFL)	
Feigt, Curtis (2011-12-13)	
Kansas City Chiefs (NFL)	2014
Fisher, Charles (95-96-97-98)	
Cincinnati Bengals (NFL)	1999-2000
Ford. Garrett (65-66-67)	
Denver Broncos (AFL)	1968
Ford, Larry (2009-10)	2014 42
Florida Tarpons (UIFL) San Antonio Talons (AFL)	
Orlando Predators (AFL)	2013
Foreman, Shawn (95-96-97-98)	2010
Oklahoma Wranglers (AFL)	2001
Dallas Desperados (AFL)	2002
Fowler, Delbert (77-78-79-80)	4000.00
Montreal Alouettes (CFL)	
Winnipeg Blue Bombers (CFL) Fowlkes, Dennis (79-80-81-82)	1904, 80-89
Minnesota Vikings (NFL)	
J ()	



Team/League	Years
Fox, Mike (86-87-88-89)	
New York Giants (NFL)	. 1990-94
Carolina Panthers (NFL)	. 1995-98
Frazier, Lance (2000-01-02-03C)	0004
Dallas Cowboys (NFL) Cologne Centurions (NFLE) Saskatchewan Rough Riders (CFL)	2004
Saskatchewan Rough Riders (CEL)	2007-11
Fryer, Kenneth (40-43)	
Newport News (DFL)	1941
Brooklyn Tigers (NFL) Garvin, Terence (2009-10-11-12)	1944
Garvin, Terence (2009-10-11-12)	
Pittsburgh Steelers (NFL)	. 2013-15
Gilliam, Rick (97-98-99-2000) Indiana Firebirds (AFL)	2002
Gist, Andre (80-81-82)	2002
Tampa Bay Bandits (USFL)	1983
Glowinski Mark (2013-14)	
Seattle Seahawks (NFL)	2015
Goode, Najee (2008-09-10-11C)	0040
Tampa Bay Buccaneeers (NFL) Philadelphia Eagles (NFL)	2012 15
Goodman, Henry (40-41)	. 2013-13
Detroit Lions (NFL)	1942
Goodwin Charles Tod (32-33-34)	
New York Giants (NFL) Wilmington Clippers (DFL)	. 1935-36
Wilmington Clippers (DFL)	
Wilmington Clippers (AA) Graham, Frederick (21-22-23-24)	. 1938-40
Frankford Yellowjackets (NFL)	1926
Providence Steam Rollers (AFL)	
Grant, David (84-85-86-87)	
Cincinnati Bengals (NFL)	. 1988-92
Tampa Bay Buccaneers (NFL)	
Green Bay Packers (NFL) Grant, Stephen (88-89-90-91)	1993
Indianapolis Colts (NFL)	1992-97
Green, Anthony (96-97-98-99)	
New York Giants (NFL)	2001
Green, Barrett (96-97-98-99)	
Detroit Lions (NFL)	. 2000-03
New York Giants (NFL) Gresham, Bob (68-69-70)	. 2004-05
New Orleans Saints (NFL)	1971-72
Houston Oilers (NFL)	. 1973-74
New York Jets (AFL)	. 1975-76
Guseman, Richard (56-57-58)	
New York Titans (AFL)	. 1960-62
New York Jets (AFL) Denver Broncos (AFL)	
Gussie, Michael (37-38-39)	
Brooklyn Dodgers (NFL)	1940
Haering, Chris (86-87-88-89)	
New York/New Jersey Knights (WLAF)	1991
Hagberg, Rudolph (27-28)	4000
Buffalo Bisons (NFL) Brooklyn Dodgers (NFL)	1020
Harris, Chuck (81)	
Denver Dynamite (AFL)	1987
Los Angeles Cobras (AFL) Maryland Commandos (AFL)	1988
Maryland Commandos (AFL)	1989
Washington Commandos (AFL)	
Albany Firebirds (AFL) Chicago Bears (NFL%)	

Name (Years Lettered at WVU)	
Team/League	Years
Harris, Kay-Jay (2004-05)	
St. Louis Rams (NFL)	2006-07
New York Giants (NFL)	2008
Harris, Harry (17)	
Akron Pros (APFA)	1920
Harris, Major (87-88-89)	
British Ćolumbia Liońs (CFL)	1990
Columbus Thunderbolts (AFL)	1991
Cleveland Thunderbolts (AFL)	1992
Hathaway, Steve (81-82-83)	
Indianapolis Colts (NFL)	1984
Hedrick, Olan (35-36-37)	4000
Newark Bears (AA)	
Heeter, Eugene (60-61-62) New York Jets (AFL)	1000 05
Henry, Chris (2003-04)	1903-05
Cincinnati Bengals (NFL)	2005-00
Herock, Kenneth (60-61-62)	2005-03
Oakland Raiders (AFL)	1963-67
Cincinnati Bengals (AFL)	1968
Boston Patriots (AFL)	1969
Hill, Ed (90-91-92-93)	
St. Louis Stampede (AFL)	1995-96
Milwaukee Mustangs (AFL)	
Holifield, John (84-85-86)	
Cincinnati Bengals (NFL)	
Holmes, Jerry (78-79)	
New York Jets (NFL)	1980-83
Pittsburgh Maulers (USFL)	1984
New Jersey Generals (USFL)	1985
New York Jets (NFL) Detroit Lions (NFL)	1986-87
Detroit Lions (NFL)	1988-89
Green Bay Packers (NFL)	1990-91
Hostetler, Jeff (82-83)	4004.00
New York Giants (NFL)	1984-92
Oakland Raiders (NFL)	1993-96
Washington Redskins (NFL) Howley, Chuck (55-56-57)	1997-90
Chicago Bears (NFL)	1058-50
Dallas Cowboys (NFL)	1061-73
Huff, Sam (52-53-54-55)#	1301-73
New York Giants (NFL)	1956-63
Washington Redskins (NFL)	
Hunter, Ernest (2002-03-04-05)	
Wilkes-Barre/Scranton Pioneers (AF	L2)2007
Los Angeles Avengers (AFL)	
Igono, David (2005)	
Central Valley Coyotes (AFL2)	2008
Irvin. Bruce (2010-11)	
Seattle Seahawks (NFL)	2012-15
Ivy, Khori (1997-98-99-2000C)	
Barcelona Dragons (NFLE)	2002
Los Angeles Avengers (AFL)	2005
lvy, Mortty (2005-06-07-08)	
Carolina Panthers (NFL)	
Pittsburgh Steeleers (NFL)	2011-12
Jenkins, Leon (69-70-71)	4070
Detroit Lions (NFL)	
Shreveport Steamers (WFL)	
Jett, James (89-90-91-92)	1002 2002
Oakland Raiders (NFL) Johnson, Undra (85-86-87-88)	1993-2002
Atlanta Falcone (NEL)	1020
Atlanta Falcons (NFL) San Antonio Riders (WLAF)	1001

Team/League	Years
•	i cai s
Johnson, Will (2007-08-09-10) Pittsburgh Steelers (NFL)	2012-15
Johnston, Chad (94-95-96) Orlando Predators (AFL)	1998
Jones, Adam (2002-03-04)	2005 00
Tennessee Titans (NFL) Dallas Cowboys (NFL)	2005-06
Cincinnati Bengals (NFL)	2010-15
Jones, Greg (88-90)	
London Monarchs (WFL)	1992
Jozwiak, Brian (83-84-85-86) Kansas City Chiefs (NFL)	1986-88
Chicago Bears (NFL)	1933-38
Keane, Thomas (46-47)	4040 54
Los Angeles Rams (NFL)	1948-51
Dallas, Texans (NFL)	1052 54
Chicago Cardinals (NFL)	1055
Kelchner, Jake (92-93)	1955
Las Vegas Posse (CFL)	1994
Tampa Bay Storm (AFL)	
Milwaukee Mustangs (AFL)	
Florida Bobcats (AFL)	1996-97
Grand Rapids Rampage (AFL)	
Kidd Harold (91-92-93-94)	
Orlando Predators (AFL)	1996
Kimble, Frank (41)	10.15
Pittsburgh Steelers (NFL)	1945
King, Andrew (15-16-17-19) Akron Pros (APFA)	1000.00
Milwaukee Badgers (NFL)	1920-22
Chicago Cardinals (NFL)	1023-24
Hammond Pros (NFL)	1925
Krutko, Lawrence (55-56-57) Pittsburgh Steelers (NFL) Lake, Antwan (98-99-2000-01)	
Pittsburgh Steelers (NFL)	1958-60
Lake, Antwan (98-99-2000-01)	
Detroit Lions (NFL)	
Atlanta Falcons (NFL)	2004-05
New Orleans Saints (NFL)	2006-08
Lambert, Gordon (64-65) Denver Broncos (AFL)	1069 60
Landolt, Kevin (95-96-97-98)	1900-09
Jacksonville Jaguars (NFL)	1999
Lankster, Ellis (2007-08)	
Buffalo Bills (NFL)	2009
Buffalo Bills (NFL) New York Jets (NFL)	2011-14
Lee, Ron (72-74-75)	
Baltimore Colts (NFL)	1976-78
Leftridge, Dick (63-64-65)	1000
Pittsburgh Steelers (NFL) Lester, Ray (48)	
Patterson Panthers (AFL)	1949
Linn, Jack (86-87-88-89)	4004
Indianapolis Colts (NFL)	
Detroit Lions (NFL)	1992-93
Cincinnati Bengals (NFL) Logan, Mike (93-94-95-96)	
Jacksonville Jaguars (NFL)	1997-2000
Pittsburgh Steelers (NFL)	2001-06
Lopasky, William (58-59)	2001 00
San Francisco 49ers (NFL)	
Lucas Jeff (83-84-85-86)	
Pittsburgh Steelers (NFL%)	1987



Name (Years Lettered at WVU)	
Team/League	Years
Lucente, John (43)	
Pittsburgh Steelers (NFL)	1945
Richmond Rebels (DFL)	1946
Wilmington Clippers (AA) Luck, Oliver (78-79-80-81)	1947
Houston Oilers (NFL)	. 1982-86
Madsen, Joe (20	
Mahan, Walter (22-23-24-25)	
Frankford Yellowjackets (NFL)	1926
Chicago Bulls (AFL) Mahrt, Armin (22-23)	1920
Dayton Triangles (NFL)	. 1924-25
Pottstown Maroons (NFL)	1925
Mallory, John (65-66-67)	1000
Philadelphia Eagles (NFL)	1060 71
Atlantic Falcons (NFL) Houston Texans (WFL)	1909-71
Shreveport Steamers (WFL)	. 1974-75
Mantooth, Billy Joe (71-72)	
Philadelphia Eagles (NFL)	
Houston Oilers (NFL) Marbury, Kerry (71-72)	. 1974-75
Toronto Argonauts (CFL)	1973
Ottawa Rough Riders (CFL)	1974
Birmingham Vulcans (WFL)	1975
Marconi, Joe (52-53-54-55)	4050.04
Los Angeles Rams (NFL) Chicago Bears (NFL)	1956-61
Marker, Henry (29-30-31-32)	. 1302-00
Pittsburgh Pirates (NFL)	1934
Marlatt, Pat (85-86-87-88)	
New York/New Jersey Knights (WLAF)	. 1991-92


Team/League	Years
Marshall, Rasheed (2001-02-03-04C)	
San Francisco 49ers (NFL)	2005
Columbus Destroyers (AFL)	2007
Mays, Alvoid (88) Washington Redskins (NFL)	1000-04
Pittsburgh Steelers (NFL)	
Tampa Bay Storm (AFL)	1998-2001
McAfee, Pat (2005-06-07-08)	
Indianapolis Colts (NFL)	
McCann, Dee (2004-05)	2006
Detroit Lions (NFL) McIntyre, Corey (1998-99-2000-01)	2000
Cleveland Browns (NFL)	
Atlanta Falcons (NEL)	2006-07
New Orleans Saints (NFL)	
Buffalo Bills (NFL) Mclee, Boo (2003-04-05-06)	2008-12
Green Bay Blizzard (AFL2)	
Meredith, Russell (17-20-21-22)	
Louisville Brecks (NFL)	
Cleveland Bulldogs (NFL)	
Merritts, Jim (82-83) Indianapolis Colts (NFL%)	1087
Merrow, Jeff (72-73-74)	
Oakland Raiders (NFL)	
Atlanta Falcons (NFL)	1975-83
Miler, Julian (2008-09-10-11)	2014
Cleveland Gladiators (AFL) Utah Blaze (AFL)	2014
Cincinnati Bengals (NFL)	
Miller Pat (2009-10-11-12)	
Portland Thunder (AFL)	2014
Moan, Emmett "Kelly" (35-36-37) New Jersey Giants (AA)	1029
Cleveland Rams (NFL)	
Moran, James (46-47-48)	
Wilkes-Barre Barons (AFL)	1949
Morrison, Edward (24-25-26) Frankford Yellowjackets (NFL)	1027
Mullen, Gary (81-82-83-84)	
Chicago Bears (NFL%)	
Denver Dynamite (AFL)	1987
Los Angeles Cobras (AFL)	
Detroit Drive (AFL) Cincinnati Rockers (AFL)	1989-92
Tampa Bay Storm (AFL)	
Milwaukee Mustangs (AFL)	
Mundy, Ryan (2007)	
Pittsburgh Steelers (NFL)	2009-12
New York Giants (NFL) Chicago Bears (NFL)	2014-15
Murrell, Adrian (90-91-92)	
New York Jets (NFL) Arizona Cardinals (NFL)	1993-97
Arizona Cardinals (NFL)	1998-99
Washington Redskins (NFL) Napoleon, Eugene (87-88-89)	2000
Tampa Bay Storm (AFL)	
Orlando Predators (AFL)	
Nardacci, Nicholas (21-22-23-24)	
Cleveland Bulldogs (NFL)	
Nicely, Joseph (56-57) Montreal Alouettes (CFL)	1958
Neild Chris (2007-08-09-10C)	
Washington Redskins (NFL)	2011-14

Name (Years Lettered at WVU) Team/League	Years
Nimmo, Lance (99-2000-01-02)	
Cologne Centurions (NFLE)	2004
Oliker, Aaron (24-25-26) Pottsville Maroons (NFL)	1000
Orlando, Bo (85-86-87-88)	
Houston Oilers (NFL)	1990-94
San Diego Chargers (NFL)	
Cincinnati Bengals (NFL) Pittsburgh Steelers (NFL)	
Orr. Thomas (90-91-92-93)	
Connecticut Coyotes (AFL) New York CityHawks (AFL)	
Ours, Wes (98-98-200)	
Indianapolis Colts (NFL)	2001
Tennessee Titans (NFL) Amsterdam Admirals (NFLE)	
Los Angeles Avengers (AFL)	
Philadelphia Soul (AFL)	2006-08
Owens, Artie (72-73-74-75)	1076 70
San Diego Chargers (NFL) Buffalo Bills (NFL)	
New England Patriots (NFL)	1980
Philadelphia Stars (USFL)	1983
Page, Solomon (96-97-98) Dallas Cowboys (NFL)	1999-2002
San Diego Chargers (NFL)	
Parriott, William (30-31-32) Cincinnati Reds (NFL)	1024
Perkins, Steve (92-93-94)	
St. Louis Stampede AFL)	1996
Porter, Jerry (97-98-99) Oakland Raiders (NFL)	2000-07
Jacksonville Jaguars (NFL)	
Pridemore, Tom (75-76-77) Atlanta Falcons (NFL)	
Atlanta Falcons (NFL) Proctor, Basil (88-89)	
Sacramento Surge (WLAF)	
Saskatchewan Roughriders (CFL)	
Sacramento Gold Miners (CFL)	
Florida Bobcats (AFL) Connecticut Coyotes (AFL)	
New Jersey Red Dogs (AFL)	1997
Grand Rapids Rampage (AFL) Iowa Barnstormers (AFL)	
New York Dragons (AFL)	2002
Purnell, Lovett (93-94-95) New England Patriots (NFL)	1006.09
Baltimore Ravens (NFL)	
Chicago Enforcers (XFL)	2001
Raugh, Mark (79-80-81-82) Pittsburgh Maulers (USFL)	108/
Memphis Showboats (USFL)	
Ray, John (89-90-91)	
Indianapolis Colts (NFL) Rembert, Reggie (88-89)	
Cincinnati Bengals (NFL)	1990-93
Reynaud, Darius (2005-06-07)	0000.00
Minnesota Vikings (NFL) New York Giants (NFL)	
Tennessee Titans (NFL)	2012
New York Jets (NFL) Richardson, Kent (2006-07-08-09)	2013
Philadelphia Soul (AFL)	
Orlando Predators (AFL)	



Name (Years Lettered at WVU)	
Team/League	Years
Riddick, Shaq (2014)	
Arizona Cardinals (NFL)	2015
Riley, Dave (75-76-77)	
Philadelphia Stars (USFL)	1983-84
Baltimore Stars (USFL)	1985
Robsock, Tom (92-93-94)	
Oakland Raiders (NFL)	1995
Russ, Bernard (95-96)	
New England Patriots (NFL)	1997-99
Scottish Claymores (NFLE)	1999
Ryan, Clarence (26-27-28)	4000
Buffalo Bisons (NFL)	1929
Sanders, Jock (2007-08-09-10) British Columbia Lions (CFL)	0044 40
Saskatchewan Roughriders (CFL) Calgary Stampeders (CFL)	2013
Sands, Robert (2008-09-10)	2014
Cincinnati Bengals (NFL)	2011-12
Edmonton Eskimos (CFL)	2011-12
Saskatchewan Roughriders (CFL)	2014
Sauerbrun, Todd (91-92-93-94)	
Chicago Bears (NFL)	1995-99
Kansas City Chiefs (NFL)	2000
Carolina Panthers (NFL)	2001-04
Denver Broncos (NFL)	2005,07
New England Patriots (NFL)	2006
Saunders, David (95-96-98)	
New Jersey Red Dogs (AFL)	2000
New Jersey Gladiators (AFL)	2001
Tampa Bay Storm (AFL) 2002-03,	2007-08
Columbus Destroyers (AFL)	2004-06

Name (Years Lettered at WVU)	
Team/League	Years
Schmitt, Owen (2005-06-07)	
Seattle Seahwaks (NFL)	2008-09
Philadelphia Eagles (NFL)	.2010-11
Oakland Raiders (NFL)	2012
Seabright, Charles (38-39-40)	
Cleveland Rams (NFL)	1941
Pittsburgh Steelers (NFL)	1946-50
Setron, Joseph (19-20-21)	4000
Cleveland Indians (NFL)	1923
Sheffey, Jeremy (2003-04-05-06)	2000
New York Dragons (AFL) Green Bay Blizzard (AFL2)	2008
Shonk, John (39-40)	2006
Philadelphia Eagles (NFL)	10/1
Sims, Charles (2013C)	1941
Tampa Bay Buccaneers (NFL)	2014-15
Slaton, Steve (2005-06-07)	201110
Houston Texans (NFL)	.2008-11
Miami Dolphins (NFL)	2011
Toronto Argonauts (CFL)	2014
Slav. Henry (94-95-96-97)	
Berlin Thunder (NFLE)	1999
New Jersey Red Dogs (AFL)	2000
New Jersey Gladiators (AFL)	2001
New York/New Jersey Hitmen (XFL)	2001
Florida Bobcats (AFL)	2001



Team/League	Years
Smalls, Fred (82-83-84-85)	
Philadelphia Eagles (NFL%)	
Pittsburgh Gladiators (AFL)	1990
Washington Commandos (AFL)	
Albany Firebirds (AFL)	
Smider, Érian (85-86-87-88)	
San Antonio Riders (WLAF)	
Smith, Derrick (2002)	
Winnipeg Blue Bombers (CFL)	2004
Smith, Dreamius (2013-14)	
San Diego Chargers (NFL)	
Smith, Geno (2009-10-11C-12)	
New York Jets (NFL)	2013-15
Smith, Matt (83-84-85-86)	4007
Denver Broncos (NFL%)	
Sniffen, Jeff 89-90) Albany Firebirds (AFL)	1001
Sortet, Wilbur (30-31-32) Pittsburgh Pirates (NFL)	1022 10
Spain, Quinton (2011-14)	1933-40
Tennessee Titans (NFL)	2015
Stephenson, J. Davidson (48-40)	2013
Los Angeles Rams (NFL)	1950
Green Bay Packers (NFL)	1951-55
Stills, Gary (96-97-98)	1001 00
Frankfurt Galaxy (NFLE)	2001
Kansas City Chiefs (NFL)	1999-2005
Baltimore Ravens (NFL)	
St. Louis Rams (NFL)	
Las Vegas Locomotives (UFL)	
Studstill, Ďarren (90-91-92-93)	
Dallas Cowboys (NFL)	
Jacksonville Jaquars (NFL)	1995-96
Stydahar, Joseph (33-34-35)#	
Chicago Bears (NFL) 193	6-42,45-46
Superick, Steve (82-83-84-85) Houston Oilers (NFL%)	
Houston Oilers (NFL%)	
Taffoni, Joseph (64-65)	4007 70
Cleveland Browns (NFL)	1967-70
New York Giants (NFL)	1972-73
Talley, Darryl (79-80-81-82)	1002 04
Buffalo Bills (NFL)	1903-94
Atlanta Falcons (ŃFL) Minnesota Vikings (NFL)	
Talley, John (85-86-87)	
Cleveland Browns (NFL)	1990-91
Tallman, Charles (21-22-23)	1550 51
Cleveland Indians (NFL)	1924
Tandy, Keith (2008-09-10-11C)	1024
Tampa Bay Buccaneeers (NFL)	2012-15
Taylor, Craig (85-86-87-88)	
Cincinnati Bengals (NFL)	1989-91
Milwaukee Mustangs (AFL)	1995-96
New Jersey Red Dogs (AFL)	1997-98
Tavlor, Jav (96-97-98-99)	
Orlando Rage (XFL)	2001
Rhein Fire (NFLE)	
Orlando Predators (AFL)2004, 2	2006, 2008
Tampa Bay Buccaneers (NFL)	2004
Terry, Nate (97-99)	
Saskatchewan Rough Riders (CFL)	
Scottish Claymores (NFLE)	
Calgary Stampeders (CFL)	2004

Team/League	Years
Thomas, J.T. (2007-08-09-10C)	
Chicago Bears (NEL)	2011-12
Chicago Bears (NFL) Jacksonville Jaguars (NFL)	2013-14
New York Giants (NFL)	2015-14
Thompkins, Gary (97-98-99-2000)	2013
Frenkfurt Colory (NELE)	2001
Frankfurt Galaxy (NFLE)	2001
Thornton, John (95-96-97-98)	4000 0000
Tennessee Titans (NFL)	1999-2002
Cincinnati Bengals (NFL)	2003-08
Trimarki, Mickey (55-56-57)	
Hamilton Tiger-Cats (CFL)	1958
Turnbull, Renaldo (87-88-89)	
New Orleans Saints (NFL)	1990-96
Carolina Panthers (NFL)	1997
Turner, Calvin (78-79-80-81)	
Denver Gold (USFL)	1983-85
Denver Gold (USFL) Pittsburgh Galdiators (AFL)	
Vanderjagt, Mike (91-92)	
Saskatchewan Roughriders (CFL)	1993-95
Minnesota Fighting Pike (AFL)	1996
Toronto Argonauts (CFL)	1006-07
Indianapolis Colts (NFL)	1008-2005
	1990-2000
Dallas Cowboys (NFL)	2006
Walker, Fulton (77-78-79-80)	4004.05
Miami Dolphins (NFL) Los Angeles Raiders (NFL)	1981-85
Los Angeles Raiders (INFL)	
Washington, Vann (93-94-95-96) Kansas City Chiefs (NFL)	
Kansas City Chiefs (INFL)	
White, Kevin (2013-14)	0045
Chicago Bears (NFL)	2015
White, Pat (2005-06-07-08)	
Miami Dolphins (NFL)	2009
Edmonton Eskimos (CFL)	2014
Williams, Dale (91-92-93)	
Cleveland Thunderbolts (AFL)	1994
Williams, Edward (69-70)	4074 70
Winnipeg Blue Bombers (CFL)	1971-72
Wilson, Quincy (1999-2001-02-03C)	
Cincinnati Bengals (NFL)	2004, 2006
Wolfley, Ron (81-82-83-84)	
St. Louis Cardinals (NFL)	1985-87
Phoenix Cardinals (NFL)	1988-91
Cleveland Browns (NFL) Woodeshick, Tom (60-61-62)	1992-93
Woodeshick, Tom (60-61-62)	
Philadelphia Eagles (NFL)	1963-71
St. Louis Cardinals (NFL)	1972
Woods, J.D. (2008-09-10-11)	
Tri-Cities Fever (IFL)	2014
Woods, Harold (76-77)	
Saskatchewan Roughriders (CFL)	1978
Hamilton Tiger-Cats (CFL)	1979-82
Hamilton Tiger-Cats (CFL)	1982
Montreal Alouettes (CFL)	
Wyant, Fred (52-53-54-55)	
Washington Redskins (NFL)	
Toronto Argonauts (CFL)	
Young, Warren (2004-05-06)	
Green Bay Blizzard (AFL2)	
Zereoue Amos (96-97-98)	
Pittsburgh Steelers (NFL)	1999-2003
Oakland Raiders (NFL)	
New England Patriots (NFL)	
- <u> </u>	

Name (Years Lettered at WVU) Team/League Years

- Member of Pro Football Hall of Fame

% - Replacement Player during the 1987 NFL Strike

Abbreviations:

Years

AAFC - All-American Football Conference (1946-49) AFL - American Football League (1926) AFL - American Football League (1936) AFL - American Football League (1960-69) APFA - American Professional Football Association (1920-21)NFL - National Football League (1920-2015) USFL - United States Football League (1983-85) WFL - World Football League (1974-75) CFL - Canadian Football League AA - American Association (1936-41) AFL - American Football League (1937-41) AFL - American Football League (1946-50) DFL - Dixie Football League (1936-47) NFLE - National Football League Europe (1998-2003) PCFL - Pacific Coast Football League (1940-48) AFL - Arena Football League (1987-2014) WLAF - World League of American Football (1991-97) AFL2 - Arena Football League2 (2000-09) XFL - Xtreme Football League UFL - United Football League (2011) UIFL - United Indoor Football League (2011-12) IFL - Indoor Football League (2014)

This list was compiled by the West Virginia University Athletic Communications Office. Any corrections or additions are requested. This list is complete through the 2015 professional football season. Inclusion is based on at least one game of active service on the roster of any professional football team recognized by the Pro Football Researchers Association. Research on the Canadian Football League was supplied by independent researcher Jay Langhammer of Fort Worth, Texas. Arena Football League listings were supplied by Jennifer Boehm and Neil Boudreaux.