

2014 West Virginia Mountaineers Senior Recap

Contents

This publication has been produced to provide information on the 19 Mountaineers who completed their eligibility for West Virginia during the 2014 season. It contains updated information through the conclusion of the 2014 campaign.

Mountaineer Senior Reviews4 Highlights, honors, superlatives and final statistics for the 19 Mountaineers who completed their careers in 2014.
2011 Season In Review
West Virginia coach Dana Holgorsen led the Mountaineer football program into uncharted territory, beginning an affiliation as a new member of the Big 12 conference. The Mountaineers finished 7-6, their 11th straight winning season, made their 11th straight bowl appearance, a school record, set numerous offensive records, had several players earn postseason honors and established a solid foundation in its new conference home.
2013 Season In Review
West Virginia played the toughest schedule in school history during the 2014 season, facing five teams ranked in the Top 12 nationally. However, facing such a tough schedule still didn't hinder WVU from showing improvement, as it finished with a 7-6 record, had a 5-4 mark in its third year in the Big 12 Conference, its highest conference finish and made an appearance in the AutoZone Liberty Bowl.
West Virginia's All-Time NFL Draft Selections72
West Virginia's Players In The Professional Ranks75

This information guide was prepared by the West Virginia University Athletic Communications Office. For additional information contact
Director of Football Communications Mike Montoro or
Associate Athletic Director for Athletic Communications, Michael Fragale.

Athletic Communications Office: 304-293-2821 Athletics Internet Site: www.WVUsports.com E-Mail Address: mike.montoro@mail.wvu.edu or michael.fragale@mail.wvu.edu



2014 Mountaineer Senior Reviews

5 Mario Alford

WR, 5-9, 177, Sr. Greenville, Ga.



2014 (Sr.)

- ▶ FWAA All-American First Team (KOR)
- ► College Sports Madness Third-Team All-American (KOR)
- ▶ Sl.com Honorable Mention All-American (KOR)
- ▶ All-Blg 12 Honorable Mention (Coaches)
- ▶ Played in 25 career games and started 18
- ▶ Started all 13 games in 2014
- ► Saw action on 1,098 plays, including 1,015 on offense
- ▶ Second-leading receiver on the team with 65 catches for 945 yards and 11 touchdowns
- ▶ Ranked No. 5 in the Big 12, No. 37 nationally, in all-purpose yards
- ▶ Tied for No. 9 in the Big 12 in receptions per game
- ▶ Tied for No. 1 in the Big 12, No. 12 nationally, in receiving touchdowns; ranked No. 9 in Big 12 in receiving yards
- ▶ Tied for No. 13 on WVU's career list for TD receptions
- ▶ Ranked No. 5 on the WVU single-season receptions chart; No. 9 on single-season receiving yards list
- ▶ Ranked No. 5 on the WVU senior class receiving chart with 65 catches; also ranks No. 3 with 945 receiving yards on the same chart
- ► Finished with three catches for 57 yards and a TD against Texas A&M in the Liberty Bowl
- ▶ Helped Mountaineers overcome a 14-point deficit at lowa State with two touchdown receptions in the second quarter; finished with a game-high 86 yards receiving and 178 all-purpose yards, also a game high
- ▶ Put his speed on display against Kansas State, scoring on a 53-yard reception, the team's fifth-longest TD reception of the season
- ► Five catches for 31 yards at Texas; Long catch of 11 yards
- ▶ Scored third touchdown in as many games on 23-yard toss from Clint Trickett against TCU
- ▶ Registered third 100-yard receiving game of season at Oklahoma State and caught career long touchdown reception of 79 yards
- ▶ Registered four catches for 53 yards and a touchdown against Baylor; long of 39 yards



- ▶ Game-long 39-yard catch against Kansas; finished with a game-high 228 all-purpose yards
- ▶ Had second consecutive 100-yard receiving game against Oklahoma; day included a 30-yard touchdown catch; Kevin White also had a 100 yard receiving game against OU, giving WVU back-to-back double 100-yard receivers for the first time since 2011
- ▶ First 100-yard receving game of season at Maryland; day included two touchdown receptions
- ▶ One part of two 100-yard receivers (White) at Maryland; first duo to finish with 100+ receiving yards since 2012

2014 Notes (Kickoff Returns)

- ▶ FWAA All-American First Team Kickoff Returner
- Phil Steele All-American First Team Kickoff Returner
- ▶ Ranked No. 2 in the Big 12 and No. 8 nationally in kickoff return yardage (28.6)
- ▶ Tied for No. 1 in the Big 12 and No. 2 in the NCAA in kickoff returns for a touchdown (2)
- ▶ 94-yard kickoff return for a touchdown against Kansas, finishing with two returns for 129 yards

- ▶ 100-yard kickoff return for a touchdown against Alabama, finishing with three returns for 145 yards
- ▶ Became the first Mountaineer since 2011 (Tavon Austin) to return two kickoffs for a touchdown in the same season
- ▶ Became just the fourth Mountaineer in school history to return two kickoffs for TDs in the same season
- ▶ His kickoff return vs. Alabama was WVU's first for a touchdown since 2012
- ▶ Strong bowl game with four kickoffs for 134 yards (33.5 yard avg.) with a long return of 50 yards. Day included kickoff returns of 34, 50, 33 and 17 yards.
- ▶ Solid day at lowa State with five kickoff returns for 92 yards with a long of 24 yards
- ▶ One kickoff return vs. K-State for 16 yards
- ▶ Finished with two kickoff returns for 70 yards at Texas; including a long return of 48 yards
- ▶ One kickoff return vs. TCU for 27 yards
- ▶ Two kickoff returns at Texas Tech for 47 yards with a long of 32
- ▶ Long kickoff return at Maryland of 22 yards

2013 (Jr.)

- ▶ Played in 12 games and started five, including the last four
- ▶ Ranked No. 17 in the Big 12 in receiving yards and No. 16 in receiving yards per game
- ▶ Finished with 27 catches for 552 yards and two touchdowns

- ▶ Averaged 20.4 ypc; had a long of 76 yards
- ▶ Averaged 20.8 yards per kickoff return
- ▶ Nearly doubled his season total with a career best 215 yards receiving on a season-high eight catches against lowa State; total matched third best WVU single-game performance
- ▶ First Mountaineer to gain 200 yards receiving since 2012 (Stedman Bailey, 205 yards vs. Oklahoma)
- ▶ Scored on a career-best 76-yard reception against the Cyclones, the team's longest play from scrimmage of 2013
- ▶ Five kickoff returns for 96 yards with a long of 26 vs. lowa State, averaged 19.2 yards per return against the Cyclones
- ▶ Great kickoff return day vs. Texas with three returns for 88 yards with a long of 43
- ▶ Also had a 32-yard kickoff return vs. the Longhorns
- ▶ Recorded four receptions for 97 yards and scored his first career touchdown against Texas
- ▶ In second start of season, gained 62 yards on three catches at TCU
- ▶ Hauled in two catches for 43 yards against Oklahoma State
- ▶ First return of the season came at Oklahoma with three kickoff returns for 45 yards with a long of 26
- ▶ Caught four passes for 33 yards vs. Georgia State; also netted a career-best 22 yards rushing



Georgia Military College

- ▶ Played two seasons for Coach Bert Williams at Georgia Military College
- ▶ Led the team in rushing with 541 yards on 52 carries with six touchdowns, averaging 10.4 yards per carry in 2012
- ▶ Recorded 33 carries for 226 rushing yards and four touchdowns in 2011
- Caught 10 passes for 122 yards and one touchdown

High School

- ▶ Named all-state honorable mention quarterback at Greenville High (Ga.)
- ▶ Also a star on the track team, winning the 100-meter state championship in 10.77

Personal

- ▶ Birthday is February 25
- ▶ Son of Wardell and Mildred Alford
- ▶ One of 14 children
- ▶ Will graduate with his bachelor's degree in multidisciplinary studies in December 2015

Mario Alford's Receiving Statistics

<u>Year</u>	GP/GS	No.	Yards	Avg,	TD	Long
2014	13/13	65	945	14.5	11	79
2013	12/5	27	552	20.4	2	76
Totals	25/18	92	1,497	16.3	13	79

34 Ishmael Banks

CB, 6-0, 184, r-Sr. Richmond, Va.



2014 (r-Sr.)

- ▶ Played in 44 career games and started 19
- ▶ Played in eight games and started three in 2014
- ▶ Had 19 tackles, including 17 solo stops and a pass breakup
- Used on 387 defensive plays, including a seasonhigh 77 against Oklahoma
- ▶ Two solo tackles against Kansas State
- ▶ Four solo tackles at Oklahoma State
- ▶ Two tackles against Texas Tech
- ▶ Solo tackle and a pass breakup against Baylor
- ▶ Four solo tackles against Kansas
- ► Saw first action of 2014 season in start vs. Oklahoma
- ► Finished with five tackles against Oklahoma, including four solo stops
- ▶ Sat out first three games with NCAA eligibility issues



2013 (r-Jr.)

- ▶ Started all 12 games at cornerback
- ▶ Third on the team with two interceptions
- ▶ Tied a career high in tackles (4) and pass breakups (1) vs. Iowa State
- ▶ Tied a career high in total tackles at TCU
- ▶ Collected his second career interception at TCU
- ▶ Recorded first career fumble recovery at Kansas State
- ▶ Grabbed first career interception and ran it back 58 yards for a touchdown vs. Oklahoma State
- ▶ Tied career highs in solo tackles (4) and total tackles (4) at Oklahoma and vs. Maryland
- ▶ Recorded three solo tackles against William & Mary and vs. Maryland

2012 (r-So.)

- ▶ Played in 11 games and started his last four games at field cornerback until a knee injury at lowa State sidelined him for the remainder of the season
- Moved from cornerback to safety in the spring and back to cornerback during 2012 season
- ▶ Finished with 20 tackles for the season, including 18 solo stops

- ▶ Set career high with four solo stops against TCU
- ▶ Finished with three solo stops versus Kansas State
- ▶ Had two solo tackles versus Baylor
- ▶ Registered three total tackles versus Marshall, including two solo stops

2012 (r-So.)

- ▶ Added depth at left cornerback season and played on passing downs
- Saw action in all 13 games and was used on more than 100 plays on defense
- ▶ Recorded two tackles against Clemson
- ▶ Had three tackles and a pass defended against LSU

2010 (r-Fr.)

- ▶ Redshirted
- ▶ Scout Team Champion: Connecticut, Louisville

Prep School

- ▶ Coached by Robert Prunty at Hargrave Military
- ▶ Finished with four interceptions
- ▶ Rivals.com prep school third-ranked cornerback and Top 25 nationally



High School

- ▶ Coached by Stu Brown at Varina High
- ▶ Second team All-Central Region
- ▶ Had 47.5 tackles, four tackles for loss, 15 pass breakups and two forced fumbles as a senior
- ▶ Returned four interceptions for 67 yards and a touchdown

Personal

- ▶ Birthday is January 17
- ▶ Son of Dwight and Carol Banks
- ▶ Graduated in December 2014 with a bachelor's degree in multidisciplinary studies
- ▶ Big 12 Commissioner's Honor Roll
- ▶ Garrett Ford Academic Honor Roll

Ishmael Banks' Defensive Statistics

<u>Year</u>	GP/GS	T/A/TT	<u>TFL</u>	Sacks	Int.	<u>PBU</u>	<u>FF</u>	FR	
2014	8/3	17/2/19	0	0	0	1	0	0	
2013	12/12	28/4/32	0	0	2/58	1	0	1	
2012	11/4	18/2/20	0	0	0	0	0	0	
2011	13/0	9/2/11	0	0	0	1	0	0	
Totals	44/19	72/10/82	0	0	2/58	2	0	1	

63 Michael Calicchio

OL, 6-9, 330, r-Sr. Brooklyn, N.Y.



2014 (r-Sr.)

- ▶ Played in 25 career games
- ▶ Saw action in all 13 games as a senior in 2014, seeing main action on special teams
- ▶ Used on 168 plays for the season, including 148 on special teams
- ▶ Awarded the Tom Nickolich Award, signifying WVU's top walk-on
- ▶ Academic All-Big 12 Conference First Team

2013 (r-Jr.)

- ▶ Played in all 12 games, primarily on special teams
- ▶ Academic All-Big 12 Conference Second Team

2012 (r-So.)

▶ Did not see game action

2011 (r-Fr.)

▶ Earned a letter as an offensive tackle at LIU Post

2010 (Fr.)

- ▶ Redshirted
- ▶ WVU Offensive Scout Team Champion: Cincinnati, Louisville

Prep / High School


- ▶ Played offensive line at Valley Forge Military
- ▶ Team captain for coach Don Laurendi at Xaverian High
- ▶ Named all-league as a senior and participated in the senior all-star game

Personal

- ▶ Birthday is January 7
- ▶ Son of Anthony and Angela Calicchio
- ▶ One of seven children
- Graduated in December 2014 with a bachelor's degree in multidisciplinary studies
- ▶ Garrett Ford Academic Honor Roll
- ▶ Big 12 Commissioner's Honor Roll

3 Cullen Christian

S, 6-0, 198, r-Sr. Pittsburgh, Pa.



2014 (r-Sr.)

- ▶ Played in 12 games with one start in 2014
- ▶ Started the Kansas State game at Spur
- ► Five total tackles on the year (4 unassisted/1 assisted)
- ▶ Two tackles, both unassisted, vs. Towson
- ▶ Registered one solo stop vs. Oklahoma, Kansas
- ▶ One assisted tackle at Iowa State
- ▶ Transferred to WVU from Pitt in summer 2014

Pitt 2013 (r-Jr.)


▶ Saw limited time due to injury, appearing in two games

2012 (r-So.)

- ▶ Played in 12 games, starting the initial two contests of the year
- ▶ Totaled 16 tackles and one pass breakup
- ▶ Had a career-high five tackles vs. Syracuse and Youngstown State

2011 (r-Fr)

▶ Transferred to Pitt from Michigan prior to the season and sat out the year under NCAA guidelines



Michigan 2010 (Fr.)

- ▶ Lettered as a true freshman cornerback, playing in 11 games
- ▶ Had six tackles on the year
- ▶ Twice had a season-high two tackles, including the Connecticut and Penn State games

High School

- ▶ Starred at Penn Hills High at wide receiver and cornerback under Coach Ron Graham
- ▶ Selected First Team All-State Class AAAA by the Pennsylvania Sports Writers
- ▶ SuperPrep All-American
- ▶ PrepStar "Dream Team"
- ▶ Selected to play in the U.S. Army All-American Bowl and Big 33 Football Classic
- ▶ Compiled 28 tackles, five tackles for loss, two fumble recoveries and four interceptions as a senior
- ▶ Rated the nation's No. 3 cornerback by Scout and No. 8 by Rivals
- ▶ Rated one of the country's top 100 overall prospects and the No. 2 player in Pennsylvania by Rivals

Personal


- ▶ Birthday is April 24
- ▶ Son of Carlson and Wendy Christian
- ▶ One of three children
- ▶ Graduated in December 2013 with a bachelor's degree in administration of justice
- ▶ Majoring in physical education

Cullen Christian's Defensive Statistics

Year GP/GS T/A/TT TFL Sacks Int. PBU FF FR 2014 12/1 4/1/5 0 0 0 0 0 0

64 Mark Glowinski

OL, 6-5, 312, r-Sr. Wilkes-Barre, Pa.



2014 (r-Sr.)

- ▶ All-Big 12 First Team (AP) and All-Big 12 Second Team (Coaches)
- ▶ Started all 25 career games in which he played
- ▶ Started all 13 games in 2014
- ▶ Used on 1,172 plays, including 1,086 offensive plays
- ▶ Season-high 108 plays at Maryland
- ➤ Saw action on 70 or more offensive plays in 13 games

- Used on 80 or more offensive plays in eight games
- ► Named WVU Offensive Player of the Game (Kansas)
- ▶ Helped pave the way for the offense to average 499.8 yards per game of total offense, 33.5 points per game, 182.8 rushing yards and 317.0 passing yards
- ▶ Part of the offense that ranked No. 11 in first down offense, No. 9 in passing offense, No. 12 in total offense, No. 34 in scoring offense, No. 43 in rushing offense and No. 45 in third-down offense
- ▶ Iron Mountaineer honoree (2014) for excellence in the weight room

2013 (r-Jr.)

- ▶ Started all 12 games at right guard
- ▶ Moved from tackle to guard during the spring
- ▶ Used on a team-high 842 offensive plays
- Saw action on a season-high 86 plays against Oklahoma State
- ▶ Saw action on 85 plays against Georgia State
- ▶ Used on 60 or more plays in nine games
- Used on 70 or more plays in eight games
- ▶ Used on 80 or more plays in five games
- ▶ Helped pave the way for the offense to average 148.7 rushing yards a game
- ▶ WVU had a 1,000-yard rusher for the first time since 2009



2012 (Jr.)

- ▶ Redshirted
- ▶ WVU Scout Team Offensive Champion: Baylor

Junior College

- ▶ Two-year starter for coach Mark Duda at Lackawanna College
- ▶ 2011 NJCAA second team All-American
- ▶ Helped anchor an offense that was ranked No. 23 nationally in 2011, averaging 388.36 yards per game
- ▶ Rushing offense was ranked No. 6, averaging 239 rushing yards per game

High School

- ▶ Played for GAR Memorial High in Wilkes-Barre,
- ▶ Was a three-year and two-way starter
- ▶ Helped lead team to a 26-8 record

Personal

- ▶ Birthday is May 3
- ▶ Son of Mark and Dawn Glowinski
- ▶ One of two children
- ▶ Graduated in December 2014 with a bachelor's degree in multidisciplinary studies
- ▶ Garrett Ford Academic Honor Roll

Brandon Golson

LB, 6-2, 228, r-Sr. St. Matthews, S.C.



2014 (r-Sr.)

- ▶ Played in 24 career games and started 16
- ▶ Played in 12 games and started four in 2014
- ▶ Had 34 tackles, including 23 solo stops, 3.5 sacks, 6.0 tackles for loss and forced a fumble
- ▶ Used on 479 plays, including 438 on defense
- ▶ Used on 50 or more plays in four games
- ▶ Tied for No. 4 on WVU career forced fumble list
- ▶ Registered four solo tackles at Iowa State, including a sack and forced a fumble
- ▶ Career-high five solo tackles against Baylor; also had a sack and a season-high two tackles for loss
- ▶ Finished with five tackles against Oklahoma
- ▶ Had six tackles, including a season-high four unassisted tackles and 1.5 sacks at Maryland
- ▶ Finished with a career-high seven tackles against Alabama
- ▶ Had a career-high five assisted tackles against the Tide



- ▶ Started all 12 games at Buck linebacker
- Finished with 41 tackles, including 31 solo stops, four sacks, seven tackles for loss, five forced fumbles and two pass breakups
- No. 1 in the Big 12 Conference and No. 2 nationally in forced fumbles
- ▶ Tied for No. 15 in the Big 12 Conference in sacks
- Led the Mountaineers with five forced fumbles
- Second on team with four sacks
- ▶ Third on the team with seven tackles for loss
- ▶ Finished with five tackles, including four unassisted, a pass breakup and forced a fumble against Iowa State
- ▶ Had three tackles, including a sack at TCU
- ▶ Set career high in solo tackles (5) and tied career high in total tackles (6) at Kansas State
- ▶ Set career highs in assisted tackles (2) and total tackles (6) at Baylor
- Led WVU with two tackles for loss and one sack vs. Oklahoma State
- ▶ Tallied fourth forced fumble vs. Oklahoma State
- ▶ Recorded two sacks and forced two fumbles at Oklahoma

▶ Tallied four solo tackles and five total tackles vs. William & Mary

2010-11 (Georgia Military)

- ▶ Played two seasons for coach Bert Williams at Georgia Military
- ▶ Played in only four games in 2012 due to injury, registering six tackles, one forced fumble and two fumble recoveries
- ▶ As a freshman, recorded 24 tackles with five tackles for loss, one forced fumble and two fumble recoveries in 2011

High School

- ▶ Played just two seasons of football for coach Walt Wilson at Calhoun County High
- ▶ Named the Orangeburg Times & Democrat Defensive Player of the Year in 2009
- ► First team all-area selection at Calhoun County High
- ▶ Logged 113 tackles and 30 sacks with four forced fumbles, earning all-state honors as selected by The State
- ▶ Selected to play in the Shrine Bowl of the Carolinas and the Offense-Defense All-American Bowl



Personal

- ▶ Birthday is April 1
- ▶ Son of Lavel Murphy and Angie Bowman
- Will graduate with a bachelor'd degree in sociology and anthropology in December 2015

Brandon Golson's Defensive Statistics

<u>Year</u>	GP/GS	T/A/TT	TFL	Sacks	Int.	PBU	FF	FR
2014	12/4	12/11/34	6/23	3.5/18	0	0	1	0
2013	12/12	31/10/41	7/48	4/38	0	2	5	0
Totals	24/16	43/21/75	13/71	7.5/56	0	2	6	0

52 Tanner Grose

LB, 5-11, 212, r-Sr. Princeton, W.Va.



2014 (r-Sr.)

- ▶ Saw limited action, making an appearance against Towson
- ▶ Finished with a solo tackle against the Tigers

2013 (r-Jr.)

- ▶ Did not see game action
- ▶ Academic All-Big 12 Conference Second Team

2012 (r-So.)

▶ Redshirted

2010-11 (West Virginia Wesleyan)

- ▶ Saw action in five of the final six games as a sophomore
- ► Finished with six tackles, including five solo stops
- ▶ Played in one game as a freshman

High School

- ▶ Played linebacker and wide receiver for coach Ted Spadaro at Princeton High
- ▶ Earned Mountain State Athletic Conference honors as a senior

Personal

- ▶ Birthday is September 30
- ▶ Son of Jeff and Tina Grose
- ▶ One of three children
- ▶ Graduated in December 2014 with a bachelor's degree in multidisciplinary studies
- ▶ Big 12 Conference Commissioner's Honor Roll

99 Dontrill Hyman

DL, 6-4, 288, Sr. Warsaw, N.C.



2014 (r-Sr.)

- ▶ Played in 23 career games and started six
- ▶ Played in 11 games and started four
- ▶ Used on 298 plays, including 271 on defense
- Saw action on a season-high 75 defensive plays against Alabama
- ▶ Had 16 tackles, including five unassisted tackles, 0.5 sacks and 2.5 tackles for loss
- ▶ Assisted on a quarterback sack at Oklahoma State, the first of his career
- Missed Kansas and Texas Tech games with knee injury
- ▶ Had three tackles, including one for loss against Oklahoma
- ▶ Finished with a career-high eight tackles vs. Alabama
- Also had a career-high seven assisted tackle against the Tide

2013 (Jr.)

- ▶ Played in 12 games and started two at defensive end
- ▶ Finished with 18 tackles, including eight unassisted tackles and 3.5 tackles for loss
- ▶ Earned starts against Baylor and Texas Tech
- ▶ Made a season high in tackles (6), assisted tackles (5), tackles for loss (2.5) and fumbles recovered (1) vs. Maryland

2011-12 (Hinds CC)

- ▶ Played two seasons for coach Gene Murphy at Hinds Community College
- ▶ Led 2012 squad in sacks (7.5) and forced fumbles (3)
- ▶ Earned 2012 MACJC All-State Second Team honors
- ▶ Also recorded 51 tackles and 4.5 tackles for loss
- ▶ Named to the 2011 NJCAA All-American Second Team
- ▶ Registered 62 tackles, 20.5 tackles for loss, 14 sacks and two forced fumbles
- ▶ Member of the 2011 MACJC All-Region and MACJC All-State First Team

High School

- ▶ Played both ways as a senior at Warsaw High, spending time on offense as a running back
- ▶ Selected to the NCPreps 1A All-State Team and Wilmington Star News
- ▶ All-Area squad as a senior



▶ Tallied 151 total tackles (11.6 tackles per game), including 105 solo stops, during final campaign

Personal

- ▶ Birthday is June 16
- ▶ Son of Jonelle Jacobs
- ▶ One of four children
- ▶ Will graduate with his bachelor's degree in sociology and anthropology in December 2015

Dontrill Hyman's Defensive Statistics

Year	GP/GS	T/A/TT	TFL	Sacks	Int.	PBU	FF	FR
2014	11/4	5/11/16	2.5/9	0.5/5	0	0	0	0
2013	12/2	8/10/18	3.5/12	0	0	1	0	1
Totals	23/6	13/21/34	6/21	0.5/5	0	1	0	1

70 Brandon Jackson

DL, 6-3, 345, Sr. Euclid, Ohio



2014 (Sr.)

- ▶ Did not see any game action
- ▶ Added depth at nose tackle
- ▶ Moved to defensive line in the spring

2013 (Jr.)

▶ Did not see game action

2012 (So.)

- ▶ Added depth at guard
- ▶ Saw action against Marshall

2011 (Fr.)

- ▶ Added depth at guard
- ▶ Did not see any game action

High School

- ▶ Coached by Rick Finotti at St. Edward High
- ▶ Two-year starter for team who went 15-0 as a senior, won the Ohio Division I championship and was ranked No. 13 in the country by USA Today
- ▶ Played left tackle in 2010
- ▶ Participated in the 2010 U.S. Army National Combine

Personal

- ▶ Birthday is April 2
- ▶ Son of Juanita Jackson
- ▶ One of three children
- ▶ Will graduate with his bachelor's degree in journalism in August 2015



48 Michael Molinari

H/K/P, 6-2, 209, r-Sr. Parkersburg, W.Va.



2014 (r-Sr.)

- ▶ Played in 51 career games
- Second season handling the team's kickoffs and holding for extra points and field goals
- Named Academic All-Big 12 First Team
- ▶ 31 touchbacks on the season
- ▶ Eight kickoffs in bowl game for an avg. of 60.1 vards
- Seven kickoffs at Iowa State for 424 yards and a 60.6 avg.
- ▶ Day vs. Cyclones including three touchbacks
- Four kickoffs vs. K-State for 250 yards and a 62.5 avg.
- ▶ 58.2 average with two touchbacks vs. TCU

- ► High kickoff average for the season was 65.8 yards at Oklahoma State
- ▶ Great all-around day at Oklahoma State with seven kickoffs for 458 yards and a 65.4 avg. Day included five touchbacks
- ▶ Seven kickoffs vs. Baylor for 435 yards and a 62.1 average
- Seven kickoffs at Texas Tech for a 61.4 avg. with four touchbacks
- ➤ Seven kickoffs vs. Kansas for 442 yards and a 63.1 average
- Seven kickoffs vs. Oklahoma with four touchbacks
- ▶ Six kickoffs at Maryland for 379 yards (63.2) with three touchbacks
- ▶ Nine kickoffs vs. Towson for 547 yards, a 60.8 avg. with two touchbacks
- ▶ Six kickoffs vs. Alabama for 388 yards (64.7 avg.) and two touchbacks

2013 (r-Jr.)

- ▶ Academic All-Big 12 Conference First Team
- ► Handled kickoffs and was one of the team's punters
- Averaged 63.2 yards on 43 kickoffs with 14 touchbacks
- ▶ WVU Special Teams Champion: Oklahoma State

2012 (r-So.)

- ▶ Academic All-Big 12 Football First Team
- ► Served as the team's holder for field goals and extra points
- ▶ Added depth at punter

2011 (r-Fr.)

- ▶ One of the team's punters
- ▶ Also served as the team's holder on field goals and extra point attempts
- Averaged 37.2 yards on 30 punts with a long of 58
- ► Had 11 punts downed inside the opponent's 20-yard line
- ▶ Special Teams Champion: Connecticut

2010 (Fr.)

▶ Redshirted

High School

- ▶ Played running back, kicked field goals, punted and played safety for coach Jon Bolen at Parkersburg South High
- ▶ Earned second team all-state honors as a senior and honorable mention as a junior
- Voted North MVP in the North-South All-Star Game
- ▶ Played in the BACF All-Star Game



Personal

- ▶ Birthday is March 15
- ▶ Son of Serge and Cindy Molinari
- ▶ One of four children
- ▶ Both sisters played soccer at WVU
- Graduated in December 2014 with a bachelor's degree in sport management
- ▶ Recipient of Big 12 Conference's Dr. Prentice Gautt Postgraduate Scholarship
- Nominated for the Burlsworth Trophy, recognizing college football player who began his career as a walk-on
- ▶ Garrett Ford Academic Honor Roll
- ▶ Dean's List
- ▶ Big 12 Commissioner's Honor Roll
- ▶ Big East Academic All-Star

Michael Molinari's Kickoff Statistics

<u>Year</u>	Kickoffs	<u>Yards</u>	Avg.	<u> </u>
2014	84	5.168	61.4	31
2013	54	3,412	63.2	14
<u>Totals</u>	138	8,580	62.2	45

Michael Molinari's Punting Statistics

<u>Year</u>	Punts	Yards	Avg.	La	TB	FC	50+	I-20
2012	1	31	31.0	31	0	0	0	0
2011	30	1.116	37.2	58	2	5	11	1
Totals	31	1,147	37.0	58	2	5	11	1

15 Logan Moore

QB, 5-11, 198, r-Sr. Fairmont, W.Va.



2014 (r-Sr.)

- ▶ Played in 18 career games at West Virginia
- ▶ Added depth at quarterback
- ▶ Transferred to WVU two years ago as a quarterback
- ▶ Moved to wide receiver in 2013 and moved back to quarterback in 2014 spring
- ▶ Valuable special teams performer who can also play receiver and quarterback
- ▶ Played in eight games in 2014
- ▶ Saw action on 13 offensive plays in 2014 and 78 on special teams for a total of 91 on the season
- ▶ Season high 14 plays on special teams at Maryland
- ▶ Season high 13 plays on offense as a receiver vs. Towson



2013 (r-Jr.)

▶ Played in 10 games, adding depth at receiver and primarily on special teams

2012 (Jr.)

- ▶ Redshirted to complete transfer requirements
- ▶ Offensive Scout Team Champion: Texas, Iowa State as a quarterback

Fairmont State 2011 (So.)

- ▶ When he left FSU, he was fourth in school history in passing yards (3,546), third in career TDs (31), fourth in total offense (4,324) and fifth in completions (277)
- ▶ Two-year starting quarterback for the Falcons
- ▶ All-WVIAC honorable mention recognition
- ▶ Passed for 1,672 yards with 13 touchdowns and 12 interceptions
- ▶ Second in the league in rushing yards among quarterbacks
- Fifth in the WVIAC in total offense per game (209.8)

2010 (Fr.)

- ▶ Engineered one of the top seasons for a freshman quarterback in school history
- ▶ WVIAC Offensive Freshman of the Year
- Threw for 1,874 vards and 18 touchdowns
- ▶ The 1,874 passing yards ranked 10th for a single season in school history
- ► The 18 TDs ranked sixth-most in school history for a single season
- ► Had 2,226 yards of total offense on the year (sixth-most in a single season at FSU)
- ▶ Second in NCAA Division II among freshman in total offense per game (200.91)
- ▶ Had five games of at least two TD passes, including a pair of four TD passing games

High School


- ▶ All-time leading passer at Fairmont Senior
- ▶ Passed for 2,572 yards and 31 TDs as a senior
- ▶ NCAC Player of the Year
- ► First team all-state quarterback and WBOY Athlete of the Year
- As a junior, threw for 2,082 yards and 21 TDs
- ▶ Second team all-state pick
- ▶ Finished his career with 6,286 yards and 68 TDs

Personal

- ▶ Birthday is February 19
- ▶ Son of Steve and Barbara Moore
- ▶ Youngest of three children
- ▶ Will graduate with his bachelor's degree in business and economics in May 2015

4 Shaquille Riddick

DL, 6-6, 242, r-Sr. Akron. Ohio



2014 (r-Sr.)

- ▶ Big 12 Conference Newcomer of the Year (Coaches)
- ▶ All-Big 12 Conference Honorable Mention (Coaches)
- ► Transferred to WVU after graduating from Gardner-Webb during 2014 summer
- ▶ Played in 12 games and started seven
- ▶ Used on 517 plays, including 470 on defense
- ▶ Saw action on 30 or more plays in nine games
- ▶ Season-high 59 plays at Texas Tech
- ▶ Big 12 Defensive Newcomer of the Year
- ▶ Tied for No. 6 in the Big 12 Conference in sacks
- ▶ No. 20 in the Big 12 in tackles for loss
- ▶ Led the Mountaineers in sacks (7) and was second in tackles for loss (11)
- ▶ Also finished with 27 tackles, including 24 unassisted tackles
- ▶ Registered a three-yard tackle for loss against Texas A&M in the Liberty Bowl
- ▶ Had two solo tackles, including a sack at lowa State

- ▶ Finished with two solo tackles at Texas, including one for loss
- ▶ Tied for the team lead in tackles against TCU with a career-high seven tackles, including a tackle for loss
- ▶ Registered his sixth sack of the season at Oklahoma State
- ▶ Walter Camp Football Foundation National Defensive Player of the Week for his performance against Baylor
- ▶ Big 12 Defensive Player of the Week
- ▶ Finished with a game-high three sacks and four tackles for loss against Baylor; also had five tackles, including four solo stops
- ▶ Season-high four solo tackles, including a four yard sack at Texas Tech
- ▶ Earned his first start against Kansas
- ▶ Saw first action for WVU against Alabama
- ▶ Recorded his first sack against Towson

Gardner-Webb 2013 (Jr.):

- ▶ FCS All-America at defensive end by eight different services
- ▶ Finished fifth in voting for the Buck Buchanan Award – given annually to the top defensive player in FCS
- ▶ FCS Co-Performer of the Year at Defensive End by College FB Performance Awards
- ▶ All-Big South Conference First Team
- ▶ Played in 11 games and started 10 and had a team-leading 8.5 sacks, 19 tackles for loss and 17 guarterback hurries



- ▶ No. 2 nationally in tackles for loss and No. 19 in sacks
- ▶ No. 1 in the Big South Conference in sacks and tackles for loss and No. 11 in tackles
- ▶ Third on the Bulldog defense with 67 tackles, including 31 unassisted tackles, a forced fumble and a pass breakup

2012 (So.):

- ▶ Played in 11 games and made six starts at defensive end
- ▶ Had 37 total tackles, 6.5 tackles for loss and 2.0 sacks

2011 (Fr.):

- ▶ Played in eight games, seeing action on special teams and as a reserve defensive end
- ▶ Finished the year with six total tackles

High School:

- ▶ Played defensive line for coach Ricky Powers at Buchtel (Ohio) High
- ▶ Earned honorable mention Associated Press All District honors in 2010, collected 75 tackles and 10 sacks

Personal:

- ▶ Birthday is March 12
- ▶ Son of Mike and Mia O'Hara, one of two children
- ▶ Graduated from Gardner-Webb with a bachelor's degree in business administration in summer 2014 and is studying communications at WVU


Shaguille Riddick's Defensive Statistics

 Year
 GP/GS
 T/A/TT
 TFL
 Sacks
 Int.
 PBU
 FF
 FR

 2014
 13/8
 24/3/27
 11/55
 7/47
 0
 0
 0
 0

2 Dreamius Smith

RB, 6-0, 217, Sr. Wichita, Kan.



2014 (r-Sr.)

- ▶ Played in 25 career games and started four
- ▶ Played in 13 games and started one in 2014
- ▶ Third-leading rusher for WVU with 80 carries for 462 yards and five touchdowns; had 11 catches for 41 yards
- ▶ Led WVU with a rushing average of 5.6 yards per carry
- ▶ Saw action on 219 offensive plays in 2014



- ▶ Finished with a career-long reception of 13 yards against Kansas State
- ▶ Led WVU in rushing at Texas with a career high 100 yards on 10 carries, including a season long carry of 62 yards
- ▶ Finished with a career-high four catches for 20 yards vs. UT with a career-long catch of 11 yards
- Continued to produce off the bench against TCU, finishing with a team-best 70 yards on 12 carries, including a season-long run of 50 yards; run was WVU's longest run from scrimmage this season
- ▶ Capped drive that included 50-yard run with a five-yard touchdown, his third score in three straight games
- ▶ Huge off the bench at Oklahoma State, finishing with a season-best 72 rushing yards on five carries; scored second TD in as many games
- ▶ Season-high in carries (13) for 60 yards against Baylor; scored second touchdown of the season
- Registered a season-long run of 14 yards against Kansas
- ▶ Finished with a season-high 38 yards rushing against Oklahoma, and tallied first touchdown of season
- ▶ At Maryland, gained 24 yards rushing on seven attempts



2013 (Jr.)

- ▶ Enrolled at West Virginia in January
- ▶ Transferred to West Virginia from Butler CC
- ▶ Played in 12 games and started three
- ▶ No. 2 on the team in rushing yards with 494 on 103 carries
- ▶ Had five touchdowns and a long run of 75 yards
- ▶ Against Texas Tech, earned a career- and game best 89 yards on the ground, including two scores
- ▶ Tallied 26 yards on the ground at Baylor
- ▶ Broke free for a game-long run of 51 yards vs. Maryland, WVU's third-longest play from scrimmage in 2013; finished with a game-best 74 yards rushing
- ▶ Netted a 10-yard TD run vs. Georgia State and finished with 60 yards rushing on 12 attempts
- ▶ Finished with 77 yards at Oklahoma, including a game-long 75 yard touchdown run
- ▶ Earned starting nod in WVU debut vs. William & Mary and gained 40 yards rushing on 12 carries

2011-12 (Butler CC)

- ▶ Played two seasons for coach Troy Morrell at Butler CC
- ▶ 2012 All-KJCCC First-Team Offense
- ▶ Finished the season with 984 yards on 120 carries and 17 touchdowns
- ▶ Added 16 receptions for 179 receiving yards and two touchdowns
- ▶ Served as a backup in 2011, rushing for 690 yards on 100 carries with nine touchdowns

High School

- ▶ Played for coach Rick Wheeler at Wichita Heights High
- ▶ Named to the Kansas 6A All-State First Team by the Wichita Eagle
- ▶ Named to the Wichita Eagle's Top 11 football team
- ▶ Career numbers included 320 rushes for 3,288 yards and 54 scores

Personal

- ▶ Birthday is September 8
- ▶ Son of Mary Chiles
- ▶ Will graduate with his bachelor'd degree in multidisciplinary studies in May 2015

Dreamius Smith's Rushing Statistics

<u>Year</u>	GP/GS	Att.	<u>Yards</u>	Ava.	TD	Lona
2014	13/1	80	451	5.6	5	62
2013	12/3	103	494	4.8	5	75
Totals	25/4	183	945	7.3	10	75

Dreamius Smith's Receiving Statistics

Year	GP/GS	No.	Yards	Ava,	TD	Lona	
2014	13/1	11	41	3.7	0	13	
2013	12/3	2	11	5.5	0	9	
Totals	25/4	13	52	4.0	0	13	

47 Jewone Snow

LB, 6-1, 236, r-Sr. Canton, Ohio




2014 (r-Sr.)

- ▶ Played in 36 career games and started seven in 2011
- ▶ Added depth at the Mike linebacker position
- ▶ Also used on special teams
- ▶ Played in all 12 games
- ▶ Tallied two total tackles
- ▶ Saw time on a season-high 33 plays against Towson
- ▶ Played 30 snaps at Maryland and against Oklahoma
- ▶ Logged time in 29 plays against Kansas and at Texas Tech
- ▶ Assisted on a tackle against Alabama and saw time in 24 plays

2013 (r-Jr.)

- ▶ Played in nine games
- ▶ Added depth at Will linebacker
- ▶ Used primarily on special teams
- ▶ Finished with four solo tackles and a blocked punt against Texas that went for a safety



- ▶ Season-high two solo tackles against lowa State
- ▶ WVU Defensive Scout Team Champion: Georgia State

2012 (r-So.)

▶ Played in four games at Sam linebacker before shoulder injury ended his season

2011 (r-Fr.)

- ▶ Played in 11 games and started seven at middle linebacker
- ▶ Registered seven tackles against Pitt; career high one sack
- ▶ Tied for a game high with seven assisted tackles at Rutgers
- Recorded a game-high eight tackles at Syracuse and tied for a game high and set season-high mark with six solo tackles
- ▶ Made first career start against Bowling Green
- ▶ Had a game-changing 83-yard fumble return against UConn; also registered seven tackles, assisted on a sack and assisted on a tackle for loss
- ▶ Had a personal-best and team-high nine tackles and assisted on a tackle for loss against Bowling Green; also had a game-high six assisted tackles

2010 (Fr.)

- ▶ Redshirted
- ▶ Scout Team Champion: Louisville

High School

- ► Coached by Ron Johnson at Canton McKinley High
- ▶ Two-time Associated Press Division I all-Ohio linebacker
- ▶ Played in the Ohio-Pennsylvania Big 33 All-Star Game
- ▶ Played in the North-South All-Star Game

Personal

- ▶ Birthday is October 6
- ▶ Son of former Michigan standout Garland Rivers and Linda Snow-Rivers
- ▶ Nephew of former Michigan State standout Percy Snow and NBA standout Eric Snow
- ► Graduated with a bachelor's degree in sociology and anthropology in May 2014
- ▶ Garrett Ford Academic Honor Roll

Jewone Snow's Defensive Statistics

<u>Year</u>	GP/GS	T/A/TT	TFL	Sacks	Int.	PBU	FF	FR
2014	13/0	1/1/2	0	0	0	0	0	0
2013	9/0	4/0/4	0	0	0	0	0	0
2012	4/0	1/0/1	0	0	0	0	0	0
2011	11/7	18/24/42	2/7	1.5/6	0	0	0	1/83
Totals	37/7	24/25/49	2/7	1.5/6	0	0	0	1/83

67 Quinton Spain

OL, 6-4, 332, r-Sr. Petersburg, Va.



2014 (r-Sr.)

- ▶ Played in 50 career games and started 38
- ▶ Started all 12 games in which he played in 2014
- ▶ All-Big 12 First Team (ESPN.com)
- ▶ All-Big 12 Second Team (AP) and All-Big 12 Honorable Mention (coaches)
- ▶ Used on 1,084 plays, including 1,009 offensive plays
- ▶ Missed the Iowa State with an injury
- ▶ Season-high 108 plays at Maryland
- ▶ Saw action on 70 or more offensive plays in 11 games
- Used on 80 or more offensive plays in eight games
- ► Named WVU Offensive Player of the Game (Kansas)
- ▶ Helped pave the way for the offense to average 499.8 yards per game of total offense, 33.5 points per game, 182.8 rushing yards and 317.0 passing yards

▶ Part of the offense that ranked No. 11 in first down offense, No. 9 in passing offense, No. 12 in total offense, No. 34 in scoring offense, No. 43 in rushing offense & No. 45 in third-down offense

2013 (r-Jr.)

- ▶ All-Big 12 Conference Third Team (Phil Steele)
- ▶ All-Big 12 Conference Honorable Mention (Coaches)
- ▶ Started all 12 games, first four at left tackle, final eight at left guard
- ▶ Used on 791 offensive plays, second most on offense
- ▶ Saw action on a season-high 91 plays against Oklahoma State
- ▶ Saw action on 82 plays against Texas
- ▶ WVU Offensive Champion: TCU
- ▶ Used on 50 or more plays in 10 games
- ▶ Used on 60 or more plays in six games
- ▶ Used on 70 or more plays in five games
- ▶ Used on 80 or more plays in four games
- ▶ Helped pave the way for the offense to average 148.7 rushing yards a game
- ▶ WVU had a 1,000-yard rusher for the first time since 2009

2012 (r-So.)

- ▶ Started all 13 games at left tackle
- ▶ Played both tackle and guard positions
- Saw action in 967 of 998 offensive plays in 2012



- ▶ Finished year No. 2 on line with 57.5 knockdowns
- ▶ Played all 72 offensive downs at Iowa State and earned three knockdowns
- ▶ Finished with four knockdowns on 82 plays vs. Oklahoma
- ▶ Tallied five knockdowns on 91 plays at Oklahoma State
- ▶ Earned a team-best seven knockdowns on 90 plays against TCU
- Had two knockdowns on 62 plays vs. Kansas State
- ▶ Netted four knockdowns at Texas Tech and saw time on 91 plays
- ▶ Had four knockdowns on 77 offensive plays at Texas
- Saw time on 84 plays in Baylor win and registered five knockdowns, the second-best team mark
- ▶ Earned time on 69 plays in Maryland game and had five knockdowns
- ▶ Saw action on 68 plays against JMU and registered two knockdowns
- ▶ Tallied a team-best 10.5 knockdowns against Marshall

2011 (r-Fr.)

- ▶ Added depth at both tackle positions
- ▶ Played in 13 games and started one at USF
- ▶ Saw action on 266 plays, mostly in a reserve role
- ▶ Only allowed one sack the entire season
- ▶ Saw action in 30 or more plays in four games
- ▶ Season-high 44 plays against Connecticut
- ➤ Saw time on 15 plays against Clemson in the Orange Bowl and tallied one knockdown
- Finished with 15 knockdowns for 2011
- ▶ Season-high three knockdowns at Rutgers
- ▶ Two knockdowns against Pitt and Connecticut

2010 (Fr.)

Redshirted

High School

- ▶ Coached by Michael Scott at Petersburg High
- ▶ Played in the U.S. Army All-American game
- ▶ Scored four touchdowns as a fullback on goal line packages
- ▶ Collected 103 tackles as a defensive tackle and forced seven fumbles and recovered five; also recorded 23 tackles for loss, five sacks and had seven games with 10 or more tackles

Personal

- ▶ Birthday is August 7
- ▶ Son of Tracey Spain
- Graduated with his bachelor's degree in multidisciplinary studies in August 2014



37 Wes Tonkery LB, 6-2, 223, r-Sr.

S C C

Bridgeport, W.Va.

2014 (r-Sr.)

- Voted permanent team captain by the coaching staff
- ▶ Ed Pastilong Award winner for outstanding ability both on and off the field and in the community
- ▶ Played in 39 career games and started 13
- ▶ Started all 12 games in which he played in 2014
- ▶ AutoZone Liberty Bowl Scholar Athlete
- ▶ Third-leading tackler on the team with 69 tackles, including 45 unassisted tackles, 2.5 sacks, 10.5 tackles for loss, four pass breakups and an interception
- ▶ Tied for No. 30 in the Big 12 Conference in tackles
- ▶ Finished with seven tackles, including 2.5 tackles for loss and six solo stops against Texas A&M in the Liberty Bowl


- ▶ Led the Mountaineers with 12 tackles at lowa State, including six solo stops, a sack and 1.5 tackles for loss
- ▶ Three tackles against Kansas State, including two solo stops and a tackle for loss
- Six tackles against TCU, including five unassisted tackles
- ▶ Four tackles, including three solo tackles and assisted on a tackle for loss at Oklahoma State
- ▶ Team-high eight tackles against Baylor; including tying a season-high six solo stops and had a tackle for loss
- ▶ Also had a pass breakup against Baylor
- ▶ Finished with five tackles, including four solo stops, a 14-yard sack and two pass breakups against Kansas
- ▶ Registered eight tackles against Oklahoma
- ▶ Had a career-high six solo tackles against OU
- ▶ Led the Mountaineers with 1.5 tackles for loss vs. Oklahoma
- ► Finished with WVU's interception against the Sooners
- ▶ Missed the Maryland game with a leg injury
- ▶ Had a team-high five tackles against Towson
- ▶ Also finished with a team-high 1.5 tackles for loss vs. Towson
- Finished with a career-high nine tackles against Alabama
- ▶ Also had a career-high seven assisted tackles vs. the Tide

2013 (r-Jr.)

- ▶ Awarded the first annual Curtis Jones Jr. Achievement Award for demonstrating excellence in all areas of his college career
- ▶ Academic All-Big 12 Football Second Team
- ▶ Played in five games until sustaining seasonending hand injury at Baylor
- ▶ Saw action at Spur linebacker
- ▶ Also used on special teams
- ▶ Finished with nine tackles, including six solo stops
- ▶ Set a career high with four tackles at Oklahoma

2012 (r-So.)

- ▶ Added depth at Star linebacker
- Moved from safety to Star in the new 3-4 defensive scheme
- ▶ Finished with 10 tackles, including seven solo stops, assisted on a tackle for loss, had an interception and a pass breakup
- ▶ Tied a season best with one assisted tackle and had two total tackles against Kansas State
- ▶ Had first interception of career against Maryland



2011 (r-Fr.)

- ▶ Added depth at bandit safety and was used on special teams
- ▶ Played in nine games and started one the Orange Bowl against Clemson
- ▶ Two solo tackles against Pitt and Norfolk State

2010 (Fr.)

▶ Redshirted

High School

- ▶ Coached by Bruce Carey at Bridgeport High
- ▶ 2009 first team all-state defense
- ▶ 2008 first team all-state offense
- ▶ Helped lead Bridgeport to a 32-5 record in three seasons

Personal


- ▶ Birthday is November 29
- ▶ Son of Brian and Sherri Tonkery
- ▶ One of three children
- Graduated in December 2014 with a bachelor's degree in industrial engineering
- ▶ Garrett Ford Academic Honor Roll
- ▶ Big East Academic All-Star

Wes Tonkery's Defensive Statistics

<u>Year</u>	GP/GS	T/A/TT	TFL	Sacks	Int.	PBU	FF	FR
2014	12/12	45/24/69	10.5/44	2.5/28	1/0	4	0	0
		6/3/9						
2012	13/0	7/3/10	0.5/3	0	1/1	1	0	0
2011	9/1	4/0/4	1/3	0	0	0	0	0
Totals	39/13	62/30/92	12/50	1.5/6	2/1	5	0	0

9 Clint Trickett

QB, 6-2, 186, r-Sr. Tallahassee, Fla.



2014 (r-Sr.)

- ▶ Davey O'Brien Award Semifinalist
- ▶ Played in 19 career games and started 18 at WVU before retiring before the Liberty Bowl due to injuries
- ▶ Started all 11 games in which he played in 2014
- ▶ Completed 281-of-419 passes for 3,285 yards and 18 touchdowns
- ▶ Saw action on 885 plays in 2014
- ▶ Ranked No. 3 in the conference, No. 10 in the NCAA, in passing yards per game
- ▶ No. 1 in the Big 12 in completion percentage and in completions per game; ranked No. 6 in the NCAA in completions per game and No. 11 in percentage
- ▶ Ranked No. 4 in the Big 12, No. 33 nationally, in passing efficiency
- ▶ Ranked No. 4 in the Big 12, No. 21 nationally, in total offense



- ▶ Ranked No. 22 in the nation, No. 4 in the conference, in passing yards
- ▶ Ranked No. 4 in the Big 12, No. 54 nationally, in passing touchdowns
- ▶ Finished career at No. 4 on WVU's single-season passing yards chart (3,285)
- ▶ No. 3 on WVU's single-season list for completions
- ▶ No. 4 on WVU's single-season chart for total offense
- ▶ No. 8 on WVU's single-season passing touchdown list
- ▶ No. 2 on WVU's career interception avoidance list (.026)
- ▶ No. 4 on WVU's career completion percentage (.620) list
- ▶ No. 6 on WVU's career passing efficiency chart (132.4)
- ▶ No. 7 on WVU's career completions list
- No. 8 on WVU's career passing yards chart
- ▶ Threw multiple touchdowns in six games in 2014
- ▶ Threw for 300 or more yards in eight straight games, dating back to 2013, a WVU record; streak snapped at Oklahoma State
- ▶ Threw at least one TD pass in every game but two in 2014 (at Texas, vs. Kansas State) and in 11 straight games dating back to 2013
- ► Knocked out of Kansas State game with injury; threw for 112 yards before early exit
- ▶ Completed 36-of-49 for 248 yards and a touchdown at Texas; tied his season-high in attempts
- ▶ Opened the TCU game with a four-minute drive that ended with a 23-yard scoring toss to Mario Alford, his 18th TD pass of the season
- ▶ Threw for two scores at Oklahoma State, including career-long TD pass of 79 yards to Mario Alford
- ▶ Completed 23-of-35 passes for 322 yards and three touchdowns against No. 4 Baylor; long of 42 yards
- ▶ Threw for two scores in comeback win at Texas Tech, including a 56-yard connection with Jordan Thompson
- ▶ Finished with 302 yards on 20 completions against Kansas, including a 63-yard TD toss to Kevin White, the second-longest scoring play of 2014
- ▶ Threw for 376 yards on 25 completions against Oklahoma, including a season-long 68 yard touchdown pass to Kevin White; finished with two passing TDs
- Named National Offensive Player of the Week by Walter Camp Football Foundation and Athlon Sports for Maryland game performance.



- ▶ Finished with 511 passing yards at Maryland, the second-best single-game performance by a Mountaineer quarterback
- ▶ At Maryland, became first WVU QB since Geno Smith against Baylor in 2012 to throw for at least 500 yards and four touchdowns in a single game
- ▶ At least 20 first-half completions in back-to-back games (24 vs. Towson, 20 at Maryland)
- ▶ Completed 35 passes against Towson, the best number for a WVU QB since 2012
- ▶ Had 24 first-half completions against the Tigers, the best for a WVU QB since 2012
- ▶ Completed 29 passes for a career-high 36 yards against Alabama; day included a 19-yard touchdown to Kevin White
- Missed entire spring after having offseason shoulder surgery

2013 (r-Jr.)

- ▶ Transferred to West Virginia in May from Florida State
- ▶ Played in eight games and started seven at guarterback
- Sustained shoulder injury during the Oklahoma State
- ▶ Completed 123-of-233 passes for 1,605 yards and seven touchdowns
- ▶ Long completion of 76 yards against Iowa State
- ▶ Threw for 250 or more yards in four games
- Season-high 356 yards and two touchdowns against lowa State

- ▶ Completed 25 passes and threw for 267 yards and two touchdowns at TCU
- ► Had 27 completions and passed for 254 yards and a touchdown against Texas Tech
- Named WVU Offensive Player of the Week for Oklahoma State
- ▶ Earned first start in a Mountaineer uniform vs. Oklahoma State and completed 24 passes for 309 yards and one touchdown
- Made Mountaineer debut vs. William & Mary and saw action in two series

Florida State 2012 (r-So.)

- ▶ Played in eight games as backup quarterback, helping Florida State finish with a 12-2 record, the Atlantic Coast Conference Championship and the Orange Bowl Championship
- Completed 16 of his first 20 passes over three games (Murray State, Savannah State, Wake Forest)
- ▶ Finished the season completing 22-of-34 (64.7) for 272 yards
- ▶ Did not throw a touchdown or interception

2011 (r-Fr.)

- ▶ Put up prolific numbers in his first season seeing action in nine games with two starts (Clemson, Wake Forest)
- ▶ First career pass was a 28-yard touchdown to Rashad Greene vs. Louisiana-Monroe

- ▶ Connected on two more touchdowns with Greene the next week versus Charleston Southern, including a 69-yarder
- ▶ Forced into expanded game action for first time in his career versus then No. 1 Oklahoma, following EJ Manuel's shoulder injury
- ▶ Came on in relief of Manuel in the third quarter against the Sooners, finishing 7-of-15 for 134 yards with one touchdown and one interception
- ▶ His touchdown versus the Sooners was a 56 yard bomb to Greene
- ▶ Threw for 336 yards and three touchdowns with one interception in his first career start the following week at Clemson and connected with Greene on a touchdown for the fourth straight week
- ▶ Named ACC Rookie of the Week after his performance versus the Tigers
- ▶ Earned his second career start at Wake Forest
- ▶ Recognized with one of two academic awards for the sophomore class at the team's annual banquet



2010 (Fr.)

- ▶ Redshirted
- ▶ Earned an academic achievement award at the football banquet for having one of the top GPAs for his class

High School

- ▶ Played for coach Casey Weldon at North Florida Christian, helping lead them to a 29-6 three-year record
- ▶ Earned All-Big Bend honors as a senior
- In three seasons amassed more than 5,300 passing yards and tossed 59 touchdown passes for the perennial small school state power
- ▶ Member of the Florida Super 75 list by the Florida Times-Union and was rated the No. 3 quarterback
- No. 8-rated quarterback in Florida by Bill Buchalter of the Orlando Sentinel
- ▶ Member of the SuperPrep All-America 290 as the 10th-rated quarterback nationally
- ▶ Earned first-team 1A/1B All-State honors as a junior after throwing for more than 2,400 yards, 68 percent of his passes and 25 touchdowns
- ▶ Won a state championship as a sophomore
- ▶ Graduated early from high school with a 3.8 GPA

Personal

- ▶ Birthday is March 19
- ▶ Son of Rick and Tara Trickett
- ▶ Father, Rick, is a former Mountaineer and current Florida State offensive line coach
- ▶ One of three children
- ▶ Graduated from Florida State in three years with a bachelor's degree in social sciences
- ▶ Will graduate with his master's degree in communication studies in May 2015
- ▶ Garrett Ford Academic Honor Roll
- ▶ Big 12 Conference Commissioner's Honor Roll

Clint Trickett's Passing Statistics

<u>Year</u>	Games	C/A	Pct.	Yards	TD	Int.	Long
2014	11/11	281/419	.671	3.285	18	10	79
2013	8/5	123/233	.528	1,605	7	7	76
Totals	19/16	404/652	.620	4,890	25	17	79

Charting Clint Trickett's Completions

<u>rear</u>	Yards/ Iouchdowns						
	1-19	20-40	41-60	61-80	81-100	TD	Lona
2014	238/6	33/6	7/3	3/3	0	18	79
2013	103/2	16/5	3/0	1/0	0/0	7	76
Totals	341/8	49/11	10/3	4/3	0	25	79

11 Kevin White

WR, 6-3, 210, r-Sr. Plainfield, N.J.



2014 (r-Sr.)

- ▶ First Team All-American (AFCA, Sporting News, Athlon's, CBSSports, SBNation, Sports on Earth)
- Second Team All-American (Associated Press, USA Today, Walter Camp, College Sports Madness, Sl.com)
- ▶ All-Big 12 Conference First Team (AP, Coaches, ESPN.com)
- ▶ West Virginia Offensive MVP
- ▶ Biletnikoff Award Finalist
- ▶ Maxwell Award Semifinalist
- ▶ Played in 24 career games and started 22
- ▶ Started all 13 games in 2014
- ▶ Led the Mountaineers in receiving with 109 catches for 1,447 yards and 10 touchdowns
- ▶ Saw action on 1,051 plays in 2014, including 1,045 offensive plays
- ▶ Season-high 107 plays at Maryland
- ▶ First player in the nation in 2014 to surpass 1,000 yards receiving

- ▶ Ranked No. 6 in the NCAA in receiving yards, No. 8 in receiving yards per game; No. 2 in the Big 12 in receiving yards and No. 3 in receiving yards per game
- ▶ Ranked No. 6 in the NCAA, No. 1 in the Big 12, in receptions per game
- ▶ Ranked No. 5 in the Big 12, No. 19 nationally, in receiving touchdowns
- ▶ Ranked No. 9 in the Big 12, No. 66 nationally, in all-purpose yards
- ▶ Eclipsed his 2013 totals in the first four games
- ▶ Started season with seven straight 100-yard receiving games; was the longest-active streak in the NCAA and a WVU record; streak broken at Oklahoma State
- ▶ No. 2 on WVU's single-season receiving list
- ▶ No. 3 on WVU's single-season reception chart
- ▶ No. 8 on WVU's career reception chart
- ▶ No. 9 on WVU's career receiving yards list
- ▶ Tied for No. 11 on WVU's career list for touchdown receptions
- ▶ Owns the WVU senior class receiving record with 1,447 yards; previous record was 1,289 (Tavon Austin, 2012)
- ▶ Ranked No. 2 on WVU's senior class receptions list with 109 catches
- ▶ Earned WVU Offensive MVP honors at the Liberty Bowl with seven catches for 129 yards and a touchdown against Texas A&M
- ▶ Hauled in four catches for 48 yards at lowa State, pushing his season receiving total to 1,318 and giving him the WVU senior class receiving record





- ▶ After a two-game drought, caught ninth TD of the season against Kansas State on a seven-yard toss from Skyler Howard
- School-record and game-high 16 catches for a game high 132 yards at Texas; long of 21 yards
- ▶ Made three catches at Oklahoma State count, catching game-opening 19-yard TD reception and finishing with 9.0 yards-per-catch average
- ▶ Had eight catches for 132 yards and two touchdowns against Baylor; long catch of 37 vards
- ▶ Finished with 13 catches at Texas Tech, one short of the WVU record, for a game-best 123 receiving yards
- Owned four double-digit reception games for 2014
- ▶ Had 100 yards receiving by the end of the first quarter against Kansas and finished with a game-best 132 yards, averaging 22.0 yards per catch
- ▶ Day against Jayhawks including a 63-yard touchdown reception, giving him TD catches of 60+ yards in consecutive games

- ▶ Prior to Kansas game, caught 10 or more passes in three straight games; first Mountaineer since Tavon Austin in 2012 to have at least three consecutive games with 10 or more receptions
- ▶ Finished with a game-best 173 receiving yards on 10 catches against Oklahoma, including a career-long 68-yard reception for the team's first score; Mario Alford also had a 100-yard receiving game against OU, giving WVU back-to-back double 100-yard receivers for the first time 2011
- ▶ First career double-digit reception game against Towson; first Mountaineer to cattch 10 or more passes since 2012
- ▶ Career-high 216 receiving yards at Maryland was third-best single-game performance in Mountaineer history 413 catches at Maryland was second-best single-game performance in WVU history
- ▶ One part of two 100-yard receivers (Alford) against Maryland; first duo to finish with 100+ receiving yards since 2012, and 15th pair in school history
- Scoring catch at Maryland came on a thencareer long 44-yard reception
- ▶ Caught a team-best nine catches for a game best 143 yards against Alabama; both marks were career highs
- ▶ Day against Crimson Tide included a 19-yard touchdown reception

2013 (Jr.)

- ▶ Enrolled at West Virginia in January
- ▶ Transferred to WVU from Lackawanna College
- ▶ Played in 11 games and started nine at wide receiver
- ▶ Finished with 35 receptions for 507 yards, an average of 14.5 yards per game
- ▶ Had five touchdowns and a long of 43 yards
- Registered five or more catches in four games, including seven against Oklahoma and Baylor
- ▶ Ranked No. 15 in the Big 12 Conference in receiving yards per game, No. 21 in receiving yards and No. 18 in receptions per game
- ▶ Caught his second touchdown in as many games with a 17-yard reception against lowa State
- ▶ Scored his fourth touchdown of the season at Kansas
- ▶ Made five receptions for 89 yards, including a long of 31 yards against Texas
- ▶ Caught a season-long catch of 43 yards at Kansas State, making it two consecutive games with at least one 40-plus yard reception
- ▶ Recorded WVU's first 100-yard receiving performance of season with a team and season best 130 yards on a game- and season-high seven catches at Baylor



- ▶ Night at Baylor included a season-high two touchdowns
- Scored first touchdown of WVU career vs. Oklahoma State, hauling in a 17-yard pass
- ▶ Caught two passes vs. Georgia State
- ▶ Made his first appearance in a Mountaineer uniform at Oklahoma
- ▶ Finished with a game-high seven catches for a game-high 80 yards at Oklahoma; long reception of 19 yards
- ▶ Missed the season opener with a shoulder injury

2011-12 (Lackawanna College)

- ▶ Played two seasons for coach Mark Duda at Lackawanna College
- ▶ Made 36 receptions, totaling 535 yards and six touchdowns in 2012

High School

- ▶ Played for coach Joe Bottighlieri at Emmaus High
- ▶ An All-Lehigh Valley Athletic Conference as a receiver and defensive back as a senior

Personal

- ▶ Birthday is June 25
- ▶ Son of Kevin and Tammy White
- ▶ Graduated in December 2014 with a bachelor's degree in multidisciplinary studies

Kevin White's Receiving Statistics

<u>Year</u>	GP/GS	No.	Yards	Avg,	TD	Long	
2014	13/13	109	1.447	13.3	10	68	
2013	11/9	35	507	14.5	5	43	
Totals	24/22	144	1,954	13.6	15	68	

27 Maurice Zereoue

RB, 5-8, 200, r-Sr. Hempstead, N.Y.



2014 (r-Sr.)

- ▶ Did not see game action
- ▶ Offensive Scout Team Champion: Maryland

2013 (r-Jr.)

- ▶ Did not see game action
- ▶ Offensive Scout Team Champion: William & Mary
- ▶ Academic All-Big 12 Conference Second Team

2012 (r-So)

- ▶ Redshirted
- ▶ Offensive Scout Team Champion: Maryland

Potomac State

▶ Attended Potomac State for two years but did not play football

High School

- ▶ Three-year starter for coach Antoine Moore at Hempstead High
- ▶ Earned all-conference honors
- ▶ Finished with 171 tackles during his career, including 12 sacks, nine forced fumbles and four interceptions

Personal

- ▶ Birthday is August 31
- ▶ Son of Bonde and Ericilia Zereoue
- ▶ Brother of former Mountaineer standout running back Amos Zereoue
- ▶ Graduated in December 2014 with a bachelor's degree in multidisciplinary studies
- ▶ Big 12 Commissioner's Honor Roll
- ▶ Garrett Ford Academic Honor Roll



2014 Senior Class in the WVU Record Book

Top Games		Pass Completions	Completions	Passing Touchdowns
Total Offense	Plays/Yards	Geno Smith vs. Baylor/2012	45	Geno Smith vs. Baylor/20128
Geno Smith vs. Baylor/2012		Geno Smith vs. LSU/2011		Geno Smith vs. Clemson/20126
Clint Trickett vs. Maryland/2014		Clint Trickett vs. Maryland/2014		Marc Bulger vs. Pitt/19986
Geno Smith vs. LSU/2011		Clint Trickett vs. Texas/2014		Geno Smith vs. James Madison/20125
Geno Smith vs. Clemson/2012		Geno Smith vs. Oklahoma State/2		Pat White vs. Villanova/20085
Geno Smith vs. Connecticut/2011.		Geno Smith vs. Maryland/2011		Brad Lewis vs. Mississippi/20005
Geno Smith vs. James Madison/20		Clint Trickett vs. Towson/2014		Allen McCune vs. Pitt/19655
Pat White vs. Pitt/2006	38/424	Geno Smith vs. James Madison/20		Clint Trickett vs. Maryland/20144
Marc Bulger vs. Missouri/1998	52/424	Marc Bulger vs. Missouri/1998		Geno Smith vs. Oklahoma/20124
Geno Smith vs. Kansas/2012	28/412	Oliver Luck vs. Syracuse/1981		Geno Smith vs. Texas/20124
Jarrett Brown vs. East Carolina/200		Geno Smith vs. TCU/2012		Geno Smith vs. Marshall/20124
Mike Sherwood vs. Pitt/1968		Geno Smith vs. Marshall/2012		Geno Smith vs. Connecticut/20114
Geno Smith vs. Louisville/2011		Geno Smith vs. Clemson/2012		Geno Smith vs. Norfolk State/20114
Geno Smith vs. Rutgers/2010		Geno Smith vs. Marshall/2010 Marc Bulger vs. Miami/1999		Geno Smith vs. Maryland/20104 Geno Smith vs. Cincinnati/20104
Marc Bulger vs. Pitt/1998		Marc Bulger vs. Miami/1999 Marc Bulger vs. Miami/1998		Jarrett Brown vs. East Carolina/20094
Geno Smith vs. Marshall/2012		Geno Smith vs. Louisville/2011		Rasheed Marshall vs. UCF/20044
Pat White vs. North Carolina/2008.		Brad Lewis vs. Maryland/2001		Rasheed Marshall vs. East Carolina/20034
Geno Smith vs. Maryland/2011		Geno Smith vs. Texas Tech/2012		Marc Bulger vs. Pitt/19994
Skyler Howard vs. Texas A&M/2014		Geno Smith vs. Maryland/2012		Marc Bulger vs. Missouri/19984
Geno Smith vs. Oklahoma/2012		Clint Trickett vs. Alabama/2014.		Chad Johnston vs. Rutgers/19954
Geno Smith vs. Norfolk State/2011		Geno Smith vs. Cincinnati/2011		Chad Johnston vs. Pitt/19944
Major Harris vs. Boston College/19		Clint Trickett vs. Texas Tech/201		Major Harris vs. Pitt/19894
Chad Johnston vs. Pitt/1994		Dan Kendra vs. Syracuse/1975		Jeff Hostetler vs. Oklahoma/19824
Geno Smith vs. Oklahoma State/20 Clint Trickett vs. Towson/2014		Clint Trickett vs. Texas Tech/2013		Oliver Luck vs. Temple/19804
Clint Trickett vs. 10wson/2014		Geno Smith vs. Connecticut/2011		40 players with 3the latest is Skyler Howard
Skyler Howard vs. lowa State/2014		Mike Sherwood vs. Pitt/1968		vs. Texas A&M/2014
Clint Trickett vs. Alabama/2014		Geno Smith vs. Marshall/2011		
Oliver Luck vs. Syracuse/1981		Pat White vs. North Carolina/2008	26	Receiving Yardage Catches/Yards
Chad Johnston vs. Purdue/1995		Marc Bulger vs. Pitt/1998	26	Stedman Bailey vs. Baylor/2012 13/303
Marc Bulger vs. Miami/1999		Marc Bulger vs. Virginia Tech/1998		Stedman Bailey vs. Oklahoma State/2012 14/225
Clint Trickett vs. Iowa State/2013	40/347	Marc Bulger vs. Pitt/1997	26	Kevin White vs. Maryland13/216
Pat White vs. Louisville/2006				Mario Alford vs. Iowa State/20138/215
		Pass Attempts	Attempts	Tavon Austin vs. Baylor/2012 14/215
Passing	Yards	Geno Smith vs. LSU/2011	65	Stedman Bailey vs. Oklahoma/2012 13/205
Passing		Geno Smith vs. LSU/2011 Gerald Fisher vs. Maryland/1951	65 57	Stedman Bailey vs. Oklahoma/2012
	656	Geno Smith vs. LSU/2011 Gerald Fisher vs. Maryland/1951 Geno Smith vs. Texas Tech/2012	65 57	Stedman Bailey vs. Oklahoma/2012
Passing Geno Smith vs. Baylor/2012	556	Geno Smith vs. LSU/2011 Gerald Fisher vs. Maryland/1951 Geno Smith vs. Texas Tech/2012 Geno Smith vs. Oklahoma State/2	57 56 01254	Stedman Bailey vs. Oklahoma/2012
Passing Geno Smith vs. Baylor/2012 Clint Trickett vs. Maryland/2014	511 463	Geno Smith vs. LSU/2011 Gerald Fisher vs. Maryland/1951 Geno Smith vs. Texas Tech/2012 Geno Smith vs. Oklahoma State/2 Geno Smith vs. TCU/2012		Stedman Bailey vs. Oklahoma/2012
Passing Geno Smith vs. Baylor/2012 Clint Trickett vs. Maryland/2014 Geno Smith vs. LSU/2011 Geno Smith vs. Connecticut/2011 Marc Bulger vs. Missouri/1998		Geno Smith vs. LSU/2011		Stedman Bailey vs. Oklahoma/2012
Passing Geno Smith vs. Baylor/2012 Clint Trickett vs. Maryland/2014 Geno Smith vs. LSU/2011 Geno Smith vs. Connecticut/2011 Marc Bulger vs. Missouri/1998 Mike Sherwood vs. Pitt/1968		Geno Smith vs. LSU/2011		Stedman Bailey vs. Oklahoma/2012
Passing Geno Smith vs. Baylor/2012 Clint Trickett vs. Maryland/2014 Geno Smith vs. LSU/2011 Geno Smith vs. Connecticut/2011 Marc Bulger vs. Missouri/1998 Mike Sherwood vs. Pitt/1968 Geno Smith vs. James Madison/20		Geno Smith vs. LSU/2011		Stedman Bailey vs. Oklahoma/2012
Passing Geno Smith vs. Baylor/2012 Clint Trickett vs. Maryland/2014 Geno Smith vs. LSU/2011 Geno Smith vs. Connecticut/2011 Marc Bulger vs. Missouri/1998 Mike Sherwood vs. Pitt/1968 Geno Smith vs. James Madison/20 Geno Smith vs. Louisville/2011		Geno Smith vs. LSU/2011		Stedman Bailey vs. Oklahoma/2012
Passing Geno Smith vs. Baylor/2012 Clint Trickett vs. Maryland/2014 Geno Smith vs. LSU/2011 Geno Smith vs. Connecticut/2011 Marc Bulger vs. Missouri/1998 Mike Sherwood vs. Pitt/1968 Geno Smith vs. James Madison/20 Geno Smith vs. Louisville/2011 Marc Bulger vs. Pitt/1998		Geno Smith vs. LSU/2011		Stedman Bailey vs. Oklahoma/2012
Passing Geno Smith vs. Baylor/2012 Clint Trickett vs. Maryland/2014 Geno Smith vs. LSU/2011 Geno Smith vs. Connecticut/2011 Marc Bulger vs. Missouri/1998 Mike Sherwood vs. Pitt/1968 Geno Smith vs. James Madison/20 Geno Smith vs. Louisville/2011 Marc Bulger vs. Pitt/1998		Geno Smith vs. LSU/2011		Stedman Bailey vs. Oklahoma/2012
Passing Geno Smith vs. Baylor/2012		Geno Smith vs. LSU/2011		Stedman Bailey vs. Oklahoma/2012 13/205 Chris Henry vs. Syracuse/2003 6/209 Pat Greene vs. Pitt/1997 12/205 Rahsaan Vanterpool vs. Pitt/1994 9/205 David Saunders vs. Boston College/1996 8/191 Calvin Phillips vs. Cal State Fullerton/1988 5/190 Oscar Patrick vs. Penn State/1968 10/190 Shawn Foreman vs. Missouri/1998 11/189 Tavon Austin vs. LSU/2011 11/187 Zach Abraham vs. Pitt/1994 6/180 Tavon Austin vs. Maryland/2012 13/179 Antonio Brown vs. East Carolina/2000 6/179
Passing Geno Smith vs. Baylor/2012		Geno Smith vs. LSU/2011		Stedman Bailey vs. Oklahoma/2012
Passing Geno Smith vs. Baylor/2012		Geno Smith vs. LSU/2011		Stedman Bailey vs. Oklahoma/2012 13/205 Chris Henry vs. Syracuse/2003 6/209 Pat Greene vs. Pitt/1997 12/205 Rahsaan Vanterpool vs. Pitt/1994 9/205 David Saunders vs. Boston College/1996 8/191 Calvin Phillips vs. Cal State Fullerton/1988 5/190 Oscar Patrick vs. Penn State/1968 10/190 Shawn Foreman vs. Missouri/1998 11/189 Tavon Austin vs. LSU/2011 11/187 Zach Abraham vs. Pitt/1994 6/180 Tavon Austin vs. Maryland/2012 13/179 Antonio Brown vs. East Carolina/2000 6/179 David Saunders vs. Rutgers/1996 11/178
Passing Geno Smith vs. Baylor/2012		Geno Smith vs. LSU/2011		Stedman Bailey vs. Oklahoma/2012 13/205 Chris Henry vs. Syracuse/2003 6/209 Pat Greene vs. Pitt/1997 12/205 Rahsaan Vanterpool vs. Pitt/1994 9/205 David Saunders vs. Boston College/1996 8/191 Calvin Phillips vs. Cal State Fullerton/1988 5/190 Oscar Patrick vs. Penn State/1968 10/190 Shawn Foreman vs. Missouri/1998 11/189 Tavon Austin vs. LSU/2011 11/187 Zach Abraham vs. Pitt/1994 6/180 Tavon Austin vs. Maryland/2012 13/179 Antonio Brown vs. East Carolina/2000 6/179 David Saunders vs. Rutgers/1996 11/178 Receptions Catches/Yards
Passing Geno Smith vs. Baylor/2012		Geno Smith vs. LSU/2011		Stedman Bailey vs. Oklahoma/2012 13/205 Chris Henry vs. Syracuse/2003 6/209 Pat Greene vs. Pitt/1997 12/205 Rahsaan Vanterpool vs. Pitt/1994 9/205 David Saunders vs. Boston College/1996 8/191 Calvin Phillips vs. Cal State Fullerton/1988 5/190 Oscar Patrick vs. Penn State/1968 10/190 Shawn Foreman vs. Missouri/1998 11/189 Tavon Austin vs. LSU/2011 11/187 Zach Abraham vs. Pitt/1994 6/180 Tavon Austin vs. Maryland/2012 13/179 Antonio Brown vs. East Carolina/2000 6/179 David Saunders vs. Rutgers/1996 11/178 Receptions Catches/Yards Kevin White vs. Texas/2014 16/132
Passing Geno Smith vs. Baylor/2012		Geno Smith vs. LSU/2011		Stedman Bailey vs. Oklahoma/2012
Passing Geno Smith vs. Baylor/2012		Geno Smith vs. LSU/2011		Stedman Bailey vs. Oklahoma/2012
Passing Geno Smith vs. Baylor/2012		Geno Smith vs. LSU/2011		Stedman Bailey vs. Oklahoma/2012
Passing Geno Smith vs. Baylor/2012		Geno Smith vs. LSU/2011		Stedman Bailey vs. Oklahoma/2012
Passing Geno Smith vs. Baylor/2012		Geno Smith vs. LSU/2011		Stedman Bailey vs. Oklahoma/2012
Passing Geno Smith vs. Baylor/2012		Geno Smith vs. LSU/2011		Stedman Bailey vs. Oklahoma/2012
Passing Geno Smith vs. Baylor/2012		Geno Smith vs. LSU/2011		Stedman Bailey vs. Oklahoma/2012
Passing Geno Smith vs. Baylor/2012		Geno Smith vs. LSU/2011		Stedman Bailey vs. Oklahoma/2012
Passing Geno Smith vs. Baylor/2012		Geno Smith vs. LSU/2011		Stedman Bailey vs. Oklahoma/2012
Passing Geno Smith vs. Baylor/2012		Geno Smith vs. LSU/2011		Stedman Bailey vs. Oklahoma/2012
Passing Geno Smith vs. Baylor/2012		Geno Smith vs. LSU/2011		Stedman Bailey vs. Oklahoma/2012
Passing Geno Smith vs. Baylor/2012		Geno Smith vs. LSU/2011		Stedman Bailey vs. Oklahoma/2012
Passing Geno Smith vs. Baylor/2012		Geno Smith vs. LSU/2011		Stedman Bailey vs. Oklahoma/2012
Passing Geno Smith vs. Baylor/2012		Geno Smith vs. LSU/2011		Stedman Bailey vs. Oklahoma/2012
Passing Geno Smith vs. Baylor/2012		Geno Smith vs. LSU/2011		Stedman Bailey vs. Oklahoma/2012

Passing Touchdowns	
Geno Smith vs. Baylor/2012	8
Geno Smith vs. Clemson/2012	
Marc Bulger vs. Pitt/1998Geno Smith vs. James Madison/2012.	6
Pat White vs. Villanova/2008	
Brad Lewis vs. Mississippi/2000	
Allen McCune vs. Pitt/1965	
Clint Trickett vs. Maryland/2014	4
Geno Smith vs. Oklahoma/2012	4
Geno Smith vs. Texas/2012	
Geno Smith vs. Marshall/2012	
Geno Smith vs. Connecticut/2011	
Geno Smith vs. Norfolk State/2011	
Geno Smith vs. Maryland/2010	4
Geno Smith vs. Cincinnati/2010 Jarrett Brown vs. East Carolina/2009	
Rasheed Marshall vs. UCF/2004	
Rasheed Marshall vs. East Carolina/200	4 N3 4
Marc Bulger vs. Pitt/1999	4
Marc Bulger vs. Missouri/1998	4
Chad Johnston vs. Rutgers/1995	4
Chad Johnston vs. Pitt/1994	4
Major Harris vs. Pitt/1989	4
Jeff Hostetler vs. Oklahoma/1982	4
Oliver Luck vs. Temple/1980	4
40 players with 3the latest is Sk	yler Howard
vs. Iexa	s A&M/2014
Receiving Yardage Ca	tches/Yards
Receiving Yardage Car Stedman Bailey vs. Baylor/2012	13/303
Stedman Bailey vs. Oklahoma State/20	012 14/225
Kevin White vs. Maryland	13/216
Mario Alford vs. Iowa State/2013	8/215
Tavon Austin vs. Baylor/2012	8/215 14/215
Tavon Austin vs. Baylor/2012 Stedman Bailey vs. Oklahoma/2012	8/215 14/215 13/205
Tavon Austin vs. Baylor/2012 Stedman Bailey vs. Oklahoma/2012 Chris Henry vs. Syracuse/2003	8/215 14/215 13/205 6/209
Tavon Austin vs. Baylor/2012 Stedman Bailey vs. Oklahoma/2012 Chris Henry vs. Syracuse/2003 Pat Greene vs. Pitt/1997	8/215 14/215 13/205 6/209 12/205
Tavon Austin vs. Baylor/2012 Stedman Bailey vs. Oklahoma/2012 Chris Henry vs. Syracuse/2003 Pat Greene vs. Pitt/1997 Rahsaan Vanterpool vs. Pitt/1994	8/215 14/215 13/205 6/209 12/205 19/205
Tavon Austin vs. Baylor/2012	

Tavon Austin vs. Oklahoma State/2012...... 11/79 Tavon Austin vs. TCU/2012.....11/101

2014 Senior Class in the WVU Record Book

Tavon Austin vs. James Madiso		Passing Yards	Comp/Att/Yards	Kickoff Return Yardage	Returns/Yards
Shawn Foreman vs. Missouri/19		Geno Smith/2011		Tavon Austin/2011	36/938
Tavon Austin vs. LSU/2011		Geno Smith/2012	369/518/4,205	Adam Jones/2003	
David Saunders vs. Rutgers/199	9611/178	Marc Bulger/1998		Shawn Terry/2000	
Tavon Austin vs. Maryland/201		Clint Trickett/2014	281/419/3,285	Tavon Austin/2012	
Kevin White vs. Towson/2014		Geno Smith/2010		Darius Reynaud/2006	
Kevin White vs. Oklahoma/20			,	l :	
Tavon Austin vs. Texas Tech/201	1210/92	Pass Completions		Nate Terry/1997	
Tavon Austin vs. Texas/2012		Geno Smith/2012	369	Mario Alford/2014	
Tavon Austin vs. Marshall/2012		Geno Smith/2011		Darren Fulton/1986	39/739
Tavon Austin vs. Pitt/2011		Clint Trickett/2014			
Jock Sanders vs. USF/2010		Marc Bulger/1998		Kickoff Return Average (min.	11 att.)
Noel Devine vs. Marshall/2010				Shawn Terry/2000	
		Geno Smith/2010	241		
Antonio Brown vs. Maryland/20				Mario Alford/2014	
Shawn Foreman vs. Boston Col		Pass Attempts		Mike Logan/1993	
Rahsaan Vanterpool vs. Ball Sta		Geno Smith/2011	526	Daymeian Gallimore/1992	28.1
Mark Raugh vs. Syracuse/1981.		Geno Smith/2012	518		
Oscar Patrick vs. Penn State/19	68 10/190	Clint Trickett/2014		Touchdowns Responsible For	
		Marc Bulger/1998		Geno Smith/2012	44
Top Seasons				Geno Smith/2011	
Total Offense	Plays/Yards	Oliver Luck/1981	394	l	
Geno Smith/2012				Pat White/2006	
Geno Smith/2011		Touchdown Passes		Marc Bulger/1998	
Marc Bulger/1998		Geno Smith/2012	47	Ira Errett Rodgers/1919	
Clint Trickett/2014		Geno Smith/2011		Pat White/2008	
				Pat White/2007	
Pat White/2007	413/3,039	Marc Bulger/1998		Geno Smith/2010	
D !! V!-	C-+-l/Vl-	Geno Smith/2010		Rasheed Marshall/2004	
3	Catches/Yards	Pat White/2008		l	
Stedman Bailey/2012		Rasheed Marshall/2004	19	Major Harris/1989	
Kevin White/2014		Oliver Luck/1980		Oliver Luck/1980	
Tavon Austin/2012		Clint Trickett/2014		Major Harris/1988	20
Stedman Bailey/2011				Mike Sherwood/1970	20
Tavon Austin/2011	101/1,186	Major Harris/1989		Clint Trickett/2014	
David Saunders/1996	76/1,043	Bernie Galiffa/1972	17	Steve Slaton/2005	
Chris Henry/2003	41/1,006			Rasheed Marshall/2003	
Shawn Foreman/1998	63/948	Passing Efficiency (min. 50	att.)		
Mario Alford/2014		Jake Kelchner/1993		Jeff Hostetler/1983	
Shawn Foreman/1997		Geno Smith/2012		Oliver Luck/1981	
3.1avvii i 6.1ci ilai, 1337				Bernie Galiffa/1972	19
Receptions	Catches/Yards	Pat White/2006			
Stedman Bailey/2012		Major Harris/1988		Top Careers	
Tavon Austin/2012		Marc Bulger/1998	157.35	Total Offense	Plays/Yards
		Geno Smith/2011	152.59	Compa Consider /2000 11	1 710/12 004
Kevin White/2014		Pat White/2007		Geno Smith/2009-11	
Tavon Austin/2011				Pat White/2005-08	
David Saunders/1998		Darren Studstill/1993		Marc Bulger/1996-98	1,100/7,827
Shawn Foreman/1997	• • • • • • • • • • • • • • • • • • • •	Mike Sherwood/1970		Rasheed Marshall/2001-04	1,286/7,598
David Saunders/1996		Adam Bednarik/2005		Major Harris/1987-89	
Stedman Bailey/2011	72/1,279	Geno Smith/2010	144.70		
Jock Sanders/2009	70/600		144./0	() ver ick/1978-81	1 278/6 282
Jock Sanders/2010		Rasheed Marshall/2004		Oliver Luck/1978-81	
		Rasheed Marshall/2004	143.44	Chad Johnston/1993-96	1,041/5,664
Mario Alford/2014	69/728	Clint Trickett/2014	143.44	Chad Johnston/1993-96 Avon Cobourne/1999-2002	1,041/5,664 1,050/5,164
	69/728	1	143.44	Chad Johnston/1993-96	1,041/5,664 1,050/5,164 730/4,755
Darius Reynaud/2007	69/728 65/945 64/733	Clint Trickett/2014 Major Harris/1989	143.44143.32142.44	Chad Johnston/1993-96 Avon Cobourne/1999-2002	1,041/5,664 1,050/5,164 730/4,755
Darius Reynaud/2007 Mark Raugh/1981		Clint Trickett/2014 Major Harris/1989 All-Purpose Running Rus	143.44 143.32 142.44 sh/Rec/PR/KR Yards	Chad Johnston/1993-96	1,041/5,664 1,050/5,164 730/4,755
Darius Reynaud/2007 Mark Raugh/1981 Shawn Foreman/1998		Clint Trickett/2014 Major Harris/1989	143.44 143.32 142.44 sh/Rec/PR/KR Yards	Chad Johnston/1993-96	1,041/5,664 1,050/5,164 730/4,755 868/4,752
Darius Reynaud/2007 Mark Raugh/1981		Clint Trickett/2014 Major Harris/1989 All-Purpose Running Rus Tavon Austin/2012643/		Chad Johnston/1993-96	1,041/5,664 1,050/5,164 730/4,755 868/4,752 Yards/Catches
Darius Reynaud/2007 Mark Raugh/1981 Shawn Foreman/1998 J.D. Woods/2012		Clint Trickett/2014		Chad Johnston/1993-96	
Darius Reynaud/2007		Clint Trickett/2014		Chad Johnston/1993-96	
Darius Reynaud/2007		Clint Trickett/2014		Chad Johnston/1993-96	
Darius Reynaud/2007		Clint Trickett/2014		Chad Johnston/1993-96	
Darius Reynaud/2007		Clint Trickett/2014		Chad Johnston/1993-96	
Darius Reynaud/2007		Clint Trickett/2014		Chad Johnston/1993-96	
Darius Reynaud/2007		Clint Trickett/2014		Chad Johnston/1993-96	
Darius Reynaud/2007 Mark Raugh/1981 Shawn Foreman/1998 J.D. Woods/2012 Touchdown Receptions Stedman Bailey/2012 Tavon Austin/2012 Stedman Bailey/2011 Darius Reynaud/2007 Chris Henry/2004 Mario Alford/2014		Clint Trickett/2014		Chad Johnston/1993-96	
Darius Reynaud/2007 Mark Raugh/1981 Shawn Foreman/1998 J.D. Woods/2012 Touchdown Receptions Stedman Bailey/2012 Tavon Austin/2012 Stedman Bailey/2011 Darius Reynaud/2007 Chris Henry/2004 Mario Alford/2014 Reggie Rembert/1989		Clint Trickett/2014		Chad Johnston/1993-96	
Darius Reynaud/2007 Mark Raugh/1981 Shawn Foreman/1998 J.D. Woods/2012 Touchdown Receptions Stedman Bailey/2012 Tavon Austin/2012 Stedman Bailey/2011 Darius Reynaud/2007 Chris Henry/2004 Mario Alford/2014		Clint Trickett/2014		Chad Johnston/1993-96	
Darius Reynaud/2007 Mark Raugh/1981 Shawn Foreman/1998 J.D. Woods/2012 Touchdown Receptions Stedman Bailey/2012 Tavon Austin/2012 Stedman Bailey/2011 Darius Reynaud/2007 Chris Henry/2004 Mario Alford/2014 Reggie Rembert/1989		Clint Trickett/2014		Chad Johnston/1993-96	
Darius Reynaud/2007 Mark Raugh/1981 Shawn Foreman/1998 J.D. Woods/2012 Touchdown Receptions Stedman Bailey/2012 Tavon Austin/2012 Stedman Bailey/2011 Darius Reynaud/2007 Chris Henry/2004 Mario Alford/2014 Reggie Rembert/1989 Kevin White/2014		Clint Trickett/2014		Chad Johnston/1993-96	
Darius Reynaud/2007 Mark Raugh/1981 Shawn Foreman/1998 J.D. Woods/2012 Touchdown Receptions Stedman Bailey/2012 Tavon Austin/2012 Stedman Bailey/2011 Darius Reynaud/2007 Chris Henry/2004 Mario Alford/2014 Reggie Rembert/1989 Kevin White/2014 Chris Henry/2003		Clint Trickett/2014		Chad Johnston/1993-96	
Darius Reynaud/2007 Mark Raugh/1981 Shawn Foreman/1998 J.D. Woods/2012 Touchdown Receptions Stedman Bailey/2012 Tavon Austin/2012 Stedman Bailey/2011 Darius Reynaud/2007 Chris Henry/2004 Mario Alford/2014 Reggie Rembert/1989 Kevin White/2014 Chris Henry/2003		Clint Trickett/2014		Chad Johnston/1993-96	
Darius Reynaud/2007 Mark Raugh/1981 Shawn Foreman/1998 J.D. Woods/2012 Touchdown Receptions Stedman Bailey/2012 Tavon Austin/2012 Stedman Bailey/2011 Darius Reynaud/2007 Chris Henry/2004 Mario Alford/2014 Reggie Rembert/1989 Kevin White/2014 Chris Henry/2003		Clint Trickett/2014		Chad Johnston/1993-96	
Darius Reynaud/2007 Mark Raugh/1981 Shawn Foreman/1998 J.D. Woods/2012 Touchdown Receptions Stedman Bailey/2012 Tavon Austin/2012 Stedman Bailey/2011 Darius Reynaud/2007 Chris Henry/2004 Mario Alford/2014 Reggie Rembert/1989 Kevin White/2014 Chris Henry/2003		Clint Trickett/2014		Chad Johnston/1993-96	
Darius Reynaud/2007 Mark Raugh/1981 Shawn Foreman/1998 J.D. Woods/2012 Touchdown Receptions Stedman Bailey/2012 Tavon Austin/2012 Stedman Bailey/2011 Darius Reynaud/2007 Chris Henry/2004 Mario Alford/2014 Reggie Rembert/1989 Kevin White/2014 Chris Henry/2003		Clint Trickett/2014		Chad Johnston/1993-96	

Marshall Mills/1972-741,501/104

1,497/92

Mario Alford/2013-2014

2014 Senior Class in the WVU Record Book

Dogojving Vorde	Catches/Yards
Receiving Yards Tavon Austin/2009-12	
Stedman Bailey/2010-12	
Jock Sanders/2007-10	
David Saunders/1995-98	191/2.608
Shawn Foreman/1995-98	169/2,347
Khori Ivy 1997-2000	
Antonio Brown/1998-2001	
Kevin White/2013-2014	
Rahsaan Vanterpool/1993-96.	
Darrell Miller/1978-82	
Cedric Thomas/1976-80	
Rich Hollins/1980-83	104/1,968
Chris Henry/2003-04	
Mario Alford/2013-2014	
Touchdown Receptions	4.1
Stedman Bailey/2010-12 Tavon Austin/2009-12	41
Cedric Thomas/1976-80	29
Chris Henry/2003-04	
Darius Reynaud/2005-07	19
Khori Ivy/1997-2000	19
David Saunders/1995-98	18
Reggie Rembert/1988-89	18
Shawn Foreman/1995-98	
Rich Hollins/1981-83	
Kevin White/2013-2014 Danny Buggs/1972-74	15
Jock Sanders/2007-10	17 1/1
Mario Alford/2013-2014	13
Brandon Myles/2004-06	
Rahsaan Vanterpool/1993-96.	12
Passing Yards	Comp/Att/Yards
Geno Smith/2009-12	988/1,465/11,662
Geno Smith/2009-12 Marc Bulger/1996-99	988/1,465/11,662
Geno Smith/2009-12 Marc Bulger/1996-99 Pat White/2005-08	988/1,465/11,662 630/1,023/8,153 507/783/6,049
Geno Smith/2009-12 Marc Bulger/1996-99 Pat White/2005-08 Chad Johnston/1993-96 Oliver Luck/1978-81	988/1,465/11,662 630/1,023/8,153 507/783/6,049 428/839/5,954 466/911/5,765
Geno Smith/2009-12 Marc Bulger/1996-99 Pat White/2005-08 Chad Johnston/1993-96 Oliver Luck/1978-81 Rasheed Marshall/2001-04	
Geno Smith/2009-12 Marc Bulger/1996-99 Pat White/2005-08 Chad Johnston/1993-96 Oliver Luck/1978-81 Rasheed Marshall/2001-04 Major Harris/1987-89	
Geno Smith/2009-12 Marc Bulger/1996-99 Pat White/2005-08 Chad Johnston/1993-96 Oliver Luck/1978-81 Rasheed Marshall/2001-04 Major Harris/1987-89	
Geno Smith/2009-12 Marc Bulger/1996-99 Pat White/2005-08 Chad Johnston/1993-96 Oliver Luck/1978-81 Rasheed Marshall/2001-04 Major Harris/1987-89	
Geno Smith/2009-12	988/1,465/11,662630/1,023/8,153507/783/6,049428/839/5,954466/911/5,765324/586/5,173404/652/4,890348/672/4,781
Geno Smith/2009-12	988/1,465/11,662630/1,023/8,153507/783/6,049428/839/5,954466/911/5,765324/586/5,173404/652/4,890348/672/4,7811,465
Geno Smith/2009-12	988/1,465/11,662630/1,023/8,153507/783/6,049428/839/5,954466/911/5,765324/586/5,173404/652/4,890348/672/4,7811,465
Geno Smith/2009-12 Marc Bulger/1996-99 Pat White/2005-08 Chad Johnston/1993-96 Oliver Luck/1978-81 Rasheed Marshall/2001-04 Major Harris/1987-89 Clint Trickett/2013-2014 Dan Kendra/1974-77 Pass Attempts Geno Smith/2009-11 Marc Bulger/1996-99 Oliver Luck/1978-81 Chad Johnston/1993-96 Rasheed Marshall/2001-04 Pat White/2005-08	988/1,465/11,662630/1,023/8,153507/783/6,049428/839/5,954466/911/5,765324/586/5,173404/652/4,890348/672/4,781
Geno Smith/2009-12 Marc Bulger/1996-99 Pat White/2005-08 Chad Johnston/1993-96 Oliver Luck/1978-81 Rasheed Marshall/2001-04 Major Harris/1987-89 Clint Trickett/2013-2014 Dan Kendra/1974-77 Pass Attempts Geno Smith/2009-11 Marc Bulger/1996-99 Oliver Luck/1978-81 Chad Johnston/1993-96 Rasheed Marshall/2001-04 Pat White/2005-08 Dan Kendra/1974-77	988/1,465/11,662630/1,023/8,153507/783/6,049428/839/5,954466/911/5,765324/586/5,173404/652/4,890348/672/4,781
Geno Smith/2009-12	988/1,465/11,662630/1,023/8,153507/783/6,049428/839/5,954466/911/5,765324/586/5,173404/652/4,890348/672/4,781911
Geno Smith/2009-12 Marc Bulger/1996-99 Pat White/2005-08 Chad Johnston/1993-96 Oliver Luck/1978-81 Rasheed Marshall/2001-04 Major Harris/1987-89 Clint Trickett/2013-2014 Pass Attempts Geno Smith/2009-11 Marc Bulger/1996-99 Oliver Luck/1978-81 Chad Johnston/1993-96 Rasheed Marshall/2001-04 Pat White/2005-08 Dan Kendra/1974-77 Clint Trickett/2013-2014 Bernie Galiffa/1970-72	988/1,465/11,662630/1,023/8,153507/783/6,049428/839/5,954466/911/5,765324/586/5,173404/652/4,890348/672/4,781
Geno Smith/2009-12	
Geno Smith/2009-12	988/1,465/11,662630/1,023/8,153507/783/6,049428/839/5,954466/911/5,765324/586/5,173404/652/4,890348/672/4,781911
Geno Smith/2009-12	
Geno Smith/2009-12	
Geno Smith/2009-12 Marc Bulger/1996-99 Pat White/2005-08 Chad Johnston/1993-96 Oliver Luck/1978-81 Rasheed Marshall/2001-04 Major Harris/1987-89 Clint Trickett/2013-2014 Dan Kendra/1974-77 Pass Attempts Geno Smith/2009-11 Marc Bulger/1996-99 Oliver Luck/1978-81 Chad Johnston/1993-96 Rasheed Marshall/2001-04 Pat White/2005-08 Dan Kendra/1974-77 Clint Trickett/2013-2014 Bernie Galiffa/1970-72 Brad Lewis/1998-2001 Jeff Hostetler/1982-83 Pass Completions Geno Smith/2009-12 Marc Bulger/1996-99	
Geno Smith/2009-12	
Geno Smith/2009-12 Marc Bulger/1996-99 Pat White/2005-08 Chad Johnston/1993-96 Oliver Luck/1978-81 Rasheed Marshall/2001-04 Major Harris/1987-89 Clint Trickett/2013-2014 Dan Kendra/1974-77 Pass Attempts Geno Smith/2009-11 Marc Bulger/1996-99 Oliver Luck/1978-81 Chad Johnston/1993-96 Rasheed Marshall/2001-04 Pat White/2005-08 Dan Kendra/1974-77 Clint Trickett/2013-2014 Bernie Galiffa/1970-72 Brad Lewis/1998-2001 Jeff Hostetler/1982-83 Pass Completions Geno Smith/2009-12 Marc Bulger/1996-99	
Geno Smith/2009-12	

Class in the	
Touchdown Passes	
Geno Smith/2009-12	
Marc Bulger/1996-99 Pat White/2005-08	
Rasheed Marshall/2001-04	
Chad Johnston/1993-96	
Oliver Luck/1978-81	43
Major Harris/1987-89	41
Mike Sherwood/1968-70	
Dan Kendra/1974-77	
Brad Lewis/1998-2001 Bernie Galiffa/1970-72	
Darren Studstill/1990-93	20
Jeff Hostetler/1982-83	26
Allen McCune/1964-65	
Clint Trickett/2013-2014	25
Passing Efficiency (min. 100 att.)	
Geno Smith/2009-12	153.52
Jake Kelchner/1992-93	
Pat White/2005-08 Major Harris/1987-89	
Marc Bulger/1996-99	
Clint Trickett/2013-2014	
Mike Sherwood/1968-70	
Allen McCune/1964-65	
Jarrett Brown/2006-09	
Rasheed Marshall/2001-04	124.90
Completion Percentage (min. 10	
Geno Smith/2009-12	
Pat White/2005-08 Jarrett Brown/2006-09	
Clint Trickett/2013-2014	
Marc Bulger/1996-99	
Jake Kelchner/1992-93	601
Interception Avoidance (min. 10	0 att.)
Geno Smith/2009-12	
Clint Trickett/2013-2014	0260
Jeff Hostetler/1982-83 Kevin White/1981-84	0279
Pat White/2005-08	
Clint Trickett/2013	
Kickoff Return Yardage	Yards/Returns
Tavon Austin/2009-12	
Shawn Terry/1999-2001	
Adam Jones/2002-04	1,475/59
Willie Drewrey/1981-84	1,329/54
Willie Drewrey/1981-84 Nate Terry/1997-99	1,329/54 1,285/51
Willie Drewrey/1981-84 Nate Terry/1997-99 Rahsaan Vanterpool/1993-96	1,329/54 1,285/51 1,163/51
Willie Drewrey/1981-84 Nate Terry/1997-99 Rahsaan Vanterpool/1993-96 Darius Reynaud/2005-07	
Willie Drewrey/1981-84 Nate Terry/1997-99 Rahsaan Vanterpool/1993-96 Darius Reynaud/2005-07 Arthur Owens/1972-75	
Willie Drewrey/1981-84 Nate Terry/1997-99 Rahsaan Vanterpool/1993-96 Darius Reynaud/2005-07 Arthur Owens/1972-75 James Jett/1989-92	
Willie Drewrey/1981-84 Nate Terry/1997-99 Rahsaan Vanterpool/1993-96 Darius Reynaud/2005-07 Arthur Owens/1972-75 James Jett/1989-92 Mark Rodgers/2008-09 Fulton Walker/1977-80	
Willie Drewrey/1981-84 Nate Terry/1997-99 Rahsaan Vanterpool/1993-96 Darius Reynaud/2005-07 Arthur Owens/1972-75 James Jett/1989-92 Mark Rodgers/2008-09	
Willie Drewrey/1981-84	
Willie Drewrey/1981-84	
Willie Drewrey/1981-84 Nate Terry/1997-99 Rahsaan Vanterpool/1993-96 Darius Reynaud/2005-07 Arthur Owens/1972-75 James Jett/1989-92 Mark Rodgers/2008-09 Fulton Walker/1977-80 Mario Alford/2013-2014 Kickoff Return Average (min. 25 Shawn Terry/1999-2001 Darius Reynaud/2005-07	
Willie Drewrey/1981-84 Nate Terry/1997-99 Rahsaan Vanterpool/1993-96 Darius Reynaud/2005-07 Arthur Owens/1972-75 James Jett/1989-92 Mark Rodgers/2008-09 Fulton Walker/1977-80 Mario Alford/2013-2014 Kickoff Return Average (min. 25 Shawn Terry/1999-2001 Darius Reynaud/2005-07 Mario Alford/2013-2014	
Willie Drewrey/1981-84 Nate Terry/1997-99 Rahsaan Vanterpool/1993-96 Darius Reynaud/2005-07 Arthur Owens/1972-75 James Jett/1989-92 Mark Rodgers/2008-09 Fulton Walker/1977-80 Mario Alford/2013-2014 Kickoff Return Average (min. 25 Shawn Terry/1999-2001 Darius Reynaud/2005-07 Mario Alford/2013-2014 Robert Gresham/1968-70	
Willie Drewrey/1981-84 Nate Terry/1997-99 Rahsaan Vanterpool/1993-96 Darius Reynaud/2005-07 Arthur Owens/1972-75 James Jett/1989-92 Mark Rodgers/2008-09 Fulton Walker/1977-80 Mario Alford/2013-2014 Kickoff Return Average (min. 25 Shawn Terry/1999-2001 Darius Reynaud/2005-07 Mario Alford/2013-2014 Robert Gresham/1968-70 Nate Terry/1997-99	
Willie Drewrey/1981-84 Nate Terry/1997-99 Rahsaan Vanterpool/1993-96 Darius Reynaud/2005-07 Arthur Owens/1972-75 James Jett/1989-92 Mark Rodgers/2008-09 Fulton Walker/1977-80 Mario Alford/2013-2014 Kickoff Return Average (min. 25 Shawn Terry/1999-2001 Darius Reynaud/2005-07 Mario Alford/2013-2014 Robert Gresham/1968-70	

Top Class Rankings	
Senior Passing	Comp/Att/Yards
Geno Smith/2012	369/518/4,205
Clint Trickett/2014	281/419/3,285
Bernie Galiffa/1972	164/334/2,496
Oliver Luck/1981	216/394/2,448
	-1
Senior Total Offense	Plays/Yards
Geno Smith/2012	
Clint Trickett/2014	•
Pat White/2008	
Rasheed Marshall/2004	
Jarrett Brown/2009	413/2,610
	6 . 1 . 0 . 1
Senior Receiving	Catches/Yards
Tavon Austin/2012	
Kevin White/2014	
David Saunders/1998	
Jock Sanders/2010	
Mario Alford/2014	
Shawn Foreman/1998	63/948
Senior Receiving	Yards/Catches
Tavon Austin/2012	1,289/114
Tavon Austin/2012 Kevin White/2014	1,289/114
Tavon Austin/2012 Kevin White/2014 Shawn Foreman/1998	1,289/114 1,447/109 948/63
Tavon Austin/2012 Kevin White/2014 Shawn Foreman/1998 Mario Alford/2014	1,289/114 1,447/109 948/63 945/65
Tavon Austin/2012 Kevin White/2014 Shawn Foreman/1998	1,289/114 1,447/109 948/63 945/65





Season Reviews and Statistical Totals 2011-14

2011 Season Review

"Adversity doesn't build character, it reveals it" – a statement that has been used numerous times to describe the manner in which victory is achieved against adverse conditions.

But never has a statement been more true about one group than it was about the 2011 West Virginia football program.

The Mountaineers were faced with a tremendous amount of adversity throughout the season. It presented itself early and often, in different ways and at the most inopportune times.

However, by season's end, WVU overcame the adversity, and its character was revealed. The final result was filled with sunshine, oranges and championships.

Turn the clock back to the spring, a new offense had to be installed, and the defense had to replace eight starters off of one the school's best units. Josh Jenkins, a two-year starter on the offensive line, suffered a knee injury during the spring game and was out for the season.

Dana Holgorsen, who was brought to Morgantown in December 2010, to serve as offensive coordinator for a year, before becoming the head coach, took over the top post six months earlier than planned.

Taking over the reins of the Mountaineer football program was thrust on him in early June, at one of the worst times. He had to organize a plan for the season, along with the responsibility of trying to

heal a torn-apart fan base in less than two months.

Not one to make excuses, Holgorsen took on the challenge. He spread his philosophy that no one person was bigger than the team; and through hard work, dedication, teamwork and fulfilling your responsibility on and off the field, the West Virginia football program will continue to achieve success.

The Mountaineers started the season with a promising 3-0 start, and once again, adversity showed itself in each of those games.

In the Marshall contest, lightning caused several long delays and finally forced the game to be called in the fourth quarter, giving the Mountaineers the 34-13 victory.

Geno Smith completed 26 passes to nine different receivers for 249 yards and two touchdowns. Najee Goode finished with a game-high seven tackles.

In the third quarter, West Virginia had just taken a 27-13 lead off of Tavon Austin's 100-yard kick-off return, when the first delay occurred, halting play for three hours and three minutes. When play resumed, WVU held Marshall on three plays, and then marched down the field once again to increase its lead to 34-13. Lightening halted the game for a second time, this time for one hour and 19 minutes, when the game was finally called at 10:24 p.m.

Norfolk State came to town for game two and





showed that because they competed at the FCS level didn't mean they would be intimidated. The Spartans raced out to a 6-0 lead at the beginning of the second quarter and came back to hold a 12-10 lead at the half.

After a lackluster 143-yard halftime performance, West Virginia exploded in the second half for 45 points and 446 yards to win the game, 55-12. Smith had a stellar performance throwing for 371 yards and four touchdowns. Senior transfer Devon Brown collected 109 yards on four catches and Austin hauled in a team-high six passes for 82 yards and a touchdown. Ivan McCartney also finished with a score. Darwin Cook finished with a game-high 11 tackles, marking his first double-figure tackle performance of his career.

West Virginia travelled to Maryland for its first road test of the season in the annual border war. The Terps took the early 3-0 lead in the first quarter, before the Mountaineers ran off 24-straight points to take a commanding 24-3 lead in the second quarter. The highlight of the run was Terence Garvin's 37-yard interception return for a touchdown at the end of the firstquarter.

Even though Maryland came back with a touch-down with 2:32 left till the half, cutting its deficit to 14 points, WVU marched down the field and kicked a second field goal to stake a 17-point halftime lead.

Stedman Bailey caught a 34-yard touchdown pass from Smith to open the third quarter, giving WVU a 24-point lead and looked like it was going

to cruise to an easy win. The Terps had other ideas as it ran off three straight touchdowns to cut the Mountaineer lead to three points, 34-31, and completely take the momentum.

A 14-play drive, eating up 5:47 on the clock led to the third Bitancurt field goal to stem the tide and force Maryland to go the length of the field in order to win the game. The Terps started their drive with 4:36 left in the game drove to the WVU 36, before Eain Smith saved the game with a timely interception.

The Mountaineers were paced by a trio of wide receivers who went down in the WVU record book, marking the first time three receivers finished with 100 or more yards. Austin finished with 11 catches for 122 yards, Bailey had eight catches for 113 yards and a touchdown and McCartney had 101 yards on eight catches. Smith completed 36 passes for 388 yards and a touchdown.

Three WVU defensive players collected double-figure tackles, Goode with 13, Pat Miller with 11 and Keith Tandy with 10.

Attention then turned to No. 2-ranked LSU as it was the Tigers turn to come to town, and ESPN GameDay came to Morgantown for the first time, making the atmosphere even more electric. The excitement of the Mountaineer faithful was at an all-time high as the sellout crowd waited all week for the game to kickoff.

Unfortunately, adversity paid a visit once again, as WVU knew it was going to have to play a superb game to unseat the highly-ranked Tigers. The



Mountaineers posted 241 yards of total offense in the first half but was down 20 points because of costly mistakes.

LSU missed a field goal to start the third quarter, then six plays later, West Virginia cut the Tigers' lead to 13, when Smith completed a 12-yard strike to Tyler Urban. After the Mountaineer defense held LSU for two more drives, the offense drove down the field, keyed by a 72-yard pass play from Smith to Austin. Four plays later, WVU pulled within six points of LSU, when Dustin Garrison rushed in from one-yard out, cutting the LSU lead to 27-21 and clearly taking the momentum.

The Tigers took the momentum right back, as Morris Clairborne took the ensuing kickoff and raced 99 yards to the end zone, pushing the LSU lead to 13 points at the end of the third quarter. LSU scored twice more to put the game out of reach and hand WVU its first loss of the season.

West Virginia put up 533 yards of total offense against the vaunted Tiger defense. Smith completed a school record 38-of-65 passes for 463 yards and two touchdowns. Austin collected 11 catches for 187 yards, and Bailey finished with eight receptions for 115 yards and a touchdown. Garrison, in his first real action of the season, finished with 10 carries for 46 yards and a touchdown. Linebackers Doug Rigg and Goode paced the WVU defense with nine and eight tackles, respectively.

The Mountaineers responded to the loss with two home wins, 55-10, over Bowling Green, and opened BIG EAST play with a 43-16 win over Connecticut.

Against Bowling Green, Garrison put up a career and national season high rushing total of 291 yards and two touchdowns, and Shawne Alston, in his first action of the season after coming back from a neck injury, finished with two touchdowns. Smith threw for three scores, and Bailey finished with a school-record third straight 100-yard plus receiving performance of the season.

Jewone Snow, in his first career start, finished with a team-high nine tackles. Tandy collected a game-high two interceptions and had two pass breakups.

Against Connecticut, the Mountaineers held a slim 10-9 halftime lead, once again being held in check, fumbling once, punting twice and losing a possession on downs.

With West Virginia holding a one-point lead in the third quarter, UConn was driving deep in WVU territory, when Pat Miller forced quarterback Johnny McEntee to fumble the ball. The ball bounced to Snow, who rumbled down the field 83 yards to set up a Smith to Austin touchdown on the next play.

WVU put the game out of reach in the second half, outscoring the Huskies, 33-7, including a 23-0 advantage in the third quarter.

Smith put on a show, throwing for 450 yards and four touchdowns. Bailey added to his school record with his fourth 100-yard plus receiving effort, finishing with 178 yards on seven catches and scored two touchdowns. McCartney collected his career-high with 131 yards on six catches. Garrison

ran for 80 yards and scored a touchdown.

The Mountaineer defense collected a season high five sacks, led by Bruce Irvin, who collected 1.5 for the game. Eain Smith and Cook led the team with eight tackles.

West Virginia travelled to Syracuse in week seven, looking to avenge last year's home loss to the Orange. In front of a national ESPN Friday night audience, the Mountaineers let adversity get the best of them on that night in a big way.

Syracuse came out the aggressor, blitzing the Mountaineers from the minute they got off the bus. The Orange took an early 14-3 lead in the second quarter and looked like they were going to run away with it. The Mountaineers fought their way back, as Smith threw a pass down the sideline, and Bailey fought off a Syracuse defender to make the grab and run it into the end zone for the 64-yard score.

When it looked like the Mountaineers were gaining some momentum, Syracuse distanced themselves once again, when Dorian Graham took the ensuing kickoff and ran it 98 yards for a touchdown, giving them a 21-9 halftime lead.

The Mountaineers regrouped and scored out of halftime, cutting the Orange lead once again to five points, 21-16, on a one-yard run by Alston.

Three straight passing touchdowns from Ryan Nassib gave the Orange a 42-16 lead at the early part of the fourth quarter. WVU scored a late touchdown but dropped the game, by 26 points, 49-23, when the final horn sounded. Snow finished

with a game-high eight tackles, including six solo stops.

Smith threw for 338 yards and two touchdowns, and Bailey ran his school-record 100-yard plus receiving performances to five with his seven catch, 130 yard and one touchdown effort. Tandy and Eain Smith each contributed seven stops.

With its back against the wall and knowing it had to win to stay in the championship hunt, West Virginia hit the road for the second straight game to face a Rutgers squad that was hungry for a win against the Mountaineers.

Once again, as with each game so far, the Mountaineers faced adversity. A blizzard was spreading up the east coast with a wintry mix of freezing rain and snow that made the field conditions treacherous.

With those weather conditions, most would think that scoring would be at a premium. This game was like a track meet, both sides combining for 52 first half points.

Rutgers took the early 3-0 lead, before Alston broke through the line and like a bus with a set of winter treads, rumbled down the field for 52 yards to give WVU the 7-3 lead. Not to be outdone, the Scarlet Knights scored their first touchdown of the game three plays later to take a 10-7 lead. West Virginia gave its answer on the first play of the drive with Austin taking a reverse handoff 80 yards for a touchdown to give the Mountaineers a 14-10 advantage.

The scoring went back and forth once again





with Rutgers' Mark Harrison making a 45-yard pass reception, before Alston rumbled in for a two-yard score, his second touchdown of the game, giving WVU a four-point lead, 21-17. Two Jawan Jamison touchdown runs gave the Scarlet Knights a 10-point halftime lead.

The Mountaineers fought adversity once again, outscoring Rutgers, 20-0 in the second half to win the game, 41-31. Smith's two touchdown passes to Bailey and Austin, and his first career rushing touchdown led WVU to the win.

Alston ran for a career-high 110 yards and two touchdowns, and Smith threw for 218 yards and two touchdowns. Cook collected his second double-figure tackle performance of his career with 11, Eain Smith and Snow each finished with eight tackles, Julian Miller had two fumble recoveries and Brodrick Jenkins had two interceptions in his first collegiate start.

West Virginia knew Louisville's visit was going to be a tough, hard-fought game, but was going to be a key contest for both teams in the conference championship battle.

The game started fast as both teams traded touchdowns three times to leave the game tied at 21-21 at the half. Mistakes were starting to cost West Virginia as a shanked punt with less than two minutes left in the first half gave Louisville field position that they took advantage of in tying the game.

The Mountaineers' mistakes continued throughout the third quarter with a missed field goal, a

fumble that led to a Louisville field goal and a drive that ended on downs. Then WVU was attempting a 23-yard field goal at the beginning of the fourth quarter that was blocked and returned 82 yards for a touchdown to completely change the face of the game, giving the Cardinals a 10-point lead.

West Virginia once again fought adversity, stopping Louisville on its next drive and scoring with 8:53 left in the game on an Alston seven-yard run to pull within three points.

The Cardinals then sealed the game with a 13-play drive that ate up 7:11 on the clock and ended with a second Brown touchdown, giving Louisville a 10-point cushion once again with 1:42 left in the game. WVU scored a touchdown with less than a minute left but it wasn't enough as Louisville won the game, 38-35.

Smith completed 31-of-44 passes for 410 yards and three touchdowns, and Bailey collected his sixth 100-yard receiving performance of the season, finishing with eight catches for 118 yards and two touchdowns. Austin had seven receptions for 90 yards and a touchdown, while Alston ran for two scores. Cook finished with a team-high 10 tackles, including six solo stops, and Bruce Irvin finished with two sacks and three tackles for loss.

It was down to a three-game season for WVU. The Mountaineers knew with two losses already that they had to run the table if they had any hopes of winning the league. Each game presented its own adversity that WVU had to overcome.

The Mountaineers travelled to Cincinnati for

game 10. The Bearcats made their statement in their first drive, taking the early 7-0 lead in just three plays. Isaiah Pead burst through the line and ran 40 yards to the end zone. Four plays later, the Mountaineers answered with Smith once again finding one of his favorite targets, Bailey for a 59-yard scoring strike.

West Virginia controlled the second quarter, denting the scoreboard for 10 points to take a 17-7 halftime lead. Bitancurt nailed a 28-yard field goal, and Julian Miller recovered a Zach Collaros fumble in the end zone for a touchdown.

Cincinnati stormed back in the second half, scoring a touchdown at the end of the third quarter and one more at the beginning of the fourth to take a 21-17 lead with 13:20 left in the game.

Again the Mountaineers responded with a 12-play drive, taking a three-point lead, 24-21. Pass completions from Smith to Willie Milhouse of 24 yards, 13 to Bailey and 23 to Austin were the key plays in the drive to set up the one-yard Alston rush for the go-ahead score.

The Bearcats had one last drive with 2:01 left to pull out the win. Within three plays, Cincinnati was down to the WVU 21-yard line with a first down and things weren't looking good. The Mountaineer defense then responded, holding UC to seven yards on three plays and then sealed the win when Eain Smith shot up through the middle and blocked Tony Miliano's 31-yard field goal attempt with no time left.

Smith threw for 372 yards and a touchdown,

Austin had a game-high nine catches for 126 yards and Bailey finished with 104 yards on six receptions and a touchdown. Goode had a team-high eight tackles, including five unassisted, three tackles for loss and a sack. Irvin finished with a sack, two tackles for loss, four solo tackles and forced a fumble. Julian Miller collected seven tackles, broke up a pass and recovered a fumble.

Pitt came to town for the annual Backyard Brawl and for Mountaineer senior night. Besides being a rivalry game, both teams had a lot riding on the outcome of the game.

WVU had its back against the wall from the start, giving up two touchdowns in the first quarter. The Mountaineers came back with a Smith to Bailey 63-yard pass play to cut the lead in half, only to give up another field goal to go into halftime down by 10 points.

The Panthers took advantage of a WVU fumble and added three points to their lead early in the second half, building a 13-point lead, 20-7. West Virginia responded on its next drive as Alston scored on an eight-yard run, cutting the Pitt lead to six points.

Midway through the fourth quarter, the Mountaineers used an 11-play drive to eat up 83 yards to capture the lead with Alston barreling in from one-yard out to give WVU a slim 21-20 lead.

The Mountaineer defense dominated the Panther offense in their last two drives to seal the 21-20 victory. The Pitt offense was held to 23 yards on eight plays in the first drive, including a tackle





for no gain by Julian Miller on second down and an Irvin sack of quarterback Tino Sunseri on third down. In their final drive, the Panthers were held to six yards on seven plays. The West Virginia defense sacked Sunseri the final three plays of the game, by Goode, Irvin and Julian Miller, forcing a fumble on the final play.

Smith completed 22-of-31 passes for 244 yards and a touchdown, Austin finished with 10 catches for 102 yards and Bailey finished with 80 yards on three catches and a touchdown. Garrison ran for 55 yards on 11 carries and Alston finished with 34 yards and two touchdowns. Garvin finished with a game-high 14 tackles, including nine unassisted, and Julian Miller collected 12 tackles, nine solo and tied the school record with four sacks. Irvin had two sacks, and Snow finished with one.

USF was all that stood between the Mountaineers and at least a share of the conference championship.

The Mountaineers took an early 10-0 lead midway through the second quarter after Pat Miller intercepted B.J. Daniels and returned it 52 yards for a touchdown. On its next drive, USF cut the WVU lead to three when a 20-yard pass from B.J. Daniels to Sterling Griffin that was ruled incomplete was overturned by the replay booth. A second field goal by WVU with 22 seconds left gave the Mountaineers a 13-7 halftime advantage.

West Virginia took a 10-point lead when Austin returned his second kickoff of the season 90 yards for a touchdown in the third quarter.

Then the momentum clearly swung in USF's favor as they scored 10 straight points to tie the game at 20-20. A USF field goal at the end of the third quarter and a Daniels rushing touchdown opened up the fourth quarter highlighted the Bulls scoring.

On the first play of West Virginia's next possession, JaQuez Jenkins stepped in front of a Smith pass and returned the interception 24 yards for the go-ahead touchdown with just under 10 minutes left in the game.

The Mountaineers saw their chance of a BIG EAST title and the BCS bid withering away with that interception return. However, as they had done all season long, WVU fought the adversity beginning with its next drive. A fourth down completion to Bailey, then a fourth down personal foul penalty on USF before Garrison finished the drive with two straight runs for 21 yards, tying the game once again.

Then with 5:09 left in the game, USF started with outstanding field position after a 51-yard kickoff return. Three plays later, the Bulls had first down on the WVU 28-yard line and was looking like they were going to score the winning points.

Then luck struck for WVU as Goode stood Daniels up as he tried to run to the outside and forced him to fumble, giving the Mountaineers the ball back with three minutes left and the chance to win the game and the share of the championship.

Garrison rumbled for nine yards, then a completion to J.D. Woods for 10 more, then two more runs by Garrison for 3 and 10 yards. Then Smith was

sacked followed by two incomplete passes. Next came the biggest play of the game as Smith found Bailey for 26 yards down to the 16 yard line with only seconds remaining. Bitancurt came on and calmly hit the game-winning field goal from 28 yards to give West Virginia its second-straight BIG EAST championship, sixth since 2003 and seventh overall.

Two days later, Cincinnati defeated Connecticut to provide a three-way tie for the conference title. West Virginia won the tie breaker and was awarded the BCS bid to face the ACC Champion, Clemson, in the Orange Bowl.

As had been the case in West Virginia's other BCS bowl games, no one in the nation except the state of West Virginia and a small percentage of Mountaineer fans gave WVU the vote of confidence to pull off an upset win against Clemson.

And to add adversity to the mix once again, starting safety Terence Garvin, one of the team's top defensive players, hurt his knee in the USF game, had surgery and was out for the bowl game. Dustin Garrison, the team's starting running back, injured his knee during the first practice in Miami and was out for the bowl game.

The game started out like a track meet. Both team's traded touchdowns and Clemson added a field goal to take a three-point lead at the end of the first quarter, 17-14. Austin scored the second of his bowl record four receiving touchdowns to start off the second quarter, giving the Mountaineers a 21-17 lead.

Then the game-changing play of the season happened. With Clemson on the WVU goal line ready to retake the lead, Andre Ellington was going down at the one-yard line, when Rigg stripped the ball away. Cook saw the ball out, picked it up and raced down the field 99 yards for a touchdown, giving WVU a 28-17 lead.

That was a knockout punch to the head in the title fight, as the Mountaineer offense exploded from there en-route to a 70-33 victory, setting the all-time bowl record for points in a game.

West Virginia tied or set 18 WVU individual or team bowl records, 28 individual, team or combined Orange Bowl records, 18 BCS Bowl records and 14 overall NCAA Bowl records.

Smith threw for a bowl-record 407 yards and six touchdowns, ran another in for a bowl-record seven total touchdowns responsible for. Austin finished with bowl records for catches (12) and touchdowns (4). Alston ran for 77 yards and two

touchdowns, Bailey finished with five catches for 82 yards and a touchdown and Milhouse finished with 71 yards on three catches and a touchdown. Eain Smith collected 13 tackles, including 12 solo stops and Irvin, Goode and Will Clarke each finished with a sack.

In the end West Virginia achieved its goal, including a championship season with 10 wins, captured their sixth BIG EAST title since 2003 and seventh overall, won the Orange Bowl to run its BCS record to 3-0 and was heralded as the top program in the East.

Holgorsen was named the first year coach of the year award winner by the Football Writers Association and was one of seven coaches to lead his program to a BCS game in his first year as a head coach and one of three who won the game.

Ten players earned All-BIG EAST honors, and three players were named to seven All-America teams. West Virginia was one of the only two schools in the nation to have a quarterback throw for 4,000 yards and have two receivers finish with 1,000 or more yards. Smith completed 346-of-526 passes for 4,385 yards and 31 touchdowns. Austin finished with a school-record 101 passes for 1,186 yards and eight touchdowns, while Bailey caught 72 passes for a school-record 1,279 yards and tied the school record with 12 touchdowns.

Smith tied or broke 34 school or conference game, season or career records, and the receiving corps tied for broke 12 game, season or career WVU or conference marks.

Goode led the Mountaineers with 87 tackles, five sacks and 14 tackles for loss, while Cook finished with 85 tackles, including 51 solo stops. Irvin led the team with 8.5 sacks, 15 tackles for loss and three forced fumbles, while Julian Miller finished with six sacks and 11 tackles for loss. Tandy led the team with four interceptions and nine pass breakups.

Going into 2011, everyone talked about WVU football for the wrong reasons. By the end of the season, everyone was talking about the excitement surrounding the program and the promise of the Mountaineers' future.

2011 Statistical Totals

Date	Opponent	Result	Score	Attend.	Scoring By Quar	ters						
S4 S10	Marshall Norfolk State	W W	34-13 55-12	60,758		1 st	2 nd	_	4 th		tal	
S10 S17	at Maryland	W	37-31	51,911 53,627	West Virginia	82	167				39	
S24	(2) LSU	Ľ	21-47	62,056	Opponents	115	87	62	84	34	48	
01	Bowling Green	W	55-10	46,603			CD					
O8	*Connecticut	W	43-16	56,179	Rushing		GP	Att.	Net	Avg.		Long
021	*at Syracuse	L	23-49	45,265	Garrison, Dustin			136	742	5.5	6	42
029	*at Rutgers	W	41-31	47,303	Alston, Shawne			97	416	4.3	12	52
N5	*Louisville	L	35-38	57,287	Austin, Tavon			16	182	11.4	1	80
N12 N25	*at (18) Cincininati *Pitt	W	24-21 21-20	48,152 60,932	Buie, Andrew			51	172	3.4	1	12
D4	*at USF	W	30-27	41,743	Roberts, Vernard			44	140	3.2	3	9
J4	vs. (14) Clemson	W	70-33	67,563	Johnson, Trey			3	8	2.7	0	6
٠,	V3. (1 1) CICITISOTI	**	70 33	07,505	Millard, Paul			2	3	1.5	0	2
* DICI	TACT C (Molinari, Mike			1	-8	-8.0	0	0
	EAST Conference Game	Ela.			Team			11	-27	-2.5	0	0
A - DISC	cover Orange Bowl, Miami,	ria.			Smith, Geno			56	-33	-0.6	2	20
Team	Statistics	wvu		OPP	Totals			417	1,595	3.8	25	80
	NG			348	Opponents	•••••	13	472	1,882	4.0	21	68
	s Per Game			26.8		_	_	_	_			
	DOWNS			241	Passing		oAtt		Pct.	Yards		O Long
	ing			94	Smith, Geno				65.8	4,385		
	ng			129	Millard, Paul				46.7	124	1	
	lty			18	Team				0.0	0	0	-
	IŃG YARDAGE			1,882	Totals				65.1	4,509		
Yards	gained rushing	1,936		2,210	Opponents	255	5-448	-14	56.9	2,645	1!	5 56
Yards	lost rushing	341		328								
Rushi	ing Attempts	417		472	Total Offense	Pla		Rush	/Pass	To	tal	Avg.
	age Per Rush			4.0	Smith, Geno	58	32	-33/4	1,385	4,3	352	334.8
	ige Per Game			144.8	Garrison, Dustin.	13	6	742	2/0	74	42	61.8
	Rushing			21	Alston, Shawne	9	7	416	5/0		16	37.8
	NG YARDAGE		0	2,645	Austin, Tavon	16	б	182		18	82	14.0
	o-Att-Int		9	255-448-14 5.9	Buie, Andrew	5	1	172	2/0	1	72	15.6
	age Per Pass age Per Catch			5.9 10.4	Roberts, Vernard	4	4	140		14	40	11.7
	age Per Game			203.5	Millard, Paul	1	7	3/1	24	1.	27	31.8
	assing			15	Johnson, Trey			8/	0	:	8	4.0
	OFFENSE			4,52 7	Molinari, Mike	1		-8,	/0	-	8	-0.6
	Plays			920	Team	12	2	-27	7/0	-2	27	-3.4
	age Per Play			4.9	Totals	95	9	1,595/	4,509	6,1	104	469.5
	age Per Game			348.2	Opponents	92	20	1,882/	2,645	4,5	527	348.2
KICK F	RETURNS: #-Yards	57-1,349	•	79-1,882								
PUNT	RETURNS: #-Yards	25-294		16-169								
	ETURNS: #-Yards			9-158	Receiving		No.	Yard	s Avg	g. T	D I	Long
	RETURN AVERAGE			23.8	Austin, Tavon		101	1,186	5 11.	7 8	3	72
	RETURN AVERAGE			10.6	BAILEY, Stedman		.72	1,279	9 17.	8 1	2	84
	TURN AVERAGE			17.6	McCartney, Ivan .		.49	585	11.	9 3	3	51
	LES-LOST			22-9	Brown, Devon		. 29	404	13.	9 1	1	55
	LTIES-Yards			87-723	Garrison, Dustin.		.24	201	8.4	1 ()	36
	nge Per Game S-Vards		•	55.6 70 -3300	Urban, Tyler			226	11.	3 2	2	19
	S-Yards		•	79-3300	Starks, Brad			174			4	30
	age Per Punt ount average			41.8 37.3	Milhouse, Willie			220				43
	OF POSSESSION/Game			37.3 30:33	Buie, Andrew			85	6.5			20
	OOWN Conversions			73/204	Woods, J.D			67	9.6			15
	own Pct			36%	Nehlen, Ryan			64	12.			21
	OWN Conversions			8/17	Roberts, Vernard			12	3.0)	9
	own Pct			47%	Alston, Shawne			6	3.0)	6
	S BY-Yards			26-198	Totals			4,50			2	84
MISC'	YARDS	0		94	Opponents			2,64			5	56
	HDOWNS SCORED			42				_, -, -, 11		•	-	
FIELD	GOALS-ATTEMPTS	16-22		19-24								
	DE KICKS			0-0								
	ONE SCORES			40-48) 83%								
	ONE TOUCHDOWNS			28-48) 58%								
	TTEMPTS			37-38) 97%								
	NDANCE			236,090								
	es/Avg Per Game		!	5/47,218								
iveuti	ral Site Games			1/67,563								
					1							

Punt Returns	No.	Yds	Ave	; T[) L	.ong	Kick Returns	No.	Yds	Avg	TD	Long
Austin, Tavon		268	14.	_		64	Austin, Tavon		938	26.1	2	100
Jenkins, Brodrick		12	6.0			7	Starks, Brad		223	24.8	0	62
Brown, Devon		-3	-1.5			0	Brown, Devon		81	16.2	0	24
Banks, Ishmael		1	1.0			Ö	Bailey, Stedman		67	16.8	Ö	26
Milhouse, Willie		16	16.0			0	Jenkins, Brodrick		38	19.0	0	19
Totals		294	11.			64	Roberts, Vernard		2	2.0	Ö	2
Opponents		169	10.			87	Totals		1,349	23.7	2	100
opponents	10	102				07	Opponents		1,882	23.8	2	99
Field Goals A	tt. Pc	t. 20-2	9 30-39	9 40-49	9 Lg	Blk			.,		_	
Bitancurt, Tyler 16	-22 72	.7 1-1	7-8	5-9	45	2	Fumble Returns	No.	Yds	Avg	TD	Long
•							Cook, Darwin	1	99	99.0	1	99
FG SEQUENCE		Virgini	a	Орр	oner	nts	Goode, Najee	1	4	4.0	0	4
Marshall	(2	7),(43)		(24	1),(21))	Snow, Jewone	1	83	83.0	0	83
Norfolk State	35,(17),(21)	(50),(39	9),(39)),(40)	Miller, Julian	0	0	0.0	1	0
Maryland	(35),	(34),(21)	(2	5),48		Totals	3	186	62.0	2	99
LSU					30		Opponents	1	-15	-15.0	1	0
BOWLING GREEN	(30	0),(45)		((21)							
CONNECTICUT	(3	1),(33)		42,(40)),(53),	,(22)	Interceptions	No.	Yds	Avg	TD	Long
Syracuse		(27)			-		Tandy, Keith		63	15.8	0	18
Rutgers				((40)		Jenkins, Brodrick	2	0	0.0	0	0
LOUISVILLE	3	32,23		((39)		Cook, Darwin		21	10.5	0	21
Cincinnati	(28),39,47		4	2,31		Miller, Pat	2	58	29.0	1	52
PITT				(30),(27)	Garvin, Terence	2	32	16.0	1	37
USF			8)	(32	2),(20))	Smith, Eain	1	1	1.0	0	1
Clemson		-		(42	2),(43))	Goode, Najee	1	15	15.0	0	15
				(4	0),27		Totals	14	190	13.6	2	52
							Opponents		158	17.6	2	48
Numbers in (parenthese	es) indic	ate field	l goal w	as mad	de.		''					
							All-Purpose	Rush/Rec	PR/K	R/IR	Total	Avg.
	o. Yds	_	Long	TB FC	: 120	Blkd	Austin, Tavon		268/9	938/0	2,574	198.0
Molinari, Mike 30			58	2 5	11	0	Bailey, Stedman		0/6	7/0	1,346	103.5
Smith, Corey 26	5 1,032	39.7	62	0 1	6	0	Garrison, Dustin	742/201	0/0)/0	943	78.6
Total 50	5 2,148	38.4	62	2 6		0	McCartney, Ivan	0/585	0/0)/0	585	45.0
Opponents 79	3,300	41.8	63	3 22	25	1	Brown, Devon	0/404	-3/8	1/0	482	37.1
							Alston, Shawne	416/6	0/0		422	38.4
			PAT				Starks, Brad		0/22		397	49.6
Scoring TD	FG	Kick	Rush		Pas		Buie, Andrew		0/0		257	23.4
Bitancurt, Tyler 0	16-22	61-63	0-0	0	0-0	109	Milhouse, Willie	0/220	16/	0/0	236	18.2
Bailey, Stedman12	0-0	0-0	0-0	0	0-0	72	Urban, Tyler		0/0)/0	226	17.4
Alston, Shawne12	0-0	0-0	0-0	0	0-0	72	Roberts, Vernard		0/2	2/0	154	12.8
Austin, Tavon11	0-0	0-0	0-0	0	0-0	66	Woods, J.D		0/0)/0	67	7.4
Garrison, Dustin 6	0-0	0-0	0-0	0	0-0	36	Nehlen, Ryan		0/0		64	4.9
Starks, Brad4	0-0	0-0	0-0	0	0-0	24	Tandy, Keith		0/0		63	4.8
McCartney, Ivan 3	0-0	0-0	0-0	0	0-0	18	Miller, Pat		0/0		58	4.5
Roberts, Vernard 3	0-0	0-0	0-0	0	0-0	18	Jenkins, Brodrick		12/3		50	3.8
Smith, Geno2	0-0	0-0	0-0	0	0-0	12	Garvin, Terence		0/0		32	2.9
Urban, Tyler2	0-0	0-0	0-0	0	0-0	12	Cook, Darwin		0/0		21	1.6
Miller, Julian1	0-0	0-0	0-0	0	0-0	6	Goode, Najee		0/0		15	1.2
Buie, Andrew1	0-0	0-0	0-0	0	0-0	6	Johnson, Trey		0/0)/0	8	4.0
Milhouse, Willie 1	0-0	0-0	0-0	0	0-0	6	Millard, Paul	3/0	0/0)/0	3	8.0
Garvin, Terence 1	0-0	0-0	0-0	0	0-0	6	Banks, Ishmael		1/0		1	0.1
Nehlen, Ryan1	0-0	0-0	0-0	0	0-0	6	Smith, Eain	0/0	0/0)/1	1	0.1
Miller, Pat1	0-0	0-0	0-0	0	0-0	6	Molinari, Mike	8/0	0/0)/0	-8	-0.6
Brown, Devon1	0-0	0-0	0-0	0	0-0	6	Team	27/0	0/0)/0	-27	-3.4
Cook, Darwin1	0-0	0-0	0-0	0	0-0	6	Smith, Geno		0/0		-33	-2.5
Team0	0-0	0-0	0-0	0	0-0		Totals1					
Totals63	16-22	61-63	0-0	0	0-0		Opponents1	,882/2,645	169/1,8	82/158	6,736	518.2
Opponents42	19-24	37-38	1-1	0	0-3	348						
							KICKOFFS No		_	OB Re	tn Ne	t YdLn
							Smith, Corey 73			2		
							Bitancurt, Tyler 16			1		
							Totals89			-	82 38.	
							Opponents72	4,363 60	.6 9	5 1,3	49 39.	4 30

Def	ense			Тас	kles		Sacks	Pass)ef	Fumble	s	Blkd.	
		GP	Solo	Ast.	Total	TFL/Yds	No./Yards	Int./Yards	BrUp.	Rcv./Yds.	FF	Kick	Saf.
<u>52</u>	Goode, Najee	13	44	44	88	15/47	5/34	1/15	11	1/4	11	0	0
<u> 25</u>	Cook, Darwin	13	51	34	85	1/1	0	2/21	4	2/99	0	0	0
24	Smith, Eain	13	55	21	76	3/13	0	1/1	6	0	2	1	0
28	Garvin, Terence	11	43	29	72	5.5/13	3.5/6	2/32	3	0	0	0	0
6	Miller, Pat	13	50	16	66	1.5/1	0	2/58	3	0	1	0	0
8	Tandy, Keith	13	50	14	64	2/9	0	4/63	9	0	0	0	0
<u>97</u>	Miller, Julian	13	31	26	57	11/30	6/24	0	2	3/0	2	0	0
<u>56</u>	Snow, Jewone	11	18	24	42	2/7	1.5/6	0	0	1/83	0	0	0
<u>11</u>	Irvin, Bruce	13	27	13	40	15/91	8.5/71	0	0	0	3	0	0
99	Wright, Jorge	13	21	17	38	3.5/12	1.5/10	0	0	0	0	0	0
98	Clarke, Will	13	19	15	34	5/25	2/16	0	11	0	0	0	0
<u>47</u>	Rigg, Doug	11	11	19	30	4/14	1/8	0	0	1/0	11	0	0
43	Vance, Casey	11	9	21	30	2.5/3	0.5/1	0	0	0	0	0	0
23	Jenkins, Brodrick	13	22	5	27	2/10	0	2/0	8	0	0	0	0
33	Barber, Jared	12	13	10	23	2/6	0	0	3	0	0	0	0
<u>53</u>	Anderson, Tyler	13	9	8	17	4/9	0	0	0	0	0	0	0
34	Banks, Ishmael	13	9	2	11	0	0	0	1	0	0	0	0
<u>45</u>	Level, Cecil	13	7	4	11	0	0	0	0	0	0	0	0
26	Bell, Travis	11	4	6	10	0	0	0	1	1/0	0	0	0
42	Miles, Donovan	12	4	6	10	0	0	0	0	0	0	0	0
<u>17</u>	Francis, Josh	8	7	2	9	0	0	0	0	0	0	0	0
94	Taylor, Josh	9	2	7	9	0.5/2	0.5/2	0	0	0	0	0	0
<u>36</u>	Petteway, Shaq	12	5	3	8	0	0	0	0	0	0	0	0
90	Rowell, Shaq	10	2	6	8	0	0	0	0	0	0	0	0
46	Moro, Matt	7	4	2	6	0	0	0	0	0	0	0	0
49	Gloster, Troy	10	2	3	5	0	0	0	0	0	0	0	0
18	Bowser, Brantwon	12	3	2	5	0	0	0	0	0	0	0	0
85	Milhouse, Willie	13	2	3	5	0	0	0	0	0	0	1	0
3	Bailey, Stedman	13	5	0	5	0	0	0	0	0	0	0	0
91	Lageman, J.B.	7	2	2	4	0	0	0	0	0	0	0	0
87	Nutter, Cody	13	4	0	4	0	0	0	0	0	0	0	0
<u>37</u>	Tonkery, Wes	9	4	0	4	1/3	0	0	0	0	0	0	0
22	Williams, Avery	5	2	1	3	0	0	0	0	0	0	0	0
19	Marable, Will	6	2	1	3	0	0	0	0	0	0	0	0
92	Demko, Trevor	4	0	3	3	0	0	0	0	0	0	0	0
41_	Kovatch, Ricky	13	2	0	2	0	0	0	0	0	0	0	0
50	Redman, Taige	13	1	11	2	0	0	0	0	0	0	0	0
32	Clarke, Ryan	12	1	0	1	0	0	0	0	0	0	0	0
10	Dorsey, Mike	5	0	1	1	0	0	0	0	0	0	0	0
<u>55</u>	Rader, Tyler	13	1	0	1	0	0	0	0	0	0	0	0
81	Woods, J.D.	9	1	0	1	0	0	0	0	0	0	0	0
89	Urban, Tyler	13	1	0	1	0	0	0	0	0	0	0	0
2	Starks, Brad	8	1	0	1	0	0	0	0	0	0	0	0
5	McCartney, Ivan	13	1	0	1	0	0	0	0	0	0	0	0
44	Smith, Corey	13	1	0	1	0	0	0	0	0	0	0	0
1	Austin, Tavon	13	1	0	1	0	0	0	0	0	0	0	0
TM	Team	13	0	0	0	0	0	0	0	0	0	0	1
	Totals	13	553	372		80/295	31/180	14/190	42	9/186	10	2	1
	Opponents	13	_	_	_	79/324	26/198	9/158	57	13/-15	19	2	

2012 Season Review

West Virginia head coach Dana Holgorsen led the Mountaineer football program into uncharted territory in year two of his coaching tenure, beginning an affiliation as a new member of the Big 12 conference, one of the top leagues in the nation.

When the season ended, WVU had a 7-6 record, earning its 11th straight winning season and making a school record 11th straight bowl appearance.

Even though the final record wasn't what everyone associated with the program envisioned, the Mountaineers set numerous offensive records, had several players earn postseason honors and established a solid foundation in its new conference home.

When practice began in August, the expectations and buzz about the football program were at an all-time high. Nationally ranked No. 11, there was much excitement surrounding quarterback Geno Smith and receivers Tavon Austin and Stedman Bailey and how these players were going to lead the program into the new conference.

The Mountaineers started the season 5-0 and were ranked as high as No. 4 in one poll and No. 5 in the other.

Against Marshall in the "Friends of Coal Bowl", WVU exploded offensively, racing to a 34-10 halftime lead and never looked back, scoring 69 points and cumulating 655 offensive yards, including 331 on the ground and 324 through the air, in the 69-34 win.

Smith completed 32-of-36 passes for 323 yards and four touchdowns, while Austin collected 10 receptions and a touchdown, Bailey finished with nine catches for 104 and two touchdowns and J.D. Woods had a personal-best seven receptions for 75 yards and a score. Running back Shawne Alston ran for a career-high 123 yards and two touchdowns, and senior linebacker Terence Garvin finished with 12 tackles, including a sack, two tackles for loss and forced a fumble.

In game two against James Madison at FedEx Field in Landover, Md., the Mountaineers picked up where they left off from game one, scoring on the first four possessions, leading 28-3 at halftime and never looking back, winning 42-12.

The offense put up stellar numbers, totaling 569 yards, including 448 yards passing. Smith was outstanding once again, completing 34-of-39 passes for 411 yards and five touchdowns. Bailey led the receiving corps with 13 catches for 173 yards and three touchdowns, while Austin had 11 receptions for 113 yards and a touchdown. This marked the first time since 1981 that two receivers finished with 10 or more catches in a game.

The defense collected four sacks and nine tackles for loss and had five pass breakups, led by Isaiah Bruce with nine tackles and two for loss.

By the time Maryland came to town, the Mountaineers had risen to No. 8/7 in the national rankings. The Terps came in with a game plan to slow



the tempo in an attempt to shut down the highscoring WVU offense.

West Virginia scored two touchdowns early, behind a Doug Rigg 51-yard fumble return and a 44-yard pass play from Smith to Austin. The Terps struck for 14 straight points to tie the game on two pass plays from Hills. However, the Maryland surge ended as the Mountaineers tacked on 10 points before the half and added a touchdown late to earn the win, 31-21.

September 29 was the red letter date in West Virginia football history as No. 25 Baylor came to town for the first-ever Big 12 Conference contest for the Mountaineers. The game didn't disappoint as an old fashioned shootout broke out and introduced WVU fans to Big 12 football in an explosive way. The game featured 133 combined points, more than 17 records were broken and there were gaudy statistics on display for the nation to see in the 70-63 WVU victory.

The game featured great offensive performances from both sides, but none better than Smith's 656 yards passing and eight touchdowns. Smith's performance earned him the Walter Camp National Player of the Week honor and gave WVU its historic first win in the Big 12.

To go along with Smith's outstanding school-record totals, Bailey set WVU receiving marks with 303 yards and five touchdowns. Austin turned in a 215-yard receiving performance and two touchdowns, while Woods hauled in 13 catches for 114 yards.

Baylor was in on the record-setting, too, as quarterback Nick Florence passed for 581 yards and five scores, with a stadium-record 314 yards going to Terrance Williams. The combined points were a Big 12 and WVU record, while Baylor's 63 points were a stadium record. The teams combined for a stadium record of 1,507 yards (as West Virginia finished with 807 to Baylor's 700).

The next week featured another red letter date as West Virginia took to the road to play its first Big 12 Conference road contest. It was a perfect weather night, and the Mountaineers were battling the Texas Longhorns in one of the great stadiums in college football.

Andrew Buie turned in his best performance to date in a Mountaineer uniform, rushing for 207 yards and two scores, while registering three catches for 66 more yards. West Virginia's defense came up big when it needed to on several occasions, holding the Longhorns to field goal attempts on two drives, while making key fourthquarter stops on third and fourth downs to thwart another Texas scoring threat.

After WVU closed the deficit to one, 28-27, at the half, the Longhorns extended that lead to 31-27 on the first possession of the third quarter on an Anthony Fera 38-yard field goal.

But the Mountaineers never flinched in front of the huge crowd and regained the lead, when Smith hit Bailey for a nine-yard touchdown pass. Just before the end of the third, Bergeron scored his fourth TD, giving the Longhorns a 38-34 lead.





Smith took control, directing two straight late scoring drives of 76 yards, as his offense was 5-for-5 on fourth-down conversions in the game. Buie rushed for 102 yards in the final two drives, and the Mountaineers opened up a 48-38 lead and came away with a 48-45 victory.

The Mountaineers were the talk of the country, sitting 5-0 with a Top five national ranking in both polls, and Smith was the Heisman trophy front runner. It was the start of a great season.

Then the proverbial wheels fell off the cart, as WVU dropped its next five games. And with it, the unblemished record evened at 5-5.

First, the second straight trip to Texas proved disastrous, as Texas Tech dismantled WVU, 49-14. Red Raider quarterback Seth Doege threw for 499 yards, five touchdowns and hit 11 different receivers to give the home team control of the contest from start to finish.

Then conference leader Kansas State came to Morgantown and gave WVU much of the same as the previous week's result, downing the Mountaineers, 55-14.

Quarterback Collin Klein was responsible for seven touchdowns, and the senior's big night consisted of four rushing touchdowns and three passing. His favorite target, receiver Tyler Lockett, hauled in nine catches for 194 yards and two scores, as the Wildcats jumped out to a 24-0 lead, 31-7 halftime advantage and never looked back.

For West Virginia, Austin accounted for both TDs and 233 all-purpose yards. Karl Joseph and Bruce had nine tackles each for the WVU defense.

After an open week, the Mountaineers came into November feeling better about their improvement and were looking to end the losing skid against TCU.

However, the Horned Frogs erased a 10-point second half deficit and overcame several big plays from West Virginia to earn a 39-38 double-overtime victory. The Horned Frogs also overcame a late fourth-quarter punt return by Austin, a missed field goal in overtime, a seven-point deficit in the second overtime and then finally grabbed victory from the jaws of defeat with a gutsy two-point conversion on the game's final play.

The heartbreaking loss for WVU came on the heels of an improved defensive effort that held the Horned Frogs to just 4-of-17 on third down conversions and forced three TCU turnovers.

The game was tied at the 3:19 mark, when Austin returned a punt 76 yards for a touchdown. It was his first career punt return for a score, and seemed to be the game-winner, when the WVU defense next forced TCU out on downs. But the Horned Frogs had one last possession, with just over two minutes to play, and made the most of it, when Boykin hit Boyce for a 94-yard touchdown pass with just 1:28 left.

WVU missed a field goal with 18 seconds left



in regulation, but TCU returned the favor with a missed attempt in the first overtime. West Virginia's shot at the win ended, when Jason Verrett blocked Bitancurt's 29-yard field goal attempt.

In the second overtime, WVU struck on its first play, as Smith hit Bailey for a 25-yard touchdown. Not to be outdone, TCU scored on its first play with a reverse pass to Corey Fuller. TCU elected to go for two and got the win, when Boyce hauled in Boykin's pass just off the turf for the successful two-point conversion.

WVU's Austin finished with 101 receiving yards and 202 all-purpose yards to lead the Mountaineers. Shaq Petteway led the West Virginia defense 10 tackles.

The Mountaineers then travelled to Oklahoma State to face the Cowboys, Holgorsen's last coaching stop before coming to Morgantown. OSU used the big play and took advantage of West Virginia special team miscues en route to a 55-34 victory

Bailey led the Mountaineers with 14 passes for 225 yards, and Smith finished with 364 yards passing. Pat Miller, Jorge Wright and Bruce led the WVU defense with a combined 16 tackles, one sack and three TFLs.

West Virginia looked to break the four-game losing skid, as perennial Big 12-power Oklahoma came to town. In an entertaining back-and-forth game, highlighted by one of the best individual performances in WVU football history, the Sooners made one more play count, defeating the Mountaineers, 50-49.

Austin played tailback for the first time since high school and responded with a WVU record 344-rushing yards, coupled with 82 yards receiving and 146 on kickoff returns, and ending his night with an impressive 572 all-purpose yards. Aside from the school single-game rushing mark, Austin's all-purpose yards were the most in school and Big 12 history, and the most in college football in 2012. It was second most in NCAA history, as he fell just six yards shy of the record.

With his two rushing touchdowns in the game, Austin became the first Mountaineer in school history to score a touchdown four different ways in a season (receiving, rushing, punt and kickoff return).

Austin got offensive help from Bailey, who had 13 catches for 205 yards and four touchdowns. It was Bailey's second straight 200-yard receiving effort, and it came with the help of Smith's 320-yard passing day against the Sooners.

West Virginia had two games left and was looking to win out to help their bowl chances. First up was a Thanksgiving weekend game at lowa State.

The return of a healthy Alston certainly helped the Mountaineer cause, as a running game was established behind his 130 yards rushing and one touchdown. Alston averaged 6.8 yards per carry, and his powerful running allowed Smith to have more options.

A strong wind plagued both teams for the entire game, but West Virginia was able to use the wind to its advantage, taking a 10-0 lead before lowa

State got on the board.

The Mountaineers built a 17-14 halftime lead, only to see the Cyclones take a 21-20 lead in the third quarter. Austin took charge and gave the Mountaineers the lead once again, taking a flip pass from Smith and racing 75 yards for the winning score.

The Cyclones would threaten again, and reached the West Virginia seven-yard line, but safety Cook forced a fumble, that was recovered by Karl Joseph in the end zone to preserve the Mountaineer victory.

Aside from Alston's big day, Smith finished with 236 yards passing and two scores. Austin came in with six catches for 99 yards, along with 74-yards rushing for a total of 261 all-purpose yards. Joseph led the defense with 13 stops.

West Virginia closed the 2012 regular season in impressive fashion with a 59-10 victory over Kansas on senior day. The seventh win of the season came on the heels of yet another strong performance by Smith. Playing in his final game at Milan Puskar Stadium, Smith was near perfect, completing 23-of-24 passes for 407 yards and three touchdowns. After a first-half interception, Smith completed 21 straight passes, which set the WVU consecutive pass completion mark, breaking the old record of 14 that he set earlier in the season. Also, his completion percentage of 95.8 percent tied the NCAA record (min. 20 attempts).

His usual targets came through for him once again. Receiver Stedman Bailey caught 11 passes

for 159 yards and two scores, while Tavon Austin had four catches for 110 yards, along with 77 rushing yards. With his 187 all-purpose yards, Austin broke his own mark from 2011 and set the single-season school record for that category.

The Mountaineers started strong, taking a 21-0 advantage in the second quarter, and never looked back. West Virginia put up 17 more points in the third quarter, en route to the 59-10 victory.

Aside from WVU's fine offensive day, Joseph led the defense with seven tackles and one interception and Cook and Petteway combined for 14 tackles.

West Virginia finished its season in its school record 11th straight bowl game, facing former Big East rival Syracuse in the New Era Pinstripe Bowl at Yankee Stadium.

Playing through wintry conditions with a strong wind and snow, the Orange used a powerful ground game that produced 369 rushing yards, and their defense took advantage of the slippery conditions to slow the Mountaineers' sixth-ranked passing attack in a 38-14 win.

Both West Virginia touchdowns were produced by Bailey, who broke free on a screen pass for a 32-yard TD in the second quarter and then beat a Syracuse defender down the sideline for a 29-yard touchdown third quarter.

The loss represented a disappointing ending to the fabulous careers of Smith, Bailey and Austin.

Austin and Bailey were named to the All-Big 12





Conference First Team as receivers and Austin as a return specialist. Smith and Madsen were second-team selections. Austin and Bailey earned spots on numerous All-America teams, and Joseph and Bruce were named to several freshman All-American teams.

Austin was named the Big 12 Special Teams Co-Player of the Year, the recipient of the Paul Hornung Award for the nation's most versatile player and the Jet Award honoree for the top return man in college football. Bailey was named a finalist for the Fred Biletnikoff Award, for the top receiver in college football, and Smith was a finalist for the Johnny Unitas Golden Arm Award and the Manning Award.

This talented group will go down as the best trio of offensive players in West Virginia University history, tying or setting 55 game, season and career records.

2012 Statistical Totals

_	_									
Date	Opponent		core Attend.	Scoring By Quarte						
S1	MARSHALL		9-34 59,120		1st 2r	nd 3rd	4 th	ОТ	To	tal
S15	vs. James Madison		2-12 45,511	West Virginia	110 16	6 116	5 114	7	5	13
S22	MARYLAND		1-21 58,504	Opponents	93 17	2 111	1 111	8	4	95
S29	#25 BAYLOR *		0-63 60,012	- -						
06	at #11 Texas *		8-45 101,851	Rushing	GP	Att.	Net	Avg.	TD	Long
013	at Texas Tech *		4-49 57,328							
020	#4 KANSAS STATE *		4-55 60,101	Buie, Andrew			851	4.8	7	30
N3	TCU *		39 2OT 52,322	Austin, Tavon			643	8.9	3	74
N10	at Oklahoma State *		4-55 57,799	Alston, Shawne	8	75	386	5.1	7	21
N17	#13 OKLAHOMA *		9-50 50,238	Garrison, Dustin	10	46	207	4.5	2	26
N23	at Iowa State *		1-24 53,792	Smith, Geno	13	66	151	2.3	2	28
D1	KANSAS *		9-10 51,112	Woods, J.D			16	16.0	0	16
D29	vs. Syracuse!	L 1	4-38 39,098	Bailey, Stedman			13	6.5	0	13
	2 Conference Game			Clarke, Ryan			12	6.0	0	11
! - 2012	New Era Pinstripe Bowl			Thompson, Jordan			4	1.3	0	3
				Millard, Paul	7	4	-11	-2.8	0	1
Team S	tatistics	WVU	OPP	TEAM	13	11	-38	-3.5	0	0
SCORIN	NG	513	495	Totals	13	461	2,234	4.8	21	74
Points	Per Game	39.5	38.1	Opponents			2,079	3.8	23	67
FIRST [OOWNS	330	303	орронена		3.10	2,073	3.0		0,
Rushir	ng	119	123	.				v 1		
	g		163	Passing	CmpA			Yards		Long
	y		17	Smith, Geno	369-5	18-6	71.2	4,205	42	87
	NG YARDAGE		2,079	Millard, Paul	9-19	9-1	47.4	87	2	37
	gained rushing		2,410	Totals			70.4	4,292	44	87
	ost rushing		331	Opponents			63.8	4063		
	ng Attempts		548	- F F 2					-	
	ge Per Rush		3.8	Total Offense	Dlave	Duel	n/Pass	То	4-1	A
	ge Per Game		159.9		Plays				tal	Avg.
	ishing		23	Smith, Geno			/4,205	-	356	335.1
	IG YARDAGE		4,063	Buie, Andrew	179	85	51/0	8.	51	65.5
	-Att-Int		277-434-10	Austin, Tavon	72	64	13/0	6	43	49.5
			9.4	Alston, Shawne	75	38	36/0	38	36	48.2
	ge Per Pass			Garrison, Dustin			07/0	2	07	20.7
	ge Per Catch		14.7	Millard, Paul			1/87		6	10.9
	ge Per Game		312.5							
IDs Pa	ssing	44	38	Woods, J.D			6/0		6	1.2
	OFFENSE		6,142	Bailey, Stedman	2	1	3/0	1	3	1.0
	Plays		982	Clarke, Ryan	2	1	2/0	1	2	1.0
	ge Per Play		6.3	Thompson, Jordan	3	4	1/0		4	0.3
	ge Per Game		472.5	TEAM		-3	88/0	-3	38	-3.8
	ETURNS: #-Yards	•	66-1,556	Totals			1/4,292		526	502.0
	RETURNS: #-Yards		19-143			-			42	472.5
INT RE	TURNS: #-Yards	10-123	7-83	Opponents	902	2,075	9/4,063	0,	42	4/2.5
KICK R	ETURN AVERAGE	19.6	23.6				_		_	
PUNT F	RETURN AVERAGE	11.0	7.5	Receiving	No		ds Av	g. T	D L	.ong
INT RE	TURN AVERAGE	12.3	11.9	Bailey, Stedman	114	4 1,62	22 14.	2 2	5	87
FUMBL	.ES-LOST	16-6	19-10	Austin, Tavon	114	4 1,28	39 11.	3 1	2	75
PENAL	TIES-Yards	72-665	88-785	Woods, J.D		63				50
	ge Per Game		60.4	Buie, Andrew						42
	-Yards		52-2,173							
	ge Per Punt		41.8	Thompson, Jordan						15
	int average		38.2	Copeland, Travares						14
	FFS-Yards		86-5,030	McCartney, Ivan		11:				52
	ge Per Kick		58.5	Garrison, Dustin	9	43	4.8	3 ()	11
	ck average		37.6	Arlia, Connor	7	43	6.1	1 ()	14
TIME	F POSSESSION/Game	28:38	31:22	Nehlen, Ryan		37			l	9
	OWN Conversions		89/195	Clay, Cody		29				19
	own Pct		46%							9
	OWN Conversions		15/26	Campbell, Dante		13				-
	own Pct		58%	Myers, K.J		9			_	6
	BY-Yards		22-139	Totals		-				87
	ARDS		1	Opponents	27	7 4,06	53 14.	7 3	8	94
TOLICE	IDOWNS SCORED	11 60	64							
			* *	Punt Returns	Ne	o. Y	ds /	Avg	TD	Long
	GOALS-ATTEMPTS		14-22	Austin, Tavon				11.0	1	76
	DE KICKS		1-3							
	ONE SCORES			Totals				11.0	1	76
	ONE TOUCHDOWNS			Opponents	19	9 14	43	7.5	0	45
	TEMPTS									
	DANCE		270,770							
	s/Avg Per Game	·	4/67,692							
Neutra	al Site Games		2/42,304							

Field Goals Att D	ct 1 20	40.40	FO: 1	a DII-	Interceptions	Vda	Λν	TD	1000
Field Goals Att. P Bitancurt, Tyler 11-19 5		40-49 4-7		Lg Blk 52 3	Interceptions No. Bruce, Isaiah2	Yds 12	Avg 6.0	TD 0	Long 12
Situation type:	., 00	. ,		<i>J</i>	Joseph, Karl2	22	11.0	0	22
	t Virgini	a (Oppon		Cook, Darwin1	0	0.0	0	0
Marshall			(34),(-	Garvin, Terence1	42	42.0	0	42
James Madison			(33	-	Tonkery, Wes1	1	1.0	0	1
Maryland			42 22.4		Rigg, Doug1	46	46.0	0	46 0
Baylor42			33,4 (38),		Anderson, Tyler1 Jenkins, Brodrick1	0 0	0.0 0.0	0	0
Texas Tech42			(36),· 41		Totals10	1 23	12.3	0	46
Kansas State			(33),(4		Opponents7	83	11.9	Ö	30
TCU 50,(5		36	(26),	-					
Oklahoma State(4			(26),(32)	All-Purpose Rush/Rec	PR/KR	/IR	Total	Avg.
Oklahoma	. ,		(32),	37	Austin, Tavon643/1,289	165/81	3/0	2,910	223.8
Iowa State(42),		5)	47,(4	-	Bailey, Stedman 13/1,622	0/146		1,781	137.0
Kansas			(32	-	Buie, Andrew851/318	0/47/		1,216	93.5
Syracuse	36		(25),(36)	Woods, J.D16/637	0/12/		665	51.2
Numbers in (parentheses) indi	cato fiold	goalwag	mada		Alston, Shawne386/0	0/0/0 0/0/0		386 250	48.2 25.0
Numbers in (parentheses) indi	cate neiu	goai was	maue.		Garrison, Dustin207/43 Thompson, Jordan 4/85	0/67/		156	12.0
PUNTING No. Yds	Ava	Long Ti	B FC I	20 Blkd	Smith, Geno	0/0/0		151	11.6
Bitancurt, Tyler32 1222		57 2		6 0	McCartney, Ivan 0/112	0/0/0		112	14.0
Smith, Corey 10 426		54 0		2 1	Copeland, Travares 0/55	0/0/0		55	18.3
TEAM 2 26	13.0	26 0	0 (0 1	Rigg, Doug0/0	0/0/4	6	46	3.5
Molinari, Mike 1 31	31.0	31 0	-	0 0	Arlia, Connor 0/43	0/0/0)	43	4.8
Totals 45 1,70		57 2		B 2	Garvin, Terence0/0	0/0/4		42	3.2
Opponents 52 2,17	3 41.8	74 1	17 1	6 0	Nehlen, Ryan 0/37	0/0/0		37	2.8
		DAT			Clay, Cody	0/0/0		29	2.2
Scoring TD FG	Kick	PAT Rush	Poc Da	ass Pts	Clarke, Ryan 12/0 Joseph, Karl0/0	0/16/ 0/0/2		28 22	2.3 1.7
Bailey, Stedman25 0-0	0-0	0-0		-0 150	Campbell, Dante 0/13	0/0/2		13	1.2
Austin, Tavon	0-0	1-1		-0 104	Bruce, Isaiah0/0	0/0/1		12	0.9
Bitancurt, Tyler 11-19		0-0		-0 97	Hope, Garrett0/0	0/12/		12	1.0
Buie, Andrew7 0-0	0-0	0-0	0 0	-0 42	Myers, K.J0/9	0/0/0)	9	1.0
Alston, Shawne7 0-0	0-0	0-0	0 0	-0 42	Kyeremeh, Nana0/0	0/5/0)	5	0.4
Woods, J.D4 0-0	0-0	0-0		-0 24	Tonkery, Wes0/0	0/0/1		1	0.1
Garrison, Dustin 2 0-0	0-0	0-0		-0 12	Millard, Paul11/0	0/0/0		-11	-1.6
Smith, Geno	0-0	0-1		-1 12 -0 6	TEAM38/0 Totals2,234/4,292	0/0/0		-38	-3.8
Myers, K.J 1 0-0 Campbell, Dante 1 0-0	0-0 0-0	0-0 0-0		-0 6 -0 6	Opponents2,234/4,292	•		•	609.5
Nehlen, Ryan	0-0	0-0		-0 6	Opponents2,079/4,003	143/1,33	0/63	7,324	009.5
Rigg, Doug 1 0-0	0-0	0-0		-0 6	KICKOFFS No. Yds Av	g TB C)B Ret	n Ne	t YdLn
Bruce, Isaiah 1 0-0	0-0	0-0		-0 6		_	2		
Totals69 11-19	64-66	1-2	0 0	-1 513	Bitancurt, Tyler 34 2,020 59.	4 8	1		
Opponents64 14-22	61-61	0-0	1 1	-3 495	Totals93 5,584 60.	0 23 3	3 1,55	56 37.	1 27
					Opponents86 5,030 58.	5 27 2	2 1,11	18 37.	6 27
Kick Returns No.	Yds	۸۷۰	TD	Long					
Kick Returns No. Austin, Tavon32	813	Avg 25.4	TD 1	Long 100					
Bailey, Stedman10	146	14.6	0	23					
Thompson, Jordan5	67	13.4	0	21					
Buie, Andrew4	47	11.8	0	15					
Woods, J.D2	12	6.0	0	8					
Kyeremeh, Nana1	5	5.0	0	5					
Hope, Garrett1	12	12.0	0	12					
Clarke, Ryan1	16 0	16.0	0	16					
TEAM 1 Totals 57	0 1118	0.0 19.6	0 1	0 100					
Opponents66	1556	23.6	1	96					
Fumble Returns No.	Yds	Avg	TD	Long					
Bruce, Isaiah1	43	43.0	1	43					
Garvin, Terence1	6	6.0	0	6					
Rigg, Doug1	51	51.0	1	51					
Totals3	100	33.3	2	51					
Opponents 1	15	15.0	2	15					

Def	ense			Тас	kles		Sacks	Pass [Def	Fumble	es	Blkd.	
		GP	Solo	Ast.	Total	TFL/Yds	No./Yards	Int./Yards	BrUp.	Rcv./Yds.	FF	Kick	Saf
8	Joseph, Karl	13	76	28	104	7.0-25	1.0-12	2-22	6	1-0	3		
31	Bruce, Isaiah	13	51	43	94	6.5-17	0.5-1	2-12	3	2-43			
28	Garvin, Terence	13	47	30	77	11.5-56	6.0-39	1-42	4	2-6	2		
25	Cook, Darwin	12	56	19	75	3.0-11	1.0-8	1-0	5		3		
47	Rigg, Doug	13	32	26	58	2.5-6	1.0-5	1-46		1-51	1		
4	Francis, Josh	13	40	17	57	15.0-53	4.5-33				1		
6	Miller, Pat	13	41	9	50	4.0-26	1.0-7		9				
90	Rowell, Shaq	13	18	24	42	2.0-4			2				
36	Petteway, Shaq	13	26	16	42	4.5-17	1.5-14		3				
33	Barber, Jared	10	18	16	34	2.5-13	1.0-9		1	1-0			
23	Jenkins, Brodrick	10	29	4	33	1.0-3		1-0	2				
99	Wright, Jorge	13	19	11	30	6.5-29	2.0-10						
35	Kwiatkoski, Nick	12	17	11	28				3				
98	Clarke, Will	12	13	13	26	6.5-16	1.5-8		3				
93	Rose,Kyle	13	14	11	25				2				
34	Banks, Ishmael	11	18	2	20								
9	Dillon, K.J.	13	14	6	20						1		
24	Level, Cecil	13	15	3	18	2.0-8				1-0	1		
7	Kyeremeh, Nana	13	11	5	16				2	1-0			
42	Hope, Garrett	12	10	4	14	2.0-2							
95	Brown, Christian	11	8	3	11	2.0-2					1		
<u>37</u>	Tonkery, Wes	13	7	3	10	0.5-3		1-1	11				
3	Bailey, Stedman	13	7	3	10								
53	Anderson, Tyler	10	6	3	9	0.5-0		1-0	1				
41	Rumph, Ricky	9	6	3	9					1-0			
26	Bell, Travis	3	4	5	9	1.5-4	1.0-4		1				
16	Chestnut, Terrell	6	3	3	6	1.0-4			2				
2A	Copeland, Austin	7	3	2	5								
17	Ezemma, Dozie	12	3	2	5	1.0-1	1.0-1						
50	Redman, Taige	13	2	3	5	2.5-9							
45	Kinsey, Eric	13	2	2	4				2				
96	Harris, Korey	10	3	11	4								
88	Clay, Cody	13	2		2								
49	Gloster, Troy	5	11	11	2								
87	DePalma, John	13		2	2								
10	Thompson, Jordan	13	2		2								
83	Arlia, Connor	9	11		1								
91	Lageman, J.B.	11		1	1								
<u>57</u>	Braun, Jeff	13		1	11	0.5-1							
44	Smith, Corey	11	11		11								
40	Bitancurt, Tyler	13	1		11								
32	Clarke, Ryan	12	1		11			•					
12	Smith, Geno	13	1		1								
56	Snow, Jewone	4	1		1								
2	Copeland, Travares	3		1	1								
39	Cadwell, Nick	11	1		1								
1	Austin, Tavon	13		1	1								
Tota	als	13	631	338	969	86-310	23-151	10-123	52	10-100	13		
^	onents	13	664	262	926	97-316	22-139	7-83	51	5-15	9	5	3

2013 Season Review

Three words that come to mind when summing up the 2013 West Virginia football season were inexperience, inconsistency and injuries, and the Mountaineers had plenty of each, resulting in a 4-8 record and tying for seventh place in the second year of Big 12 competition.

That mark halted a streak of 11 straight winning seasons and bowl appearances that included three 11-win seasons, a 10-win season, four nine-win seasons, six conference championships and three BCS bowl wins.

Heading into 2013, the offense faced the heaviest losses, missing three top-three round NFL draft choices, two of them All-Americans. Quarterback Geno Smith and receivers Tavon Austin and Stedman Bailey were headliners and record setters. Three starters on the interior offensive line were gone and so was running back Shawn Alston.

Not having enough game experience and inconsistency played a role in the offensive misfortunes, and the team could never put back-to-back winning performances together. Three quarterbacks and a plethora of receivers were used throughout the season but the right mix never emerged.

The defense returned most of its starters from the year before, but was still young and didn't

have enough depth. It showed improvement, but as the unending injuries mounted, so did opponents' output

On special teams, the kicker and punter had to be replaced and so did the return positions. While the coverage, field goal and punt units were improved, the return never got on track.

A tough slate of nationally ranked teams awaited the Mountaineers, and at one point, five of six teams WVU faced came into the game with an unblemished record.

One thing that Dana Holgorsen and his staff never questioned was player effort, as they continued to play hard. Even though the record didn't reflect it, there were bright spots during the season.

Wanting to step up a level and play in one of the premier conferences, Charles Sims transferred to West Virginia after three all-conference seasons at Houston and gave the Mountaineer running game a lift. He was named Big 12 Newcomer of the Year after posting 1,549 all-purpose yards, 1,095 yards and 11 touchdowns on the ground and 45 catches for 401 yards and three touchdowns receiving. He was WVU's first 1,000-yard rusher since Noel Devine ran for 1,465 in 2009. The All-Big 12 Conference first-team performer finished No. 2 in the Big 12 in all-purpose yards and scoring





Junior college transfer Dreamius Smith ran for 494 yards on 103 carries and scored five touchdowns, while freshman Wendell

Smallwood showed promise, averaging 5.7 yards per rush and scored a touchdown.

Defensive lineman Will Clarke added All-Big 12 Conference second-team honors to close out his career. He finished with 49 tackles, including 36 unassisted, six sacks, 17 tackles for loss and three pass breakups. He was No. 3 in the Big 12 in tackles for loss and No. 7 in sacks.

Safety Darwin Cook also was selected to the conference's second team. He led the Mountaineers in interceptions with four, had two fumble recoveries and was second in tackles with 74, including a team-leading 55 solo stops.

Punter Nick O'Toole, a newcomer in 2013, earned All-Big 12 Conference second-team honors. He finished with a 44.1 yards per punt average, placed 22 punts inside the opponent's 20-yard line, hit 26 kicks of 50 yards or more and had 23 punts that resulted in a fair catch.

Offensive lineman Quinton Spain was a second-team selection on several Big 12 lists, as was linebacker Nick Kwiatkoski, the Mountaineers' leading tackler with 86 stops, including 54 solo tackles, two sacks, two forced fumbles and 6.5 tackles for loss. Linebacker Brandon Golson, also a first-year player, finished with a team-leading five forced fumbles to lead the Big 12, four sacks, seven tackles for loss and tallied 41 tackles.

Safety Karl Joseph earned All-Big 12 Conference honorable-mention accolades after finishing with 68 tackles, including 56 solo stops, three tackles for loss, four fumble recoveries, two forced fumbles and four pass breakups. Linebacker Jared Barber had 71 tackles, including five for loss, while defensive end Kyle Rose finished with 49 tackles, including a sack, 8.5 tackles for loss and had a fumble recovery.

Freshman receiver Daikiel Shorts showed promise, tying Sims for the team lead with 45 catches, to go with 495 yards and two touchdowns, Kevin White led the receiving corps with five touchdowns and Mario Alford came on strong late, averaging 20.4 yards per catch, with 552 yards and two touchdowns.

The Mountaineers started the season winning two of its first three games over William & Mary (24-17) and Georgia State (41-7). Against William & Mary, Paul Millard completed 19-of-25 for 237 yards and a touchdown in his first collegiate start, Sims ran for 120 yards in his first game at WVU, and Shorts finished with a team-high seven catches for 63 yards, but the Mountaineers needed 17 second-half points to beat the Tribe after being down by 10 at halftime.

Sandwiched between the two wins was the Big 12 Conference opening game at Oklahoma. A 75-yard run by Smith gave the Mountaineers the early lead, but it was short-lived, as the Sooners used a 316-yard rushing attack and 16 straight points to lead them to the victory. White finished with a game-high seven catches for 80 yards.

Ford Childress saw his first action as the starting signal caller against Georgia State, completing 25-of-41 passes for 359 yards and three touchdowns. Sims once again was strong for the Mountaineers with 116 yards on 18 carries and a touchdown. KJ Myers led all receivers with six catches for 64 yards, and Shorts collected 88 yards receiving.

Unfortunately, Childress' season ended the next week, as he sustained a season-ending arm


injury in a shutout loss against Maryland.

Then came the emergence of Clint Trickett for the conference home opener against Big 12 preseason favorite, Oklahoma State. Even though his shoulder was injured before half, Trickett finished the game, completing 24-of-50 passes for 309 yards and a touchdown to lead the Mountaineers to a 30-21 upset of then No. 11-ranked OSU.

Sims finished with 60 yards rushing and a touchdown and had five catches for 82 yards. Ronald Carswell and Shorts contributed five catches each. The Mountaineer defense forced three turnovers, including two interceptions, had nine tackles for loss and 10 pass breakups. Jared Barber led the WVU defense with nine tackles and Travis Bell and Cook each contributed eight tackles. Golson finished with a sack, two tackles for loss and a forced fumble and Ishmael Banks turned an interception into a 58-yard touchdown return.

Sitting at 3-2, the Mountaineers traveled to Waco, Texas, to face Baylor. The Bears put a





decisive victory together that night to proclaim their stake as a dominant team not only in the Big 12 but in the nation. The Mountaineer defense finished with four turnovers, including three interceptions. Barber registered a gamehigh 11 tackles, and Cook finished with nine solo tackles, including a sack, an interception and took a lateral from a Bell interception and returned it 32 yards for a touchdown.

The Mountaineers came home to face Texas Tech, but a big Red Raider second-half comeback spoiled Homecoming, 37-27.

Trailing 13-0, West Virginia came to life in the second quarter, scoring 20 straight points, taking a 20-13 lead, on a Smith 38-yard run, a four-yard pass from Trickett to Sims and two Lambert field goals. After a third Texas Tech field goal cut the WVU lead to four in the middle of the third quarter, Smith scored his second touchdown of the game on a 12-yard run, giving the Mountaineers' an 11-point lead with 4:36 left in the third quarter.

The Red Raiders then put the stranglehold on the Mountaineer offense, holding it scoreless the rest of the way to take the victory. Two rushing touchdowns and a touchdown reception gave Tech the 10-point come-from-behind victory. WVU headed to Manhattan, Kan., to try to turn its fortunes around, but once again, the early lead enjoyed by the Mountaineers was short-lived, and the result was the same. Leading 12-7 in the third quarter, the Mountaineers saw Kansas State roar back to score 28 unanswered points for the victory.

Each game became more important as the Mountaineers needed wins to qualify for a bowl berth, and it was no different for TCU as WVU invaded Fort Worth in early November. After an early Lambert field goal, TCU scored 17 straight points and looked to be in control. However, a 31-yard run by Sims midway through the second quarter stopped the bleeding and pulled the Mountaineers within seven.

TCU intercepted Trickett for the second time at the end of the third quarter and returned it to the two-yard line and were set to increase its lead to two touchdowns, when Trevone Boykin took the snap and was headed around the right side when WVU's Isaiah Bruce belted him and forced a fumble.

That was the break the Mountaineers needed as they embarked on a 17-point scoring streak, giving them a 10-point lead midway through the final stanza. After a second Lambert field goal at the beginning of the quarter, Cody Clay was on the receiving end of his first touchdown of the season set up by a second straight TCU turnover and a third straight Horned Frog turnover sparked a 13-yard scoring reception by Sims.

However, TCU wasn't done and marched down the field and scored with just over three minutes left in the game, and then went 39 more yards in the final 1:19 to tie the game on a field goal from 45-yards out with just 19 seconds left.

The overtime period belonged to the Mountaineers as the defense pushed the Horned Frogs back and forced them to try an unsuccessful 62-yard field goal, before Lambert converted the game winner from 34-yards.

Riding a five-game win streak and looking to aid its Big 12 Championship cause, Texas came to Morgantown on Nov. 9. West Virginia started strong in its upset bid, scoring nine points on a safety and a three-yard run by Sims, before the Longhorns returned the favor, scoring the next 10 points to take a one-point lead in the second quarter.

Two more touchdowns by Sims and a

Lambert field goal gave WVU a 10-point cushion midway through the third quarter, before Texas struck again for two touchdowns, giving the Longhorns their second lead of the game, 30-26, at the end of the third quarter.

Back-and-forth the game went throughout the fourth quarter. First, WVU scored on an eight-yard run by Smith to give the Mountaineers the lead, before Texas took it back on its next drive with a 10-yard pass play from Case McCoy to Jaxon Shipley. Less than a minute later, West Virginia regained the lead when Millard found Alford on a quick slant, and he raced 72 yards into the end zone, giving WVU the slim three-point lead midway through the fourth quarter.

WVU then had to run the final 6:34 off the clock to earn the hard-fought victory. After gaining a first down, the Mountaineers could not convert a second-and-one and a third- and-one and were forced to punt. A 30-yard punt set Texas up with 2:35 left in the game and 57 yards for either a field goal to tie or a touchdown for the win. The Longhorns converted a 4th-and-7 on their way down to the seven-yard line, where the WVU defense held, forcing a 24-yard gametying field goal with seconds left.




Texas got the ball first in overtime. The Mountaineer defense held on the first two downs, before a 14-yard pass play took the Longhorns down to the five-yard line. Three plays later, Texas found the end zone. Then West Virginia rode an Alford reverse 20 yards to the five-yard line, before two incomplete passes and an interception ended the game for WVU.

With its proverbial back against the wall, the Mountaineers had to win both remaining games to earn the bowl bid. Kansas, who struggled all year, had other plans, and rode James Sims, to 211 rushing yards and three touchdowns en route to the 31-19 upset victory. Millard replaced the injured Trickett and finished 24-of-43 for 245 yards and two touchdowns, and Sims ran for 99 yards and scored two touchdowns. Clarke led WVU with 10 tackles, including two for loss, and Kwiatkoski finished with eight tackles, including 1.5 tackles for loss and recovered a fumble.

West Virginia returned home to play its final game of the season against lowa State in hopes of finishing with a win to honor its 14 seniors. The Mountaineers took a 31-14 halftime lead





on two Sims touchdown runs, a White 17-yard touchdown reception from Trickett and a 38-yard fumble return by Joseph.

However, Iowa State outscored WVU 24-7 in the fourth quarter, including a 19-yard touchdown pass with a minute left in regulation to tie the game and force the third overtime game for West Virginia in its last four games.

The game remained tied after two overtimes, and Justin Coleman, who tied the game in regulation, caught the winning touchdown on the first play of the third overtime period and the Cyclones converted the two-point conversion. WVU, like in its game against Texas, moved down to the three-yard line on its first offensive play, but two runs each netted negative yards, an incomplete pass and a completed pass that was stopped at the two-yard line thwarted the Mountaineers chances.

The inexperience, inconsistency and injuries slowed the Mountaineers the entire season, but enough experience was established throughout the year to give the program positive building blocks to forge a solid foundation that will prove beneficial heading into the 2014 season.

2013 Statistical Totals

Date	Opponent	Result	Score	Attend.	Rushing	GP	Att.	Net	Avg.		Long
A31 S7	WILLIAM & MARY at Oklahoma *	W L	24-17 7-16	56,350 84,692	Sims, Charles		208	1,095	5.3	11	76
S14	GEORGIA STATE	W	41-7	57,440	Smith, Dreamius		103	494	4.8	5	75 20
S21	vs. Maryland #	L	0-37	55,677	Smallwood, Wendell Alford, Mario		39 5	221 47	5.7 9.4	1 0	38 24
S28	#11 OKLAHOMA STATE*	W	30-21	57,280	Davis, Vernon		4	35	8.8	0	18
O5 O19	at #17 Baylor * #16 TEXAS TECH *	L L	42-73 27-37	45,467 54,084	Garrison, Dustin		4	19	4.8	0	14
026	at Kansas State *	Ĺ	12-35	52,898	Thompson, Jordan		i 1	6	6.0	0	6
N2	at TCU *	W 3	0-27 (OT)	41,632	Molinari, Mike		1	4	4.0	0	4
N9	TEXAS *		0-47 (OT)	,	TEAM		7	-15	-2.1	0	0
N16 N30	at Kansas * IOWA STATE *	L L 44	19-31 I-52 (3OT	30,809 33,735	Trickett, Clint		36	-29	-0.8	1	12
			7 32 (301	, 55,755	Childress, Ford		6	-41	-6.8	0	3
	2 Conference Game				Millard, Paul		13	-52	-4.0	0	3
# - 1/10/1	Bank Stadium, Baltimore, Md	•			Totals			1,784	4.2	18	76
Team S	tatistics	WV		OPP	Opponents	12	519	2,300	4.4	23	80
SCORIN	IG			400	Passing Cr	nn -Δt1	tInt.	Dct	Yards	тг	Long
	Per Game			33.3	Trickett, Clint	•		52.8	1,605		
	OOWNS)	254 103	Millard, Paul			55.4	1,122		
	g			136	Childress, Ford			57.1	421	3	
Penalt	y	27		15	TEAM			0.0	0	0	
	NG YARDAGE			2,300	Totals 2			54.2	3,148	16	76
	gained rushingost rushing			2,620 320	Opponents 2	44-401	1-12 (50.8	3160	24	73
	ig Attempts			520 519							
	ge Per Rush			4.4		Plays	Rush/			tal	Avg.
	ge Per Game		7	191.7	Trickett, Clint		-29/1		,	576	197.0
	ishing I G YARDAGE		0	23	Sims, Charles		1,09)95	91.2
	-Att-Int			3,160 44-401-12	Millard, Paul		-52/1	,	,)70	152.9
	ge Per Pass		2 10 2	7.9	Smith, Dreamius Childress, Ford		494 -41/-			94 30	41.2 190.0
Averag	ge Per Catch	12.5		13.0	Smallwood, Wendell		221			21	18.4
	ge Per Game		3	263.3	Alford, Mario		47			.7	3.9
	ssing OFFENSE		2	24 5,460	Davis, Vernon		35			5	5.8
	lays			920	Garrison, Dustin		19			9	6.3
	ge Per Play			5.9	Thompson, Jordan		6/		(5	0.6
	ge Per Game			455.0	Molinari, Mike		4/	0	4	4	0.3
DI INT	ETURNS: #-Yards RETURNS: #-Yards	53-98 10-6	34 1	42-963 29-147	TEAM		-15		-1	15	-1.7
	TURNS: #-Yards			16-230	Totals		1,784/		4,9	932	411.0
KICK RI	ETURN AVERAGE	18.6	5	22.9	Opponents	920	2,300/	3,160	5,4	ŀ60	455.0
PUNT F	RETURN AVERAGE	3.2		5.1	Da antata a	NI-	Vl				
	ΓURN AVERAGE ES-LOST			14.4 28-16	Receiving	No.	Yard : 495	s Av o	-		.ong
	TIES-Yards			86-720	Shorts, Daikiel Sims, Charles		493	8.9			38 38
Averag	ge Per Game	49.2	<u>) </u>	60.0	White, Kevin		507	14.			43
PUNTS	-Yards	73-3,2	18 (68-2,701	Alford, Mario		552	20.		2	76
	ge Per Punt ınt average			39.7 37.4	Thompson, Jordan		178	7.7	7 ()	17
	FFS-Yards			78-4,867	Carswell, Ronald		413	20.			69
	ge Per Kick			62.4	McCartney, Ivan	12	160	13.	3 1		45
	ck average			42.4	Smallwood, Wendell		132	12.	0 ()	30
	F POSSESSION/Game DWN Conversions			31:41 85/199	Myers, KJ		111	10.			22
	own Pct			43%	Clay, Cody		73	8.1			12
	OWN Conversions			6/8	Mathis, Devonte		82	11.			19
	own Pct			75%	Davis, Vernon Smith, Dreamius		33 11	6.6 5.5			11 9
	BY-Yards ARDS		11	28-170 -5	Totals		3148				76
	DOWNS SCORED			-5 48	Opponents		244	316			24
	GOALS-ATTEMPTS		3	21-29	орронения инини			3.0			
	E KICKS			0-0	Punt Returns	No.	Yds	s A	Avg	TD	Long
	ONE SCORES ONE TOUCHDOWNS			0-60) 83% 2-60) 53%	Thompson, Jordan	10	18		1.8	0	7
	TEMPTS			2-60) 53% 7-47) 100%	Carswell, Ronald	6	45		7.5	0	22
	DANCE			255,498	TEAM	1	-15		15.0	0	0
Games	s/Avg Per Game	6/52,9	10	5/51,100	Snow, Jewone		15		5.0	0	0
Neutra	al Site Games			1/55,677	Alford, Mario		-2		2.0	0	0
Scoring	g By Quarters				Totals		61		3.2	0	22
	1 st 2 nd	3 rd 4 th	ОТ	Total	Opponents	29	147	,	5.1	0	36
West Vi		44 105		316							
Oppon	ents 99 112	65 103	21	400							

Field Goals	At	t.	Pct.	1-39	9	40-49	5	60 +	Lg	Blk
Lambert, Josh	17-2		73.9			5-6		1-5	50	2
			, 0.,,		_					_
FG SEQUENCE		w	est \	/irgini	а		0)ppc	nen	ts
William & Mary					_		_),42	
Oklahoma						(44	•),(32) 35
Georgia State						`		//(-	,,,55
Maryland	••••••		12//-	- -			(5	(0)	36),(3	(0)
Oklahoma State	(,	45)	50 3	4 (27) ((34	4)	()		,23	.0)
Baylor					()	• /			5),37	
Texas Tech	•••••	•••••	(33)	(30)			(2		,,,3, 36),(2	(6)
Kansas State							(2	. 1 //(-	-	.0)
TCU)		(22) (45),6	:2
Texas					,	(3			,(29)	
Kansas						(-	,,,		25)	,(27)
lowa State					6)	42	25),(26)
iowa state	•••••	(+2	,,,,,,,,,,,,,,,,,,,,,,,,,,,,,,,,,,,,,,,	(+1),(2	.0)	72	.,∠(ا د),رد),(+0),(20)
Numbers in (parenth	000	·) in	dica	to field	1 ~	ادما		mad	0	
Numbers in (parenti	ieses) 111	uica	te neio	ıy	Oai wa	ו כג	IIIau	c.	
PUNTING	No.	V	ds	Avg	14	ong i	ΓR	FC	120	Blkd
O'Toole, Nick	73			44.1		68	5		22	0
Totals				44.1		68	5 5		22	0
Opponents				39.7		64	5		22	1
Opponents	. 00	21	UI	39.7	,	04)	23	22	•
						PAT				
Scoring 1	ΓD	F	=	Kick		Rush	P	ec	Pass	Pts
Lambert, Josh		17-		35-36		0-0		0	0-0	86
Sims, Charles		0-		0-0		0-0		0	0-0	84
		0-		0-0		0-0		0	0-0	30
White, Kevin										
Smith, Dreamius		0-		0-0		0-0		0	0-0	30
Carswell, Ronald		0-		0-0		0-0		0	0-0	12
Shorts, Daikiel		0-		0-0		0-0		0	0-0	12
Alford, Mario		0-		0-0		0-0		0	0-0	12
Joseph, Karl		0-		0-0		0-0		0	0-0	12
Clay, Cody		0-		0-0		0-0		0	0-0	6
Smallwood, Wend		0-		0-0		0-0		0	0-0	6
Banks, Ishmael		0-		0-0		0-0		0	0-0	6
Cook, Darwin		0-		0-0		0-0		0	0-0	6
McCartney, Ivan		0-	-	0-0		0-0		0	0-0	6
Trickett, Clint		0-	-	0-0		0-0		0	0-0	6
TEAM		0-	-	0-0		0-0		0	0-0	2
Millard, Paul		0-		0-0		0-0		0	0-2	0
Totals		17-		35-36		0-0		0	0-2	316
Opponents	48	21-	29	47-47		0-0		1	1-1	400
Kick Returns		No		Yds		A		TD		one
Smallwood, Wendell				541		Avg 18.0		0		ong 38
Alford, Mario				229		20.8		0		43
Carswell, Ronald						18.7				
				131				0		38
Sims, Charles				53		13.2		0		16
Davis, Vernon				14		14.0		0		14
Bruce, Isaiah				16		0.0		0		16
Totals				984		18.6		0		43 52
Opponents	•••••	. 42	2	963		22.9	'	0		52
Fumble Returns		No).	Yds		Avg		TD	L	ong
Bruce, Isaiah		1		0		0.0		0		0
Joseph, Karl		1		38		38.0		2		38
Totals				38		19.0)	2		38
Opponents	•••••	1		27		27.0)	0		27

Cook, Darwin	4		65	16.2	1	32
Kwiatkoski, Nick			13	4.3	0	8
Banks, Ishmael			58	29.0	1	58
Joseph, Karl			11	11.0	0	11
			-1			
Bell, Travis			-	-1.0	0	0
Worley, Daryl			37	37.0	0	37
Totals			183	15.2	2	58
Opponents	10	5	230	14.4	1	54
All-Purpose	Rush/Re	_	DR/	KR/IR	Total	Avg.
Sims, Charles				53/0	1,549	129.1
				41/0	894	74.5
Smallwood, Wend						
Alford, Mario				229/0	826	68.8
Carswell, Ronald				131/0	589	73.6
White, Kevin				0/0	507	46.1
Smith, Dreamius				0/0	505	42.1
Shorts, Daikiel				0/0	495	41.2
Thompson, Jordan				/0/0	202	20.2
McCartney, Ivan				0/0	160	14.5
Myers, KJ				0/0	111	9.2
Davis, Vernon				14/0	82	13.7
Mathis, Devonte			0/	0/0	82	10.2
Clay, Cody	0/73		0/	0/0	73	6.1
Cook, Darwin	0/0		0/0	0/65	65	5.9
Banks, Ishmael	0/0		0/0	0/58	58	4.8
Worley, Daryl	0/0		0/0	0/37	37	3.4
Garrison, Dustin			0/	0/0	19	6.3
Bruce, Isaiah			0/	16/0	16	1.5
Snow, Jewone			15	/0/0	15	1.7
Kwiatkoski, Nick				0/13	13	1.3
Joseph, Karl				0/11	11	0.9
Molinari, Mike				0/0	4	0.3
Bell, Travis				0/-1	-1	-0.1
Trickett, Clint				0/0	-29	-3.6
TEAM				5/0/0	-30	-3.3
Childress, Ford				0/0	-41	-20.5
Millard, Paul				0/0	-52	-7.4
Total 1		48		34/183	6,160	13.3
Opponents 2						566.7
• •					-	
KICKOFFS No.		lvg	TB	OB Re	tn Ne	t YdLn
Molinari, Mike 54	3,412 6	3.2	14	1		
O'Toole, Nick6	359 5	9.8	3	0		
Totals60	3,771 6	2.8	17	1 96	53 39.	7 25
Opponents78	4,867 6	2.4	23	2 98	34 42.4	4 22

Yds Avg

No.

TD Long

Interceptions

Det	ense			Тас	kles		Sacks	Pass [)ef	Fumb	les	Blkd.	
		GP	Solo	Ast.	Total	TFL/Yds	No./Yards	Int./Yards	BrUp.	Rcv./Yds.	FF	Kick	Saf
35	Kwiatkoski, Nick	10	54	32	86	6.5/20	2/14	3/13		1/0	2		
25	Cook, Darwin	11	55	19	74	4/19	1/7	4/65	3	2/0			
33	Barber, Jared	10	43	28	71	5/14			2	1/0	11		
8	Joseph, Karl	12	56	12	68	3/11		1/11	4	4/38	2		
93	Rose, Kyle	12	29	20	49	8.5/31	1/7		1	1/0			
98	Clarke, Will	12	36	13	49	17/77	6/44		3	1/0	11		
90	Rowell, Shaq	12	22	25	47	4/7			•				
26	Bell, Travis	12	38		45	1/3		1/-1	4				
7	Worley, Daryl	11	36	9	45	3/6		1/37	5				
31	Bruce, Isaiah	11	26	17	43	5/18				2/0	3		
2	Golson, Brandon	12	31	10	41	7/48	4/38		2		5		
47	Rigg, Doug	8	24	15	39	2.5/10	1/7		3				
34	Banks, Ishmael	12	28	4	32	0		2/58	11	1/0			
9	Dillon, KJ	9	23	5	28	3/8			6	1/0			
53	Anderson, Tyler	12	9	9	18	0.5/1							
99	Hyman, Dontrill	12	8	10	18	3.5/12			11	1/0			
24	Tyler, Jeremy	8	12	5	17	3/8		 	1		1		
45	Kinsey, Eric	10	8	7	15	3/7	1/4		1				
18	Gross, Marvin	11	9	5	14	1.5/7							
16	Chestnut, Terrell	10	7	3	10				<u> </u>		1		
43	Harper, Jarrod	12	6	4	10						11		
37	Tonkery, Wes	5	6	3	9								
2C	Rumph, Ricky	9	3	3	6								
49	Howard, Darrien	4	4	2	6	•	•		•				
27	Marable, W.	9	4	1	5	•	•		•		•		
97	Nwachukwu, Noble	9	4	1	5	1/8	1/8				1		
30	Arndt, Justin	9	3	2	5		•		•				
56	Snow, Jewone	9	4		4							1	
92	Demko, Trevor	8	2	2	4	1/1			· ·				
4	Smallwood, Wendell	12	2	1	3	•	•		•				
48	Molinari, Michael	12	2	1	3		•	•	· ·	· ·	· · ·	· ·	
14_	Millard, Paul	7	2	1	3			 	<u> </u>	· · · ·	.	<u> </u>	
22	Williams, Avery	6	2	1	3			•				1	
3	Sims, Charles	12	3		3							· ·	
20	Napoleon, Brandon	10	2	1	3			•	.	1/0	.	· ·	
95	Brown, Christian	4	1	2	3						· ·		
13	Walters, Sean	12	3		3								
<u>85</u>	McCartney, Ivan	11	1	1	2	•	•		· ·	•	·	· ·	
67 1.1	Spain, Ouinton	12	2		2	•	•		•	•	•		
<u> 11</u>	White, Kevin	11	2		2	•					•		
32	Nash, Carlton	6	1		1	•	•		•	•		•	
7 <u>9</u>	Kindler, Nick	12		1	1	•	•		•	•	•		
<u>9</u>	Trickett, Clint	8	1	•	1	•	•	•	•	•	•	•	
64_	Glowinski, Mark	12	1		1	•	•		•	•		•	
42 	Hope, Garrett	11	1		1	•	•		•	•	•		
<u>87</u>	DePalma, John	12	•	1	1	•	•	•	•	•	•	•	
70 17	Gayeski, James	1		1	1	•	•		•				
<u> 17</u>	Ezemma, Dozie	1											
<u>TM</u>	TEAM	9										<u> </u>	
	Totals	12	616	284	900	83/316	16/111	12/183 16/230	37 57	16/38	18 16/27	<u>2</u> 19	

2014 Season Review

West Virginia played the toughest schedule in school history during the 2014 season, facing five teams ranked in the Top 12 nationally.

However, facing such a tough schedule still didn't hinder WVU from showing improvement, as it finished with a 7-6 record, had a 5-4 mark in its third year in the Big 12 Conference, its highest conference finish, and made an appearance in the AutoZone Liberty Bowl.

Kevin White and Josh Lambert were finalists for national awards and Clint Trickett was a national semifinalist.

Mario Alford, Dravon Henry, Lambert and White earned numerous All-America accolades, six players were named to the All-Big 12 Conference teams and seven players were named to the Academic All-Big 12 team.

The defense showed marked improvement, especially in the area of opponent third-down efficiency, as the Mountaineers held the opposition to 31 percent for the season, ranking No. 9 nationally, including 29 percent in conference games. They also finished No. 15 nationally in average amount of three-and-out drives each game, registering 4.5 per game and No. 28 in passing efficiency defense.

The defense had season high performances of four sacks against Baylor and three against Texas A&M and had four games with seven or more tackles for loss, including 10 at Maryland and against Kansas State.


Nick Kwiatkoski led the defense with 103 tackles and 11.5 tackles for loss, Karl Joseph finished with 92 tackles, 4.5 tackles for loss and a teamleading three forced fumbles. Shaq Riddick led the team with seven sacks and had 11 tackles for loss, and KJ Dillon and Daryl Worley finished with a team-leading three interceptions.

West Virginia opened its season with a hard-fought 33-23 loss to No. 2 Alabama in Atlanta at the Chick-fil-A Kickoff Game. White had his coming out party on the national stage, finishing with 143 yards receiving and a touchdown. Trickett also put up big numbers with 365 yards on 29 completions and a touchdown.

Down by seven points and time running out in the first half, WVU's Alford tied the game with a 100-yard kickoff return, the eighth-such performance in school history. Alabama responded with a field goal to take a three-point lead at the half, then scored first in the second half with a touchdown to run its lead to 10 points. Single field goals by each team in the third and fourth quarters concluded the scoring.

The Mountaineers evened their record with a 54-0 win over Towson, the 2013 FCS national runner-up. Trickett and White again were impressive, finishing with 348 yards on 35 completions





and two touchdowns and having 10 catches for 101 yards, respectively. WVU ran for 251 yards and five touchdowns, giving the home team more than 600 yards of total offense and scoring seven touchdowns. Joseph had a season-high 18 tackles and Worley and Kwiatkoski added 11 tackles each to lead the defense.

The next week, West Virginia won its second straight game with a 40-37 thriller at Maryland, as Lambert hit a 47-yard field goal as time expired, the first of his two game-winning field goals for the season.

The offense flexed its muscles against the Terps, running 108 plays and totaling 694 yards. Trickett earned national player of the week honors, throwing for 511 yards, the second-most in school history and four touchdowns. White and Alford had impressive games, finishing with 216 yards, third-highest total in WVU history on a then career-best 13 catches and having 131 yards on 11 catches and two touchdowns, respectively.

The Mountaineers took a 28-6 lead with 6:09 left in the first half on two passing touchdowns to Alford, one to White and a one-yard run by Rushel Shell, looking like they were going to run

away. The Terps roared back with two touchdowns before halftime and a 75-yard touchdown run to open the second half to cut the WVU lead to one.

West Virginia upped its advantage to 10 points to end the third quarter, but Maryland tied the game with 9:43 left. WVU held the ball for the final 2:35, before hitting the game-winning field goal. Kwiatkoski finished with game-high tackle honors with 12, including 10 solo stops and tied for a game-high three tackles for loss.

No. 4 Oklahoma, the Mountaineers' second Top-10 opponent in three games, came to town to open conference play, and behind 242 yards rushing by freshman Samaje Perine, left with a 45-33 win. Tied 24-24 at the half, the Sooners rode a strong running game to victory.

Trickett threw for 376 yards and two touchdowns, White finished with 173 receiving yards on 10 catches and a touchdown and Alford had 101 yards on seven receptions and a touchdown. Joseph led the defense with a game-high 13 tackles and a forced fumble, and Tonkery had eight tackles, including six solo stops and a team-high 1.5 tackles for loss.

West Virginia went 4-0 in October, running its record to 6-2 and 3-1 in the conference standings, earning a No. 20 national ranking, heading into November.

WVU scored a 33-14 Homecoming win over Kansas for its third victory and evened its conference record at 1-1. Lambert hit three field goals, Shell ran for a game-high 113 yards and a touchdown, Trickett completed 20 passes for 302 yards and a touchdown and White collected six receptions for 132 yards and a touchdown.

Lambert hit a 53-yard field goal, the second longest in school history to give WVU a 26-0 halftime lead en route to the 19-point victory. Alford ran 94 yards for his second kickoff return for a touchdown on the season.

The next week at Texas Tech, Lambert nailed his second game-winner as time expired in a 37-34 win. The 55-yarder tied for the longest field goal in school history and was the longest by a Mountaineer on the road.

WVU was down by two touchdowns early in the fourth quarter before mounting its comeback. A 26-yard Trickett pass to White and oneyard Shell run tied the game at 34-34 with just over two minutes remaining. The Mountaineer defense held Texas Tech in six plays, giving the ball back to the offense with :52 seconds left. WVU drove 42 yards to set up the game-winning field goal with three seconds left.

West Virginia set a school record for having two runners and two receivers finish with more than 100 yards each. Wendell Smallwood finished with 123 yards rushing, and Shell had 110 yards and two touchdowns. White finished with 123 receiving yards on 13 catches and a touchdown, and Jordan Thompson hauled in six passes for 109 yards and a touchdown.

Kwiatkoski finished with a team-high 11 tackles, including nine solo tackles and two tackles for loss, and Joseph added seven unassisted tackles.

The Mountaineers came home to face their third Top-five opponent, Baylor, who was undefeated and had the top offense in the nation. Trickett once again had a big performance, finishing with 322 yards passing on 23 completions





and three touchdowns. White had 132 yards on eight catches and scored two touchdowns, and Lambert hit two field goals, including the second longest in school history from 54 yards. With the 54-yard field goal, he tied Paul Woodside for most 50-yard WVU field goals hit in a season.

Riddick had five tackles, including a seasonhigh three sacks and four tackles for loss and Wes Tonkery had a team-high eight tackles. The defense finished with four sacks and had a season-high 10 tackles for loss.

The game was a back-and-forth affair for the first three quarters with each team holding the lead several times. Tied 27-27 heading into the fourth quarter, the Mountaineers scored the final 14 points on Trickett touchdown passes to White and Alford to earn the 41-27 victory. The defense had an outstanding second half, holding the Bears to seven points and 161 total yards.

Fresh off its appearance in the national polls, West Virginia hit the road to Stillwater, Oklahoma. Two second half touchdowns, including Henry's 52-yard fourth quarter interception return for a score, and two Lambert field goals led the Mountaineers from a four-point halftime advantage to the 34-10 win.

Wendell Smallwood led the ground game with 132 yards, and Alford was the top receiver with 136 yards on seven catches and a touchdown. Henry finished with two interceptions for the game, and the defense added two sacks and seven tackles for loss.

This game marked the end of two WVU recordsetting streaks, as White's 100-yard receiving yard streak was snapped at seven games, and Trickett's streak of 300-yard passing games was halted at eight.

Attention then turned to No. 10 TCU, as the league-leading Horned Frogs came to Morgantown, along with ESPN College GameDay. It was GameDay's first visit since 2011 and second overall, making the atmosphere even more electric.

Even though the 31-30 outcome disappointed the West Virginia faithful, the game didn't. Three fumbles and two interceptions plagued WVU throughout the game, but when the dust settled, the Mountaineers held the lead through most of the second half only to lose as time expired.

The Mountaineers raced out to a 13-0 first quarter lead on a 23-yard Trickett to Alford pass and two Lambert field goals. TCU then made its run at the end of the second quarter and start to the third, scoring two touchdowns to take a one-point lead, 14-13.

The Mountaineers answered, scoring two touchdowns to take a 13-point lead with 6:36 left in the third quarter. WVU capped a seven-play drive with a five-yard run by Dreamius Smith. Then on TCU's first play on its next drive, the Horned Frogs completed a screen pass, before Terrell Chestnut knocked the ball loose, scooped it up and returned it 35 yards for the score.

After WVU held TCU on its following drive, another turnover set up the Horned Frogs on the WVU 28-yard line. Four plays later, a 23-yard scoring run cut the Mountaineer lead to 27-21 with just over two minutes left in the quarter.

On West Virginia's next possession, Trickett hit Alford for a 42-yard pass play, as WVU marched the ball down to the six-yard line, before Lambert hit his third field goal this one from 23 yards out, pushing the lead to nine points.

TCU cut the West Virginia lead to two points on its next possession, this time from six yards out. The Mountaineers were stopped on their next two possessions, giving the Frogs the ball at its 24-yard line with 2:07 left. TCU drove 56 yards on seven plays and won as time expired on a 37-yard field goal.

The emotional loss to TCU had lingering effects, as WVU dropped a 33-16 decision the next week at Texas. The Longhorns held a 24-3 half-time lead behind 266 yards of offense, including 178 on the ground.

WVU started the fourth quarter with a Smith nine-yard run to cut into the Longhorn lead, before a UT safety and a UT rushing touchdown secured the victory. Smith finished with a 100 yards rushing and a touchdown, and White set the school record with 16 receptions and collected 132 yards receiving.

Having dropped two straight, the Mountaineers had a rare home Thursday night contest against Kansas State. WVU was looking to regroup on senior night, playing against its fifth Top 12 team.

The Wildcats compiled a 17-3 halftime lead. However, WVU's first possession of the second half looked promising, as the Mountaineers moved to the K-State 27-yard line, before Trickett was intercepted. The Wildcats knocked Trickett out with a concussion and finished their drive



with a 44-yard field goal.

Skyler Howard took over under center, leading the Mountaineers down the field and hitting White for a seven-yard touchdown to cut the Wildcat lead to 10 points midway through the third quarter.

After a third Kansas State field goal, West Virginia opened the fourth quarter with Howard's second touchdown pass, a 53-yarder to Alford to cut the deficit to six points halfway through the quarter. Both teams traded field goals to end the 26-20 Kansas State victory.

The Mountaineers closed the regular season at lowa State. In his first career start at WVU, Howard threw for 285 yards and three touchdowns. Shell ran for a career-high 146 yards and a touchdown, Alford led WVU with five catches for 86 yards and two touchdowns, and Lambert booted three field goals. With the three field goals, Lambert set the NCAA single-season record for most field goals of 40 yards or more (15).

Shell's 54-yard touchdown run opened the scoring, before Iowa State scored three touchdowns to take a 21-7 lead. Two Howard touchdown passes to Alford and two Lambert field goals propelled the Mountaineers from 14 down to a six-point halftime lead.





WVU's defense stiffened in the second half, holding ISU to a 34-yard field goal. The offense did its part, scoring 10 points to post the 13-point victory. Howard completed his third touchdown pass from 15 yards to Shorts, and Lambert hit a 45-yarder to close the scoring.

Three Mountaineer defenders posted double-figure tackles, led by Tonkery's 12 stops, including a sack and 1.5 tackles for loss. Kwiatkoski and each finished with 11 tackles.

West Virginia's invite to the 56th AutoZone Liberty Bowl marked its third bowl invite during Holgorsen's tenure and the 12th in the last 13 years. The bowl matched Holgorsen with Texas A&M's Kevin Sumlin, Holgorsen's former boss at Houston.

A&M used a balance attack, running for 235 yards and passing for 294 yards. The Mountaineers collected 472 total yards, including 346 passing yards from Howard. He also threw three touchdowns. White, WVU's offensive MVP, closed his career with 129 yards on seven catches and a touchdown, and Alford closed out career with 57 yards on three catches and a touchdown. Lambert hit three field goals (32, 40, 31) to tie the NCAA record for most multiple field goal games in a season (10).

Offensive fireworks started early with both teams combining for 34 first quarter points. After A&M scored on a 44-yard pass, WVU answered with a Lambert 32-yard field goal, a 45-yard pass play from Howard to Alford and a 35-yard interception return by KJ Dillon to take a 10-point lead.

The Aggies cut the WVU lead to three with a 40-yard touchdown pass with 1:28 left in the quarter, before Lambert hit his second field goal from 40-yards out to give the Mountaineers the six-point lead at the end of the first quarter.

The teams exchanged touchdowns at the beginning of the second quarter with the Aggies scoring on an 11-yard touchdown pass, and then White matching it, hauling in a 49-yard pass from Howard. A&M closed out the first half with a 14-yard rushing touchdown, giving the Aggies the one-point lead.

The Aggies scored the first 10 points of the second half to take an 11-point lead midway through the third quarter on a 26-yard field goal and scoring an 18-yard rushing touchdown.

Lambert's third field goal cut the A&M lead to





eight points with 5:10 left in the third quarter, before A&M closed the quarter with a touchdown, hitting on a pass from nine yards away, giving the Aggies a 15-point lead. WVU's Elijah Wellman provided the final outcome with a fouryard touchdown reception with 2:32 left in the game.

Dillon was named WVU's defensive MVP by the Liberty Bowl, finishing with five solo tackles, a pass breakup and the interception returned for a touchdown. Joseph led the defense with 10 tackles and forced a fumble.

The Mountaineers showed marked improvement in 2014, as they finished with seven wins, had their highest conference finish since joining the Big 12 three years ago and earned a trip to postseason play after missing it in 2013.

As a member of one of the best conferences in the nation, West Virginia once again will face another tough schedule in 2015. After taking another step in the building process, the Mountaineers look to continue the upward climb next season.

2014 Statistical Totals

			1					
Date Opponent	Result Sco	re Attend.	Rushing G	P Att.	Net	Avg.	TD	Long
^A30 vs. (#2) Alabama	L 23-3	33 70,502	Shell, Rushel1	2 176		4.5	7	54
S6 TOWSON	W 54-		Smallwood, Wendell1			4.9	2	35
S13 at Maryland	W 40-3		Smith, Dreamius1		451	5.6	5	62
*S20 (#4) OKLAHOMA	L 33-4		Buie, Andrew1		232	4.2	2	26
*O4 KANSAS *O11 at Texas Tech	W 33-1 W 37-1		Howard, Skyler		140	6.4	0	24
*O11 at Texas Tech *O18 (#4) BAYLOR	W 41-2		Garrison, Dustin1		92	4.6	0	28
*O25 at Oklahoma State	W 34-		Thompson, Jordan1		37	6.2	0	29
*N1 (#10) TCU	L 30-3		Crest, William1		27	5.4	1	13
*N8 at Texas	L 16-3		Alford, Mario1		14	7.0	Ö	19
*N20 (#12) KANSAS STATE	L 20-2		Clay, Cody1		4	4.0	0	4
*N29 at Iowa State	W 37-2		Wellman, Elijah1		4	2.0	0	2
!D29 vs. Texas A&M	L 37-4	45 51,282	TEAM1		-29	-7.2	0	0
* - Big 12 Conference Game	C-		Trickett, Clint1		-29 -106	-7.2 -2.5	1	14
^ - Chik-fil-A Kickoff Game, Atlanta! - AutoZone Liberty Bowl, Memph			I			-2.5 4.2	18	62
: - Autozone Liberty Bowl, Memph	15, 101111.		Totals 1		, -			
Team Statistics	WVU	OPP	Opponents 1	3 502	2,186	4.4	20	75
SCORING		359				v 1		
Points Per Game		27.6		AttInt.		Yards		Long
Points Off Turnovers		183	Trickett, Clint281-		67.1	3,285	18	
FIRST DOWNS	337	257	Howard, Skyler 56-		50.9	829	8	53
Rushing		99	Crest, William3-		75.0	7	0	9
Passing		135	TEAM0-		0.0	0	0	0
Penalty		23	Totals 340-		63.7	4,121	26	
RUSHING YARDAGE		2,186	Opponents 241-4	55-12	53.0	3,006	18	77
Yards gained rushing Yards lost rushing		2,501 315						
Rushing Attempts		502	Total Offense Plays	Rus	h/Pass	Tot	tal	Avg.
Average Per Rush	4 2	4.4	Trickett, Clint461	-10	5/3,285	3,1	79	289.0
Average Per Game	182.8	168.2	Howard, Skyler132	14	0/829	96	59	242.2
TDs Rushing		20	Shell, Rushel 176		88/0	78	38	65.7
PASSING YARDAGE		3,006	Smallwood, Wendell 148		22/0	72		55.5
Comp-Att-Int		241-455-12	Smith, Dreamius 80		51/0	45	51	34.7
Average Per Pass		6.6	Buie, Andrew55		32/0	23		19.3
Average Per Catch		12.5	Garrison, Dustin 20		92/0	9:		7.7
Average Per Game		231.2	Thompson, Jordan6		37/0 37/0	3		2.8
TDs Passing		18	Crest, William9		27/7	3		34.0
Total Plays		5,192 957	Alford, Mario2		14/0	14		1.1
Average Per Play		5.4	•		4/0 4/0	4		
Average Per Game		399.4	Wellman, Elijah2					0.3
KICK RETURNS: #-Yards		49-1,094	Clay, Cody1		4/0	4		0.3
		17-232	TEAM5	-	29/0		9	-2.2
PUNT RETURNS: #-Yards	26-78	1/ 2/2	T 4 1 4 4 4 4 4 4 4 4 4 4 4 4 4 4 4 4 4				~=	
INT RETURNS: #-Yards	12-106	10-110	Totals 1,097	•	6/4,121	6,4		
INT RETURNS: #-Yards KICK RETURN AVERAGE	12-106 23.9	10-110 22.3	Totals 1,097 Opponents 957	•	6/4,121 6/3,006			
INT RETURNS: #-Yards KICK RETURN AVERAGE PUNT RETURN AVERAGE	12-106 23.9 3.0	10-110 22.3 13.6	Opponents957	2,18	6/3,006	6,4 5,1	92	399.4
INT RETURNS: #-Yards KICK RETURN AVERAGE PUNT RETURN AVERAGE INT RETURN AVERAGE	12-106 23.9 3.0 8.8	10-110 22.3 13.6 11.0	Opponents957 Receiving N	2,18 o. Yaı	6/3,006 ds Av	6,4 5,1 g. TI	92) L	399.4 .ong
INT RETURNS: #-Yards KICK RETURN AVERAGE PUNT RETURN AVERAGEINT RETURN AVERAGEINT RETURN AVERAGE	12-106 23.9 3.0 8.8 28-19	10-110 22.3 13.6 11.0 13-2	Opponents957 Receiving N White, Kevin10	2,18 o. Ya 1,4	6/3,006 ds Av 47 13	6,4 5,1 g. TI .3 10	92) L	399.4 .ong
INT RETURNS: #-Yards KICK RETURN AVERAGE PUNT RETURN AVERAGE INT RETURN AVERAGE FUMBLES-LOST PENALTIES-Yards		10-110 22.3 13.6 11.0 13-2 108-1,072	Opponents957 Receiving N White, Kevin10 Alford, Mario6	2,18 o. Ya 1,4 5 92	6/3,006 'ds Av 47 13 15 14	6,4 5,1 g. TI .3 10	92) L	399.4 .ong 68 79
INT RETURNS: #-Yards KICK RETURN AVERAGE PUNT RETURN AVERAGE INT RETURN AVERAGE FUMBLES-LOST PENALTIES-Yards Average Per Game		10-110 22.3 13.6 11.0 13-2 108-1,072 82.5	Opponents957 Receiving N White, Kevin	2,18 5. Yai 9. 1,4 5. 94 9. 59	6/3,006 rds Av 47 13 45 14 98 12	6,4 5,1 g. TI .3 10 .5 17	92 D L	399.4 .ong 68 79 56
INT RETURNS: #-Yards		10-110 22.3 13.6 11.0 13-2 108-1,072 82.5 91-3,818	Opponents957 Receiving N White, Kevin10 Alford, Mario6	2,18 5. Yai 9. 1,4 5. 94 9. 59	6/3,006 rds Av 47 13 15 14 18 12	6,4 5,1 g. TI .3 10 .5 17	92 D L	399.4 .ong 68 79
INT RETURNS: #-Yards		10-110 22.3 13.6 11.0 13-2 108-1,072 82.5	Opponents957 Receiving N White, Kevin	2,18 2,18 5. 9. 9. 9. 9. 9. 9. 9. 9	6/3,006 rds Av 47 13 45 14 98 12 26 10	6,4 5,1 g. TI .3 10 .5 17 .2 2	92 O I	399.4 .ong 68 79 56
INT RETURNS: #-Yards		10-110 22.3 13.6 11.0 13-2 108-1,072 82.5 91-3,818 42.0	Opponents 957 Receiving N White, Kevin 10 Alford, Mario 6 Thompson, Jordan 4 Smallwood, Wendell 3	2,18 9. 9. 9. 9. 9. 9. 9. 9.	6/3,006 rds Av 47 13 15 14 98 12 26 10 16 14	6,4 5,1 g. TI .3 10 .5 17 .2 2 .5 0 .4 2	92 D L	399.4 ong 68 79 56 50
INT RETURNS: #-Yards		10-110 22.3 13.6 11.0 13-2 108-1,072 82.5 91-3,818 42.0 38.5	Opponents 957 Receiving N White, Kevin 10 Alford, Mario 6 Thompson, Jordan 4 Smallwood, Wendell 3 Shorts, Daikiel 2	2,18 o. Yai 19 1,4 5 94 9 59 1 32 4 34 1 14	6/3,006 rds Av 47 13 15 14 98 12 26 10 16 14 10 6.	6,4 5,1 g. TI .3 10 .5 17 .2 2 .5 0 .4 2 7 0	92 D L	399.4 ong 68 79 56 50 29
INT RETURNS: #-Yards		10-110 22.3 13.6 11.0 13-2 108-1,072 82.5 91-3,818 42.0 38.5 75-4,588 61.2 37.2	Opponents 957 Receiving N White, Kevin 10 Alford, Mario 6 Thompson, Jordan 4 Smallwood, Wendell 3 Shorts, Daikiel 2 Shell, Rushel 2 Smith, Dreamius 1	2,18 5. Yai 9. 1,4 5. 94 9. 59 1. 32 4. 34 1. 14	6/3,006 rds Av 47 13 15 14 18 12 26 10 16 14 10 6. 1 3.	6,4 5,1 TI 3.3 10 5.5 17 .2 2 5.5 0 4.4 2 7 0 7 0	92 D L	399.4 ong 68 79 56 50 29 19
INT RETURNS: #-Yards		10-110 22.3 13.6 11.0 13-2 108-1,072 82.5 91-3,818 42.0 38.5 75-4,588 61.2 37.2 30:07	Opponents 957 Receiving N White, Kevin 10 Alford, Mario 6 Thompson, Jordan 4 Smallwood, Wendell 3 Shorts, Daikiel 2 Shell, Rushel 2	2,18 5. Yaı 9 1,4 5 94 1 32 4 34 1 14 7	6/3,006 rds Av 47 13 15 14 18 12 16 10 16 14 10 6. 1 3. 4 10	6,4 5,1 TI 3.3 10.5 1.7 2.2 2.5 0.4 2.7 0.7 0.6 0.0	92 D L	399.4 ong 68 79 56 50 29 19
INT RETURNS: #-Yards		10-110 22.3 13.6 11.0 13-2 108-1,072 82.5 91-3,818 42.0 38.5 75-4,588 61.2 37.2 30:07 65/207	Opponents 957 Receiving N White, Kevin 10 Alford, Mario 6 Thompson, Jordan 4 Smallwood, Wendell 3 Shorts, Daikiel 2 Shell, Rushel 2 Smith, Dreamius 1 Buie, Andrew 1 Clay, Cody 1	2,18 9. Yai 9. 9. 9. 9. 9. 9. 1. 3. 1. 1. 1. 1. 1. 1. 1. 1	6/3,006 rds Av 47 13 15 14 18 12 26 10 16 14 10 6. 1 3. 4 10 5 9.	6,4 5,1 TI 3.3 10.5 1.7 2.2 2.5 0.4 2.7 0.7 0.6 0.3 0.0 0.3 0.0 0.0 0.3 0.0 0.0 0.0 0.0	92 D L	68 79 56 50 29 19 13
INT RETURNS: #-Yards		10-110 22.3 13.6 11.0 13-2 108-1,072 82.5 91-3,818 42.0 38.5 75-4,588 61.2 37.2 30:07 65/207 31%	Opponents 957 Receiving N White, Kevin 10 Alford, Mario 6 Thompson, Jordan 4 Smallwood, Wendell 3 Shorts, Daikiel 2 Shell, Rushel 2 Smith, Dreamius 1 Buie, Andrew 7 Clay, Cody 7 Gibson, Shelton 4	2,18 2,18 9. 1, 4,5 9. 1, 32 1, 34 1, 4,4	6/3,006 rds Av 47 13 15 14 18 12 26 10 16 14 10 6. 1 3. 4 10 5 9. 0 15	6,4 5,1 10.3 10.5 11.2 2.2 2.5 0.4 2.7 0.7 0.6 0.3 0.0 0.0	92 L	399.4 ong 68 79 56 50 29 19 13 42 21
INT RETURNS: #-Yards		10-110 22.3 13.6 11.0 13-2 108-1,072 82.5 91-3,818 42.0 38.5 75-4,588 61.2 37.2 30:07 65/207 31% 7/23	Opponents 957 Receiving N White, Kevin 10 Alford, Mario 6 Thompson, Jordan 4 Smallwood, Wendell 3 Shorts, Daikiel 2 Shell, Rushel 2 Smith, Dreamius 1 Buie, Andrew 1 Clay, Cody 1 Gibson, Shelton 4 Myers, KJ 4	2,18 2,18 2,18 2,18 2,18 2,18 2,18 3,19 3,29 3,21 3,21 4,11	6/3,006 rds Av 47 13 15 14 18 12 26 10 16 14 10 6. 1 3. 4 10 5 9. 0 15 5 3.	6,4 5,1 10.3 10.5 11.2 2.2 2.5 0.4 2.7 0.6 0.3 0.0 0.8 0.8	92 L	399.4 ong 68 79 56 50 29 19 13 42 21 4 5
INT RETURNS: #-Yards		10-110 22.3 13.6 11.0 13-2 108-1,072 82.5 91-3,818 42.0 38.5 75-4,588 61.2 37.2 30:07 65/207 31% 7/23 30%	Opponents 957 Receiving N White, Kevin 10 Alford, Mario 6 Thompson, Jordan 4 Smallwood, Wendell 3 Shorts, Daikiel 2 Shell, Rushel 2 Smith, Dreamius 1 Buie, Andrew 1 Clay, Cody 1 Gibson, Shelton 4 Myers, KJ 4 Wellman, Elijah 4	2,18 2,18 2,18 2,18 2,18 2,18 2,18 3,19 3,21 3,21 4,11	6/3,006 rds Av 47 13 15 14 18 12 26 10 16 14 10 6. 1 3. 4 10 5 9. 0 15 5 3. 1 2.	6,4 5,1 10.3 10.5 11.2 2.2 2.5 0.4 2.2 7 0.6 0.3 0.0 0.8 0.8 0.8 1	92 D L	399.4 ong 68 79 56 50 29 19 13 42 21 4
INT RETURNS: #-Yards		10-110 22.3 13.6 11.0 13-2 108-1,072 82.5 91-3,818 42.0 38.5 75-4,588 61.2 37.2 30:07 65/207 31% 7/23 30% 31-228	Opponents 957 Receiving N White, Kevin 10 Alford, Mario 6 Thompson, Jordan 4 Smallwood, Wendell 3 Shorts, Daikiel 2 Shell, Rushel 2 Smith, Dreamius 1 Buie, Andrew 5 Clay, Cody 5 Gibson, Shelton 4 Myers, KJ 4 Wellman, Elijah 4 Davis, Vernon 2	2,18 2,18 2,18 2,18 2,18 2,18 2,18 2,18 3,18 3,18 3,18 4,18	6/3,006 rds Av 47 13 15 14 18 12 26 10 16 14 10 6. 1 3. 4 10 5 9. 0 15 5 3. 1 2. 8 19	6,4 5,1 10.3 10.5 11.2 22.5 00.4 22.7 00.6 00.3 00.8 00.8 00.8 10.0 00.0 00.0 00.0 00.0	92 L	399.4 .ong 68 79 56 50 29 19 13 42 21 4 5 10 26
INT RETURNS: #-Yards		10-110 22.3 13.6 11.0 13-2 108-1,072 82.5 91-3,818 42.0 38.5 75-4,588 61.2 37.2 30:07 65/207 31% 7/23 30%	Opponents 957 Receiving N White, Kevin 10 Alford, Mario 6 Thompson, Jordan 4 Smallwood, Wendell 3 Shorts, Daikiel 2 Shell, Rushel 2 Smith, Dreamius 1 Buie, Andrew 7 Clay, Cody 7 Gibson, Shelton 4 Myers, KJ 4 Wellman, Elijah 4 Davis, Vernon 2 Garrison, D 2	2,18 2,18 9 1,44 9 59 1 32 1 4 34 1 4 7 6 6 6 6 1 1 1 1 1 2 3 3	6/3,006 rds Av 47 13 15 14 18 12 16 10 16 14 10 6. 11 3. 14 10 15 9. 0 15 15 3. 1 2. 8 19 5 7.	6,4 5,1 10 3 10 3 10 5 10 10 10 10 10 10 10 10 10 10 10 10 10	92 L	399.4 .ong 68 79 56 50 29 19 13 42 21 4 5 10 26 13
INT RETURNS: #-Yards		10-110 22.3 13.6 11.0 13-2 108-1,072 82.5 91-3,818 42.0 38.5 75-4,588 61.2 37.2 30:07 65/207 31% 7/23 30% 31-228 22	Opponents 957 Receiving N White, Kevin 10 Alford, Mario 6 Thompson, Jordan 4 Smallwood, Wendell 3 Shorts, Daikiel 2 Shell, Rushel 2 Smith, Dreamius 1 Buie, Andrew 7 Clay, Cody 7 Gibson, Shelton 4 Myers, KJ 4 Wellman, Elijah 4 Davis, Vernon 5 Garrison, D. 3 Totals 3	2,18 2,18 Yai 9 1,44 5 94 5 94 6 4 6 6 6 6 1 7 7 7 6 6 6 7 1 8 1 9 1 9 1 9 4,1	6/3,006 rds Av 47 13 15 14 18 12 26 10 16 14 10 6. 1 3. 4 10 5 9. 0 15 5 3. 1 2. 8 19 5 7. 21 12	6,4 5,1 10 3 10 3 10 5 10 10 10 10 10 10 10 10 10 10 10 10 10	92 L	399.4 ong 68 79 56 50 29 19 13 42 21 4 5 10 26 13 79
INT RETURNS: #-Yards		10-110 22.3 13.6 11.0 13-2 108-1,072 82.5 91-3,818 42.0 38.5 75-4,588 61.2 37.2 30:07 65/207 31% 7/23 30% 31-228 22 42 21-25 0-1	Opponents 957 Receiving N White, Kevin 10 Alford, Mario 6 Thompson, Jordan 4 Smallwood, Wendell 3 Shorts, Daikiel 2 Shell, Rushel 2 Smith, Dreamius 1 Buie, Andrew 7 Clay, Cody 7 Gibson, Shelton 4 Myers, KJ 4 Wellman, Elijah 4 Davis, Vernon 2 Garrison, D 2	2,18 2,18 Yai 9 1,44 5 94 5 94 7 7 6 4 6 4 1 1 1 1 1 3 1 1 1 4 7 7 7 6 4 6 4 1 5 3 6 4 7 7 7 6 7 7 8 7 8 8 9 8 9 9 9 9 9 9 9 9	6/3,006 rds Av 47 13 15 14 18 12 26 10 16 14 10 6. 1 3. 4 10 5 9. 0 15 5 3. 1 2. 8 19 5 7. 21 12	6,4 5,1 10 3 10 3 10 5 10 10 10 10 10 10 10 10 10 10 10 10 10	92 L	399.4 .ong 68 79 56 50 29 19 13 42 21 4 5 10 26 13
INT RETURNS: #-Yards		10-110 22.3 13.6 11.0 13-2 108-1,072 82.5 91-3,818 42.0 38.5 75-4,588 61.2 37.2 30:07 65/207 31% 7/23 30% 31-228 22 42 21-25 0-1 (35-41) 85%	Opponents 957 Receiving N White, Kevin 10 Alford, Mario 6 Thompson, Jordan 4 Smallwood, Wendell 3 Shorts, Daikiel 2 Shell, Rushel 2 Smith, Dreamius 1 Buie, Andrew 7 Clay, Cody 7 Gibson, Shelton 4 Myers, KJ 4 Wellman, Elijah 4 Davis, Vernon 5 Garrison, D. 3 Totals 3	2,18 2,18 Yai 9 1,44 5 94 5 94 6 4 6 6 6 6 1 7 7 7 6 6 6 7 1 8 1 9 1 9 1 9 4,1	6/3,006 rds Av 47 13 15 14 18 12 26 10 16 14 10 6. 1 3. 4 10 5 9. 0 15 5 3. 1 2. 8 19 5 7. 21 12	6,4 5,1 10 3 10 3 10 5 10 10 10 10 10 10 10 10 10 10 10 10 10	92 L	399.4 ong 68 79 56 50 29 19 13 42 21 4 5 10 26 13 79
INT RETURNS: #-Yards		10-110 22.3 13.6 11.0 13-2 108-1,072 82.5 91-3,818 42.0 38.5 75-4,588 61.2 37.2 30:07 65/207 31% 7/23 30% 31-228 22 42 21-25 0-1 (35-41) 85% (24-41) 59%	Opponents 957 Receiving N White, Kevin 10 Alford, Mario 6 Thompson, Jordan 4 Smallwood, Wendell 3 Shorts, Daikiel 2 Shell, Rushel 2 Smith, Dreamius 1 Buie, Andrew 7 Clay, Cody 7 Gibson, Shelton 4 Myers, KJ 4 Wellman, Elijah 4 Davis, Vernon 5 Garrison, D. 3 Totals 3	2,18 2,18 Yai 9 1,44 5 94 5 94 6 4 6 6 6 6 1 7 7 7 6 6 6 7 1 8 1 9 1 9 1 9 4,1	6/3,006 rds Av 47 13 15 14 18 12 26 10 16 14 10 6. 1 3. 4 10 5 9. 0 15 5 3. 1 2. 8 19 5 7. 21 12	6,4 5,1 10 3 10 3 10 5 10 10 10 10 10 10 10 10 10 10 10 10 10	92 L	399.4 ong 68 79 56 50 29 19 13 42 21 4 5 10 26 13 79
INT RETURNS: #-Yards		10-110 22.3 13.6 11.0 13-2 108-1,072 82.5 91-3,818 42.0 38.5 75-4,588 61.2 37.2 30:07 65/207 31% 7/23 30% 31-228 22 42 21-25 0-1 (35-41) 85% (24-41) 59%	Opponents 957 Receiving N White, Kevin 10 Alford, Mario 6 Thompson, Jordan 4 Smallwood, Wendell 3 Shorts, Daikiel 2 Shell, Rushel 2 Smith, Dreamius 1 Buie, Andrew 7 Clay, Cody 7 Gibson, Shelton 4 Myers, KJ 4 Wellman, Elijah 4 Davis, Vernon 5 Garrison, D. 3 Totals 3	2,18 2,18 Yai 9 1,44 5 94 5 94 6 4 6 6 6 6 1 7 7 7 6 6 6 7 1 8 1 9 1 9 1 9 4,1	6/3,006 rds Av 47 13 15 14 18 12 26 10 16 14 10 6. 1 3. 4 10 5 9. 0 15 5 3. 1 2. 8 19 5 7. 21 12	6,4 5,1 10 3 10 3 10 5 10 10 10 10 10 10 10 10 10 10 10 10 10	92 L	399.4 ong 68 79 56 50 29 19 13 42 21 4 5 10 26 13 79
INT RETURNS: #-Yards		10-110 22.3 13.6 11.0 13-2 108-1,072 82.5 91-3,818 42.0 38.5 75-4,588 61.2 37.2 30:07 65/207 31% 7/23 30% 31-228 22 42 21-25 0-1 (35-41) 85% (24-41) 59%	Opponents 957 Receiving N White, Kevin 10 Alford, Mario 6 Thompson, Jordan 4 Smallwood, Wendell 3 Shorts, Daikiel 2 Shell, Rushel 2 Smith, Dreamius 1 Buie, Andrew 7 Clay, Cody 7 Gibson, Shelton 4 Myers, KJ 4 Wellman, Elijah 4 Davis, Vernon 5 Garrison, D. 3 Totals 3	2,18 2,18 Yai 9 1,44 5 94 5 94 6 4 6 6 6 6 1 7 7 7 6 6 6 7 1 8 1 9 1 9 1 9 4,1	6/3,006 rds Av 47 13 15 14 18 12 26 10 16 14 10 6. 1 3. 4 10 5 9. 0 15 5 3. 1 2. 8 19 5 7. 21 12	6,4 5,1 10 3 10 3 10 5 10 10 10 10 10 10 10 10 10 10 10 10 10	92 L	399.4 ong 68 79 56 50 29 19 13 42 21 4 5 10 26 13 79
INT RETURNS: #-Yards		10-110 22.3 13.6 11.0 13-2 108-1,072 82.5 91-3,818 42.0 38.5 75-4,588 61.2 37.2 30:07 65/207 31% 7/23 30% 31-228 22 42 21-25 0-1 (35-41) 85% (24-41) 59%	Opponents 957 Receiving N White, Kevin 10 Alford, Mario 6 Thompson, Jordan 4 Smallwood, Wendell 3 Shorts, Daikiel 2 Shell, Rushel 2 Smith, Dreamius 1 Buie, Andrew 7 Clay, Cody 7 Gibson, Shelton 4 Myers, KJ 4 Wellman, Elijah 4 Davis, Vernon 5 Garrison, D. 3 Totals 3	2,18 2,18 Yai 9 1,44 5 94 5 94 6 4 6 6 6 6 1 7 7 7 6 6 6 7 1 8 1 9 1 9 1 9 4,1	6/3,006 rds Av 47 13 15 14 18 12 26 10 16 14 10 6. 1 3. 4 10 5 9. 0 15 5 3. 1 2. 8 19 5 7. 21 12	6,4 5,1 10 3 10 3 10 5 10 10 10 10 10 10 10 10 10 10 10 10 10	92 L	399.4 ong 68 79 56 50 29 19 13 42 21 4 5 10 26 13 79
INT RETURNS: #-Yards		10-110 22.3 13.6 11.0 13-2 108-1,072 82.5 91-3,818 42.0 38.5 75-4,588 61.2 37.2 30:07 65/207 31% 7/23 30% 31-228 22 42 21-25 0-1 (35-41) 85% (24-41) 59% 6 (42-42) 100%	Opponents 957 Receiving N White, Kevin 10 Alford, Mario 6 Thompson, Jordan 4 Smallwood, Wendell 3 Shorts, Daikiel 2 Shell, Rushel 2 Smith, Dreamius 1 Buie, Andrew 7 Clay, Cody 7 Gibson, Shelton 4 Myers, KJ 4 Wellman, Elijah 4 Davis, Vernon 5 Garrison, D. 3 Totals 3	2,18 2,18 Yai 9 1,44 5 94 5 94 6 4 6 6 6 6 1 7 7 7 6 6 6 7 1 8 1 9 1 9 1 9 4,1	6/3,006 rds Av 47 13 15 14 18 12 26 10 16 14 10 6. 1 3. 4 10 5 9. 0 15 5 3. 1 2. 8 19 5 7. 21 12	6,4 5,1 10 3 10 3 10 5 10 10 10 10 10 10 10 10 10 10 10 10 10	92 L	399.4 ong 68 79 56 50 29 19 13 42 21 4 5 10 26 13 79
INT RETURNS: #-Yards		10-110 22.3 13.6 11.0 13-2 108-1,072 82.5 91-3,818 42.0 38.5 75-4,588 61.2 37.2 30:07 65/207 31% 7/23 30% 31-228 22 42 21-25 0-1 (35-41) 85% (24-41) 59% 6 (42-42) 100%	Opponents 957 Receiving N White, Kevin 10 Alford, Mario 6 Thompson, Jordan 4 Smallwood, Wendell 3 Shorts, Daikiel 2 Shell, Rushel 2 Smith, Dreamius 1 Buie, Andrew 7 Clay, Cody 7 Gibson, Shelton 4 Myers, KJ 4 Wellman, Elijah 4 Davis, Vernon 5 Garrison, D. 3 Totals 3	2,18 2,18 Yai 9 1,44 5 94 5 94 6 4 6 6 6 6 1 7 7 7 6 6 6 7 1 8 1 9 1 9 1 9 4,1	6/3,006 rds Av 47 13 15 14 18 12 26 10 16 14 10 6. 1 3. 4 10 5 9. 0 15 5 3. 1 2. 8 19 5 7. 21 12	6,4 5,1 10 3 10 3 10 5 10 10 10 10 10 10 10 10 10 10 10 10 10	92 L	399.4 ong 68 79 56 50 29 19 13 42 21 4 5 10 26 13 79

Punt Returns	No.	Yds	Avg	TD	Long	Fumble Returns	No.	Yds	Avg	TD	Long
Thompson, Jordan		52	4.3	0	30	Chestnut, Terrell		35	35.0	1	35
Davis, Vernon		18	2.6	0	16	Totals		35	35.0	1	35
Alford, Mario		-11	-5.5	Ö	0	Opponents		13	6.5	0	7
Myers, Jaylon		-1	-0.5	0	0	Орроненалили		10	0.0	•	•
Shell, Rushel		3	3.0	0	3	Interceptions	No.	Yds	Δνα	TD	Long
Worley, Daryl		-1	-1.0	0	0			35	Avg		Long
Harper, Jarrod	1	18	18.0	0	0	Dillon, KJ			11.7	1	35 9
Totals		78	3.0	0	30	Worley, Daryl		13	4.3	0	-
Opponents		232	13.6	3	76	Henry, Dravon		53	26.5	1	52
орронена:	• •		.5.0	•	70	Rumph, Ricky	1	5	5.0	0	5
Field Goals Att	Po	t. 1-39	40-49	50±	Lg Blk	Tonkery, Wes		0	0.0	0	0
Lambert, Josh30-3					55 2	Joseph, Karl		0	0.0	0	0
Lambert, JoshJo-c	00.	.5 17-10	12-13	- -5	55 Z	Chestnut, Terrell		0	0.0	0	0
FG SEQUENCE Wes	t Vira	inia	Or	pone	nte	Totals		106	8.8	2	52
				•		Opponents	10	110	11.0	0	29
Alabama(20),4			(47),(41),(2	7),(45)						_
Towson ((46	- (44)	(20)		Rush/Re		KR/IR		Avg.
Maryland4			(46),(41),	(30)	Alford, Mario			743/0		130.1
Oklahoma(5				(42)		White, Kevin			0/0		111.3
Kansas(42),(25				-	-\	Smallwood, Wendell	722/326	0/	9/0	1,057	81.3
Texas Tech(42),(21),(2		Shell, Rushel	788/140	3/6	61/0	992	82.7
Baylor(5			,	38),(34	,	Thompson, Jordan		52/	13/0	700	53.8
Oklahoma State(3				(40),36	j .	Smith, Dreamius		0/	0/0	492	37.8
TCU (21)				(37)		Shorts, Daikiel		0/	0/0	346	26.6
Texas(22				46,(39)	Buie, Andrew			17/0	323	26.9
Kansas State(47			(36),34,	(44),(19),22,(32)	Gibson, Shelton			50/0	310	25.8
Iowa State49,(4)				(34)		Howard, Skyler		0/	0/0	140	35.0
Texas A&M (32)),(40),	(31)		(26)		Garrison, D			0/0	107	8.9
						Clay, Cody			0/0	69	0.3
Numbers in (parenthese	es) ind	licate fie	eld goal	was m	ade.	Davis, Vernon			3/0/0	56	5.6
	,		•			Henry, Dravon			0/53	53	4.1
PUNTING No. '	Yds	Avg Lo	ong TB	FC I	20 Blkd	Dillon, KJ			0/35	35	2.7
O'Toole, Nick 57 2		_	59 2		24	Crest, William			0/0	27	27.0
	2383	41.8	59 2	21 2	24 0	Myers, KJ			/8/0	23	0.9
	3818	42.0	71 12	23 2		Harper, Jarrod			5/0/0	18	1.4
									/0/0 /0/0	15	1.4
			PAT			Wellman, Elijah			0/0	12	1.1
Scoring TD	FG	Kick	Rush	Rec Pa	ass Pts	Worley, Daryl			0/13	5	0.4
	30-39	45-45	0-0		0-0 135	Rumph, Ricky					-
Alford, Mario13	0-0	0-0	0-0		0-0 78	Myers, Jaylon			/0/0	-1	-0.1
White, Kevin10	0-0	0-0	0-0		0-0 60	TEAM			/0/0 /0/0	-29	-2.2
Shell, Rushel7	0-0	0-0	0-0	-	0 42	Trickett, Clint			0/0	-106	-9.6
	0-0	0-0	0-0		0-0 30	Totals					598.6
Shorts, Daikiel2	0-0	0-0	0-0		0-0 12	Opponents	2,186/3,00	6 232/1,	094/110	6,628	509.8
Buie, Andrew2	0-0	0-0	0-0)-0 12	KIOKOFFO N	V I. A		0D D		
Smallwood, W2	0-0	0-0	0-0)-0 12		Yds Av			tn Ne	t YdLn
						Molinari, Mike84			2		
Thompson, J2	0-0	0-0	0-0)-0 12	Totals84				94 39.	
Crest, William1	0-0	0-0	0-0)-0 6	Opponents75	4,588 61.	2 28	0 1,1	01 37.	2 27
•	0-0	0-0	0-0)-2 6						
Wellman, Elijah1	0-0	0-0	0-0)-0 6						
Henry, Dravon1	0-0	0-0	0-0		0-0 6						
Dillon, KJ1	0-0	0-0	0-0)-0 6						
Chestnut, Terrell1	0-0	0-0	0-0)-0 6						
TEAM0	0-0	0-0	0-0)-0 4						
•	0-0	2-2	0-0)-0 2						
	30-39	47-47	0-0		-2 435						
Opponents42 2	21-25	42-42	0-0	0 0	-0 359						
10.1.5											
	No.	Yds	Avg	TD	Long						
Alford, Mario		743	28.6	2	100						
Gibson, Shelton		250	19.2	0	42						
Shell, Rushel		61	20.3	0	29						
Myers, KJ		8	8.0	0	8						
Thompson, Jordan	1	13	13.0	0	13						
Smallwood, Wendell		9	9.0	0	9						
Buie, Andrew		17	17.0	0	17						
Totals		1,101	23.9	2	100						
Opponents	49	1,094	22.3	1	100						

Def	ense			Ta	ckles		Sacks	Pass [Def	Fumble	es	Blkc	l.
		GP	Solo	Ast.	Total	TFL/Yds	No./Yards	Int./Yards	BrUp.	Rcv./Yds.	FF	Kick	Saf
35	Kwiatkoski, Nick	13	71	32	103	11.5-24	0.5-3		4				
8	Joseph, Karl	13	62	30	92	4.5-11		1-0	3		3		
37	Tonkery, Wes	12	45	24	69	10.5-44	2.5-28	1-0	4				
9	Dillon, KJ	13	43	19	62	7.5-18	0.5-4	3-35	7				
7	Worley, Daryl	11	44	8	52	4.5-12		3-13	4				
6	Henry, Dravon	13	36	9	45	1.0-3		2-53	2				
36	Petteway, Shaq	13	32	7	39	4.0-10	1.0-4		2				
93	Rose, Kyle	13	19	16	35	1.0-1						1	
16	Chestnut, Terrell	12	25	10	35			1-0	7	1-35	1		
97	Nwachukwu, Noble	13	21	13	34	8.0-30	2.0-16		4				
2	Golson, Brandon	12	23	11	34	6.0-23	3.5-18				1		
20	Muldrow, Edward	13	23	7	30	4.0-10	1.5-6		2				
4	Riddick, Shaq	13	24	3	27	11.0-55	7.0-47						
5	Rumph, Ricky	13	17	5	22			1-5					
95	Brown, Christian	12	13	8	21				1				
34	Banks, Ishmael	8	17	2	19				1	-			
99	Hyman, Dontrill	11	5	11	16	2.5-9	0.5-5	•	•		•	•	•
31	Bruce, Isaiah	13	11	4	15	3.5-11		•	1	•	•	•	·
22	Harper, Jarrod	13	9	4	13	1.0-9	1.0-9	•	•	•	·	1	·
30	Arndt, Justin	13	9	3	12	1.0 0		•	•	•	1	·	•
24	Tyler, Jeremy	13	7	2	9		•		•	•		•	•
25	Wilson, Dayron	13	7	1	8	•	•		•	1-0	•	•	•
27	Myers, Jaylon	11	6	1	7	•	•		•	1-0	•	•	•
1	Gibson, Shelton	12	6		6	•	•	•	•	•	•	•	•
17	Benton, Al-Rasheed	13	3	3	6	•	•	•	•		•	•	•
3	Christian, Cullen	12	4	1	5	•	•	•	•		•	•	•
3 45	Kinsey, Eric		2	3	5	1.0-7	•	•	•	•	•	•	•
26	Bell, Travis	9 3	2	2	4	1.0-7	•			•	•	•	•
						0 = 0		•		•	•	•	•
49	Howard, Darrien	8	2	2	4	0.5-0	•	•	•				•
92	Lewis, Jon	8	2	1	3	•	•	•	•		•		•
53	Preston, Xavier	9	1	1	2	•	•	•		•	•	•	•
47	Snow, Jewone	13	1	1	2	•	•				•		
13	Buie, Andrew	12	2	•	2		•				•		•
10	Thompson, Jordan	13	2		2								
48	Molinari, Michael	13	2		2		•	•					•
11	White, Kevin	13	2		2								
9	Trickett, Clint	11	2		2								
52	Grose, Tanner	1	1		1								
91	O'Toole, Nick	13	1		1								
4	Smallwood, Wendell	13	1		1								
96	Arndt, Darren	1	1		1								
13	Walters, Sean	6	1		1								
38	Kyeremeh, Nana	4	1		1								
87	DePalma, John	13	1		1	1.0-1							
TM	TEAM	13											2
	Totals	13	609	244	853	83-278	20-140	12-106	42	2-35	6	2	2
	Opponents	13	-	-	-	-	31-228	10-110	45	19-13	18	2	1




Professional Football 1920-2014


WVU Players In The Draft

1936 Joe Stydahar	Player	Round	Team
1937 Herb Barna			
Herb Barna	Joe Stydahar	1st	Chicago Bears
1938 Kelly Moan	1937		
Kelly Moan	Herb Barna	7th	Philadelphia Eagles
Alex Atty			
Alex Atty	•	5th	New York Giants
Harry Clarke 11th Chicago Bears Mike Gussie 13th Brooklyn 1941 John Shonk 17th Philadelphia Eagles 1943 Vic Peelish 17th Detroit Lions Quentin Barnette 19th Brooklyn 1944 Eddie Kulakowski 19th Philadelphia Eagles Dick McElwee 28th Detroit Lions 1945 Leo Benjamin 27th Philadelphia Eagles 1946 Russ Lopez 17th Pittsburgh Steelers 1948 Tom Keene 2nd Los Angeles Rams/NFL Gene Corum 9th Chicago Cardinals/NFL Jim Walthall 11th Philadelphia/NFL Jim Walthall 16th Buffalo/AAFC Gene Corum 26th Chicago Rockets/AAFC 1950 Pete Zinach 9th San Frabcisco 49ers Fred Stuvek 11th Los Angeles Rams 1951 Jack Bove 19th Philadelphia Eagles Frank Kazmierski 26th Detroit Lions 1952 Paul Bischoff 15th New York Giants 1953 Bob Orders 13th Green Bay Packers 1954 Tommy Allman 4th Green Bay Packers 1955 Ben Dunkerly 12th Washington Redskins Ralph Starkey 8th New York Giants Bern Dunkerly 12th Washington Redskins 2dery Cooper 21st Los Angeles Rams 1965 Gene Lamone 5th Philadelphia Eagles 1955 Gene Lamone 5th Philadelphia Eagles 1956 Gene Lamone 5th Philadelphia Eagles 1956 Joe Marconi 1st. Los Angeles Rams Chuck Donaldson 23rd Washington Redskins 1956 Joe Marconi 1st. Los Angeles Rams			
Harry Clarke 11th Chicago Bears Mike Gussie 13th Brooklyn 1941 John Shonk 17th Philadelphia Eagles 1943 Vic Peelish 17th Detroit Lions Quentin Barnette 19th Brooklyn 1944 Eddie Kulakowski 19th Philadelphia Eagles Dick McElwee 28th Detroit Lions 1945 Leo Benjamin 27th Philadelphia Eagles 1946 Russ Lopez 17th Philadelphia Eagles 1946 Russ Lopez 17th Philadelphia Eagles 1948 Tom Keene 2nd Los Angeles Rams/NFL Gene Corum 9th Chicago Cardinals/NFL Jim Walthall 11th Philadelphia/NFL Jim Walthall 16th Buffalo/AAFC Gene Corum 26th Chicago Rockets/AAFC 1950 Pete Zinach 9th San Frabcisco 49ers Fred Stuvek 11th Los Angeles Rams Jack Morton 13th New York Bulldogs Dave Stephenson 15th Los Angeles Rams 1951 Jack Bove 19th Philadelphia Eagles Frank Kazmierski 26th Detroit Lions 1952 Paul Bischoff 15th New York Giants 1953 Bob Orders 13th Green Bay Packers 1954 Tommy Allman 4th Green Bay Packers 1955 Gene Lamone 5th Philadelphia Eagles Rams 2ack Stone 29th Philadelphia Eagles Rams 3ack Stone 29th Philadelphia Eagles 1955 Gene Lamone 5th Philadelphia Eagles Bill Hillen 11th New York Giants Clyde Sweeney 18th Los Angeles Rams Chuck Donaldson 23rd Washington Redskins 1956 Joe Marconi 1st. Los Angeles Rams		18th	Cleveland Browns
Mike Gussie		4416	Oli i a a a Da a a a
1941 John Shonk			
John Shonk		13th	Brookiyn
Vic Peelish	_	17th	Philadalphia Fagles
Vic Peelish		17 411	Filliadelpilia Eagles
Quentin Barnette 19th Brooklyn 1944 Eddie Kulakowski 19th Philadelphia Eagles Dick McElwee 28th Detroit Lions 1945 Leo Benjamin 27th Philadelphia Eagles 1946 Russ Lopez 17th Pittsburgh Steelers 1948 Tom Keene 2nd Los Angeles Rams/NFL Gene Corum 9th Chicago Cardinals/NFL Jim Walthall 11th Philadelphia/NFL Jim Walthall 16th Buffalo/AAFC Gene Corum 26th Chicago Rockets/AAFC 1950 Pete Zinach 9th San Frabcisco 49ers Fred Stuvek 11th Los Angeles Rams Jack Morton 13th New York Bulldogs Dave Stephenson 15th Los Angeles Rams 1951 Jack Bove 19th Philadelphia Eagles Frank Kazmierski 26th Detroit Lions 1952 Paul Bischoff 15th New York Giants 1953 Bob Orders 13th Green Bay Packers 1954 Tommy Allman 4th Green Bay Packers 1954 Tommy Allman 4th Green Bay Packers 1954 Tommy Allman 4th Green Bay Packers 1955 Ben Dunkerly 12th Washington Redskins Ralph Starkey 8th New York Giants 1957 Server Cooper 21st Los Angeles Rams 1968 Ed Brookman 24th Los Angeles Rams 1968 Los Angeles Rams 1968 Los Angeles Rams 1968 Jene Lamone 5th Philadelphia Eagles 1955 Gene Lamone 5th Philadelphia Eagles 1956 Joe Marconi 1st Los Angeles Rams		17th	Detroit Lions
Eddie Kulakowski 19th Philadelphia Eagles Dick McElwee 28th Detroit Lions 1945 Leo Benjamin 27th Philadelphia Eagles 1946 Russ Lopez 17th Pittsburgh Steelers 1948 Tom Keene 2nd Los Angeles Rams/NFL Gene Corum 9th Chicago Cardinals/NFL Jim Walthall 11th Philadelphia/NFL Jim Walthall 16th Buffalo/AAFC Gene Corum 26th Chicago Rockets/AAFC 1950 Pete Zinach 9th San Frabcisco 49ers Fred Stuvek 11th Los Angeles Rams Jack Morton 13th New York Bulldogs Dave Stephenson 15th Los Angeles Rams 1951 Jack Bove 19th Philadelphia Eagles Frank Kazmierski 26th Detroit Lions 1952 Paul Bischoff 15th New York Giants 1953 Bob Orders 13th Green Bay Packers 1954 Tommy Allman 4th Green Bay Packers 1954 Tommy Allman 4th Green Bay Packers Bill Marker 8th Washington Redskins Ralph Starkey 8th New York Giants Ben Dunkerly 12th Washington Redskins Ben Dunkerly 12th Washington Redskins Ber Dunkerly 12th Los Angeles Rams Bill Jarrett 24th Chicago Bears Ed Brookman 24th Los Angeles Rams Jack Stone 29th Philadelphia Eagles 1955 Gene Lamone 5th Philadelphia Eagles Bill Hillen 11th New York Giants Clyde Sweeney 18th Los Angeles Rams Chuck Donaldson 23rd Washington Redskins 1956 Joe Marconi 1st Los Angeles Rams			
Eddie Kulakowski19th		1041	Diookiyii
Dick McElwee		19th	Philadelphia Eagles
Leo Benjamin			
Russ Lopez			
Russ Lopez	Leo Benjamin	27th	Philadelphia Eagles
Tom Keene			
Tom Keene	Russ Lopez	17th	Pittsburgh Steelers
Gene Corum			_
Jim Walthall	Tom Keene	2nd	Los Angeles Rams/NFL
Jim Walthall			
Gene Corum			
Pete Zinach			
Pete Zinach		26th	Chicago Rockets/AAFC
Fred Stuvek		0.1	0 - 1 - 10
Jack Morton			
Dave Stephenson 15th			
Jack Bove			
Jack Bove		15111	Los Angeles Rams
Frank Kazmierski 26th	lack Boye	10th	Philadelphia Fagles
Paul Bischoff	Frank Kazmierski	1911 26th	Detroit Lione
Paul Bischoff		2011	Detroit Lions
1953 Bob Orders		15th	New York Giants
Bob Orders			
Tommy Allman		13th	Green Bay Packers
Bill Marker			2.22 a., . a.a
Bill Marker	Tommy Allman	4th	Green Bay Packers
Ralph Starkey 8th New York Giants Ben Dunkerly 12th Washington Redskins Jerry Cooper 21st Los Angeles Rams Bill Jarrett 24th Chicago Bears Ed Brookman 24th Los Angeles Rams Jack Stone 29th Philadelphia Eagles 1955 Gene Lamone 5th Philadelphia Eagles Bill Hillen 11th New York Giants Clyde Sweeney 18th Los Angeles Rams Chuck Donaldson 23rd Washington Redskins 1956 Joe Marconi 1st Los Angeles Rams			
Ben Dunkerly	Ralph Starkey	8th	New York Giants
Jerry Cooper	Ben Dunkerly	12th	Washington Redskins
Bill Jarrett	Jerry Cooper	21st	Los Angeles Rams
Jack Stone	Bill Jarrett	24th	Chicago Bears
1955 Gene Lamone5thPhiladelphia Eagles Bill Hillen11thNew York Giants Clyde Sweeney18thLos Angeles Rams Chuck Donaldson23rdWashington Redskins 1956 Joe Marconi1stLos Angeles Rams	Ed Brookman	24th	Los Angeles Rams
Gene Lamone5thPhiladelphia Eagles Bill Hillen11thNew York Giants Clyde Sweeney18thLos Angeles Rams Chuck Donaldson23rdWashington Redskins 1956 Joe Marconi1stLos Angeles Rams		29th	Philadelphia Eagles
Bill Hillen			
Clyde Sweeney18thLos Angeles Rams Chuck Donaldson23rdWashington Redskins 1956 Joe Marconi1stLos Angeles Rams	Gene Lamone	5th	Philadelphia Eagles
Chuck Donaldson23rd Washington Redskins 1956 Joe Marconi			
1956 Joe Marconi1stLos Angeles Rams	Church Describe	18th	Los Angeles Kams
Joe Marconi1stLos Angeles Rams		∠3ra	vvasnington Kedskins
		1 o t	Los Angoles Doma
bruce bosiey			
	חימכם ביים אים ביים ביים ביים ביים ביים ביים	∠I IU	04111141101300 43613

3rd	New York Giants
	Washington Redskins
	Cleveland Browns
11th	Cleveland Browns
15th	Chicago Bears
	Chicago Cardinals
24th	Chicago Cardinals
29th	Cleveland Browns
	Chicago Bears
	Pittsburgh Steelers
	Baltimore Colts
	Philadelphia Eagles
19th	Chicago Bears
6th	Detroit Lions
13th	San Francisco 49ers
21st	Washington Redskins
22nd	Chicago Cardinals
	Philadelphia Eagles
	Buffalo Bills (AFL)
	Los Angeles Chargers
	3rd 4th 11th 15th 21st 24th 29th 29th 1st 1st 2nd 3rd 13th 19th 13th 14th 22nd




1000		
1962	Ctl-	0 5
		San Francisco 49ers
1963	1∠tn	New York Titans (AFL)
	4th	Buffalo Bills (AFL)
		San Diego Chargers
Tom Woodochick	OIII	Philadelphia Eagles
lim Moce	OIII	New York Giants
		Oakland Raiders (AFL)
Stove Berzensky	1011	Baltimore Colts
		an Diego Chargers (AFL)
1964	2011 3	all Diego Chargers (Al L)
	5th S	an Diego Chargers (AFL)
Pete Goimarac	7th	Philadelphia Eagles
		Detroit Lions
1965	10111	Dotroit Lions
	15th	San Francisco 49ers
1966		Garrranoided reere
	1st	Pittsburgh Steelers
		Miami Dolphins (AFL)
		Dallas Cowboys
		Detroit Lions
		Kansas City Chiefs (AFL)
1968		. tanoae eny emere (* 11 <u>-</u>)
	3rd	Denver Broncos
		Philadelphia Eagles
		Dallas Cowboys
		Philadelphia Eagles
1970		
Carl Crennel	9th	Pittsburgh Steelers
1971		9
Jim Braxton	3rd	Buffalo Bills
		Miami Dolphins
Bob Gresham	8th	New Orleans Saints
1972		
Leon Jenkins	16th	Detroit Lions
1973		
Ed Williams	14th	Baltimore Colts
1975		
Danny Buggs	3rd	New York Giants
		St. Louis Cardinals
		Cleveland Browns
Marshall Mills	10th	Atlanta Falcons
		Atlanta Falcons
	16th	New England Patriots
1976		
Ron Lee	3rd	Baltimore Colts
Artie Owens	4th	San Diego Chargers
		Detroit Lions
		New York Jets
Rich Lukowski	17th	Minnesota Vikings
	17th	New Orleans Saints
1978		
		Atlanta Falcons
	11th	New Orleans Saints
1981		
		Houston Oilers
Fulton Walker	bth	Miami Dolphins
	Tuth	Los Angeles Rams
1982	ا م دا	Houston Oilers
Oliver Luck	∠⊓ɑ	Houston Oilers



1983		
Darryl Talley	2nd	Buffalo Bills
Mark Raugh	11th	Pittsburgh Steelers
1984		_
		New York Giants
Rich Hollins	9th	Detroit Lions
Steve Hathaway	12th	Indianapolis Colts
1985		
Ron Wolfley	4th	St. Louis Cardinals
Willie Drewrey	11th	Houston Oilers
Paul Woodside	12th	Buffalo Bills
1986		
Brian Jozwiak	1st	Kansas City Chiefs
Fred Smalls	7th	San Diego Chargers
		Buffalo Bills
1987		
John Holifield	12th	Cincinnati Bengals
1988		
David Grant	4th	Cincinnati Bengals
1989		
Bo Orlando	6th	Houston Oilers
		Cincinnati Bengals
		Atlanta Falcons
Chris Parker	8th	Detroit Lions
Anthony Brown	8th	New York Jets
Alvoid Mays	8th	Houston Oilers
Pat Marlatt	9th	New York Jets
Brian Smider	11th	Houston Oilers
1990		
		New Orleans Saints
		New York Jets
Mike Fox	2nd	New York Giants

Player	Round	Team
Basil Proctor	7th	New York Jets
		Detroit Lions
Lonnie Brockman	Oth	New Orleans Saints
Major Harria	40th	Les Angeles Deiders
	12tn	Los Angeles Raiders
1992		
Jim Gray	7th	New England Patriots
Steve Grant	10th	Indianapolis Colts
1993		•
Mike Compton	3rd	Detroit Lions
		New York Jets
1994		
	04	Arizona Cardinals
		Green Bay Packers
	6th	Dallas Cowboys
1995		
Todd Sauerbrun	2nd	Chicago Bears
1996		o o
	3rd	Jacksonville Jaguars
		Kansas City Chiefs
Kantroy Barber	4tn	New England Patriots
	/th	New England Patriots
1997		
Mike Logan	2nd	Jacksonville Jaguars
Canute Curtis	6th	Cincinnati Bengals
1998		3
	7th	Atlanta Falcons
1999	/ 111	Alianta i alcons
	0 - 1	O's a's a at' Day and
Charles Fisher	2nd	Cincinnati Bengals
Solomon Page	2nd	Dallas Cowboys
		Tennessee Titans
Gary Stills	3rd	Kansas City Chiefs
		Pittsburgh Steelers
		Jacksonville Jaguars
2000		Jackson Jaguaro
	1 ct	New York Jets
Antinony Decine	1 Sl	Oakland Raiders
		Detroit Lions
	6th	New Orleans Saints
2003		
Lance Nimmo	4th	.Tampa Bay Buccaneers
James Davis	5th	Detroit Lions
2004		
	7th	Atlanta Falcons
	/ 111	Alianta Faicons
2005	4-1	T
		Tennessee Titans
Chris Henry	3rd	Cincinnati Bengals
Rasheed Marshal	II5th	San Francisco 49ers
2007		
Dee McCann	6th	Detroit Lions
2008		
	3rd	Houston Texans
Owen Schmitt	ou	Seattle Seahawks
	6th	Pittsburgh Steelers
2009		
Pat White	2nd	Miami Dolphins
Ellis Lankster	7th	Buffalo Bills
Pat McAfee	7th	Indianapolis Colts
2010		1 1 2 1 2 1 2 1 2 1 2 1 2 1 2 1 2 1 2 1
	7th	Washington Redskins
2011	/ U1	vvasimigion iteuskiils
	E C	Oznaka B
Brandon Hogan	5th	Carolina Panthers




		Cincinnati Bengals Chicago Bears
		Washington Ředskins
2012		_
Bruce Irvin	1st	Seattle Seahawks
Najee Goode	5th	Tampa Bay Buccaneers
Keith Tandy	6th	Tampa Bay Buccaneers
2013		
		St. Louis Rams
Geno Smith	2nd	New York Jets
Stedman Bailey	3rd	St. Louis Rams
2014		
		Tampa Bay Buccaneers
Will Clarke	3rd	Cincinnati Bengals

WVU Players In The Pro Ranks

Name (Years Lettered at WVU)	
Team/League	Years
Alexander, Robert (77-78-79-80)	icais
Los Angeles Rams (NFL)	1001-03
Los Angeles Express (USFL)	1025
Anderson, William (43)	1905
Boston Yanks (NFL)	10/15
Atty, Alexander (36-37-38)	1343
New York Giants (NFL)	1048
Austin, Tavon (2009-10-11-12)	
St. Louis Rams (NFL)	2013-14
Bailey, Russell (15-16-17-19)	2010 11
Akron Pros (APFA)	1920-21
Bailey, Stedman (2010-11-12)	1020 21
St. Louis Rams (NFL)	2013-14
Baisi, Albert (37-38-39)	2010 11
Chicago Bears (NFL)	. 1940-41.46
Philadelphia Eagles (NFL)	1947
Baker, Mike (90-91-93)	
St. Louis Stampede (AFL)	1996
Albany Firebirds (AFL)	1997
Grand Rapids Rampage (AFL)	1998-2002
Barber, Kantrov (94-95)	
New England Patriots (NFL)	1996
Carolina Panthers (NFL)	1997
Miami Dolphins (NFL)	1998-99
Barclay, Don (2008-09-10-11C)	
Green Bay Packers	2012-14
Barnum, Pete (22-23-25-26)	
Columbus Tigers (NFL)	1926
Barrows, Scott (82-83-84) Detroit Lions (NFL)	
Detroit Lions (NFL)	1986-87
Baumann, Charlie (85-86-87-88)	
Orlando Thunder (WLAF)	1991
Miami Dolphins (NFL)	1991
New England Patriots (NFL)	
Orlando Predators (AFL)	1996-97
Beasley, Aaron (92-93-94-95)	
Jacksonville Jaguars (NFL)	1996-2001
New York Jets (NFL)	2002-03
Atlanta Falcons (NFL)	2004
Becht, Anthony (96-97-98-99)	
New York Jets (NFL)	2000-04
Tampa Bay Buccaneers (NFL)	2005-07
St. Louis Rams (NFL)	2008
Arizona Cardinals (NFL)	2009
Kansas City Chiefs (NFL)	2011
Beck, Carl (20)	4004
Buffalo All-Americans (APFA)	1921
Bell, Grantis (85-86-87-88)	4000
Orlando Thunder (WLAF)	1992
Detroit Drive (AFL)	1993
Massachusetts Marauders (AFL)	1994
Tampa Bay Storm (AFL)	1994
Bischoff, Paul (50-51-52)	4055
Hamilton Tiger-Cats (CFL)	1955
Bosley, Bruce (52-53-54-55)	4050.00
San Francisco 49ers (NFL)	
Atlanta Falcons (NFL)	1969



Name (Years Lettered at WVU)
Team/League Years
Bove, John (48-49-50)
Ottawa Rough Riders (CFL) 1951-53,55, 58-59
Braham, Rich (90-91-92-93)
Arizona Cardinals (NFL)1994
Cincinnati Bengals (NFL) 1994-2006
Braxton, Jim (68-69-70)
Buffalo Bills (NFL)
Miami Dolphins (NFL)1978
Brewster, Walter (27-28)
Buffalo Bisons (NFL)
Briggs, Tom (91-92)
Anaheim Piranhas (AFL)
Portland Forest Dragons (AFL)
Dallas Desperados (AFL)
Austin Wranglers (AFL)
Tampa Bay Storm (AFL)
Brown, Anthony (87-88)
New York Jets (NFL) 1989-92
Brown, Antonio (98-99-2000-01)
Buffalo Bills (NFL)2003
Washington Redskins (NFL) 2004-05
Brown, Tim (92-93)
Anaheim Piranhas (AFL)1997
Albany Firebirds (AFL) 1998-2000
Chicago Rush (AFL)2001



Name (Years Lettered at WVU)	
Team/League	Years
Browning, John (93-94-95) Kansas City Chiefs (NFL)	1996-2005
Bruder, Woodruff (24)	
Buffalo Bisons (NFL) Frankford Yellowjackets (NFL)	1925
Buggs, Danny (72-73-74)	1925-26
New York Giants (NFL)	1975-76
Washington Redskins (NFL)	1976-79
Edmonton Eskimos (CFL)	1980
Tampa Bay Bandits (USFL)	1094 95
San Antonio Gunslingers (ÚSFL) Bulger, Marc (96-97-98-99)	1904-03
St. Louis Rams (NFL)	2001-09
Baltimore Ravens (NFL)	2010
Bumgardner, Rex (46-47)	1010 10
Buffalo Bills (AAFC) Cleveland Browns (NFL)	1948-49
Burke, Mark (73-74-75)	1950-52
Philadelphia Eagles (NFL)	1976
Campbell, Todd (79-80-81-82)	
Arizona Wranglers (USFL)	1983
Capers, Selvish (2005-06-07-08) Washington Redskins (NFL)	2010
New York Giants (NFL)	2011-12
Edmonton Eskimos (CFL)	2014
Carliss, John (38-39-40)	1011
Richmond Rebels (DFL)	1941
Chicago Bears (NFL)	1940-43
San Diego Bombers (PCFL)	1945
Los Angeles Dons (AAFC)	1946-48


Name (Years Lettered at WVU)	
Team/League	Years
Chicago Rockets (AAFC)	
Clarke, Will (2011-12-13C)	1940
Cincinnati Bengals (NFL)	2014
Cobourne, Avon (99-2000-01C-02C)	
Detroit Lions (NFL)Cologne Centurions (NFLE)	2003-04
Miami Dolphins (NFL)	2004
Montreal Alouettes (CFL)	2005-10
Hamilton Tiger-Cats (CFL)	2011-13
Collins, Mike (90-91-92-93C)	
St. Louis Stampede AFL)	1995
Compton, Mike (89-90-91-92)	1002 2000
Detroit Lions (NFL)New England Patriots (NFL)	2001-03
Jacksonville Jaguars (NFL)	2004
Crennel, Carl (67-68-69)	
Pittsburgh Steelers (NFL)	1970
Winnipeg Blue Bombers (CFL)	1971
Montreal Alouettes (CFL) Edmonton Eskimos (CFL)	1972-79
Hamilton Tiger-Cats (CFL)	1980
Saskatchewan Roughriders (CFL)	1981
Curtis Canute (93-94-95-96)	
Cincinnati Bengals (NFL)	1997-2002
Curtis, Travis (83-84-85-86) St. Louis Cardinals (NFL)	1007
Phoenix Cardinals (NFL)	1987
Minnesota Vikings (NFL)	1989
New York Jets (NFL)	1990
Barcelona Dragons (WLAF)	1992
Davis, Carl (22-23-24-25) Newark Bears (AFL)	1026
Frankford Yellowjackets (NFL)	1927
Davis, James (99-2000-01-02C)	
Detroit Lions (NFL)	2003-05
Davis, Jason (1999-2000-01-02)	0000
Berlin Thunder (NFLE)	2006
De Groh, Eric (95-96-97-98) Tampa Bay Buccaneers (NFL)	1999
Devine, Noel (2007-08-09-10C)	
Edmonton Eskimos (NFL)Montreal Alouettes (CFL)	2014
Montreal Alouettes (CFL)	2012-13
Omaha Nighthawks (UFL)	2011
Doggette, Cecil (90-91) Detroit Drive (AFL)	1993
Arizona Rattlers (AFL)	95. 97-2002
Grand Rapids Rampage (AFL)	2003-05
Columbus Destroyers (AFL)	2006
Dolly, Richard (37-38-39)	4044.45
Pittsburgh Steelers (NFL) Drewrey, Willie (81-82-83-84)	1941,45
Houston Oilers (NFL)	1985-88
Tampa Bay Buccaneers (NFL)	
Houston Oilers (NFL)	
Durrette, Mike (80-81)	4000.05
Los Angeles Express (USFL)San Francisco 49ers (NFL)	1983-85 1986-87
Easley, Walter (76-77-79-80)	1900-07
San Francisco 49ers (NFL)	1981-82
Chicago Blitz (USFL)	1983
Pittsburgh Maulers (USFL)	1984

Name (Years Lettered at WVU) Team/League Year	rs
Team/League Year Eckberg, Gustavus (22-23-24) 192 Cleveland Bulldogs (NFL) 192 Edmonds, Chris (1997-98-99-2000) 2002-0 Cincinnati Bengals (NFL) 2002-0 Eller, Charlie (36-37-38) 1939-4 Newark Bears (AA) 1939-4 Emanuel, Charles (93-94-95-96) 199 Minnesota Vikings (NFL) 199 Philadelphia Eagles (NFL) 199 Rhein Fire (NFLE) 199 Estrada, Angel (2002-03) 0hio Valley Greyhounds (NIFL) 200 New York Dragons (AFL) 2005-0 Farley, Dale (68-69-70) 197 Miami Dolphins (NFL) 197 Buffalo Bills (NFL) 197 Feigt, Curtis (2011-12-13) 197 Kansas City Chiefs (NFL) 201 Fisher, Charles (95-96-97-98) 1999-200 Cincinnati Bengals (NFL) 1999-200 Ford, Garrett (65-66-67) 196 Denver Broncos (AFL) 196 Ford, Larry (2009-10)	25)3 11 97 99)4)8 71 73 74 14
Ford, Larry (2009-10)	
Florida Tarpons (UIFL)2011-1 San Antonio Talons (AFL)201 Orlando Predators (AFL)201	2
Foreman, Shawn (95-96-97-98) Oklahoma Wranglers (AFL)200 Dallas Desperados (AFL)200)1)2



Name (Years Lettered at WVU)	V
Team/League	Years
Fowler, Delbert (77-78-79-80)	
Montreal Alouettes (CFL)	. 1982-83
Winnipeg Blue Bombers (CFL) 19	84, 86-89
Fowlkes, Dennis (79-80-81-82) Minnesota Vikings (NFL)	1002 05
Fox, Mike (86-87-88-89)	. 1903-03
New York Giants (NFL)	1990-94
Carolina Panthers (NFL)	. 1995-98
Frazier, Lance (2000-01-02-03C)	
Dallas Cowbovs (NFL)	2004
Cologne Centurions (NFLE)	2006
Saskatchewan Rough Riders (CFL)	2007-11
Fryer, Kenneth (40-43)	1011
Newport News (DFL) Brooklyn Tigers (NFL)	1044
Garvin, Terence (2009-10-11-12)	1944
Pittsburgh Steelers (NFL)	2013-14
Gilliam Rick (97-98-99-2000)	. 2015 14
Gilliam, Rick (97-98-99-2000) Indiana Firebirds (AFL)	2002
Gist, Andre (80-81-82)	
Tampa Bay Bandits (USFL)	1983
Goode, Naiee (2008-09-10-11C)	
Tampa Bay Buccaneeers (NFL)	2012
Philadelphia Eagles (NFL)	. 2013-14
Goodman, Henry (40-41)	4040
Detroit Lions (NFL)	1942
Goodwin, Charles Tod (32-33-34) New York Giants (NFL)	1025.26
Wilmington Clippers (DFL)	. 1935-30 1037
Wilmington Clippers (AA)	1937 1038 - 40
Graham, Frederick (21-22-23-24)	. 1550 40
Frankford Yellowjackets (NFL)	1926
Providence Steam Rollers (AFL)	1926
Grant, David (84-85-86-87)	
Cincinnati Bengals (NFL)	. 1988-92
Tampa Bay Buccaneers (NFL)	1992
Green Bay Packers (NFL)	1993
Grant, Stephen (88-89-90-91)	4000.07
Indianapolis Colts (NFL)	. 1992-97
Green, Anthony (96-97-98-99) New York Giants (NFL)	2001
Green, Barrett (96-97-98-99)	2001
Detroit Lions (NFL)	2000-03
New York Giants (NFL)	. 2004-05
Gresham, Bob (68-69-70)	
New Orleans Saints (NFL)	. 1971-72
Houston Oilers (NFL)	. 1973-74
New York Jets (AFL)	. 1975-76
Guseman, Richard (56-57-58)	
New York Titans (AFL)	. 1960-62
New York Jets (AFL) Denver Broncos (AFL)	1963
Gussie, Michael (37-38-39)	1964
Brooklyn Dodgers (NFL)	10/10
Haering, Chris (86-87-88-89)	1340
New York/New Jersey Knights (WLAF)	1991
Hagherg Rudolph (27-28)	
Buffalo Bisons (NFL)	1929
Brooklyn Dodgers (NFL)	1930

Name (Variational of MANIII)		Name (Variot Letteral of MO/LI)	
Name (Years Lettered at WVU)	Vaara	Name (Years Lettered at WVU)	Vaara
Team/League	Years	Team/League	Years
Harris, Chuck (81)		Jenkins, Leon (69-70-71)	
Denver Dynamite (AFL)		Detroit Lions (NFL)	1972
Los Angeles Cobras (AFL)		Shreveport Steamers (WFL)	1975
Maryland Commandos (AFL)		Jett, James (89-90-91-92)	4000 0000
Washington Commandos (AFL)		Óakland Raiders (NFL)	1993-2002
Albany Firebirds (AFL)		Johnson, Undra (85-86-87-88) Atlanta Falcons (NFL)	1000
Chicago Bears (NFL%) Harris, Kay-Jay (2004-05)	1907	San Antonio Riders (WLAF)	1001
St. Louis Rams (NFL)	2006-07	Johnson, Will (2007-08-09-10)	1991
New York Giants (NFL)	2008	Pittsburgh Steelers (NFL)	2012-14
Harris, Harry (17)	2000	Johnston, Chad (94-95-96)	
Akron Pros (APFA)	1920	Orlando Predators (AFL)	1998
Harris, Major (87-88-89)		Jones, Adam (2002-03-04)	
British Columbia Lions (CFL)	1990	Tennessee Titans (NFL)	2005-06
Columbus Thunderbolts (AFL)	1991	Dallas Cowboys (NFL)	2008
Cleveland Thunderbolts (AFL)	1992	Cincinnati Bengals (NFL)	
Hathaway, Steve (81-82-83)		Jones, Greg (88-90)	
Indianapolis Colts (NFL)	1984	London Monarchs (WFL)	1992
Hedrick, Olan (35-36-37)		Jozwiak, Brian (83-84-85-86)	
Newark Bears (AA)	1939	Kansas City Chiefs (NFL)	1986-88
Heeter, Eugene (60-61-62)		Karr, William (30-31-32)	
New York Jets (AFL)	1963-65	Chicago Bears (NFL)	1933-38
Henry, Chris (2003-04)	0005.00	Keane, Thomas (46-47)	4040.54
Cincinnati Bengals (NFL)	2005-09	Los Angeles Rams (NFL)	
Herock, Kenneth (60-61-62)	4000.07	Dallas, Texans (NFL)	
Oakland Raiders (AFL) Cincinnati Bengals (AFL)		Baltimore Colts (NFL)	
Boston Patriots (AFL)		Chicago Cardinals (NFL) Kelchner, Jake (92-93)	1900
Hill, Ed (90-91-92-93)	1909	Las Vegas Posse (CFL)	1994
St. Louis Stampede (AFL)	1995-96	Tampa Bay Storm (AFL)	1995
Milwaukee Mustangs (AFL)	1997	Milwaukee Mustangs (AFL)	
Holifield, John (84-85-86)		Florida Bobcats (AFL)	
Cincinnati Bengals (NFL)	1989	Grand Rapids Rampage (AFL)	
Holmes, Jerry (78-79)		Kidd, Harold (91-92-93-94) \ ^	
New York Jets (NFL)	1980-83	Orlando Predators (AFL)	1996
Pittsburgh Maulers (USFL)	1984	Kimble, Frank (41)	
New Jersey Generals (USFL)	1985	Pittsburgh Steelers (NFL)	1945
New York Jets (NFL)		King, Andrew (15-16-17-19)	
Detroit Lions (NFL)	1988-89	Akron Pros (APFA)	1920-22
Green Bay Packers (NFL)	1990-91	Milwaukee Badgers (NFL)	1922
Hostetler, Jeff (82-83)	4004.00	Chicago Cardinals (NFL)	1923-24
New York Giants (NFL)		Hammond Pros (NFL)	1925
Oakland Raiders (NFL)	1993-96	Krutko, Lawrence (55-56-57)	4050.00
Washington Redskins (NFL)	1997-98	Pittsburgh Steelers (NFL)	1958-60
Howley, Chuck (55-56-57) Chicago Bears (NFL)	1059 50	Lake, Antwan (98-99-2000-01) Detroit Lions (NFL)	2002
Dallas Cowboys (NFL)		Atlanta Falcons (NFL)	
Huff, Sam (52-53-54-55)#	1901-73	New Orleans Saints (NFL)	2004-03
New York Giants (NFL)	1956-63	Lambert, Gordon (64-65)	2000-00
Washington Redskins (NFL)	1964-67 69	Denver Broncos (AFL)	1968-69
Hunter, Ernest (2002-03-04-05)	1001 07,00	Landolt, Kevin (95-96-97-98)	
Wilkes-Barre/Scranton Pioneers (AF	L2)2007	Jacksonville Jaguars (NFL)	1999
Los Angeles Avengers (AFL)		Lankster, Ellis (2007-08)	
Igono, David (2005)		Buffalo Bills (NFL)	2009
Central Valley Coyotes (AFL2)	2008	New York Jets (NFL)	
Irvin. Bruce (2010-11)		Lee, Ron (72-74-75)	
Seattle Seahawks (NFL)	2012-14	Baltimore Colts (NFL)	1976-78
Ivy, Khori (1997-98-99-2000C)		Leftridge, Dick (63-64-65)	
Barcelona Dragons (NFLE)	2002	Pittsburgh Steelers (NFL)	1966
Los Angeles Avengers (AFL)	2005	Lester, Ray (48)	
Ivy, Mortty (2005-06-07-08)		Patterson Panthers (AFL)	1949
Carolina Panthers (NFL)			
Pittsburgh Steeleers (NFL)	2011-12		



Name (Years Lettered at WVU)	
Team/League	Years
Linn, Jack (86-87-88-89)	
Indianapolis Colts (NFL)	1991
Detroit Lions (NFL)	1992-93
Cincinnati Bengals (NFL)	1993
Logan, Mike (93-94-95-96)	
Jacksonville Jaguars (NFL)	. 1997-2000
Pittsburgh Steelers (NFL)	2001-06
Lopasky, William (58-59)	1061
San Francisco 49ers (NFL) Lucas, Jeff (83-84-85-86)	1961
Pittsburgh Steelers (NFL%)	1987
Lucente, John (43)	
Pittsburgh Steelers (NFL)	1945
Richmond Rebels (DFL)	1946
Wilmington Clippers (AA)	1947
Luck, Oliver (78-79-80-81)	
Houston Oilers (NFL)	1982-86
Mahan, Walter (22-23-24-25)	4000
Frankford Yellowjackets (NFL)	1926
Chicago Bulls (AFL) Mahrt, Armin (22-23)	1926
Dayton Triangles (NFL)	1024-25
Pottstown Maroons (NFL)	
Mallory, John (65-66-67)	
Philadelphia Eagles (NFL)	1968
Atlantic Falcons (NFL)	
Houston Texans (WFL)	1974
Shreveport Steamers (WFL)	1974-75
Mantooth, Billy Joe (71-72)	40=0
Philadelphia Eagles (NFL)	19/3
Houston Oilers (NFL)	1974-75

Name (Years Lettered at WVU)	Vaara
Team/League	Years
Marbury, Kerry (71-72)	4070
Toronto Argonauts (CFL)	1973
Ottawa Rough Riders (CFL) Birmingham Vulcans (WFL)	1075
Marconi, Joe (52-53-54-55)	1973
Los Angeles Rams (NFL)	1956-61
Chicago Bears (NFL)	1962-66
Marker, Henry (29-30-31-32)	
Pittsburgh Pirates (NFL)	1934
Marlatt, Pat (85-86-87-88)	
New York/New Jersey Knights (WLAF)	1991-92
Marshall, Rasheed (2001-02-03-04C)	
San Francisco 49ers (NFL)	2005
Columbus Destroyers (AFL)	2007
Mays, Alvoid (88)	4000 04
Washington Redskins (NFL)	1990-94
Pittsburgh Steelers (NFL)	1995
Tampa Bay Storm (AFL)	90-2001
Indianapolis Colts (NFL)	2000-14
McCann, Dee (2004-05)	2003-14
Detroit Lions (NFL)	2006
McIntyre, Corey (1998-99-2000-01)	2000
Cleveland Browns (NFL)	2005
Atlanta Falcons (NFL)	
New Orleans Saints (NFL)	2006
Buffalo Bills (NFL)	2008-12
Mclee, Boo (2003-04-05-06)	
Green Bay Blizzard (AFL2)	2008
Meredith, Russell (17-20-21-22) Louisville Brecks (NFL)	
Louisville Brecks (NFL)	1923
Cleveland Bulldogs (NFL)	1925
Merritts, Jim (82-83)	4007
Indianapolis Colts (NFL%)	1987
Merrow, Jeff (72-73-74) Oakland Raiders (NFL)	1077
Atlanta Falcons (NFL)	
Miler, Julian (2008-09-10-11)	1975-05
Cleveland Gladiators (AFL)	2014
Utah Blaze (AFL)	2013
Cincinnati Bengals (NFL)	2012
Miller, Pat (2009-10-11-12)	
Portland Thunder (AFL)	2014
Moan, Emmett "Kelly" (35-36-37)	
New Jersey Giants (AA)	
Cleveland Rams (NFL)	1939
Moran, James (46-47-48)	40.40
Wilkes-Barre Barons (AFL)	1949
Morrison, Edward (24-25-26) Frankford Yellowjackets (NFL)	1007
Mullen, Gary (81-82-83-84)	1927
Chicago Bears (NFL%)	1027
Denver Dynamite (AFL)	1987
Los Angeles Cobras (AFL)	1988
Detroit Drive (AFL)	1989-92
Cincinnati Rockers (AFL)	1993
Tampa Bay Storm (AFL)	
Milwaukee Mustangs (AFL)	1995
Mundy, Ryan (2007)	
Pittsburgh Steelers (NFL)	2009-12
New York Giants (NFL)	
Chicago Bears (NFL)	2014

Name (Years Lettered at WVU)	
Team/League	Years
Murrell, Adrian (90-91-92)	
New York Jets (NFL)	1993-97
Arizona Cardinals (NFL)	1998-99
Washington Redskins (NFL)	2000
Napoleon, Eugene (87-88-89)	2000
Tampa Bay Storm (AFL)	1992
Orlando Predators (AFL)	1992
Nardacci, Nicholas (21-22-23-24)	
Cleveland Bulldogs (NFL)	1925
Nicely, Joseph (56-57)	
Montreal Alouettes (CFL)	1958
Neild, Chris (2007-08-09-10C) Washington Redskins (NFL)	
Washington Redskins (NFL)	2011-14
Nimmo, Lance (99-2000-01-02)	0004
Cologne Centurions (NFLE)	2004
Oliker, Aaron (24-25-26) Pottsville Maroons (NFL)	1026
Orlando, Bo (85-86-87-88)	1920
Houston Oilers (NFL)	1000-04
San Diego Chargers (NFL)	1005
Cincinnati Bengals (NFL)	1996-97
Pittsburgh Steelers (NFL)	1998
Orr, Thomas (90-91-92-93)	
Connecticut Coyotes (AFL)	1996
New York CityHawks (AFL)	1997
Ours, Wes (98-98-200)	
Indianapolis Colts (NFL)	2001
Tennessee Titans (NFL)	2001
Amsterdam Admirals (NFLE)	2003
Los Angeles Avengers (AFL)	2004-05
Philadelphia Soul (AFL)	2006-08
Owens, Artie (72-73-74-75)	
San Diego Chargers (NFL)	1976-78
Buffalo Bills (NFL)	1980
New England Patriots (NFL)	
Philadelphia Stars (USFL)	1983
Page, Solomon (96-97-98) Dallas Cowboys (NFL)	1000 2002
San Diego Chargers (NFL)	2002
Parriott, William (30-31-32)	2005
Cincinnati Reds (NFL)	1934
Perkins, Steve (92-93-94)	
St. Louis Stampede AFL)	1996
Porter Jerry (97-98-99)	
Oakland Raiders (NFL)	2000-07
Jacksonville Jaguars (NFL)	2008
Pridemore, Tom (75-76-77)	
Atlanta Falcons (NFL)	1978-85
Proctor, Basil (88-89)	
Sacramento Surge (WLAF) Saskatchewan Roughriders (CFL)	1992
Saskatchewan Roughriders (CFL)	1993
Sacramento Gold Miners (CFL)	1993
Florida Bobcats (AFL)	1996
Connecticut Coyotes (AFL)	1996
New Jersey Red Dogs (AFL)	1000
Grand Rapids Rampage (AFL)	1000
New York Dragons (AFL)	2002
Purnell, Lovett (93-94-95)	2002
New England Patriots (NFL)	1996-98
Baltimore Ravens (NFL)	1999
Chicago Enforcers (XFL)	2001
<u> </u>	



Team/League Years Raugh, Mark (79-80-81-82) 1984 Pittsburgh Maulers (USFL) 1985 Ray, John (89-90-91) 1993 Indianapolis Colts (NFL) 1993 Rembert, Reggie (88-89) 1990-93 Cincinnati Bengals (NFL) 1990-93 Reynaud, Darius (2005-06-07) 1990-93 Minnesota Vikings (NFL) 2008-09 New York Giants (NFL) 2010-11 Tennessee Titans (NFL) 2012 New York Jets (NFL) 2013 Richardson, Kent (2006-07-08-09) Philadelphia Soul (AFL) 2011-12 Jacksonville Sharks (AFL) 2014 Riley, Dave (75-76-77) Philadelphia Stars (USFL) 1983-84 Baltimore Stars (USFL) 1985 Robsock, Tom (92-93-94) 0akland Raiders (NFL) 1995 Russ, Bernard (95-96) New England Patriots (NFL) 1997-99 Scottish Claymores (NFLE) 1999 Ryan, Clarence (26-27-28) Buffalo Bisons (NFL) 1929 Sanders, Jock (2007-08-09-10) British Columbia Lions (CFL) 2011-12	Name (Years Lettered at WVU)	
Pittsburgh Maulers (USFL) 1984 Memphis Showboats (USFL) 1985 Ray, John (89-90-91) 1993 Indianapolis Colts (NFL) 1993 Rembert, Reggie (88-89) 1990-93 Cincinnati Bengals (NFL) 1990-93 Reynaud, Darius (2005-06-07) 1990-93 Minnesota Vikings (NFL) 2008-09 New York Giants (NFL) 2010-11 Tennessee Titans (NFL) 2012 New York Jets (NFL) 2013 Richardson, Kent (2006-07-08-09) 2011-12 Philadelphia Soul (AFL) 2014 Riley, Dave (75-76-77) 2014 Philadelphia Stars (USFL) 1983-84 Baltimore Stars (USFL) 1985 Robsock, Tom (92-93-94) 1985 Oakland Raiders (NFL) 1995 Russ, Bernard (95-96) 1995 New England Patriots (NFL) 1997-99 Scottish Claymores (NFLE) 1999 Ryan, Clarence (26-27-28) 1929 Buffalo Bisons (NFL) 1929 Sanders, Jock (2007-08-09-10)	Team/League	Years
Pittsburgh Maulers (USFL) 1984 Memphis Showboats (USFL) 1985 Ray, John (89-90-91) 1993 Indianapolis Colts (NFL) 1993 Rembert, Reggie (88-89) 1990-93 Cincinnati Bengals (NFL) 1990-93 Reynaud, Darius (2005-06-07) 1990-93 Minnesota Vikings (NFL) 2008-09 New York Giants (NFL) 2010-11 Tennessee Titans (NFL) 2012 New York Jets (NFL) 2013 Richardson, Kent (2006-07-08-09) 2011-12 Philadelphia Soul (AFL) 2014 Riley, Dave (75-76-77) 2014 Philadelphia Stars (USFL) 1983-84 Baltimore Stars (USFL) 1985 Robsock, Tom (92-93-94) 1985 Oakland Raiders (NFL) 1995 Russ, Bernard (95-96) 1995 New England Patriots (NFL) 1997-99 Scottish Claymores (NFLE) 1999 Ryan, Clarence (26-27-28) 1929 Buffalo Bisons (NFL) 1929 Sanders, Jock (2007-08-09-10)	Raugh, Mark (79-80-81-82)	
Ray, John (89-90-91)	Pittsburgh Maulers (USFL)	1984
Indianapolis Colts (NFL)	Memphis Showboats (USFL)	1985
Rembert, Reggie (88-89) Cincinnati Bengals (NFL)	Ray, John (89-90-91)	
Cincinnati Bengals (NFL)	Indianapolis Colts (NFL)	1993
Reynaud, Darius (2005-06-07) Minnesota Vikings (NFL)	Rembert, Reggie (88-89)	4000.00
Minnesota Vikings (NFL)	Cincinnati Bengals (NFL)	1990-93
New York Giants (NFL) 2010-11 Tennessee Titans (NFL) 2012 New York Jets (NFL) 2013 Richardson, Kent (2006-07-08-09) 2011-12 Philadelphia Soul (AFL) 2014 Riley, Dave (75-76-77) 2014 Philadelphia Stars (USFL) 1983-84 Baltimore Stars (USFL) 1985 Robsock, Tom (92-93-94) 1995 Oakland Raiders (NFL) 1995 Russ, Bernard (95-96) 1997-99 Scottish Claymores (NFLE) 1999 Ryan, Clarence (26-27-28) 1999 Buffalo Bisons (NFL) 1929 Sanders, Jock (2007-08-09-10)	Reynaud, Darius (2005-06-07)	0000 00
Tennessee Titans (NFL)		
New York Jets (NFL) 2013 Richardson, Kent (2006-07-08-09) 2011-12 Philadelphia Soul (AFL) 2014 Riley, Dave (75-76-77) 2014 Philadelphia Stars (USFL) 1983-84 Baltimore Stars (USFL) 1985 Robsock, Tom (92-93-94) 1995 Oakland Raiders (NFL) 1995 Russ, Bernard (95-96) 1997-99 Scottish Claymores (NFLE) 1999 Ryan, Clarence (26-27-28) 1999 Buffalo Bisons (NFL) 1929 Sanders, Jock (2007-08-09-10) 1929	Toppossoo Titans (NFL)	2010-11
Richardson, Kent (2006-07-08-09) Philadelphia Soul (AFL)	New York lets (NFL)	2012
Philadelphia Soul (AFL)	Richardson Kent (2006-07-08-09)	2013
Jacksonville Sharks (AFL)	Philadelphia Soul (AFL)	2011-12
Riley, Dave (75-76-77) Philadelphia Stars (USFL)	Jacksonville Sharks (AFL)	2014
Philadelphia Stars (USFL)		
Baltimore Stars (USFL)		1983-84
Oakland Raiders (NFL)		
Russ, Bernard (95-96) New England Patriots (NFL)	Robsock, Tom (92-93-94)	
New England Patriots (NFL)	Oakland Raiders (NFL)	1995
Scottish Claymores (NFLE)		
Ryan, Clarence (26-27-28) Buffalo Bisons (NFL)	New England Patriots (NFL)	1997-99
Buffalo Bisons (NFL)		1999
Sanders, Jock (2007-08-09-10)	Ryan, Clarence (26-27-28)	4000
British Columbia Lions (CFL) 2011-12		1929
	Pritich Columbia Liona (CEL)	2011 12
Saskatchewan Roughriders (CFL)2013	Sackatchowan Poughridare (CFL)	2011-12
Calgary Stampeders (CFL)2014	Calgary Stampeders (CFL)	2013
Sands, Robert (2008-09-10)		2017
Cincinnati Bengals (NFL)2011-12		2011-12
Edmonton Eskimos (CFL)2014	Edmonton Eskimos (CFL)	2014

Name (Years Lettered at WVU)	Vaara
Team/League	Years
Sauerbrun, Todd (91-92-93-94)	
Chicago Bears (NFL)	1995-99
Kansas City Chiefs (NFL)	2000
Carolina Panthers (NFL)	2001-04
Denver Broncos (NFL)	2005, 07
New England Patriots (NFL)	2006
Saunders, David (95-96-98)	
New Jersey Red Dogs (ÁFL)	2000
New Jersey Gladiators (AFL)	2001
Tampa Bay Storm (AFL) 2002-03,	2007-08
Columbus Destroyers (ÁFL)	
Schmitt, Owen (2005-06-07)	
Seattle Seahwaks (NFL)	2008-09
Philadelphia Eagles (NFL)	2010-11
Oakland Raiders (NFL)	
Seabright, Charles (38-39-40)	
Cleveland Rams (NFL)	1941
Pittsburgh Steelers (NFL)	1946-50
Setron, Joseph (19-20-21)	
Cleveland Indians (NFL)	1923
Sheffey, Jeremy (2003-04-05-06)	
New York Dragons (AFL)	2008
Green Bay Blizzard (AFL2)	2008
Shonk, John (39-40)	
Philadelphia Eagles (NFL)	1941
Sims, Charles (2013C)	
Tampa Bay Buccaneers (NFL)	2014
. ,	



N 0/ 1 / 1 / 1 / 1 / 1 / 1 / 1 / 1 / 1 /	
Name (Years Lettered at WVU)	
Team/League	Years
Slaton, Steve (2005-06-07)	
Houston Texans (NFL)	2008-11
Miami Dolphins (NFL)	2011
Toronto Argonauts (CFL)	2014
Slay, Henry (94-95-96-97)	
Berlin Thunder (NFLE)	1999
New Jersey Red Dogs (AFL)	2000
New Jersey Gladiators (AFL)	2001
New York/New Jersey Hitmen (XFL)	2001
Florida Bobcats (AFL)	2001
Smalls, Fred (82-83-84-85)	
Philadelphia Eagles (NFL%)	1987
Pittsburgh Gladiators (AFL)	1990
Washington Commandos (AFL)	1990
Albany Firebirds (AFL)	1991
Smider, Brian (85-86-87-88)	1001
San Antonio Riders (WLAF)	1991
Smith, Derrick (2002)	0004
Winnipeg Blue Bombers (CFL)	2004
Smith, Geno (2009-10-11C-12)	004044
New York Jets (NFL)	. 2013-14
Smith, Matt (83-84-85-86)	4007
Denver Broncos (NFL%)	1987
Sniffen, Jeff 89-90)	4004
Albany Firebirds (AFL)	1991
Sortet, Wilbur (30-31-32)	1000 10
Pittsburgh Pirates (NFL)	. 1933-40
Stephenson, J. Davidson (48-40)	4050
Los Angeles Rams (NFL)	1950
Green Bay Packers (NFL)	. 1951-55
Stills, Gary (96-97-98)	2004
Frankfurt Galaxy (NFLE)	2001
Kansas City Chiefs (NFL)19 Baltimore Ravens (NFL)	2006 07
St. Louis Pome (NEL)	2000-07
St. Louis Rams (NFL)Las Vegas Locomotives (UFL)	2000
Studstill, Darren (90-91-92-93)	2009
Dallas Cowboys (NFL)	1004
Jacksonville Jaguars (NFL)	1005 06
Stydahar, Joseph (33-34-35)#	. 1990-90
Chicago Roare (NEL) 1036	12 15 16
Chicago Bears (NFL)	42,43-40
Houston Oilers (NFL%)	1097
Taffoni, Joseph (64-65)	1901
Cleveland Browns (NFL)	1067-70
New York Giants (NFL)	1077-70
Talley, Darryl (79-80-81-82)	1912-13
Buffalo Bills (NFL)	1083-0/
Atlanta Falcons (NFL)	1005-94
Minnesota Vikings (NFL)	1006
Talley, John (85-86-87)	1990
Cleveland Browns (NFL)	1990-91
Tallman, Charles (21-22-23)	. 1550 51
Cleveland Indians (NFL)	1924
Tandy, Keith (2008-09-10-11C)	1324
Tampa Bay Buccaneeers (NFL)	2012-14
Taylor, Craig (85-86-87-88)	
Cincinnati Bengals (NFL)	1989-91
Milwaukee Mustangs (AFL)	
New Jersey Red Dogs (AFL)	1997-98
Jones of Mod Dogo (Al L)	

Name (Years Lettered at WVU) Team/League	Years
•	i eai s
Taylor, Jay (96-97-98-99)	
Orlando Rage (XFL)	2001
Rhein Fire (NFLE)	2003
Orlando Predators (AFL)2004,	2006, 2008
Tampa Bay Buccaneers (NFL)	2004
Terry. Nate (97-99)	
Saskatchewan Rough Riders (CFL)	2000
Scottish Claymores (NFLE)	2001
Calgary Stampeders (CFL)	2004
Thomas, J.T. (2007-08-09-10C)	
Chicago Bears (NFL)	2011-12
Chicago Bears (NFL) Jacksonville Jaguars (NFL)	2013-14
Thompkins, Gary (97-98-99-2000)	2010 14
Frankfurt Galaxy (NFLE)	2001
Thornton, John (95-96-97-98)	2001
Tennessee Titans (NFL)	1000 2002
Cincinnati Pangala (NEL)	2002 00
Cincinnati Bengals (NFL)	2003-06
Trimarki, Mickey (55-56-57) Hamilton Tiger-Cats (CFL)	1050
	1936
Turnbull, Renaldo (87-88-89)	4000.00
New Orleans Saints (NFL)	1990-96
Carolina Panthers (NFL)	1997
Turner, Calvin (78-79-80-81)	4000.05
Denver Gold (USFL)	
Pittsburgh Galdiators (AFL)	1988
Vanderjagt, Mike (91-92)	
Saskatchewan Roughriders (CFL)	1993-95
Minnesota Fighting Pike (AFL)	1996
Toronto Argonauts (CFL)	1996-97
Indianapolis Colts (NFL)	
Dallas Cowboys (NFL)	2006
Walker, Fulton (77-78-79-80)	
Miami Dolphins (NFL)	1981-85
Los Angeles Raiders (NFL)	1985
Washington, Vann (93-94-95-96)	
Kansas City Chiefs (NFL)	1997
White, Pat (2005-06-07-08)	
Miami Dòlphins (NFL)	2009
Edmonton Eskimos (CFL)	2014
Williams, Dale (91-92-93)	
Cleveland Thunderbolts (AFL)	1994
Williams, Edward (69-70)	
Winnipeg Blue Bombers (CFL)	1971-72
Wilson, Quincy (1999-2001-02-03C)	
Wilson, Quincy (1999-2001-02-03C) Cincinnati Bengals (NFL)	2004, 2006
Wolfley, Ron (81-82-83-84)	
St. Louis Cardinals (NFL)	1985-87
Phoenix Cardinals (NFL)	1988-91
Phoenix Cardinals (NFL)Cleveland Browns (NFL)	1992-93
Woodeshick, Tom (60-61-62)	
Philadelphia Eagles (NFL)	1963-71
St. Louis Cardinals (NFL)	1972
Woods, J.D. (2008-09-10-11)	
Tri-Cities Fever (IFL)	2014
• '	

Name (Years Lettered at WVU)	V
Team/League	Years
Woods, Harold (76-77) Saskatchewan Roughriders (CFL)	979-82 1982 1983
Young, Warren (2004-05-06)	1007
Green Bay Blizzard (AFL2) Zereoue, Amos (96-97-98)	2008
Pittsburgh Steelers (NFL)1999	2003
Oakland Raiders (NFL)	2004
New England Patriots (NFL)	2005
# - Member of Pro Football Hall of Fame % - Replacement Player during the 1987 NFL	Strike
Abbreviations: AAFC - All-American Football Conference (19-AFL - American Football League (1926)	46-49)

AFL - American Football League (1936)

AFL - American Football League (1960-69)

APFA - American Professional Football Association (1920-21)

NFL - National Football League (1920-2014)

USFL - United States Football League (1983-85)

WFL - World Football League (1974-75)

CFL - Canadian Football League

AA - American Association (1936-41)

AFL - American Football League (1937-41)

AFL - American Football League (1946-50)

DFL - Dixie Football League (1936-47)

NFLE - National Football League Europe (1998-2003)

PCFL - Pacific Coast Football League (1940-48)

AFL - Arena Football League (1987-2014)

WLAF - World League of American Football (1991-97)

AFL2 - Arena Football League2 (2000-09)

XFL - Xtreme Football League

UFL - United Football League (2011)

UIFL - United Indoor Football League (2011-12)

IFL - Indoor Football League (2014)

This list was compiled by the West Virginia University Athletic Communications Office. Any corrections or additions are requested. This list is complete through the 2014 professional football season. Inclusion is based on at least one game of active service on the roster of any professional football team recognized by the Pro Football Researchers Association. Research on the Canadian Football League was supplied by independent researcher Jay Langhammer of Fort Worth, Texas. Arena Football League listings were supplied by Jennifer Boehm and Neil Boudreaux.