

# FOOTBALL

WVU ATHLETIC COMMUNICATIONS • PO BOX 877 • MORGANTOWN, WV 26507-0877 • P 304-293-2821 • F 304-293-4105 • WVUsports.com

# SCHEDULE / RESULTS



CHICK-FIL-A KICKOFF L/33-23





TOWSON W/54-0





AT MARYLAND W/40-37





OKLAHOMA L/33-45







KANSAS W/33-14







AT TEXAS TECH







BAYLOR W/41-27













TCU 🜟 L/31-30













KANSAS STATE L/26-20







AUTOZONE LIBERTY BOWL L/45-37

# **SOCIAL MEDIA INFO:**



facebook.com/WVUFootball



@WVUFootball @WVUSports



youtube/westvirginiaubig12sports.com

## 2014 WEST VIRGINIA FOOTBALL POSTSEASON NOTES

FINAL RECORD: 7-6 | 5-4 BIG 12 CONFERENCE (T4TH) | LIBERTY BOWL (33RD WVU BOWL)



# Final Notes

- ▶ In the Dana Holgorsen era, WVU has produced 35 games with 400 or more yards of total offense, 19 games with more than 500 yards and eight with more than 600 yards.
- ▶ In the Holgorsen era, WVU has scored 30 or more points in 35 games, 40 or more points in 18 games, 50 or more points in seven games and 60 or more points three times.
- ▶ West Virginia set the school record for scoring 30 or more points in eight consecutive games during the 2014 season.
- ▶ Clint Trickett ranked No. 10 nationally in passing yards per game (298.6), No. 22 in passing yards (3,285), No. 21 in total offense (289.0), No. 28 in yards per passing attempt (7.84), No. 33 in passing efficiency (142.3) and No. 54 in passing touchdowns (18).
- ▶ Kevin White finished No. 6 nationally in receptions per game (8.4) and receiving yards (1,447), No. 8 in receiving yards per game (111.3) and No. 19 in receiving touchdowns (10).
- ▶ White set the school record for most catches in a game (16) at Texas.
- Mario Alford ranked No. 8 nationally in kickoff return yards per game (28.6) and No. 2 in kickoff return touchdowns (2).
- ▶ Josh Lambert led the nation in field goals made per game (2.31) and No. 8 in scoring (10.4).
- ▶ Karl Joseph finished in a tie for No. 4 in the Big 12 in forced fumbles (3), and Shaq Riddick is tied for No. 6 in sacks (7).
- ▶ Since 1980, WVU is 217-95-4 in games played on artificial turf surfaces/28-23 on turf in this decade.
- ▶ WVU has outrushed its opponents in 83 of its last 119 games; WVU's record is 82-37.
- ▶ WVU is 70-10 since 2002 when winning the turnover battle.

- ▶ West Virginia ranked No. 9 nationally in defensive third down conversions (31.4).
- WVU's defense averaged 4.7 three-and-outs per game, ranking No. 15 nationally
- for number of three-and-outs per game. ▶ WVU faced five Top 12 opponents in 2014: No. 2 Alabama, No. 4 Oklahoma, No. 4 Baylor, No. 10 TCU and No. 12 Kansas State.

# 2014 Season

- ▶ West Virginia posted a 7-6 overall record and 5-4 in its third year in the Big 12 Conference.
- ▶ WVU finished in a tie for fourth place in Big 12 action, the highest Big 12 finish by WVU.

# Salute to the 2014 Seniors

- ▶ WVU's game with Texas A&M marked the final game for 19 WVU seniors.
- This Mountaineer class has been a part of 27 wins, a Big East championship, three bowl appearances, including the 2012 Orange Bowl victory, and Top 25 national rankings during their careers.
- ▶ This year's class: Mario Alford (WR), Ishmael Banks (CB), Michael Calicchio (OL), Cullen Christian (S), Mark Glowinski (OL), Brandon Golson (LB), Tanner Grose (LB), Dontrill Hyman (DL), Brandon Jackson (DL), Michael Molinari (H/K), Logan Moore (QB/WR), Shaq Riddick (DL), Dreamius Smith (RB), Jewone Snow (LB), Quinton Spain (OL), Wes Tonkery (LB), Clint Trickett (QB), Kevin White (WR) and Maurice Zereoue (RB).





# WVU Rankings

S	NCAA	Big 12
Scoring Offense	34	5
Rushing Offense	43	4
Scoring Defense	72	6
Rushing Defense	63	7
Passing Offense	9	4
Total Offense	12	4
Passes Had Intercepted	41	3 3
Pass Defense	71	3
Total Defense	66	6
Kickoff Returns	16	1
Punt Returns	124	10
Net Punting	72	9
Passing Efficiency	33	4
Turnover Margin	119	10
Interceptions	54	7
Pass Eff. Defense	28	3 2 4 5 2 7 2 8
First Downs	11	2
First Down Defense	55	4
Third Down Conv.	45	5
Opponent Third Down	9	2
Fourth Down Conv.	86	7
Opponent Fourth Down	12	2
Sacks By	99	8
Sacks Against	85	9
Tackles for Loss	47	5
Tackles for Loss Allowed	101	9
Penalties	95	8
Possession Time	59	5
Punt Return Defense	119	10
Kickoff Return Defense	92	5
Turnovers Gained	113	9
Fumbles Gained	124	10
Red Zone Offense	83	7
Red Zone Defense	85	6

# **National Polls**

- ▶ For three weeks, West Virginia was ranked in both national polls, moving as high as No. 20 in the Associated Press Poll and No. 22 in the Amway Coaches Poll.
- ➤ The Mountaineers entered the national polls in 2014 after their win over Baylor on Oct. 19 and were ranked for three weeks.
- ▶ Since 2011, Dana Holgorsen's squad has been ranked during three of last four years and have been among the Top 25 during 26 different weeks.

## In Bowls

West Virginia holds a 14-19 all-time record in bowl games, dating back to the 1922 East-West Game. The 2014 AutoZone Liberty Bowl was WVU's 33rd bowl appearance.

# WVU's Record When Wearing ... (since 2001)

Blue Jersey - Gold Pants: 27-9 Blue Jersey - White Pants: 6-5 Blue Jersey - Blue Pants: 23-8 White Jersey - Gold Pants: 11-9 White Jersey - White Pants: 18-15 White Jersey - Blue Pants: 16-8 Gold Jersey - Blue Pants: 7-1 Gold Jersey - Gold Pants: 5-3 Gold Jersey - White Pants: 3-1 Gold Jersey - Gray Pants: 0-1 Gray Jersey - Gray Pants: 1-0 Nike Pro Combat Uniforms: 1-1



## Stat Comparisons

WVU	Opponents		Big 12	Opponents
33.5	27.6	Scoring Offense	31.2	27.1
337	257	First Downs	228	176
182.8	168.2	Rushing Offense	198.7	162.0
317.0	231.2	Passing Offense	282.7	233.1
499.8	399.4	Total Offense	481.3	395.1
23.9	22.3	Kick Return Average	22.6	21.9
3.0	13.6	Punt Return Average	1.5	11.6
12-8.8	10-11.0	INT-Return Average	9-7.4	9-12.1
28-19	13-2	Fumbles/Lost	22-14	12-2
85-757	108-1,072	Penalties/Yards	65-582	77-780
37.0	38.5	Net Punting Avg.	37.9	39.3
30-39	21-25	Field Goal-Attempts	22-28	13-17
29:53	30:07	Time of Possession	29:57	30:03
97-229 (42%)	65-207 (31%)	3rd Down Conversion	64-155 (41%)	42-146 (29%)
10-22 (45%)	7-23 (30%)	4th Down Conversion	6-13 (46%)	6-17 (35%)
20-140	31-228	Sacks By-Yards	12-88	20-155
40-50 (80%)	35-41 (85%)	Red Zone Scoring	24-27 (89%)	25-31 (81%)
26-50 (52%)	24-41 (59%)	Red Zone TD	15-27 (56%)	17-31 (55%)

# The 2014 Mountaineer Roster

- ➤ The 2014 roster consisted of 124 players from 18 different states and one from the District of Columbia.
- ▶ Leading the way was the Mountain State (23), Florida (22), Ohio (20), Pennsylvania (14), Texas (10), New Jersey (7), Maryland (5), Georgia (4), Virginia (4), North Carolina (3), New York (3), South Carolina (2), California, Delaware, Kansas, Mississippi, Oklahoma and Tennessee. Safety Daejuan Funderburk hails from Washington, D.C.

## At Home

- ▶ The 2014 season marked the 35th season of competition for West Virginia at Milan Puskar Stadium.
- ▶ WVU holds a 156-60-4 (.718) all-time mark at the facility, which opened in 1980.
- ▶ There were 56,414 in attendance against Towson, a sellout crowd of 61,908 attended the Oklahoma game, then a Homecoming crowd of 52,164 against Kansas and a second sellout of 60,758 saw WVU defeat No. 4 Baylor. A third sellout crowd of 61,190 attended the Nov. 1 game against TCU. There was 47,683 against Kansas State.
- ▶ The average attendance for the 2014 season was 56,686 fans.
- ▶ A total of 12,037,210 fans all-time have watched a game at Mountaineer Field.

## **Overtime Games**

- The 52-44 three-overtime loss to lowa State in 2013 marked the 13th overtime game in West Virginia history. The Mountaineers own a 6-7 record in overtime games.
- West Virginia played its first overtime game against Pitt in 1997, dropping a three-overtime thriller. 41-38.

## **Overtime Games**

Nov. 30, 2013	lowa State 52, WVU 44, 30T
Nov. 9, 2013	Texas 47, WVU 40, OT
Nov. 2, 2013	WVU 30, TCU 27, OT
Nov. 3, 2012	TCU 39, WVU 38 20T
Oct. 29, 2010	UConn 16, WVU 13 OT
Sept. 10, 2010	WVU 24, Marshall 21 OT
Nov. 8, 2008	Cincinnati 26, WVU 23 OT
Sept. 18, 2008	Colorado 17, WVU 14 OT
Dec. 2, 2006	WVU 41, Rutgers 39, 30T
Oct. 15, 2005	WVU 46, Louisville 44, 30T
Sept. 18, 2004	WVU 19, Maryland 16 OT
Nov. 11, 2000	WVU 31, Rutgers 24, 20T
Nov. 28, 1997	Pitt 41, WVU 38, 30T

# Non-Conference Play

West Virginia faced three non-conference opponents in the 2014 season, finishing with a 2-1 record. WVU dropped a 33-23 decision in its season-opener to No. 2 Alabama. WVU defeated Towson, 54-0, in game two and then won at Maryland, 40-37.

## **2014 Mountaineer Postseason Honors**

FWAA All-American First Team KOR Phil Steele All-American First Team KOR College Sports Madness All-American Third Team KOR SI.com All-American Honorable Mention All-Big 12 First Team KOR (Phil Steele) All-Big 12 Third Team WR (Phil Steele) All-Big 12 Honorable-Mention WR (Coaches) Big 12 Special Teams Player of the Week (Alabama) WVU Special Teams Champion (Kansas)

## Justin Arndt

WVU Special Teams Champion (Oklahoma State)

## Jared Barber

Curtis Jones Award

## **Hunter Brown**

WVU Defensive Scout Team MVP

## Michael Calicchio

Academic All-Big 12 First Team

## John DePalma

Academic All-Big 12 Second Team WVU Special Teams Champion (Iowa State)

Liberty Bowl WVU Defensive MVP WVU Defensive Champion (Iowa State)

## **Dustin Garrison**

WVU Offensive Champion (Maryland)

## Mark Glowinski

**Ed Pastilong Award** All-Big 12 First Team (AP/Phil Steele) All-Big 12 Second Team (Coaches)
WVU Offensive Champion (Kansas)

## **Jarrod Harper**

WVU Special Teams Champion (Maryland)

**Dravon Henry** ESPN.com True Freshman All-American Big 12 Defensive Freshman of the Year honorable mention (Coaches) WVU Defensive Champion (Oklahoma State)

**Austin Hensley** WVU Offensive Scout Team MVP

## Skyler Howard

WVU Offensive Champion (Iowa State)

## Karl Joseph

WVU Permanent Team Captain All-Big 12 First Team (Coaches/ESPN.com) All-Big 12 Second Team (Phil Steele)/AP

All-Big 12 Conference Honorable Mention (ESPN.com)

# Nick Kwiatkoski

WVU Defensive MVP All-Big 12 Third Team (Phil Steele) All-Big 12 Honorable Mention (Coaches) WVU Defensive Champion (Maryland)

## Josh Lambert

WVU Special Teams MVP Groza Award Finalist Associated Press All-American Third Team CBS Sports All-American Second Team SB Nation All-American Third Team Phil Steele All-American Fourth Team Athlon Sports All-American Fourth Team NFL Network All-American Honorable Mention SI.com All-American Honorable Mention All-Big 12 First Team (ESPN.com/Phil Steele/AP)
All-Big 12 Second Team (Coaches) Big 12 Special Team Player of the Year Honorable Mention (Coaches) Big 12 Special Teams Player of the Week (Texas Tech) WVU Special Teams Champion (Texas Tech)

# **Grant Lingafelter**

Academic All-Big 12 Second Team

## **Paul Millard**

Academic All-Big 12 Second Team

## Michael Molinari

WVU Permanent Team Captain Academic All-Big 12 First Team WVU Special Teams Champion (Texas Tech)

## Tvler Orlosky

Academic All-Big 12 Second Team All-Big 12 Second Team (Phil Steele) WVU Offensive Champion (Texas Tech)

## Nick O'Toole

Academic All-Big 12 Second Team

**Shaq Petteway**WVU Defensive Champion (Towson)

## **Shaq Riddick**

Big 12 Defensive Newcomer of the Year (Coaches) All-Big 12 Third Team (Phil Steele) All-Big 12 Honorable Mention (Coaches) Big 12 Defensive Player of the Week (Baylor) WVU Defensive Champion (Baylor)

## **Rushel Shell**

Big 12 Offensive Newcomer of the Year Honorable Mention (Coaches) All-Big 12 Third Team (Phil Steele)

## Wendell Smallwood

WVU Offensive Champion (Oklahoma State)

## **Quinton Spain**

All-Big 12 First Team (ESPN.com) All-Big 12 Second Team (AP/Phil Steele) All-Big 12 Honorable Mention (Coaches) WVU Offensive Champion (Kansas)

## Jordan Thompson

WVU Special Teams Champion (Towson)

**Wes Tonkery** WVU Permanent Team Captain Ed Pastilong Award Liberty Bowl Scholar-Athlete
WVU Defensive Champion (Kansas)

## **Clint Trickett**

WVU Permanent Team Captain Davey O'Brien Semifinalist Walter Camp National Offensive Player of the Week (Maryland) Athlon Sports National Offensive Player of the Week (Maryland) Big 12 Offensive Player of the Week (Maryland) WVU Offensive Champion (Towson)

## **Kevin White**

WVU Offensive MVP Liberty Bowl WVU Offensive MVP Davey O'Brien Semifinalist Biletnikoff Award Finalist Maxwell Award Semifinalist Sporting News All-American First Team American Football Coaches' Association First Team Scout All-American First Team Athlon Sports All-American First Team CBS Sports All-American First Team SB Nation All-American First Team NFL Network All-American First Team Sports on Earth All-American First Team FWAA All-American Second Team Associated Press All-American Second Team USA Today All-American Second Team Walter Camp All-American Second Team Phil Steele All-American Second Team Fox Sports All-American Second Team Sl.com All-American Second Team
College Sports Madness All-American Second Team
All-Big 12 First Team (AP/Coaches/ESPN.com/Phil Steele)
WVU Offensive Champion (Baylor)

## **Daryl Worley**

All-Big 12 Honorable Mention (Coaches)



## On Network Television

▶ The ESPN telecast of the WVU-Texas A&M game marked the 212th network television game for West Virginia. All-time WVU is 106-105-1 in nationally televised games.

## Most Total Wins Over The Last 12 Years (2003-14)

Rk.	School	Wins
1.	Boise State	137
1. 2. 3. 4. 5. 6. 7.	Oklahoma	125
3.	LSU	124
4.	USC	122
5.	Oregon	119
6.	Ohio State	117
7.	TCU	116
8.	Georgia	115
	Wisconsin	115
10.	Virginia Tech	114
11.	Texas	113
12.	Florida	109
13.	Auburn	108
14.	Northern Illinois	106
15.	Utah	105
16.	West Virginia	104
	Nebraska	104
18.	BYU	103

## Best Winning Percentage Away From Home (Road or Neutral) Over The Last 12 Years (2003-14)

	TCGI 3 (ECCC	,	
Rk.	School	W-L	Winning %
1.	USC	62-18	.775
2.	Boise State	60-19	.759
3.	Texas	58-20	.744
4.	Ohio State	42-16	.724
5.	TCU	55-22	.714
6.	LSU	51-22	.699
7.	Oregon	52-25	.675
8. 9.	Oklahoma	50-26	.658
9.	Georgia	52-28	.650
10.	Florida	47-30	.610
11.	Navy	50-33	.602
12.	Virginia Tech	48-32	.600
13.	West Virginia	43-29	.597
14.	Auburn	36-29	.554
15.	Boston College	39-36	.520

## Best Home Winning Percentage Over The Last 12 Years (2003-14)

0101 1110 2000 12 10010 (2000 1 1)				
Rk.	School	W-L	Winning %	
1.	Boise State	74-3	.961	
2. 3. 4. 5.	Ohio State	78-8	.907	
3.	Oklahoma	68-8	.895	
4.	Wisconsin	72-10	.878	
	LSU	75-11	.872	
6.	Georgia	58-11	.841	
	USC	62-12	.838	
8.	TCU	62-13	.827	
9.	Virginia Tech	62-14	.816	
10.	Florida	63-17	.788	
11.	West Virginia	59-19	.756	
12.	Texas	57-19	.750	
13.	Troy	44-16	.733	
14.	lowa	52-19	.732	
15.	Texas Tech	55-22	.714	



## True and RS Freshmen Players

- ▶ Three true freshmen saw action for the Mountaineers in 2014: William Crest (QB), Dravon Henry (S) and Xavier Preston (LB).
- ▶ Ten redshirt freshmen saw action for the Mountaineers in 2014: Al-Rasheed Benton (LB), Hodari Christian (LB), Shelton Gibson (WR), Malik Greaves (S), Marcell Lazard (OL), Jon Lewis (DL), Grant Lingafelter (OL), Nick Meadows (LS), Mike Molina (K) and Elijah Wellman (TE/FB).

## For Starters

- ▶ In 2014, the Mountaineers had a total of 43 players with at least one game of starting experience.
- ▶ Tops on that list were senior offensive lineman Quinton Spain and junior safety Karl Joseph (38), redshirt senior offensive lineman Mark Glowinski (25) and redshirt junior linebacker Nick Kwiatkoski (24) and senior wide receiver Kevin White and redshirt junior tight end/fullback Cody Clay (22).

## First-Time Players

▶ There were 23 Mountaineers who saw their first career WVU action during the 2014 season: Al-Rasheed Benton (LB), Hodari Christian (LB), William Crest (QB), Cullen Christian (LB), Shelton Gibson (WR), Malik Greaves (S), Tanner Grose (LB), Dravon Henry (S), Skyler Howard (QB), Marcell Lazard (OL), Jon Lewis (DL), Grant Lingafelter (OL), Tony Matteo (OL), Nick Meadows (LS), Mike Molina (K), Ed Muldrow (LB), Jaylon Myers (CB), Xavier Preston (LB), Shaq Riddick (DL), Rushel Shell (RB), Stone Underwood (OL), Elijah Wellman (TE/FB) and Dayron Wilson (LB).

## First-Time Starters

▶ Ten Mountaineers earned their first career starts during the 2014 season: Christian Brown (DL), Cullen Christian (LB), Dravon Henry (S), Skyler Howard (QB), Tony Matteo (OL), Edward Muldrow (LB), Noble Nwachukwu (DL), Shaq Petteway (LB), Shaq Riddick (DL) and Rushel Shell (RB).

# No Stranger to Bowl Games

▶ The 2014 AutoZone Liberty Bowl marked the third bowl game that Dana Holgorsen has coached in as a head coach. However, he is not a stranger to bowl games, as the Liberty Bowl was the 14th bowl game in which he has coached - as an assisant or head coach, three at West Virginia, one at Oklahoma State, two at Houston and eight at Texas Tech. In the 14 bowl games in which Holgorsen coached in, his teams have posted an 8-6 record.

<b>Year</b> 2014 2012	<b>School</b> West Virginia West Virginia	<b>Bowl Game/Opponent/Result</b> Liberty Bowl/Texas A&M/L Pinstripe Bowl/Syracuse/L
2011	West Virginia	Orange Bowl/Clemson/W
2010	Oklahoma State	Alamo/Arizona/W
2009	Houston	Armed Forces/Air Force/L
2008	Houston	Armed Forces/Air Force/W
2007	Texas Tech	Gator Bowl/Virginia/W
2006	Texas Tech	Insight.com/Minnesota/W
2005	Texas Tech	Cotton/Alabama/L
2004	Texas Tech	Holiday/Cal/W
2003	Texas Tech	Houston/Navy/W
2002	Texas Tech	Tangerine/Clemson/W
2001	Texas Tech	Alamo/lowa/L
2000	Texas Tech	Galleryfurniture.com/ECU/L

# Against The Big 12

▶ WVU is 20-20 all-time against current members of the Big 12 Conference. WVU is 2-1 vs. Baylor; 2-1 against lowa State; 3-1 against Kansas; 1-4 vs. Kansas State; 2-5 vs. Oklahoma; 4-2 vs. Oklahoma State; 2-2 vs. Texas; 2-2 vs. TCU and Texas Tech.

## **All-Conference Teams**


- WVU had four players named to the coaches' All-Big 12 teams and five players selected to the Associated Press team.
- ▶ Kevin White (WR) was named to the first team on both conference squads.
- ▶ Karl Joseph (S) was named to the first team on the coaches' team and second team on the AP team.
- ▶ Josh Lambert (K) and Mark Glowinski (OL) were named first team on the AP team and second team on the coaches
- Quinton Spain (OL) was named second team on the AP squad.



# West Virginia OFFENSE

- WVU finished the 2014 season with 337 offensive first downs, the most in a single season in program history.
- West Virginia's converted 97 third down attempts - tied for eighth most in the nation in 2014.
- West Virginia's 37 offensive first downs by penalty are the most in a single season in school history.
- WVU finished the season with an average of 499.8 yards per game, an improvement of more than 88 yards per game from a season ago.
- West Virginia scored on its opening drive in eight of 13 games - five touchdowns (Maryland, Towson, OSU, TCU and Iowa State) and three field goals (Alabama, Kansas and Texas Tech).
- WVU's offense ran more plays than its opponent in all but four games in 2014.
- ▶ WVU ran 40+ more plays than its opponents twice, 20+ twice and 10+ twice.
- ▶ In the Holgorsen era, the Mountaineers have run 50-59 plays once, 60-69 plays nine times, 70-79 plays 20 times, 80-89 plays 13 times, 90-99 plays seven times and 100 or more plays once.
- ▶ The top games for amount of plays during the Holgorsen era:
- 1. 108 Maryland (2014)
- 2. 96 Towson (2014)
- 3. 94 Texas Tech (2014)
- 4. 91 Texas Tech (2012)
- 91 Oklahoma State (2012)
- 6. 90 Texas (2014)
  - 90 Oklahoma State (2013) 90 - TCU (2012)
- ▶ The Mountaineer offense ran 1,097 plays in 2014, averaging 84.4 plays per game.
- Top three-game stretches for first downs in school history:
- 1. 92 Towson, Maryland, Oklahoma (2014)
- 2. 90 Clemson, Marshall, JMU (2011/2012)
- 3. 89 Syracuse, Rutgers, Temple (1993)
- **4. 88 Alabama, Towson, MD (2014)** 88 - Oklahoma, Iowa St, Kansas (2012) 88 - Georgia, Marshall, Eastern Wash. (2005-06).
- ▶ Entering the season, only 13 times in school history had WVU thrown for at least 17 first downs in a game it happened in three games this season.

- West Virginia had at least 20 offensive first downs in every game in 2014 but one, including at least 30 first downs in three games.
- ▶ West Virginia outscored its opponents 117-56 in the fourth quarter this season.
- ▶ The top games for total first downs in school history:
  - 1. 36 Washington & Lee (1923)
  - 2. 35 Syracuse (1993)
  - 3. 34 Colorado State (1980)
  - 4. 33 Maryland (2014)
    - 33 Towson (2014)
    - 33 Baylor (2014)
    - 33 Baylor (2012)
- ▶ In the Holgorsen era, WVU has thrown for 300 or more yards 29 times, 400 or more 10 times and 500 or more twice.
- ▶ Since 2000, WVU has thrown for 300 or more yards 38 times, 400 or more 10 times and 500 or more twice.
- ▶ WVU ranked No. 9 nationally, averaging 317 passing yards per game.
- ▶ Clint Trickett threw for 300 or more yards in seven of 11 games.
- Trickett's 87.5 completion percentage against Towson was the highest in a single game by a Big 12 player in 2014.
- Trickett's 3,285 passing yards were the fourth most in a single season in school history.
- ▶ Trickett was just the third quarterback in school history to throw for 3,000 or more yards in a single season (Geno Smith and Marc Bulger).
- ▶ Trickett's 281 completions were the fourth most in a single season in school history.
- ▶ Trickett had at least 20 completions in every game in 2014 but two and had 30 or more completions in three games.
- ▶ Trickett's 4,890 career passing yards ranked No. 8 in program history.
- ▶ Trickett set a school record with eight straight 300-yard passing games spanning from the 2013 season finale to the Baylor game in 2014.
- ▶ Trickett threw five touchdown passes of 40+ yards during the 2014 season.



- West Virginia scored 20 points in the first quarter against Texas A&M, marking the third time in 2014 in which WVU scored at least 20 points in a quarter.
- WVU has scored 20 or more points in a quarter 48 times since 2001 and has done it in two quarters of a game eight different times.

Game	Year	Points	Quarter
Texas A&M	2014	20	1st
Iowa State	2014	20	2nd
Towson	2014	21	2nd
Baylor	2013	21	4th
Georgia State	2013	21	4th
Kansas	2012	21	2nd
TCU	2012	21	2nd
Baylor	2012	21	3rd
Baylor	2012	21	2nd
James Madison	2012	21	1st
Marshall	2012	21	3rd
Marshall	2012	21	2nd
vs. Clemson	2011	35	2nd
Connecticut	2011	23	3rd
Bowling Green	2011	21	2nd
Norfolk State	2011	28	3rd
UNLV	2010	21	1st
Auburn	2009	21	1st
North Carolina	2008	21	1st
Louisville	2008	21	3rd
UConn	2008	21	3rd
UConn	2007	21	4th
UConn	2007	21	3rd
Miss. State	2007	28	1st
at Marshall	2007	21	3rd
at Marshall	2007	21	4th
W. Michigan	2007	21	3rd
vs. Ga. Tech	2006	21	3rd
Cincinnati	2006	21	2nd
Cincinnati	2006	21	3rd
Syracuse	2006	21	3rd
at Miss. State	2006	21	4th
Maryland	2006	21	1st
vs. Georgia	2005	21	1st
Pitt	2005	21	4th
UConn	2005	21	2nd
at Maryland	2005	24	4th
James Madison	2004	21	2nd
East Carolina	2004	28	2nd
Temple	2003	21	1st
at East Carolina	2003	20	2nd
at East Carolina	2003	21	3rd
at Temple	2002	21	1st
UT-Chattanooga		21	2nd
UT-Chattanooga		21	4th
Rutgers	2001	28	1st
Rutgers	2001	31	2nd
Kent State	2001	21	3rd



- Trickett's 511 passing yards at Maryland were the second-most in a game in school history.
- ▶ Trickett's 281 completions were the third most in a single season in school history and his 419 attempts were tied for the third most (Marc Bulger, 1998).
- ▶ Trickett's 18 passing touchdowns were the eighth most in a season in WVU history.
- ▶ Trickett's 404 career completions were the seventh most in school history. His 652 pass attempts were the eighth most.
- Trickett's streak of 10 straight games with a passing touchdown came to an end against Texas.
- ▶ When WVU has passed for 250 or more yards over the past 10 years, its record is 27-18 and 48-29 when passing for 200 or more yards.

300 or More Yards Passing (Last 10 years)			
656	Baylor (2012)	70-63/W	
511	Maryland (2014)	40-37/W	
469	Connecticut (2011)	43-16/W	
463	LSU (2011)	21-47/L	
448	James Madison (2012)	42-12/W	
431	Norfolk State (2011)	55-12/W	
410	Louisville (2011)	35-28/L	
407	Kansas (2012)	59-10/W	
407	Clemson (2011)	70-33/W	
401	Oklahoma State (2012)	55-34/L	
388	at Maryland (2011)	37-31/W	
376	Oklahoma (2014)	45-33/L	
372	at Cincinnati (2011)	24-21/W	
365	vs. Alabama (2014)	33-23/L	
359	Georgia State (2013)	41-7/W	
355	Towson (2014)	54-0/W	
356	Iowa State (2013)	44-52/L	
352	Rutgers (2010)	35-10/W	
346	Texas A&M (2014)	45-37/L	
338	Maryland (2012)	31-21/W	
338	at Syracuse (2011)	49-23/L	
334	East Carolina (2009)	35-20/W	
332	North Carolina (2008)	31-30/W	
323	Marshall (2012)	69-34/W	
322	Baylor (2014)	41-27/W	
320	Oklahoma (2012)	50-49/L	
316	Marshall (2010)	24-21/W OT	
310	Kansas State (2012)	26-20/L	
302	Kansas (2014)	33-14/W	
302	Auburn (2009)	30-41/L	
301	Texas Tech (2014)	37-34/W	
Bold = Holgorsen Era			

# WVU Offense (2013/2014) **National Rankings Comparison**

	2013	2014	+/-
Scoring Offense	79	34	+45
Rushing Offense	82	43	+39
Passing Offense	34	9	+25
Total Offense	62	12	+50
Passes Had Intercepted	101	41	+60
Passing Efficiency	100	33	+67
First Downs	83	11	+72
Third Down Conv.	113	45	+68
Fourth Down Conv.	123	86	+37
Sacks Against	85	85	
Tackles for Loss Allowed	d 97	101	-4

# West Virginia OFFENSE



- ▶ Kevin White set a school record with seven straight games of 100 or more receiving yards to start the season and had nine 100-yard receiving games in 2014.
- White's 16 receptions at Texas set the school record for most receptions in a game. The record of 14 was previously held by Stedman Bailey and Tavon Austin in
- ▶ White's 8.4 receptions per game ranked him No. 1 in the Big 12 and No. 6 in the nation.
- ▶ White caught a touchdown in nine of 13 games this season.
- White ranks No. 6 nationally and No. 2 in the Big 12 in receiving yards (1,447).
- ▶ White's 1,447 receiving yards were the second most in a single season in school history (Stedman Bailey, 1,622, 2012).
- ▶ White was the fifth different Mountaineer in school history to record 1,000 or more receiving yards in a single season. It has happened seven times.
- ▶ White's 109 receptions were the third most in a single season in WVU history and just five receptions shy of the school record.
- ▶ White's 144 career receptions are the eighth most in school history.
- White's 10-career 100-yard receiving games are the third most in program
- ▶ White's 15 career touchdown receptions tie him with Danny Buggs (1972-74) for the 11th most in school history.
- White had 13 or more receptions in a game on three occasions in 2014.
- White had a career-high 216 receiving yards against Maryland - the third-most receiving yards in a game in school history.
- White had at least 10 receptions in five
- Mario Alford scored a touchdown in all but two games.
- Alford's 11 receiving touchdowns this season led the team, the conference and ranked No. 12 nationally.

- Alford's 11 touchdown receptions were tied for the sixth most in a single season in WVU history.
- ▶ Alford's 945 receiving yards were the ninth most in a single season in school history.
- ▶ Alford finished with 101 yards receiving against OU, giving WVU double 100yard receivers (White, 173) for the second straight game (Maryland) and the 16th time in school history.
- ▶ Alford and White recorded a touchdown reception in the same game on six occasions in 2014.
- ▶ Alford's 130.1 all-purpose yards per game ranked him No. 5 in the Big 12 Conference and No. 37 nationally.
- At Texas, Dreamius Smith became the first Mountaineer since Noel Devine against Maryland in 2007 to record at least 100 rushing yards in a game on 10 carries or less.
- ▶ Rushel Shell led the team with 788 rushing yards. Wendell Smallwood was second with 722 yards
- At Texas Tech, WVU had two 100-yard rushers and two 100-vard receivers in a single game for the first time in school history.
- At Tech, Smallwood and Shell became the first two WVU players to have 100 rushing yards in a game since Pat White (200) and Noel Devine (154) at Louisville in 2008.
- ▶ Five different WVU running backs averaged more than four yards per carry (Shell 4.5, Buie 4.2, Garrison 4.6, Smallwood 4.9 and Smith 5.6).

## The Captains

- ▶ West Virginia head coach Dana Holgorsen selects game captains each week of the regular season based on their performance from the previous week's practices and game.
- ▶ Permanent team captains were selected at the end of the season after the bowl game was completed. The 2014 captains were Karl Joseph (S), Michael Molinari (K/H/P), Wes Tonkery (LB) and Clint Trickett (QB).



## West Virginia DEFENSE

- ▶ WVU faced six of the top 30 scoring offenses in 2014.
- ▶ The West Virginia defense allowed one second-half passing touchdown all season and it came in game 13.
- ▶ WVU improved 45 spots in the national rankings for scoring defense from 2013 to
- ▶ West Virginia held Big 12 opponents to just 42-of-146 (28.8%) on third downs, leading the league in conference-only games.
- ▶ WVU ranked No. 2 in the Big 12 and No. 10 nationally, holding opponents to a combined 65-of-207 (31.4%) on third downs this season.
- ▶ In third down defense, the Mountaineers improved from No. 92 nationally (42.7%) in 2013 to No. 9 nationally (31.4%) in
- ▶ West Virginia held its last seven opponents to just a 32-of-115 (27.8%) conversion rate on third downs.
- ▶ The WVU defense only allowed an average of 4.3 points in the fourth quarter.
- ▶ WVU had three different players record at least 11 tackles two times in 2014.
- ▶ West Virginia had a season-high 10 tackles for loss against Kansas State.
- ▶ West Virginia forced 63 three-and-outs in 2014 on 188 drives (34%), averaging 4.85 per game, No. 15 nationally.
- ▶ Since 2000, the Mountaineers have produced 36 defensive touchdowns and had defensive touchdowns in three of their last six games to end the season.
- ▶ West Virginia had three different players with at least two interceptions and seven different players with at least one interception in 2014.
- ▶ WVU only allowed its opponents in the red zone 41 times in 13 games.
- ▶ WVU held TCU's offense to a season-low seven points in the first half. TCU's previous first-half low for scoring was 24.
- ▶ WVU held Baylor's offense to a season-low 318 yards and a season-low 27 points.
- ▶ Shaq Riddick's three sacks vs. Baylor were the most by a WVU player in a single game since Julian Miller had four vs. Pitt in 2011.

- ▶ Riddick, the Big 12 Defensive Newcomer of the Year, tied for No. 6 in the Big 12 with seven sacks.
- ▶ Riddick recorded a tackle for loss in six of the last seven games in 2014.
- ▶ Nick Kwiatkoski led the team in tackles (103), solo stops (71) and TFL (11.5).
- ▶ Kwiatkoski tied for No. 9 in the Big 12 with 7.9 tackles per game.
- ▶ Kwiatkoski finished with double-digit tackles five times in 2014 and eight times in his career.
- ▶ Karl Joseph ranked second on the team and No. 16 in the Big 12 in tackles (92), and tied for No. 9 in solo tackles (62).
- ▶ Joseph has recorded at least 50 solo tackles in all three seasons as a Mountaineer and has started every game of his career.
- ▶ Joseph has 193 career solo stops, the 13th most in school history.
- Dravon Henry recorded his first two interceptions of his career at OSU.
- ▶ Henry became the first Mountaineer with two interceptions in the same game since Brodrick Jenkins had two against Rutgers on Oct. 29, 2011.
- ▶ Wes Tonkery finished third on the team in tackles (69) and tackles for loss (10.5).
- ▶ KJ Dillon was fourth on the team with 62 tackles and tied for the team lead with three interceptions.
- ▶ Dillon tied for the team lead with seven pass breakups in 13 games played.
- ▶ Daryl Worley ranked fifth on the team in tackles (52) and tied for the team lead with three interceptions in 2014.
- ▶ Other leading Mountaineer tacklers include: Dravon Henry (45), Shaq Petteway (39), Kyle Rose (35), Terrell Chestnut (35), Noble Nwachuckwu (34), Brandon Golson (34) and Ed Muldrow (30).
- ▶ Joseph leads the team with 264 career tackles, while Kwiatkoski (217) and Isaiah Bruce (152) rank No. 2 and No. 3, respectively.
- ▶ WVU forced KU to punt 14 times, a home and a WVU opponent record.
- ▶ The 14 punts matched a Big 12 Conference record, set by OSU at OU on Nov. 28, 2009.

- ▶ WVU's shutout of Towson was its first since a 31-0 victory over Coastal Carolina on Sept. 4, 2010.
- ▶ Towson's 122 yards of total offense were the fewest allowed by the Mountaineers in the 2010 decade.

# West Virginia SPECIAL TEAMS

- ▶ Josh Lambert was a Lou Groza Award finalist
- ▶ Lambert holds the NCAA record for most field goals made of 40 yards or more in a season (16).
- ▶ Lambert tied the NCAA season record for most contests with multiple field goals made in a game (10).
- Lambert was the No. 2 kicker in the nation in scoring (135) in 2014.
- Lambert had the most field goals made nationally in 2014 (30).
- ▶ Lambert finished No. 1 in the Big 12 and No. 1 nationally in field goals made per game in 2014.
- Lambert ranked No. 5 in the Big 12 in field goal percentage (.769) last season.
- ▶ Lambert ranked No. 8 nationally in scoring (10.2), No. 2 in Big 12 scoring and No. 2 in Big 12 scoring by kickers in 2014.
- ▶ Lambert led WVU in scoring last season with 135 points, which was a WVU single-season record for scoring by kickers.
- Lambert had four field goals in 2014 of 50-plus yards and five for his career, which ties Paul Woodside for the school record.
- ▶ Lambert's career-long 55-yard field goal at Texas Tech was his second game-winner of 2014 and third of his career. The kick tied Paul Woodside's school record and marked the longest road field goal in school history.
- Lambert's 54-vard field goal vs. Oklahoma was then the longest of his career and second longest in school history. He followed in the next game with a 53-yard field goal against Kansas and had another 54-yarder vs. Baylor.
- Lambert's 47-yard field goal at Maryland as time expired was the game-winner. It was the second game-winning field goal of his career.
- ▶ Lambert was 4-for-5 on field goals of 50 yards or more in 2014.
- In 2014, Nick O'Toole ranked No. 6 in the Big 12 in punting and No. 54 nationally.
- O'Toole's high average on the year was 45.4 yards vs. TCU.
- ▶ O'Toole placed 24 punts inside the 20 and had 11 punts of 50 yards or more.
- Mario Alford ranked No. 2 in the Big 12 and No. 8 nationally in kickoff return yardage.
- Alford's 100-yard kickoff return against Alabama was the team's first since 2012.
- ▶ Alford's 94-yard kickoff return vs. Kansas marked the first time since 2011(Tavon Austin) that a WVU player had returned two kickoffs for a TD in a season.
- ▶ WVU's top special teams ranking in 2014 was is No. 1 in the conference and No. 15 nationally in kickoff returns.



# WVU Defense (2013/2014) **National Rankings Comparison**

	2013	2014	+/-
Scoring Defense	99	72	+27
Rushing Defense	90	63	+27
Pass Defense	106	71	+35
Total Defense	101	66	+35
Interceptions	69	54	+15
Pass Eff. Defense	96	28	+68
First Down Defense	43	55	-12
Third Down Defense	92	9	+83
Fourth Down Defense	117	12	+105
Sacks By	107	99	+8
Tackles for Loss	25	47	-22
Turnovers Gained	19	113	-94
Fumbles Gained	4	124	-120
Red Zone Defense	65	85	-20

## **National Award Finalists**

- ▶ WVU wide receiver Kevin White was one of three finalists for the Biletnikoff Award. signifying the top receiver in college football. Also named were Amari Cooper (Alabama) and Rashard Higgins (Colorado State).
- ▶ Kicker Josh Lambert was one of three finalists for the Lou Groza Award, signifying the top kicker in college football. Also named were Roberto Aguayo (Florida State) and Brad Craddock (Maryland.)

# All-Academic Big 12 Team

▶ Michael Calicchio and Michael Molinari were named to the Academic All-Big 12 First Team. John DePalma, Grant Lingafelter, Paul Millard, Tyler Orlosky and Nick O'Toole were named to the second team.

## Looking at the Numbers

▶ The Mountaineer offense saw action on 1,097 plays in 2014 and 957 plays by the defense.

5. 452

6. 448

8.

431

416 9.

Missouri

Louisville

James Madison

Norfolk State

- ▶ Of WVU's 1,097 offensive plays, seven players registered more than 1,000 offensive plays, 10 players saw action on more than 500 offenisve plays, and 13 players on 500 or more plays.
- ▶ Adam Pankey led the offense with 1,092 plays, Tyler Orlosky on 1,089, Mark Glowinski on 1,086, Marquis Lucas on 1,060, Kevin White on 1,045, Mario Alford on 1,015 and Quinton Spain on 1,009.
- ▶ Of WVU's 957 defensive plays, three players have been used on 900 or more defensive plays. Seven players have recorded more than 700 plays and nine players have recorded more than 600 plays.
- ▶ Karl Joseph (947), KJ Dillon (904), Dravon Henry (901), Nick Kwiatkoski (891), Wes Tonkery (797), Daryl Worley (737), Kyle Rose (720) and Noble Nwachukwu (643), Terrell Chestnut (611) saw action on more than 600 plays.



# West Virginia Top Offensive Performances

Мс	ountaine	er Top Rushing Marks		10. 409	Pitt	November 27, 1998
1.	569	Washington & Lee	November 10, 1923	11. 407	Kansas	December 1, 2012
2.	536	East Carolina	September 28, 2002	407	Clemson	January 4, 2012
3.	517	Connecticut	November 24, 2007	13. 401	Oklahoma State	November 10, 2012
4.	478	East Carolina	September 4, 2004	14. 396	Pitt	October 15, 1994
5.	457	Syracuse	October 14, 2006	15. 390	Purdue	September 2, 1995
6.	458	Oklahoma	November 17, 2012	16. 388	Maryland	September 17, 2011
7.	451	Pitt	November 24, 2005	17. 380	Miami	October 24, 1998
8.	446	Syracuse	October 30, 1993	18. 376	Oklahoma	September 20, 2014
	446	Rutgers	November 3, 2001	19. 372	Cincinnati	November 12, 2011
10.	437	Pitt	November 16, 2006	20. 371	Rutgers	November 9, 1996
11.	427	Cincinnati	October 17, 1987	21. 365	Boston College	October 5, 1996
12	397	East Carolina	September 22, 2007	365	Alabama	August 31, 2014
13.	394	Eastern Washington	September 9, 2006			
14.	382	Georgia	January 2, 2006	Mountain	eer Top Total Offense	Marks
15.	379	Washington & Lee	November 10, 1923	1. 807	Baylor	September 29, 2012
	379	East Carolina	November 7, 1992	2. 778	Oklahoma	November 17, 2012
17.	378	Pitt	September 29, 1990	3. 694	Maryland	September 13, 2014
18.	376	West Virginia Wesleyan	October 1, 1938	4. 674	Washington & Lee	November 10, 1923
	376	Louisville	November 22, 2008	5. 655	Marshall	September 1, 2012
20.	370	Cincinnati	October 21, 1989	6. 654	Syracuse	October 30, 1993
				7. 647	Kansas	December 1, 2012
Mo	ountaine	er Top Passing Marks		8. 643	Bowling Green	October 1, 2011
1.	656	Baylor	September 29, 2012	9. 641	Pitt	October 2, 1965
2.	511	Maryland	September 13, 2014	641	Pitt	November 16, 2006
3.	469	UConn	October 8, 2011	11. 627	Rutgers	November 3, 2001
4.	463	LSU	September 24, 2011	12. 624	Connecticut	November 24, 2007

13. 623

14. 621

15. 614

16. 606

17. 604

Pitt

East Carolina

Georgia State

Temple

Towson

November 27, 1999

September 4, 2004

November 13, 1993

September 6, 2014

September 14, 2013

# **Charting Mountaineer Players of the Week**

December 26, 1998

September 15, 2012

September 10, 2011

September 28, 1968

November 5, 2011

<b>Game</b> Alabama	<b>O-Champ</b> None	<b>D-Champ</b> None	<b>ST-Champ</b> None	<b>O-Scout</b> None	<b>D-Scout</b> None	Big 12 Alford (ST)
Towson	Trickett	Petteway	Thompson	S. Howard	H. Brown	
Maryland	Garrison	Kwiatkoski	Harper	Zereoue	A. Fields	Trickett (OFF)
Oklahoma	None	None	None	None	None	
Kansas	Glowsinki/Spain	Tonkery	Alford	Townes	Owens	
Texas Tech	Orlosky	Kwiatkoski	Molinari	Rogers	Shariff	Lambert (Co-ST)
Baylor	White	Riddick	Lambert	Thomas-Williams	Agyire	Riddick (DEF)
Oklahoma State	Smallwood	Henry	J. Arndt	Nash	Maduewesi	
TCU	None	None	None	None	None	
Texas	None	None	None	None	None	_
Kansas State	None	None	None	None	None	
Iowa State	Howard	Dillon	DePalma	Willis	Commodore	
Texas A&M	None	None	None	None	None	

# West Virginia NOTES

## Average Per Down

- ▶ Here's a breakdown of how the 2014 West Virginia offense operated on first, second, third and fourth down:
- ▶ On first down, the Mountaineers ran a total of 485 plays and gained 3,094 yards for a 6.4 average. On second down, the Mountaineers ran 361 plays for 1,870 yards and a 5.2 average. On third down, the Mountaineers ran 229 plays for 1,444 yards and a 6.3 average gain. West Virginia had 22 fourth-down plays in 2014, gaining 89 yards for a 4.0 average on fourth down.
- ▶ WVU's touchdowns came 16 times on first down (7 rushing and 9 passing), 16 times on second down (6 rushing and 10 passing), 10 times on third down (3 rushing, 7 passing) and 2 touchdowns on fourth down (2 rushing, 0 passing).

## Offensive Analysis

- ▶ Breaking down the West Virginia offensive numbers for the 2014 season, the Mountaineers ran a total of 1,097 plays, 563 coming on the ground and 534 through the air. The rushing game totaled 2,376 yards for an average of 4.2 yards per carry and 18 touchdowns. The passing attack totaled 4,121 yards, 26 touchdowns and an average of 12.1 yards per completion.
- ▶ Combine the two and the Mountaineers turned in 6,497 yards of total offense, and 44 offensive touchdowns for an average of 5.9 yards per play, and an average of 33.5 points per game.
- Deeper analysis shows that the Mountaineer offense gained 125 first downs by the run and 175 via the pass. On average, West Virginia totaled 182.8 yards per game on the ground, 317.0 yards per game passing and 499.8 yards of total offense.

# 30 Is Enough

▶ Dating back to 1980, the Mountaineers hold a 174-17-1 record when scoring 30 or more points in a game. During the 1990s, the Mountaineers were 42-4 when scoring 30 or more points in a contest and were 40-2-1 in the '80s when reaching that mark. WVU is 92-12 since 2000 when scoring 30 points or more in a contest.

## Scoring 40 or more Points

▶ Under Dana Holgorsen, West Virginia is 14-3 when scoring 40 or more points. Since 2000, the Mountaineers are 46-3 when hitting the 40-point plateau, and WVU is 177-3 all-time when scoring at least 40 points in a game.

# **Against Ranked Teams**

- ▶ Beginning with a 27-0 loss to Fordham on Oct. 18, 1941, West Virginia has played 143 games against nationally ranked teams. Of those, 41 have been Mountaineer victories.
- ▶ Since 2001, WVU has posted 19 victories over ranked teams.



## WVU vs. 2014 Slate

- ▶ West Virginia owns a 48-44-2 record against its 2014 opponents.
- ▶ The Mountaineers have winning records over Baylor, Iowa State, Kansas, Maryland, Oklahoma State and Towson and are even in their series with TCU, Texas and Texas Tech.

## 

## On Turf

- ▶ Since 1980, West Virginia is 217-95-4 in games played on artificial turf surfaces. WVU was 57-29 on turf in the 1990s, 66-21 on turf in the 2000 decade and is 28-23 on turf in this decade.
- ▶ The Mountaineers are 21-21 on turf under Dana Holgorsen. West Virginia is 6-6 in 2014, was 3-7 on turf in 2013, was 5-5 in 2012 and was 7-3 during the 2011 season.

## **December Graduates**

▶ Eight Mountaineers from the 2014 team graduated on Dec. 19: Ishmael Banks, Michael Calicchio, Mark Glowinski, Tanner Grose, Michael Molinari, Wes Tonkery, Kevin White and Maurice Zereoue.

## Seven Up

▶ The Mountaineers posted their 49th season all-time with at least seven wins and 12 in the last 13 years. When WVU wins at least seven games in a season, the Mountaineers have gone to 20 straight bowl games.

# **West Virginia Bests**

mest inginia sests	
Rushing Yards	. 569 vs. Washington & Lee 1923
Passing Yards	656 vs. Baylor 2012
Total Yards	807 vs. Baylor 2012
Total First Downs	36 vs. Washington & Lee 1923
Low Rushing Yards All	30 vs. Florida 1981
Low Passing Yards All	
Low Total Yards Allowed	14 vs. Maryland 1919
Fewest First Downs All	0 vs. Maryland 1919
Longest TD run	96 vs. N. Illinois 1986
Longest Non-TD Run	79 vs. Louisville 2008
Longest TD Reception	96 vs. Penn State 1973
Longest Non-TD Reception	84 vs. Miami 2003
Points (Game)	92 vs. Marshall 1916
Victory Margin	89 vs. Geneva 1951
, ,	

## West Virginia Bests - 2010 Decade

Rushing Yards	458 vs. Oklahoma '12
Passing Yards	
Total Yards	
Total First Downs	33 vs 4 teams, latest Baylor 14
First Downs Rushing	19 vs. Cincinnati '10
First Downs Passing	23 vs. LSU '11
Low Rushing Yards All	10 vs. Maryland '10
Low Passing Yards All	61 vs. Kansas '13
Low Total Yards Allowed	122 vs. Towson '14
Fewest First Downs All	7 vs. Towson'14
Fewest 1st Downs Rushing All	0 vs, Kansas St. '14
Fewest 1st Downs Passing All	2 vs. Kansas '13
Longest TD run	80 vs. Rutgers '11
Longest Non-TD Run	70 vs. Marshall '12
Longest TD Reception	87 vs. Baylor'12
Longest Non-TD Reception	75 vs. Okla. St. '12
Points (Game)	70 vs. Clemson '11, Baylor '12
Points (Half)	49 vs. Clemson '11 (First Half)
Points (Qtr)	35 vs. Clemson '11 (Second)
Victory Margin	54 vs. Towson '14

## West Virginia Bests - Holgorsen Era

Rushing Yards	458 vs. Oklahoma '12
Passing Yards	656 vs. Baylor'12
Total Yards	807 vs. Baylor'12
Total First Downs	33 vs. 4 teams, latest Baylor'14
First Downs Rushing	
First Downs Passing	23 vs. LSU '11
Low Rushing Allowed	
Low Passing Yards Allowed	
Low Total Yards Allowed	122 vs. Towson '14
Fewest 1st Downs Allowed	7 vs. Towson '14
Fewest 1st Downs Rushing All	0 vs. Kansas St. '14
Fewest 1st Downs Passing All	2 vs.Kansas '13
Longest TD run	
Longest Non-TD Run	
Longest TD Reception	87 vs. Baylor'12
Longest Non-TD Reception	75 vs. Okla. St. '12
Points (Game)	
Points (Half)	49 (First Half) vs. Clemson '11
Points (Qtr)	
Victory Margin	

# 2014 Big 12 Standings

	Big 12	Pct.	Overall	Pct.
TCU	8-1	.889	12-1	.923
Baylor	8-1	.889	11-2	.846
Kansas State	7-2	.777	9-4	.692
West Virginia	5-4	.555	7-6	.538
Oklahoma	5-4	.555	8-5	.615
Texas	5-4	.555	6-7	.462
Oklahoma State	4-5	.800	7-6	.538
Texas Tech	2-7	.286	4-8	.333
Kansas	1-8	.125	3-9	.250
Iowa State	0-8	.000	2-10	.167



# **Mountaineer 250-Yard Passing Games**

A/C/Yds	Name
45/51/656	Geno Smith
37/49/511	Clint Trickett
38/65/463	Geno Smith
27/45/450	Geno Smith
34/50/429	Marc Bulger
27/37/416	Mike Sherwoo
34/39/411	Geno Smith
31/44/410	Geno Smith
26/37/409	Marc Bulger
23/24/407	Geno Smith
32/43/407	Geno Smith
16/39/396	Chad Johnsto
22/35/390	Chad Johnsto
36/49/388	Geno Smith
32/43/380	Marc Bulger
<b>25/41/376</b>	Clint Trickett
29/43/372	Geno Smith
20/34/371	Geno Smith
29/45/365	Clint Trickett
36/54/364	Geno Smith
34/48/360	Oliver Luck
25/41/359	Ford Childress
21/37/356	Clint Trickett
24/36/354	Marc Bulger
18/31/354	Chad Johnsto
23/28/352	Geno Smith
25/40/353	Marc Bulger
<b>35/40/333</b>	Clint Trickett
26/43/348	Marc Bulger
<b>20/45/346</b>	Skyler Howar
32/48/346	Marc Bulger
21/37/341	Bernie Galiffa
30/43/338	Geno Smith
24/41/338	Geno Smith
24/31/334	Jarrett Brown
16/21/334	Chad Johnsto
32/26/332	Pat White
30/20/332	Marc Bulger
32/36/323	Geno Smith
23/35/322	Clint Trickett
17/37/321	Jeff Hostetler
20/35/320	Geno Smith
18/28/320	Allen McCune
15/21/318	Brad Lewis
32/45/316	Geno Smith
20/25/314	Oliver Luck
18/37/314	Bernie Galiffa
20/28/312	Marc Bulger
24/50/309	Clint Trickett
21/34/309	Dan Kendra
23/41/308	Darren Studst
20/33/306	Mike Sherwoo
20/35/302	Clint Trickett
28/44/301	Clint Trickett
13/19/298	Bernie Galiffa
15/21/297	Major Harris
15/18/296	Allen McCune
20/25/293	Marc Bulger
28/45/293	Dan Kendra
17/25/291	Chad Johnsto
12/20/290	Brad Lewis
27/34/286	Brad Lewis
21/40/285	Skyler Howar
19/37/285	Jeff Hostetler
17/31/281	Bernie Galiffa
16/30/280	Kevin White
31/52/279	Brad Lewis

Name	Oı
Geno Smith	Ba
Clint Trickett	M
Geno Smith	LS
Geno Smith	Co
Marc Bulger	M
Mike Sherwood	Pit
Geno Smith	Ja
Geno Smith	Lo
Marc Bulger	Pit
Geno Smith	Ka
Geno Smith	Cl
Chad Johnston Chad Johnston	Pit
Geno Smith	Pu
Marc Bulger	M. M
Clint Trickett	O
Geno Smith	Ci
Geno Smith	No
Clint Trickett	Al
Geno Smith	Ol
Oliver Luck	Sy
Ford Childress	Ğ
Clint Trickett	lo
Marc Bulger	Na
Chad Johnston	Вс
Geno Smith	Rι
Marc Bulger	Ge
Clint Trickett	To
Marc Bulger <b>Skyler Howard</b>	Pit <b>Te</b>
Marc Bulger	M
Bernie Galiffa	Pe
Geno Smith	M
Geno Smith	Sy
Jarrett Brown	Ea
Chad Johnston	Rι
Pat White	No
Marc Bulger	Pi
Geno Smith	M
Clint Trickett	Ba
Jeff Hostetler	Ol
Geno Smith	Ol
Allen McCune	Pit
Brad Lewis	M M
Geno Smith Oliver Luck	Te
Bernie Galiffa	Pit
Marc Bulger	Bo
Clint Trickett	Ol
Dan Kendra	Vi
Darren Studstill	M
Mike Sherwood	Ea
Clint Trickett	Ka
Clint Trickett	Te
Bernie Galiffa	Vi
Major Harris	Bo
Allen McCune	W
Marc Bulger	M
Dan Kendra	Sy
Chad Johnston	M
Brad Lewis Brad Lewis	Ea Ke
Skyler Howard	lo:
Joff Hostotlar	10

Opponent	Date
Baylor	9/29/2012
Maryland	9/13/2014
LSU	9/24/2011
Connecticut	10/8/2011
Missouri	12/26/98
	9/28/68
Pitt	
James Madison	9/15/2012
Louisville	11/5/2011
Pitt	11/27/98
Kansas	12/1/2012
Clemson	1/4/2012
Pitt	10/15/94
Purdue	9/2/95
	9/17/2011
Maryland	
Miami	10/24/98
Oklahoma	9/20/2014
Cincinnati	11/12/2011
Norfolk State	9/10/2011
Alabama	8/30/2014
Oklahoma State	11/10/2012
Syracuse	11/21/81
,	,,
Georgia State	9/14/2013
Iowa State	11/30/2012
Navy	10/3/98
Boston College	10/5/96
Rutgers	12/4/2010
Georgia Tech	12/29/97
Towson	9/6/2014
Pitt	11/28/97
Texas A&M	12/29/2014
Miami	10/30/99
Penn State	10/28/72
Maryland	9/22/2012
Syracuse	10/21/2011
East Carolina	9/12/2009
Rutgers	11/4/95
North Carolina	12/27/2008
Pitt	11/27/99
Marshall	9/1/2012
Baylor	10/18/2014
Oklahoma	9/11/82
Oklahoma	11/17/2012
Pitt	10/2/65
Mississippi	12/28/2000
Marshall	9/10/2010
Temple	11/8/80
Pitt	11/4/72
Boston College	11/21/98
Oklahoma State	9/28/2013
Villanova	10/29/77
Miami, Fla.	10/31/92
East Carolina	11/7/70
Kansas	10/4/2014
Texas Tech	10/11/2014
Virginia	9/23/72
Boston College	10/22/88
William & Mary	9/25/65
Maryland	9/19/98
Syracuse	11/25/75
Missouri	10/1/94
East Carolina	11/18/2000
Kent State	9/22/2001
Iowa State	11/29/2014
Maryland	9/18/82
Syracuse	11/20/71
TCU	12/31/84
Mandand	0/20/2001



21/32/257

17/35/256

27/43/254

19/30/254

21/36/253

13/31/252

12/23/250

19/37/250

9/29/2001





10/23/82

Penn State



Maryland

# **Mountaineer 100-Yard Receivers**

W
<b>▼</b> .

Name	Vauda/Catabaa	Team/Year
Name Stedman Bailey	Yards/Catches 303/13	Baylor/2012
Stedman Bailey	225/14	Oklahoma State/2012
Kevin White	215/13	Maryland/2014
Mario Alford	215/8	Iowa State/2013
Tavon Austin	215/14	Baylor/2012
Chris Henry	209/6	Syracuse/2003
Pat Greene Stedman Bailey	205/12 205/13	Pitt/1997 Oklahoma/2012
Rahsaan Vanterpool	205/13	Pitt/1994
David Saunders	191/8	Boston College/1996
Calvin Phillips	190/5	Cal-Fullerton/1988
Oscar Patrick	190/10	Penn State/1968
Shawn Foreman Tavon Austin	189/11 187/11	Missouri/1998 LSU/2011
Zach Abraham	180/6	Pitt/1994
Tavon Austin	179/13	Maryland/2012
Antonio Brown	179/6	East Carolina/2000
Stedman Bailey	178/7	Connecticut/2011
David Saunders	178/11 176/4	Rutgers/1996
Chris Henry <b>Kevin White</b>	176/4 <b>173/10</b>	Rutgers/2003 <b>Oklahoma/2014</b>
Stedman Bailey	173/13	James Madison/2012
Mike Baker	172/8	Rutgers/1993
Shawn Foreman	164/6	Rutgers/1996
Stedman Bailey	159/11	Kansas/2012
Antonio Brown Shawn Foreman	156/6 158/9	Ole Miss/2000 Miami/1998
Khori Ivy	155/7	Temple/2000
Shawn Foreman	153/10	Boston College/1997
Rahsaan Vanterpool	152/9	Boston College/1996
Willie Drewrey	152/6	TCU/1984
Gary Mullen	152/7	Virginia/1984
Danny Buggs Lovett Purnell	151/6 149/8	Illinois/1973 Purdue/1995
David Saunders	149/8	Rutgers/1995
Rich Hollins	148/6	Virginia Tech/1981
Rich Hollins	148/8	Maryland/1981
Reggie Rembert	145/5	Pitt/1989
<b>Kevin White</b> Khori Ivy	<b>143/9</b> 142/9	<b>Alabama/2014</b> Miami/1999
Cedric Thomas	142/7	Temple/1980
Darrell Miller	141/8	Virginia/1981
Danny Buggs	140/6	William & Mary/1972
Jerry Porter	139/3	Pitt/1999
Bob Dunlevy Milt Clegg	139/5 139/8	William & Mary/1965 Syracuse/1964
Jim Braxton	138/5	East Carolina/1970
Terry Fairbanks	138/4	Boston U./1958
Mario Alford	136/7	Oklahoma State/2014
Rahsaan Vanterpool	135/6	Temple/1995
James Jett Darius Reynaud	135/5 134/9	Cincinnati/1990 Marshall/2007
Lovett Purnell	134/3	Rutgers/1995
Reggie Rembert	134/5	Ball State/1989
Kevin White	132/16	Texas/2014
Kevin White	132/8	Baylor/2014
Kevin White	<b>132/6</b> 132/5	Kansas/2014
Chris Henry Marshall Mills	132/5	Boston College/2003 Virginia/1972
Mario Alford	131/11	Maryland/2014
Ivan McCartney	131/6	Connecticut/2011
Kevin White	130/7	Baylor/2013
Stedman Bailey	130/7	Syracuse/2011
Steve Slaton David Saunders	130/6 130/9	Pitt/2006 North Carolina/1996
David Saunders	130/9	Purdue/1995
Ed Hill	130/9	Miami/1992
Cedric Thomas	130/7	Villanova/1977
Kevin White	129/7	Texas A&M/2014
Greg Dykes Tavon Austin	128/5 126/9	South Carolina/1989 Cincinnati/2011
Shawn Foreman	126/7	East Carolina/1997
Mike Baker	126/8	Maryland/1993
Danny Buggs	126/7	Penn State/1972
Bill Marker	126/5	Penn State/1953
Jay Kearney	125/3	Missouri/1993
Cedric Thomas Nate Stephens	125/3 125/5	Colorado State/1980 William & Mary/1971
Jerry Porter	123/3	Georgia Tech/1997
Kevin White	123/13	Texas Tech/2014
Tavon Austin	123/12	Clemson/2012

Name	Yards/Catches	Team/Year
Chris Henry	123/5	UCF/2003
Zach Abraham Tavon Austin	122/3 122/11	Temple/1994 Maryland/2011
Stedman Bailey	121/8	Syracuse/2012
Tavon Austin	121/6	Rutgers/2010
Ross Herron	121/7	Western Reserve/1950
Chris Henry Stedman Bailey	119/4 118/8	Rutgers/2004 Louisville/2011
Chris Henry	118/8	Boston College/2004
Bob Dunlevy	118/4	Syracuse/1965
Travis Garvin Phil Braxton	117/3 117/3	Virginia Tech/2003 Pitt/2000
Antonio Brown	116/8	Kent State/2001
Stedman Bailey	115/8	LSU/2011
Jock Sanders Shawn Foreman	115/12 115/5	Auburn/2009 Pitt/1998
Rahsaan Vanterpool	115/10	Ball State/1994
Steve Lewis .	115/5	California/1978
Danny Buggs Tom Yeater	115/5 115/3	Pitt/1972 Oregon State/1962
J.D. Woods	114/13	Baylor/2012
Calvin Phillips	114/4	Penn State/1988
Tavon Austin	113/11	James Madison/2012
Stedman Bailey Khori Ivy	113/8 113/6	Maryland/2011 Pitt/1998
David Saunders	113/7	Syracuse/1996
John Talley	113/4	Syracuse/1987
Oscar Patrick Oscar Patrick	113/7 113/5	Virginia Tech/1968 Penn State/1967
Stedman Bailey	112/4	Bowling Green/2011
Steve Lewis	112/7	Colorado State/1978
Rahsaan Vanterpool Ed Hill	111/3 111/4	Louisiana Tech/1994 Temple/1993
Danny Buggs	111/4	Boston College/1973
Oscar Patrick	111/7	Villanova/1968
Tavon Austin	111/4 110/5	Kansas/2012 East Carolina/2006
Darius Reynaud David Saunders	110/5	Syracuse/1998
Shawn Foreman	110/12	Georgia Tech/1997
Rahsaan Vanterpool	110/8	Purdue/1996 N.C. State/1975
Scott MacDonald  Jordan Thompson	110/5 <b>109/6</b>	Texas Tech/2014
Devon Brown	109/4	Norfolk State/2011
Jay Kearney	109/5	Penn State/1992
Rich Hollins Oscar Patrick	109/4 109/5	Maryland/1983 Richmond/1968
Oscar Patrick	109/5	Villanova/1967
Phil Braxton	108/2	Pitt/2002
Phil Braxton Antonio Brown	108/4 108/10	Virginia/2002 Maryland/2001
Zach Abraham	107/7	South Carolina/1994
Tavon Austin	106/7	Maryland/2010
Miquelle Henderson Jay Kearney	106/5 106/4	Wisconsin/2002 Rutgers/1993
Jay Kearney	106/5	Boston College/1993
Hárvey Smíth	106/4	Syracuse/1985
Charles Becca Miguelle Henderson	106/3 105/8	Temple/1948 Cincinnati/2002
Anthony Becht	105/5	Boston College/1999
David Saunders	105/8	East Carolina/1996
Randy Swinson Stedman Bailey	105/7 104/9	Penn State/1977 Marshall/2012
Stedman Bailey	104/9	Cincinnati/2011
Jay Kearney (	104/3	Maryland/1993
Reggie Rembert	104/5 104/7	Syracuse/1989
John Talley Danny Buggs	104/7	Syracuse/1986 Temple/1974
Tavon Austin	102/10	Texas/2012
James Jett	102/5	Maryland/1990
Tavon Austin Mario Alford	102/10 <b>101/7</b>	Pitt/2011 <b>Oklahoma/2014</b>
Kevin White	101/10	Towson/2014
Ivan McCartney	101/8	Maryland/2011
David Saunders James Jett	101/5 101/3	Temple/1998 Louisiana Tech/1992
Tavon Austin	101/11	TCU/2012
Rich Hollins	101/3	Oklahoma/1982
Steve Lewis Richard Rader	101/5 101/3	Boston College/1976 Pitt/1965
Darrell Miller	100/5	Florida State/1982
Brad Starks	100/4	UNLV/2010



# Top Game Performances

West Virginia 100-Yard Rushers							
Date 11/29 11/8 10/25 10/11 10/11	Opponent lowa State Texas Oklahoma St.	Player Rushel Shell Dreamius Smith W. Smallwood W. Smallwood Rushel Shell Rushel Shell	Att. 22 10 23 15 24 21	Yards 146 100 132 123 110 113	Avg. 6.6 10.0 5.7 8.2 4.6 5.4	TD 1 1 0 0 2 1	Long 54 62 22 25 12 28
100-Y	ard Receivers						
Date 12/29 11/8 10/25 10/18 10/11 10/4 9/20 9/20 9/13 9/13 9/13 9/6 8/30	Texas Oklahoma St.	Player Kevin White Kevin White Mario Alford Kevin White Kevin White J. Thompson Kevin White Kevin White Mario Alford Kevin White Mario Alford Kevin White Mario Alford Kevin White Kevin White Kevin White	Rec. 7 16 7 8 13 6 6 10 7 13 11 10 9	Yards 129 132 136 132 123 109 132 173 101 216 131 101 143	Avg. 18.4 8.3 19.4 16.5 9.5 18.2 22.0 17.3 14.4 16.6 11.9 10.1 15.9	TD 1 0 1 2 1 1 1 1 1 2 0 1	Long 49 21 79 37 26 63 68 3 0 44 43 24 29
300-Yi Date 12/29 10/18 10/11 10/4 9/20 9/13 9/6 8/30		Player Skyler Howard Clint Trickett	Att. 20 23 28 20 25 37 35 29	Comp. 45 35 44 35 41 49 40 45	Yards 346 322 301 302 376 511 348 365	<b>TD</b> 3 2 1 2 4 2 1	Long 49 42 56 63 68 50 25 32
10+ Ti Date 12/29 11/29 11/29 11/29 11/8 10/11 9/20 9/13 8/30 8/30 8/30	Opponent Texas A&M Iowa State Iowa State	Player Karl Joseph Wes Tonkery Nick Kwiatkoski KJ Dillon Nick Kwiatkoski Nick Kwiatkoski Karl Joseph Nick Kwiatkoski Karl Joseph Daryl Worley Nick Kwiatkoski	Solo 7 6 8 5 6 9 10 7 9 7	Assist 3 6 3 6 4 2 3 2 11 2 4	Total 10 12 11 11 10 11 10 11 13 12 18 11 11	TFL 0.5 2 1 2 0 2 0 3 1 1 0	Sacks 0 1 0 0 0 0 0 0 0 0 0 0

Oppoi 100-Ya	nent ord Rushers						
Date	Opponent	Player	Att.	Yards	Avg.	TD	Long
12/29	Texas A&M	Tra Carson	25	133	5.3	0	39
11/8	Texas	Johnathan Gray	10	101	10.1	3	40
11/1	TCU	B.J. Catalon	20	105	5.3	2	23
10/11	Texas Tech	D. Washington	29	132	4.6	0	16
9/20	Oklahoma	Samaje Perine	34	242	7.1	4	38
9/13	Maryland	C.J. Brown	18	181	8.9	1	75
8/30	Alabama	T.J. Yeldon	23	126	5.5	2	26
8/30	Alabama	Derrick Henry	17	113	6.6	1	19
,			17	110	0.0		10
100-Ya	rd Receivers Opponent	Player	Rec.	Yards	Avg.	TD	Long
11/20	Kansas State	,	10	196	19.6	0	54
10/18	Baylor	Antwan Goodley	9	132	14.7	1	63
10/11	Texas Tech	Devin Lauderdale	3	112	37.3	2	76
9/20	Oklahoma	Sterling Shepard	6	101	16.8	0	37
9/13	Maryland	Stefon Diggs	5	127	25.4	1	77
8/30	Alabama	Amari Cooper	12	130	10.8	0	24
,			. –			_	
	rd Passer						
Date	Opponent	Player	Att.	Comp.		TD	Long
/	Kansas State	Jake Waters	22	34	400	1	54
10/11	Texas Tech	Davis Webb	28	46	348	3	76
10+ Ta	ckles						
Date	Opponent	Player	Solo	Assist	Total	TFL	Sacks
11/20	Kansas State	Dakorey Johnson	9	1	10	1	0
11/20	Kansas State	Jonathan Truman	7	3	10	0	0
11/8	Texas	Dylan Haines	9	5	14	0	0
11/8	Texas	Cedric Reed	7	5	12	4	3
11/1	TCU	Paul Dawson	8	4	12	1	1
11/1	TCU	Derrick Kindred	10	1	11	1	0
10/25	Oklahoma St.	Jordan Sterns	14	6	20	0.5	0
10/18	Baylor	Bryce Hager	8	5	13	1	0
10/18	Baylor	Taylor Young	11	1	12	3	2
10/18	Baylor	Orion Stewart	7	4	11	0	0
10/11	Texas Tech	Keenon Ward	11	5	16	0.5	0
9/20	Oklahoma	Jordan Evans	9	2	11	1	0
9/13	Maryland	Sean Davis	8	5	13	0.5	0
9/6	Towson	Donnell Lewis	13	2	15	0.5	0
9/6	Towson	Chris Carpenter	9	3	12	0	0

# Special Teams Tackles

Player	Total	UA/A	KO	Р	AL	TU	MD	OK	KS	TT	BU	OSU	TCU	TX	KSU	ISU	TXAM
Justin Arndt	11	9/2	8	3	0	1/0	0	0	0	0	2/0	2/0	0	0	2/0	0/1	3/1
Ricky Rumph	9	7/2	9	0	0/1	2/1	1/0	0	0	0	2/0	1/0	0	0	0	0	0/1
Shelton Gibson	7	7/0	5	2	1/0	1/0	0	0	1/0	0	1/0	0	1/0	0	0	0	2/0
Jarrod Harper	7	3/4	4	3	1/0	0/1	0	0	0	1/0	1/0	0/2	0/1	0	0	0/1	0
Dayron Wilson	7	6/1	4	3	0	0	2/0	1/0	1/0	0	1/0	0	0/1	1/0	0	0	0
Al-Rasheed Benton	5	3/2	2	3	0	0/1	0	0	1/0	2/0	0	0/1	0	0	0	0	0
Jeremy Tyler	4	3/1	4	0	0/1	0	0	0	1/0	0	0	1/0	0	0	0	0	1/0
Shaq Petteway	3	2/1	3	0	0/1	1/0	0	0	1/0	0	0	0	0	0	0	0	0
Andrew Buie	2	2/0	2	0	0	0	0	0	0	0	0	0	1/0	0	0	1/0	0
Cullen Christian	2	2/0	2	0	0	0	0	1/0	1/0	0	0	0	0	0	0	0	0
Michael Molinari	2	2/0	2	0	0	0	0	0	0	0	0	0	0	0	1/0	0	1/0
Jewone Snow	2	1/1	2	0	0/1	0	0	0	1/0	0	0	0	0	0	0	0	0
Isaiah Bruce	1	0/1	1	0	0	0/1	0	0	0	0	0	0	0	0	0	0	0
Nana Kyeremeh	1	1/0	0	1	0	0	0	0	0	0	1/0	0	0	0	0	0	0
Xavier Preston	1	0/1	1	0	0	0	0	0	0	0	0	0	0/1	0	0	0	0
Shawn Walters	1	1/0	1	0	0	0	0	0	0	0	0	0	0	0	0	1/0	0

# Special Teams/Defensive Touchdowns Since 2000



## 2014

KJ Dillon 35 interception return vs. Texas A&M Terrell Chestnut 35 fumble recovery vs. TCU Dravon Henry 52 interception return at Oklahoma State Mario Alford 94 kickoff return vs. Kansas Mario Alford 100 kickoff return vs. Alabama

## 2013

Karl Joseph 38 fumble return vs. Iowa State Karl Joseph 0 fumble return at Baylor Darwin Cook 32 interception return at Baylor Ishmael Banks 58 interception return vs. Oklahoma State

## 2012

Tavon Austin 76 punt return vs. TCU Tavon Austin 100 kickoff return vs. Kansas State Doug Rigg 51 fumble return vs. Maryland Isaiah Bruce 43 fumble return vs. Marshall

## 2011

Darwin Cook 99 fumble return vs. Clemson Pat Miller 52 interception return at USF Tavon Austin 90 kickoff return at USF Julian Miller 0 fumble recovery at Cincinnati Terence Garvin 37 interception return at Maryland Tavon Austin 100 kickoff return vs. Marshall

## 2009

Sidney Glover 24 interception return at Rutgers Tavon Austin 98 kickoff return vs. UConn

## 2008

Mortty Ivy 29 interception return vs. Villanova

## 2007

Reed Williams 0 fumble recovery vs. UConn Eric Wicks 44 fumble return vs. Louisville Keilen Dykes 19 interception return vs. Syracuse

## 2006

Vaughn Rivers 50 punt return vs. Mississippi State Darius Reynaud 96 kickoff return vs. Maryland

## 2005

Jamille Addae 40 interception return vs. Pitt Thandi Smith 1 punt return vs. Rutgers Antonio Lewis 77 punt return vs. East Carolina Eric Wicks 31 interception return vs. Syracuse

## 2004

Mike Lorello 21 interception return vs. Connecticut Eric Wicks 34 interception return vs. Virginia Tech Adam Lehnortt 21 fumble return vs. James Madison Adam Jones 76 punt return vs. East Carolina

## 2003

Lance Frazier 64 punt return vs. Temple Adam Jones 47 fumble return vs. Temple Adam Jones 49 interception return vs. Boston College Adam Jones 87 kickoff return vs. BC Joe Hunter 0 punt return vs. UCF



## 2002

Arthur Harrison 0 fumble recovery vs. East Carolina Angel Estrada 43 interception return vs. Rutgers

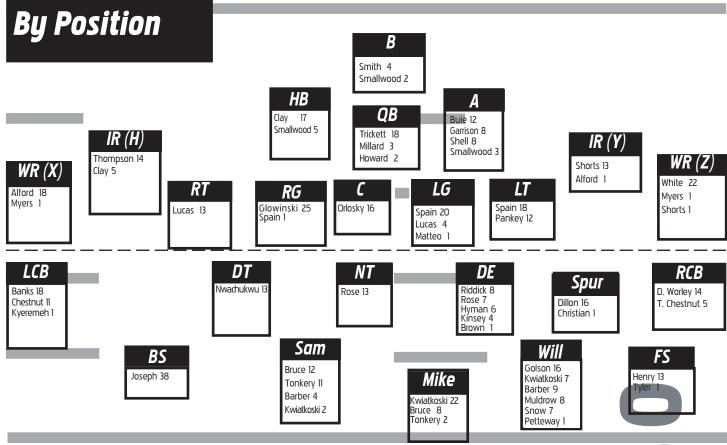
## 2001

Shawn Terry 100 kickoff return vs. Maryland Shawn Hackett 10 fumble return vs. Rutgers Shawn Hackett 50 interception return vs. Rutgers

## 2000

Grant Wiley 22 interception return vs. Boston College Shawn Hackett 41 interception return vs. Boston College Grant Wiley 15 interception return vs. Idaho Ben Meighan 36 fumble return vs. VT Shawn Terry 100 kickoff return vs. Syracuse Bryant 49 interception return vs. Rutgers Jason Davis 0 fumble return vs. East Carolina Shawn Terry 89 kickoff return vs. Pitt Lance Frazier 32 interception return vs. Pitt Shawn Terry 99 kickoff return vs. Ole Miss

# **Career Starts** By Position



# 2014 Offense Game-By-Game Starters

Game	WR (x)	IR (H)	IR (Y)	WR (Z)	LT	LG	С	RG	RT	Α	В	НВ	QB
Alabama	Alford		Thompson	White	Pankey	Spain	Orlosky	Glowinski	Lucas	Shell	Smallwood		Trickett
Towson	Alford		Thompson	White	Pankey	Spain	Orlosky	Glowinski	Lucas	Shell		Clay	Trickett
Maryland	Alford	Shorts		White	Pankey	Spain	Orlosky	Glowinski	Lucas	Shell	Smallwood	'	Trickett
Oklahoma	Alford		Thomspon	White	Pankey	Spain	Orlosky	Glowinski	Lucas	Shell		Clay	Trickett
Kansas	Alford	Shorts	'	White	Pankey	Spain	Orlosky	Glowinski	Lucas	Shell	Smallwood	'	Trickett
Texas Tech	Alford	Shorts		White	Pankey	Spain	Orlosky	Glowinski	Lucas	Smallwood		Clay	Trickett
Baylor	Alford		Thompson	White	Pankey	Spain	Orlosky	Glowinski	Lucas	Shell		Clay	Trickett
Oklahoma State	Alford		Thompson	White	Pankey	Spain	Orlosky	Glowinski	Lucas	Smallwood	-	Clay	Trickett
TCU	Alford		Thompson	White	Pankey	Spain	Orlosky	Glowinski	Lucas	Smallwood		Clay	Trickett
Texas	Alford	Shorts	Thompson	White	Pankey	Spain	Orlosky	Glowinski	Lucas	Smallwood		'	Trickett
Kansas State	Alford		Thompson	White	Pankey	Spain	Orlosky	Glowinski	Lucas	Shell		Smallwood	Trickett
Iowa State	Alford			White	Pankey	Matteo	Orlosky	Glowinski	Lucas	Buie	Smallwood	Smith	Howard
Texas A&M	Alford		Thompson	White	Pankey	Spain	Orlosky	Glowinski	Lucas	Shell		Clay	Howard

# 2014 Defense Game-By-Game Starters

Game	DT	NT	DE	Sam	Mike	Will	Spur	LCB	FS	BS	RCB	
Alabama	Nwachukwu	Rose	Hyman	Tonkery	Kwiatkoski	Golson	Dillon	Chestnut	Henry	Joseph	Worley	
Towson	Nwachukwu	Rose	Hyman	Tonkery	Kwiatkoski	Golson	Dillon	Chestnut	Henry	<u>Joseph</u>	Worley	
Maryland	Nwachukwu	Rose	Hyman	Bruce	Kwiatkoski	Golson	Dillon	Chestnut	Henry	Joseph	Worley	
Oklahoma	Nwachukwu	Rose	Hyman	Tonkery	Kwiatkoski	Golson	Dillon	Banks	Henry	<u>Joseph</u>	Chestnut	
Kansas	Riddick	Rose	Nwachukwu	Tonkery	Kwiatkoski	Muldrow	Dillon	Banks	Henry	Joseph	Chestnut	
Texas Tech	Riddick	Rose	Nwachukwu	Tonkery	Kwiatkoski	Muldrow	Dillon	Chestnut	Henry	<u>Joseph</u>	Worley	
Baylor	Brown	Rose	Nwachukwu	Tonkery	Kwiatkoski	Muldrow	Dillon	Chestnut	Henry	Joseph	Worley	
Oklahoma State	Riddick	Rose	Nwachukwu	Tonkery	Kwiatkoski	Muldrow	Dillon	Banks	Henry	<u>Joseph</u>	Worley	
TCU	Riddick	Rose	Nwachukwu	Tonkery	Kwiatkoski	Muldrow	Dillon	Chestnut	Henry	Joseph	Worley	
Texas	Riddick	Rose	Nwachukwu	Tonkery	Kwiatkoski	Muldrow	Dillon	Chestnut	Henry	Joseph	Worley	
Kansas State	Riddick	Rose	Nwachukwu	Tonkery	Kwiatkoski	Muldrow	Christian	Chestnut	Henry	Joseph .	Worley	
Iowa State	Riddick	Rose	Nwachukwu	Tonkery	Kwiatkoski	Petteway	Dillon	Chestnut	Henry	Joseph	Worley	
Texas A&M	Riddick	Rose	Nwachukwu	Tonkery	Kwiatkoski	Muldrow	Dillon	Chestnut	Henry	<u>Joseph</u>	Worley	

#HailWV

# West Virginia Depth Chart



Career Games	Play	ed/S	Start	s	
	GP/GS	2014	2013	2012	2011
Mike Molinari, r-Sr., H/P	51/0	13/0	12/0	13/0	13/0
Quinton Spain, r-Sr., OL	50/38	12/12	12/12	13/13	13/1
Ishmael Banks, r-Sr., CB/S Wes Tonkery, r-Sr., S/LB	44/19 39/13	8/3 12/12	12/12 5/0	11/4 13/0	13/0 9/1
Cody Clay, r-Jr., RB/WR	38/22	13/7	12/9	13/6	2/ I 
John DePalma, Jr., LS	38/0	13/0	12/0	13/0	
Karl Joseph, Jr., S	38/38	13/13	12/12	13/13	
Shaq Petteway, r-Jr., S/LB	38/1	13/1	0/0	13/0	12/0
Kyle Rose, r-Jr., DL	38/20	13/13	12/6	13/1	
Isaiah Bruce, r-Jr., LB Dustin Garrison, r-Jr., RB	37/20 37/8	13/1 12/0	11/7 3/0	13/12 10/0	 12/8
Jewone Snow, r-Sr., LB	37/7	13/0	9/0	4/0	11/7
Andrew Buie, r-Jr., RB	36/12	12/1	0/0	13/9	11/2
Jordan Thompson, Jr., WR	36/13	13/9	10/2	13/2	
Garrett Hope, Jr., LB/WR	35/0	12/0	11/0	12/0	
KJ Dillon, Jr., S Nick Kwiatkowski, r-Jr., LB	35/16 35/24	13/12 13/13	9/4 10/10	13/0 12/1	
KJ Myers, r-Jr., WR	33/24	12/0	12/2	9/0	
Jared Barber, Sr., LB	32/13	0/0	10/7	10/4	12/2
Eric Kinsey, Jr., DL	32/4	9/0	10/3	13/1	
Ricky Rumph, Jr., CB	31/0	13/0	9/0	9/0	
Terrell Chestnut, r-Jr., CB	28/15	12/12	10/0	6/3	
Christian Brown, r-So., DL Mario Alford, Sr., WR	27/1 25/18	12/1 13/13	4/0 12/5	11/0	
Michael Calicchio, r-Sr., OL	25/10	13/13	12/3		
Mark Glowinski, r-Sr., OL	25/25	13/13	12/12		
Jarrod Harper, r-So. S	25/0	13/0	12/0		
Nick O'Toole, Jr., P	25/0	13/0	12/0		
Daikiel Shorts, So., WR	25/13	13/4	12/9		
Wendell Smallwood, So., RB	25/10	13/9	12/1		
Dreamius Smith, Sr., RB Brandon Golson, Sr., LB	25/4 24/16	13/1 12/4	12/3 12/12		
Russell H-James, r-Jr., OL	24/0	12/0	10/0	2/0	
Josh Lambert, r-So., K	24/0	13/0	11/0		
Tyler Orlosky, r-So., OL	24/16	13/13	11/3		
Kevin White, r-Sr., WR	24/22	13/13	11/9		
Dontrill Hyman, Sr., DE	23/6	11/4	12/2 9/4	1/0	
Marquis Lucas, r-Jr., OL Justin Arndt, r-So., LB	23/17 22/0	13/13 13/0	9/4	1/0	
Noble Nwachukwu, r-So., DL	22/13	13/13	9/0		
Daryl Worley, So., CB	22/16	11/11	11/5		
Jeremy Tyler, So., S	21/1	13/0	8/1		
Adam Pankey, r-So., OL	20/13	13/13	7/0		
Paul Millard, Sr., QB Clint Trickett, r-Sr., QB	19/3 19/18	0/0 11/11	7/3 8/7	8/0	4/0
Logan Moore, r-Sr., WR	18/0	8/0	10/0		
Sean Walters, r-So., LB	18/0	6/0	12/0		
Nana Kyeremeh, r-So., CB	17/1	4/0	0/0	13/1	
Vernon Davis, r-So., WR	16/0	10/0	6/0		
Devonte Mathis, r-So., WR	15/0	8/0	7/0		
Al-Rasheeed Benton, r-Fr., LB Dravon Henry, Fr., S	13/0 13/13	13/0 13/13			
Edward Muldrow, Jr., LB	13/13	13/13			
Shaq Riddick, r-Sr., DL	13/8	13/8			
Dayron Wilson, r-Jr., S	13/0	13/0			
Cullen Christian, r-Sr., S	12/1	12/1			
Rushel Shell, r-So., RB	12/8	12/8			
Elijah Wellman, r-Fr., TE/FB Shelton Gibson, r-Fr., WR	12/0 12/0	12/0 12/0			
Darrien Howard, So., DL	12/0	8/0	4/0		
Jaylon Myers, Fr., CB	11/0	11/0			
Marvin Gross, So., LB	10/0	0/0	10/0		
Brandon Napoleon, r-So., CB	10/0	0/0	10/0		
Xavier Preston, Fr., LB	9/0	9/0 8/0			
Jon Lewis, r-Fr., DL Grant Lingafelter, r-Fr., OL	8/0 5/0	5/0			
Tony Matteo, r-So., OL	5/1	5/1			
Stone Underwood, r-Jr., OL	4/0	4/0			
Skyler Howard, So., QB	4/2	4/2			
Darren Arndt, r-So., DL	2/0	1/0	1/0		
Brandon Jackson, r-Jr., OL/DL		1/0	0/0	1/0	
Marcell Lazard, r-Fr., OL Hodari Christian, r-Fr., LB	2/0 2/0	2/0 2/0			
William Crest, Jr., Fr., QB	1/0	1/0			
Nick Meadows, r-Fr., LS	1/0	1/0			
Mike Molina, r-Fr., K	1/0	1/0			
Malik Greaves, r-Fr., S	1/0	1/0			
Tanner Grose, r-Sr., LB Keishawn Richardson, Jr., CB	1/0 1/0	1/0 1/0			
ixeisiiawii Niciiaiusuli, Ji., CB	1/0	1/0	-	-	

Offense	NI-	Nama	114	18/4	<b>CI</b>	CD.		
Position WR (X)	<b>No.</b> 5	<b>Name</b> Mario Alford	<b>Ht.</b> 5-9	<b>Wt.</b> 177	<b>Cl.</b> Sr.	<b>GP</b> 25	<b>GS</b> 18	<b>Hometown</b> Greenville, Ga.
WII (X)	1	Shelton Gibson	5-11	190	r-Fr.	12	0	Cleveland, Ohio
IR (H)	6	Daikiel Shorts	6-1	198	So.	25	13	Clayton, N.J
	19	KJ Myers	6-2	195	r-Jr.	33	2	Jacksonville, Fla.
LT	57 63	Adam Pankey	6-5	302	r-So.	20 25	13	Hamilton, Ohio
LG	63 67	Michael Calicchio Quinton Spain	6-9 6-5	330 332	r-Sr. r-Sr.	50	0 38	Brooklyn, N.Y. Petersburg, Va.
	69	Tony Matteo	6-5	296	r-So.	5	1	Clinton, Ohio
C	65	Tyler Orlosky	6-4	301	r-So.	24	16	Cleveland, Ohio
	59	Stone Underwood	6-3	298	r-Jr.	4	0	Brookhaven, Miss.
RG	64	Mark Glowinski	6-5	312	r-Sr.	25	25	Wilkes-Barre, Pa.
RT	79 78	Grant Lingafelter Marquis Lucas	6-5 6-4	304 314	r-Fr. r-Jr.	5 23	0 17	Chagrin Falls, Ohio Miami, Fla.
,	89	Russell Haughton-James	6-6	290	r-Jr.	24	0	Plantation, Fla.
IR (Y)	10	Jordan Thompson	5-7	165	Jr.	36	13	Katy, Texas
	19	KJ Myers	6-2	195	r-Jr.	33	2	Jacksonville, Fla.
WR (Z)	11	Kevin White	6-3	210	r-Sr.	24	22	Plainfield, N.J.
QB	81 3	Vernon Davis Jr. Skyler Howard	5-9 6-0	173 206	r-So. So.	16 4	0 2	Miami, Fla. Fort Worth, Texas
QB	14	Paul Millard	0-0	200	50.	7	2	TOTE WOTEH, TEXAS
HB (B)	88	Cody Clay	6-4	262	r-Jr.	38	22	Alum Creek, W.Va.
	28	Elijah Wellman	6-1	238	r-Fr.	12	0	Huntington, W.Va.
RB (A)	7	Rushel Shell	5-10	215	r-So.	12	8	Hopewell, Pa.
	4 13	Wendell Smallwood Andrew Buie	5-11 5-9	200 185	So. r-Jr.	25 36	10 12	Wilmington, Del. Jacksonville, Fla.
	2	Dreamius Smith	6-0	217	Sr.	25	4	Wichita, Kan.
	29	Dustin Garrison	5-9	181	r-Jr.	37	8	Pearland, Texas
Defense				****				
Position DE	<b>No.</b> 97	<b>Name</b> Noble Nwachukwu	<b>Ht.</b> 6-2	<b>Wt.</b> 265	<b>CI.</b> r-So.	<b>GP</b> 22	<b>GS</b> 13	Hometown Wylie, Texas
DE	95	Christian Brown	6-2	285	r-So.	27	1	Ft. Myers, Fla.
NT	93	Kyle Rose	6-4	294	r-Jr.	38	20	Centerville, Ohio
	49	Darrien Howard	6-1	286	So.	12	0	Dayton, Ohio
DE	4	Shaq Riddick	6-6	242	Sr.	13	8	Akron, Ohio
	2 99	Brandon Golson Dontrill Hyman	6-2 6-4	228 288	Sr. Sr.	24 23	16 6	St. Mathews, S.C. Warsaw, N.C.
SPUR	9	KJ Dillon	6-1	206	Jr.	35	16	Apopka, Fla.
	25	Dayron Wilson	5-10	199	r-Jr.	13	0	Woodbridge, Va.
SAM	37	Wes Tonkery	6-2	223	r-Sr.	39	13	Shinnston, W.Va.
	31	Isaiah Bruce	6-3	234	r-Jr.	37	20	Jacksonville, Fla.
MIKE	35 17	Nick Kwiatkoski Al-Rasheed Benton	6-2 6-1	236 225	r-Jr. r-Fr.	35 13	24 0	Bethel Park, Pa. Newark, N.J.
WILL	20	Edward Muldrow	6-3	205	Jr.	13	8	Snellville, Ga.
****=	36	Shaq Petteway	6-0	228	r-Jr.	38	1	Steubenville, Ohio
LCB	7	Daryl Worley	6-1	199	So.	22	16	Philadelphia, Pa.
	14	Ricky Rumph	5-11	184	Jr.	31	0	Daytona Beach, Fla.
FS	6 24	Dravon Henry	5-11 5-11	198 202	Fr. So.	13 21	13 1	Aliquippa, Pa.
BS	8	Jeremy Tyler Karl Joseph	5-11	196	Jr.	38	38	Lithonia, Ga. Orlando, Fla.
	22	Jarrod Harper	6-0	207	r-So.	25	0	Frostburg, Md.
RCB	16	Terrell Chestnut	5-10	190	r-Jr.	28	15	Pottstown, Pa.
	34	Ishmael Banks	6-0	184	r-Sr.	44	19	Richmond, Va.
	27	Jaylon Myers	6-2	195	r-Jr.	11	0	North Augusta, S.C.
Special '	Teams	3						
Position	No.	Name	Ht.	Wt.	CI.	GP	GS	Hometown
K	86	Josh Lambert	5-11	215	r-So.	24	0	Garland, Texas
	48	Michael Molinari	6-2	209	r-Sr.	51	0	Parkersburg, W.Va.
P	91 48	Nick O'Toole Michael Molinari	6-4 6-2	223 209	Jr. r-Sr.	25 51	0	Corona, Calif. Parkersburg, W.Va.
LS	48 87	John DePalma	6-2 6-5	247	1-51. Jr.	38	0	Cumming, Ga.
	27	Nick Meadows	5-11	219	r-Fr.	1	0	Williamstown, W.Va.
Н	48	Michael Molinari	6-2	209	r-Sr.	51	0	Parkersburg, W.Va.
КО	48	Michael Molinari	6-2	209	r-Sr.	51	0	Parkersburg, W.Va.
PR	81	Vernon Davis Jr.	5-9	173	r-So.	16	0	Miami, Fla.
	7 10	Daryl Worley Jordan Thompson	6-1 5-7	199 165	So. Jr.	22 36	0	Philadelphia, Pa. Katy, Texas
KR	5	Mario Alford	5-9	177	Sr.	25	0	Greenville, Ga.
	1	Shelton Gibson	5-11	190	r-Fr.	12	0	Cleveland, Ohio
	4	Wendell Smallwood	5-11	200	So.	25	0	Wilmington, Del.



## Record Under Holgorsen

overall2	8-23
playing at home1	
playing on the road	
playing at a neutral site	
vs. ranked opponents	
in bowl games	
in overtime	1-3
more than 7 days to prepare	
in August	
in September	
in October	
in November	5-10
in December	2-2
in January	
outrushing opponent	
when rushing for 200 yards	
when rushing for 300 yards	
outrushed by opponent 1	
outpassing opponent2	1-13
when passing for 300 yards1	/-10
when passing for 400 yards	
when passing for 500 yards	2-0
when passing for 600 yards	1-0
outpassed by opponent	7-10
when allowing 200 yards passing1	7-17
when allowing 250 yards passing1	
when allowing 300+ yards passing	6-7
more total offense than opponent	
when having 400+ total offense2	
when having 500+ total offense	
when having 600+ total offense	
when having 700+ total offense	
when having 800+ total offense	
same total offense as opponent	
less total offense than opponent	4-15
when allowing 400+ total offense1	
when allowing 500+ total offense	2-9
committing fewer turnovers	11-6
committing more turnovers	9-14
turnovers are even	8-3
0-30:00 of time of possession1	
30:01-plus of time of possession	
scoring first	
opponent scores first1	
leading after the 1st quarter	14-7
trailing after the 1st quarter	0_15
tied after the 1st quarter	5_1
leading at halftime	
trailing at halftime	
•	
tied at halftime	1-3
leading after the 3rd quarter	
trailing after the 3rd quarter	
tied after the 3rd quarter	
scoring 0-10 points2	
scoring 11-20 points2	
	8-16
scoring 21-30 points2	
scoring 21-30 points2 scoring 31-40 points	25-9
scoring 31-40 points	13-3
scoring 31-40 pointsscoring 41-plus points	13-3 8-23
scoring 31-40 points	13-3 8-23 3-23
scoring 31-40 points	13-3 8-23 3-23 6-22
scoring 31-40 points	13-3 8-23 3-23 6-22 8-22
scoring 31-40 points	13-3 8-23 3-23 6-22 8-22 2-11
scoring 31-40 points	13-3 8-23 3-23 6-22 8-22 2-11 13-3
scoring 31-40 points	13-3 8-23 3-23 6-22 8-22 2-11 13-3 8-11
scoring 31-40 points	13-3 8-23 3-23 6-22 8-22 2-11 13-3 8-11 8-1
scoring 31-40 points	13-3 8-23 3-23 6-22 8-22 2-11 13-3 8-11 8-1
scoring 31-40 points	13-3 8-23 3-23 6-22 8-22 2-11 13-3 8-11 8-1 9-13
scoring 31-40 points	13-3 8-23 3-23 6-22 8-22 2-11 13-3 8-11 8-1 9-13 8-2 2-0
scoring 31-40 points	13-3 8-23 6-22 8-22 2-11 13-3 8-11 8-1 9-13 8-2 2-0 0-12
scoring 31-40 points	13-3 8-23 6-22 8-22 2-11 13-3 8-11 8-1 9-13 8-2 2-0 0-12 6-11

# West Virginia Head Coach Dana Holgorsen - Fourth Year



# Coaching Highlights West Virginia

- Fourth year as the head coach at West Virginia University, guiding the program in its third year of Big 12 Conference affiliation
- Finished with a 7-6 overall record and a 5-4 record in Big 12 play, tying for fourth place, WVU's highest league finish in the Big 12
- ▶ Led the Mountaineers to a Liberty Bowl berth, his third bowl in four seasons at WVU
- ▶ Four Mountaineers earned 28 All-America honors.
- ▶ WVU had four players named to the coaches' All-Big 12 teams and five players selected to the Associated Press team
- Kevin White was a finalist for the Fred Biletnikoff Award and a semifinalist for the Maxwell Award.
- ▶ White was the third Mountaineer to finish with more than 100 receptions in a season and the eighth to have 1,000 or more receiving yards.
- ▶ White's 109 receptions were third most in the nation and his 1,447 yards were sixth most
- Josh Lambert was a finalist for the Lou Groza Award.
- Lambert set the NCAA record for most field goals made of 40 yards or more in a season (16) and tied the mark for games with the most multiple field goals (10).
- Lambert's 30 field goals made in the season tied the school record for most made in a season and was the most made in the nation.
- ▶ Clint Trickett was a semifinalist for the Davey O'Brien Award
- ▶ Trickett was the third Mountaineer to finish with more than 3,000 yards passing in a season.
- ▶ Shaq Riddick was named the Big 12 Conference Defensive Newcomer of the Year
- ▶ Defeated No. 4 Baylor for his sixth win over a Top 25 and first over a Top 10 team
- ▶ WVU was ranked in the Top 25 for three weeks, including as high as No. 20
- Three receivers have had seven straight 100-yard receiving performances since 2000, Michael Crabtree, Justin Blackmon and Kevin White, all three coached by Holgorsen.
- ▶ Receiver Kevin White was No. 6 nationally in receptions per game, receiving yards, No. 8 in receiving yards per game and No. 19 in receiving touchdowns.
- Duarterback Clint Trickett was No. 6 in the nation in completions per game, No. 10 in passing yards per game, No. 11 in completion percentage, No. 21 in total offense, No. 22 in passing yards, No. 33 in passing efficiency and No. 54 in passing touchdowns.
- ▶ Kicker Josh Lambert finished No. 1 nationally in field goals per game and No. 8 in scoring.
- ▶ Kickoff returner Mario Alford was No. 8 nationally in kickoff return yards per game.

- ▶ Defeated No. 11 Oklahoma State for his fifth win over a Top 25 team at WVU
- ▶ Had six players earn All-Big 12 Conference honors, including Charles Sims who was a first-team selection
- ▶ Sims also was named the Big 12 Conference Newcomer of the Year
- ▶ Sims and Will Clarke were drafted in the third round of the NFL Draft, giving him six players drafted in the Top three rounds

- ➤ Served as West Virginia's Campaign Chair for United Way, raising more than \$330,000, exceeding the goal ➤ Led football program into its first year of competition in the Big 12 Conference
- ▶ Guided West Virginia to a 7-6 overall record in 2012 and an appearance in the New Era Pinstripe Bowl
- ▶ Earned national rankings in 10-of-16 weeks during the 2012 season in both the AP and USA Today Coaches' Polls, reaching as high as No. 4 in USA Today Coaches' Poll and No. 5 in the AP Poll
- ▶ Five Mountaineer players earned 25 All-America honors
- Three Mountaineer players were drafted in the Top 3 rounds of the NFL Draft, including the No. 8 selection Tavon Austin
- ▶ Holgorsen has had a first-round NFL draft choice for two straight years, the only WVU coach to accomplish that
- ▶ Tavon Austin and Stedman Bailey were one of four sets of 1,000-yard receivers nationally
- ▶ WVU was one of only two schools nationally to have a 4,000-yard passer and a pair of 1,000-yard receivers
- ▶ WVU was ranked No. 9 nationally in scoring offense and No. 10 in passing offense and total offense.
- ▶ Geno Smith led the nation in passing touchdowns (42)

# West Virginia Head Coach Dana Holgorsen - Fourth Year

Cabaal	Desition	P 1
		Record
west virginia		7-6
W. INC. d. t.		
		4-8
West Virginia		<u>7-6</u>
West Virginia		10-3
	Big East Champions	
	Orange Bowl Champions	
Oklahoma State	Offensive Coordinator/Quarterbacks	11-2
	Alamo Bowl Champions	
Houston	Offensive Coordinator/Quarterbacks	10-4
	Armed Forces Bowl	
Houston	Offensive Coordinator/Quarterbacks	8-5
Texas Tech		9-4
Texas Tech		8-5
Texas Tech		9-3
10/100	Cotton Bowl	
Texas Tech	Inside Receivers	8-4
10/100		
Texas Tech		8-5
TEXAS TECH		
Texas Tech		9-5
TCAGS TCCII		
Toyas Toch		7-5
TEAGS TEEN		
Toyac Toch		7-6
Texas Tech		1-0
Wingsto		3-8
		4-6
wississibhi collede		8-2
Mississippi College		4.0
		4-8
		6-5
vaidosta State		11-2
Valdanta Chil		0.0
		8-3
<b>n Totals</b> - at West Virginia	28-23 Overall - 28-23 (Fourth Season)	
	Houston  Texas Tech  Wingate  Mississippi College  Mississippi College  Valdosta State  Valdosta State	West Virginia  West Virginia  Head Coach  Big East Champions Orange Bowl Champions Orange Bowl Champions Offensive Coordinator/Quarterbacks  Alamo Bowl Champions  Offensive Coordinator/Quarterbacks  Armed Forces Bowl  Houston  Offensive Coordinator/Quarterbacks  Armed Forces Bowl Champions  Texas Tech  Co-Offensive Coordinator/Inside Receivers  Gator Bowl Champions  Texas Tech  Co-Offensive Coordinator/Inside Receivers  Insight.com Bowl Champions  Texas Tech  Co-Offensive Coordinator/Inside Receivers  Inside Receivers  Holiday Bowl Champions  Texas Tech  Inside Receivers  Holiday Bowl Champions  Texas Tech  Inside Receivers  Houston Bowl Champions  Texas Tech  Inside Receivers  Alamo Bowl  Wingate  Quarterbacks/Wide Receivers /Special Teams  Mississippi College  Quarterbacks/Wide Receivers /Special Teams  American Southwest Conference Champions  Mississippi College  Quarterbacks/Wide Receivers /Special Teams  American Southwest Conference Champions  American Southwest Conference Champions  Quarterbacks/Wide Receivers /Special Teams  American Southwest Conference Champions

- ▶ Smith was one of only two quarterbacks to throw for more than 4,000 yards for two straight years
- ▶ Smith was one of five quarterbacks nationally to throw for 30 or more touchdowns in two straight years
- ▶ Bailey led the nation in receiving touchdowns (25) and finished with the second highest amount ever in a single season
- Austin was the only player nationally to finish with 100 or more receptions for two straight years
- Austin was the only player nationally to finish with more than 2,000 all-purpose yards for two straight vears
- Austin was the only player in NCAA history to finish his career with more than 3,000 receiving yards and more than 1,000 yards rushing
- Austin was the recipient of the Paul Hornung Award, the nation's most versatile player
- Austin was the recipient of the Jet Award, the nation's top returner
- ▶ Austin was named the Big 12 Conference co-Special Teams Player of the Year
- ▶ Bailey was a finalist for the Fred Biletnikoff Award
- ▶ Smith was a finalist for the Johnny Unitas Golden Arm and Manning Awards

## 2011

- ▶ Named FWAA First-Year Head Coach of the Year
- ▶ Posted a 10-3 mark in his first season as head coach, only WVU coach to win 10 games in his first year
- ▶ Led West Virginia to Big East Championship and BCS win, first WVU coach to accomplish that feat
- ▶ Earned national rankings in 13-of-16 weeks of 2011 season in both the AP and USA Today Coaches Polls, reaching as high as No. 11 in the AP Poll and tied for No. 14 in the USA Today Coaches Poll
- ▶ Tied for fourth in wins among first-year head coaches nationally
- ▶ One of seven coaches to take his program to a BCS Bowl in his first year as a head coach, and only one of three (Larry Coker, 2001; Chris Peterson, 2007) to win the bowl game.
- Fourth WVÚ coach to make a bowl appearance and win in his first season (Bill Stewart, Dudley DeGroot, Marshall Glenn)
- ▶ Three Mountaineer players earned seven All-America honors
- ▶ Three Mountaineer players drafted in the NFL Draft, including the No. 15 pick, Bruce Irvin
- ▶ WVU led the BIG EAST with 10 all-conference honorees and the Special Teams Player of the Year, Austin
- ▶ WVU finished No. 6 nationally in passing offense, No. 13 in scoring offense and No. 15 in total offense.
- ▶ The Mountaineer offense ranked No. 67 in total offense in 2010, the year before Holgorsen arrived, and he took it to No. 15 in 2011.
- In 2011, Austin and Bailey were the fourth pair of 1,000-yard receivers nationally (Houston, USC, SMU).



## Holgorsen's Offensive Output

▶ Since 2005, Dana Holgorsen has been the mastermind behind some of the nation's most prolific offenses Starting as the offensive coordinator at Texas Tech, then Houston and Oklahoma State, and now as the head coach at West Virginia, his offensive units are known for their ability to move the ball, pile up yardage and score a

plethora of points.	ardage and	i score a
4,000-Yard Passers		
Graham Harrell/Texas Tech	2007	5,706
Case Keenum/Houston	2009	5,671
Case Keenum/Houston	2008	5,020
Graham Harrell/Texas Tech	2006	4,555
Geno Smith/West Virginia	2011	4,385
Brandon Weeden/Oklahoma State	2010	4,277
Cody Hodges/Texas Tech	2005	4,238
Geno Smith/West Virginia	2012	4,205
30+ Passing Touchdowns		
Graham Harrell/Texas Tech	2007	48
Case Keenum/Houston	2009	44
Case Keenum/Houston	2008	44
Geno Smith/West Virginia	2012	42
Graham Harrell/Texas Tech	2006	38
Brandon Weeden/Oklahoma State	2010	34
Geno Smith/West Virginia	2011	31
Cody Hodges/Texas Tech	2005	31
1,000-Yard Rushers		
Kendall Hunter/Oklahoma State	2010	1,548
Bryce Beall/Houston	2008	1,247
Charles Sims/West Virginia	2013	1,095
1,000-Yard Receivers		
Michael Crabtree/Texas Tech	2007	1,962
Justin Blackmon/Oklahoma State	2010	1,782
Stedman Bailey/West Virginia	2012	1,622
Kevin White, West Virginia	2014	1,447
Joe Filani/Texas Tech	2006	1,300
Tavon Austin/West Virginia	2012	1,289
Stedman Bailey/West Virginia Danny Amendola/Texas Tech	2011	1,279 1,245
	2007	
James Cleveland/Houston Tavon Austin/West Virginia	2009 2011	1,214
Joe Filani/Texas Tech	2011	1,186 1,048
Tyrone Carrier/Houston	2003	1,046
Tyrone Carrier/Houston	2009	1,025
Patrick Edwards/Houston	2008	1,020
	2007	1,021
90+ Receptions Michael Crabtree/Texas Tech	2007	134
Tavon Austin, West Virginia	2012	114
Stedman Bailey/West Virginia	2012	114
occaman bancy, rest virginia	2312	

James Cieveland/Houston	2009	104
Tavon Austin/West Virginia	2011	101
Tyrone Carrier/Houston	2009	91
Joe Filani/Texas Tech	2006	91
<b>Double-Digit Receiving Touchdowns</b>		
Stedman Bailey/West Virginia	2012	25
Michael Crabtree/Texas Tech	2007	22
Justin Blackmon/Oklahoma State	2010	20
James Cleveland/Houston	2009	14
Joe Filani/Texas Tech	2006	13
Tavon Austin/West Virginia	2012	12
Stedman Bailey/West Virginia	2011	12
Mario Alford/West Virginia	2014	11
Mark Hafner/Houston	2009	11
Robert Johnson/Texas Tech	2006	11
Kevin White/West Virginia	2014	10
Jarrett Hicks/Texas Tech	2005	10
Double-Digit Rushing Touchdowns		

2014

2007

2005

109

109

104

Justin Blackmon/Oklahoma State Kevin White/West Virginia

Danny Amendola/Texas Tech

James Cleveland/Houston

Bryce Beall/Houston	2008	13	
Shawne Alston/West Virginia	2011	12	
Charles Sims/West Virginia	2013	11	
Shannon Woods/Texas Tech	2006	10	
1,800-Yard All-Purpose Yards			
Tavon Austin/West Virginia	2012	2,910	
Tavon Austin/West Virginia	2011	2,574	
Tyrone Carrier/Houston	2009	2,213	
Michael Crabtree/Texas Tech	2007	1,978	
Justin Blackmon/Oklahoma State	2010	1,866	
Tyrone Carrier/Houston	2008	1,844	

Shannon Woods/Texas Tech

Taureen Henderson/Texas Tech

Kendall Hunter/Oklahoma State

17



## Offensive Output Under Holgorsen (Continued)

## **Team Rankings** 2014 (West Virginia)

Passing Offense - No. 9 First Down Offense - No. 11 Total Offense - No. 12 Completion Percentage - No. 23 Passing Efficiency - No. 33 Scoring Offense - No. 34

## 2012 (West Virginia)

Passing Efficiency – No. 5 Scoring Offense - No. 9 Passing Offense – No. 10 Total Offense – No. 10 First Down Offense - No. 14

## 2011 (West Virginia)

Passing Offense - No. 6 Red Zone Offense - No. 11 Scoring Offense – No. 13 Total Offense – No. 15 Passing Efficiency – No. 19 First Down Offense - No. 27

## 2010 (Oklahoma State)

Red Zone Offense - No. 1 Passing Offense - No. 2 Total Offense - No. 3 Scoring Offense – No. 3 First Down Offense – No. 4 Tackles for Loss Allowed – No. 6 Sacks Allowed – No. 7 Passing Efficiency – No. 12 Rushing Offense – No. 36

## 2009 (Houston)

Passing Offense - No. 1 Total Offense - No. 1 Scoring Offense - No. 1 First Down Offense – No. 1 Tackles for Loss Allowed – No. 2 Third Down Efficiency - No. 3 Passing Efficiency - No. 7 Sacks Allowed - No. 24 Red Zone Offense - No. 28

## 2008 (Houston)

Passing Offense – No. 2 Fassing Offense – No. 2
First Down Offense – No. 4
Passing Efficiency – No. 8
Scoring Offense – No. 10
Third Down Efficiency – No. 11

# 2007 (Texas Tech)

Passing Offense - No. 1 Total Offense – No. 2 Passing Efficiency – No. 5 Scoring Offense – No. 7 Tackles for Loss Allowed – No. 12 Third Down Efficiency – No. 13 Sacks Allowed – No. 22

## 2006 (Texas Tech)

Passing Offense – No. 3 Tackles for Loss Allowed – No. 3 Total Offense - No. 6 Scoring Offense - No. 13 Passing Efficiency – No. 23 Sacks Allowed – No. 24

## 2005 (Texas Tech)

Passing Offense - No. 1 Scoring Offense - No. 4 Total Offense – No. 6 Passing Efficiency - No. 14

# West Virginia Head Coach Dana Holgorsen - Fourth Year



- ▶ WVU was one of two schools nationally to have a 4,000-yard passer and two 1,000-yard receivers
- Duarterback Geno Smith finished No. 5 nationally in passing yards per game, No. 8 in completions per game and total offense and No. 17 in passing efficiency.
- Austin finished No. 1 nationally in all-purpose yardage (198.0), No. 6 in punt returns, No. 8 in receptions per game, No. 20 in kickoff returns and No. 23 in receiving yards per game.
- ▶ Bailey finished No. 13 nationally in receiving yards per game.

- **Oklahoma State**▶ In 2010, was named a finalist for the Frank Broyles Award, signifying the top assistant coach in college football and named the rivals.com national offensive coordinator of the year
- In 2010, the Cowboys led the nation in total offense during the regular season and finished No. 2 in passing offense and No. 3 in total and scoring offense.
- ▶ OSU averaged 520.23 yards per game in total offense, including 345.9 passing yards and 44.23 points per game.
- ▶ The Cowboy offense ranked No. 61 nationally in total offense in 2009, the year before Holgorsen
- arrived, and he took it to the No. 1 spot in 2010. Quarterback Brandon Weeden became the first OSU passer to earn first team all-Big 12 honors. He
- was a finalist for the Manning Award, given to the top quarterback in the nation.

  Receiver Justin Blackmon was named the recipient of the 2010 Biletnikoff Award, given to the top
- receiver in the nation, and running back Kendall Hunter was a finalist for the Doak Walker Award, given to the nation's top running back.
- ▶ Weeden, Hunter and Blackmon became only the second trio in NCAA history to pass for at least 3,000 yards, run for more than 1,500 yards and have more than 1,500 yards receiving in the same season.

- In 2009, UH led the nation in total offense with 563 yards per game, scoring offense with 42.2 points per game, and passing offense with 433.7 yards per game.
- In 2008, his first year at Houston, the Cougars ranked second in the nation in passing offense (401.6) and total offense (562.77). UH scored 40.62 points per game to rank 10th nationally.
- ▶ Houston quarterback Case Keenum led the nation in total offense in 2008 and 2009, with 403.15 yards of total offense per game as a sophomore and 416.36 yards of offense as a junior.
- ▶ Keenum ranked among the nation's top-10 passing efficiency leaders each of his two seasons under Holgorsen's watch.

## **Texas Tech**

- ▶ During his tenure as offensive coordinator, the Red Raiders increased their offensive numbers from 324.8 yards per game to 529.6 yards per game.
- In 2007, Texas Tech led the nation in passing offense (470.31 yards per game), ranked second in total offense (529.62 yards per game) and was seventh in scoring offense (40.92 points per game).
- ▶ Quarterback Graham Harrell led the nation in total offense and receiver Michael Crabtree led the nation in receptions per game and receiving yards per game. Crabtree won the Biletnikoff Award as America's top receiver in 2007.
- In 2006, the Red Raiders ranked third nationally in passing offense and sixth in total offense. Harrell was third nationally in total offense with 344.38 yards per game.
- In 2005, Texas Tech led the nation in passing offense with 388.83 yards per game, was fourth in scoring offense at 39.42 points per game and was sixth in total offense with 495.83 yards per contest.
- ▶ Quarterback Cody Hodges ranked second in the country with 369.08 yards per game.

▶ Coached Lucas Greene who led the team in scoring that season and went on to play in the NFL

## Mississippi College

▶ Mississippi College won the American Southwest Conference in its first season in the league and averaged 432.0 yards per game in 1997.

# Valdosta State

- ▶ Helped develop quarterback Chris Hatcher, who set an NCAA record, completing 74.7 percent of his passes on the Division II level in 1994.
- Hatcher's 10,588 passing yards ranked third on the NCAA career list at the time.
- ▶ Hatcher currently ranks second in the NCAA record books in career touchdown passes (116) and third in single-season touchdown passes (50 in 1994) and was the NCAA passing champion in 1994.

By The Mountaineers ...

30 Rushing Attempts: 31 by Andrew Buie at Texas/Oct. 6, 2012

40 Rushing Attempts: 40 by Quincy Wilson vs. Rutgers/Oct. 11, 2003

**100 Rushing Yards:** 146 by Rushel Shell at Iowa State/Nov. 29, 2014

**200 Rushing Yards:** 344 by Tavon Austin vs. Oklahoma/Nov. 17, 2012

300 Rushing Yards: 344 by Tavon Austin vs. Oklahoma/Nov. 17, 2012

75-Yard Run (no touchdown): 79 by Noel Devine at Louisville/Nov. 22, 2008

**75-Yard Touchdown Run:** 76 by Charles Sims vs. Iowa State/Nov. 30, 2013

50-Yard Run (no touchdown): 62 by Dreamius Smith at Texas/Nov. 8, 2014

50-Yard Touchdown Run: 54 by Rushel Shell at Iowa State/Nov. 29, 2014

**2 Rushing Touchdowns:** 2 by Rushel Shell at Texas Tech/Oct. 11, 2014

2 Rushing Touchdowns in Back-to-Back Games: 2 by Andrew Buie at Texas/ Oct. 6, 2012 and vs. Baylor/Sept. 29, 2012

3 Rushing Touchdowns: 3 by Charles Sims vs. Texas/Nov. 9, 2013

**Double 100-Yard Rushers:** 123 by Wendell Smallwood and 110 by Rushel Shell at Texas Tech/Oct. 11, 2014

**Double 200-Yard Rushers:** by Pat White (220) and Steve Slaton (215) at Pitt/Nov. 16, 2006

**Two 100-Yard Rushers and Two 100-Yard Receivers:** 123 by Wendell Smallwood and 110 by Rushel Shell and 123 by Kevin White and 109 by Jordan Thompson at Texas Tech/Oct. 11, 2014

30 Pass Completions: 36 by Clint Trickett at Texas/Nov. 8, 2014

20 Pass Completions: 20 by Skyler Howard vs. Texas A&M/Dec. 29, 2014

**15 Pass Completions:** 20 by Skyler Howard vs. Texas A&M/Dec. 29, 2014

Consecutive Completions: 21 by Geno Smith vs. Kansas/Dec. 1, 2012

60 Pass Attempts: 65 by Geno Smith vs. LSU/Sept. 24, 2011

50 Pass Attempts: 50 by Clint Trickett vs. Oklahoma State/Sept. 28, 2013

40 Pass Attempts: 45 by Skyler Howard vs. Texas A&M/Dec. 29, 2014

35 Pass Attempts: 45 by Skyler Howard vs. Texas A&M/Dec. 29, 2014

**30 Pass Attempts:** 45 by Skyler Howard vs. Texas A&M/Dec. 29, 2014

3 Touchdown Passes: 3 by Skyler Howard vs. Texas A&M/Dec. 29, 2014

4 Touchdown Passes: 4 by Clint Trickett at Maryland/Sept. 13, 2014

**5 Touchdown Passes:** 8 by Geno Smith vs. Baylor/Sept. 29, 2012

6 Touchdown Passes: 8 by Geno Smith vs. Baylor/Sept. 29, 2012

300 Yards Passing: 346 by Skyler Howard vs. Texas A&M/Dec. 29, 2014

**400 Yards Passing:** 511 by Clint Trickett at Maryland/Sept. 13, 2014

**500 Yards Passing:** 511 by Clint Trickett at Maryland/Sept. 13, 2014

**600 Yards Passing:** 656 by Geno Smith vs. Baylor/Sept. 29, 2012

100 Yards Rushing and Passing: by Pat White (200/122) at Louisville/ Nov. 22, 2008

**200 Yards Rushing and Passing:** by Pat White (220/204) at Pitt/Nov. 16, 2006

100 Yards Rushing and Receiving: by Steve Slaton (215/130) at Pitt/Nov. 16, 2006

300 Yards Total Offense: 379 by Skyler Howard vs. Texas A&M/Dec. 29, 2014

**400 Yards Total Offense:** 507 by Clint Trickett at Maryland/Sept. 13, 2014

**500 Yards Total Offense:** 507 by Clint Trickett at Maryland/Sept. 13, 2014 **600 Yards Total Offense:** 687 by Geno Smith vs. Baylor/Sept. 29, 2012

**15 Receptions:** 16 by Kevin White at Texas/Nov. 8, 2014

10 Receptions: 16 by Kevin White at Texas/Nov. 8, 2014

9 Receptions: 16 by Kevin White at Texas/Nov. 8, 2014

4 Touchdown Receptions: 4 by Stedman Bailey vs. Oklahoma/Nov. 17, 2012

3 Touchdown Receptions: 4 by Stedman Bailey vs. Oklahoma/Nov. 17, 2012

2 Touchdown Receptions: 2 by Mario Alford at Iowa State/Nov. 29, 2014

Two Players with 2 Touchdown Receptions: 5 by Stedman Bailey and 2 by Tavon Austin vs. Baylor/Sept. 29, 2012

**Double 100-Yard Receivers:** 123 by Kevin White and 109 by Jordan Thompson at Texas Tech/Oct. 11, 2014

**Three 100-Yard Receivers:** 303 by Stedman Bailey, 215 by Tavon Austin and 114 by J.D. Woods vs. Baylor/Sept. 29, 2012

**100 Yards Receiving:** 129 by Kevin White vs. Texas A&M/Dec. 29, 2014

150 Yards Receiving: 173 by Kevin White vs. Oklahoma/Sept. 20, 2014

**200 Yards Receiving:** 216 by Kevin White at Maryland/Sept. 13, 2014

**75-Yard Touchdown Reception:** 79 by Mario Alford from Clint Trickett at Oklahoma State/Oct. 25, 2014

**50-Yard Touchdown Reception:** 53 by Mario Alford from Skyler Howard vs.

Kansas State/Nov. 20, 2014 **50-Yard Reception (no touchdown):** 50 by Wendell Smallwood at Maryland/ Sept. 13, 2014









Rushing and Receiving Touchdown: by Charles Sims at TCU/Nov. 2, 2013 2 Rushing and 2 Receiving Touchdowns: by Steve Slaton at Pitt/Nov. 16, 2006 Kickoff Return For Touchdown: 94 yards by Mario Alford vs. Kansas/Oct. 4, 2014 Returned Opening Kick for a Touchdown: 98 yards by Tavon Austin vs. UConn/ Oct. 24, 2009

Punt Return For Touchdown: 76 yards by Tavon Austin vs. TCU/Nov. 3, 2012 Punt Blocked and Returned For Touchdown: 1 yard by Thandi Smith (blocked, picked up and returned) at Rutgers/Oct. 8, 2005

Punt Blocked: by Jarrod Harper at Maryland/Sept. 13, 2014

Punt Blocked For Touchdown: Blocked by Jerry White and recovered by Joe Hunter vs. UCF/Nov. 1, 2003

Punt Blocked For Safety: by Jarrod Harper at Maryland/Sept. 13, 2014 Interception Return For Touchdown: 35 yards by KJ Dillon vs. Texas A&M /Dec. 29, 2014

Interception Return For Touchdown by a Defensive Lineman: 19 yards by Keilen Dykes at Syracuse/Oct. 6, 2007

Two Interceptions Returned for Touchdown: by Shawn Hackett (41) and Grant Wiley (22) vs. Boston College/Sept. 2, 2000

50-Yard Field Goal: 54 by Josh Lambert vs. Baylor/Oct. 18, 2014 Field Goal Blocked: by Kyle Rose vs. Kansas State/Nov. 20, 2014 Missed an Extra Point: by Josh Lambert at Kansas State/Oct. 26, 2013 Two Interceptions in a Game: 2 by Dravon Henry at Oklahoma State/ Oct. 25, 2014

Three Interceptions in a Game: 3 by Vann Washington vs. Louisiana Tech/

Four Interceptions in a Game: 4 by Mike Slater vs. Kentucky/Nov. 1, 1969 Intercepted Fumble Returned For Touchdown: no instance yet found Fumble Returned For Touchdown: 35 yards by Terrell Chestnut vs. TCU/ Nov. 1, 2014

Fumble Recovered For Touchdown: 0 yards by Karl Joseph at Baylor/ Oct. 4, 2013

Two-Point Conversion By Rush: Tavon Austin at Iowa State/Nov. 23, 2012 Two-Point Conversion By Pass: Jock Sanders from Geno Smith at Marshall/ Sept. 10, 2010

Defensive Extra Point: Matt Taffoni interception return at Pitt/Oct. 15, 1994

Extra Point Blocked: by Rick Sherrod at Maryland/Sept. 29, 2001 Team Gained 300 Yards Rushing: 458 vs. Oklahoma/Nov. 17, 2012

Team Gained 400 Yards Rushing: 458 vs. Oklahoma/Nov. 17, 2012

Team Gained 500 Yards Rushing: 517 vs. Connecticut/Nov. 24, 2007

Team Failed To Gain 100 Yards Rushing: 28 vs. Alabama/Aug. 30, 2014

Team Failed To Gain 50 Yards Rushing: 28 vs. Alabama/Aug. 30, 2014

Team Gained 300 Yards Passing: 346 vs. Texas A&M/Dec. 29, 2014

Team Gained 400 Yards Passing: 511 at Maryland/Sept. 13, 2014

Team Gained 500 Yards Passing: 511 at Maryland/Sept. 13, 2014

Team Failed To Gain 100 Yards Passing: 62 vs. Maryland/Sept. 21, 2012 Team Gained 500 Yards Total Offense: 570 at Iowa State/Nov. 29, 2014

Team Gained 600 Yards Total Offense: 694 at Maryland/Sept. 13, 2014

Team Gained 700 Yards Total Offense: 778 vs. Oklahoma/Nov. 17, 2012

Team Gained 800 Yards Total Offense: 807 vs. Baylor/Sept. 29, 2012

Team Failed To Gain 200 Yards Total Offense: 175 vs. Maryland/Sept. 21, 2013

Team Failed To Get A First Down: no instance yet found

Team Failed To Get A Rushing First Down: vs. Texas Western/Nov. 25, 1950

Team Failed To Get A Passing First Down: vs. South Carolina/Dec. 30, 1969

Team Failed to Get a Third Down Conversion: vs. Syracuse (0/10)/Dec. 29, 2012 Team Had Six Turnovers: two interceptions, four fumbles vs. Maryland/ Sept. 21, 2013

Successful Fake Punt: 18-yard run by Zac Cooper vs. Rutgers/Oct. 4, 2008

Scored 70+ Points: 70 vs. Baylor/Sept. 29, 2012 Scored 60+ Points: 70 vs. Baylor/Sept. 29, 2012 Scored 50+ Points: 54 vs. Towson/Sept. 6, 2014

Scored 40+ Points: 41 vs. Baylor/Oct. 18, 2014 Scored 30+ Points: 37 vs. Texas A&M/Dec. 29, 2014

Scored 40+ points in a Half: 49 vs. Clemson/Jan. 4, 2012

Scored 30+ points in a Quarter: 35 vs. Clemson (2nd)/Jan. 4, 2012

Shutout Recorded: 54-0 vs. Towson/Sept. 6, 2014

Safety Scored: Jarrod Harper blocked a Maryland punt through the back of the end zone/Sept. 13, 2014

Two Safeties Scored: at Syracuse/Sept. 25, 2000

Played An Overtime Game: L/55-44 (3OT) vs. lowa State/Nov. 30, 2013 Played back-to-back Overtime Games: L 47-40 (10T) vs. Texas/Nov. 9, 2013;

W 30-27 (1OT) at TCU/Nov. 2, 2013

Won Game Without An Offensive TD: at Syracuse/Sept. 5, 2005 Won Game Without a Rushing TD: vs. Maryland/Sept. 22, 2012





## Versus West Virginia ...

**30 Rushing Attempts:** 34 by Samaje Perine of Oklahoma/Sept. 20, 2014 **100 Rushing Yards:** 133 by Tra Carson of Texas A&M/Dec. 29, 2014

**200 Rushing Yards:** 242 by Samaje Perine of Oklahoma/Sept. 20, 2014

**75-Yard Run:** 75 by C.J. Brown of Maryland/Sept. 13, 2014

50-Yard Touchdown Run: 69 by Justin Stockton of Texas Tech/ Oct. 11, 2014

**50-Yard Non-Touchdown Run:** 51 by Brandon Shepard of Oklahoma State/Oct. 25, 2014

4 Rushing Touchdowns: 4 by Samaje Perine of Oklahoma/Sept. 20, 2014

3 Rushing Touchdowns: 3 by Johnathan Gray of Texas/Nov. 8, 2014

**2 Players Rushing for 100 Yards:** 126 by T.J. Yeldon and 113 by Derrick Henry of Alabama/Aug. 30, 2014

20 Pass Completions: 22 by Kyle Allen of Texas A&M/Dec. 29, 2014

30 Pass Completions: 40 by Casey Pachall of TCU/Nov. 2, 2013

50 Pass Attempts: 58 by Casey Pachall of TCU/Nov. 2, 2013

40 Pass Attempts: 41 by Daxx Garman of Oklahoma State/Oct. 25, 2014

30 Pass Attempts: 35 by Kyle Allen of Texas A&M/Dec. 29, 2014

3 Touchdown Passes: 4 by Kyle Allen of Texas A&M/Dec. 29, 2014

4 Touchdown Passes: 4 by Kyle Allen of Texas A&M/Dec. 29, 2014

300 Yards Passing: 400 by Jake Waters of Kansas State/Nov. 20, 2014

400 Yards Passing: 400 by Jake Waters of Kansas State/Nov. 20, 2014

**500 Yards Passing:** 554 by Landry Jones of Oklahoma/Nov. 17, 2012

**100 Yards Rushing & 200 Yards Passing:** by C.J. Brown of Maryland (161/241)/Sept. 13, 2014

**100 Yards Rushing & 100 Yards Passing:** by C.J. Brown of Maryland (161/241)/Sept. 13, 2014

**300 Yards Total Offense:** 327 by Kyle Allen of Texas A&M/Dec. 29, 2014

**400 Yards Total Offense:** 413 by Jake Waters of Kansas State/Nov. 20, 2014 **10 Receptions:** 10 by Tyler Lockett of Kansas State/Nov. 20, 2014

2 Touchdown Receptions: 2 by Malcome Kennedy of Texas A&M/Dec. 29, 2014

3 Touchdown Receptions: 3 by Tyler Lockett of Kansas State/Oct. 26, 2013

4 Touchdown Receptions: 4 by Kenny Stills of Oklahoma/Nov. 17, 2012

**100 Yards Receiving:** 196 by Tyler Lockett of Kansas State/Nov. 20, 2014

150 Yards Receiving: 196 by Tyler Lockett of Kansas State/Nov. 20, 2014

200 Yards Receiving: 314 by Terrance Williams of Baylor/Sept. 29, 2012

Double 100-Yard Receivers: 112 by Curry Sexton and 111 by Tyler Lockett of Kansas State/Oct. 26, 2013

50-Yard Touchdown Reception: 63 by Antwan Goodley of Baylor/Oct. 18, 2014
75-Yard Touchdown Reception: 76 by Devin Lauderdale of Texas Tech/Oct. 11, 2014

**50-Yard Reception (no touchdown):** 54 by Tyler Lockett from Jake Waters of Kansas State/Nov. 20, 2014

**Rushing and Receiving Touchdown:** 1 rushing & 1 receiving by Aaron Wimberly of Iowa State/Nov. 29, 2014

Passing and Rushing Touchdown: by C.J. Brown of Maryland/ Sept. 13, 2014

Passing and Receiving Touchdown: by Trevor Knight of Oklahoma/ Sept. 20. 2014

Kickoff Return For Touchdown: 100 yards Alex Ross of Oklahoma/

Sept. 20, 2014

Opening Kickoff Return for Touchdown: 100 yards by Mardy Gilyard of

Cincinnati/Nov. 8, 2008 **Punt Return For Touchdown:** 43 yards by Tyler Lockett of Kansas State/

2 Players Return Punts For Touchdown: by DeJuan Tribble (41) and Will

Blackmon (71) of Boston College/Nov. 13, 2004 **Punt Blocked:** blocked by C.J. Crawford of Marshall/Sept. 1, 2012

Punt Blocked/Recovered in End Zone For Touchdown: blocked by Alex Lewis and recovered in end zone by Kareem Timbers of Wisconsin/ Aug. 30, 2003


Punt Blocked/Returned For Touchdown: blocked by Marcus
Gildersleeve and returned 17 yards by Ricky Hall of Virginia Tech/
Oct. 31, 1998

Interception Return For Touchdown: 28 yards by A.J. Hendy of Maryland/ Sept. 21, 2013

**50-Yard Field Goal:** 50 by Brad Craddock of Maryland/Sept. 21, 2013 **Field Goal Blocked:** by T.J. Semke of Kansas/Oct. 4, 2014

**Blocked Field Goal Returned For Touchdown:** 82 yards by Andrew Johnson of Louisville/Nov. 5, 2011





Drayon Henry



Intercepted Fumble Returned For Touchdown: 75 yards by Tim Quense of Pitt/Oct. 1, 1983

Fumble Recovered/Returned For Touchdown: 0 yards by Jackson Jeffcoat of Texas/Oct. 6, 2012

Two-Point Conversion By Rush: by Davin Meggett of Maryland/ Sept. 17, 2011

Two-Point Conversion By Pass: by E.J. Bibbs from Grant Rohach of Iowa State/Nov. 30, 2013

Defensive Extra Point: has not yet occurred

Extra Point Blocked: byTravis Britz of Kansas State/Oct. 26, 2013
Punt Blocked For Safety: by Chris Nofoaiga of Idaho/Oct. 7, 2000
Team Gained 400 Yards Rushing: 468 by Baylor/Oct. 4, 2013
Team Gained 300 Yards Rushing: 301 by Oklahoma/Sept. 20, 2014
Team Gained 200 Yards Rushing: 235 by Texas A&M/Dec. 29, 2014
Team Failed To Gain 100 Yards Rushing: 1 by Kansas State/Nov. 20, 2014
Team Finished With Negative Rushing Yards: Minus-10 by Maryland/
Sept. 18, 2010

Team Gained 300 Yards Passing: 400 by Kansas State/Nov. 20, 2014
Team Gained 400 Yards Passing: 400 by Kansas State/Nov. 20, 2014
Team Failed To Gain 100 Yards Passing: 80 by Towson/Sept. 6, 2014
Team Gained 500 Yards Total Offense: 529 by Texas A&M/Dec. 29, 2014
Team Failed To Gain 250 Yards Total Offense: 176 by Kansas/Oct. 4, 2014
Team Failed To Gain 200 Yards Total Offense: 176 by Kansas/Oct. 4, 2014
Team Failed To Gain 100 Yards Total Offense: 90 by Rutgers/
Oct. 12, 2002

Team Failed To Get A First Down: no instance yet found
Team Failed To Get A Rushing First Down: by Western Michigan/
Sept. 7, 1996


Team Failed To Get A Passing First Down: by Pitt/Oct. 10, 1981

Successful Fake Punt: by Kirby Van Der Kamp of Iowa State/Nov. 30, 2012

Team Scored 50+ Points: 52 by Iowa State/Nov. 30, 2013 Team Scored 40+ Points: 45 by Texas A&M/Dec. 29, 2014 Team Scored 30+ Points: 45 by Texas A&M/Dec. 29, 2014 Shutout Recorded: 37-0 by Maryland/Sept. 21, 2013

Safety Scored: When WVU's Clint Trickett was sacked in the end zone by Texas' Cedric Reed/Nov. 8, 2014

**Two Safeties Scored:** When WVU's Geno Smith was tackled in the end zone by Syracuse's Cameron Lynch and Siriki Diabate, and when Smith was called for intentional grounding when he was being tackled by Brandon Sharpe/Dec. 29, 2012





@WVUFootball | @WVUSports | #HailWV

## Mountaineer OFFENSE



Wide Receiver

# Mario **Alford**

Height: 5-8 Weight: 177 Class: Senior

Previous School: Georia Military

Hometown: Greenville, Ga.

## 2014 Notes

- ▶ Played in 25 career games and started 18
- Started all 13 games in 2014
  Saw action on 1,098 plays, including 1,015 on offense
- ➤ Second-leading receiver on the team with 65 catches for 945 yards and 11 touchdowns
- Ranked No. 5 in the Big 12, No. 37 nationally, in allpurpose yards
- Tied for No. 9 in the Big 12 in receptions per game
- ▶ Tied for No. 1 in the Big 12, No. 12 nationally, in receiving touchdowns; ranked No. 9 in Big 12 in receiving yards
   ▶ Tied for No. 13 on WVU's career list for TD receptions
- ▶ Ranked No. 5 on the WVU single-season receptions chart; No. 9 on single-season receiving yards list
   ▶ Ranked No. 5 on the WVU senior class receiving chart
- with 65 catches; also ranks No. 3 with 945 receiving vards on the same chart
- Finished with three catches for 57 yards and a TD against Texas A&M in the Liberty Bowl
  ► Helped Mountaineers overcome a 14-point deficit at
- Iowa State with two touchdown receptions in the second quarter; finished with a game-high 86 yards receiving and 178 all-purpose yards, also a game high Put his speed on display against Kansas State, scoring on
- a 53-yard reception, the team's fifth-longest TD reception of the season
- Five catches for 31 yards at Texas; Long catch of 11 yards
- Scored third touchdown in as many games on 23-yard toss from Clint Trickett against TCU
- Registered third 100-yard receiving game of season at Oklahoma State and caught career-long touchdown reception of 79 yards
- Registered four catches for 53 yards and a touchdown against Baylor; long of 39 yards Game-long 39-yard catch against Kansas; finished with a
- game-high 228 all-purpose yards

  Had second consecutive 100-yard receiving game against Oklahoma; day included a 30-yard touchdown catch; Kevin White also had a 100-yard receiving game against OU, giving WVU back-to-back double 100-yard receivers for the first time 2011
- ▶ First 100-yard receving game of season at Maryland; day
- included two touchdown receptions
  One part of two 100-yard receivers (White) at Maryland; first duo to finish with 100+ receiving yards since 2012

2014 Game	-By-Ga	me						
Opponent		Yds.	TD	La	Att.	Net.	TD	La
Alabama	5	54	0	16	0	0	0	Ō
Towson	5	21	1	8	0	0	0	0
Marvland	11	131	2	43	0	0	0	0
Oklahoma	7	101	1	30	0	0	0	0
Kansas	4	80	0	39	1	19	0	19
Texas Tech	2	24	0	21	0	0	0	0
Bavlor	4	53	1	39	0	0	0	0
Okla. State	7	136	1	79	1	-5	0	-5
TCU	3	79	1	46	0	0	0	0
Texas	5	31	0	11	0	0	0	0
K-State	4	92	1	53	0	0	0	0
Iowa State	5	86	2	40	0	0	0	0
Texas A&M	3	57	1	45	0	0	0	0
Totals	65	945	11	79	2	14	0	19

## 2014 Single-Game Rests

Receptions	11 at Maryland
	136 at Oklahoma State
Receiving Touchdowns	2 at Maryland, at Iowa State
Long Reception	79 at Oklahoma State
Rushing Yards	19 vs. Kansas
Rushing Attempts	1 vs. Kansas
Rushing Touchdowns	
Long Rush	19 vs. Kansas
•	

Career Bests	
Receptions	11 at Maryland ('14)
Receiving Yards	215 vs. lowa State ('13)
Receiving Touchdowns	2 at Maryland ('14), at Iowa State ('14)
Long Reception	
Rushing Yards	22 vs. Georgia State ('13)
Rushing Attempts	2 vs. Georgia State ('13)
Rushing Touchdowns	
Long Rush	24 vs. Georgia State ('13)

## Alford's Receiving Statistics

Year	Games	No.	Yards	Ava.	וטו	Lona
2014	13	65	945	14.5	11	79
2013	12	27	552	20.4	2	76
Totals	25	92	1497	16.3	13	79

## Alford's Rushing Statistics

Year	Games	Att.	Yards	Ava.	TD	Lona	
2014	13	2	14	7.0	0	19	
2013	12	5	47	9.4	0	24	
Totals	25	7	61	8.7	0	24	



Running Back

# Andrew **Buie**

Height: 5-9 Weight: 185 Class: Redshirt Junior

Previous School: Trinity Christian Hometown: Jacksonville, Fla.

## 2014 Notes

- Has played in 36 career games and started 12
  Played in 12 games and started one in 2014

- ➤ Used on 310 plays in 2014, including 216 on offense ➤ Fourth-leading rusher on the team with 55 carries for 232 yards and two touchdowns
- ▶ Five carries for 30 yards at Texas and a long of 18 yards
- ▶ Registered 59 all-purpose yards against TCU
- ▶ Finished with 87 all-purpose yards against Baylor; had nine carries for 24 yards and a touchdown; season-high four catches for 63 yards
- ▶ Tied his career-long reception of 42 yards against Baylor
- ▶ Earned four carries at Texas Tech
- ▶ Averaged four yards a carry against Oklahoma
- In first action since 2012, scored on a three-yard run against Towson and had nine carries for 70 yards with a long of 26

## 2014 Game-By-Game

Opponent	Átt.	Net.	Ava.	TD	La	Rec.	Yds.	TD	
Alabama	0	0	0	0	Ō	0	0	0	
Towson	9	70	7.8	1	26	0	0	0	
Marvland	6	23	3.8	0	7	0	0	0	
Oklahoma	4	16	4.0	0	6	0	0	0	
Kansas				DNP					
Texas Tech	4	10	2.5	0	7	0	0	0	
Baylor	9	24	2.7	1	8	4	63	0	
Okla. State	6	17	2.8	0	6	1	2	0	
TCU	12	42	3.5	0	12	0	0	0	
Texas	5	30	6.0	0	18	1	6	0	
K-State	0	0	0	0	0	0	0	0	
Iowa State	0	0	0	0	0	0	0	0	
Texas A&M	0	0	0	0	0	1	3	0	
Totals	55	232	4.2	2	26	7	74	0	

## 2014 Single-Game Bests

- 1	kusning yards	
-	Rushing Attempts	12 vs. TCU
-	Rushing Touchdowns	1 vs. Towson, vs. Baylor
		26 vs. Towson
		4 vs. Baylor
		63 vs. Baylor
-	Receiving Touchdowns	
-	ong Reception	42 vs. Baylor

## **Career Bests**

Rushing Attempts31 at Texas ('12	2)
	2)
Rushing Touchdowns	
Long Rush	2)
Receptions6 vs. TCU ('12	2)
Receiving Yards90 vs. JMU ('12	2)
Receiving Touchdowns	

Long Reception...... ...... 42 vs. Kansas ('12), vs. Baylor ('14)

## **Buie's Rushing Statistics**

Year	Games	Att.	Yards	Ava.	TD	Lona	
2014	12	55	232	4.2	2	26	
2012	13	179	851	4.8	7	30	
2011	11	51	172	3.4	1	12	
Totals	36	285	1343	4.4	10	30	

## **Buie's Receiving Statistics**

Year	Games	No.	Yards	Ava.	TD	Lona	
2014	12	7	74	10.6	0	42	
2012	13	28	318	11.4	0	42	
2011	11	13	85	6.5	0	20	
Totals	36	48	477	9.9	0	42	



Tight End / Fullback

# Cody CLAY

Height: 6-4 Weight: 262

Class: Redshirt Junior Previous School: George Washington

Hometown: Alum Creek, W.Va.

- ▶ Has played in 38 career games and started 22
- ▶ Iron Mountaineer honoree (2014) for excellence in the weight room
- ▶ Played in 13 games and started seven in 2014
- Used on 763 plays, including 593 on offense
   Season-high 97 plays against Oklahoma
- ▶ Caught a career-long 21-yard reception at Iowa State
- ▶ Hauled in second catch in as many games against Kansas State
- ▶ One catch for six yards at Texas
- ▶ Earned first career carry at Texas Tech and gained four yards
- ▶ Tallied first receptions of season against Towson

## 2014 Game-By-Game

Opponent	No.	Yards	Ava.	TD	La
Alabama	0	0	0	0	Ō
Towson	2	12	6.0	0	7
Maryland	1	10	10.0	0	10
Oklahoma	0	0	0	0	0
Kansas	0	0	0	0	0
Texas Tech	1	7	7.0	0	7
Bavlor	0	0	0	0	0
Oklahoma State	0	0	0	0	0
TCU	0	0	0	0	0
Texas	1	6	6.0	0	6
Kansas State	1	9	9.0	0	9
Iowa State	1	21	21.0	0	21
Texas A&M	0	0	0	0	0
Totals	7	65	9.3	0	21

## 2014 Single-Game Bests

Receptions	2 vs. Towson
Receiving Yards	21 at Iowa State
Receiving Touchdowns	
Long Reception	21 at Iowa State

## **Career Bests**

Receptions	3 vs. Oklahoma State ('13)
Receiving Yards	27 vs. Oklahoma State ('13)
Receiving Touchdowns	1 at TCU ('13
Long Reception	21 at Iowa State ('14

# Clay's Receiving Statistics

,									
Year	Games	No.	Yards	Ava.	TD	Lona			
2014	13	7	65	9.3	0	21			
2013	12	9	73	8.1	1	12			
2012	13	2	29	14.5	0	19			
Totals	38	18	167	9.3	1	21			







**Running Back** 

# **Dustin GARRISON**

Height: 5-9 Weight: 181 Class: Redshirt Junior Previous School: Pearland Hometown: Pearland, Texas

## 2014 Notes

- ▶ Has played in 37 career games and started eight
- Played in 12 games in 2014
   Used on 91 plays, including 65 on offense
- ▶ Season-high 16 plays at Oklahoma State
- ▶ Three carries for 10 yards at Texas; long of five
- ▶ Registered a season-high 39-yards rushing against Kansas on five carries, also a 2014 best
- Named WVU Offensive Player of the Week for his late game performance at Maryland
- ▶ Key in Mountaineers game-winning drive at Maryland, as he used only rushes of game to gain 12 yards

## 2014 Game-By-Game

Opponent	Átt.	Net.	Ava.	TD	La	Rec.	Yds.	TD
Alabama	1	2	2.0	0	2	0	0	0
Towson	4	9	2.2	0	6	0	0	0
Marvland	2	12	6.0	0	10	1	13	0
Oklahoma	2	6	3.0	0	5	0	0	0
Kansas	5	39	7.8	0	28	0	0	0
Texas Tech				DNP				
Bavlor	0	0	0	0	0	0	0	0
Okla. State	3	14	4.7	0	6	1	2	0
TCU	0	0	0	0	0	0	0	0
Texas	3	10	3.3	0	5	0	0	0
K-State	0	0	0	0	0	0	0	0
Iowa State				DNP				
Texas A&M	0	0	0	0	0	0	0	0
Totals	20	92	4.6	0	28	2	15	0

## 2014 Single-Game Bests

Rushing Yards	39 vs. Kansas
Rushing Attempts	5 vs. Kansas
Rushing Touchdowns	
Long Rush	28 vs. Kansas
Receptions	1 at Maryland, at Oklahoma State
Receiving Yards	13 at Maryland
Receiving Touchdowns .	
Long Reception	13 at Maryland


## **Career Bests**

Rushing Yards	291 vs. Bowling Green ('11)
Rushing Attempts	
Rushing Touchdowns	2 vs. Bowling Green ('11)
Long Rush	49 vs. Bowling Green ('11)
Receptions	5 at Syracuse ('11)
Receiving Yards	51 vs. Norfolk State ('11)
Receiving Touchdowns	
Long Reception	

## **Garrison's Rushing Statistics**

Year	Games	Att.	Yards	Ava.	TD	Lona
2014	12	20	92	4.6	0	28
2013	3	4	19	4.8	0	16
2012	10	46	207	4.5	2	26
2011	12	136	742	5.5	6	42
Totals	37	206	1.060	5.1	8	42

## **Mountaineer OFFENSE**



Wide Receiver

# Shelton **GIBSON**

Height: 6-1 Weight: 188 Class: Redshirt Freshman Previous School: Cleveland Heights Hometown: Cleveland, Ohio

## 2014 Notes

- ▶ Played in 12 games in 2014
- ▶ Used on 242 plays, including 203 on special teams
- ▶ Had a 47-yard reception against Texas A&M, second longest pass play of the game
- ▶ Season-high two catches against Towson
- Saw first collegiate action against Alabama
   Had a catch against Alabama

Opponent	No.	Yards	Ava.	TD	La
Alabama	1	4	4.0	0	4
Towson	2	9	4.5	0	9
Marvland		DNP			
Oklahoma	0	0	0	0	0
Kansas	0	0	0	0	0
Texas Tech	0	0	0	0	0
Bavlor	0	0	0	0	0
Okla. State	0	0	0	0	0
TCU	0	0	0	0	0
Texas	0	0	0	0	0
K-State	0	0	0	0	0
lowa State	0	0	0	0	0
Texas A&M	1	47	47.0	0	47
Totals	4	60	15.0	0	47

## 2014 Single-Game Bests

Receptions	2 vs. Towson
Receiving Yards	47 vs. Texas A&M
Receiving Touchdowns	
Long Reception	47 vs. Texas A&M

## **Gibson's Receiving Statistics**

Year	Games	No.	Yards	Ava.	TD	Lona	
2014	12	4	60	15.0	0	47	



Quarterback

Skyler Howard

Height: 6-0 Weight: 206 Class: Sophomore

Previous School: Riverside City Hometown: Fort Worth, Texas

## 2014 Notes

- ▶ Played in four games and started two
- ▶ Made first career start at Iowa State
- Finished with 346 yards on 20-of-45 passing and three touchdowns against Texas A&M in the Liberty Bowl
- ▶ Also ran for 33 yards on 10 carries with a long of 18 against the Aggies
- ▶ Completed 21 passes at Iowa State for 285 yards and threw three touchdown passes to lead the Mountaineers to a come-from-behind victory
- Gained 69 yards on seven rushes at lowa State, the most rushing yards for a WVU quarterback since Jarrett Brown finished with 73 yards against East Carolina on Sept. 12,
- ▶ Completed 15-of-23 passes for 198 yards against Kansas State, with two touchdowns and a long of 53 yards
- ▶ Made first career appearance against Kansas and finished with 22 rushing yards on two carries with a long run of 20 yards

## 2014 Game-By-Game

Opponent	Comp.	Att.	Int.	Pct.	Yards	TDs	Long
Alabama	-		DNP				
Towson			DNP				
Marvland			DNP				
Oklahoma			DNP				
Kansas	0	2	0	.000	0	0	0
Texas Tech			DNP				
Bavlor			DNP				
Okla. State			DNP				
TCU			DNP				
Texas			DNP				
K-State	15	23	0	.652	198	2	53
Iowa State	21	40	0	.525	285	3	40
Texas A&M	20	45	0	.444	346	3	49
Totals	56	110	0	.509	829	8	53

# 2014 Single-Game Bests

Rushing Yards	69 at Iowa State
Rushing Attempts	10 vs. Texas A&M
Rushing Touchdowns	
Long Rush	24 at Iowa State
Passing Attempts	45 vs. Texas A&M
Passing Completions	21 at Iowa State
Passing Yards	346 vs. Texas A&M
Passing Touchdowns	3 at Iowa State; vs. Texas A&M
Long Completion	53 vs. Kansas State

## **Howard's Passing Statistics**

Year	Games	C/A	Pct.	Yards	TD	Int.	Lona
2014	4	56/110	.509	829	8	0	53

## **Howard's Rushing Statistics**

١	⁄ear	Games	Att.	Yards	Ava.	TD	Lona
2	2014	4	22	140	6.4	0	24

@WVUFootball

@WVUSports

#HailWV

## Mountaineer OFFENSE



Quarterback

# Paul **MILLARD**

Height: 6-2 Weight: 222

Class: Senior

Previous School: Flower Mound Hometown: Flower Mound, Texas

## 2014 Notes

- ▶ Has played in 19 career games and started three
- ▶ Redshirted the 2014 season

## 2014 Game-By-Game

Opponent	Comp.	Att.	Int.	Pct.	Yards	TD	Long
Alabama			DNP				
Towson			DNP				
Marvland			DNP				
Oklahoma			DNP				
Kansas			DNP				
Texas Tech			DNP				
Bavlor			DNP				
Okla. State			DNP				
TCU			DNP				
Texas			DNP				
K-State			DNP				
lowa State			DNP				
Texas A&M			DNP				
Totals	0	0	0	0	0	0	0

## 2014 Single-Game Bests

Rushing Yards
Rushing Attempts
Rushing Touchdowns
Long Rush
Passing Attempts
Passing Completions
Passing Yards
Passing Touchdowns
Long Completion

## Carpor Rosts

3 vs. Norfolk State ('11)
5 vs. Texas
3 at Kansas ('13)
42 at Kansas ('13)
23 at Kansas ('13)
259 vs. Texas ('13)
2 at Baylor ('13), at Kansas ('13)
72 vs. Texas ('13)

## Millard's Passing Statistics

Year	Games	C/A	Pct.	Yards	TD	Int.	Lona
2014							
2013	7	93/168	.554	1122	6	6	72
2012	8	9/19	.474	87	2	1	37
2011	4	7/15	.467	124	1	2	45
Totals	19	109/202	540	1.333	9	9	72



Running Back

# Rushel **SHELL**

Height: 5-10 Weight: 215 Class: Redshirt Sophomore Previous School: Pitt Hometown: Hopewell, Pa.

## 2014 Notes

- ▶ Has played in 12 games and started eight
- ▶ WVU's leading rusher with 176 carries for 788 yards and seven touchdowns; had 21 catches for 140 yards
- ▶ Saw action on 477 plays, including 460 on offense
- ▶ Season-high 57 plays at Maryland
- In the Big 12, ranked No. 5 in rushing yards and No. 6 in rushing yards, No. 7 in rushing TDs and No. 15 in all-purpose yards
- ▶ Career day at lowa State, running for a season-best 146 yards, his third 100-yard rushing game of the season
- ▶ Scored the game's opening touchdown at ISU on a 54-yard run, the Mountaineers' longest scoring run of the season
- ▶ Paced team with 62 rushing yards against Kansas State
- ▶ Finished with five carries for 22 yards at Texas, averaging 4.4 yards per carry and a long run of 11 yards
- ▶ Returned to the field against TCU and had a long run of 14 yards
- ▶ Missed Oklahoma State game with injury
- ▶ Had three carries before suffering game-ending injury against Baylor
- ▶ Recorded 100 or more rushing yards for the second straight week at Texas Tech, finishing with 110 yards and two touchdowns.
- ▶ Along with Wendell Smallwood (123 yards) at Texas Tech, became the first two WVU running back to have 100 yards rushing each in a game since Pat White (200) and Noel Devine (154) at Louisville in 2008
- ▶ Had scored at least one rushing TD in five straight games, including a season-high two at Texas Tech

  • Registered first 100-yard rushing game as a
- Mountaineer against Kansas, gaining a game-best 113 yards on 21 attempts
- ▶ Tallied a one-yard rushing TD against the Jayhawks
- ▶ Scored third TD of the season with a five-yard run vs. Oklahoma; first rushing score against OU in 2014

  Netted team-best 60 yards rushing against the Sooners,
- the game's second-best total
- ▶ Gained a team- and season-best 98 yards rushing at Maryland; day included a 1-yard scoring run on the team's first drive
- ▶ Scored first TD on a two-yard rush vs. Towson
- Ran for a game-best 71 yards against the Tigers
- Earned first career start as a Mountaineer against Alabama
- ▶ Tallied a team-best 38 rushing yards vs. Alabama and caught two passes for 19 yards

## 2014 Game-By-Game

Opponent	Átt.	Net.	Ava.	TD	La	Rec.	Yds.	TD
Alabama	10	38	3.8	0	14	2	19	0
Towson	14	71	5.1	1	16	4	47	0
Marvland	27	98	3.6	1	22	3	7	0
Oklahoma	15	60	4.0	1	18	2	10	0
Kansas	21	113	5.4	1	28	2	12	0
Texas Tech	24	110	4.6	2	12	2	5	0
Bavlor	3	13	4.3	0	6	0	0	0
Okla. State				DNP				
TCU	8	35	4.4	0	14	1	8	0
Texas	5	22	4.4	0	11	0	0	0
K-State	15	60	4.0	0	18	2	12	0
Iowa State	22	146	6.6	1	54	1	11	0
Texas A&M	12	22	1.8	0	7	2	9	0
Totals	176	788	4.5	7	54	21	140	0

## 2014 Single-Game Bests

Rushing Yards	146 at Iowa State
Rushing Attempts	
Rushing Touchdowns	
Long Rush	54 at Iowa State
Receptions	
Receiving Yards	
Receiving Touchdowns	
Long Reception	19 vs. Alahama



Year	Games	Att.	Yards	Ava.	TD	Lona	
2014	12	176	788	4.5	7	54	

## **Shell's Receiving Statistics**

Year Games No Yards 2014 0 12 21 140 19



Wide Receiver

# Daikiel SHORTS

Height: 6-1 Weight: 198 Class: Sophomore

Previous School: Eastern Christian Hometown: Clayton, N.J.

## 2014 Notes

- ▶ Has played in 25 career games and started 13
- ▶ Played in 13 games and started four in 2014
- ▶ Had 24 catches for 346 yards and two touchdowns
- ▶ Saw action on 572 plays, including 482 on offense ▶ Season-high 85 plays at Maryland
- ▶ Hauled in his second TD of the season at Iowa State,
- catching a 15-yard pass from Skyler Howard
- Finished with a season-high 72 yards on four catches, against Kansas State, including season-long catch of 29
- ▶ Grabbed season-long catch of 23 yards at Texas Tech
- ▶ Earned first start of the season at Maryland
- Caught first score of the season at Maryland, an 11-yard connection with Clint Trickett
- ▶ Made season-best catch of 21 yards against Towson

# 2014 Game-By-Game

Opponent	No.	Yards	Ava.	TD	La
Alabama	0	0	0	0	Ō
Towson	4	44	11.0	0	21
Marvland	4	62	15.5	1	19
Oklahoma	1	15	15.0	0	15
Kansas	2	23	11.5	0	17
Texas Tech	2	32	16.0	0	23
Baylor	2	33	16.5	0	18
Okla. State	1	15	15.0	0	15
TCU	0	0	0	0	0
Texas	0	0	0	0	0
K-State	4	72	18.0	0	29
Iowa State	4	50	12.5	1	16
Texas A&M	0	0	0	0	0
Totals	24	346	14.4	2	29

## 2014 Single-Game Bests

Receptions	4 (4 times)
Receiving Yards	72 vs. Kansas State
Receiving Touchdowns 1	at Maryland, at Iowa State
Long Reception	29 vs. Kansas State

# **Career Bests**

Receptions	9 vs. Texas Tech ('13)
Receiving Yards	98 at TCU ('13)
Receiving Touchdowns	2 vs. Georgia State ('13)
Long Reception	38 at TCU ('13)

## Charte' Pacairing Statistics

Snorts	Keceivii						
Year	Games	No.	Yards	Ava.	TD	Lona	
2014	13	24	346	14.4	2	29	
2013	12	45	495	11.0	2	38	
Totals	25	69	841	12.2	4	38	







Running Back

# Wendell SMALLWOOD

Height: 5-11 Weight: 200 Class: Sophomore

Previous School: Eastern Christian

Hometown: Wilmington, Del.

## 2014 Notes

- ▶ Has played in 25 games and started 10
- Played in 13 games and started nine in 2014
   Mountaineers' No. 2 rusher with 148 carries for 722 yards and two touchdowns; fourth-leading receiver with 31 catches for 326 yards Saw action on 575 plays, including 555 on offense
- Ranked No. 7 in the Big 12 in rushing yards, No. 9 in rushing yards per game and No. 17 in all-purpose yards
   Led the Mountaineers with eight carries for 77 yards
- rushing with a season-long run of 35 against Texas A&M in the Liberty Bowl; averaged 9.6 yards per carry
- Gained 33 yards on the ground at Iowa State, including a long run of 11 yards
  ▶ Had 13 carries for 45 yards and a touchdown at Texas;
- also finished with four catches for 10 yards
- Finished with 72 all-purpose yards against TCU
   Career day at Oklahoma State, gaining a game-best 132 yards on 23 carries; finished with 146 all-purpose yards
- ► Team-leading 66 rushing yards on a career-high 20 attempts against Baylor; also had a 23-yard reception
- Registered first career 100-yard rushing game at Texas Tech with a team-best 123 yards on a season-high 15 carries, including a season-long rush of 25 yards
- Along with Rushel Shell (110 yards) at Texas Tech, became the first two WVU runners to have 100 yards rushing each in a game since Pat White (200) and Noel Devine (154) at Louisville in 2008

  Second on the team with 47 rushing yards vs. Kansas
  Finished with 82 all-purpose yards against Oklahoma,
- including a season-high 38 yards rushing

  Second on team with 55 receiving yards against Towson

  Caught a career-best six receptions for 73 yards, also a
- career high, against Alabama

## 2014 Game-By-Game

Opponent	Átt.	Net.	Ava.	TD	La	Rec.	Yds.	TD	
Alabama	5	9	1.8	0	4	6	73	0	
Towson	8	33	4.1	1	16	3	55	0	
Marvland	10	28	2.8	0	8	4	72	0	
Oklahoma	9	38	4.2	0	7	2	44	0	_
Kansas	10	47	4.7	0	13	1	-4	0	
Texas Tech	15	123	8.2	0	25	2	_1_	0	
Bavlor	20	66	3.3	0	13	1	23	0	_
Okla. State	23	132	5.7	0	22	1	14	0	
TCU	15	64	4.3	0	11	1	8	0	_
Texas	13	45	3.5	1	10	4	10	0	_
K-State	5	27	5.4	0	12	3	21	0	
Iowa State	7	33	4.7	0	11	2	4	0	_
Texas A&M	8	77	9.6	0	35	1	5	0	
Totals	148	722	4.9	2	35	31	326	0	

2014 Single-Game Bests

132 at Oklahoma State
23 at Oklahoma State
1 vs. Towson, at Texas
35 vs. Texas A&M
6 vs. Alabama
73 vs. Alabama
50 at Maryland

## **Career Bests**

Rushing Yards	132 at Oklahoma State ('14)
Rushing Attempts	23 at Oklahoma State ('14)
Rushing Touchdowns	1 (3 times)
Long Rush	38 vs. Georgia State ('13)
	6 vs. Ălabama ('14)
Receiving Yards	73 vs. Alabama ('14)
	50 at Maryland ('14)

## Smallwood's Rushing Statistics

Year	r Game	es Att.	Yards	Ava.	. TD	Lona	
2014	4 13	148	722	4.9	2	35	
201	3 12	39	221	5.7	1	38	
Title	L 25	107	0.43	Ε 0	٦.	20	

## **Smallwood's Receiving Statistics**

Year	Games	No.	Yards	Ava.	TD	Lona	
2014	12	30	321	10.7	0	50	
2013	12	11	132	12.0	0	30	
Totals	24	41	453	11.0	0	50	

## Mountaineer OFFENSE



Running Back

# Dreamius **SMITH**

Height: 6-0 Weight: 217 Class: Senior

Previous School: Butler CC Hometown: Wichita, Kan.

## 2014 Notes

- ▶ Played in 25 games and started four
- ▶ Played in 13 games and started one in 2014
- ▶ Third-leading rusher for WVU with 80 carries for 462 yards and five touchdowns; had11 catches for 41 yards
- ▶ Saw action on 219 offensive plays in 2014 ▶ Finished with a career-long reception of 13 yards against
- Kansas State ▶ Led WVU in rushing at Texas with a career-high100 yards
- on 10 carries, including a season-long carry of 62 yards
- Finished with a career-high four catches for 20 yards against the UT with a career-long catch of 11 yards
- ▶ Continued to produce off the bench against TCU, finishing with a team-best 70 yards on 12 carries, including a season-long run of 50 yards; run was WVU's longest run from scrimmage this season
- ▶ Capped drive that included 50-yard run with a five-yard touchdown, his third score in three straight games
- ▶ Huge off the bench at Oklahoma State, finishing with a season-best 72 rushing yards on five carries; scored second TD in as many games
- ▶ Season-high in carries (13) for 60 yards against Baylor; scored second touchdown of the season
- ▶ Registered a season-long run of 14 yards against Kansas
- Finished with a season-high 38 yards rushing against Oklahoma, and tallied first touchdown of season
- ▶ At Maryland, gained 24 yards rushing on seven attempts

# 2014 Game-By-Game

Opponent	Att.	Net.	Ava.	<u>TD</u>	La	Rec.	Yds.	TD
Alabama	3	9	3.0	0	5	0	0	0
Towson	7	16	2.3	0	5	1	4	0
Marvland	7	24	3.4	0	7	0	0	0
Oklahoma	5	38	7.6	1	11	0	0	0
Kansas	3	15	5.0	0	14	0	0	0
Texas Tech	2	7	3.5	0	7	0	0	0
Bavlor	13	60	4.6	1	11	1	0	0
Okla. State	5	72	14.4	1	40	2	-4	0
TCU	12	70	5.8	_1_	50	0	0	0
Texas	10	100	10.0	1	62	4	20	0
K-State	11	35	3.2	0	11	2	13	0
lowa State	1	8	8.0	0	8	0	0	0
Texas A&M	1	-3	-3.0	0	0	1	8	0
Totals	80	451	5.6	5	62	11	41	0

## 2014 Single-Game Bests

Rushing Yards	100 at Texas
Rushing Attempts	13 vs. Baylor
Rushing Touchdowns	1 (4 times)
Long Rush	62 at Texas
Receptions	4 at Texas
Receiving Yards	
Receiving Touchdowns	
Long Reception	


Career Bests	
Rushing Yards	100 at Texas ('14)
Rushing Attempts	16 vs. Texas Tech ('13)
Rushing Touchdowns	2 vs. Texas Tech ('13)
Long Rush	75 at Oklahoma ('13)
Receptions	4 at Texas ('14)
Receiving Yards	
Receiving Touchdowns	
Long Reception	13 vs. Kansas State ('14)

## Smith's Rushing Statistics

<u>Year</u>	Games	Att.	Yards	Ava.	ΙD	Lona	
2014	13	80	451	5.6	5	62	
2013	12	103	494	4.8	5	75	
Totals	25	183	945	5.2	10	75	

## Smith's Receiving Statistics

Year	Games	No.	Yards	Ava.	TD	Lona	
2014	12	10	33	3.3	0	13	
2013	12	2	11	5.5	0	9	
Totals	24	12	44	3.7	0	13	



Wide Receiver

# Jordan **THOMPSON**

Height: 5-7 Weight: 165 Class: Junior

Previous School: Katy

Hometown: Katy, Texas

## 2014 Notes

- ▶ Has played in 36 games and started 13
- ▶ Played in 13 games and started nine in 2014
- ▶ Third-leading receiver for WVU with 49 catches for 598 yards and two touchdowns
- Used on 594 plays in 2014, including 549 on offense
- ▶ Ranked No. 17 in the Big 12 in receptions per game
- Finished with three catches for 84 yards against Texas A&M in the Liberty Bowl with a long of 43 yards
- ▶ Tallied 65 yards on four catches at lowa State, including a long of 28 yards
- ▶ Hauled in two passes for 20 yards against Kansas State before exiting with an injury
- Finished with five catches for 43 yards at Texas, including
- a long grab of 15 yards ▶ Paced team with a game-best seven catches against TCU
- ▶ Second on team with five catches at Oklahoma State
- ▶ Finished with three catches for 18 yards against Baylor
- ▶ Played critical role in WVU's win at Texas Tech, catching a career-best six catches for a career-high 109 yards; first career 100-yard receiving game
- Day against the Red Raiders included a TD of 56 yards, a career-long reception; his score jump-started WVU's come back late in the third quarter
- ▶ Two catches against Kansas, including a long of 19
- Two catches against Oklahoma, including a long of 25
- First career touchdown against Towson, a 19-yard pass from Trickett
- ▶ Second on team with five catches against the Tigers
- ▶ Career day against Alabama with five catches for 62 yards, including a long of 32

## 2014 Game-By-Game

Opponent	No.	Yards	Ava.	TD	La	
Alabama	5	62	12.4	0	32	
Towson	5	52	10.4	1	19	
Marvland	0	0	0	0	0	
Oklahoma	2	34	17.0	0	25	
Kansas	2	26	13.0	0	19	
Texas Tech	6	109	18.2	1	56	
Bavlor	3	18	6.0	0	8	
Okla. State	5	46	9.2	0	14	
TCU	7	39	5.6	0	8	
Texas	5	43	8.6	0	15	
K-State	2	20	10.0	0	11	
Iowa State	4	65	16.3	0	28	
Texas A&M	3	84	28.0	0	43	
Totals	49	598	12.2	2	56	

## 2014 Single-Game Bests

Receptions	7 vs. TCU
Receiving Yards	109 at Texas Tech
Receiving Touchdowns	1 vs. Towson, at Texas Tech
Long Reception	56 at Texas Tech


## Career Highs

Receptions	7 vs. TCU ('14)
Receiving Yards	109 at Texas Tech ('14)
Receiving Touchdowns	1 vs. Towson ('14),
	at Texas Tech ('14)
Long Reception	56 at Texas Tech ('14)

## Thompson's Receiving Statistics

Year	Games	No.	Yards	Ava.	TD	Lona	
2014	13	49	598	12.2	2	56	
2013	10	23	178	7.7	0	17	_
2012	13	13	85	6.5	0	15	_
Totals	36	85	861	10.1	2	56	

## **Mountaineer OFFENSE**



Quarterback

# Clint TRICKETT

Height: 6-2 Weight: 186 Class: Redshirt Senior Previous School: Florida State Hometown: Tallahassee, Fla.

## 2014 Notes

- ▶ Played in 19 career games and started 18 at WVU before retiring before the Liberty Bowl due to injuries
- ▶ Started all 11 games in which he played in 2014
- ► Completed 281-of-419 passes for 3,285 yards and 18 touchdowns
- ▶ Saw action on 885 plays in 2014
- ▶ Ranked No. 3 in the conference, No. 10 in the NCAA, in passing yards per game
- No. 1 in the Big 12 in completion percentage and in completions per game; ranked No. 6 in the NCAA in completions per game and No. 11 in percentage
- Ranked No. 4 in the Big 12, No. 33 nationally, in passing efficiency
- ▶ Ranked No. 4 in the Big 12, No. 21 nationally, in total offense
- Ranked No. 22 in the nation, No. 4 in the conference, in passing yards
- ▶ Ranked No. 4 in the Big 12, No. 54 nationally, in passing touchdowns
- ► Finished career at No. 4 on WVU's single-season passing yards chart (3,285)
- ▶ No. 3 on WVU's single-season list for completions
- ▶ No. 4 on WVU's single-season chart for total offense
- ▶ No. 8 on WVU's single-season passing touchdown list
- ▶ No. 2 on WVU's career interception avoidance list (.026)
- $\blacktriangleright$  No. 4 on WVU's career completion percentage (.620) list
- No. 6 on WVU's career passing efficiency chart (132.4)
   No. 7 on WVU's career completions list
- No. 8 on WVU's career passing yards chart
- ► Has thrown multiple touchdowns in six games in 2014
- Threw for 300 or more yards in eight straight games, dating back to 2013, a WVU record; streak snapped at Oklahoma State
- ▶ Has thrown at least one TD pass in every game but two this season (at Texas, vs. Kansas State) and in 11 straight games dating back to 2013
- ▶ Knocked out of Kansas State game with injury; threw for 112 yards before early exit
- ➤ Completed 36-of-49 for 248 yards and a touchdown at Texas; tied his season-high in attempts
- ➤ Opened the TCU game with a four-minute drive that ended with a 23-yard scoring toss to Mario Alford, his 18th TD pass of the season
- ► Threw for two scores at Oklahoma State, including career-long TD pass of 79 yards to Mario Alford
- ▶ Completed 23-of-35 passes for 322 yards and three touchdowns against No. 4 Baylor; long of 42 yards
- ▶ Threw for two scores in comeback win at Texas Tech, including a 56-yard connection with Jordan Thompson
- ▶ Finished with 302 yards on 20 completions against Kansas, including a 63-yard TD toss to Kevin White, the second-longest scoring play of 2014
- ► Threw for 376 yards on 25 completions against Oklahoma, including a season-long 68 yard touchdown pass to Kevin White; finished with two passing TDs
- Named National Offensive Player of the Week by Walter Camp Football Foundation and Athlon Sports for Maryland game performance.
- Finished with 511 passing yards at Maryland, the second-best single-game performance by a Mountaineer quarterback
- At Maryland, became first WVU QB since Geno Smith against Baylor in 2012 to throw for at least 500 yards and four touchdowns in a single game
- ▶ At least 20 first-half completions in back-to-back games (24 vs. Towson, 20 at Maryland)
- Completed 35 passes against Towson, the best number for a WVU QB since 2012
- Had 24 first-half completions against the Tigers, the best for a WVU QB since 2012

➤ Completed 29 passes for a career-high 36 yards against Alabama; day included a 19-yard touchdown to Kevin White

## 2014 Game-By-Game

Opponent	Ćomp.	Att.	Int.	Pct.	Yards	TD	Long
Alabama	29	45	0	.644	365	1	32
Towson	35	40	0	.875	348	2	25
Marvland	37	49	1	.755	511	4	50
Oklahoma	25	41	2	.610	376	2	68
Kansas	20	35	1	.571	302	1	63
Texas Tech	28	44	0	.636	301	2	56
Bavlor	23	34	1	.657	322	3	42
Okla. State	21	30	0	.700	238	2	79
TCU	15	26	2	.577	162	1	46
Texas	36	49	1	.735	248	0	21
K-State	12	25	2	.480	112	0	18
Iowa State				DNP			
Texas A&M	-			DNP			
<u>Totals</u>	281	419	10	.671	3285	18	79

## 2013 Game-By-Game

2015 Gaine	•						
Opponent	Comp.	Att.	Int.	Pct.	Yards	TD	La
W&M	0	2	0	0.00	0	0	0
at Okla.				DNP			
Ga. State				DNP			
Maryland				DNP			
Okla. St.	24	50	2	.462	309	1	44
at Bavlor	9	28	1	.321	161	1	39
Texas Tech	27	43	0	.628	254	1	40.
at K-State	15	28	0	.536	227	0	50
at TCU	25	41	2	.581	267	2	38
Texas	2	4	0	.500	31	0	17
at Kansas				DNP			
lowa State	21	37	2	.568	356	2	76
Totals	123	233	7	.528	1.605	7	76

## 2014 Single-Game Bests

Rushing Yards	14 vs. Towson
Rushing Attempts	6 at Maryland, vs. TCU
Rushing Touchdowns	1 vs. Towson
Long Rush	14 vs. Alabama
Passing Attempts	49 at Maryland, at Texas
Passing Completions	37 at Maryland
Passing Yards	511 at Maryland
Passing Touchdowns	4 at Maryland
Long Completion	79 at Oklahoma State

## Career Bests Rushing Yards

Rushing Attempts	
Rushing Touchdowns	1 at Kansas State ('13),
	vs. Towson ('14)
Long Rush	14 vs. Alabama ('14)
Passing Attempts	50 vs. Oklahoma State ('13)
Passing Completions	37 at Maryland ('14)
Passing Yards	511 at Maryland ('14)
Passing Touchdowns	4 at Maryland ('14)
Long Completion	79 at Oklahoma State ('14)

....21 at Kansas State ('13)

## Trickett's Passing Statistics

Year	Games	C/A	Pct.	Yards	TD	Int.	Lona	
2014	11	281/419	.671	3285	18	10	79	
2013	8	123/233	.528	1605	7	7	76	
Totals	10	404/652	620	4890	25	17	79	



Fullback/Tight End

Elijah Wellman Height: 6-1 Weight: 238 Class: Redshirt Freshman Previous School: Spring Valley Hometown: Huntington, W.Va

## 2014 Notes

- ▶ Played in 12 games in 2014
- ▶ Saw action on 201 plays, including 186 offensive plays
- Scored his first collegiate touchdown on a four-yard reception against Texas A&M in the Liberty Bowl
- ▶ Season-high 40 plays against Oklahoma
- ▶ First career rush against Towson
- ▶ Finished with a 10-yard reception against the Tide
- ▶ Saw first collegiate action against Alabama

## 2014 Game-By-Game

Opponent	Att.	Net.	Ava.	TD	La	Rec.	Yds.	TD
Alabama	0	0	0	0	0	1	10	0
Towson	1	2	2.0	0	2	1	-2	0
Marvland	1	2	2.0	0	2	0	0	0
Oklahoma	0	0	0	0	0	1	-1	0
Kansas	0	0	0	0	0	0	0	0
Texas Tech	0	0	0	0	0	0	0	0
Bavlor	0	0	0	0	0	0	0	0
Okla. State				DNP				
TCU	0	0	0	0	0	0	0	0
Texas	0	0	0	0	0	0	0	0
K-State	0	0	0	0	0	0	0	0
Iowa State	0	0	0	0	0	0	0	0
Texas A&M	0	0	0	0	0	1	4	1
Totals	2	4	2.0	0	2	4	11	1

## 2014 Single-Game Bests

Rushing Yards	2 vs. Towson, at Maryland
Rushing Attempts	1 vs. Towson, at Maryland
Rushing Touchdowns	
Long Rush	2 vs. Towson, at Maryland
Receptions	1(4 times)
Receiving Yards	10 vs. Alabama
Receiving Touchdowns	1 vs. Texas A&M
Long Reception	10 vs. Alabama

## Wellman's Rushing Statistics

<u>2014 12 2 4 2.0 0 2</u>

## Wellman's Receiving Statistics

ı	Weilinair's neceiving statistics							
ı	Year	Games	No.	Yards	Ava.	TD	Lona	
l	2014	12	4	11	2.8	1	10	





## Wide Receiver

# Kevin **WHITE**

Height: 6-3 Weight: 210 Class: Senior

Previous School: Lackawanna College Hometown: Plainfield, N.J.

## 2014 Notes

- ▶ Played in 24 career games and started 22
- ▶ Started all 13 games in 2014
- ▶ Led the Mountaineers in receiving with 109 catches for 1,447 yards and 10 touchdowns
- Saw action on 1,051 plays in 2014, including 1,045 offensive plays
- Season-high 107 plays at Maryland
- First player in the nation in 2014 to surpass 1,000 yards receiving
- ▶ WVU's Liberty Bowl Offenisve MVP
- ▶ Biletnikoff Award Finalist
- ▶ Maxwell Award Semifinalist
- ▶ Named to eight first-team All-America squads
- ▶ Named to eight second-team All-America teams
- ▶ All-Big 12 Conference First Team selection
- ▶ Ranked No. 6 in the NCAA in receiving yards, No. 8 in receiving yards per game; No. 2 in the Big 12 in receiving yards and No. 3 in receiving yards per game
- ▶ Ranked No. 6 in the NCAA, No. 1 in the Big 12, in receptions per game
- ▶ Ranked No. 5 in the Big 12 , No. 19 nationally, in
- receiving touchdowns
  ▶ Ranked No. 9 in the Big 12, No. 66 nationally, in all-purpose yards
- ▶ Eclipsed his 2013 totals in the first four games
- ▶ Started season with seven straight 100-yard receiving games; was the longest-active streak in the NCAA and a WVU record; streak broken at Oklahoma State
- ▶ No. 2 on WVU's single-season receiving list
- No. 3 on WVU's single-season reception chart
- No. 8 on WVU's career reception chart
- ▶ No. 9 on WVU's career receiving yards list
- ▶ Tied for No. 11 on WVU's career list for touchdown receptions
- ▶ Owns the WVU senior class receiving record with 1,447 yards; previous record was 1,289 (Tavon Austin, 2012)

  Ranked No. 2 on WVU's senior class receptions list with
- 109 catches
- ▶ Earned WVU Offensive MVP honors at the Liberty Bowl with seven catches for 129 yards and a touchdown against Texas A&M
- ▶ Hauled in four catches for 48 yards at Iowa State, pushing his season receiving total to 1,318 and giving him the WVU senior class receiving record
- After a two-game drought, caught ninth TD of the season against Kansas State on a seven-yard toss from Skyler Howard
- ▶ School-record and game-high 16 catches for a game high 132 yards at Texas; long catch of 21 yards
- ▶ Made three catches at Oklahoma State count, catching game-opening 19-yard TD reception and finishing with 9.0 yards-per-catch average
- ▶ Had eight catches for 132 yards and two touchdowns
- against Baylor; long catch of 37 yards
   Finished with 13 catches at Texas Tech, one short of the WVU record, for a game-best 123 receiving yards
- ▶ Owns four double-digit reception games for 2014
- ▶ Had 100 yards receiving by the end of the first quarter against Kansas and finished with a game-best 132 yards, averaging 22.0 yards per catch
- Day against Jayhawks including a 63-yard touchdown reception, giving him TD catches of 60+ yards in consecutive games
- ▶ Prior to Kansas game, caught 10 or more passes in three straight games; first Mountaineer since Tavon Austin in 2012 to have at least three consecutive games with 10 or more receptions
- ▶ Finished with a game-best 173 receiving yards on 10 catches against Oklahoma, including a career-long 68yard reception for the team's first score; Mario Alford also had a 100-yard receiving game against OU, giving WVU back-to-back double 100-yard receivers for the first time 2011

# Mountaineer OFFENSE



- ▶ First career double-digit reception game against Towson; first Mountaineer to cattch 10 or more passes
- Career-high 216 receiving yards at Maryland was thirdbest single-game performance in Mountaineer history
- ▶ 13 catches at Maryland was second-best single-game performance in WVU history
- ▶ One part of two 100-yard receivers (Alford) against Maryland; first duo to finish with 100+ receiving yards since 2012, and 15th pair in school history
- > Scoring catch at Maryland came on a career-long 44vard reception
- Caught a team-best nine catches for a game-best 143 yards against Alabama; both marks were career highs
- Day against Crimson Tide included a 19-yard touchdown

2014 Game-By-0		V		TD	
Opponent	No.	Yards	Avg.	TD	Lg
Alabama	9	143	15.9	1	29
Towson	10	101	10.1	0	24
Marvland	13	216	16.6	1	44
Oklahoma	10	173	17.3	1	68
Kansas	6	132	22.0	1	63
Texas Tech	13	123	9.5	1	26
Bavlor	8	132	16.5	2	37
Okla. State	3	27	9.0	1	19
TCU	3	28	9.3	0	23
Texas	16	132	8.3	0	21
K-State	7	63	9.0	1	18
Iowa State	4	48	12.0	0	18
Texas A&M	7	129	18.4	1	49
Totals	109	1.447	13.3	10	68

## 2014 Single-Game Bests

Receptions	16 at Texas
Receiving Yards	
Receiving Touchdowns	2 vs. Baylor
Long Reception	68 vs. Oklahoma

## **Career Bests**

Receptions	16 at Texas ('14)
	216 at Maryland ('14)
	2 at Baylor ('13); vs. Baylor ('14)
Long Reception	68 vs. Oklahoma ('14)

# White's Receiving Statistics

<u>Year</u>	Games	No.	Yards	Ava.	TD	Lona	
2014	13	109	1447	13.3	10	68	
2013	11	35	507	14.5	5	43	
Totals	24	144	1,954	13.6	15	68	

WVU'S I Season	MULTI 100-Y/ 2 100-yard Receivers	ARD RECEIVING 3 100-yard Receivers	G GAMES Total
2014	3	0	3
2012	2	1	3
2011	3	1	4
1998	1	0	1
1997	1	0	1
1996	2	0	2
1995	2	0	2
1994	1	0	1

0

2

2

1993

1972	1 0	1
WVU'S MU 10/11/14	JLTI 100-YARD RECEIVING at Texas Tech Kevin White (13/123/1)	GAMES W, 37-34
9/20/14	Jordan Thompson (6/109/1) <b>Oklahoma</b> Kevin White (10/173/1)	L, 33-45
9/13/14	Mario Alford (7/101/1) <b>at Maryland</b> Kevin White (13/216/1)	W, 40-37
12/1/12	Mario Alford (11/131/2) <b>Kansas</b> Stedman Bailey (11/159/2)	W, 59-10
9/29/12	Tavon Austin (4/110/0) <b>Baylor</b> Stedman Bailey (13/303/5) Tavon Austin (14/215/2)	W, 70-63
9/15/12	J.D. Woods (13/114/1)  James Madison  Stedman Bailey (13/173/3)	W, 42-12
11/12/11	Tavon Austin (11/113/1) <b>at Cincinnati</b> Tavon Austin (9/126/0)	W, 24-21
10/8/11	Stedman Bailey (6/104/1)  Connecticut  Stedman Bailey (7/178/2)	W, 43-16
9/24/11	Ivan McCartney (6/131/0)  LSU  Tavon Austin (11/187/0)  Stadman Pailoy (8/115/1)	L, 21-47
9/17/11	Stedman Bailey (8/115/1) at Maryland Tavon Austin (11/122/0) Stedman Bailey (8/113/1)	W, 37-31
11/27/98	lvan McCartney (8/101/0) at Pitt Shawn Foreman (5/115/1)	W, 52-14
12/29/97	Khori Ivy (6/113/2) <b>Georgia Tech</b> Jerry Porter (4/124/2)	L, 30-35
11/9/96	Shawn Foreman (12/110/0) at Rutgers David Saunders (11/178/2)	W, 55-14
10/5/96	Shawn Foreman (6/164/2) <b>Boston College</b> David Saunders (8/191/1)  Paksson Venterneel (6/152/1)	W, 34-17
11/4/95	Rahsaan Vanterpool (9/152/1) Rutgers David Saunders (8/149/2)	W, 59-26
9/2/95	Lovett Purnell (3/134/2) Purdue Lovett Purnell (8/149/0)	L, 24-26
10/15/94	David Saunders (6/130/0) <b>at Pitt</b> Rahsaan Vanterpool (9/205/2)	W, 47-41
11/6/93	Zach Abraham (6/180/2) <b>Rutgers</b> Mike Baker (8/172/2)	W, 58-22
9/18/93	Jay Kearney (4/106/0) at Maryland Mike Baker (8/126/1)	W, 42-37
9/23/72	Jay Kearney (3/104/1) at Virginia Marshall Mills (7/132/1)	W, 48-10

Danny Buggs (3/113/2)

## **Mountaineer DEFENSE**





Cornerback

## Ishmael Banks

**Height:** 6-0 **Weight:** 184 **Class:** Redshirt Senior

Previous School: Hargrave Military
Hometown: Richmond, Va.

## 2014 Notes

- ▶ Played in 44 career games and started 19
- ▶ Played in eight games and started three in 2014
- ▶ Had 19 tackles, including 17 solo stops and a pass breakup
- Used on 387 defensive plays, including a season-high 77 against Oklahoma
- ▶ Two solo tackles against Kansas State
- ▶ Four solo tackles at Oklahoma State
- ▶ Two tackles against Texas Tech
- ▶ Solo tackle and a pass breakup against Baylor
- ▶ Four solo tackles against Kansas
- ▶ Saw first action of 2014 season in start vs. Oklahoma
- Finished with five tackles against Oklahoma, including four solo stops
- ▶ Sat out first three games with NCAA eligibility issues

## 2014 Game-By-Game

Opponent	UT/AT/TT	TFL	Sacks	FF	FR	Int	PBU
Alabama			DNP				
Towson			DNP				
Marvland			DNP				
Oklahoma	4/1/5	0	0	0	0	0	0
Kansas	4/0/4	0	0	0	0	0	0
Texas Tech	1/1/2	0	0	0	0	0	0
Baylor	1/0/1	0	0	0	0	0	1
Okla. State	4/0/4	0	0	0	0	0	0
TCU	0/0/0	0	0	0	0	0	0
Texas	1/0/1	0	0	0	0	0	0
K-State	2/0/2	0	0	0	0	0	0
lowa State			DNP				
Totals	17/2/19	0	0	0	0	0	1

## 2014 Single-Game Bests Unassisted Tackles.....

Assisted Tackles	1 vs. Oklahoma; at Texas Tech
Total Tackles	5 vs. Oklahoma
Tackles For Loss	
Sacks	
Forced Fumbles	
Fumble Recoveries	
Interceptions	
Pass Breakups	1 vs. Baylor
Career Highs	
Unassisted Tackles	4 (5 times)
Assisted Tackles	1 (7 times)

.....4 (3 times)

Tackles For Loss	
Sacks	
Forced Fumbles	
Fumble Recoveries	1 at Kansas State ('13)
Interceptions 1 vs.	Oklahoma State ('13), at TCU ('13)
Pace Proakupe	1 vs   SII ('11): vs Baylor ('14)

## Banks' Defensive Statistics

Total Tackles..

Year	GP	T/A/TT	TFL	Sacks	INT	PB	FF	FR
2014	8	17/2/19	0	0	0	1	0	0
2013	12	28/4/32	0	0	2/58	1	0	1
2012	11	18/2/20	0	0	0	0	0	0
2011	13	9/2/11	0	0	0	1	0	0
Totals	44	72/10/82	0	0	2	3	0	1



Defensive Line

## Christian **Brown**

Height: 6-2 Weight: 285
Class: Redshirt Sophomore
Previous School: Bridgeton
Hometown: Fort Myers, Fla.

## 2014 Notes

- ▶ Has played in 27 career games with one start
- ▶ Played in 12 games and started one in 2014
- ► Had 21 tackles, including 13 solo stops and a pass breakup for the 2014 season
- Saw action on 385 total plays, including 344 plays on defense
- ▶ Played on a season-high 50 defensive snaps against Texas A&M in the Liberty Bowl
- ▶ Also used on 35 at Iowa State
- ► Career-high seven tackles against Texas A&M, including career-high five solo stops
- ▶ Registered two tackles against Iowa State
- ▶ Had two tackles at Texas
- ▶ Earned first career start against Baylor
- ▶ Finished with season-high four tackles against Kansas
- ▶ Had a season-high two solo stops against Kansas

## 2014 Game-By-Game

Opponent	UT/AT/TT	TFL	Sacks	FF	FR	Int	PBU
Alabama	0/1/1	0	0	0	0	0	0
Towson	1/0/1	0	0	0	0	0	0
Maryland	0/0/0	0	0	0	0	0	_1
Oklahoma	1/0/1	0	0	0	0	0	0
Kansas	2/2/4	0	0	0	0	0	0
Texas Tech			DNP				
Bavlor	1/0/1	0	0	0	0	0	0
Okla. State	1/0/1	0	0	0	0	0	0
TCU	0/1/1	0	0	0	0	0	0
Texas	1/1/2	0	0	0	0	0	0
K-State	0/0/0	0	0	0	0	0	0
Iowa State	1/1/2	0	0	0	0	0	0
Texas A&M	5/2/7	0	0	0	0	0	0
Totals	13/8/21	0	0	0	0	0	1

## 2014 Single-Game Bests

Unassisted lackles	5 vs. Iexas A&M
Assisted Tackles	2 vs. Kansas; 2 vs. Texas A&M
Total Tackles	7 vs. Texas A&M
Tackles For Loss	
Sacks	
Forced Fumbles	
Fumble Recoveries	
Interceptions	
Pass Breakups	1 at Maryland

## Career Highs

Career Highs	
Unassisted Tackles	5 vs. Texas A&M ('14)
Assisted Tackles	2 (4 times)
Total Tackles	7 vs. Texas A&M ('14)
Tackles For Loss1	.0 vs.Oklahoma ('12), vs. K-State ('12)
Sacks	
Forced Fumbles	1 vs. Oklahoma ('12)
Fumble Recoveries	
Interceptions	
	1 at Marvland ('14)

## **Brown's Defensive Statistics**

Year	GP	T/A/TT	TFL	Sacks	INT	PB	FF	FR
2014	12	13/8/21	0	0	0	1	0	0
2013	4	1/2/3	0	0	0	0	0	0
2012	10	7/3/10	2/2	0	0	0	1	0
Totals	26	21/13/34	2/2	0	0	1	1	0



Linebacker

# Isaiah **BRUCE**

Height: 6-3 Weight: 234 Class: Redshirt Junior

**Previous School:** Providence **Hometown:** Jacksonville, Fla.

## 2014 Notes

- ▶ Has played in 37 career games and started 20
- ▶ Played in 13 games and started one in 2014
- Had 15 tackles, including 11 solo tackles and 3.5 tackles for loss and a pass breakup
- Used on 199 plays, including 110 on defense
- ➤ Saw action on a season-high 76 plays at Maryland, including 57 on defense
- Finished with two tackles at Oklahoma State, including assisting on a tackle for loss
- ▶ Season-high five solo tackles at Maryland
- ▶ Tied his career high with two tackles for loss at Maryland
- ▶ Had four tackles against Towson, including three solo tackles and a tackle for loss

## 2014 Game-By-Game

Opponent	UT/AT/TT	TFL	Sacks	FF	FR	Int	PBU
Alabama	0/0/0	0	0	0	0	0	0
Towson	3/1/4	1/3	0	0	0	0	0
Maryland	5/0/5	2/7	0	0	0	0	11
Oklahoma	0/1/1	0	0	0	0	0	0
Kansas	2/1/3	0	0	0	0	0	0
Texas Tech	0/0/0	0	0	0	0	0	0
Bavlor	0/0/0	0	0	0	0	0	0
Okla. State	1/1/2	0.5/1	0	0	0	0	0
TCU	0/0/0	0	0	0	0	0	0
Texas	0/0/0	0	0	0	0	0	0
K-State	0/0/0	0	0	0	0	0	0
Iowa State	0/0/0	0	0	0	0	0	0
Texas A&M	0/0/0	0	0	0	0	0	0
Totals	11/4/15	3.5/11	0	0	0	0	1

## 2014 Single-Game Bests

ı	Unassisted Tackles	5 at Maryland
l	Assisted Tackles	1 (4 times)
l	Total Tackles	5 at Maryland
l	Tackles For Loss	2 at Maryland
l	Sacks	
l	Forced Fumbles	
l	Fumble Recoveries	
l	Interceptions	
l	Pass Breakups	

## **Career Highs**

Unassisted Tackles	7 (3 times)
Assisted Tackles	9 vs. Marshall ('12)
Total Tackles	16 vs. Marshall ('12)
Tackles For Loss	2 (3 times)
Sacks	0.5 vs. JMU ('12)
Forced Fumbles	1 (3 times)
Fumble Recoveries	1 (4 times)
Interceptions	1 vs. TCU ('12), Syracuse ('12)
Pass Breakups	1 (4 times)

## Bruce's Defensive Statistics

		more otati						
Year	GP	T/A/TT	TFL	Sacks	INT	PB	FF	FR
2014	13	11/4/15	3.5/11	0	0	1	0	0
2013	11	26/17/43	5/18	0	0	0	3	2
2012	13	51/43/94	6.5/17	0.5/1	2/12	3	0	2
Totals	37	88/64/152	15.5/46	0.5/1	2/12	4	3	4
	2014 2013 2012	2014     13       2013     11       2012     13	2014 13 11/4/15 2013 11 26/17/43 2012 13 51/43/94	2014         13         11/4/15         3.5/11           2013         11         26/17/43         5/18           2012         13         51/43/94         6.5/17	2014         13         11/4/15         3.5/11         0           2013         11         26/17/43         5/18         0           2012         13         51/43/94         6.5/17         0.5/1	2014         13         11/4/15         3.5/11         0         0           2013         11         26/17/43         5/18         0         0           2012         13         51/43/94         6.5/17         0.5/1         2/12	2014         13         11/4/15         3.5/11         0         0         1           2013         11         26/17/43         5/18         0         0         0           2012         13         51/43/94         6.5/17         0.5/1         2/12         3	Year         GP         T/A/TT         TFI         Sacks         INT         PB         FF           2014         13         11/4/15         3.5/11         0         0         0         1         0           2013         11         26/17/43         5/18         0         0         0         3         3           2012         13         51/43/94         65/17         0.5/1         2/12         3         0           Totals         37         88/64/152         15.5/46         0.5/1         2/12         4         3





Cornerback

# Terrell CHESTNUT

**Height:** 5-10 **Weight:** 190 **Class:** Redshirt Junior

**Previous School:** Pottsgrove **Hometown:** Pottstown, Pa.

## 2014 Notes

- ▶ Has played in 28 career games and started 15
- ▶ Started all 12 games in which he played in 2014
- Finished with 35 tackles, including 25 solo stops, an interception, seven pass breakups, forced a fumble and returned a fumble 35 yards for a touchdown
- ▶ Saw action on 721 plays, including 611 on defense
- ▶ Finished with 50 or more defenisve plays in eight games
- ▶ Used on a season-high 91 defensive plays at Iowa State
- ▶ Registered three solo tackles and two pass breakups against Texas A&M in the Liberty Bowl
- ► Finished with three solo tackles and had his first career interception at lowa State
- ▶ Registered three tackles against Kansas State
- ▶ Had five tackles at Texas; including four unassisted tackles and a career-high two pass breakups
- ▶ Finished with two solo tackles against TCU; also forced and returned fumble 35 yards for a touchdown
- Missed the Oklahoma State game with injury
- Finished with three tackles against Kansas
- ▶ Tied his season high six tackles against Oklahoma
- ▶ Career-high five unassisted tackles against Oklahoma
- ▶ Season-high six tackles at Maryland
- ▶ Season-high three unassisted tackles at Maryland
- ▶ Finished with four tackles against Alabama

## 2014 Game-By-Game

Opponent	UT/AT/TT	TFL	Sacks	FF	FR	Int	PBU
Alabama	1/3/4	0	0	0	0	0	0
Towson	0/0/0	0	0	0	0	0	_1
Marvland	3/3/6	0	0	0	0	0	0
Oklahoma	5/1/6	0	0	0	0	0	1
Kansas	2/1/3	0	0	0	0	0	0
Texas Tech	0/0/0	0	0	0	0	0	0
Bavlor	0/0/0	0	0	0	0	0	_1
Okla. State			DNP				
TCU	2/0/2	0	0	1	1	0	0
Texas	4/1/5	0	0	0	0	0	2
K-State	2/1/3	0	0	0	0	0	0
Iowa State	3/0/3	0	0	0	0	1	0
Texas A&M	3/0/3	0	0	0	0	0	2
Totals	25/10/35	0	0	1	1	1	7

# 2014 Single-Game Bests

Unassisted lackles	5 vs. Oklahoma
Assisted Tackles	3 vs. Alabama; at Maryland
Total Tackles	6 at Maryland; vs. Oklahoma
Tackles For Loss	
Sacks	
Forced Fumbles	1 vs. TCU
Fumble Recoveries	1 vs. TCU
Interceptions	1 at Iowa State
Pass Breakups	2 at Texas, vs. Texas A&M


Career Highs

Unassisted Tackles	5 vs. Oklahoma ('14)
Assisted Tackles	3 vs. Alabama ('14); at Maryland ('14)
Total Tackles	6 at Maryland ('14); vs. Oklahoma ('14)
Tackles For Loss	1 vs. Kansas ('12)
Sacks	
Forced Fumbles	
Fumble Recoveries.	1 vs. TCU ('14)
Interceptions	1 at Iowa State ('14)
Pass Breakups	2 at Texas ('14); vs. Texas A&M ('14)

## **Chestnut's Defensive Statistics**

Year	GP	T/A/TT	<u>TFL</u>	Sacks	INT	<u>PB</u>	_FF_	_FR_
2014	12	25/10/35	0	0	1	7	0	1
2013	10	7/3/10	0	0	0	0	1	0
2012	6	3/3/6	1/4	0	0	2	0	0
Totals	28	35/16/51	1/4	0	1	9	1	1

## **Mountaineer DEFENSE**



Safety

# K | DILLON

Height: 6-1 Weight: 206 Class: Junior

Previous School: Apopka

Hometown: Apopka, Fla.

## 2014 Notes

- ▶ Has played in 35 career games and started 16
- Played in 13 games and started 12 in 2014
   Fourth-leading tackler for WVU, finishing with 62 tackles, including 43 unassisted tackles, 0.5 sacks, 7.5 tackles for
- loss, three interceptions and seven pass breakups

   Used on 998 plays, including 904 on defense
- Earned WVU Defensive MVP honors against Texas A&M in the Liberty Bowl, finishing with five solo tackles, one pass breakup and returned an interception 35 yards for a touchdown
- Reigstered a career-high 11 tackles at lowa State, including five solo tackles, 1.5 tackles for loss and a pass breakup
- ▶ Also had a career-high six assisted tackles at ISU
- Finished with a career-high eight tackles against Kansas State, including career-high seven solo stops and one pass breaking.
- pass breakup

  Had five tackles at Texas; including four solo stops
- Registered five tackles against TCŬ, including three solo stops and had an interception and a pass breakup
- stops and had an interception and a pass breakup

  Finshed with four tackles, including one for loss at
  Oklahoma State
- ▶ Three solo tackles and two pass breakups vs. Baylor
- ▶ Registered first career interception at Texas Tech
- Also had four tackles against the Red Raiders, including three solo tackles and a pass breakup
- Finished with four tackles against Kansas; including three solo stops
- ▶ Two solo tackles against Oklahoma
- Finished with three tackles, including one for loss at Maryland
- Registered six tackles, tying his career high vs. Alabama
- Also had four solo and a tackle for loss vs. Alabama

## 2014 Game-By-Game

Opponent	UT/AT/TT	TFL	Sacks	FF	FR	Int	PBU
Alabama	4/2/6	1/4	0	0	0	0	0
Towson	0/1/1	0.5/4	0.5/4	0	0	0	0
Marvland	2/1/3	1/2	0	0	0	0	0
Oklahoma	2/0/2	0	0	0	0	0	0
Kansas	3/1/4	0	0	0	0	0	0
Texas Tech	4/1/5	0	0	0	0	1	1
Bavlor	3/0/3	0	0	0	0	0	2
Okla. State	1/3/4	1/1	0	0	0	0	0
TCU	3/2/5	0	0	0	0	1	1
Texas	4/1/5	0	0	0	0	0	0
K-State	7/1/8	2.5/4	0	0	0	0	1
Iowa State	5/6/11	1.5/3	0	0	0	0	1
Texas A&M	5/0/5	0	0	0	0	1	1
Totals	43/19/62	7.5/18	0.5/4	0	0	3	7

## 2014 Single-Game Bests

Unassisted Tackles	7 vs. Kansas State
Assisted Tackles	6 at Iowa State
Total Tackles	11 at Iowa State
Tackles For Loss	2.5 vs. Kansas State
Sacks	0.5 vs. Towson
Forced Fumbles	
Fumble Recoveries	
Interceptions	1 (3 times)
Pass Breakups	

**Career Highs** 

Unassisted Tackles	7 vs. Kansas State ('14)
Assisted Tackles	3 vs. JMU ('12)
Total Tackles	8 vs. Kansas State ('14)
Tackles For Loss	2.5 vs. Kansas State ('14)
Sacks	
Forced Fumbles	1 at Texas Tech ('12)
Fumble Recoveries	1 vs. Maryland ('13)
Interceptions	1 (3 times)
Pass Breakups	2 (3 times)

## **Dillon's Defensive Statistics**

Year	GP	T/A/TT	TFL	Sacks	INT	PB	FF	FR
2014	13	43/19/62	7.5/18	0.5/4	3	7	0	0
2013	9	23/5/28	3/8	0	0	6	0	1
2012	13	14/6/20	0	0	0	0	1	0
Totals	25	90/20/110	10.5/26	0.5/4	2	12	1	1



Linebacker

# Brandon GOLSON

Height: 6-2 Weight: 228

Class: Senior

Previous School: Georgia Military

Hometown: St. Mathews, S.C.

## 2014 Notes

- ▶ Played in 24 career games and started 16
- ▶ Played in 12 games and started four in 2014
- ▶ Had 34 tackles, including 23 solo stops, 3.5 sacks, 6.0 tackles for loss and forced a fumble
- ▶ Used on 479 plays, including 438 on defense
- ▶ Finished with 50 or more defensive plays in four games
- ▶ Season-high 86 plays at Maryland
- ▶ Tied for No. 4 on WVU career forced fumble list
- Registered four solo tackles at lowa State, including a sack and forced a fumble
- Career-high five solo tackles against Baylor; also had a sack and a season-high two tackles for loss
- ▶ Finished with five tackles against Oklahoma
- ▶ Had six tackles, including a season-high four unassisted tackles and 1.5 sacks at Maryland
- ▶ Finished with a career-high seven tackles against the
- ▶ Had a career-high five assisted tackles against Alabama

## 2014 Game-By-Game

Opponent	UT/AT/TT	TFL	Sacks	FF	FR	Int	PBU
Alabama	2/5/7	0	0	0	0	0	0
Towson	2/1/3	0	0	0	0	0	0
Marvland	4/2/6	1.5/8	1.5/8	0	0	0	0
Oklahoma	2/3/5	0.5/1	0	0	0	0	0
Kansas	0/0/0	0	0	0	0	0	0
Texas Tech	3/0/3	1/1	0	0	0	0	0
Baylor	5/0/5	2/9	1/6	0	0	0	0
Okla. State	0/0/0	0	0	0	0	0	0
TCU	0/0/0	0	0	0	0	0	0
Texas	0/0/0	0	0	0	0	0	0
K-State	1/0/1	0	0	0	0	0	0
Iowa State	4/0/4	1/4	1/4	1	0	0	0
Texas A&M			DNP				
Totals	23/11/34	6/23	3.5/18	1	0	0	0

## 2014 Single-Game Bests

Unassisted Tackles	5 vs. Baylor
Assisted Tackles	5 vs. Alabama
Total Tackles	7 vs. Alabama
Tackles For Loss	2 vs. Baylor
Sacks	1.5 at Marvland
Forced Fumbles	
Fumble Recoveries	
Interceptions	
Pass Breakuns	

## Career Highs

5 vs. Baylor ('14)
5 vs. Alabama ('14)
7 vs. Alabama ('14)
2 (3 times)
2 at Oklahoma ('13)
2 at Oklahoma ('13)
1 vs. lowa State ('13)

## **Golson's Defensive Statistics**

Year	GP	T/A/TT	TFL	Sacks	INT	PB	FF	FR
2014	12	23/11/34	6/23	3.5/18	0	0	1	0
2013	12	31/10/41	7/48	4/38	1	0	5	0
Totals	24	54/21/75	13/71	7.5/56	1	0	6	0

## **Mountaineer DEFENSE**





Safety

# Jarrod HARPER

Height: 6-0 Weight: 207
Class: Redshirt Sophomore
Previous School: Mountain Ridge

Previous School: Mountain Ridge \ Hometown: Frostburg, Md.

## 2014 Notes

- ▶ Has played in 25 career games
- ▶ Played in 13 games in 2014
- Had 13 tackles, including nine unassisted tackles, a sack and blocked a punt
- ▶ Used on 341 plays, including 91 on defense and 250 on special teams
- ▶ Season-high 45 plays against Towson
- ▶ Two tackles at Iowa State
- ▶ Tied his season high with two solo tackles vs. Kansas
- ▶ Blocked a punt through the end zone for a safety at Maryland
- ▶ First career sack against Towson
- ▶ Two tackles against Alabama and Towson

## 2014 Game-By-Game

Opponent	UT/AT/TT	TFL	Sacks	FF	FR	Int	PBU
Alabama	2/0/2	0	0	0	0	0	0
Towson	1/1/2	1/9	1/9	0	0	0	0
Marvland	1/0/1	0	0	0	0	0	0
Oklahoma	0/0/0	0	0	0	0	0	0
Kansas	2/0/2	0	0	0	0	0	0
Texas Tech	1/0/1	0	0	0	0	0	0
Bavlor	1/0/1	0	0	0	0	0	0
Okla. State	0/1/1	0	0	0	0	0	0
TCU	0/1/1	0	0	0	0	0	0
Texas	0/0/0	0	0	0	0	0	0
K-State	0/0/0	0	0	0	0	0	0
Iowa State	1/1/2	0	0	0	0	0	0
Texas A&M	0/0/0	0	0	0	0	0	0
Totals	9/4/13	1/9	1/9	0	0	0	0

## 2014 Single-Game Bests

Unassisted Tackles	2 vs. Alabama; vs. Kansas
Assisted Tackles	1 (4 times)
Total Tackles	2 (4 times)
Tackles For Loss	1 vs. Towson
Sacks	1 vs. Towson
Forced Fumbles	
Fumble Recoveries	
Interceptions	
Pass Breakups	
•	

**Career Highs** 

Unassisted Tackles	3 at Kansas ('13)
Assisted Tackles	2 at Kansas ('13)
Total Tackles	5 at Kansas ('13)
Tackles For Loss	1 vs. Towson ('14)
Sacks	1 vs. Towson ('14)
Forced Fumbles	1 at Kansas ('13)
Fumble Recoveries	
Interceptions	
Pass Breakups	

## **Harper's Defensive Statistics**

Year	GP	T/A/TT	TFL	Sacks	INT	PB	FF	FR
2014	13	9/4/13	1/9	1/9	0	0	0	0
2013	12	6/4/10	0	0	0	0	1	0
Totals	25	15/8/23	1/9	1/9	0	0	1	0



Safety

# Dravon **HENRY**

Height: 5-11 Weight: 198 Class: Freshman

**Previous School:** Aliquippa **Hometown:** Aliquippa, Pa.

## 2014 Notes

- ▶ Signed with WVU in February 2014
- ▶ ESPN.com True Freshman All-American
- ➤ Started all 13 games, and posted 45 tackles, including 36 unassisted tackles, one tackles for loss, two interceptions and two pass breakups
- ▶ Used on 965 plays, including 901 on defense
- Finished with 60 or more defensive plays in 10 games
- ► Saw action on a season-high 90 defensive plays at lowa State
- ► Had eight solo tackles and a pass breakup against Texas A&M in the Liberty Bowl
- ▶ Registered four tackles at lowa State, including two solo stops
- Finished with four solo stops against Kansas State, including his first career tackle for loss
- ▶ Three tackles against TCU, including two unassisted
- ▶ Three solo tackles at Oklahoma State
- ▶ Two interceptions returned for 53 yards, including a 52-yarder for a touchdown at OSU in the fourth quarter
- ▶ Three solo tackles against Baylor
- Tied his season-high with six tackles at Texas Tech, including a season-high five unassisted tackles
- ► Four tackles against Kansas, including three solo stops and a pass breakup
- ▶ Finished with six tackles against the Tide
- ▶ Saw first action as a true freshman against Alabama

## 2014 Game-By-Game


Opponent	UT/AT/TT	TFL	Sacks	FF	FR	Int	PBU
Alabama	3/3/6	0	0	0	0	0	0
Towson	0/0/0	0	0	0	0	0	0
Marvland	1/1/2	0	0	0	0	0	0
Oklahoma	1/0/1	0	0	0	0	0	0
Kansas	3/1/4	0	0	0	0	0	1
Texas Tech	5/1/6	0	0	0	0	0	0
Baylor	3/0/3	0	0	0	0	0	0
Okla. State	3/0/3	0	0	0	0	2	0
TCU	2/1/3	0	0	0	0	0	0
Texas	1/0/1	0	0	0	0	0	0
K-State	4/0/4	1/3	0	0	0	0	0
Iowa State	2/2/4	0	0	0	0	0	0
Texas A&M	8/0/8	0	0	0	0	0	1
Totals	36/9/45	1/3	0	0	0	2	2

## 2014 Single-Game Bests

U	nassisted lackies	8 VS. Texas A&IVI
A:	ssisted Tackles	3 vs. Alabama
To	otal Tackles	6 vs. Alabama; at Texas Tech
Τa	ckles For Loss	1 vs. Kansas State
Sa	acks	
Fo	orced Fumbles	
Fι	umble Recoveries	
In	iterceptions	2 at Oklahoma State
Pa	ass Breakups	1 vs. Kansas; Texas A&M

## **Henry's Defensive Statistics**

Year	GP	T/A/TT	TFL	Sacks	INT	PB	FF	FR
2014	13	36/8/45	1/3	0	2	2	0	0



Defensive Line

# Dontrill **HYMAN**

Height: 6-4 Weight: 288 Class: Senior

Previous School: Hinds CC

Hometown: Warsaw, N.C.

## 2014 Notes

- ▶ Played in 23 career games and started six
- ▶ Played in 11 games and started four in 2014
- ▶ Used on 298 plays, including 271 on defense
- Saw action on a season-high 75 defensive plays against Alabama
- ▶ Had 16 tackles, including five unassisted tackles, 0.5 sacks and 2.5 tackles for loss
- ► Assisted on a quarterback sack at Oklahoma State, the first of his career
- ► Missed Kansas and Texas Tech games with knee injury
- ▶ Had three tackles, including one for loss against OU
- Finished with a career-high eight tackles vs. Alabama
   Also had a career-high seven assisted tackles against UA

# 2014 Game-By-Game

Opponent	UT/AT/TT	TFL	Sacks	FF	FR	Int	PBU
Alabama	1/7/8	0	0	0	0	0	0
Towson	2/0/2	1/1	0	0	0	0	0
Marvland	0/0/0	0	0	0	0	0	0
Oklahoma	1/2/3	1/3	0	0	0	0	0
Kansas			DNP				
Texas Tech			DNP				
Baylor	0/0/0	0	0	0	0	0	0
Okla. State	0/1/1	0.5/5	0.5/5	0	0	0	0
TCU	0/0/0	0	0	0	0	0	0
Texas	1/1/2	0	0	0	0	0	0
K-State	0/0/0	0	0	0	0	0	0
Iowa State	0/0/0	0	0	0	0	0	0
Texas A&M	0/0/0	0	0	0	0	0	0
Totals	5/11/16	2.5/9	0.5/5	0	0	0	0

## 2014 Single-Game Bests

Unassisted Tackles	2 vs. Towson
Assisted Tackles	7 vs. Alabama
Total Tackles	8 vs. Alabama
Tackles For Loss	1 vs. Towson; vs. Oklahoma
Sacks	0.5 at Oklahoma State
Forced Fumbles	
Fumble Recoveries	
Interceptions	
•	

## **Career Highs**

Unassisted Tackles	2 vs. Texas Tech ('13); vs. Towson ('14)
Assisted Tackles	7 vs. Alabama ('14)
Total Tackles	8 vs. Alabama ('14)
Tackles For Loss	2.5 vs. Maryland ('13)
Sacks	0.5 at Oklahoma State ('14)
Forced Fumbles	
Fumble Recoverie	s 1 vs. Maryland ('13)
Interceptions	
	1 vs. Oklahoma State ('13)

## Hyman's Defensive Statistics

y u	3 DCI	ciisive sta	CISCICS					
Year	GP	T/A/TT	TFL	Sacks	INT	PB	FF	FR
2014	11	5/11/15	2.5/9	0.5/5	0	0	0	0
2013	12	8/10/18	3.5/12	0	0	1	0	1
Totals	23	13/21/34	6/21	0.5/5	0	1	0	1



Safety

# Karl JOSEPH

Height: 5-11 Weight: 196 Class: Junior

Previous School: Edgewater Hometown: Orlando, Fla.

## 2014 Notes

- ▶ Has started all 38 games of his career
- ▶ All-Big 12 Conference First Team selection
- ▶ WVU's second-leading tackler with 92 tackles, including 62 solo stops, 4.5 tackles for loss, three pass breakups, three forced fumbles and an interception
- ▶ Used on 1,053 plays, including 947 defensive snaps, most of any player on defense
- ▶ Tied for No. 4 in the Big 12 in forced fumbles
- ▶ Holds school record for career forced fumbles (8)
- ▶ Tied for No. 9 in the Big 12 in solo tackles
- ▶ Tied for No. 16 in the Big 12 in total tackles
- Finished with 10 tackles, including seven solo stops and assisted on a tackle for loss and forced a fumble against Texas A&M in the Liberty Bowl
- ▶ Had eight tackles, including four solo stops at lowa State
- Also had an interception and two pass breakups at ISU
- ▶ Registered four tackles against Kansas State, including three solo stops and two tackles for loss; also had a PBU
- Finished with four tackles at Texas; including three solo
- ▶ Had six solo tackles and forced a fumble against TCU
- Finished with a team-high eight tackles, including four solo stops at Oklahoma State
- ▶ Had five solo tackles, including one for loss against Baylor
- ▶ Registered seven solo stops at Texas Tech
- ▶ Finished with a game-high 13 tackles against Oklahoma
   ▶ Season-high 10 solo stops against the Sooners
- ▶ Had a forced fumble against OU
- ▶ Registered a carer-high 18 tackles against Alabama
- ▶ Also had a career-high 11 assisted tackles against UA

2014 Game-By-Game

Opponent	UT/AT/TT	TFLs	Sacks	FF	FR	Int	PBU
Alabama	7/11/18	1/2	0	0	0	0	0
Towson	2/0/2	0	0	0	0	0	0
Marvland	3/1/4	0	0	0	0	0	0
Okláhoma	10/3/13	0	0	_1_	0	0	0
Kansas	1/2/3	0	0	0	0	0	0
Texas Tech	7/0/7	0	0	0	0	0	0
Bavlor	5/0/5	1/3	0	0	0	0	0
Okla. State	4/4/8	0	0	0	0	0	0
TCU	6/0/6	0	0	1	0	0	0
Texas	3/1/4	0	0	0	0	0	0
K-State	3/1/4	2/5	0	0	0	0	1
Iowa State	4/4/8	0	0	0	0	1	2
Texas A&M	7/3/10	0.5/1	0	1	0	0	0
Totals	62/30/92	4.5/11	0	3	0	1	3

2014 Single-Game Bests

Unassisted Tackles	10 vs. Oklahoma
Assisted Tackles	11 vs. Alabama
Total Tackles	
Tackles For Loss	2 vs. Kansas State
Forced Fumbles	1 (3 times)
Interceptions	1 at Iowa State
Pass Breakups	2 at Iowa State

Career Highs

career riigiis	
Unassisted Tackles	12 at ISU ('12), at K-State ('13)
Assisted Tackles	7 vs. Alabama ('14)
Total Tackles	18 vs. Alabama ('14)
Tackles For Loss	2 (3 times)
Sacks	1 vs. Maryland ('12)
Forced Fumbles	1 (8 times)
Fumble Recoveries	1 (5 times)
Interceptions	1 (4 times)
Pass Breakups	2 vs. Oklahoma State ('13);
•	at Iowa State ('14)

ocanh's Dafanciva Statistics

Josephi's Defensive Statistics									
Year	GP	T/A/TT	TFL	Sacks	INT	PB	FF	FR	
2014	13	62/30/92	4.5/11	0	0	1	3	0	
2013	12	56/12/68	3/11	0	1/11	4	2	4	
2012	13	76/28/104	7/25	1/12	2/22	6	3	1_	
Totals	38	194/70/264	13.5/47	1/12	3/33	11	8	5	

## Mountaineer DEFENSE



**Defensive Line** 

## Eric KINSEY

Height: 6-2 Weight: 272 Class: Junior

Previous School: Miami Northwestern

Hometown: Miami, Fla.

- ▶ Has played in 32 career games and started four
- ▶ Played in nine games in 2014
- ▶ Had five tackles, including two unassisted tackles
- ▶ Used on 125 plays, including 116 on defense
- ▶ Season-high 36 plays at Texas Tech
- Finished with a career-high four tackles, including one tackle for loss for seven yards against Kansas
- ▶ Had a season-high two solo tackles against Kansas

## 2014 Game-By-Game

Opponent	UT/AT/TT	<u>TFL</u>	Sacks	<u>FE</u>	FR	Int	PBU
Alabama	0/0/0	0	0	0	0	0	0
Towson	0/0/0	0	0	0	0	0	0
Maryland	0/0/0	0	0	0	0	0	0
Oklahoma	0/0/0	0	0	0	0	0	0
Kansas	2/2/4	0	0	0	0	0	0
Texas Tech	0/1/1	0	0	0	0	0	0
Bavlor	0/0/0	0	0	0	0	0	0
Okla. State	0/0/0	0	0	0	0	0	0
TCU			DNP				
Texas			DNP				
K-State			DNP				
lowa State			DNP				
Texas A&M	0/0/0	0	0	0	0	0	0
Totals	2/3/5	0	0	0	0	0	0

## 2014 Single-Game Bests

Unassisted lackies	2 vs. Kansas
Assisted Tackles	2 vs. Kansas
Total Tackles	4 vs. Kansas
Tackles For Loss	1 vs. Kansas
Sacks	
Forced Fumbles	
Fumble Recoveries	
Interceptions	
Pass Breakups	
. ass breakaps minimum	

Career Highs Unassisted Tackles... ....2 (4 times) Assisted Tackles......2 (3 times) Total Tackles.....

....4 vs. Kansas Tackles For Loss...... .....1 (3 times) Sacks.. .....1 vs. Iowa State ('13) Forced Fumbles...... Fumble Recoveries.....

**Kinsey's Defensive Statistics** 

Interceptions.....

Pass Breakups .....

Year	GP	T/A/TT	TFL	Sacks	INT	PB	FF	FR
2014	9	2/3/5	1/7	0	0	0	0	0
2013	10	8/7/15	3/8	1	0	1	0	0
2012	13	2/2/4	0	0	0	2	0	0
Totals	32	12/12/24	4/15	1	0	3	0	0

.....1 (3 times)



Linebacker

# Nick **KWIATKOSKI**

Height: 6-2 Weight: 236

Class: Redshirt Junior

Previous School: Bethel Park

Hometown: Bethel Park, Pa.

## 2014 Notes

- ▶ Has played in 35 career games and started 24
- ▶ Started all 13 games in 2014
- Led the Mountaineers with 103 tackles, including a team-high 71 solo stops, a team-high 11.5 tackles for loss, assisted on a sack and four pass breakups

- No. 5 in the Big 12 Conference in solo tackles

  No. 5 in the Big 12 Conference in solo tackles

  Tied for No. 9 in the Big 12 in total tackles

  Tied for No. 12 in the Big 12 Conference in tackles for loss

  Registered seven tackles, including assisting on a sack, a tackle for loss and four solo stops against Texas A&M

  Had 11 tackles including eight upscripted tackles and a
- Had 11 tackles, including eight unassisted tackles and a tackle for loss and two pass breakups at lowa State
   Finished with six tackles vs. K-State, assisted on a TFL
- Registered his fourth double-digit tackle performance at Texas, including six solo stops
   Tied with a team-leading seven tackles against TCU

- Had six solo tackles and a tackle for loss vs. the Frogs
   Second on the team with seven tackles at Oklahoma State, including five unassisted tackles
- ▶ Second on the team with seven tackles against Baylor;
- including four solo stops and a tackle for loss ▶ Team-high 11 tackles at Texas Tech, including nine solo tackles and two tackles for loss
- ▶ Team-high seven tackles and two TFL against Kansas

- Finished with a team-high six solo tackles against Kansas
   Finished with six tackles against Oklahoma
   Had season-high five assisted tackles against OU
- Named WVU Defensive POW for the Maryland game
   Season-high 12 tackles, including 10 solo stops at UMD
   Also had a career-high three tackles for loss and
- two pass breakups against the Terps
   Registered his fourth career double-figure tackle
- performance with 11 stops against Alabama
- ▶ Tied his career high with seven unassisted tackles against Alabama; four assisted tackles

2014 Game-By-Game

Opponent	UT/AT/TT	TFL	Sacks	<u>FF</u>	FR	Int	PBU
Alabama	7/4/11	0	0	0	0	0	0
Towson	0/1/1	0	0	0	0	0	0
Marvland	10/2/12	3/7	0	0	0	0	2
Oklahoma	1/5/6	1/1	0	0	0	0	0
Kansas	6/1/7	2/7	0	0	0	0	0
Texas Tech	9/2/11	2/3	0	0	0	0	0
Bavlor	4/3/7	1/1	0	0	0	0	0
Okla. State	5/2/7	0	0	0	0	0	0
TCU	6/1/7	0	0	0	0	0	0
Texas	6/4/10	0	0	0	0	0	0
K-State	5/1/6	0.5/1	0	0	0	0	0
Iowa State	8/3/11	1/1	0	0	0	0	2
Texas A&M	4/3/7	1/4	0.5/3	0	0	0	0
Totals	71/32/103	115/25	0.5/3	Λ	Λ	Λ	1

2014 Single-Game Bests

at Marvland (
/s. Oklaĥoma
at Maryland
at Maryland
s. Texas A&M
t Iowa State

**Career Highs** 

Unassisted Tackles	10 at Maryland ('14)
	8 vs. lowá State(*13
Total Tackles	14 vs. lowa State (†13)
Tackles For Loss	3 at Maryland ('14)
	1 vs. GSU ('13), at KSU ('13)
Forced Fumbles	1 vs. GSU('13), at KSU ('13
Fumble Recoveries	1 at Kansas ('13'
Interceptions	1 (3 times)
Pass Breakups	2 at Maryland ('14); at lowa State ('14)

Kwiatkoski's Defensive Statistics

Year	GP	T/A/TT	TFL	Sacks	INT	PB	FF_	_FR_
2014	13	71/32/103	11.5/25	0.5	0	4	0	0
2013	10	54/32/86	6.5/20	2	3	0	2	1
2012	12	17/11/28	0	0	0	3	0	0
Totals	35	142/75/217	17.5/45	2.5	3	7	2	1

## **Mountaineer DEFENSE**





Linebacker

# Edward **MULDROW**

Height: 6-3 Weight: 205 Class: Redshirt Junior Previous School: Copiah-Lincoln CC

Hometown: Snellville, Ga.

## 2014 Notes

- ▶ Enrolled in January 2014
- ▶ Played in 13 games and started eight
- ▶ Had 30 tackles for the season, including 23 unassisted tackles, 1.5 sacks, four tackles for loss and two PBU's
- ▶ Used on 503 plays, including 430 on defense
- ▶ Season-high 63 plays at Oklahoma State
- ► Finished with two tackles against Texas A&M in the Liberty Bowl
- ▶ Had three solo tackles and two pass breakups at lowa State
- ▶ Registered two solo tackles at Texas
- ▶ Finished with four tackles, including a sack against TCU
- ▶ Tied his career high with four tackles at Oklahoma State
- Also had career highs, assisting on a sack and had two tackles for loss at Oklahoma State
- ▶ Earned his first start against Kansas
- ▶ Finished with two solo tackles against the Jayhawks
- ▶ Saw first action for WVU against Alabama
- ▶ Season-high four solo tackles against Oklahoma
- ▶ Finished with three tackles against the Tide

# 2014 Game-By-Game

Alabama 1/2/3 0 0	0	Ω	^	
Madaria 1/2/3 0 0			0	0
Towson 1/0/1 0 0	0	0	0	0
Maryland 0/0/0 0 0	0	0	0	0
Oklahoma 4/0/4 0 0	0	0	0	0
Kansas 2/0/2 0 0	0	0	0	0
Texas Tech 2/1/3 0 0	0	0	0	0
Baylor 1/0/1 0 0	0	0	0	0
Okla. State 2/2/4 2/7 0.5/5	0	0	0	0
TCU 3/1/4 1/1 1/1	0	0	0	0
Texas 2/0/2 0 0	0	0	0	0
K-State 1/0/1 1/2 0	0	0	0	0
Iowa State 3/0/3 0 0	0	0	0	2
Texas A&M 1/1/2 0 0	0	0	0	0
Totals 23/7/30 4/10 1.5/6	0	0	0	2

## 2014 Single-Game Bests

Unassisted Tackles	4 vs. Oklahoma
Assisted Tackles	2 vs. Alabama; at Oklahoma State
Total Tackles	4 (3 times)
Tackles For Loss	2 at Oklahoma State
Sacks	1 vs. TCU
Forced Fumbles	
Fumble Recoveries	
Interceptions	
Pass Breakups	2 at Iowa State

# Muldrow's Defensive Statistics

Year	GP	T/A/TT	TFL	Sacks	INT	PB	FF	FR
2014	13	23/7/30	4/10	1.5/6	0	2	0	0



Cornerback

# Jaylon **Myers**

Height: 6-2 Weight: 195 Class: Redshirt Junior

**Previous School:** Hutchinson JC **Hometown:** North Augusta, S.C.

## 2014 Notes

- ▶ Enrolled in August 2014
- ▶ Played in 11 games
- ▶ Had seven tackles for the season, including six solo stops
- ▶ Used on 87 plays, including 51 on defense
- ▶ Season-high 33 plays against Oklahoma
- ▶ Finished with four tackles against Oklahoma, including three solo tackles
- Had solo tackles against Maryland, Baylor and Oklahoma State

## 2014 Game-By-Game


Opponent	UT/AT/TT	TFL	Sacks	FF	FR	Int	PBU
Alabama			DNP				
Towson	0/0/0	0	0	0	0	0	0
Maryland	1/0/1	0	0	0	0	0	0
Oklahoma	3/1/4	0	0	0	0	0	0
Kansas	0/0/0	0	0	0	0	0	0
Texas Tech	0/0/0	0	0	0	0	0	0
Bavlor	1/0/1	0	0	0	0	0	0
Okla. State	1/0/1	0	0	0	0	0	0
TCU	0/0/0	0	0	0	0	0	0
Texas	0/0/0	0	0	0	0	0	0
K-State	0/0/0	0	0	0	0	0	0
Iowa State			DNP				
Texas A&M	0/0/0	0	0	0	0	0	0
Totals	6/1/7	0	0	0	0	0	0

## 2014 Single-Game Bests

Unassisted Tackles	3 vs. Oklahoma
Assisted Tackles	1 vs. Oklahoma
Total Tackles	4 vs. Oklahoma
Tackles For Loss	
Sacks	
Forced Fumbles	
Fumble Recoveries	
Interceptions	
Pass Breakups	

## Myers' Defensive Statistics

Year	GP	T/A/TT	TFL	Sacks	INT	PB	_FF_	_FR_
2014	11	6/1/7	0	0	0	0	0	0



Defensive Line

# Noble NWACHUKWU

Height: 6-2 Weight: 265
Class: Redshirt Sophomore
Previous School: Wylie
Hometown: Wylie, Texas

## 2014 Notes

- ▶ Has played in 22 career games and started 13
- ▶ Started all 13 games in 2014
- ▶ Had 34 tackles for the season, including 21 unassisted tackles, 2.0 sacks, 8.0 tackles for loss and four pass breakups
- ▶ Used on 710 plays, including 643 on defense
- ▶ Season-high 77 plays against Texas A&M
- ▶ Had three solo tackles and a pass breakup at Iowa State
- ▶ Registered three tackles against Texas A&M in the Liberty Bowl, including 1.5 sacks
- ▶ Had three solo tackles and a pass breakup at lowa State
- Finished with a tackle for loss and a pass breakup against Kansas State
- ▶ Tied his career high with five tackles at Texas, including a career-high four unassisted tackles and a team and career high two tackles for loss
- Had four tackles against Baylor, including two solo stops and a tackle for loss
- ▶ Registered a season-high three tackles, including a tackle for loss at Texas Tech
- ▶ Finished with three tackles against Kansas
- ▶ Earned first career start against Alabama
- ▶ Career-high 1.5 tackles for loss at Maryland
- ▶ Had three tackles at Maryland, including season high two unassisted tackles
- ▶ Finished with a career-high five tackles against the Tide

# 2014 Game-By-Game

Opponent	UT/AT/TT	TFL	Sacks	FF	FR	Int	PBU
Alabama	0/5/5	0	0	0	0	0	0
Towson	1/0/1	0	0	0	0	0	0
Marvland	2/1/3	1.5/3	0.5/2	0	0	0	11
Oklahoma	1/0/1	0	0	0	0	0	_1_
Kansas	1/2/3	0	0	0	0	0	0
Texas Tech	3/0/3	1/2	0	0	0	0	0
Baylor	2/2/4	1/3	0	0	0	0	0
Okla. State	0/1/1	0	0	0	0	0	0
TCU	1/0/1	0	0	0	0	0	0
Texas	4/1/5	2/7	0	0	0	0	0
K-State	1/0/1	1/1	0	0	0	0	1
Iowa State	3/0/3	0	0	0	0	0	1
Texas A&M	2/1/3	1.5/14	1.5/14	0	0	0	0
Totals	21/13/34	8/30	2/16	0	0	0	4

## 2014 Single-Game Bests Unassisted Tackles.....

Assisted Tackles	5 vs. Alabama
Total Tackles	5 vs. Alabama; at Texas
Tackles For Loss	2 at Texas
Sacks	1.5 vs. Texas A&M
Forced Fumbles	
Fumble Recoveries	
Interceptions	
Pass Breakups	1 (3 times)

## Career Bests

Unassisted Tackles	4 at Texas ('14)
Assisted Tackles	5 vs. Alabama ('14)
Total Tackles	5 vs. Alabama ('14); at Texas ( <sup>'</sup> 14)
Tackles For Loss	2 at Texas ('14)
Sacks	1.5 vs. Texas A&M ('14)
Forced Fumbles	1 vs. Iowa State ('13)
Fumble Recoveries	
Interceptions	
	1 (3 times)

## **Nwachukwu's Defensive Statistics**

Year	GP	T/A/TT	TFL	Sacks	INT	PB	FF	FR
2014	13	21/13/34	8/30	2/16	0	4	0	0
2013	9	4/1/5	1/8	1/8	0	0	1	0
Totals	22	25/14/39	9/38	3/24	0	4	1	0

....4 at Texas



Linebacker

## Shag **PETTEWAY** Height: 6-0 Weight: 228

Class: Redshirt Junior Previous School: Steubenville

Hometown: Steubenville, Ohio

## 2014 Notes

- ▶ Has played in 38 career games and has one start
- ▶ Played in 13 games and started one in 2014
- ▶ Used on 513 plays, including 380 on defense
- ▶ Season-high 59 plays against Kansas State
- ▶ Saw action in 30 or more plays in nine games
- ▶ Registered two solo tackles against Texas A&M in the Liberty Bowl
- ▶ Had 39 tackles for the season, including 32 solo stops, one sack, four tackles for loss and two pass breakups
- ▶ Finished with a season-high six tackles at Iowa State
- ▶ Had four solo tackles against Kansas State, including a tackle for loss
- ▶ Finished with a solo tackle and a pass breakup at Texas
- ▶ Another five tackle performance at Oklahoma State, giving him 15 tackles in three games
- ▶ Tied his season-high of five solo tackles against Baylor, giving him 10 in his last two games
- ▶ Finished with a season-high five solo tackles at Texas Tech, including a tackle for loss
- ▶ Registered three solo tackles, including a tackle for loss and a pass breakup against Kansas
- Finished with three solo tackles, including a sack against Towson

## 2014 Game-By-Game

Opponent	UT/AT/TT	TFL	Sacks	FF	FR	Int	PBU
Alabama	0/1/1	0	0	0	0	0	0
Towson	3/0/3	1/4	1/4	0	0	0	0
Marvland	1/0/1	0	0	0	0	0	0
Oklahoma	1/0/1	0	0	0	0	0	0
Kansas	3/0/3	1/2	0	0	0	0	11
Texas Tech	5/0/5	1/1	0	0	0	0	0
Bavlor	5/0/5	0	0	0	0	0	0
Okla. State	4/1/5	0	0	0	0	0	0
TCU	2/0/2	0	0	0	0	0	0
Texas	1/0/1	0	0	0	0	0	11
K-State	4/0/4	1/3	0	0	0	0	0
lowa State	1/5/6	0	0	0	0	0	0
Texas A&M	2/0/2	0	0	0	0	0	0
Totals	32/7/39	4/10	1/4	0	0	0	2

# 2014 Single-Game Bests


Unassisted Tackles	5 at Texas Tech; vs. Baylor
Assisted Tackles	5 at Iowa State
Total Tackles	6 at Iowa State
Tackles For Loss	1 (4 times)
Sacks	1 vs. Towson
Forced Fumbles	
Fumble Recoveries	
Interceptions	
	1 vs. Towson; at Texas

Career Bests	
Unassisted Tackles	6 vs. TCU ('12)
Assisted Tackles	5 at lowa State ('14)
Total Tackles	10 vs. TCU ('12)
Tackles For Loss	1.5 vs. TCU ('12)
Sacks	1.5 vs. TCU ('12)
Forced Fumbles	
Fumble Recoveries	
Pass Breakups	2 vs. Oklahoma ('12)

## Petteway's Defensive Statistics

Year	GP	T/A/TT	TFL	Sacks	INT	PB	FF	FR
2014	13	32/7/39	4/10	1/4	0	1	0	0
2012	13	26/16/42	4.5/17	1.5/14	0	3	0	0
2011	12	5/3/8	0	0	0	0	0	0
Totals	38	63/26/80	8 5 / 2 7	2/10	Λ	1	Λ	0

## Mountaineer DEFENSE



**Defensive Line** 

## Shaquille **RIDDICK** Height: 6-6 Weight: 242

Class: Senior

Previous School: Gardner-Webb

Hometown: Akron, Ohio

## 2014 Notes

- ▶ Transferred to WVU after graduating from Gardner-Webb during 2014 summer
- ▶ Played in 12 games and started seven
- ▶ Used on 517 plays, including 470 on defense
- ▶ Saw action on 30 or more plays in nine games
- ▶ Season-high 59 plays at Texas Tech
- ▶ Big 12 Defensive Newcomer of the Year
- ▶ Tied for No. 6 in the Big 12 Conference in sacks
- No. 20 in the Big 12 in tackles for loss
- ▶ Led the Mountaineers in sacks (7) and was second in tackles for loss (11)
- ▶ Also finished with 27 tackles, including 24 unassisted tackles
- ▶ Registered a three-yard tackle for loss against Texas A&M in the Liberty Bowl
- ▶ Had two solo tackles, including a sack at Iowa State
- ▶ Finished with two solo tackles at Texas, including one for loss
- ▶ Tied for the team lead in tackles against TCU with a career-high seven tackles, including a tackle for loss
- ▶ Registered his sixth sack of the season at Oklahoma State
- ▶ Walter Camp Football Foundation National Defensive Player of the Week for his performance against Baylor
- ▶ Big 12 Defensive Player of the Week
- ▶ Finished with a game-high three sacks and four tackles for loss against Baylor; also had five tackles, including four solo stops
- ▶ Season-high four solo tackles, including a four-yard sack at Texas Tech
- ▶ Earned his first start against Kansas
- ▶ Saw first action for WVU against Alabama
- ▶ Recorded his first sack against Towson

## 2014 Game-By-Game

Opponent	UT/AT/TT	TFL	Sacks	FF	FR	Int	PBU
Alabama	0/0/0	0	0	0	0	0	0
Towson	2/1/3	1/4	1/4	0	0	0	0
Marvland	0/0/0	0	0	0	0	0	0
Oklahoma	0/0/0	0	0	0	0	0	0
Kansas	1/0/1	0	0	0	0	0	0
Texas Tech	4/0/4	1/4	1/4	0	0	0	0
Bavlor	4/1/5	4/26	3/24	0	0	0	0
Okla. State	1/0/1	1/10	1/10	0	0	0	0
TCU	6/1/7	1/1	0	0	0	0	0
Texas	2/0/2	1/2	0	0	0	0	0
K-State	1/0/1	0	0	0	0	0	0
Iowa State	2/0/2	1/5	1/5	0	0	0	0
Texas A&M	1/0/1	1/3	0	0	0	0	0
Totals	24/3/27	11/55	7/47	0	0	0	0

## 2014 Single-Game Bests

Unassisted lackles	6 vs. ICU
Assisted Tackles	1 (4 times)
Total Tackles	7 vs. TCU
Tackles For Loss	4 vs. Baylor
Sacks	3 vs. Baylor
Forced Fumbles	······································
Fumble Recoveries	
Interceptions	
Pass Breakups	
•	

## **Riddick's Defensive Statistics**

Year	GP	T/A/TT	TFL	Sacks	INT	PB	FF	FR
2014	13	24/3/27	11/55	7/47	0	0	0	0



Defensive Line

# Kyle **ROSE**

Height: 6-4 Weight: 294 Class: Redshirt Junior

Previous School: Centerville

Hometown: Centerville, Ohio

## 2014 Notes

- ▶ Has played in 38 career games and started 20 ▶ Started all 13 games in 2014
- ▶ Used on 793 plays, including 720 on defense
- ▶ Saw action in 50 or more plays in 10 games
- ▶ Season-high 79 plays against Texas A&M
- ▶ Finished with two tackles against Texas A&M in the Liberty Bowl
- ▶ Tied his season high with six tackles and two quarterback hurries at Iowa State
- ▶ Blocked a field goal against Kansas State
- ▶ Finished with three solo tackles against TCU
- ▶ Season-high six tackles, including a season-high four
- unassisted tackles at Oklahoma State
- ▶ Registered three solo tackles, including one for loss at Texas Tech
- Finished with five tackles against Alabama

## 2014 Game-By-Game

Opponent	UT/AT/TT	TFL	Sacks	FF	FR	Int	PBU
Alabama	1/4/5	0	0	0	0	0	0
Towson	1/1/2	0	0	0	0	0	0
Marvland	1/1/2	0	0	0	0	0	0
Oklahoma	1/0/1	0	0	0	0	0	0
Kansas	0/1/1	0	0	0	0	0	0
Texas Tech	3/0/3	1/1	0	0	0	0	0
Baylor	2/0/2	0	0	0	0	0	0
Okla. State	4/2/6	0	0	0	0	0	0
TCU	3/0/3	0	0	0	0	0	0
Texas	0/1/1	0	0	0	0	0	0
K-State	0/1/1	0	0	0	0	0	0
lowa State	2/4/6	0	0	0	0	0	0
Texas A&M	1/1/2	0	0	0	0	0	0
Totals	19/16/35	1/1	0	0	0	0	0

## 2014 Single-Game Bests

Unassisted Tackles4 vs. Alabama; at Oklahoma State
Assisted Tackles4 at Iowa STate
Total Tackles 6 at Oklahoma State; at Iowa State
Tackles For Loss 1 at Texas Tech
Sacks
Forced Fumbles
Fumble Recoveries
Interceptions
Pass Breakups

## Career Highs

Unassisted Tackles	5 at Kansas ('13)
Assisted Tackles	5 at TCU ('13), vs. lowa State ('13)
Total Tackles	7 at TCU ('13)
Tackles For Loss	2 at Oklahoma ('13)
Sacks	1 vs. Georgia State ('13)
Forced Fumbles	
Fumble Recoveries	1 vs. Texas ('13)
Interceptions	
	1 (3 times)

## **Rose's Defensive Statistics**

Year	GP	T/A/TT	TFL	Sacks	INT	PB	FF	FR
2014	13	19/16/35	1/1	0	0	0	0	0
2013	12	29/20/49	8.5/31	1/7	0	1	0	1
2012	13	14/11/25	0	0	0	2	0	0
Totals	38	62/47/109	9.5/32	1/7	0	3	0	1

## **Mountaineer DEFENSE**





Cornerback

# Ricky **RUMPH**

Height: 5-11 Weight: 184

Class: Junior

**Previous School:** Mainland **Hometown:** Daytona Beach, Fla.

## 2014 Notes

- ▶ Has played in 31 career games
- ▶ Played in 13 games in 2014
- ► Had 22 tackles for the season, including 17 unassisted tackles and an interception
- Second on the team in special teams tackles with nine, seven unassisted and two assisted
- ▶ Used on 355 plays, including 149 on defense
- Season-high 74 plays against Baylor, including 51 on defense
- ➤ Finished with five tackles, including four solo stops against Texas A&M in the Liberty Bowl
- Registered his first career interception against Kansas State
- ▶ Had four tackles at Oklahoma State, including three solo stops
- ► Career-high six solo tackles against Baylor; also set his career high for total tackles
- ▶ Finished with three tackles against Towson

## 2014 Game-By-Game

Opponent	UT/AT/TT	TFL	Sacks	FF	FR	Int	PBU
Alabama	0/1/1	0	0	0	0	0	0
Towson	2/1/3	0	0	0	0	0	0
Marvland	1/0/1	0	0	0	0	0	0
Oklahoma	0/0/0	0	0	0	0	0	0
Kansas	0/1/1	0	0	0	0	0	0
Texas Tech	0/0/0	0	0	0	0	0	0
Baylor	6/0/6	0	0	0	0	0	0
Okla. State	3/1/4	0	0	0	0	0	0
TCU	0/0/0	0	0	0	0	0	0
Texas	0/0/0	0	0	0	0	0	0
K-State	1/0/1	0	0	0	0	1	0
Iowa State	0/0/0	0	0	0	0	0	0
Texas A&M	4/1/5	0	0	0	0	0	0
<u>Totals</u>	17/5/22	0	0	0	0	1	0

## 2014 Single-Game Bests


2014 Siligie Guille Dests	
Unassisted Tackles	6 vs. Baylor
Assisted Tackles	1 (4 times)
Total Tackles	6 vs. Baylor
Tackles For Loss	-
Sacks	
Forced Fumbles	
Fumble Recoveries	
Interceptions	1 vs. Kansas State
Pass Breakups	
•	

## **Career Highs**

Unassisted Tackles	6 vs. Baylor ('14)
Assisted Tackles	3 at Oklahoma ('13)
Total Tackles	6 vs. Baylor ('14)
Tackles For Loss	
Sacks	
Forced Fumbles	1 at Texas Tech ('12)
Fumble Recoveries	
Interceptions	1 vs. Kansas State ('14)
Pass Breakups	

## **Rumph's Defensive Statistics**

Year	GP	T/A/TT	TFL	Sacks	INT	PB	FF	FR
2014	13	17/5/22	0	0	1	0	0	0
2013	9	3/3/6	0	0	0	0	0	0
2012	9	6/3/9	0	0	0	0	0	1
Totals	31	26/11/37	0	0	1	0	0	1



Linebacker

# Wes **TONKERY**

Height: 6-1 Weight: 223

Class: Redshirt Senior

Previous School: Bridgeport

Hometown: Shinnston, W.Va.

## 2014 Note:

- ▶ Played in 39 career games and started 13
- ▶ Started all 12 games in which he played in 2014
- ➤ Third-leading tackler on the team with 69 tackles, including 45 unassisted tackles, 2.5 sacks, 10.5 tackles for loss, four pass breakups and an interception
- ▶ Tied for No. 30 in the Big 12 Conference in tackles
- Finished with seven tackles, including 2.5 tackles for loss and six solo stops against Texas A&M in the Liberty Bowl
- ▶ Led the Mountaineers with 12 tackles at Iowa State, including six solo stops, a sack and 1.5 tackles fo loss
- ➤ Three tackles against Kansas State, including two solo stops and a tackle for loss
- ➤ Six tackles against TCU, including five unassisted tackles
- ➤ Four tackles, including three solo tackles and assisted on a tackle for loss at Oklahoma State
- ▶ Team-high eight tackles against Baylor; including tying a season-high six solo stops and had a tackle for loss
- ▶ Also had a pass breakup against Baylor
- ► Finished with five tackles, including four solo stops, a 14-yard sack and two pass breakups against Kansas
- ▶ Registered eight tackles against Oklahoma
- ▶ Had a career-high six solo tackles against OU
- ▶ Led the Mountaineers with 1.5 tackles for loss vs. OU
- ► Finished with WVU's interception against the Sooners ► Missed the Maryland game with a leg injury
- ▶ Had a team-high five tackles against Towson
- ▶ Also finished with a team-high 1.5 tackles for loss vs. TU
- ► Finished with a career-high nine tackles against Alabama ► Also had a career-high seven assisted tackles vs. UA
- 2014 Game-Bv-Game

Opponent	ÚT/AT/TT	TFL	Sacks	FF	FR	Int	PBU
Alabama	2/7/9	0	0	0	0	0	0
Towson	3/2/5	1.5/6	0.5/4	0	0	0	0
Marvland		DNP					
Oklahoma	6/2/8	1.5/2	0	0	0	1	0
Kansas	4/1/5	1/14	1/14	0	0	0	2
Texas Tech	1/0/1	0	0	0	0	0	1
Bavlor	6/2/8	1/3	0	0	0	0	1
Okla. State	3/1/4	0.5/1	0	0	0	0	0
TCU	5/1/6	0	0	0	0	0	0
Texas	1/0/1	0	0	0	0	0	0
K-State	2/1/3	1/3	0	0	0	0	0
Iowa State	6/6/12	1.5/11	1/10	0	0	0	0
Texas A&M	6/1/7	2.5/4	0	0	0	0	0
Totals	45/24/69	10/5/44	2.5/28	0	0	1	4

# 2014 Single-Game Bests Unassisted Tackles

OHOSSISTED FACILIES	(¬ tillics)
Assisted Tackles	7 vs. Alabama
Total Tackles	12 at Iowa State
Tackles For Loss	2.5 vs. Texas A&M
Sacks	1 vs. Kansas; at Iowa State
Forced Fumbles	
Fumble Recoveries	
Interceptions	1 vs. Oklahoma
Pass Breakuns	2 vs. Kansas


**Career Highs** 

Unassisted Tackles	6 (3 times)
Assisted Tackles	7 vs. Alabama ('14)
Total Tackles	12 at Iowa State ('14)
Tackles For Loss	2.5 vs. Texas A&M ('14)
Sacks	1 vs. Kansas ('14); at Iowa State ('14)
Forced Fumbles	
Interceptions	1 vs. Maryland ('12); vs. Oklahoma ('14)

## **Tonkery's Defensive Statistics**

Pass Breakups .....

Year	GP	T/A/TT	TFL	Sacks	INT	PB	_FF	FR
2014	12	45/24/69	10.5/44	2.5/28	1	4	0	0
2013	5	6/3/9	0	0	0	0	0	0
2012	13	7/3/10	0.5/3	0	1	1	0	0
2011	9	4/0/4	1/3	0	0	0	0	0
Totals	39	62/30/92	12/49	2 5/28	2	5	0	0



Safety

# leremy TYLER

Height: 5-11 Weight: 202

Class: Sophomore

Previous School: Martin Luther King

Hometown: Lithonia, Ga.

## 2014 Note

- ▶ Has played in 21 career games and started one
- ▶ Played in 13 games in 2014
- ▶ Used in 145 plays, including 59 on defense
- ▶ Season-high 25 against Oklahoma
- ▶ Season-high three tackles against Oklahoma
- ▶ Season-high two solo stops against the Sooners

## 2014 Game-By-Game

2014 Guille	by durine						
Opponent	UT/AT/TT	TFL	Sacks	FF	FR	Int	PBU
Alabama	0/1/1	0	0	0	0	0	0
Towson	1/0/1	0	0	0	0	0	0
Marvland	0/0/0	0	0	0	0	0	0
Oklahoma	2/1/3	0	0	0	0	0	0
Kansas	1/0/1	0	0	0	0	0	0
Texas Tech	1/0/1	0	0	0	0	0	0
Bavlor	0/0/0	0	0	0	0	0	0
Okla. State	1/0/1	0	0	0	0	0	0
TCU	0/0/0	0	0	0	0	0	0
Texas	0/0/0	0	0	0	0	0	0
K-State	0/0/0	0	0	0	0	0	0
Iowa State	0/0/0	0	0	0	0	0	0
Texas A&M	1/0/1	0	0	0	0	0	0
Totals	7/2/9	0	0	0	0	0	0

## 2014 Single-Game Bests

Unassisted Tackles	2 vs. Oklahoma
Assisted Tackles	1 vs. Alabama; vs. Oklahoma
Total Tackles	3 vs. Oklahoma
Tackles For Loss	
Sacks	
Forced Fumbles	
Fumble Recoveries	
Interceptions	

## areer Highs

6 (4 times)

...... 2 vs. Kansas ('14)

Career Highs	
Unassisted Tackles	7 vs. lowa State ('13)
Assisted Tackles	3 vs. lowa State ('13)
Total Tackles	10 vs. Iowa State ('13)
Tackles For Loss	2.5 vs. lowa State ('13)
Sacks	
Forced Fumbles	1 vs. lowa State ('13)
Fumble Recoveries	
Interceptions	
Pass Breakups	1 vs. Iowa State (*13)

## Tyler's Defensive Statistics

Year	GP	T/A/TT	TFL	Sacks	INT	PB	FF	FR
2014	13	7/2/9	0	0	0	0	0	0
2013	8	12/5/17	3/8	0	0	1	1	0
Totals	21	19/7/26	3/8	0	0	1	1	0





Cornerback

# Daryl **WORLEY**

Height: 6-1 Weight: 199

Class: Sophomore

**Previous School:** William Penn Charter **Hometown:** Philadelphia, Pa.

## 2014 Notes

- ▶ Has played in 22 career games and started 16
- ▶ Named Iron Mountaineer honoree (2014) for excellence in the weight room
- ▶ Started all 11 games in which he played during 2014
- ➤ Fifth-leading tackler on the defense with 52 tackles, including 44 solo stops, 4.5 tackles for loss and four pass breakups
- ▶ Team-leading three interceptions
- ▶ Used on 837 plays, including 737 on defense
- ▶ Season-high 91 plays at Iowa State
- ▶ Saw action in 50 or more plays in eight games
- ▶ Tied for No. 11 in the Big 12 Conference in interceptions
- No. 50 in the Big 12 in tackles
- ► Finished with three tackles against Texas A&M in the Liberty Bowl and assisted on a tackle for loss
- ▶ Had two solo tackles at Iowa State
- ▶ Registered five solo tackles against Kansas State
- ▶ Finished with eight tackles at Texas, including seven solo tackles, one pass breakup and an interception
- ▶ Had four solo tackles and two pass breakups vs. TCU
- ▶ Finished with five tackles, including four solos and one for loss at Oklahoma State
- Registered six tackles, including five solo stops, a tackle for loss and a pass breakup at Texas Tech
- ➤ Finished with four solo tackles at Maryland and had a tackle for loss
- ▶ Had his third career interception at Maryland
- ▶ Registered 11 tackles against Alabama, including a career-high nine solo stops and a tackle for loss

## 2014 Game-By-Game

Opponent	UT/AT/TT	TFL	Sacks	FF	FR	Int	PBU
Alabama	9/2/11	1/3	0	0	0	1/4	0
Towson	1/1/2	0	0	0	0	0	0
Marvland	4/0/4	1/5	0	0	0	1/0	0
Oklahoma			DNP				
Kansas			DNP				
Texas Tech	5/1/6	1/3	0	0	0	0	1
Bavlor	2/0/2	0	0	0	0	0	0
Okla. State	4/1/5	1/1	0	0	0	0	0
TCU	4/0/4	0	0	0	0	0	2
Texas	7/1/8	0	0	0	0	1/9	1
K-State	5/0/5	0	0	0	0	0	0
Iowa State	2/0/2	0	0	0	0	0	0
Texas A&M	1/2/3	0.5/1	0	0	0	0	0
Totals	44/8/52	4.5/13	0	0	0	3/13	4

# 2014 Single-Game Bests

Oliassisted lackles	9 V3. Alabailla
Assisted Tackles	2 vs. Alabama
Total Tackles	11 vs. Alabama
Tackles For Loss	1 (4 times)
Sacks	
Forced Fumbles	
Fumble Recoveries	
Interceptions	1 (3 times)
Pass Breakups	2 vs. TCU
•	

## **Career Bests**

Unassisted Tackles	9 vs. Alabama ('14)
Assisted Tackles	3 vs. Iowa State ('13)
Total Tackles	11 vs. Alabama ('14)
Tackles For Loss	1 (5 times)
Sacks	
Fumble Recoveries	
Interceptions	1 (4 times)
Pass Breakups 2 v	rs. Maryland ('13); vs. TCU ('14)

## **Worley's Defensive Statistics**

Year	GP	T/A/TT	TFL	Sacks	INT	PB	FF	FR
2014	11	44/8/52	4.5/13	0	3/13	4	0	0
2013	11	36/9/45	3/6	0	1	5	0	0
Totals	19	79/15/94	7/18	0	4/14	9	0	0

# **Mountaineer DEFENSE**



# NCAA All-Time Leaders By Victories

Tea	m	Years	Games	Record	Pct.
1.	Michigan	135	1,278	915-327-36	.730
2.	Notre Dame	126	1,230	880-308-42	.733
3.	Texas	122	1,257	879-345-33	.712
4.	Ohio State	125	1,244	872-319-53	.722
5.	Nebraska	126	1,271	871-360-40	.701
6.	Penn State	129	1,264	849-374-41	.688
7.	Oklahoma	121	1,217	848-316-53	.719
8.	Alabama	120	1,214	847-324-43	.715
9.	Tennessee	118	1,227	810-363-53	.682
10.	USC	123	1,184	802-327-54	.700
11.	Georgia	122	1,239	776-410-54	.648
	LSU	122	1,205	760-400-47	.650
13.	Auburn	123	1,199	731-422-47	.629
14.	<b>West Virginia</b>		1,239	719-475-45	.598
15.	Syracuse	126	1,266	707-511-49	.578

# **NFL** Mountaineers

▶ There are 18 former Mountaineers on NFL rosters in 2014, playing for 13 different teams.



Ryan Mundy Chicago Bears Will Clarke Cincinnati Bengals Adam Jones Cincinnati Bengals Don Barclay Green Bay Packers Pat McAfee Indianapolis Colts J.T. Thomas Jacksonville Jaguars Kansas City Chiefs **Curtis Feigt** Ellis Lankster New York Jets New York Jets Geno Smith Philadelphia Eagles Najee Goode Terence Garvin Pittsburgh Steelers Pittsburgh Steelers Will Johnson Bruce Irvin Seattle Seahawks St. Louis Rams **Tavon Austin** St. Louis Rams Stedman Bailey **Charles Sims** Tampa Bay Buccaneers Tampa Bay Buccaneers **Keith Tandy** Chris Neild Washington Redskins

# 2014 Home and Away

Rushing	Att-Yds-Avg	Avg/Gm
	275-1,095-4.0	
Away (4-3)	288-1,281-4.4	183.0
Passing	Comp-Att-Yds-TD-Int	Avg/Gm
Home (3-3)	148 <sup>-</sup> 231-1,827-11-8	304.5
	192-303-2,294-15-2	
Total Offense	Rush-Pass-Total	Ava Cm
		Avg/Gm
Home (3-3)	1,095-1,827-2,922	487.0
Away (4-3)	1,281-2,294-3,575	510.7
Rush Defense	Att-Yds-Avg	Avg/Gm
Home (3-3)	222-727-3.3	121.2
Away (4-3)	280-1,459-5.2	208.4
Pass Defense	Comp-Att-Yds-TD-Int	Avg/Gm
Home (3-3)	Comp-Att-Yds-TD-Int 88-183-1,189-5-3	198.2
Away (4-3)	153-272-1,817-13-9	259.6
Total Defense	Ruch-Pass-Total	Ava/Gm
Total Defense	Rush-Pass-Total	Avg/Gm
Home (3-3)	<b>Rush-Pass-Total</b> 727-1,189-1,916	319.3

#### **Mountaineer SPECIAL TEAMS**



Kicker / Punter

#### losh **Lambert**

Height: 5-11 Weight: 215 Class: Redshirt Sophomore Previous School: Garland Hometown: Garland, Texas

#### 2014 Notes

- ▶ Two-year starter at kicker
- ▶ Lou Groza Award finalist
- ▶ Named All-American second team once, third team twice and fourth team twice
- ▶ All-Big 12 Conference First Team selection by the AP and second team by the coaches
- ▶ Holds NCAA record for most field goals made of 40 yards or more made in a season (16)
- ▶ Tied the NCAA season record for most contests with multiple field goals made in a game (10)
- No. 2 kicker in the nation in scoring (135)
- ▶ Made the most field goals nationally in 2014 (30)
- No. 1 in the Big 12 and No. 1 nationally in field goals made per game (2.31)
- Ranked No. 5 in the Big 12 in field goal percentage (.769)
- ▶ Ranked No. 8 nationally in scoring (10.4), No. 2 in Big 12 scoring and No. 2 in Big 12 scoring by kickers
- ▶ Led team in scoring with 135 points, which was a WVU record for kick scoring Four straight games (Oklahoma, Kansas, Texas Tech,
- Baylor) with a field goal of more than 50 yards
- Was 4-for-5 on field goals of 50 or more yards in 2014
- Named Lou Groza Award Star of the Week and Big 12 Conference Special Teams' Co-Player of the Week for his performance at Texas Tech
- ▶ His 54-yard field goal vs. Baylor gave him four field goals of 50 yards or more for the season and five overall, which ties him with Paul Woodside for the most in school history
- ▶ Career-long 55-yard field goal at Texas Tech was his second game-winner of the season and third of his career. The kick tied a school record and marked the longest road field goal in school history.
- ▶ Stong AutoZone Liberty Bowl game with field goals of 32, 40 and 31 yard
- ▶ Three field goals at Iowa State (46, 32, 43)
- ▶ Hit field goals of 47 and 25 yards vs. Kansas State
- ▶ 3-of-3 in field goals vs. TCU (21, 44 and 23 yards)
- ▶ Field goals of 43 and 39 yards at Oklahoma State
- ▶ Hit for field goals of 42, 38 and 55 yards at Texas Tech
- ▶ Connected on four field goals vs. Kansas in the first half, including a career second-best 53-yarder
- ▶ His then career long 54-yard field goal against No. 4 Oklahoma was second-longest in school history
- ▶ Hit 47-yard game-winning field goal, as time expired, at Maryland, marking the second game-winning field goal
- ▶ Good start to the season by connecting on FGs of 20, 42 and 41 yards vs. Alabama, finishing 3-of-4 for the game

#### 2014 Game-Ry-Game

2014 Game-by-Game								
Opponent	FGM/A	Pct.	La	XP/A	Pts.			
Alabama	3/4	.750	42	2/2	11			
Towson	1/2	.500	19	5/5	8			
Marvland	1/2	.500	47	5/5	8			
Oklahoma	2/2	1.000	54	4/4	9			
Kansas	4/5	.800	53	3/3	15			
Texas Tech	3/4	.750	55	4/4	13			
Bavlor	2/2	1.000	54	5/5	11			
Okla. State	2/2	1.000	43	4/4	10			
TCU	3/3	1.000	44	3/3	12			
Texas	1/3	.333	22	1/1	4			
K-State	2/3	.666	47	2/2	8			
Iowa State	3/4	.750	46	4/4	13			
Texas A&M	3/3	1.000	40	4/4	13			
Totals	30/39	.769	55	45/45	135			

#### 2014 FG SEQUENCE **West Virginia** (20), 47, (42), (41) Alabama Towson (19), 34Marvland 43, (47) Oklahoma (54), (31) Kansas (42), (25), (43), 47, (53) Texas Tech (42), (38), 47, (55) **Baylor** (54), (24) Oklahoma State (39), (43) TCU (21), (44), (23) Texas (22), 53, 40Kansas State (47), 40, (25) Iowa State 49, (46), (32), (43) Texas A&M (32), (40), (31) Numbers in (parentheses) indicate FG was made.

#### Lambert's Field Goals

Year	FG/A	Pct.	1/29	30/39	40/49	50+	La
2014	30/39	.769	8/8	6/7	12/19	4/5	55
2013	17/23	.739	6/6	5/6	5/6	1/5	50
Totals	47/62	758	14/14	11/13	17/25	5/10	55



Kicker / Holder / Punter ]

#### Michael **MOLINARI**

Height: 6-2 Weight: 209 Class: Redshirt Senior Previous School: Parkersburg South

Hometown: Parkersburg, W.Va.

#### 2014 Notes


- ▶ Second season handling the team's kickoffs and holding for extra points and field goals
- ▶ Named Academic All-Big 12 First Team
- ▶ 31 touchbacks on the season
- ▶ Eight kickoffs in bowl game for an avg. of 60.1 yards
- ▶ Seven kickoffs at lowa State for 424 yards and a 60.6 avg. Day vs. Cyclones including three touchbacks
- ▶ Four kickoffs vs. K-State for 250 yards and a 62.5 avg.
- ▶ 58.2 average with two touchbacks vs. TCU
- ▶ High kickoff avg. for the season is 65.8 yards at Oklahoma St.
- ▶ Great all-around day at Oklahoma State with seven kickoffs for 458 yards and a 65.4 avg. Day included five touchbacks
- ▶ Seven kickoffs vs. Baylor for 435 yards and a 62.1 avg.
- ▶ Seven kickoffs at Texas Tech for a 61.4 avg. with four touchbacks
- ▶ Seven kickoffs vs. Kansas for 442 yards and a 63.1 avg. ▶ Seven kickoffs vs. Oklahoma with four touchbacks
- ▶ Six kickoffs at Maryland for 379 yards (63.2) with three touchbacks
- ▶ Nine kickoffs vs. Towson for 547 yards, a 60.8 avg. with two touchbacks
- ▶ Six kickoffs vs. Alabama for 388 yards (64.7 avg.) and two touchbacks

#### 2014 Game-By-Game Kickoffs

Opponent	Kickoffs	Yards	Ava.	TB
Alabama	6	388	64.7	2
Towson	9	547	60.8	2
Marvland	6	379	63.2	3
Oklahoma	7	404	57.6	4
Kansas	7	442	63.1	1
Texas Tech	7	430	61.4	4
Bavlor	7	435	62.1	2
Okla. State	7	458	65.4	5
TCU	6	349	58.2	2
Texas	3	172	57.3	2
K-State	4	250	62.5	0
Iowa State	7	424	60.6	3
Texas A&M	8	481	60.1	1
Totals	84	5.158	61.4	31

#### **Molinari's Punting Statistics**

Year	Punts	Yards	Ava.	La	TB	FC	50+	I-20
2014	0	0	0.0	Ō	0	0	0	0
2013	0	0	0.0	0	0	0	0	0
2012	1	31	31.0	31	0	0	0	0
2011	30	1.116	37.2	58	2	5	1	11
Totals	21	1 1 1 7	27.0	50	2	Е	1	11



#### 2014 Notes

- ▶ Named Academic All-Big 12 Second Team
- ▶ Had 11 punts of 50 yards or more and placed 24 punts inside the 20

Weight: 223

- ▶ Ranked No. 6 in Big 12 punting (41.8)
- ▶ High avg. on the season was 45.4 vs. TCU
- ▶ Long punt on the season was 59 yards vs. TCU
- ▶ Placed one punt inside the 20 and had a long of 45 yards vs. Texas A&M in the AutoZone Liberty Bowl
- ▶ Long punt of 56 yards at Iowa State and placed two punts inside the 20
- Long punt of 44 yards in frigid weather vs. K-State
- Finished with seven punts for 318 yards and a 45.4 avg. against TCU. Day included three punts of 50 or more yards (55, 59, 50)
- Great day at Oklahoma State placing a career-best five punts inside the Cowboy 20 with another two being fair caught. Day included two punts traveling more than 50 yards (56, and 51)
- Six punts vs. Baylor for 256 yards and a 42.7 avg. Day included a long punt of 55 yards and three punts placed inside the 20
- ▶ Strong day in the wind at Texas Tech with four punts for 172 yards and a long of 51. Placed two punts inside the 20 at Tech and averaged 43.0 yards per punt
- ▶ Then highest punting avg. of the season vs. Kansas with four punts for 181 yards and a 45.2 avg.
- Five punts vs. Oklahoma with a long of 52 yards and placed three punts inside the 20
- Three punts at Maryland for a 41.7 avg. with a long of 49 yards
- ▶ Punted one time vs. Towson for 42 yards and placed the lone punt inside the 20
- ▶ Four punts vs. Alabama for 175 yards and a 43.8 avg.
- ▶ Long punt vs. Alabama went for 58 yards and placed all four punts inside the 20

#### 2014 Game-By-Game Punting

Opponent	<b>Punts</b>	Yds	Ava.	La	TB	FC	50+	I-20
Alabama	4	175	43.8	58	0	2	2	4
Towson	1	42	42.0	42	0	1	0	1
Marvland	3	125	41.7	49	0	1	0	0
Oklahoma	5	206	41.2	52	0	3	1	3
Kansas	4	181	45.2	49	0	1	0	1
Texas Tech	4	172	43.0	51	0	1	1	2
Baylor	6	256	42.7	55	0	2	1	3
Okla. State	7	288	41.1	56	0	2	2	5
TCU	7	318	45.4	59	1	3	3	1
Texas	4	163	40.8	45	1	1	0	0
K-State	3	119	39.7	44	0	1	0	1
Iowa State	4	165	41.2	56	0	2	1	2
Texas A&M	5	173	34.6	45	0	1	0	1
Totals	57	2.383	41.8	59	2	21	11	24

#### O'Toole's Punting Statistics

l	Year	Punts	Yards	Ava.	La	TB	FC	50+	I-20
l	2014	57	2.383	41.8	59	2	21	11	24
l	2013	73	3.218	44.1	68	5	23	26	22
l	Totals	130	5,601	43.1	68	7	44	37	46







Wide Receiver

#### Mario Alford

Height: 5-8 Weight: 177
Class: Senior

**Previous School:** Georia Military **Hometown:** Greenville, Ga.

#### 2014 Notes

- ▶ FWAA All-American First Team Kickoff Returner
- ▶ Phil Steele All-American First Team Kickoff Returner
- ▶ Ranked No. 2 in the Big 12 and No. 8 nationally in kickoff return yardage (28.6)
- ► Tied for No. 1 in the Big 12 and No. 2 in the NCAA in kickoff returns for a touchdown (2)
- ▶ 94-yard kickoff return for a touchdown against Kansas, finishing with two returns for 129 yards
- ▶ 100-yard kickoff return for a touchdown against Alabama, finishing with three returns for 145 yards
- ▶ Became the first Mountaineer since 2011 (Tavon Austin) to return two kickoffs for a touchdown in the same season.
- ▶ Became just the fourth Mountaineer in school history to return two kickoffs for TDs in the same season
- ► His kickoff return vs. Alabama was WVU's first for a touchdown since 2012
- ➤ Strong bowl game with four kickoffs for 134 yards (33.5 yard avg.) with a long return of 50 yards. Day included kickoff returns of 34, 50, 33 and 17 yards.
- ▶ Solid day at lowa State with five kickoff returns for 92 yards with a long of 24 yards
- ▶ One kickoff return vs. K-State for 16 yards
- ▶ Finished with two kickoff returns for 70 yards at Texas; including a long return of 48 yards
- ▶ One kickoff return vs. TCU for 27 yards
- ► Two kickoff returns at Texas Tech for 47 yards with a long of 32
- ▶ Long kickoff return at Maryland of 22 yards

#### 2014 Game-By-Game Kickoff Returns

Opponent	No.	Yards	Ava.	TDs	La	
Alabama	3	145	48.3	1	100	
Towson	0	0	0.0	0	0	
Marvland	4	62	15.5	0	22	
Oklahoma	0	0	0.0	0	0	
Kansas	2	129	64.5	1	94	
Texas Tech	2	47	23.5	0	32	
Bavlor	0	0	0.0	0	0	
Okla. State	2	21	10.5	0	11	
TCU	1	27	27.0	0	27	
Texas	2	70	35.0	0	48	
K-State	1	16	16.0	0	16	
Iowa State	5	92	18.4	0	24	
Texas A&M	4	134	33.5	0	50	
Totals	26	743	28.6	2	100	

#### 2014 Single-Game Bests

Kickoff Returns	5 vs. Iowa State
Kickoff Return Yardage	145 vs. Alabama
Kickoff Return Average	64.5 vs. Kansas
Touchdowns	1 vs. Alabama, Kansas
Long Return	100 vs. Alabama

#### Career Bests

Kickoff Returns	5 Iowa State ('14)
Kickoff Return Yardage	145 vs. Alabama ('14)
Kickoff Return Average	64.5 vs. Kansas ('14)
Touchdowns	1 vs. Alabama, Kansas ('14)
Long Return	100 vs. Alabama ('14)

#### **Alford's Kickoff Return Statistics**

Year	Kickoff Returns	Yards	Ava.	Lona
2014	26	743	28.6	100
2013	11	229	20.8	43
Totals	37	972	26.3	100

#### **Mountaineer SPECIAL TEAMS**



Running Back

### Rushel **SHELL**

Height: 5-10 Weight: 215 Class: Redshirt Sophomore Previous School: Pitt

Hometown: Hopewell, Pa.

#### 2014 Note

- ▶ One kickoff return at Maryland for 25 yards
- ▶ Had a 29-yard kickoff return against Towson

#### 2014 Game-By-Game Kickoff Returns

Opponent	No.	Yards	Ava.	TDs	La	
Alabama	1	7	7.0	0	7	
Towson	1	29	29.0	0	29	
Marvland	1	25	25.0	0	25	
Oklahoma	0	0	0.0	0	0	
Kansas	0	0	0.0	0	0	
Texas Tech	0	0	0.0	0	0	
Baylor	0	0	0.0	0	0	
Okla. State		DNP				
TCU	0	0	0.0	0	0	
Texas	0	0	0.0	0	0	
K-State	0	0	0.0	0	0	
lowa State	0	0	0.0	0	0	
Texas A&M	0	0	0.0	0	0	
Totals	3	61	20.3	0	29	

#### 2014 Single-Game Bests

Kickoff Returns	1 (3 times)
Kickoff Return Yardage	
Kickoff Return Average	29.0 vs. Towson
Touchdowns	
Long Return	

#### Shell's Kickoff Return Statistics

Silen Sittetton neturn Statistics							
Year	Kickoff Returns	Yards	Ava.	Lona			
2014	3	61	20.3	29			



Wide Receiver

#### Shelton GIBSON

Height: 6-1 Weight: 188 Class: Redshirt Freshman Previous School: Cleveland Heights

Hometown: Cleveland, Ohio

#### 2014 Notes

- ▶ Saw first collegiate action against Alabama
- ▶ Emerged midseason as a kickoff return threat
- Proved to be productive on kickoff returns as teams tried to kick away from Mario Alford
- ▶ Finished his first season of action with a 19.2 avg. on kickoff returns with a long of 42 yards
- ▶ Two kickoff returns in the AutoZone Liberty Bowl for 30 yards with a long return of 19 yards
- ▶ Best day came against Kansas State with six kickoff returns for 130 yards with an avg. of 21.7 per return. Long return vs. K-State went for 42 yards
- ▶ A strong effort vs. Baylor with four kickoff returns for 81 yards and a 20.3 avg. Long return went for 28 yards

#### 2014 Game-By-Game Kickoff Returns

No.	Yards	Ava.	TDs	La	
0	0	0.0	0	0	
0	0	0.0	0	0	
		DNP			
0	0	0.0	0	0	
0	0	0.0	0	0	
0	0	0.0	0	0	
4	81	20.3	0	28	
0	0	0.0	0	0	
1	9	9.0	0	9	
0	0	0.0	0	0	
6	130	21.7	0	42	
0	0	0.0	0	0	
2	30	15.0	0	19	
13	250	19.2	0	42	
	0 0 0 0 4 0 1 0 6 0	0 0 0 0 0 0 0 0 0 0 4 81 0 0 1 9 0 0 6 130 0 0 2 30	0 0 0.0 0 0 0.0 DNP 0 0 0.0 0 0 0.0 4 81 20.3 0 0 0.0 1 9 9.0 0 0 0.0 6 130 21.7 0 0 0.0 2 30 15.0	0 0 0.0 0  DNP 0 0 0.0 0  0 0 0.0 0  0 0 0.0 0  0 0 0.0 0  4 81 20.3 0  0 0 0.0 0  1 9 9.0 0  0 0 0.0 0  6 130 21.7 0  0 0 0.0 0  2 30 15.0 0	0 0 0.0 0 0 0 0 0 0 0 0 0 0 0 0 0 0 0 0

#### 2014 Single-Game Bests

Kickoff Returns	6 vs. Kansas State
Kickoff Return Yardage	130 vs. Kansas State
Kickoff Return Average	21.7 vs. Kansas State
Touchdowns	0
Long Return	42 vs. Kansas State

#### Gibson's Kickoff Return Statistics

Year	Kickoff Returns	Yards	Ava.	Lona
2014	13	250	19.2	42

#### Game No. 1: Alabama 33, West Virginia 23

ATLANTA, Ga. (Aug. 30, 2014) - West Virginia went into the Chick-fil-A Kickoff game against No. 2 Alabama as more than a 25-point underdog, but the Mountaineers held their own in a 33-23 win by the Crimson Tide.

Missed opportunities hurt both sides, specially West Virginia, but the Mountaineers refused to roll over for the Tide.

WVU senior receiver Kevin White was spectacular on the national stage with nine catches for 143 yards and one touchdown. The totals were a career high for White and the second 100-yard receiving effort of his career.

West Virginia quarterback Clint Trickett got the afternoon started on the right foot, engineering a 14-play, 79-yard scoring drive on the game's opening possession. The drive stalled at the Alabama three, and kicker Josh Lambert put the first points on the board of the 2014 season with a 20-yard field goal.

Alabama answered with the next 10 points behind a 47-yard field goal from Adam Griffith and a 15-yard touchdown run by T.J. Yeldon for a 10-3 Tide advantage.

Trickett was sharp for most of the day and brought the Mountaineers back to tie the game at 10-10, when he hit White for a 19-yard scoring toss in the corner of the end zone to finish off an impressive nine-play, 75- yard drive.

The final 2:00 of the half was a flurry of action as Alabama regained the lead with 1:57 left, when Yeldon scored his second touchdown.

However, West Virginia answered right back with a 100-yard kickoff return from Mario Alford to knot the game again at 17-17. The only problem with Alford's score was that he left too much time on the clock (1:31), and Alabama capital-

The Tide drove 50 yards in the final 1:31 and took a 20-17 lead at the half behind a 41-yard field goal from Griffith.

Third quarter action saw the Tide add a Derrick Henry 19-yard touchdown run to open up a 10-point lead at 27-17.

Once again, just like in the first half, Alabama had a chance to break the game open, but the Mountaineers would not go away. A game of field goals between the two kickers ensued the rest of the way, as the two teams combined for four field goals in the final quarter

WVU answered with a 42-yard Lambert field goal to cut the deficit to seven, 27-20, with 4:59 left in the third.

Alabama answered with the final score of the quarter coming at the 1:27 mark as Griffith converted from 27-yards away.

West Virginia could not take advantage of a





Daryl Worley interception in the fourth quarter, and several dropped passes would come back to haunt them and to end scoring opportunities.

The Mountaineers put their final points on the board with 13:37 left in the game, on Lambert's 41-yard field goal, which gave him three for the game, and closed WVU's deficit to seven at 30-23.

But Griffith added his fourth field goal in the game with 8:07 left. His 45-yard effort ended the game's scoring, gave him a 4-3 advantage over Lambert in the field goal department and put the final score at 33-23 in favor of the Crimson Tide.

Along with White's impressive numbers for West Virginia, Trickett was strong with 365 yards passing on 29 completions. Wendell Smallwood added 73 yards receiving and Jordan Thompson had five catches for 62 yards.

A trio of defenders led the Mountaineer defense behind Karl Joseph's 18 tackles, followed by 11 stops each from Worley and Nick Kwaitkoski.

Crimson Tide quarterback Blake Sims finished with 250 yards passing, while Yeldon and Henry led the ground game with a 126 and 113 yards. Amari Cooper was Alabama's top receiver with 12 catches for 130 yards. Landon Collins led the Tide defense with eight stops.

It was the first meeting ever between the two schools, and a crowd of 70,502 packed the Georgia Dome for the meeting between teams from the SEC and Big 12 Conferences.

## **Scoring and Statistical Summary**

	1	2	3	4	F
West Virginia	3	14	3	3	23
Alabama	3	17	10	3	33

1st WVU - Josh Lambert 20 FG

UA - Adam Griffith 47 FG

2nd UA - T.J. Yeldon 15 rush (Griffith kick)

WVU - Kevin White 19 pass from Clint Trickett (Lambert kick)

UA - Yeldon 1 rush (Griffith kick)

WVU - Mario Alford 100 kickoff return (Lambert kick)

UA - Griffith 41 FG

3rd UA - Derrick Henry 19 rush (Griffith kick)

> WVU - Lambert 42 FG UA - Griffith 27 FG

WVU - Lambert 41 FG 4th

UA - Griffith 45 FG

	WVU	UA
First Downs	22	30
Rushes/Yards	24/28	49/288
Passing Yardage	365	250
Passes	29/45/0	24/33/1
Punts	4/175/43.8	2/101/50.5
Fumbles/Lost	1/0	0/0
Return Yardage	155	98
Penalties/Yards	6/55	7/49
Time of Possession	22:13	37:47

WVU RUSHING: Shell 10-38; WVU PASSING: Trickett 29-45-0-365; WVU RECEIVING: White 9-143, Smallwood 6-73, Thompson 5-62, Alford 5-54; WVU TACKLES (TFL/QS): Joseph 18 (1/0), Worley 11 (1/0), Kwaitkoski 11; WVU INTERCEPTIONS: Worley.

UA RUSHING: Yeldon 23-126, Henry 17-113; UA PASSING: Sims 24-33-1-250; UA RECEIVING: Cooper 12-130, White 6-73; UA TACKLES (TFL/QS): Collins 8, Jones 7, Foster 7 (1/0); UA INTERCEPTIONS: None.

Attendance - 70,502



MORGANTOWN, W.Va. (Sept. 6, 2014) - West Virginia gained its first win of the 2014 season with a 54-0 shutout of Towson in front of 56,414 fans at Milan Puskar Stadium.

WVU's 54 points were its most since the final regular-season game of 2012, and the shutout marked the first by a Mountaineer defense since the opening game of the 2010 season.

Senior quarterback Clint Trickett was impressive with only three incomplete passes in the first half and five total for the game. Trickett's final numbers stood at 35-of-40 for 348 yards and two touchdowns. The 348 passing yards marked the third straight 300-plus passing performance for Trickett dating back to the final game of the 2013 season.

The blowout win saw the Mountaineers run 33 more plays that the Tigers, enabling the home team to win the first-down battle by a 33-7 count.

The Mountaineers started strong with their foot on the gas and never looked back. The game's opening possession saw West Virginia march 68 yards in 13 plays to grab a 7-0 lead, behind a Wendell Smallwood one-yard rush.

Before the quarter ended, West Virginia was back on the board with a 19-yard field goal by Josh Lambert.

In the second quarter, the Mountaineers added 21 points to take a 31-0 lead at the half. Tailback Rushel Shell punched in a two-yard run for a score at the 9:04 mark, which was his first as

#### Game No. 2: West Virginia 54, Towson O

a Mountaineer.

West Virginia's next possession ended with a one-yard scoring toss from Trickett to receiver Mario Alford. Highlighting the 64-yard drive was a 25-yard completion from Trickett to Smallwood.

The Mountaineers closed the first half scoring with just under a minute to play, when Trickett rushed in from five yards out to finish off a 55yard drive.

Despite the big lead, West Virginia refused to let up. After holding Towson on its first drive of the third quarter, Trickett went to the air again and found junior receiver Jordan Thompson for a 19-yard touchdown pass. The 75-yard scoring drive took just six plays and upped the WVU lead

That advantage increased to 40-0 before the end of the third, when defensive lineman Shaq Riddick sacked Tiger quarterback Connor Frazier in the end zone for a safety at the 3:59 mark.

The Mountaineers played many players in the blowout victory, and one of those was highly touted true freshman quarterback William Crest, Jr. Crest gave the Mountaineers a 47-0 lead with 12:04 left on his four-yard run, as he engineered an 11-play, 59-yard drive.

West Virginia finished out the scoring with 6:27 remaining, as tailback Andrew Buie scored on a three-yard touchdown run. Buie made the most of his playing opportunity with nine rushes in the second half for 70 yards with a long carry



of 26. Buie finished with a 7.8-yard per carry average.

In the game, a total of 10 players ran the ball for West Virginia, and 11 caught at least one pass. Aside from Trickett's outstanding performance, Shell finished with 71 yards rushing and a 5.1-yards per carry average.

Receiver Kevin White hauled in his second straight 100-yard receiving game of the season with 10 catches for 101 yards. Aside from his touchdown catch, Thompson added 52 yards to the receiving totals.

West Virginia's defensive effort was led by senior Wes Tonkery with five tackles, followed by Isaiah Bruce with four.

Towson's rough day at the office showed in its individual numbers. Darius Victor topped the Tiger rushing attack with 29 yards. Andre Dessenberg had 30 yards receiving, and the Tiger defense was led by Donnell Lewis and Chris Carpenter, who combined for 27 tackles.

Final numbers in the game showed West Virginia with 251 yards rushing and 355 passing for an impressive 606 yards of total offense.

Towson's final numbers stood at 42 yards rushing and 80 passing for 122 yards of total offense.

The 54-point margin of victory was the most for the Mountaineers since an 80-7 victory over Rutgers in 2001.

The win gave West Virginia an 87-18-6 all-time record in season home openers, while Coach Dana Holgorsen improved to 4-0 in home openers.

The Mountaineers are now 15-0 all-time against schools in the FCS.

## Scoring and Statistical Summary

				<b>)</b>	4	Г
Towson		0	0	0	0	0
West Virgir	nia	. 10	21	9	14	54
					1	
1st	WVU - Wende			n (Josh Lan	nbert)	
	wvo - Lambe	rt 19 FC	J			
2nd	WVU - Rushel	Shell 2	rush (Lamb	ert kick)		
2nd	WVU - Lambe WVU - Rushel			ert kick)		

WVU - Mario Alford 1 pass from Clint Trickett (Lambert kick)

WVU - Trickett 5 rush (Lambert kick) WVU -Jordan Thompson 19 pass from Trickett (Lambert kick) 3rd

WVU - Team Safety

4th WVU - William Crest 4 rush (Mike Molina kick) WVU - Andrew Buie 3 rush (Molina kick)

	10	WVU
First Downs	7	33
Rushes/Yards	29/42	52/251
Passing Yardage	80	355
Passes	8/24/0	38/44/0
Punts	8/299/37.4	1/42/42.0
Fumbles/Lost	0/0	1/1
Return Yardage	153	61
Penalties/Yards	9/70	3/35
Time of Possession	24:29	35:31

WVU RUSHING: Shell 14-71, Buie 9-70; WVU PASSING: Trickett 35-40-0-348; WVU RECEIVING: White 10-101, Thompson 5-52; WVU TACKLES (TFL/QS): Tonkery 5 (1/1), Bruce 4 (1/0); WVU INTERCEPTIONS: None.

TU RUSHING: Victor 8-27, Berney 5-19; TU PASSING: Frazier 7-17-0-60; TU RECEIVING: Joseph 3-13, Dessenberg 2-30; TU TACKLES (TFL/QS): Lewis 15 (1/0), Carpenter 12; TU INTERCEPTIONS: None.

Attendance - 56,414

### Game No. 3: West Virginia 40, Maryland 37

COLLEGE PARK, Md. (Sept. 13, 2014) - Josh Lambert's 47-yard field goal as time expired proved to be the game-winner, as West Virginia won a wild game at Maryland by a 40-37 count.

The Mountaineers turned in an offensive showcase with 108 total plays and 694 yards of total offense. Leading the way was senior quarterback Clint Trickett with 37 completions on 49 attempts for 511 yards and four touchdowns. The passing yards were the second-most in school history, and the performance earned Trickett the Walter Camp and Athlon National Player of the Week honors.

Joining Trickett in the offensive fun was senior receiver Kevin White with a carrer-high 13 catches for 216 yards, were the third-most yards ever for a WVU receiver. Teammate Mario Alford finished with 11 catches for 131 yards and two touchdowns.

As it turned out, West Virginia needed every yard, catch and score it could get against the Terrapins, who would not go away and fought from behind for most of the day.

The Mountaineers grabbed the lead on the game's opening possession, when Rushel Shell's one-yard run ended a 75-yard drive. The big play in the drive was a 50-yard completion from Trickett to Wendell Smallwood.

The Maryland deficit expanded to 14-0, before

the end of the first quarter, as Trickett connected with Alford for a 43-yard touchdown pass to put the finishing touches on an 80-yard drive.

The Terps cracked the scoreboard at the 12:33 mark of the second quarter on Brad Craddock's 46-yard field goal.

Trickett answered the Maryland score with a 44-yard touchdown strike to Kevin White for a 21-3 WVU lead. After Maryland added another Craddock field goal (41 yards), West Virginia answered again with an 89-yard drive that ended with a 36-yard touchdown pass from Trickett to Alford, and the Mountaineers found themselves with a 28-6 lead with 6:09 left in the opening half.

Maryland would not go away, and finished the half on a strong note with a 77-yard pass, from quarterback C.J. Brown to receiver Stefon Diggs, cutting the deficit to 28-13.

With just 40 seconds left in the half, the Terps struck again with a 26-yard touchdown reception by Jacquille Veii, and despite posting 382 yards of total offense, West Virginia led by only eight, 28-20, at the intermission.

Maryland's run back into the game continued on the first play of the third quarter. Brown turned a simple quarterback rush into a 75-yard Terp touchdown, and with 14:46 left in the third, what was once a commanding WVU lead was now just 28-27.



Special teams then got the Mountaineers jump started as Jarrod Harper blocked a Terp punt at the 6:30 mark for a safety, putting the Mountaineers up 30-27.

On the ensuing free kick, Trickett made the most of the possession with a 56-yard drive and an 11-yard scoring pass to Daikiel Shorts to spread the advantage out to 37-27.

Maryland took advantage of a fumbled punt and added a 30-yard Craddock field goal with 11:14 remaining, before tying the game at 37-37 on William Likely's 69-yard punt return for a touchdown at the 9:43 mark.

The defenses took over as each team was forced to punt twice, before West Virginia got the last possession with 2:35 left. Starting at their own five-yard line, the Mountaineers drove 65 yards, highlighted by a 17-yard Shorts reception, a 13-yard catch and 10-yard run by tailback Dustin Garrison to move the chains and set up Lambert's 47-yard heroics.

At one point, Maryland was 4-of-5 on thirddown conversions and finished the game 4-of-15 on third down, thanks to a Mountaineer defense that stiffened when it had to. Linebacker Nick Kwiatkoski led the effort with 12 tackles.

For Maryland, Brown rushed for 161 yards and passed for 241. Diggs topped the Terp receivers with 127 yards. Sean Davis led the Terp defense with 13 stops.

Final totals showed West Virginia with 183 yards on the ground and 511 passing for 694 yards, while the Terrapins finished with 163 yards on the ground and 284 through the air for 447 total yards.

With the win, West Virginia improved to 27-22-2 all-time against Maryland, 13-11-1 all-time in College Park and 1-0 against the Terps when they are members of the Big Ten.

## **Scoring and Statistical Summary**

	1	2	3	4	F
West Virginia	14	14	9	3	40
Maryland	0	20	7	10	37

WVU - Mario Alford 43 pass from Clint Trickett (Lambert kick)

2nd UMD - Brad Craddock 46 FG

WVU - Kevin White 44 pass from Trickett (Lambert kick)

UMD - Craddock 41 FG

WVU - Alford 36 pass from Trickett (Lambert kick)

UMD - Stefon Diggs 77 pass from C.J. Brown (Craddock kick)

UMD - Jacquille Veii 26 pass from Caleb Rowe (Craddock kick)

3rd UMD -Brown 75 rush (Craddock kick)

WVU - Team Safety

WVU - Daikiel Shorts 11 pass from Trickett (Lambert kick)

4th UMD - Craddock 30 FG

UMD - William Likely 69 punt return (Craddock kick)

WVU - Lambert 47 FG

	WVU	UMD
First Downs	33	16
Rushes/Yards	59/183	27/163
Passing Yardage	511	284
Passes	37/49/1	21/38/1
Punts	3/125/41.7	8/335/41.9
Fumbles/Lost	3/3	0/0
Return Yardage	124	126
Penalties/Yards	4/40	7/71
Time of Possession	34.46	25.14

WVU RUSHING: Shell 27-98; WVU PASSING: Trickett 37-49-1-511; WVU RECEIVING: White 13-216, Alford 11-131; WVU TACKLES (TFL/QS): Kwiatkoski 12 (3/0), Golson 6 (2/2), Chestnut 6; WVU INTERCEPTIONS: Worley.

UMD RUSHING: Brown 18-161; UMD PASSING: Brown 19-35-1-241; UMD RECEIVING: Diggs 5-127, Ross 5-50; UMD TACKLES (TFL/QS): Davis 13 (1/0), Twine 9 (1/0), Farrand 9, Monroe 9 (2/1); UMD INTERCEPTIONS: Likely.

Attendance - 48,154



MORGANTOWN, W.Va. (Sept. 20, 2014) - No. 4/4 Oklahoma rallied from a 24-24 tie at halftime to defeat West Virginia, 45-33, in front of a FOX national television audience and a sold out crowd at Milan Puskar Stadium.

The Sooners outscored the Mountaineers 21-9 in the second half to break open the offensive shootout. Led by the rushing of tailback Samaje Perine, who finished with 242 yards and four touchdowns, the Sooners pounded their way to 301 total yards on the ground, and the Mountaineers had no answer for the Sooner ground attack.

Oklahoma scored first, when Michael Hunnicutt's 42-yard field goal gave the Sooners a 3-0 lead with 4:20 left in the first quarter.

The Mountaineers got the stadium rocking just before the end of the quarter, when quarterback Clint Trickett connected on a 68-yard touchdown strike to receiver Kevin White, giving the Mountaineers a 7-3 advantage heading into an explosive second quarter. Both teams combined for 38 points in the quarter with each answering the other's punches.

A career long 54-yard field goal by WVU kicker Josh Lambert widened the lead to 10-3. The kick was the second-longest field goal in stadium history. The Sooners responded with a 75-yard drive in which Durron Neal on a reverse threw a four-yard touchdown to Sooner sophomore quarterback Trevor Knight to tie the game at 10-10 with 8:58 left in the half.

#### Game No. 4: No. 4/4 Oklahoma 45, West Virginia 33

West Virginia answered just over a minute later, when Trickett put the exclamation point on a 75-yard drive with a 30-yard strike to Mario Alford, putting the Mountaineers back in front by a 17-10 count.

The fireworks in the quarter were far from over as Oklahoma tied the game at the 3:09 mark on Perine's first touchdown. His two-yard run ended a 75-yard drive and tied the game at 17-17.

The Mountaineers took a 24-17 lead with just 1:20 left in the half on tailback Rushel Shell's five-yard rush. Just when the home folks thought the half's scoring was over, Oklahoma's Alex Ross took the ensuing kickoff 100 yards for a touchdown. Instead of a 24-17 WVU lead at the half, the game was tied and OU got the ball first to start the third quarter.

Seven plays and 75-yards later, Oklahoma grabbed the lead for good on the first possession of the second half. Perine scored touchdown No. 2 with a nine-yard rush, giving the sooners a 31-24 advantage.

West Virginia added Lambert's second field goal, (31 yards), at the 6:28 mark to pull within four at 31-27, but the Sooner ground attack continued to churn out the yards and keep the ball away from the WVU offense.

Touchdown No. 3 for Perine came with 1:00 left in the third, as he powered in from five-yards away, giving the Sooners a 38-7 lead heading into the final stanza.



Who else but Perine would close out the scoring for Oklahoma in the fourth quarter as his 19-yard run upped the Sooner advantage to 45-27 with 4:30 left.

West Virginia added a late Dreamius Smith touchdown run of 11 yards with just over two minutes left in the game to put the final score at 45-33 in favor of the Sooners.

West Virginia got strong offensive performances from its big three. Trickett finished with 376 passing yards and two scores, while White totaled 10 catches for 173 yards. Alford joined White in the 100-yard receiving category with seven catches for 101 yards. Karl Joseph led the West Virginia defense with 13 tackles, 10 of which were solo stops.

Aside from his final rushing yards and score, Perine's big day included a 7.1 yards per carry average, and he was joined by Ross, who turned in 7.0 yards per carry.

Knight ended his day with 16 completions for 205 yards. Sterling Shepard caught six of those Knight passes for 101 yards, and punter Jed Barnett keep the field position in OU's favor for most of the night with a 48.0 yards per punt average and a long of 70 yards.

Final totals showed WVU with 137 yards on the ground and 376 through the air for 513 yards. OU totaled 301 yards rushing and 209 passing for 510 total yards. Despite only running five more plays, the Sooners keep the Mountaineer offense off the field by holding onto the ball nearly eight minutes longer.

The win gave the Sooners a 3-0 series advantage over WVU in all-time Big 12 play, and a 5-2 advantage in overall games played.

## Scoring and Statistical Summary

Oklahoma West Virgir	nia	1 3 7	2 21 17	3 14 3	4 7 6	F 45 33
1st		hael Hunnicu evin White 68		Clint Trick	att (losh La	mhert kic
2nd	WVU - L OU - Trev WVU - M OU - San WVU - Ru	ambert 54 F0 vor Knight 4 p lario Alford 30 naje Perine 2 ushel Shell 5 p	G Dass from E D pass from rush (Hunr rush (Lamb	Ourron Nea Trickett (L nicutt kick) pert kick)	l (Hunnicut ambert kicl	t kick)
3rd	OU - Peri WVU - L OU - Peri	x Ross 100 kid ine 9 rush (Hu ambert 31 FC ine 5 rush (Hu	unnicutt ki 3 unnicutt ki	ck) ck)	tt kick)	
4th		rine 19 rush (l Preamius Smi			ss failed)	
		OU	WVU			
First Downs		24	26			
Rushes/Yard	s	46/301	40/13	7		
Passing Yard	lage	209	376			
Passes		17/30/1	25/41/	2		
Punts		6/287/47.8	5/206/4	1.2		
Fumbles/Los	st	1/0	1/1			
Return Yarda	age	140	5			
Penalties/Ya	rds	8/82	5/55			

WVU RUSHING: Shell 15-60, Smith 5-38, Smallwood 9-38; WVU PASSING: Trickett 25-41-2-376; WVU RECEIVING: White 10-173, Alford 7-101; WVU TACKLES (TFL/QS): Joseph 13, Tonkery 8 (2/0); WVU INTERCEPTIONS: Tonkery.

OU RUSHING: Perine 34-242; OU PASSING: Knight 16-29-1-205; OU RECEIVING: Shepard 6-101, Young 5-57; OU TACKLES (TFL/QS): Evans 11 (1/0), Striker 8 (2/1), Alexander 8 (1/0); OU INTERCEPTIONS: Sanchez, Hayes.

26:16

Attendance - 61,908

Time of Possession

33:44

#### Game No. 5: West Virginia 33, Kansas 14

MORGANTOWN, W.Va. (Oct. 4, 2014) - West Virginia secured win No. 3 of the 2014 season with a 33-14 Homecoming victory over Kansas.

The win upped the WVU record to 3-2 on the season and evened its Big 12 record at 1-1. Kansas played the game under interim head coach Clint Bowen, after former head coach Charlie Weiss was dismissed just six days earlier.

Kansas defeated West Virginia a year ago, and the Mountaineers knew it was important to get off to a fast start, and that's just what they did by scoring 16 first quarter points.

The Mountaineers took the game's first possession 40 yards, and came away with a 3-0 lead on kicker Josh Lambert's 42-yard field goal.

That was just the start for Lambert, as his leg would be used often. The sophomore kicker finished the day with 15 total points and added his second field goal at the 7:50 mark of the first, when he hit from 25-yards out. That field goal ended a nine-play, 59-yard drive.

Field goal No. 3 for Lambert came just over 1:30 later, ending a five-play, 26-yard drive with a 43-yarder.

After another stop by the West Virginia defense, the Mountaineers got on the scoreboard with a touchdown with just 29 seconds left in the first. Quarterback Clint Trickett connected on a 63-yard touchdown strike to receiver Kevin White, giving the Mountaineers a 16-0 lead. The touchdown to White was West Virginia's second longest play from scrimmage

in 2014. Trickett and White also hold the longest on the season at 68 yards, which went for a score against Oklahoma.

The Mountaineers had three scoring chances in the second quarter and converted on two. Lambert had a 47-yard attempt blocked, before tailback Rushel Shell scored on a one-yard scoring run that gave the Mountaineers a 23-0 advantage, and culminating a 60-yard drive in just six plays. The key play was a 39-yard completion from Trickett to receiver Mario Alford.

As the half ended, Lambert kicked the second-longest field goal of his career, as his fourth in the first half was good from 53-yards out, giving West Virginia a 26-0 advantage at the intermission. Just one game earlier against Oklahoma, Lambert hit for his career-best of 54 yards.

The West Virginia defense was strong in the first half, holding the Jayhawks to just 42 yards rushing and 42 passing for 84 total yards and seven punts.

Kansas got on the scoreboard at the 4:18 mark of the third quarter by taking advantage of a fumbled punt to gain possession at the WVU 18-yard line. Corey Avery's four-yard rush cut the Jayhawk deficit to 26-7.

However, any momentum Kansas gained was lost just 14 seconds later, when Alford returned the ensuing kickoff 94 yards for a touchdown and a 33-7 WVU lead. It was Alford's second



kickoff return for a score of the season, and he became the first WVU player to pull off the feat since Tavon Austin in 2011. Alford also became just the fourth Mountaineer in school history to return two kickoffs for a score in a season.

The Jayhawks ended the game's scoring with 2:23 left, when Nick Harwell returned a punt 76 yards for a touchdown.

White finished with six catches for 132 yards and a score. It marked the fifth straight 100-yard receiving performance for White and tied the school record held by Stedman Bailey. Trickett finished with 302 yards passing, while Shell turned in his first 100-yard rushing performance as a Mountaineer with 113 yards on 21 carries.

The outstanding defensive play for WVU continued in the second half, as Kansas finished with just 176 total yards. Linebacker Nick Kwiatkoski led the effort with seven tackles and two TFI s

Avery led the Jayhawks with 58 yards rushing, while Nigel King had four receptions for 52 yards. Quarterbacks Michael Cummings and Montell Cozart split the playing time and totaled 111 yards on 13 completions. The Jayhawk defense was led by Isaiah Johnson with nine stops

Final totals showed West Virginia with a solid 255 yards rushing and 302 passing for 557 yards. Kansas' 176 total yards broken down showed 111 passing and just 65 yards on the ground against a stingy Mountaineer defense that forced the Jayhawks to punt a WVU opponent record 14 times.

With the win, West Virginia improved to 3-1 all-time against the Jayhawks and 2-1 in Big 12 play.

## Scoring and Statistical Summary

Kansas West Virginia 1st WVU -Josh Lambert 42 FG WVU - Lambert 25 FG

WVU - Lambert 43 FG WVU - Kevin White 63 pass from Clint Trickett (Lambert kick) 2nd

WVU - Rushel Shell 1 rush (Lambert kick)

WVU - Lambert 53 FG

KU - Corey Avery 4 rush (Matthew Wyman kick) 3rd WVU - Mario Alford 94 kickoff return

4th KU - Nick Harwell 76 punt return (Wyman kick)

WVU First Downs Rushes/Yards 34/65 Passing Yardage 302 13/28/0 20/37/1 **Passes** 14/621/44.4 Punts 4/181/45.2 Fumbles/Lost 1/0 2/2 Return Yardage 254 132 11/101 5/45 Penalties/Yards Time of Possession 29:09 30:51

WVU RUSHING: Shell 21-113, Smallwood 10-48, Garrison 5-39; WVU PASSING: Trickett 20-35-1-302; WVU RECEIVING: White 6-132, Alford 4-80; WVU TACKLES (TFL/QS): Kwiatkoski 7 (2/0), Tonkery 5 (1/1); WVU INTERCEPTIONS: None.

KU RUSHING: Avery 17-58; KU PASSING: Cummings 8-17-0-65, Cozart 4-10-0-42; KU RECEIVING: King 4-52; KU TACKLES (TFL/QS): Johnson 9, McDonald 8, Sendish 8; KU INTERCEPTIONS: Johnson.

Attendance - 52,164



LUBBOCK, Texas (Oct. 11, 2014) - For the second time in 2014, and third for his career, West Virginia kicker Josh Lambert connected on a game-winning field goal in the final seconds, lifting the Mountaineers to a 37-34 come-frombehind road victory at Texas Tech.

Trailing by 14 points with just 7:32 remaining, the Mountaineers scored on their final three possessions, while coming up with big defensive stops to stun the Red Raiders in front of 58,502 at Jones AT&T Stadium.

In the win, West Virginia posted two 100-yard rushers and two 100-yard receivers for the first time in school history.

Fans expected to see plenty of offense from the two teams, and they were not disappointed. The Mountaineers scored on their opening drive for the fifth time this season, when Lambert hit the first of his three field goals as his 42-yarder gave WVU a 3-0 lead.

The Red Raiders answered with two scores before the end of the quarter to take a 14-3 advantage. Tech's first score came at the 3:05 mark, when Davis Webb connected with Devin Lauderdale for a 34-yard touchdown strike.

Webb and Lauderdale hooked up again at the 1:14 mark, this time for 76 yards, as Tech took the 11-point lead into the second quarter.

WVU's Rushel Shell stopped Tech's 14-point run with a touchdown early in the second. Shell's 12-yard scamper ended a nine-play, 75-yard drive to cut the WVU deficit to 14-10.

#### Game No. 6: West Virginia 37, Texas Tech 34

Texas Tech ended the scoring in the first half at the 11:13 mark, when Webb and Jakeem Grant hooked up for a 43-yard pass play. Both defenses stiffened the rest of the way, and the Red Raiders took a 21-10 advantage into the locker room.

WVU used a 38-yard field goal by Lambert to pull within 21-13 with 8:03 left in the third.

Texas Tech then drove 71 yards before a strong defensive stand forced them to settle for a 21-yard field goal by Ryan Bustin. The Mountaineer defense came up big again in the quarter, when Tech was in good field position after recovering a West Virginia fumble. However, the defense stiffened and forced the Red Raiders to settle for a 25-yard Bustin field goal.

Those two defensive stops proved pivotal as Tech had a chance to break open the game but could not. WVU quarterback Clint Trickett ended the third quarter by connecting with receiver Jordan Thompson for a 56-yard touchdown, putting the score at 27-20 in favor of Tech heading into the fourth.

The Red Raiders seemed to put the game away with 7:32 remaining on a 69-yard touchdown run by Justin Stockton. Despite trailing 34-20, the Mountaineers would not go away. Instead, WVU answered under 2:00 later with a 26-yard touchdown pass from Trickett to Kevin White.

Another defensive stop gave the ball back to Trickett, and he drove the offense 78 yards in



just seven plays to tie the game on Shell's oneyard run with 2:02 left in the game.

Plenty of time remained for Texas Tech, but the West Virginia defense came up big with yet another stop, giving the Mountaineers the ball back with 52 seconds left.

Trickett calmly took the offense 42 yards to get within Lambert's range, and the sophomore converted on a career-long 55-yard field goal to give WVU the comeback win. The 55-yarder tied the longest in school history and marked the longest road field goal ever by a WVU kicker.

Trickett finished with 301 yards passing, while White marked a school-record sixth straight 100-yard receiving performance with 123 yards. Thompson joined White with 109 yards receiving, and the Mountaineer running game was led by Wendell Smallwood (123 yards) and Shell (110 yards). Leading the defense was Nick Kwiatkoski with 11 tackles.

Texas Tech was led by Webb with 348 passing yards and three touchdowns. DeAndre Washington totaled 132 yards rushing, while Lauderdale caught three passes for 112 yards. The Red Raider defense was paced by Keenon Ward with 16 tackles.

Final totals showed West Virginia with 249 yards rushing, 301 passing for 550 yards, which gave the Mountaineers a school-record fifth straight game with 500 yards of total offense. Tech totaled 217 rushing and 348 passing for 565 total yards.

The win evened the series with Texas Tech at 2-2 and gave WVU its first win over the Red Raiders in Big 12 play.

## **Scoring and Statistical Summary**

West Virgir Texas Tech		1 3 14	2 7 7	3 10 6	4 17 7	F 37 34	
1st	1st WVU -Josh Lambert 42 FG TTU - Devin Lauderdale 34 pass from Davis Webb (R TTU - Lauderdale 76 pass from Webb (Bustin kick)						ck)
2nd	WVU - F	Rushel Shell 12 keem Grant 43	2 rush (Lan	nbert kick)			
3rd	WVU - L TTU - Bu TTU - Bu	ambert 38 FG ustin 21 FG ustin 25 FG				art kick)	
4th	WVU - Jordan Thompson 56 pass from Trickett (Lambert kick) h TTU - Justin Stockton 69 rush (Bustin kick) WVU - Kevin White 26 pass from Trickett (Lambert kick) WVU - Shell 1 rush (Lambert kick) WVU - Lambert 55 FG						
		WVU	TTU				
First Downs		29	23				
Rushes/Yard		50/249	38/217	7			
Passing Yard	lage	301	348				
Passes		28/44/0	28/46/				
Punts		4/172/43.0		5.0			
Fumbles/Lo		3/1	2/0				
Return Yarda	age	58	55	_			

29.47

WVU RUSHING: Smallwood 15-123, Shell 24-110; WVU PASSING: Trickett 28-44-1-301; WVU RECEIVING: White 13-123, Thompson 6-109; WVU TACKLES (TFL/QS): Kwiatkoski 11 (2/0), Joseph 7; WVU INTERCEPTIONS: Dillon.

TTU RUSHING: Washington 29-132, Stockton 5-80; TTU PASSING: Webb 28-46-1-348; TTU RECEIVING: Grant 5-84, Marquez 5-65, Lauderdale 3-112; TTU TACKLES (TFL/QS): Ward 16 (1/0), Bethel 9 (1/0); TTU INTERCEPTIONS: None.

Attendance - 58,502

Time of Possession

30:13

#### Game No. 7: West Virginia 41, No. 4/4 Baylor 27

MORGANTOWN, W.Va. (Oct. 18, 2014) - West Virginia put together its best defensive performance of the season and knocked off No. 4 Baylor, 41-27, before a sellout crowd at Milan Puskar Stadium.

Tony Gibson's defense held the potent Baylor offense to just 95 yards rushing (24 at the half) and 223 yards passing. The Mountaineers sacked Baylor quarterback Bryce Petty four times and came up with 10 tackles for a loss of 45 yards in the impressive performance.

Slowing down the Bears' offense was the goal, but the Mountaineers did more than slow them down. Gibson's defense was able to match Baylor's intensity and at times frustrated the Bears, who turned in a Big 12 and Milan Puskar Stadium record 18 penalties for 215 yards.

Meanwhile on offense, Baylor simply could not guard West Virginia receiver Kevin White as the Bears had five pass interference penalties called on White's defender that resulted in automatic first downs for the Mountaineers.

White finished with eight catches for 132 yards and two touchdowns and continues to lead the nation and Big 12 in receiving. The 100yard receiving effort extended White's streak to a nation's leading seven straight games with 100 yards or more receiving.

Also in the game, White became just the fifth Mountaineer in school history to record 1,000 receiving yards in a season, and he did so in just seven games.

Any hopes West Virginia had in starting fast were guickly diminished as a sack of guarterback Clint Trickett caused a fumble, which was recovered by Baylor at the WVU seven-yard line.

One play later, Petty connected with receiver Corey Coleman for a seven-yard score, and the Bears had a 7-0 lead just barely a minute into the game.

Most would have thought that the Baylor rout was on, but not in 2014 as this West Virginia squad would have none of that talk.

West Virginia answered just two minutes later, when Trickett hit White for a 36-yard touchdown pass to bring the crowd back into the game and tie the score at 7-7.

Baylor kicker Chris Callahan added two field goals before the quarter ended. His 38-yarder ended a 41-yard drive, and his 34-yarder was set up by an interception of Trickett.

Holding Baylor to two field goals and not touchdowns was key for the Mountaineer defense, which gained confidence and swagger as the day went on.

Second-quarter action was all West Virginia, as the Mountaineers outscored the Bears by 10

West Virginia took its first lead at the 10:56 mark, when tailback Andrew Buie rushed in from one-yard out to end a 74-yard drive.

The Bears went back on top, 21-20, with 8:25 left in the half on Petty's 63-yard pass play to Antwan Goodley. But once again, the



Mountaineers took the Baylor punch and never flinched.

WVU regained the lead, 21-20, on a nine-yard scamper from running back Dreamius Smith, before going up 24-20 on Josh Lambert's 54-yard field goal as the half came to an end. The kick was Lambert's fourth of 50 yards or more on the season and fifth of his career. The kick also gave him four straight games with a successful field goal of 50 yards or more.

Lambert came back in the third quarter with a 24-yard field goal, giving West Virginia a 27-20 advantage with 9:28 left. But Baylor struck for a huge 92-yard drive that ended with a Shock Linwood one-yard run to tie the game at 27-27 heading into the fourth.

The Baylor contest marked the third Top 5 opponent for WVU in seven games. While they came close in the previous two, Coach Dana Holgorsen talked to his team in the week leading up to the game about finishing and that's exactly what the Mountaineers did.

Trickett went to White for a 12-yard scoring toss at the 11:36 mark of the fourth to give the Mountaineers a 34-27 lead. White's beautiful one-handed grab ended a 68-yard drive in just

Then with 7:35 left in the game, Trickett went to the air again and found Mario Alford for a 39-yard touchdown pass, giving WVU a 14-point advantage, and the defense kept the Bears silent the rest of the way.

Trickett's 322 yards passing marked the seventh straight game that he has surpassed 300-yards passing, and the win over No. 4 was WVU's highest since 2008, and highest at home since 2003.

## Scoring and Statistical Summary

Baylor West Virgin	iia	1 13 7	2 7 17	3 7 3	4 0 14	F 27 41
1st	BU - Core	ev Coleman 7	nass from	Brvce Pett	v (Chris Cal	lahan ki

WVU - Kevin White 36 pass from Clint Trickett (Josh Lambert kick)

BU - Callahan 38 FG

BU - Callahan 34 FG

WVU - Andrew Buie 1 rush (Lambert kick)

BU - Antwan Goodley 63 pass from Petty (Callahan kick)

WVU - Dreamius Smith 9 rush (Lambert kick

WVU - Lambert 54 FG 3rd

2nd

WVU - Lambert 24 FG

BU - Shock Linwood 1 rush (Callahan kick)

4th WVU - White 12 pass from Trickett (Lambert kick)

WVU - Mario Alford 39 pass from Trickett (Lambert kick)

	BU	WVU
First Downs	22	33
Rushes/Yards	42/95	50/134
Passing Yardage	223	322
Passes	16/37/0	23/35/1
Punts	9/403/44.8	6/256/42.7
Fumbles/Lost	1/0	2/2
Return Yardage	124	91
Penalties/Yards	18/215	14/138
Time of Possession	29:17	30:43

WVU RUSHING: Smallwood 20-66, Smith 13-60; WVU PASSING: Trickett 23-35-1-322; WVU RECEIVING: White 8-132, Buie 4-63, Alford 4-53; WVU TACKLES (TFL/QS): Tonkery 8 (1/0), Kwiatkoski 7 (1/0), Rumph 6; WVU INTERCEPTIONS:

BU RUSHING: Linwood 21-69, Chafin 7-31; BU PASSING: Petty 16-36-0-223; BU RECEIVING: Goodley 9-132, Coleman 5-77; BUTACKLES (TFL/QS): Hagar 13 (1/0), Young 12 (3/2), Stewart 11; BU INTERCEPTIONS: Howard.

Attendance - 60,758



STILLWATER, Okla. (Oct. 25, 2014) - No. 22/25 West Virginia jumped out to a guick 14-0 first quarter lead and never looked back in defeating Oklahoma State, 34-10, in front of a Homecoming crowd of 59,124 at Boone Pickens Stadium.

Oklahoma State took the game's first possession from its own 25 to the WVU 38-yard line. Facing a 4th-and-4, the Cowboys failed on a surprising fourth-down attempt, which put the Mountaineer offense in good field position.

Quarterback Clint Trickett quickly took advantage of the good starting position, as he directed a five-play scoring drive that ended with a 19-yard touchdown pass to receiver Kevin White. Big plays in the drive came from running back Wendell Smallwood with a reception of 14 yards and a run of 20 to keep the chains moving.

After the Mountaineer defense held the Cowboy offense on downs, Trickett went right back to the air three minutes later on West Virginia's next possession.

The Mountaineers marched 90 yards in just three plays, keyed by a 79-yard scoring toss from Trickett to senior receiver Mario Alford. The play was West Virginia's longest from scrimmage to date on the season and gave the Mountaineers a 14-0 lead with 7:49 left in the opening quarter.

The Mountaineer defense held strong for the remainder of the quarter, as true freshman defensive back Dravon Henry stopped another Cowboy drive with an interception.

#### Game No. 8: No. 22/25 West Virginia 34, Oklahoma State 10

Oklahoma State scored its first points early in the second quarter, when kicker Ben Grogan connected on a 40-yard field goal to put the score at 14-3 at the 14:11 mark.

After a West Virginia drive stalled, the Cowboy offense went on the attack once again, and used a 51-yard rush by Brandon Sheperd, and 30 yards rushing on three plays from tailback Tyreek Hill to move to the WVU eight-yard line. OSU guarterback Daxx Garman then found Teddy Johnson open in the flat for an eight-yard touchdown reception, pulling the Cowboys to 14-10 with 8:34 left in the half.

Oklahoma State had another scoring chance thwarted by the WVU defense, when the Cowboys reached the Mountaineer nine-yard line. A big10-yard sack of Garman and a missed field goal by Grogan gave the Mountaineers the 14-10 advantage at the half.

The strong defensive play by the Mountaineers continued in the second half. OSU would not convert on a third-down play until the middle of the fourth quarter and wound up just two of 15 on third down. The Cowboys turned in yardage, but no points in the final two

Meanwhile, Trickett and the Mountaineer offense were slowly putting the game out of reach. WVU added a 39-yard Josh Lambert field goal in the third quarter, and a 43-yarder from Lambert for a 20-10 lead with 10:14 left in the



When the Cowboys went on the offensive again to try to close the gap, Henry turned his second interception of the game into a 52-yard touchdown and essentially put the game away. Dreamius Smith added an insurance score with just over 3:00 left, when he scampered 40 yards for a touchdown, putting the final score at 34-10 in favor of the road team.

Trickett was a solid 21-of-30 passing for 238 yards and two scores. Smallwood, subbing for the injured Rushel Shell, turned in his second straight 100-yard rushing performance with 132 yards on 23 carries, and Alford finished with seven catches for 136 yards. Leading the way for the WVU defense was safety Karl Joseph with eight tackles, followed by linebacker Nick Kwiatkoski with seven stops and lineman Kyle Rose with six.

Oklahoma State got 242 yards passing from Garman, but he had 20 incompletions on his stat line. Hill finished with 78 yards rushing, while James Washington caught five passes for 87 yards.

The Cowboy defense was led by Jordan Sterns with an impressive 20 tackles and one TFL.

Final numbers showed a very even game as West Virginia gained 210 yards rushing compared to OSU's 194. Passing numbers had the Mountaineers with 238 to Oklahoma State 242, putting the final offensive numbers at 448 for West Virginia and 436 for the Cowboys.

The win gave West Virginia a second straight victory over Oklahoma State and a 4-2 edge in the all-time series. The victory was also WVU's sixth of the season, making the Mountaineers bowl eligible after eight games.

## Scoring and Statistical Summary

West Virginia Oklahoma State

1st WVU - Kevin White 19 pass from Clint Trickett (Josh Lambert kick)

WVU - Mario Alford 79 pass from Clint Trickett (Lambert kick) OSU - Ben Grogan 40 FG

2nd

OSU - Teddy Johnson 8 pass from Daxx Garman (Grogan kick) 3rd WVU - Lambert 39 FG

4th WVU - Lambert 39 FG

WVU - Dravon Henry 52 interception return (Lambert kick) WVU - Dreamius Smith 40 rush (Lambert kick)

	WVU	OSU
First Downs	22	23
Rushes/Yards	44/210	39/194
Passing Yardage	238	242
Passes	21/30/0	21/41/2
Punts	7/288/41.1	5/263/52.6
Fumbles/Lost	1/0	0/0
Return Yardage	75	49
Penalties/Yards	7/57	4/30
Time of Possession	33:39	26:21

WVU RUSHING: Smallwood 23-132, Smith 5-72; WVU PASSING: Trickett 21-30-0-238; WVU RECEIVING: Alford 7-136, Thompson 5-46; WVU TACKLES (TFL/QS): Joseph 8, Kwiatkoski 7, Rose 6; WVU INTERCEPTIONS: Henry (2).

OSU RUSHING: Hill 14-78, Sheperd 1-51, Roland 12-37; OSU PASSING: Garmann 21-41-2-242; OSU RECEIVING: Washington 5-87, Glidden 5-63; OSU TACKLES (TFL/QS): Sterns 20 (1/0), Furman 8 (1/0), Simmons 8; OSU INTERCEPTIONS: None.

Attendance - 59,124

#### Game No. 9: No. 10/10 TCU 31, No. 20/22 West Virginia 30

MORGANTOWN, W.Va. (Nov. 1, 2014) - No. 10/10 TCU and No. 20/22 West Virginia continued their string of exciting games, as the Horned Frogs used a last second field goal to down the Mountaineers, 31-30, in front of 61,190 fans at Milan Puskar Stadium.

Since the two teams joined the Big 12 three years ago, the games have been old-fashioned barnburners, as the prior two went to the wire in overtime before the 2014 version was won on the game's last play.

The chilly Nov. 1 Saturday got started in Morgantown early in the morning with ESPN's College GameDay making its first appearance at WVU since 2011. The Horned Frogs and Mountaineers then gave the ABC television audience a classic back-and-forth Big 12 game.

West Virginia started strong and made the most of the game's opening possession, marching 75 yards in 10 plays to score the game's first touchdown. Key plays were back-to-back 23-yard completions from quarterback Clint Trickett, first to Kevin White to keep the drive alive and then to Mario Alford for the game's first score and a 7-0 West Virginia lead. The score was Alford's seventh touchdown of the season.

The Mountaineers extended the lead to 10-0 on their next possession. Driving 51 yards in 14 plays, WVU used runs of 11 yards from Wendell Smallwood and 14 yards from Rushel Shell to set up a 21-yard field goal from Josh Lambert with 6:19 remaining in the quarter.

On the ensuing kickoff, West Virginia kicker Michael Molinari used a pooch on-sides kick that the Mountaineers recovered at the TCU 30-yard line.

Three plays later, the Mountaineer offense could not find the end zone, setting up Lambert's second field goal of the quarter, and his 44-yarder gave West Virginia a 13-0 advantage.

The Horned Frogs could have easily been down 21-0, but by holding West Virginia to two field goals, kept themselves in the game and then struck for their first score just before the end of the quarter. Quarterback Trevone Boykin found receiver Deante' Gray for a 47-yard scoring toss, cutting the TCU deficit to 13-7 heading into the second stanza.

Turnovers and solid defensive play led to a scoreless second quarter, before TCU took the lead at the 9:18 mark of the third. Taking advantage of a Mountaineer fumble, the Horned Frogs drove 27 yards and grabbed a 14-13 lead on Boykin's two-yard run.

Trailing for the first time in the game, West Virginia answered TCU with a score of its own. Fueled by a Dreamius Smith 50-yard run, WVU turned in a 79-yard scoring drive that ended with a five-yard scoring run for Smith and a 20-14 WVU advantage. Smith's 50-yard scamper was the team's longest run of the season, and the touchdown marked his third straight game with a rushing score.



Things continued to look good for the Mountaineers on TCU's next possession, when cornerback Terrell Chestnut forced and returned a Horned Frog fumble 35 yards for a 27-14 lead.

TCU didn't panic and answered before the end of the third by grabbing its second interception to set up a 23-yard run by B.J. Catalon for a 27-21 game heading into the fourth.

On its next possession, West Virginia used a 46-yard completion from Trickett to Alford to set up Lambert for a 23-yard field goal and a 30-21 lead.

However, the game's final 10 points were scored by the Horned Frogs. Catalon's second touchdown came off a six-yard run to pull the Horned Frogs to within two at 30-28, before the TCU defense turned in big stops to give the ball back to its offense.

TCU used the last 2:07 of the game to drive 56 yards, and Jaden Oberkrom's 37-yard field goal was good as time expired to lift the Horned Frogs to the 31-30 victory.

Before the final field goal, TCU trailed for all but 2:27 in the game, but its defense and five Mountaineer turnovers kept the Horned Frogs in position to win it at the end.

Final totals showed West Virginia with 195 yards rushing and 162 yards passing to total 357 yards of total offense. TCU's totals finished out at 223 yards rushing and 166 passing for 389 yards of offense.

With the win, TCU evened the series with West Virginia at 2-2 with the road team winning the last three games.

### Scoring and Statistical Summary

	1 2	2	3 4	} F
TCU	7(	) 1	41	031
West Virginia1	3	) 1	4	3 30
3				

WVU - Mario Alford 23 pass from Clint Trickett (Josh Lambert kick) 1st

WVU - Lambert 21 FG

WVU - Lambert 44 FG

TCU - Deante' Gray 47 pass from Trevone Boykin (Jaden Oberkrom kick) TCU - Boykin 2 rush (Oberkfrom kick)

WVU - Dreamius Smith 5 rush (Lambert kick)

WVU - Terrell Chestnut 35 fumble recovery (Lambert kick)

TCU - B.J. Catalon 23 rush (Oberkrom kick)

4th WVU - Lambert 23 FG

3rd

TCU - Catalon 6 rush (Oberkrom kick)

TCU - Oberkrom 37 FG

	TCU	WVU
First Downs	16	17
Rushes/Yards	42/223	54/195
Passing Yardage	166	162
Passes	12/30/1	15/26/2
Punts	9/317/35.2	7/318/45.4
Fumbles/Lost	4/1	5/3
Return Yardage	58	88
Penalties/Yards	5/40	6/40
Time of Possession	26.55	33.05

WVU RUSHING: Smith 12-70, Smallwood 15-64; WVU PASSING: Trickett 15-26-2-162; WVU RECEIVING: Alford 3-79, Thompson 7-39; WVU TACKLES (TFL/QS): Riddick 7 (1/0), Kwiatkoski 7, Joseph 6, Tonkery 6; WVU INTERCEPTIONS:

TCU RUSHING: Catalon 20-105, Green 11-63; TCU PASSING: Boykin 12-30-1-166; TCU RECEIVING: Doctson 3-29, Gray 2-55, Listenbee 2-47; TCU TACKLES (TFL/QS): Dawson 12 (2/0), Kindred 11 (1/0); TCU INTE<u>RCEPTIONS: Dawson, Hackett.</u>

Attendance - 61,190



AUSTIN, Texas (Nov. 8, 2014) - No. 24/25 West Virginia fell behind early and never recovered, dropping a 33-16 decision at Texas in front of 95,714 at Darrell K Royal - Texas Memorial Stadium.

The Longhorns scored first and never trailed. Behind quarterback Tyrone Swoopes, Texas chewed up a big chunk of the first-quarter clock with an 11-play, 90-yard drive that ended with a Swoopes two-yard touchdown pass to Geoff Swaim. In the scoring drive, Swoopes completed passes of 15 yards to Jaxon Shipley and 29 yards to John Harris to keep the chains moving and give the Longhorns a 7-0 lead.

West Virginia answered the score on its next drive by marching 40 yards to the Texas one-yard line. However, three plays from the one could not get the Mountaineers in the end zone, and they had to settle for a 22-yard Josh Lambert field goal. A false start penalty on a fourth down try backed the football to the five-yard line and forced the field goal decision.

Unfortunately for West Virginia, that was its best scoring opportunity of the first half, as Texas controlled the second quarter, outscoring the Mountaineers by a 17-0 count.

The Longhorns took a 14-3 advantage at the 8:56 mark of the second quarter, when running back Johnathan Gray broke loose for a 39-yard touchdown run.

On the next possession, the Longhorn running game continued to excel with runs of 25 yards

#### Game No. 10: Texas 33, No. 24/25 West Virginia 16

from Malcolm Brown and 40 vards from Grav. Those were the two big plays in a 78-yard scoring drive that was capped by a two-yard Gray touchdown run, giving the Longhorns a 21-3 lead with 6:19 remaining.

Two possessions later, Quandre Diggs intercepted WVU quarterback Clint Trickett to set up the final points of the first half. Longhorn kicker Nick Rose's 39-yard field goal was good, giving Texas a 24-3 lead at the half.

A scoreless third quarter set the stage for a 22-point fourth. West Virginia scored its first touchdown early in the fourth on a nine-yard Dreamius Smith run, cutting the deficit to 24-10 and giving Smith four straight games with a rushing touchdown.

Texas sacked Trickett in the end zone for a safety on WVU's next drive, giving the Longhorns a 26-10 lead. Even with the safety, it still was a two possession game for the Mountaineers with plenty of time left.

West Virginia got even closer at the 6:38 mark, when Smith broke loose for a 62-yard run that set up a three-yard scoring rush by Wendell Smallwood. WVU's two-point conversion failed, and Texas had a 26-16 advantage.

However, the Longhorns put an exclamation point on the game with Gray's third touchdown run with just over 3:00 left to seal the game.

West Virginia got a standout performance from receiver Kevin White with 16 receptions for 132 yards. The 16 receptions were a school record,



breaking the old mark of 14 held by Stedman Bailey and Tavon Austin. White recorded his eighth 100-yard receiving game of 2014, and posted his fifth game of 10 or more receptions on

Trickett 248 yards passing put him over the 3,000-yard mark for the season. He became just the third Mountaineer quarterback in school history to throw for 3,000 or more yards in a season.

Smith added 100 yards rushing, while the defense was led by Nick Kwiatkoski's 10 tackles and Daryl Worley's eight stops and one interception.

For Texas, Gray's big day included three touchdowns and 101 vards on the ground. He averaged 10.1 yards per rush. Brown added 90 yards rushing, while Swoopes finished with 124 yards passing.

The Longhorn defense was led by Dylan Haines and Cedric Reed, who combined for 26 tackles, four tackles for loss of 22 yards and three sacks.

Final numbers showed West Virginia with 200 yards rushing and 248 passing to total 448 yards of offense. Texas rushed for 227 yards and passed for 124 to finish with 351 yards of total offense.

Texas evened its record at 5-5 on the season, while West Virginia dropped to 6-4. In all-time Big 12 play, the victory gave Texas a 2-1 advantage and tied the overall series at 2-2.

## Scoring and Statistical Summary

	1	2	3	4	F
West Virginia	3	0	0	13	16
Texas	7	17	0	9	33

UT - Geoff Swaim 2 pass from Tyrone Swoopes (Nick Rose kick) 1st

WVU - Josh Lambert 22 FG 2nd

UT - Jonathan Gray 39 rush (Rose kick)

Gray 2 rush (Rose kick)

UT - Rose 39 FG

4th WVU - Dreamius Smith 9 rush (Lambert kick)

UT - Team Safety WVU - Wendell Smallwood 3 rush (Clint Trickett pass failed)

UT - Gray 15 rush

	WVU	UT
First Downs	24	19
Rushes/Yards	41/200	39/227
Passing Yardage	248	124
Passes	36/49/1	11/29/1
Punts	4/163/40.8	7/285/40.7
Fumbles/Lost	3/1	0/0
Return Yardage	104	21
Penalties/Yards	8/57	5/60
Time of Possession	31:46	28:14

WVU RUSHING: Smith 10-100, Smallwood 13-45; WVU PASSING: Trickett 36-49-1-248; WVU RECEIVING: White 16-132, Thompson 5-43, Alford 5-31; WVU TACKLES (TFL/QS): Kwiatkoski 10, Worley 8; WVU INTERCEPTIONS: Worley.

UT RUSHING: Gray 10-101, Brown 20-90; UT PASSING: Swoopes 11-29-1-124; UT RECEIVING: Shipley 3-38, Johnson 3-23, Harris 2-45; UT TACKLES (TFL/QS): Haines 14, Reed 12 (4/3), Edmond 9, Hicks 9 (1/1)); UT INTERCEPTIONS: Diggs.

Attendance - 95,714

#### Game No. 11: No. 12/11 Kansas State 26, West Virginia 20

MORGANTOWN, W.Va. (Nov. 20, 2014) - West Virginia could not overcome four turnovers and dropped a 26-20 Thursday night decision to No. 12/11 Kansas State.

The Wildcats had their issues, too, on the cold and windy November evening, with two turnovers and missed opportunities that kept the Mountaineers in the game. Kansas State had chances to put the game away, but never did, and a pesky Mountaineer squad never quit and kept battling from behind the entire evening.

To start the game, K-State grabbed a 10-0 lead and immediately put the Mountaineers in the comeback mode.

The Wildcats' opening drive traveled 49 yards and totaled eight plays as quarterback Jake Waters hit DeMarcus Robinson for a seven-yard touchdown reception with 8:57 on the clock in the first quarter.

West Virginia missed on a great scoring opportunity later in the quarter, fumbling on the K-State two-yard line.

The Wildcats extended their lead to 10-0 at the 12:53 mark of the second quarter, when kicker Matthew McCrane finished off an eight-play, 65-yard drive with a 36-yard field goal.

West Virginia countered with a field goal of its own with 8:10 remaining in the first half. Kicker Josh Lambert converted on a 47-yarder to cut the WVU deficit to 10-3.

K-State was able to get on the board once more before intermission. With just 1:06 remaining before the half, Tyler Lockett returned a Nick O'Toole punt 43 yards for a score, and West Virginia trailed 17-3 at the half.

Second half action saw the West Virginia offense come alive. After a 61-yard K-State drive ended with a McCrane 44-yard field goal, the Mountaineers cut into the 17-point deficit.

Subbing for the injured Clint Trickett, who left the game in the third quarter with a concussion, backup quarterback Skyler Howard engineered West Virginia's first touchdown drive of the game. Embarking on an eight-play, 79-yard excursion, Howard hit big pass completions of 29 and 15 yards, before finding senior receiver Kevin White for a seven-yard scoring toss.

With the momentum seemingly in hand and the crowd back into the game, the Mountaineers were set to get the ball back at the 5:18 mark of the third, but a special teams fumble on the ensuing punt return gave new life to the Wildcats.

Starting at the WVU 16-vard line, the Wildcats eventually got to the two, where the Mountaineer defense forced them to settle for a 19-yard McCrane field goal and a 23-10 advantage heading to the fourth.

While the Mountaineer defense kept the Wildcats at bay and forced field goals, the WVU offense went back to work with 9:26 left in the

Howard was strong again with completions of nine and 14 yards, hooking up with a 53-yard touchdown strike to Mario Alford to cut the KSU led to 23-17 with 7:23 left.

However, Kansas State did what it needed

#### Skyler Howard



to do in the final minutes to secure the victory. K-State added a fourth McCrane field goal, this one of 32 yards, to pull ahead 26-17. A Josh Lambert field goal from 25 yards out pulled WVU to 26-20, but KSU recovered the onside kick to seal the game.

The loss overshadowed the solid play of the Mountaineer defense, which held K-State to just one-yard rushing (the fewest in the Holgorsen era) and matched a season-high total of 10 tackles for loss. KJ Dillon led the defense with a career-high eight tackles. Dillon also had his top marks in solo tackles (7) and TFL (2.5)

Rushel Shell finished with 60 yards rushing, and Alford had 92 yards receiving and one score. In his first significant action, Howard passed for 198 yards on 15 completions with two touchdowns.

For K-State, Lockett totaled 10 catches for 196 yards, while Waters passed for an even 400 yards. Dakorey Johnson and Jonathan Truman each totaled 10 tackles.

West Virginia finished with 123 yards rushing and 310 passing for 433 yards of offense. Kansas State's final totals stood at 400 yards passing and just the one yard rushing for 401 total yards of offense.

The game marked the last home game for 19 seniors with this being the class that transitioned WVU from the Big East to the Big 12 Conference.

With the win, Kansas State improved to 3-0 against West Virginia in Big 12 play.

## Scoring and Statistical Summary

	1	2	3	4	F
Kansas State	7	10	6	3	26
West Virginia	0	3	7	10	20

KSU - DeMarcus Robinson 7 pass from Jake Waters (Matthew McCrane kick) 2nd KSU - McCrane 36 FG

WVU - Josh Lambert 47 FG

KSU - Tyler Lockett 43 punt return (McCrane kick)

3rd KSU - McCrane 44 FG

4th

WVU - Kevin White 7 pass from Skyler Howard (Lambert kick) KSU - McCrane 19 FG

WVU - Mario Alford 53 pass from Howard (Lambert kick)

KSU - McCrane 32 FG WVU - Lambert 25 FG

WVU KSU First Downs 16 37/123 Rushes/Yards 29/1 Passing Yardage 400 310 Passes 22/34/1 27/48/2 Punts 4/167/41.8 3/119/39.7 Fumbles/Lost 2/1 3/2 Return Yardage 146 Penalties/Yards 10/102 8/77 28:27 Time of Possession

WVU RUSHING: Shell 15-60, Smith 11-35, Smallwood 5-27; WVU PASSING: Trickett 12-25-2-112, Howard 15-23-0-198; WVU RECEIVING: White 7-63, Alford 4-92, Shorts 4-72; WVU TACKLES (TFL/QS): Dillon 8 (3/0), Kwiatkoski 6 (1/0), Worley 5; WVU INTERCEPTIONS: Rumph.

KSU RUSHING: Waters 12-13, Jones 7-4; KSU PASSING: Waters 22-34-1-400; KSU RECEIVING: Lockett 10-196, Sexton 5-76, Trujillo 2-67, Cook 2-42; KSU TACKLES (TFL/QS): Johnson 10 (1/0), Truman 10, Barnett 7; KSU INTERCEPTIONS: Barnett,

Attendance - 47,683



**AMES, IOWA (Nov. 29, 2014)** - West Virginia erased a 14-point second-quarter deficit by scoring 20 unanswered points and defeated home-standing lowa State, 37-24, at Jack Trice Stadium.

Playing without the services of starting quarterback Clint Trickett, backup Skyler Howard capped his first career start with three touchdown passes and 285 yards passing.

Howard rushed for 69 yards on seven carries, as the sophomore calmly led the offense and helped the Mountaineers break a three-game losing streak.

West Virginia took an early 7-0 lead as the Mountaineers scored on their opening drive for the eighth time in 12 games. Tailback Rushel Shell got his day started with a 54-yard touchdown run, ending a six-play, 76-yard drive. Shell's run was West Virginia's longest scoring run of the season.

It didn't take long for the Cyclones to answer as they tied the game on their first offensive possession. Led by key pass completions of 20 and 39 yards, ISU marched 80 yards and tied the game on Aaron Wimberly's three-yard run.

That touchdown sparked a 21-point lowa State offensive explosion, as the Cyclones would score a touchdown on two of their next three drives to take a 21-7 lead early in the second quarter.

An 11-play, 68-yard drive ended with a five-yard scoring toss from Sam Richardson to Wimberly, before the Cyclones took advantage of

#### Game No. 12: West Virginia 37, Iowa State 24

a Dreamius Smith fumble for their third score of the game.

ISU recovered the Smith fumble at the WVU 37-yard line, and three plays later, Richardson hit Tad Ecby for a 29-yard touchdown pass.

Finding themselves down 14 did not rattle the Mountaineers. In fact, they played some of their best football of the season for the rest of the half to regain control of the game.

Howard used completions of 28 and 29 yards to move the offense and closed the deficit to 21-14 on his touchdown pass to Mario Alford.

Then on its next possession, West Virginia got a 29-yard completion to Jordan Thompson and a 24-yard run by Howard to spark the game-tying drive that ended with a four-yard scoring toss to Alford with 7:22 remaining. The Mountaineers erased the 14-point deficit in just over four minutes and then turned their sights on retaking the lead.

WVU kicker Josh Lambert closed out the half with two field goals to propel the Mountaineers into a 27-21 lead at the intermission. Lambert hit from 46 and 32 yards to cap off the 20-point run.

lowa State received the ball to start the second half and embarked on a 6:01 drive that traveled 54 yards in 14 plays. Reaching the WVU 11-yard line, the Mountaineer defense bent but did not break and forced a Cyclone field goal, which Cole Netten converted from 34-yards out.

Clinging to a 27-24 lead, the Mountaineers went scoreless in the third quarter and relied



on their defense to keep the game in hand. By forcing ISU to punt twice and then collecting a Terrell Chestnut interception in the end zone was just what the WVU offense needed to get going.

West Virginia upped its lead to 34-24 at the 9:10 mark of the fourth, when a 40-yard completion from Howard to Alford set up a 15-yard touchdown pass to Daikiel Shorts.

The Mountaineers finished off the scoring with 5:29 remaining, when Lambert converted his third field goal of the game, this one from 43 yards, giving WVU the 13-point win.

Aside from Howard's numbers, West Virginia got a career-high rushing effort from Shell with 146 yards on 22 carries. Alford finished with 86 yards receiving and two scores and a very solid Mountaineer defense was led by Wes Tonkery with 12 tackles and a sack. Nick Kwiatkoski and KJ Dillon finished with 11 tackles each.

For Iowa State, Richardson passed for 275 yards, and Wimberly added 77 yards rushing. D'Vario Montgomery led the Cyclones with 71 yards receiving, while Brian Mills had nine tackles.

West Virginia's offense could not have been any more balanced than it was at lowa State. The Mountaineers rushed for 285 yards on 38 carries and passed for 285 yards on 41 attempts to total 570 yards of offense. Iowa State totaled 135 yards rushing and 275 passing for 410 total yards.

The win gave West Virginia its first winning conference mark (5-4) in its three-year Big 12 history and first road winning mark (3-1) in the league.

The victory finished a 7-5 regular season for West Virginia, and gave the Mountaineers a 2-1 lead in the series with Iowa State.

## Scoring and Statistical Summary

lowa St	ate	14	7	3
1st		Rushel Shell 54		
		iron Wimberly imberly 5 pass		Netten kick) chardson (Netten kick)
2nd	ISU - Ta	d Ecby 29 pass	from Richard	dson (Netten kick)
				kyler Howard (Lambert kick)
		Alford 4 pass fr -ambert 46 FG	om Howard (	Lambert kick)
		ambert 32 FG		
3rd		etten 34 FG		
4th		Daikiel Shorts 1 Lambert 43 FG	5 pass from	Howard (Lambert kick)
	VV V O - L	Lambert 43 i G		
		WVU	ISU	
First Do	wns	25	22	
Rushes/	Yards	38/285	40/135	
Passing	Yardage	285	275	

	WVU	ISU
First Downs	25	22
Rushes/Yards	38/285	40/135
Passing Yardage	285	275
Passes	21/41/0	26/50/2
Punts	4/165/41.2	7/229/32.7
Fumbles/Lost	2/2	1/0
Return Yardage	92	58
Penalties/Yards	5/50	4/35
Time of Possession	24:34	35:26

WVU RUSHING: Shell 22-146, Howard 7-69; WVU PASSING: Howard 21-40-0-285; WVU RECEIVING: Alford 5-86, Thompson 4-65, Shorts 4-50, White 4-48; WVU TACKLES (TFL/QS): Tonkery 12 (2/1), Kwiatkoski 11 (1/0), Dillon 11 (2/0); WVU INTERCEPTIONS: Joseph, Chestnut.

ISU RUSHING: Wimberly 22-77, Richardson 11-43; ISU PASSING: Richardson 26-50-2-275; ISU RECEIVING: West 6-42, Montgomery 5-71; ISU TACKLES (TFL/QS): Mills 9, Seeley 8; ISU INTERCEPTIONS: None.

Attendance - 50,059

#### AutoZone Liberty Bowl: Texas A&M 45, West Virginia 37

MEMPHIS, TENN. (Dec. 29, 2014) - West Virginia's appearance in the 56th AutoZone Liberty Bowl saw the Mountaineers drop a 45-37 decision to Texas A&M.

The game marked the 50th anniversary of West Virginia's first appearance in the Liberty Bowl in 1964.

The 2014 game saw the Mountaineers jump out to a 10-point first-quarter lead, but they could not hold off the Aggies in the high-scoring affair.

The game was a matchup of two similar explosive offenses, which both got off to a quick start, as the teams combined for 34 first quarter points and 55 in the first half.

After the teams traded possessions, Texas A&M started the offensive fireworks with a 44-yard touchdown pass from quarterback Kyle Allen to receiver Josh Reynolds.

The Mountaineers were able to answer nearly four minutes later with a Josh Lambert 32-yard field goal, cutting the deficit to 7-3.

West Virginia took its first lead in the game at the 5:12 mark of the first quarter, when sophomore quarterback Skyler Howard connected with senior receiver Mario Alford on a 45-yard touchdown strike.

The Mountaineers extended their lead on Texas A&M's next possession, when safety KJ Dillon intercepted an Allen pass and returned it 35 yards for a score, and a 17-7 WVU advantage with 4:54 to play in the opening quarter.

The Aggies answered with a big 11-play, 89-

vard drive that ended with a 40-vard scoring toss from Allen to Trey Williams to put the score at

But West Virginia wasn't finished. Lambert converted on his second field goal of the quarter as time expired, giving WVU a 20-14 advantage.

A six-play, 60-yard drive enabled the Aggies to take a 21-20 lead, as Allen hit Malcome Kennedy for an 11-yard score.

But just two plays and less than a minute later, Howard connected with All-American receiver Kevin White for a 49-yard touchdown, putting the Mountaineers back up 27-21 with 11:56 remaining in the half.

The Aggies closed out the high-scoring half with only 53 seconds left, when Allen took off for a 14-yard scamper, giving A&M a 28-27 lead at intermission.

Counting the final touchdown of the second quarter, the Aggies scored 17 unanswered points to grab a 38-27 lead midway through the third

A Josh Lambo 26-yard field, and a 18-yard touchdown run by Williams led the Aggies to the 11-point lead.

Lambert finally broke the scoring run at the 5:10 mark of the third with a 31-yard field goal. It was Lambert's third field goal on the afternoon, and it cut the A&M margin to eight at 38-30.

Perhaps the final blow came on A&M's next possession as the Aggies basically ran out the third quarter with an 11-play, 73-yard drive that



ended with a nine-yard pass from Allen to Kennedy, putting the score at 45-30 heading to the fourth.

West Virginia had chances in the fourth, but a fumble and missed opportunities hurt the Mountaineers' chances.

The final score in the contest came with 2:32 left as WVU's Elijah Wellman hauled in a four-yard pass from Howard. When the Aggies recovered the onsides kick, they ran out the clock and took home the 45-37 victory.

West Virginia was led with 129 yards receiving from White, who was named WVU's most outstanding offensive player by the media. Howard ended with 20 completions for 346 yards and three touchdowns, while Wendell Smallwood was able to gain 77 yards on the ground to lead the WVU rushing effort. The Mountaineer defense was led by Karl Joseph with 10 tackles, and Dillon was named the team's outstanding defensive performer for his interception return.

The Aggies were paced by Tra Carson with 133 yards on the ground. Allen's totals stood at 294 yards passing and four scores, while accounting for another TD with his legs. Kennedy had 82 yards receiving to go with his two touchdowns, and Donovan Wilson led the Aggie defense with nine stops

Final numbers showed West Virginia with 126 yards rushing and 346 passing to total 472 yards of offense. A&M finished with a balanced 235 on the ground and 294 through the air for 529 yards of offense.

With the loss, WVU dropped to 14-19 all-time in bowl games.

## Scoring and Statistical Summary

	1	2	3	4	F
Texas A&M	14	14	17	0	45
West Virginia	20	7	3	7	37

TAMU - Josh Reynolds 44 pass from Kyle Allen (Josh Lambo kick) WVU - Josh Lambert 32 FG WVU - Mario Alford 45 pass from Skyler Howard (Lambert kick)

WVU - KJ Dillon 35 interception return (Lambert kick)

TAMU - Trey Williams 40 pass from Allen (Lambo kick) WVU - Lambert 40 FG

TAMU - Malcome Kennedy 11 pass from Allen (Lambo kick) WVU - Kevin White 49 pass from Howard (Lambert kick)

TAMU - Allen 14 rush (Lambo kick)

TAMU - Lambo 26 FG

TAMU - Williams 18 rush (Lambo kick)

WVU - Lambert 31 FG

TAMU - Kennedy 9 pass from Allen (Lambo kick)

4th WVU - Elijah Wellman 4 pass from Howard (Lambert kick)

	TAMU	WVU
First Downs	28	21
Rushes/Yards	48/235	32/126
Passing Yardage	294	346
Passes	22/35/1	20/45/0
Punts	6/245/40.8	5/173/34.6
Fumbles/Lost	1/0	1/1
Return Yardage	175	202
Penalties/Yards	8/102	7/45
Time of Possession	33:27	26:22

WVU RUSHING: Smallwood 8-77; WVU PASSING: Howard 20-45-0-346; WVU RECEIVING: White 7-129, Thompson 3-84, Alford 3-57; WVU TACKLES (TFL/QS): Joseph 10 (1/0); WVU INTERCEPTIONS: Dillon.

TAMU RUSHING: Carson 25-133, Williams 11-86; TAMU PASSING: Allen 22-35-1-294; TAMU RECEIVING: Kennedy 7-82, Rynolds 5-80; TAMU TACKLES (TFL/QS): Wilson 9 (1/0); TAMU INTERCEPTIONS: None.

Attendance - 51,282

2nd

3rd



## West Virginia's 20-Yard Plays in 2014 21......Clay pass from Howard (Iowa State)

Offense	
	Alford pass from Trickett (Oklahoma State)
	White pass from Trickett (Kansas)
	Smith rush (Texas) Thompson pass from Trickett (Texas Tech)
	Thompson pass from Trickett (Texas Tech)
	Alford pass from Howard (Kansas State)
50	Smith rush (TCU)
49/TD	White pass from Howard (Texas A&M)
47	Gibson pass from Howard (Texas A&M)
46	Alford pass from Trickett (TCU)
	Alford pass from Howard (Texas A&M)
	White pass from Trickett (Maryland)
	Buie pass from Trickett (Baylor)
	Smith rush (Oklahoma State)
40	Alford pass from Howard (Iowa State)
	Alford pass from Trickett (Kansas)
	Alford pass from Trickett (Baylor)
	Smallwood pass from Trickett (Oklahoma)
37	White pass from Trickett (Baylor)
	Alford 36 pass from Trickett (Maryland) White pass from Trickett (Baylor)
	White pass from Trickett (Maryland)
	White pass from Trickett (Kansas)
	Smallwood rush (Texas A&M)
	Alford pass from Trickett (Maryland)
32	Thompson pass from Trickett (Alabama)
	Alford pass from Trickett (Oklahoma)
	White pass from Trickett (Alabama)
29	White pass from Trickett (Kansas)
29 29	White pass from Trickett (Kansas)
29 29 29	
29 29 29 <b>29/TD</b>	
29	
29	
29	
29	
29	White pass from Trickett (Kansas) Alford pass from Trickett (Kansas) Shorts pass from Howard (Kansas State) Thompson rush (Iowa State) Shell rush (Kansas) Garrison rush (Kansas) Thompson pass from Howard (Iowa State) White pass from Trickett (Alabama) Buie rush (Towson)
29	White pass from Trickett (Kansas) Alford pass from Trickett (Kansas) Shorts pass from Howard (Kansas State) Thompson rush (Kansas) Garrison rush (Kansas) Thompson pass from Howard (Iowa State) White pass from Trickett (Alabama) Buie rush (Towson) Davis pass from Trickett (Kansas)
29	White pass from Trickett (Kansas) Alford pass from Trickett (Kansas) Shorts pass from Howard (Kansas State) Thompson rush (Kansas) Garrison rush (Kansas) Thompson pass from Howard (Iowa State) White pass from Trickett (Alabama) Davis pass from Trickett (Kansas) White pass from Trickett (Texas Tech)
29	White pass from Trickett (Kansas) Alford pass from Trickett (Kansas) Shorts pass from Howard (Kansas State) Thompson rush (Kansas) Garrison rush (Kansas) Thompson pass from Howard (Iowa State) White pass from Trickett (Alabama) Davis pass from Trickett (Kansas) White pass from Trickett (Texas Tech) White pass from Trickett (Alabama)
29	White pass from Trickett (Kansas) Alford pass from Trickett (Kansas State) Shorts pass from Howard (Kansas State) Thompson rush (Kansas) Garrison rush (Kansas) Thompson pass from Howard (Iowa State) White pass from Trickett (Alabama) Davis pass from Trickett (Kansas) White pass from Trickett (Texas Tech) White pass from Trickett (Alabama) Smallwood pass from Trickett (Towson)
29	White pass from Trickett (Kansas) Alford pass from Trickett (Kansas) Shorts pass from Howard (Kansas State) Thompson rush (Kansas) Garrison rush (Kansas) Thompson pass from Howard (Iowa State) White pass from Trickett (Alabama) Davis pass from Trickett (Kansas) White pass from Trickett (Texas Tech) White pass from Trickett (Alabama)
29	White pass from Trickett (Kansas)  Alford pass from Howard (Kansas State)  Alford pass from Howard (Iowa State)  Thompson rush (Iowa State)  Shell rush (Kansas)  Garrison rush (Kansas)  Thompson pass from Howard (Iowa State)  White pass from Trickett (Alabama)  Buie rush (Towson)  Davis pass from Trickett (Kansas)  White pass from Trickett (Alabama)  Smallwood pass from Trickett (Texas Tech)  Smallwood pass from Trickett (Oklahoma)  Smallwood rush (Texas Tech)  White pass from Trickett (Oklahoma)
29	White pass from Trickett (Kansas)  Alford pass from Howard (Kansas State)  Alford pass from Howard (Iowa State)  Thompson rush (Iowa State)  Shell rush (Kansas)  Garrison rush (Kansas)  Thompson pass from Howard (Iowa State)  White pass from Trickett (Alabama)  Buie rush (Towson)  Davis pass from Trickett (Kansas)  White pass from Trickett (Alabama)  Smallwood pass from Trickett (Texas Tech)  Smallwood pass from Trickett (Oklahoma)  Smallwood rush (Texas Tech)  White pass from Trickett (Towson)  Thompson pass from Trickett (Towson)  White pass from Trickett (Texas Tech)  White pass from Trickett (Texas Tech)  White pass from Trickett (Texas Tech)
29	White pass from Trickett (Kansas)  Alford pass from Howard (Kansas State)  Alford pass from Howard (Iowa State)  Thompson rush (Iowa State)  Garrison rush (Kansas)  Thompson pass from Howard (Iowa State)  White pass from Trickett (Alabama)  Buie rush (Towson)  Davis pass from Trickett (Kansas)  White pass from Trickett (Alabama)  Smallwood pass from Trickett (Alabama)  Smallwood pass from Trickett (Towson)  Thompson pass from Trickett (Oklahoma)  Smallwood rush (Texas Tech)  White pass from Trickett (Towson)  Thompson pass from Trickett (Towson)  White pass from Trickett (Towson)  Buie pass from Trickett (Texas Tech)  White pass from Trickett (Towson)
29	White pass from Trickett (Kansas)  Alford pass from Howard (Kansas State)  Alford pass from Howard (Iowa State)  Thompson rush (Iowa State)  Garrison rush (Kansas)  Thompson pass from Howard (Iowa State)  White pass from Trickett (Alabama)  Buie rush (Towson)  Davis pass from Trickett (Kansas)  White pass from Trickett (Alabama)  Smallwood pass from Trickett (Alabama)  Smallwood pass from Trickett (Towson)  Thompson pass from Trickett (Towson)  Smallwood rush (Texas Tech)  White pass from Trickett (Towson)  Thompson pass from Trickett (Towson)  White pass from Trickett (Towson)  Buie pass from Trickett (Texas Tech)  White pass from Trickett (Towson)  White pass from Trickett (Towson)  White pass from Trickett (Towson)  White pass from Trickett (Texas Tech)  Howard rush (Iowa State)
29	White pass from Trickett (Kansas)  Alford pass from Howard (Kansas State)  Alford pass from Howard (Iowa State)  Thompson rush (Iowa State)  Garrison rush (Kansas)  Thompson pass from Howard (Iowa State)  White pass from Trickett (Alabama)  Buie rush (Towson)  Davis pass from Trickett (Kansas)  White pass from Trickett (Alabama)  Smallwood pass from Trickett (Alabama)  Smallwood pass from Trickett (Texas Tech)  White pass from Trickett (Texas Tech)  Smallwood rush (Texas Tech)  White pass from Trickett (Towson)  Thompson pass from Trickett (Texas Tech)  White pass from Trickett (Texas Tech)  Smallwood rush (Iowa State)  Whorts pass from Trickett (Texas Tech)
29	White pass from Trickett (Kansas)  Alford pass from Trickett (Kansas)  Shorts pass from Howard (Kansas State)  Alford pass from Howard (Iowa State)  Thompson rush (Iowa State)  Shell rush (Kansas)  Garrison rush (Kansas)  Thompson pass from Howard (Iowa State)  White pass from Trickett (Alabama)  Buie rush (Towson)  Davis pass from Trickett (Kansas)  White pass from Trickett (Texas Tech)  White pass from Trickett (Oklahoma)  Smallwood pass from Trickett (Towson)  Smallwood rush (Texas Tech)  White pass from Trickett (Towson)  Mhite pass from Trickett (Towson)  Smallwood rush (Texas Tech)  White pass from Trickett (Texas Tech)  White pass from Trickett (Texas Tech)  Shorts pass from Trickett (Texas Tech)  Shorts pass from Trickett (Texas Tech)  Shorts pass from Trickett (Texas Tech)  Smallwood pass from Trickett (Texas Tech)
29	White pass from Trickett (Kansas)  Alford pass from Trickett (Kansas)  Shorts pass from Howard (Kansas State)  Alford pass from Howard (Iowa State)  Thompson rush (Iowa State)  Shell rush (Kansas)  Garrison rush (Kansas)  Thompson pass from Howard (Iowa State)  White pass from Trickett (Alabama)  Buie rush (Towson)  Davis pass from Trickett (Kansas)  White pass from Trickett (Alabama)  Smallwood pass from Trickett (Towson)  Thompson pass from Trickett (Towson)  Smallwood pass from Trickett (Towson)  White pass from Trickett (Towson)  Thompson pass from Trickett (Towson)  White pass from Trickett (Towson)  Shorts pass from Trickett (Texas Tech)  Shorts pass from Trickett (Texas Tech)  Shorts pass from Trickett (Texas Tech)  Smallwood pass from Trickett (Baylor)  White pass from Trickett (Baylor)
29	White pass from Trickett (Kansas)  Alford pass from Trickett (Kansas)  Shorts pass from Howard (Kansas State)  Alford pass from Howard (Iowa State)  Thompson rush (Iowa State)  Shell rush (Kansas)  Garrison rush (Kansas)  Thompson pass from Howard (Iowa State)  White pass from Trickett (Alabama)  Buie rush (Towson)  Davis pass from Trickett (Kansas)  White pass from Trickett (Alabama)  Smallwood pass from Trickett (Towson)  Smallwood pass from Trickett (Towson)  Smallwood rush (Texas Tech)  White pass from Trickett (Towson)  Mhite pass from Trickett (Texas Tech)  White pass from Trickett (Texas Tech)  White pass from Trickett (Texas Tech)  Shorts pass from Trickett (Texas Tech)  Myhite pass from Trickett (Baylor)  White pass from Trickett (Texas Tech)
29	White pass from Trickett (Kansas)  Alford pass from Trickett (Kansas)  Shorts pass from Howard (Kansas State)  Alford pass from Howard (Iowa State)  Thompson rush (Iowa State)  Shell rush (Kansas)  Garrison rush (Kansas)  Thompson pass from Howard (Iowa State)  White pass from Trickett (Alabama)  Buie rush (Towson)  Davis pass from Trickett (Kansas)  White pass from Trickett (Alabama)  Smallwood pass from Trickett (Towson)  Thompson pass from Trickett (Towson)  Smallwood pass from Trickett (Towson)  White pass from Trickett (Towson)  Thompson pass from Trickett (Towson)  White pass from Trickett (Towson)  Shorts pass from Trickett (Texas Tech)  Shorts pass from Trickett (Texas Tech)  Shorts pass from Trickett (Texas Tech)  Smallwood pass from Trickett (Baylor)  White pass from Trickett (Baylor)
29	White pass from Trickett (Kansas)  Alford pass from Howard (Kansas State)  Alford pass from Howard (Iowa State)  Thompson rush (Iowa State)  Shell rush (Kansas)  Garrison rush (Kansas)  Thompson pass from Howard (Iowa State)  White pass from Trickett (Alabama)  Buie rush (Towson)  Davis pass from Trickett (Kansas)  White pass from Trickett (Alabama)  Smallwood pass from Trickett (Towson)  Thompson pass from Trickett (Towson)  Smallwood rush (Texas Tech)  White pass from Trickett (Towson)  Thompson pass from Trickett (Towson)  Smallwood rush (Texas Tech)  White pass from Trickett (Towson)  Mhite pass from Trickett (Towson)  Smallwood rush (Iowa State)  Shorts pass from Trickett (Texas Tech)  Shorts pass from Trickett (Texas Tech)
29	
29	White pass from Trickett (Kansas)  Alford pass from Howard (Kansas State)  Alford pass from Howard (Iowa State)  Thompson rush (Iowa State)  Shell rush (Kansas)  Garrison rush (Kansas)  Thompson pass from Howard (Iowa State)  White pass from Trickett (Alabama)  Buie rush (Towson)  Davis pass from Trickett (Kansas)  White pass from Trickett (Texas Tech)  White pass from Trickett (Oklahoma)  Smallwood pass from Trickett (Towson)  Thompson pass from Trickett (Towson)  Smallwood rush (Texas Tech)  White pass from Trickett (Towson)  Thompson pass from Trickett (Towson)  Smallwood rush (Iowa State)  White pass from Trickett (Texas Tech)  Shorts pass from Trickett (Texas Tech)  Shallwood pass from Trickett (TCU)  Shell rush (Maryland)  Smallwood pass from Trickett (Alabama)  Smallwood pass from Trickett (Alabama)  Shorts pass from Trickett (Towson)
29	White pass from Trickett (Kansas)  Alford pass from Howard (Kansas State)  Alford pass from Howard (Iowa State)  Thompson rush (Iowa State)  Shell rush (Kansas)  Garrison rush (Kansas)  Thompson pass from Howard (Iowa State)  White pass from Trickett (Alabama)  Buie rush (Towson)  Davis pass from Trickett (Kansas)  White pass from Trickett (Texas Tech)  White pass from Trickett (Oklahoma)  Smallwood pass from Trickett (Towson)  Thompson pass from Trickett (Towson)  Smallwood rush (Texas Tech)  White pass from Trickett (Towson)  Thompson pass from Trickett (Towson)  White pass from Trickett (Towson)  White pass from Trickett (Texas Tech)  Shorts pass from Trickett (Towson)  White pass from Trickett (Towson)  Shell rush (Maryland)  Smallwood pass from Trickett (Texas A&M)  Smallwood pass from Trickett (Towson)  Alford pass from Trickett (Towson)  Alford pass from Trickett (Towson)  Alford pass from Trickett (Texas Tech)
29	
29	White pass from Trickett (Kansas)  Alford pass from Howard (Kansas State)  Alford pass from Howard (Iowa State)  Thompson rush (Iowa State)  Shell rush (Kansas)  Garrison rush (Kansas)  Thompson pass from Howard (Iowa State)  White pass from Trickett (Alabama)  Buie rush (Towson)  Davis pass from Trickett (Kansas)  White pass from Trickett (Texas Tech)  White pass from Trickett (Oklahoma)  Smallwood pass from Trickett (Towson)  Thompson pass from Trickett (Towson)  Smallwood rush (Texas Tech)  White pass from Trickett (Towson)  Thompson pass from Trickett (Towson)  White pass from Trickett (Towson)  White pass from Trickett (Texas Tech)  Shorts pass from Trickett (Towson)  White pass from Trickett (Towson)  Shell rush (Maryland)  Smallwood pass from Trickett (Texas A&M)  Smallwood pass from Trickett (Towson)  Alford pass from Trickett (Towson)  Alford pass from Trickett (Towson)  Alford pass from Trickett (Texas Tech)

	Clay pass from Howard (Iowa State)
	.White pass from Trickett (Oklahoma)
20	Howard rush (Kansas)
20	Smallwood rush (Oklahoma State)
	Smith rush (Oklahoma State)
20 Thor	mpson pass from Howard (Iowa State)
20	ilpsoir pass iroin rioward (lowa state)
Defense	
52/ I D Henry In	terception return (Oklahoma State)
35/TD	Chestnut fumble return (TCU)
35/TD Dil	lon interception return (Texas A&M)
Special Teams	
100/TD	Alford kickoff return (Alabama)
94/TD	Alford kickoff return (Kansas)
	Lambert field goal (Texas Tech)
54/FG	Lambert field goal (Oklahoma)
	Lambert field goal (Baylor)
	Lambert field goal (Kansas)
50	
40	Alford kickoff return (Texas)
	Lambert field goal (Maryland)
	Lambert field goal (Kansas State)
	Lambert field goal (Iowa State)
44/FG	Lambert field goal (TCU)
	Lambert field goal (Kansas)
	ambert field goal (Oklahoma State)
43/FG	Lambert field goal (lowa State)
42/FG	Lambert field goal (Alabama)
	Lambert field goal (Kansas)
	Lambert field goal (Texas Tech)
42	Gibson kickoff return (Kansas State)
	Lambert field goal (Alabama)
	I ambert field doal (Teyas A&M)
30/FG	Lambert field goal (Texas A&M)
39/FGLa	ambert field goal (Oklahoma State)
39/FGL	ambert field goal (Oklahoma State) Lambert field goal (Texas Tech)
<b>39/FG</b>	ambert field goal (Oklahoma State) Lambert field goal (Texas Tech)Alford kickoff return (Kansas)
<b>39/FG</b>	ambert field goal (Oklahoma State) Lambert field goal (Texas Tech)Alford kickoff return (Kansas) Lambert field goal (Towson)
<b>39/FG</b>	ambert field goal (Oklahoma State) Lambert field goal (Texas Tech)Alford kickoff return (Kansas) Lambert field goal (Towson)
<b>39/FG</b>	ambert field goal (Oklahoma State) Lambert field goal (Texas Tech) Alford kickoff return (Kansas) Lambert field goal (Towson) Alford kickoff return (Texas A&M) Alford kickoff return (Texas A&M)
<b>39/FG</b>	ambert field goal (Oklahoma State)Lambert field goal (Texas Tech)Lambert field goal (Towson)Lambert field goal (Towson)Alford kickoff return (Texas A&M)Alford kickoff return (Texas A&M)Alford kickoff return (Texas Tech)
39/FG	ambert field goal (Oklahoma State)Lambert field goal (Texas Tech)Lambert field goal (Towson)Lambert field goal (Towson)Alford kickoff return (Texas A&M)Alford kickoff return (Texas A&M)Alford kickoff return (Texas Tech)Lambert field goal (Iowa State)
39/FG	ambert field goal (Oklahoma State)Lambert field goal (Texas Tech)Lambert field goal (Towson)Lambert field goal (Towson)Alford kickoff return (Texas A&M)Alford kickoff return (Texas A&M)Alford kickoff return (Texas Tech)Lambert field goal (Iowa StateLambert field goal (Texas A&M)
39/FG	ambert field goal (Oklahoma State)Lambert field goal (Texas Tech)Lambert field goal (Towson)Lambert field goal (Towson)Alford kickoff return (Texas A&M)Alford kickoff return (Texas A&M)Alford kickoff return (Texas Tech)Lambert field goal (Iowa StateLambert field goal (Texas A&M)Lambert field goal (Oklahoma)
39/FG	ambert field goal (Oklahoma State)Lambert field goal (Texas Tech)Lambert field goal (Towson)Lambert field goal (Towson)Alford kickoff return (Texas A&M)Alford kickoff return (Texas A&M)Alford kickoff return (Texas Tech)Lambert field goal (Iowa StateLambert field goal (Texas A&M)Lambert field goal (Oklahoma)Lambert field goal (Texas A&M)
39/FG	ambert field goal (Oklahoma State)Lambert field goal (Texas Tech)Lambert field goal (Towson)Lambert field goal (Towson)Alford kickoff return (Texas A&M)Alford kickoff return (Texas A&M)Alford kickoff return (Texas Tech)Lambert field goal (Iowa StateLambert field goal (Texas A&M)Lambert field goal (Oklahoma)Lambert field goal (Texas A&M)
39/FG	ambert field goal (Oklahoma State)Lambert field goal (Texas Tech)Lambert field goal (Towson)Lambert field goal (Towson)Alford kickoff return (Texas A&M)Alford kickoff return (Texas Tech)Alford kickoff return (Texas Tech)Lambert field goal (Iowa StateLambert field goal (Texas A&M)Lambert field goal (Oklahoma)Lambert field goal (Texas A&M)Lambert field goal (Texas A&M)Lambert field goal (Texas A&M)Lambert field goal (Texas A&M)
39/FG	ambert field goal (Oklahoma State)Lambert field goal (Texas Tech)Lambert field goal (Towson)Lambert field goal (Towson)Alford kickoff return (Texas A&M)Alford kickoff return (Texas Tech)Alford kickoff return (Texas Tech)Lambert field goal (Iowa StateLambert field goal (Texas A&M)Lambert field goal (Oklahoma)Lambert field goal (Texas A&M)Lambert field goal (Texas A&M)Lambert field goal (Texas A&M)Lambert field goal (Texas A&M)
39/FG	ambert field goal (Oklahoma State)Lambert field goal (Texas Tech)Alford kickoff return (Kansas)Alford kickoff return (Texas A&M)Alford kickoff return (Texas A&M)Alford kickoff return (Texas Tech)Alford kickoff return (Texas Tech)Alford kickoff return (Texas Tech)Lambert field goal (Iowa StateLambert field goal (Texas A&M)Lambert field goal (Oklahoma)Lambert field goal (Texas A&M)Lambert field goal (Texas A&M)Lambert field goal (Texas A&M)Lambert field goal (Texas A&M)
39/FG	ambert field goal (Oklahoma State)Lambert field goal (Texas Tech)Alford kickoff return (Kansas)Alford kickoff return (Texas A&M)Alford kickoff return (Texas A&M)Alford kickoff return (Texas Tech)Lambert field goal (Iowa StateLambert field goal (Texas A&M)Lambert field goal (Oklahoma)Lambert field goal (Texas A&M)Lambert field goal (Texas A&M)Lambert field goal (Texas A&M)Lambert field goal (Texas A&M)Lambert field goal (Texas A&M)
39/FG	ambert field goal (Oklahoma State)Lambert field goal (Texas Tech)Alford kickoff return (Kansas)Alford kickoff return (Texas A&M)Alford kickoff return (Texas A&M)Alford kickoff return (Texas Tech)Lambert field goal (Iowa StateLambert field goal (Texas A&M)Lambert field goal (Oklahoma)Lambert field goal (Texas A&M)Lambert field goal (Texas A&M)
39/FG	ambert field goal (Oklahoma State)Lambert field goal (Texas Tech)Alford kickoff return (Kansas)Alford kickoff return (Texas A&M)Alford kickoff return (Texas A&M)Alford kickoff return (Texas Tech)Lambert field goal (Iowa StateLambert field goal (Texas A&M)Lambert field goal (Oklahoma)Lambert field goal (Texas A&M)Lambert field goal (Texas A&M)Lambert field goal (Texas A&M)Lambert field goal (Texas A&M)Lambert field goal (Texas A&M)
39/FG	ambert field goal (Oklahoma State)Lambert field goal (Texas Tech)Alford kickoff return (Kansas)Alford kickoff return (Texas A&M)Alford kickoff return (Texas A&M)Alford kickoff return (Texas Tech)Lambert field goal (Iowa StateLambert field goal (Texas A&M)Lambert field goal (Oklahoma)Lambert field goal (Texas A&M)Lambert field goal (Texas A&M)
39/FG	ambert field goal (Oklahoma State)Lambert field goal (Texas Tech)Alford kickoff return (Kansas)Alford kickoff return (Texas A&M)Alford kickoff return (Texas A&M)Alford kickoff return (Texas Tech)Lambert field goal (Iowa StateLambert field goal (Texas A&M)Lambert field goal (Oklahoma)Lambert field goal (Texas A&M)Thompson punt return (Towson)Shell kickoff return (Baylor)Alford kickoff return (Alabama)Alford kickoff return (TCU)Gibson kickoff return (Baylor)Shell kickoff return (Maryland)Shell kickoff return (Maryland)Lambert field goal (Kansas)
39/FG	ambert field goal (Oklahoma State)Lambert field goal (Texas Tech)Alford kickoff return (Kansas)Alford kickoff return (Texas A&M)Alford kickoff return (Texas A&M)Alford kickoff return (Texas Tech)Lambert field goal (Iowa StateLambert field goal (Texas A&M)Lambert field goal (Oklahoma)Lambert field goal (Texas A&M)Thompson punt return (Towson)Shell kickoff return (Baylor)Alford kickoff return (Alabama)Alford kickoff return (Baylor)Alford kickoff return (Baylor)Shell kickoff return (Maryland)Shell kickoff return (Maryland)Lambert field goal (Kansas)Lambert field goal (Kansas State)
39/FG	ambert field goal (Oklahoma State)Lambert field goal (Texas Tech)Alford kickoff return (Kansas)Alford kickoff return (Texas A&M)Alford kickoff return (Texas A&M)Alford kickoff return (Texas Tech)Lambert field goal (Iowa StateLambert field goal (Texas A&M)Lambert field goal (Oklahoma)Lambert field goal (Texas A&M)Thompson punt return (Towson)Shell kickoff return (Towson)Alford kickoff return (Alabama)Alford kickoff return (Alabama)Alford kickoff return (Maryland)Shell kickoff return (Maryland)Lambert field goal (Kansas)Lambert field goal (Kansas State)Lambert field goal (Baylor)
39/FG	ambert field goal (Oklahoma State)Lambert field goal (Texas Tech)Alford kickoff return (Kansas)Alford kickoff return (Texas A&M)Alford kickoff return (Texas A&M)Alford kickoff return (Texas Tech)Lambert field goal (Iowa StateLambert field goal (Texas A&M)Lambert field goal (Texas A&M)Lambert field goal (Texas A&M)Shell kickoff return (Towson)Shell kickoff return (Baylor)Alford kickoff return (Alabama)Alford kickoff return (Baylor)Shell kickoff return (Maryland)Shell kickoff return (Maryland)Lambert field goal (Kansas State)Lambert field goal (Baylor)Alford kickoff return (Iowa State)
39/FG	ambert field goal (Oklahoma State)Lambert field goal (Texas Tech)Alford kickoff return (Kansas)Alford kickoff return (Texas A&M)Alford kickoff return (Texas A&M)Alford kickoff return (Texas Tech)Lambert field goal (Iowa StateLambert field goal (Texas A&M)Lambert field goal (Texas A&M)Lambert field goal (Texas A&M)Lambert field goal (Texas A&M)Alford kickoff return (Towson)Shell kickoff return (Baylor)Alford kickoff return (Alabama)Alford kickoff return (Maryland)Shell kickoff return (Maryland)Lambert field goal (Kansas State)Lambert field goal (Baylor)Lambert field goal (Baylor)Alford kickoff return (lowa State)Lambert field goal (TCU)
39/FG	ambert field goal (Oklahoma State)Lambert field goal (Texas Tech)Alford kickoff return (Kansas)Lambert field goal (Towson)Alford kickoff return (Texas A&M)Alford kickoff return (Texas A&M)Alford kickoff return (Texas Tech)Lambert field goal (Iowa StateLambert field goal (Texas A&M)Lambert field goal (Texas A&M)Shell kickoff return (Towson)Shell kickoff return (Baylor)Alford kickoff return (Alabama)Alford kickoff return (Maryland)Shell kickoff return (Maryland)Shell kickoff return (Maryland)Lambert field goal (Kansas State)Lambert field goal (Baylor)Alford kickoff return (Iowa State)Lambert field goal (TCU)
39/FG	ambert field goal (Oklahoma State)Lambert field goal (Texas Tech)Alford kickoff return (Kansas)Lambert field goal (Towson)Alford kickoff return (Texas A&M)Alford kickoff return (Texas A&M)Alford kickoff return (Texas Tech)Lambert field goal (Iowa StateLambert field goal (Texas A&M)Lambert field goal (Texas A&M)Lambert field goal (Texas A&M)Shell kickoff return (Towson)Shell kickoff return (Baylor)Alford kickoff return (Alabama)Alford kickoff return (Maryland)Shell kickoff return (Maryland)Lambert field goal (Kansas State)Lambert field goal (Baylor)Lambert field goal (TCU)Alford kickoff return (Howa State)Lambert field goal (TCU)
39/FG	ambert field goal (Oklahoma State)Lambert field goal (Texas Tech)Alford kickoff return (Kansas)Lambert field goal (Towson)Alford kickoff return (Texas A&M)Alford kickoff return (Texas A&M)Alford kickoff return (Texas Tech)Lambert field goal (Iowa StateLambert field goal (Texas A&M)Lambert field goal (Oklahoma)Lambert field goal (Texas A&M)Thompson punt return (Towson)Shell kickoff return (Baylor)Alford kickoff return (Alabama)Alford kickoff return (Maryland)Lambert field goal (Kansas State)Lambert field goal (Kansas State)Lambert field goal (Kansas State)Lambert field goal (TCU)
39/FG	ambert field goal (Oklahoma State)Lambert field goal (Texas Tech)Alford kickoff return (Kansas)Lambert field goal (Towson)Alford kickoff return (Texas A&M)Alford kickoff return (Texas A&M)Alford kickoff return (Texas Tech)Lambert field goal (Iowa StateLambert field goal (Texas A&M)Lambert field goal (Texas A&M)
39/FG	ambert field goal (Oklahoma State)Lambert field goal (Texas Tech)Alford kickoff return (Kansas)Lambert field goal (Towson)Alford kickoff return (Texas A&M)Alford kickoff return (Texas A&M)Alford kickoff return (Texas Tech)Lambert field goal (Iowa StateLambert field goal (Texas A&M)Lambert field goal (Texas A&M)Thompson punt return (Towson)Shell kickoff return (Baylor)Alford kickoff return (Alabama)Alford kickoff return (Maryland)Shell kickoff return (Maryland)Lambert field goal (Kansas State)Lambert field goal (Kansas State)Lambert field goal (TCU)
39/FG	ambert field goal (Oklahoma State)Lambert field goal (Texas Tech)Alford kickoff return (Kansas)Lambert field goal (Towson)Alford kickoff return (Texas A&M)Alford kickoff return (Texas A&M)Alford kickoff return (Texas Tech)Lambert field goal (Iowa StateLambert field goal (Texas A&M)Lambert field goal (Oklahoma)Lambert field goal (Texas A&M)Shell kickoff return (Towson)
39/FG	ambert field goal (Oklahoma State)Lambert field goal (Texas Tech)Alford kickoff return (Kansas)Lambert field goal (Towson)Alford kickoff return (Texas A&M)Alford kickoff return (Texas A&M)Alford kickoff return (Texas Tech)Lambert field goal (Iowa StateLambert field goal (Texas A&M)Lambert field goal (Oklahoma)
39/FG	ambert field goal (Oklahoma State)Lambert field goal (Texas Tech)Alford kickoff return (Kansas)Lambert field goal (Towson)Alford kickoff return (Texas A&M)Alford kickoff return (Texas A&M)Alford kickoff return (Texas Tech)Lambert field goal (Iowa StateLambert field goal (Texas A&M)Lambert field goal (Oklahoma)Lambert field goal (Texas A&M)Shell kickoff return (Towson)
39/FG	ambert field goal (Oklahoma State)Lambert field goal (Texas Tech)Alford kickoff return (Kansas)Lambert field goal (Towson)Alford kickoff return (Texas A&M)Alford kickoff return (Texas A&M)Alford kickoff return (Texas Tech)Lambert field goal (Iowa StateLambert field goal (Texas A&M)Lambert field goal (Texas A&M)

### West Virginia Opponent's 20-Yard Plays in 2014

74	_
V.	

Offense	
77/TD	Diggs pass from Brown (Maryland)
76/TD	Lauderdale pass from Webb (Texas Tech)
75/TD	Brown rush (Maryland)
	Stockton rush (Texas Tech)
	Goodley pass from Petty (Baylor)
54	Lockett pass from Waters (Kansas State)
	Sheperd rush (Oklahoma State)
49	Trujillo pass from Waters (Kansas State)
	Gray pass from Boykin (TCU)
	Reynolds pass from Allen (Texas A&M)
	Grant pass from Webb (Texas Tech)
	Coleman pass from Petty (Baylor)
	Listenbee pass from Boykin (TCU)
	Gray rush (Texas)
	Williams pass from Allen (Texas A&M)
	Long pass from Brown (Maryland)
39/TD	Gray rush (Texas)
39	.Montgomery pass from Richardson (Iowa State)
39	Carson rush (Texas A&M)
38	White pass from Sims (Alabama)
	Perine rush (Oklahoma)
	Washington pass from Garman (Oklahoma State)
37	Brown rush (Maryland)
	Shepard pass from Knight (Oklahoma)
	Ross rush (Oklahoma)
	Lauderdale pass from Webb (Texas Tech)
32	
	Shepard pass from Knight (Oklahoma)
	Lockett pass from Waters (Kansas State)
30	
	Ecby pass from Richardson (lowa State)
	Lazard pass from Richardson (Iowa State)
	Lockett pass from Waters (Kansas State)
	Yeldon rush (Alabama)
	Green rush (TCU)
	Brown rush (Texas)
24	
	Dessenberg pass from Frazier (Towson)
	Linwood rush (Baylor)
23	Young pass from Knight (Oklahoma)
	Catalon rush (TCU)
	Jones pass from Sims (Alabama)
22	Perine rush (Oklahoma)
	Johnson rush (Texas)
22	Kennedy pass from Alleh (Texas A&M)
21	Sims rush (Alabama)
21	Perine rush (Oklahoma)
21	Boykin rush (TCU)
21	Sexton pass from Waters (Kansas State)
21	Sexton pass from Waters (Kansas State)
	Seals-Jones pass from Allen (Texas A&M)
	Kennedy pass from Allen (Texas A&M)
	Wilkens pass from Brennan (Towson)
20	Carson pass from Allen (Texas A&M)

Defense	
29	Johnson interception return (Kansas)
29	Hackett interception return (TCU)
21	Evans interception return (Kansas State)

Special Teams	
100/TD	Ross kickoff return (Oklahoma)
	Harwell punt return (Kansas)
	Likely punt return (Maryland)
	Griffith field goal (Alabama)
46/FG	Craddock field goal (Maryland)
45/FG	Griffith field goal (Alabama
	McCrane field goal (Kansas State)
	ockett punt return (Kansas State)
	Hunnicutt field goal (Oklahoma)
	Griffith field goal (Alabama)
	Craddock field goal (Maryland)
40/FGGi	rogan field goal (Oklahoma State)
	Rose field goal (Texas)
	Lewis kickoff return (Towson)
	Callahan field goal (Baylor)
	McCrane field goal (Kansas State)
	Netten field goal (lowa State)
	Shepherd kickoff return (Kansas)
	Fuller kickoff return (Baylor)
33W	/illiams 33 kickoff return (Texas A&M)
	McCrane field goal (Kansas State)
	Ross kickoff return (Oklahoma)
31	Shepherd kickoff return (Kansas)
	Williams kickoff return (Texas A&M)
	Craddock field goal (Maryland)
30	Grant kickoff return (Texas Tech)
	perd kickoff return (Oklahoma State)
	Noil kickoff return (Texas A&M)
	Shepherd kickoff return (Kansas)
	Griffith field goal (Alabama)Jones kickoff return (Alabama)
26/EG	Lambo field goal (Texas A&M)
2 <b>5</b> / <b>FG</b>	Jones Kickoff return (Alabama)
	Joseph kickoff return (Towson)
	Bustin field goal (Texas Tech)
	Hawthorne kickoff return (Baylor)
	Jones kickoff return (Alabama)
	Jones kickoff return (Alabama)
	Lewis kickoff return (Towson)
	Stockton kickoff return (Texas Tech)
	Lockett kickoff return (Kansas State)
24	West kickoff return (Iowa State)
	Williams kickoff return (Texas A&M)
	Joseph kickoff return (Towson)
	Diggs kickoff return (Maryland)
22/FG	McCrane field goal (Kansas State)
	Noil kickoff return (Texas A&M)
	Diggs kickoff return (Maryland)
	Bustin field goal (Texas Tech)
	Fullor kickoff voture (Paulor)
20	



### West Virginia's 2014 Scoring Drives

Opponent		Yds	Time	Result
Alabama	14	79	4:02	Lambert 20 FG
Alabama	9	75	2:13	White 19 pass from Trickett
Alabama	0	0	0:00	Alford 100 kickoff return
Alabama	9	66	2:37	Lambert 42 FG
Alabama	9	51	2:50	Lambert 41 FG
Towson	13	68	4:04	Smallwood 1 rush
Towson	8	46	3:19	Lambert 19 FG
Towson	9	44	3:01	Shell 2 rush
Towson	8	64	2:21 2:44	Alford 1 pass from Trickett
Towson	8	55		Trickett 5 rush
Towson	<u>6</u> 0	75	1:42	Thompson 19 pass from Trickett
Towson	5	<u>0</u> 45	0:00	Team Safety
Towson Towson	<u></u>	<del>45</del> 59	2:07 5:03	Crest 4 rush Buie 3 rush
Maryland	10	75	3:27	Shell 1 rush
Maryland	6	80	1:55	Alford 43 pass from Trickett
Maryland	3	49	0:36	White 44 pass from Trickett
Maryland Maryland	<u></u>	89	2:16	Alford 36 pass from Trickett
Maryland	0	0	0:00	Team Safety
Maryland	8	56	2:31	Shorts 11 pass from Trickett
Maryland	13	65	2:35	Lambert 47 FG
Oklahoma	4	80	1:19	White 68 pass from Trickett
Oklahoma	6	18	1:27	Lambert 54 FG
Oklahoma	6	75	1:13	Alford 30 pass from Trickett
Oklahoma	5	55	1:48	Shell 5 rush
Oklahoma	7	41	2:33	Lambert 31 FG
Oklahoma	8	75	2:18	Smith 11 rush
Kansas	6	40	1:50	Lambert 42 FG
Kansas	9	59	2:51	Lambert 25 FG
Kansas	5	26	1:00	Lambert 43 FG
Kansas	3	75	1:10	White 63 pass from Trickett
Kansas	6	60	1:50	Shell 1 rush
Kansas	6	44	1:01	Lambert 53 FG
Kansas	0	0	0:00	Alford 94 kickoff return
Texas Tech	12	43	4:18	Lambert 42 FG
Texas Tech	9	75	2:32	Shell 12 rush
Texas Tech	12	44	3:29	Lambert 38 FG
Texas Tech	2	65	0:24	Thompson 56 pass from Trickett
<u>Texas Tech</u>	7	75	1:37	White 26 pass from Trickett
Texas Tech	7	78	2:37	Shell 1 rush
Texas Tech	8	42	0:52	Lambert 55 FG
Baylor	7	81	1:50	White 36 pass from Trickett
Baylor	6	74	2:44	Buie 1 rush
Baylor	5	66	1:36	Smith 9 rush
Baylor	10	54	2:56	Lambert 54 FG
Baylor	7	50	3:02	Lambert 24 FG
Baylor	4	68	1:07	White 12 pass from Trickett
Baylor	9	78	2:22	Alford 39 pass from Trickett
Oklahoma St.	5	62	1:50	White 19 pass from Trickett
Oklahoma St.	3	90	1:20	Alford 79 pass from Trickett
Oklahoma St.	7	32	1:32	Lambert 39 FG
Oklahoma St.		43	4:20	Lambert 43 FG
Oklahoma St.	0	0	0:00	Henry 52 interception return
Oklahoma St.	10	40	0:09	Smith 40 rush
TCU TCU	10 14	75 51	4:00 4:17	Alford 23 pass from Trickett Lambert 21 FG
TCU	14 4	<u> </u>	2:27	Lambert 44 FG
TCU	<del>4</del> 7	<del>4</del> 79	2:27	Smith 5 rush
TCU	0	0		Chestnut 25 fumble return
TCU	5	52	0:00 2:22	Lambert 23 FG
Texas	9	40	3:17	Lambert 22 FG
Texas	<u>9</u> 14	75	4:37	Smith 9 rush
Texas	4	80	1:10	Smallwood 3 rush
Kansas State	12	44	4:44	Lambert 47 FG
Kansas State	8	79	2:59	White 7 pass from Howard
ransas state		, ,	2.27	Time / pass noni noward

Opponent	Plays	Yds	Time	Result
Kansas State	6	80	2:03	Alford 53 pass from Howard
Kansas State	11	46	1:48	Lambert 25 FG
Iowa State	6	76	2:10	Shell 54 rush
Iowa State	5	78	1:49	Alford 29 pass from Howard
Iowa State	7	74	1:36	Alford 4 pass from Howard
Iowa State	7	15	1:29	Lambert 46 FG
Iowa State	10	58	1:09	Lambert 32 FG
Iowa State	6	75	2:08	Shorts 15 pass from Howard
Iowa State	8	38	2:43	Lambert 43 FG
Texas A&M	10	56	3:58	Lambert 32 FG
Texas A&M	5	58	1:32	Alford 45 pass from Howard
Texas A&M	0	0	0:00	Dillon 35 interception return
Texas A&M	6	66	1:20	Lambert 40 FG
Texas A&M	2	52	0:30	White 49 pass from Howard
Texas A&M	10	62	2:34	Lambert 31 FG
Texas A&M	9	91	1:47	Wellman 4 pass from Howard

## West Virginia Opponents 2014 Scoring Drives

Y

Opponent Alabama	Plays 7	<b>Yds</b> 45	<b>Time</b> 2:40	Result Griffith 47 FG
Alabama	14	95	6:57	Yeldon 15 rush
Alabama	13	88	6:20	Yeldon 1 rush
Alabama	7	50	1:31	Griffith 41 FG
Alabama	6	70	1:50	Henry 19 rush
Alabama	9	64	3:27	Griffith 27 FG
<u>Alabama</u>	11	60	4:16	Griffith 45 FG
Maryland	10	49	2:39	Craddock 46 FG
Maryland	11	52	3:15	Craddock 41 FG
Maryland		<u>77</u>	0:11	Diggs 77 pass from Brown
<u>Maryland</u>	<u>4</u> 1	<u>51</u>	0:44	Veii 26 pass from Rowe
Maryland Maryland	4	75 3	0:14 1:45	Brown 75 rush Craddock 30 FG
Maryland	0	0	0:00	Likely 69 punt return
Oklahoma	13	70	5:15	Hunnicutt 42 FG
Oklahoma	5	75	2:02	Neal 4 pass from Knight
Oklahoma	9	75 75	4:36	Perine 2 rush
Oklahoma	0	0	0:00	Ross 100 kickoff return
Oklahoma	7	75	2:38	Perine 9 rush
Oklahoma	9	74	3:25	Perine 5 rush
<u>Oklahoma</u>	7	65	4:21	Perine 19 rush
Kansas	5	18	1:24	Avery 4 rush
Kansas	0	0	0:00	Harwell 76 punt return
Texas Tech	8	74	3:05	Lauderdale 34 pass from Webb
Texas Tech	2	70	1:05	Lauderdale 76 pass from Webb
Texas Tech	6	76	2:29	Grant 43 pass from Webb
Texas Tech	12	71	3:02	Bustin 21 FG
Texas Tech		29	1:48	Bustin 25 FG
Texas Tech	1	65 7	0:24 0:03	Stockton 69 rush
<u>Baylor</u> Bavlor	8	41	2:10	Coleman 7 pass from Petty Callahan 38 FG
Baylor	8	20	2:29	Callahan 34 FG
Baylor	6	75	2:31	Goodley 63 pass from Petty
Bavlor	9	92	3:51	Linwood 1 rush
Oklahoma St.		32	1:32	Brogan 40 FG
Oklahoma St		89	1:39	Johnson 8 pass from Garman
TCU	6	83	2:06	Grav 47 pass from Bovkin
TCU	5	27	1:24	Boykin 2 rush
TCU	3	28	1:24	Catalon 23 rush
TCU	8	51	3:47	Catalon 6 rush
TCU	7	56	2:07	Oberkrom 37 FG
Texas	11	90	6:01	Swaim 2 pass from Swoopes
<u>Texas</u>	3	52	1:17	Gray 39 rush
<u>Texas</u>	3	78	0:55	Gray 2 rush
<u>Texas</u>	4	1	0:56	Rose 39 FG
<u>Texas</u>	<u>0</u> 1	<u> </u>	0:00	Team Safety Grav 15 rush
Texas Kansas State	8	49	0:05 4:04	•
Kansas State	8	65	3:45	Robinson 7 pass from Waters McCrane 36 FG
Kansas State	0	0	0:00	Lockett 43 punt return
Kansas State	7	61	2:34	McCrane 44 FG
Kansas State	6	14	3:05	McCrane 19 FG
Kansas State	9	49	4:31	McCrane 32 FG
lowa State	8	80	3:02	Wimberly 3 rush
lowa State	11	68	5:20	Wimberly 5 pass from
				Richardson
lowa State	3	37	1:38	Ecby 29 pass from Richardson
lowa State	14	54	5:53	Netten 34 FG
Texas A&M	11	44	0:09	Reynolds 44 pass from Allen
Texas A&M	11	89	3:16	Williams 40 pass from Allen
Texas A&M	6	60	2:14	Kennedy 11 pass from Allen
Texas A&M	12	90	3:24	Allen 14 rush
Texas A&M	7	57	2:27	Lambo 26 FG
Texas A&M	6	54	2:46	Williams 18 rush (Lambo kick)
Texas A&M	11	73	4:40	Kennedy 9 pass from Allen



#### **2014 Mountaineer ROSTER**

No	Name	Pos.	Ht.	Wt.	CI.	Evn	Hometown/High School/Previous College
1 1	Shelton Gibson	WR	5-11	190	r-Fr.	<b>Exp.</b> SQ	Cleveland Heights, Ohio/Cleveland Heights
2	Brandon Golson	LB	6-2	228	Sr.	1vl	St. Matthews, S.C./Calhoun County/Georgia Military
2	Dreamius Smith	RB	6-0	217	Sr.	1vl	Wichita, Kan./Wichita Heights/Butler CC
3	Skyler Howard	QB	6-0	206	So.	JC	Fort Worth, Texas/Brewer/Riverside City College
4	Shaquille Riddick	DL	6-6	242	Sr.	TR	Akron, Ohio/Buchtel/Gardner-Webb
4	Wendell Smallwood	RB	5-11	200	So.	1vl	Wilmington, Del./Eastern Christian
5	Mario Alford	WR	5-9	177	Sr.	1vl	Greenville, Ga./Greenville/Georgia Military
6	Dravon Henry	S	5-11	198	Fr.	HS	Aliquippa, Pa./Aliquippa
6	Daikiel Shorts	WR	6-1	198	So.	1vl	Clayton, N.J./Eastern Christian
7	Rushel Shell	RB	5-10	215	r-So.	SQ	Hopewell, Pa./Aliquippa/Pitt
7	Daryl Worley	CB	6-1	199	So.	1vl	Philadelphia, Pa./William Penn Charter
8	Karl Joseph	S	5-11	196	Jr.	2vl	Orlando, Fla./Edgewater
8	Donte Thomas-Williams	RB	6-1	232	Fr.	HS	Durham, N.C./Hillside
9	KJ Dillon	S	6-1	206	Jr.	2vl	Apopka, Fla./Apopka
9	Clint Trickett	QB	6-2	186	r-Sr.	1vl	Tallahassee, Fla./North Florida Christian/Florida State
10	Nana Twum Agyire	CB	6-0	194	r-Jr.	SQ	Chevy Chase, Md./Bethesda
10	Jordan Thompson	WR	5-7	165	Jr.	2vl	Katy, Texas/Katy
11	Kevin White	WR	6-3	210	Sr.	1vl	Plainfield, N.J./Emmaus/Lackawanna College
12	Thane Hoffman	WR	5-9	170	Fr.	HS	Richwood, Ohio/North Union
12	Khairi Sharif	CB	5-8	178	Jr.	JC	Houston, Texas/Bellaire/Cisco JC
13	Andrew Buie	RB	5-9	185	r-Jr.	2vl	Jacksonville, Fla./Trinity Christian
14	Paul Millard	QB	6-2	222	Sr.	1vl	Flower Mound, Texas/Flower Mound
14	Ricky Rumph	CB	5-11	184	Jr.	2vl	Daytona Beach, Fla./Mainland
15	Logan Moore	QB	5-11	198	r-Sr.	1vl	Fairmont, W.Va./Fairmont Senior/Fairmont State
16	Terrell Chestnut	CB	5-10	190	r-Jr.	2vl	Pottstown, Pa./Pottsgrove
16	William Crest Jr.	QB	6-2	214	Fr.	HS	Baltimore, Md./Dunbar
17	Al-Rasheed Benton	LB	6-1	225	r-Fr.	SQ	Newark, N.J./Shabazz
17	Storm McPherson	QB	6-1	206	r-Fr.	SQ	Princeton, W.Va./Princeton
18	Marvin Gross	S	6-3	205	So.	1vl	Baltimore, Md./Dunbar
18	Austin Hensley	QB	6-2	185	Fr.	HS	Hurricane, W.Va./Hurricane
18	Brandan Rivers	S	6-0	180	Fr.	JS	Hubbard, Ohio/Hubbard
19	Chris Davis	CB	5-8	185	r-So.	TR	Austintown, Ohio/Kentucky
19	KJ Myers	WR	6-2	195	r-Jr.	1vl	Jacksonville, Fla./First Coast
20	Edward Muldrow	LB	6-3	205	Jr.	SQ	Snellville, Ga./South Gwinnett/Copiah-Lincoln CC
21	Mark Ellis	CB	5-11	165	Fr.	HS	Williamstown, N.J./Williamstown
22	Jarrod Harper	S	6-0	207	r-So.	1vl	Frostburg, Md./Mountain Ridge
22	Mike Molina	K	5-9	172	r-Fr.	SQ	Hurricane, W.Va./Hurricane
23	Jacky Marcellus	WR	5-8	178	r-Fr.	SQ	Immokalee, Fla./Immokalee
23	Keishawn Richardson	CB	5-10	176	r-Jr.	JC	Putnam City, Okla./Putnam City/NE Oklahoma A&M
23	,	RB	6-0	225	R-Jr.	SQ	Bridgeport, Ohio
24	Jeremy Tyler	S	5-11	202	So.	1vl	Lithonia, Ga./Martin Luther King
25	Dayron Wilson	S	5-10	199	r-Jr.	SQ	Woodbridge, Va./Garfield/Lackawanna College
26	Scott Levine	K	5-11	196	r-Fr.	SQ	Clarksburg, W.Va./Robert C. Byrd
27	Daejuan Funderburk	S	6-1	180	Fr.	HS	Washington, D.C./Friendship Collegiate
27	Jaylon Myers Maurice Zereoue	CB RB	6-2 5-8	195	r-Jr.	JC SQ	North Augusta, S.C./Hutchinson CC Hempstead, N.Y./Hempstead/Potomac State
27			5-6 6-1	200	r-Sr.		Huntington, W.Va./Spring Valley
28	Elijah Wellman	TE/FB RB	5-9	238 181	r-Fr. r-Jr.	SQ 2vl	Pearland, Texas/Pearland
29 30	Dustin Garrison Justin Arndt	LB	5-9 5-11	216	r-So.	1vl	Martinsburg, W.Va./Martinsburg
31	Isaiah Bruce	LB	6-3	234	r-30. r-Jr.	2vl	Jacksonville, Fla./Providence
31	Prentice Tillman	RB	5-9	175	Fr.	HS	Houston, Texas/North Shore
33	Jared Barber	LB	6-0	234	Sr.	3vl	Mocksville, N.C./Davie
33	Hunter Brown	LB	6-1	220	Fr.	HS	Pembroke Pines, Fla./Cypress Bay
33	Curtis Smelley	LB	6-0	225	r-Jr.	SQ	Bridgeport, Ohio
34	Ishmael Banks	CB	6-0	184	r-Sr.	3vl	Richmond, Va./Varina/Hargrave Military Academy
35	Nick Kwiatkoski	LB	6-2	236	r-Jr.	2vl	Bethel Park, Pa./Bethel Park
36	Shaq Petteway	LB	6-0	228	r-Jr.	2vi 2vl	Steubenville, Ohio/Steubenville
37		LB	6-2	223	r-Sr.	2vl	Shinnston, W.Va./Bridgeport
38	Shane Commodore	S	6-1	201	r-Fr.	SQ	Morgantown, W.Va./Morgantown
38	Nana Kyeremeh	CB	5-10	190	r-So.	1vl	Worthington, Ohio/Thomas Worthington
38	Cameron Nash	RB	5-10 5-6	180	r-50. r-Fr.	SQ	Piscataway, N.J./Piscataway
38	Chris Parry	WR	5-9	162	Fr.	HS	Niles, Ohio/Niles
39	Malik Greaves	S	6-2	208	r-Fr.	SQ	Jacksonville, Fla./Sandalwood
37	main dicaves	5	0 2	200		34	Jackson ville, i lai, Janaan vood

@WVUFootball | @WVUSports | #HailWV

#### **2014 Mountaineer ROSTER**

YV
<b>.</b>

No	Name	Pos	Ht.	Wt.	CI.	Evn	Hamataum/High School/Provings Callago
39	Chai Smith	<b>Pos.</b> WR	<b>пі.</b> 5-10	200	r-So.	<b>Exp.</b> SQ	Hometown/High School/Previous College Warminster, Pa./William Tennent
41	Alex Brooks	LB	5-10 5-11	226	r-Fr.	SQ	Cleveland, Ohio/Mayfield
42	Garrett Hope	TE/FB	6-2	245	Jr.	2vl	The Woodlands, Texas/The Woodlands
43	Sean Walters	LB	6-1	222	r-So.	1vl	Hollywood, Fla./Hallandale
44	Hodari Christian	LB	6-0	223	r-Fr.	SQ	McKeesport, Pa./McKeesport
45	Eric Kinsey	DL	6-2	272	Jr.	2vl	Miami, Fla./Miami Northwestern
45	Nolan Ross	P	6-3	180	Fr.	HS	Strongsville, Ohio
46	Nick Meadows	LS	5-11	219	r-Fr.	SQ	Williamstown, W.Va./Williamstown
47	Billy Kinney	K/P	6-4	211	Fr.	HS	Morgantown, W.Va./University
47	Jewone Snow	LB	6-1	236	r-Sr.	2vl	Canton, Ohio/Canton McKinley
48	Michael Molinari	H/P	6-2	209	r-Sr.	3vl	Parkersburg, W.Va./Parkersburg South
49	Darrien Howard	DL	6-1	286	So.	1vl	Dayton, Ohio/Chaminade-Julienne
50	Yodny Cajuste	DL	6-5	266	Fr.	HS	Hollywood, Fla./Miramar
52		LB	5-11	212	r-Sr.	SQ	Princeton, W.Va./Princeton
53	Xavier Preston	LB	6-2	230	Fr.	HS	Jensen Beach, Fla./Jensen Beach
57	Adam Pankey	OL	6-5	302	r-So.	1vl	Hamilton, Ohio/Hamilton
58	Amanii Brown	OL	6-4	295	Fr.	HS	Morgantown, W.Va./Morgantown
59	Stone Underwood	OL	6-3	298	r-Jr.	SQ	Brookhaven, Miss./Brookhaven/Copiah-Lincoln CC
60	Zack Johnson	OL	6-3	291	r-Fr.	SQ	Crawley, W.Va./Greenbrier West
63	Michael Calicchio	OL	6-9	330	r-Sr.	1vl	Brooklyn, N.Y./Xaverian/C.W. Post
64	Mark Glowinski	OL	6-5	312	r-Sr.	1vl	Wilkes-Barre, Pa./GAR Memorial/Lackawanna College
65	Tyler Orlosky	OL	6-4	301	r-So.	1vl	Cleveland, Ohio/St. Edward
66	Jonathan Haynes	OL	6-5	290	Fr.	HS	Bowie, Md./Annapolis Area Christian
67	Quinton Spain	OL	6-4	332	r-Sr.	3vl	Petersburg, Va./Petersburg
68	Dontae Angus	DL	6-6	320	Fr.	HS	Philadelphia, Pa./Martin Luther King
69	Tony Matteo	OL	6-4	296	r-So.	SQ	Clinton, Ohio/Manchester
70	Brandon Jackson	DL	6-3	345	r-Sr.	SQ	Euclid, Ohio/St. Edward
71	Tyler Tezeno	OL	6-3	305	r-Fr.	SQ	Houston, Texas/Klein Collins
72		OL	6-2	270	r-Fr.	SQ	Centreville, Va./Centreville
74	Sylvester Townes	OL	6-6	288	Jr.	JC	Memphis, Tenn./Germantown/Coahoma CC
77	Marcell Lazard	OL	6-6	306	r-Fr.	SQ	Bloomfield, N.J./Bloomfield
78	Marquis Lucas	OL	6-4	314	r-Jr.	1vl	Miami, Fla./Miami Central
79	Grant Lingafelter	OL	6-5	304	r-Fr.	SQ	Chagrin Falls, Ohio/Chagrin Falls
80	Koi Turner	WR	6-0	180	Fr.	HS	Hurricane, W.Va./Dublin-Coffman
81	Vernon Davis Jr.	WR	5-9	173	r-So.	SQ	Miami, Fla./Coral Reef/Miami
82	Devonte Mathis	WR	6-1	210	r-So.	1vl	Miami, Fla./Miramar
84	Lamar Parker	WR	5-8	164	Fr.	HS	Miami, Fla./Booker T. Washington
85	Ricky Rogers	WR	6-1	201	Fr.	HS	Monroeville, Pa./Gateway
86	Josh Lambert	K	5-11	215	r-So.	1vl	Garland, Texas/Garland
87	John DePalma	LS TE (ED	6-5	247	Jr.	2vl	Cumming, Ga./Pinecrest Academy
88	Cody Clay	TE/FB	6-4	262	r-Jr.	2vl	Alum Creek, W.Va./George Washington
89	Russell Haughton-James	OL	6-6	290	r-Jr.	1vl	Plantation, Fla./American Heritage
90	C.J. Maduewesi	DL	6-9	230	R-So.	HS	Bronx, N.Y./Chrisland
91	D.J. Carozza	DL	5-11	288	r-Fr.	SQ 1.d	Parkersburg, W.Va./Parkersburg
91	Nick O'Toole Jon Lewis	Р	6-4	223	Jr.	1vl	Corona, Calif./Mater Dei/Fullerton College
		DL DL	6-2 6-4	250 294	r-Fr. r-Jr.	SQ	Morgantown, W.Va./University Centerville, Ohio/Centerville
93 94	Kyle Rose Austin Fields	DL	6-4 6-0	29 <del>4</del> 271	Fr.	2vl HS	Belle Vernon, Pa./Belle Vernon
	Christian Brown	DL	6-2		r-So.	1vl	
95 96	Darren Arndt	DL	6-2 6-3	285 248	r-50. r-Jr.	SQ	Fort Myers, Fla./Bridgeton Martinsburg, W.Va./Martinsburg
96 96	Jaleel Fields	DL	6-3 6-1	2 <del>4</del> 8 275	r-Jr. Fr.	SQ HS	Aliquippa, Pa./Aliquippa
90	Noble Nwachukwu	DL	6-1 6-2	265	r-So.	пэ 1vl	Wylie, Texas/Wylie
98	Tyree Owens	DL	6-2 6-3	264	1-30. Fr.	HS	Oviedo, Fla./Oviedo
99	Dontrill Hyman	DL	6-4	288	Sr.	1vl	Warsaw, N.C./Warsaw/Hinds CC
,,	2011tilli i Tyrriuri	J.	0 7	200	٠١.	. VI	Transavi, IN.C., Warsavi, I illias CC

## West Virginia University West Virginia Game Results (as of Jan 16, 2015) All games

			Overall	Conference		
Date	Opponent	Score	Record	Record	Time	Attend
Aug 30, 2014 vs	#2 Alabama	23-33 L	0- 1- 0	0- 0- 0	3:29	70502
Sep 06, 2014	TOWSON W	54-0	1- 1- 0	0- 0- 0	3:12	56414
Sep 13, 2014 at	Maryland W	40-37	2- 1- 0	0- 0- 0	3:40	48154
* Sep 20, 2014	#4 OKLAHOMA	33-45 L	2- 2- 0	0- 1- 0	3:46	61908
* Oct 04, 2014	KANSAS W	33-14	3- 2- 0	1- 1- 0	3:35	52164
* Oct 11, 2014 at	Texas Tech W	37-34	4- 2- 0	2- 1- 0	3:42	58502
* Oct 18, 2014	#4 BAYLOR W	41-27	5- 2- 0	3- 1- 0	3:59	60758
* Oct 25, 2014 at	Oklahoma State W	34-10	6- 2- 0	4- 1- 0	3:22	59124
* Nov. 1, 2014	#10 TCU	30-31 L	6- 3- 0	4- 2- 0	3:26	61190
* Nov 08, 2014 at	Texas	16-33 L	6- 4- 0	4- 3- 0	3:29	95714
* Nov 20, 2014	#12 KANSAS STATE	20-26 L	6- 5- 0	4- 4- 0	3:41	47683
* Nov 29, 2014 at	Iowa State W	37-24	7- 5- 0	5- 4- 0	3:28	50059
Dec 29, 2014 vs	Texas A&M	37-45 L	7- 6- 0	5- 4- 0	3:59	51282

<sup>\* -</sup> Big 12 Conference Game

<sup>^ -</sup> Liberty Bowl, Memphis, Tenn.

			FIRST I	OOWNS		RUSHING	PASSING		TOTAL OFFENSE	Return	Turn-
Opponent	Score	Total	Rush	Pass	Pen	Number-Yards	Comp-Att-Int	Yards	Plays-Yards	Yards	Overs
		/	/	/	/	/	/	/	/	/	/
Alabama	23-33	22/30	5/13	17/14	0/3	24-28 / 49-288	29-45- 0 / 24-33- 1	365/250	69-393 / 82-538	155/98	0/1
TOWSON	54-0	33/7	14/2	18/4	1/1	52-251 / 29-42	38-44- 0 / 8-24- 0	355/80	96-606 / 53-122	61/153	1/0
Maryland	40-37	33/16	13/5	18/11	2/0	59-183 / 27-163	37-49- 1 / 21-38- 1	511/284	108-694 / 65-447	124/132	4/1
OKLAHOMA	33-45	26/24	9/13	14/10	3/1	40-137 / 46-301	25-41- 2 / 17-30- 1	376/209	81-513 / 76-510	5/140	3/1
KANSAS	33-14	25/9	9/4	11/4	5/1	42-255 / 34-65	20-37- 1 / 13-28- 0	302/111	79-557 / 62-176	126/254	3/0
Texas Tech	37-34	29/23	11/7	14/14	4/2	50-249 / 38-217	28-44- 0 / 28-46- 1	301/348	94-550 / 84-565	58/53	1/1
BAYLOR	41-27	33/22	10/5	13/10	10/7	50-134 / 42-95	23-35- 1 / 16-37- 0	322/223	85-456 / 79-318	91/124	3/0
Oklahoma State	34-10	22/23	11/7	9/15	2/1	44-210 / 39-194	21-30- 0 / 21-41- 2	238/242	74-448 / 80-436	73/49	0/2
TCU	30-31	17/16	9/11	8/5	0/0	54-195 / 42-223	15-26- 2 / 12-30- 1	162/166	80-357 / 72-389	88/46	5/2
Texas	16-33	24/19	10/10	13/7	1/2	41-200 / 39-227	36-49- 1 / 11-29- 1	248/124	90-448 / 68-351	100/21	2/1
KANSAS STATE	20-26	27/18	9/0	14/16	4/2	37-123 / 29-1	27-48- 2 / 22-34- 1	310/400	85-433 / 63-401	151/146	4/2
Iowa State	37-24	25/22	9/8	15/12	1/2	38-285 / 40-135	21-41- 0 / 26-50- 2	285/275	79-570 / 90-410	92/58	2/2
Texas A&M	37-45	21/28	6/14	11/13	4/1	32-126 / 48-235	20-45- 0 / 22-35- 1	346/294	77-472 / 83-529	196/175	1/1

Note: Game totals are displayed in the format TEAM/OPPONENT for each category

# West Virginia University West Virginia Overall Team Statistics (as of Jan 16, 2015) All games

Team Statistics	WVU	OPP
SCORING	435	359
Points Per Game	33.5	27.6
Points Off Turnovers	81	183
FIRST DOWNS	337	257
Rushing	125	99
Passing	175	135
Penalty	37	23
RUSHING YARDAGE	2376	2186
Yards gained rushing	2708	2501
Yards lost rushing	332	315
Rushing Attempts	563	502
Average Per Rush	4.2	4.4
Average Per Game	182.8	168.2
TDs Rushing	18	20
PASSING YARDAGE	4121	3006
Comp-Att-Int	340-534-10	241-455-12
Average Per Pass	7.7	6.6
Average Per Catch	12.1	12.5
Average Per Game	317.0	231.2
TDs Passing	26	18
TOTAL OFFENSE	6497	5192
Total Plays	1097	957
Average Per Play	5.9	5.4
Average Per Game	499.8	399.4
KICK RETURNS: #-Yards	46-1101	49-1094
PUNT RETURNS: #-Yards	26-78	17-232
INT RETURNS: #-Yards	12-106	10-110
KICK RETURN AVERAGE	23.9	22.3
PUNT RETURN AVERAGE	3.0	13.6
INT RETURN AVERAGE	8.8	11.0
FUMBLES-LOST	28-19	13-2
PENALTIES-Yards	85-757	108-1072
Average Per Game	58.2	82.5
PUNTS-Yards	57-2383	91-3818
Average Per Punt	41.8	42.0
Net punt average	37.0	38.5
KICKOFFS-Yards	84-5158	75-4588
Average Per Kick	61.4	61.2
Net kick average	39.2	37.2
TIME OF POSSESSION/Game	29:53	30:07
3RD-DOWN Conversions	97/229	65/207
3rd-Down Pct	42%	31%
4TH-DOWN Conversions	10/22	7/23
4th-Down Pct	45%	30%
SACKS BY-Yards	20-140	31-228
MISC YARDS	0	22
TOUCHDOWNS SCORED	49	42
FIELD GOALS-ATTEMPTS	30-39	21-25
ON-SIDE KICKS	1-4	0-1
RED-ZONE SCORES	(40-50) 80%	(35-41) 85%
RED-ZONE TOUCHDOWNS	(26-50) 52%	(24-41) 59%
PAT-ATTEMPTS	(47-47) 100%	(42-42) 100%
ATTENDANCE	340117	311553
Games/Avg Per Game Neutral Site Games	6/56686	5/62311
neutral Site Games		2/60892

Score by Quarters	1st	2nd	3rd	4th	ОТ	Total
West Virginia	117	130	71	117	0	435
Opponents	82	130	91	56	0	359

# West Virginia University West Virginia Overall Individual Statistics (as of Jan 16, 2015) All games

Rushing	gp	att	gain		net	avg	td	lg	avg/g	Punt Returns	no.	yds	avg	td	lg
Shell, Rushel	12	176	823	35	788	4.5	7	54	65.7	Thompson, Jordan	12	52	4.3	0	30
Smallwood, Wendell	13	148	734	12	722	4.9	2	35	55.5	Davis, Vernon	7	18	2.6	0	16
Smith, Dreamius	13	80	462	11	451	5.6	5	62	34.7	Myers, Jaylon	2	-1	-0.5	0	0
Buie, Andrew	12	55	239	7	232	4.2	2	26	19.3	Alford, Mario	2	-11	-5.5	0	0
Howard, Skyler	4	22	172	32	140	6.4	0	24	35.0	Shell, Rushel	1	3	3.0	0	3
Garrison, D.	12	20	96	4	92	4.6	0	28	7.7	Worley, Daryl	1	-1	-1.0	0	0
Thompson, Jordan	13	6	44	7	37	6.2	0	29	2.8	Harper, Jarrod	1	18	18.0	0	0
Crest, William	1	5	33	6	27	5.4	1	13	27.0	Total	26	78	3.0	0	30
Alford, Mario	13	2	19	5	14	7.0	0	19	1.1	Opponents	17	232	13.6	3	76
Clay, Cody	13	1	4	0	4	4.0	0	4	0.3	! !					
Wellman, Elijah	12	2	4	0	4	2.0	0	2	0.3	Interceptions	no.	yds	avg	td	lg
TEAM	13	4	0	29		-7.2	0	0	-2.2	Dillon, KJ	3		11.7	1	35
Trickett, Clint	11	42	78	184	-106		1	14	-9.6	Worley, Daryl	3	13	4.3	0	9
Total	13	563	2708		2376	4.2	18	62		Henry, Dravon	2		26.5	1	52
Opponents	13	502	2501		2186	4.4			168.2	Rumph, Ricky	1	5	5.0	0	5
оррононко		002	200.	0.0				. 0	.00.2	Tonkery, Wes	1	0	0.0	0	0
Passing	gp	eff	ic com	n-att-in	nt n	ct	yds	td	lg avg/g	Joseph, Karl	1	0	0.0	0	0
Trickett, Clint	<u>9P</u> 11		32 281				285	18	79 298.6	Chestnut, Terrell	1	0	0.0	0	0
Howard, Skyler	4	138.2		-110-0	50		829	8	53 207.2	Total	12	106	8.8	2	52
Crest, William	1	89.7		3-4-0	75		7	0	9 7.0	Opponents	10		11.0	0	29
TEAM	13	0.0		)-1-0		.0	0	0	0 0.0	Орропона	10	110	11.0	U	2,
Total	13		32 340					26	79 317.0	Kick Returns	no.	yds	avg	td	lg
Opponents	13		24 241				006		77 231.2	Alford, Mario	26		28.6	2	100
Орроненка	13	110.2	LT ZTI	700-12	2 33	.0 3	000	10	11 231.2	Gibson, Shelton	13		19.2	0	42
Receiving	an	no.	yds	avq	td	la	avg	la.		Shell, Rushel	3		20.3	0	29
White, Kevin	<u>gp</u> 13	109	1447	13.3	10	lg 68	111.			Myers, KJ	1	8	8.0	0	8
Alford, Mario	13	65	945	14.5	11	79	72.			Thompson, Jordan	1		13.0	0	13
Thompson, Jordan	13	49	598	12.2	2	56	46.			Smallwood, Wendell	1	9	9.0	0	9
Smallwood, Wendell	13	31	326	10.5	0	50	25.			Buie, Andrew	1		17.0	0	17
Shorts, Daikiel	13	24	346	14.4	2	29	26.			Total	46	1101	23.9	2	100
Shell, Rushel	12	21	140	6.7	0	19	11.			Opponents	40	1094		1	100
Smith, Dreamius	13	11	41	3.7		13		. <i>1</i> .2		Opponents	49	1094	22.3	ı	100
· ·		7			0	42		.2 .2		Cumble Detume		مامير		لمة	la.
Buie, Andrew	12		74	10.6	0					Fumble Returns	no.	yds_	avg	td	lg 25
Clay, Cody	13	7	65	9.3	0	21		.0		Chestnut, Terrell	1	35	35.0	1	35
Gibson, Shelton	12	4	60	15.0	0	47		.0		Total	1	35	35.0	1	35
Myers, KJ	12	4	15	3.8	0	5	1.			Opponents	2	13	6.5	0	7
Wellman, Elijah	12	4	11	2.8	1	10	0.								
Davis, Vernon	10	2	38	19.0	0	26	3.								
Garrison, D.	12	2	15	7.5	0	13		.2							
Total	13	340	4121	12.1	26	79									
Opponents	13	241	3006	12.5	18	17	231.	.2							

## West Virginia University West Virginia Overall Individual Statistics (as of Jan 16, 2015) All games

Scoring	td	fg	kick	rush	rcv	pass	dxp	saf	pts
Lambert, Josh	-	30-39	45-45	-	-	-	-	-	135
Alford, Mario	13	-	-	-	-	-	-	-	78
White, Kevin	10	-	-	-	-	-	-	-	60
Shell, Rushel	7	-	-	-	-	-	-	-	42
Smith, Dreamius	5	-	-	-	-	-	-	-	30
Shorts, Daikiel	2	-	-	-	-	-	-	-	12
Buie, Andrew	2	-	-	-	-	-	-	-	12
Smallwood, Wendell	2	-	-	-	-	-	-	-	12
Thompson, Jordan	2	-	-	-	-	-	-	-	12
Crest, William	1	-	-	-	-	-	-	-	6
Trickett, Clint	1	-	-	-	-	0-2	-	-	6
Wellman, Elijah	1	-	-	-	-	-	-	-	6
Henry, Dravon	1	-	-	-	-	-	-	-	6
Dillon, KJ	1	-	-	-	-	-	-	-	6
Chestnut, Terrell	1	-	-	-	-	-	-	-	6
TEAM	-	-	-	-	-	-	-	2	4
Molina, Mike	-	-	2-2	-	-	-	-	-	2
Total	49	30-39	47-47	-	-	0-2	-	2	435
Opponents	42	21-25	42-42	-	-	-	-	1	359

Total Offense	g	plays	rush	pass	total	avg/g
Trickett, Clint	11	461	-106	3285	3179	289.0
Howard, Skyler	4	132	140	829	969	242.2
Shell, Rushel	12	176	788	0	788	65.7
Smallwood, Wendell	13	148	722	0	722	55.5
Smith, Dreamius	13	80	451	0	451	34.7
Buie, Andrew	12	55	232	0	232	19.3
Garrison, D.	12	20	92	0	92	7.7
Thompson, Jordan	13	6	37	0	37	2.8
Crest, William	1	9	27	7	34	34.0
Alford, Mario	13	2	14	0	14	1.1
Wellman, Elijah	12	2	4	0	4	0.3
Clay, Cody	13	1	4	0	4	0.3
TEAM	13	5	-29	0	-29	-2.2
Total	13	1097	2376	4121	6497	499.8
Opponents	13	957	2186	3006	5192	399.4

Field Goals	fg pct. 01-19 20-2	9 30-39 40-49 50-99 lg blk
Lambert, Josh	30-39 76.9 1-1 7-7	6-7 12-19 4-5 55 2
FG Sequence	West Virginia	Opponents
Alabama	(20),47,(42),(41)	(47),(41),(27),(45)
Towson	(19),34	-
Maryland	43,(47)	(46),(41),(30)
Oklahoma	(54),(31)	(42)
Kansas	(42),(25),(43),47,(53)	-
Texas Tech	(42),(38),47,(55)	(21),(25)
Baylor	(54),(24)	(38),(34)
Oklahoma State	(39),(43)	(40),36
TCU	(21),(44),(23)	(37)
Texas	(22),53,40	46,(39)

(36),34,(44),(19),22,(32)

(34)

(26)

Punting	no.	yds	avg	lg	tb	fc	i20	50+	blk
O'Toole, Nick	57	2383	41.8	59	2	21	24	11	0
Total	57	2383	41.8	59	2	21	24	11	0
Opponents	91	3818	42.0	71	12	23	29	23	1
Kickoffs	no.	yds	avg	tb	ob	retr	n r	net y	ydln
Molinari, Michael	84	5158	61.4	31	2				
Total	84	5158	61.4	31	2	22.3	39	9.2	25
Opponents	75	4588	61.2	28	0	23.9	37	7.2	27

Numbers in (parentheses) indicate field goal was made.

(47),40,(25)

(32),(40),(31)

49,(46),(32),(43)

Kansas State

Iowa State

Texas A&M

## West Virginia University West Virginia Overall Individual Statistics (as of Jan 16, 2015) All games

All Purpose	g	rush	rcv	pr	kr	ir	total	avg/g
Alford, Mario	13	14	945	-11	743	0	1691	130.1
White, Kevin	13	0	1447	0	0	0	1447	111.3
Smallwood, Wen	13	722	326	0	9	0	1057	81.3
Shell, Rushel	12	788	140	3	61	0	992	82.7
Thompson, Jord	13	37	598	52	13	0	700	53.8
Smith, Dreamius	13	451	41	0	0	0	492	37.8
Shorts, Daikiel	13	0	346	0	0	0	346	26.6
Buie, Andrew	12	232	74	0	17	0	323	26.9
Gibson, Shelton	12	0	60	0	250	0	310	25.8
Howard, Skyler	4	140	0	0	0	0	140	35.0
Garrison, D.	12	92	15	0	0	0	107	8.9
Clay, Cody	13	4	65	0	0	0	69	5.3
Davis, Vernon	10	0	38	18	0	0	56	5.6
Henry, Dravon	13	0	0	0	0	53	53	4.1
Dillon, KJ	13	0	0	0	0	35	35	2.7
Crest, William	1	27	0	0	0	0	27	27.0
Myers, KJ	12	0	15	0	8	0	23	1.9
Harper, Jarrod	13	0	0	18	0	0	18	1.4
Wellman, Elijah	12	4	11	0	0	0	15	1.2
Worley, Daryl	11	0	0	-1	0	13	12	1.1
Rumph, Ricky	13	0	0	0	0	5	5	0.4
Myers, Jaylon	11	0	0	-1	0	0	-1	-0.1
TEAM	13	-29	0	0	0	0	-29	-2.2
Trickett, Clint	11	-106	0	0	0	0	-106	-9.6
Total	13	2376	4121	78	1101	106	7782	598.6
Opponents	13	2186	3006	232	1094	110	6628	509.8

## West Virginia University West Virginia Overall Defensive Statistics (as of Jan 16, 2015) All games

Mathematics   Mathematics				Tackles			Sacks	Pass defense			Fumbles		blkd		
8. Joseph Karl	##	Defensive Leaders					tfl/yds		int-yds	brup	qbh	rcv-yds	ff	kick	saf
37 Torkery Wes	35	Kwiatkoski, Nick		71	32	103	11.5-24	0.5-3		4	2				
90 Dillon, KJ	8	Joseph, Karl	13	62	30	92	4.5-11		1-0	3	2		3		
To Worley, Daryl	37	Tonkery, Wes	12	45	24	69	10.5-44	2.5-28	1-0	4	3				
60   Henry, Dravon	9D	Dillon, KJ	13	43	19	62	7.5-18	0.5-4	3-35	7	3				
36 Pettovay, Shaq	7D	Worley, Daryl	11	44	8	52	4.5-12		3-13	4					
93 Rose, Kyle 13 19 16 35 1.0-1	6D	Henry, Dravon	13	36	9	45	1.0-3		2-53	2					
16 Chestnut, Ferrell         12         25         10         35         —         1-0         7         1-35         1         .	36	Petteway, Shaq	13	32	7	39	4.0-10	1.0-4		2	1				
97 Nwachukwu, Noble 13 21 13 34 8.0.30 2.0.16 4 3 3	93	Rose, Kyle	13	19	16	35	1.0-1				2			1	
2D Golson, Brandon 12 23 11 34 6.0-23 3.5-18	16	Chestnut, Terrell	12	25	10	35			1-0	7		1-35	1		
20 Muldrow, Edward 13 23 7 30 4.0-10 1.5-6 2 1	97	Nwachukwu, Noble	13	21	13	34	8.0-30	2.0-16		4	3				
AD   Riddick, Shaq   13   24   3   27   11.0-55   7.0-47	2D	Golson, Brandon	12	23	11	34	6.0-23	3.5-18					1		
SD   Rumph, Ricky   13   17   5   22   .	20	Muldrow, Edward	13	23	7	30	4.0-10	1.5-6		2	1				
95 Brown, Christian 12 13 8 21	4D	Riddick, Shaq	13	24	3	27	11.0-55	7.0-47			1				
34 Banks, Ishmael         8         17         2         19         ,         1         .	5D	Rumph, Ricky	13	17	5	22			1-5						
99 Hyman, Dontrill 11 5 11 16 2.5-9 0.5-5	95	Brown, Christian	12	13	8	21				1					
Section	34	Banks, Ishmael	8	17	2	19				1					
22 Harper, Jarrod 13 9 4 13 1.0-9 1.0-9	99	Hyman, Dontrill	11	5	11	16	2.5-9	0.5-5							
30 Arndt, Justin 13 9 3 12	31	Bruce, Isaiah	13	11	4	15	3.5-11			1					
24       Tyler, Jeremy       13       7       2       9 <td< td=""><td>22</td><td>Harper, Jarrod</td><td>13</td><td>9</td><td>4</td><td>13</td><td>1.0-9</td><td>1.0-9</td><td></td><td></td><td>2</td><td></td><td></td><td>1</td><td></td></td<>	22	Harper, Jarrod	13	9	4	13	1.0-9	1.0-9			2			1	
25 Wilson, Dayron 13 7 1 8	30	Arndt, Justin	13	9	3	12							1		
25 Wilson, Dayron 13 7 1 8	24	Tyler, Jeremy	13	7	2	9									
27       Myers, Jaylon       11       6       1       7       .        .       .       .       .       .       .       .       .       .       .       .       .       .       .       .        .	25		13	7	1	8						1-0			
1 Gibson, Shelton         12         6         6         .	27	•	11	6	1	7									
3D Christian, Cullen   12	1		12	6		6									
3D Christian, Cullen   12	17	Benton, Al-Rasheed	13	3	3	6									
45 Kinsey, Eric 9 2 3 5 1.0-7	3D			4											
26       Bell, Travis       3       2       2       4       .       <	45	Kinsey, Eric	9	2	3	5	1.0-7								
49 Howard, Darrien       8       2       2       4       0.5-0       . <td>26</td> <td>•</td> <td>3</td> <td>2</td> <td></td>	26	•	3	2											
92 Lewis, Jon       8       2       1       3       .       <	49			2	2	4	0.5-0								
53       Preston, Xavier       9       1       1       2       .	92		8	2		3									
47 Snow, Jewone       13       1       1       2       .	53														
13       Buie, Andrew       12       2       2 <t< td=""><td></td><td></td><td></td><td></td><td></td><td></td><td></td><td></td><td></td><td></td><td></td><td></td><td></td><td></td><td></td></t<>															
10 Thompson, Jordan       13       2       2				2											
48       Molinari, Michael       13       2       2         11       White, Kevin       13       2       2         9       Trickett, Clint       11       2       2         96       Arndt, Darren       1       1       1         91       O'Toole, Nick       13       1       1         4       Smallwood, Wendell       13       1       1         18       Walters, Sean       6       1       1         38       Kyeremeh, Nana       4       1       1         87       DePalma, John       13       1       1       1.0-1         52       Grose, Tanner       1       1       1       1       1         TM       TEAM       13       1       1       1       1.1-106       42       20       2-35       6       2       2	10														
11       White, Kevin       13       2       2 <t< td=""><td>48</td><td>•</td><td></td><td></td><td></td><td></td><td></td><td></td><td></td><td></td><td></td><td></td><td></td><td></td><td></td></t<>	48	•													
9 Trickett, Clint 11 2 2 2															
96 Arndt, Darren       1       1       1       1       .															
91 O'Toole, Nick 13 1 1 1															
4       Smallwood, Wendell       13       1       1       .															
1B Walters, Sean       6       1       .															
38       Kyeremeh, Nana       4       1       1       .		· ·		1											
87 DePalma, John       13       1       1       1.0-1       .															
52 Grose, Tanner     1     1     . <td></td> <td>•</td> <td></td> <td>-</td> <td></td> <td></td> <td>1.0-1</td> <td></td> <td></td> <td></td> <td></td> <td></td> <td></td> <td></td> <td></td>		•		-			1.0-1								
TM TEAM         13         .<									•						
Total 13 609 244 853 83-278 20-140 12-106 42 20 2-35 6 2 2															2
				609	244	853	83-278	20-140	12-106	42	20	2-35	6	2	2
- Opportonio - 131 720 000 1001 0750001 015201 105110 40 171 17510 101 / 1		Opponents	13	723	338	1061	89-355	31-228	10-110	45	19	19-13	18	2	1

	S	EASON								CA	REER	!					
Rushina	gp a	tt gain	loss	net	avg to	l Ig	avg/g		gp	att	gain	loss	net	avg	td	lg	avg/g
Shell, Rushel	12 17		35		4.5 7		65.7		12	176	823	35	788	4.5	7	54	65.7
Smallwood, Wendell	13 14	8 734	12	722	4.9 2	35	55.5		25	187	959	16	943	5.0	3	38	37.7
Smith, Dreamius	13 8	0 462	11	451	5.6 5	62	34.7		25	183	1007	62	945	5.2	10	75	37.8
Buie, Andrew		5 239	7	232	4.2 2	26	19.3		36	285	1343	88	1255	4.4	10	30	34.9
Howard, Skyler		2 172	32		6.4		35.0		4	22	172	32	140	6.4	0	24	35.0
Garrison, D.		0 96	4		4.6		7.7		37	206	1105	45	1060	5.1	8	42	28.6
Thompson, Jordan	13	6 44	7		6.2		2.8		36	10	56	9	47	4.7	0	29	1.3
Crest, William	1	5 33	6		5.4 1		27.0		1	5	33	6	27	5.4	1	13	27.0
Alford, Mario	13	2 19	5		7.0		1.1		25	7	70	9	61	8.7	0	24	2.4
Clay, Cody	13	1 4	0		4.0		0.3		38	1	4	0	4	4.0	0	4	0.1
Wellman, Elijah	12	2 4	0		2.0		0.3		12	2	4	0	4	2.0	0	2	0.3
TEAM	13	4 0	29		-7.2		-2.2		10	70	170	205	105	17	2	11	7 1
Trickett, Clint	11 4 13 56	2 78 3 2708			-2.5 1 4.2 18		-9.6 182.8		19	78	170	305	-135	-1.7	2	14	-7.1
Total	13 50				4.4 20		168.2										
Opponents	13 30	2 2301	310	2100	4.4 20	1 13	100.2										
Passing	gp	effic con	np-att-in	t pc	t yds	td	lg avg/g		gp	effic	comr	o-att-int	pct	yds	td	lç	g avg/g
Trickett, Clint			-419-10				79 298.6		19	132.40		652-17	62.0	4890		79	
Howard, Skyler			5-110-0	50.9			53 207.2		4	138.21		110-0	50.9	829		53	
Crest, William			3-4-0	75.0			9 7.0		1	89.70		-4-0	75.0	7		(	
TEAM			0-1-0	0.0		0	0.0										
Total		0.82 340	)-534-10	63.7	7 4121	26	79 317.0										
Opponents	13 11	6.24 241	-455-12	53.0	3006	18	77 231.2										
.,																	
Receiving	gp n		avg	td		g/g			gp	no.	yds	avg	td	lg	avg/g		
White, Kevin	13 10		13.3	10		1.3			24	144	1954	13.6	15	68	81.4		
Alford, Mario		5 945	14.5	11		2.7			25	92	1497	16.3	13	79	59.9		
Thompson, Jordan		9 598	12.2	2		6.0			36	85	861	10.1	2	56	23.9		
Smallwood, Wendell		1 326	10.5	0		5.1			25	42	458	10.9	0	50	18.3		
Shorts, Daikiel		4 346	14.4	2		6.6			25	69	841	12.2	4	38	33.6		
Shell, Rushel		1 140	6.7	0		1.7			12	21	140	6.7	0	19	11.7		
Smith, Dreamius Buie, Andrew	13 1 12	1 41 7 74	3.7	0		3.2 6.2			25 36	13 48	52 477	4.0 9.9	0	13 42	2.1 13.2		
Clay, Cody	13	7 65	9.3	0		5.0			38	18	167	9.3	1	21	4.4		
Gibson, Shelton	12	4 60	15.0	0		5.0			12	4	60	15.0	0	47	5.0		
Myers, KJ	12	4 15	3.8	0		1.2			33	17	135	7.9	1	22	4.1		
Wellman, Elijah	12	4 11	2.8	1		0.9			12	4	11	2.8	1	10	0.9		
Davis, Vernon	10	2 38	19.0	0		3.8			16	7	71	10.1	0	26	4.4		
Garrison, D.	12	2 15	7.5	0		1.2			37	35	259	7.4	0	36	7.0		
Total	13 34		12.1	26		7.0											
Opponents	13 24	1 3006	12.5	18	77 23	1.2											
Total Offense	g play			total	avg/g			g				pass	total	avg/g			
Trickett, Clint	11 46		3285		289.0			19				4890	4755	250.3			
Howard, Skyler	4 13		829		242.2			4			140	829	969	242.2			
Shell, Rushel	12 17		0	788	65.7			12			788	0	788	65.7			
Smallwood, Wendell	13 14		0	722	55.5			25			943	0	943	37.7			
Smith, Dreamius		0 451	0	451	34.7			25			945	0	945	37.8			
Buie, Andrew Garrison, D.		5 232 0 92	0	232 92	19.3 7.7			36 37			255 060	0	1255	34.9 28.6			
Thompson, Jordan	13	6 37	0	37	2.8			36		10	47	0	1060 47	1.3			
Crest, William	13	9 27	0 7	34	34.0			30 1		9	27	7	34	34.0			
Alford, Mario	13	2 14	0	14	1.1			25		7	61	0	61	2.4			
Clay, Cody	13	1 4	0	4	0.3			38		1	4	0	4	0.1			
Wellman, Elijah	12	2 4	0	4	0.3			12		2	4	0	4	0.3			
TEAM	13	5 -29	0	-29	-2.2			12		_	•	- 3		0.0			
Total	13 109		4121		499.8												
Opponents	13 95		3006		399.4												
• •																	

SEASON CAREER

		1		PA	Т		ĺ						P.A	ΛT				
Scoring	td	fg	kick	rush		v pass	dxp	saf	pts	td	fg	kick	rus		pass	dxp	saf	pts
Lambert, Josh	- 3	30-39	45-45	-			-	-	135	-	47-62	80-81	-	-	-	-	-	221
Alford, Mario	13	-	-	-			-	-	78	15	-	-	-		-	-	-	90
White, Kevin	10	-	-	-			-	-	60	15	-	-	-		-	-	-	90
Shell, Rushel	7	-	-	-			-	-	42	7	-	-	-		-	-	-	42
Smith, Dreamius	5	-	-	-			-	-	30	10	-	-	-		-	-	-	60
Shorts, Daikiel	2	-	-	-			-	-	12	4	-	-	-		-	-	-	24
Buie, Andrew	2	-	-	-			-	-	12	10	-	-	-		-	-	-	60
Smallwood, Wendell	2	-	-	-			-	-	12	3	-	-	-		-	-	-	18
Thompson, Jordan	2	-	-	-			-	-	12	2	-	-	-		-	-	-	12
Crest, William	1	-	-	-			-	-	6	1	-	-	-		-	-	-	6
Dillon, KJ	1	-	-	-			-	-	6	1	-	-	-		-	-	-	6
Wellman, Elijah	1	-	-	-			-	-	6	1	-	-	-		-	-	-	6
Chestnut, Terrell	1	-	-	-			-	-	6	1	-	-	-		-	-	-	6
Henry, Dravon	1	-	-	-			-	-	6	1	-	-	-		-	-	-	6
Trickett, Clint	1	-	-	-		- 0-2	-	-	6	2	-	-	-	-	0-2	-	-	12
TEAM	-	-	-	-			-	2	4									
Molina, Mike	-	-	2-2	-			-	-	2	-	-	2-2	-		-	-	-	2
Total	49 3	30-39	47-47	-		- 0-2	-	2	435									
Opponents	42 2	21-25	42-42	-			-	1	359									
Punt Returns	no.	yds	avg		g					no.	yds	avg	td	lg				
Thompson, Jordan	12	52			0					22	70	3.2	0	30				
Davis, Vernon	7	18		0 1	6					7	18	2.6	0	16				
Myers, Jaylon	2	-1		0	0					2	-1	-0.5	0	0				
Alford, Mario	2	-11	-5.5	0	0					3	-13	-4.3	0	0				
Shell, Rushel	1	3		0	3					1	3	3.0	0	3				
Harper, Jarrod	1	18	18.0	0	0					1	18	18.0	0	0				
Worley, Daryl	1	-1		0	0					1	-1	-1.0	0	0				
Total	26	78		0 3	0													
Opponents	17	232	13.6	3 7	6													
Kick Returns	no	vdc	ova	+d 1	<b>a</b>					no	vdc	ova	+4	la				
Alford, Mario	no. 26	yds 742	28.6	td I	<u>g</u>					no. 37	<u>yds</u> 972	26.3	td	<u>lg</u> 100				
Gibson, Shelton	13		19.2	0 4						13	250	19.2		42				
													0					
Shell, Rushel	3		20.3	0 2						3	61	20.3	0	29				
Thompson, Jordan	1		13.0	0 1						6	80	13.3	0	21				
Smallwood, Wendell	1	9			9					31	550	17.7	0	38				
Buie, Andrew	1		17.0	0 1						5 1	64 8	12.8	0	17 8				
Myers, KJ	1 46	8 1101			8					ı	ŏ	8.0	U	Ö				
Total	46		22.3	2 10 1 10														
Opponents	49	1094	22.3	1 10	U													
Interceptions	no.	yds	avg	td I	g					no.	yds	avg	td	lg				
Dillon, KJ	3	35			5					3	35	11.7	1	35				
Worley, Daryl	3	13			9					4	50	12.5	0	37				
Henry, Dravon	2		26.5	1 5						2	53	26.5	1	52				
Rumph, Ricky	1	5			5					1	5	5.0	0	5				
Tonkery, Wes	1	0			0					2	1	0.5	0	1				
Joseph, Karl	1	0			0					4	33	8.2	0	22				
Chestnut, Terrell	1	0			0					1	0	0.0	0	0				
Total	12	106			2					•	Ü	0.0	Ü	Ü				
Opponents	10		11.0	0 2														
		_									_							
Fumble Returns	no.	yds	avg	td I	g					no.	yds	avg	td	<b>Ig</b> 35				
Chestnut, Terrell	1		35.0	1 3						1	35	35.0	1	35				
Total	1		35.0	1 3														
Opponents	2	13	6.5	0	7													

SEASON						CAREER	2				
All Purpose g rush rcv pr	kr ir	total	avg/g	g	rush	rcv	pr	kr	ir	total	avg/g
Alford, Mario 13 14 945 -11	743 0	1691	130.1	25	61	1497	-13	972	0	2517	100.7
White, Kevin 13 0 1447 0	0 0	1447	111.3	24	0	1954	0	0	0	1954	81.4
Smallwood, Wen 13 722 326 0	9 0	1057	81.3	25	943	458	0	550	0	1951	78.0
Shell, Rushel 12 788 140 3	61 0	992	82.7	12	788	140	3	61	0	992	82.7
Thompson, Jorda 13 37 598 52	13 0	700	53.8	36	47	861	70	80	0	1058	29.4
Smith, Dreamius 13 451 41 0	0 0	492	37.8	25	945	52	0	0	0	997	39.9
Shorts, Daikiel 13 0 346 0	0 0	346	26.6	25	0	841	0	0	0	841	33.6
Buie, Andrew 12 232 74 0	17 0	323	26.9	36	1255	477	0	64	0	1796	49.9
	250 0	310	25.8	12	0	60	0	250	0	310	25.8
Howard, Skyler 4 140 0 0	0 0	140	35.0	4	140	0	0	0	0	140	35.0
Garrison, D. 12 92 15 0	0 0	107	8.9	37	1060	259	0	0	0	1319	35.6
Clay, Cody 13 4 65 0	0 0	69	5.3	38	4	167	0	0	0	171	4.5
Davis, Vernon 10 0 38 18	0 0	56	5.6	16	35	71	18	14	0	138	8.6
Henry, Dravon 13 0 0 0	0 53	53	4.1	13	0	0	0	0	53	53	4.1
Dillon, KJ 13 0 0 0	0 35	35	2.7	35	0	0	0	0	35	35	1.0
Crest, William 1 27 0 0	0 0	27	27.0	1	27	0	0	0	0	27	27.0
Myers, KJ 12 0 15 0	8 0	23	1.9	33	0	135	0	8	0	143	4.3
Harper, Jarrod 13 0 0 18	0 0	18	1.4	25	0	0	18	0	0	18	0.7
Wellman, Elijah 12 4 11 0	0 0	15	1.2	12	4	11	0	0	0	15	1.2
Worley, Daryl 11 0 0 -1	0 13	12	1.1	22	0	0	-1	0	50	49	2.2
Rumph, Ricky 13 0 0 0	0 5	5	0.4	31	0	0	0	0	5	5	0.2
Myers, Jaylon 11 0 0 -1	0 0	-1	-0.1	11	0	0	-1	0	0	-1	-0.1
TEAM 13 -29 0 0	0 0	-29	-2.2								
Trickett, Clint 11 -106 0 0	0 0	-106	-9.6	19	-135	0	0	0	0	-135	-7.1
	1101 106		598.6								
		6628	509.8								
Field Goals att good long	blkd			att	good	long	blkd				
Lambert, Josh 39 30 55				62	47	55	4				
Total 39 30 55											
Opponents 25 21 47											
Punting no. y	yds avg Ig	blk		no.	yds	avg Ig	blk				
O'Toole, Nick 57 23		0		130	5601	43.1 68	0				
Total 57 23	383 41.8 59	0									
Opponents 91 38	318 42.0 71	1									
	ob			no.	yds	avg tb	ob				
Molinari, Michael 84 5158 61.4 31	2			138	8570	62.1 45	3				
Total 84 5158 61.4 31	2										
Opponents 75 4588 61.2 28	0										

SEASON CAREER Defensive Leaders ff blk a total tfl sack int pbu fr total sack int pbu ua Kwiatkoski, Nick 103 11.5 0.5 18.0 2.5 4.5 14.5 Joseph, Karl 1.0 12.0 Tonkery, Wes 69 10.5 2.5 2.5 9D Dillon, KJ 7.5 0.5 10.5 0.5 7D Worley, Daryl 4.5 7.5 6D Henry, Dravon 1.0 1.0 2.5 36 Petteway, Shaq 1.0 4.0 8.5 16 Chestnut, Terrell 0.0 0.0 93 Rose, Kyle 1.0 9.5 1.0 2D Golson, Brandon 6.0 3.5 13.0 7.5 Nwachukwu, Noble 3.0 8.0 2.0 9.0 Muldrow, Edward 4.0 1.5 4.0 1.5 4D Riddick, Shaq 11.0 7.0 11.0 7.0 Rumph, Ricky 0.0 0.0 Brown, Christian Banks, Ishmael 0.0 2.0 0.0 0.0 Hyman, Dontrill 2.5 0.5 6.0 0.5 Bruce, Isaiah 3.5 0.5 15.0 Harper, Jarrod 1.0 1.0 1.0 1.0 Arndt, Justin 0.0 0.0 Tyler, Jeremy 0.0 3.0 Wilson, Dayron 0.0 0.0 Myers, Jaylon 0.0 0.0 Benton, Al-Rasheed 0.0 0.0 Gibson, Shelton 0.0 0.0 3D Christian, Cullen 0.0 0.0 Kinsey, Eric 1.0 1.0 4.0 Howard, Darrien 0.5 0.5 Bell, Travis 0.0 2.5 1.0 Lewis, Jon 0.0 0.0 Snow, Jewone 0.0 2.0 1.5 Preston, Xavier 0.0 0.0 Buie, Andrew 0.0 0.0 Thompson, Jordan 0.0 0.0 Trickett, Clint 0.0 0.0 White, Kevin 0.0 0.0 Molinari, Michael 0.0 0.0 DePalma, John 1.0 1.0 Smallwood, Wendell 0.0 0.0 O'Toole, Nick 0.0 0.0 Grose, Tanner 0.0 0.0 Kyeremeh, Nana 0.0 0.0 96 Arndt, Darren 0.0 0.0 1B Walters, Sean 0.0 0.0

TM TEAM

Total

Opponents

244 853

723 338

0.0

 20 12 42

31 10 45 19 18

## West Virginia University West Virginia Team Game-by-Game (as of Jan 16, 2015) All games

#### TEAM STATISTICS

			Rushin	g		ı	Receivii	ng		Pas	sing		- 1	Kic	k Retu	urns		Pu	nt Ret	urns		tot
Date	Opponent	no.	yds	td	Ig	no.	yds	td	lg	cmp-att-int	yds	td	lg	no.	yds	td	Ig	no.	yds	td	Ig	off
Aug 30	vs Alabama	24	28	0	14	29	365	1	32	29-45-0	365	1	32	4	152	11	00	1	-1	0	0	393
Sep 06	TOWSON	52	251	5	26	38	355	2	25	38-44-0	355	2	25	2	42	0	29	3	19	0	30	606
Sep 13	at Maryland	59	183	1	22	37	511	4	50	37-49-1	511	4	50	5	87	0	25	4	37	0	17	694
Sep 20	OKLAHOMA	40	137	2	18	25	376	2	68	25-41-2	376	2	68	0	0	0	0	1	5	0	5	513
Oct 04	KANSAS	42	255	1	28	20	302	1	63	20-37-1	302	1	63	2	129	1	94	5	-3	0	2	557
Oct 11	at Texas Tech	50	249	2	25	28	301	2	56	28-44-0	301	2	56	3	55	0	32	1	3	0	3	550
Oct 18	BAYLOR	50	134	2	13	23	322	3	42	23-35-1	322	3	42	5	90	0	28	2	1	0	2	456
Oct 25	at Oklahoma State	44	210	1	40	21	238	2	79	21-30-0	238	2	79	2	21	0	11	2	-1	0	0	448
Nov. 1	TCU	54	195	1	50	15	162	1	46	15-26-2	162	1	46	3	53	0	27	1	0	0	0	357
Nov 08	at Texas	41	200	2	62	36	248	0	21	36-49-1	248	0	21	2	70	0	48	3	21	0	16	448
Nov 20	KANSAS STATE	37	123	0	18	27	310	2	53	27-48-2	310	2	53	7	146	0	42	1	0	0	0	433
Nov 29	at Iowa State	38	285	1	54	21	285	3	40	21-41-0	285	3	40	5	92	0	24	1	0	0	0	570
Dec 29	vs Texas A&M	32 126 0					346	3	49	20-45-0	346	3	49	6	164	0	50	1	-3	0	0	472
		563	2376	18	62	340	4121	26	79	340-534-10	4121	26	79	46 1	1101	2 1	00	26	78	0	30	6497
Opponent	S	502	2186	20	75	241	3006	18	77	241-455-12	3006	18	77	49 1	1094	11	00	17	232	3	76	5192

Games played: 13 Avg per rush: 4.2 Avg per catch: 12.1 Pass efficiency: 140.82 Kick ret avg: 23.9 Punt ret avg: 3.0 All purpose avg/game: 598.6 Total offense avg/gm: 499.8

			Ta	ckles		Sacks	Fun	nble	Pass I	Defens	е	blkd	PAT A	ttempt	s		off	
Date	Opponent	ua	a	total	tfl-yds	no-yds	ff	fr-yds	int-yds	qbh	brup	kick	kick	rush	rcv	saf	t/o	pts
Aug 30	vs Alabama	42	62	104	3.0-9	0.0-0	0	0-0	1-4	0	0	0	2-2	0	0	0	0	23
Sep 06	TOWSON	35	16	51	7.0-31	4.0-25	0	0-0	0-0	4	1	0	7-7	0	0	1	0	54
Sep 13	at Maryland	42	12	54	10.0-32	2.0-10	0	0-0	1-0	0	5	1	5-5	0	0	1	0	40
Sep 20	OKLAHOMA	47	20	67	4.0-6	0.0-0	1	0-0	1-0	1	2	0	3-3	0	0	0	0	33
Oct 04	KANSAS	45	16	61	5.0-30	1.0-14	0	0-0	0-0	0	4	0	3-3	0	0	0	0	33
Oct 11	at Texas Tech	57	8	65	8.0-15	1.0-4	0	0-0	1-0	0	3	0	4-4	0	0	0	0	37
Oct 18	BAYLOR	57	8	65	10.0-45	4.0-30	0	0-0	0-0	1	5	0	5-5	0	0	0	0	41
Oct 25	at Oklahoma State	46	24	70	7.0-26	2.0-20	0	0-0	2-53	4	0	0	4-4	0	0	0	21	34
Nov. 1	TCU	47	10	57	2.0-2	1.0-1	2	1-35	1-0	0	3	0	3-3	0	0	0	21	30
Nov 08	at Texas	41	12	53	4.0-10	0.0-0	0	0-0	1-9	2	4	0	1-1	0	0	0	18	16
Nov 20	KANSAS STATE	44	6	50	10.0-22	0.0-0	1	1-0	1-5	0	3	1	2-2	0	0	0	0	20
Nov 29	at Iowa State	49	34	83	6.0-24	3.0-19	1	0-0	2-0	3	8	0	4-4	0	0	0	0	37
Dec 29	vs Texas A&M	57	16	73	7.0-26	2.0-17	1	0-0	1-35	5	4	0	4-4	0	0	0	21	37
		609	244	853	83.0-278	20.0-140	6	2-35	12-106	20	42	2	47-47	0	0	2	81	435
Oppone	nts	723	338	1061	89.0-355	31.0-228	18	19-13	10-110	19	45	2	42-42	0	0	1	183	359

					Pun	ting				1	Field	Goals			Ki	ckoffs		
Date	Opponent	no.	yds	avg	long	blkd	tb	fc	50+	i20	md-att	long	blkd	no.	yds	avg	tb	ob
Aug 30	vs Alabama	4	175	43.8	58	0	0	2	2	4	3-4	42	0	6	388	64.7	2	0
Sep 06	TOWSON	1	42	42.0	42	0	0	1	0	1	1-2	19	0	9	547	60.8	2	0
Sep 13	at Maryland	3	125	41.7	49	0	0	1	0	0	1-2	47	1	6	379	63.2	3	0
Sep 20	OKLAHOMA	5	206	41.2	52	0	0	3	1	3	2-2	54	0	7	403	57.6	4	0
Oct 04	KANSAS	4	181	45.2	49	0	0	1	0	1	4-5	53	1	7	442	63.1	1	0
Oct 11	at Texas Tech	4	172	43.0	51	0	0	1	1	2	3-4	55	0	7	430	61.4	4	0
Oct 18	BAYLOR	6	256	42.7	55	0	0	2	1	3	2-2	54	0	7	435	62.1	2	0
Oct 25	at Oklahoma State	7	288	41.1	56	0	0	2	2	5	2-2	43	0	7	458	65.4	5	0
Nov. 1	TCU	7	318	45.4	59	0	1	3	3	1	3-3	44	0	6	349	58.2	2	1
Nov 08	at Texas	4	163	40.8	45	0	1	1	0	0	1-3	22	0	3	172	57.3	2	0
Nov 20	KANSAS STATE	3	119	39.7	44	0	0	1	0	1	2-3	47	0	4	250	62.5	0	1
Nov 29	at Iowa State	4	165	41.2	56	0	0	2	1	2	3-4	46	0	7	424	60.6	3	0
Dec 29	vs Texas A&M	5	173	34.6	45	0	0	1	0	1	3-3	40	0	8	481	60.1	1	0
		57	2383	41.8	59	0	2	21	11	24	30-39	55	2	84	5158	61.4	31	2
Opponer	nts	91	3818	42.0	71	1	12	23	23	29	21-25	47	1	75	4588	61.2	28	0

## West Virginia University West Virginia Opponent Game-by-Game (as of Jan 16, 2015) All games

#### OPPONENT STATISTICS

			Rushin	g		ı	Receivii	ng		Pas	ssing			Kicl	k Retu	ırns	Pu	nt Ret	urns		tot
Date	Opponent	no.	yds	td	lg	no.	yds	td	lg	cmp-att-int	yds	td	lg	no.	yds	td I	g no.	yds	td	lg	off
Aug 30	vs Alabama	49	288	3	26	24	250	0	38	24-33-1	250	0	38	4	99	0 2	6 1	-1	0	0	538
Sep 06	TOWSON	29	42	0	15	8	80	0	24	8-24-0	80	0	24	7	153	0 3	8 0	0	0	0	122
Sep 13	at Maryland	27	163	1	75	21	284	2	77	21-38-1	284	2	77	3	56	0 2	2 1	69	1	69	447
Sep 20	OKLAHOMA	46	301	4	38	17	209	1	37	17-30-1	209	1	37	3	135	1 10	0 1	5	0	5	510
Oct 04	KANSAS	34	65	1	18	13	111	0	30	13-28-0	111	0	30	6	141	0 3	3 2	84	1	76	176
Oct 11	at Texas Tech	38	217	1	69	28	348	3	76	28-46-1	348	3	76	3	54	0 3	0 1	-1	0	0	565
Oct 18	BAYLOR	38 217 1 69 42 95 1 24				16	223	2	63	16-37-0	223	2	63	5	107	0 3	3 2	2	0	1	318
Oct 25	at Oklahoma State	39	194	0	51	21	242	1	38	21-41-2	242	1	38	2	44	0 3	3	5	0	4	436
Nov. 1	TCU	42	223	3	25	12	166	1	47	12-30-1	166	1	47	3	15	0	8 2	-6	0	0	389
Nov 08	at Texas	39	227	3	40	11	124	1	29	11-29-1	124	1	29	0	0	0	0 1	7	0	7	351
Nov 20	KANSAS STATE	29	1	0	8	22	400	1	54	22-34-1	400	1	54	3	59	0 2	4 2	66	1	43	401
Nov 29	at Iowa State	40	135	1	17	26	275	2	39	26-50-2	275	2	39	3	58	0 2	4 0	0	0	0	410
Dec 29	vs Texas A&M	48	235	2	39	22	294	4	44	22-35-1	294	4	44	7	173	0 3	3 1	2	0	2	529
		502	2186	20	75	241	3006	18	77	241-455-12	3006	18	77	49 1	094	1 10	0 17	232	3	76	5192
West Virg	inia	563	2376	18	62	340	4121	26	79	340-534-10	4121	26	79	46 1	101	2 10	26	78	0	30	6497

Games played: 13 Avg per rush: 4.4 Avg per catch: 12.5 Pass efficiency: 116.24 Kick ret avg: 22.3 Punt ret avg: 13.6 All purpose avg/game: 509.8 Total offense avg/gm: 399.4

. ota. o.																		
			Ta	ckles		Sacks	Fun	nble	Pass I	Defens	е	blkd	PAT A	Attempt	s		off	
Date	Opponent	ua	a	total	tfl-yds	no-yds	ff	fr-yds	int-yds	qbh	brup	kick	kick	rush	rcv	saf	t/o	pts
Aug 30	vs Alabama	37	32	69	6.0-30	3.0-25	0	0-0	0-0	0	3	0	3-3	0	0	0	0	33
Sep 06	TOWSON	68	38	106	6.0-15	2.0-7	1	1-0	0-0	0	1	0	0-0	0	0	0	0	0
Sep 13	at Maryland	76	34	110	10.0-35	3.0-18	2	3-6	1-1	0	6	1	4-4	0	0	0	12	37
Sep 20	OKLAHOMA	54	14	68	6.0-27	3.0-23	1	1-0	2-0	0	4	0	6-6	0	0	0	21	45
Oct 04	KANSAS	61	8	69	5.0-16	0.0-0	1	2-0	1-29	1	4	1	2-2	0	0	0	21	14
Oct 11	at Texas Tech	58	30	88	5.0-22	1.0-15	1	1-0	0-0	1	4	0	4-4	0	0	0	9	34
Oct 18	BAYLOR	56	30	86	9.0-43	3.0-29	1	2-0	1-15	2	4	0	3-3	0	0	0	30	27
Oct 25	at Oklahoma State	47	30	77	7.0-40	4.0-29	1	0-0	0-0	1	3	0	1-1	0	0	0	0	10
Nov. 1	TCU	59	20	79	8.0-30	2.0-15	4	3-7	2-30	0	2	0	4-4	0	0	0	42	31
Nov 08	at Texas	59	40	99	8.0-27	3.0-19	2	1-0	1-14	4	1	0	4-4	0	0	1	9	33
Nov 20	KANSAS STATE	60	16	76	8.0-30	4.0-25	1	2-0	2-21	2	4	0	2-2	0	0	0	18	26
Nov 29	at Iowa State	44	36	80	2.0-5	0.0-0	2	2-0	0-0	4	4	0	3-3	0	0	0	21	24
Dec 29	vs Texas A&M	44	10	54	9.0-35	3.0-23	1	1-0	0-0	4	5	0	6-6	0	0	0	0	45
		723	338	1061	89.0-355	31.0-228	18	19-13	10-110	19	45	2	42-42	0	0	1	183	359
West Vi	rginia	609	244	853	83.0-278	20.0-140	6	2-35	12-106	20	42	2	47-47	0	0	2	81	435

					Pun	ting				1	Field	Goals	- 1		Ki	ckoffs		
Date	Opponent	no.	yds	avg	long	blkd	tb	fc	50+	i20	md-att	long	blkd	no.	yds	avg	tb	ob
Aug 30	vs Alabama	2	101	50.5	62	0	0	1	1	1	4-4	47	0	7	453	64.7	3	0
Sep 06	TOWSON	8	299	37.4	52	0	0	1	1	1	0-0	0	0	2	107	53.5	0	0
Sep 13	at Maryland	8	335	41.9	64	1	2	1	4	3	3-3	46	0	9	557	61.9	4	0
Sep 20	OKLAHOMA	6	287	47.8	70	0	2	1	2	1	1-1	42	0	7	455	65.0	7	0
Oct 04	KANSAS	14	621	44.4	58	0	4	2	6	3	0-0	0	0	3	189	63.0	1	0
Oct 11	at Texas Tech	6	270	45.0	55	0	2	1	1	1	2-2	25	0	7	396	56.6	3	0
Oct 18	BAYLOR	9	403	44.8	69	0	0	3	2	4	2-2	38	0	6	363	60.5	1	0
Oct 25	at Oklahoma State	5	263	52.6	71	0	0	0	2	4	1-2	40	0	3	179	59.7	1	0
Nov. 1	TCU	9	317	35.2	40	0	0	4	0	4	1-1	37	0	5	287	57.4	2	0
Nov 08	at Texas	7	281	40.1	63	0	0	1	1	3	1-2	39	0	6	366	61.0	4	0
Nov 20	KANSAS STATE	4	167	41.8	45	0	1	2	0	1	4-6	44	1	7	422	60.3	0	0
Nov 29	at Iowa State	7	229	32.7	39	0	0	4	0	0	1-1	34	0	5	306	61.2	0	0
Dec 29	vs Texas A&M	6	245	40.8	55	0	1	2	3	3	1-1	26	0	8	508	63.5	2	0
		91	3818	42.0	71	1	12	23	23	29	21-25	47	1	75	4588	61.2	28	0
West Vi	rginia	57	2383	41.8	59	0	2	21	11	24	30-39	55	2	84	5158	61.4	31	2

### West Virginia University West Virginia Red-Zone Results (as of Jan 16, 2015) All games

### West Virginia Inside Opponent Red-Zone

				Times	Times	Total		Rush	Pass	FGs		Failed	to sco	re inside	RZ	
Date	Opponent		Score	In RZ	Scored	Pts	TDs	TDs	TDs	Made	FGA	Down	Int	Fumb	Half	Game
Aug 30, 2014	vs Alabama	L	23-33	3	3	13	1	0	1	2	0	0	0	0	0	0
Sep 06, 2014	TOWSON	W	54-0	11	8	52	7	5	2	1	1	1	0	1	0	0
Sep 13, 2014	at Maryland	W	40-37	5	2	14	2	1	1	0	0	1	0	2	0	0
Sep 20, 2014	OKLAHOMA	L	33-45	3	3	16	2	2	0	1	0	0	0	0	0	0
Oct 04, 2014	KANSAS	W	33-14	2	2	10	1	1	0	1	0	0	0	0	0	0
Oct 11, 2014	at Texas Tech	W	37-34	2	2	14	2	2	0	0	0	0	0	0	0	0
Oct 18, 2014	BAYLOR	W	41-27	4	4	24	3	2	1	1	0	0	0	0	0	0
Oct 25, 2014	at Oklahoma State	W	34-10	2	2	10	1	0	1	1	0	0	0	0	0	0
Nov. 1, 2014	TCU	L	30-31	3	3	13	1	1	0	2	0	0	0	0	0	0
Nov 08, 2014	at Texas	L	16-33	5	3	16	2	2	0	1	0	1	0	0	1	0
Nov 20, 2014	KANSAS STATE	L	20-26	3	2	10	1	0	1	1	0	0	0	1	0	0
Nov 29, 2014	at Iowa State	W	37-24	3	3	17	2	0	2	1	0	0	0	0	0	0
Dec 29, 2014	vs Texas A&M	L	37-45	4	3	13	1	0	1	2	0	1	0	0	0	0
	Totals			50	40	222	26	16	10	14	1	4	0	4	1	0

40 of 50 (80.0%)

### Opponents Inside West Virginia Red-Zone

				Times	Times	Total		Rush	Pass	FGs		Failed	to sco	re inside	e RZ	
Date	Opponent		Score	In RZ	Scored	Pts	TDs	TDs	TDs	Made	FGA	Down	Int	Fumb	Half	Game
Aug 30, 2014	vs Alabama	L	23-33	4	4	24	3	3	0	1	0	0	0	0	0	0
Sep 06, 2014	TOWSON	W	54-0	0	0	0	0	0	0	0	0	0	0	0	0	0
Sep 13, 2014	at Maryland	W	40-37	1	1	3	0	0	0	1	0	0	0	0	0	0
Sep 20, 2014	OKLAHOMA	L	33-45	5	5	35	5	4	1	0	0	0	0	0	0	0
Oct 04, 2014	KANSAS	W	33-14	1	1	7	1	1	0	0	0	0	0	0	0	0
Oct 11, 2014	at Texas Tech	W	37-34	2	2	6	0	0	0	2	0	0	0	0	0	0
Oct 18, 2014	BAYLOR	W	41-27	4	3	17	2	1	1	1	0	1	0	0	0	0
Oct 25, 2014	at Oklahoma State	W	34-10	2	1	7	1	0	1	0	1	0	0	0	0	0
Nov. 1, 2014	TCU	L	30-31	3	3	17	2	2	0	1	0	0	0	0	0	0
Nov 08, 2014	at Texas	L	16-33	3	3	21	3	2	1	0	0	0	0	0	0	0
Nov 20, 2014	KANSAS STATE	L	20-26	6	4	16	1	0	1	3	1	0	0	0	1	0
Nov 29, 2014	at Iowa State	W	37-24	5	3	17	2	1	1	1	0	1	1	0	0	0
Dec 29, 2014	vs Texas A&M	L	37-45	5	5	31	4	2	2	1	0	0	0	0	0	0
	Totals	<u> </u>		41	35	201	24	16	8	11	2	2	1	0	1	0

35 of 41 (85.4%)

## West Virginia University West Virginia By-Quarter Statistics (as of Jan 16, 2015) All games

#### 3rd-Down Conversions

Date	Opponent		Score	Overa	all	1st Q	tr	2nd C	)tr	3rd (	Ωtr	4th C	tr.	Overtin	ne
Aug 30, 2014	vs Alabama	L	23-33	5-14	35.7	1-3	33.3	3-4	75.0	1-3	33.3	0-4	0.0		
Sep 06, 2014	TOWSON	W	54-0	12-17	70.6	4-5	80.0	4-5	80.0	3-4	75.0	1-3	33.3		
Sep 13, 2014	at Maryland	W	40-37	11-24	45.8	2-5	40.0	2-6	33.3	4-5	80.0	3-8	37.5		
Sep 20, 2014	OKLAHOMA	L	33-45	7-15	46.7	1-4	25.0	2-4	50.0	1-3	33.3	3-4	75.0		
Oct 04, 2014	KANSAS	W	33-14	8-17	47.1	1-4	25.0	2-4	50.0	4-5	80.0	1-4	25.0		
Oct 11, 2014	at Texas Tech	W	37-34	12-22	54.5	2-5	40.0	5-7	71.4	1-3	33.3	4-7	57.1		
Oct 18, 2014	BAYLOR	W	41-27	6-15	40.0	2-6	33.3	2-3	66.7	1-3	33.3	1-3	33.3		
Oct 25, 2014	at Oklahoma State	W	34-10	9-18	50.0	0-2	0.0	2-5	40.0	5-7	71.4	2-4	50.0		
Nov. 1, 2014	TCU	L	30-31	6-19	31.6	4-7	57.1	1-5	20.0	1-4	25.0	0-3	0.0		
Nov 08, 2014	at Texas	L	16-33	3-17	17.6	2-5	40.0	0-4	0.0	0-5	0.0	1-3	33.3		
Nov 20, 2014	KANSAS STATE	L	20-26	6-16	37.5	3-5	60.0	1-4	25.0	2-2	100.0	0-5	0.0		
Nov 29, 2014	at Iowa State	W	37-24	7-16	43.8	2-4	50.0	2-4	50.0	0-2	0.0	3-6	50.0		
Dec 29, 2014	vs Texas A&M	L	37-45	5-19	26.3	1-5	20.0	2-4	50.0	1-5	20.0	1-5	20.0		
	West Virginia			97-229	42.4	25-60	41.7	28-59	47.5	24-51	47.1	20-59	33.9	0-0	0.0
	Opponents			65-207	31.4	22-48	45.8	17-53	32.1	12-47	25.5	14-59	23.7	0-0	0.0

#### 4th-Down Conversions

Date	Opponent		Score	ore Overall		1st C	1st Qtr		2nd Qtr		3rd Qtr		4th Qtr		ne
Aug 30, 2014	vs Alabama	L	23-33	0-1	0.0	0-0	0.0	0-0	0.0	0-0	0.0	0-1	0.0		
Sep 06, 2014	TOWSON	W	54-0	1-2	50.0	0-0	0.0	0-0	0.0	0-1	0.0	1-1	100.0		
Sep 13, 2014	at Maryland	W	40-37	2-4	50.0	2-2	100.0	0-0	0.0	0-1	0.0	0-1	0.0		
Sep 20, 2014	OKLAHOMA	L	33-45	0-1	0.0	0-0	0.0	0-0	0.0	0-0	0.0	0-1	0.0		
Oct 04, 2014	KANSAS	W	33-14	0-1	0.0	0-0	0.0	0-0	0.0	0-0	0.0	0-1	0.0		
Oct 11, 2014	at Texas Tech	W	37-34	1-2	50.0	0-0	0.0	0-1	0.0	0-0	0.0	1-1	100.0		
Oct 18, 2014	BAYLOR	W	41-27	0-0	0.0	0-0	0.0	0-0	0.0	0-0	0.0	0-0	0.0		
Oct 25, 2014	at Oklahoma State	W	34-10	0-0	0.0	0-0	0.0	0-0	0.0	0-0	0.0	0-0	0.0		
Nov. 1, 2014	TCU	L	30-31	0-0	0.0	0-0	0.0	0-0	0.0	0-0	0.0	0-0	0.0		
Nov 08, 2014	at Texas	L	16-33	3-5	60.0	0-0	0.0	0-0	0.0	3-4	75.0	0-1	0.0		
Nov 20, 2014	KANSAS STATE	L	20-26	2-3	66.7	0-0	0.0	0-0	0.0	0-0	0.0	2-3	66.7		
Nov 29, 2014	at Iowa State	W	37-24	0-1	0.0	0-0	0.0	0-0	0.0	0-0	0.0	0-1	0.0		
Dec 29, 2014	vs Texas A&M	L	37-45	1-2	50.0	0-0	0.0	0-0	0.0	0-0	0.0	1-2	50.0		
	West Virginia			10-22	45.5	2-2	100.0	0-1	0.0	3-6	50.0	5-13	38.5	0-0	0.0
	Opponents			7-23	30.4	2-4	50.0	0-2	0.0	2-4	50.0	3-13	23.1	0-0	0.0

#### Time of Possession

Date	Opponent		Score	Overall	1st Qtr	2nd Qtr	3rd Qtr	4th Qtr	Overtime
Aug 30, 2014	vs Alabama	L	23-33	22:13	6:12	4:38	6:31	4:52	
Sep 06, 2014	TOWSON	W	54-0	35:31	8:05	9:19	9:04	9:03	
Sep 13, 2014	at Maryland	W	40-37	34:46	9:06	6:58	9:45	8:57	
Sep 20, 2014	OKLAHOMA	L	33-45	26:16	5:57	7:07	6:05	7:07	
Oct 04, 2014	KANSAS	W	33-14	30:51	6:51	7:37	6:28	9:55	
Oct 11, 2014	at Texas Tech	W	37-34	30:13	8:06	7:56	5:18	8:53	
Oct 18, 2014	BAYLOR	W	41-27	30:43	8:08	8:05	6:46	7:44	
Oct 25, 2014	at Oklahoma State	W	34-10	33:39	6:51	8:23	12:09	6:16	
Nov. 1, 2014	TCU	L	30-31	33:05	12:06	8:16	7:36	5:07	
Nov 08, 2014	at Texas	L	16-33	31:46	6:59	7:37	8:42	8:28	
Nov 20, 2014	KANSAS STATE	L	20-26	28:27	7:07	8:11	6:26	6:43	
Nov 29, 2014	at Iowa State	W	37-24	24:34	6:21	6:15	3:38	8:20	
Dec 29, 2014	vs Texas A&M	L	37-45	26:22	8:09	6:49	4:59	6:25	
	West Virginia		Total	388:26	99:58	97:11	93:27	97:50	0:00
	Ţ.		Avg.	29:52	7:41	7:28	7:11	7:31	0:00
	Opponents		Total	391:34	95:02	97:49	101:33	97:10	0:00
			Avg.	30:07	7:18	7:31	7:48	7:28	0:00

### West Virginia University West Virginia Games Played (as of Jan 16, 2015) All games

##	PLAYER	GP-GS	UA	TOWSON	UMD	OU	KU	TTU	BU	OSU	TCU	UT	KS	ISU
1E	Agyire, N.	1/-												
5	Alford, Mario	13/13	START	START	START	START	START	START	START	START	START	START	START	STAR
96	Arndt, Darren	1/-		XXX										
30	Arndt, Justin	13/-	XXX	XXX	XXX	XXX	XXX	XXX	XXX	XXX	XXX	XXX	XXX	XX
34	Banks, Ishmael	8/3				START	START	XXX	XXX	START	XXX	XXX	XXX	
26	Bell, Travis	3/-	XXX	XXX	XXX									
17	Benton	13/-	XXX	XXX	XXX	XXX	XXX	XXX	XXX	XXX	XXX	XXX	XXX	XX
95	Brown, C.	12/1	XXX	XXX	XXX	XXX	XXX		START	XXX	XXX	XXX	XXX	XXX
31	Bruce, Isaiah	13/1	XXX	XXX	START	XXX	XXX							
13	Buie, Andrew	12/1	XXX	XXX	XXX	XXX		XXX	XXX	XXX	XXX	XXX	XXX	STAR
63	Calicchio, Mike	13/-	XXX	XXX	XXX	XXX	XXX	XXX	XXX	XXX	XXX	XXX	XXX	XX
16	Chestnut, T.	12/12	START	START	START	START	START	START	START		START	START	START	STAR
3D	Christian, C.	12/1	XXX	XXX	XXX	XXX	XXX	XXX	XXX	XXX	XXX	XXX	START	XX
44	Christian, H.	2/-			XXX				XXX					
88	Clay, Cody	13/7	XXX	START	XXX	START	XXX	START	START	START	START	XXX	XXX	XX
1A	Crest, William	1/-		XXX										
81	Davis, Vernon	10/-	XXX	XXX		XXX	XXX			XXX	XXX	XXX	XXX	XXX
87	DePalma, John	13/-	XXX	XXX	XXX	XXX	XXX	XXX	XXX	XXX	XXX	XXX	XXX	XXX
9D	Dillon, KJ	13/12	START	START	START	START	START	START	START	START	START	START	XXX	STAR
29	Garrison, D.	12/-	XXX	XXX	XXX	XXX	XXX		XXX	XXX	XXX	XXX	XXX	XXX
1	Gibson, Shelton	12/-	XXX	XXX		XXX	XXX							
64	Glowinski, Mark	13/13	START	START	START	START	START	START	START	START	START	START	START	STAR
2D	Golson, Brandon	12/4	START	START	START	START	XXX	XXX						
39	Greaves, Malik	1/-		XXX										
52	Grose, Tanner	1/-		XXX										
22	Harper, Jarrod	13/-	XXX	XXX	XXX	XXX	XXX	XXX	XXX	XXX	XXX	XXX	XXX	XXX
89	Haughton-James,	12/-	XXX	XXX	XXX	XXX	XXX	XXX	XXX	XXX	XXX	XXX		XXX
6D	Henry, Dravon	13/13	START	START	START	START	START	START	START	START	START	START	START	STAR
42	Hope, Garrett	12/-	XXX	XXX		XXX	XXX							
49	Howard, Darrien	8/-		,,,,,				XXX	XXX	XXX	XXX	XXX	XXX	XXX
3	Howard, Skyler	4/2					XXX						XXX	STAR
99	Hyman, Dontrill	11/4	START	START	START	START			XXX	XXX	XXX	XXX	XXX	XXX
70	Jackson, B	1/-		XXX										,,,,
8	Joseph, Karl	13/13	START	START	START	START	START	START	START	START	START	START	START	STAR
45	Kinsey, Eric	9/-	XXX	XXX	XXX	XXX	XXX	XXX	XXX	XXX				01711
35	Kwiatkoski, N.	13/13	START	START	START	START	START	START	START	START	START	START	START	STAR
5Z	Kyeremeh, Nana	4/-					XXX		XXX	XXX				51711
86	Lambert, Josh	13/-	XXX	XXX	XXX	XXX	XXX	XXX	XXX	XXX	XXX	XXX	XXX	XXX
77	Lazard, Marcell	2/-		XXX			XXX							700
92	Lewis, Jon	8/-		XXX				XXX		XXX	XXX	XXX	XXX	XXX
79	Lingafelter, G	5/-		XXX	XXX		XXX		XXX					XXX
78	Lucas, Marquis	13/13	START	START	START	START	START	START	START	START	START	START	START	STAR
82	Mathis, Devonte	8/-	XXX	XXX			31AK1		31AK1	XXX	XXX	XXX	XXX	XXX
69	Matteo, Tony	5/1		XXX		•••	XXX	•••	XXX		$\wedge \wedge \wedge$			STAR
46	Meadows, Nick	1/-		XXX	•••	•••		•••		•••		•••	•••	SIAN
21	Molina, Mike	2/-		XXX			•••	XXX						
48	Molinari, M.	13/-	XXX	XXX	XXX	XXX	XXX	XXX	XXX	XXX	XXX	XXX	XXX	 XXX
40	IVIOIIITATT, IVI.	13/-	$\wedge \wedge \wedge$	^^^	$\wedge \wedge \wedge$	^^/								

### West Virginia University West Virginia Games Played (as of Jan 16, 2015) All games

##	PLAYER	GP-GS	UA	TOWSON	UMD	OU	KU	TTU	BU	OSU	TCU	UT	KS	ISU
15	Moore, Logan	8/-	XXX	XXX	XXX	XXX	XXX	XXX	XXX				XXX	
20	Muldrow, Edward	13/8	XXX	XXX	XXX	XXX	START	XXΧ						
27	Myers, Jaylon	11/-		XXX	XXX	XXX	XXX	XXX	XXX	XXX	XXX	XXX	XXX	
19	Myers, KJ	12/-	XXX	XXX	XXX	XXX	XXX	XXX	XXX	XXX	XXX	XXX	XXX	XXΧ
97	Nwachukwu, N.	13/13	START	START	START	START	START	START	START	START	START	START	START	STAR
91	O'Toole, Nick	13/-	XXX	XXX	XXX	XXX	XXX	XXX	XXX	XXX	XXX	XXX	XXX	XXΧ
65	Orlosky, Tyler	13/13	START	START	START	START	START	START	START	START	START	START	START	STAR
57	Pankey, Adam	13/13	START	START	START	START	START	START	START	START	START	START	START	STAR
36	Petteway, Shaq	13/1	XXX	XXX	XXX	XXX	XXX	XXX	XXX	XXX	XXX	XXX	XXX	STAR
53	Preston, Xavier	9/-	XXX	XXX		XXX				XXX	XXX	XXX	XXX	XXΧ
23	Richardson	1/-												XXΧ
4D	Riddick, Shaq	13/8	XXX	XXX	XXX	XXX	START	START	XXX	START	START	START	START	STAR
93	Rose, Kyle	13/13	START	START	START	START	START	START	START	START	START	START	START	STAR
5D	Rumph, Ricky	13/-	XXX	XXX	XXX	XXX	XXX	XXX	XXX	XXX	XXX	XXX	XXX	XXΧ
7	Shell, Rushel	12/8	START	START	START	START	START	XXX	START		XXX	XXX	START	XXΧ
6	Shorts, Daikiel	13/4	XXX	XXX	START	XXX	START	START	XXX	XXX	XXX	START	XXX	XXΧ
4	Smallwood, W.	13/9	START	XXX	START	XXX	START	START	XXX	START	START	START	START	STAR
2	Smith, Dreamius	13/1	XXX	XXX	XXX	XXX	XXX	XXX	XXX	XXX	XXX	XXX	XXX	STAR
47	Snow, Jewone	13/-	XXX	XXX	XXX	XXX	XXX	XXX	XXX	XXX	XXX	XXX	XXX	XXΧ
67	Spain, Quinton	12/12	START	START	START	START	START	START	START	START	START	START	START	
10	Thompson, J.	13/9	START	START	XXX	START	XXX	XXX	START	START	START	START	START	XXΧ
37	Tonkery, Wes	12/12	START	START		START	STAR							
9	Trickett, Clint	11/11	START	START	START	START	START	START	START	START	START	START	START	
24	Tyler, Jeremy	13/-	XXX	XXX	XXX	XXX	XXX	XXX	XXX	XXX	XXX	XXX	XXX	XXΧ
59	Underwood, S.	4/-	XXX	XXX			XXX	XXX						
1B	Walters, Sean	6/-		XXX			XXX	XXX		XXX				XXΧ
28	Wellman, Elijah	12/-	XXX	XXX	XXX	XXX	XXX	XXX	XXX		XXX	XXX	XXX	XXX
11	White, Kevin	13/13	START	START	START	START	START	START	START	START	START	START	START	STAR
25	Wilson, Dayron	13/-	XXX	XXX	XXX	XXX	XXX	XXX	XXX	XXX	XXX	XXX	XXX	XXΧ
7D	Worley, Daryl	11/11	START	START	START			START	START	START	START	START	START	STAR

### INDIVIDUAL GAME HIGHS

Rushes	27	Shell, Rushel at Maryland (Sep 13, 2014)
Yards Rushing	146	Shell, Rushel at Iowa State (Nov 29, 2014)
TD Rushes	2	Shell, Rushel at Texas Tech (Oct 11, 2014)
Long Rush	62	Smith, Dreamius at Texas (Nov 08, 2014)
Pass attempts	49	Trickett, Clint at Maryland (Sep 13, 2014)
	49	Trickett, Clint at Texas (Nov 08, 2014)
Pass completions	37	Trickett, Clint at Maryland (Sep 13, 2014)
Yards Passing	511	Trickett, Clint at Maryland (Sep 13, 2014)
TD Passes	4	Trickett, Clint at Maryland (Sep 13, 2014)
Long Pass	79	Trickett, Clint at Oklahoma State (Oct 25, 2014)
Receptions	16	White, Kevin at Texas (Nov 08, 2014)
Yards Receiving	216	White, Kevin at Maryland (Sep 13, 2014)
TD Receptions	2	Alford, Mario at Maryland (Sep 13, 2014)
	2	White, Kevin vs Baylor (Oct 18, 2014)
	2	Alford, Mario at Iowa State (Nov 29, 2014)
Long Reception	79	Alford, Mario at Oklahoma State (Oct 25, 2014)
Field Goals	4	Lambert, Josh vs Kansas (Oct 04, 2014)
Long Field Goal	55	Lambert, Josh at Texas Tech (Oct 11, 2014)
Punts	7	O'Toole, Nick at Oklahoma State (Oct 25, 2014)
	7	O'Toole, Nick vs TCU (Nov. 1, 2014)
Punting Avg	45.4	O'Toole, Nick vs TCU (Nov. 1, 2014)
Long Punt	59	O'Toole, Nick vs TCU (Nov. 1, 2014)
Punts inside 20	5	O'Toole, Nick at Oklahoma State (Oct 25, 2014)
Long Punt Return	30	Thompson, Jordan vs Towson (Sep 06, 2014)
Long Kickoff Return	100	Alford, Mario vs Alabama (Aug 30, 2014)
Tackles	18	Joseph, Karl vs Alabama (Aug 30, 2014)
Sacks	3.0	Riddick, Shaq vs Baylor (Oct 18, 2014)
Tackles For Loss	4.0	Riddick, Shaq vs Baylor (Oct 18, 2014)
Interceptions	2	Henry, Dravon at Oklahoma State (Oct 25, 2014)

#### **TEAM GAME HIGHS**

Rushes	59	at Maryland (Sep 13, 2014)
Yards Rushing	285	at Iowa State (Nov 29, 2014)
Yards Per Rush	7.5	at Iowa State (Nov 29, 2014)
TD Rushes	5	vs Towson (Sep 06, 2014)
Pass attempts	49	at Maryland (Sep 13, 2014)
	49	at Texas (Nov 08, 2014)
Pass completions	38	vs Towson (Sep 06, 2014)
Yards Passing	511	at Maryland (Sep 13, 2014)
Yards Per Pass	10.4	at Maryland (Sep 13, 2014)
TD Passes	4	at Maryland (Sep 13, 2014)
Total Plays	108	at Maryland (Sep 13, 2014)
Total Offense	694	at Maryland (Sep 13, 2014)
Yards Per Play	7.2	at Iowa State (Nov 29, 2014)
Points	54	vs Towson (Sep 06, 2014)
Sacks By	4	vs Towson (Sep 06, 2014)
	4	vs Baylor (Oct 18, 2014)
First Downs	33	vs Towson (Sep 06, 2014)
	33	at Maryland (Sep 13, 2014)
	33	vs Baylor (Oct 18, 2014)
Penalties	14	vs Baylor (Oct 18, 2014)
Penalty Yards	138	vs Baylor (Oct 18, 2014)
Turnovers	5	vs TCU (Nov. 1, 2014)
Interceptions By	2	at Oklahoma State (Oct 25, 2014)
	2	at Iowa State (Nov 29, 2014)
Punts	7	at Oklahoma State (Oct 25, 2014)
	7	vs TCU (Nov. 1, 2014)
Punting Avg	45.4	vs TCU (Nov. 1, 2014)
Long Punt	59	vs TCU (Nov. 1, 2014)
Punts inside 20	5	at Oklahoma State (Oct 25, 2014)
Long Punt Return	30	vs Towson (Sep 06, 2014)

#### OPPONENT INDIVIDUAL GAME HIGHS

Rushes	34	Perine, Samaje, vs Oklahoma (Sep 20, 2014)
Yards Rushing	242	Perine, Samaje, vs Oklahoma (Sep 20, 2014)
TD Rushes	4	Perine, Samaje, vs Oklahoma (Sep 20, 2014)
Long Rush	75	Brown, at Maryland (Sep 13, 2014)
Pass attempts	50	Richardson, SB, at Iowa State (Nov 29, 2014)
Pass completions	28	Webb, Davis, at Texas Tech (Oct 11, 2014)
Yards Passing	400	Waters, Jake, vs Kansas State (Nov 20, 2014)
TD Passes	4	Kyle Allen, vs Texas A&M (Dec 29, 2014)
Long Pass	77	Brown, at Maryland (Sep 13, 2014)
Receptions	12	Amari Cooper, vs Alabama (Aug 30, 2014)
Yards Receiving	196	Lockett, Tyler, vs Kansas State (Nov 20, 2014)
TD Receptions	2	Lauderdale, D., at Texas Tech (Oct 11, 2014)
	2	Malcome Kennedy, vs Texas A&M (Dec 29, 2014)
Long Reception	77	Diggs, at Maryland (Sep 13, 2014)
Field Goals	4	Adam Griffith, vs Alabama (Aug 30, 2014)
	4	McCrane, M., vs Kansas State (Nov 20, 2014)
Long Field Goal	47	Adam Griffith, vs Alabama (Aug 30, 2014)
Punts	14	Pardula, Trevor, vs Kansas (Oct 04, 2014)
Punting Avg	52.6	Smith, Kip, at Oklahoma State (Oct 25, 2014)
Long Punt	71	Smith, Kip, at Oklahoma State (Oct 25, 2014)
Punts inside 20	4	Roth, Spencer, vs Baylor (Oct 18, 2014)
	4	Smith, Kip, at Oklahoma State (Oct 25, 2014)
	4	Perry, Ethan, vs TCU (Nov. 1, 2014)
Long Punt Return	76	Harwell, Nick, vs Kansas (Oct 04, 2014)
Long Kickoff Return	100	Ross, Alex, vs Oklahoma (Sep 20, 2014)
Tackles	20	Sterns, Jordan, at Oklahoma State (Oct 25, 2014)
Sacks	3.0	Reed, Cedric, at Texas (Nov 08, 2014)
Tackles For Loss	4.0	Reed, Cedric, at Texas (Nov 08, 2014)
Interceptions	1	Likely, at Maryland (Sep 13, 2014)
	1	Hayes, Quentin, vs Oklahoma (Sep 20, 2014)
	1	Sanchez, Zack, vs Oklahoma (Sep 20, 2014)
	1	Johnson, Isaiah, vs Kansas (Oct 04, 2014)
	1	Howard, Xavien, vs Baylor (Oct 18, 2014)
	1	Hackett, Chris, vs TCU (Nov. 1, 2014)
	1	Dawson, Paul, vs TCU (Nov. 1, 2014)
	1	Diggs, Quandre, at Texas (Nov 08, 2014)
	1	Barnett, Dante, vs Kansas State (Nov 20, 2014)
	1	Evans, Randall, vs Kansas State (Nov 20, 2014)

#### **OPPONENT TEAM GAME HIGHS**

Rushes	49	vs Alabama (Aug 30, 2014)
Yards Rushing	301	vs Oklahoma (Sep 20, 2014)
Yards Per Rush	6.5	vs Oklahoma (Sep 20, 2014)
TD Rushes	4	vs Oklahoma (Sep 20, 2014)
Pass attempts	50	at Iowa State (Nov 29, 2014)
Pass completions	28	at Texas Tech (Oct 11, 2014)
Yards Passing	400	vs Kansas State (Nov 20, 2014)
Yards Per Pass	11.8	vs Kansas State (Nov 20, 2014)
TD Passes	4	vs Texas A&M (Dec 29, 2014)
Total Plays	90	at Iowa State (Nov 29, 2014)
Total Offense	565	at Texas Tech (Oct 11, 2014)
Yards Per Play	6.9	at Maryland (Sep 13, 2014)
Points	45	vs Oklahoma (Sep 20, 2014)
	45	vs Texas A&M (Dec 29, 2014)
Sacks By	4	at Oklahoma State (Oct 25, 2014)
	4	vs Kansas State (Nov 20, 2014)
First Downs	30	vs Alabama (Aug 30, 2014)
Penalties	18	vs Baylor (Oct 18, 2014)
Penalty Yards	215	vs Baylor (Oct 18, 2014)
Turnovers	2	at Oklahoma State (Oct 25, 2014)
	2	vs TCU (Nov. 1, 2014)
	2	vs Kansas State (Nov 20, 2014)
	2	at Iowa State (Nov 29, 2014)
Interceptions By	2	vs Oklahoma (Sep 20, 2014)
	2	vs TCU (Nov. 1, 2014)
	2	vs Kansas State (Nov 20, 2014)
Punts	14	vs Kansas (Oct 04, 2014)
Punting Avg	52.6	at Oklahoma State (Oct 25, 2014)
Long Punt	71	at Oklahoma State (Oct 25, 2014)
Punts inside 20	4	vs Baylor (Oct 18, 2014)
	4	at Oklahoma State (Oct 25, 2014)
	4	vs TCU (Nov. 1, 2014)
Long Punt Return	76	vs Kansas (Oct 04, 2014)