

FOOTBALL

WVU ATHLETIC COMMUNICATIONS
PO Box 877 | Morgantown, WV 26507-0877
304.293.2821

VVVUS S.T.S.com



December 3

Morgantown

W/24-21

MIAMI^

December 28

Orlando, Fla. L/14-31

ATHLETIC

2016 WEST VIRGINIA POSTSEASON NOTES

FINAL RECORD: 10-3 | BIG 12 RECORD: 7-2 (T-2ND) | RUSSELL ATHLETIC BOWL



SkylerHOWARD

RasulDOUGLAS

MarvinGROSS JR.

FINAL NOTES

- ✓ The 2016 season marked West Virginia's 125th year of football. WVU is No. 14 all-time in college football wins.
- West Virginia won 15 of its last 19 games, dating back to Texas Tech on Nov. 7, 2015
- ✓ The WVU offense finished with 20 scoring drives of 10 plays or more (9 TD/11 FG) and had 32 scoring drives of 70 yards or more (29 TD/3 FG) including 15 TD drives of 80+ yards
- ✓ Since 2000, WVU is 107-13 when scoring 30 or more points in a contest/55-4 when scoring 40 or more points in a game
- ✓ In the Dana Holgorsen era, WVU has produced 73 games with 300 or more yards of total offense, 55 games with 400 or more yards of total offense, 28 games with more than 500 yards and 15 with more than 600 yards
- ✓ In the Holgorsen era, WVU has scored 30 or more points in 50 games, 40 or more points in 26 games, 50 or more points in seven games and 60 or more points three times
- ✓ WVU is 81-11 since 2002 when winning the turnover battle
- WVU's offense ranked No. 17 nationally in total offense, No. 20 in first down offense, No. 25 in rushing offense, No. 31 in passing efficiency, No. 37 in passing yards per completion, No. 36 in completion percentage and No. 42 in passing offense
- WVU quarterback Skyler Howard ranked No. 19 in points responsible for and in points responsible for per game, No. 23 in total offense, No. 26 in passing yards per completion, No. 27 in passing yards and passing touchdowns, No. 28 in yards per pass attempt and pass efficiency and No. 32 in passing yards per game

- ✓ WVU wide receiver Shelton Gibson ranked No. 4 nationally in yards per reception (22.1) and No. 43 in all-purpose yards (124.1)
- ✓ Running back Justin Crawford ranked No. 6 nationally in rushing yards per carry (7.3), No. 38 in rushing yards (1,184) and No. 42 in rushing yards per game (91.1)
- ✓ WVU's defense ranked No. 24 in turnovers gained and fumbles recovered, No. 35 in scoring defense and interceptions
- Cornerback Rasul Douglas tied for No. 1 nationally in interceptions (8) and No. 19 in passes defended (16)
- ✓ Defensive linemen Christian Brown and Darrien Howard tied for No. 30 nationally in fumbles recovered
- ✓ In Big 12 games, WVU's defense finished the season ranked No. 1 in scoring defense, total defense and fewest opponent first downs and was No. 2 in rushing defense

THE 2016 SEASON

- West Virginia posted a 10-3 overall record for the 2016 season and finished with a 7-2 mark in Big 12 Conference action.
- ✓ The 10 wins marked the first time since 2011 that the Mountaineers have finished with double-figure wins and the ninth time in school history. It also marked the most wins since becoming a member of the Big 12
- ✓ The seven league wins marked the most since joining the conference in 2012
- ✓ The Mountaineers started the season receiving votes in the preseason polls, entered the polls at No. 22/20 on Oct. 3, moved up to as high as No. 10/9 on Oct. 23 and Nov. 13. WVU finished the season with a No. 18 ranking in the Associated Press Poll and a No. 17 ranking in the Amway Coaches' Poll.







14. Florida

19. USF

20. Miami

23. Utah

24. Auburn

21. Louisville

16.

15. Western Michigan

Virginia Tech

Colorado

18. West Virginia

Tennessee

ASSOCIATED PRESS // (FINAL) Prev. **Points** School Record Rank Clemson (60) 1500 14-1 3 Alabama 1440 9 USC 10-3 1292 Washington 12-2 1277 4 Oklahoma 11-2 1252 2 Ohio State 11-2 1240 5 Penn State 1130 11-3 10 Florida State 1105 9-3 Wisconsin 11-3 1032 8 10. Michigan 10-3 1001 Oklahoma State 11 10-3 920 13 12 Stanford 9-3 730 16 13. LSU 8-4 651 10

9-4

13-1

10-4

10-4

10-3

11-2

9-4

9-4

9-4

9-4

8-5

640

619

610

585

368

358

338

277

253

222

206

20

12

18

11

14

25

NR

NR

NR

San Diego State NR ARV: Kansas State 83, Georgia Tech 47, Nebraska 38, Western Kentucky 32, Air Force 30, Pitt 21, Boise State 19, Iowa 14, Minnesota 12, Tulsa 10, BYU 9, Temple 8, Houston 8, North Carolina 8, Navy, Wasington State

USA TODAY COACHES POLL // (FINAL)

			Prev.
School	Record	Points	Rank
Clemson (60)	14-1	1500	3
Alabama	14-1	1440	1
Oklahoma	11-2	1308	7
	12-2	1265	4
	10-3	1263	9
Ohio State	11-2	1186	2
Penn State	11-3		5
Florida State	9-3	1102	10
	11-3	1044	8
Michigan	10-3	986	6
Oklahoma State	10-3	922	13
Stanford	10-3	791	16
	9-4	673	18
	8-4	641	20
	10-4	634	11
	10-4	632	19
West Virginia	10-3	522	12
			14
			22
Louisville	9-4	338	15
Utah	9-4	303	23
Auburn	8-5	230	17
Miami	9-4	229	NR
	9-4	211	NR
	11-3	102	NR
	Clemson (60) Alabama Oklahoma Washington USC Ohio State Penn State Florida State Wisconsin Michigan Oklahoma State Stanford Florida LSU Colorado Virginia Tech West Virginia Western Michigan USF Louisville Utah Auburn Miami Tennessee San Diego State	Clemson (60) 14-1 Alabama 14-1 Oklahoma 11-2 Washington 12-2 USC 10-3 Ohio State 11-2 Penn State 11-3 Florida State 9-3 Wisconsin 11-3 Michigan 10-3 Oklahoma State 10-3 Stanford 10-3 Florida 9-4 LSU 8-4 Colorado 10-4 Virginia Tech 10-4 West Virginia 10-3 Western Michigan 13-1 USF 11-2 Louisville 9-4 Utah 9-4 Auburn 8-5 Miami 9-4 Tennessee 9-4 San Diego State 11-3	Clemson (60) 14-1 1500 Alabama 14-1 1440 Oklahoma 11-2 1308 Washington 12-2 1265 USC 10-3 1263 Ohio State 11-2 1186 Penn State 11-3 1123 Florida State 9-3 1102 Wisconsin 11-3 1044 Michigan 10-3 986 Oklahoma State 10-3 922 Stanford 10-3 791 Florida 9-4 673 LSU 8-4 641 Colorado 10-4 634 Virginia Tech 10-4 632 West Virginia 10-3 522 Western Michigan 13-1 449 USF 11-2 362 Louisville 9-4 338 Utah 9-4 303 Auburn 8-5 230 Miami 9-4 229

ARV: Nebraska 46, Kansas State 44, Georgia Tech 24, Western Kentucky 23, Boise State 20, Air Force 18, Iowa 17, Temple 16, Tulsa 11, Minnesota 7, Georgia 5, Wake Forest 3, Navy 3, Troy 2, Washington State 2, Arkansas 2, BYU.

- ✓ Since 1980, West Virginia is 232-101-4 in games played on artificial turf surfaces. WVU was 57-29 on turf in the 1990s, 66-21 on turf in the 2000 decade and is 43-29 on turf in this decade.
- The Mountaineers are 37-27 on turf under Dana Holgorsen. West Virginia was 8-3 in 2016, was 8-3 in 2015, 6-6 in 2014, was 3-7 in 2013, 5-5 in 2012 and was 7-3 during the 2011 season.



Ka'RaunWHITE

STATISTICAL COMPARISONS

West Virginia	Opponents		Big 12 Games	Opponents
31.2	23.0	Scoring Offense	32.4	24.1
314	284	First Downs	223	190
228.4	168.2	Rushing Offense	249.9	162.3
257.2	257.7	Passing Offense	248.3	258.3
485.5	425.9	Total Offense	498.2	420.7
21.2	23.0	Kick Return Average	21.5	22.7
1.9	6.0	Punt Return Average	1.0	5.3
14-9.6	11-16.8	INT-Return Average	10-6.5	7-23.9
13-10	20-11	Fumbles/Lost	9-7	15-9
85-823	95-891	Penalties/Yards	60-583	68-636
38.2	38.3	Net Punting Avg.	37.5	39.3
16-24	18-23	Field Goal-Attempts	11-18	14-17
29.07	30:53	Time of Possession	28:45	31:15
80-187 (43%)	83-206 (40%)	3rd Down Conversion	52-127 (41%)	55-141 (39%)
8-16 (50%)	7-20 (35%)	4th Down Conversion	7-12 (58%)	5-15 (33%)
23-154	25-195	Sacks By-Yards	20-133	20-152
46-57 (81%)	42-50 (85/%)	Red Zone Scoring	33-42 (79%)	31-35 (89%)

THE 2016 MOUNTAINEER ROSTER

- ✓ The 2016 roster consisted of 122 players from 15 different states.
- Leading the way was West Virginia (34), followed by Ohio (23), Florida (14), Pennsylvania (15), Maryland (7), New Jersey (7), Texas (5), North Carolina (4), Virginia (4), Georgia (3), Illinois (2), Michigan (1), Mississippi (1), Missouri (1) and Tennessee (1).

AT HOME

- √The 2016 season marked the 37th season of competition for West Virginia at Milan Puskar
- WVU holds a 168-62-4 (.726) all-time mark at the facility, which opened in 1980.
- A sellout crowd of 60,125 fans was in attendance for the season opener against Missouri. In week two, 56,261 fans were in attendance for the Youngstown State game and sellout crowds of 61,701 was in attendance for Kansas State and 61,780 for TCU. There were 56,343 fans for the Kansas game, 57,645 fans for the Oklahoma game and 49,229 for Baylor.
- An average of 54,826 fans were in attendance at Milan Puskar Stadium in 2016.
- A total of 12,824,073 fans all time have watched a game at Mountaineer Field.

Since 1980, West Virginia is 50-59 in games played on natural grass. The Mountaineers are 9-6 this decade and 8-4 under Holgorsen

IN BOWLS

- West Virginia holds a 15-20 all-time record in bowl games, dating back to the 1922 East-West Game. The 2016 Russell Athletic Bowl was WVU's 35th bowl appearance.
- West Virginia went to a school-record 11 straight bowl games (2002-12) until the streak was snapped in 2013. The Russell Athletic Bowl will mark West Virginia's third straight bowl appearance and fifth in six years under Dana Holgorsen.

AGAINST THE BIG 12 CONFERENCE

✓ WVU is 31-27 all-time against current members. of the Big 12 Conference. WVU is 3-2 vs. Baylor; 4-1 against Iowa State; 5-1 against Kansas; 2-5 vs. Kansas State; 2-7 vs. Oklahoma; 4-4 vs. Oklahoma State; 4-2 vs. Texas; 3-3 vs. TCU and 4-2 vs. Texas Tech

Non-Conference Play

- ✓ West Virginia finished 3-0 in its three non-conference games in 2016. The Mountaineers defeated Missouri, 26-11, on Sept. 3 in the season opener.
- On Sept. 10, WVU defeated FCS opponent Youngstown State, 38-21, at home.
- WVU closed out its non-confereence schedule on Sept. 24 with a 35-32 win against BYU at FedExField in Landover, Md.





2016 Mountaineer Postseason Honors

Justin Arndt

WVU Permanent Captain WVU Ed Pastilong Football MVP All-Big 12 Third Team (Phil Steele)

Kyle Bosch

All-Big 12 First Team (AP, ESPN.com) All-Big 12 First Team (Athlon Sports) All-Big 12 Third Team (Phil Steele)

Shane Commodore

All-Academic Big 12 First Team

Justin Crawford

Big 12 Newcomer of the Year (Coaches) Big 12 Newcomer of the Year (ESPN.com) Big 12 Newcomer of the Year (Athlon Sports) All-Big 12 Second Team (AP, ESPN.com)

Rasul Douglas

WVU Defensive Player of the Year CBSSports.com All-American (Second team) Associated Press All-American (Second team) FWAA All-American (Second team) Walter Camp All-American (Second team) Pro Football Focus All-American (Second team) USA Today All-American (Second team) Phil Steele All-American (Second team) SB Nation All-American (Third team) Big 12 Defensive Player of the Year (ESPN.com) All-Big 12 First Team (Coaches, AP, ESPN.com) All-Big 12 First Team (Athlon Sports, Phil Steele)

Michael Ferns

Academic All-Big 12 Second Team

Shelton Gibson

All-Big 12 First Team All-Purpose (AP) All-Big 12 Second Team (Coaches, ESPN.com)

All-Big 12 Second Team (Athlon Sports)

All-Big 12 Second Team (Phil Steele)

Tony Gibson

Big 12 Defensive Coordinator of the Year (Athlon Sports)

Will Grier

WVU Offensive Scout Team Player of the Year

Marvin Gross Jr.

WVU Special Teams Player of the Year

Jarrod Harper

WVU Curtis Jones Jr. Award

Dana Holgorsen

AFCA District 4 Regional Coach of the Year AFCA National Coach of the Year Finalist Paul "Bear" Bryant Coach of the Year Finalist Big 12 Coach of the Year (ESPN.com) Big 12 Coach of the Year (Athlon Sports)

Skyler Howard

WVU Offensive Player of the Year

Billy Kinney

All-Academic Big 12 First Team

Grant Lingafelter

Academic All-Big 12 Second Team

David Long

All-Big 12 Freshman First Team (Athlon Sports)

Colton McKivitz

All-Freshman Third Team (Athlon Sports) All-Big 12 Freshman First Team (Athlon Sports) All-Academic Big 12 First Team

Kennedy McKoy

All-Freshman Fourth Team (Athlon Sports) All-Big 12 Freshman All-Purpose First Team (Athlon Sports)

Nick Meadows

Academic All-Big 12 Second Team

Mike Molina

All-Academic Big 12 First Team

Noble Nwachukwu

WVU Permanent Captain All-Big 12 Second Team (ESPN.com)

Tyler Orlosky

WVU Permanent Captain WVU Ed Pastilong Football MVP Rimington Trophy Finalist Senior CLASS Award Finalist (one of 10) Senior CLASS Award All-American (First team) CBSSports.com All-American (Second team) Associated Press All-American (Second team) FWAA All-American (Second Team)

(Orlosky continued)

USA Today All-American (Second team) Phil Steele All-American (Second team) SI.com All-American (Second team) Athlon Sports All-American (Third team) SBNation All-American (Fourth team) All-Academic Big 12 First Team All-Big 12 First Team (ESPN.com, Coaches, AP) All-Big 12 First Team (Athlon Sports, Phil Steele)

Adam Pankey

All-Big 12 Second Team (AP, ESPN.com) All-Big 12 Third Team (Phil Steele)

Khairi Sharif

Academic All-Big 12 Second Team

Daikiel Shorts

WVU Permanent Captain All-Big 12 Second Team (Coaches) All-Big 12 Third Team (Phil Steele)

Adam Shuler

All-Big 12 Freshman Second Team (Athlon Sports)

Logan Thimons

WVU Defensive Scout Team Player of the Year

Ka'Raun White

Academic All-Big 12 Second Team

Kyzir White

All-Big 12 Second Team (ESPN.com)

SENIOR ALL-STAR GAMES

- ✓ Six players from the 2016 Mountaineer football team earned invitations to four different senior all-star games
- Sean Walters (S) and Darrien Howard (DL) played in the Tropical Bowl in Daytona Beach, Florida on Jan. 15
- ✓ Adam Pankey (OL) will play in the East-West Shrine Game on Jan. 21 at Tropicana Field in St. Petersburg, Florida
- ✓ Jeremy Tyler (S) will take part in the NFLPA Collegiate Bowl on Jan. 21 at California State - Dominguez Hills in Dominguez Hills, California
- ✓ Rasul Douglas (CB) and Tyler Orlosky (OL) will play in the Reese's Senior Bowl on Jan. 28 at Ladd-Peebles Stadium in Mobile, Alabama

WVU'S WEEK-	BY-WEE	K NATIONAL RAI	NKINGS
Week	AP	USA Today	CFP
Preseason			
Sept. 4	RV	RV	
Sept. 11		RV	
Sept. 18		RV	
Sept. 25	RV	RV	
Oct. 3	22	20	
Oct. 8	20	18	
Oct. 16	12	13	
Oct. 23	10	9	
Oct. 30	14	15	20
Nov. 6	11	10	16
Nov. 13	10	9	14
Nov. 20	19	17	18
Nov. 27	14	13	16
Dec. 3	14	12	16
Final	18	17	N/A









WVU IN THE RANKINGS ...

	NCAA		Big	12
Scoring Offense	50 (31	.2)	4	(32.4)
Rushing Offense	25 (22	8.4)	2	(249.9)
Scoring Defense	35 (24	.0)	1	(24.1)
Rushing Defense	60 (16	8.2)	2	(162.3)
Passing Offense	42 (25	7.2)	7	(248.3)
Total Offense	17 (48	5.5)	5	(498.2)
Passes Had Intercepted	64 (11)	7	(5)
Pass Defense	104 (25	7.7)	5	(258.3)
Total Defense	74 (42	5.9)	1	(420.7)
Kickoff Returns	57 (21	.2)	5	(21.5)
Punt Returns	124 (1.9	9)	9	(1.0)
Net Punting	48 (38	.2)	9	(37.5)
Passing Efficiency	31 (14	5.1)	4	(145.7)
Turnover Margin	38 (+0	.3)	3	+0.6
Interceptions	35 (14	.)	T3	(10)
Pass Eff. Defense	46 (12	4.2)	2	(124.8)
First Downs	20 (31	4)	3	(223)
First Down Defense	93 (28	4)	1	(190)
Third Down Conv.	45 (42	.8)	7	(40.9)
Opponent Third Down	72 (40	.3)	3	(39.0)
Fourth Down Conv.	61 (50	.0)	3	(58.3)
Opponent Fourth Down	17 (35	.0)	1	(33.3)
Sacks By	89 (23	.)	T7	(20)
Sacks Against	52 (25	.)	3	(20)
Tackles for Loss	110 (61)	43	(xxx)
Tackles for Loss Allowed	63 (75	.)	55	(xxx)
Penalties	86 (85	.)	9	(60)
Possession Time	77 (29	:07)	T6	(28:44)
Punt Return Defense	41 (6.0))	5.3	(xxx)
Kickoff Return Defense	103 (23	.0)	10	(35.8)
Turnovers Gained	24 (25	.)	T1	(19)
Fumbles Gained	24 (11)	T2	(9)
Red Zone Offense	92 (80	.7%)	8	(78.6%)
Red Zone Defense	59 (84	.0%)	7	(88.6%)

OVERTIME GAMES

- The 33-26 overtime loss to Oklahoma State in 2015 marked the 14th overtime game in West Virginia history. The Mountaineers own a 6-8 record in overtime games.
- ✓ WVU played its first overtime game vs. Pitt in 1997, dropping a three-overtime thriller, 41-38.

Overtime Games

Oct. 10, 2015 Nov. 30, 2013 Nov. 9, 2013 Nov. 2, 2013 Nov. 3, 2012 Oct. 29, 2010 Sept. 10, 2010 Nov. 8, 2008 Sept. 18, 2008 Dec. 2, 2006 Oct. 15, 2005 Sept. 18, 2004 Nov. 11, 2000 Nov. 28, 1997

Oklahoma State 33, WVU 26, OT lowa State 52, WVU 44, 3OT Texas 47, WVU 40, OT WVU 30, TCU 27, OT TCU 39, WVU 38 2OT UConn 16, WVU 13 OT WVU 13 OT WVU 24, Marshall 21 OT Cincinnati 26, WVU 23 OT Colorado 17, WVU 14 OT WVU 41, Rutgers 39, 3OT WVU 46, Louisville 44, 3OT WVU 19, Maryland 16 OT WVU 31, Rutgers 24, 2OT Pitt 41, WVU 38, 3OT

WVU'S RECORD WHEN WEARING ... (SINCE 2001)

Blue Jersey - Gold Pants: 28-9 Blue Jersey - White Pants: 7-5 Blue Jersey - Blue Pants: 24-9 White Jersey - Gold Pants: 12-10 White Jersey - White Pants: 20-16 White Jersey - Blue Pants: 16-8 Gold Jersey - Blue Pants: 9-1 Gold Jersey - Gold Pants: 5-3 Gold Jersey - White Pants: 4-1 Gold Jersey - Gray Pants: 0-1 Gray Jersey - Gray Pants: 1-0

Nike Pro Combat Uniforms: 1-1



SkylerHOWARD

SALUTE TO THE 2016 SENIORS

✓ WVU's game against Miami marked the final. game for 21 WVU seniors.
This year's class included: Justin Arndt (LB),

Christian Brown (DL), Antonio Crawford (CB), Rasul Douglas (CB), Maurice Fleming (CB), Jarrod Harper (S), Darrien Howard (DL), Skyler Howard (QB), Nana Kyeremeh (CB), Devonte Mathis (WR), Tony Matteo (OL), Noble Nwachukwu (DL), Tyler Orlosky (OL), Adam Pankey (OL), Daikiel Shorts Jr. (WR), Rushel Shell (RB), Khairi Sharif (S), Sylvester Townes (OL), Jeremy Tyler (CB), Sean Walters (LB), Brendan Willis (OL)

NATIONAL POLLS

- ✓ West Virginia finished the 2016 season ranked No. 18 in the Associated Press Poll and No. 17 in the Amway Coaches Poll.
- ✓ West Virginia entered both polls for the first time on Oct. 2, appearing at No. 22 in the Associated Press Poll and No. 20 in the Coaches Poll.
- ✓ The Mountaineers continued to climb the polls until reaching as high as No. 10 on Oct. 23 in the AP Poll and No. 9 in the Coaches' Poll and matched the previous highs once again in the Nov. 13 polls.
- √WVU was ranked in the Top 25 for 11 straight weeks and spent two weeks in the Top 10
- ✓ Since 2011, Dana Holgorsen's squads have been ranked during five of his six years and have been among the Top 25 during 36 different weeks and in the Top 10 nine weeks.
- This marks the second time in Holgorsen's tenure that his squad's were ranked when the season ending (2011 - 17 AP, 18 Coaches).

AGAINST RANKED TEAMS

- ✓ Beginning with a 27-0 loss to Fordham on Oct. 18, 1941, West Virginia has played 148 games against nationally ranked teams. Of those, 41 have been Mountaineer victories.
- ✓ Since 2001, WVU has posted 19 victories over ranked teams.

FOR STARTERS

- ✓ In 2016, the Mountaineers had a total of 36 players. with at least one game of starting experience.
- Tops on that list were senior offensive lineman Tyler Orlosky (42), senior defensive lineman Noble Nwachukwu (38), senior offensive lineman Adam Pankey (36) and senior receiver Daikiel Shorts Jr. (36).

FIRST-TIME STARTERS

✓ Fifteen Mountaineers earned their first career start during the 2016 season: Justin Arndt (LB). Toyous Avery (S), Elijah Battle (CB), Antonio Crawford (CB), Justin Crawford (RB), Maurice Fleming (CB), Marvin Gross Jr. (S), Darrien Howard (DL), Gary Jennings (WR), David Long (LB), Colton McKivitz (OL), Kennedy McKoy (RB), Adam Shuler II (DL), Sean Walters (LB) and Kyzir White

True and Redshirt Freshmen

- ✓ Eight true freshmen saw action for the Mountaineers in 2016: Reese Donahue (DL), Adam Hensley (LB), Kennedy McKoy (RB), Martell Pettaway (RB), Zach Sandwisch (LB), Marcus Simms (WR), Steven Smothers (WR) and Jovanni Stewart (S).
- Eleven redshirt freshmen played for the Mountaineers in 2016: Jordan Adams (CB), Chris Chugunov (QB), Rob Dowdy (OL/TE), Deamonte Lindsay (S), David Long (LB), Colton McKivitz (OL), Alec Shriner (DL), Adam Shuler II (DL), Kevin Williams (CB) and Stone Wolfley (TE/FB).

FIFTH-YEAR SENIORS

√There were 16 fifth-year seniors on the 2016 roster: Justin Arndt (LB), Christian Brown (DL), Antonio Crawford (CB), Rasul Douglas (CB), Maurice Fleming (CB), Jarrod Harper (S), Nana Kveremeh (CB). Devonte Mathis (WR). Tony Matteo (OL), Noble Nwachukwu (DL), Tyler Orlosky (OL), Adam Pankey (OL), Rushel Shell (RB), Khairi Sharif (S), Sylvester Townes (OL) and Sean Walters (LB)

FIRST-TIME PLAYERS

√ There were 28 Mountaineers who saw their first WVU action during the 2016 season: Jordan Adams (CB), Toyous Avery (S), Elijah Battle (CB), Chris Chugunov (QB), Antonio Crawford (CB), Justin Crawford (RB), Mike Daniels (CB), Rob Dowdy (OL), Michael Ferns (TE/FB), Maurice Fleming (CB), Reese Donahue (DL), Adam Hensley (LB), Matt Jones (OL), Billy Kinney (P), Deamonte Lindsay (S), David Long (LB), Colton McKivitz (OL), Kennedy McKoy (RB), Martell Pettaway (RB), Zach Sandwisch (LB), Marcus Simms (WR), Alec Shriner (DL), Adam Shuler II (DL), Steven Smothers (WR), Jovanni Stewart (S), Trevon Wesco (TE/FB), Kyzir White (S), Kevin Williams (CB) and Stone Wolfley (TE/FB).





JeremyTYLER

Mountaineer Graduates

- ✓ Six Mountaineers from the 2016 team graduated on Dec. 16: Justin Arndt (LB), Christian Brown (DL), Kyle Bosch (OL), Hodari Christian (LB), Noble Nwachukwu (DL) and Adam Pankey (OL).
- Nine Mountaineers on the team already had earned their bachelor's degree before the start of the 2016 season: DJ Carozza (DL), Maurice Fleming (CB), Jarrod Harper (S), Skyler Howard (QB), Tony Matteo (OL), Tyler Orlosky (OL), Khairi Sharif (S), Sylvester Townes (OL) and Sean Walters (LB)

ALL-AMERICAN MOUNTAINEERS

- In 2016, Rasul Douglas and Tyler Orlosky were named to several All-American teams.
- ✓ Douglas was named a second-team selection by Associated Press, Walter Camp, Football Writers, Pro Football Focus, USA Today and CBSSports and to the third team by SB Nation.
- Orlosky was named a first-team selection by Senior CLASS, a second-team selection by AP, FWAA, USA Today, Sl.com and CBSSports and to the fourth team by SB Nation. He also was a finalist for the Rimington Trophy, signifying the top center in the nation and the program's first Senior CLASS Award finalist.

BIG 12 HONORS

- West Virginia had 10 selections on one of three Big 12 teams selected for the 2016 season (Associated Press, Coaches and ESPN.com).
- ✓ Running back Justin Crawford was named the Big 12 Newcomer of the Year by the coaches and ESPN.com, and cornerback Rasul Douglas was named the defensive player of the year by ESPN.com. WVU coach Dana Holgorsen was named the Big 12 Coach of the Year by ESPN.com.
- ✓ Leading the way were unanimous first-team selections, center Tyler Orlosky and Douglas. Kyle Bosch (OL) was a first-team selection on the AP and ESPN.com teams, and Shelton Gibson (WR) was named first team as an all-purpose player by the AP.
- ✓ Named to the second team were running back Justin Crawford (AP, ESPN.com), Gibson (Coaches, ESPN.com), defensive lineman Noble Nwachukwu (ESPN.com), offensive lineman Adam Pankey (AP, ESPN.com), receiver Daikiel Shorts (Coaches) and safety Kyzir White (ESPN.com).

Terrific 10

- With the 24-21 win against Baylor on Dec. 3, WVU earned its 10th win of the season, marking the first time since 2011 and second time under Dana Holgorsen WVU has reached the 10-win mark
- WVU has finished with 10 or more wins in a season eight times (1922, 1969, 1988, 1993, 2005, 2006, 2007 and 2011).

- √ The Mountaineers' 49-19 win at Iowa State on Nov. 26 was WVU's ninth win of the 2016 season
- WVU has posted nine or more wins for the first time since 2011 and for the 18th time in school history.

Eight Ball

- √ The Mountaineers' 24-20 win at Texas on Nov. 12 was WVU's eighth win of the 2016 season
- WVU has posted eight or more wins for the second straight year, 11 of the past 15 years and for the 37th time in school history.

SEVEN UP

- The Mountaineers' 48-21 win over Kansas on Nov. 5 was WVU's seventh win of the 2016 season.
- WVU has posted seven or more wins in 14 of the past 15 years and 50 years all-time.

With WVU's 24-21 win over Baylor on Dec. 3, WVU coach Dana Holgorsen earned his 46th win as the Mountaineers' head coach. He is currently in fourth place on WVU's coaching win list and needs 13 more wins to pass Art Lewis for third place on the school's win chart.

30 IS Enough

- ✓ Dating back to 1980, the Mountaineers hold a 188-17-1 record when scoring 30 or more points in a game. During the 1990s, the Mountaineers were 42-4 when scoring 30 or more points in a contest and were 40-2-1 in the '80s when reaching that mark.
- WVU is 107-13 since 2000 when scoring 30 points or more in a contest.

CAREER GAMES PLAYED/STARTS

	GP/GS	2016	2015	2014	2013
*Christian Brown, r-Sr., DL	53/27	13/13	13/13	12/1	4/0
Jarrod Harper, r-Sr. S	51/22	13/13	13/9	13/0	12/0
Daikiel Shorts, Sr., WR	51/36	13/13	13/10	13/4	12/9
Tyler Orlosky, r-Sr., OL Justin Arndt, r-Sr., LB	50/42 48/13	13/13 13/13	13/13 13/0	13/13 13/0	11/3 9/0
Noble Nwachukwu, r-Sr., DL	47/38	12/12	13/13	13/13	9/0
Jeremy Tyler, Sr., S	46/13	13/12	12/0	13/0	8/1
Adam Pankey, r-Sr., OL	45/36	12/11	12/12	13/13	8/0
*Nana Kyeremeh, r-Sr., CB	43/1	13/0	13`/0	4/0	0/0
Sean Walters, r-Sr., LB	43/3	13/3	12/0	6/0	12/0
Al-Rasheed Benton, r-Jr., LB	39/14	13/13	13/1	13/0	
Devonte Mathis, r-Sr., WR	39/3	13/1	10/2	8/0	8/0
Shelton Gibson, r-Jr., WR	38/26	13/13	13/13	12/0	
Darrien Howard, Sr., DL	38/13	13/13	13/0	8/0	4/0
Elijah Wellman, r-Jr., RB/FB Marvin Gross, r-Jr., LB	38/9 37/1	13/4 13/1	13/5 13/0	12/0 0/0	 11/0
Rushel Shell, r-Sr., RB	35/19	10/8	13/3	12/8	
Xavier Preston, Jr., LB	32/0	10/0	13/0	9/0	
Skyler Howard, Sr., QB	30/28	13/13	13/13	4/2	
Tony Matteo, r-Sr., OL	30/13	13/11	12/1	5/1	
Dravon Askew-Henry, Jr., S	26/26	0/0	13/13	13/13	
Jon Lewis, r-Jr., DL	27/0	13/0	6/0	8/0	
Kyle Bosch, r-Jr., OL	26/26	13/13	13/13		
Gary Jennings, So., WR	26/1	13/1	13/0		
Marcell Lazard, r-Jr., OL	26/12	12/6	12/6	2/0	
Jovon Durante, So., WR Khairi Sharif, r-Sr., CB	25/17 25/0	13/8 12/0	12/9 13/0		
Rasul Douglas, Sr., CB	24/12	13/12	11/0		
Grant Lingafelter, r-Jr., OL	23/0	9/0	9/0	5/0	
Ka'Raun White, r-Jr., WR	20/13	11/11	9/2		
William Crest, Jr., r-So., QB	20/0	8/0	11/0	1/0	
Hodari Christian, r-Jr., LB	18/0	9/0	7/0	2/0	
Shane Commodore, r-Jr., S	18/0	13/0	5/0		
Mike Molina, r-Jr., K	18/0	13/0	3/0	2/0	
Nick Meadows, r-Jr., LS	16/0	13/0	2/0	1/0	
Justin Crawford, Jr., RB	13/4	13/4			
Billy Kinney, r-So., P	13/0	13/0			
David Long, r-Fr., LB Colton McKivitz, r-Fr., OL	13/10 13/10	13/10 13/10			
Kennedy McKoy, Fr., RB	13/10	13/10			
Adam Shuler, r-Fr., DL	13/1	13/1			
Michael Ferns, r-So., TE/FB	12/0	12/0			
Maurice Fleming, r-Sr., CB	12/6	12/6			
Kyzir White, Jr., S	12/12	12/12			
Reese Donahue, Fr., DL	12/0	12/0			
Toyous Avery, r-So., S	11/1	11/1			
Elijah Battle, Jr., CB	11/3	11/3			
Marcus Simms, Fr., WR	10/0	10/0			
Trevon Wesco, r-So., TE/FB Yodny Cajuste, r-So., OL	10/0 8/7	10/0 1/1	 7/6		
Antonio Crawford, r-Sr., CB	9/5	9/5			
Rob Dowdy, r-Fr., TE/OL	8/0	8/0			
Sylvester Townes, r-Sr., OL	6/0	3/0	3/0		
Adam Hensley, Fr., LB	6/0	6/0			
Deamonte Lindsay, r-Fr., S	7/0	7/0			
Mike Daniels, Jr., CB	6/0	6/0			
Alec Shriner, r-Fr., DL	6/0	6/0			
Jaleel Fields, r-So., DL	4/0	0/0	4/0		
Jordan Adams, r-Fr., CB	4/0	4/0			
Ricky Rogers, r-So., WR	4/0	3/0	1/0		
Chris Chugunov, r-Fr., QB	3/0	3/0			
Kevin Williams, r-Fr., CB Alex Brooks, r-Jr., TE/FB	4/0 2/0	4/0 1/0	1/0		
Martell Pettaway, Fr., RB	3/0	3/0			
Matt Jones, r-Fr., OL	1/0	1/0			
Zach Sandwisch, Fr., LB	1/0	1/0			
Steve Smothers, Fr., WR	1/0	1/0			
Stone Wolfley, r-Fr., TE/FB	1/0	1/0			

^{* -} includes 2012 totals for Nana Kveremeh (13/1)





^{* -} Includes 2012 totals for Christian Brown (11/0)



ON NETWORK TELEVISION

- √The ESPN telecast of the WVU-Miami game marked the 237th network television game for West Virginia.
- ✓ All-time WVU is 123-113-1 in nationally televised games.

MOST TOTAL WINS OVER THE LAST 14 YEARS (2003-16)

Rk.	School	Wins
1.	Boise State	156
2.	Oklahoma	146
3.	LSU	142
4.	Ohio State	140
5.	Wisconsin	135
6.	Georgia	133
7.	Oregon	132
	TCU	132
9.	Virginia Tech	131
	Clemson	131
11.	Florida	128
	USC	128
13.	Utah	125
14.	Texas	124
15.	Auburn	123
	Florida State	123
17.	West Virginia	122
	Alabama	122
19.	Navy	120
20	Louisville	119
21.	Nebraska	118

BEST WINNING PERCENTAGE AWAY FROM HOME (ROAD OR NEUTRAL) OVER THE LAST 14 YEARS (2003-16)

(2000 20)				
Rk.	School	W-L	Winning %	
1.	Ohio State	54-18	.750	
2. 3.	Boise State	68-24	.740	
3.	Oklahoma	60-22	.732	
4.	TCU	56-27	.675	
6.	Georgia	56-26	.683	
6.	Alabama	49-24	.671	
	USC	55-27	.671	
8.	Texas	54-27	.666	
	Virginia Tech	56-28	.666	
	LSU	48-24	.666	
11.	Oregon	54-29	.651	
12.	Utah	56-31	.644	
13.	Florida	46-30	.605	
14.	Wisconsin	49-34	.590	
15.	West Virginia	48-34	.585	
16.	Navy	49-35	.583	

BEST HOME WINNING PERCENTAGE OVER THE LAST 14 YEARS (2003-16)

UVL	OVER THE LAST IT TEARS (2000 IU)				
	School	W-L	Winning %		
1.	Boise State	88-4	.957		
2.	Oklahoma	78-7	.918		
3.	Ohio State	86-12	.878		
4.	Wisconsin	85-14	.859		
5.	LSU	93-16	.853		
6. 7.	USC	72-13	.847		
7.	TCU	76-17	.817		
8.	Florida	75-18	.806		
9.	Oregon	78-19	.804		
10.	Clemson	83-21	.798		
11.	Alabama	72-19	.791		
12.	Utah	68-21	.764		
13.		74-23	.763		
14.	Georgia	76-26	.745		
15.	lowa	71-25	.740		
16.	Virginia Tech	72-26	.735		
17.	Troy	49-19	.721		
18.	Texas Tech	68-27	.716		



WVU VS. 2016 SLATE

✓ West Virginia owned a 40-50 record against its 2016 opponents. The Mountaineers have winning records over Baylor, BYU, Iowa State, Kansas, Texas, Texas Tech and Youngstown State and are even in their series with Missouri, Oklahoma State and TCU.

2016 Opponent	Series Record
Baylor	
BYU	
Iowa State	4-1
Kansas	5-1
Kansas State	2-5
Miami	3-20
Missouri	3-3
Oklahoma	2-7
Oklahoma State	
TCU	
Texas	4-2
Texas Tech	
Youngstown State	

SCORING 40 OR MORE POINTS

✓ Under Dana Holgorsen, West Virginia is 21-4 when scoring 40 or more points. Since 2000, the Mountaineers are 54-4 when hitting the 40-point plateau, and WVU is 184-4 all-time when scoring at least 40 points in a game

AVERAGE PER DOWN

- ✓ Here's a breakdown of how the 2016 West Virginia offense operated on first, second, third and fourth down:
- ✓ On first down, the Mountaineers ran 450 plays and gained 2,960 yards for a 6.6 average. On second down, the Mountaineers ran 330 plays for 2,137 yards and a 6.5 average. On third down, the Mountaineers ran 187 plays for 1,189 yards and a 6.4 average gain. West Virginia ran 16 fourth down plays in 2016, gaining 26 yards for a 1.6 average.
- ✓WVU's touchdowns came 19 times on first down (10 rushing/9 passing), 16 times on second down (5 rushing/11 passing), 12 times on third down (7 rushing/5 passing), and three touchdowns on fourth down (2 rushing/1 passing).

ACADEMIC ALL-BIG 12

- ✓ Shane Commodore, Billy Kinney, Colton McKivitz, Mike Molina and Tyler Orlosky were named to the Academic All-Big 12 First Team.
- Grant Lingafelter, Nick Meadows, Khairi Sharif and Ka'Raun White were named as second team honorees.

OFFENSIVE ANALYSIS

- ✓ Breaking down the West Virginia offensive numbers for the 2016 season shows that the Mountaineers ran a total of 983 plays, 574 coming on the ground and 409 through the air. The rushing game totaled 2,969 yards for an average of 5.2 yards per carry and 24 touchdowns. The passing attack totaled 3,343 yards, 26 touchdowns and an average of 13.4 yards per completion.
- Combine the two and the Mountaineers turned in 6,312 yards of total offense, 59 touchdowns, an average of 6.4 yards per play, and an average of 31.2 points per game.
- ✓ Deeper analysis shows that the Mountaineer offense gained 135 first downs by the run and 152 via the pass. On average, West Virginia totaled 228.4 yards per game on the ground, 257.2 yards per game passing and 485.5 yards per game of total offense.

NFL MOUNTAINEERS

✓ There are 24 former Mountaineers on NFL rosters in 2016, playing for 17 different teams.



Daryl Worley Nick Kwiatkoski Kevin White Will Clarke Adam Jones Mario Alford Don Barclay KJ Dillon Pat McAfee Tavon Austin Will Johnson J.T. Thomas Geno Smith Bruce Irvin Karl Joseph Najee Goode Wendell Smallwood Shaq Riddick Dreamius Smith Mark Glowinski Charles Sims Keith Tandy Quinton Spain Terence Garvin

Carolina Panthers Chicago Bears Chicago Bears Cincinnati Bengals Cincinnati Bengals Cleveland Browns Green Bay Packers Houston Texans Indianapolis Colts Los Angeles Rams New York Giants New York Giants New York Jets Oakland Raiders Oakland Raiders Philadelphia Eagles Philadelphia Eagles Pittsburgh Steelers Pittsburgh Steelers Seattle Seahawks Tampa Bay Buccaneers Tampa Bay Buccaneers Tennessee Titans Washington Redskins





Shelton GIBSON Justin CRAWFORD

WEST VIRGINIA OFFENSE

- ✓WVU had 32 players see action on offense in 2016; nine receivers, four running backs, five tight ends/fullbacks, 11 offensive linemen and three quarterbacks
- √Three players (Skyler Howard, Tyler Orlosky and Kyle Bosch) saw action on 900 plays, eight were used on more than 700 plays and 10 played 500 or more plays
- ✓ Four freshmen (Kennedy McKoy, Martell Pettaway, Steven Smothers, and Marcus Simms) and five redshirt freshmen (Chris Chugunov, Rob Dowdy, Matt Jones, Colton McKivitz, and Stone Wolfley) saw action on offense this season
- √ The Mountaineer offense ran 983 plays in 2016, the third most in school history. The school record for most plays in a year is 998 in 2012.
- √ The top seasons for amount of plays in WVU history:
 - 1. 998 2012
 - 2. 993 2002
 - 3. 983 2016
- 4. 966 1994
- 5. 959 2011
- ✓ Four Mountaineer running backs, Rushell Shell III, Justin Crawford, Kennedy McKoy, Martell Pettaway, rushed for at least 100 yards in a game in 2016. Crawford led the team with five 100-yard performances

- ✓ WVU has run for 150 or more yards in 22 of its last 26 games and 200 or more yards in 12 of its last 18 games
- ✓ Against Kansas, Justin Crawford and Kennedy McKoy were the first two Mountaineers to have 100 yards rushing in the same game since Nov. 7, 2015 against Texas Tech
- √ WVU ranked No. 5 in the Big 12 and No. 25 nationally in rushing offense averaging 228.4 yards per game
- ✓ In the Holgorsen era, WVU has rushed for 200 or more yards 27 times, 300 or more nine times and 400 or more twice
- ✓ In the Holgorsen era, WVU has thrown for 300 or more yards 34 times, 400 or more 11 times and 500 or more three times
- ✓ In 2016, Skyler Howard completed 113 passes for more than 10 yards, 48 for more than 20 and 17 for more than 40 yards
- ✓ WVU finished with 613 yards of total offense at lowa State and has had 400 or more yards in 20 of the last 25 games and has had 450 or more yards of total offense in nine of the past 15
- ✓ WVU's season-high 650 yards of total offense at Texas Tech was the No. 7 top total offensive performance in school history
- √WVU ranked No. 17 nationally in total offense, averaging 485.5 yards per game

2016 HOME AND AWAY

	Att-Yds-Avg 324-1,798-5.5250-1,171-4.7	
	Comp-Att-Yds-TD-Int 122-215-1,737-17-5127-194-1,606-9-6	
	Rush-Pass-Total 1,798-1,737-3,535 1,171-1,606-2,777	
Rush Defense Home (6-1) Away (4-2)	Att-Yds-Avg 301-1,299-4.3216-888-4.1	Avg/Gm 185.6 148.0
Pass Defense Home (6-1) Away (4-2)	Comp-Att-Yds-TD-Int 112-228-1,520-9-8159-250-1,830-12-6	Avg/Gm 217.1 305.0
	Rush-Pass-Total 1,299-1,520-2,819 888-1.830-2.718	

✓ The Mountaineer offense allowed an average of the mountaineer of th
1.2 sacks per game in 2016, tying for second in
the Big 12

√ The top games for total first downs in school history

- 1. 37 Maryland (2015)
- 2. 36 Washington & Lee (1923)
- 3. 35 Syracuse (1993)
- 4. 34 Colorado State (1980)
- 5. 33 Maryland (2014)
 - 33 Towson (2014)
 - 33 Baylor (2014)
 - 33 Baylor (2012)

Number of 40+ Yard Receptions since 2015			
Name, School	2015	2016	Total
Taywan Taylor, Western Kentucky	11	15	26
Shelton Gibson, West Virginia	9	11	20
James Washington, Oklahoma State	8	10	18
Carlos Henderson, Louisiana Tech	6	10	16
KD Cannon, Baylor	6	9	15
Corey Davis, Western Michigan	7	8	15
Cody Thompson, Toledo	5	10	15
Dede Westbrook, Oklahoma	2	13	15

Number of 50+ Yard Receptions sin	nce 20	15	
Name, School	2015	2016	Total
Taywan Taylor, Western Kentucky	8	7	15
Shelton Gibson, West Virginia	6	7	13
Carlos Henderson, Louisiana Tech	5	7	12
James Washington, Oklahoma State	5	5	10
Corey Davis, Western Michigan	5	5	10
N	2045		

Number of 40+ Yard Passes since	2015		
Name, School	2015	2016	Total
Patrick Mahomes, Texas Tech	21	17	38
Mason Rudolph, Oklahoma State	16	18	34
Skyler Howard, West Virginia	16	17	33
Dane Evans, Tulsa	18	15	33
Baker Mayfield, Oklahoma	11	22	33

Number of 50+ Yard Passes since 2015					
Name, School	2015	2016	Total		
Patrick Mahomes, Texas Tech	11	12	23		
Skyler Howard, West Virginia	11	11	22		
Baker Mayfield, Oklahoma	7	13	20		
Nick Mullens, ÚSM	9	11	20		

300 (or More Yards Passing (Last i	nine vears)
656	Baylor (2012)	70-63/W
532	Arizona State (2015)	43-42/W
511	Maryland (2014)	40-37/W
469	Connecticut (2011)	43-16/W
463	LSU (2011) ` ´	21-47/L
448	James Madison (2012)	42-12/W
431	Norfolk State (2011)	55-12/W
410	Louisville (2011)	35-28/L
407	Kansas (2012)	59-10/W
407	Clemson (2011)	70-33/W
401	Oklahoma State (2012)	55-34/L
389	Youngstown State (2016)	38-21/W
388	at Maryland (2011)	37-31/W
376	Oklahoma (2014)	45-33/L
372	at Cincinnati (2011)	24-21/W
365	vs. Alabama (2014)	33-23/L
359	Georgia Southern (2015)	44-0/W
	Georgia State (2013)	41-7/W
355	Towson (2014)	54-0/W
356	Iowa State (2013)	44-52/L
352	Rutgers (2010)	35-10/W
346	Texas A&M (2014)	45-37/L
338	Maryland (2012)	31-21/W
338	at Syracuse (2011)	49-23/L
334	East Carolina (2009)	35-20/W
332	vs. BYU (2016)	35-32/W
332	North Carolina (2008)	31-30/W
324	Marshall (2012)	69-34/W
322	Baylor (2014)	41-27/W
320	Oklahoma State (2013)	30-21/W
320	Oklahoma (2012)	50-49/L
318	Texas Tech (2016)	48-17W
316	Marshall (2010)	24-21/W (OT)
314	Iowa State (2016)	49-19/W
313	Liberty (2015)	41-17/W
310	Kansas State (2012)	26-20/L
302	Kansas (2014)	33-14/W
302	Auburn (2009)	30-41/L
301	Texas Tech (2014)	37-34/W
Bold = I	Holgorsen Era	







WVU'S I Season	MULTI 100-YA 2 100-yard Receivers	ARD RECEIVING 3 100-yard Receivers	G GAMES Total
2016	1	0	1
2015	1	0	1
2014	3	0	3
2012	2	1	3
2011	3	1	4
1998	1	0	1
1997	1	0	1
1996	2	0	2
1995	2	0	2
1994	1	0	1
1993	2	0	2
1972	1	0	1

1998	1 0	1
1996	2 0	2
1995	2 0	2
1994	1 0 2	1 2
1993 1972	2 0 1 0	1
1372		
WVII'S MII	LTI 100-YARD RECEIVING	GAMES
11/5/16	Kansas	W/48-21
	Daikiel Shorts Jr. (7/104/1)	
	Shelton Gibson (4/102/2)	
9/5/15	Georgia Southern Shelton Gibson (3/130/1)	W/44-0
	Jovon Durante (3/121/1)	
10/11/14	at Texas Tech	W, 37-34
	Kevin White (13/123/1)	
0/20/14	Jordan Thompson (6/109/1) Oklahoma	1 22 45
9/20/14	Kevin White (10/173/1)	L, 33-45
	Mario Alford (7/101/1)	
9/13/14	at Maryland	W, 40-37
	Kevin White (13/216/1)	
12/1/12	Mario Alford (11/131/2) Kansas	W, 59-10
12/1/12	Stedman Bailey (11/159/2)	11, 33 10
	Tavon Austin (4/110/0)	
9/29/12	Baylor	W, 70-63
	Stedman Bailey (13/303/5) Tavon Austin (14/215/2)	
	J.D. Woods (13/114/1)	
9/15/12	James Madison	W, 42-12
	Stedman Bailey (13/173/3)	
11/12/11	Tavon Austin (11/113/1) at Cincinnati	W, 24-21
,	Tavon Austin (9/126/0)	.,
	Stedman Bailey (6/104/1)	
10/8/11	Connecticut	W, 43-16
	Stedman Bailey (7/178/2) Ivan McCartney (6/131/0)	
9/24/11	LSU	L, 21-47
	Tavon Austin (11/187/0)	
0/47/44	Stedman Bailey (8/115/1)	W 27 24
9/17/11	at Maryland Tavon Austin (11/122/0)	W, 37-31
	Stedman Bailey (8/113/1)	
	Ivan McCartney (8/101/0)	
11/27/98	at Pitt	W, 52-14
	Shawn Foreman (5/115/1) Khori Ivy (6/113/2)	
12/29/97	Georgia Tech	L, 30-35
	Jerry Porter (4/124/2)	
11/0/06	Shawn Foreman (12/110/0)	W, 55-14
11/9/96	at Rutgers David Saunders (11/178/2)	W, 33-14
	Shawn Foreman (6/164/2)	
10/5/96	Boston College	W, 34-17
	David Saunders (8/191/1)	
11/4/95	Rahsaan Vanterpool (9/152/1) Rutgers	W, 59-26
	David Saunders (8/149/2)	,
	Lovett Purnell (3/134/2)	
9/2/95	Purdue	L, 24-26
	Lovett Purnell (8/149/0) David Saunders (6/130/0)	
10/15/94	at Pitt	W, 47-41
	Rahsaan Vanterpool (9/205/2)	
11/6/03	Zach Abraham (6/180/2)	W 50.22
11/6/93	Rutgers Mike Baker (8/172/2)	W, 58-22
	Jay Kearney (4/106/0)	
9/18/93	at Maryland	W, 42-37
	Mike Baker (8/126/1)	
9/23/72	Jay Kearney (3/104/1) at Virginia	W, 48-10
J123112	ut virginia	44, 40-10



✓ The Mountaineers ranked No. 29 in passing efficiency nationally and No. 4 in the Big 12

✓ When WVU has passed for 300 or more yards in the past 10 years, its record is 28-11.

✓ WVU compiled 6,312 yards of total offense in 2016, ranking second in school history.

✓ WVU converted 43.5 percent of its third-down attempts in 2016, ranking No. 38 nationally and No. 4 in the Big 12

✓ WVU averaged 267.4 passing yards per game in 2016, ranking No. 30 nationally

✓ Before the Miami game, WVU pushed its consecutive streak of 20+ first downs in a game to 14, its longest streak in the past 20 years

✓ WVU had four games with more than 600 yards of total offense in 2016, tying for second most in the Big 12

✓ The Mountaineer offense scored on 15 drives of 80 or more yards

✓ Shelton Gibson recorded 14 catches of 30 yards or more in 2016. 13 of the 14 have led to a WVU score, 11 touchdowns and two field goals.

✓ Dakiel Shorts Jr. led the team with at least one reception in each of the last 26 games.

✓ The win over Kansas State marked the first time since 2005 that WVU had been shutout in the first half and came back to win the game.

√The 16 points scored against Kansas State marked the lowest amount of points that WVU has scored and still claimed victory in the Dana Holgorsen era.

✓ Daikiel Shorts Jr. and Shelton Gibson each had 100 yards receiving against Kansas, marking the first time that WVU had two recievers with more than 100 yards receiving since the 2015 opener against Georgia Southern ✓ WVU has had at least one receiver with more than 100 yards receiving in 10 of the past 16 games, dating back to lowa State in 2015

✓ WVU registered 314 first downs in 2016, the fourth most in school history. The top seasons for first downs in school history:

1. 337 - 2014

2. 330 - 2012

3. 325 - 2015

4. 314 - 2016

5. 301 - 2011

WEST VIRGINIA DEFENSE

- ✓WVU had 28 players who saw action on defense in 2016; seven linemen, eight linebackers, seven safeties and six cornerbacks
- ✓ Three players were used on 900 or more plays in 2016, (Justin Arndt, Rasul Douglas and Jeremy Tyler), while eight players were used on 700 or more plays and 10 were used on 600 or more plays
- ✓ Three true freshman (Reese Donahue, Adam Hensley and Zach Sandwisch) and two redshirt freshman, Adam Shuler II and Alec Shriner, saw action in 2016
- WVU tied a season-high with four sacks against Baylor, marking the most sacks since finishing with four at Texas. WVU has recorded three or more sacks in five games in 2016.
- ✓ WVU has not allowed an opponent to complete more than 50 percent of its third down attempts in 34 of the past 36 games. The streak was at 27 straight before BYU

DANA	HOLGORSEN	YEAR-BY-1	YEAR (COMPARISON (FINAL S	STATISTICS)
------	-----------	-----------	--------	--------------	---------	-------------

	2016	2015	2014	2013 (12 games)	2012	2011
Scoring Offense	31.2	34.0	33.5	26.3	39.5	37.6
Scoring Defense	24.0	24.6	27.6	33.3	38.1	26.8
Rushing Offense	228.4	228.2	182.8	148.7	171.8	122.7
Rushing Defense	168.2	158.8	168.2	191.7	159.9	144.8
Passing Offense	257.2	251.5	317.0	262.3	330.2	346.8
Pass Defense	257.7	237.7	231.2	263.3	312.5	203.5
Total Offense	485.5	479.7	499.8	411.0	502.0	469.5
Total Defense	425.9	396.5	399.4	455.0	472.5	348.2
Total Turnovers (WVU/Opp)	21/25	22/31	29/14	32/28	13/20	22/23
WVU Turnovers (Int/Fumbles)	11/10	15/7	10/19	16/16	7/6	9/13
Opp Turnovers (Int/Fumbles)	14/11	23/8	12/2	12/16	10/10	14/9
Third Down Conv.	80/187 (43%)	81/206 (39%)	97/229 (42%)	59/185 (32%)	80/182 (44%)	73/180 (41%)
Opponent Third Down	83/206 (40%)	65/204 (32%)	65/207 (31%)	85/199 (43%)	89/195 (46%)	73/204 (36%)
Sacks By	23	29	20	16	23	31
Sacks Against	25	32	31	28	22	26

Marshall Mills (7/132/1) Danny Buggs (3/113/2)





JustinARNDT

WEST VIRGINIA DEFENSE

- West Virginia's defense hasn't allowed a Big 12 opponent to complete 50 percent or higher of its third-down attempts, in 24 of the past 31 games
- ✓ The WVU defense finished second in the Big 12 in pass efficiency defense
- ✓ WVU has held its opponent to less than 300 yards passing 27 times in the past 39 games, including 15 of the last 19 games
- ✓ Since the beginning of the 2014 season, WVU has held its opponents to less than 100 yards rushing 11 times, 16 times under 150 and 27 under 200 yards
- ✓ WVU held Texas Tech's running attack to just 34 yards, the fewest number of rushing yards since Kansas State finished with one in 2014
- ✓ During the past two seasons, WVU has held its opponents to less than 35 percent on third down 26 times; less than 30 percent 15 times
- ✓ The WVU defense forced a turnover in 11 of the 13 games in 2016 and 15 of the last 18 games
- ✓ Dating back to 2014 under Tony Gibson, the defense has forced a turnover in 30 of 39 games
- ✓ WVU's defense gave up just 24.0 points per game during the 2016 season, ranking No. 2 in the Big 12 in scoring defense
- WVU's defense has held Big 12 opponents to fewer than 25 points in 11 of the past 13 games
- ✓ WVU's defense had 14 interceptions in 2016, which is tied for No. 35 nationally and is tied for No. 2 in the Big 12
- ✓ Three Mountaineers (Rasul Douglas, Jeremy Tyler and Maurice Fleming) ranked in the top 13 in the Big 12 in passes defended, the most of any team in the conference
- ✓ Douglas tied for first nationally in interceptions ✓ WVU's defense held opponents to 425.9 yards
- per game, ranking third in the Big 12.

 ✓ The WVU defense gave up a season-low 17 first downs against Oklahoma State, tying Kansas
- downs against Oklahoma State, tying Kansas
 State earlier this year.

 ✓ WVU's defense faced a total of 100 plays
- WVU's defense faced a total of 100 plays against Texas, which marks the second time in 2016 that the defense has played 100 plays. Prior to 2016, the defense has seen 100 or more plays just once in the Holgorsen era.

- ✓ The top games for amount of defensive plays during the Holgorsen era:
 - 1. 101 Marshall (2012)
 - 2. 100 Missouri (2016) 100 - Texas (2016)
 - 94 Baylor (2013)
 - 4. 92 Iowa State (2013)
 - 92 Baylor (2012)
 - 6. 90 Iowa State (2014)
 - 90 Texas (2013)
 - 8. 89 Syracuse (2012)
- ✓ In the Tony Gibson Era, WVU is 15-0 when holding opponents to 20 points or less and 19-1 when opponents score less than 25
- ✓ In conference games, WVU's defense ranked No.1 in scoring defense (24.1 points/game), total defense (420.7 yds./game), opponent first downs (21.1) and opponent fourth- down conversions (33.3%)
- √ The Mountaineers also ranked second in rushing defense (162.3 yds./game) and pass defense effiency.

WEST VIRGINIA SPECIAL TEAMS

- ✓ In 2016, West Virginia featured a new long snapper (Nick Meadows), holder (Billy Kinney), kicker (Mike Molina) and punter (Billy Kinney)
- ✓ Key note about the specialists is that all three hail from West Virginia. Meadows (Williamstown), Kinney (Morgantown) and Molina (Hurricane)
- √ Molina finished 15-of-22 on field goals with a long of 50 yards
- Molina was No. 5 in the Big 12 Conference and No. 51 nationally in FGs made per game
- ✓ Molina was No. 7 in the Big 12 in field goal percentage
- ✓ Molina ranked No. 8 in Big 12 scoring and No. 4 in Big 12 scoring by kickers
- ✓ Molina ranked No. 73 nationally in scoring
- ✓ Molina averaged 58.3 yards per kickoff
- √ Kinney was No. 4 in Big 12 punting, averaging 41.7 yards per punt. He was No. 48 nationally
- ✓ Kinney placed 17 punts inside the 20 and had seven punts of 50 yards or more in his first season
- ✓ Kinney's long punt of the year was 63 yards
- ✓ Shelton Gibson ranked No. 6 in the Big 12 in kickoff returns and No. 66 nationally (21.8)
- √ Gary Jennings ranked No. 4 in Big 12 punt returns

- ✓ The top national ranking for WVU in special teams categories was No. 41 in punt return defense followed by No. 48 in net punting
- ✓ The top Big 12 ranking for the Mountaineers in special teams categories was No. 5 in kickoff returns
- ✓ Only three players registered returns in 2016 with Gibson and Jennings doing the bulk of the two Against Oklahoma, Jovon Durante added a 16-yard kickoff return
- ✓ Top special teams outing came vs. TCU, as the unit forced two Horned Frog turnovers on kickoffs
- WVU averaged 21.2 yards per kickoff return and 1.9 yards per punt return. Its net punt average was 38.2.
- ✓ WVU's kick return defense was 22.9 and its punt return defense finished at 6.0
- ✓ Leading tacklers on WVU special teams in 2016 were Marvin Gross with 10 tackles, eight on kickoffs and two on punts, followed by Shane Commodore with eight tackles, all on kickoffs. Nana Kyeremeh, David Long and Khari Sharif each added six tackles on special teams units.
- ✓ A total of 21 Mountaineers recorded at least one tackle on special teams in 2016

LOGGING CAREER PLAYS

- When looking at career plays logged by Mountaineer players, 20 players saw action on more than 1,000 plays, eight players have more than 2,000 plays and two were used on more than 3,000 plays.
- ✓ Leading the group in career plays was senior offensive lineman Tyler Orlosky, who recorded 3,544 plays over his career, 3,379 offensive plays and 165 on special teams. Senior offensive lineman Adam Pankey saw action on 3,024 plays, 2,827 on offense and 197 on special teams. Senior wide receiver Daikiel Shorts Jr. have been used on 2,761 plays, 2,528 on offense and 233 on special teams. Senior defensive lineman Noble Nwachukwu was used on 2,522 plays, 2,308 on defense and 214 on special teams. Safety Jarrod Harper was used on 2,239 plays, including 1,534 on defense and 705 on special teams.

LOOKING AT THE NUMBERS

- ✓ The Mountaineer offense saw action on 983 plays in 2016 and 995 by the defense.
- ✓ Of WVU's 983 offensive plays, Tyler Orlosky saw action on 978 plays, Skyler Howard was used on 972 and Kyle Bosch saw action on 952 plays to lead.
- ✓ Nine players were used on 600 or more plays during the season, eight were used on 700 or more plays, six saw action on 800 or more plays and three with more than 900 plays.
- ✓ Of WVU's 983 defensive plays, Rasul Douglas was used on 957 plays, Justin Arndt saw action on 936 plays and Kyzir White was used on 904 plays.
- ✓ Ten players saw action on 600 or more plays during the season, eight were used on 700 or more plays, seven saw action on 800 or more plays and three were used on 900 or more plays.
- ✓ On special teams, three players logged in more than 200 plays: Nana Kyermeh, 242, Marvin Gross, 228 and Khairi Sharif, 220.
- ✓ Five players saw action on more than 150 plays on special teams and 17 were used on more than 100 plays.











WEST VIRGINIA SEASON RANKINGS

WE	SI VIKGINIA S	EASUN KANKINGS
1. Gen 2. Gen 3. Sky l 4. Skyl 5. Marc 6. Clint	o Smith/2011 ler Howard/2016 er Howard/2015 c Bulger/1998 t Trickett/2014	PLAYS/VARDS 584/4,356 582/4,352 546/3,791 560/3,647 452/3,515 461/3,179 413/3,059
1. Gen 2. Gen 3. Marc 4. Skyl 5. Clint 6. Skyl 7. Gen	o Smith/2012 c Bulger/1998 ler Howard/2016 t Trickett/2014 er Howard/2015 o Smith/2010	COMP./ATT./YARDS 346/526/4,385 369/518/4,205 274/419/3,607 247/404/3,328 281/419/3,285 221/403/3,145 241/372/2,763 164/334/2,496
1. Gen 2. Gen 3. Clint 4. Marc 5. Sky l 6. Gen 7. Skyl	o Smith/2011 t Trickett/2014 c Bulger/1998 ler Howard/2016 o Smith/2010 er Howard/2015	369 346 281 274 241 221
1. Gen 2. Gen 3. Clint 4. Marc 5. Skyl 6. Skyl 7. Olive 8. Gen 9. Cha	o Smith/2012 t Trickett/2014 c Bulger/1998 ler Howard/2016 er Howard/2015 er Luck/1981 o Smith/2010 d Johnston/1996	526 518 419 419 404 394 372 334 334
 Ge Ge Ma Sk Sk Ge 	eno Smith/2011 arc Bulger/1998 yler Howard/2015 yler Howard/2016 eno Smith/2010	

TOUCHDOWNS RESPONSIBLE FOR

1. Geno Smith/2012	44
2. Skyler Howard/2016	36
3. Geno Smith/2011	33
Skyler Howard/2015	32
5. Pat White/2006	
6. Marc Bulger/1998	
7. Ira Errett Rodgers/1919	20
7. Ila Ellett hougels/1919	30
December Vanno	
RECEIVING YARDS	
1. Stedman Bailey/2012	
2. Kevin White/2014	. 109/1,447
3. Tavon Austin/2012	
4. Stedman Bailey/2011	72/1,279
5. Tavon Austin/2011	. 101/1.186
6. David Saunders/1996	76/1 043
7. Chris Henry/2003	41/1 006
8. Shelton Gibson/2016	43/951
9. Shawn Foreman/1998	63/948
10. Mario Alford/2014	65/0/15
11. Shawn Foreman/1997	77/029
12. Daikiel Shorts Jr./2016	
13. Shelton Gibson/2015	37/887
14. David Saunders/1998	
15. Antonio Brown/2000	
16. Chris Henry/2004	52/8/2
17. Reggie Rembert/1989	47/850
18. Rahsaan Vanterpool/1994	50/849
RECEPTIONS	
1. Stedman Bailey/2012	114/1,622
1. Stedman Bailey/2012 2. Tavon Austin/2012	114/1,289
1. Stedman Bailey/2012 2. Tavon Austin/2012	114/1,289
1. Stedman Bailey/2012 2. Tavon Austin/2012 3. Kevin White/2014	114/1,289
1. Stedman Bailey/2012. 2. Tavon Austin/2012. 3. Kevin White/2014. 4. Tavon Austin/2011.	114/1,289 109/1,447 101/1,186
1. Stedman Bailey/2012 2. Tavon Austin/2012 3. Kevin White/2014 4. Tavon Austin/2011 5. David Saunders/1998	114/1,289 109/1,447 101/1,186 77/883
1. Stedman Bailey/2012 2. Tavon Austin/2012 3. Kevin White/2014 4. Tavon Austin/2011 5. David Saunders/1998 6. Shawn Foreman/1997	114/1,289 109/1,447 101/1,186 77/883 77/928
1. Stedman Bailey/2012	114/1,289 109/1,447 101/1,186 77/883 77/928 76/1,043
1. Stedman Bailey/2012	114/1,289 109/1,447 101/1,186 77/883 77/928 76/1,043 72/1,279
1. Stedman Bailey/2012	114/1,289 109/1,447 101/1,186 77/883 77/928 76/1,043 72/1,279
1. Stedman Bailey/2012	114/1,289 109/1,447 101/1,186 77/883 76/1,043 72/1,279 72/688 69/728
1. Stedman Bailey/2012	114/1,289 109/1,447 101/1,186 77/883 76/1,043 72/1,279 72/688 65/945
1. Stedman Bailey/2012 2. Tavon Austin/2012 3. Kevin White/2014 4. Tavon Austin/2011 5. David Saunders/1998 6. Shawn Foreman/1997 7. David Saunders/1996 8. Stedman Bailey/2011 9. Jock Sanders/2009 10. Jock Sanders/2010 11. Mario Alford/2014 12. Darius Reynaud/2007	114/1,289 109/1,447 101/1,186 77/883 76/1,043 72/1,279 72/688 65/945 64/733
1. Stedman Bailey/2012	114/1,289 109/1,447 101/1,186 77/883 7/928 76/1,043 72/1,279 72/688 65/945 65/945 64/733 64/733
1. Stedman Bailey/2012	114/1,289 109/1,447 101/1,186 77/883 7/928 72/1,279 72/688 65/945 64/733 64/601
1. Stedman Bailey/2012	114/1,289 109/1,447 101/1,186 77/883 7928 72/1,279 72/688 69/728 65/945 64/601 63/894 63/948
1. Stedman Bailey/2012	114/1,289 109/1,447 101/1,186 77/883 7928 72/1,279 72/688 65/945 64/601 63/948 63/948 61/637
1. Stedman Bailey/2012	114/1,289 109/1,447 101/1,186 77/883 7928 72/1,279 72/688 65/945 64/601 63/948 63/948 61/637
1. Stedman Bailey/2012. 2. Tavon Austin/2012. 3. Kevin White/2014. 4. Tavon Austin/2011. 5. David Saunders/1998. 6. Shawn Foreman/1997. 7. David Saunders/1996. 8. Stedman Bailey/2011. 9. Jock Sanders/2009. 10. Jock Sanders/2010. 11. Mario Alford/2014. 12. Darius Reynaud/2007. 13. Mark Raugh/1981. 14. Daikiel Shorts Jr./2016. Shawn Foreman/1998. 16. J.D. Woods/2012. Tavon Austin/2010.	114/1,289 109/1,447 101/1,186 77/883 7928 72/1,279 72/688 65/945 64/601 63/948 63/948 61/637
1. Stedman Bailey/2012	114/1,289 109/1,447 101/1,186 77/883 7928 76/1,043 72/1,279 72/688 65/945 64/733 64/601 63/948 61/637 58/787
1. Stedman Bailey/2012	114/1,289 109/1,447 101/1,186 77/883 7/928 72/1,279 72/688 65/942 65/945 63/948 63/948 63/948 63/948
1. Stedman Bailey/2012	114/1,289 109/1,447 101/1,186
1. Stedman Bailey/2012	114/1,289 109/1,447 101/1,186 77/883 7928 7928 72/1,279 72/688 69/728 64/601 63/894 63/948 58/787
1. Stedman Bailey/2012	114/1,289 109/1,447 101/1,186 77/883 7928 76/1,043 72/1,279 72/688 69/728 64/601 63/894 63/948 58/787
1. Stedman Bailey/2012	114/1,289 109/1,447 101/1,186
1. Stedman Bailey/2012	114/1,289 109/1,447 101/1,186

Reggie Rembert/1989	
	11
O. Kovin White/OOt/	
8. Kevin White/2014	
Chris Henry/2003	
Cedric Thomas/1980	10
11. Shelton Gibson/2015	9
12. Shelton Gibson/2016	ρ
Tavon Austin/2011	
Tavon Austin/2010	8
Brandon Myles/2006	8
Shawn Foreman/1998	8
David Saunders/1998	
Cedric Thomas/1977	8
Danny Buggs/1972	
Jim Braxton/1970	8
0 2. 65.(61.8.167.61	
ALL BURDOOF VARRO	
ALL-PURPOSE YARDS	
	Rush/Rec/PR/KR Yards
1. Tavon Austin/2012	643/1,289/165/813/2,910
2. Tavon Austin/2011	
3. Steve Slaton/2006	1 7/4/306/0/0/2 10/
4. Avon Cobourne/2002	
5. Amos Zereoue/1998	1,462/184/0/168/1,814
6. Stedman Bailey/2012	13/1,622/0/146/1,781
7. Noel Devine/2009	
8. Amos Zereoue/1997	1,589/131/0/0/1,720
9. Mario Alford/2014	
10. Wendell Smallwood/2015	
11. Shelton Gibson/2016	
TI. Sileitori Gibsori/2016	29/95 1/0/033/ 1,0 13
Rahsaan Vanterpool/1994	
13. Charles Sims/2013	
14. Willie Drewrey/1984	
15. Noel Devine/2008	1,289/185/0/63/1,537
16. Robert Gresham/1969	1.155/147/15/188/1.505
TOTAL CONTRACTOR OF THE STATE O	1,100/11/10/100/1,000
FIELD GOALS MADE	
1. Josh Lambert/2014	30
Paul Woodside/1982	30
3. Josh Lambert/2015	
Paul Woodside/1983	
Charlie Baumann/1988.	
6. Josh Lambert/2013	17
Pat McAfee/2008	
Pat McAfee/2006	
9. Tyler Bitancurt/2011	16
10. Mike Molina/2016	15
Jay Taylor/1997	15
lov Toylor/1006	
Jay Taylor/ 1990	
MI N. 1 1 1/4000	15
Mike Vanderjagt/1992	15
Mike Vanderjagt/1992 Paul Woodside/1984	15
Mike Vanderjagt/1992 Paul Woodside/1984	15
Paul Woodside/1984	15
Paul Woodside/1984 INTERCEPTIONS	
Paul Woodside/1984 INTERCEPTIONS 1. Aaron Beasley/1994	
Paul Woodside/1984 INTERCEPTIONS 1. Aaron Beasley/1994 2. Rasul Douglas/2016	
Paul Woodside/1984 INTERCEPTIONS 1. Aaron Beasley/1994 2. Rasul Douglas/2016	
Paul Woodside/1984 INTERCEPTIONS 1. Aaron Beasley/1994 2. Rasul Douglas/2016 3. Preston Waters/1989	
Paul Woodside/1984 INTERCEPTIONS 1. Aaron Beasley/1994 2. Rasul Douglas/2016 3. Preston Waters/1989 Tim Agee/1983	
Paul Woodside/1984 INTERCEPTIONS 1. Aaron Beasley/1994 2. Rasul Douglas/2016 3. Preston Waters/1989 Tim Agee/1983 Tom Geishauser/1972	
Paul Woodside/1984 INTERCEPTIONS 1. Aaron Beasley/1994 2. Rasul Douglas/2016 3. Preston Waters/1989 Tim Agee/1983 Tom Geishauser/1972 Mike Slater/1969	
Paul Woodside/1984 INTERCEPTIONS 1. Aaron Beasley/1994 2. Rasul Douglas/2016 3. Preston Waters/1989 Tim Agee/1983 Tom Geishauser/1972	
Paul Woodside/1984 INTERCEPTIONS 1. Aaron Beasley/1994 2. Rasul Douglas/2016 3. Preston Waters/1989 Tim Agee/1983 Tom Geishauser/1972 Mike Slater/1969 Bob Snider/1952	
Paul Woodside/1984 INTERCEPTIONS 1. Aaron Beasley/1994 2. Rasul Douglas/2016 3. Preston Waters/1989 Tim Agee/1983 Tom Geishauser/1972 Mike Slater/1969 Bob Snider/1952	
Paul Woodside/1984 INTERCEPTIONS 1. Aaron Beasley/1994 2. Rasul Douglas/2016 3. Preston Waters/1989 Tim Agee/1983 Tom Geishauser/1972 Mike Slater/1969	
Paul Woodside/1984 INTERCEPTIONS 1. Aaron Beasley/1994 2. Rasul Douglas/2016 3. Preston Waters/1989 Tim Agee/1983 Tom Geishauser/1972 Mike Slater/1969 Bob Snider/1952 WEST VIRGINIA CA	
Paul Woodside/1984 INTERCEPTIONS 1. Aaron Beasley/1994 2. Rasul Douglas/2016 3. Preston Waters/1989 Tim Agee/1983 Tom Geishauser/1972 Mike Slater/1969 Bob Snider/1952 WEST VIRGINIA CA	
Paul Woodside/1984 INTERCEPTIONS 1. Aaron Beasley/1994 2. Rasul Douglas/2016 3. Preston Waters/1989 Tim Agee/1983 Tom Geishauser/1972 Mike Slater/1969 Bob Snider/1952 WEST VIRGINIA CA	
Paul Woodside/1984 INTERCEPTIONS 1. Aaron Beasley/1994 2. Rasul Douglas/2016 3. Preston Waters/1989 Tim Agee/1983 Tom Geishauser/1972 Mike Slater/1969 Bob Snider/1952 WEST VIRGINIA CA RECORD AS STARTING QUARTEI 1. Pat White/2005-08	
Paul Woodside/1984 INTERCEPTIONS 1. Aaron Beasley/1994 2. Rasul Douglas/2016 3. Preston Waters/1989 Tim Agee/1983 Tom Geishauser/1972 Mike Slater/1969 Bob Snider/1952 WEST VIRGINIA CA RECORD AS STARTING QUARTE! 1. Pat White/2005-08 2. Fred Wyant/1952-55	
Paul Woodside/1984 INTERCEPTIONS 1. Aaron Beasley/1994 2. Rasul Douglas/2016 3. Preston Waters/1989 Tim Agee/1983 Tom Geishauser/1972 Mike Slater/1969 Bob Snider/1952 WEST VIRGINIA CA RECORD AS STARTING QUARTEI 1. Pat White/2005-08 2. Fred Wyant/1952-55 3. Geno Smith/2009-12	
Paul Woodside/1984 INTERCEPTIONS 1. Aaron Beasley/1994 2. Rasul Douglas/2016 3. Preston Waters/1989 Tim Agee/1983 Tom Geishauser/1972 Mike Slater/1969 Bob Snider/1952 WEST VIRGINIA CA RECORD AS STARTING QUARTEI 1. Pat White/2005-08 2. Fred Wyant/1952-55 3. Geno Smith/2009-12	
Paul Woodside/1984 INTERCEPTIONS 1. Aaron Beasley/1994 2. Rasul Douglas/2016 3. Preston Waters/1989 Tim Agee/1983 Tom Geishauser/1972 Mike Slater/1969 Bob Snider/1952 VIEST VIRGINIA CA RECORD AS STARTING QUARTER 1. Pat White/2005-08 2. Fred Wyant/1952-55 3. Geno Smith/2009-12 4. Mike Sherwood/1968-70	
Paul Woodside/1984 INTERCEPTIONS 1. Aaron Beasley/1994 2. Rasul Douglas/2016 3. Preston Waters/1989 Tim Agee/1983 Tom Geishauser/1972 Mike Slater/1969 Bob Snider/1952 VIEST VIRGINIA CA RECORD AS STARTING QUARTER 1. Pat White/2005-08 2. Fred Wyant/1952-55 3. Geno Smith/2009-12 4. Mike Sherwood/1968-70 5. Major Harris/1987-89	15 15 16 17 18 18 18 19 19 19 19 19 19 19 19 19 19 19 19 19
Paul Woodside/1984 INTERCEPTIONS 1. Aaron Beasley/1994 2. Rasul Douglas/2016 3. Preston Waters/1989 Tim Agee/1983 Tom Geishauser/1972 Mike Slater/1969 Bob Snider/1952 VEST VIRGINIA CA RECORD AS STARTING QUARTE! 1. Pat White/2005-08 2. Fred Wyant/1952-55 3. Geno Smith/2009-12 4. Mike Sherwood/1968-70 5. Major Harris/1987-89 6. Rasheed Marshall/2001-	15 15 16 17 18 18 19 19 19 19 19 19 19 19 19 19 19 19 19
Paul Woodside/1984 INTERCEPTIONS 1. Aaron Beasley/1994 2. Rasul Douglas/2016 3. Preston Waters/1989 Tim Agee/1983 Tom Geishauser/1972 Mike Slater/1969 Bob Snider/1952 VIEST VIRGINIA CA RECORD AS STARTING QUARTER 1. Pat White/2005-08 2. Fred Wyant/1952-55 3. Geno Smith/2009-12 4. Mike Sherwood/1968-70 5. Major Harris/1987-89	15 15 16 17 18 18 19 19 19 19 19 19 19 19 19 19 19 19 19
Paul Woodside/1984 INTERCEPTIONS 1. Aaron Beasley/1994 2. Rasul Douglas/2016 3. Preston Waters/1989 Tim Agee/1983 Tom Geishauser/1972 Mike Slater/1969 Bob Snider/1952 WEST VIRGINIA CA RECORD AS STARTING QUARTER 1. Pat White/2005-08 2. Fred Wyant/1952-55 3. Geno Smith/2009-12 4. Mike Sherwood/1968-70 5. Major Harris/1987-89 6. Rasheed Marshall/2001- 7. Oliver Luck/1978-81	15 15 16 17 18 18 18 19 19 10 10 10 10 17 17 17 17 17 17 17 18 18 18 19 19 19 19 19 19 19 19 19 19 19 19 19
Paul Woodside/1984 INTERCEPTIONS 1. Aaron Beasley/1994 2. Rasul Douglas/2016 3. Preston Waters/1989 Tim Agee/1983 Tom Geishauser/1972 Mike Slater/1969 Bob Snider/1952 WEST VIRGINIA CA RECORD AS STARTING QUARTEI 1. Pat White/2005-08 2. Fred Wyant/1952-55 3. Geno Smith/2009-12 4. Mike Sherwood/1968-70 5. Major Harris/1987-89 6. Rasheed Marshall/2001-7. Oliver Luck/1978-81 8. Skyler Howard/2014-16	15 15 15 15 15 15 15 15 15 15 15 15 15 1
Paul Woodside/1984 INTERCEPTIONS 1. Aaron Beasley/1994 2. Rasul Douglas/2016 3. Preston Waters/1989 Tim Agee/1983 Tom Geishauser/1972 Mike Slater/1969 Bob Snider/1952 WEST VIRGINIA CA RECORD AS STARTING QUARTEI 1. Pat White/2005-08 2. Fred Wyant/1952-55 3. Geno Smith/2009-12 4. Mike Sherwood/1968-70 5. Major Harris/1987-89 6. Rasheed Marshall/2001- 7. Oliver Luck/1978-81 8. Skyler Howard/2014-16 Dan Kendra/1974-78	15 15 16 17 18 18 18 19 19 19 10 10 10 10 10 10 10 10 10 10 10 10 10
Paul Woodside/1984 INTERCEPTIONS 1. Aaron Beasley/1994 2. Rasul Douglas/2016 3. Preston Waters/1989 Tim Agee/1983 Tom Geishauser/1972 Mike Slater/1969 Bob Snider/1952 WEST VIRGINIA CA RECORD AS STARTING QUARTE! 1. Pat White/2005-08 2. Fred Wyant/1952-55 3. Geno Smith/2009-12 4. Mike Sherwood/1968-70 5. Major Harris/1987-89 6. Rasheed Marshall/2001-7. Oliver Luck/1978-81 8. Skyler Howard/2014-16 Dan Kendra/1974-78 Chad Johnston/1994-96	
Paul Woodside/1984 INTERCEPTIONS 1. Aaron Beasley/1994 2. Rasul Douglas/2016 3. Preston Waters/1989 Tim Agee/1983 Tom Geishauser/1972 Mike Slater/1969 Bob Snider/1952 WEST VIRGINIA CA RECORD AS STARTING QUARTE! 1. Pat White/2005-08 2. Fred Wyant/1952-55 3. Geno Smith/2009-12 4. Mike Sherwood/1968-70 5. Major Harris/1987-89 6. Rasheed Marshall/2001-7. Oliver Luck/1978-81 8. Skyler Howard/2014-16 Dan Kendra/1974-78 Chad Johnston/1994-96	
Paul Woodside/1984 INTERCEPTIONS 1. Aaron Beasley/1994 2. Rasul Douglas/2016 3. Preston Waters/1989 Tim Agee/1983 Tom Geishauser/1972 Mike Slater/1969 Bob Snider/1952 WEST VIRGINIA CA RECORD AS STARTING QUARTE! 1. Pat White/2005-08 2. Fred Wyant/1952-55 3. Geno Smith/2009-12 4. Mike Sherwood/1968-70 5. Major Harris/1987-89 6. Rasheed Marshall/2001-7. Oliver Luck/1978-81 8. Skyler Howard/2014-16 Dan Kendra/1974-78 Chad Johnston/1994-96 Marc Bulger/1997-99	15 15 16 17 18 18 18 19 19 10 10 10 10 17 17 17 17 17 17 17 18 18 18 19 19 19 19 19 19 19 18 18 14
Paul Woodside/1984 INTERCEPTIONS 1. Aaron Beasley/1994 2. Rasul Douglas/2016 3. Preston Waters/1989 Tim Agee/1983 Tom Geishauser/1972 Mike Slater/1969 Bob Snider/1952 WEST VIRGINIA CA RECORD AS STARTING QUARTE! 1. Pat White/2005-08 2. Fred Wyant/1952-55 3. Geno Smith/2009-12 4. Mike Sherwood/1968-70 5. Major Harris/1987-89 6. Rasheed Marshall/2001-7. Oliver Luck/1978-81 8. Skyler Howard/2014-16 Dan Kendra/1974-78 Chad Johnston/1994-96	15 15 16 17 18 18 18 19 19 10 10 10 10 17 17 17 17 17 17 17 18 18 18 19 19 19 19 19 19 19 18 18 14
Paul Woodside/1984 INTERCEPTIONS 1. Aaron Beasley/1994 2. Rasul Douglas/2016 3. Preston Waters/1989 Tim Agee/1983 Tom Geishauser/1972 Mike Slater/1969 Bob Snider/1952 VIEST VIRGINIA CA RECORD AS STARTING QUARTER 1. Pat White/2005-08 2. Fred Wyant/1952-55 3. Geno Smith/2009-12 4. Mike Sherwood/1968-70 5. Major Harris/1987-89 6. Rasheed Marshall/2001-7. Oliver Luck/1978-81 8. Skyler Howard/2014-16 Dan Kendra/1974-78 Chad Johnston/1994-96 Marc Bulger/1997-99 12. Jeff Hostetler/1982-83	15 15 16 17 18 18 18 19 19 18 19 18 19 18 19 19 19 19 19 19 19 19 19 19 19 19 19
Paul Woodside/1984 INTERCEPTIONS 1. Aaron Beasley/1994 2. Rasul Douglas/2016 3. Preston Waters/1989 Tim Agee/1983 Tom Geishauser/1972 Mike Slater/1969 Bob Snider/1952 VEST VIRGINIA CA RECORD AS STARTING QUARTER 1. Pat White/2005-08 2. Fred Wyant/1952-55 3. Geno Smith/2009-12 4. Mike Sherwood/1968-70 5. Major Harris/1987-89 5. Major Harris/1987-89 6. Rasheed Marshall/2001-7. Oliver Luck/1978-81 8. Skyler Howard/2014-16 Dan Kendra/1974-78 Chad Johnston/1994-96 Marc Bulger/1997-99 12. Jeff Hostetler/1982-83 TOTAL OFFENSE	15 15 16 17 18 18 18 19 19 19 18 19 19 19 19 19 19 19 19 19 19 19 19 19
Paul Woodside/1984 INTERCEPTIONS 1. Aaron Beasley/1994 2. Rasul Douglas/2016 3. Preston Waters/1989 Tim Agee/1983 Tom Geishauser/1972 Mike Slater/1969 Bob Snider/1952 WEST VIRGINIA CA RECORD AS STARTING QUARTER 1. Pat White/2005-08 2. Fred Wyant/1952-55 3. Geno Smith/2009-12 4. Mike Sherwood/1968-70 5. Major Harris/1987-89 6. Rasheed Marshall/2001-7. Oliver Luck/1978-81 8. Skyler Howard/2014-16 Dan Kendra/1974-78 Chad Johnston/1994-96 Marc Bulger/1997-99 12. Jeff Hostetler/1982-83 TOTAL OFFENSE 1. Geno Smith/2009-11	15 15 16 17 18 18 18 19 19 18 19 18 19 19 19 19 19 19 19 19 19 19 19 19 19
Paul Woodside/1984 INTERCEPTIONS 1. Aaron Beasley/1994 2. Rasul Douglas/2016 3. Preston Waters/1989 Tim Agee/1983 Tom Geishauser/1972 Mike Slater/1969 Bob Snider/1952 WEST VIRGINIA CA RECORD AS STARTING QUARTE! 1. Pat White/2005-08 2. Fred Wyant/1952-55 3. Geno Smith/2009-12 4. Mike Sherwood/1968-70 5. Major Harris/1987-89 6. Rasheed Marshall/2001-7. Oliver Luck/1978-81 8. Skyler Howard/2014-16 Dan Kendra/1974-78 Chad Johnston/1994-96 Marc Bulger/1997-99 12. Jeff Hostetler/1982-83 TOTAL OFFENSE 1. Geno Smith/2009-11	15 15 16 17 18 18 18 19 19 18 19 18 19 19 19 19 19 19 19 19 19 19 19 19 19
Paul Woodside/1984 INTERCEPTIONS 1. Aaron Beasley/1994 2. Rasul Douglas/2016 3. Preston Waters/1989 Tim Agee/1983 Tom Geishauser/1972 Mike Slater/1969 Bob Snider/1952 In Pat White/2005-08 2. Fred Wyant/1952-55 3. Geno Smith/2009-12 4. Mike Sherwood/1968-70 5. Major Harris/1987-89 6. Rasheed Marshall/2001-7. Oliver Luck/1978-81 8. Skyler Howard/2014-16 Dan Kendra/1974-78 Chad Johnston/1994-96 Marc Bulger/1997-99 12. Jeff Hostetler/1982-83 IOTAL OFFENSE 1. Geno Smith/2009-11 2. Pat White/2005-08	
Paul Woodside/1984 INTERCEPTIONS 1. Aaron Beasley/1994 2. Rasul Douglas/2016 3. Preston Waters/1989 Tim Agee/1983 Tom Geishauser/1972 Mike Slater/1969 Bob Snider/1952 WEST VIRGINIA CA RECORD AS STARTING QUARTE! 1. Pat White/2005-08 2. Fred Wyant/1952-55 3. Geno Smith/2009-12 4. Mike Sherwood/1968-70 5. Major Harris/1987-89 6. Rasheed Marshall/2001-7. Oliver Luck/1978-81 8. Skyler Howard/2014-16 Dan Kendra/1974-78 Chad Johnston/1994-96 Marc Bulger/1997-99 12. Jeff Hostetler/1982-83 TOTAL OFFENSE 1. Geno Smith/2009-11	



RUSHING YARDS 1. Avon Cobourne/1999-2002		RECEIVING YARDS 1. Tavon Austin/2009-12		TOUCHDOWN PASSES 1. Geno Smith/2009-12	
2. Pat White/2005-08		2. Stedman Bailey/2010-12		2. Skyler Howard/2014-16	60
 Noel Devine/2007-10 Amos Zereoue/1996-98 		3. David Saunders/1995-98		3. Marc Bulger/1996-99	59
5. Steve Slaton/2005-06		 Khori Ivy 1997-2000 Shawn Foreman/1995-98 	160/2,402	PASSING EFFICIENCY (MIN. 100 ATT.)	
6. Arthur Owens/1972-75	,	6. Daikiel Shorts Jr./2013-16	,	1. Geno Smith/2009-12	153 52
7. Robert Walker/1992-95		7. Rahsaan Vanterpool/1993-96		2. Jake Kelchner/1992-93	148.42
8. Quincy Wilson/1999-2003		8. Kevin White/2013-14		3. Pat White/2005-08	
9. Wendell Smallwood/2013-15	425/2,462	9. Jock Sanders/2007-10		4. Major Harris/1987-89	143.31
10. Robert Alexander/1977-80		10. Rich Hollins/1980-83	104/1,968	5. Marc Bulger/1996-99	
11. Undra Johnson/1985-88		11. Cedric Thomas/1976-80		6. Skyler Howard/2014-16	140.39
12. Robert Gresham/1968-70		12. Antonio Brown/1998-2001		COMPLETION DEPORTAGE (MIN. 100 A))
13. Garrett Ford Sr./1965-67		13. Shelton Gibson/2013-16		COMPLETION PERCENTAGE (MIN. 100 A)	
14. Major Harris/1987-89		14. Chris Henry/2003-04	93/1,878	1. Geno Smith/2009-12 2. Pat White/2005-08	
15. Adrian Murrell/1990-92 16. Rasheed Marshall/2001-04		RUNNING BACK RECEIVING YARDS	YARDS/CATCHES	3. Jarrett Brown/2006-09	
17. Rushel Shell III/2014-16		1. Jim Braxton/1968-70		4. Clint Trickett/2013-14	
18. Dwayne Woods/1973-76	406/1.970	2. Steve Slaton/2005-07		5. Marc Bulger/1996-99	
19. Anthony "A.B." Brown/1987-88		3. Noel Devine/2007-10		6. Jake Kelchner/1992-93	
		4. Tom Gray/1982-84	622/73	7. Mike Sherwood/1968-70	
QUARTERBACK RUSHING YARDS	CARRIES/YARDS	5. Wendell Smallwood/2013-15		8. Skyler Howard/2014-16	571
1. Pat White/2005-08		Robert Alexander/1977-80		luzznoznako Avola i voje (viji 100 Av)
2. Major Harris/1987-89		7. Mickey Walczak/1978-82		INTERCEPTION AVOIDANCE (MIN. 100 A)	
3. Rasheed Marshall/2001-02		8. Avon Cobourne/1999-2002		1. Geno Smith/2009-12	
4. Jarrett Brown/2006-09		9. Andrew Buie/2011-12		2. Skyler Howard/2014-16	
5. Skyler Howard/2014-16	321/1,105	10. Wendell Smallwood/2013-14 11. Charles Sims/2013		Clint Trickett/2013-14	
RUSHING ATTEMPTS	CARRIES	12. Amos Zereoue/1996-98		KICKOFF RETURN YARDAGE	YARDS/RETURNS
1. Avon Cobourne/1999-2002		13. Adrian Murrell/1991-92		1. Tavon Austin/2009-12	2 407/97
2. Amos Zereoue/1996-98		14. Rushel Shell III/2014-16		Shawn Terry/1999-2001	
3. Noel Devine/2007-10		15. Rodney Woodard/1991-93		3. Adam Jones/2002-04	
4. Pat White/2005-08		Robert Gresham/1968-70		4. Willie Drewrey/1981-84	
5. Steve Slaton/2005-06				5. Nate Terry/1997-99	
6. Robert Walker/1992-95	529	Touchdown Receptions	Touchdowns	6. Shelton Gibson/2014-16	
7. Robert Alexander/1977-80		1. Stedman Bailey/2010-12		7. Rahsaan Vanterpool/1993-96	1,163/51
8. Rasheed Marshall/2001-04		2. Tavon Austin/2009-12		VIOLOGE DETUDU AVEDAGE (MIN. OF AT	- 1
9. Quincy Wilson/1999-2003	4/4	3. Cedric Thomas/1976-80		KICKOFF RETURN AVERAGE (MIN. 25 AT	I.J
10. Garrett Ford Sr./1965-67		4. Chris Henry/2003-04		Shawn Terry/1999-2001 Darius Reynaud/2005-07	27.7
11. Rushel Shell III/2014-16 12. Undra Johnson/1985-88		5. Darius Reynaud/2005-07 Khori Ivy/1997-2000		Mario Alford/2013-14	
12. Offdra 30ffr[S0ff/1903-00	442	7. David Saunders/1995-98		4. Robert Gresham/1968-70	
Rushing Touchdowns	Touchdowns	Reggie Rembert/1988-89		5. Nate Terry/1997-99	
RUSHING TOUCHDOWNS 1. Steve Slaton/2005-07	50	9. Shelton Gibson/2014-16		6. Kerry Marbury/1971-72	
2. Pat White/2005-08	47	10. Shawn Foreman/1995-98	16	7. Adam Jones/2002-04	
3. Avon Cobourne/1999-2002		Rich Hollins/1981-83	16	8. Shelton Gibson/2014-16	23.5
Ira Errett Rodgers/1915-19		Kevin White/2013-14		Toursupourus Brancusurus For	Toucupoutus
5. Amos Zereoue/1996-98		Danny Buggs/1972-74		TOUCHDOWNS RESPONSIBLE FOR	Touchdowns
6. Noel Devine/2007-10		14. Daikiel Shorts Jr./2013-16		1. Pat White/2005-08 2. Geno Smith/2009-12	
 Rasheed Marshall/2001-04 Kerry Marbury/1971-72 		Jock Sanders/2007-10 15. Mario Alford/2013-14		3. Skyler Howard/2014-16	
9. Undra Johnson/1985-88		Brandon Myles/2004-06		3. Skyler Howard/2014-10	70
10. Rushel Shell III/2014-16		Diandon Myles/2004-00	10	TACKLES FOR LOSS	TFLS
Quincy Wilson/1999-2003		YARDS PER RECEPTION (MIN. 50)	AVERAGE	1. Julian Miller/2007-11	
Fred Wyant/1952-55		1. Shelton Gibson/2014-16		2. Grant Wiley/2000-03	
_		2. Danny Buggs/1972-74		3. James "Dirty" Davis/1998-2002.	40
RECEPTIONS	YARDS/CATCHES	3. James Jett/1989-92	20.7	4. Kyle Kayden/1997-2000	39
1. Tavon Austin/2009-12		4. Chris Henry/2003-04	20.2	5. David Upchurch/1998-00	34
2. Stedman Bailey/2010-12		DAGGUEG VARRO	COLUM /ATT /VARRO	6. Mike Lorello/2002-05	
3. Jock Sanders/2007-10	,	PASSING YARDS	COMP./ATT./YARDS	Will Clarke/2010-13	
4. David Saunders/1995-98		1. Geno Smith/2009-12		8. Delbert Fowler/1977-80	
 Daikiel Shorts Jr./2013-16 Shawn Foreman/1995-98 		2. Marc Bulger/1996-99		Adam Lehnortt/2001-04 Bruce Irvin/2010-11	
7. Khori Ivy 1997-2000		4. Pat White/2005-08		11. Noble Nwachukwu/2013-16	
8. Antonio Brown/1998-2001		4.1 at Willio/2000 00	00111 0010,040	TT. NODIC NWGOTIGRWA/2010 TO	
o. /o 2. o		Passing Attempts	ATTEMPTS	QUARTERBACK SACKS	SACKS
RUNNING BACK RECEPTIONS	CATCHES/YARDS	1. Geno Smith/2009-11	1,465	1. Canute Curtis/1993-96	
1. Noel Devine/2007-10	98/710	2. Marc Bulger/1996-99	1,023	2. Gary Stills/1996-98	
2. Tom Gray/1982-84		3. Skyler Howard/2014-16	917	3. Bruce Irvin/2010-11	
3. Mickey Walczak/1978-82		4. Oliver Luck/1978-81		4. Renaldo Turnbull/1986-89	
4. Wendell Smallwood/2013-15		5. Chad Johnston/1993-96	839	5. Darryl Talley/1979-82	
5. Steve Slaton/2005-07		PASSING COMPLETIONS	COMPLETIONS	6. Delbert Fowler/1977-80	
 Robert Alexander/1977-80 Avon Cobourne/1999-2002 	61/551	1. Geno Smith/2009-12		Julian Miller/2007-11 8. Henry Slay/1994-97	
8. Amos Zereoue/1996-98		2. Marc Bulger/1996-99		Ken Landolt/1995-98	
9. Jim Braxton/1968-70		3. Skyler Howard/2014-16		10. Noble Nwachukwu/2013-16	
10. Rushel Shell III/2014-16		4. Pat White/2005-08		11. John Thornton/1995-98	
11. Andrew Buie/2011-12, 14				Chris Parker/1985-88	











12. 409 13. 407

Kansas

WEST VIRGINIA TOP OFFENSIVE PERFORMANCES

MI	DUNTAI	NEER TOP RUSHING MAR	KS	
1.	569	Washington & Lee	November 10, 1923	
2.	536	East Carolina	September 28, 2002	
3.	517	Connecticut	November 24, 2007	
4.	478	East Carolina	September 4, 2004	
5.	457	Syracuse	October 14, 2006	
6.	458	Oklahoma	November 17, 2012	
7.	451	Pitt	November 24, 2005	
8.	446	Syracuse	October 30, 1993	
	446	Rutgers	November 3, 2001	
	437	Pitt	November 16, 2006	
	427	Cincinnati	October 17, 1987	
	426	Kansas	November 21, 2015	
	397	East Carolina	September 22, 2007	
	394	Eastern Washington	September 9, 2006	
	382	Georgia	January 2, 2006	
16.	379	Washington & Lee	November 10, 1923	
	379	East Carolina	November 7, 1992	
	378	Pitt	September 29, 1990	
19.	376	West Virginia Wesleyan	October 1, 1938	
	376	Louisville	November 22, 2008	
MOUNTAINEER TOP PASSING MARKS				

Mu	OUNTAL	NEER TOP PASSING M.	ARKS
1.	656	Baylor	September 29, 2012
2.	532	Arizona State	January 2, 2016
3.	511	Maryland	September 13, 2014
4.	469	UConn	October 8, 2011
5.	463	LSU	September 24, 2011
6.	452	Missouri	December 26, 1998
7.	448	James Madison	September 15, 2012
8.	431	Norfolk State	September 10, 2011
9.	416	Pitt	September 28, 1968
10.	410	Louisville	November 5, 2011

10. 401	Ranous	December 1, 2012
407	Clemson	January 4, 2012
15. 401	Oklahoma State	November 10, 2012
16. 396	Pitt	October 15, 1994
17390	Purdue	September 2, 1995
18. 389	Youngstown State	September 10, 2016
19. 388	Maryland	September 17, 2011
20. 380	Miami	October 24, 1998
21. 376	Oklahoma	September 20, 2014
22. 372	Cincinnati	November 12, 2011
23. 371	Rutgers	November 9, 1996
24. 365	Boston College	October 5, 1996
365	Alabama	August 31, 2014
MOUNTA	INEER TOP TOTAL OFFE	NSE
1. 807	Baylor	September 29, 2012
2. 778	Oklahoma	November 17, 2012
3. 694	Maryland	September 13, 2014
4. 676	Arizona State	January 2, 2016
5. 674	Washington & Lee	November 10, 1923
6. 655	Marshall	September 1, 2012
7. 654	Syracuse	October 30, 1993
8 65N	Toyac Toch	October 15, 2016

November 27, 1998 December 1, 2012

2.	778	Oklahoma	November 17, 2012
3.	694	Maryland	September 13, 2014
4.	676	Arizona State	January 2, 2016
5.	674	Washington & Lee	November 10, 1923
6.	655	Marshall	September 1, 2012
7.	654	Syracuse	October 30, 1993
8.	650	Texas Tech	October 15, 2016
9.	647	Kansas	December 1, 2012
10.	643	Bowling Green	October 1, 2011
11.	641	Pitt	October 2, 1965
	641	Pitt	November 16, 2006
13.	630	Kansas	November 21, 2015
14.	627	Rutgers	November 3, 2001
15.	624	Youngstown State	September 10, 2016
	624	Connecticut	November 24, 2007
17.	623	Pitt	November 27, 1999
18.	621	East Carolina	September 4, 2004
-			

CHARTING WVU PLAYERS OF THE WEEK

Game	O-Champ	D-Champ	ST-Champ	O-Scout	D-Scout	Big 12
Missouri	D. Shorts	J. Arndt	M. Molina	A. Marenco	C. Behrndt	
Youngstown State	S. Howard	K. Sharif	B. Kinney	W. Grier	A. Marenco	
vs. BYU	S. Gibson	M. Fleming	N. Meadows	B. Willis	O. Kamara	
Kansas State	J. Crawford	K. White	N. Kyeremeh	C. Parry	T. Lilly	
at Texas Tech	R. Shell III	S. Walters	M. Ferns	C. Watts	J. Pooler	S. Howard
TCU	T. Orlosky	N. Nwachukwu	S. Commodore	B. Watson	S. Mahone	
at Oklahoma State	None	None	None	None	None	
Kansas	E. Wellman	N. Nwachukwu	M. Gross	M. Pettaway	S. Campbell	J. Crawford
at Texas	K. McKoy	R. Douglas	B. Kinney	E. Drummond	Ja. Adams	
Oklahoma	None	None	None	None	None	J. Crawford
at Iowa State	A. Pankey	D. Howard	S. Commodore	S. Smothers	J. Campbell	M. Pettaway
Baylor	D. Shorts	M. Gross	T. Avery	L. Thimmons	J. Sills	M. Gross
						J. Crawford
Miami	None	None	None	None	None	

WEST VIRGINIA BESTS	
	Washinston 0 Las 4000
Rushing Yards569 vs.	
Passing Yards	
Total Yards	
Total First Downs	
Low Rushing Yards All	
Low Passing Yards All	
Low Total Yards Allowed	
Fewest First Downs All	
Longest TD run	96 vs. N. Illinois 1986
Longest Non-TD Run	
Longest TD Reception	
Longest Non-TD Reception	
Points (Game)	
Victory Margin	89 vs. Geneva 1951
WEST VIRGINIA BESTS - 2010 I	DECADE
Rushing Yards	458 vs. Oklahoma '12
Passing Yards	
Total Yards	
Total First Downs	
First Downs Rushing	,
First Downs Passing	
Low Rushing Yards All	
Low Passing Yards All.	
Low Total Yards Allowed	

Fewest 1st Downs Passing All.......2 vs. KU'13,GSU '15
Longest TD run.......80 vs. Rutgers '11
Longest Non-TD Run.....70 vs. Marshall '12

Longest TD Reception......87 vs. Baylor '12

WEST VIRGINIA BESTS - HOLGORSEN ERA

Rushing Yards	458 vs. Oklahoma '12
Passing Yards	
Total Yards	
Total First Downs	37 vs. Maryland '15
First Downs Rushing	18 vs. Kansas '15
First Downs Passing	23 vs. LSU '11
Low Rushing Allowed	1 vs. Kansas State '14
Low Passing Yards Allowed	29 vs. Ga.Southern '15
Low Total Yards Allowed	122 vs. Towson '14
Fewest 1st Downs Allowed	7 vs. Towson '14
Fewest 1st Downs Rushing All	0 vs. Kansas St. '14
Fewest 1st Downs Passing All	2 vs.KU'13,GSU'15
Longest TD run	
Longest Non-TD Run	70 vs. Marshall '12
Longest TD Reception	87 vs. Baylor '12
Longest Non-TD Reception	75 vs. Okla. St. '12
Points (Game) 70 vs.	Clemson '11, Baylor '12
Points (Half) 49 (Fi	rst Half) vs. Clemson '11
Points (Qtr)35 (S	
Victory Margin	54 vs. Towson '14

2016 BIG 12 STANDINGS

	Big 12	Pct.	Overall	Pct.
Oklahoma	9-0	1.000	11-2	.846
West Virginia	7-2	.777	10-3	.769
Oklahoma State	7-2	.777	10-3	.769
Kansas State	6-3	.667	9-4	.692
TCU	4-5	.444	6-7	.462
Baylor	3-6	.333	7-6	.538
Texas	3-6	.333	5-7	.417
Texas Tech	3-6	.333	5-7	.417
Iowa State	2-7	.222	3-9	.250
Kansas	1-8	.111	2-10	.167





SPECIAL TEAMS/DEFENSIVE TOUCHDOWNS SINCE 2000

2016

Rasul Douglas 54 interception return vs. BYU

Terrell Chestnut 32 interception return at Kansas Jared Barber 42 fumble return vs. Texas Shelton Gibson 100 kickoff return at Baylor

2014

KJ Dillon 35 interception return vs. Texas A&M Terrell Chestnut 35 fumble recovery vs. TCU Dravon Henry 52 interception return at Oklahoma State

Mario Alford 94 kickoff return vs. Kansas Mario Alford 100 kickoff return vs. Alabama

Karl Joseph 38 fumble return vs. Iowa State Karl Joseph 0 fumble return at Baylor Darwin Cook 32 interception return at Baylor Ishmael Banks 58 interception return vs. Oklahoma State

Tavon Austin 76 punt return vs. TCU Tavon Austin 100 kickoff return vs. Kansas State Doug Rigg 51 fumble return vs. Maryland Isaiah Bruce 43 fumble return vs. Marshall

2011

Darwin Cook 99 fumble return vs. Clemson Pat Miller 52 interception return at USF Tavon Austin 90 kickoff return at USF Julian Miller 0 fumble recovery at Cincinnati Terence Garvin 37 interception return at Maryland Tavon Austin 100 kickoff return vs. Marshall

Sidney Glover 24 interception return at Rutgers Tavon Austin 98 kickoff return vs. UConn

Mortty Ivy 29 interception return vs. Villanova

2007

Reed Williams 0 fumble recovery vs. UConn Eric Wicks 44 fumble return vs. Louisville Keilen Dykes 19 interception return vs. Syracuse

2006

Vaughn Rivers 50 punt return vs. Mississippi State Darius Reynaud 96 kickoff return vs. Maryland

Jamille Addae 40 interception return vs. Pitt Thandi Smith 1 punt return vs. Rutgers Antonio Lewis 77 punt return vs. East Carolina Eric Wicks 31 interception return vs. Syracuse

Mike Lorello 21 interception return vs. Connecticut Eric Wicks 34 interception return vs. Virginia Tech Adam Lehnortt 21 fumble return vs. James Madison

Adam Jones 76 punt return vs. East Carolina

Lance Frazier 64 punt return vs. Temple Adam Jones 47 fumble return vs. Temple Adam Jones 49 interception return vs. Boston

Adam Jones 87 kickoff return vs. BC Joe Hunter 0 punt return vs. UCF

2002

Arthur Harrison 0 fumble recovery vs. East Carolina

Angel Estrada 43 interception return vs. Rutgers

2001

Shawn Terry 100 kickoff return vs. Maryland Shawn Hackett 10 fumble return vs. Rutgers Shawn Hackett 50 interception return vs. Rutgers

Grant Wiley 22 interception return vs. Boston

Shawn Hackett 41 interception return vs. Boston

Grant Wiley 15 interception return vs. Idaho Ben Meighan 36 fumble return vs. VT Shawn Terry 100 kickoff return vs. Syracuse Bryant 49 interception return vs. Rutgers Jason Davis 0 fumble return vs. East Carolina Shawn Terry 89 kickoff return vs. Pitt Lance Frazier 32 interception return vs. Pitt Shawn Terry 99 kickoff return vs. Ole Miss

Scoring 20 or more in a quarter

- ✓ West Virginia scored 21 points in the second quarter against Kansas, marking the second time in 2016 in which WVU scored at least 20 points in a quarter.
- WVU has scored 20 or more points in a quarter 52 times since 2001 and has done it in two quarters of a game eight different times.

Game	Year	Points	Quarter
Kansas	2016	21	2nd
Texas Tech	2016	21	4th
Kansas	2015	28	1st
Maryland	2015	21	1st
Texas A&M	2014	20	1st
Iowa State	2014	20	2nd
Towson	2014	21	2nd
Baylor	2013	21	4th
Georgia State	2013	21	4th
Kansas	2012	21	2nd
TCU	2012	21	2nd
Baylor	2012	21	3rd
Baylor	2012	21	2nd
James Madison	2012	21	1st
Marshall	2012	21	3rd
Marshall	2012	21	2nd
vs. Clemson	2011	35	2nd
Connecticut	2011	23	3rd
Bowling Green	2011 2011	21 28	2nd 3rd
Norfolk State UNLV	2011	20 21	1st
Auburn	2010	21	1st
North Carolina	2009	21	1st
Louisville	2008	21	3rd
UConn	2008	21	3rd
UConn	2007	21	4th
UConn	2007	21	3rd
Miss. State	2007	28	1st
at Marshall	2007	21	3rd
at Marshall	2007	21	4th
W. Michigan	2007	21	3rd
vs. Ga. Tech	2006	21	3rd
Cincinnati	2006	21	2nd
Cincinnati	2006	21	3rd
Syracuse	2006	21	3rd
at Miss. State	2006	21	4th
Maryland	2006	21	1st
vs. Georgia	2005	21	1st
Pitt	2005	21	4th
UConn	2005	21	2nd
at Maryland	2005	24	4th
James Madison	2004	21	2nd
East Carolina	2004	28	2nd
Temple	2003	21	1st
at East Carolina at East Carolina	2003 2003	20 21	2nd 3rd
	2003	21	1st
at Temple UT-Chattanooga	2002	21	2nd
UT-Chattanooga	2002	21	4th
Rutgers	2002	28	1st
Rutgers	2001	31	2nd
Kent State	2001	21	3rd
	_501		Old

N	NCAA ALL-TIME LEADERS BY VICTORIES				
Tea	am	Years	Games	Record	Pct.
1.	Michigan	138	1,304	946-334-36	.739
2.	Notre Dame	129	1,258	896-320-42	.729
3.	Texas	125	1,284	891-360-33	.707
4.	Nebraska	129	1,301	889-372-40	.699
5.	Ohio State	129	1,261	886-322-53	.724
6.	Alabama	123	1,248	877-327-43	.720
7.	Oklahoma	123	1,246	872-321-53	.721
8.	Penn State	131	1,294	867-385-41	.686
9.	Tennessee	121	1,257	829-375-53	.681
10.	USC	124	1,212	822-336-54	.700
11.	Georgia	124	1,266	794-418-54	.648
12.	LSU	124	1,233	778-408-47	.650
13.	Auburn	125	1,227	749-432-47	.630
14.	West Virginia	125	1,267	737-485-45	.599
15.	Virginia Tech	124	1,235	728-462-46	.608
16.	Texas A&M	123	1,244	725-471-48	.602
17.	Georgia Tech	125	1,256	724-489-43	.594
18.	Pitt	128	1,276	713-520-43	.576









MOUNTAINEER 250-YARD PASSING GAMES



SkylerHo	OWARD
----------	-------

A/C/Yds
45/51/656
28/51/532
37/49/511
38/65/463
27/45/450
34/50/429
27/37/416
34/39/411
31/44/410
26/37/409
23/24/407
32/43/407
16/39/396
22/35/390
20/33/389
36/49/388
32/43/380
25/41/376
29/43/372
20/34/371
29/45/365
36/54/364
34/48/360
16/25/359
25/41/359
21/37/356
24/36/354
18/31/354
23/28/352
25/40/353
35/40/348
26/43/348
20/45/346
32/48/346
21/37/341
30/43/338

ARD		
Name	Opponent	Date
Geno Smith	Baylor	9/29/2012
Skyler Howard	Arizona State	1/2/2016
Clint Trickett	Maryland	9/13/2014
Geno Smith	LSU	9/24/2011
Geno Smith	Connecticut	10/8/2011
Marc Bulger	Missouri	12/26/98
Mike Sherwood	Pitt	9/28/68
Geno Smith	James Madison	9/15/2012
Geno Smith	Louisville	11/5/2011
Marc Bulger	Pitt	11/27/98
Geno Smith	Kansas	12/1/2012
Geno Smith	Clemson	1/4/2012
Chad Johnston	Pitt	10/15/94
Chad Johnston	Purdue	9/2/95
Skyler Howard	Youngstown State	9/10/2016
Geno Smith	Maryland	9/17/2011
Marc Bulger	Miami	10/24/98
Clint Trickett	Oklahoma	9/20/2014
Geno Smith	Cincinnati	11/12/2011
Geno Smith	Norfolk State	9/10/2011
Clint Trickett	Alabama	8/30/2014
Geno Smith	Oklahoma State	11/10/2012
Oliver Luck	Syracuse	11/21/81
Skyler Howard	Georgia Southern	9/5/2015
Ford Childress	Georgia State	9/14/2013
Clint Trickett	Iowa State	11/30/2012
Marc Bulger	Navy	10/3/98
Chad Johnston	Boston College	10/5/96
Geno Smith	Rutgers	12/4/2010
Marc Bulger	Georgia Tech	12/29/97
Clint Trickett	Towson	9/6/2014
Marc Bulger	Pitt	11/28/97
Skyler Howard	Texas A&M	12/29/2014
Marc Bulger	Miami	10/30/99
Bernie Galiffa	Penn State	10/28/72
Geno Smith	Maryland	9/22/2012

A/C/Yds	
24/41/338	
24/31/334	
16/21/334	
31/40/332	
32/26/332	
30/20/331	
12/21/330	
32/36/323	
23/35/322	
17/37/321	
20/35/320	
18/28/320	
21/31/318	
15/21/318	
32/45/316	
20/25/314	
18/37/314	
20/28/312	
24/50/309	
21/34/309	
23/41/308	
20/33/306	
20/35/302	
28/44/301	
24/41/298	
13/19/298	
15/21/297	
15/18/296	
21/33/294	
20/25/293	
28/45/293	
17/25/291	
12/20/290	
27/34/286	
21/40/285	
19/37/285	
19/37/285 19/42/281	
19/37/285	
19/37/285 19/42/281 17/31/281	
19/37/285 19/42/281 17/31/281 16/30/280	
19/37/285 19/42/281 17/31/281 16/30/280 31/52/279	
19/37/285 19/42/281 17/31/281 16/30/280 31/52/279 17/28/279	
19/37/285 19/42/281 17/31/281 16/30/280 31/52/279 17/28/279 30/56/278	
19/37/285 19/42/281 17/31/281 16/30/280 31/52/279 17/28/279 30/56/278	
19/37/285 19/42/281 17/31/281 16/30/280 31/52/279 17/28/279 30/56/278 17/28/274	
19/37/285 19/42/281 17/31/281 16/30/280 31/52/279 17/28/279 30/56/278 17/28/274 18/29/273	
19/37/285 19/42/281 17/31/281 16/30/280 31/52/279 17/28/279 30/56/278 17/28/274 18/29/273 14/25/271	
19/37/285 19/42/281 17/31/281 16/30/280 31/52/279 17/28/279 30/56/278 17/28/274 18/29/273	
19/37/285 19/42/281 17/31/281 16/30/280 31/52/279 17/28/279 30/56/278 17/28/274 18/29/273 14/25/271 15/19/270	
19/37/285 19/42/281 17/31/281 16/30/280 31/52/279 17/28/279 30/56/278 17/28/274 18/29/273 14/25/271 15/19/270 21/35/269	
19/37/285 19/42/281 17/31/281 16/30/280 31/52/279 17/28/279 30/56/278 17/28/274 18/29/273 14/25/271 15/19/270 21/35/269 12/20/269	
19/37/285 19/42/281 17/31/281 16/30/280 31/52/279 17/28/279 30/56/278 17/28/274 18/29/273 14/25/271 15/19/270 21/35/269 12/20/269 25/35/268	
19/37/285 19/42/281 17/31/281 16/30/280 31/52/279 17/28/279 30/56/278 17/28/274 18/29/273 14/25/271 15/19/270 21/35/269 12/20/269 25/35/268 19/29/268	
19/37/285 19/42/281 17/31/281 16/30/280 31/52/279 17/28/279 30/56/278 17/28/274 18/29/273 14/25/271 15/19/270 21/35/269 12/20/269 25/35/268 19/29/268	
19/37/285 19/42/281 17/31/281 16/30/280 31/52/279 17/28/279 30/56/278 17/28/274 18/29/273 14/25/271 15/19/270 21/35/269 12/20/269 25/35/268 19/29/268 25/41/267	
19/37/285 19/42/281 17/31/281 16/30/280 31/52/279 17/28/279 30/56/278 17/28/274 18/29/273 14/25/271 15/19/270 21/35/269 12/20/269 25/35/268 19/29/268 25/41/267 11/18/267	
19/37/285 19/42/281 17/31/281 16/30/280 31/52/279 17/28/279 30/56/278 17/28/274 18/29/273 14/25/271 15/19/270 21/35/269 12/20/269 25/35/268 19/29/268 25/41/267 11/18/267 29/16/266	
19/37/285 19/42/281 17/31/281 16/30/280 31/52/279 17/28/279 30/56/278 17/28/274 18/29/273 14/25/271 15/19/270 21/35/269 12/20/269 25/35/268 19/29/268 25/41/267 11/18/267 29/16/266	
19/37/285 19/42/281 17/31/281 16/30/280 31/52/279 17/28/279 30/56/278 17/28/274 18/29/273 14/25/271 15/19/270 21/35/269 12/20/269 25/35/268 19/29/268 25/41/267 11/18/267 29/16/266 17/27/265	
19/37/285 19/42/281 17/31/281 16/30/280 31/52/279 17/28/279 30/56/278 17/28/274 18/29/273 14/25/271 15/19/270 21/35/269 12/20/269 25/35/268 19/29/268 25/41/267 11/18/267 29/16/266 17/27/265 21/26/263	
19/37/285 19/42/281 17/31/281 16/30/280 31/52/279 17/28/279 30/56/278 17/28/274 18/29/273 14/25/271 15/19/270 21/35/269 12/20/269 25/35/268 19/29/268 25/41/267 11/18/267 29/16/266 17/27/265 21/26/263 16/27/260	
19/37/285 19/42/281 17/31/281 16/30/280 31/52/279 17/28/279 30/56/278 17/28/274 18/29/273 14/25/271 15/19/270 21/35/269 12/20/269 25/35/268 19/29/268 25/41/267 11/18/267 29/16/266 21/26/263 16/27/260 32/54/260	
19/37/285 19/42/281 17/31/281 16/30/280 31/52/279 17/28/279 30/56/278 17/28/274 18/29/273 14/25/271 15/19/270 21/35/269 12/20/269 25/35/268 19/29/268 25/41/267 11/18/267 29/16/266 17/27/265 21/26/263 16/27/260	
19/37/285 19/42/281 17/31/281 16/30/280 31/52/279 17/28/279 30/56/278 17/28/274 18/29/273 14/25/271 15/19/270 21/35/269 12/20/269 25/35/268 19/29/268 25/41/267 11/18/267 29/16/265 21/26/263 16/27/260 32/54/260 16/32/259	
19/37/285 19/42/281 17/31/281 16/30/280 31/52/279 17/28/279 30/56/278 17/28/274 18/29/273 14/25/271 15/19/270 21/35/269 12/20/269 25/35/268 19/29/268 25/41/267 11/18/267 11/18/267 29/16/263 16/27/260 32/54/260 16/32/259 13/28/257	
19/37/285 19/42/281 17/31/281 16/30/280 31/52/279 17/28/279 30/56/278 17/28/274 18/29/273 14/25/271 15/19/270 21/35/269 12/20/269 25/35/268 19/29/268 25/41/267 11/18/267 29/16/266 17/27/265 21/26/263 16/32/259 13/28/257 15/31/257	
19/37/285 19/42/281 17/31/281 16/30/280 31/52/279 17/28/279 30/56/278 17/28/274 18/29/273 14/25/271 15/19/270 21/35/269 12/20/269 25/35/268 19/29/268 25/41/267 11/18/267 29/16/266 17/27/265 21/26/263 16/32/259 13/28/257 15/31/257 14/20/257	
19/37/285 19/42/281 17/31/281 16/30/280 31/52/279 17/28/279 30/56/278 17/28/274 18/29/273 14/25/271 15/19/270 21/35/269 12/20/269 25/35/268 19/29/268 25/41/267 11/18/267 29/16/266 17/27/265 21/26/263 16/32/259 13/28/257 15/31/257	
19/37/285 19/42/281 17/31/281 16/30/280 31/52/279 17/28/279 30/56/278 17/28/274 18/29/273 14/25/271 15/19/270 21/35/269 12/20/269 25/35/268 19/29/268 25/41/267 11/18/267 29/16/266 17/27/265 21/26/263 16/27/260 32/54/260 16/32/259 13/28/257 15/31/257 21/32/257	
19/37/285 19/42/281 17/31/281 16/30/280 31/52/279 17/28/279 30/56/278 17/28/274 18/29/273 14/25/271 15/19/270 21/35/269 12/20/269 25/35/268 19/29/268 25/41/267 11/18/267 29/16/266 17/27/265 21/26/263 16/27/260 32/54/260 16/32/259 13/28/257 14/20/257 21/32/257 17/35/256	
19/37/285 19/42/281 17/31/281 16/30/280 31/52/279 17/28/279 30/56/278 17/28/274 18/29/273 14/25/271 15/19/270 21/35/269 12/20/269 25/35/268 19/29/268 25/41/267 11/18/267 29/16/266 17/27/265 21/26/263 16/27/260 32/54/260 16/32/259 13/28/257 15/31/257 14/20/257 21/32/257 17/35/256 27/43/254	
19/37/285 19/42/281 17/31/281 16/30/280 31/52/279 17/28/279 30/56/278 17/28/274 18/29/273 14/25/271 15/19/270 21/35/269 12/20/269 25/35/268 19/29/268 25/41/267 11/18/267 29/16/266 17/27/265 21/26/263 16/27/260 32/54/260 16/32/259 13/28/257 14/20/257 21/32/257 17/35/256	
19/37/285 19/42/281 17/31/281 16/30/280 31/52/279 17/28/279 30/56/278 17/28/274 18/29/273 14/25/271 15/19/270 21/35/269 12/20/269 25/35/268 19/29/268 25/41/267 11/18/267 29/16/266 17/27/265 21/26/263 16/27/260 32/54/260 16/32/259 13/28/257 15/31/257 14/20/257 21/32/257 17/35/256 27/43/254 19/30/254	
19/37/285 19/42/281 17/31/281 16/30/280 31/52/279 17/28/279 30/56/278 17/28/274 18/29/273 14/25/271 15/19/270 21/35/269 12/20/269 25/35/268 19/29/268 25/41/267 11/18/267 29/16/266 17/27/265 21/26/263 16/27/260 32/54/260 16/32/259 13/28/257 15/31/257 14/20/257 21/32/257 17/35/256 27/43/254 19/30/254 23/35/253	
19/37/285 19/42/281 17/31/281 16/30/280 31/52/279 17/28/279 30/56/278 17/28/274 18/29/273 14/25/271 15/19/270 21/35/269 12/20/269 25/35/268 19/29/268 25/41/267 11/18/267 29/16/266 17/27/265 21/26/263 16/27/260 32/54/260 16/32/259 13/28/257 15/31/257 14/20/257 21/32/257 17/35/256 27/43/254 19/30/254 23/35/253 21/36/253	
19/37/285 19/42/281 17/31/281 16/30/280 31/52/279 17/28/279 30/56/278 17/28/274 18/29/273 14/25/271 15/19/270 21/35/269 12/20/269 25/35/268 19/29/268 25/41/267 11/18/267 29/16/266 32/54/260 32/54/260 32/54/260 32/54/260 16/32/259 13/28/257 15/31/257 14/20/257 21/35/256 27/43/254 19/30/254 23/35/253 21/36/253 13/31/252	
19/37/285 19/42/281 17/31/281 16/30/280 31/52/279 17/28/279 30/56/278 17/28/274 18/29/273 14/25/271 15/19/270 21/35/269 12/20/269 25/35/268 19/29/268 25/41/267 11/18/267 29/16/266 32/54/260 32/54/260 32/54/260 16/32/259 13/28/257 15/31/257 14/20/257 21/32/257 17/35/256 27/43/254 19/30/254 23/35/253 21/36/253 13/31/252 12/23/250	
19/37/285 19/42/281 17/31/281 16/30/280 31/52/279 17/28/279 30/56/278 17/28/274 18/29/273 14/25/271 15/19/270 21/35/269 12/20/269 25/35/268 19/29/268 25/41/267 11/18/267 29/16/266 32/54/260 32/54/260 32/54/260 32/54/260 16/32/259 13/28/257 15/31/257 14/20/257 21/35/256 27/43/254 19/30/254 23/35/253 21/36/253 13/31/252	

Name	Op
Geno Smith	Syr
Jarrett Brown	Eas
Chad Johnston	
	Rut
Skyler Howard	BY
Pat White	No
Marc Bulger	Pitt
Skyler Howard	lov
Geno Smith	Ма
Clint Trickett	Bay
Jeff Hostetler	Ok
Geno Smith	Ok
Allen McCune	Pitt
Skyler Howard	Tex
Brad Lewis	Mis
Geno Smith	Ma
Oliver Luck	Ter
Bernie Galiffa	Pitt
Marc Bulger	Bos
Clint Trickett	Ok
Dan Kendra	Vill
Darren Studstill	Mia
Mike Sherwood	Eas
Clint Trickett	Kai
Clint Trickett	Tex
Skyler Howard	Ka
	Vir
Bernie Galiffa	
Major Harris	Bos
Allen McCune	Wil
Skyler Howard	Ma
Marc Bulger	Ma
Dan Kendra	Syr
Chad Johnston	Mis
Brad Lewis	Eas
Brad Lewis	Kei
Skyler Howard	low
Jeff Hostetler	Ma
Skyler Howard	Kaı
Bernie Galiffa	Syr
Kevin White	TC
Brad Lewis	Ma
Jeff Hostetler	Ru
Geno Smith	Tex
Darren Studstill	Ter
Jeff Hostetler	Pei
Rasheed Marshall	Syr
Jake Kelchner	Ma
Skyler Howard	Tex
Oliver Luck	Col
Geno Smith	Tex
Geno Smith	Ma
Clint Trickett	TC
Bernie Galiffa	Svr
Marc Bulger	Ter
Oliver Luck	Vir
Skyler Howard	Lib
Skyler Howard	Ka
Geno Smith	
	TC
Paul Millard	Tex
Scott McBrien	Pitt
Marc Bulger	Syr
Marc Bulger	Ter
Oliver Luck	Eas
Dan Kendra	Bos
Clint Trickett	Tex
Richard Longfellow	Bos
Skyler Howard	Mis
Marc Bulger	Tul
Scott McBrien	No
Major Harris	Pitt
Jeff Hostetler	Pei

Opponent	Date
Syracuse	10/21/2011
East Carolina	9/12/2009
Rutgers	11/4/95
BYU	9/24/2016
North Carolina	12/27/2008
Pitt	11/27/99
lowa State	11/26/2016
Marshall	9/1/2012
Baylor	10/18/2014
Oklahoma Oklahoma	9/11/82 11/17/2012
Pitt	10/2/65
Texas Tech	10/15/2016
Mississippi	12/28/2000
Marshall	9/10/2010
Temple	11/8/80
Pitt [']	11/4/72
Boston College	11/21/98
Oklahoma State	9/28/2013
Villanova	10/29/77
Miami, Fla.	10/31/92
East Carolina	11/7/70
Kansas	10/4/2014
Texas Tech	10/11/2014
Kansas State	10/1/2016 9/23/72
Virginia Boston College	10/22/88
William & Mary	9/25/65
Maryland	9/26/2015
Maryland	9/19/98
Syracuse	11/25/75
Missouri	10/1/94
East Carolina	11/18/2000
Kent State	9/22/2001
Iowa State	11/29/2014
Maryland	9/18/82
Kansas State	12/5/2015 11/20/71
Syracuse TCU	12/31/84
Maryland	9/29/2001
Rutgers	11/12/83
Texas Tech	10/13/2012
Temple	11/13/93
Penn State	10/22/83
Syracuse	11/22/2003
Maryland	9/13/93
Texas	11/12/2016
Colorado State	9/13/80
Texas Maryland	10/6/2012 9/18/2010
TCU	11/2/2013
Syracuse	11/18/72
Temple	10/23/99
Virginia Tech	10/17/81
Liberty	9/12/2015
Kansas	11/5/2016
TCU	11/3/2012
Texas	11/9/2013
Pitt	11/24/2000
Syracuse	11/7/98
Temple	10/10/98
East Carolina Boston College	10/31/81 10/16/76
Texas Tech	10/16/76
Boston U.	10/19/2013
Missouri	9/3/2016
Tulsa	9/26/98
Notre Dame	10/21/2000
Pitt	9/30/89
Penn State	10/23/82



MOUNTAINEER 100-YARD RECEIVERS

Name Stedman Balley 303/13 Baylor/2012 Stedman Balley 225/14 Oklahoma State/2012 Kevin White 215/13 Maryon/Albrod 215/8 Lowa State/2013 Tavon Austin 215/14 Baylor/2012 Stedman Balley 225/14 Baylor/2012 Stratum 2091 Stra	MOUNTAINEER 100	IAND REGEIVENS	
Stedman Bailey 303/13 Baylor/2012 Stedman Bailey 225/14 Oklahoma State/2012 Kevin White 215/13 Maryland/2014 Mario Alford 215/8 Lowa State/2013 Dawa State/2013 Baylor/2013 Baylor/2014 Baylor/201	Name	Yards/Catches	Team/Year
Kevin White		303/13	Baylor/2012
Mario Alford			
Tavon Austin			
Chris Henry 2096			
Stedman Bailey			
Rahsaan Vanterpool 205/9	Pat Greene		Pitt/1997
David Saunders			
Catvin Phillips 190/10 Shawn Foreman 189/11 Avon Austin 180/6 Shawn Foreman 189/11 Avon Austin 180/6 Shawn Foreman 180/6 Tavon Austin 179/13 Austin 179/14 Austin 179/14 Austin 179/16 Austin 179/17 Convirus 179/16 Chris Henry 176/4 Chris Henry 176/4 Kevin White 173/10 Oklahoma/2014 Stedman Bailey 173/13 James Madison/2012 Stedman Bailey 173/13 James Madison/2012 Stedman Bailey 173/13 Shelton Gibson 171/6 Voungstown State/2016 Shelton Gibson 161/3 Shelton Gibson 161/4 Austin 162/7 Mamilya98 Town Austin 162/7 Willien Drewrey 162/6 Gary Mullen 162/7 Shelton Gibson 161/4 Shelton Gibson 1			
Oscar Patrick 190/10 Penn State/1988 Shawn Foreman 189/11 Missouri/1988 Tavon Austin 187/11 LSU/2011 Zach Abraham 180/6 Pitt/1994 Tavon Austin 179/16 East Carolina/200 Stedman Bailey 178/17 Connecticut/2011 David Saunders 178/17 Rutgers/1988 Chris Henry 173/14 Rutgers/1988 Chris Henry 173/14 Rutgers/1988 Stedman Bailey 173/13 James Madison/2012 Mike Baker 172/8 Rutgers/1988 Shelton Gibson 171/6 Youngstown State/2016 Shawn Foreman 164/6 Rutgers/1988 Shelton Gibson 161/3 Jowa State/2016 Shelton Gibson 156/16 Ole Miss/2000 Shawn Foreman 158/9 Massa/2012 Khor Ivy 155/7 Temple/2000 Shawn Foreman 153/10 Boston College/1997 Khor Ivy 152/6 Daston College/1997 Millen 152/9 <td></td> <td></td> <td>Cal-Fullerton/1988</td>			Cal-Fullerton/1988
Tavon Austin			
Zach Abraham		189/11	Missouri/1998
Tavon Austin 179/16			
Antonio Brown 179/6 East Car\(\text{Connecticut/2011} \) Stedman Bailey 178/7 Connecticut/2011 \) David Saunders 178/11 Rutgers/1996 \) Chris Henry 176/4 Rutgers/2003 \) Kevin White 173/10 Oklahoma/2014 \) Stedman Bailey 173/13 James Madison/2012 \) Rike Baker 172/8 Rutgers/1993 \) Shelton Gibson 171/6 Youngstown State/2016 \) Shawn Foreman 164/6 Rutgers/1993 \) Shelton Gibson 161/3 lowa State/2016 \) Shawn Foreman 164/6 Rutgers/1993 \) Shelton Gibson 161/3 lowa State/2016 \) Stedman Bailey 159/11 Kansas/2012 \) Stedman Bailey 159/11 Kansas/2012 \) Shelton Gibson 161/3 lowa State/2016 \) Shawn Foreman 158/9 Miamin/1998 \) Khori lvy 155/7 Temple/2000 \) Shawn Foreman 158/9 Miamin/1998 \) Short College/1997 \) Shawn Foreman 153/10 Boston College/1996 \) Willie Drewrey 152/6 Temple/2000 \) Shawn Foreman 153/10 Boston College/1996 \) Willie Drewrey 152/6 Temple/2000 \) Shawn Foreman 152/9 Boston College/1996 \) Willie Drewrey 152/6 Temple/2000 \) Shawn Foreman 153/10 Boston College/1996 \) Willie Drewrey 152/6 Temple/2000 \) Shawn Foreman 153/10 Boston College/1996 \) Willie Drewrey 152/6 Temple/2000 \) Shawn Foreman 153/10 Boston College/1996 \) Willie Drewrey 152/6 Temple/2000 \) Shawn Foreman 153/10 Boston College/1996 \) Willie Drewrey 152/6 Temple/2000 \) Shawn Foreman 153/10 Boston College/1996 \) Willie Drewrey 152/6 Temple/1998 \) Purdue/1998 Purdue/1998 Purdue/1998 \) Purdue/1998 Purdue/1998 Purdue/1998 \) Purdue/1998 Purdue/1998 Purdue/1998 \) Purd			
Stedman Bailey 178/7			
Chris Henry 176/4			
Kevin White			Rutgers/1996
Stedman Bailey 173/13			
Mike Baker			
Shetton Gibson			
Shatton Gibson 161/3 bledman Bailey 159/11 blooms taster/2016 Lows Stater/2016 blows Stater/2016 Stedman Bailey 159/11 blooms taster/2016 Cload Miss/2000 blooms taster/2012 Antonio Brown 156/6 blooms taster/2014 Kansas/2012 blooms taster/2016 Cload Miss/2000 blooms taster/2015 Antonio Brown Miss/2000 blooms taster/2012 Miss/2000 blooms taster/2015 Miss/2000 blooms taster/2016 Miss/2000			
Stedman Bailey	Shawn Foreman	164/6	
Antonio Brown 156/6 Ole Miss/2000 Mamm/1998 Khori Ivy 155/7 Temple/2000 Shawn Foreman 158/9 Masmir/1998 Khori Ivy 155/7 Temple/2000 Shawn Foreman 153/10 Boston College/1997 Rahsaan Vanterpool 152/9 Boston College/1997 Rahsaan Vanterpool 152/9 Boston College/1997 Rahsaan Vanterpool 152/6 TCU/1986 TCU/1			
Shawn Foreman 158/9			
Khori Ivy			
Shawn Foreman			
Willia Drawrey			
Gary Mullen 152/7 Virginia/1984 Danny Buggs 151/6 Illinois/1973 Lovett Purnell 149/8 Purdue/1995 David Saunders 149/8 Rutgers/1995 Shelton Gibson 148/6 Iowa State/2015 Rich Hollins 148/8 Maryland/1981 Reggie Rembert 145/5 Pitt/1989 Shelton Gibson 144/4 BYU/2016 Kevin White 143/9 Alabama/2014 Shelton Gibson 142/7 Temple/1980 Khori Ivy 142/9 Miami/1999 Cedric Thomas 142/7 Temple/1980 Darrell Miller 141/8 Virginia/1981 Danny Buggs 140/6 William & Mary/1972 Jerry Porter 139/3 Pitt/1999 Bob Dunlevy 139/5 William & Mary/1965 Milt Clegg 139/8 Syracuse/1964 Jim Braxton 138/5 East Carolina/1970 Terry Fairbank 138/7 Oklahoma State/2014 Rahisaan Vanterpool 135/6 <td< td=""><td></td><td></td><td>Boston College/1996</td></td<>			Boston College/1996
Dariny Buggs 151/6 Illűnois/1973 Lovett Purnell 149/8 Purdue/1995 David Saunders 149/8 Rutgers/1995 Shelton Gibson 148/6 lowa State/2015 Rich Hollins 148/6 Virginia Tech/1981 Rich Hollins 148/8 Maryland/1981 Reggie Rembert 145/5 Pitt/1989 Shelton Gibson 144/4 BYU/2016 Kevin White 143/9 Alabama/2014 Shelton Gibson 143/4 Arizona State/2016 Khori Ivy 142/9 Miami/1999 Cedric Thomas 142/7 Temple/1980 Darrell Miller 14/18 Virginia/1981 Darrell Miller 14/18 Virginia/1981 Jerry Porter 139/3 Pitt/1999 Bob Dunley 139/5 William & Mary/1972 Jerry Porter 139/8 Syracuse/1964 Jim Braxton 138/5 East Carolina/1990 Mit Clegg 139/8 Syracuse/1964 Mir Braxton 138/5 East C			
Lovett Purnell			3
David Saunders			
Shelton Gibson			
Rich Hollins		148/6	
Reggie Rembert 145/5 Pitt/1989 Shelton Gibson 144/4 BYU/2016 Kevin White 143/9 Alabama/2014 Shelton Gibson 143/4 Arizona State/2016 Khori Ivy 142/9 Miamin/1999 Cedric Thomas 142/7 Temple/1980 Darrell Miller 141/8 Virginia/1981 Darny Bugs 140/6 William & Mary/1972 Jerry Porter 139/3 Pitt/1999 Bob Dunley 139/3 Pitt/1999 Bob Dunley 139/3 William & Mary/1972 Jerry Porter 139/3 William & Mary/1972 Jerry Porter 139/3 William & Mary/1965 Mit Cleg 139/8 Syracuse/1964 Jerry Fairbank 138/5 East Carolina/1970 Terry Fairbanks 138/4 Boston U./1958 Mario Alford 136/7 Oklahoma State/2014 Aghsaan Vanterpool 135/6 East Carolina/1970 Darius Reynaud 134/9 Marshall/2007 Lovett Purnell 13			
Shēton Gibson 144/4 BYU/2016 Kevin White 143/9 Alabamar/2014 Shelton Gibson 143/4 Arizona State/2016 Khori Ivy 142/9 Miami/1998 Cedric Thomas 142/7 Temple/1980 Darrell Miller 141/8 Virginia/1981 Darny Buggs 140/6 William & Mary/1972 Jerry Porter 139/3 Pitt/1999 Bob Dunlevy 139/8 William & Mary/1965 Mit Clegg 139/8 Syracuse/1964 Jim Braxton 138/5 East Carolina/1970 Terry Fairbanks 138/4 Boston U./1958 Mario Alford 136/7 Oklahoma State/2014 Rahsaan Vanterpool 135/6 Temple/1995 James Jett 135/5 Cinicinnati/1990 Darius Reynaud 134/9 Marshall/2007 Lovett Purnell 134/3 Rutgers/1995 Reggie Rembert 134/5 Ball State/1989 Kevin White 132/6 Kasas/2014 Kevin White 132/6			
Kevin White 143/9 Alabama/2014 Shelton Gibson 143/4 Arizona State/2016 Khori Ivy 142/9 Miami/1998 Cedric Thomas 142/7 Temple/1980 Darrell Miller 141/8 Virginia/1981 Danny Buggs 140/6 William & Mary/1972 Jerry Porter 139/3 Pitt/1999 Bob Dunlevy 139/5 William & Mary/1965 Mit Clegg 139/8 Syracuse/1964 Jim Braxton 138/5 East Carolina/1970 Terry Fairbanks 138/4 Boston U./1958 Mario Alford 136/7 Oklahoma State/2014 Hahsaan Vanterpool 135/6 Temple/1995 James Jett 135/5 Gincinnati/1990 Darius Reynaud 134/9 Marshall/2007 Lovett Purnell 134/3 Rutgers/1995 Reggie Rembert 134/5 Ball State/1988 Kevin White 132/8 Baylor/2014 Kevin White 132/8 Baylor/2014 Kevin White 132/6	Shelton Gibson		
Shelton Gibson 143/4 Arizona State/2016 Khori Ivy 142/9 Miami/1999 Cedric Thomas 142/7 Temple/1980 Darrell Miller 141/8 Virginia/1981 Danny Buggs 140/6 William & Mary/1972 Jerry Porter 139/3 Pitt/1999 Bob Dunlevy 139/5 William & Mary/1965 Milt Cleg 139/8 Syracuse/1964 Jim Braxton 138/5 East Carolina/1970 Terry Fairbanks 138/4 Boston U.1958 Mario Alford 135/6 Temple/1995 James Jett 135/6 Temple/1995 James Jett 135/5 Cincinnati/1990 Darius Reynaud 134/3 Rutgers/1995 Leggie Rembert 134/3 Rutgers/1995 Kevin White 132/16 Texas/2014 Kevin White 132/16 Texas/2014 Kevin White 132/16 Kanasas/2014 Kevin White 131/18 Missouri/2016 Mario Alford 131/11 Maryland/20			
Cedric Thomas 142/7 Temple/1980 Darrell Miller 141/8 Virginia/1981 Danny Buggs 140/6 William & Mary/1972 Jerry Porter 139/3 Pitt/1999 Bob Dunleyy 139/5 William & Mary/1965 Milt Clegg 139/8 Syracuse/1964 Jim Braxton 138/5 East Carolina/1970 Terry Fairbanks 138/4 Boston U./1958 Mario Alford 136/7 Oklahoma State/2014 Rahsaan Vanterpool 135/6 Temple/1995 James Jett 135/5 Cincinnati/1990 Darius Reynaud 134/9 Marshall/2007 Lovett Purnell 134/3 Rutgers/1995 Reggie Rembert 134/5 Ball State/1989 Kevin White 132/16 Texas/2014 Kevin White 132/18 Baylor/2014 Kevin White 132/18 Baylor/2014 Kevin White 132/18 Missouri/2016 Marshall Mills 132/7 Virginia/1972 Daikiel Shorts 131/8 <td></td> <td></td> <td></td>			
Darrell Miller 141/8 Virginia/1981 Danny Buggs 140/6 William & Mary/1972 Jerry Porter 139/3 Pitt/1999 Bob Dunlevy 139/5 William & Mary/1965 Milt Clegg 139/8 Syracuse/1964 Jim Braxton 138/5 East Carolina/1970 Terry Fairbanks 138/4 Boston U./1958 Mario Alford 136/7 Oklahoma State/2014 Rahsaan Vanterpool 135/6 Temple/1995 James Jett 135/5 Cincinnati/1990 Darius Reynaud 134/9 Marshall/2007 Lovett Purnell 134/3 Rutgers/1995 Reggie Rembert 134/3 Rutgers/1995 Reggie Rembert 134/3 Rutgers/1995 Reggie Rembert 132/6 East Carolina/1980 Kevin White 132/6 East Saylor/2014 Kevin White 132/8 Baylor/2014 Kevin White 132/5 Boston College/2003 Marshall/2004 Marshall/2004 Mario Alford 131/1			
Danny Buggs 140/6 William & Mary/1972 Jerry Porter 139/3 Pitt/1999 Bob Dunlevy 139/5 William & Mary/1965 Milt Clegg 139/8 Syracuse/1964 Jim Braxton 138/5 East Carolina/1970 Terry Fairbanks 138/4 Boston U./1958 Mario Alford 136/7 Oklahoma State/2014 Rahsaan Vanterpool 135/6 Temple/1995 James Jett 135/5 Cincinnati/1990 Darius Reynaud 134/9 Marshall/2007 Lovett Purnell 134/3 Rutgers/1995 Reggie Rembert 134/5 Ball State/1989 Kevin White 132/16 Texas/2014 Kevin White 132/16 Texas/2014 Kevin White 132/16 Kansas/2014 Kevin White 132/16 Kansas/2014 Kevin White 132/16 Kansas/2014 Marshall Mills 132/27 Wirginia/1972 Daikiel Shorts 131/8 Missouri/2016 Maryland/2014 Maryland/2014			
Jerry Porter 139/3 Pitt 1399 Bob Dunlevy 139/5 William & Mary 1965 Milt Clegg 139/8 Syracuse 1964 Jim Braxton 138/5 East Carolina 1970 East Carolin			
Bob Dunlevy 139/5 William & Mary/1965 Milt Clegg 139/8 Syracuse/1964 Jim Braxton 138/5 East Carolina/1970 Terry Fairbanks 138/4 Boston U./1958 Mario Alford 136/7 Oklahoma State/2014 Rahsaan Vanterpool 135/6 Temple/1995 James Jett 135/5 Cincinnati/1990 Darius Reynaud 134/9 Marshall/2007 Lovett Purnell 134/3 Rutgers/1995 Reggie Rembert 134/5 Ball State/1989 Kevin White 132/16 Texas/2014 Kevin White 132/8 Baylor/2014 Kevin White 132/8 Baylor/2014 Kevin White 132/8 Boston College/2003 Marshall Mills 132/7 Virginia/1972 Daikiel Shorts 131/8 Missouri/2016 Mario Alford 131/11 Maryland/2014 Ivan McCartney 131/6 Connecticut/2011 Shelton Gibson 130/3 Georgia Southern/2015 Kevin White			
Jim Braxton 138/5 East Ćarolina/1970 Terry Fairbanks 138/4 Boston U/1958 Mario Alford 136/7 Oklahoma State/2014 Rahsaan Vanterpool 135/6 Temple/1995 James Jett 135/5 Cincinnati/1990 Darius Reynaud 134/9 Marshall/2007 Lovett Purnell 134/3 Rutgers/1995 Reggie Rembert 134/5 Ball State/1899 Kevin White 132/8 Baylor/2014 Kevin White 132/8 Baylor/2014 Kevin White 132/8 Boston College/2003 Marshall Mills 132/7 Virginia/1972 Daikiel Shorts 131/8 Missouri/2016 Marjor Alford 131/11 Maryland/2014 Ivan McCartney 131/6 Connecticut/2011 Shelton Gibson 130/3 Georgia Southern/2015 Kevin White 130/7 Syracuse/2011 Steve Slaton 130/6 Pitt/2006 David Saunders 130/6 Purdue/1995 Ed Hill 13			
Terry Fairbanks 138/4 Boston U./1958 Mario Alford 136/7 Oklahoma State/2014 Rahsaan Vanterpool 135/6 Temple/1995 James Jett 135/5 Cincinnati/1990 Darius Reynaud 134/9 Marshall/2007 Lovett Purnell 134/3 Rutgers/1995 Reggle Rembert 134/5 Ball State/1989 Kevin White 132/16 Texas/2014 Kevin White 132/8 Baylor/2014 Kevin White 132/8 Baylor/2014 Kevin White 132/8 Kansas/2014 Kevin White 132/6 Kansas/2014 Chris Henry 132/5 Boston College/2003 Marshall Mills 132/7 Virginia/1972 Daikiel Shorts 131/8 Missouri/2016 Mario Alford 131/11 Maryland/2014 Ivan McCartney 131/6 Connecticut/2011 Shelton Gibson 130/3 Georgia Southern/2015 Kevin White 130/7 Syracuse/2011 Steve Slaton 130/6<			
Marío Alford 136/7 Oklahoma State/2014 Rahsaan Vanterpool 135/6 Temple/1995 James Jett 135/5 Cincinnati/1990 Darius Reynaud 134/9 Marshall/2007 Lovett Purnell 134/3 Rutgers/1995 Reggie Rembert 134/5 Ball State/1989 Kevin White 132/16 Texas/2014 Kevin White 132/8 Baylor/2014 Kevin White 132/8 Baylor/2014 Kevin White 132/6 Kansas/2014 Chris Henry 132/5 Boston College/2003 Marshall Mills 132/7 Virginia/1972 Daikiel Shorts 131/8 Missouri/2016 Mario Alford 131/11 Maryland/2014 Ivan McCartney 131/6 Connecticut/2011 Shelton Gibson 130/3 Georgia Southern/2015 Kevin White 130/7 Baylor/2013 Stedman Bailey 130/7 Syracuse/2011 Steve Slaton 130/6 Pitt/2006 David Saunders 130/9 <td></td> <td></td> <td></td>			
Rahsaan Vanterpool 135/6 Temple/1995 James Jett 135/5 Cincinnati/1990 Darius Reynaud 134/9 Marshall/2007 Lovett Purnell 134/3 Rutgers/1995 Reggie Rembert 134/5 Ball State/1989 Kevin White 132/16 Texas/2014 Kevin White 132/8 Baylor/2014 Kevin White 132/8 Baylor/2014 Kevin White 132/6 Kansas/2014 Chris Henry 132/5 Boston College/2003 Marshall Mills 132/7 Virginia/1972 Daikiel Shorts 131/8 Missouri/2016 Mario Alford 131/11 Maryland/2014 Van McCartney 131/6 Connecticut/2011 Shelton Gibson 130/3 Georgia Southern/2015 Kevin White 130/7 Saylor/2013 Stedman Bailey 130/7 Syracuse/2011 Steve Slaton 130/6 Pitt/2006 David Saunders 130/9 North Carolina/1996 David Saunders 130/9 <td></td> <td></td> <td></td>			
James Jett 135/5 Cincinnati/1990 Darius Reynaud 134/9 Marshall/2007 Lovett Purnell 134/3 Rutgers/1995 Reggie Rembert 134/5 Ball State/1989 Kevin White 132/16 Texas/2014 Kevin White 132/8 Baylor/2014 Kevin White 132/8 Baylor/2014 Kevin White 132/5 Boston College/2003 Marshall Mills 132/7 Virginia/1972 Daikiel Shorts 131/8 Missouri/2016 Mario Alford 131/11 Maryland/2014 Ivan McCartney 131/6 Connecticut/2011 Shelton Gibson 130/3 Georgia Southern/2015 Kevin White 130/7 Syracuse/2011 Stedman Bailey 130/7 Syracuse/2011 Steve Slaton 130/6 Pitt/2006 David Saunders 130/9 North Carolina/1996 David Saunders 130/6 Purdue/1995 Ed Hill 130/9 Miami/1992 Cedric Thomas 130/7			
Lovett Purnell			
Reggie Rembert 134/5 Ball Štate/1989 Kevin White 132/16 Texas/2014 Kevin White 132/8 Baylor/2014 Kevin White 132/6 Kansas/2014 Chris Henry 132/5 Boston College/2003 Marshall Mills 132/7 Virginia/1972 Daikiel Shorts 131/8 Missouri/2016 Mario Alford 131/11 Maryland/2014 Ivan McCartney 131/6 Connecticut/2011 Shelton Gibson 130/3 Georgia Southern/2015 Kevin White 130/7 Baylor/2013 Stedman Bailey 130/7 Syracuse/2011 Steve Slaton 130/6 Pitt/2006 David Saunders 130/9 North Carolina/1996 David Saunders 130/9 North Carolina/1996 David Saunders 130/6 Purdue/1995 Ed Hill 130/9 Miami/1992 Cedric Thomas 130/7 Villanova/1977 Kevin White 129/7 Texas A&M/2014 Greg Dykes 128/5		134/9	
Kevin White 132/16 Texas/2014 Kevin White 132/8 Baylor/2014 Kevin White 132/6 Kansas/2014 Chris Henry 132/5 Boston College/2003 Marshall Mills 132/7 Virginia/1972 Daikiel Shorts 131/8 Missouri/2016 Mario Alford 131/11 Maryland/2014 Ivan McCartney 131/6 Connecticut/2011 Shelton Gibson 130/3 Georgia Southern/2015 Kevin White 130/7 Georgia Southern/2015 Stedman Bailey 130/7 Syracuse/2011 Stedman Bailey 130/7 Syracuse/2011 Steve Slaton 130/6 Pitt/2006 David Saunders 130/6 Purdue/1996 David Saunders 130/9 North Carolina/1996 David Saunders 130/6 Purdue/1995 Ed Hill 130/9 Miami/1992 Cedric Thomas 130/7 Willanova/1977 Kevin White 129/7 Texas A&M/2014 Greg Dykes 128/5	Lovett Purnell		
Kevin White 132/8 Baylor/2014 Kevin White 132/6 Kansas/2014 Chris Henry 132/5 Boston College/2003 Marshall Mills 132/7 Virginia/1972 Daikiel Shorts 131/8 Missouri/2016 Mario Alford 131/11 Maryland/2014 Ivan McCartney 131/6 Connecticut/2011 Shelton Gibson 130/3 Georgia Southern/2015 Kevin White 130/7 Baylor/2013 Stedman Bailey 130/7 Syracuse/2011 Steve Slaton 130/6 Pitt/2006 David Saunders 130/9 North Carolina/1996 David Saunders 130/9 North Carolina/1996 David Saunders 130/6 Purdue/1995 Ed Hill 130/9 Miami/1992 Cedric Thomas 130/7 Villanova/1977 Kevin White 129/7 Taxas A&M/2014 Greg Dykes 128/5 South Carolina/1989 Jordan Thompson 127/5 Kansas State/2015 Tavon Austin 1	Reggie Rembert		
Kevin White 132/6 Kansas/2014 Chris Henry 132/5 Boston College/2003 Marshall Mills 132/7 Virginia/1972 Daikiel Shorts 131/8 Missouri/2016 Mario Alford 131/11 Maryland/2014 Ivan McCartney 131/6 Connecticut/2011 Shelton Gibson 130/3 Georgia Southern/2015 Kevin White 130/7 Baylor/2013 Stedman Bailey 130/7 Syracuse/2011 Steve Slaton 130/6 Pitt/2006 David Saunders 130/9 North Carolina/1996 David Saunders 130/9 North Carolina/1996 David Saunders 130/6 Purdue/1995 Ed Hill 130/9 Miami/1996 David Saunders 130/6 Purdue/1995 Ed Hill 130/9 Minmi/1996 David Saunders 130/7 Villanova/1977 Kevin White 129/7 Texas A&M/2014 Greg Dykes 128/5 South Carolina/1977 Kevin White 126/9			
Chris Henry 132/5 Boston College/2003 Marshall Mills 132/7 Virginia/1972 Daikiel Shorts 131/8 Missouri/2016 Mario Alford 131/11 Maryland/2014 Ivan McCartney 131/6 Connecticut/2011 Shelton Gibson 130/3 Georgia Southern/2015 Kevin White 130/7 Baylor/2013 Stedman Bailey 130/7 Syracuse/2011 Steve Slaton 130/6 Pitt/2006 David Saunders 130/6 Purdue/1995 Ed Hill 130/9 North Carolina/1996 David Saunders 130/6 Purdue/1995 Ed Hill 130/9 Miami/1992 Cedric Thomas 130/7 Villanova/1977 Kevin White 129/7 Texas A&M/2014 Greg Dykes 128/5 South Carolina/1989 Jordan Thompson 127/5 Kansas State/2015 Tavon Austin 126/9 Cincinnati/2011 Shawn Foreman 126/7 East Carolina/1997 Mike Baker 126/			
Daikiel Shorts 131/8 Missouri/2016 Mario Alford 131/11 Maryland/2014 Ivan McCartney 131/6 Connecticu/2011 Shelton Gibson 130/3 Georgia Southern/2015 Kevin White 130/7 Baylor/2013 Stedman Bailey 130/7 Syracuse/2011 Steve Slaton 130/6 Pitt/2006 David Saunders 130/9 North Carolina/1996 David Saunders 130/6 Purdue/1995 Ed Hill 130/9 Miami/1992 Cedric Thomas 130/7 Villanova/1977 Kevin White 129/7 Texas A&M/2014 Greg Dykes 128/5 South Carolina/1997 Jordan Thompson 127/5 Kansas State/2015 Tavon Austin 126/9 Cincinnati/2011 Shawn Foreman 126/9 Cincinnati/2011 Shawn Foreman 126/7 Penn State/1997 Mike Baker 126/8 Maryland/1993 Danny Buggs 126/7 Penn State/1953 Jay Kearney 125/3			Boston College/2003
Mario Alford 131/11 Maryland/2014 Ivan McCartney 131/6 Connecticut/2011 Shelton Gibson 130/3 Georgia Southern/2015 Kevin White 130/7 Baylor/2013 Stedman Bailey 130/7 Syracuse/2011 Steve Slaton 130/6 Pitt/2006 David Saunders 130/9 North Carolina/1996 David Saunders 130/6 Purdue/1995 Ed Hill 130/9 Miami/1992 Cedric Thomas 130/7 Villanova/1977 Kevin White 129/7 Texas A&M/2014 Greg Dykes 128/5 South Carolina/1989 Jordan Thompson 127/5 Kansas State/2015 Tavon Austin 126/9 Cincinnati/2011 Shawn Foreman 126/9 Cincinnati/2011 Shawn Foreman 126/7 East Carolina/1997 Mike Baker 126/8 Maryland/1993 Danny Buggs 126/7 Penn State/1953 Jay Kearney 125/3 Colorado State/1980 Nate Stephens			
Ivan McCartney 131/6 Connecticut/2011 Shelton Gibson 130/3 Georgia Southern/2015 Kevin White 130/7 Baylor/2013 Stedman Bailey 130/7 Syracuse/2011 Stewe Slaton 130/6 Pitt/2006 David Saunders 130/9 North Carolina/1996 David Saunders 130/6 Purdue/1995 Ed Hill 130/9 Miami/1992 Cedric Thomas 130/7 Villanova/1977 Kevin White 129/7 Texas A&M/2014 Greg Dykes 128/5 South Carolina/1989 Jordan Thompson 127/5 Kansas State/2015 Tavon Austin 126/9 Cincinnati/2011 Shawn Foreman 126/9 Cincinnati/2011 Shawn Foreman 126/7 East Carolina/1997 Mike Baker 126/8 Maryland/1993 Danny Buggs 126/7 Penn State/1972 Bill Marker 126/5 Penn State/1973 Jay Kearney 125/3 Colorado State/1980 Vate Thomas <t< td=""><td></td><td></td><td></td></t<>			
Shelton Gibson 130/3 Georgia Southern/2015 Kevin White 130/7 Baylor/2013 Stedman Bailey 130/7 Syracuse/2011 Steve Slaton 130/6 Pitt/2006 David Saunders 130/9 North Carolina/1996 David Saunders 130/6 Purdue/1995 Ed Hill 130/9 Miami/1992 Cedric Thomas 130/7 Villanowa/1977 Kevin White 129/7 Texas A&M/2014 Greg Dykes 128/5 South Carolina/1989 Jordan Thompson 127/5 Kansas State/2015 Tavon Austin 126/9 Cincinnati/2011 Shawn Foreman 126/9 Cincinnati/2011 Shawn Foreman 126/7 East Carolina/1997 Mike Baker 126/8 Maryland/1993 Danny Buggs 126/7 Penn State/1972 Bill Marker 126/5 Penn State/1953 Jay Kearney 125/3 Colorado State/1980 Vate Stephens 125/5 William & Mary/1971 Jerry Porter			
Kevin White 130/7 Baylor/2013 Stedman Bailey 130/7 Syracuse/2011 Steve Slaton 130/6 Pitt/2006 David Saunders 130/9 North Carolina/1996 David Saunders 130/6 Purdue/1995 Ed Hill 130/9 Miami/1992 Cedric Thomas 130/7 Villanova/1977 Kevin White 129/7 Texas A&M/2014 Greg Dykes 128/5 South Carolina/1989 Jordan Thompson 127/5 Kansas State/2015 Tavon Austin 126/9 Cincinnati/2011 Shawn Foreman 126/7 East Carolina/1997 Mike Baker 126/8 Maryland/1993 Danny Buggs 126/7 Penn State/1972 Bill Marker 126/5 Penn State/1972 Jay Kearney 125/3 Missouri/1993 Cedric Thomas 125/3 Colorado State/1980 Nate Stephens 125/5 William & Mary/1971 Jerry Porter 124/4 Georgia Tech/1997 Kevin White 123/			
Steve Slaton 130/6 Pitt/2006 David Saunders 130/9 North Carolina/1996 David Saunders 130/6 Purdue/1995 Ed Hill 130/9 Miami/1992 Cedric Thomas 130/7 Villanova/1977 Kevin White 129/7 Texas A&M/2014 Greg Dykes 128/5 South Carolina/1989 Jordan Thompson 127/5 Kansas State/2015 Tavon Austin 126/9 Cincinnati/2011 Shawn Foreman 126/7 East Carolina/1997 Mike Baker 126/8 Maryland/1993 Danny Buggs 126/7 Penn State/1972 Bill Marker 126/5 Penn State/1972 Jay Kearney 125/3 Missouri/1993 Cedric Thomas 125/3 Colorado State/1980 Nate Stephens 125/5 William & Mary/1971 Jerry Porter 124/4 Georgia Tech/1997 Kevin White 123/13 Texas Tech/2014			Baylor/2013
David Saunders 130/9 North Carolina/1996 David Saunders 130/6 Purdue/1995 Ed Hill 130/9 Miami/1992 Cedric Thomas 130/7 Villanova/1977 Kevin White 129/7 Texas A&M/2014 Greg Dykes 128/5 South Carolina/1989 Jordan Thompson 127/5 Kansas State/2015 Tavon Austin 126/9 Cincinnati/2011 Shawn Foreman 126/7 East Carolina/1997 Mike Baker 126/8 Maryland/1993 Danny Buggs 126/7 Penn State/1972 Bill Marker 126/5 Penn State/1972 Jay Kearney 125/3 Missouri/1993 Cedric Thomas 125/3 Colorado State/1980 Nate Stephens 125/5 William & Mary/1971 Jerry Porter 124/4 Georgia Tech/1997 Kevin White 123/13 Texas Tech/2014			
David Saunders 130/6 Purdue/1995 Ed Hill 130/9 Miami/1992 Cedric Thomas 130/7 Villanova/1977 Kevin White 129/7 Texas A&M/2014 Greg Dykes 128/5 South Carolina/1989 Jordan Thompson 127/5 Kansas State/2015 Tavon Austin 126/9 Cincinnati/2011 Shawn Foreman 126/7 East Carolina/1997 Mike Baker 126/8 Maryland/1993 Danny Buggs 126/7 Penn State/1972 Bill Marker 126/5 Penn State/1972 Jay Kearney 125/3 Missouri/1993 Cedric Thomas 125/3 Colorado State/1980 Nate Stephens 125/5 William & Mary/1971 Jerry Porter 124/4 Georgia Tech/1997 Kevin White 123/13 Texas Tech/2014			
Ed Hill 130/9 Miami/1992 Cedric Thomas 130/7 Villanova/1977 Kevin White 129/7 Texas A&M/2014 Greg Dykes 128/5 South Carolina/1989 Jordan Thompson 127/5 Kansas State/2015 Tavon Austin 126/9 Cincinnati/2011 Shawn Foreman 126/7 East Carolina/1997 Mike Baker 126/8 Maryland/1993 Danny Buggs 126/7 Penn State/1972 Bill Marker 126/5 Penn State/1973 Jay Kearney 125/3 Missouri/1993 Cedric Thomas 125/3 Colorado State/1980 Nate Stephens 125/5 William & Mary/1971 Jerry Porter 124/4 Georgia Tech/1997 Kevin White 123/13 Texas Tech/2014			
Kevin White 129/7 Texas A&M/2014 Greg Dykes 128/5 South Carolina/1989 Jordan Thompson 127/5 Kansas State/2015 Tavon Austin 126/9 Cincinnati/2011 Shawn Foreman 126/7 East Carolina/1997 Mike Baker 126/8 Maryland/1993 Danny Buggs 126/7 Penn State/1972 Bill Marker 126/5 Penn State/1972 Bill Marker 125/3 Missouri/1993 Cedric Thomas 125/3 Colorado State/1980 Nate Stephens 125/5 William & Mary/1971 Jerry Porter 124/4 Georgia Tech/1997 Kevin White 123/13 Texas Tech/2014			
Greg Dykes 128/5 South Carolina/1989 Jordan Thompson 127/5 Kansas State/2015 Tavon Austin 126/9 Cincinnati/2011 Shawn Foreman 126/7 East Carolina/1997 Mike Baker 126/8 Maryland/1993 Danny Buggs 126/7 Penn State/1972 Bill Marker 126/5 Penn State/1973 Jay Kearney 125/3 Missouri/1993 Cedric Thomas 125/3 Colorado State/1980 Nate Stephens 125/5 William & Mary/1971 Jerry Porter 124/4 Georgia Tech/1997 Kevin White 123/13 Texas Tech/2014			
Jordan Thompson 127/5 Kansas State/2015 Tavon Austin 126/9 Cincinnati/2011 Shawn Foreman 126/7 East Carolina/1997 Mike Baker 126/8 Maryland/1993 Danny Buggs 126/7 Penn State/1972 Bill Marker 126/5 Penn State/1973 Jay Kearney 125/3 Missouri/1993 Cedric Thomas 125/3 Colorado State/1980 Nate Stephens 125/5 William & Mary/1971 Jerry Porter 124/4 Georgia Tech/1997 Kevin White 123/13 Texas Tech/2014			
Tavon Austin 126/9 Cincinnati/2011 Shawn Foreman 126/7 East Carolina/1997 Mike Baker 126/8 Maryland/1993 Danny Buggs 126/7 Penn State/1972 Bill Marker 126/5 Penn State/1953 Jay Kearney 125/3 Missouri/1993 Cedric Thomas 125/3 Colorado State/1980 Nate Stephens 125/5 William & Mary/1971 Jerry Porter 124/4 Georgia Tech/1997 Kevin White 123/13 Texas Tech/2014			
Shawn Foreman 126/7 East Carolina/1997 Mike Baker 126/8 Maryland/1993 Danny Buggs 126/7 Penn State/1972 Bill Marker 126/5 Penn State/1953 Jay Kearney 125/3 Missouri/1993 Cedric Thomas 125/3 Colorado State/1980 Nate Stephens 125/5 William & Mary/1971 Jerry Porter 124/4 Georgia Tech/1997 Kevin White 123/13 Texas Tech/2014			
Mike Baker 126/8 Maryland/1993 Danny Buggs 126/7 Penn State/1972 Bill Marker 126/5 Penn State/1953 Jay Kearney 125/3 Missouri/1993 Cedric Thomas 125/3 Colorado State/1980 Nate Stephens 125/5 William & Mary/1971 Jerry Porter 124/4 Georgia Tech/1997 Kevin White 123/13 Texas Tech/2014			
Danny Buggs 126/7 Penn State/1972 Bill Marker 126/5 Penn State/1953 Jay Kearney 125/3 Missouri/1993 Cedric Thomas 125/3 Colorado State/1980 Nate Stephens 125/5 William & Mary/1971 Jerry Porter 124/4 Georgia Tech/1997 Kevin White 123/13 Texas Tech/2014			
Jay Kearney 125/3 Missouri/1993 Cedric Thomas 125/3 Colorado State/1980 Nate Stephens 125/5 William & Mary/1971 Jerry Porter 124/4 Georgia Tech/1997 Kevin White 123/13 Texas Tech/2014	Danny Buggs	126/7	Penn State/1972
Cédric Thomas 125/3 Colorado State/1980 Nate Stephens 125/5 William & Mary/1971 Jerry Porter 124/4 Georgia Tech/1997 Kevin White 123/13 Texas Tech/2014			
Nate Stephens 125/5 William & Mary/1971 Jerry Porter 124/4 Georgia Tech/1997 Kevin White 123/13 Texas Tech/2014			
Jerry Porter 124/4 Georgia Tech/1997 Kevin White 123/13 Texas Tech/2014			
Kevin White 123/13 Texas Tech/2014	Jerry Porter		
Tavon Austin 123/12 Clemson/2012	Kevin White	123/13	Texas Tech/2014
	Iavon Austin	123/12	Clemson/2012

Name	Yards/Catches	Team/Year
Chris Henry Zach Abraham	123/5 122/3	UCF/2003 Temple/1994
Tavon Austin	122/11	Maryland/2011
Jovon Durante Stedman Bailev	121/3 121/8	Georgia Southern/2015
Tavon Austin	121/6	Syracuse/2012 Rutgers/2010
Ross Herron	121/7	Western Reserve/1950
Chris Henry Shelton Gibson	119/4 118/6	Rutgers/2004 Maryland/2015
Stedman Bailey	118/8	Louisville/2011
Chris Henry	118/8	Boston College/2004
Bob Dunlevy Travis Garvin	118/4 117/3	Syracuse/1965 Virginia Tech/2003
Phil Braxton	117/3	Pitt/2000
Ka'Raun White Antonio Brown	116/4 116/8	Arizona State/2016 Kent State/2001
Stedman Bailey	115/8	LSU/2011
Jock Sanders Shawn Foreman	115/12 115/5	Auburn/2009 Pitt/1998
Rahsaan Vanterpool	115/10	Ball State/1994
Steve Lewis	115/5	California/1978
Danny Buggs Tom Yeater	115/5 115/3	Pitt/1972 Oregon State/1962
J.D. Woods	114/13	Baylor/2012
Calvin Phillips Tavon Austin	114/4 113/11	Penn State/1988 James Madison/2012
Stedman Bailey	113/8	Maryland/2011
Khori Ivy	113/6	Pitt/1998
David Saunders John Talley	113/7 113/4	Syracuse/1996 Syracuse/1987
Oscar Patrick	113/7	Virginia Tech/1968
Oscar Patrick Stedman Bailev	113/5 112/4	Penn State/1967
Steve Lewis	112/4	Bowling Green/2011 Colorado State/1978
Rahsaan Vanterpool	111/3	Louisiana Tech/1994
Ed Hill Danny Buggs	111/4 111/4	Temple/1993 Boston College/1973
Oscar Patrick	111/7	Villanova/1968
Tavon Austin	111/4	Kansas/2012
Darius Reynaud David Saunders	110/5 110/6	East Carolina/2006 Syracuse/1998
Shawn Foreman	110/12	Georgia Tech/1997
Rahsaan Vanterpool Scott MacDonald	110/8 110/5	Purdue/1996 N.C. State/1975
Jordan Thompson	109/6	Texas Tech/2014
Devon Brown	109/4 109/5	Norfolk State/2011 Penn State/1992
Jay Kearney Rich Hollins	109/3	Maryland/1983
Oscar Patrick	109/5	Richmond/1968
Oscar Patrick Phil Braxton	109/5 108/2	Villanova/1967 Pitt/2002
Phil Braxton	108/4	Virginia/2002
Antonio Brown Zach Abraham	108/10 107/7	Maryland/2001
Tavon Austin	107/7	South Carolina/1994 Maryland/2010
Miquelle Henderson	106/5	Wisconsin/2002
Jay Kearney Jay Kearney	106/4 106/5	Rutgers/1993 Boston College/1993
Harvey Smith	106/4	Syracuse/1985
Charles Becca Miguelle Henderson	106/3 105/8	Temple/1948 Cincinnati/2002
Anthony Becht	105/5	Boston College/1999
David Saunders	105/8	East Carolina/1996
Randy Swinson Stedman Bailey	105/7 104/9	Penn State/1977 Marshall/2012
Stedman Bailey	104/6	Cincinnati/2011
Jay Kearney Reggie Rembert	104/3 104/5	Maryland/1993 Syracuse/1989
Daikiel Shorts	104/7	Kansas/2016
Shelton Gibson	104/3	Kansas State/2016
John Talley Shelton Gibson	104/7 102/4	Syracuse/1986 Kansas/2016
Danny Buggs	103/8	Temple/1974
Tavon Austin James Jett	102/10 102/5	Texas/2012 Maryland/1990
Tavon Austin	102/10	Pitt/2011
Mario Alford	101/7	Oklahoma/2014
Kevin White Ivan McCartney	101/10 101/8	Towson/2014 Maryland/2011
David Saunders	101/5	Temple/1998
James Jett Tavon Austin	101/3 101/11	Louisiana Tech/1992 TCU/2012
Rich Hollins	101/11	Oklahoma/1982
Steve Lewis	101/5	Boston College/1976
Richard Rader Daikiel Shorts	101/3 100/3	Pitt/1965 Texas Tech/2016
Darrell Miller	100/5	Florida State/1982
Brad Starks	100/4	UNLV/2010



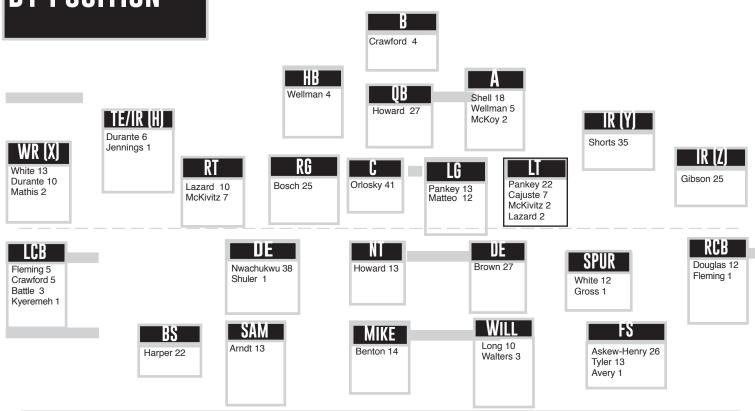




#HailWV



CAREER STARTS BY POSITION



2016 OFFENSE GAME-BY-GAME STARTERS

Game	WR (X)	TE/IR (H)	IR (Y)	WR (Z)	LT	LG	С	RG	RT	НВ	RB	QB
Missouri	Gibson		Shorts	White	Cajuste	Matteo	Orlosky	Bosch	Lazard	Crawford	Shell	Howard
Youngstown State	Gibson	Durante	Shorts	White	McKivitz	Matteo	Orlosky	Bosch	Lazard		Shell	Howard
BYU	Gibson	Durante	Shorts	White	Pankey	Matteo	Orlosky	Bosch	Lazard		Shell	Howard
Kansas State	Gibson	Durante	Shorts	White	Pankey	Matteo	Orlosky	Bosch	Lazard		Shell	Howard
at Texas Tech	Gibson	Durante	Shorts	White	Pankey	Matteo	Orlosky	Bosch	McKivitz		Shell	Howard
TCU	Gibson		Shorts	White	Pankey	Matteo	Orlosky	Bosch	McKivitz	Wellman	Shell	Howard
at Oklahoma State	Gibson	Durante	Shorts	White	Pankey	Matteo	Orlosky	Bosch	McKivitz		Shell	Howard
Kansas	Gibson		Shorts	White	Pankey	Matteo	Orlosky	Bosch	McKivitz	Wellman	Crawford	Howard
at Texas	Gibson	Durante	Shorts	White	Pankey	Matteo	Orlosky	Bosch	McKivitz		McKoy	Howard
Oklahoma	Gibson		Shorts	White	Lazard	Pankey	Orlosky	Bosch	McKivitz	Wellman	McKoy	Howard
at Iowa State	Gibson		Shorts	White	Lazard	Pankey	Orlosky	Bosch	McKivitz	Wellman	Crawford	Howard
Baylor	Gibson	Durante	Shorts	Mathis	Pankey	Matteo	Orlosky	Bosch	McKivitz		Shell	Howard
Miami	Gibson	Jennings	Shorts	Durante	Pankey	Matteo	Orlosky	Bosch	McKivitz		Crawford	Howard

2016 DEFENSE GAME-BY-GAME STARTERS

Game	DE	NG	DE	SAM	MIKE	WILL	ВСВ	SPUR	FS	BS	BCB
Missouri	Brown	Howard	Nwachukwu	Arndt	Benton	Walters	Crawford	White	Tyler	Harper	Fleming
Youngstown State	Brown	Howard	Nwachukwu	Arndt	Benton	Walters	Crawford	White	Tyler	Harper	Douglas
BYU	Brown	Howard	Nwachukwu	Arndt	Benton	Walters	Crawford	White	Tyler	Harper	Douglas
Kansas State	Brown	Howard	Nwachukwu	Arndt	Benton	Long	Fleming	White	Tyler	Harper	Douglas
at Texas Tech	Brown	Howard	Nwachukwu	Arndt	Benton	Long	Battle	White	Tyler	Harper	Douglas
TCU	Brown	Howard	Nwachukwu	Arndt	Benton	Long	Battle	White	Tyler	Harper	Douglas
at Oklahoma State	Brown	Howard	Nwachukwu	Arndt	Benton	Long	Battle	White	Tyler	Harper	Douglas
Kansas	Brown	Howard	Nwachukwu	Arndt	Benton	Long	Fleming	White	Tyler	Harper	Douglas
at Texas	Brown	Howard	Shuler	Arndt	Benton	Long	Fleming	White	Tyler	Harper	Douglas
Oklahoma	Brown	Howard	Nwachukwku	Arndt	Benton	Long	Fleming	White	Tyler	Harper	Douglas
at Iowa State	Brown	Howard	Nwachukwku	Arndt	Benton	Long	Fleming	White	Tyler	Harper	Douglas
Baylor	Brown	Howard	Nwachuwku	Arndt	Benton	Long	Crawford	Gross	Tyler	Harper	Douglas
Miami	Brown	Howard	Nwachukwu	Arndt	Benton	Long	Crawford	White	Avery	Harper	Douglas



West Virginia Head Coach Dana Holgorsen - Six Years



COACHING HIGHLIGHTS

West Virginia

- ✓ Has had 16 players earn All-America honors
- ✓ Has had at least one Top-15 draft pick in four of the past five years, only coach to accomplish this feat ✓ Has had four NFL Top-15 draft picks during the past five years, tying for No. 2 nationally
- ✓ Has had nine NFL draft picks in first three rounds in the past live years, most in Big 12
 ✓ Has had 17 players drafted in five years at WVU, third-most in the Big 12

- ✓ Has had four wide receivers drafted since 2013, tied nationally for most during that time
 ✓ Since becoming offensive coordinator at Texas Tech in 2005, his offenses have averaged an outstanding 36.7 points per game over that 12-year period
- His passing offenses and total offensive output have ranked in the Top 10 nationally all but four years during the 12 year span since he became offensive coordinator at Texas Tech in 2005
- ✓ His former pupils have earned 10 national awards and also has had 11 earn finalist honors
- \checkmark Had eight quarterbacks pass for 4,000 or more yards and throw for 30 or more touchdowns in a season
- ✓ Had 14 receivers finish with 1,000 or more yards in a season, including 10 finish with 90 or more receptions and 12 finish with double figure TD receptions in a season
- ✓ His 46 wins puts him in fourth place on the all-time WVU coaching wins list and needs 12 more to tie Art Lewis
- ✓ Only coach in West Virginia history to have coached a team with at least 450 rushing yards in a game (Oklahoma, 2012) and at least 450 yards passing in a game (five times)
- ✓ Has six wins over Top 25 opponents in his six-year tenure at WVU

- ✓ Led the Mountaineers to a 10-3 record and a 7-2 record in the Big 12, tying for second place
- ✓ The seven Big 12 Conference wins marked the most as a league member
- ✓ Guided WVU to bowl eligibility for the third straight year and five of his six years
- ✓ WVU has been ranked for 11 weeks; finishing No. 18 in the AP Poll and No. 17 in the Coaches Poll
- ✓ Named AFCA District 4 Regional Coach of the Year; Also named a national finalist
- ✓ Named Paul "Bear" Bryant Coach of the Year Finalist
- ✓ Named Big 12 Coach of the Year by ESPN.com
- ✓ Had nine players named to one of the Big 12 All-Conference Teams, including four on the first team
- ✓ Had Rasul Douglas named Big 12 Defensive Player of the Year (ESPN.com) and Justin Crawford named Big 12 Newcomer of the Year
- \checkmark Had Douglas and Tyler Orlosky named to All-American teams; Orlosky was named a finalist for the Rimington Trophy, signifying the top center in the nation
- ✓ Orlosky was named as one of 10 finalists for the Senior CLASS Award, first finalist for the WVU football program; named All-American First Team
- √ Had 10 players named to the Academic All-Big 12 team, including five on the first team

- √ Finished the season with an 8-5 overall record and a 4-5 mark in the Big 12 Conference, tying for fifth
- ✓ Led the Mountaineers to a 43-42 victory in the Motel 6 Cactus Bowl, his fourth bowl appearance in five years
- ✓ Tied or broke 19 individual or team, school and Cactus Bowl records and produced 11 NCAA Top 10 Bowl Rankings
- ✓ Seventeen players had their degrees in hand when the Cactus bowl was played, ranking among the Top 10 nationally in number of graduates playing in a bowl game
- ✓ Seven All-Big 12 Academic Team selections
- ✓ Twenty-Nine players were named to the Big 12 Commissioner's Honor Roll for the fall semester
- ✓ Twenty-Six players were named to the Big 12 Commissioner's Honor Roll for the spring semester
- ✓ Two All-American selections, Nick Kwiatkoski and Karl Joseph, named to three teams
- ✓ WVU had nine players named to the coaches' All-Big 12 team selections, including three on the first team
- ✓ Led WVU to a Top 25 national ranking for the fourth year, reaching as high as No. 21 in the Coaches' Poll ✓ Wendell Smallwood became Holgorsen's second WVU running back and fourth overall to hit the 1,000-yard rushing plateau (1,519)
- / WVU's offense was No. 17 nationally in rushing offense, No. 18 in first down offense and No. 23 in total offense
- ✓ WVU's defense was ranked No. 2 nationally in interceptions, No. 5 in turnovers gained, tied for No. 8 in number of defensive three-and-outs, No. 11 in opponents third-down defense and No. 15 in turnover margin
- ✓ WVU's special teams were ranked No. 11 in kickoff returns, No. 22 in net punting and punt return defense

RECORD UNDER HOLGORSEN

overall	.46-31
playing at home	.27-13
playing on the road	.15-13
playing at a neutral site	4-5
vs. ranked opponents	6-15
in bowl games	2-3
in overtime	
more than 7 days to prepare	
in August	1-1
in September	17-4
in October	
in November	12-11
in December	3-1
in January	20 10
outrushing opponent	.32-10
when rushing for 200 yards	21-6
when rushing for 300 yards	8-2
outrushed by opponent	.14-21
outpassing opponent	.31-15
when passing for 300 yards	.24-10
when passing for 400 yards	8-3
when passing for 500 yards	3-0
when passing for 600 yards	1-0
outpassed by opponent	.15-16
when allowing 200 yards passing	.27-24
when allowing 250 yards passing	18-18
when allowing 300+ yards passing	10-10
more total offense than opponent	37-12
when having 400+ total offense	27 17
when having 500+ total offense	22 6
when having 500+ total offense	22-0
when having 600+ total offense	
when having 700+ total offense	1-1
when having 800+ total offense	
same total offense as opponent	1-0
less total offense than opponent	
when allowing 400+ total offense	.21-21
when allowing 500+ total offense	6-11
committing fewer turnovers	22-7
committing more turnovers	.14-21
turnovers are even	
0-30:00 of time of possession	27-22
30:01-plus of time of possession	10-0
scoring first	
opponent scores first	.14-21
leading after the 1st quarter	
trailing after the 1st quarter	28-9
· · · · · · · · · · · · · · · · · · ·	.11-21
tied after the 1st quarter	.11-21 7-1
tied after the 1st quarterleading at halftime	.11-21 7-1 35-6
tied after the 1st quarterleading at halftime	.11-21 7-1 35-6
tied after the 1st quarter	.11-21 7-1 35-6 9-22
tied after the 1st quarterleading at halftimetrailing at halftimetied at halftime	.11-21 7-1 35-6 9-22 2-3
tied after the 1st quarterleading at halftimetrailing at halftimetied at halftimeleading after the 3rd quarter	.11-21 7-1 35-6 9-22 2-3
tied after the 1st quarter leading at halftime trailing at halftime tied at halftime leading after the 3rd quarter trailing after the 3rd quarter	.11-21 7-1 35-6 9-22 2-3 37-5 7-26
tied after the 1st quarter	.11-21 7-1 35-6 9-22 2-3 37-5 7-26
tied after the 1st quarter	.11-21 7-1 35-6 9-22 2-3 37-5 7-26 2-0
tied after the 1st quarter leading at halftime trailing at halftime tied at halftime leading after the 3rd quarter trailing after the 3rd quarter tied after the 3rd quarter scoring 0-10 points scoring 11-20 points	.11-21 7-1 35-6 9-22 2-3 37-5 7-26 2-0 .46-31
tied after the 1st quarter	.11-21 7-1 35-6 9-22 2-3 37-5 7-26 2-0 .46-31 .46-28 .45-20
tied after the 1st quarter	.11-21 7-1 35-6 9-22 2-3 37-5 7-26 2-0 .46-31 .46-28 .45-20 .38-10
tied after the 1st quarter	.11-21 7-1 35-6 9-22 2-3 37-5 7-26 2-0 .46-31 .46-28 .45-20 .38-10 21-3
tied after the 1st quarter	.11-21 7-1 35-6 9-22 2-3 37-5 7-26 2-0 .46-31 .46-28 .45-20 .38-10 21-3
tied after the 1st quarter	.11-21 7-1 35-6 9-22 2-3 37-5 7-26 2-0 .46-31 .46-28 .45-20 .38-10 21-3 .46-31
tied after the 1st quarter	.11-21 7-1 35-6 9-22 2-3 37-5 7-26 2-0 .46-31 .46-28 .45-20 .38-10 21-3 .46-31 .36-31 .20-30
tied after the 1st quarter	.11-21 7-1 35-6 9-22 2-3 37-5 7-26 2-0 .46-31 .46-28 .45-20 .38-10 21-3 .46-31 .36-31 .20-30
tied after the 1st quarter	.11-21 7-1 35-6 9-22 2-3 37-5 7-26 .46-31 .46-28 .45-20 .38-10 21-3 .46-31 .36-31 .20-30 .10-29 3-14
tied after the 1st quarter	.11-21 7-1 35-6 9-22 2-3 37-5 7-26 .46-31 .46-28 .45-20 21-3 .46-31 .20-30 .10-29 3-14
tied after the 1st quarter	.11-21 7-1 35-6 9-22 2-3 37-5 7-26 .46-31 .46-28 .45-20 21-3 .46-31 .20-30 .10-29 3-14
tied after the 1st quarter	.11-21 7-1 35-6 9-22 2-3 37-5 7-26 .46-31 .46-28 .45-20 .38-10 21-3 .46-31 .20-30 .10-29 3-14 24-8 .16-13
tied after the 1st quarter	.11-21 7-1 35-6 9-22 2-3 37-5 7-26 21-3 .46-31 .46-28 .45-20 .38-10 21-3 .46-31 .20-30 .10-29 3-14-8 .16-13 11-4
tied after the 1st quarter	.11-21 7-1 35-6 9-22 2-3 37-56 7-26 2-0 .46-31 .46-31 .38-10 .21-3 .46-31 .20-30 .10-29 3-14 24-8 .16-13 11-4
tied after the 1st quarter leading at halftime trailing at halftime trailing at halftime leading after the 3rd quarter trailing after the 3rd quarter trailing after the 3rd quarter scoring 0-10 points scoring 11-20 points scoring 21-30 points scoring 21-30 points scoring 31-40 points scoring 41-plus points scoring 41-plus points opponent scores 0-10 points opponent scores 11-20 points opponent scores 31-40 points opponent scores 31-40 points opponent scores 31-40 points opponent scores 41-plus points individual 100-yard rusher opponent less than 100-yards rushing individual 1 100-yard receiver individual 2 100-yard receivers	.11-21 7-1 35-6 9-22 2-3 37-55 7-26 2-0 .46-31 .46-28 .45-20 .38-10 .21-3 .46-31 .20-30 .10-29 3-14 24-8 11-4 11-4 11-4 11-4
tied after the 1st quarter	.11-21 7-1 35-6 9-22 2-3 37-5 7-26 2-0 .46-31 .46-28 .45-20 21-3 .36-31 .20-30 .10-29 3-14 24-8 11-4 30-13 11-2 11-2
tied after the 1st quarter	.11-21 7-1 35-6 9-22 2-3 37-5 7-26 2-0 .46-31 .46-28 .45-20 .38-10 21-3 .46-31 .20-30 .10-29 3-14 24-8 .16-13 11-2 30-13 11-2
tied after the 1st quarter	.11-21 7-1 35-6 9-22 2-3 37-5 7-26 2-0 .46-31 .46-28 .45-20 .38-10 21-3 .46-31 .20-30 .10-29 3-14 24-8 .16-13 11-2 11-2 11-2 2-1
tied after the 1st quarter	.11-21 7-1 35-6 9-22 2-3 37-5 7-26 2-0 .46-31 .46-28 .45-20 .38-10 21-3 .46-31 .20-30 .10-29 3-14 24-8 .16-13 11-2 11-2 11-2 2-1







HOLGORSEN'S OFFENSIVE OUTPUT

✓ Since 2005, Dana Holgorsen has been the mastermind behind some of the nation's most prolific offenses. Starting as the offensive coordinator at Texas Tech, then Houston and Oklahoma State, and now as the head

Houston and Oklahoma State, and coach at West Virginia, his offensive their ability to pile up yardage and s	e units are l	known for
4,000-Yard Passers		
Graham Harrell/Texas Tech	2007	5,706
Case Keenum/Houston	2009	5,671
Case Keenum/Houston	2008	5,020
Graham Harrell/Texas Tech	2006	4,555
Geno Smith/West Virginia	2011	4,385
Brandon Weeden/Oklahoma State	2010	4,277
Cody Hodges/Texas Tech	2005	4,238
Geno Smith/West Virginia	2012	4,205
	20.2	,,200
30+ Passing Touchdowns Graham Harrell/Texas Tech	2007	48
Case Keenum/Houston	2007	40
Case Keenum/Houston		44
	2008 2012	44
Geno Smith/West Virginia	2012	38
Graham Harrell/Texas Tech Brandon Weeden/Oklahoma State		34
	2010	
Geno Smith/West Virginia	2011 2005	31 31
Cody Hodges/Texas Tech	2005	31
1,000-Yard Rushers	0040	4 5 4 0
Kendall Hunter/Oklahoma State	2010	1,548
Wendell Smallwood/West Virginia	2015	1,519
Bryce Beall/Houston	2008	1,247
Justin Crawford/West Virginia	2016	1,184
Charles Sims/West Virginia	2013	1,095
1,000-Yard Receivers		
Michael Crabtree/Texas Tech	2007	1,962
Justin Blackmon/Oklahoma State	2010	1,782
Stedman Bailey/West Virginia	2012	1,622
Kevin White, West Virginia	2014	1,447
Joe Filani/Texas Tech	2006	1,300
Tavon Austin/West Virginia	2012	1,289
Stedman Bailey/West Virginia	2011	1,279
Danny Amendola/Texas Tech	2007	1,245
James Cleveland/Houston	2009	1,214
Tavon Austin/West Virginia	2011	1,186
Joe Filani/Texas Tech	2005	1,048
Tyron Carrier/Houston	2009	1,029
Tyron Carrier/Houston	2008	1,026
Patrick Edwards/Houston	2009	1,021
90+ Receptions		
Michael Crabtree/Texas Tech	2007	134
Tavon Austin, West Virginia	2012	114
Stedman Bailey/West Virginia	2012	114
Justin Blackmon/Oklahoma State	2010	111
Kevin White/West Virginia	2014	109
Danny Amendola/Texas Tech	2007	109
James Cleveland/Houston	2009	104
Tavon Austin/West Virginia	2011	101
Tyron Carrier/Houston	2009	91
Joe Filani/Texas Tech	2006	91
Double-Digit Receiving Touchdowns		
Stedman Bailey/West Virginia	2012	25
Michael Crabtree/Texas Tech	2007	22
Justin Blackmon/Oklahoma State	2010	20
James Cleveland/Houston	2009	14
Joe Filani/Texas Tech	2006	13
Tavon Austin/West Virginia	2012	12
Stedman Bailey/West Virginia	2011	12
Mario Alford/West Virginia	2014	11
Mark Hafner/Houston	2009	11
Robert Johnson/Texas Tech	2006	11
Kevin White/West Virginia	2014	10
Jarrett Hicks/Texas Tech	2005	10
Double-Digit Rushing Touchdowns		
Double-Digit Rushing Touchdowns Taureen Henderson/Texas Tech	2005	17
Kendall Hunter/Oklahoma State	2010	16
Bryce Beall/Houston	2008	13
Shawne Alston/West Virginia	2011	12
Charles Sims/West Virginia	2013	11
Shannon Woods/Texas Tech	2006	10
1 900 Yord All Durgess Verds		
1,800-Yard All-Purpose Yards Tavon Austin/West Virginia	2012	2,910
	2012	
Tavon Austin/West Virginia		2,574
Tyrone Carrier/Houston Michael Crabtree/Texas Tech	2009 2007	2,213
Justin Blackmon/Oklahoma State	2007	1,978 1,866
Tyron Carrier/Houston	2010	1,844
Shannon Woods/Texas Tech	2008	1,844
S. C.	2000	1,000

WEST VIRGINIA HEAD COACH DANA HOLGORSEN - SIX YEARS

Year	School	Position	Record
2016	West Virginia	Head Coach	10-3
		Russell Athletic Bowl	
2015	West Virginia	Head Coach	8-5
		Cactus Bowl Champions	
2014	West Virginia	Head Coach	7-6
		Liberty Bowl	
2013	West Virginia	Head Coach	4-8
2012	West Virginia	Head Coach	7-6
		Pinstripe Bowl	
2011	West Virginia	Head Coach	10-3
		Big East Champions	
		Orange Bowl Champions	
2010	Oklahoma State	Offensive Coordinator/Quarterbacks	11-2
		Alamo Bowl Champions	
2009	Houston	Offensive Coordinator/Quarterbacks	10-4
		Armed Forces Bowl	
2008	Houston	Offensive Coordinator/Quarterbacks	<u>8-5</u>
		Armed Forces Bowl Champions	
2007	Texas Tech	Co-Offensive Coordinator/Inside Receivers	9-4
0000		Gator Bowl Champions	
2006	Texas Tech	Co-Offensive Coordinator/Inside Receivers	<u>8-5</u>
0005	Tayon Tanh	Insight.com Bowl Champions	0.0
2005	Texas Tech	Co-Offensive Coordinator/Inside Receivers Cotton Bowl	9-3
2004	Texas Tech	Inside Receivers	8-4
2004	rexas recn	Holiday Bowl Champions	0-4
2003	Texas Tech	Inside Receivers	8-5
2003	Texas Tech	Houston Bowl Champions	0-3
2002	Texas Tech	Inside Receivers	9-5
2002	Texas Tech	Tangerine Bowl Champions	9-3
2001	Texas Tech	Inside Receivers	7-5
2001	TCAGS TCCIT	Alamo Bowl	1-5
2000	Texas Tech	Inside Receivers	7-6
2000	TOXAG TOOT	Galleryfurniture.com Bowl	
1999	Wingate	Quarterbacks/Wide Receivers	3-8
1998	Mississippi College	Quarterbacks/Wide Receivers /Special Teams	4-6
1997	Mississippi College	Quarterbacks/Wide Receivers /Special Teams	8-2
		American Southwest Conference Champions	
1996	Mississippi College	Quarterbacks/Wide Receivers /Special Teams	4-8
1995	Valdosta State	Quarterbacks/Wide Receivers /Special Teams	6-5
1994	Valdosta State	Quarterbacks/Wide Receivers /Special Teams	11-2
		NCAA II National Quarterfinalist	
1993	Valdosta State	Quarterbacks/Wide Receivers /Special Teams	8-3
Holgors	en Totals - at West Virginia	a - 46-31 Overall - 46-31 (SixYears)	
	•	,	

2014

- Finished with a 7-6 overall record and a 5-4 record in Big 12 play, tying for fourth place, WVU's highest league finish in the Big 12
- ✓ Led the Mountaineers to a Liberty Bowl berth, his third bowl appearance in four seasons at WVU ✓ Four Mountaineers earned 28 All-America honors.
- ✓ WVU had four players named to the coaches' All-Big 12 teams and five players selected to the AP team
- ✓ Kevin White was a finalist for the Fred Biletnikoff Award and a semifinalist for the Maxwell Award.
- ✓ White was No. 6 nationally in receptions per game, receiving yards, No. 8 in receiving yards per game and No. 19 in receiving touchdowns.
- ✓ White was the third Mountaineer to finish with more than 100 receptions in a season and the eighth to have 1,000 or more receiving yards.
- ✓ White's 109 receptions were third most in the nation and his 1,447 yards were sixth most
- ✓ Three receivers have had seven straight 100-yard receiving performances since 2000, Michael Crabtree, Justin Blackmon and Kevin White, all three coached by Holgorsen.
- ✓ Kickoff returner Mario Alford was No. 8 nationally in kickoff return yards per game.
- ✓ Josh Lambert was a finalist for the Lou Groza Award, college football's top kicker
- ✓ Lambert finished No. 1 nationally in field goals per game and No. 8 in scoring
- ✓ Lambert set the NCAA record for most field goals made of 40 yards or more in a season (16) and tied the mark for games with the most multiple field goals (10).
- ✓ Lambert's 30 field goals made in the season tied the school record for most made in a season and was the most made in the nation.
- Clint Trickett was a semifinalist for the Davey O'Brien Award
- ✓ Trickett was No. 6 in the nation in completions per game, No. 10 in passing yards per game, No. 11 in completion percentage, No. 21 in total offense, No. 22 in passing yards, No. 33 in passing efficiency and No. 54 in passing touchdowns.
- ✓ Trickett was the third Mountaineer to finish with more than 3,000 yards passing in a season
- ✓ Austin was the recipient of the Jet Award, the nation's top returner
- Shaq Riddick was named the Big 12 Conference Defensive Newcomer of the Year
- ✓ Defeated No. 4 Baylor for his sixth win over a Top 25 and first over a Top 10 team
- ✓ WVU was ranked in the Top 25 for three weeks, including as high as No. 20



WEST VIRGINIA HEAD COACH DANA HOLGORSEN - SIX YEARS



2013

- ✓ Defeated No. 11 Oklahoma State for his fifth win over a Top 25 team at WVU
- ✓ Had six players earn All-Big 12 Conference honors; Sims was named Big 12 Conference Newcomer of the Year
- ✓ Sims and Will Clarke were drafted in the third round of the NFL Draft, giving him six players drafted in the Top three rounds

2012

- ✓ Served as West Virginia's Campaign Chair for United Way, raising more than \$330,000, exceeding the goal ✓ Led football program into its first year of competition in the Big 12 Conference reaching as high as No. 4 in USA Today Coaches' Poll and No. 5 in the AP Poll
- ✓ Guided West Virginia to a 7-6 overall record in 2012 and an appearance in the New Era Pinstripe Bowl
- ✓ Earned national rankings in 10-of-16 weeks during the 2012 season in both the AP and USA Today Coaches'
- ✓ Five Mountaineer players earned 25 All-America honors
- ✓ Three WVU players were drafted in the Top 3 rounds of the NFL Draft, including the No. 8 selection, Tayon Austin
- ✓ Holgorsen has had a first-round NFL draft choice for two straight years, the only WVU coach to accomplish that ✓ Tavon Austin and Stedman Bailey were one of four sets of 1,000-yard receivers nationally ✓ WVU was one of only two schools nationally to have a 4,000-yard passer and a pair of 1,000-yard receivers

- ✓ WVU was ranked No. 9 nationally in scoring offense and No. 10 in passing offense and total offense.
- ✓ Geno Smith led the nation in passing touchdowns (42)
- ✓ Smith was one of only two quarterbacks to throw for more than 4,000 yards for two straight years
- ✓ Smith was one of five quarterbacks nationally to throw for 30 or more touchdowns in two straight years
- ✓ Bailey led the nation in receiving touchdowns (25) and finished with the second highest amount in a season
- ✓ Austin was the only player nationally to finish with 100 or more receptions for two straight years
- ✓ Austin was the only player nationally to finish with more than 2,000 all-purpose yards for two straight years
- ✓ Austin was the only player in NCAA history to finish his career with more than 3,000 receiving yards and more than 1,000 yards rushing
- ✓ Austin was named the Big 12 Conference co-Special Teams Player of the Year; Bailey was a finalist for the Fred Biletnikoff Award; Smith was a finalist for the Johnny Unitas Golden Arm and Manning Awards

2011

- ✓ Named FWAA First-Year Head Coach of the Year
- ✓ Posted a 10-3 mark in his first season as head coach, only WVU coach to win 10 games in his first year
- ✓ Led West Virginia to Big East Championship and BCS win, first WVU coach to accomplish that feat ✓ Earned national rankings in 13-of-16 weeks of 2011 season in both the AP and USA Today Coaches Polls, reaching as high as No. 11 in the AP Poll and tied for No. 14 in the USA Today Coaches Poll
- Tied for fourth in wins among first-year head coaches nationally
- One of seven coaches to take his program to a BCS Bowl in his first year as a head coach, and only one of three (Larry Coker, 2001; Chris Peterson, 2007) to win the bowl game.
- ✓ Fourth WVU coach to make a bowl appearance and win in his first season (Stewart, DeGroot, Glenn)
 ✓ Three Mountaineer players earned seven All-America honors

- ✓ Three Mountaineer players earlied seven his America holds
 ✓ Three Mountaineer players drafted in the NFL Draft, including the No. 15 pick, Bruce Irvin
 ✓ WVU led the BIG EAST with 10 all-conference honorees and the Special Teams Player of the Year, Austin
 ✓ WVU finished No. 6 nationally in passing offense, No. 13 in scoring offense and No. 15 in total offense.
 ✓ The Mountaineer offense ranked No. 67 in total offense in 2010, the year before Holgorsen arrived, and he took it to No. 15 in 2011.
- In 2011, Austin and Bailey were the fourth pair of 1,000-yard receivers nationally (Houston, USC, SMU).
 ✓ WVU was one of two schools nationally to have a 4,000-yard passer and two 1,000-yard receivers (Houston).
 ✓ Quarterback Geno Smith finished No. 5 nationally in passing yards per game, No. 8 in completions per game
- and total offense and No. 17 in passing efficiency.
- ✓ Austin finished No. 1 nationally in all-purpose yardage (198.0), No. 6 in punt returns, No. 8 in receptions per game, No. 20 in kickoff returns and No. 23 in receiving yards per game.
 ✓ Bailey finished No. 13 nationally in receiving yards per game.

Offensive Output Under Holgorsen (Continued)

Team Rankings 2016 (West Virginia) Total Offense - No. 17 First Down Offense - No. 20 Rushing Offense - No. 25 Passing Efficiency - No. 31 Passing Yards Per Completion - No. 37 Turnover Marrin - No. 38

Turnover Margin - No. 38 Passing Offense - No. 42

2015 (West Virginia)

Turnover Margin - No. 15
Rushing Offense - No. 17
First Down Offense - No. 18
Passing Yards Per Completion - No. 20
Total Offense - No. 23
Secring Offense - No. 25 Scoring Offense - No. 35

2014 (West Virginia)

Passing Offense - No. 9 First Down Offense - No. 11 Total Offense - No. 12 Completion Percentage - No. 23

2012 (West Virginia)

Passing Efficiency – No. 5 Scoring Offense - No. 9 Passing Offense – No. 10 Total Offense – No. 10 First Down Offense – No. 14

2011 (West Virginia)

Passing Offense – No. 6 Red Zone Offense – No. 11 Scoring Offense – No. 13 Total Offense – No. 15 Passing Efficiency - No. 19 First Down Offense - No. 27

2010 (Oklahoma State)

Red Zone Offense – No. 1 Passing Offense – No. 2 Total Offense – No. 3 Scoring Offense – No. 3 First Down Offense – No. 4 Tackles for Loss Allowed – No. 6 Sacks Allowed – No. 7 Passing Efficiency – No. 12

2009 (Houston)

Passing Offense – No. 1 Total Offense – No. 1 Scoring Offense – No. 1 First Down Offense – No. 1
Tackles for Loss Allowed – No. 2
Third Down Efficiency – No. 3
Passing Efficiency – No. 7
Sacks Allowed – No. 24 Red Zone Offense - No. 28

2008 (Houston)

Passing Offense – No. 2
Total Offense – No. 2
First Down Offense – No. 4
Passing Efficiency – No. 8
Scoring Offense – No. 10 Third Down Efficiency - No. 11

2007 (Texas Tech)
Passing Offense – No. 1
Total Offense – No. 2 Passing Efficiency – No. 5 Scoring Offense – No. 7 Tackles for Loss Allowed – No. 12 Third Down Efficiency – No. 13 Sacks Allowed – No. 22

2006 (Texas Tech)
Passing Offense – No. 3
Tackles for Loss Allowed – No. 3 Total Offense – No. 6
Scoring Offense – No. 13
Passing Efficiency – No. 23
Sacks Allowed – No. 24

#HailWV

2005 (Texas Tech)
Passing Offense – No. 1
Scoring Offense – No. 4
Total Offense – No. 6 Passing Efficiency - No. 14





MOUNTAINEER OFFENSE





JUSTINCRAWFORD

Height: 5-11 | Weight: 198 | Class: Junior Last School: NW Mississippi CC | Hometown: Columbus, Ga.

2016 Notes

- ✓ Played in all 13 games in 2016 and started four
- ✓ Ranked No. 1 in the Big 12 and sixth nationally in rushing yards per carry, averaging 7.3 yards
- ✓ Ranked No. 3 in the Big 12 and No. 38 nationally in rushing yards, with 1,184
- Ranked No. 4 in the Big 12 and No. 42 nationally in rushing with 91.1 yards per game
- ✓ Ranked No. 12 in the Big 12 in all-purpose yards, averaging 96.3 per game
- ✓ Ran for 209 yards with a career-long of 63 vs. Baylor ✓ Had a career-best 331 yards, third-most in a game in
- team history, with a career-long of 61 against Oklahoma

 Had a career- and game-best 129 rushing yards with
- one TD and a career-long run of 37 yards vs. Kansas ✓Team-high 13 carries at Oklahoma State, finishing with 80 yards with a long of 20 yards
- Recorded first career multiple TD game with one rushing and one receiving score at Texas Tech; TD reception was the first of his career
- ✓ Gained a game- and career-best 104 yards rushing against Kansas State for second career 100-yard game; scored on a one-yard TD run
- Finished with a team-high 86 yards rushing against BYU Finished with 101 yards rushing on 21 carries against Missouri, becoming the first Mountaineer to gain 100+ yards rushing in his career debut since Charles Sims ran for 120 yards on 23 attempts against William & Mary on Aug. 31, 2013

2016 Game-By-Game

2010 Gaine-by-Gaine											
Opponent	Att.	Yds	Avg.	TDs	Long	Rec	Yds	TDs			
Missouri	21	101	4.8	1	29	5	9	0			
Youngstown St.	12	40	3.3	0	6	0	0	0			
BYU	9	86	9.6	0	21	3	36	_0			
Kansas State	18	104	5.8	1	21	0	0	0			
Texas Tech	7	42	6.0	11	12	1	5	_1_			
TCU	_1_	-2	-2.0	0	0	0	0	0			
Oklahoma State	13	80	6.2	0	20	2	8	0			
Kansas	13	129	9.9	11	37	0	0	0			
Texas	3	12	4.0	0	7	0	0	0			
Oklahoma	24	331	13.8	0	61	0	0	0			
Iowa State	7	29	4.1	0	10	0	0	0			
Baylor	28	209	7.5	0	63	1	_1_	0			
Miámi	6	16	2.7	0	9	2	9	0			
Totals	163	1.184	7.3	4	63	14	68	1			

2016 Single-Game Bests

Rushing Yards	331 vs. Oklahoma
Rushing Attempts	28 vs. Baylor
Rushing Touchdowns	1(4 times)
Long Rush	63 vs. Baylor
Receptions	5 vs. Missouri
Receiving Yards	36 vs. BYU
Receiving Touchdowns	1 at Texas Tech
Long Reception	17 vs. BYU

Crawford's Rushing Statistics

Year	Games	Ătt.	Yards	Avg.	TD	Long	
2016	13	163	1.184	7.3	4	63	

Crawford's Receiving Statistics

Year	Games	No.	Yards	Avg.	TD	Long
2016	13	14	68	4.9	1	17



WILLIAMCREST JR.

Height: 6-1 | Weight: 214 | Class: Redshirt Sophomore Last School: Dunbar | Hometown: Baltimore, Md.

2016 Notes

- ✓ Played in 20 career games
- ✓ Saw action on special teams in 2016
- ✓ Announced that he will transfer from WVU on Jan. 16

2016 Game-By-Game

Opponent	Comp.	Att.	Int.	Pct.	Yards	TDs	Long
Missouri	0	0	0	0	0	0	0
Youngstown St.	0	0	0	0	00	0	0
BYU			DNP				
Kansas State			DNP	1			
Texas Tech	0	0	0	0	0	0	0
TCU	0	0	0	0	0	0	0
Oklahoma State	е		DNP	1			
Kansas	0	0	0	0	0	0	0
Texas	0	0	0	0	0	0	0
Oklahoma	0	0	0	0	0	0	0
Iowa State	00	0	0	0	00	0	0
Baylor	0	0	0	0	0	0	0
Miami			DNP	1			
Totals	0	0_	0	0_	0	0_	0

2016 Single-Game Bests

Rushing Yards	17 vs. Youngstown State
Rushing Attempts	3 vs. Youngstown State
Rushing Touchdowns	-
Long Rush	9 vs. Youngstown State
Passing Attempts	-
Passing Completions	
Passing Yards	
Passing Touchdowns	
Long Completion	

Career Bests

Rushing Yards	56 at Kansas ('15)
Rushing Attempts	5 vs. Liberty; at Kansas ('15)
Rushing Touchdowns	.1 vs. Georgia Southern (15)
Long Rush	28 at Kansas ('15)
Passing Attempts	10 at Kansas ('15)
Passing Completions	6 vs. Liberty ('15)
Passing Yards	71 at Kansas ('15)
Passing Touchdowns	
Long Completion	45 at Kansas ('15)

Crest Jr.'s Passing Statistics

Year	Games	C/A	Pct.	Yards	TD	Int.	Long
2016	9	0	0	0	0	0	0
2015	11	11/25	.440	124	0	1	45
2014	1	3/4	.750	7	0	0	9
Totals	20	14/29	.483	131	0	1	45

Crest Jr.'s Rushing Statistics

Oroce on a readming orangerous							
Year	Games	Att.	Yards	Avg.	TD	Long	
2016	9	4	10	2.5	0	9	
2015	11	20	125	5.3	1	28	
2014	1	5	27	5.4	1	13	
Totals	20	29	144	5.0	2	28	

Crest Jr's Receiving Statistics

Year	Games	No.	Yards	Avg.	TD	Long
2016	8	0	0	0	0	0
2015	11	4	29	7.2	0	9
2014	1	0	0	0	0	0
Totals	19	4	29	7.2	0	9



JOVONDURANTE

Height: 6-0 | Weight: 172 | Class: Sophomore Last School: Miramar | Hometown: Hollywood, Fla.

2016 Notes

- ✓ Has played in 24 career games and started 16
- ✓ Had three catches for 39 yards with a TD vs. Oklahoma
- √ Team-long reception of 36 yards at Texas
- √ Finished with three catches for 40 yards with a long of 31 yards against TCU
- ✓ Season-high 83 receiving yards at Texas Tech
- ✓ Hauled in a career single-game best seven catches against Kansas State and tallied game-winning TD with a seven-yard, fourth-quarter reception
- ✓ Game-high six receptions in win vs. BYU

2016 Game-By-Game

Opponent	No.	Yards	Avg.	TDs	Long
Missouri	0	0	0	0	0
Youngstown St.	0	0	0	00	0
BYU	6	32	5.3	0	9
Kansas State	7	67	9.6	1	17_
Texas Tech	4	83	20.8	0	51_
TCU	3	40	13.3	0	31
Oklahoma State	3	9	3.0	0	3
Kansas	2	11	5.5	0	
Texas	3	30	10.0	0	36
Oklahoma	3	39	13.0	1	20
Iowa State	1	-2	-2.0	0	0
Baylor	0	0	0	0	0
Miami	3	22	7.3	0	13
Totals	35	331	9.5	2	51

2016 Single-Game Bests

Receptions	7 vs. Kansas State
Receiving Yards	83 at Texas Tech
Receiving Touchdowns 1 vs.	Kansas State, vs. Oklahoma
Long Reception	51 at Texas Tech

Career Bests

Receptions	7 vs. Kansas State ('16)
Receiving Yards	121 vs. Georgia Southern ('15)
Receiving Touchdowns	1(7 times)
Long Reception	57 vs. Georgia Southern ('15)

Durante's Receiving Statistics

Year	Games	No.	Yards	Ava.	TD	Long
2016	13	35	331	9.5	2	51
2015	12	24	378	15.8	5	57
Totals	25	59	709	12.0	7	57





Height: 6-0 | Weight: 198 | Class: Redshirt Junior Last School: Cleveland Heights | Hometown: Cleveland, Ohio

- ✓Played in 38 career games and started 26
- ✓ Declared for the NFL Draft in January 2017 ✓Ranked No. 4 nationally and No. 1 in the Big 12 in
- yards per reception at 22.6 per-catch average
- ✓Ranked No. 43 nationally and No. 4 in the Big 12 in all-purpose yards with a 124.1 per-game average ✓Ranked No. 5 in the Big 12 with eight receiving TDs
- ✓Ranked No. 6 in the Big 12 in receiving yards, with 951 ✓Ranked No. 8 in the Big 12 in receiving yards per game
- √Had nine career 100-yard receiving games
- ✓Ranked No. 9 all-time at WVU with 17 career touchdown receptions
- ✓ Had three catches for 161 yards with two TDs, including a career-long reception of 71 yards, at Iowa State
- ✓ Had two catches for 65 yards with a season-long reception of 61 yards vs. Oklahoma
- ✓Netted 65 yards on four receptions at Texas
- √Had a career-best two TD receptions vs. Kansas; also finished with 102 yards receiving on four catches
- √ Hauled in a 19-yard TD reception at Oklahoma State
- ✓Scored third TD of the season 22-yard catch vs. TCU √Tallied third straight 100-yard receiving game with
- game-high 104 yards on three catches vs. K-State √ Hauled in a 52-yard reception against the Wildcats, his
- second-longest catch of the season and his third reception of 50 yards or more in as many games ✓Paced the field with 144 yards receiving on four catches in BYU win; second straight 100-yard receiving game
- ✓ Career day against Youngstown State, catching six passes, including two touchdowns, for a career-high 171 yards receiving, his fifth career 100-yard day; it was the 24th-best receiving day in program history

2016 Game-By-Game

Opponent	No.	Yards	Avg.	TDs	Long
Missouri	6	39	6.5	0	11_
Youngstown St.	6	171	28.5	2	57
BYU	4	144	36.0	0	51
Kansas State	3	104	34.7	0	52
Texas Tech	4	14	3.5	0	8
TCU	2	29	14.5	1	22
Oklahoma State	2	33	16.5	1	19
Kansas	4	102	25.5	2	40
Texas	4	65	16.3	0	23
Oklahoma	2	65	32.5	0	61
Iowa State	3	161	53.6	2	71
Baylor	0	0	0	0	0
Miámi	3	24	8.0	0	15
Totals	43	951	22.1	8	71

2016 Single-Game Bests

Receptions		, vs. Your	ngstown State
Receiving Yards	171	vs. Your	ngstown State
Receiving Touchdown	ns		2 (3 times)
Long Reception		71	at Iowa State

Calcel Desis	
Receptions	6 (4 times)
Receiving Yards	171 vs. Youngstown State ('16)
Receiving Touchdowns	2 (4 times)
Long Reception	71 at Iowa State ('16)

Gibson's Receiving Statistics

CIDOOTI									
Year	Games	No.	Yards	Avg.	TD	Long			
2016	13	43	951	22.1	8	71			
2015	13	37	887	24.0	9	70			
2014	12	4	60	15.0	0	47			
Totals	38	84	1898	22.6	17	71	_		



Height: 6-0 | Weight: 210 | Class: Senior Last School: Riverside City Coll. I Hometown: Ft. Worth, Texas

2016 Notes

- ✓ Played in 30 career games and started 28
- ✓ Ranked No. 19 nationally and No. 3 in the Big 12 in points responsible for (216)
- ✓ Ranked No. 19 nationally and No. 3 in the Big 12 in points responsible for per game (16.6)
- Ranked No. 23 nationally and No. 5 in the Big 12 in total offense (291.6 avg.)
- ✓ Ranked No. 25 nationally and No. 4 in the Big 12 in passing touchdowns (26)
- Ranked No. 26 nationally and No. 3 in the Big 12 in passing yards per completion (13.5 avg.)
- ✓ Ranked No. 27 nationally and No. 4 in the Big 12 in passing yards (3,328)
- ✓ Ranked No. 28 nationally and No. 4 in the Big 12 in yards per pass attempt (8.2)
- Ranked No. 28 nationally and No. 4 in the Big 12 in passing efficiency (146.6)
- ✓ Ranked No. 32 nationally and No. 4 in the Big 12 in passing yards per game (256.0 avg.)
- Ranked No. 42 nationally and No. 6 in the Big 12 in co pletions per game (19.0 avg.)
- Ranked No. 45 nationally and No. 4 in the Big 12 in completion percentage (.611)
- Ranked No. 9 in the Big 12 in rushing touchdowns (10) ✓ Has completed 10 passes of 50 yards or more this season, including one in four straight games
- (Youngstown State-Texas Tech) With five touchdown passes at Iowa State, moved into third place all-time in career touchdown passes. passing Pat White (2005-08); he now has 58 career touchdown passes, needing one to tie Marc Bulger for
- second place ✓ With 7,168 passing yards, moved past Pat White for third place on the all-time list
- With 507 career passing completions, tied Pat White for third place on the all-time list
- ✓ With 75 touchdowns responsible for, moved passed Rasheed Marshall for third place on the all-time list
- ✓ Threw for 111 yards with two passing TDs and one rushing against Baylor
- ✓ Eclipsed 3,000 yards passing on the season with 330 yards and five touchdowns at Iowa State, including a career-long TD pass of 71 yards
- ✓ Completed 12-of-27 with a long of 61 and two passing touchdowns and two rushing touchdowns against Oklahoma, becoming the first Mountaineer to run for at least two touchdowns and pass for at least two touchdowns in a game twice in a season since Pat White in 2007
- ✓ Connected with Ka'Raun White on a 29-yard TD at...
- ✓ Responsible for five touchdowns against Kansas, three passing, two rushing
- ✓ Ran for and threw one TD at Oklahoma State Threw four touchdowns in win against TCU
- ✓ Threw one TD and ran for two more at Texas Tech for his first career multiple rushing TD game
- Finished with a career-high 41 pass attempts against Kansas State

- ✓ Tallied a career-high 31 pass completions in win vs. BYU; also accounted for two TDs (one passing, one
- Matched a career high with five touchdown passes in win over Youngstown State; also completed 20 passes for season-high 389 yards
- Finished with a season-high 23 pass completions in 2016 opener vs. Missouri

2016 Game-By-Game

2010 damo By damo						
Comp.	Att.	Int.	Pct.	Yards	TDs	Long
23	35	1	.657	253	0	29
t. 20	33	1	.606	389	5	57
31	40	_1_	.775	332	1	51
24	41	1	.585	298	1	52
21	31	0	.677	318	1	53
16	23	0	.696	231	4	36
24	39	2	.615	212	1	20
16	27	0	.593	260	3	40
21	35	3	.600	269	1	36
12	27	1	.444	191	2	61
12	21	0	.571	330	5	71
10	26	0	.385	111	2	58
17	26	0	.654	134	0	26
247	404	10	.611	3,328	26	71
	Comp. 23 it. 20 31 24 21 16 24 16 21 12 12 10	Comp. Att. 23 35 tt. 20 33 31 40 24 41 21 31 16 23 24 39 16 27 21 35 12 27 12 21 10 26 17 26	Comp. Att. Int. 23 35 1 1 24 21 31 0 16 27 0 21 35 3 1 2 27 1 12 21 0 17 26 0 17 26 0 17 26 0 0 17 26 0 0	Comp. Att. Int. Pct. 23 35 1 .657 tt. 20 33 1 .066 31 40 1 .775 24 41 1 .585 21 31 0 .677 16 23 0 .696 24 39 2 .615 16 27 0 .593 21 35 3 .600 12 27 1 .444 12 21 0 .571 10 26 0 .385 17 26 0 .654	Comp. Att. Int. Pct. Yards 23 35 1 .657 253 it. 20 33 1 .606 .389 31 40 1 .775 .332 24 41 1 .585 .298 21 31 0 .677 .318 16 23 0 .696 .231 24 39 2 .615 .212 16 27 0 .593 .260 21 35 3 .600 .269 12 27 1 .444 .191 12 27 1 .444 .191 12 27 0 .571 .330 10 26 0 .385 .111 17 26 0 .654 .134	Comp. Att. Int. Pct. Yards TDs 23 35 1 .657 .253 0 ti. 20 33 1 .606 .389 5 31 40 1 .775 .332 1 24 41 1 .585 .298 1 21 31 0 .677 .318 1 16 23 0 .696 .231 4 24 39 2 .615 .212 1 16 27 0 .593 .260 .3 21 35 3 .600 .269 1 12 27 1 .444 .191 .2 12 21 0 .571 .330 .5 10 26 0 .385 .111 .2 17 26 0 .654 .134 0

2016 Single-Game Bests

Rushing Yards	89 at Texas Tech
Rushing Attempts	21 vs. Miami
Rushing Touchdowns	2 (3 times)
Long Rush	38 at Iowa State
Passing Attempts	41 vs. Kansas State
Passing Completions	31 vs. BYU
Passing Yards	389 vs. Youngstown State
Passing Touchdowns	5 vs. Youngstown State,
	at Iowa State
Long Completion	71 at Iowa State

Career Bests	
Rushing Yards	129 at Kansas ('15)
Rushing Attempts	21 vs. Miami ('16)
Rushing Touchdowns	2 (3 times)
Long Rush	50 at Oklahoma ('15)
Passing Attempts	51 vs. Arizona State ('15)
Passing Completions	31 vs. BYU ('16)
Passing Yards	532 vs. Arizona State ('15)
Passing Touchdowns	5 (3 times)
Long Completion	71 at Iowa State ('16)

Howard's Passing Statistics

Year	Games	C/A	Pct.	Yards	TD	Int.	Long
2016		247/404		3,328		10	71
2015	13	221/403	.548	3,145	26	14	70
2014	4	56/110	.509	829	8	0	53
Totals	30	524/917	.571	7.302	60	24	71

Howard's Rushing Statistics

Year	Games	Att.	Yards	Avg.	TD	Long	
2016	13	142	463	3.3	10	38	
2015	13	157	502	3.2	6	50	
2014	4	22	140	6.4	0	24	
Totals	30	321	1 105	3.4	16	50	











Height: 6-2 | Weight: 203 | Class: Sophomore Last School: Colonial Forge | Hometown: Stafford, Va.

2016 Notes

- Has played in 26 career games
 Earned the first start of his career against Miami in the Russell Athletic Bowl
- ✓ Had a season-best three catches for a career-high 69 yards with a touchdown against Baylor
- Scored first touchdown of season with an 11-yard catch against TCU
- ✓ Season-long 47-yard reception at Texas Tech

2016 Game-By-Game

Opponent	No.	Yards	Avg.	TDs	Long
Missouri	0	0	0	0	0
Youngstown St.	1_	11	11.0	0	11
BYU	1	9	9.0	0	9
Kansas State	1	9	9.0	0	9
Texas Tech	1	47	47.0	00	47_
TCU	1	11	11.0	_1_	11
Oklahoma State	0	0	0	0	0
Kansas	1	4	4.0	00	4
Texas	0	0	0	0	0
Oklahoma	1	5	5.0	0	5
Iowa State	0	0	0	0	0
Baylor	3	69	23.0	_1_	58
Miami	0	0	0	0	0
Totals	10	165	16.5	2	58

2016 Single-Game Bests

Receptions	3 vs. Baylor
Receiving Yards	69 vs. Baylor
Receiving Touchdowns	.1 vs. TCU, vs. Baylor
Long Reception	58 vs. Baylor

Career Bests

Receptions	4 vs. Liberty ('15)
Receiving Yards	69 vs. Baylor ('16)
Receiving Touchdowns	1 (3 times)
Long Reception	64 vs. Arizona State ('15)

Jennings' Receiving Statistics

Year	Games	No.	Yards	Avg.	TD	Long
2016	13	10	165	16.5	2	58
2015	13	7	116	16.6	1	64
Totals	26	17	281	16.5	3	64



Height: 6-1 | Weight: 221 | Class: Redshirt Senior Last School: Miramar I Hometown: Miami, Fla.

2016 Notes

- ✓Played in 39 career games and started three
- ✓ Grabbed a career-long reception of 20 yards against

2016 Game-By-Game

Opponent	No.	Yards	Avg.	TDs	Long
Missouri	1	20	20.0	0	20
Youngstown St.	0	0	0	0	0
BYU	1	13	13.0	0	13_
Kansas State	0	0	0	0	0
Texas Tech	0	0	0	0	0
TCU	0	0	0	0	0
Oklahoma State	1	13	13.0	0	13
Kansas	0	0	0	0	0
Texas	00	0	0	00	0
Oklahoma	0	0	0	0	0
Iowa State	0	0	0	0	0
Baylor	00	0	0	00	0
Miami	1	11	11.0	0	11
Totals	4	57	14.3	0	20

2016 Single-Game Bests

Receptions	1 (4 times)
Receiving Yards	20 vs. Missouri
Receiving Touchdowns	
Long Reception	

Career Bests

Receptions4 vs.	William & Mary ('13)
Receiving Yards44 vs.	William & Mary ('13)
Receiving Touchdowns	
Long Reception	

Mathis' Receiving Statistics

Year	Games	No.	Yards	Avg.	TD	Long
2016	13	4	57	14.3	0	20
2015	10	6	47	7.8	0	14
2014	8	0	0	0	0	0
2013	8	7	82	11.7	0	19
Totals	39	17	186	10.9	0	20



Height: 6-0 | Weight: 204 | Class: Freshman Last School: North Davidson | Hometown: Lexington, N.C.

2016 Notes

- ✓ Played in 12 games as a true freshman, including two starts
- ✓ Injured on his first carry against Oklahoma and did not return
- ✓Earned his first career start at Texas
- ✓ Ranked No. 16 in the Big 12 in rushing yards per game.
- ✓ Tallied first career rushing TDs with two scores at Texas, finished with a team-high 73 yards rushing
- ✓ Ran for a career-best 127 yards with a long of 44 yards against Kansas
- ✓ Ran for a game-high 83 yards on a season-high 10 rushing attempts at Oklahoma State with a long run of 15 yards
- ✓ Ran for a season-best 99 yards at Texas Tech; including season-long run of 38 yards
- ✓ Saw first career action against Missouri
- √ First career rush, reception and touchdown were against Youngstown State

2016 Game-By-Game

Opponent	Att.	Yds	Avg.	TDs	Long	Rec	Yds	TDs
Missouri	0	0	0	0	0	0	0	0
Youngstown St.	3	34	11.3	0	22	1	21	1
BYU	1_	5	5.0	0	5	2	11	0
Kansas State	00	0	0	0	0	0	00	0
Texas Tech	4	99	24.8	0	38	0	0	0
TCU	7	38	5.4	0	26	0	0	0
Oklahoma State	10	83	8.3	0	15	1	4	0
Kansas	18	127	7.1	0	44	0	0	0
Texas	25	73	2.9	2	10	3	17	0
Oklahoma	1	5	5.0	0	5	0	00	0
Iowa State	2	1	0.5	1	3	0	0	0
Baylor	1	11	1.0	0	11	1	6	0
Miami	_1_	6	6.0	_1_	6	1	5	0
Totals	73	472	6.5	4	44	9	64	1

2016 Single-Game Bests

Rushing Yards	127 vs. Kansas
Rushing Attempts	25 at Texas
Rushing Touchdowns	2 at Texas
Long Rush	44 vs. Kansas
Receptions	3 at Texas
Receiving Yards	21 vs. Youngstown State
Receiving Touchdowns	1 vs. Youngstown State
Long Reception	21 vs. Youngstown State

McKoy's Rushing Statistics

rear	Gaines	AII.	Tarus	Avg.	עו	Long	_
2016	13	73	472	6.5	4	44	
							_

McKoy's Receiving Statistics

Year	Games	No.	Yards	Avg.	TD	Long	
2016	12	8	59	7.4	11	21	





RUSHELSHELL II

Height: 5-10 | Weight: 225 | Class: Redshirt Senior Last School: Pitt | Hometown: Hopewell, Pa.

2016 Notes

- ✓ Played in 35 career games and started 20
- Tied for No. 10 on WVU's career rushing touchdown list with 20
- ✓ Ranked No. 12 in the Big 12 in rushing yards per game (51.4)
- Ranked No. 20 in the Big 12 in rushing touchdowns (5)
 Shows 2,010 career rushing yards, No. 17 on WVU's
 all-time career list
- Recorded 100-yard rushing games in back-to-back weeks at Texas Tech and vs. TCU
- ✓ Ran for 38 yards at Oklahoma State before being sidelined with an injury
- ✓ Season- and game-high 117 rushing yards against TCU
 ✓ Scored two rushing TDs at Texas Tech for his fifth career game with two or more TDs
- ✓ Went over 100 yards rushing at Texas Tech for the first time this season and the first time since gaining 146 yards at Iowa State in 2014
- First two-TD game of 2016 in win vs. BYU
- ✓ Paced the field with 84 rushing yards in win over Youngstown State
- √ Finished second on team with 90 yards rushing against
 Missouri

 Misso
- √ Hauled in a career-long reception of 22 yards against Missouri

2016 Game-By-Game

Opponent	Att.	Yds	Avg.	TDs	Long	Rec	Yds	TD
Missouri	16	90	5.6	_1_	23	1_	22	0
Youngstown St.	16	84	5.2	0	21	1	5	0
BYU	11	35	3.2	2	10	4	22	0
Kansas State	8	35	4.4	0	12	_1_	5	0
Texas Tech	21	104	5.0	2	14	1	2	0
TCU	24	117	4.9	0	20	2	35	0
Oklahoma State	7	38	5.4	0	15	_1_	3	0
Kansas				DNP				
Texas	_1_	2	2.0	0	2	0	0	0
Oklahoma				DNP				
Iowa State				DNP				
Baylor	3	9	3.0	0	5	0	0	0
Miami	6	0	0.0	0	2	1_	6	0
Totals	113	514	4.5	5	23	12	100	0

2016 Single-Game Bests

Rushing Yards	117 vs. TCU
Rushing Attempts	24 vs. TCU
Rushing Touchdowns	2 vs. BYU, at Texas Tech
Long Rush	23 vs. Missouri
Receptions	4 vs. BYU
Receiving Yards	35 vs. TCU
Receiving Touchdowns	
Long Reception	28 vs. TCU

Career Bests

Ourcer Desig	
Rushing Yards	146 at Iowa State ('14)
Rushing Attempts	27 at Maryland ('14)
Rushing Touchdowns	2 (5 times)
Long Rush	54 at Iowa State ('14)
Receptions 4 vs	. Towson ('14), vs. BYU ('16)
Receiving Yards	47 vs. Towson ('14)
Receiving Touchdowns	
Long Reception	28 vs. TCU ('16)

Shell's Rushing Statistics

Year	Games	Att.	Yards	Avg.	TD	Long
2016	10	113	514	4.5	5	23
2015	13	161	708	4.4	8	43
2014	12	176	788	4.5	7	54
Totals	35	450	2,010	4.5	20	54

Shell's Receiving Statistics

Officing officialistics									
Year	Games	No.	Yards	Avg.	TD	Long			
2016	10	12	100	8.3	0	28			
2015	13	16	101	6.3	0	17			
2014	12	21	140	6.7	0	19			
Totale	35	49	341	7.0	0	28			



ELIJAHWELLMAN

Height: 6-1 | Weight: 240 | Class: Redshirt Junior Last School: Spring Valley | Hometown: Huntington, W.Va.

2016 Notes

- ✓ Has played in 38 career games and started nine
- Finished with three carries for 13 yards with a long of six at lowa State
- √ Had a season high three carries for 22 yards with a long of 11 yards against Missouri

2016 Game-By-Game

	- Cu							
Opponent	Att.	Yds	Avg.	TDs	Long	Rec	Yds	TDs
Missouri	3	22	7.3	00	11	0_	0	0
Youngstown St.	3	6	2.0	0	4	0	0	0
BYU	0	0	0	00	00	1	4	0
Kansas State	0	0	0	0	0	1	4	0
Texas Tech	2	-2	-1.0	0	1	0	0	0
TCU	0	0	0	0	0	0	0	0
Oklahoma State	0	0	0	0	0	0	0	0
Kansas	3	5	1.7	0	4	0	0	0
Texas	0	0	0	0	0	0	0	0
Oklahoma	0	0	0	0	0	0	0	0
Iowa State	3	13	4.3	0	6	0	0	0
Baylor	0	0	0	0	0	0	0	0
Miami	00	0	0	0	0	0	00	00
Totals	14	44	3.1	0	11	2	8	0

2016 Single-Game Bests

Rushing Yards	22 vs. Missouri
Rushing Attempts	3 (4 times)
Rushing Touchdowns	
Long Rush	11 vs. Missouri
Receptions	1 vs. BYU, Kansas State
Receiving Yards	4 vs. BYU, Kansas State
Receiving Touchdowns	
Long Reception	4 vs. BYU, Kansas State

Career Bests

#HailWV

Carcer Desis	
Rushing Yards	35 vs. lowa State ('15)
Rushing Attempts 5 at	Kansas, vs. Iowa State ('15)
Rushing Touchdowns	1 vs. Texas ('15)
Long Rush	14 vs. lowa State ('15)
Receptions	1 (10 times)
Receiving Yards	10 vs. Alabama ('14)
Receiving Touchdowns	1 (3 times)
Long Reception	

Wellman's Rushing Statistics

Year	Games	Att.	Yards	Avg.	TD	Long				
2016	13	14	44	3.1	0	11				
2015	13	14	73	5.2	1	17				
2014	12	2	4	2.0	0	2				
Totals	38	30	121	4.0	1	17				

Wellman's Receiving Statistics

Year	Games	No.	Yards	Avg.	TD	Long		
2016	13	2	8	4.0	0	4		
2015	13	5	16	3.1	2	7		
2014	12	4	11	2.8	1	10		
Totals	38	11	35	3.2	3	10		











DAIKIELSHORTS JR

Height: 6-1 | Weight: 202 | Class: Senior Last School: Eastern Christian | Hometown: Clayton, N.J.

2016 Notes

- ✓ Played in 51 career games and started 35
- ✓ Ranked No. 7 in the Big 12 in receiving yards (894)
- √ Ranked No. 10 in the Big 12 in receiving yards per game (68.8 avg.)
- ✓ Ranked No. 12 in the Big 12 in catches per game (4.8 avg.)
- Ranked No. 17 in the Big 12 in yards per reception (14.2 avg.)
- ✓ Ranked No. 15 in the Big 12 with five receiving touchdowns
- √ Tied with Jock Sanders (2007-10) for No. 14 all-time with 14 WVU career touchdown receptions
- ✓ Sits in fifth place all-time in career receptions with 177
 ✓ Ranked No. 6 on WVU's career receiving yards chart with 2,263 yards
- √ Finished career at WVU with at least one catch in the past 26 games
- Finished with five catches for 61 yards against Miami in the Russell Athletic Bowl with a long of 26 yards
- Caught a TD pass and totalled three catches vs. Baylor
- ✓ Netted 75 yards on five catches at Texas
- √ Had a team-best seven catches for 104 yards with a touchdown against Kansas
- ✓ Paced offense at Oklahoma State with 82 yards on eight catches
- √ Game-high 74 yards receiving on four catches and a touchdown vs. TCU
- √ Finished with his second 100-yard receiving game of the season at Texas Tech with three catches for 100 yards
- ✓ Had a season and career long 53-yard reception at Texas Tech
- √ His 31-yard catch against Kansas State was a season long and his longest reception since hauling in a 38 yard catch at TCU on Nov. 2, 2013
- ✓ Fourth-quarter TD reception vs. BYU proved to be the difference in the win
- √ Hauled in six passes for 93 yards, including an 11-yard TD, in win vs. Youngstown State
- ✓ In season opener against Missouri, caught eight passes for a career-best 131 yards, his first career 100-yard receiving game

2016 Game-By-Game

Opponent	No.	Yards	Avg.	TDs	Long
Missouri	8	131	16.4	0	29
Youngstown St.	6	93	15.5	1	22
BYU	5	22	4.4	1	9
Kansas State	5	72	14.4	0	31
Texas Tech	3	100	33.3	00	53_
TCU	4	74	18.5	1	36
Oklahoma State	88	82	10.3	00	15_
Kansas	7	104	14.9	_ 1	22
Texas	5	75	15.0	00	26
Oklahoma	2	24	12.0	0	19
lowa State	2	38	19.0	0	23
Baylor	3	18	6.0	1	9
Miami	5	61	12.2	0	26
Totals	63	894	14.2	5	53

2016 Single-Game Bests


te
ıri
s)
ch
ı

Career Bests

Receptions	9 vs. Texas Tech ('13)
Receiving Yards	131 vs. Missouri ('16)
Receiving Touchdowns	2 vs. Georgia State (13)
Long Reception	53 at Texas Tech ('16)

Shorts Jr.'s Receiving Statistics

Year	Games	No.	Yards	Avg.	TD	Long
2016	13	63	894	14.2	5	53
2015	13	45	528	11.7	5	29
2014	13	24	346	14.4	2	29
2013	12	45	495	11.0	2	38
Totals	51	177	2,263	12.8	14	53



KA'RAUNWHITI

Height: 6-1 | Weight: 200 | Class: Redshirt Junior Last School: Lackawanna College | Hometown: Macungie, Pa.

2016 Notes

- ✓ Has played in 20 career games and started 13
- ✓ Suffered season-ending leg injury at Iowa State
- ✓ Ranked No. 14 in the Big 12 in receptions per game (4.4) and No. 16 in receiving yards per game (53.0)
- Ranked No. 15 in the Big 12 with five receiving touchdowns
- ✓ Ranked No. 18 in the Big 12 with 583 total receiving yards
- Finished with two catches for 37 yards at lowa State including a 34-yard touchdown reception before leaving with an injury
- ✓ Had four catches for 58 yards with a touchdown against Oklahoma
- √ Hauled in a 29-yard TD reception at Texas; paced the team with six catches for 82 yards

 √
- Second on team at Oklahoma State with six catches for 60 yards
- Grabbed second touchdown of season with 16 yard catch vs. TCU; tied with Daikiel Shorts Jr with a
- game-high four receptions

 Hauled in a career single-game high seven receptions at Texas Tech
- Career outing in win vs. Youngstown State, catching five passes, a single-game career best, for 88 yards and one touchdown

2016 Game-By-Game

Opponent	No.	Yards	Avg.	IDS	Long	
Missouri	2	32	16.0	0	25	
Youngstown St.	5	88	17.6	1	53	
BYU	4	39	9.8	0	19	
Kansas State	5	35	7.0	0	13	
Texas Tech	7	67	9.6	0	20	
TCU	4	42	10.5	1	24	
Oklahoma State	6	60	10.0	0	20	
Kansas	3	43	14.3	0	17	
Texas	6	82	13.7	1	29	
Oklahoma	4	58	14.5	11	37	
Iowa State	2	37	18.5	1	34	
Baylor			DNP			
Totals	48	583	12.1	5	53	

2016 Single-Game Bests

Receptions	7 at Texas Tech
Receiving Yards	. 88 vs. Youngstown State
Receiving Touchdowns	1(5 times)
Long Reception	

Career Bests


Receptions	7 at Texas Tech ('16)
Receiving Yards	116 vs. Arizona State ('15)
Receiving Touchdowns	1 (5 times)
Long Reception	64 vs. Arizona State ('15)

White's Receiving Statistics

Year	Games	No.	Yards	Avg.	TD	Long
2016	11	48	583	12.1	5	53
2015	9	15	275	18.3	0	64
Totals	20	63	858	13.6	5	53

MOUNTAINEER DEFENSE





Height: 5-11 | Weight: 214 | Class: Redshirt Senior Last School: Martinsburg | Hometown: Martinsburg, W.Va.

2016 Notes

- ✓ Played in 48 career games with 13 starts
- ✓ Led the team in tackles (84), tied for first in TFLs (7.5) and tied for second in sacks (3.0)
- Finished with four tackles against Miami in the Russell Athletic Bowl
- \checkmark Led the team with nine tackles against Baylor
- Forced a fumble and was second on the team with eight tackles, including a TFL at Iowa State
- Had five tackles, all solo, with a TFL against Oklahoma ✓ Led the team with a career-best 12 tackles and added a sack and his first career PBU at Texas
- Tied for the team lead with seven tackles at OSU
- ✓ Recorded a team-best and career-high-tying six solo tackles against TCU
- Had a team-high-tying five tackles, three solo, at TTU ✓ Led the team with 1.5 TFLs with a sack for a loss of 12 yards and totaled five tackles against Kansas State
- Recorded five tackles vs. BYU
- Had five tackles and assisted on a TFL vs. YSU
- ✓ Recorded a team-high-tying eight tackles, six solo, with a team-best two TFLs and a sack, in his first career start against Missouri

2016 Game-By-Game

Opponent	UT/AT/TT	TFL	Sacks	FF	FR	Int	PBU
Missouri	6/2/8	2/11	1/9	0	0	0	0
Youngstown St.	3/2/5	0.5/1	0	0	0	0	0
BYU	2/3/5	0	0	0	0	0	0
Kansas State	1/4/5	1.5/13	1/12	0	0	0	0
Texas Tech	3/2/5	0	0	0	0	0	0
TCU	6/0/6	0	0	0	0	0	0
Oklahoma State	4/3/7	0	0	0	0	0	0
Kansas	3/2/5	0	0	0	0	0	0
Texas	11/1/12	1/7	1/7	0	0	0	1
Oklahoma	5/0/5	1/2	0	0	0	0	0
Iowa State	5/3/8	1/2	0	1	0	0	0
Baylor	6/3/9	0	0	0	0	0	0
Miami	1/3/4	0.5/1	0	0	0	0	0
Totals	56/28/84	7.5/37	3/28	1	0	0	1

2016 Season-Game Bests

Unassisted Tackles	11 at Texas
Assisted Tackles	4 vs. Kansas State
Total Tackles	12 at Texas
Tackles For Loss	2 vs. Missouri
Sacks	1 (3 times)
Forced Fumbles	1 at Iowa State
Pass Breakups	1 at Texas
·	

Career Bests

Unassisted Tackles	11 at Texas ('16)
Assisted Tackles	4 vs. Kansas State ('16)
Total Tackles	12 at Texas ('16)
Tackles For Loss	2 vs. Missouri ('16)
Sacks	1 (3 times)
Forced Fumbles	1 vs. Kansas St. ('14),
	at Iowa St. ('16)
Fumble Recoveries	1 vs. Texas ('15)
Pass Breakups	1 at Texas

Arndt's Defensive Statistics

Year	GP	T/A/TT	TFL	Sacks	INT	PB	FF	FR	
2016	13	56/28/84	7.5/37	3/28	0	1	1	0	_
2015	13	5/5/10	0	0	0	0	0	1	
2014	13	9/3/12	0	0	0	0	1	0	
2013	9	3/2/5	0	0	0	0	0	0	_
Totals	48	73/38/111	7 5/37	3/28	0	1	2	1	Т



Height: 5-10 | Weight: 200 | Class: Redshirt Sophomore Last School: Coffeyville CC | Hometown: Covington, Ga.

2016 Notes

- Saw action in 11 games in 2016, including one start
- ✓Earned first career start against Miami
- ✓ Registered a career-tying five tackles against the 'Canes and a pass breakup
- Recorded a career-best five tackles vs. Baylor
- ✓ Had a career-high-tying four solo tackles with his first career TFL at Texas
- Notched three solo tackles against Kansas
- ✓ Had four solo tackles and a pass-breakup in his career debut against Missouri

2016 Game-By-Game

Opponent	UT/AT/TT	TFL	Sacks	FF	FR	Int	PBU
Missouri	4/0/4	0	0	0	0	0	1
Youngstown St.	1/0/1	0	0	0	0	0	0
BYU			DNP				
Kansas State			DNP				
Texas Tech	0/0/0	0	0	0	0	0	0
TCU	0/0/0	0	0	0	0	0	1
Oklahoma State	0/0/0	0	0	0	0	0	0
Kansas	3/0/3	0	0	0	0	0	0
Texas	4/0/4	1/1	0	0	0	0	0
Oklahoma	1/0/1	0	0	0	0	0	0
Iowa State	1/0/1	0	0	0	0	0	0
Baylor	4/1/5	0	0	0	0	0	0
Miami	3/2/5	0	0	0	0	0	1
Totals	21/3/24	1/1	0	0	0	0	3_

2016 Season-Game Bests

Unassisted Tackles4 vs	s. Missouri, at Texas, vs. Baylor
Assisted Tackles	2 vs. Miami
Total Tackles	5 vs. Baylor; vs. Miami
Tackles For Loss	1 at Texas
Sacks	
Forced Fumbles	
Fumble Recoveries	
Interceptions	
	1 (3 times)

Avery's Defensive Statistics

Year	GP	T/A/TT	TFL	Sacks	INT	PB	FF	FR	
2016	11	21/3/24	1/1	0	0	3	0	0	



Height: 6-1 | Weight: 237 | Class: Redshirt Junior Last School: Shabazz I Hometown: Newark, N.J.

2016 Notes

- ✓ Has played in 39 career games and started 14
- Finished No. 2 on the team in tackles with 80
- ✓ Had a career-high eight assisted tackles against Miami in the Russell Athletic Bowl; also had two solo stops and 10 total tackles, including one tackle for loss
- Assisted on a career-best five tackles against Baylor
- ✓ Recorded five tackles at Iowa State
- ✓ Led the team with a career-best 14 tackles vs. Oklahoma
- ✓ Recovered his first career fumble and had two tackles at Texas
- Had five tackles against Kansas
- ✓ Tied for the team lead with a career-high-tying seven tackles at Oklahoma State
- Notched a team-high-tying six tackles vs. TCU
- ✓ Had a team-high-tying five tackles, three solo, at Texas Tech
- ✓ Recorded six tackles against Kansas State
- Assisted on three tackles and had a QB-hurry vs. BYU
- ✓ Was second on the team with seven tackles and had his first career interception against Youngstown State
- ✓ Notched five tackles, four solo, against Missouri

2016 Game-By	-Game						
Opponent	UT/AT/TT	TFL	Sacks	FF	FR	Int	PBU
Missouri	4/1/5	0	0	0	0	0	0
Youngstown St.	6/1/7	0	0	0	0	1/13	0
BYU	0/3/3	0	0	0	0	0	0
Kansas State	4/2/6	0	0	0	0	0	0
Texas Tech	3/2/5	0	0	0	0	0	0
TCU	3/3/6	0	0	0	0	0	0
Oklahoma State	e 4/3/7	0	0	0	0	0	0
Kansas	4/1/5	0	0	0	0	0	0
Texas	1/1/2	0	0	0	1/0	0	0
Oklahoma	10/4/14	0	0	0	0	0	0
Iowa State	2/3/5	0	0	0	0	0	0
Baylor	0/5/5	0	0	0	0	0	0
Miami	2/8/10	1/1	0	0	0	0	0
Totals	43/37/80	1/1	0	0	1/0	1/13	0

2016 Season-Game Bests

Unassisted Tackles	10 vs. Oklahoma
Assisted Tackles	8 vs. Miami
Total Tackles	14 vs. Oklahoma
Tackles For Loss	1 vs. Miami
Fumble Recoveries	1 at Texas
Interceptions	1 vs. Youngstown State

Career Bests

Unassisted Tackles	10 vs. Oklahoma ('16)
Assisted Tackles	8 vs. Miami ('16)
Total Tackles	
Tackles For Loss	2 vs. Liberty ('15)
Fumble Recoveries	1 at Texas ('16)
Interceptions	.1 vs. Youngstown State ('16)
Pass Breakups	

Benton's Defensive Statistics

Year	GP	T/A/TT	TFL	Sacks	INT	PB	FFFR	
2016	13	43/37/80	1/1	0	1/13	0	0 1	
2015	13	14/7/21	4/8	0	0	0	00	
2014	13	3/3/6	0	0	0	0	00	
Totals	39	60/47/107	5/9	0	1/13	0	01	







Height: 6-2 | Weight: 305 | Class: Redshirt Senior Last School: Bridgeton | Hometown: Ft. Myers, Fla.

2016 Notes

- ✓Played in 53 career games and started 27
- ✓ Ranked No. 30 nationally and No. 4 in the Big 12 in fumbles recovered (2)
- ✓ Registered two tackles, including a sack against Miami in the Russell Athletic Bowl
- Had a career-high-tying seven tackles vs. Baylor
- ✓ Recovered a fumble and assisted on a TFL while posting two tackles at Iowa State
- Had a season-high six tackles at Texas with one PBU
- ✓ Posted a pair of solo tackles against Kansas
- ✓ Had three tackles against TCU
- ✓ Recorded a sack with four total tackles at Texas Tech ✓ Notched a TFL and three total tackles against Kansas
- State ✓ Had a tackle and a pass break-up against BYU
- ✓ Had two tackles, including a TFL, vs. Youngstown State
- ✓ Recovered his first career fumble and recorded three tackles, one solo, against Missouri

2016 Game-By-Game

Opponent	UT/AT/TT	TFL	Sacks	FF	FR	Int	PBU
Missouri	1/2/3	0	0	0	1/0	0	0
Youngstown St	. 2/0/2	1/1	0	0	0	0	0
BYU	0/1/1	0	0	0	0	0	1
Kansas State	2/1/3	1/3	0	0	0	0	0
Texas Tech	3/1/4	1/5	1/5	0	0	0	0
TCU	2/1/3	0	0	0	0	0	0
Oklahoma Stat	e 0/0/0	0	0	0	0	0	0
Kansas	2/0/2	0	0	0	0	0	0
Texas	3/3/6	0	0	0	0	0	1
Oklahoma	0/0/0	0	0	0	0	0	0
Iowa State	0/2/2	0.5/1	0	0	1/0	0	0
Baylor	3/4/7	0	0	0	0	0	0
Miami	1/1/2	1/6	1/6	0	0	0	0
Totals	19/16/35	4.5/16	2/11	0	2/0	0	2

2016 Season-Game Bests

Uliassisteu lackies	3 (3 tillies)
Assisted Tackles	4 vs. Baylor
Total Tackles	7 vs. Baylor
Tackles For Loss	1 vs. (4 times)
Sacks	1 at Texas Tech; vs. Miamí
Fumble Recoveries	1 vs. Missouri, at Iowa State
Pass Breakups	1 vs. BYU, at Texas
•	

roor Booto

Career Desis	
Unassisted Tackles	5 vs. Texas A&M ('14)
Assisted Tackles	4 vs. Baylor ('16)
Total Tackles7	vs. Texas A&M ('14), vs. Baylor ('16)
Tackles For Loss	1.5 vs. lowa State ('15)
Sacks	1 (4 times)
Forced Fumbles	1 vs. Oklahoma ('12)
Fumble Recoveries	1 vs. Missouri ('16),
	at lowa St ('16)
Pass Breakups	1 (3 times)

	(с шис)							
Brown's	Brown's Defensive Statistics							
Year	GP	T/A/TT	TFL	Sacks	INT	PB	FF	FR
2016	13	19/16/35	4.5/16	2/11	0	2	0	2/0
2015	13	24/9/33	4.5/20	2/15	0	0	0	0
2014	12	13/8/21	0	0	0	1	0	0
2013	4	1/2/3	0	0	0	0	0	0
2012	11	7/3/11	2/2	0	0	0	1	0
Totals	53	65/38/103	11/38	4/26	0	3	1	2/0



Height: 5-10 | Weight: 185 | Class: Redshirt Senior Last School: Miami | Hometown: Tampa, Fla.

2016 Notes

- ✓ Played in nine career games at WVU with five starts
- ✓ Finished with four tackles, including three solo stops against Miami in the Russell Athletic Bowl
- Recorded a pair of solo tackles at Oklahoma State
- ✓ Had two tackles, with one for a loss of three yards vs. TCU
- ✓ Had a solo tackle against Texas Tech
- ✓ Had four tackles and a pass break-up vs. BYU
- ✓ Recorded three solo tackles, including a TFL, with two pass breakups, vs. Youngstown State
- Led the team with eight tackles, all solo, in his WVU debut against Missouri

2016 Cama By Cama

2016 Game-By-	2016 Game-By-Game						
Opponent	UT/AT/TT	TFL	Sacks	FF	FR	Int	PBU
Missouri	8/0/8	0	0	0	0	0	1_
Youngstown St.	3/0/3	1/3	0	0	0	0	2
BYU	3/1/4	0	0	0	0	0	1
Kansas State			DNP				
Texas Tech	1/0/1	0	0	0	0	0	0
TCU	2/0/2	1/3	0	0	0	0	1
Oklahoma State	2/0/2	0	0	0	0	0	0
Kansas			DNP				
Texas	0/0/0	0	0	0	0	0	0
Oklahoma			DNP				
Iowa State			DNP				
Baylor	0/1/1	0	0	0	0	0	1
Miami	3/1/4	0	0	0	0	0	0
Totals	22/3/25	2/6	0	0	0	0	6

2016 Season-Game Bests

Unassisted Tackles8 vs. Missou	11
Assisted Tackles	3)
Total Tackles 8 vs. Missou	ri
Tackles For Loss 1 vs. Youngstown Stat	е
Sacks	
Forced Fumbles	
Fumble Recoveries	
Interceptions	
Pass Breakups 2 vs. Youngstown Stat	е

Crawford's Defensive Statistics

Year	GP	T/A/TT	TFL	Sacks	INT	PB	FF	FR
2016	9	22/3/25	2/6	0	0	6	0	0



Height: 6-2 | Weight: 203 | Class: Redshirt Senior Last School: Nassau CC | Hometown: East Orange, N.J.

2016 Notes

- ✓ Played in 24 career games with 12 starts ✓ Led the nation with eight interceptions
- ✓ Ranked No. 3 in the Big 12 and No. 19 nationally in passes defended per game (1.2)
- Fourth-leading tackler for WVU with 70 tackles
- Finished with eight tackles and a pass breakup against Miami in the Russell Athletic Bowl
- ✓ Had an interception and a forced fumble while leading the team with nine tackles at Iowa State
- ✓ Had an interception and one solo tackle vs. Oklahoma
- ✓ Had nine tackles and an interception at Texas
- ✓ Had a career-best two interceptions and added a TFL and four total tackles against Kansas
- Had five solo tackles and a pass breakup at OSU ✓ Returned an interception 37 yards and added four
- tackles against TCU
- Had three tackles, including first career sack at TTU √ Had an interception, assisted on a TFL and recorded five tackles against Kansas State
- √ Had his second career interception and returned it 54 yards for a touchdown and added six tackles vs. BYU
- Led the team with a career-best 11 tackles, nine solo, and assisted on a TFL and added two pass breakups against Youngstown State

2016 Game-By-Game

Opponent	UT/AT/TT	TFL	Sacks	FF	FR	Int	PBU
Missouri	3/0/3	0	0	0	0	0	1
Youngstown St.	9/2/11	0.5/0	0	0	0	0	2
BYU	1/5/6	0	0	0	0	1/54	0
Kansas State	3/2/5	0.5/1	0	0	0	1/0	1
Texas Tech	3/0/3	1/11	1/11	0	0	0	0
TCU	4/0/4	0	0	0	0	1/37	0
Oklahoma State	5/0/5	0	0	0	0	0	1
Kansas	3/1/4	1/1	0	0	0	2/0	0
Texas	5/4/9	0	0	0	0	1/3	1
Oklahoma	1/0/1	0	0	0	0	1/0	0
Iowa State	6/3/9	0	0	1	0	1/7	1
Baylor	2/0/2	0	0	0	0	0	0
Miámi	4/4/8	0.5/1	0	0	0	0	1
Totals	49/21/70	3.5/14	1/11	1	0	8/101	8

2016 Season-Game Bests

Ullassisted lackles	vs. Tourigstown State
Assisted Tackles	
Total Tackles	11 vs. Youngstown State
Tackles For Loss	1 at Texas Tech, vs. Kansas
Sacks	
Forced Fumbles	1 at Iowa State
Interceptions	2 vs. Kansas
Pass Breakups	2 vs. Youngstown State
·	· ·

Que Voungetown Stato

Career Bests

Unassisted Tackles	. 9 vs. Youngstown State (16)
	5 vs. BYU ('16)
Total Tackles	11 vs. Youngstown State ('16)
Tackles For Loss1 at Texa	as Tech ('16), vs. Kansas ('16)
	1 at Texas Tech ('16)
Forced Fumbles1 at Bayl	lor ('15), at Iowa State ('16)
Fumble Recoveries	1 at Baylor ('15)
	2 vs. Kansas ('16)
Pass Breakups	.2 vs. Youngstown State (16)

Douglas' Defensive Statistics

Year	GP	T/A/TT	TFL	Sacks	INT	PB	FF	FR
2016	13	49/21/70	3.5/14	1/11	8	8	1	0
2015	11	6/2/8	0	0	1	1	1	0
Totals	24	55/23/78	3.5/14	1/11	9	9	2	0





MAURICEFLEMING

Height: 5-11 | Weight: 203 | Class: Redshirt Senior Last School: Iowa | Hometown: Chicago, III

2016 Notes

- ✓ Played in 12 games and has six starts
- Finished with two tackles, including a tackle for loss against Miami in the Russell Athletic Bowl
- Recovered first career fumble, had two PBUs and added three tackles at Iowa State
- √ Had a career-high-tying eight solo tackles and a PBU against Oklahoma
- ✓ Had a career-best nine tackles and two PBUs at Texas
- ✓ Notched four solo tackles against Kansas
- ✓ Had six solo tackles, with one for a loss, at Oklahoma State
- ✓ Recorded three tackles at Texas Tech
- ✓ Had three tackles against Kansas State
- Forced a fumble, had a game-saving interception and added seven tackles, all career-bests, against BYU
- √ Recorded a pair of solo tackles and a pass breakup against Youngstown State
- ✓ Had a tackle in his WVU debut against Missouri

2016 Game-By-Game

Opponent	UT/AT/TT	TFL	Sacks	FF	FR	Int	PBU
Missouri	1/0/1	0	0	0	0	0	0
Youngstown St.	2/0/2	0	0	0	0	0	1
BYU	6/1/7	0	0	1	0	1-2	1
Kansas State	2/1/3	0	0	0	0	0	0
Texas Tech	3/0/3	0	0	0	0	0	0
TCU	0/0/0	0	0	0	0	0	0
Oklahoma State	6/0/6	1/1	0	0	0	0	0
Kansas	4/0/4	0	0	0	0	0	0
Texas	8/1/9	0	0	0	0	0	2
Oklahoma	8/0/8	0	0	0	0	0	1
Iowa State	2/1/3	0	0	0	1/0	0	2
Baylor			DNP				
Miami	1/1/2	1/5	0	0	0	0	0
Totals	43/5/48	2/6	0	1	1/0	1/2	7

2016 Season-Game Bests

Unassisted Tackles	8 at Texas, vs. Oklahoma
Assisted Tackles 1 vs. BYU	J, vs. Kansas State, at Texas
Total Tackles	9 at Texas
Tackles For Loss	1 at Oklahoma State
Sacks	
Forced Fumbles	1 vs. BYU
Fumble Recoveries	1 at Iowa State
Interceptions	1 vs. BYU
Pass Breakups	2 at Texas, at Iowa State

Fleming's Defensive Statistics

Year	GP	T/A/TT	TFL	Sacks	INT	PB	FF	FR
2016	12	43/5/48	2/6	0	1	7	1	1



JARRODHARPER

Height: 6-0 | Weight: 210 | Class: Redshirt Senior Last School: Mountain Ridge | Hometown: Frostburg, Md.

2016 Notes

- ✓ Played in 51 career games with 22 starts
- ✓ Third on the team in tackles with 71
- Second on the team in unassisted tackles with 54
- √ Finished with five solo tackles, including one for loss against Miami in the Russell Athletic Bowl
- √ Tied for second on the team with seven tackles vs. Baylor
- ✓ Recorded seven tackles, including one TFL, at Iowa State
- √ Recorded six tackles, all solo, at Texas
- ✓ Led the team with career-best seven solo tackles vs. Kansas
- Had five tackles with a tackle for loss at Oklahoma State
- ✓ Notched four tackles, all solo, at Texas Tech ✓ Led the team with a career-high-tying eight tackles, six
- solo, vs. Kansas State

 Second on the team with a career-best eight tackles vs.
- Second on the team with a career-best eight tackles vs.
 BYU
- √ Third on the team with six tackles vs. Youngstown State
 √ Recorded four solo tackles and a pass breakup vs.
 Missouri

2016 Game-By-Game

Opponent	UT/AT/TT	TFL	Sacks	FF	FR	Int	PBU
Missouri	4/0/4	0	0	0	0	0	1
Youngstown St.	5/1/6	0	0	0	0	0	0
BYU	3/5/8	0	0	0	0	0	0
Kansas State	6/2/8	0	0	0	0	0	0
Texas Tech	4/0/4	0	0	0	0	0	0
TCU	0/1/1	0	0	0	0	0	0
Oklahoma State	4/1/5	1/1	0	0	0	0	0
Kansas	7/0/7	0	0	0	0	0	0
Texas	6/0/6	0	0	0	0	0	0
Oklahoma	1/2/3	0	0	0	0	0	0
Iowa State	4/3/7	1/2	0	0	0	0	0
Baylor	5/2/7	0	0	0	0	0	0
Miami	5/0/5	1/2	0	0	0	0	0
Totals	54/17/71	3/5	0	0	0	0	1

2016 Season-Game Bests


/ vs. Kansas
5 vs. BYU
8 vs. BYU, vs. Kansas State
klahoma State, at Iowa State
1 vs. Missouri

Career Bests

Unassisted Tackles.	7 vs. Kansas ('16)
Assisted Tackles	5 vs. BYU ('16)
Total Tackles	8 vs. BYU ('16), vs. Kansas State ('16)
Tackles For Loss	1 (6 times)
Sacks	1 vs. Towson ('14)
	1 at Kansas ('13)
Fumble Recoverie	s 1 at Kansas ('15)
Pass Breakups	2 vs. OSU ('15), vs. TCU ('15)

Harper's Defensive Statistics

Year	GP	T/A/TT	TFL	Sacks	INT	PB	FF	FR	
2016	13	54/17/71	3/5	0	0	1	0	0	
2015	13	29/7/36	3/10	0	0	4	0	1	
2014	13	9/4/13	1/9	1/9	0	0	0	0	
2013	12	6/4/10	0	0	0	0	1	0	
Totals	51	98/32/130	7/24	1/9	0	5	1	1	



NARRIENHOWARD

Height: 6-1 | Weight: 300 | Class: Senior Last School: Chaminade-Julienne | Hometown: Dayton, Ohio.

2016 Notes

- ✓ Played in 38 career games with 13 starts
- ✓ Ranked No. 30 nationally and No. 4 in the Big 12 in fumbles recovered (2)
- √ Finished with seven tackles, including a career-high six assisted tackles and a tackle for loss against Miami in the Russell Athletic Bowl
- ✓ Recovered first two career fumbles and added four tackles against Baylor
 - Had six tackles, including a sack at Iowa State
- ✓ Recorded a career-best 10 tackles against Oklahoma
- ✓ Posted a then career-best seven tackles at Texas
- ✓ Finished with six tackles at Oklahoma State
- ✓ Had a sack and four total tackles vs. TCU
- Forced his first career fumble, had a career-best two TFLs, including a sack for a loss of 22 yards, at TTU
- ✓ Tied a career best with a TFL and four solo tackles vs. Kansas State
- ✓ Notched four tackles against BYU
- Earned his first career start and had six tackles, four solo, against Missouri

2016 Game-By-Game

Opponent	UT/AT/TT	TFL	Sacks	FF	FR	Int	PBU
Missouri	4/2/6	0	0	0	0	0	0
Youngstown St.	0/1/1	0	0	0	0	0	0
BYU	1/3/4	0	0	0	0	0	0
Kansas State	4/0/4	1/1	0	0	0	0	0
Texas Tech	3/1/4	2/23	1/22	1	0	0	0
TCU	3/1/4	1/3	1/3	0	0	0	0
Oklahoma State	3/3/6	0	0	0	0	0	0
Kansas	2/1/3	0	0	0	0	0	0
Texas	5/2/7	0	0	0	0	0	0
Oklahoma	7/3/10	0	0	0	0	0	0
Iowa State	3/3/6	1/3	1/3	0	0	0	0
Baylor	3/1/4	0	0	0	2/0	0	0
Miami	1/6/7	1/1	0	0	0	0	0
Totals	39/27/66	6/31	3/28	1	2/0	0	0

2016 Season-Game Bests

Unassisted Tackles	7 vs. Oklahoma
Assisted Tackles	6 vs. Miami
Total Tackles	10 vs. Oklahoma
Tackles For Loss	2 at Texas Tech
Sacks	1 (3 times)
Forced Fumbles	1 at Texas Tech
Fumble Recoveries	2 vs. Baylor
	,

Career Bests

#HailWV

Ourcer Desis	
Unassisted Tackles	7 vs. Oklahoma ('16)
Assisted Tackles	6 vs. Miami
Total Tackles	10 vs. Oklahoma ('16)
Tackles For Loss	2 at Texas Tech
Sacks	1 (4 times)
Forced Fumbles	
Fumble Recoveries	2 vs. Baylor ('16)
Pass Breakups	

Howard's Defensive Statistics

Year	GP	T/A/TT	TFL	Sacks	INT	PB	FF	FR
2016	13	39/27/66	6/31	3/28	0	0	1	2
2015	13	13/3/16	3/12	1/3	0	1	0	0
2014	8	2/2/4	0.5/1	0	0	0	0	0
2013	4	4/2/6	0	0	0	0	0	0
Totals	38	58/36/92	9.5/44	4/31	0	1	1	2









Height: 5-10 | Weight: 191 | Class: Redshirt Senior Last School: Thomas Worthington | Hometown: Worthington, Ohio.

2016 Notes

- Played in 43 career games
 Notched three tackles, all solo, against Kansas
- ✓ Recovered his second career fumble against TCU
- ✓ Recorded three tackles against Kansas State ✓ Had a season-best four tackles against BYU
- ✓ Had a solo tackle and a pass breakup vs. Missouri

2016 Game-By-Game

UT/AT/TT	TFL	Sacks	FF	FR	Int	PBU
1/0/1	0	0	0	0	0	1
1/0/1	0	0	0	0	0	0
2/2/4	0	0	0	0	0	0
2/1/3	0	0	0	0	0	0
0/0/0	0	0	0	0	0	0
0/0/0	0	0	0	1/0	0	0
0/0/0	0	0	0	0	0	0
3/0/3	0	0	0	0	0	0
0/0/0	0	0	0	0	0	0
0/0/0	0	0	0	0	0	0
1/0/1	0	0	0	0	0	0
0/0/0	0	0	0	0	0	0
0/0/0	0	0	0	0	0	0
10/3/13	0	0	0	1/0	0	1
	1/0/1 1/0/1 2/2/4 2/1/3 0/0/0 0/0/0 0/0/0 3/0/3 0/0/0 0/0/0 1/0/1 0/0/0 0/0/0	1/0/1 0 1/0/1 0 2/2/4 0 2/1/3 0 0/0/0 0 0/0/0 0 0/0/0 0 3/0/3 0 0/0/0 0 0/0/0 0 1/0/1 0 0/0/0 0	1/0/1 0 0 1/0/1 0 0 2/2/4 0 0 2/1/3 0 0 0/0/0 0 0 0/0/0 0 0 3/0/3 0 0 0/0/0 0 0 0/0/0 0 0 1/0/1 0 0 0/0/0 0 0 0/0/0 0 0 0/0/0 0 0 0/0/0 0 0 0/0/0 0 0 0/0/0 0 0 0/0/0 0 0 0/0/0 0 0	1/0/1 0 0 0 1/0/1 0 0 0 2/2/4 0 0 0 2/1/3 0 0 0 0/0/0 0 0 0 0/0/0 0 0 0 3/0/3 0 0 0 0/0/0 0 0 0 0/0/0 0 0 0 1/0/1 0 0 0 0/0/0 0 0 0	1/0/1 0 0 0 1/0/1 0 0 0 2/2/4 0 0 0 0 2/1/3 0 0 0 0 0/0/0 0 0 0 0 0/0/0 0 0 0 1/0 0/0/0 0 0 0 0 3/0/3 0 0 0 0 0/0/0 0 0 0 0 0/0/0 0 0 0 0 1/0/1 0 0 0 0 0/0/0 0 0 0 0 0/0/0 0 0 0 0 0/0/0 0 0 0 0 0/0/0 0 0 0 0	1/0/1 0 0 0 0 1/0/1 0 0 0 0 0 2/2/4 0 0 0 0 0 0 0 2/1/3 0

2016 Season-Game Bests

Unassisted Tackles	3 vs. Kansas
Assisted Tackles	2 vs. BYU
Total Tackles	4 vs. BYU
Tackles For Loss	
Sacks	
Forced Fumbles	
Fumble Recoveries	1 vs. TCU
Interceptions	
Pass Breakups	1 vs. Missouri
Career Bests	

Kyeremeh's Defensive Statistics

Year	GP	T/A/TT	TFL	Sacks	INT	PB	FF	FR
2016	13	10/3/13	0	0	0	1	0	1
2015	13	15/5/20	0.5/1	0	1	1	1	0
2014	4	1/0/1	0	0	0	0	0	0
2012	13	11/5/16	0	0	0	2	0	1
Totals	43	37/13/50	0.5/1	0	1	4	1	2



Height: 5-11 | Weight: 223 | Class: Redshirt Freshman Last School: Winton Woods | Hometown: Cincinnati, Ohio

2016 Notes

- ✓ Has played in 13 career games with 10 starts
- ✓ Finished with career-high 11 tackles, including a career-high eight assisted tackles and one tackle for loss vs. Miami in the Russell Athletic Bowl
- Recorded four tackles vs. Baylor
- ✓ Had six tackles at Iowa State
- ✓ Finished with nine tackles against Oklahoma
- ✓ Had a career-best 10 tackles with his second career
- sack for a loss of four yards at Texas Posted three tackles against Kansas
- ✓ Recorded three tackles at Oklahoma State
- ✓ Had four total tackles, including a sack vs. TCU
- ✓ Notched a career-best five tackles and assisted on a TFL at Texas Tech
- ✓ Made his first career start and had a TFL for a loss of six vards with three solo tackles against Kansas State
- Recorded two tackles against BYU
- ✓ Had four solo tackles in his career debut against Missouri

2016 Game-By-Game

Opponent	UT/AT/TT	TFL	Sacks	FF	FR	Int	PBU
Missouri	4/0/4	0	0	0	0	0	0
Youngstown St.	0/0/0	0	0	0	0	0	0
BYU	0/2/2	0	0	0	0	0	0_
Kansas State	3/0/3	1/6	0	0	0	0	0
Texas Tech	3/2/5	0.5/1	0	0	0	0	0
TCU	3/1/4	1/5	1/5	0	0	0	0
Oklahoma State	2/1/3	0	0	0	0	0	0
Kansas	2/1/3	0	0	0	0	0	0
Texas	7/3/10	1/4	1/4	0	0	0	0_
Oklahoma	5/4/9	0	0	0	0	0	0
Iowa State	1/5/6	0	0	0	0	0	0
Baylor	3/1/4	0	0	0	0	0	0
Miami	3/8/11	1/5	0	0	0	0	0
TOTALS	37/28/65	4.5/21	2/9	0	0	0	0

2016 Season-Game Bests

Unassisted Tackles	7 at Texas
Assisted Tackles	8 vs. Miami
Total Tackles	10 at Texas
Tackles For Loss	1 (4 times)
Sacks	1 vs. TCU, at Texas
Forced Fumbles	
Fumble Recoveries	
Interceptions	
Pass Breakups	

Long's Defensive Statistics

		T/A/TT		Sacks	INT	PB	FF	FR	
2016	13	37/28/65	4.5/21	2/9	0	0	0	0	



Height: 6-2 | Weight: 275 | Class: Redshirt Senior Last School: Wylie | Hometown: Wylie, Texas

2016 Notes

- ✓ Played in 47 career games and started 38
- ✓ Led the team with four sacks and tied for the team lead with 7.5 TFLs
- √ Finished with a career-high six assisted tackles against Miami in the Russell Athletic Bowl
- ✓ Forced his third career fumble and had a sack for a loss of seven yards against Baylor
- ✓ Recorded first career fumble recovery and added a PBU and two tackles while assisting on a TFL at Iowa State
- ✓ Had three tackles vs. Oklahoma
- ✓ Posted four tackles against Kansas
- ✓ Had a career-high-tying seven tackles, with one for a loss, at Oklahoma State
- Notched three solo tackles, including a sack vs. TCU
- ✓ Had a TFL for a loss of four yards with two tackles at Texas Tech
- ✓ Picked up a sack and three total tackles against K-State
- ✓ Had a sack for a loss of six yards and three tackles vs. BYU
- ✓ Recorded four solo tackles against Youngstown State

2016 Game-By-Game

Opponent	UT/AT/TT	TFL	Sacks	FF	FR	Int	PBU
Missouri	1/0/1	0	0	0	0	0	0
Youngstown St.	4/0/4	0	0	0	0	0	0
BYU	2/1/3	1/6	1/6	0	0	0	0
Kansas State	3/0/3	1/2	1/2	0	0	0	0
Texas Tech	2/0/2	1/4	0	0	0	0	0
TCU	3/0/3	2/10	1/9	0	0	0	1
Oklahoma State	6/1/7	1/2	0	0	0	0	0
Kansas	3/1/4	0	0	0	0	0	0
Texas			DNP				
Oklahoma	1/2/3	0	0	0	0	0	0
Iowa State	0/2/2	0.5/1	0	0	1/0	0	1
Baylor	2/0/2	1/7	1/7	1	0	0	0
Miámi	0/6/6	0	0	0	0	0	0
Totals	27/13/40	7.5/32	4/24	1	1/0	0	1

2016 Season-Game Bests

20 to Season-Game Desis	
Unassisted Tackles	6 at Oklahoma State
Assisted Tackles	
Total Tackles	7 at Oklahoma State
Tackles For Loss	
Sacks	1 (4 times)
Forced Fumbles	1 vs. Baylor
Fumble Recoveries	1 at Iowa State
Pass Breakups	1 at Iowa State

Career Bests

Unassisted Tackles	6 at K-State ('15), at OSU ('16)
	6 vs. Miami ('16)
Total Tackles 7 at 7	ΓCU ('15), at Oklahoma State ('16)
Tackles For Loss	3 vs. Texas ('15), at K-State ('15)
Sacks	3 vs. Texas ('15)
Forced Fumbles	1 (3 times)
Fumble Recoveries	1 at Iowa State ('16)
Pass Breakups	1 (6 times)

Nwachukwu's Defensive Statistics

Year	GP	T/A/TT	TFL	Sacks	INT	PB	FF	FR	
2016	12	27/13/40	7.5/32	3/24	0	1	1	1	
2015	13	37/10/47	13/52	8.5/46	0	1	1	0	
2014	13	21/13/34	8/30	2/16	0	4	0	0	
2013	9	4/1/5	1/8	1/8	0	0	1	0	
Totals	47	86/37/126	29.5/122	15.5/94	0	6	3	1	





XAVIERPRESTON

Height: 6-2 | Weight: 240 | Class: Junior Last School: Jensen Beach | Hometown: Stuart, Fla.

2016 Notes

- ✓ Has played in 32 career games
- ✓ Had a season-high-tying two solo tackles at Texas
- ✓ Recorded a pair of solo tackles against Kansas
- ✓ Had his first career sack for a loss of five yards at OSU
- ✓ Assisted on a tackle at Texas Tech
- ✓ Had a QB hurry against Kansas State
- ✓ Recorded a solo tackle vs. BYU
- Made his season debut and had a pair of solo tackles vs. Youngstown State

2016 Game-By-Game

Opponent	UT/AT/TT	TFL	Sacks	FF	FR	Int	PBU
Missouri			DNP				
Youngstown St.	2/0/2	0	0	0	0	0	0
BYU	1/0/1	0	0	0	0	0	0
Kansas State	0/0/0	0	0	0	0	0	0
Texas Tech	0/1/1	0	0	0	0	0	0
TCU	0/0/0	0	0	0	0	0	0
Oklahoma State	1/0/1	1/5	1/5	0	0	0	0
Kansas	2/0/2	0	0	0	0	0	0
Texas	2/0/2	0	0	0	0	0	0
Oklahoma	0/1/1	0	0	0	0	0	0
Iowa State			DNP				
Baylor			DNP				
Miami	0/1/1	0	0	0	0	0	0
Totals	8/3/11	1/5	1/5	0	0	0	0

2016 Season-Game Bests

Uliassisted lackles	∠ (3 tilles)
Assisted Tackles	1 at Texas Tech, vs. Oklahoma
Total Tackles	2 (3 times)
Tackles For Loss	1 at Oklahoma State
Sacks	1 at Oklahoma State
Forced Fumbles	
Fumble Recoveries	
Interceptions	
·	

Career Bests

Uliassisted lackles	at Dayioi (13)
Assisted Tackles	3 at Baylor ('15)
Total Tackles	6 at Baylor ('15)
Tackles For Loss	2 at Baylor ('15)
Sacks	1 at Oklahoma State ('16)
Forced Fumbles	
Fumble Recoveries	
Interceptions	
Pass Breakups	

Preston's Defensive Statistics

Year	GP	T/A/TT	TFL	Sacks	INT	ΡВ	FF	FR
2016	10	8/3/11	1/5	1/5	0	0	0	0
2015	13	10/8/18	3/7	0	0	0	0	0
2014	9	1/1/2	0	0	0	0	0	0
Totals	32	19/12/31	4/12	1/5	0	0	0	0



KHAIRISHARIF

Height: 5-8 | Weight: 184 | Class: Redshirt Senior Last School: Cisco JC | Hometown: Houston, Texas

2016 Notes

- ✓ Played in 25 career games
- √ Finished with two tackles against Miami in the Russell Athletic Bowl

 Athl
- ✓ Had two tackles at Iowa State
- ✓ Had a solo tackle against Oklahoma
- ✓ Had a solo tackle at Oklahoma State
- ✓ Notched a solo tackle against Texas Tech
- ✓ Recovered first career fumble and added a solo tackle vs. BYU
- ✓ Had two solo tackles against Missouri

2016 Game-By-Game

Opponent	UT/AT/TT	TFL	Sacks	FF	FR	Int	PBU
Missouri	2/0/2	0	0	0	0	0	0
Youngstown St.	1/0/1	0	0	0	0	0	0
BYU	1/0/1	0	0	0	1/0	0	0
Kansas State	0/0/0	0	0	0	0	0	0
Texas Tech	1/0/1	0	0	0	0	0	0
TCU	1/0/1	0	0	0	0	0	0
Oklahoma State	1/0/1	0	0	0	0	0	0
Kansas			DNP				
Texas	0/0/0	0	0	0	0	0	0
Oklahoma	1/0/1	0	0	0	0	0	0
Iowa State	1/1/2	0	0	0	0	0	0
Baylor	0/0/0	0	0	0	0	0	0
Miami	1/1/2	0	0	0	0	0	0
Totals	10/2/12	0	0	0	1/0	0	0_

2016 Season-Game Bests

Unassisted Tackles	2 vs. Missouri
Assisted Tackles	1 at Iowa State
Total Tackles	2 vs. Missouri, at Iowa State
Tackles For Loss	
Sacks	
Forced Fumbles	
Fumble Recoveries	1 vs. BYU
Pass Breakups	

Career Bests

Unassisted Tackles	.2 vs. Missouri ('16)
Assisted Tackles 1 at TCU ('15), a	at Iowa State ('16)
Total Tackles	2 (3 times)
Tackles For Loss	
Sacks	
Forced Fumbles	
Fumble Recoveries	1 vs. BYU ('16)
Interceptions	
Pass Breakups	

Sharif's Defensive Statistics

Year	GP	T/A/TT	TFL	Sacks	INT	PB	FF	FR
2016	12	10/2/12	0	0	0	0	0	1/0
2015	13	5/1/6	0	0	0	0	0	0
Totals	25	15/3/18	0	0	0	0	0	1/0



ANAMSHIII FR I

Height: 6-4 | Weight: 267 | Class: Redshirt Freshman Last School: Lyman | Hometown: Longwood, Fla.

2016 Notes

- ✓ Has played in 13 career games
- √ Finished with three tackles, including one for loss vs. Miami in the Russell Athletic Bowl
- ✓ Had his first career sack against Baylor
- ✓ Posted three tackles at Iowa State
- ✓ Notched two tackles, both solo, against Oklahoma
- ✓ Posted four tackles against Kansas
- Recorded a pair of tackles at Texas Tech
- ✓ Notched a career-best seven tackles against BYU
- ✓ Had six tackles, five solo, and forced a fumble in his career debut against Missouri

2016 Game-By-Game

Opponent	UT/AT/TT	TFL	Sacks	FF	FR	Int	<u>PBU</u>
Missouri	5/1/6	0	0	1	0	0	0
Youngstown St.	0/0/0	0	0	0	0	0	0
BYU	2/5/7	0	0	0	0	0	0
Kansas State	0/1/1	0	0	0	0	0	0
Texas Tech	1/1/2	0	0	0	0	0	0
TCU	0/0/0	0	0	0	0	0	0
Oklahoma State	0/1/1	0	0	0	0	0	0
Kansas	2/2/4	0	0	0	0	0	0
Texas	1/1/2	0	0	0	0	0	0
Oklahoma	2/0/2	0	0	0	0	0	0
Iowa State	2/1/3	0	0	0	0	0	0
Baylor	1/1/2	1/1	1/1	0	0	0	0
Miami	2/1/3	1/1	0	0	0	0	0
Totals	18/15/33	2/2	1/1	1	0	0	0

2016 Season-Game Bests

Unassisted Tackles	5 vs. Missouri
Assisted Tackles	
Total Tackles	7 vs. BYU
Tackles For Loss	1 vs. Baylor; vs. Miami
Sacks	1 vs. Baylor
Forced Fumbles	1 vs. Missouri
Fumble Recoveries	
Interceptions	
Pass Breakups	

Shuler's Defensive Statistics

Year	GP	T/A/TT	TFL	Sacks	INT	PB	FF	FR
2016	13	18/15/33	2/2	1/1	0	0	1	0









Height: 5-11 | Weight: 207 | Class: Senior Last School: Martin Luther King I Hometown: Lithonia, Ga.

2016 Notes

- ✓ Played in 46 career games and started 13
- ✓ Had an interception and five tackles against Baylor
- ✓ Recorded a season-best seven tackles with a career-high-tying two PBUs at Iowa State
- Had six tackles, all solo, against Oklahoma
- ✓ Posted five tackles and a PBU at Texas
- ✓ Had two tackles against Kansas, both solo
- ✓ Recorded three solo tackles at Oklahoma State
- ✓ Had two tackles and a career-best two pass breakups vs. TCU
- Tied for the team lead with five tackles at Texas Tech
- ✓ Had a TFL and six total tackles against Kansas State
- ✓ Forced a fumble, had an interception and added five tackles and a pass breakup vs. BYU
- Had five solo tackles vs. Youngstown State
- ✓ Had five tackles, four solo, against Missouri

2016 Game-By-Game

Guille						
UT/AT/TT	TFL	Sacks	FF	FR	Int	PBU
4/1/5	0	0	0	0	0	1
5/0/5	0	0	0	0	0	1
4/1/5	0	0	1	0	1/0	1
5/1/6	1/3	0	0	0	0	0
4/1/5	0	0	0	0	0	0
1/1/2	0	0	0	0	0	2
3/0/3	0	0	0	0	0	0
2/0/2	0	0	0	0	0	0
3/2/5	0	0	0	0	0	1
6/0/6	0	0	0	0	0	0
5/2/7	0	0	0	0	0	2
4/1/5	0	0	0	0	1/0	0
0/1/1	0	0	0	0	0	0
46/11/57	1/3	0	1	0	2/0	8
	UT/AT/TT 4/1/5 5/0/5 4/1/5 5/1/6 4/1/5 1/1/2 3/0/3 2/0/2 3/2/5 6/0/6 5/2/7 4/1/5 0/1/1	UT/AT/TT TFL 4/1/5 0 5/0/5 0 4/1/5 0 5/1/6 1/3 4/1/5 0 1/1/2 0 3/0/3 0 2/0/2 0 3/2/5 0 6/0/6 0 5/2/7 0 4/1/5 0 0/1/1 0	UT/AT/IT TFL Sacks 4/1/5 0 0 5/0/5 0 0 4/1/5 0 0 5/1/6 1/3 0 4/1/5 0 0 1/1/2 0 0 3/0/3 0 0 2/0/2 0 0 3/2/5 0 0 6/0/6 0 0 5/2/7 0 0 4/1/5 0 0 0/1/1 0 0	UT/AT/TT TFL Sacks FF 4/1/5 0 0 0 5/0/5 0 0 0 5/0/5 0 0 0 4/1/5 0 0 1 5/1/6 1/3 0 0 4/1/5 0 0 0 1/1/2 0 0 0 3/0/3 0 0 0 2/0/2 0 0 0 3/2/5 0 0 0 6/0/6 0 0 0 5/2/7 0 0 0 4/1/5 0 0 0 0/1/1 0 0 0	UT/AT/TT TFL Sacks FF FR 4/1/5 0 0 0 0 5/0/5 0 0 0 0 5/1/6 1/3 0 0 0 4/1/5 0 0 0 0 1/1/2 0 0 0 0 3/0/3 0 0 0 0 2/0/2 0 0 0 0 3/2/5 0 0 0 0 6/0/6 0 0 0 0 5/2/7 0 0 0 0 4/1/5 0 0 0 0 0/1/1 0 0 0 0	UT/AT/IT TFL Sacks FF FR Int 4/1/5 0

2016 Season-Game Bests

Assisted lackles	2 at lexas, at lowa State
Total Tackles	7 at Iowa State
Tackles For Loss	1 vs. Kansas State
Sacks	
Forced Fumbles	1 vs. BYU
Fumble Recoveries	
Interceptions	1 vs. BYU, vs. Baylor
Pass Breakups	2 vs. TCU, at Iowa State
Career Bests	
Unassisted Tackles	

Unassisted Tackles

. 1 VO. 10 Wa Olalo (10)
. 3 vs. Iowa State ('13)
10 vs. Iowa State ('13)
2.5 vs. Iowa State ('13)
1 (3 times)
vs. Iowa State ('15)
1 (3 times)
), at Iowa State ('16)

Tyler's Defensive Statistics

year	GP	I/A/II	IFL	Sacks	IIN I	PB	FF	FK	
2016	13	46/11/57	1/3	0	2/0	8	1	0	
2015	12	19/1/20	0	0	1/16	2	1	1	
2014	13	7/2/9	0	0	0	0	0	0	
2013	8	12/5/17	3/8	0	0	1	1	0	
Totals	46	84/19/103	4/11	0	3/16	11	3	1	



Height: 6-2 | Weight: 227 | Class: Redshirt Senior Last School: Hallandale | Hometown: Hollywood, Fla.

2016 Notes

- ✓ Played in 43 career games with three starts
- ✓Tied a career high with two assisted tackles vs. Baylor
- ✓ Notched a career-high-tying four tackles and his first career PBU at Iowa State
- Had three tackles, all solo, against Oklahoma
- ✓ Posted a career-high-tying three solo tackles against Kansas
- ✓ Had his first career interception at Texas Tech
- ✓ Collected three solo tackles at Texas Tech, including a nine-yard sack
- Notched two tackles vs. BYU
- ✓ Recorded three solo tackles, including one TFL, against Youngstown State
- Made his first career start against Missouri

2016 Game-Ry-Game

TFL 0	Sacks	FF	FR	Int	PBU
0	_				. 50
	0	0	0	0	0_
1/3	0	0	0	0	0
0	0	0	0	0	0
0	0	0	0	0	0_
1/9	1/9	0	0	1/0	0
0	0	0	0	0	0
0	0	0	0	0	0_
0	0	0	0	0	0
0	0	0	0	0	0
0	0	0	0	0	0_
0	0	0	0	0	1
0	0	0	0	0	0
0	0	0	0	0	0
2/12	1/9	0	0	1/0	1
	1/3 0 0 1/9 0 0 0 0 0 0	1/3 0 0 0 0 0 1/9 1/9 0 0 0 0 0 0 0 0 0 0 0 0 0 0 0 0	1/3 0 0 0 0 0 0 0 0 1/9 1/9 0 0 0 0	1/3 0 0 0 0 0 0 0 0 0 0 0 1/9 1/9 0 0 0 0 0 0	1/3 0 0 0 0 0 0 0 0 0 0 0 0 0 0 0 0 0 0 0

2016 Season-Game Bests

Unassisted Tackles	3 (4 times)
Assisted Tackles	2 vs. BYU, vs. Baylor
Total Tackles	4 at Iowa State
Tackles For Loss 1 vs. Yo	oungstown State, at Texas Tech
Sacks	1 at Texas Tech
Forced Fumbles	
Fumble Recoveries	
Interceptions	1 at Texas Tech
Pass Breakups	1 at Iowa State

Career Desis	
Unassisted Tackles	3 (4 times)
Assisted Tackles	2 (3 times)
Total Tackles	4 (3 times)
Tackles For Loss	1 vs. Maryland ('15), at TTU('16)
Sacks	1 vs. Maryland ('15), at TTU ('16)
Forced Fumbles	
Fumble Recoveries	
Interceptions	1 at Texas Tech
Pass Breakups	1 at Iowa State ('16)

Walters' Defensive Statistics

Year	GP	I/A/II	IFL	Sacks	IIN I	PB	FF	FK
2016	13	16/7/23	2/12	1/9	1/0	1	0	0
2015	12	15/3/18	1/10	1/10	0	0	0	0
2014	6	1/0/1	0	0	0	0	0	0
2013	12	3/0/3	0	0	0	0	0	0
Totals	43	35/10/45	3/22	2/19	1/0	1	0	0



Height: 6-3 | Weight: 212 | Class: Junior Last School: Lackawanna College I Hometown: Macungie, Pa..

2016 Notes

- ✓ Has played in 12 career games with 12 starts
- Second on the team in sacks (3) and third in TFLs (7)
- ✓ Finished with six tackles, including three solos and one tackle for loss and a pass breakup against Miami in the Russell Athletic Bowl
- ✓ Notched two solo tackles and had two PBUs at Iowa State
- ✓ Had seven tackles with a TFL and a forced fumble against Oklahoma
- Had a career-best two sacks for a loss of 11 yards with his first career forced fumble and fumble recovery while adding five tackles at Texas
- Had three tackles, all solo, against Kansas
- ✓ Recorded a pair of tackles at Oklahoma State
- ✓ Notched four solo tackles against TCU
- ✓ Led the team with five solo tackles at Texas Tech
- ✓ Recorded a sack for a loss of eight yards with six total tackles and a pass breakup against Kansas State
- ✓ Had one tackle for loss with a team-best and career-high nine tackles vs. BYU
- ✓ Was third on the team with seven tackles, all solo, including a tackle for a loss of two yards while making his first career start vs. Missouri

2016 Game-By-Game							
Opponent	UT/AT/TT	TFL	Sacks	FF	FR	Int	PBU
Missouri	7/0/7	1/2	0	0	0	0	0
Youngstown St.	1/1/2	0	0	0	0	0	0
BYU	6/3/9	1/1	0	0	0	0	0
Kansas State	5/1/6	1/8	1/8	0	0	0	1
Texas Tech	5/0/5	0	0	0	0	0	1
TCU	4/0/4	0	0	0	0	0	0
Oklahoma State	1/1/2	0	0	0	0	0	0
Kansas	3/0/3	0	0	0	0	0	0
Texas	4/1/5	2/11	2/11	1	1/0	0	0
Oklahoma	6/1/7	1/1	0	1	0	0	0
Iowa State	2/0/2	0	0	0	0	0	2
Baylor			DNP				
Miami	3/3/6	1/3	0	0	0	0	1
Totals	47/11/58	7/27	3/19	2	1/0	0	5

2016 Season-Game Bests

Unassisted Tackles	7 vs. Missouri
Assisted Tackles	3 vs. BYU
Total Tackles	9 vs. BYU
Tackles For Loss	2 at Texas
Sacks	2 at Texas
Forced Fumbles	1 at Texas, vs. Oklahoma
Fumble Recoveries	1 at Texas
Interceptions	
Pass Breakups	

White's Defensive Statistics

Wille's Deletisive Statistics								
Year	GP	T/A/TT	TFL	Sacks	INT	PB	FF	FR
2016	12	47/11/58	7/26	3/19	0	5	2	1

MOUNTAINEER SPECIAL TEAMS





Height: 5-8 | Weight: 180 | Class: Redshirt Junior Last School: Hurricane | Hometown: Hurricane, W.Va.

2016 Notes

- √ Has played in 18 career games
- Ranked No. 51 nationally and No. 5 in the Big 12 in field goals per game
- Ranked No. 7 in the Big 12 in field goal percentage
- ✓ Ranked No. 8 in the Big 12 in scoring
- ✓ Ranked No. 4 in Big 12 scoring by kickers
- √ Ranked No. 73 nationally in scoring
- ✓ Lead team in scoring with 96 points
- Career long 50-yard field goal vs. Baylor
- ✓ Hit a season and then career long 44-yard field goal at
- Converted on two of three field goal attempts vs. Kansas and connected on six PATs to total 12 points in
- Season and then career-long 39-yard FG vs. Kansas ✓ Connected on two of three field goals at Oklahoma State with a long of 36 yards
- ✓ Connected on two of three field goals vs. TCU with a long of 38 yards
- √ Two of three field goals at Texas Tech to go along with nine kickoffs for a 61.4 avg.
- ✓ Seven kickoffs vs. Youngstown State for a 63.0 average to go along with a 33-yard field goal
- 4-for-4 in field goals vs. Missouri with a long of 33 yards Seven kickoffs vs. Missouri, totalling 435 yards for a 62.1 average with four touchbacks

2016 Game-By-Game

FGM/FGA	Pct.	Long	XP/XPA	Pts.
4/4	1.000	33	2/2	14
1/2	.500	32	5/5	8
0/0	.000	0	5/5	5
0/0	.000	0	2/2	2
2/3	.666	34	6/6	12
2/3	.666	38	4/4	10
2/3	.666	36	2/2	8
2/3	.666	39	6/6	12
1/1	1.000	44	3/3	6
0/0	0.00	0	4.4	4
0/0	0.00	0	7/7	7
1/3	.333	50	3/3	6
0/0	.000	0	2/2	2
15/22	.681	50	51/51	96
	4/4 1/2 0/0 0/0 0/0 2/3 2/3 2/3 2/3 1/1 0/0 0/0 1/3 0/0	4/4 1.000 1/2 .500 0/0 .000 0/0 .000 2/3 .666 2/3 .666 2/3 .666 1/1 1.000 0/0 0.00 0/0 0.00 1/3 .333 0/0 .000	4/4 1.000 33 1/2 .500 32 0/0 .000 0 0/0 .000 0 2/3 .666 34 2/3 .666 38 2/3 .666 36 2/3 .666 39 1/1 1.000 44 0/0 0.00 0 1/3 .333 50 0/0 .000 0	4/4 1.000 33 2/2 1/2 .500 32 5/5 0/0 .000 0 5/5 0/0 .000 0 2/2 0/0 .000 0 2/2 2/3 .666 34 6/6 2/3 .666 38 4/4 2/3 .666 36 2/2 2/3 .666 39 6/6 1/1 1.000 44 3/3 0/0 0.00 0 4.4 0/0 0.00 0 7/7 1/3 .333 50 3/3 0/0 .000 0 2/2

2016 FG SEQUENCE

20101 G CEGOENGE						
Missouri	(19), (26), (21), (33)					
Youngstown St.	30, (32)					
BYU						
Kansas State						
Texas Tech	43, (34), (22)					
TCU.	47, (38), (26)					
Oklahoma State	(36), 39, (21)					
Kansas	(35), 27, (39)					
Texas	(44)					
Oklahoma						
Iowa State						
Baylor	46, (50), 31					
Miami						
Numbers in (parentheses) indicate FG was made.						

2016 Season-Game Bests

Field Goals Made	4 vs. Missouri
Field Goals Attempted	4 vs. Missouri
Field Goal Percentage	1.000 vs. Missouri, Texas
Longest Field Goal	50 vs. Baylor
Extra Points Made	7 vs. Iowa State
Extra Points Attempted	7 vs. Iowa State
Most Kickoff Yards	537 vs. Kansas
Best Kickoff Average	65.0 vs. Texas, Miami
Most Touchbacks	5 vs. Texas Tech

Molina's Field Goal Statistics

Year	FG/A	Pct.	1/29	30/39	40/49	50+	LG
2016	15/22	.681	6/7	7/10	1/4	1/1	50
2015	0	0	0	0	0	0	0
Totals	15/22	.681	6/7	7/10	1/3	1/1	50

Molina's Kickoff Statistics

Year	Kickoffs	Yards	Avg.	TB	
2016	79	4,608	58.3	25	
2015	8	510	63.8	3	
Totals	87	5,118	58.8	28	



Height: 6-4 | Weight: 213 | Class: Redshirt Sophomore Last School: University I Hometown: Morgantown, W.Va.

2016 Notes

- √ Has played in 13 career games
- Ranked No. 4 in the Big 12 in punting (41.7)
- ✓ Ranked No. 48 nationally in punting
- ✓ Had seven punts of 50 or more yards on the season and placed 17 punts inside the opponents 20
- ✓ Strong bowl game against Miami, averaging 44.1 yards on eight punts with a career-long 63-yard punt. Also placed three punts inside the 20
- \checkmark Averaged 40.0 yards in the snow, wind and cold vs. Oklahoma with a long punt of 47 yards
- ✓ Great effort at Texas swinging field position for the Mountaineers. Finished with five punts for a 44.6 avg., two punts of 50 yards and placed two inside the Longhorn 20
- √ Three punts for a 42. 7 avg. vs. Kansas with a long of 47 yards
- ✓ Three punts at Oklahoma State for 136 yards at a 45.3 average; long punt went for 49 yards
- Five punts vs. TCU for a 43.2 avg. with a long of 47 yards and placed two punts inside the 20
- ✓One punt at Texas Tech for 45 yards
- ✓ Four punts vs. Kansas State for a 40.0 avg. and a long of 46 yards. Also placed two punts inside the KSU 20
- √ Three punts for a 41.0 avg. and a long of 46 yards vs.
- ✓ Great day punting against Youngstown State with four punts for a 49.2 avg. Long punt went for 55 yards
- ✓ Booted five punts vs. Missouri for 227 yards and a 45.4
- Long punt went for 53 yards, and placed one punt inside the 20 vs. Missouri

2016 Game-By-Game

Opponent	Punts	Yds.	Avg.	Lg.	TB	FC	50+	I-20	
Missouri	5	227	45.4	53	2	1	1	1	
Youngstown St.	4	197	49.2	55	1	0	2	1	
BYU	3	123	41.0	46	0	1	0	1	
Kansas State	4	160	40.0	46	0	1	0	2	
Texas Tech	1	45	45.0	45	0	0	0	0	
TCU	5	216	43.2	47	0	1	0	2	
Oklahoma State	3	136	45.3	49	1	1	0	0	
Kansas	3	128	42.7	47	0	3	0	1	
Texas	5	223	44.6	50	0	2	2	2	
Oklahoma	5	200	40.0	47	0	4	0	0	
Iowa State	6	217	36.2	49	0	3	0	2	
Baylor	7	237	33.9	42	1	2	0	2	
Miami	8	353	44.1	63	0	3	2	3	
Totals	59	2.462	41.1	63	5	22	7	17	

2016 Season-Game Bests

Most Punts	8 vs. Miami
Longest Punt	63 vs Miami
Best Punting Average	49.2 vs. Youngstown St.
Punts Inside the 20-Yard Line	3 vs. Miami
Punts of More Than 50 Yards	. 2 vs. YSU, Texas, Miami


Kinney's Punting Statistics

	,	9							
Year	Punts	Yards	Avg.	Long	TB	FC	50+	I-20	
2016	59	2.462	41.7	63	5	22	7	17	_









Height: 6-0 | Weight: 198 | Class: Redshirt Junior Last School: Cleveland Heights | Hometown: Cleveland, Ohio

2016 Notes

- ✓ Played in 38 career games
- ✓ Ranked No. 6 in the Big 12 and No. 66 nationally in kickoff return average
- Two kickoff returns vs. Miami with a long of 21 yards ✓ Two kickoff returns for 42 yards vs. Baylor. Both returns went for 21 yards for a 21.0 avg.
- √ Four kickoff returns for 86 yards vs. Oklahoma with a long of 26
- Two kickoff returns at Texas with a long of 20 yards ✓ Strong day vs. Kansas with two kickoff returns for 81 yards; Long return vs. Jayhawks went for 51 yards, and also collected a 30-yard return
- ✓One kickoff return at Oklahoma State for 27 yards √ Two kickoff returns vs. TCU for 53 yards, with a long of
- One kickoff return at Texas Tech for 25 yards
- ✓ Three kickoff returns vs. Kansas State for 56 yards with a long of 19 yards ✓ Six kickoff returns vs. BYU for a 19.8 avg. Long return
- went for 36 yards. Also turned in kickoff returns of 30 and 20 yards vs. the Cougars
- ✓One kickoff return vs. Youngstown St. for 17 yards ✓ Returned two kickoffs vs. Missouri for 64 yards. Long return went for 34 yards

2016 Game-By-Game Kickoff Return Statistics

zoro danie by danie Rickon netam otalistics									
Opponent	No.	Yards	Avg.	TDs	Long				
Missouri	2	64	32.0	00	34				
Youngstown St.	1	17	17.0	0	17				
BYU	6	119	19.8	0	36				
Kansas State	3	56	18.7	0	19				
Texas Tech	1	25	25.0	0	25				
TCU	2	53	26.5	0	31				
Oklahoma State	1_	27	27.0	0	27				
Kansas	2	81	40.5	0	51_				
Texas	2	25	12.5	0	20				
Oklahoma	4	86	21.5	0	26				
Iowa State	1	11	11.0	0	11_				
Baylor	2	42	21.0	0	21				
Miami	2	27	13.5	0	21_				
Totals	29	633	21.8	0	51_				

2016 Single-Game Bests

KICKOTT HETURNS	6 VS. BYU
Kickoff Return Yards	119 vs. BYU
Touchdowns	
Long Return	51 vs. Kansas
=	

Career Bests	
Kickoff Returns	6 vs. BYU ('16)
Kickoff Return Yards	185 at Baylor ('15)
Touchdowns	1 at Baylor ('15)
Long Return	100 at Baylor ('15)

Gibson's Kickoff Return Statistics

Year	Games	No.	Yards	Avg.	TD	Long
2016	13	29	633	21.8	0	51
2015	13	11	361	32.8	1	100
2014	12	13	250	19.2.	0	42
Totals	38	53	1,244	23.5	1	100



Height: 6-2 | Weight: 203 | Class: Sophomore Last School: Colonial Forge | Hometown: Stafford, Va.

2016 Notes

- ✓ Has played in 26 career games
- ✓ Two punt returns vs. TCU for nine yards
- ✓ One kickoff return vs. Youngstown St. for 21 yards to go along with a long punt return of 18 yards
- ✓ Returned four punts vs. Missouri with a long of eight vards

2016 Game-By-Game Punt Return Statistics

2016 Game-By-Game Punt Return Statistics								
Opponent	No.	Yards	Avg.	TDs	Long			
Missouri	4	7	1.8	00	8			
Youngstown St.	2	17	8.5	0	18_			
BYU	0	0	0.0	0	0			
Kansas State	3	-4	-1.3	00	4			
Texas Tech	2	4	2.0	0	3			
TCU	2	9	4.5	0	9			
Oklahoma State	2	1	0.50	0	2			
Kansas	2	2	1.0	0	8			
Texas	3	-3	-1.0	0	1			
Oklahoma	1	6	6.0	0	6			
Iowa State	0	0	0.0	0	0			
Baylor	0	0	0.0	0	0			
Miami	0	0	0.0	0	0			
Totals	21	39	1.9	0	18			

2016 Game-By-Game Kickoff Return Statistics

Opponent	No.	Yards	Avg.	TDs	Long
Missouri	0	0	0.0	0	0
Youngstown St.	1_	21	21.0	00	21_
BYU	0	0	0.0	0	0
Kansas State	0	0	0.0	0	0
Texas Tech	00	00	0.0	00	0
TCU	0	0	0.0	0	0
Oklahoma State	0	0	0.0	0	0
Kansas	00	00	0.0	00	0
Texas	0	0	0.0	0	0
Oklahoma	0	0	0.0	0	0
Iowa State	0	0	0.0	0	0
Baylor	1_	7	7.0	0	
Miami	0	0	0.0	0	0
Totals	2	28	14.0	0	21

2016 Single-Game Bests

Punt Returns	4 vs. Missouri
Punt Return Yards	17 vs. Youngstown St.
Touchdowns	-
Long Punt Return	18 vs. Youngstown St
Kickoff Returns	1 vs. Youngstown St., Baylor
Kickoff Return Yards	21 vs. Youngstown St.
Touchdowns	-
Long Kickoff Return	21 vs. Youngstown St.
-	•

Career Bests	
Punt Returns	4 vs. Missouri ('16)
Punt Return Yards	21 vs. Arizona State ('15)
Touchdowns	
Long Return	21 vs. Arizona State ('15)
Kickoff Returns	3 at Baylor ('15)
Kickoff Return Yards	64 at Baylor ('15)
Touchdowns	
Long Kickoff Return	35 at Kansas State ('15)

Jennings' Punt Return Statistics

Year	Games	No.	Yards	Avg.	TD	Long	
2016	13	21	39	1.9	0	18	
2015	13	13	69	5.3	0	21	
Totals	26	34	108	3.2	0	21	

Jennings' Kickoff Return Statistics

definings Rickon neturn statistics							
Year	Games	No.	Yards	Avg.	TD	Long	
2016	13	2	28	14.0	0	21	
2015	13	5	117	23.4	0	35	
Totals	26	7	145	21.0	0	35	



By The Mountaineers ...

30 Rushing Attempts: 30 by Martell Pettaway at Iowa State/Nov. 26, 2016 40 Rushing Attempts: 40 by Quincy Wilson vs. Rutgers/Oct. 11, 2003 100 Rushing Yards: 209 by Justin Crawford vs. Baylor/Dec. 3, 2016 200 Rushing Yards: 209 by Justin Crawford vs. Baylor/Dec. 3, 2016 300 Rushing Yards: 331 by Justin Crawford vs. Oklahoma/Nov. 19, 2016 75-Yard Run (no touchdown): 79 by Noel Devine at Louisville/Nov. 22, 2008 75-Yard Touchdown Run: 76 by Charles Sims vs. Iowa State/Nov. 30, 2013 50-Yard Run (no touchdown): 63 by Justin Crawford vs. Baylor/Dec. 3, 2016

50-Yard Touchdown Run: 50 by Skyler Howard vs. Oklahoma/Oct. 3, 2015 2 Rushing Touchdowns: 2 by Skyler Howard vs. Oklahoma/Nov. 19, 2016

2 Rushing Touchdowns in Back-to-Back Games: 2 by Andrew Buie at Texas/ Oct. 6, 2012 and vs. Baylor/Sept. 29, 2012

3 Rushing Touchdowns: 3 by Charles Sims vs. Texas/Nov. 9, 2013

Double 100-Yard Rushers: 129 by Justin Crawford and 127 by Kennedy McCoy vs. Kansas /Nov. 5, 2016

Three 100-Yard Rushers: 129 by Skyler Howard, 115 by Wendell Smallwood and 108 by Rushel Shell at Kansas/Nov. 21, 2015

Double 200-Yard Rushers: by Pat White (220) and Steve Slaton (215) at Pitt/ Nov. 16, 2006

Two 100-Yard Rushers and Two 100-Yard Receivers: 129 by Justin Crawford and 127 by Kennedy McCoy rushing and 7 catches for 104 yards by Daikiel Shorts and 4 catches for 102 yards by Shelton Gibson vs. Kansas/Nov. 5, 2016

30 Pass Completions: 31 by Skyler Howard vs. BYU/Sept. 24, 2016 20 Pass Completions: 21 by Skyler Howard at Texas/Nov. 12, 2016 Consecutive Completions: 21 by Geno Smith vs. Kansas/Dec. 1, 2012

60 Pass Attempts: 65 by Geno Smith vs. LSU/Sept. 24, 2011

50 Pass Attempts: 51 by Skyler Howard vs. Arizona State/Jan. 2, 2016 40 Pass Attempts: 41 by Skyler Howard vs. Kansas State/Oct. 1, 2016

35 Pass Attempts: 35 by Skyler Howard at Texas/Nov. 12, 2016 30 Pass Attempts: 35 by Skyler Howard at Texas/Nov. 12, 2016

3 Touchdown Passes: 5 by Skyler Howard at Iowa State/Nov. 26, 2016 4 Touchdown Passes: 5 by Skyler Howard at Iowa State/Nov. 26, 2016

5 Touchdown Passes: 5 by Skyler Howard at Iowa State/Nov. 26, 2016

6 Touchdown Passes: 8 by Geno Smith vs. Baylor/Sept. 29, 2012

300 Yards Passing: 330 by Skyler Howard at Iowa State/Nov. 26, 2016 400 Yards Passing: 532 by Skyler Howard vs. Arizona State/Jan. 2, 2016

500 Yards Passing: 532 by Skyler Howard vs. Arizona State/Jan. 2, 2016 600 Yards Passing: 656 by Geno Smith vs. Baylor/Sept. 29, 2012

100 Yards Rushing and Passing: by Skyler Howard (129/133) at Kansas/ Nov. 21, 2015

200 Yards Rushing and Passing: by Pat White (220/204) at Pitt/Nov. 16, 2006 100 Yards Rushing and Receiving: by Steve Slaton (215/130) at Pitt/Nov. 16, 2006

300 Yards Total Offense: 378 by Skyler Howard at Iowa State/Nov. 26, 2016 400 Yards Total Offense: 407 by Skyler Howard at Texas Tech/Oct 15, 2016 500 Yards Total Offense: 555 by Skyler Howard vs. Arizona State/Jan. 2, 2016 600 Yards Total Offense: 687 by Geno Smith vs. Baylor/Sept. 29, 2012

15 Receptions: 16 by Kevin White at Texas/Nov. 8, 2014

10 Receptions: 16 by Kevin White at Texas/Nov. 8, 2014

9 Receptions: 16 by Kevin White at Texas/Nov. 8, 2014

4 Touchdown Receptions: 4 by Stedman Bailey vs. Oklahoma/Nov. 17, 2012

3 Touchdown Receptions: 4 by Stedman Bailey vs. Oklahoma/Nov. 17, 2012 2 Touchdown Receptions: 2 by Shelton Gibson vs. Kansas/Nov. 5, 2016

Two Players with 2 Touchdown Receptions: 5 by Stedman Bailey and 2 by Tavon Austin vs. Baylor/Sept. 29, 2012

Double 100-Yard Receivers: 104 by Daikiel Shorts and 102 by Shelton Gibson vs. Kansas/ Nov. 5, 2016

Three 100-Yard Receivers: 303 by Stedman Bailey, 215 by Tavon Austin and 114 by J.D. Woods vs. Baylor/Sept. 29, 2012

100 Yards Receiving: 161 by Shelton Gibson at Iowa State/Nov. 26, 2016 150 Yards Receiving: 161 by Shelton Gibson at Iowa State/Nov. 26, 2016 200 Yards Receiving: 216 by Kevin White at Maryland/Sept. 13, 2014 75-Yard Touchdown Reception: 79 by Mario Alford from Clint Trickett at

Oklahoma State/Oct. 25, 2014 50-Yard Touchdown Reception: 58 by Gary Jennings from Skyler Howard vs. Baylor/ Dec. 3, 2016

50-Yard Reception (no touchdown): 50 by Shelton Gibson from Skyler Howard at Iowa State/Nov. 26, 2016

Rushing and Receiving Touchdown: by Justin Crawford at Texas Tech/Oct. 15, 2016 2 Rushing and 2 Receiving Touchdowns: by Steve Slaton at Pitt/Nov. 16, 2006 2 Rushing and 2 Passing Touchdowns: by Skyler Howard vs. Oklahoma/Nov. 19, 2016 Kickoff Return For Touchdown: 100 yards by Shelton Gibson at Baylor/Oct. 17, 2015 Recovered an On-Sides Kick: Josh Lambert kicked the ball 11 yards, recovered by Jarrod Harper at Baylor/Oct. 17, 2015



JarrodHARPER











Returned Opening Kick for a Touchdown: 98 yards by Tavon Austin vs. UConn/ Oct. 24, 2009

Punt Return For Touchdown: 76 yards by Tavon Austin vs. TCU/Nov. 3, 2012

Punt Blocked and Returned For Touchdown: 1 yard by Thandi Smith (blocked, picked up and returned) at Rutgers/Oct. 8, 2005

Punt Blocked: by Jarrod Harper at Maryland/Sept. 13, 2014

Punt Blocked For Touchdown: Blocked by Jerry White and recovered by Joe Hunter vs. UCF/Nov. 1, 2003

Punt Blocked For Safety: by Jarrod Harper at Maryland/Sept. 13, 2014 Interception Return For Touchdown: 54 yards by Rasul Douglas vs. BYU/Sept. 24, 2016

Interception Return For Touchdown by a Defensive Lineman: 19 yards by

Keilen Dykes at Syracuse/Oct. 6, 2007

Two Interceptions Returned for Touchdown: by Shawn Hackett (41) and

Grant Wiley (22) vs. Boston College/Sept. 2, 2000

50-Yard Field Goal: 50 by Mike Molina vs. Baylor/Dec. 3, 2015 Field Goal Blocked: by Christian Brown at Texas/Nov. 12, 2016

Missed an Extra Point: by Josh Lambert at Kansas State/Oct. 26, 2013

Two Interceptions in a Game: 2 by Rasul Douglas vs. Kansas/Nov. 5, 2016

Three Interceptions in a Game: 3 by Karl Joseph vs. Georgia Southern/Sept. 5, 2015

Three Interceptions in a Quarter: 3 by Karl Joseph vs. Georgia Southern/Sept. 5, 2015 Four Interceptions in a Game: 4 by Mike Slater vs. Kentucky/Nov. 1, 1969 Intercepted Fumble Returned For Touchdown: no instance yet found Fumble Returned For Touchdown: 42 yards by Jared Barber vs. Texas/

Nov. 14, 2014

Fumble Recovered For Touchdown: 0 yards by Karl Joseph at Baylor/ Oct. 4, 2013

Two-Point Conversion By Rush: Tavon Austin at Iowa State/Nov. 23, 2012 Two-Point Conversion By Pass: Jock Sanders from Geno Smith at Marshall/ Sept. 10, 2010

Defensive Extra Point: Matt Taffoni interception return at Pitt/Oct. 15, 1994

Extra Point Blocked: by Rick Sherrod at Maryland/Sept. 29, 2001 Team Gained 300 Yards Rushing: 311 vs. Baylor/Dec. 3, 2016 Team Gained 400 Yards Rushing: 426 at Kansas/Nov. 21, 2015 Team Gained 500 Yards Rushing: 517 vs. Connecticut/Nov. 24, 2007 Team Failed To Gain 100 Yards Rushing: 95 vs. Miami/Dec. 28, 2016 Team Failed To Gain 50 Yards Rushing: 28 vs. Alabama/Aug. 30, 2014
Team Gained 300 Yards Passing: 341 at lowa State/Nov. 26, 2016

Team Gained 400 Yards Passing: 532 vs. Arizona State/Jan. 2, 2016 Team Gained 500 Yards Passing: 532 vs. Arizona State/Jan. 2, 2016
Team Failed To Gain 100 Yards Passing: 62 vs. Maryland/Sept. 21, 2012
Team Gained 500 Yards Total Offense: 613 at lowa State/Nov. 26, 2016 Team Gained 600 Yards Total Offense: 613 at lowa State/Nov. 26, 2016 Team Gained 700 Yards Total Offense: 778 vs. Oklahoma/Nov. 17, 2012

Team Gained 800 Yards Total Offense: 807 vs. Baylor/Sept. 29, 2012 Team Failed To Gain 200 Yards Total Offense: 175 vs. Maryland/Sept. 21, 2013 Drive of 99 Yards: 99 yards on 12 plays in fourth quarter against BYU/Sept. 24, 2016

Team Failed To Get A Rushing First Down: vs. Texas Western/Nov. 25, 1950 Team Failed To Get A Passing First Down: vs. South Carolina/Dec. 30, 1969 Team Failed to Get a Third Down Conversion: vs. Syracuse (0/10)/Dec. 29, 2012 Team Had Six Turnovers: two interceptions, four fumbles vs. Maryland/Sept. 21, 2013 Team Had Five Turnovers: three interceptions, two fumbles at Oklahoma/Oct. 3, 2015 Successful Fake Punt: 13-yard run by Nick O'Toole vs. Maryland/Sept. 26, 2015

Scored 70+ Points: 70 vs. Baylor/Sept. 29, 2012 Scored 60+ Points: 70 vs. Baylor/Sept. 29, 2012 Scored 50+ Points: 54 vs. Towson/Sept. 6, 2014 Scored 40+ Points: 49 at Iowa State/Nov. 26, 2016

Scored 30+ Points: 49 at Iowa State/Nov. 26, 2016

Scored 40+ points in a Half: 42 at Kansas/Nov. 21, 2015 Scored 30+ points in a Half: 42 at Kansas/Nov. 21, 2015 Scored 0 points in a Half: 0 vs. Maryland/Sept. 21, 2013

Scored 0 points in a Half at Home: 0 vs. Louisville/Oct 15, 2005 Scored 30+ points in a Quarter: 35 vs. Clemson (2nd)/Jan. 4, 2012

Shutout Recorded: 49-0 at Kansas/Nov. 21, 2015

Forced Four Turnovers in a Game: 4 vs. Baylor/Dec. 3, 2016 Forced Five Turnovers in a Game: 5 vs. Texas/Nov. 14, 2015 Forced Six Turnovers in a Game: 6 vs. Maryland/Sept. 26, 2015 Forced Eight Turnovers in a Game: 8 vs. Rutgers/Nov. 3, 2001

Safety Scored: Kyle Rose tackled Mason Rudolph of Oklahoma State in the end zone /Oct. 10, 2015

Two Safeties Scored: at Syracuse/Sept. 25, 2000
Played An Overtime Game: L/26-33 (OT) vs. Oklahoma State/Oct. 10, 2015 Played back-to-back Overtime Games: L 47-40 (1OT) vs. Texas/Nov. 9, 2013;

W 30-27 (1OT) at TCU/Nov. 2, 2013

Won Game Without An Offensive TD: at Syracuse/Sept. 5, 2005 Won Game Without a Rushing TD: vs. Youngstown State/Sept. 10, 2016





JovonDURANTE



Versus West Virginia ...

30 Rushing Attempts: 31 by Samaje Perine of Oklahoma/Nov. 19, 2016 **100 Rushing Yards:** 141 by David Montgomery of Iowa State/Nov. 26, 2016 **200 Rushing Yards:** 242 by Samaje Perine of Oklahoma/Sept. 20, 2014

75-Yard Run: 75 by C.J. Brown of Maryland/Sept. 13, 2014

50-Yard Touchdown Run: 65 by D'Onta Foreman of Texas/Nov. 14, 2015
50-Yard Non-Touchdown Run: 56 by Jamaal Williams of BYU/Sept. 24, 2016
4 Rushing Touchdowns: 4 by Samaje Perine of Oklahoma/Sept. 20, 2014
3 Rushing Touchdowns: 3 by Johnathan Gray of Texas/Nov. 8, 2014

2 Players Rushing for 100 Yards: 160 by Samaje Perine and 147 by Joe Mixon of Oklahoma/Nov. 19, 2016

20 Pass Completions: 24 by Brad Kaaya of Miami/Dec. 28, 2016 30 Pass Completions: 31 by Shane Buechele at Texas/Nov. 12, 2016

50 Pass Attempts: 51 by Drew Lock of Missouri/Sept. 3, 2016 40 Pass Attempts: 44 by Jacob Park of Iowa State/Nov. 26, 2016 30 Pass Attempts: 34 by Brad Kaaya of Miami/Dec. 28, 2016

30 Pass Attempts: 34 by Brad Kaaya of Miami/Dec. 28, 2016 3 Touchdown Passes: 4 by Brad Kaaya of Miami/Dec. 28, 2016 4 Touchdown Passes: 4 by Brad Kaaya of Miami/Dec. 28, 2016

5 Touchdown Passes: 5 by Seth Russell of Baylor/Oct. 17, 2015 300 Yards Passing: 371 by Jacob Park of Iowa State/Nov. 26, 2016

400 Yards Passing: 418 by Mike Bercovici of Arizona State/Jan. 2, 2016 500 Yards Passing: 554 by Landry Jones of Oklahoma/Nov. 17, 2012 100 Yards Rushing & 300 Yards Passing: by Seth Russell of Baylor (160/380)/Oct. 17, 2015

100 Yards Rushing & 200 Yards Passing: by Taysom Hilll of BYU (101/241)/Sept. 24, 2016

100 Yards Rushing & 100 Yards Passing: by Taysom Hilll of BYU (101/241)/Sept. 24, 2016

300 Yards Total Offense: 374 by Jacob Park of Iowa State/Nov. 26, 2016 400 Yards Total Offense: 428 by Mike Bercovici of Arizona State/Jan. 2, 2016 500 Yards Total Offense: 540 by Seth Russell of Baylor/Oct. 17, 2015

10 Receptions: 11 by Jalen McClesky of Oklahoma State/Oct. 29, 2016 2 Touchdown Receptions: 2 by Chris Lacy of Oklahoma State/Oct. 29, 2016

3 Touchdown Receptions: 3 by Corey Coleman of Baylor/Oct. 17, 2015

4 Touchdown Receptions: 4 by Kenny Stills of Oklahoma/Nov. 17, 2012 100 Yards Receiving: 102 yards by Ishmael Zamora of Baylor/Dec. 3, 2016

150 Yards Receiving: 199 by Corey Coleman of Baylor/Oct. 17, 2015 **200 Yards Receiving:** 314 by Terrance Williams of Baylor/Sept. 29, 2012

Double 100-Yard Receivers: 104 by J'Mon Moore and 102 by Chris Black of Missouri/ Sept. 3, 2016

50-Yard Touchdown Reception: 51 by Ahmmon Richards from Brad Kaaya of Miami/Dec. 28, 2016 75-Yard Touchdown Reception: 75 by Dede Westbrook of Oklahoma/Nov. 19, 2016 50-Yard Reception (no touchdown): 67 by Allen Lazard of Iowa State/Nov. 26, 2016 Rushing and Receiving Touchdown: 1 rushing & 1 receiving by Aaron

Wimberly of Iowa State/Nov. 29, 2014

Passing and Receiving Touchdown: by Trevor Knight of Oklahoma/Sept. 20, 2014
Passing and Rushing Touchdown: by Baker Mayfield of Oklahoma/Nov. 19, 2016
Kickoff Return For Touchdown: 97 yards by Kene Nwangwu of Iowa State/Nov. 26, 2016
Opening Kickoff Return for Touchdown: 100 yards by Mardy Gilyard of
Cincinnati/Nov. 8, 2008

Punt Return For Touchdown: 43 yards by Tyler Lockett of Kansas State/ Nov. 20, 2014

2 Players Return Punts For Touchdown: by DeJuan Tribble (41) and Will Blackmon (71) of Boston College/Nov. 13, 2004

Punt Blocked: blocked by Morgan Burns of Kansas State/Dec. 5, 2015Punt Blocked/Recovered in End Zone For Touchdown: blocked by Alex Lewis and recovered in end zone by Kareem Timbers of Wisconsin/Aug. 30, 2003

Punt Blocked/Returned For Touchdown: blocked by Marcus Gildersleeve and returned 17 yards by Ricky Hall of Virginia Tech/ Oct. 31, 1998

Interception Return For Touchdown: 80 yards by Jordan Evans of Oklahoma/ Nov. 19, 2016

50-Yard Field Goal: 57 by Jaden Oberkrom of TCU/Oct. 29, 2014 Field Goal Blocked: by Brandon Stewart of Kansas/Nov. 21, 2015









DavidLONG





Blocked Field Goal Returned For Touchdown: 82 yards by Andrew Johnson of Louisville/Nov. 5. 2011

Intercepted Fumble Returned For Touchdown: 75 yards by Tim Quense of Pitt/Oct. 1, 1983

Fumble Recovered/Returned For Touchdown: 41 yards by Jordan Thomas of Oklahoma/Oct. 3, 2015

Two-Point Conversion By Rush: by Davin Meggett of Maryland/ Sept. 17, 2011

Two-Point Conversion By Pass: by Mark Andrews from Baker Mayfield of Oklahoma /Nov. 19, 2016

Defensive Extra Point: Tim White of Arizona State returned a blocked extra point 98 yards for a two-point conversion/Jan. 2, 2016

Extra Point Blocked: by Ishmael Murphy-Richardson of Arizona State/Jan. 2, 2016

Punt Blocked For Safety: by Chris Nofoaiga of Idaho/Oct. 7, 2000 Team Gained 400 Yards Rushing: 468 by Baylor/Oct. 4, 2013 Team Gained 300 Yards Rushing: 316 by Oklahoma/Nov. 19, 2016 Team Gained 200 Yards Rushing: 316 by Oklahoma/Nov. 19, 2016 Team Failed To Gain 100 Yards Rushing: 81 by Miami/Dec. 28, 2016 Team Finished With Negative Rushing Yards: Minus-10 by Maryland/ Sept 18 2010

Team Gained 300 Yards Passing: 331 by Iowa State/Nov. 26, 2016 Team Gained 400 Yards Passing: 418 by Arizona State/Jan. 2, 2016

Team Failed To Gain 100 Yards Passing: 29 by Georgia Southern/Sept. 5, 2015 Team Failed To Gain 50 Yards Passing: 29 by Georgia Southern/Sept. 5, 2015 Team Gained 500 Yards Total Offense: 561 by Iowa State/Nov. 26, 2016 Team Gained 600 Yards Total Offense: 616 by TCU/Oct. 29, 2015

Team Gained 700 Yards Total Offense: 872 by Baylor/Oct. 5, 2013 Team Gained 800 Yards Total Offense: 872 by Baylor/Oct. 5, 2013

Team Failed To Gain 250 Yards Total Offense: 221 at Kansas/Nov. 21, 2015 Team Failed To Gain 200 Yards Total Offense: 176 by Kansas/Oct. 4, 2014

Team Failed To Gain 100 Yards Total Offense: 90 by Rutgers/

Oct. 12, 2002

Team Finished with 35 or more First Downs: 35 by TCU/Oct. 29, 2015 Team Finished with 30 or more First Downs: 32 at Texas/Nov. 12. 2016

Team Failed To Get A First Down: no instance yet found

Team Failed To Get A Rushing First Down: by Western Michigan/ Sept. 7, 1996

Team Failed To Get A Passing First Down: by Pitt/Oct. 10, 1981

Successful Fake Punt: by Kirby Van Der Kamp of Iowa State/Nov. 30, 2012

Team Scored 70+ Points: 73 by Baylor/Oct. 5, 2013 Team Scored 60+ Points: 62 by Baylor/Oct. 17, 2015 Team Scored 50+ Points: 56 by Oklahoma/Nov. 19, 2016 Team Scored 40+ Points: 56 by Oklahoma/Nov. 19, 2016 Team Scored 30+ Points: 31 by Miami/Dec. 28, 2016 Shutout Recorded: 37-0 by Maryland/Sept. 21, 2013

Safety Scored: When WVU's Clint Trickett was sacked in the end zone by

Texas' Cedric Reed/Nov. 8, 2014

Two Safeties Scored: When WVU's Geno Smith was tackled in the end zone by Syracuse's Cameron Lynch and Siriki Diabate, and when Smith was called for intentional grounding when he was being tackled by Brandon Sharpe/Dec. 29, 2012



BillyKINNEY



MikeMOLINA



TOP GAME PERFORMANCES ...

WEST	VIRGINIA ARD RUSHER	e						
Date 12/3 11/26 11/19 11/5 11/5 10/22 10/15 10/1 9/3	Opponent Baylor lowa State Oklahoma Kansas Kansas TCU Texas Tech Kansas St. Missouri	Player J. Crawford M. Pettaway J. Crawford J. Crawford K. McKoy R. Shell R. Shell J. Crawford J. Crawford	Att. 28 30 24 13 18 24 21 18 21	Yards 209 181 331 129 127 117 104 104	Avg. 7.5 6.0 13.8 9.9 7.1 4.9 5.0 5.8 4.8	TD 0 1 0 1 0 0 2 1 1	Long 63 23 61 37 44 20 14 21 29	
1.00-Y	ARD RECEIVE	FRS						
Date 11/26 11/5 11/5 10/15 10/1 9/24 9/10 9/3	Opponent lowa State Kansas Kansas Texas Tech Kansas St. BYU YSU Missouri	Player S. Gibson D. Shorts S. Gibson D. Shorts S. Gibson S. Gibson S. Gibson S. Gibson D. Shorts	Rec. 3 7 4 3 3 4 6 8	Yards 161 104 102 100 104 144 171 131	Avg. 53.7 14.9 25.5 33.3 34.7 36.0 28.5 16.4	TD 2 1 2 0 0 0 2 0	Long 71 22 40 53 52 51 57 29	
300-Y	ARD PASSER	S						
Date 11/26 10/15 9/10 9/24	Opponent lowa State TTU YSU BYU	_	Comp. 12 21 20 31	Att. 21 31 33 40	Yards 330 318 389 332	TD 5 1 5 1	71 53 57 51	
10+ TA	ICKLES							
Date 12/28 12/28 11/19 11/19 11/12 11/12 9/10	Opponent Miami Miami Oklahoma Texas Texas YSU	Player D. Long A. Benton A. Benton D. Howard D. Long J. Arndt R. Douglas	Solo 3 2 10 7 7 11 9	8 8 4 3 3 1 2	11 10 11 11 11 11 11 11 11 11 11 11 11 1	1 - 1 - 1 - 1 - 1 - 1 - 1 - 1 - 1 - 1 -	1/5 1/1 0 0 1/4 1 1/7 1	0 0 0 0 0 0 1/4 1/7

OPPON			
<i>100-</i> }	'ARD R	USHER	S
Data	0		

Date	Opponent	Player	Att.	Yards	Avg.	TD	Long
11/26	Iowa State	D. Montgomery	21	141	6.7	0	46
11/19	Oklahoma	S. Perine	31	160	5.2	2	21
11/19	Oklahoma	J. Mixon	24	147	6.1	1	21
11/12	Texas	D. Foreman	35	167	4.8	0	32
10/22	TCU	K. Hicks	15	103	6.9	0	18
9/24	BYU	J. Williams	24	169	7.0	2	56
9/24	BYU	T. Hill	13	101	7.8	0	27

100-YARD RECEIVERS

Date	Opponent	Player	Rec.	Yards	Avg.	TD	Long
12/3	Baylor	I. Zamora	8	102	12.8	1	43
11/26	Iowa State	A. Lazard	4	103	25.8	0	67
11/19	Oklahoma	D. Westbrook	2	100	50.0	1	75
11/12	Texas	D. Leonard	7	125	17.9	0	32
11/5	Kansas	S. Sims	9	124	13.8	1	32
10/29	Okla. State	J. Washington	6	117	19.5	0	33
9/15	Texas Tech	J. Giles	8	136	17.0	2	44
9/3	Missouri	J. Moore	8	104	13.0	0	42
9/3	Missouri	C. Black	6	102	17.0	1	26

300-YARD PASSERS

Da	te	Opponent	Player	Comp.	Att.	Yards	TD	Long
11/	26	Iowa State	J. Park	23	44	371	0	67
11/	12	Texas	S. Buechele	31	48	318	1	32
10	/15	Texas Tech	P. Mahomes	28	44	305	1	44

10+ TACKLES

Date	Opponent	Player	Solo	Assist	Total	TFL	Sacks
12/3	Baylor	T. Young	8	7	15	0	0
12/3	Baylor	T. Blanchard	8	7	15	0	0
12/3	Baylor	O. Stewart	6	5	11	0	0
11/26	Iowa State	K. Seeley	4	7	11	2/2	0
10/29	Okla. State	C. Whitener	8	5	13	1/4	1/4
10/22	TCU	T. Howard	10	1	11	0	0
10/15	Texas Tech	J. Johnson	8	2	10	0	0
10/1	Kansas St.	E. Lee	12	2	14	1/2	1/2
9/24	BYU	F. Warner	9	5	14	0.5/1	0
9/10	YSU	J. Smith	10	2	12	0	0
9/3	Missouri	M. Scherer	10	0	10	1/1	0

SPECIAL TEAMS TACKLES

						0.			/IUNE								
Player	Total	UA/A	KO	Р	MO	YSU	BYU	KS	TT	TCU	OSU	KU	TX	OK	ISU	BU	UM
Marvin Gross	10	7/3	8	2	0	1/1	0	1/0	0	2/1	0	1/0	1/0	0	1/0	1/0	0
Shane Commodore	8	4/4	8	0	0	0/1	1/0	0	0	1/1	0	0	1/1	0/1	1/0	0	0
Nana Kyeremeh	6	6/0	3	3	1/0	1/0	0	1/0	0	0	0	2/0	0	0	1/0	0	0
David Long	6	3/3	5	1	1/0	0	0/1	0	1/0	1/0	0	0	0	0	1/0	0	0/1
Khairi Sharif	6	6/0	4	2	1/0	1/0	0	0	0	0	1/0	0	0	1/0	0/1	0	1/0
Toyous Avery	4	3/1	2	2	1/0	0	0	0	0	0	0	1/0	0	0	0	1/1	0
Rasul Douglas	4	2/2	4	0	0	0	0/1	0	0	1/0	0	0	0/1	0	0	1/0	0
Maurice Fleming	4	4/0	4	0	0	0	0	0	0	0	2/0	1/0	0	0	1/0	0	0
Elijah Battle	3	3/0	3	0	0	0	0	1/0	0	1/0	0	0	0	1/0	0	0	0
Xavier Preston	3	2/1	3	0	0	0	0	0	0	0	0	1/0	1/0	0/1	0	0	0
Sean Walters	3	1/2	2	1	0	0	0	0	0	0	0	0	0	0	1/0	0/1	0/1
Justin Arndt	2	2/0	0	2	0	0	0	0	0	0	0	0	0	0	0	1/0	1/0
Gary Jennings	2	1/1	2	0	0	0	0	0	1/0	0	0	0	0	0	0	0/1	0
Nick Meadows	2	2/0	0	2	0	0	0	0	1/0	0	0	0	0	0	0	1/0	0
Jovanni Stewart	2	2/0	2	0	0	0	2/0	0	0	0	0	0	0	0	0	0	0
Jeremy Tyler	2	2/0	2	0	0	0	0	0	0	0	0	0	0	0	2/0	0	0
Elijah Wellman	2	1/1	0	2	0	1/0	0/1	0	0	0	0	0	0	0	0	0	0
Antonio Crawford	1	1/0	1	0	0	0	0	0	1/0	0	0	0	0	0	0	0	0
Shelton Gibson	1	1/0	1	0	0	1/0	0	0	0	0	0	0	0	0	0	0	0
Kennedy McKoy	1	0/1	0	1	0	0	0/1	0	0	0	0	0	0	0	0	0	0
Mike Molina	1	1/0	1	0	0	0	0	1/0	0	0	0	0	0	0	0	0	0







2016 MOUNTAINEER ROSTER

No	Nome	_	ш	Wt.	CI.	Evn	Hamatawa/High Sahaal/Bravious Callage
1 1	Name Antonio Crawford	Pos. CB	Ht. 5-10	185	r-Sr.	Exp. RS	Hometown/High School/Previous College Tampa, Fla./H.B. Plant/Miami
1	Shelton Gibson	WR	6-0	198	r-Jr.	2vl	Cleveland, Ohio/Cleveland Heights
2	Jeremy Tyler	S	5-11	207	Sr.	3vl	Lithonia, Ga./Martin Luther King
2	Ka'Raun White	WR	6-1	200	r-Jr.	1vl	Macungie, Pa./Emmaus/Lackawanna College
3	Al-Rasheed Benton	LB	6-1	237	r-Jr.	2vl	Newark, N.J./Shabazz
3	Skyler Howard	QB	6-0	210	Sr.	2vl	Fort Worth, Texas/Brewer/Riverside City College
4	Kennedy McKoy	RB	6-0	204	Fr.	HS	Lexington, N.C./North Davidson
5	Jovon Durante	WR	6-0	172	So.	1vl	Hollywood, Fla./Miramar
5	Xavier Preston	LB	6-2	240	Jr.	2vl	Stuart, Fla./Jensen Beach
6	Dravon Askew-Henry	S	5-11	200	Jr.	2vl	Aliquippa, Pa./Aliquippa
6 7	Daikiel Shorts Jr. Khairi Sharif	WR S	6-1 5-8	202 184	Sr. r-Sr.	3vl	Clayton, N.J./Eastern Christian
7	Brendan Ferns	LB	6-2	228	1-31. Fr.	1vl HS	Houston, Texas/Bellaire/Cisco JC St. Clairsville, Ohio/St. Clairsville
7	Rushel Shell	RB	5-10	225	r-Sr.	2vl	Hopewell, Pa./Hopewell/Pitt
8	Marcus Simms	WR	6-1	202	Fr.	HS	Sandy Spring, Md./Sherwood
8	Kyzir White	S	6-3	212	Jr.	JC	Macungie, Pa./Emmaus/Lackawanna College
9	Steven Smothers	WR	5-9	158	Fr.	HS	Baltimore, Md./Franklin
9	Jovanni Stewart	S	5-8	195	Fr.	HS	Katy, Texas/Katy
10	Cody Saunders	QB	6-1	210	Fr.	HS	Panama City Beach, Fla./Arnold
10	Dylan Tonkery	S	6-0	208	Fr.	HS	Bridgeport, W.Va./Bridgeport
11	Chris Chugunov	QB	6-1	206	r-Fr.	RS	Skillman, N.J./Montgomery
11	David Long	LB	5-11	223	r-Fr.	RS	Cincinnati, Ohio/Winton Woods
12	Gary Jennings	WR	6-2	203	So.	1vl	Stafford, Va./Colonial Forge
12	Joe Kraegenbrink	S	5-11	175	Fr.	HS	Williamsburg, Va./Lafayette
13	Will Grier	QB	6-1	212	r-So.	TR	Davidson, N.C./Davidson Day School/Florida
13	Rasul Douglas	CB	6-2	203	r-Sr.	1vl	East Orange, N.J./ East Orange/Nassau CC
14	Nana Kyeremeh	CB K/D	5-10	191	r-Sr.	2vl	Worthington, Ohio/Thomas Worthington
15 15	Billy Kinney	K/P S	6-4 5-9	213 163	r-So. Fr.	SQ HS	Morgantown, W.Va./University
16	Kody Shearer Toyous Avery	S	5-9 5-10	200	r-So.	HS	Morgantown, W.Va./Morgantown Covington, Ga./Newton/Coffeyville CC
17	William Crest Jr.	QB/RB	6-1	214	r-So.	1vl	Baltimore, Md./Dunbar
17	Mitch Chugunov	WR	6-0	168	Fr.	HS	Skillman, N.J./Montgomery
18	Marvin Gross Jr.	S	6-3	195	r-Jr.	2vl	Baltimore, Md./Dunbar
19	Elijah Battle	СВ	5-11	189	Jr.	HS	Linden, N.J./Barringer/Dodge City CC
20	Elijah Drummond	TE/FB	6-0	220	Fr.	HS	Bridgeport, W.Va./Bridgeport
20	Jacquez Adams	СВ	5-10	166	Fr.	HS	Reisterstown, Md./Milford Academy
22	Jarrod Harper	S	6-0	210	r-Sr.	3vl	Frostburg, Md./Mountain Ridge
23	Jordan Adams	CB	5-11	176	r-Fr.	RS	Reisterstown, Md./Franklin
23	Jashawn Banks	RB	5-10	206	Fr.	TR	Ashburn, Va./Broad Run/Fork Union
24	Maurice Fleming	СВ	5-11	203	r-Sr.	JC	Chicago, Ill./Currie Metropolitan/Iowa
25	Justin Crawford	RB	5-11	198	Jr.	JC	Columbus, Ga./Hardaway/NW Mississippi CC
25	Jordan Miller	S	5-10	201	Fr.	HS	Bridgeport, W.Va./Notre Dame
26	Conner Watts	WR	5-10	206	Fr.	HS	Hurricane, W.Va./Hurricane
26	Deamonte Lindsay	S WR	6-2 5-9	197	r-Fr.	RS SQ	Martinsburg, W.Va./Martinsburg
27 27	Chris Parry Sean Walters	LB	6-2	182 227	r-So. r-Sr.	2vl	Niles, Ohio/Niles Hollywood, Fla./Hallandale
28	Elijah Wellman	TE/FB	6-1	240	r-Jr.	2vl	Huntington, W.Va./Spring Valley
28	Jake Long	СВ	5-11	185	Fr.	HS	Columbus, Ohio/Hamilton Township
29	Sean Mahone	СВ	5-11	202	Fr.	HS	Liberty Township, Ohio/Lakota West
30	Druw Bowen	WR	6-2	217	Fr.	HS	Charleston, W.Va./George Washington
30	Justin Arndt	LB	5-11	214	r-Sr.	3vl	Martinsburg, W.Va./Martinsburg
31	Zach Sandwisch	LB	6-2	222	Fr.	HS	Woodville, Ohio/Central Catholic
31	Evan Staley	K	6-0	177	Fr.	HS	Romney, W.Va./Hampshire
32	Dante Bonamico	S	5-8	180	Fr.	HS	Bridgeport, W.Va./Bridgeport
32	Martell Pettaway	RB	5-10	203	Fr.	HS	Detroit, Mich./Martin Luther King
33	Brandan Rivers	S	6-0	185	r-So.	SQ	Hubbard, Ohio/Hubbard
34	Shea Campbell	LB	6-0	226	r-Fr.	RS	Morgantown, W.Va./Morgantown
35	Brady Watson	RB	5-7	204	r-Fr.	RS	Ridgeley, W.Va./Frankfort
36	Carter Walburn	LB	6-1	217	Fr.	HS	Martinsburg, W.Va./Martinsburg
37	Kevin Williams	СВ	5-11	196	r-Fr.	RS	Pompano Beach, Fla./Blanche Ely
38	Shane Commodore	S	6-0 5-10	207	r-Jr.	SQ	Morgantown, W.Va./Morgantown
39	Mark Shaver	S	5-10	195	r-Jr.	RS	Huntington, W.Va./Huntington/Marshall



2016 MOUNTAINEER ROSTER

40	Mike Daniels	CB	5-10	205	Jr.	JC	Miami, Fla./South Dade/Globe Tech CC
41	Osman Kamara	S	6-0	197	Fr.	HS	Harrisburg, Pa./Bishop McDevitt
41	Alex Brooks	TE/FB	5-11	235	r-Jr.	SQ	Cleveland, Ohio/Mayfield
42	Logan Thimons	LB	6-1	235	Fr.	HS	Sarver, Pa./Freeport Area
43	Luke Williams	LB	6-0	222	Fr.	HS	Parkersburg, W.Va./Parkersburg South
43	R.C. Brunstetter	LS	6-3	235	r-So.	RS	Mocksville, N.C./Davie
44	Hodari Christian II	LB	6-0	225	r-Jr.	SQ	McKeesport, Pa./McKeesport
45	Adam Hensley	LB	6-2	225	Fr.	HS	Centerville, Ohio/Centerville
46	Reese Donahue	DL	6-4	260	Fr.	HS	Ona, W.Va./Cabell Midland
47	Michael Ferns	TE/FB	6-2	245	r-So.	RS	St. Clairsville, Ohio/Michigan
47	Jonah Campbell	LB	6-0	235	Fr.	HS	Morgantown, W.Va./Morgantown
48	Mike Molina	K	5-8	180	r-Jr.	SQ	Hurricane, W.Va./Hurricane
49	Darrien Howard	DL	6-1	300	Sr.	3vl	Dayton, Ohio/Chaminade-Julienne
50	Troy Lilly	LB	6-0	220	r-Fr.	RS	Beckley, W.Va./Woodrow Wilson
51	Kyle Poland	LS	6-1	230	Fr.	HS	Morgantown, W.Va./Morgantown
52	Max Chefren	LB	6-1	215	r-Fr.	RS	Parkersburg, W.Va./Parkersburg
52	Nick Meadows	LS	5-11	236	r-Jr.	SQ	Williamstown, W.Va./Williamstown
53	Colton McKivitz	OL	6-7	304	r-Fr.	RS	Jacobsburg, Ohio/Union Local
54	Ja'HShaun Seider	OL	6-3	287	r-Fr.	RS	Belle Glade, Fla./Glades Central
55	Yodny Cajuste	OL	6-5	304	r-So.	1vl	Miami, Fla./Miramar
56	Grant Lingafelter	OL	6-6	308	r-Jr.	1vl	Chagrin Falls, Ohio/Chagrin Falls
57	Adam Pankey	OL	6-5	316	r-Sr.	3vl	Hamilton, Ohio/Hamilton
58	Ray Raulerson	OL	6-4	287	r-So.	TR	Tampa, Fla./Plant/Tennessee
	-	DL	6-4 6-2	215	1-30. Fr.	HS	
59	Jonathan Szymczek						Erie, Pa./Cathedral Prep
61	Zach Davis	OL	6-2	299	Fr.	HS	St. Mary's, W.Va./St. Mary's
62	Kyle Bosch	OL	6-5	304	r-Jr.	1vl	St. Charles, III./St. Francis/Michigan
63	Kyle Ayers	DL	5-11	301	Fr.	HS	Beckley, W.Va./Woodrow Wilson
65	Tyler Orlosky	OL	6-4	296	r-Sr.	3vl	Cleveland, Ohio/St. Edward
67	Alec Shriner	DL	6-4	300	r-Fr.	RS	Oviedo, Fla./Oviedo
68	Dontae Angus	OL	6-6	328	r-So.	SQ	Philadelphia, Pa./Martin Luther King
69	Brendan Willis	OL	6-3	282	r-Jr.	SQ	Centreville, Va./Centreville
70	D.J. Carozza	DL	5-11	305	r-Jr.	SQ	Parkersburg, W.Va./Parkersburg
70	Tony Matteo	OL	6-4	302	r-Sr.	2vl	Clinton, Ohio/Manchester
73	Josh Sills	OL	6-5	316	Fr.	HS	Byesville, Ohio/Meadowbrook
74	Sylvester Townes	OL	6-6	310	r-Sr.	SQ	Memphis, Tenn./Germantown/Coahoma CC
76	Chase Behrndt	DL	6-4	308	Fr.	HS	Wildwood, Mo./Lafayette
77	Marcell Lazard	OL	6-6	306	r-Jr.	1vl	Bloomfield, N.J./Bloomfield
78	Jacob Buccigossi	OL	6-3	294	Fr.	HS	Pittsburgh, Pa./North Hills
79	Matt Jones	OL	6-3	316	r-Fr.	RS	Hubbard, Ohio/Hubbard
80	Jonn Young	K/P	6-0	202	Fr.	HS	Advance, N.C./Davie
80	Alejandro Marenco	WR	5-10	190	r-Jr.	TR	Houston, Texas/Alief Taylor/Riverside City Coll.
81	Trevon Wesco	TE/FB	6-4	261	r-So.	JC	Martinsburg, W.Va./Musselman/Lackawanna Coll
81	Rex Sunahara	LS	6-3	215	So.	TR	Bay Village, Ohio/Rhode Island
82	Devonte Mathis	WR	6-1	221	r-Sr.	2vl	Miami, Fla./Miramar
83	Seth Aungst	WR	6-2	200	Fr.	HS	Hollidaysburg, Pa./Hollidaysburgz
84	Matt Bezjak	TE/FB	6-5	245	Fr.	HS	Loveland, Ohio/Loveland
85	Ricky Rogers	WR	6-1	203	r-So.	SQ	Monroeville, Pa./Gateway
86	Nick Davisson	WR	5-9	148	Fr.	HS	Fairmont, W.Va./Fairmont Senior
87	Stone Wolfley	TE/FB	6-4	252	r-Fr.	RS	Morgantown, W.Va./Morgantown
88	Adam Shuler II	DL	6-4	267	r-Fr.	RS	Longwood, Fla./Lyman
89	Rob Dowdy	OL	6-5	296	r-Fr.	RS	Westerville, Ohio/Westerville South
90	Matt Vucelik	TE/FB	5-11	221	r-Fr.	RS	McMechen, W.Va./Bishop Donahue
91	Nate Green	TE/FB	6-4	257	Fr.	HS	Wellsburg, W.Va./Brooke
92	Jon Lewis	DL	6-3	270	r-Jr.	SQ	Morgantown, W.Va./University
93	John Groh	DL	6-2	240	r-Fr.	RS	Lebanon, Pa./Lebanon Catholic
95	Christian Brown	DL	6-2	305	r-Sr.	3vl	Fort Myers, Fla./Bridgeton
96	Jaleel Fields	DL	6-1	295	r-So.	SQ	Aliquippa, Pa./Aliquippa
97	Noble Nwachukwu	DL	6-2	275	r-Sr.	3vl	Wylie, Texas/Wylie
98	Jeffery Pooler	DL	6-2	284	Fr.	HS	Dayton, Ohio/Dunbar
99	Xavier Pegues	DL	6-2	280	r-Jr.	RS	Oxford, Miss./ Oxford/Itawamba CC
33	Advior 1 ogues	DL	0.2	200	1 01.	110	Chiefu, Milos./ Chiefu/Mawaiiiba CC





WEST VIRGINIA'S 20-YARD PLAYS IN 2016

OFFENSE	
71/TD	Gibson pass from Howard (Iowa State)
	Crawford rush (Baylor)
	Crawford rush (Oklahoma)
61	Gibson pass from Howard (Oklahoma)
50/1U	Jennings pass from Howard (Baylor)Gibson pass from Howard (YSU)
54/TD	Gibson pass from Howard (YSU)
53/TD	White pass from Howard (YSU
	Shorts pass from Howard (Texas Tech)
	Gibson pass from Howard (Kansas State)
51	Gibson pass from Howard (BYU)
51	Durante pass from Howard (Texas Tech)
	Gibson pass from Howard (Iowa State)
	Simms pass from Howard (lowa State)
	Jennings pass from Howard (Texas Tech)
	Gibson pass from Howard (Kansas State)Gibson pass from Howard (YSU)
	Crawford rush (Oklahoma)
	McKoy rush (Kansas)
	Gibson pass from Howard Kansas)
40/TD	Gibson pass from Howard (Iowa State)
	McKoy rush (Texas Tech)
	Howard rush (lowa State
	Crawford rush (Kansas)
37/TD	White pass from Howard (Oklahoma)
36	Shorts pass from Howard (TCU)
	Durante pass from Howard (Texas) Crawford rush (Oklahoma)
34/TD	White pass from Howard (Iowa State)
33/TD	Howard rush (Kansas)
	Gibson pass from Howard (BYU)
32/TD	Gibson pass from Howard (Kansas)
31	Shorts pass from Howard (Kansas State)
31	
	Durante pass from Howard (TCU)
29	J. Crawford rush (Missouri
29 29	J. Crawford rush (Missouri)
29	Shorts pass from Howard (Missouri)White pass from Howard (Texas)
29	
29	
29	
29	
29	
29	J. Crawford rush (Missouri) Shorts pass from Howard (Missouri) White pass from Howard (Texas) Crawford rush (Oklahoma) Shell pass from Howard (TCU) Shorts pass from Howard (Texas Tech) Crawford rush (Kansas) Gibson pass from Howard (BYU) Howard rush (Miami) McKoy rush (TCU)
29	J. Crawford rush (Missouri) Shorts pass from Howard (Missouri) White pass from Howard (Texas) Crawford rush (Oklahoma) Shell pass from Howard (TCU) Shorts pass from Howard (Texas Tech) Crawford rush (Kansas) Gibson pass from Howard (BYU) Howard rush (Miami) McKoy rush (TCU) Shorts pass from Howard (Texas)
29	J. Crawford rush (Missouri) Shorts pass from Howard (Missouri) White pass from Howard (Texas) Crawford rush (Oklahoma) Shell pass from Howard (TCU) Shorts pass from Howard (Texas Tech) Crawford rush (Kansas) Gibson pass from Howard (BYU) Howard rush (Miami) McKoy rush (TCU) Shorts pass from Howard (Texas) Shorts pass from Howard (Miami)
29	J. Crawford rush (Missouri) Shorts pass from Howard (Missouri) White pass from Howard (Texas) Crawford rush (Oklahoma) Shell pass from Howard (TCU) Shorts pass from Howard (Texas Tech) Crawford rush (Kansas) Gibson pass from Howard (BYU) Howard rush (Miami) McKoy rush (TCU) Shorts pass from Howard (Texas) Shorts pass from Howard (Misani) White pass from Howard (Missouri)
29	J. Crawford rush (Missouri) Shorts pass from Howard (Missouri) White pass from Howard (Texas) Crawford rush (Oklahoma) Shell pass from Howard (TCU) Shorts pass from Howard (Texas Tech) Crawford rush (Kansas) Gibson pass from Howard (BYU) Howard rush (Miami) McKoy rush (TCU) Shorts pass from Howard (Texas) Shorts pass from Howard (Miami) White pass from Howard (Missouri) Gibson rush (Kansas)
29	J. Crawford rush (Missouri) Shorts pass from Howard (Missouri) White pass from Howard (Texas) Crawford rush (Oklahoma) Shell pass from Howard (TCU) Shorts pass from Howard (Texas Tech) Crawford rush (Kansas) Gibson pass from Howard (BYU) Howard rush (Miami) McKoy rush (TCU) Shorts pass from Howard (Texas) Shorts pass from Howard (Mismi) White pass from Howard (Missouri) Gibson rush (Kansas)
29	J. Crawford rush (Missouri) Shorts pass from Howard (Missouri) White pass from Howard (Texas) Crawford rush (Oklahoma) Shell pass from Howard (TCU) Shorts pass from Howard (Texas Tech) Crawford rush (Kansas) Gibson pass from Howard (BYU) Howard rush (Miami) McKoy rush (TCU) Shorts pass from Howard (Texas) Shorts pass from Howard (Miami) White pass from Howard (Missouri) Gibson rush (Kansas) Pettaway pass from Howard (Iowa State) Crawford 25 rush (Kansas)
29	J. Crawford rush (Missouri) Shorts pass from Howard (Missouri) White pass from Howard (Texas) Crawford rush (Oklahoma) Shell pass from Howard (TCU) Shorts pass from Howard (Texas Tech) Crawford rush (Kansas) Gibson pass from Howard (BYU) Howard rush (Miami) McKoy rush (TCU) Shorts pass from Howard (Texas) Shorts pass from Howard (Mismi) White pass from Howard (Missouri) Gibson rush (Kansas)
29	J. Crawford rush (Missouri) Shorts pass from Howard (Missouri) White pass from Howard (Texas) Crawford rush (Oklahoma) Shell pass from Howard (TCU) Shorts pass from Howard (Texas Tech) Crawford rush (Kansas) Gibson pass from Howard (BYU) Howard rush (Miami) McKoy rush (TCU) Shorts pass from Howard (Texas) Shorts pass from Howard (Missouri) White pass from Howard (Missouri) Gibson rush (Kansas) Pettaway pass from Howard (Iowa State) Crawford 25 rush (Kansas) Shorts pass from Howard (Missouri)
29	J. Crawford rush (Missouri) Shorts pass from Howard (Missouri) White pass from Howard (Texas) Crawford rush (Oklahoma) Shell pass from Howard (TCU) Shorts pass from Howard (Texas Tech) Crawford rush (Kansas) Gibson pass from Howard (BYU) Howard rush (Miami) McKoy rush (TCU) Shorts pass from Howard (Missouri) Shorts pass from Howard (Missouri) Gibson rush (Kansas) Pettaway pass from Howard (Iowa State) Crawford 25 rush (Kansas) Shorts pass from Howard (Missouri) White pass from Howard (Missouri) McKoy rush (Kansas) White pass from Howard (TCU) McKoy rush (Kansas) Howard rush (Miami)
29	J. Crawford rush (Missouri) Shorts pass from Howard (Missouri) White pass from Howard (Texas) Crawford rush (Oklahoma) Shell pass from Howard (Texas Tech) Crawford rush (Kansas) Gibson pass from Howard (BYU) Howard rush (Miami) McKoy rush (TCU) Shorts pass from Howard (Mismi) White pass from Howard (Missouri) Gibson rush (Kansas) Pettaway pass from Howard (Iowa State) Crawford 25 rush (Kansas) Shorts pass from Howard (Missouri) White pass from Howard (Missouri) McKoy rush (TCU) McKoy rush (Kansas) Shorts pass from Howard (Iowa State) McKoy rush (Kansas) Shorts pass from Howard (Missouri) White pass from Howard (Missouri) McKoy rush (Kansas) Howard rush (Miami) Shell rush (Missouri)
29	J. Crawford rush (Missouri) Shorts pass from Howard (Missouri) White pass from Howard (Texas) Crawford rush (Oklahoma) Shell pass from Howard (TCU) Shorts pass from Howard (Texas Tech) Crawford rush (Kansas) Gibson pass from Howard (BYU) Howard rush (Miami) McKoy rush (TCU) Shorts pass from Howard (Missouri) White pass from Howard (Missouri) Gibson rush (Kansas) Pettaway pass from Howard (Iowa State) Crawford 25 rush (Kansas) Shorts pass from Howard (Missouri) White pass from Howard (Missouri) McKoy rush (Kansas) Shorts pass from Howard (Iowa State) McKoy rush (Kansas) Shorts pass from Howard (Missouri) White pass from Howard (Missouri) Shell rush (Missouri) Gibson pass from Howard (Texas)
29	J. Crawford rush (Missouri) Shorts pass from Howard (Missouri) White pass from Howard (Texas) Crawford rush (Oklahoma) Shell pass from Howard (TCU) Shorts pass from Howard (Texas Tech) Crawford rush (Kansas) Gibson pass from Howard (BYU) Howard rush (Miami) McKoy rush (TCU) Shorts pass from Howard (Texas) Shorts pass from Howard (Missouri) Gibson rush (Kansas) Pettaway pass from Howard (Missouri) White pass from Howard (TCU) McKoy rush (Kansas) Howard rush (Missouri) Shell rush (Missouri) Gibson pass from Howard (Texas) Pettaway rush (Iowa State)
29	J. Crawford rush (Missouri) Shorts pass from Howard (Missouri) White pass from Howard (Texas) Crawford rush (Oklahoma) Shell pass from Howard (TCU) Shorts pass from Howard (Texas Tech) Crawford rush (Kansas) Gibson pass from Howard (BYU) Howard rush (Miami) McKoy rush (TCU) Shorts pass from Howard (Miami) White pass from Howard (Missouri) Gibson rush (Kansas) Pettaway pass from Howard (Missouri) White pass from Howard (TCU) McKoy rush (Kansas) Howard rush (Missouri) Shell rush (Missouri) Gibson pass from Howard (Texas) Pettaway rush (Iowa State) Pettaway rush (Iowa State)
29	J. Crawford rush (Missouri) Shorts pass from Howard (Missouri) White pass from Howard (Texas) Crawford rush (Oklahoma) Shell pass from Howard (TCU) Shorts pass from Howard (Texas Tech) Crawford rush (Kansas) Gibson pass from Howard (BYU) Howard rush (Miami) McKoy rush (TCU) Shorts pass from Howard (Miami) White pass from Howard (Missouri) Gibson rush (Kansas) Pettaway pass from Howard (Missouri) White pass from Howard (Missouri) White pass from Howard (Missouri) McKoy rush (Kansas) Shorts pass from Howard (Missouri) White pass from Howard (Missouri) White pass from Howard (TCU) McKoy rush (Kansas) Howard rush (Miami) Shell rush (Missouri) Gibson pass from Howard (Texas) Pettaway rush (Iowa State) Pettaway rush (Iowa State) Shorts pass from Howard (Iowa State)
29	J. Crawford rush (Missouri) Shorts pass from Howard (Missouri) White pass from Howard (Texas) Crawford rush (Oklahoma) Shell pass from Howard (TCU) Shorts pass from Howard (Texas Tech) Crawford rush (Kansas) Gibson pass from Howard (BYU) Howard rush (Miami) McKoy rush (TCU) Shorts pass from Howard (Miami) White pass from Howard (Missouri) Gibson rush (Kansas) Pettaway pass from Howard (Missouri) White pass from Howard (Missouri) McKoy rush (TCU) Shorts pass from Howard (Missouri) Mite pass from Howard (Missouri) White pass from Howard (Missouri) White pass from Howard (Missouri) McKoy rush (Kansas) Howard rush (Miami) Shell rush (Missouri) Gibson pass from Howard (Texas) Pettaway rush (Iowa State) Pettaway rush (Iowa State) Shorts pass from Howard (Iowa State) Shorts pass from Howard (Iowa State) Shell pass from Howard (Missouri)
29	J. Crawford rush (Missouri) Shorts pass from Howard (Missouri) White pass from Howard (Texas) Crawford rush (Oklahoma) Shell pass from Howard (TCU) Shorts pass from Howard (Texas Tech) Crawford rush (Kansas) Gibson pass from Howard (BYU) Howard rush (Miami) McKoy rush (TCU) Shorts pass from Howard (Mismi) White pass from Howard (Miami) White pass from Howard (Missouri) Gibson rush (Kansas) Pettaway pass from Howard (Missouri) White pass from Howard (Missouri) White pass from Howard (Missouri) McKoy rush (Kansas) Shorts pass from Howard (Missouri) White pass from Howard (Missouri) White pass from Howard (TCU) McKoy rush (Kansas) Howard rush (Miami) Shell rush (Missouri) Gibson pass from Howard (Texas) Pettaway rush (Iowa State) Pettaway rush (Iowa State) Shorts pass from Howard (Missouri) Shell pass from Howard (Missouri) Shell pass from Howard (Missouri) Shell pass from Howard (Missouri)
29	J. Crawford rush (Missouri) Shorts pass from Howard (Missouri) White pass from Howard (Texas) Crawford rush (Oklahoma) Shell pass from Howard (TCU) Shorts pass from Howard (Texas Tech) Crawford rush (Kansas) Gibson pass from Howard (BYU) Howard rush (Miami) McKoy rush (TCU) Shorts pass from Howard (Missouri) Gibson rush (Kansas) Pettaway pass from Howard (Missouri) Crawford 25 rush (Kansas) Shorts pass from Howard (Missouri) White pass from Howard (Missouri) White pass from Howard (Missouri) McKoy rush (Kansas) Shorts pass from Howard (Missouri) White pass from Howard (TCU) McKoy rush (Kansas) Howard rush (Miami) Shell rush (Missouri) Gibson pass from Howard (Texas) Pettaway rush (Iowa State) Pettaway rush (Iowa State) Shorts pass from Howard (Missouri) Shell pass from Howard (Missouri) Shorts pass from Howard (YSU)
29	J. Crawford rush (Missouri) Shorts pass from Howard (Missouri) White pass from Howard (Texas) Crawford rush (Oklahoma) Shell pass from Howard (TCU) Shorts pass from Howard (Texas Tech) Crawford rush (Kansas) Gibson pass from Howard (BYU) Howard rush (Miami) McKoy rush (TCU) Shorts pass from Howard (Mismi) White pass from Howard (Miami) White pass from Howard (Missouri) Gibson rush (Kansas) Pettaway pass from Howard (Missouri) White pass from Howard (Missouri) White pass from Howard (Missouri) McKoy rush (Kansas) Shorts pass from Howard (Missouri) White pass from Howard (Missouri) White pass from Howard (TCU) McKoy rush (Kansas) Howard rush (Miami) Shell rush (Missouri) Gibson pass from Howard (Texas) Pettaway rush (Iowa State) Pettaway rush (Iowa State) Shorts pass from Howard (Missouri) Shell pass from Howard (Missouri) Shell pass from Howard (Missouri) Shell pass from Howard (Missouri)
29	J. Crawford rush (Missouri) Shorts pass from Howard (Missouri) White pass from Howard (Texas) Crawford rush (Oklahoma) Shell pass from Howard (TCU) Shorts pass from Howard (Texas Tech) Crawford rush (Kansas) Gibson pass from Howard (BYU) Howard rush (Miami) McKoy rush (TCU) Shorts pass from Howard (Missouri) Shorts pass from Howard (Missouri) Gibson rush (Kansas) Pettaway pass from Howard (Missouri) White pass from Howard (TCU) McKoy rush (Kansas) Howard rush (Missouri) Shell rush (Missouri) Gibson pass from Howard (Iowa State) Pettaway rush (Iowa State) Pettaway rush (Iowa State) Shorts pass from Howard (Missouri) Shell pass from Howard (Missouri) Shorts pass from Howard (Missouri) Shorts pass from Howard (TCU) McKoy rush (YSU) McKoy rush (YSU) McKoy rush (Kansas) Shorts pass from Howard (Kansas)
29	J. Crawford rush (Missouri) Shorts pass from Howard (Missouri) White pass from Howard (Texas) Crawford rush (Oklahoma) Shell pass from Howard (Texas Tech) Crawford rush (Kansas) Gibson pass from Howard (BYU) Howard rush (Miami) McKoy rush (TCU) Shorts pass from Howard (Miami) McKoy rush (TCU) Shorts pass from Howard (Missouri) Gibson rush (Kansas) Pettaway pass from Howard (Missouri) White pass from Howard (Missouri) McKoy rush (Kansas) Shorts pass from Howard (Missouri) White pass from Howard (Missouri) McKoy rush (Kansas) Shorts pass from Howard (Missouri) McKoy rush (Kansas) Howard rush (Missouri) Shell rush (Missouri) Gibson pass from Howard (Texas) Pettaway rush (Iowa State) Pettaway rush (Iowa State) Shorts pass from Howard (Missouri) Shorts pass from Howard (Kansas) Shorts pass from Howard (TCU) McKoy rush (XSU) McKoy rush (XSU) McKoy rush (XSU) McKoy rush (XSU) Shorts pass from Howard (TCU) Howard 22 rush (Kansas) Shorts pass from Howard (Kansas) Shorts pass from Howard (Kansas)
29	J. Crawford rush (Missouri) Shorts pass from Howard (Missouri) White pass from Howard (Texas) Crawford rush (Oklahoma) Shell pass from Howard (TCU) Shorts pass from Howard (Texas Tech) Crawford rush (Kansas) Gibson pass from Howard (BYU) Howard rush (Miami) McKoy rush (TCU) Shorts pass from Howard (Missouri) Shorts pass from Howard (Missouri) Gibson rush (Kansas) Pettaway pass from Howard (Missouri) White pass from Howard (TCU) McKoy rush (Kansas) Howard rush (Missouri) Shell rush (Missouri) Gibson pass from Howard (Iowa State) Pettaway rush (Iowa State) Pettaway rush (Iowa State) Shorts pass from Howard (Missouri) Shell pass from Howard (Missouri) Shorts pass from Howard (Missouri) Shorts pass from Howard (TCU) McKoy rush (YSU) McKoy rush (YSU) McKoy rush (Kansas) Shorts pass from Howard (Kansas)

	Crawford rush (Kansas State)
21	Shorts pass from Howard (Kansas)
	Howard rush (Missouri)
20	Shell rush (Missouri)
	Mathis pass from Howard (Missouri)
	Shorts pass from Howard (YSU)
	Shorts pass from Howard (Trexas Tech)
	Howard rush (Texas Tech)
20	White pass from Howard (Texas Tech)
20	Shell rush (TCU)
	White pass from Howard (Oklahoma St.)
	Crawford rush (Oklahoma St.)
20	Durante rush (Oklahoma St.)
	Durante pass from Howard (Oklahoma)
20	Shorts pass from Howard (Miami)
B	
DEFENSE	
54/TD	Douglas interception return (BYU)
	Douglas interception return (TCU)
CDECIAL TEAMO	
SPECIAL TEAMS	
51	Gibson kickoff return (Kansas)
50/FG	Molina field goal (Baylor)
44/FG	Molina field goal (Texas)
	Molina field goal (Kansas)
38/FG	Molina field goal (Kansas) Molina field goal (TCU)
38/FG37/FG	Molina field goal (Kansas) Molina field goal (TCU) Lambert field goal (Kansas State)
38/FG 37/FG 36/FG	Molina field goal (Kansas) Molina field goal (TCU) Lambert field goal (Kansas State) Molina field goal (Oklahoma St.)
38/FG	
38/FG	Molina field goal (Kansas) Molina field goal (TCU) Lambert field goal (Kansas State) Molina field goal (Oklahoma St.) Gibson kickoff return (BYU) Molina field goal (Kansas) Gibson kickoff return (Missouri) Molina field goal (Missouri) Molina field goal (YSU) Gibson kickoff return (TCU)
38/FG	Molina field goal (Kansas) Molina field goal (TCU) Lambert field goal (Kansas State) Molina field goal (Oklahoma St.) Gibson kickoff return (BYU) Molina field goal (Kansas) Gibson kickoff return (Missouri) Molina field goal (Texas Tech) Molina field goal (Missouri) Molina field goal (Missouri) Gibson kickoff return (TCU) Gibson kickoff return (Missouri)
38/FG	Molina field goal (Kansas) Molina field goal (TCU) Lambert field goal (Kansas State) Molina field goal (Oklahoma St.) Gibson kickoff return (BYU) Molina field goal (Kansas) Gibson kickoff return (Missouri) Molina field goal (Texas Tech) Molina field goal (Missouri) Molina field goal (Missouri) Gibson kickoff return (TCU) Gibson kickoff return (Missouri) Gibson kickoff return (Missouri) Gibson kickoff return (BYU)
38/FG	Molina field goal (Kansas) Molina field goal (TCU) Lambert field goal (Kansas State) Molina field goal (Oklahoma St.) Gibson kickoff return (BYU) Molina field goal (Kansas) Gibson kickoff return (Missouri) Molina field goal (Texas Tech) Molina field goal (Missouri) Molina field goal (Missouri) Gibson kickoff return (TCU) Gibson kickoff return (Missouri) Gibson kickoff return (BYU) Gibson kickoff return (Kansas)
38/FG	Molina field goal (Kansas) Molina field goal (TCU) Lambert field goal (Kansas State) Molina field goal (Oklahoma St.) Gibson kickoff return (BYU) Molina field goal (Kansas) Gibson kickoff return (Missouri) Molina field goal (Texas Tech) Molina field goal (Missouri) Molina field goal (Missouri) Gibson kickoff return (TCU) Gibson kickoff return (Missouri) Gibson kickoff return (Missouri) Gibson kickoff return (Kansas) Gibson Kickoff return (Kansas)
38/FG	Molina field goal (Kansas) Molina field goal (TCU) Lambert field goal (Kansas State) Molina field goal (Kansas State) Molina field goal (Oklahoma St.) Gibson kickoff return (Missouri) Molina field goal (Kansas) Gibson kickoff return (Missouri) Molina field goal (Missouri) Molina field goal (Missouri) Gibson kickoff return (TCU) Gibson kickoff return (Missouri) Gibson kickoff return (BYU) Gibson kickoff return (Kansas) Gibson Kickoff return (Oklahoma St.) Molina field goal(Missouri)
38/FG	Molina field goal (Kansas) Molina field goal (TCU) Lambert field goal (Kansas State) Molina field goal (Oklahoma St.) Gibson kickoff return (BYU) Molina field goal (Kansas) Gibson kickoff return (Missouri) Molina field goal (Texas Tech) Molina field goal (Missouri) Molina field goal (Missouri) Gibson kickoff return (TCU) Gibson kickoff return (Missouri) Gibson kickoff return (BYU) Gibson kickoff return (BYU) Gibson kickoff return (Oklahoma St.) Molina field goal (Missouri) Molina field goal (Missouri)
38/FG	Molina field goal (Kansas) Molina field goal (TCU) Lambert field goal (Kansas State) Molina field goal (Oklahoma St.) Gibson kickoff return (BYU) Molina field goal (Kansas) Gibson kickoff return (Missouri) Molina field goal (Texas Tech) Molina field goal (Missouri) Molina field goal (Missouri) Gibson kickoff return (TCU) Gibson kickoff return (Missouri) Gibson kickoff return (BYU) Gibson kickoff return (Kansas) Gibson Kickoff return (Oklahoma St.) Molina field goal (TCU) Gibson kickoff return (Oklahoma)
38/FG	Molina field goal (Kansas) Molina field goal (TCU) Lambert field goal (Kansas State) Molina field goal (Oklahoma St.) Gibson kickoff return (BYU) Molina field goal (Kansas) Gibson kickoff return (Missouri) Molina field goal (Texas Tech) Molina field goal (Missouri) Molina field goal (Missouri) Molina field goal (YSU) Gibson kickoff return (TCU) Gibson kickoff return (Missouri) Gibson kickoff return (Fansas) Gibson Kickoff return (Oklahoma St.) Molina field goal (TCU) Gibson kickoff return (Oklahoma) Molina field goal (TCU) Gibson kickoff return (Oklahoma) Gibson kickoff return (Oklahoma)
38/FG	Molina field goal (Kansas) Molina field goal (TCU) Lambert field goal (Kansas State) Molina field goal (Oklahoma St.) Gibson kickoff return (BYU) Molina field goal (Kansas) Gibson kickoff return (Missouri) Molina field goal (Texas Tech) Molina field goal (Missouri) Molina field goal (Missouri) Molina field goal (Missouri) Gibson kickoff return (TCU) Gibson kickoff return (Missouri) Gibson kickoff return (Kansas) Gibson kickoff return (Oklahoma St.) Molina field goal (Missouri) Molina field goal (TCU) Gibson kickoff return (Oklahoma) Gibson kickoff return (Texas Tech) Gibson kickoff return (Texas Tech)
38/FG	Molina field goal (Kansas) Molina field goal (TCU) Lambert field goal (Kansas State) Molina field goal (Oklahoma St.) Gibson kickoff return (BYU) Molina field goal (Kansas) Gibson kickoff return (Missouri) Molina field goal (Texas Tech) Molina field goal (Missouri) Molina field goal (Missouri) Molina field goal (Missouri) Gibson kickoff return (TCU) Gibson kickoff return (Missouri) Gibson kickoff return (Kansas) Gibson kickoff return (Oklahoma St.) Molina field goal (TCU) Gibson kickoff return (Oklahoma) Molina field goal (TCU) Gibson kickoff return (Oklahoma) Gibson kickoff return (Oklahoma) Gibson kickoff return (Oklahoma) Gibson kickoff return (Oklahoma)
38/FG	Molina field goal (Kansas) Molina field goal (TCU) Lambert field goal (Kansas State) Molina field goal (Oklahoma St.) Gibson kickoff return (BYU) Molina field goal (Kansas) Gibson kickoff return (Missouri) Molina field goal (Texas Tech) Molina field goal (Missouri) Molina field goal (Missouri) Molina field goal (Missouri) Gibson kickoff return (TCU) Gibson kickoff return (Missouri) Gibson kickoff return (Kansas) Gibson Kickoff return (Oklahoma St.) Molina field goal (TCU) Gibson kickoff return (Oklahoma) Gibson kickoff return (Texas Tech) Gibson kickoff return (Oklahoma) Gibson kickoff return (Oklahoma) Gibson kickoff return (Texas Tech) Gibson kickoff return (TCU) Molina field goal (Texas Tech)
38/FG	Molina field goal (Kansas) Molina field goal (TCU) Lambert field goal (Kansas State) Molina field goal (Oklahoma St.) Gibson kickoff return (BYU) Molina field goal (Kansas State) Molina field goal (Kansas) Gibson kickoff return (Missouri) Molina field goal (Texas Tech) Molina field goal (Missouri) Molina field goal (Missouri) Gibson kickoff return (TCU) Gibson kickoff return (BYU) Gibson kickoff return (Kansas) Gibson Kickoff return (Oklahoma St.) Molina field goal (Missouri) Molina field goal (TCU) Gibson kickoff return (Oklahoma) Gibson kickoff return (Texas Tech) Gibson kickoff return (Oklahoma) Gibson kickoff return (TCU) Molina field goal (Texas Tech) Molina field goal (Texas Tech) Molina field goal (Missouri)
38/FG	Molina field goal (Kansas) Molina field goal (TCU) Lambert field goal (Kansas State) Molina field goal (Kansas State) Molina field goal (Oklahoma St.) Gibson kickoff return (BYU) Molina field goal (Kansas) Gibson kickoff return (Missouri) Molina field goal (Missouri) Molina field goal (Missouri) Molina field goal (Missouri) Gibson kickoff return (Missouri) Gibson kickoff return (Missouri) Gibson kickoff return (Kansas) Gibson kickoff return (Kansas) Gibson kickoff return (Kansas) Molina field goal (Missouri) Molina field goal (TCU) Gibson kickoff return (Oklahoma) Gibson kickoff return (Oklahoma) Gibson kickoff return (Oklahoma) Gibson kickoff return (Oklahoma) Gibson kickoff return (TCU) Molina field goal (Texas Tech) Molina field goal (Missouri) Jennings kickoff return (YSU)
38/FG	Molina field goal (Kansas) Molina field goal (TCU) Lambert field goal (Kansas State) Molina field goal (Kansas State) Molina field goal (Oklahoma St.) Gibson kickoff return (BYU) Molina field goal (Kansas) Gibson kickoff return (Missouri) Molina field goal (Missouri) Molina field goal (Missouri) Molina field goal (Missouri) Gibson kickoff return (Missouri) Gibson kickoff return (Missouri) Gibson kickoff return (Missouri) Molina field goal (Missouri) Gibson kickoff return (Kansas) Gibson kickoff return (Kansas) Gibson kickoff return (Oklahoma St.) Molina field goal (Missouri) Gibson kickoff return (Oklahoma) Gibson kickoff return (Oklahoma) Gibson kickoff return (Oklahoma) Gibson kickoff return (TCU) Molina field goal (Texas Tech) Molina field goal (Missouri) Jennings kickoff return (YSU) Molina field goal (Oklahoma St.)
38/FG	Molina field goal (Kansas) Molina field goal (TCU) Lambert field goal (Kansas State) Molina field goal (Oklahoma St.) Gibson kickoff return (BYU) Molina field goal (Kansas) Gibson kickoff return (Missouri) Molina field goal (Texas Tech) Molina field goal (Missouri) Molina field goal (Missouri) Molina field goal (Missouri) Gibson kickoff return (TCU) Gibson kickoff return (Missouri) Gibson kickoff return (Kansas) Gibson kickoff return (Kansas) Molina field goal(Missouri) Molina field goal (Missouri) Molina field goal (TCU) Gibson kickoff return (Oklahoma) Gibson kickoff return (Oklahoma) Gibson kickoff return (Texas Tech) Gibson kickoff return (Oklahoma)
38/FG	Molina field goal (Kansas) Molina field goal (TCU) Lambert field goal (Kansas State) Molina field goal (Oklahoma St.) Gibson kickoff return (BYU) Molina field goal (Kansas) Gibson kickoff return (Missouri) Molina field goal (Texas Tech) Molina field goal (Missouri) Molina field goal (Missouri) Molina field goal (Missouri) Gibson kickoff return (TCU) Gibson kickoff return (Missouri) Gibson kickoff return (Missouri) Molina field goal (Missouri) Gibson kickoff return (BYU) Gibson kickoff return (Oklahoma St.) Molina field goal (Missouri) Molina field goal (TCU) Gibson kickoff return (Oklahoma) Gibson kickoff return (Oklahoma) Gibson kickoff return (Oklahoma) Gibson kickoff return (Oklahoma) Gibson kickoff return (TCU) Molina field goal (Texas Tech) Molina field goal (Missouri) Jennings kickoff return (YSU) Molina field goal (Oklahoma St.) Gibson kickoff return (Baylor)
38/FG	Molina field goal (Kansas) Molina field goal (TCU) Lambert field goal (Kansas State) Molina field goal (Oklahoma St.) Gibson kickoff return (BYU) Molina field goal (Kansas) Gibson kickoff return (Missouri) Molina field goal (Texas Tech) Molina field goal (Missouri) Molina field goal (Missouri) Molina field goal (Missouri) Gibson kickoff return (TCU) Gibson kickoff return (Missouri) Gibson kickoff return (Kansas) Gibson kickoff return (Kansas) Molina field goal(Missouri) Molina field goal (Missouri) Molina field goal (TCU) Gibson kickoff return (Oklahoma) Gibson kickoff return (Oklahoma) Gibson kickoff return (Texas Tech) Gibson kickoff return (Oklahoma)

20. Gibson kickoff return (BYU)
20. Gibson kickoff return (Texas)



WEST VIRGINIA OPPONENT'S 20-YARD PLAYS IN 2016

OFFENSE	
75/TD	Westbrook pass from Mayfield (Oklahoma)
74/TD	Bailey pass from Davis (YSU)
	Lazard pass from Park (Iowa State)
60/TD	
51/TD	
46	Montgomery rush (lowa State)
45/TD	Taylor pass from Stanley (Kansas)
	Zamora 43 pass from Smith (Baylor) Moore pass from Lock (Missouri)
	Barbel pass from Cozart (Kansas)
41	Deshaunte 41 pass from Park (Iowa State)
	Zunica pass from Sims (Kansas)
	Platt pass from Smith (Baylor)
37	Burton pass from Ertz (Kansas State)Sadler pass from Mahomes (Texas Tech)
34	
33	Washington pass from Rudolph (Oklahoma St.)
32	Sims pass from Cozart (Kansas)
	Foreman rush (Texas)Leonard 32 pass from Buechele (Texas)
30	
29	Kurtz pass from Hill (BYU)
29	Leonard pass from Buechele (Texas)
28	Giles pass from Mahomes (Texas Tech) Leonard pass from Buechele (Texas)
	Hill rush (BYU)
27	Williams pass from Hill (TCU)
	Black pass from Lock (Missouri)
	Heath pass from Ertz (Kansas State)
	Ryen pass from Park (Iowa State)Berrios pass from Kaaya (Miami)
	Black pass from Lock (Missouri)
25	Juergens pass from Hill (BYU)
	Westbrook pass from Mayfield (Oklahoma)
	Deshaunte pass from Park (Iowa State)
23	Kurtz pass from Hill (BYU)
23	Jarwin pass from Rudolph (Oklahoma St.)
	Buechele rush (Texas)
	Njoku pass from Kaaya (Miami) Collins pass from Lock (Missouri)
	Scott pass from Davis (YSU)
22	Daley pass from Park (Iowa State)
22	Chandler pass from Park (Iowa State)
	Zanders rush (Missouri)
21	Scott pass from Davis (YSU)Juergens pass from Hill (BYU)
	Foreman rush (Texas)
	Mixon rush (Oklahoma)
	Perine rush (Oklahoma)
20	Ertz rush (Kansas State)
20	Giles pass from Mahomes (Texas Tech) Washington pass from Rudolph (Oklahoma St.)
	Johnson pass from Buechele (Texas)
20	Johnson pass from Buechele (Texas)
20	Mixon rush (Oklahoma)
20	Atkinson pass from Smith (Baylor)

SPECIAL TEAMS

97/TD	Nwangwu kickoff return (Iowa State)
58	
50	Aleva kickoff return (BYU)
46	Davis kickoff return (Texas Tech)
42/FG	
41	
40/FG	Netten field goal (lowa State)
39	Towsend kickoff return (YSU)
37/FG	McCrane field goal (Kansas State)
32/FG	Grogan field goal (Oklahoma St.)
32/FG	Netten field goal (lowa State)
31/FG	McCrane field goal (Kansas State)
31/FG	Netten field goal (lowa State)
30	Pringle kickoff return (Kansas State)
30	Gray kickoff return (TCU)
30/FG	Hatfield field goal (TCU
30	Gray kickoff return (TCU)
30	
30/FG	Badgley field goal (Miami)
28	
28/FG	
27/FG	
27	Ryen punt return (Iowa State)
25	
25/FG	
25/FG	
25	
24/FG	
24	
24	
24	
23	
23	Nicholson kickoff return (Baylor)
22/FG	
22/FG	
22/FG	Grogan field goal (Oklahoma St.)
22	
21	
21	
20	
20	Lewis kickoff return (Miami)



80/TD	Evans interception return (Oklahoma)
	Richards interception return (Oklahoma St.)
36	Henry interception return (Oklahoma St.)
20	Pau'u interception return (BYU)







WEST VIRGINIA'S 2016 SCORING DRIVES

Opponent	Plays	Yds	Time	Result
Missouri	11	60	4:59	Molina 19 FG
<u>Missouri</u>	9	88	2:50	Shell 23 rush
<u>Missouri</u>	10	67	3:25	Molina 26 FG
Missouri	8	70	2:19	J. Crawford 1 rush
Missouri	12	67	4:41	Molina 21 FG
Missouri	9	60	3:21	Molina 33 FG
YSU	8	80	2:43	White 53 pass from Howard
YSU	6	86	2:09	Gibson 54 pass from Howard
YSU	9	86	3:05	Shorts 11 pass from Howard
YSU YSU	14 1	65 57	4:42	Molina 32 FG Gibson 57 pass from Howard
YSU	7	75	0:09 3:07	McKov 21 pass from Howard
BYU	13	88	5:38	Shell 6 rush
BYU	12	86	4:27	Shell 2 rush
BYU	0	0	0:00	Douglas 54 interception return
BYU	4	59	1:30	Howard 5 rush
BYU	12	99	4:18	Shorts 9 pass from Howard
Kansas State	9	55	3:36	Lambert 37 FG
Kansas State	8	73	3:08	Crawford 1 rush
Kansas State	9	57	2:07	Durante 7 pass from Howard
Texas Tech	9	91	2:59	Crawford 10 rush
Texas Tech	7	58	1:34	Molina 34 FG
Texas Tech	10	89	4:05	Crawford 5 pass from Howard
Texas Tech	7	72	1:56	Howard 8 rush
Texas Tech	11	70	4:00	Molina 22 FG
Texas Tech	8	83	2:58	Howard 1 rush
Texas Tech	3	32	1:21	Shell 14 rush
Texas Tech	10	75	5:57	Shell 3 rush
TCU	3	17	0:56	Shorts 10 pass from Howard
TCU	3	<u>58</u>	0:57	Gibson 22 pass from Howard
TCU	5	67	1:45	Jennings 11 pass from Howard
TCU	15	<u>54</u>	7:36	Molina 38 FG
TCU	11	<u>67</u>	5:17	While 16 pass from Howard
TCU Oklahama St	10	<u>75</u>	5:51	Molina 26 FG
Oklahoma St. Oklahoma St.	11 12	<u>56</u> 75	4:03 4:57	Molina 36 FG Gibson 19 pass from Howard
Oklahoma St.	9	75 75	2:18	Howard 12 rush
Oklahoma St.	10	79 79	4:14	Molina 21 FG
Kansas	6	57	1:41	Molina 35 FG
Kansas	5	77	1:37	Howard 22 rush
Kansas	4	52	1:13	Howard 33 rush
Kansas	7	72	2:55	Shorts 7 pass from Howard
Kansas	5	56	0:52	Gibson 19 pass from Howard
Kansas	4	65	1:20	Crawford 27 rush
Kansas	5	67	2:11	Gibson 32 pass from Howard
Kansas	6	23	1:43	Molina 39 FG
Texas	13	48	4:39	Molina 44 FG
Texas	9	66	2:51	McKoy 8 rush
<u>Texas</u>	6	<u>70</u>	1:44	White 29 pass from Howard
Texas	14	<u>79</u>	5:34	McKoy 3 rush
Oklahoma	<u>6</u>	60	1:13	Durante 20 pass from Howard
Oklahoma	5	63	1:37	Howard 6 rush
Oklahoma	4	<u>79</u>	0:56	Howard 9 rush
Oklahoma Iswa Otata	7	85	2:24	White 37 pass from Howard
lowa State	74	49	2:15	White 34 pass from Howard
lowa State	4	54 61	1:14 1:36	McKoy 3 rush Simms pass from Howard
lowa State	2			Gibson 71 pass from Howard
lowa State Iowa State	8	80 86	0:38 3:24	Pettaway 4 rush
lowa State	7	88	3:03	Gibson 40 pass from Howard
lowa State	5	47	2:14	Wesco 6 pass from Howard
Baylor	10	27	3:56	Molina 50 FG
Baylor	15	78	5:05	Shorts 4 pass from Howard
Baylor	5	80	1:10	Jennings 58 pass from Howard
Baylor	4	12	1:00	Howard 1 rush
Miami	4	39	1:02	McKov 6 rush
Miami	9	75	3:14	Howard 4 rush

WEST VIRGINIA OPPONENT'S 2016 SCORING DRIVES

Opponent	Plays	Yds	Time	Result
Missouri	9	68	2:30	McCann 24 FG
Missouri	10	80	2:01	Black 8 pass from Lock
YSU	9	72	4:21	Ruiz 1 rush
YSU	3	80	1:17	Bailey 74 pass from Davis
YSU	9	57	3:18	Hosick 15 rush
BYU	12	78	6:33	Juergens 25 pass from Hill
BYU	5	55	1:39	Almond 22 FG
BYU	10	43	2:14	Almond 25 FG
BYU	8	57	4:08	Williams 7 rush
BYU	8	67	2:01	
BYU	9			Williams 3 rush
		<u>79</u>	2:01	Laulu-Pututau 18 pass form Hill
Kansas State	7	48	2:43	Ertz 2 rush
Kansas State	9	49	3:46	McCrane 37 FG
Kansas State	11	83	5:25	McCrane 31 FG
Kansas State	9	37	4:38	McCrane 22 FG
Texas Tech	9	74	2:59	Giles 44 pass from Mahomes
Texas Tech	10	51	4:56	Hatfield FG
Texas Tech	8	48	2:11	Giles 16 pass from Shimonek
TCU	11	62	5:22	Hatfield 30 FG
TCU	12	76	5:14	Austin 11 pass from Hill
Oklahoma St.	8	49	3:55	Grogan 32 FG
Oklahoma St.	10	71	3:22	Grogan 25 FG
Oklahoma St.	2	13	0:41	Lacy 5 pass from Rudolph
Oklahoma St.	15	78	5:01	McCleskev 3 pass from Rudolph
Oklahoma St.	3	9	1:18	Rudolph 2 rush
Oklahoma St.	9	67	3:43	Lacv 7 pass from Rudolph
Oklahoma St.	4	4	2:38	Grogan 22 FG
Kansas	5	29	1:37	Kinner 2 rush
Kansas	7	74	2:33	Taylor 45 pass from Stanley
Kansas	4	80	1:03	Sims 11 pass from Stanley
Texas	12	65	2:59	Domingue 27 FG
	5			
<u>Texas</u>		<u>58</u>	1:44	Buechele 10 rush
<u>Texas</u>	21	84	6:48	Domingue 19 FG
Texas	9	80	2:12	Johnson 20 pass from Buechele
Oklahoma	6	<u>34</u>	2:50	Perine 2 rush
Oklahoma	3	77	0:54	Westbrook 75 pass from Mayfield
Oklahoma	9	78	3:52	Mead 5 pass from Mayfield
<u>Oklahoma</u>	8	96	3:49	Mixon 5 rush
<u>Oklahoma</u>	11	97	5:46	Perine 9 rush
<u>Oklahoma</u>	0	0	0:00	Evans 80 interception return
<u>Oklahoma</u>	11	65	5:21	Mayfield 1 rush
Oklahoma	5	28	2:58	Mayfield 1 rush
Iowa State	6	27	1:56	Netten 40 FG
Iowa State	0	0	0:00	Nwangwu 97 kickoff return
Iowa State	7	79	2:03	Netten 28 FG
Iowa State	10	55	3:29	Netten 32 FG
Iowa State	9	56	3:04	Netten 31 FG
Baylor	7	75	2:29	Williams 9 rush
Baylor	2	71	0:18	Cannon 60 pass from Smith
Baylor	6	86	1:31	Zamora 43 pass from Smith
Miami	1	51	0:14	Richards 51 pass from Kaava
Miami	6	59	2:18	Lewis 3 pass from Kaaya
	5			
Miami Miami		<u>70</u>	0:52	Berrios 26 pass from Kaaya
Miami Miami	8	<u>75</u>	3:56	Njoku 23 pass from Kaaya
Miami	10	47	3:24	Badgley 30 FG





GAME 1: WEST VIRGINIA 26, MISSOURI 11

MORGANTOWN, W.Va. (Sept. 3, 2016) - West Virginia opened the 2016 season with a solid 26-11 victory the SEC's Missouri, in front of 60,125 fans at Milan Puskar Stadium.

A beautiful Labor Day Saturday, with an 81 degree temperature, provided the setting for the start of the 125th year of West Virginia football. Festivities for the day included the retirement of Bruce Bosley's No. 77, recognition of WVU's five Olympic medalists from the 2016 Rio games, including Gold medalist Ginny Thrasher and the wearing of a special helmet logo celebrating the 125th year.

The Mountaineers wasted little time in setting the tone for the game and sending the home folks away happy. Racking up 10 first-guarter points and the game's first 13 points, West Virginia grabbed the lead and never reliniqushed it.

At the 5:41 mark of the first quarter, redshirt junior Mike Molina kicked the first field goal of his career, a 19-yarder that started the scoring for the season, giving WVU a 3-0 lead.

Before the end of the quarter, senior tailback Rushel Shell III finished off a nine-play 88-yard drive with a 23-yard run, giving WVU its first touchdown of 2016 and a 10-0 advantage.

In the second quarter, Molina added his second field goal, this time from 26 yards, to give West Virginia a 13-0 cushion. Missouri did strike before the half ended as Tucker McCann's 24-yard field goal finished off a nine-play, 68-yard drive and provided the Tigers their first points of the season.

Leading 13-3 at the half, West Virginia started the third quarter strong and essentially put the game away by outscoring the Tigers 10-0 in the

The opening possession of the third quarter saw the Mountaineers turn in an eight-play, 70-yard scoring drive, which was finished off by tailback Justin Crawford's first career touchdown from onevard away

Later in the quarter, Molina was good on his third field goal, as his 21-yarder ended a 67-yard drive and upped West Virginia's advantage to 23-3 heading into the fourth.

Missouri outscored the Mountaineers in the fourth quarter by scoring eight points in the game's final two minutes, but it was far too little and too

Molina struck for the fourth time at the 7:26 mark with his longest field goal, 33 yards, to up the WVU margin to 26-3. The Tigers scored their first touchdown of 2016 with 1:49 left, as quarterback Drew Lock found receiver Chris Black for an eight-yard scoring toss. Lock then connected with receiver J'Mon Moore for the two-point conversion to end the scoring at 26-11 in favor of the Mountaineers

WVU's Skyler Howard finished with 253 yards passing, while Crawford made the most of his debut with 101 yards rushing and one score, averaging 4.8 yards per carry. Shell added 90

yards rushing and one touchdown, giving the Mountaineers a strong one-two combination in the

Receiver Daikiel Shorts turned in the first 100-yard receiving game of his career, and was Howard's favorite target with eight receptions for 131 yards with a long catch of 29 yards.

The Mountaineer defense received eight tackles each from Antonio Crawford and Justin Arndt to pace the unit.

Lock totalled 280 yards passing for Missouri and the Tigers had two 100-yard receivers. Moore caught eight passes for 104 yards, while Black added 102 yards on six receptions. Leading the Tiger defense was Michael Scherer with 10 stops.

Final numbers showed West Virginia with 241 yards rushing and 253 passing to total 494 yards of offense. Missouri turned in 180 yards on the ground to go along with 282 passing for 462 yards of offense.

Seven Mountaineers earned their first career start in the game and a whopping 21 players saw action for the first time in a West Virginia Uniform.

The win broke a five-game losing streak for the Mountaineers against SEC teams and now puts them at 6-5 in their last 11 games versus the conference. West Virginia is now 25-25-1 all-time against the SEC.

The victory also evened WVU's all-time series record against Missouri at 3-3, and marked the 13th straight year that the Mountaineers have won their home opener at Milan Puskar Stadium. Head coach Dana Holgorsen has won six of those 13 straight and now stands at 6-0 all-time in home openers.

SCORING AND STATISTICAL SUMMARY

	1	2	3	4	Total
Missouri	0	3	0	8	11
West Virginia	10	3	10	3	26

WVU - Mike Molina 19 FG

WVU - Rushel Shell 23 rush (Molina kick)

WVU - Molina 26 FG 2nd

MO - Tucker McCann 24 FG

WVU - Justin Crawford 1 rush (Molina kick) 3rd

WVU - Molina 21 FG

WVU - Molina 33 FG 4th

MO - Chris Black 8 pass from Drew Lock (J'Mon Moore pass from Lock)

	MO	WVU
First Downs	26	24
Rushes/Yards	47/180	48/241
Passing Yardage	282	253
Passes	24/53/0	23/37/2
Punts	8/314/38.4	5/227/45.4
Fumbles/Lost	1/1	1/1
Return Yardage	65	71
Penalties/Yards	6/51	4/45
Time of Possession	25:47	34:13

WVU RUSHING: J. Crawford 21-101, Shell III 16-90; WVU PASSING: Howard 23-35-1-253; WVU RECEIVING: Shorts Jr. 8-131; WVU TACKLES (TFL/QS): A. Crawford 10 (1/0); Arndt 8, (2/1); White 7 (1/0); WVU INTERCEPTIONS: None

MO RUSHING: Ross 18-67; Zanders 7-47; MO PASSING: Lock 23-51-0-280; MO RECEIVING: Moore 8-104, Black 6-102; MO TACKLES (TFL/QS): Scherer 10 (1/0), Newsom 8, Sherrils 7 (1/0); MO INTERCEPTIONS: Sherrils,

#HailWV

Attendance - 60,125











GAME 2: WEST VIRGINIA 38. YOUNGSTOWN STATE 21

MORGANTOWN, W.Va. (Sept. 10, 2016) - West Virginia used five touchdown passes, including three of more than 50 yards to defeat Youngstown State, 38-21, at Milan Puskar Stadium.

Quarterback Skyler Howard threw all five touchdown passes, which tied his career-best, and his 389 yards passing were the second-best of his career. He finished the day with 20 completions and added 50 yards rushing.

Youngstown State played the Mountaineers to a draw in the first half. However, the 91 degree temperatures for the day could have taken a toll on the Penguins as the Mountaineers depth dominated YSU to the tune of 24-7 in the second half.

West Virginia struck first with 3:16 left in the first quarter on a 53-yard pass play from Howard to Ka'Raun White to end an 80-yard drive.

Youngstown State came back to score the next 14 points to take a 14-7 lead at the 10:13 mark of the second guarter.

The Penguins' first score came early in the second quarter on a one-yard run by Martin Ruiz, capping a 72-yard drive.

YSU took the lead on a Ricky Davis 74-yard touchdown pass to Alvin Bailey that finished off an 80-yard drive in just three plays.

The Youngstown State game plan was working at this point with a methodical approach and ball-control offense to keep the ball away from the Mountaineers.

To counter, West Virginia had to strike when it had its chances and the big play worked on this day for the home team.

A 54-yard touchdown pass from Howard to Shelton Gibson took care of the deficit with 3:15 left in the half

The Mountaineers had a chance to take the lead into the locker room, but a last-second missed field goal by Mike Molina kept the gamed knotted at 14.

Third-quarter action saw the Mountaineers rack up 17 points to take a 31-14 advantage. West Virginia's first possession in the quarter provided a nine-play, 86-yard drive and ended on a Howard 11-yard pass to Daikiel Shorts Jr.

Leading 21-14, West Virginia scored on its next two possessions as Molina made good on a 32-yard field goal. That scoring drive covered 65 yards, and the Mountaineers were starting to tally big numbers on the offensive side of the ball as their depth continued to wear down the Penguins in the scorching heat.

Taking advantage of their scoring chances, WVU's last touchdown of the third was a 57-yard touchdown pass from Howard to Gibson as the duo connected on their second score in the game.

YSU's backup quarterback, Trent Hosick, entered the game in the fourth quarter and engineered a nine-play drive that ended on his 15-yard scoring run, cutting WVU's lead to 31-21 with 8:44 left to play.

The Mountaineers added a score with 3:18 left to play, when Howard went to the air one more time

and found true freshman tailback Kennedy McKoy for a 21-yard reception, the first TD of McKoy's WVU career.

Aside from Howard's numbers, tailback Rushel Shell III was strong with 84 yards rushing and a 5.2 average. Gibson turned in a career day with 171 yards receiving, followed by Shorts with 93 and White with 88 receiving yards. Defensive back Rasul Douglas led the defensive effort with 11 tackles, while Al-Rasheed Benton pulled in the first interception of his career.

For Youngstown State, Davis finished with 189 yards passing, and his top target was Bailey with three catches for 92 yards. Davis also led the Penguins in rushing with 62 yards and a 4.8 yards per carry average. Jameel Smith led the Youngstown State defense with 12 stops.

Final numbers showed West Virginia with 235 yards rushing and 389 passing to total 624 yards of total offense. Youngstown State's final numbers came in at 185 yards on the ground and 220 passing for 405 total yards.

The victory gave West Virginia a 2-0 record all-time against Youngstown State and upped the Mountaineers' record to 17-0 all-time against FCS teams and 6-0 vs. the FCS under head coach Dana Holgorsen.

SCORING AND STATISTICAL SUMMARY

		1	2	3	4	Iotal
Youn	gstown State	0	14	0	7	21
West	Virginia	7	7	17	7	38
1st	WVU - Ka'Raur	n White 53 p	ass from SI	kyler Howard	d (Mike Mol	lina kick)
2nd	YSU - Martin R	uiz 1 rush (Z	Zak Kenned	y kick)		
	YSU - Alvin Bai	ley 74 pass	from Ricky	Davis (Kenn	edy kick)	
	WVU - Shelton	Gibson 54 p	ass from H	oward (Molin	na kick) É	
3rd	WVU - Daikiel S	Shorts 11 pa	ss from Hov	ward (Molina	ı kick))	
	WVU - Molina 3					
	WVU - Gibson	57 pass fron	n Howard (N	Molina kick)		
4th	YSU - Trent Ho					
	WVU - Kenned				ina kick)	

	150	WVU
First Downs	21	30
Rushes/Yards	41/185	46/235
Passing Yardage	220	389
Passes	15/32/1	20/33/1
Punts	8/356/44.5	4/197/49.2
Fumbles/Lost	1/0	0/0
Return Yardage	130	68
Penalties/Yards	5/64	6/49
Time of Possession	31:49	28:11

WVU RUSHING: Shell 16-84, Howard 8-50, Crawford 12-40; WVU PASSING: Howard 20-33-1-389; WVU RECEIVING: Gibson 6-171, Short 6-93, White 5-88; WVU TACKLES (TFL/QS): Douglas 11 (1/0), Benton 7, Harper 6; WVU INTERCEPTIONS: Benton.

YSU RUSHING: Davis 13-62, Ruiz 11-48, McCaster 12-41, Hosick 4-37; YSU PASSING: Davis 11-26-0-189; YSU RECEIVING: Bailey 3-92; YSU TACKLES (TFL/QS): Smith 12, Alexander 7, Dellovade 7; YSU INTERCEPTIONS: Thompson.

Attendance - 56,261





GAME 3: WEST VIRGINIA 35, BYU 32

LANDOVER, Md. (Sept. 24, 2016) - West Virginia and Brigham Young squared off in a neutral site game at the home of the Washington Redskins, and the Mountaineers came out a 35-32 winner at FedExField in Landover, Maryland.

The game did not disappoint in terms of excitement and big plays and came down to the final minute, as West Virginia turned in two big defensive plays in the fourth quarter to earn the victory.

With WVU leading, 35-32, Jeremy Tyler's interception with 4:15 left ended one Cougar threat. lowa transfer Maurice Fleming's interception at the two-yard line in the final minute ended the last BYU chance and sealed the victory for the Mountaineers

To get the game started, West Virginia used a 5:38 drive to march 88 yards on 13 plays for a 7-0 lead, when tailback Rushel Shell III rushed in from six-yards away. The big play in the drive was a 35-yard pass play from quarterback Skyler Howard to junior receiver Shelton Gibson.

BYU answered on its first possession with a 6:33 drive that lasted 12 plays and covered 78 yards. The Cougars tied the game on a 25-yard pass from Taysom Hill to Mitch Juergens.

Only 2:44 remained in the opening quarter and each team only had the ball once, as long sustained drives consumed much of the quarter.

The Cougars grabbed their only lead of the game with 14:17 left in the half with a Rhett Almond 22-yard field goal. A 56-yard run by tailback Jamaal Williams set up the score.

West Virginia regained the lead for good as Shell's second touchdown in the game came at the 9:50 mark of the first half, when he powered in from the two-yard line to end an 86-yard drive.

Leading 14-10, WVU cornerback Rasul Douglas made Hill pay for an errant pass, returning the interception 54 yards for West Virginia's third score of the game with 2:23 left before halftime.

Brigham Young quickly moved the ball 43 yards and ended the half on Almond's 25-yard field goal to put its deficit at 21-13 heading into the locker room.

Much like West Virginia started the game with a long scoring drive, Brigham Young did the same to start the second half. A 4:08 drive ended with a seven-yard touchdown run by Williams to tighten the game at, 21-19, early in the third.

However, there was no panic on the West

Virginia sideline, and after the defense forced a BYU fumble, the Mountaineers stretched their lead to 28-19 on Howard's five-yard scoring run with 2:28 left in the third quarter.

West Virginia's offense went back to work in the fourth quarter and turned in an impressive 99-yard drive highlighted by a 32-yard connection from Howard to Gibson. A nine-yard scoring reception by receiver Daikiel Shorts Jr. gave the Mountaineers what seemed to be a comfortable 35-19 lead with 11:20 left in the game.

But Brigham Young would not go away, which set up late game excitement on the neutral field. Hill brought the Cougars back to within 10, 3525, at the 9:09 mark, as he engineered a 67-yard drive that ended with a three-yard touchdown run by Williams.

After a West Virginia punt, Hill again had the Cougars on the move with a nine-play, 72 yard drive that ended with an 18-yard touchdown pass to Moroni Laulu-Pututau.

Only 4:15 was left, but WVU could not run out the clock, giving the ball back to BYU. Tyler's interception ended one Cougar drive, but when the Mountaineers fumbled on the BYU four-yard line with 2:36 left, the Cougars had one last chance. Needing only a field goal to tie, BYU moved the ball to the West Virginia 28-yard line, but Fleming's interception of Hill ended BYU's final threat.

West Virginia got big numbers from Gibson with 144 yards receiving, while Howard finished with 332 yards passing. The defensive effort came up with three total interceptions of Hill and was paced by Kyzir White with nine tackles.

Williams was an outstanding rusher for the Cougars as he finished with 169 yards (128 in the first half) and two scores. Not only did Hill pass for 241 yards, but he turned in another 101 yards rushing to join Williams in leading the BYU offense. Fred Warner collected 14 tackles for the Cougar defense.

Final numbers showed West Virginia with 149 yards on the ground and 332 through the air to total 481 yards of total offense. Brigham Young finished with 280 yards rushing and 241 passing for 521 total yards.

The Mountaineers won the turnover battle by a 4-2 count. The big play extended scoring drives of 99, 88, 86 and 59 yards, along with a 54-yard interception return. All those factors added up to improve West Virginia's record to 3-0 on the season and 1-0 all-time vs. BYU.

SCORING AND STATISTICAL SUMMARY

		1	2	3	4	Tota
BYU.		7	6	6	13	32
		7				
1st	WVU - Rus	hel Shell 6 rush	(Mike Molin	a kick		
	BYU - Mitch	h Juergens 25 pa	ass from Tay	ysom Hill (R	hett Almon	d kick)
2nd	BYU - Almo	ond 22 FG				
	WVU - She	Il 2 rush (Molina	kick)			
	WVU - Ras	ul Douglas 54 in	tercéption r	eturn (Molin	a kick)	
	BYU - Almo	ond 25 FG				
3rd	BYU - Jama	aal Williams 7 ru	sh (Hill pas:	s failed)		
		ler Howard 5 rus				
4th	WVU - Dail	kiel Shorts Jr. 9 p	ass from H	oward (Moli	na kick)	
	BYU - Willia	ams 3 rush (Juer	gens pass	failed)		
	BYU - Moro	oni Laulu-Pututat	18 pass fr	om Hill (Alm	ond kick)	
		BYU	WVU			
First	Downs	27	26			
Rush	es/Yards	40/280	35/149	9		

	BYU	WVU
First Downs	27	26
Rushes/Yards	40/280	35/149
Passing Yardage	241	332
Passes	23/36/3	31/40/1
Punts	2/70/35.0	3/123/41.0
Fumbles/Lost	2/1	1/1
Return Yardage	141	175
Penalties/Yards	8/51	4/38
Time of Possession	30:44	29:16

WVU RUSHING: Crawford 9-86, Shell 11-35, Howard 11-27; WVU PASSING: Howard 31-40-1-332; WVU RECEIVING: Gibson 4-144, Durante 6-32, White 4-39; WVU TACKLES (TFL/QS): White 9 (1/0), Harper 8, Shuler 8; WVU INTERCEPTIONS: Douglas, Fleming, Tyler.

BYU RUSHING: Williams 24-169, Hill 13-101; BYU PASSING: Hill 23-35-3-241; BYU RECEIVING: Kurtz 6-78, Juergens 5-50, Pearson 4-55; BYU TACKLES (TFL/QS): Warner 15 (1/0), Nacua 6; BYU INTERCEPTIONS: Pau'u.

#HailWV

Attendance - 38,207











GAME 4: WEST VIRGINIA 17, KANSAS STATE 16

MORGANTOWN, W.Va. (Oct. 1, 2016) - West Virginia was looking for its first Big 12 victory over Kansas State in four tries and finally broke through in the fifth effort with a 17-16 win over the Wildcats in front of 61,701 on Homecoming at Milan Puskar Stadium.

While the offense struggled in the first half, the West Virginia defense kept the Mountaineers in the game by holding Kansas State to three field goals on key possessions and keeping the Wildcats out of the end zone.

Kansas State's chance for the road win ended with 2:03 remaining, when Matthew McCrane missed a 43-yard field goal, enabling the Mountaineers to run out the clock.

After being shut out in the first half for the first time since 2013 and first time at home since 2005, the Mountaineers used a spark in the running game from Justin Crawford, who delivered several key runs. The passing attack was aided by clutch catches from junior receiver Shelton Gibson to keep drives alive and move the chains in big chunks of vards.

The Mountaineers had the first crack at scoring, but senior kicker Josh Lambert missed on 30-yard field goal attempt to end an early drive. The fourth game of the season marked the return of the former Lou Groza Award finalist after being suspended for the first three games of the season.

After Lambert's miss, Kansas State came up with the game's first turnover when WVU quarterback Skyler Howard's pass to receiver Ka'Raun White was bobbled and intercepted by KSU's Elijah Lee.

The Wildcats made the Mountaineers pay for the turnover with a seven-play, 48-yard drive that ended with a two-yard scoring run by quarterback Jesse Ertz.

Kansas State extended its lead to 10-0 at the 12:04 mark of the second quarter, when McCrane converted a 37-yard field goal attempt. The scoring drive covered nine plays and 46 yards.

West Virginia could not muster any scoring chances in the second quarter and fell behind 13-0 at the half when McCrane converted on a 31-yard field goal with 1:06 remaining. Ertz completed a pass of 37 yards and tailback Dalvin Warmack had a big 18-yard rush in the drive to set up the score.

Once again, the Mountaineer defense was able to keep the Wildcats out of the end zone on the 11-play scoring drive, which consumed more than

5:00 in the quarter. Trailing only 13-0 at the half was a plus for West Virginia, which was outgained 178-174, in total yards at the halfway point.

West Virginia got the ball first in the second half, and needed to put some points on the board. The offense delivered with a 55-yard drive and a 37-yard field goal by Lambert. Howard hit receiver Daikiel Shorts Jr. for a 31-yard pass play to move the chains on third down and keep the drive alive.

After Lambert's field goal, Kansas State struck again with a 58-yard kickoff return by Byron Pringle setting the Wildcat offense up in good field position. Ertz took care of the rest as he rushed for 25 of the 37 yards in the nine-play drive, leading to a 22-yard field goal by McCrane for a 16-3 Wildcat

advantage. However, once again, the Mountaineer defense kept KSU out of the end zone, which would be crucial heading into the final stanza.

Fourth quarter action belonged to West Virginia as the Mountaineers used two scoring drives and a big defensive stand to finally break through and defeat Kansas State.

The Mountaineers scored their first touchdown of the game with 13:41 left to play on Crawford's one-yard run. The score was set up by Howard's 52-yard completion to Gibson.

With Kansas State leading 16-10, the Mountaineer defense continued to keep the game close, coming up with an interceptions and a three-andout on the Wildcats' next two drives.

With the sellout crowd back in the game, Howard started the winning drive with 8:18 left to play. Nine snaps later, he found Jovon Durante for a seven-yard scoring toss to give the Mountaineers their first lead

Howard finished with 298 yards passing, Crawford added 104 rushing and Gibson 104 yards receiving to lead the WVU offense. Jarrod Harper paced thre defense with eight tackles.

KSU got 166 yards passing from Ertz followed by 61 receiving from Pringle and 53 from tailback Charles Jones. The Wildcat defense was led by Elijah Lee with eight tackles, one sack and one interception. McCrane hit his first three field goals, but could not convert on attempt number four.

Final totals showed West Virginia with 124 yards rushing and 298 passing to total 422 yards of offense. Kansas State finished with 120 yards on the ground and 166 through the air for 286 total yards.

West Virginia improved to 4-0 and won its Big 12 Conference opener for the first time since 2012. The victory broke an overall five-game losing streak to Kansas State.

SCORING AND STATISTICAL SUMMARY

		1	2	3	4	Total
Kans	as State	7	6	3	0	16
West	Virginia	0	0	3	14	17
1st	KSU - Jesse E	Ertz 2 rush (N	latthew Mc	Crane kick)		
2nd	KSU - McCrar	ne 37 FG 🗎				
	KSU - McCrar	ne 31 FG				

3rd WVU - Josh Lambert 37 FG KSU - McCrane 22 FG

WVU - Justin Crawford 1 rush (Mike Molina kick)

WVU - Jovon Durante 7 pass from Skyler Howard (Molina kick)

	KSU	WVU
First Downs	17	21
Rushes/Yards	42/120	35/124
Passing Yardage	166	298
Passes	10/30/1	24/41/1
Punts	5/207/41.4	4/160/40.0
Fumbles/Lost	1/0	1/1
Return Yardage	101	60
Penalties/Yards	6/25	6/60
Time of Possession	33:42	26:18

WVU RUSHING: Crawford 18-104, Shell 8-35; WVU PASSING: Howard 24-41-1-298; WVU RECEIVING: Durante 7-67, Shorts 5-72, Gibson 3-104; WVU TACKLES (TFL/QS): Harper 8, White 8 (1/1), Tyler 8 (1/0), Benton 6; WVU INTERCEPTIONS: Douglas

KSU RUSHING: Jones 16-53, Warmack 8-35; KSU PASSING: Ertz 10-30-1-166; KSU RECEIVING: Pringle 4-61, Heath 2-35; KSU TACKLES (TFL/QS): Lee 14 (1/1), Barnette 8; KSU INTERCEPTIONS: Lee.

NOO TAOREES (TI EI QO). Lee 14 (1/1), Dameile 0, NOO INTE

Attendance - 61,701





SeanWALTERS

GAME 5: NO. 20/18 WEST VIRGINIA 48, TEXAS TECH 17

LUBBOCK, TEXAS (Oct. 15, 2016) - West Virginia gained an important Big 12 road victory with a dominating 48-17 victory over Texas Tech at Jones AT&T Stadium.

Texas Tech entered the Big 12 matchup as the No. 1 passing team in the nation and No. 2 in total offense and scoring, but that was before the Red Raiders met West Virginia defensive coordinator Tony Gibson and his 3-3-5 defense.

The Mountaineer defense dominated the Red Raider offense, holding it to a season low in points, breaking its 50-point home scoring streak and limiting the Texas Tech rushing attack to just 34 yards.

Meanwhile, the Mountaineer offense clicked on many cylinders with a 100-yard receiver and rusher, the highest scoring output of the season and outgaining the Red Raiders by 271 yards.

Pregame hype predicted a high-scoring shootout between the two teams and first-quarter action did not do anything to dispel the thinking.

West Virginia got on the board at the 9:30 mark of the first quarter on tailback Justin Crawford's 10-yard run, ending an impressive 91-yard drive. A 53-yard pass from quarterback Skyler Howard to receiver Daikiel Shorts Jr. proved to be the big play in the drive.

After a missed WVU field goal, Texas Tech took advantage of the field position to complete a 74yard scoring drive, highlighted by a 44-yard touchdown pass from quarterback Patrick Mahomes to receiver Jonathan Giles. The scoring play tied the game at 7-7 with 1:51 left in the quarter.

However, West Virginia was left with enough time to take a 10-7 lead after one quarter on a 34-yard field goal by kicker Mike Molina. A 51-yard pass play from Howard to Jovon Durante changed the field position and put the Mountaineers in field goal range.

After the Texas Tech touchdown, the West Virginia defense started to assert itself on the nation's No. 1 passing team. The Mountaineers held the Red Raiders to just three points on their next six possessions and 51 plays before a late fourth-quarter touchdown by Tech.

While the Mountaineer defense was putting the clamps on the Red Raiders, the offense kept clicking. Fourteen more points in the second quarter gave West Virginia a 24-7 halftime lead.

Crawford turned in his second touchdown on a five-yard pass play with Howard. Once again a big 47-yard pass play from Howard to Gary Jennings

set up the score, which completed an 89-yard drive.

Then Howard got in on the scoring action just over two minutes later with an eight-yard run. Howard's 20-yard run and his 27-yard completion to Shorts were the big plays.

Texas Tech took the opening possession of the third quarter and came away with a 42-yard field goal by Clayton Hatfield to pull the Red Raiders within 14 points at 24-10.

However, the Mountaineers went on to score 17 straight points to put the game away.

Before the third quarter ended, Molina added a 22-yard field goal, before Howard engineered an eight-play, 83-yard drive early in the fourth and capped it off with a one-yard run for his second

score of the afternoon. Freshman running back Kennedy McKoy provided the rushing spark in the second half, coming up with 56 yards on the ground in the drive

The Mountaineers took advantage of a bad Tech snap on a punt to gain good field position, setting up a 14-yard touchdown run by Rushel Shell III.

The Red Raiders added a fourth guarter score. when backup quarterback Nic Shimonek hit Giles for a 16-yard touchdown reception.

In an effort to run out the fourth quarter clock, the Mountaineers turned in a 75-yard fourth quarter drive, which saw Shell add his second touchdown in the game. Between Shell and McKoy, WVU rushed the ball 10-straight times en-route to the end zone

Howard turned in more than 400 yards of total offense with 318 yards passing and 89 yards rushing. Shorts reached 100 yards receiving on just three catches, while Shell finished with 104 yards rushing, just ahead of McKoy's 99 rushing yards.

Defensively, five Mountaineers turned in five tackles each, and the unit accumulated four sacks, eight tackles for a loss of 60 yards and one interception

For Texas Tech, Mahomes finished with 305 yards passing, while Giles hauled in 136 yards receiving. The Red Raider defense was led by Jah'Shawn Johnson with 10 tackles.

Final totals showed West Virginia with 332 yards rushing and 318 passing for a balanced 650 yards of total offense. Texas Tech finished with 34 yards on the ground and 345 through the air for a final total of 379 yard of offense.

The win gave West Virginia its third straight victory over Texas Tech and raised its season record to 5-0 overall and 2-0 in Big 12 play. The Red Raiders fell to 3-3 overall and 1-2 in league play. Overall, the Mountaineers now lead the all-time series against the Red Raiders by a 4-2 count.

SCORING AND STATISTICAL SUMMARY

	1	2	3	4	Total
West Virginia	10	14	3	21	48
Texas Tech	7	0	3	7	17

1st WVU - Justin Crawford 10 rush (Mike Molina kick)

TTU - Jonathan Giles 44 pass from Patrick Mahomes (Clayton Hatfield kick)

WVU - Molina 34 FG

2nd WVU - Crawford 5 pass from Skyler Howard (Molina kick)

WVU - Howard 8 rush

3rd TTU - Hatfield 42 FG

WVU - Molina 22 FG

WVU - Howard 1 rush (Molina kick)

WVU - Rushel Shell III 14 rush (Molina kick)

TTU - Giles 16 pass from Nic Shimonek (Hatfield kick)

WVU - Shell III 3 rush (Molina kick)

	WVU	TTU
First Downs	28	21
Rushes/Yards	46/332	27/34
Passing Yardage	318	345
Passes	21/31/0	32/50/1
Punts	1/45/45.0	4/146/36.5
Fumbles/Lost	0/0	1/0
Return Yardage	29	92
Penalties/Yards	9/95	10/103
Time of Possession	29:38	30:22

WVU RUSHING: Shell 21-104, McKoy 4-99, Howard 12-89; WVU PASSING: Howard 21-31-0-318; WVU RECEIV-ING: Shorts 3-100, White 7-67, Durante 4-83; WVU TACKLES (TFL/QS): White 5, Tyler 5, Benton 5, Long 5 (1/0), Arndt 5: WVU INTERCEPTIONS: Walters.

TTU RUSHING: Ward 6-27, Felton 5-18; TTU PASSING: Mahomes 28-44-1-305; TTU RECEIVING: Giles 8-136,

#HailWV

TTU TACKLES (TFL/QS): Johnson 10, Brooks 7 (1/0); TTU INTERCEPTIONS: None.

Attendance - 54,111











GAME NO. 6: NO. 12/13 WEST VIRGINIA 34, TCU 10

MORGANTOWN, W.Va. (Oct. 22, 2016) - West Virginia used four touchdown passes from Skyler Howard and another great defensive effort to defeat TCU, 34-10, in front of 61,780 fans at Milan Puskar Stadium.

The game was West Virginia's most complete of the season. Howard completed 70 percent of his passes and threw touchdown passes of 10, 22, 11 and 16 yards in leading the Mountaineer offense. The WVU special teams forced two fumbles, with one leading to a touchdown, while the defense held the Horned Frogs scoreless in the second half and well below their more than 40-point scoring average.

On the game's opening kickoff, Marvin Gross Jr. forced a fumble by TCU's Deante Gray, which was recovered by Nana Kyeremeh to start the momentum and put the home crowd into a frenzy.

Starting at the TCU 17-yard line, it took only three plays for Howard to find receiver Daikiel Shorts Jr. for a 10-yard scoring strike.

The fumble and subsequent touchdown were important, because West Virginia won the coin toss and elected to defer to the second half. With the Mountaineers getting the ball to start the third quarter, along with forcing a fumble on the opening kickoff, it basically took a drive and scoring chance away from the Horned Frogs and they never recovered.

A Rasul Douglas interception on TCU's actual first possession again put the Horned Frogs in a hole. West Virginia added to its lead at the 9:37 mark of the first quarter when Howard connected with Shelton Gibson for a 22-yard touchdown pass.

TCU cut into the West Virginia lead before the quarter ended on a Brandon Hatfield 30-yard field goal, ending a 62-yard drive in 11 plays.

The Horned Frogs again were on the march early in the second quarter and completed a 76-yard drive on Jaelan Austin's 11-yard reception from quarterback Kenny Hill to pull within four at 14-10.

But that's as close as the Horned Frogs would get to overcoming the fumble on the opening kick-off. The Mountaineer defense took over from there and blanked the high-powered TCU offense the rest of the way.

West Virginia extended its lead in the second quarter to 21-10 and that's where it stayed going into the locker room after Gary Jennings hauled in an 11-yard pass from Howard for the score, ending a 67-yard drive.

Just as the fumble on the opening kickoff

eliminated a scoring opportunity for the Horned Frogs, the Mountaineers made the most of their first possession of the second half. By controlling the clock for 7:36, the Mountaineers kept the Horned Frog offense off the field and added a 38-yard Mike Molina field goal for a 24-10 advantage.

The scoring drive took 15 plays and saw the Mountaineers convert on three third-down opportunities to open up the 14-point cushion.

West Virginia found the end zone for the fourth and final time with 1:02 left in the third quarter. Howard's fourth TD stike was a 16-yard completion to Ka'Raun White, putting the finishing touches on an 11-play drive.

The Mountaineers added a Molina 26-yard field

goal in the fourth quarter to close the scoring. Molina's field goal ended a 5:51, 10-play drive giving West Virginia three drives of more than five minutes long. WVU's three scroring drives in the second half timed out at 7:36, 5:17 and 5:51 and eliminated any chance of a TCU comeback.

Aside from Howard's numbers, tailback Rushel Shell III was a workhorse for the Mountaineers, turning in his second straight 100-yard performance. Shell's numbers showed 24 carries for 117 yards with a long run of 28 yards and a 4.9 yards per carry average. He also turned in two catches for 35 yards with a long reception of 28.

Shorts topped the West Virginia receivers with four catches for 74 yards and one score as Howard completed passes to six different receivers in the game. West Virginia's defense was led by linebackers Justin Arndt and Al-Rasheed Benton with six tackles each

The TCU offense was paced by running back Kyle Hicks with 103 yards on 15 carries. Hill passed for 148 yards, with his favorite target being Daniel Walsh with four receptions. The TCU defense was led by Travin Howard with 11 tackles, while the unit as a whole collected five sacks and 10 tackles for loss.

Final numbers showed West Virginia with 158 yards rushing and 231 passing to total 389 yards of offense. TCU came in at 152 yards on the ground and 148 through the air for 300 yards of total offense.

West Virginia's edge in time of possession came into play with the Mountaineers holding a commanding 33:40 to 26:20 edge, which basically kept Howard and the Mountaineer offense on the field and Hill and the Horned Frog attack off the field.

The win raised the West Virginia record to 6-0 overall and 3-0 in the Big 12. It marked the first time the Mountaineers have started the season 6-0 since 2006.

SCORING AND STATISTICAL SUMMARY

		1	2	3	4	Tota
TCU.		3	7	0	0	10
West	Virginia	14	7	10	3	34
1st	WVU - Daikie	el Shorts 10 pa	ss from Sk	vler Howard	(Mike Molir	na kick)
		on Gibson 22 p				
		on Hatfield 30 I				
2nd	TCU - Jaelar	Austin 11 pass	s from Keni	ny Hill (Hatfi	eld kick)	
	WVU - Gary	Jennings 11 pa	iss from Ho	ward (Molin	a kick)	
3rd	WVU - Molin	a 38 FG				
	WVU - Ka'Ra	aun White 16 pa	ass from H	oward (Molii	na kick)	
4th	WVU - Molin	a 26 FG				
		TCU	WVU			
	Downs	18	25			
Rushe	es/Yards	29/152	48/15	8		

	TCU	WVU
First Downs	18	25
Rushes/Yards	29/152	48/158
Passing Yardage	148	231
Passes	18/31/1	16/23/0
Punts	6/239/39.8	5/216/43.2
Fumbles/Lost	2/2	0/0
Return Yardage	113	99
Penalties/Yards	10/67	7/45
Time of Possession	26:20	33:40

WVU RUSHING: Shell 24-117, McKoy 7-38; WVU PASSING: Howard 16-23-0-231; WVU RECEIVING: Shorts 4-74, White 4-42; WVU TACKLES (TFL/QS): Arndt 6, Benton 8, Battle 5; WVU INTERCEPTIONS: Douglas.

TCU RUSHING: Hicks 15-103, Olonilua 2-20; TCU PASSING: Hill 18-31-1-148; TCU RECEIVING: Walsh 4-32, Hicks 3-17, Williams 2-19; TCU TACKLES (TFL/QS): Howard 11, Johnson 7 (1/0); TTU INTERCEPTIONS: None.

Attendance - 61,780





GAME NO. 7: OKLAHOMA STATE 37, No. 10/9 WEST VIRGINIA 20

STILLWATER, Okla. (Oct. 29, 2016) - Oklahoma State took advantage of three West Virginia turnovers to hand the No. 10/9 Mountaineers their first loss of the season, 37-20, at Boone Pickens Stadium.

The Cowboys converted those three turnovers into 17 points, which provided the difference in the game.

Despite winning just about every key statistical category, the Mountaineers could not overcome the turnovers, as the Cowboys won in front of 59,584 fans on Homecoming. The victory was also Oklahoma State Coach Mike Gundy's 100th career win at his alma mater.

The game started well for West Virginia as the Mountaineers scored first at the 10:57 mark of the first quarter. Capping an 11-play drive, kicker Mike Molina gave the Mountaineers a 3-0 lead after his 36-yard field goal.

it didn't take long for Oklahoma State to answer the score with a field goal of its own. Driving 49 yards, the Cowboys tied the game on Ben Grogan's 32-yard field goal with 7:02 left in the opening quarter.

The Cowboys took their first lead in the game with just 1:25 left in the first, when Grogan made good on a 25-yard field goal attempt, ending a 71-yard drive.

However, West Virginia regained the lead early in the second quarter, when quarterback Skyler Howard connected with receiver Shelton Gibson for a 19-yard touchdown pass. The drive covered 75 yards in 12 plays and ate up 4:57 of the clock.

But the day started to turn after that touchdown. On WVU's next possession, OSU's Vincent Taylor sacked Howard and forced a fumble, which was recovered at the Mountaineer eight-yard line.

It didn't take long for Oklahoma State to make the Mountaineers pay as quarterback Mason Rudolph connected with Chris Lacy two plays later for a five-yard scoring toss and a 13-10 OSU lead with 8:26 left in the half.

Seizing on the momentum, Oklahoma State would not lose the lead again and upped its margin to 20-10 after a missed WVU field goal. Rudolph led the Cowboys on a 15-play, 78-yard drive and ended it with a three-yard pass to Jalen McClesky for the 10-point lead at the break.

Oklahoma State had the ball first to start the third quarter, and the Mountaineers needed a stop, and got the break they needed, when Grogan missed on a 38-yard field goal attempt.

But West Virginia could not capitalize on the missed field goal and Oklahoma State added to its lead, when Ramon Richards intercepted Howard and returned it 59 yards to the Mountaineer nine-yard line. Three plays later, Rudolph scampered in from two yards out for a 27-10 OSU lead at the 2:08 mark of the third quarter.

Moving quickly, West Virginia countered early in the fourth quarter on a 12-yard Howard touchdown run, closing the deficit to 27-17. West Virginia then closed the gap even more to 27-20 on a Molina 21-yard field goal with 8:58 left in the game.

However, Oklahoma State answered when it needed too. Holding the seven-point advantage, Rudolph directed the Cowboy offense on a 67-yard drive that saw him throw for 59 of the 67 yards, giving Oklahoma State a 34-20 advantage with 5:15 left.

The Cowboys closed the game with one more interception of Howard, which was returned 26 yards by defensive back Kevin Henry. The interception led to a 22-yard field goal by Grogan, his third of the game, and the 17-point victory.

Howard finished with 212 yards passing and Kennedy McKoy and Justin Crawford combined for 163 yards rushing in the absence of an injured Rushel Shell III. Daikiel Shorts Jr. led the West Virginia receivers with 82 yards on a career high eight catches, while Justin Arndt, Noble Nwachukwu and Al-Rasheed Benton each turned in seven tackles.

Rudolph finished with 273 yards passing and three touchdowns to go along with one rushing score. James Washington finished with six catches for 177 yards, while McClesky hauled in 11 catches. The Cowboy defense was led by Chad Whitener with 13 tackles, including one sack.

Final totals for the two teams stood at 209 yards rushing for the Mountaineers and 212 passing for 421 yards of total offense. Oklahoma State turned in 85 yards on the ground and 273 through the air for 358 total yards.

The victory gave Oklahoma State a 3-2 lead in Big 12 play against West Virginia, and the loss broke a seven-game overall winning streak for the Mountaineers and a three-game Big 12 Conference winning streak.

SCORING AND STATISTICAL SUMMARY

UU	UIVIN	U ANL				LU
		1	2	3	4	Total
West Vi	rginia	3	7	0	10	20
Oklahor	ma State	6	14	7	10	37
1st		Mike Molina 36				
		Ben Grogan 32	FG			
Ond		Grogan 25 FG	10 page from	m Clader I	lowerd (Mal	lina kiak)
2nd		Shelton Gibsor Chris Lacy 5 pas				
		Jalen McCleske				
3rd		Rudolph 2 rush			(Grogan III	,,,
4th		Howard 12 rush				
		Molina 21 FG				
		Lacy 7 pass fror	n Rudolph (G	irogan kicl	k)	
	OSU -	Grogan 22 FG				
		wvu	osu			
First Do	wns	27	17			
Rushes		41/209	31/85			
	y Yardage	212	273			
Passes		24/39/2	26/36/0			
Punts		3/136/45.3	4/179/44.	8		
Fumble		1/1	0/0			
	Yardage	28	143			
renaitie	es/Yards	6/46	3/30			

Time of Possession 30:09 29:51

WVU RUSHING: McKoy 10-83, Crawford 13-80; WVU PASSING: Howard 24-39-2-212; WVU RECEIVING: Shorts 8-82, White 6-60; WVU TACKLES (TFL/QS): Arndt 7, Nwachukwu 7 (1/0), Benton 7; WVU INTERCEPTIONS: None.

OSU RUSHING: Hill 19-54; OSU PASSING: Rudolph 26-36-0-273; OSU RECEIVING: McCleskey 11-66, Washington 6-117; OSU TACKLES (TFL/QS): Whitener 13 (1/1), Flowers 9; OSU INTERCEPTIONS: Richards. Henry.

#HailWV

Attendance - 59,584











GAME NO. 8: No. 14/15 WEST VIRGINIA 48, KANSAS 21

MORGANTOWN, W.Va. (Nov. 5, 2016) - West Virginia brought in the month of November with its seventh win of the season, dominating Kansas, 48-21, in front of 56,343 on a chilly night in Morgantown.

Trying to bounce back from a loss at Oklahoma State the week before, the Mountaineers took care of business and built up a 31-0 halftime lead to let everyone know that there were no lingering effects from the week before.

The Mountaineer defense held the Jayhawks to just 53 rushing yards in the first half and 135 yards total in tossing a first-half shutout.

WVU quarterback Skyler Howard was responsible for five touchdowns (2 rushing, 3 passing) and totaled 324 all-purpose yards.

Despite missing injured starter Rushel Shell III at tailback, Justin Crawford and Kennedy McKoy filled in admirably as both went over 100 yards to lead the rushing attack. The ground game complemented the passing attack as two WVU receivers went over the 100-yard receiving mark, giving the Mountaineers four players with more than 100 yards at their respective positions.

It didn't take West Virginia long to get on the scoreboard, as the Mountaineers took the game's opening possession 57 yards and collected a 35-yard field goal from Mike Molina.

Before the quarter ended, Howard engineered a 77-yard drive that ended with his 22-yard touchdown run for a 10-0 advantage. A 44-yard run by McKoy was the big play in the drive.

Three more touchdowns in the second quarter enabled West Virginia to build up a 31-point cushion. Howard called his own number again with 8:27 left in the half, rushing in from 33 yards out. His run accounted for 33 of the 52 yards in the drive.

West Virginia marched again on its next possession, going 72 yards in seven plays, scoring on Howard's seven-yard touchdown strike to Daikiel Shorts Jr. Like McKoy on a previous scoring drive, Crawford turned in the big play with a 37-yard rush on third-and-two to keep the drive alive.

West Virginia's final scoring drive of the first half started with just 1:32 left on the clock, but the Mountaineers made the most of what little time was left before halftime.

Howard completed a 21-yard pass to Shorts and a 17-yard pass to receiver Ka'Raun White to set up a 19-yard scoring toss to receiver Shelton Gibson for the 31-0 advantage.

Kansas got its first points of the game early in the third by taking advantage of a West Virginia fumble deep in its own territory. Ke'aun Kinners rushed in from two yards away and accounted for all 29 yards in the drive, putting the score at 31-7.

The Mountaineers rebounded from the fumble on the earlier possession and drove 65 yards in four plays to take a 38-7 lead on Crawford's 27-yard touchdown run. Crawford also had a 25-yard run to get the drive started before ending it with his first score of the night.

Later in the third quarter, the Mountaineers padded their lead, when Howard connected with Gibson for another scoring toss. The 32-yard pass play ended a 67-yard drive and gave West Virginia

a 45-7 lead with 5:35 left in the third quarter.

Kansas closed the scoring in the third, when backup quarterback Carter Stanley hit Martin Taylor for a 45-yard pass play, putting the score at 45-14 heading into the fourth.

After a missed WVU field goal, Kansas scored its final points, when Stanley hooked up with Steven Sims for an 11-yard touchdown reception.

Making amends for the earlier miss, Molina ended the scoring with 9:53 left, when he converted on a career-long 39-yard field goal, which was set up by a 51-yard kickoff return by Gibson.

Howard's night ended at 260 passing yards, with 104 going to Shorts on seven catches and 102 going to Gibson on four catches. Crawford finished with 129 rushing yards on 13 carries, while McKoy totaled 127 on 18 attempts. The Mountaineer defense was led by Jarrod Harper with seven solo tackles and Rasul Douglas with two interceptions.

Jayhawk quarterback Montell Cozart finished with 124 yards passing, while Stanley added 127 passing yards coming off the bench. Kinner led the Jayhawk rushers with 65 yards, while Sims topped all receivers with 124 yards on nine catches. Leading the Kansas defense was Tevin Shaw, Fish Smithson and Dorance Armstrong with seven tackles each.

Final numbers showed West Virginia with an impressive 341 yards rushing and 264 passing for 605 yards of offense. Kansas ended the night with 150 yards on the ground and 291 through the air for 441 yards.

With the win, West Virginia upped its record to 7-1 overall and 4-1 in the Big 12. The Mountaineers have now won three straight in the series with Kansas

48

SCORING AND STATISTICAL SUMMARY

Kansas.		0	0	14	7	
West Vi	rginia	10	21	14	3	l
	J					
1st	1 - UVW	Mike Molina 35	FG			
	WVU - S	Skyler Howard	22 rush (M	olina kick)		
2nd	WVU -	Howard 33 rus	h (Molinà k	ick)		
	WVU - I	Daikiel Shorts 7	pass from	Howard (Mo	lina kick)	
	WVU - S	Shelton Gibson	19 pass fr	om Howard (Molina kíck)	
3rd	KU - Ke	aun Kinner 2 r	ush (Matth	ew Wvman k	ick)	
		Justin Crawford				
	WVU - (Gibson 32 pass	from How	ard (Moliná k	ick)	
		artin Taylor 45 p				k)
4th	KU - Ste	even Sims 11 p	ass from S	tanley (Wym	an kick)	
	1 - UVW	Molina 39 FG		, ,		
		KU	wvi			

	KU	WVU
First Downs	18	28
Rushes/Yards	37/150	47/341
Passing Yardage	291	264
Passes	21/36/2	17/28/0
Punts	6/250/41.7	3/128/42.7
Fumbles/Lost	1/0	2/1
Return Yardage	102	83
Penalties/Yards	9/10	6/59
Time of Possession	29:27	30:33

WVU RUSHING: Crawford 13-129, McKoy 18-127; WVU PASSING: Howard 16-27-0-260; WVU RECEIVING: Shorts 7-104, Gibson 4-102; WVU TACKLES (TFL/QS): Harper 7, Benton 5, Arndt 5; WVU INTERCEPTIONS: Douglas (2).

KU RUSHING: Kinner 14-65, Taylor 14-43; KU PASSING: Cozart 11-24-1-124, Stanley 9-11-1-127; KU RECEIVING: Sims 9-124, Barbel 5-60; KU TACKLES (TFL/QS): Shaw 7 (2/0), Smithson 7, Armstrong 7 (2/0); KU INTERCEPTIONS: None.

Attendance - 56,343





DaikielSHORTS JR

RasulDOUGLAS

GAME NO. 9: NO. 11/10 WEST VIRGINIA 24, TEXAS 20

AUSTIN, Texas (Nov.12, 2016) - No. 11/10 West Virginia earned victory number eight of the 2016 season with a 24-20 win at Texas in front of 98,673 fans at DKR Texas Memorial Stadium.

The Mountaineers jumped out to a 17-3 firsthalf lead and survived several Texas comeback attempts to hang on for the win.

Despite committing four turnovers, West Virginia got a strong effort from its defense, which kept the Longhorns scoreless on all four drives after the turnovers.

It was the Mountaineers who scored the only points off miscues as three Longhorn turnovers resulted in seven points for the visitors.

Texas won the coin toss and elected to receive, and the move paid off as the Longhorns jumped out to a 3-0 lead on Trent Domingue's 25-yard field goal. The drive covered 65 yards in 12 plays and proved to be Texas' only lead in the game.

The lead lasted only 4:39 before West Virginia scored on its first possession. Quarterback Skyler Howard directed a 13-play drive that resulted in kicker Mike Molina's 44-yard field goal to tie the game. The kick was a season and career long for Molina.

The Mountaineers took the lead with 2:27 left in the first, when freshman tailback Kennedy McKoy found the end zone on an eight-yard run. McKoy's touchdown came after West Virginia marched 66 yards in nine plays. On the drive, Howard completed three passes of 11 yards or more to keep the chains moving.

West Virginia upped its lead to 17-3 early in the second quarter, when Howard connected on a 29-yard touchdown pass to Ka'Raun White to end a 70-yard drive. White was interfered with on the play and actually caught the ball while lying on his back.

Trailing by 14 points, Texas battled back in the second quarter to cut its deficit to four at halftime.

At the 7:35 mark, Longhorn quarterback Shane Buechele scored on a 10-yard run to make the score 17-10

On its next possession, Texas basically ran out the second quarter clock by keeping the ball for 6:48, using 21 plays to drive 84 yards. However, the Mountaineer defense held at the two-yard line, forcing the Longhorns to settle for a Domingue 19-yard field goal.

With the first possession of the second half, West Virginia moved the ball 41 yards in two plays, but faltered on one of three Howard interceptions. After the West Virginia defense held again, the Mountaineers added to their lead after blocking a Texas field goal attempt. Howard directed a 79-yard scoring drive that was highlighted by his 48 yards passing and ended with McKoy's second touchdown in the game, this one from three yards away.

With WVU leading 24-13, Texas scored before the end of the third to close the gap to 24-20.

The Longhorns turned in an 80-yard drive, and receiver Colin Johnson hauled in a 20-yard touchdown pass from Buechele for the score with 1:28 left in the third.

Who knew at the time that those would be the final points in the game. Texas mounted four more drives in the fourth quarter only to be stopped by the Mountaineer defense.

The Longhorns reached the West Virginia 15-yard line on one drive before WVU safety Kyzir White forced a Buechele fumble on a dramatic sack. The next two drives lasted five and six plays before the Longhorns reached the Mountaineer 27-yard line on their final possession. However, when Buechele's pass fell incomplete as time expired, the West Virginia defense had come up big yet again.

Despite the three interceptions, Howard finished with 269 yards passing, while McKoy added 73 yards rushing and two scores. White totaled six catches for 82 yards and a touchdown, while Justin Arndt and David Long combined for 22 tackles on defense with each recording a sack.

Texas was led by the rushing of star tailback D'Onta Foreman with 167 yards. Buechele finished with 318 yards passing, and Dorian Leonard led all receivers with seven catches for 125 yards. The Longhorn defense was led by Edwin Freeman with eight stops.

Final totals heavily favored Texas. West Virginia rushed for 114 yards and passed for 269 to total 383 yards of offense. Texas, behind Foreman's rushing numbers, finished with 218 yards on the ground and 318 passing for 536 yards of total offense.

Several long drives in the game enabled the Longhorns to run 100 offensive plays compared to West Virginia's 73, which resulted in a time of possession advantage for the Longhorns by a 33:42 to 26:18 count.

The win was West Virginia's second straight over Texas and gives the Mountaineers a 4-2 all-time lead in the series and a 3-2 mark vs. the Longhorns in all-time Big 12 play.

The Mountaineers are now 3-1 all-time in Austin and 2-1 on the road vs. the Longhorns under Dana Holgorsen.

SCORING AND STATISTICAL SUMMARY

			_	•		iotai
West Virg	ginia	10	7	7	0	24
Texas		3	10	7	0	20
1st	UT - Trent	Domingue 2	7 FG			
	WVU - Mil	ke Molina 44	FG			
	WVU - Ke	nnedy McKoy	8 rush (M	olina kick)		
2nd		a'Raun White			oward (Mol	ina kick)
		e Buechele 1				
		inque 19 FG	o rusii (Do	mingue Riek	,	
3rd		Kov 3 rush (N	Aolina kick)			
Siu						
	UT - Collir	n Johnson 20	pass from	Buechele (L	omingue k	ICK)
		WVU	U.	F		
		VVVO	U			

	WVU	UI
First Downs	22	32
Rushes/Yards	38/114	50/218
Passing Yardage	269	318
Passes	21/35/3	31/50/1
Punts	5/223/44.6	4/175/43.8
Fumbles/Lost	1/1	3/2
Return Yardage	31	66
Penalties/Yards	5/55	5/50
Time of Possession	26:18	33:42

WVU RUSHING: McKoy 25-73; WVU PASSING: Howard 21-35-3-269; WVU RECEIVING: White 6-82, Shorts 5-75, Gibson 4-65; WVU TACKLES (TFL/QS): Arndt 12 (1/1), Long 10 (1/1), Fleming 9, Douglas 9; WVU INTERCEPTIONS: Douglas.

UT RUSHING: Foreman 35-167; UT PASSING: Buechele 31-48-1-318; UT RECEIVING: Leonard 7-125, Johnson 7-68; UT TACKLES (TFL/QS): Freeman 8 (1/0), Boyd 7, Roach 7 (3/1); UT INTERCEPTIONS: Locke, Haines (2).

#HailWV

Attendance - 98,673











ME NO 10. NO 0/0 OVERHOMA SC NO 10/0 WEST VIDERNA 20

Game No. 10: No. 8/8 OKLAHOMA 56, No 10/9 West Virginia 28

MORGANTOWN, W.Va. (Nov. 19, 2016) - A cold, snowy November evening was the setting at Milan Puskar Stadium as No. 8/8 Oklahoma defeated No. 10/9 West Virginia, 56-28, in front of 57,645 fans.

It was the first matchup of two Top 10 ranked teams in Morgantown since 1993, and it was Oklahoma that handled the weather conditions and the football better.

Four West Virginia turnovers resulted in 21 points for the Sooners, who jumped out to a 34-0 first-half lead and never looked back.

The loss overshadowed an impressive performance from West Virginia tailback Justin Crawford, who rushed for a career-high 331 yards on 24 carries. He sprung for runs of 36, 36, 45, 45, and 61 yards on his way to the third-best rushing performance in Mountaineer football history.

Oklahoma countered with the strong running of Samaje Perine and Joe Mixon, combining for 307 yards and three touchdowns in the Sooner victory.

West Virginia forced an Oklahoma punt on the game's opening possession, but when the Mountaineers mishandled it, the Sooners recovered at the WVU 34-yard line. Six plays later, it was Perine who opened up the scoring with a two-yard run and a 7-0 OU lead.

OU struck again on its next possession, when quarterback Baker Mayfield hit receiver Dede Westbrook with a short pass that turned into a 75-yard touchdown, giving OU a 14-0 lead with 9:16 left in the opening quarter.

Another West Virginia punt set up the Sooners next score as they traveled 78 yards in nine plays and grabbed a 21-0 advantage on Mayfield's five-yard scoring toss to Jeffery Mead. A 25-yard completion to Westbrook and a 20-yard run by Mixon were the key plays in the drive.

The Mountaineers got their running game going in the second quarter, and used runs of 29 and 36 yards by Crawford to reach the Sooner 11-yard line before a fumble killed the drive.

Oklahoma marched 96 yards in eight plays and took a 28-0 lead when Mixon scored from fiveyards out. Mixon had runs of 20, 13 and five yards to carry the load in the drive.

West Virginia went back on the offensive again on its next possession, using a 61-yard run by Crawford to reach the Oklahoma three-yard line. However a fumbled snap ended this drive, and the Sooners made WVU pay for the miscue.

This time a 97-yard scoring drive allowed the Sooners to jump out to a 34-0 advantage as Perine scored on a nine-yard rush.

After the missed OU extra point, West Virginia finally punched in its first score just before halftime as quarterback Skyler Howard connected with Jovon Durante for a 20-yard pass play.

Trailing 34-7, West Virginia took the third quarter's opening drive all the way down to the OU 27 before the Sooners' Jordan Evans intercepted a Howard fourth-down pass and returned it 80 yards for a 41-7 Sooner lead.

To West Virginia's credit, the Mountaineers kept fighting and after two punts, went on the offensive again before the end of the third quarter.

Crawford broke loose for a 45-yard run, and Howard rushed in from six-yards out to cut the deficit to 41-14 with 2:36 left in the third.

On the next drive, Howard hit receiver Shelton Gibson for a 61-yard completion to set up the quarterback's nine-yard rushing touchdown, putting the score at, 41-21, with 14:25 left in the game.

After forcing another Sooner punt, West Virginia closed the gap to 41-28 when Howard hit Ka'Raun White for a 37-yard scoring pass. The drive covered 85 yards in just 2:32.

West Virginia seemed to have the momentum with plenty of game left, but when the Sooner offense needed to come up big, it did. Mayfield engineered a 5:27 drive that ended with his one-yard run and extended the OU advantage to 49-28.

From there, Oklahoma closed the game with another Mayfield touchdown run that was set up by a 21-yard carry from Perine, and the Sooners left chilly Morgantown with the 28-point victory.

Besides Crawford's strong night, in which he averaged 13.8-yards per carry, top West Virginia performances came from Howard, who threw for two scores and ran for two more. Al-Rasheed Benton and Darrien Howard combined for 24 tackles to pace the defense.

Oklahoma's offensive numbers saw Perine with 160 rushing yards and two scores, Mixon with 147 yards and one touchdown and Mayfeild with two passing touchdowns and two rushing to match Howard's totals. The Sooner defense was led by Emmanuel Beal with eight stops.

Final numbers showed West Virginia clearly in the lead, but turnovers definitely took a toll. The Mountaineers rushed for 388 yards and passed for 191 to total 579 yards. The Sooners collected 316 yards on the ground and 169 through the air for 485 total yards.

As strong as the tandem of Perine and Mixon was, WVU's Crawford outrushed the duo's combined efforts by 24 yards.

With the victory, Oklahoma has now won five straight against the Mountaineers, leading 5-0 in all-time Big 12 play.

SCORING AND STATISTICAL SUMMARY

		AND	UIA		IIOA	LUU	4
		1	2	3	4	Total	
		21					
West Vi	rginia	0	7	7	14	28	
1st	OII - Sam	naje Perine 2 rus	eh (Austin S	eihert kir	·k)		
150	OU - Ded	e Westbrook 75 ery Mead 5 pass	pass from E	Baker Ma	ayfield (Seib	ert kick)	
2nd		: Mixon 5 rush (er kick)		
ZIIU		ne 9 rush (Seib					
		von Durante 20		Skyler Ho	ward (Mike	Molina kick)	
3rd		lan Evans 80 int				Wiemia men	
		oward 6 rush (M		(,		
4th		oward 9 rush (M					
		a'Raun White 37)	
		field 1 rush (Ma		pass froi	m Mayfield)		
	OU - May	field 1 rush (Se	ibert kick)				
		ΟU	WVU				
First Do	wns	27	22				
Rushes		64/316	38/388				
	Yardage	169	191				
Passes		9/15/1	12/27/1				
Punts		5/188/37.6	5/200/40	.0			
Fumble		1/0	3/3				
	Yardage	136	102				
	es/Yards	6/72	7/91				
Time of	Possession	39:54	20:06				

WVU RUSHING: Crawford 24-331; WVU PASSING: Howard 12-27-1-191; WVU RECEIVING: White 4-58, Gibson 2-55:

WVU TACKLES (TFL/QS): Benton 14, Howard 10 , Long 9; WVU INTERCEPTIONS: Douglas.

OU RUSHING: Perine 31-160, Mixon 24-147; OU PASSING: Mayfield 9-15-1-169; OU RECEIVING: Westbrook 2-100, Lewis 2-25; OU TACKLES (TFL/QS): Beal 8, Okoronkwo 7, Hunter 7 (1/0); OU INTERCEPTIONS: Evans.

Attendance - 57,645





DamenowA

GAME NO. 11: No. 19/17 WEST VIRGINIA 49, IOWA STATE 19

AMES, Iowa (Nov. 26, 2016) - West Virginia took advantage of Iowa State mistakes to chalk up its third straight victory over the Cyclones, 49-19, on Thanksgiving weekend at Jack Trice Stadium.

The Mountaineers scored 21 points off Iowa State turnovers, and made the Cyclones pay even more by scoring seven points off an unsuccessful onside kick in the first quarter and another 14 points from stopping ISU on two first-half fourth down plays from near midfield.

Between turnovers and missed ISU opportunities, the Mountaineers pounced for 35 points to break open the game.

Quarterback Skyler Howard threw for five touchdown passes, including a 71-yard scoring play to Shelton Gibson in the third quarter, which was WVU's longest play from scrimmage of the season. The performance marked Howard's third career game of throwing five touchdown passes.

Injuries to three tailbacks forced the WVU coaching staff to burn the redshirt of Martell Pettaway, and the true freshman running back responded with 181 yards rushing, one score and a 6.0 yards per carry average.

Iowa State started the scoring with a 40-yard Cole Netten field goal at the 11:18 mark of the first quarter. When the Cyclones failed on a surprise onside kick, West Virginia started its second drive of the game at the ISU 49-yard line.

It didn't take long to take advantage of the great field position as Howard connected with Ka'Raun White for a 34-yard scoring completion and a 7-3 Mountaineer lead.

West Virginia upped its lead to 14-3, when linebacker Justin Arndt recovered a Mike Warren fumble on a fourth-down try. A 50-yard completion from Howard to Shelton Gibson set up Kennedy McKoy's three-yard run with 4:56 left.

lowa State ignited the home faithful by following up with a 97-yard kickoff return for a touchdown from Kene Nwangwu, putting the score at 14-10.

Before the first quarter ended, the Cyclones added a 28-yard Netten field goal, putting their deficit at 14-13 heading to the second quarter.

Howard found receiver Marcus Simms for a 48-yard touchdown strike after the WVU defense held the Cyclones on another fourth-down attempt. The catch was Simms' first career touchdown.

Before the half ended, Netten added his third field goal, this one from 32 yards, to put the half-time score at 21-16 in favor of West Virginia.

Key for the Mountaineers was the play of the defense. Even though the Cyclones totaled 263

yards of offense in the first half, the defense held lowa State to three field goals.

The strong play from the WVU defense would continue in the second half. Iowa State took the first possession of the third quarter only 19 yards before Howard went to the air again and found Gibson for the 71-yard touchdown catch and a 28-16 Mountaineer lead.

lowa State scored its final points in the contest at the 8:50 mark of the third, when Netten connected on a 31-yard field goal attempt, giving him four on the day.

With West Virginia leading 28-19, a 38-yard run by Howard set up the next score. Pettaway accounted for 36 more yards and ended the 86-yard drive with a four-yard scoring run for his first career touchdown.

Another Iowa State fumble put West Virginia back on offense, and the Mountaineers first score of the fourth quarter was a 40-yard touchdown strike from Howard to Gibson, making it 42-19.

West Virginia closed the scoring at the 10:14 mark of the the fourth, when Howard found tight end Trevon Wesco for a six-yard scoring reception. The score was not only Wesco's first career catch, but his first career touchdown.

To go with his five touchdown passes, Howard totaled 330 yards passing with 161 of those yards going to Gibson. Rasul Douglas turned in his fourth straight game with an interception and led the team with nine tackles. The pick was Douglas' eighth interception of the season and good enough for the No. 1 spot nationally and in the Big 12.

lowa State quarterback Jacob Park finished with 371 yards passing on 23 completions. Running back David Montgomery led the Cyclone rushing attack with 141 yards, while Allen Lazard hauled in four catches for 103 yards. The lowa State defensive effort was paced by Kane Seeley with 11 tackles and two TFL.

Final numbers showed West Virginia with 272 yards rushing and 341 passing for an impressive 613 yards of total offense. Of WVU's seven scoring drives, three went for more than 80 yards (80, 86, 88) and another went for 61 yards.

The Cyclones rushed for 190 yards and passed for 371 to total a strong 561 yards of offense. However, it was the Mountaineer defense that bent but did not break, holding the hosts to four field goals and no offensive touchdowns.

The win improved West Virginia's record to 9-2 overall and 6-2 in the Big 12. The nine wins marked the 18th time in school history that football has achieved at least a nine-win season. Iowa State finished its 2016 campaign, its first under head coach Matt Campbell. at 3-9.

SCORING AND STATISTICAL SUMMARY

		1	2	3	4	Total
		14				
iowa State		13	3	3	0	19
1st		e Netten 40 FG				
		a'Raun White 3			oward (Mike	Molina kick)
		ennedy McKoy: ne Nwangwu 97			a kiak)	
		ten 28 FG	KICKOII TELU	III (IVELLEI	i kick)	
2nd		larcus Simms 4	8 pass from	Howard	(Molina kick	()
	ISU - Net	ten 28 FG				
3rd		nelton Gibson 7	1 pass from	Howard	(Molina kick	:)
		ten 31 FG	4 1- /8.4-1			
4th		artell Pettaway bson 40 pass fi			kiok)	
4111		evon Wesco 6 p				
	****	,,,,,,,,,,,,,,,,,,,,,,,,,,,,,,,,,,,,,,	,400 110111 11	orrara (iii	omia mony	
		WVU	ISU			
First Down	s	25	21			
Rushes/Ya		51/272		0		
Passing Ya	ırdage	341	371			
Passes			23/44/			
Punts		6/217/36.2	3/112/37	7.3		

 Rushes/Yards
 51/272
 34/190

 Passing Yardage
 341
 371

 Passes
 13/23/0
 23/44/1

 Punts
 6/217/36.2
 3/112/37.3

 Fumbles/Lost
 0/0
 4/3

 Return Yardage
 18
 220

 Penalties/Yards
 8/70
 7/85

 Time of Possession
 28:16
 31:44

WVU RUSHING: Pettaway 30-181; WVU PASSING: Howard 12-21-0-330; WVU RECEIVING: Gibson 3-161, Simms 3-76; WVU TACKLES (TFL/QS): Douglas 9, Arndt 8 (1/0); WVU INTERCEPTIONS: Douglas.

ISU RUSHING: Montgomery 21-141; ISU PASSING: Park 23-44-1-371; ISU RECEIVING: Lazard 4-103, Jones 5-83; ISU TACKLES (TFL/QS): Seeley 11 (2/0), Edwards 9 (1/0); ISU INTERCEPTIONS: None.

#HailWV

Attendance - 51,365











Game No. 12: No. 14/13 West Virginia 24, Baylor 21

MORGANTOWN, W.Va. (Dec. 3, 2016) - West Virginia sent off 21 seniors victorious in their final home game at Milan Puskar Stadium by defeating Baylor, 24-21, on a chilly December afternoon in Morgantown.

Both teams seemed to struggle a bit in the early going with the wind and temperatures. However, it was the running of junior tailback Justin Crawford that ignited the Mountaineer offense as he rushed for 209 yards on 28 carries for a 7.5 yards per rush average.

It marked the second time in 2016 that Crawford rushed for more than 200 yards in a game, becoming the first Mountaineer since 2006 to pull off the feat twice in a season.

The Mountaineer defense had a good day against the potent Baylor offense, holding the Bears scoreless in two of the four quarters, while coming up with two interceptions and four sacks.

The opening quarter almost went scoreless until West Virginia broke through at the 2:23 mark with a 50-yard Mike Molina field goal. It was Molina's longest field goal of his career, and gave the Mountaineers a 3-0 advantage.

The Bears came roaring back in the second quarter, scoring the game's next 14 points.

Running back Terence Williams cashed in on a nine-yard run for the game's first touchdown. Williams' score finished off a 75-yard drive, on which he also accounted for a 48-yard run earlier in the possession.

Two drives later, Baylor upped its lead when quarterback Zach Smith completed a 60-yard touchdown reception to receiver KD Cannon. The drive covered 71 yards in two plays with Smith also connecting on an 11-yard pass play to Williams before the scoring play.

The Mountaineers badly needed a spark and got it on their next possession in the form of Daikiel Shorts Jr.'s impressive touchdown catch in the back of the end zone. With half his body leaning out of bounds, Shorts got the tip of his toe down for the score, cutting Baylor's edge to 14-10.

The overall scoring drive also was impressive for West Virginia as it methodically covered 78 yards in 15 plays, with the longest play covering 10 yards.

Trailing 14-10 entering the third quarter, the West Virginia defense kept the Mountaineers in the game until the offense got on track.

Crawford turned in the season's longest run of 63 yards, but a missed field goal provided no points in that possession.

Finally, West Virginia took its first lead in the game with 1:58 left in the third quarter, when senior quarterback Skyler Howard went deep and connected on a 58-yard touchdown strike to Gary Jennings for a 17-14 West Virginia advantage. The 80-yard scoring drive proved to be West Virginia's longest of the game.

The Mountaineers then made Baylor pay for a late third-quarter fumble by Smith on BU's 12-yard line. Marvin Gross Jr. forced the fumble and Darrien Howard recovered.

Four plays later, and the first of the fourth quarter, Howard rushed in from one yard, giving West Virginia what seemed to be a commanding 24-14 lead with 14:57 left in the game.

The Mountaineer defense held Baylor on its next two possessions, but the Bears answered the Howard score with 2:39 left in the game, when Smith connected with receiver Ishmael Zamora for a 43-yard touchdown reception, putting the score at 24-21 in favor of West Virginia.

Baylor's onside kick was recovered by the Mountaineers, but they were unable to run out the clock, giving Baylor one last possession to tie or win the game.

Any hopes Baylor had ended four plays later, when West Virginia's defensive end Noble Nwachukwu sacked Smith and forced a fumble that Darrien Howard recovered to end the threat.

Aside from the strong running from Crawford, West Virginia got 63 yards rushing from true freshman Martell Pettaway, while Howard accounted for two touchdowns passing and one rushing. West Virginia's defensive effort was led by senior linebacker Justin Arndt with nine stops.

Baylor's rushing attack was led by Williams with 90 yards, followed by JaMycal Hasty with 76. Smith totaled 244 yards passing and two touchdowns. Zamora accounted for eight catches for 102 yards, followed by Cannon with five receptions for 84. Baylor's defense was paced by Taylor Young and Travon Blanchard with 15 tackles each, followed by Orion Stewart with 11 stops.

Final numbers showed West Virginia with an impressive 311 yards rushing and 111 passing to total 422 yards of offense. Baylor finished the game at 196 yards on the ground and 244 through the air for 440 total yards.

With the win, West Virginia recorded its 10th win of the season, marking just the ninth time in the program's 125-year history that it has won 10 games. West Virginia's seven Big 12 Conference wins were also the most for the Mountaineers in the school's five years in the league.

The victory gave the Mountaineers a 3-2 all-time series lead against Baylor, and kept the Bears winless all-time at Milan Puskar Stadium.

SCORING AND STATISTICAL SUMMARY

			9		IIGA	LO
		1 0 3	2	3	4	Tota
Baylor		0	14	0	7	21
West Virg	ginia	3	7	7	7	24
1st	WVU - Mi	ke Molina 50 F	G			
2nd		nce Williams 9		Callahan	kick)	
	BU - KD (Cannon 60 pass	from Zach	Smith (C	allańan kick))
	WVU - Da	aikiel Shorts 4 p	ass from S	kyler How	ard (Molina	kick)
3rd		ary Jennings 58		Howard (Molina kick)	
4th	WVU - Ho	oward 1 rush (N	lolina kick)			
		` `				
	BU - Ishm	nael Zamora 43		Smith (Ca	ıllahan kick)	
		BU			Illahan kick)	
	vns	BU 19	pass from WVL 25	J È	ıllahan kick)	
Rushes/	vns Yards	BU 19 41/196	pass from WVL 25 62/31	J È	ıllahan kick)	
Rushes/` Passing	vns Yards Yardage	BU 19 41/196 244	pass from WVL 25 62/31 111) 1	ıllahan kick)	
Rushes/ Passing Passes	vns Yards Yardage	BU 19 41/196 244 15/31/2	pass from WVL 25 62/31 111 10/26	J 1 /0	ıllahan kick)	
Rushes/\ Passing \ Passes Punts	vns Yards Yardage	BU 19 41/196 244 15/31/2 6/248/41.3	pass from WVL 25 62/31 111 10/26, 7/237/3	J 1 /0	ıllahan kick)	
Rushes/ Passing Passes Punts Fumbles	vns Yards Yardage /Lost	BU 19 41/196 244 15/31/2 6/248/41.3 2/2	pass from WVL 25 62/31 111 10/26/ 7/237/3 1/0	J 1 /0	ıllahan kick)	
First Dov Rushes/ Passing Passes Punts Fumbles Return Y Penalties	vns Yards Yardage /Lost ardage	BU 19 41/196 244 15/31/2 6/248/41.3	pass from WVL 25 62/31 111 10/26, 7/237/3) 1 /0 3.9	ıllahan kick)	

WVU RUSHING: Crawford 28-209; WVU PASSING: Howard 10-26-0-111; WVU RECEIVING: Jennings 3-69; WVU TACKLES (TFL/QS): Arndt 9, Battle 7, Harper 7, Brown 7; WVU INTERCEPTIONS: Gross, Tyler.

BU RUSHING: Williams 11-90; Hasty 15-76; BU PASSING: Smith 15-31-2-244; BU RECEIVING: Zamora 8-102, Cannon 5-84; BU TACKLES (TFL/QS): Young 15, Blanchard 15, Stewart 11; BU INTERCEPTIONS: None.

Attendance - 49,229





Russell Athletic Bowl: Miami 31, No. 14/12 West Virginia 14

ORLANDO, Fla. (Dec. 28, 2016) - No. 14/12 West Virginia jumped out to a 7-0 first-quarter lead, but could not overcome Miami's stingy defense and streaky offense in falling to the Hurricanes, 31-14, in the Russell Athletic Bowl.

Miami's defense kept the West Virginia running game in check, and made it difficult for quarterback Skyler Howard to get anything going in the passing game.

While West Virginia's defense also started strong, it could not contain the hot passing of Miami quarterback Brad Kaaya, who got in a rhythm midway through the second quarter to break open a close game.

Kaaya ended up completing 24-of-34 passes for 282 yards and four touchdowns. It was his three touchdown passes in a span of 6:30 in the second quarter that turned the game and set the tone for the second half.

The game's scoring started on the West Virginia side of the scoreboard with 5:40 left in the first quarter. Howard engineered a four-play, 39-yard drive that ended with a six-yard run from tailback Kennedy McKoy for a 7-0 lead.

The advantage held for the rest of the quarter as the Mountaineer defense held Miami to just 19 first-quarter yards and only 12 plays. Conversely, West Virginia collected 87 total yards in the first quarter but could not capitalize on any more scoring due in part to a Miami defense that was starting to assert itself.

West Virginia's defense continued to dominate the Hurricanes until the 6:40 mark of the second quarter when Kaaya connected with Ahmmon Richards for a 51-yard touchdown pass to tie the game at 7-7.

A three-and-out gave the ball back to Miami, and Kaaya started to get into rhythm and led a six-play, 59-yard scoring drive. It was Kaaya's three-yard scoring toss to Malcom Lewis that put the Hurricanes up 14-7, and they never looked back.

After trailing for most of the first half, Miami took a 21-7 lead into the locker room at halftime. Gifted with another three-and-out by his defense, Kaaya marched the 'Canes 70 yards in just 0:52 to grab the 14-point advantage.

Miami had the first possession of the third quarter, and it was vital that West Virginia come up with a stop on the drive. The Mountaineers seemingly did by intercepting Kaaya, but the pick was nullified by a pass interference call.

That was the break the 'Canes needed, and they finished the eight-play, 75-yard drive, and took a 28-7 lead, as Kaaya connected with tight end David Njoku for a 23-yard touchdown pass.

West Virginia did answer the score on its first possession of the second half. Howard led a nine-play 75-yard drive and pulled the Mountaineers to within 14 points at 28-14 when he rushed in from four-yards out for West Virginia's second score of the game. Big plays in the drive included completions to receivers Shelton Gibson of 15 yards, Jovon Durante for 13 and Daikiel Shorts Jr. for 26 vards.

West Virginia was not able to capitalize on the momentum though, and Miami's offense went to

work again.

Kaaya completed four of five passes in leading the Hurricanes on a 47-yard drive that ended with a 30-yard field goal by kicker Michael Badgley with 4:26 left in the third.

The field goal put Miami up 31-14 and ended the scoring for both teams. Fourth-quarter action saw Miami use a heavy rushing attack to run time off the clock, while the Hurricane defense continued to keep the Mountaineer offense off the board.

West Virginia did manage a lengthy nine-play drive in the fourth quarter, but it ended on downs at midfield.

Howard finished with 134 yards passing, 43 rushing and one touchdown in his final game as a starter. During his career, he led West Virginia to a 19-9 record as the starting quarterback.

Shorts led the receivers with 61 yards on five catches. The Mountaineer defense was led by linebacker David Long with 11 tackles and one TFL. Fellow linebacker Al-Rasheed Benton added 10 tackles and one TFL to the totals.

Aside from Kaaya's strong night, Miami got 52 yards rushing from running back Mark Walton. Stacy Coley and Njoku grabbed five catches, while Njoku, Braxton Berrios, Richards and Lewis had touchdown catches in the victory.

The Hurricane defense was led by Corn Elder with seven stops, while Jamal Carter, Rayshawn Jenkins and Zach McCloud each finished with six tackles.

Final numbers showed West Virginia with 95 yards rushing and 134 passing for 229 yards of offense. Miami's final numbers came in at 81 yards rushing and 282 passing for 363 yards of total offense.

With the loss, the Mountaineers dropped to 0-4 in the Russell Athletic Bowl and 15-20 overall in bowl games. West Virginia finished the season at 10-3, while Miami finished at 9-4.

SCORING AND STATISTICAL SUMMARY

			2	3	4	างเลเ
West Vi	irainia	7	0	7	0	14
		0				
1st	WVU - K	Kennedy McKoy 6	3 rush (Mik	e Molina k	(ick)	
2nd	UM - Ah	mmon Richards !	51 pass fro	m Brad K	aava (Micha	ael Badglev kick)
		alcolm Lewis 3 pa				
		axton Berrios 26				
3rd	UM - Da	vid Njoku 23 pas	s from Kaa	ıya (Badgl	ley kick)	
	WVU - S	Skyler Howard 4 r	ush (Molin	a kick)		
	UM - Ba	dgley 30 FG				
		WVU	UM			
First Do	owns	11	20			
Durchas		00/05	04/04			

	WVU	UM
First Downs	11	20
Rushes/Yards	39/95	34/81
Passing Yardage	134	282
Passes	17/26/0	24/34/0
Punts	8/353/44.1	7/281/40.1
Fumbles/Lost	2/1	1/0
Return Yardage	27	31
Penalties/Yards	11/108	8/89
Time of Possession	28:14	31:46

WVU RUSHING: Howard 21-63; WVU PASSING: Howard 17-26-0-134; WVU RECEIVING: Shorts 5-61; WVU TACKLES (TFL/QS): Long 11 (1/0), Benton 10 (1/0); WVU INTERCEPTIONS: None.

UM RUSHING: Walton 17-52; UM PASSING: Kaaya 24-34-0-282; UM RECEIVING: Coley 5-51, Njoku 5-44, Berrios 4-64, Richards 3-68; UM TACKLES (TFL/QS): Elder 7, Carter 6, Jenkins 6 (1/0), McCloud 6 (1/0); UM INTERCEPTIONS: None.

#HailWV

Attendance - 48,625







Date	Opponent	Score	-	overall Record	Conference Record	Time	Attend
Sep 3, 2016	MISSOURI	W 26-11	1	L- O- O	0- 0- 0	3:27	60125
Sep 10, 2016	YOUNGSTOWN STATE	W 38-21	2	2- 0- 0	0- 0- 0	3:38	56261
! Sep 24, 2016 v	s BYU	W 35-32	3	3- 0- 0	0- 0- 0	3:23	38207
* Oct. 1, 2016	KANSAS STATE	W 17-16	4	l- 0- 0	1- 0- 0	3:25	61701
* Oct 15, 2016 a	t Texas Tech	₩ 48-17	5	5- 0- 0	2- 0- 0	3:37	54111
* Oct 22, 2016	TCU	₩ 34-10	6	5- 0- 0	3- 0- 0	3:23	61780
* Oct 29, 2016 a	t Oklahoma State	20-37	L 6	5- 1- 0	3- 1- 0	3:22	59584
* Nov 5, 2016	KANSAS	W 48-21	7	7- 1- 0	4- 1- 0	3:37	56343
* Nov 12, 2016 a	t Texas	W 24-20	8	3- 1- 0	5- 1- 0	3:45	98673
* Nov 19, 2016	#8 OKLAHOMA	28-56	ь 8	3- 2- 0	5- 2- 0	3:27	57645
* Nov 26, 2016 a	t Iowa State	₩ 49-19	9	9- 2- 0	6- 2- 0	3:47	51365
* Dec 3, 2016	BAYLOR	W 24-21	10)- 2- 0	7- 2- 0	3:43	49229
^ Dec 28, 2016 v	s Miami	14-31	L 10)- 3- 0	7- 2- 0	3:19	48625

^{* -} Big 12 Conference

- ! FedExField, Landover, Md.
- ^ Russell Athletic Bowl, Orlando, Fla.

			FIRST 1	DOWNS		RUSHING	PASSING		TOTAL OFFENSE	Return	Turn-
Opponent	Score	Total	Rush	Pass	Pen	Number-Yards	Comp-Att-Int	Yards	Plays-Yards	Yards	Overs
		/	/	/	/	/	/	/	/	/	/
MISSOURI	26-11	24/26	9/13	13/11	2/2	48-241 / 47-180	23-37- 2 / 24-53- 0	253/282	85-494 / 100-462	71/57	3/1
YOUNGSTOWN STATE	38-21	30/21	11/10	16/10	3/1	46-235 / 41-185	20-33- 1 / 15-32- 1	389/220	79-624 / 73-405	68/130	1/1
BYU	35-32	26/27	7/12	17/14	2/1	35-149 / 40-280	31-40- 1 / 23-36- 3	332/241	75-481 / 76-521	175/157	2/4
KANSAS STATE	17-16	21/17	6/7	15/8	0/2	35-124 / 42-120	24-41- 1 / 10-30- 1	298/166	76-422 / 72-286	52/101	2/1
Texas Tech	48-17	28/21	15/6	12/12	1/3	46-332 / 27-34	21-31- 0 / 32-50- 1	318/345	77-650 / 77-379	29/92	0/1
TCU	34-10	25/18	11/11	12/6	2/1	48-158 / 29-152	16-23- 0 / 18-31- 1	231/148	71-389 / 60-300	99/113	0/3
Oklahoma State	20-37	27/17	12/2	14/13	1/2	41-209 / 31-85	24-39- 2 / 26-36- 0	212/273	80-421 / 67-358	28/148	3/0
KANSAS	48-21	28/18	13/6	11/10	4/2	47-341 / 37-150	17-28- 0 / 21-36- 2	264/291	75-605 / 73-441	83/102	1/2
Texas	24-20	22/32	7/16	15/15	0/1	38-114 / 50-218	21-35- 3 / 31-50- 1	269/318	73-383 / 100-536	25/66	4/3
OKLAHOMA	28-56	22/27	14/15	6/7	2/5	38-388 / 64-316	12-27- 1 / 9-15- 1	191/169	65-579 / 79-485	108/136	4/1
Iowa State	49-19	25/21	13/9	10/12	2/0	51-272 / 34-190	13-23- 0 / 23-44- 1	341/371	74-613 / 78-561	18/220	0/4
BAYLOR	24-21	25/19	14/7	5/12	6/0	62-311 / 41-196	10-26- 0 / 15-31- 2	111/244	88-422 / 72-440	67/70	0/4
Miami	14-31	11/20	3/4	6/14	2/2	39-95 / 34-81	17-26- 0 / 24-34- 0	134/282	65-229 / 68-363	27/31	1/0

Note: Game totals are displayed in the format TEAM/OPPONENT for each category

West Virginia University West Virginia Overall Team Statistics (as of Jan 13, 2017) All games

Team Statistics	WVU	OPP
SCORING	405	312
Points Per Game	31.2	24.0
Points Off Turnovers	66	68
FIRST DOWNS	314	284
Rushing	135	118
Passing	152	144
Penalty	27	22
RUSHING YARDAGE	2969	2187
Yards gained rushing	3277	2429
Yards lost rushing	308	242
Rushing Attempts	574	517
Average Per Rush	5.2	4.2
Average Per Game	228.4	168.2
TDs Rushing	24	14
PASSING YARDAGE	3343	3350
Comp-Att-Int	249-409-11	271-478-14
Average Per Pass	8.2	7.0
Average Per Catch	13.4	12.4
Average Per Game	257.2	257.7
TDs Passing	26	21
TOTAL OFFENSE	6312	5537
Total Plays	983	995
Average Per Play	6.4	5.6
Average Per Game	485.5	425.9
KICK RETURNS: #-Yards	32-677	49-1125
PUNT RETURNS: #-Yards	21-39	18-108
INT RETURNS: #-Yards	14-134	11-185
KICK RETURN AVERAGE	21.2	23.0
PUNT RETURN AVERAGE	1.9	6.0
INT RETURN AVERAGE	9.6	16.8
FUMBLES-LOST	13-10	20-11
PENALTIES-Yards	85-823	95-891
Average Per Game	63.3	68.5
PUNTS-Yards	59-2462	68-2765
	41.7	40.7
Average Per Punt Net punt average	38.2	38.3
KICKOFFS-Yards	80-4650	64-3995
	58.1	62.4
Average Per Kick		40.1
Net kick average	36.2	
TIME OF POSSESSION/Game 3RD-DOWN Conversions	29:07	30:53 83/206
	80/187	
3rd-Down Pct	43%	40%
4TH-DOWN Conversions	8/16	7/20
4th-Down Pct	50%	35%
SACKS BY-Yards	23-154	25-195
MISC YARDS	1	0
TOUCHDOWNS SCORED	51	37
FIELD GOALS-ATTEMPTS	16-24	18-23
ON-SIDE KICKS	0-0	1-3
RED-ZONE SCORES	(46-57) 81%	(42-50) 84%
RED-ZONE TOUCHDOWNS	(33-57) 58%	(25-50) 50%
PAT-ATTEMPTS	(51-51) 100%	(32-33) 97%
ATTENDANCE	403084	263733
Games/Avg Per Game	7/57583	4/65933
Neutral Site Games		2/43416

Score by Quarters	1st	2nd	3rd	4th	ОТ	Total
West Virginia	95	101	106	103	0	405
Opponents	67	111	60	74	0	312

West Virginia University West Virginia Overall Individual Statistics (as of Jan 13, 2017) All games

Rushing	gp att gain loss net avg td lg avg/g	Punt Returns	no.	yds	avg	td	lg
Crawford, Justin	13 163 1203 19 1184 7.3 4 63 91.1	Jennings, Gary	21	39	1.9	0	18
Shell III, Rushel	10 113 531 17 514 4.5 5 23 51.4	Total	21	39	1.9	0	18
McKoy, Kennedy	13 73 483 11 472 6.5 4 44 36.3	Opponents	18	108	6.0	0	27
Howard, Skyler	13 142 675 212 463 3.3 10 38 35.6						
Pettaway, Martell	3 49 268 8 260 5.3 1 23 86.7	Interceptions	no.	yds	avg	td	lg
Wellman, Elijah	13 14 47 3 44 3.1 0 11 3.4	Douglas, Rasul	8	101	12.6	1	54
Gibson, Shelton	13 2 29 0 29 14.5 0 25 2.2	Tyler, Jeremy	2	0	0.0	0	0
Durante, Jovon	13 3 24 9 15 5.0 0 20 1.2	Gross Jr., Marvin	1	18	18.0	0	18
Crest Jr., William	9 4 17 7 10 2.5 0 9 1.1	Benton, Al-Rasheed	1	13	13.0	0	13
Orlosky, Tyler	13 1 0 2 -2 -2.0 0 0 -0.2	Fleming, Maurice	1	2	2.0	0	2
TEAM	13 10 0 20 -20 -2.0 0 0 -1.5	Walters, Sean	1	0	0.0	0	0
Total	13 574 3277 308 2969 5.2 24 63 228.4	Total	14	134	9.6	1	54
Opponents	13 517 2429 242 2187 4.2 14 56 168.2	Opponents	11	185	16.8	1	80
		• •					
Passing	gp effic comp-att-int pct yds td lg avg/g	Kick Returns	no.	yds	avg	td	lg
Howard, Skyler	13 146.62 247-404-10 61.1 3328 26 71 256.0	Gibson, Shelton	29	633	21.8	0	51
Chugunov, Chris	3 25.20 2-5-1 40.0 15 0 11 5.0	Jennings, Gary	2	28	14.0	0	21
Total	13 145.14 249-409-11 60.9 3343 26 71 257.2	Durante, Jovon	1	16	16.0	0	16
Opponents	13 124.21 271-478-14 56.7 3350 21 75 257.7	Total	32	677	21.2	0	51
		Opponents	49	1125	23.0	1	97
Receiving	gp no. yds avg td lg avg/g						
Shorts Jr., Daikiel	13 63 894 14.2 5 53 68.8	Fumble Returns	no.	yds	avg	td	lg
White, Ka'Raun	11 48 583 12.1 5 53 53.0	Total	0	0	0.0	0	0
Gibson, Shelton	13 43 951 22.1 8 71 73.2	Opponents	2	5	2.5	0	5
Durante, Jovon	13 35 331 9.5 2 51 25.5						
Crawford, Justin	13 14 68 4.9 1 17 5.2						
Shell III, Rushel	10 12 100 8.3 0 28 10.0						
Jennings, Gary	13 10 165 16.5 2 58 12.7						
McKoy, Kennedy	13 9 64 7.1 1 21 4.9						
Simms, Marcus	10 6 95 15.8 1 48 9.5						
Mathis, Devonte	13 4 57 14.2 0 20 4.4						
Pettaway, Martell	3 2 21 10.5 0 25 7.0						
Wellman, Elijah	13 2 8 4.0 0 4 0.6						
Wesco, Trevon	10 1 6 6.0 1 6 0.6						
Total	10 040 0040 10 4 07 71 007 0						

13 271 3350 12.4 21 75 257.7

26 71 257.2

13 249 3343 13.4

Total

Opponents

West Virginia University West Virginia Overall Individual Statistics (as of Jan 13, 2017) All games

				PAT					
Scoring	td	fg	kick	rush	rcv pa	iss	dxp	saf	pts
Molina, Mike	-	15-22	51-51	-	-	-	-	-	96
Howard, Skyler	10	-	-	-	-	-	-	-	60
Gibson, Shelton	8	-	-	-	-	-	-	-	48
McKoy, Kennedy	5	-	-	-	-	-	-	-	30
Shorts Jr., Daikiel	5	-	-	-	-	-	-	-	30
Crawford, Justin	5	-	-	-	-	-	-	-	30
White, Ka'Raun	5	-	-	-	-	-	-	-	30
Shell III, Rushel	5	-	-	-	-	-	-	-	30
Jennings, Gary	2	-	-	-	-	-	-	-	12
Durante, Jovon	2	-	-	-	-	-	-	-	12
Wesco, Trevon	1	-	-	-	-	-	-	-	6
Pettaway, Martell	1	-	-	-	-	-	-	-	6
Simms, Marcus	1	-	-	-	-	-	-	-	6
Douglas, Rasul	1	-	-	-	-	-	-	-	6
Lambert, Josh	-	1-2	-	-	-	-	-	-	3
Total	51	16-24	51-51	-	-	-	-	-	405
Opponents	37	18-23	32-33	-	2 2	-4	-	-	312

Total Offense	g	plays	rush	pass	total	avg/g
Howard, Skyler	13	546	463	3328	3791	291.6
Crawford, Justin	13	163	1184	0	1184	91.1
Shell III, Rushel	10	113	514	0	514	51.4
McKoy, Kennedy	13	73	472	0	472	36.3
Pettaway, Martell	3	49	260	0	260	86.7
Wellman, Elijah	13	14	44	0	44	3.4
Gibson, Shelton	13	2	29	0	29	2.2
Chugunov, Chris	3	5	0	15	15	5.0
Durante, Jovon	13	3	15	0	15	1.2
Crest Jr., William	9	4	10	0	10	1.1
Orlosky, Tyler	13	1	-2	0	-2	-0.2
TEAM	13	10	-20	0	-20	-1.5
Total	13	983	2969	3343	6312	485.5
Opponents	13	995	2187	3350	5537	425.9

Field Goals	fg	pct.	01-19	20-29	30-39	40-49	50-99	Ig	blk
Molina, Mike	15-22	68.2	1-1	5-6	7-10	1-4	1-1	50	0
Lambert, Josh	1-2	50.0	0-0	0-0	1-2	0-0	0-0	37	0

FG Sequence	West Virginia	Opponents
Missouri	(19),(26),(21),(33)	(24),24,42
Youngstown State	30,(32)	-
BYU	-	(22),(25)
Kansas State	30,(37)	(37),(31),(22),43
Texas Tech	43,(34),(22)	(42)
TCU	47,(38),(26)	(30)
Oklahoma State	(36),39,(21)	(32),(25),38,(22)
Kansas	(35),27,(39)	-
Texas	(44)	(27),(19),37
Oklahoma	-	-
Iowa State	-	(40),(28),(32),(31)
Baylor	46,(50),31	-
Miami	-	(30)

Punting	no.	yds	avg	lg	tb	fc	i20	50+	blk
Kinney, Billy	59	2462	41.7	63	5	22	17	7	0
Total	59	2462	41.7	63	5	22	17	7	0
Opponents	68	2765	40.7	62	6	14	24	11	0
Kickoffs	no.	yds	avg	tb	ob	retr	1 1	net	ydln
Kickoffs Molina, Mike		yds 4608				retr	<u>ı</u>	net	ydln
		4608				retr	<u>ı 1</u>	net	<u>ydln</u>
Molina, Mike	79 1	4608	58.3 42.0	25 0	4 0	23.0		•	ydln 28
Molina, Mike Lambert, Josh	79 1 80	4608 42	58.3 42.0 58.1	25 0 25	4 0 4) 36	5.2	

Numbers in (parentheses) indicate field goal was made.

West Virginia University West Virginia Overall Individual Statistics (as of Jan 13, 2017) All games

All Purpose	g	rush	rcv	pr	kr	ir	total	avg/g
Gibson, Shelton	13	29	951	0	633	0	1613	124.1
Crawford, Justin	13	1184	68	0	0	0	1252	96.3
Shorts Jr., Daiki	13	0	894	0	0	0	894	68.8
Shell III, Rushel	10	514	100	0	0	0	614	61.4
White, Ka'Raun	11	0	583	0	0	0	583	53.0
McKoy, Kenned	13	472	64	0	0	0	536	41.2
Howard, Skyler	13	463	0	0	0	0	463	35.6
Durante, Jovon	13	15	331	0	16	0	362	27.8
Pettaway, Martel	3	260	21	0	0	0	281	93.7
Jennings, Gary	13	0	165	39	28	0	232	17.8
Douglas, Rasul	13	0	0	0	0	101	101	7.8
Simms, Marcus	10	0	95	0	0	0	95	9.5
Mathis, Devonte	13	0	57	0	0	0	57	4.4
Wellman, Elijah	13	44	8	0	0	0	52	4.0
Gross Jr., Marvi	13	0	0	0	0	18	18	1.4
Benton, Al-Rash	13	0	0	0	0	13	13	1.0
Crest Jr., Willia	9	10	0	0	0	0	10	1.1
Wesco, Trevon	10	0	6	0	0	0	6	0.6
Fleming, Mauric	12	0	0	0	0	2	2	0.2
Orlosky, Tyler	13	-2	0	0	0	0	-2	-0.2
TEAM	13	-20	0	0	0	0	-20	-1. <u>5</u>
Total	13	2969	3343	39	677	134	7162	550.9
Opponents	13	2187	3350	108	1125	185	6955	535.0

West Virginia University West Virginia Overall Defensive Statistics (as of Jan 13, 2017) All games

				Ta	ackles		Sacks	Pass d	efense		Fumbles		blkd	
##	Defensive Leaders	gp	ua	a	tot	tfl/yds	no-yds	int-yds	brup	qbh	rcv-yds	ff	kick	saf
30	Arndt, Justin	13	56	28	84	7.5-37	3.0-28		1	1		1		
3D	Benton, Al-Rasheed	13	43	37	80	1.0-1		1-13		3	1-0			
22	Harper, Jarrod	13	54	17	71	3.0-5			1					
13	Douglas, Rasul	13	49	21	70	3.5-14	1.0-11	8-101	8			1		
49	Howard, Darrien	13	39	27	66	6.0-31	3.0-28			1	2-0	1		
1E	Long, David	13	37	28	65	4.5-21	2.0-9			2		1		
8D	White, Kyzir	12	47	11	58	7.0-26	3.0-19		5	1	1-0	2		
2D	Tyler, Jeremy	13	46	11	57	1.0-3		2-0	8			1		
24	Fleming, Maurice	12	43	5	48	2.0-6		1-2	9		1-0	1		
97	Nwachukwu, Noble	12	27	13	40	7.5-32	4.0-24		2	3	1-0	1		
95	Brown, Christian	13	19	16	35	4.5-16	2.0-11		3		2-0		1	
88	Shuler II, Adam	13	18	15	33	2.0-2	1.0-1					1		
1D	Crawford, Antonio	9	22	3	25	2.0-6			6					
1B	Avery, Toyous	11	21	3	24	1.0-1			4					
18	Gross Jr., Marvin	13	13	11	24	3.0-15	2.0-9	1-18	1			2		
27	Walters, Sean	13	16	7	23	2.0-12	1.0-9	1-0	1	2				
19	Battle, Elijah	11	21	2	23	0.5-1			1					
14	Kyeremeh, Nana	13	10	3	13				1		1-0			
7D	Sharif, Khairi	12	10	2	12						1-0			
46	Donahue, Reese	12	6	6	12									
5D	Preston, Xavier	10	8	3	11	1.0-5	1.0-5			1				
38	Commodore, Shane	13	4	5	9						1-0	1		
92	Lewis, Jon	13	3	1	4									
44	Christian II, Hodari	9	4		4	2.0-4								
5	Durante, Jovon	13	2		2									
9D	Stewart, Jovanni	12	2		2									
12	Jennings, Gary	13	1	1	2									
52	Meadows, Nick	13	2		2									
53	McKivitz, Colton	13	2		2									
67	Shriner, Alec	6	_	2	2									
28	Wellman, Elijah	13	1	1	2									
40	Daniels, Mike	6	1		1									
62	Bosch, Kyle	13	1		1									
56	Lingafelter, Grant	8	1		1				·		·			·
31	Sandwisch, Zach	1	1	•	1	•		•	•		•			•
4	McKoy, Kennedy	13		1	1	•	i		•		•			i
2	White, Ka'Raun	11	1		1	•		•	•		•		•	•
45	Hensley, Adam	7	1		1	•							·	
48	Molina, Mike	13	1	•	1		·		•		•			•
1	Gibson, Shelton	13	1		1	·	·							
1	Total	13	634	280	914	61-238	23-154	14-134	<u> </u>	14	11-0	13	<u>·</u> 1	•
	Opponents	13	648	266	914	75-299	25-154	11-185	32	17	10-5	8		
	Opponents	13	040	200	714	10-277	20-170	11-103	JZ	17	10-5	0		

		SEA	ASON									CA	AREER						
Rushing	gp	att	gain	loss	net	avg	td	lg	avg/g		gp	att	gain	loss	net	avq	td	lg	avg/g
Crawford, Justin	13	163	1203		1184	7.3	4	63	91.1		13	163	1203	19	1184	7.3	4	63	91.1
Shell III, Rushel	10	113	531	17	514	4.5	5	23	51.4		35	450	2102	92	2010	4.5	20	54	57.4
McKoy, Kennedy	13	73	483	11	472	6.5	4	44	36.3		13	73	483	11	472	6.5	4	44	36.3
Howard, Skyler	13	142	675	212	463		10	38	35.6		30	321	1573	468	1105	3.4	16	50	36.8
Pettaway, Martell	3	49	268	8	260	5.3	1	23	86.7		3	49	268	8	260	5.3	1	23	86.7
Wellman, Elijah	13	14	47	3	44	3.1	0	11	3.4		38	30	129	8	121	4.0	1	17	3.2
Gibson, Shelton	13	2	29	0		14.5	0	25	2.2		38	2	29	0	29	14.5	0	25	0.8
Durante, Jovon	13	3	24	9	15	5.0	0	20	1.2		25	3	24	9	15	5.0	0	20	0.6
Crest Jr., William	9	4	17	7	10	2.5	0	9	1.1		21	29	175	31	144	5.0	2	28	6.9
Orlosky, Tyler	13	1	0	2		-2.0	0	0	-0.2		50	1	0	2	-2	-2.0	0	0	0.0
TEAM	13	10	0	20		-2.0	0	0	-1.5										
Total	13	574	3277		2969		24	63	228.4										
Opponents	13	517	2429		2187		14	56	168.2										
• • • • • • • • • • • • • • • • • • • •																			
Passing	gp	eff	ic com	p-att-in	t po	ct y	/ds	td	lg avg/g		gp	effi	c comp	-att-int	pct	yds	td td	lg	avg/g
Howard, Skyler	13			-404-10				26	71 256.0		30	140.39		917-24	57.1	7302		71	243.4
Chugunov, Chris	3	25.2		2-5-1	40.		15	0	11 5.0		3	25.20		5-1	40.0	15		11	5.0
Total	13	145.1		-409-11				26	71 257.2										
Opponents	13	124.2	21 271	-478-14	56.		50	21	75 257.7										
- 11																			
Receiving	gp	no.	yds	avg	td	lg	avg/g	a			gp	no.	yds	avq	td	lg	avg/g		
Shorts Jr., Daikiel	13	63	894	14.2	5	53	68.8				51	177	2263	12.8	14	53	44.4		
White, Ka'Raun	11	48	583	12.1	5	53	53.0	0			20	63	858	13.6	5	53	42.9		
Gibson, Shelton	13	43	951	22.1	8	71	73.2				38	84	1898	22.6	17	71	49.9		
Durante, Jovon	13	35	331	9.5	2	51	25.5	5			25	59	709	12.0	7	57	28.4		
Crawford, Justin	13	14	68	4.9	1	17	5.2				13	14	68	4.9	1	17	5.2		
Shell III, Rushel	10	12	100	8.3	0	28	10.0				35	49	341	7.0	0	28	9.7		
Jennings, Gary	13	10	165	16.5	2	58	12.7				26	17	281	16.5	3	64	10.8		
McKoy, Kennedy	13	9	64	7.1	1	21	4.9				13	9	64	7.1	1	21	4.9		
Simms, Marcus	10	6	95	15.8	1	48	9.5	5			10	6	95	15.8	1	48	9.5		
Mathis, Devonte	13	4	57	14.2	0	20	4.4				39	17	186	10.9	0	20	4.8		
Pettaway, Martell	3	2	21	10.5	0	25	7.0				3	2	21	10.5	0	25	7.0		
Wellman, Elijah	13	2	8	4.0	0	4	0.6				38	11	35	3.2	3	10	0.9		
Wesco, Trevon	10	1	6	6.0	1	6	0.6				10	1	6	6.0	1	6	0.6		
Total	13	249	3343	13.4	26	71	257.2												
Opponents	13	271	3350	12.4	21		257.												
• •																			
Total Offense	g	plays	rush	pass	total	avg/	g			g	pla	ıys r	ush	pass	total	avg/g	I		
Howard, Skyler	13	546	463	3328	3791	291.	6			30	12	38 1	105	7302	8407	280.2	5		
Crawford, Justin	13	163	1184	0	1184	91.	1			13	1	63 1	184	0	1184	91.1			
Shell III, Rushel	10	113	514	0	514	51.	4			35			010	0	2010	57.4	ļ		
McKoy, Kennedy	13	73	472	0	472	36.	3			13		73	472	0	472	36.3	3		
Pettaway, Martell	3	49	260	0	260	86.	7			3		49	260	0	260	86.7	1		
Wellman, Elijah	13	14	44	0	44	3.	4			38		30	121	0	121	3.2	2		
Gibson, Shelton	13	2	29	0	29	2.	2			38		2	29	0	29	3.0	3		
Chugunov, Chris	3	5	0	15	15	5.	0			3		5	0	15	15	5.0)		
Durante, Jovon	13	3	15	0	15	1.				25		3	15	0	15	0.6)		
Crest Jr., William	9	4	10	0	10	1.				21			144	131	275	13.1			
Orlosky, Tyler	13	1	-2	0	-2					50		1	-2	0	-2	0.0			
TEAM	13	10	-20	0	-20														
Total	13	983	2969	3343	6312	485.													
Opponents	13	995	2187		5537														

SEASON CAREER

			1	PA ⁻	Т		1							PAT					
Scoring	td	fq	kick	rush		pass	dxp	saf	pts	td	fq	kick		ush	rcv	pass	dxp	saf	pts
Molina, Mike		15-22	51-51	-	-	-	-	-	96	-	15-22	53-53	3	-	-	-	-	-	98
Howard, Skyler	10	-	-	-	-	-	-	-	60	16	-	-		-	-	-	-	-	96
Gibson, Shelton	8	-	-	-	-	-	-	-	48	18	-	-		-	-	-	-	-	108
McKoy, Kennedy	5	-	-	-	-	-	-	-	30	5	-	-		-	-	-	-	-	30
White, Ka'Raun	5	-	-	-	-	-	-	-	30	5	-	-		-	-	-	-	-	30
Shorts Jr., Daikiel	5	-	-	-	-	-	-	-	30	14	-	-		-	-	-	-	-	84
Crawford, Justin	5	-	-	-	-	-	-	-	30	5	-	-		-	-	-	-	-	30
Shell III, Rushel	5	-	-	-	-	-	-	-	30	20	-	-		-	-	-	-	-	120
Durante, Jovon	2	-	-	-	-	-	-	-	12	7	-	-		-	-	-	-	-	42
Jennings, Gary	2	-	-	-	-	-	-	-	12	3	-	-		-	-	-	-	-	18
Douglas, Rasul	1	-	-	-	-	-	-	-	6	1	-	-		-	-	-	-	-	6
Wesco, Trevon	1	-	-	-	-	-	-	-	6	1	-	-		-	-	-	-	-	6
Simms, Marcus	1	-	-	-	-	-	-	-	6	1	-	-		-	-	-	-	-	6
Pettaway, Martell	1	-	-	-	-	-	-	-	6	1	-	-		-	-	-	-	-	6
Lambert, Josh	-	1-2	-	-	-	-	-	-	3	-	69-92	133-13	35	-	-	-	-	-	340
Total	51	16-24	51-51	-	-	-	-	-	405										
Opponents		18-23	32-33	-	2	2-4	-	-	312										
			•				•												
Punt Returns	no		avg	td I	g					no.	yds	avg	td	- 1	lg				
Jennings, Gary	21	39	1.9	0 1	8					34	108	3.2	0	2	<u>lg</u> 21				
Total	21	39	1.9	0 1	8														
Opponents	18	3 108	6.0	0 2	7														
Kick Returns	no			td I						no.	yds	avg	td		lg				
Gibson, Shelton	29	633	21.8	0 5						53	1244	23.5	1	10	00				
Jennings, Gary	2	2 28	14.0	0 2	1					7	145	20.7	0		35				
Durante, Jovon	1		16.0	0 1						15	332	22.1	0	4	3				
Total	32		21.2	0 5	1														
Opponents	49	1125	23.0	1 9	7														
Interceptions	no				g					no.	yds	avg	td	I	lg				
Douglas, Rasul	3	3 101		1 5	4					9	101	11.2	1		4				
Tyler, Jeremy	2	2 0		0	0					3	16	5.3	0	1	6				
Fleming, Maurice	1				2					1	2	2.0	0		2				
Benton, Al-Rasheed	1	13	13.0	0 1	3					1	13	13.0	0	1	3				
Walters, Sean	1			0	0					1	0	0.0	0		0				
Gross Jr., Marvin	1		18.0	0 1	8					1	18	18.0	0	1	8				
Total	14			1 5															
Opponents	11	185	16.8	1 8	0														
Fumble Returns	no				g					no.	yds	avg	td		lg				
Total	(0														
Opponents	2	2 5	2.5	0	5														

			SEA	SON								CAREE	R				
All Purpose	g	rush	rcv	pr	kr	ir	total	avg/g		g	rush	rcv	pr	kr	ir	total	avg/g
Gibson, Shelton	13	29	951	0	633	0	1613	124.1		38	29	1898	0	1244	0	3171	83.4
Crawford, Justin	13	1184	68	0	0	0	1252	96.3		13	1184	68	0	0	0	1252	96.3
Shorts Jr., Daikie	13	0	894	0	0	0	894	68.8		51	0	2263	0	0	0	2263	44.4
Shell III, Rushel	10	514	100	0	0	0	614	61.4		35	2010	341	3	61	0	2415	69.0
White, Ka'Raun	11	0	583	0	0	0	583	53.0		20	0	858	0	0	0	858	42.9
McKoy, Kennedy	13	472	64	0	0	0	536	41.2		13	472	64	0	0	0	536	41.2
Howard, Skyler	13	463	0	0	0	0	463	35.6		30	1105	0	0	0	0	1105	36.8
Durante, Jovon	13	15	331	0	16	0	362	27.8		25	15	709	14	332	0	1070	42.8
Pettaway, Martell	3	260	21	0	0	0	281	93.7		3	260	21	0	0	0	281	93.7
Jennings, Gary	13	0	165	39	28	0	232	17.8		26	0	281	108	145	0	534	20.5
Douglas, Rasul	13	0	0	0	0	101	101	7.8		24	0	0	0	0	101	101	4.2
Simms, Marcus	10	0	95	0	0	0	95	9.5		10	0	95	0	0	0	95	9.5
Mathis, Devonte	13	0	57	0	0	0	57	4.4		39	0	186	0	0	0	186	4.8
Wellman, Elijah	13	44	8	0	0	0	52	4.0		38	121	35	0	0	0	156	4.1
Gross Jr., Marvin	13	0	0	0	0	18	18	1.4		37	0	0	0	0	18	18	0.5
Benton, Al-Rashe	13	0	0	0	0	13	13	1.0		39	0	0	0	0	13	13	0.3
Crest Jr., William	9	10	0	0	0	0	10	1.1		21	144	29	0	0	0	173	8.2
Wesco, Trevon	10	0	6	0	0	0	6	0.6		10	0	6	0	0	0	6	0.6
Fleming, Maurice	12	0	0	0	0	2	2	0.2		12	0	0	0	0	2	2	0.2
Orlosky, Tyler	13	-2	0	0	0	0	-2	-0.2		50	-2	0	0	0	0	-2	0.0
TEAM	13	-20	0	0	0	0	-20	-1.5									
Total	13	2969	3343	39	677	134	7162	550.9									
Opponents	13	2187	3350	108	1125	185	6955	535.0									
Field Goals			att goo							att	good	long	blkd				
Molina, Mike		2	22 1			0				22	15	50	0				
Lambert, Josh				1 3		0				92	69	55	6				
Total			24 1			0											
Opponents		2	23 1	8 4.	2	1											
Punting				no.	vds a	vg Ig	blk		r	no.	yds	avg lg	blk				
Kinney, Billy				59 2						59	2462	41.7 63	0				
Total				59 2		1.7 63				0,							
Opponents					765 40												
Kickoffs		no.	yds a	ıvg tb	ob				r	no.	yds	avg tb	ob				
Molina, Mike			4608 58	3.3 25	4					87	5118	58.8 28					
Lambert, Josh		1	42 42		0					3	128	42.7					
Total			4650 58		4					-	0		J				
Opponents			3995 62		2												
- 1																	

	SE	ASON	N									(CARE	ER								
## Defensive Leaders	gp	ua	а	total	tfl	sack	int p	bu	fr	ff	blk	gp	ua	a	total	tfl	sack	int p	obu	fr	ff	blk
30 Arndt, Justin	13	56	28	84	7.5	3.0		1		1		48	73	38	111	7.5	3.0		1	1	2	
3D Benton, Al-Rasheed	13	43	37	80	1.0		1		1			39	60	47	107	5.0		1		1		
22 Harper, Jarrod	13	54	17	71	3.0			1				51	98	32	130	7.0	1.0		5	1	1	1
13 Douglas, Rasul	13	49	21	70	3.5	1.0	8	8		1		24	55	23	78	3.5	1.0	9	9		2	
49 Howard, Darrien	13	39	27	66	6.0	3.0			2	1		38	58	34	92	9.5	4.0		1	2	1	
1E Long, David	13	37	28	65	4.5	2.0				1		13	37	28	65	4.5	2.0				1	
8D White, Kyzir	12	47	11	58	7.0	3.0		5	1	2		12	47	11	58	7.0	3.0		5	1	2	
2D Tyler, Jeremy	13	46	11	57	1.0		2	8	·	1		46	84	19	103	4.0		3	11	1	3	
24 Fleming, Maurice	12	43	5	48	2.0		1	9	1	1		12	43	5	48	2.0		1	9	1	1	
97 Nwachukwu, Noble	12	27	13	40	7.5	4.0		2	1	1		47	89	37	126	29.5	15.5		7	1	3	
95 Brown, Christian	13	19	16	35	4.5	2.0		3	2		1	53	65	38	103	11.0	4.0		4	2	1	_1
88 Shuler II, Adam	13	18	15	33	2.0	1.0	•	;		ı		13	18	15	33	2.0	1.0		;		1	
1D Crawford, Antonio	9	22 13	3 11	25 24	2.0	2.0	1	6		ว		9 37	22 32	3 21	25 53	2.0 4.5	2.0	1	6	•	2	
18 Gross Jr., Marvin 1B Avery, Toyous	11	21	3	24	1.0	2.0	I	1	•	2		11	21	3	24	1.0	2.0	ı	4	•	2	•
1B Avery, Toyous 27 Walters, Sean	13	16	3 7	23	2.0	1.0	1	4				43	35	10	45	3.0	2.0	1	4	•	•	•
19 Battle, Elijah	11	21	2	23	0.5	1.0	ı	1	•	•	•	11	21	2	23	0.5	2.0	- 1	1	•	٠	
14 Kyeremeh, Nana	13	10	3	13	0.0			1	1			43	37	13	50	0.5		1	4	2	1	
7D Sharif, Khairi	12	10	2	12	0.0	•	•	ı	1	•		25	15	3	18	0.0		ļ	4	1	. !	•
46 Donahue, Reese	12	6	6	12	0.0		•	•		•	•	12	6	6	12	0.0	•	•	•			
5D Preston, Xavier	10	8	3	11	1.0	1.0	•	•	•	•	•	32	19	12	31	4.0	1.0	•	•		•	•
38 Commodore, Shane	13	4	5	9	0.0	1.0	•	•	1	1	•	19	5	7	12	0.0	1.0	•		1	1	-i
92 Lewis, Jon	13	3	1	4	0.0							27	6	6	12	0.0						
44 Christian II, Hodari	9	4		4	2.0							18	7		7	2.0					1	
67 Shriner, Alec	6		2	2	0.0							6		2	2	0.0						
28 Wellman, Elijah	13	1	1	2	0.0							38	1	1	2	0.0						
52 Meadows, Nick	13	2		2	0.0							16	2		2	0.0						
12 Jennings, Gary	13	1	1	2	0.0							26	1	1	2	0.0						
53 McKivitz, Colton	13	2		2	0.0							13	2		2	0.0						
5 Durante, Jovon	13	2		2	0.0							25	2		2	0.0						
9D Stewart, Jovanni	12	2		2	0.0							12	2		2	0.0						
62 Bosch, Kyle	13	1		1	0.0							26	1		1	0.0						
56 Lingafelter, Grant	8	1		1	0.0							22	1		1	0.0						
40 Daniels, Mike	6	1		1	0.0							6	1		1	0.0						
45 Hensley, Adam	7	1		1	0.0							7	1		1	0.0						
48 Molina, Mike	13	1		1	0.0							18	2		2	0.0						
4 McKoy, Kennedy	13		1	1	0.0							13	10	1	1	0.0						
1 Gibson, Shelton	13	1		1	0.0	•	•					38	12	3	15	0.0					ı	
2 White, Ka'Raun	11	1		1	0.0							20 1	1		1	0.0				·		
31 Sandwisch, Zach Total	13	634	280	914	0.0	23	14	51	11	13	<u>.</u>	ı	I		1	0.0						
Opponents	13	648		914	75	25	11		10	8	ı											
Орронента	13	040	200	714	75	20	11	JZ	10	O	•											

West Virginia University West Virginia Team Game-by-Game (as of Jan 13, 2017) All games

TEAM STATISTICS

			Rushin	g		F	Receivir	ng		Pas	sing			Kic	k Retu	ırns		Pu	nt Retu	ırns	- 1	tot
Date	Opponent	no.	yds	td	lg	no.	yds	td	lg	cmp-att-int	yds	td	lg	no.	yds	td	lg	no.	yds	td	lg	off
Sep 3	MISSOURI	48	241	2	29	23	253	0	29	23-37-2	253	0	29	2	64	0	34	4	7	0	8	494
Sep 10	YOUNGSTOWN STATE	46	235	0	22	20	389	5	57	20-33-1	389	5	57	2	38	0	21	2	17	0	18	624
Sep 24	vs BYU	35	149	3	21	31	332	1	51	31-40-1	332	1	51	6	119	0	36	0	0	0	0	481
Oct. 1	KANSAS STATE	35	124	1	21	24	298	1	52	24-41-1	298	1	52	3	56	0	19	3	-4	0	4	422
Oct 15	at Texas Tech	46	332	5	38	21	318	1	53	21-31-0	318	1	53	1	25	0	25	2	4	0	3	650
Oct 22	TCU	48	158	0	26	16	231	4	36	16-23-0	231	4	36	2	53	0	31	2	9	0	9	389
Oct 29	at Oklahoma State	41	209	1	20	24	212	1	20	24-39-2	212	1	20	1	27	0	27	2	1	0	2	421
Nov 5	KANSAS	47	341	3	44	17	264	3	40	17-28-0	264	3	40	2	81	0	51	2	2	0	8	605
Nov 12	at Texas	38	114	2	13	21	269	1	36	21-35-3	269	1	36	2	25	0	20	3	-3	0	1	383
Nov 19	OKLAHOMA	38	388	2	61	12	191	2	61	12-27-1	191	2	61	5	102	0	26	1	6	0	0	579
Nov 26	at Iowa State	51	272	2	38	13	341	5	71	13-23-0	341	5	71	1	11	0	11	0	0	0	0	613
Dec 3	BAYLOR	62	311	1	63	10	111	2	58	10-26-0	111	2	58	3	49	0	21	0	0	0	0	422
Dec 28	vs Miami	39	95	2	29	17	134	0	26	17-26-0	134	0	26	2	27	0	21	0	0	0	0	229
		574	2969	24	63	249	3343	26	71	249-409-11	3343	26	71	32	677	0	51	21	39	0	18	6312
Opponent	S	517	2187	14	56	271	3350	21	75	271-478-14	3350	21	75	49 1	1125	1	97	18	108	0	27	5537

Games: 13 • Avg/rush: 5.2 • Avg/catch: 13.4 • Pass effic: 145.14 • KR avg: 21.2 • PR avg: 1.9 • All purpose avg/game: 550.9 • Total offense avg/gm: 485.5

			Ta	ckles	1	Sacks	Fun	nble	Pass I	Defens	e	blkd	PAT A	Attempt	s		off	
Date Opponent		ua	a	total	tfl-yds	no-yds	ff	fr-yds	int-yds	qbh	brup	kick	kick	rush	rcv	saf	t/o	pts
Sep 3 MISSOURI		65	10	75	3.0-13	1.0-9	1	1-0	0-0	0	6	0	2-2	0	0	0	3	26
Sep 10 YOUNGST	OWN STATE	52	10	62	4.0-8	0.0-0	0	0-0	1-13	1	6	0	5-5	0	0	0	0	38
Sep 24 vs BYU		38	42	80	2.0-7	1.0-6	2	1-0	3-56	1	4	0	5-5	0	0	0	14	35
Oct. 1 KANSAS S	TATE	45	16	61	8.0-37	3.0-22	0	0-0	1-0	1	2	0	2-2	0	0	0	0	17
Oct 15 at Texas Te	ech	48	12	60	8.0-60	4.0-47	1	0-0	1-0	2	3	0	6-6	0	0	0	7	48
Oct 22 TCU		42	10	52	5.0-21	3.0-17	2	2-0	1-37	0	5	0	4-4	0	0	0	7	34
Oct 29 at Oklahom	na State	49	14	63	4.0-9	1.0-5	0	0-0	0-0	0	1	0	2-2	0	0	0	0	20
Nov 5 KANSAS		53	10	63	1.0-1	0.0-0	0	0-0	2-0	1	1	0	6-6	0	0	0	0	48
Nov 12 at Texas		65	22	87	5.0-23	4.0-22	1	2-0	1-3	3	6	1	3-3	0	0	0	0	24
Nov 19 OKLAHOM	Α	59	18	77	3.0-6	0.0-0	1	0-0	1-0	0	1	0	4-4	0	0	0	7	28
Nov 26 at Iowa Sta	te	45	40	85	5.0-10	1.0-3	3	3-0	1-7	2	10	0	7-7	0	0	0	21	49
Dec 3 BAYLOR		43	28	71	4.0-17	4.0-17	2	2-0	2-18	0	3	0	3-3	0	0	0	7	24
Dec 28 vs Miami		30	48	78	9.0-26	1.0-6	0	0-0	0-0	3	3	0	2-2	0	0	0	0	14
		634	280	914	61.0-238	23.0-154	13	11-0	14-134	14	51	1	51-51	0	0	0	66	405
Opponents		648	266	914	75.0-299	25.0-195	8	10-5	11-185	17	32	0	32-33	0	2	0	68	312

					Pun	iting				- 1	Field	Goals			Ki	ckoffs		
Date	Opponent	no.	yds	avg	long	blkd	tb	fc	50+	i20	md-att	long	blkd	no.	yds	avg	tb	ob
Sep 3	MISSOURI	5	227	45.4	53	0	2	1	1	1	4-4	33	0	7	435	62.1	4	0
Sep 10	YOUNGSTOWN STATE	4	197	49.2	55	0	1	0	2	1	1-2	32	0	7	441	63.0	3	0
Sep 24	vs BYU	3	123	41.0	46	0	0	1	0	1	0-0	0	0	6	320	53.3	0	1
Oct. 1	KANSAS STATE	4	160	40.0	46	0	0	1	0	2	1-2	37	0	4	210	52.5	0	0
Oct 15	at Texas Tech	1	45	45.0	45	0	0	0	0	0	2-3	34	0	9	521	57.9	5	1
Oct 22	TCU	5	216	43.2	47	0	0	1	0	2	2-3	38	0	7	422	60.3	2	0
Oct 29	at Oklahoma State	3	136	45.3	49	0	1	1	0	0	2-3	36	0	5	313	62.6	2	1
Nov 5	KANSAS	3	128	42.7	47	0	0	3	0	1	2-3	39	0	9	537	59.7	3	0
Nov 12	at Texas	5	223	44.6	50	0	0	2	2	2	1-1	44	0	5	325	65.0	2	0
Nov 19	OKLAHOMA	5	200	40.0	47	0	0	4	0	0	0-0	0	0	5	223	44.6	0	1
Nov 26	at Iowa State	6	217	36.2	49	0	0	3	0	2	0-0	0	0	8	389	48.6	0	0
Dec 3	BAYLOR	7	237	33.9	42	0	1	2	0	2	1-3	50	0	5	319	63.8	2	0
Dec 28	vs Miami	8	353	44.1	63	0	0	3	2	3	0-0	0	0	3	195	65.0	2	0
		59	2462	41.7	63	0	5	22	7	17	16-24	50	0	80	4650	58.1	25	4
Oppone	nts	68	2765	40.7	62	0	6	14	11	24	18-23	42	1	64	3995	62.4	30	2

West Virginia University West Virginia Opponent Game-by-Game (as of Jan 13, 2017) All games

OPPONENT STATISTICS

			Rushin	g		F	Receivir	ng		Pas	sing			Kic	k Retu	ırns	- 1	Pu	nt Retu	urns		tot
Date	Opponent	no.	yds	td	lg	no.	yds	td	lg	cmp-att-int	yds	td	lg	no.	yds	td	Ig	no.	yds	td	lg	off
Sep 3	MISSOURI	47	180	0	21	24	282	1	42	24-53-0	282	1	42	3	59	0	23	1	2	0	2	462
Sep 10	YOUNGSTOWN STATE	41	185	2	16	15	220	1	74	15-32-1	220	1	74	4	107	0	39	2	21	0	19	405
Sep 24	vs BYU	40	280	2	56	23	241	2	29	23-36-3	241	2	29	5	121	0	50	1	16	0	16	521
Oct. 1	KANSAS STATE	42	120	1	20	10	166	0	37	10-30-1	166	0	37	3	101	0	58	1	0	0	0	286
Oct 15	at Texas Tech	27	34	0	10	32	345	2	44	32-50-1	345	2	44	3	73	0	46	1	19	0	19	379
Oct 22	TCU	29	152	0	18	18	148	1	27	18-31-1	148	1	27	5	111	0	30	2	2	0	1	300
Oct 29	at Oklahoma State	31	85	1	8	26	273	3	33	26-36-0	273	3	33	2	51	0	30	1	7	0	7	358
Nov 5	KANSAS	37	150	1	24	21	291	2	45	21-36-2	291	2	45	6	102	0	24	0	0	0	0	441
Nov 12	at Texas	50	218	1	32	31	318	1	32	31-50-1	318	1	32	3	64	0	24	1	0	0	0	536
Nov 19	OKLAHOMA	64	316	5	21	9	169	2	75	9-15-1	169	2	75	3	56	0	28	0	0	0	0	485
Nov 26	at Iowa State	34	190	0	46	23	371	0	67	23-44-1	371	0	67	8	195	1	97	2	25	0	27	561
Dec 3	BAYLOR	41	196	1	48	15	244	2	60	15-31-2	244	2	60	3	65	0	25	3	5	0	4	440
Dec 28	vs Miami	34	81	0	16	24	282	4	51	24-34-0	282	4	51	1	20	0	20	3	11	0	11	363
		517	2187	14	56	271	3350	21	75	271-478-14	3350	21	75	49	1125	1	97	18	108	0	27	5537
West Virg	inia	574	2969	24	63	249	3343	26	71	249-409-11	3343	26	71	32	677	0	51	21	39	0	18	6312

Games: 13 • Avg/rush: 4.2 • Avg/catch: 12.4 • Pass effic: 124.21 • KR avg: 23.0 • PR avg: 6.0 • All purpose avg/game: 535.0 • Total offense avg/gm: 425.9

		Ta	ckles	1	Sacks	Fun	nble	Pass I	Defens	e	blkd	PAT A	Attempt	s		off	
Date Opponent	ua	а	total	tfl-yds	no-yds	ff	fr-yds	int-yds	qbh	brup	kick	kick	rush	rcv	saf	t/o	pts
Sep 3 MISSOURI	69	6	75	6.0-15	0.0-0	0	1-0	24	0	1	0	0-0	0	1	0	0	11
Sep 10 YOUNGSTOWN STATE	61	8	69	1.0-1	0.0-0	0	0-0	1-2	3	4	0	3-3	0	0	0	0	21
Sep 24 vs BYU	44	36	80	4.0-5	1.0-1	0	1-0	1-20	0	2	0	2-2	0	0	0	3	32
Oct. 1 KANSAS STATE	54	8	62	5.0-17	3.0-14	1	1-0	1-0	5	3	0	1-1	0	0	0	7	16
Oct 15 at Texas Tech	49	12	61	1.0-1	0.0-0	0	0-0	0-0	1	3	0	2-2	0	0	0	0	17
Oct 22 TCU	58	10	68	10.0-58	5.0-51	0	0-0	0-0	1	2	0	1-1	0	0	0	0	10
Oct 29 at Oklahoma State	46	28	74	5.0-39	4.0-38	1	1-5	2-85	1	4	0	4-4	0	0	0	17	37
Nov 5 KANSAS	50	14	64	8.0-28	1.0-8	2	1-0	0-0	0	2	0	3-3	0	0	0	7	21
Nov 12 at Texas	49	14	63	9.0-29	2.0-11	1	1-0	3-2	1	2	0	2-2	0	0	0	7	20
Nov 19 OKLAHOMA	40	18	58	4.0-12	1.0-8	1	3-0	1-80	0	2	0	6-7	0	1	0	27	56
Nov 26 at Iowa State	38	42	80	10.0-29	2.0-12	0	0-0	0-0	2	1	0	1-1	0	0	0	0	19
Dec 3 BAYLOR	53	38	91	3.0-11	2.0-10	1	0-0	0-0	1	4	0	3-3	0	0	0	0	21
Dec 28 vs Miami	37	32	69	9.0-54	4.0-42	1	1-0	0-0	2	2	0	4-4	0	0	0	0	31
	648	266	914	75.0-299	25.0-195	8	10-5	11-185	17	32	0	32-33	0	2	0	68	312
West Virginia	634	280	914	61.0-238	23.0-154	13	11-0	14-134	14	51	1	51-51	0	0	0	66	405

					Pun	iting				- 1	Field	Goals			Ki	ckoffs		
Date	Opponent	no.	yds	avg	long	blkd	tb	fc	50+	i20	md-att	long	blkd	no.	yds	avg	tb	ob
Sep 3	MISSOURI	8	314	39.2	50	0	0	0	1	3	1-3	24	0	2	122	61.0	0	0
Sep 10	YOUNGSTOWN STATE	8	356	44.5	59	0	3	0	3	3	0-0	0	0	4	257	64.2	2	0
Sep 24	vs BYU	2	70	35.0	42	0	0	0	0	1	2-2	25	0	6	376	62.7	0	0
Oct. 1	KANSAS STATE	5	207	41.4	50	0	0	1	1	0	3-4	37	0	5	289	57.8	1	1
Oct 15	at Texas Tech	4	146	36.5	57	0	0	0	1	2	1-1	42	0	4	260	65.0	3	0
Oct 22	TCU	6	239	39.8	49	0	0	1	0	2	1-1	30	0	3	190	63.3	1	0
Oct 29	at Oklahoma State	4	179	44.8	59	0	0	0	2	3	3-4	32	0	8	520	65.0	7	0
Nov 5	KANSAS	6	250	41.7	51	0	0	0	1	1	0-0	0	0	4	246	61.5	1	1
Nov 12	at Texas	4	175	43.8	51	0	0	0	1	1	2-3	27	1	5	299	59.8	3	0
Nov 19	OKLAHOMA	5	188	37.6	48	0	0	2	0	3	0-0	0	0	9	566	62.9	4	0
Nov 26	at Iowa State	3	112	37.3	44	0	1	2	0	2	4-4	40	0	5	316	63.2	4	0
Dec 3	BAYLOR	6	248	41.3	62	0	1	3	1	1	0-0	0	0	3	179	59.7	0	0
Dec 28	vs Miami	7	281	40.1	48	0	1	5	0	2	1-1	30	0	6	375	62.5	4	0
		68	2765	40.7	62	0	6	14	11	24	18-23	42	1	64	3995	62.4	30	2
West Vi	rginia	59	2462	41.7	63	0	5	22	7	17	16-24	50	0	80	4650	58.1	25	4

West Virginia University West Virginia Red-Zone Results (as of Jan 13, 2017) All games

West Virginia Inside Opponent Red-Zone

				Times	Times	Total		Rush	Pass	FGs		Failed	to sco	re inside	RZ	
Date	Opponent		Score	In RZ	Scored	Pts	TDs	TDs	TDs	Made	FGA	Down	Int	Fumb	Half	Game
Sep 3, 2016	MISSOURI	W	26-11	5	5	19	1	1	0	4	0	0	0	0	0	0
Sep 10, 2016	YOUNGSTOWN STATE	W	38-21	3	2	10	1	0	1	1	1	0	0	0	0	0
Sep 24, 2016	vs BYU	W	35-32	5	4	28	4	3	1	0	0	0	0	1	0	0
Oct. 1, 2016	KANSAS STATE	W	17-16	5	3	17	2	1	1	1	1	0	0	1	0	0
Oct 15, 2016	at Texas Tech	W	48-17	8	8	48	6	5	1	2	0	0	0	0	0	0
Oct 22, 2016	TCU	W	34-10	5	5	27	3	0	3	2	0	0	0	0	0	0
Oct 29, 2016	at Oklahoma State	L	20-37	4	4	20	2	1	1	2	0	0	0	0	0	0
Nov 5, 2016	KANSAS	W	48-21	5	3	17	2	0	2	1	1	1	0	0	0	0
Nov 12, 2016	at Texas	W	24-20	3	2	14	2	2	0	0	0	0	0	1	0	0
Nov 19, 2016	OKLAHOMA	L	28-56	6	3	21	3	2	1	0	0	0	0	2	1	0
Nov 26, 2016	at Iowa State	W	49-19	3	3	21	3	2	1	0	0	0	0	0	0	0
Dec 3, 2016	BAYLOR	W	24-21	3	2	14	2	1	1	0	1	0	0	0	0	0
Dec 28, 2016	vs Miami	L	14-31	2	2	14	2	2	0	0	0	0	0	0	0	0
	Totals			57	46	270	33	20	13	13	4	1	0	5	1	0

46 of 57 (80.7%)

Opponents Inside West Virginia Red-Zone

				Times	Times	Total		Rush	Pass	FGs		Failed	to sco	re inside	RZ	
Date	Opponent		Score	In RZ	Scored	Pts	TDs	TDs	TDs	Made	FGA	Down	Int	Fumb	Half	Game
Sep 3, 2016	MISSOURI	W	26-11	5	2	11	1	0	1	1	2	1	0	0	0	0
Sep 10, 2016	YOUNGSTOWN STATE	W	38-21	2	2	14	2	2	0	0	0	0	0	0	0	0
Sep 24, 2016	vs BYU	W	35-32	5	5	25	3	2	1	2	0	0	0	0	0	0
Oct. 1, 2016	KANSAS STATE	W	17-16	4	4	16	1	1	0	3	0	0	0	0	0	0
Oct 15, 2016	at Texas Tech	W	48-17	3	2	10	1	0	1	1	0	0	1	0	0	0
Oct 22, 2016	TCU	W	34-10	2	2	10	1	0	1	1	0	0	0	0	0	0
Oct 29, 2016	at Oklahoma State	L	20-37	7	7	37	4	1	3	3	0	0	0	0	0	0
Nov 5, 2016	KANSAS	W	48-21	3	2	14	2	1	1	0	0	0	1	0	0	0
Nov 12, 2016	at Texas	W	24-20	6	4	20	2	1	1	2	1	0	0	1	0	0
Nov 19, 2016	OKLAHOMA	L	28-56	6	6	42	6	5	1	0	0	0	0	0	0	0
Nov 26, 2016	at Iowa State	W	49-19	3	3	9	0	0	0	3	0	0	0	0	0	0
Dec 3, 2016	BAYLOR	W	24-21	1	1	7	1	1	0	0	0	0	0	0	0	0
Dec 28, 2016	vs Miami	L	14-31	3	2	10	1	0	1	1	0	1	0	0	0	0
	Totals			50	42	225	25	14	11	17	3	2	2	1	0	0

42 of 50 (84.0%)

West Virginia University West Virginia By-Quarter Statistics (as of Jan 13, 2017) All games

3rd-Down Conversions

Date	Opponent	Score		e Overall		1st Q	tr	2nd C	2nd Qtr		Ωtr	4th Qtr		Overtim	ne
Sep 3, 2016	MISSOURI	W	26-11	6-16	37.5	2-4	50.0	1-5	20.0	3-5	60.0	0-2	0.0		
Sep 10, 2016	YOUNGSTOWN STATE	W	38-21	10-15	66.7	2-3	66.7	3-5	60.0	5-6	83.3	0-1	0.0		
Sep 24, 2016	vs BYU	W	35-32	6-12	50.0	2-3	66.7	1-2	50.0	1-2	50.0	2-5	40.0		
Oct. 1, 2016	KANSAS STATE	W	17-16	4-14	28.6	1-3	33.3	0-3	0.0	1-4	25.0	2-4	50.0		
Oct 15, 2016	at Texas Tech	W	48-17	7-13	53.8	2-5	40.0	3-4	75.0	1-2	50.0	1-2	50.0		
Oct 22, 2016	TCU	W	34-10	8-15	53.3	1-3	33.3	1-2	50.0	5-7	71.4	1-3	33.3		
Oct 29, 2016	at Oklahoma State	L	20-37	8-16	50.0	1-3	33.3	3-5	60.0	3-5	60.0	1-3	33.3		
Nov 5, 2016	KANSAS	W	48-21	5-13	38.5	1-4	25.0	2-3	66.7	2-2	100.0	0-4	0.0		
Nov 12, 2016	at Texas	W	24-20	8-15	53.3	3-4	75.0	1-3	33.3	3-4	75.0	1-4	25.0		
Nov 19, 2016	OKLAHOMA	L	28-56	5-13	38.5	0-3	0.0	1-2	50.0	2-5	40.0	2-3	66.7		
Nov 26, 2016	at Iowa State	W	49-19	3-10	30.0	1-4	25.0	1-3	33.3	0-1	0.0	1-2	50.0		
Dec 3, 2016	BAYLOR	W	24-21	4-18	22.2	1-4	25.0	2-6	33.3	1-5	20.0	0-3	0.0		
Dec 28, 2016	vs Miami	L	14-31	6-17	35.3	4-7	57.1	0-5	0.0	2-3	66.7	0-2	0.0		
	West Virginia			80-187	42.8	21-50	42.0	19-48	39.6	29-51	56.9	11-38	28.9	0-0	0.0
	Opponents			83-206	40.3	18-51	35.3	22-54	40.7	18-48	37.5	25-53	47.2	0-0	0.0

4th-Down Conversions

Date	Opponent		Score	re Overall		1st (1st Qtr		Qtr	3rd Qtr		4th Qtr		Overtin	ne
Sep 3, 2016	MISSOURI	W	26-11	0-0	0.0	0-0	0.0	0-0	0.0	0-0	0.0	0-0	0.0		
Sep 10, 2016	YOUNGSTOWN STATE	W	38-21	0-0	0.0	0-0	0.0	0-0	0.0	0-0	0.0	0-0	0.0		
Sep 24, 2016	vs BYU	W	35-32	1-2	50.0	1-1	100.0	0-0	0.0	0-1	0.0	0-0	0.0		
Oct. 1, 2016	KANSAS STATE	W	17-16	2-3	66.7	0-1	0.0	0-0	0.0	2-2	100.0	0-0	0.0		
Oct 15, 2016	at Texas Tech	W	48-17	1-1	100.0	0-0	0.0	0-0	0.0	0-0	0.0	1-1	100.0		
Oct 22, 2016	TCU	W	34-10	0-0	0.0	0-0	0.0	0-0	0.0	0-0	0.0	0-0	0.0		
Oct 29, 2016	at Oklahoma State	L	20-37	0-0	0.0	0-0	0.0	0-0	0.0	0-0	0.0	0-0	0.0		
Nov 5, 2016	KANSAS	W	48-21	0-1	0.0	0-0	0.0	0-1	0.0	0-0	0.0	0-0	0.0		
Nov 12, 2016	at Texas	W	24-20	0-0	0.0	0-0	0.0	0-0	0.0	0-0	0.0	0-0	0.0		
Nov 19, 2016	OKLAHOMA	L	28-56	0-2	0.0	0-0	0.0	0-0	0.0	0-1	0.0	0-1	0.0		
Nov 26, 2016	at Iowa State	W	49-19	1-1	100.0	1-1	100.0	0-0	0.0	0-0	0.0	0-0	0.0		
Dec 3, 2016	BAYLOR	W	24-21	3-4	75.0	0-1	0.0	2-2	100.0	0-0	0.0	1-1	100.0		
Dec 28, 2016	vs Miami	L	14-31	0-2	0.0	0-0	0.0	0-0	0.0	0-1	0.0	0-1	0.0		
	West Virginia			8-16	50.0	2-4	50.0	2-3	66.7	2-5	40.0	2-4	50.0	0-0	0.0
	Opponents			7-20	35.0	0-0	0.0	3-6	50.0	0-1	0.0	4-13	30.8	0-0	0.0

Time of Possession

Date	Opponent		Score	Overall	1st Qtr	2nd Qtr	3rd Qtr	4th Qtr	Overtime
Sep 3, 2016	MISSOURI	W	26-11	34:13	10:17	7:46	10:19	5:51	
Sep 10, 2016	YOUNGSTOWN STATE	W	38-21	28:11	5:28	7:54	7:56	6:53	
Sep 24, 2016	vs BYU	W	35-32	29:16	7:26	6:06	6:37	9:07	
Oct. 1, 2016	KANSAS STATE	W	17-16	26:18	7:22	4:59	7:32	6:25	
Oct 15, 2016	at Texas Tech	W	48-17	29:38	7:57	7:25	6:49	7:27	
Oct 22, 2016	TCU	W	34-10	33:40	4:12	7:31	13:46	8:11	
Oct 29, 2016	at Oklahoma State	L	20-37	30:09	7:43	8:09	7:16	7:01	
Nov 5, 2016	KANSAS	W	48-21	30:33	6:21	8:48	7:15	8:09	
Nov 12, 2016	at Texas	W	24-20	26:18	9:01	3:58	7:32	5:47	
Nov 19, 2016	OKLAHOMA	L	28-56	20:06	4:02	4:03	7:30	4:31	
Nov 26, 2016	at Iowa State	W	49-19	28:16	8:10	5:54	7:09	7:03	
Dec 3, 2016	BAYLOR	W	24-21	33:44	7:38	11:15	7:19	7:32	
Dec 28, 2016	vs Miami	L	14-31	28:14	8:40	7:50	5:59	5:45	
	West Virginia		Total	378:36	94:17	91:38	102:59	89:42	0:00
	ū		Avg.	29:07	7:15	7:02	7:55	6:54	0:00
	Opponents		Total	401:24	100:43	103:22	92:01	105:18	0:00
			Avg.	30:52	7:44	7:57	7:04	8:06	0:00

##	PLAYER	GP-GS	MU	YSU	BYU	KS	TTU	TCU	OSU	KU	UT	OU	ISU	BU	UM
23	Adams, Jordan	4/-	XXX			XXX				XXX				XXX	
30	Arndt, Justin	13/13	START	START	START	START	START	START	START	START	START	START	START	START	START
1B	Avery, Toyous	11/1	XXX	XXX			XXX	XXX	XXX	XXX	XXX	XXX	XXX	XXX	START
19	Battle, Elijah	11/3	XXX			XXX	START	START	START	XXX	XXX	XXX	XXX	XXX	XXX
3D	Benton, A	13/13	START	START	START	START	START	START	START	START	START	START	START	START	START
62	Bosch, Kyle	13/13	START	START	START	START	START	START	START	START	START	START	START	START	START
41	Brooks, Alex	1/-											XXX		
95	Brown, C	13/13	START	START	START	START	START	START	START	START	START	START	START	START	START
55	Cajuste, Yodny	1/1	START												
44	Christian, H	9/-	XXX	XXX	XXX		XXX			XXX	XXX	XXX	XXX	XXX	
11	Chugunov, Chris	3/-	XXX							XXX			XXX		
38	Commodore, S	13/-	XXX	XXX	XXX	XXX	XXX	XXX	XXX	XXX	XXX	XXX	XXX	XXX	XXX
1D	Crawford, A.	9/5	START	START	START		XXX	XXX	XXX		XXX			START	START
25	Crawford, J	13/4	START	XXX	XXX	XXX	XXX	XXX	XXX	START	XXX	XXX	START	XXX	START
16	Crest, William	9/-	XXX	XXX			XXX	XXX		XXX	XXX	XXX	XXX	XXX	
40	Daniels, Mike	6/-	XXX					XXX	XXX	XXX			XXX		XXX
46	Donahue, Reese	12/-	XXX	XXX	XXX		XXX	XXX	XXX	XXX	XXX	XXX	XXX	XXX	XXX
13	Douglas, Rasul	13/12	XXX	START	START	START	START	START	START	START	START	START	START	START	START
89	Dowdy, Rob	8/-	XXX	XXX	XXX	XXX	XXX	XXX	XXX	XXX					
5	Durante, Jovon	13/8	XXX	START	START	START	START	XXX	START	XXX	START	XXX	XXX	START	START
47	Ferns, Michael	12/-	XXX	XXX	XXX	XXX	XXX	XXX	XXX	XXX	XXX	XXX	XXX		XXX
24	Fleming, M	12/6	START	XXX	XXX	START	XXX	XXX	XXX	START	START	START	START		XXX
1	Gibson, Shelton	13/13	START	START	START	START	START	START	START	START	START	START	START	START	START
18	Gross, Marvin	13/1	XXX	XXX	XXX	XXX	XXX	XXX	XXX	XXX	XXX	XXX	XXX	START	XXX
22	Harper, Jarrod	13/13	START	START	START	START	START	START	START	START	START	START	START	START	START
45	Hensley, Adam	7/-	XXX				XXX				XXX	XXX	XXX	XXX	XXX
49	Howard, Darrien	13/13	START	START	START	 START	START	START	START	START	START	START	START	START	START
3	Howard, Skyler	13/13	START	START	START	START	START	START	START	START	START	START	START	START	START
12	Jennings, Gary	13/13	XXX	XXX	XXX	XXX	XXX	XXX	XXX	XXX	XXX	XXX	XXX	XXX	START
79	Jones, Matt	1/-											XXX		
15	Kinney, Billy	13/-	XXX	XXX	XXX	XXX	XXX	XXX	XXX	XXX	XXX	XXX	XXX	 XXX	XXX
14	Kyeremeh, Nana	13/-	XXX	XXX	XXX	XXX	XXX	XXX	XXX	XXX	XXX	XXX	XXX	XXX	XXX
86	Lambert, Josh	1/-				XXX									
77	Lazard, Marcell	12/6	START	START	START	START	XXX	XXX		XXX	XXX	START	START	XXX	XXX
92	Lewis, Jon	13/-	XXX	XXX	XXX	XXX	XXX	XXX	XXX	XXX	XXX	XXX	XXX	XXX	XXX
26	Lindsay, D	7/-				۸۸۸			XXX	XXX	XXX	XXX	XXX	XXX	XXX
56	Lingafelter, G	8/-	XXX	XXX	•••	•••	XXX	XXX	XXX	XXX	XXX			XXX	
	8	13/10	XXX	XXX	XXX	START	START		START	START	START	 CTADT	START	START	START
1E 82	Long, David			XXX	XXX			START		XXX		START			
	Mathis, Devonte	13/1	XXX			XXX	XXX	XXX	XXX		XXX	XXX	XXX	START	XXX
70	Matteo, Tony	13/11	START	START	START	START	START	START	START	START	START	XXX	XXX	START	START
53	McKivitz, C	13/10	XXX	START	XXX	XXX	START	START	START	START	START	START	START	START	START
4	McKoy, Kennedy	13/2	XXX	XXX	XXX	XXX	XXX	XXX	XXX	XXX	START	START	XXX	XXX	XXX
52	Meadows, Nick	13/-	XXX	XXX	XXX	XXX	XXX	XXX	XXX	XXX	XXX	XXX	XXX	XXX	XXX
48	Molina, Mike	13/-	XXX	XXX	XXX	XXX	XXX	XXX	XXX	XXX	XXX	XXX	XXX	XXX	XXX
97	Nwachukwu, N	12/12	START	START	START	START	START	START	START	START		START	START	START	START
65	Orlosky, Tyler	13/13	START	START	START	START	START	START	START	START	START	START	START	START	START
57	Pankey, Adam	12/11		XXX	START	START	START	START	START	START	START	START	START	START	START

##	PLAYER	GP-GS	MU	YSU	BYU	KS	TTU	TCU	OSU	KU	UT	OU	ISU	BU	UM
32	Pettaway, M	3/-											XXX	XXX	XXX
5D	Preston, Xavier	10/-		XXX			XXX								
85	Rogers, Ricky	3/-		XXX						XXX				XXX	
31	Sandwisch, Zach	1/-	XXX												
2E	Sharif, Khairi	12/-	XXX		XXX	XXX	XXX	XXX	XXX						
7	Shell, Rushel	10/8	START		XXX			START	XXX						
6	Shorts, Daikiel	13/13	START												
67	Shriner, Alec	6/-	XXX	XXX			XXX			XXX			XXX		XXX
88	Shuler II, Adam	13/1	XXX	START	XXX	XXX	XXX	XXX							
8	Simms, Marcus	10/-			XXX		XXX	XXX	XXX						
9	Smothers, S	1/-		XXX											
9D	Stewart, J	12/-		XXX											
74	Townes, S	3/-	XXX	XXX									XXX		
2D	Tyler, Jeremy	13/12	START	XXX											
27	Walters, Sean	13/3	START	START	START	XXX									
28	Wellman, Elijah	13/4	XXX	XXX	XXX	XXX	XXX	START	XXX	START	XXX	START	START	XXX	XXX
81	Wesco, Trevon	10/-				XXX									
2	White, Ka'Raun	11/11	START												
8D	White, Kyzir	12/12	START		START										
37	Williams, Kevin	4/-						XXX		XXX				XXX	XXX
87	Wolfley, Stone	1/-	XXX												

INDIVIDUAL GAME HIGHS

Rushes	30	Pettaway, Martell at Iowa State (Nov 26, 2016)
Yards Rushing	331	Crawford, Justin vs Oklahoma (Nov 19, 2016)
TD Rushes	2	Shell III, Rushel vs BYU (Sep 24, 2016)
	2	Shell III, Rushel at Texas Tech (Oct 15, 2016)
	2	Howard, Skyler at Texas Tech (Oct 15, 2016)
	2	Howard, Skyler vs Kansas (Nov 5, 2016)
	2	McKoy, Kennedy at Texas (Nov 12, 2016)
	2	Howard, Skyler vs Oklahoma (Nov 19, 2016)
Long Rush	63	Crawford, Justin vs Baylor (Dec 3, 2016)
Pass attempts	41	Howard, Skyler vs Kansas State (Oct. 1, 2016)
Pass completions	31	Howard, Skyler vs BYU (Sep 24, 2016)
Yards Passing	389	Howard, Skyler vs Youngstown State (Sep 10, 2016)
TD Passes	5	Howard, Skyler vs Youngstown State (Sep 10, 2016)
	5	Howard, Skyler at Iowa State (Nov 26, 2016)
Long Pass	71	Howard, Skyler at Iowa State (Nov 26, 2016)
Receptions	8	Shorts Jr., Daikiel vs Missouri (Sep 3, 2016)
	8	Shorts Jr., Daikiel at Oklahoma State (Oct 29, 2016)
Yards Receiving	171	Gibson, Shelton vs Youngstown State (Sep 10, 2016)
TD Receptions	2	Gibson, Shelton vs Youngstown State (Sep 10, 2016)
	2	Gibson, Shelton vs Kansas (Nov 5, 2016)
	2	Gibson, Shelton at Iowa State (Nov 26, 2016)
Long Reception	71	Gibson, Shelton at Iowa State (Nov 26, 2016)
Field Goals	4	Molina, Mike vs Missouri (Sep 3, 2016)
Long Field Goal	50	Molina, Mike vs Baylor (Dec 3, 2016)
Punts	8	Kinney, Billy vs Miami (Dec 28, 2016)
Punting Avg	49.2	Kinney, Billy vs Youngstown State (Sep 10, 2016)
Long Punt	63	Kinney, Billy vs Miami (Dec 28, 2016)
Punts inside 20	3	Kinney, Billy vs Miami (Dec 28, 2016)
Long Punt Return	18	Jennings, Gary vs Youngstown State (Sep 10, 2016)
Long Kickoff Return	51	Gibson, Shelton vs Kansas (Nov 5, 2016)
Tackles	14	Benton, Al-Rasheed vs Oklahoma (Nov 19, 2016)
Sacks	2.0	White, Kyzir at Texas (Nov 12, 2016)
	2.0	Gross Jr., Marvin vs Baylor (Dec 3, 2016)
Tackles For Loss	2.0	Arndt, Justin vs Missouri (Sep 3, 2016)
	2.0	Howard, Darrien at Texas Tech (Oct 15, 2016)
	2.0	Nwachukwu, Noble vs TCU (Oct 22, 2016)
	2.0	White, Kyzir at Texas (Nov 12, 2016)
	2.0	Gross Jr., Marvin vs Baylor (Dec 3, 2016)
Interceptions	2	Douglas, Rasul vs Kansas (Nov 5, 2016)

TEAM GAME HIGHS

Rushes	62	vs Baylor (Dec 3, 2016)
Yards Rushing	388	vs Oklahoma (Nov 19, 2016)
Yards Per Rush	10.2	vs Oklahoma (Nov 19, 2016)
TD Rushes	5	at Texas Tech (Oct 15, 2016)
Pass attempts	41	vs Kansas State (Oct. 1, 2016)
Pass completions	31	vs BYU (Sep 24, 2016)
Yards Passing	389	vs Youngstown State (Sep 10, 2016)
Yards Per Pass	14.8	at Iowa State (Nov 26, 2016)
TD Passes	5	vs Youngstown State (Sep 10, 2016)
	5	at Iowa State (Nov 26, 2016)
Total Plays	88	vs Baylor (Dec 3, 2016)
Total Offense	650	at Texas Tech (Oct 15, 2016)
Yards Per Play	8.9	vs Oklahoma (Nov 19, 2016)
Points	49	at Iowa State (Nov 26, 2016)
Sacks By	4	at Texas Tech (Oct 15, 2016)
	4	at Texas (Nov 12, 2016)
	4	vs Baylor (Dec 3, 2016)
First Downs	30	vs Youngstown State (Sep 10, 2016)
Penalties	11	vs Miami (Dec 28, 2016)
Penalty Yards	108	vs Miami (Dec 28, 2016)
Turnovers	4	at Texas (Nov 12, 2016)
	4	vs Oklahoma (Nov 19, 2016)
Interceptions By	3	vs BYU (Sep 24, 2016)
Punts	8	vs Miami (Dec 28, 2016)
Punting Avg	49.2	vs Youngstown State (Sep 10, 2016)
Long Punt	63	vs Miami (Dec 28, 2016)
Punts inside 20	3	vs Miami (Dec 28, 2016)
Long Punt Return	18	vs Youngstown State (Sep 10, 2016)

OPPONENT INDIVIDUAL GAME HIGHS

Rushes	35	Foreman, D'Onta, at Texas (Nov 12, 2016)
Yards Rushing	169	WILLIAMS, Jamaa, vs BYU (Sep 24, 2016)
TD Rushes	2	WILLIAMS, Jamaa, vs BYU (Sep 24, 2016)
	2	Perine, Samaje, vs Oklahoma (Nov 19, 2016)
	2	Mayfield, Baker, vs Oklahoma (Nov 19, 2016)
Long Rush	56	WILLIAMS, Jamaa, vs BYU (Sep 24, 2016)
Pass attempts	51	Lock, Drew, vs Missouri (Sep 3, 2016)
Pass completions	31	Buechele, Shane, at Texas (Nov 12, 2016)
Yards Passing	371	Park, Jacob, at Iowa State (Nov 26, 2016)
TD Passes	4	Kaaya,B., vs Miami (Dec 28, 2016)
Long Pass	75	Mayfield, Baker, vs Oklahoma (Nov 19, 2016)
Receptions	11	McCleskey, Jalen, at Oklahoma State (Oct 29, 2016)
Yards Receiving	136	Giles, Jonathan, at Texas Tech (Oct 15, 2016)
TD Receptions	2	Giles, Jonathan, at Texas Tech (Oct 15, 2016)
	2	Lacy, Chris, at Oklahoma State (Oct 29, 2016)
Long Reception	75	Westbrook, Dede, vs Oklahoma (Nov 19, 2016)
Field Goals	4	Netten, Cole, at Iowa State (Nov 26, 2016)
Long Field Goal	42	Hatfield, C., at Texas Tech (Oct 15, 2016)
Punts	8	Fatony, Corey, vs Missouri (Sep 3, 2016)
	8	Schuler, Mark, vs Youngstown State (Sep 10, 2016)
Punting Avg	44.8	Sinor, Zach, at Oklahoma State (Oct 29, 2016)
Long Punt	62	Galitz, Drew, vs Baylor (Dec 3, 2016)
Punts inside 20	3	Fatony, Corey, vs Missouri (Sep 3, 2016)
	3	Schuler, Mark, vs Youngstown State (Sep 10, 2016)
	3	Sinor, Zach, at Oklahoma State (Oct 29, 2016)
	3	Seibert, Austin, vs Oklahoma (Nov 19, 2016)
Long Punt Return	27	Ryen, Trever, at Iowa State (Nov 26, 2016)
Long Kickoff Return	97	Nwangwu, Kene, at Iowa State (Nov 26, 2016)
Tackles	15	Young, Taylor, vs Baylor (Dec 3, 2016)
	15	Blanchard, T., vs Baylor (Dec 3, 2016)
Sacks	2.5	Taylor, Vincent, at Oklahoma State (Oct 29, 2016)
Tackles For Loss	3.0	Taylor, Vincent, at Oklahoma State (Oct 29, 2016)
	3.0	Roach, Malcolm, at Texas (Nov 12, 2016)
	3.0	Thomas, Jh., at Iowa State (Nov 26, 2016)
Interceptions	2	Haines, Dylan, at Texas (Nov 12, 2016)

OPPONENT TEAM GAME HIGHS

Rushes	64	vs Oklahoma (Nov 19, 2016)
Yards Rushing	316	vs Oklahoma (Nov 19, 2016)
Yards Per Rush	7.0	vs BYU (Sep 24, 2016)
TD Rushes	5	vs Oklahoma (Nov 19, 2016)
Pass attempts	53	vs Missouri (Sep 3, 2016)
Pass completions	32	at Texas Tech (Oct 15, 2016)
Yards Passing	371	at Iowa State (Nov 26, 2016)
Yards Per Pass	11.3	vs Oklahoma (Nov 19, 2016)
TD Passes	4	vs Miami (Dec 28, 2016)
Total Plays	100	vs Missouri (Sep 3, 2016)
	100	at Texas (Nov 12, 2016)
Total Offense	561	at Iowa State (Nov 26, 2016)
Yards Per Play	7.2	at Iowa State (Nov 26, 2016)
Points	56	vs Oklahoma (Nov 19, 2016)
Sacks By	5	vs TCU (Oct 22, 2016)
First Downs	32	at Texas (Nov 12, 2016)
Penalties	12	vs Baylor (Dec 3, 2016)
Penalty Yards	104	vs Kansas (Nov 5, 2016)
Turnovers	4	vs BYU (Sep 24, 2016)
	4	at Iowa State (Nov 26, 2016)
	4	vs Baylor (Dec 3, 2016)
Interceptions By	3	at Texas (Nov 12, 2016)
Punts	8	vs Missouri (Sep 3, 2016)
	8	vs Youngstown State (Sep 10, 2016)
Punting Avg	44.8	at Oklahoma State (Oct 29, 2016)
Long Punt	62	vs Baylor (Dec 3, 2016)
Punts inside 20	3	vs Missouri (Sep 3, 2016)
	3	vs Youngstown State (Sep 10, 2016)
	3	at Oklahoma State (Oct 29, 2016)
	3	vs Oklahoma (Nov 19, 2016)
Long Punt Return	27	at Iowa State (Nov 26, 2016)