

FOOTBALL

Ir

WVU ATHLETIC COMMUNICATIONS PO Box 877 | Morgantown, WV 26507-0877 304.293.2821

VVVUSPORTS.com

Z016

F51 MISSOURI September 3 Morgantown W/26-11 ROOT OUNGSTOWN STATE September 10 Morgantown W/38-21 esen e BYU September 24 Landover, Md. W/35-32 븀 KANSAS STATE*° October 1 Morgantown W/17-16 **F51 TEXAS TECH*** October 15 Lubbock, Texas 12 p.m. ESFN 2 TCU* October 22 abc Morgantown 3:30 p.m. OKLAHOMA STATE* BIG October 29 12 CONFERENCE GAME Stillwater, Okla. TBA KANSAS* November 5 Morgantown ŤВА TEXAS* 0 November 12 HOMECOMING Austin, Texas TBA **OKLAHOMA*** November 19 Morgantown ŤВА MOUNTAINEER WEEK **IOWA STATE*** November 26 Ames, Iowa TBA **BAYLOR*** December 3 Morgantown TBA

GAME 5 // NO. 20/18 WEST VIRGINIA AT TEXAS TECH

SATURDAY, OCT. 15, 2016 | 12 P.M. (ET) | JONES AT&T STADIUM (60,454) | LUBBOCK, TEXAS

THE SERIES WITH TEXAS TECH All-Time SeriesWVU leads 3-2

WEST VIRGINIA

| 2016 Record | 4-0, 1-0 Big 12 |
|-----------------|-----------------|
| Head Coach | Dana Holgorsen |
| Alma Mater/Year | |
| Record at WVU | |
| Overall Record | 40-28 (6th) |
| | |

| In Morgantown | Tied at 1-1 |
|---------------------------|---------------|
| In Lubbock | Tied at 1-1 |
| At Neutral Site | WVU leads 1-0 |
| Dana Holgorsen vs. Tex | as Tech2-2 |
| Holgorsen vs. Kliff Kings | sbury2-1 |
| Kingsbury vs. West Virg | |
| Kingsbury vs. Holgorser | |
| | |

TEXAS TECH

| 2016 Record | |
|----------------------|-------------|
| Head Coach | |
| Alma Mater/Year | |
| Record at Texas Tech | |
| Overall Record | 22-21 (4th) |
| | |



SheltonGIBSON

NOTES TO REMEMBER

- The 2016 season marks West Virginia's 125th year of football. WVU is No. 14 all-time in college football wins.
- 1 Since 2000, WVU is 103-13 when scoring 30 or more points in a contest/52-4 when scoring 40 or more points in a game
 - In the Dana Holgorsen era, WVU has produced 65 games with 300 or more yards of total offense, 49 games with 400 or more yards of total offense, 24 games with more than 500 vards and 12 with more than 600 yards
- In the Holgorsen era, WVU has scored 30 or more points in 46 games, 40 or more points in 23 games, 50 or more points in seven games and 60 or more points three times
- 1 WVU is 76-11 since 2002 when winning the turnover battle
- 1 The Mountaineers are 33-16 in day games under Holgorsen/13-12 in road day games under Holgorsen 1
 - Since 1980, West Virginia is 227-98-4 in games played on artificial turf surfaces/37-26 on turf in this decade/31-24 on turf under Holgorsen

JeremvTYLER

- WVU's offense is ranked No. 9 nationally in fewest tackles for loss allowed, No. 14 in fewest sacks allowed. No. 16 in total offense. No. 17 in passing offense and No. 20 in completion percentage and No. 33 in third down conversions
- 1 WVU quarterback Skyler Howard is ranked No. 9 nationally in total offense, No. 11 in completions per game, No. 14 in passing yards per game, No. 19 in completion percentage, No. 29 in yards per pass attempt and No. 39 in passing efficiency
- WVU receiver Shelton Gibson is ranked No. 5 nationally in all-purpose yards, No. 6 in yards per reception No. 9 in receiving yards per game and No. 28 in receiving yards.
- Receiver Daikiel Shorts Jr. is No. 28 nationally in receptions per game
- Kicker Mike Molina is No. 22 nationally in field goal percentage and No. 46 in field goals made per game,. Punter Billy Kinney is ranked No. 20 nationally in punting yards per game.
- Cornerback Rasul Douglas is No. 16 nationally in passes defended and No. 36 in interceptions Antonio Crawford is No. 30 in passes defended.



#HailWV 🞯 @MountaineerFootball



| Gus Johnson (PBP), Joel Klatt (analysis), |
|---|
| Shannon Spake (sideline) |
| Radio Tony Caridi (PBP), Dwight Wallace (analysis), |
| Jed Drenning (sideline), |
| Dan Zangrilli (pre and postgame host) |
| Satellite Radio Broadcast Sirius Ch 81, XM Ch 81 |
| Live Statistics |
| Twitter Updates@WVUFootball, @WVUsports |
| |

ESNI

NATIONAL RANKINGS Associated press // (Oct. 10)

| 100 | | 20) | | |
|-----|------------------|--------|--------|------|
| | | | Prev. | |
| | School | Record | Points | Rank |
| 1. | Alabama (56) | 6-0 | 1520 | 1 |
| 2. | Ohio State (2) | 5-0 | 1444 | 2 |
| 3. | Clemson (2) | 6-0 | 1406 | 3 |
| 4. | Michigan (1) | 6-0 | 1339 | 4 |
| 5. | Washington | 6-0 | 1286 | 5 |
| 6. | Texas A&M | 6-0 | 1202 | 8 |
| 7. | Louisville | 4-1 | 1193 | 7 |
| 8. | Wisconsin | 4-1 | 1020 | 11 |
| 9. | Tennessee | 5-1 | 962 | 9 |
| 10. | | 5-0 | 958 | 12 |
| 11. | | 5-0 | 934 | 13 |
| 12. | | 3-2 | 800 | 14 |
| | Houston | 5-1 | 701 | 6 |
| 14. | Florida State | 4-2 | 628 | 23 |
| 15. | | 5-0 | 590 | 19 |
| 16. | | 4-1 | 576 | 10 |
| 17. | Virginia Tech | 4-1 | 546 | 25 |
| 18. | | 4-1 | 483 | 18 |
| 19. | | 3-2 | 476 | 20 |
| 20. | West Virginia | 4-0 | 424 | 22 |
| 21. | Utah | 5-1 | 287 | 24 |
| 22. | Arkansas | 4-2 | 203 | 16 |
| 23. | Auburn | 4-2 | 166 | NR |
| 24. | Western Michigan | 6-0 | 154 | NR |
| 25. | Navy | 4-1 | 122 | NR |

ARV: Georgia 59, Arizona State 53, North Carolina 51, LSU 50, Oklahoma State 48, North Dakota State 36, Stanford 26, Colorado 22, USF 20, TCU 14, Washington State 9, NC State 9, Iowa 3, Air Force 2, San Diego State 2, Wake Forest.

USA TODAY COACHES POLL // (OCT. 10)

| | | | | Prev. |
|-----|------------------|--------|--------|-------------|
| | School | Record | Points | Rank |
| 1. | Alabama (58) | 6-0 | 1570 | 1 |
| 2. | Ohio State (4) | 5-0 | 1504 | 2 |
| 3. | Clemson (1) | 6-0 | 1455 | 2 3 4 |
| 4. | Michigan | 6-0 | 1411 | |
| 5. | Washington | 6-0 | 1329 | 6 |
| 6. | Texas A&M | 6-0 | 1256 | 7 |
| 7. | Louisville | 4-1 | 1201 | |
| 8. | Baylor | 5-0 | 1061 | 11 |
| 9. | Nebraska | 5-0 | 1052 | 12 |
| 10. | Wisconsin | 4-1 | 995 | 13 |
| 11. | Tennessee | 5-1 | 919 | 9 |
| 12. | Houston | 5-1 | 754 | 5 |
| 13. | Ole Miss | 3-2 | 746 | 14 |
| 14. | Florida | 4-1 | 661 | 18 |
| 15. | | 5-0 | 628 | 19 |
| 16. | | 4-2 | 584 | 21 |
| 17. | Miami | 4-1 | 580 | 10 |
| | West Virginia | 4-0 | 526 | 20 |
| 19. | Virginia Tech | 4-1 | 441 | NR |
| 20. | Oklahoma | 3-2 | 424 | 22 |
| 21. | Utah | 5-1 | 408 | 24 |
| 22. | Arkansas | 4-2 | 194 | 17 |
| 23. | Western Michigan | 6-0 | 185 | 25 |
| 24. | Arizona State | 5-1 | 116 | NR |
| 25. | LSU | 3-2 | 81 | NR |

ARV: Auburn 70, Georgia 63, Navy 58, USF 53, North Carolina 51, NC State 34, Oklahoma State 34, USC 13, Stanford 12, Washington State 8, Colorado 7, Wake Forest 6, Memphis 6, Troy 6, TCU 5, Appalachian State 3, Penn State 3, Pitt 3, San Diego State 2, South Alabama, Tulsa Middle Tennessee.



STATISTICAL COMPARISONS

| West Virginia Opponents Texas Tech Opponents 29.0 20.0 Scoring Offense 55.2 38.6 101 91 First Downs 167 123 187.2 191.2 Rushing Offense 105.8 179.4 318.0 227.2 Passing Offense 544.0 265.6 505.2 418.5 Total Offense 649.8 445.0 21.3 25.9 Kick Return Average 9.1 16.7 5.13.8 5-3.6 INT-Return Average 9.1 16.7 5-13.8 5-3.6 INT-Return Average 3-0.0 5-10.6 3-3 5-2 Fumbles/Lost 5-1 5-2 20-192 25-191 Penalties/Yards 48-401 30-279 38.0 37.7 Net Punting Arg. 33.9 36.6 6-8 6-9 Field Goal-Attempts 4-5 7-8 29:30 30:30 Time of Possession 29:51 30:09 26-57 (46%) 33-71 (46%) <th></th> <th>WVU</th> <th></th> <th></th> <th>Texas Tech</th> | | WVU | | | Texas Tech |
|---|---------------|-------------|---------------------|-------------|-------------|
| 101 91 First Downs 167 123 187.2 191.2 Rushing Offense 105.8 179.4 318.0 227.2 Passing Offense 544.0 265.6 505.2 418.5 Total Offense 649.8 445.0 21.3 25.9 Kick Return Average 17.9 23.1 2.2 7.8 Punt Return Average 9.1 16.7 5-13.8 5-3.6 INT-Return Average 3-0.0 5-10.8 3-3 5-2 Fumbles/Lost 5-1 5-2 20-192 25-191 Penalties/Yards 48-401 30-279 38.0 37.7 Net Punting Avg. 33.9 36.6 6-8 6-9 Field Goal-Attempts 4-5 7-8 29:30 30:30 Time of Possession 29:51 30:09 26-57 (46%) 33-71 (46%) 3rd Down Conversion 34-64 (53%) 28-72 (39%) 3-53 2-4 (50%) 4th Down Conversion 1-7 (14%) 4-7 (57%) | West Virginia | Opponents | | Texas Tech | Opponents |
| 187.2 191.2 Rushing Offense 105.8 179.4 318.0 227.2 Passing Offense 544.0 265.6 505.2 418.5 Total Offense 649.8 445.0 21.3 25.9 Kick Return Average 17.9 23.1 2.2 7.8 Punt Return Average 9.1 16.7 5-13.8 5-3.6 INT-Return Average 3-0.0 5-10.8 3-3 5-2 Fumbles/Lost 5-1 5-2 20-192 25-191 Penalties/Yards 48-401 30-279 38.0 37.7 Net Punting Avg. 33.9 36.6 6-8 6-9 Field Goal-Attempts 4-5 7-8 29:30 30:30 Time of Possession 29:51 30:09 26-57 (46%) 33-71 (46%) 3rd Down Conversion 34-64 (53%) 28-72 (39%) 3-5-37 4-15 Sacks By-Yards 10-67 12-112 14-18 (78%) 13-16 (81%) Red Zone Scoring 30-22 (94%) 22-23 (96%) </td <td>29.0</td> <td>20.0</td> <td>Scoring Offense</td> <td>55.2</td> <td>38.6</td> | 29.0 | 20.0 | Scoring Offense | 55.2 | 38.6 |
| 318.0 227.2 Passing Offense 544.0 265.6 505.2 418.5 Total Offense 649.8 445.0 21.3 25.9 Kick Return Average 17.9 23.1 2.2 7.8 Punt Return Average 9.1 16.7 5-13.8 5-3.6 INT-Return Average 3-0.0 5-10.0 3-3 5-2 Fumbles/Lost 5-1 5-2 20-192 25-191 Penatities/Yards 48-401 30-279 38.0 37.7 Net Punting Avg. 33.9 36.6 6-8 6-9 Field Goal-Attempts 4-5 7-8 29:30 30:30 Time of Possession 29:51 30:09 26-57 (46%) 33-71 (46%) 3'd Down Conversion 34-64 (53%) 28-72 (39%) 3-5-37 4-15 Sacks By-Yards 10-67 12-112 14-18 (78%) 13-16 (81%) Red Zone Scoring 30-32 (94%) 22-23 (96%) | 101 | 91 | First Downs | 167 | 123 |
| 505.2 418.5 Total Offense 649.8 445.0 21.3 25.9 Kick Return Average 17.9 23.1 2.2 7.8 Punt Return Average 9.1 16.7 5-13.8 5-3.6 INT-Return Average 3-0.0 5-10.8 3-3 5-2 Fumbles/Lost 5-1 5-2 20-192 25-191 Penalties/Yards 48-401 30-279 38.0 37.7 Net Punting Avg. 33.9 36.6 6-8 6-9 Field Goal-Attempts 4-5 7-8 29:30 30:30 Time of Possession 29:51 30:09 26-57 (46%) 33-71 (46%) 3rd Down Conversion 34-64 (53%) 28-72 (39%) 3-5 (60%) 2-4 (50%) 4th Down Conversion 17-7 (14%) 4-7 (57%) 5-37 4-15 Sacks By-Yards 10-67 12-112 14-18 (78%) 13-16 (81%) Red Zone Scoring 30-32 (94%) 22-23 (96%) | 187.2 | 191.2 | Rushing Offense | 105.8 | 179.4 |
| 21.3 25.9 Kick Return Average 17.9 23.1 2.2 7.8 Punt Return Average 9.1 16.7 5-13.8 5-3.6 INT-Return Average 3-0.0 5-10.8 3-3 5-2 Fumbles/Lost 5-1 5-2 20-192 25-191 Penalties/Yards 48-401 30-279 38.0 37.7 Net Punting Avg. 33.9 36.6 6-8 6-9 Field Goal-Attempts 4-5 7-8 29:30 30:30 Time of Possession 29:51 30:09 26-57 (46%) 33-71 (46%) 3rd Down Conversion 34-64 (53%) 28-72 (39%) 3-5 (60%) 2-4 (50%) 4th Down Conversion 1-7 (14%) 4-7 (57%) 5-37 4-15 Sacks By-Yards 10-67 12-112 14-18 (78%) 13-16 (81%) Red Zone Scoring 30-32 (94%) 22-23 (96%) | 318.0 | 227.2 | Passing Offense | 544.0 | 265.6 |
| 2.2 7.8 Punt Return Average 9.1 16.7 5-13.8 5-3.6 INT-Return Average 3-0.0 5-10.8 3-3 5-2 Fumbles/Lost 5-1 5-2 20-192 25-191 Penalties/Yards 48-401 30-279 38.0 37.7 Net Punting Avg. 33.9 36.6 6-8 6-9 Field Goal-Attempts 4-5 7-8 29:30 30:30 Time of Possession 29:51 30:09 26-57 (46%) 33-71 (46%) 3rd Down Conversion 34-64 (53%) 28-72 (39%) 3-5 (60%) 2-4 (50%) 4th Down Conversion 1-7 (14%) 4-7 (57%) 5-37 4-15 Sacks By-Yards 10-67 12-112 14-18 (78%) 13-16 (81%) Red Zone Scoring 30-32 (94%) 22-23 (96%) | 505.2 | 418.5 | Total Offense | 649.8 | 445.0 |
| 5-13.8 5-3.6 INT-Return Average 3-0.0 5-10.8 3-3 5-2 Fumbles/Lost 5-1 5-2 20-192 25-191 Penalties/Vards 48-401 30-279 38.0 37.7 Net Punting Avg. 33.9 36.6 6-8 6-9 Field Goal-Attempts 4-5 7.8 29:30 30:30 Time of Possession 29:51 30:09 26-57 (46%) 33-71 (46%) 3rd Down Conversion 34-64 (53%) 28-72 (39%) 3-5 (60%) 2-4 (50%) 4th Down Conversion 10-67 12-112 14-18 (78%) 13-16 (81%) Red Zone Scoring 30-22 (94%) 22-23 (96%) | 21.3 | 25.9 | Kick Return Average | 17.9 | 23.1 |
| 3-3 5-2 Fumbles/Lost 5-1 5-2 20-192 25-191 Penalties/Yards 48-401 30-279 38.0 37.7 Net Punting Avg. 33.9 36.6 6-8 6-9 Field Goal-Attempts 4-5 7-8 29:30 30:30 Time of Possession 29:51 30:09 26-57 (46%) 33-71 (46%) 3rd Down Conversion 34-64 (53%) 28-72 (39%) 3-5 (60%) 2-4 (50%) 4th Down Conversion 10-67 12-112 5-37 4-15 Sacks By-Yards 10-67 12-112 14-18 (78%) 13-16 (81%) Red Zone Scoring 30-32 (94%) 22-23 (96%) | 2.2 | 7.8 | Punt Return Average | 9.1 | 16.7 |
| 20-192 25-191 Penalties/Yards 48-401 30-279 38.0 37.7 Net Punting Avg. 33.9 36.6 6-8 6-9 Field Goal-Attempts 4-5 7-8 29:30 30:30 Time of Possession 29:51 30:09 26-57 (46%) 33-71 (46%) 3rd Down Conversion 34-64 (53%) 28-72 (39%) 3-5 (60%) 2-4 (50%) 4th Down Conversion 1-7 (14%) 4-7 (57%) 5-37 4-15 Sacks By-Yards 10-67 12-112 14-18 (78%) 13-16 (81%) Red Zone Scoring 30-32 (94%) 22-23 (96%) | | 5-3.6 | INT-Return Average | 3-0.0 | 5-10.8 |
| 38.0 37.7 Net Punting Avg. 33.9 36.6 6-8 6-9 Field Goal-Attempts 4-5 7-8 29:30 30:30 Time of Possession 29:51 30:09 26:57 (46%) 33-71 (46%) 3rd Down Conversion 34-64 (53%) 28-72 (39%) 3-5 (60%) 2-4 (50%) 4th Down Conversion 1-7 (14%) 4-7 (57%) 5-37 4-15 Sacks By-Yards 10-67 12-112 14-18 (78%) 13-16 (81%) Red Zone Scoring 30-32 (94%) 22-23 (96%) | 3-3 | 5-2 | Fumbles/Lost | 5-1 | 5-2 |
| 6-8 6-9 Field Goal-Attempts 4-5 7-8 29:30 30:30 Time of Possession 29:51 30:09 26-57 (46%) 33-71 (46%) 3rd Down Conversion 34-64 (53%) 28-72 (39%) 3-5 (60%) 2-4 (50%) 4th Down Conversion 1-7 (14%) 4-7 (57%) 5-37 4-15 Sacks By-Yards 10-67 12-112 14-18 (78%) 13-16 (81%) Red Zone Scoring 30-32 (94%) 22-23 (96%) | 20-192 | 25-191 | Penalties/Yards | 48-401 | 30-279 |
| 29:30 30:30 Time of Possession 29:51 30:09 26-57 (46%) 33-71 (46%) 3rd Down Conversion 34-64 (53%) 28-72 (39%) 3-5 (60%) 2-4 (50%) 4th Down Conversion 1-7 (14%) 4-7 (57%) 5-37 4-15 Sacks By-Yards 10-67 12-112 14-18 (78%) 13-16 (81%) Red Zone Scoring 30-32 (94%) 22-23 (96%) | | 37.7 | | 33.9 | |
| 26-57 (46%) 33-71 (46%) 3rd Down Conversion 34-64 (53%) 28-72 (39%) 3-5 (60%) 2-4 (50%) 4th Down Conversion 1-7 (14%) 4-7 (57%) 5-37 4-15 Sacks By-Yards 10-67 12-112 14-18 (78%) 13-16 (81%) Red Zone Scoring 30-32 (94%) 22-23 (96%) | 6-8 | 6-9 | Field Goal-Attempts | 4-5 | 7-8 |
| 3-5 (60%) 2-4 (50%) 4th Down Conversion 1-7 (14%) 4-7 (57%) 5-37 4-15 Sacks By-Yards 10-67 12-112 14-18 (78%) 13-16 (81%) Red Zone Scoring 30-32 (94%) 22-23 (96%) | 29:30 | 30:30 | | 29:51 | 30:09 |
| 5-37 4-15 Sacks By-Yards 10-67 12-112 14-18 (78%) 13-16 (81%) Red Zone Scoring 30-32 (94%) 22-23 (96%) | | 33-71 (46%) | 3rd Down Conversion | 34-64 (53%) | |
| 14-18 (78%) 13-16 (81%) Red Zone Scoring 30-32 (94%) 22-23 (96%) | 3-5 (60%) | 2-4 (50%) | 4th Down Conversion | 1-7 (14%) | 4-7 (57%) |
| | 5-37 | 4-15 | | 10-67 | 12-112 |
| 8-18 (44%) 7-16 (44%) Red Zone TD 26-32 (81%) 16-23 (70%) | | 13-16 (81%) | Red Zone Scoring | 30-32 (94%) | 22-23 (96%) |
| | 8-18 (44%) | 7-16 (44%) | Red Zone TD | 26-32 (81%) | 16-23 (70%) |

THE 2016 MOUNTAINEER ROSTER

- The 2016 roster currently consists of 128 players from 15 different states.
- Leading the way is West Virginia (35), followed by Ohio (24), Pennsylvania (16), Florida (14), Maryland (8), New Jersey (7), Texas (6), North Carolina (5), Georgia (3), Virginia (4), Illinois (2), Michigan (1), Mississippi (1), Missouri (1) and Tennessee (1).

AGAINST THE BIG 12 CONFERENCE

✓ WVU is 25-25 all-time against current members of the Big 12 Conference. WVU is 2-2 vs. Baylor; 3-1 against Iowa State; 4-1 against Kansas; 2-5 vs. Kansas State; 2-6 vs. Oklahoma; 4-3 vs. Oklahoma State; 3-2 vs. Texas; 2-3 vs. TCU and 3-2 vs. Texas Tech.

ON TURF

- ✓ Since 1980, West Virginia is 227-98-4 in games played on artificial turf surfaces. WVU was 57-29 on turf in the 1990s, 66-21 on turf in the 2000 decade and is 37-26 on turf in this decade.
- ✓ The Mountaineers are 31-24 on turf under Dana Holgorsen. West Virginia is 2-0 in 2016, was 8-3 in 2015, 6-6 in 2014, was 3-7 in 2013, 5-5 in 2012 and was 7-3 during the 2011 season.

NON-CONFERENCE PLAY

- ✓ West Virginia finished 3-0 in its three non-conference games in 2016. The Mountaineers defeated Missouri, 26-11, on Sept. 3 in the season opener.
- ✓ On Sept. 10, WVU defeated FCS opponent Youngstown State, 38-21, at home.
- WVU closed out its non-confereence schedule' on Sept. 24 with a 35-32 win against BYU at FedExField in Landover, Md.

AT HOME

- The 2016 season marks the 37th season of competition for West Virginia at Milan Puskar Stadium.
- ✓ WVU holds a 165-61-4 (.726) all-time mark at the facility, which opened in 1980.
- ✓ A sellout crowd of 60,125 fans was in attendance for the season opener against Missouri. In week two, 56,261 fans were in attendance for the Youngstown State game and a sellout season high crowd of 61,701 was in attendance for Kansas State, giving WVU an average home attendance of 59,362 for the 2016 season
- ✓ A total of 12,599,076 fans all time have watched a game at Mountaineer Field.





KyzirWHITE WVU'S LAST GAME: WEST VIRGINIA 17, KANSAS STATE 16

MORGANTOWN, **W.Va. (Oct. 1, 2016)** - West Virginia was looking for its first Big 12 victory over Kansas State in four tries and finally broke through in the fifth effort with a 17-16 win over the Wildcats in front of 61,701 on Homecoming at Milan Puskar Stadium.

While the offense struggled in the first half, the West Virginia defense kept the Mountaineers in the game by holding Kansas State to three field goals on key possessions and keeping the Wildcats out of the end zone.

Kansas State's chance for the road win ended with 2:03 remaining, when Matthew McCrane missed a 43-yard field goal, enabling the Mountaineers to run out the clock.

After being shut out in the first half for the first time since 2013 and first time at home since 2005, the Mountaineers used a spark in the running game from Justin Crawford, who delivered several key runs. The passing attack was aided by clutch catches from junior receiver Shelton Gibson to keep drives alive and move the chains in big chunks of yards.

The Mountaineers had the first crack at scoring, but senior kicker Josh Lambert missed on 30-yard field goal attempt to end an early drive. The fourth game of the season marked the return of the former Lou Groza Award finalist after being suspended for the first three games of the season.

After Lambert's miss, Kansas State came up with the game's first turnover when WVU quarterback Skyler Howard's pass to receiver Ka'Raun White was bobbled and intercepted by KSU's Elijah Lee.

The Wildcats made the Mountaineers pay for the turnover with a seven-play, 48-yard drive that ended with a two-yard scoring run by quarterback Jesse Ertz.

Kansas State extended its lead to 10-0 at the 12:04 mark of the second quarter, when McCrane converted a 37-yard field goal attempt. The scoring drive covered nine plays and 46 yards.

West Virginia could not muster any scoring chances in the second quarter and fell behind 13-0 at the half when McCrane converted on a 31-yard field goal with 1:06 remaining. Ertz completed a pass of 37 yards and tailback Dalvin Warmack had a big 18-yard rush in the drive to set up the score.

Once again, the Mountaineer defense was able to keep the Wildcats out of the end zone on the 11-play scoring drive, which consumed more than 5:00 in the quarter. Trailing only 13-0 at the half was a plus for West Virginia, which was outgained 178-174, in total yards at the halfway point.

West Virginia got the ball first in the second half, and needed to put some points on the board. The offense delivered with a 55-yard drive and a 37-yard field goal by Lambert. Howard hit receiver Daikiel Shorts Jr. for a 31-yard pass play to move the chains on third down and keep the drive alive.

After Lambert's field goal, Kansas State struck again with a 58-yard kickoff return by Byron Pringle setting the Wildcat offense up in good field position. Ertz took care of the rest as he rushed for 25 of the 37 yards in the nine-play drive, leading to a 22-yard field goal by McCrane for a 16-3 Wildcat advantage. However, once again, the Mountaineer defense kept KSU out of the end zone, which would be crucial heading into the final stanza.

Fourth quarter action belonged to West Virginia as the Mountaineers used two scoring drives and a big defensive stand to finally break through and defeat Kansas State.

The Mountaineers scored their first touchdown of the game with 13:41 left to play on Crawford's one-yard run. The score was set up by Howard's 52-yard completion to Gibson.

With Kansas State leading 16-10, the Mountaineer defense continued to keep the game close, coming up with an interceptions and a three-andout on the Wildcats' next two drives.

With the sellout crowd back in the game, Howard started the winning drive with 8:18 left to play. Nine snaps later, he found Jovon Durante for a seven-yard scoring toss to give the Mountaineers their first lead.

Howard finished with 298 yards passing, Crawford added 104 rushing and Gibson 104 yards receiving to lead the WVU offense. Jarrod Harper paced thre defense with eight tackles.

KSU got 166 yards passing from Ertz followed by 61 receiving from Pringle and 53 from tailback Charles Jones. The Wildcat defense was led by Elijah Lee with eight tackles, one sack and one interception. McCrane hit his first three field goals, but could not convert on attempt number four.

Final totals showed West Virginia with 124 yards rushing and 298 passing to total 422 yards of offense. Kansas State finished with 120 yards on the ground and 166 through the air for 286 total yards.

West Virginia improved to 4-0 and won its Big 12 Conference opener for the first time since 2012. The victory broke an overall five-game losing streak to Kansas State.

SCORING AND STATISTICAL SUMMARY

| | | 1 | 2 | 3 | 4 | Total |
|------|---------------|----------------|-------------|-------------|----|-------|
| Kans | as State | 7 | 6 | 3 | 0 | 16 |
| West | Virginia | 0 | 0 | 3 | 14 | 17 |
| 1st | KSU - Jesse I | Ertz 2 rush (M | latthew Mc0 | Crane kick) | | |
| 2nd | KSU - McCrai | ne 37 FG | | | | |
| | KSU - McCra | ne 31 FG | | | | |

| | 1.00 | |
|-----|-------|----------------------|
| ard | \\/\/ | - Joch Lambort 27 EG |

3rd WVU - Josh Lambert 37 F

KSU - McCrane 22 FG 4th WVU - Justin Crawford 1 rush (Mike Molina kick)

WVU - Jovon Durante 7 pass from Skyler Howard (Molina kick)

| | KSU | WVU |
|--------------------|------------|------------|
| First Downs | 17 | 21 |
| Rushes/Yards | 42/120 | 35/124 |
| Passing Yardage | 166 | 298 |
| Passes | 10/30/1 | 24/41/1 |
| Punts | 5/207/41.4 | 4/160/40.0 |
| Fumbles/Lost | 1/0 | 1/1 |
| Return Yardage | 101 | 60 |
| Penalties/Yards | 6/25 | 6/60 |
| Time of Possession | 33:42 | 26:18 |
| | | |

WVU RUSHING: Crawford 18-104, Shell 8-35; WVU PASSING: Howard 24-41-1-298; WVU RECEIVING: Durante 7-67, Shorts 5-72, Gibson 3-104; WVU TACKLES (TFL/QS): Harper 8, White 8 (1/1), Tyler 8 (1/0), Benton 6; WVU INTERCEPTIONS: Douglas

KSU RUSHING: Jones 16-53, Warmack 8-35; KSU PASSING: Ertz 10-30-1-166; KSU RECEIVING: Pringle 4-61, Heath 2-35;

KSU TACKLES (TFL/QS): Lee 14 (1/1), Barnette 8; KSU INTERCEPTIONS: Lee.

Attendance - 61,701



Comparing the Two Nationally ...

| Scoring Offense Rushing Offense Scoring Defense Rushing Defense Passing Offense Total Offense Passes Had Intercepted Passes Had Intercepted Pass Defense Total Defense Total Defense Kickoff Returns Punt Returns Net Punting Passing Efficiency Turnover Margin Interceptions Pass Eff. Defense First Downs First Down Defense Third Down Conv. Opponent Third Down Fourth Down Conv. Opponent Fourth Down Sacks By Sacks Against Tackles for Loss Allowed Panation | WVU 66 53 27 93 17 16 T68 64 77 65 115 58 42 88 48 48 8 99 24 33 110 T43 T47 113 14 113 T9 7 | TTU 2 121 115 81 1 2 T68 100 99 110 50 115 4 79 94 67 1 85 2 62 T123 T80 71 85 62 T123 T80 71 |
|---|--|--|
| Sacks Against | 14 | 85 |
| Tackles for Loss | 113 | 62 |

WVU'S RECORD WHEN WEARING ... (SINCE 2001)

Blue Jersey - Gold Pants: 28-9 Blue Jersey - White Pants: 6-5 Blue Jersey - Blue Pants: 23-8 White Jersey - Gold Pants: 11-9 White Jersey - White Pants: 18-15 White Jersey - Blue Pants: 16-8 Gold Jersey - Blue Pants: 9-1 Gold Jersey - Gold Pants: 5-3 Gold Jersey - White Pants: 4-1 Gold Jersey - Gray Pants: 0-1 Gray Jersey - Gray Pants: 1-0 Nike Pro Combat Uniforms: 1-1



Jovon DURANTE

True and Redshirt Freshmen

- Seven true freshmen have seen saw action for the Mountaineers in 2016: Reese Donahue (DL), Adam Hensley (LB), Kennedy McKoy (RB), Zach Sandwisch (LB), Marcus Simms (WR), Steven Smothers (WR) and Jovanni Stewart (S).
- Eight redshirt freshmen have seen action for the Mountaineers in 2016: Jordan Adams (CB), Chris Chugunov (QB), Rob Dowdy (OL/TE), David Long (LB), Colton McKivitz (OL), Alec Shriner (DL), Adam Shuler II (DL) and Stone Wolfley (TE/FB).

FOR STARTERS

- In 2016, the Mountaineers have a total of 31 players with at least one game of starting experience.
- Tops on that list are senior offensive lineman Tyler Orlosky (33), senior defenisve lineman Noble Nwachukwu (30), senior offensive lineman Adam Pankey (27) and senior receiver Daikiel Shorts Jr. (27).

FIRST-TIME STARTERS

✓ Nine Mountaineers earned their first career start during the 2016 season: Justin Arndt (LB), Antonio Crawford (CB), Justin Crawford (RB), Maurice Fleming (CB), Darrien Howard (DL), David Long (LB), Colton McKivitz (OL), Sean Walters (LB) and Kyzir White (S).

FIRST-TIME PLAYERS

There are 24 Mountaineers who have seen their first WVU action during the 2016 season: Jordan Adams (CB), Toyous Avery (S), Elijah Battle (CB), Chris Chugunov (QB), Antonio Crawford (CB), Justin Crawford (RB), Mike Daniels (CB), Rob Dowdy (OL), Michael Ferns (TE/FB), Maurice Flemig (CB), Reese Donahue (DL), Adam Hensley (LB), Billy Kinney (P), David Long (LB), Colton McKivitz (OL), Kennedy McKoy (RB), Zach Sandwisch (LB), Marcus Simms (WR), Alec Shriner (DL), Adam Shuler II (DL), Steven Smothers (Wr), Jovanni Stewart (S), Kyzir White (S) and Stone Wolfley (TE/FB).

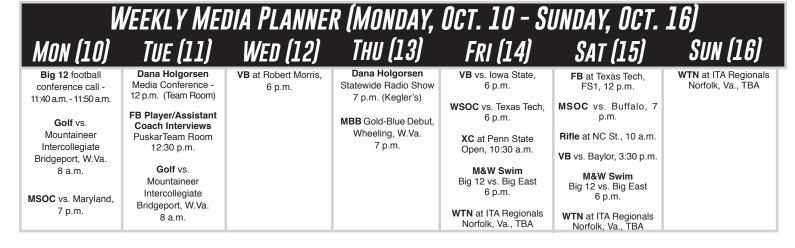
DavidLONG

OVERTIME GAMES

- The 33-26 overtime loss to Oklahoma State in 2015 marked the 14th overtime game in West Virginia history. The Mountaineers own a 6-8 record in overtime games.
- West Virginia played its first overtime game against Pitt in 1997, dropping a three-overtime thriller, 41-38.

Overtime Games Oc

| Oct. 10, 2015 | Oklahoma State 33, WVU 26, O |
|----------------|------------------------------|
| Nov. 30, 2013 | Iowa State 52, WVU 44, 30T |
| Nov. 9, 2013 | Texas 47, WVU 40, OT |
| Nov. 2, 2013 | WVU 30, TCU 27, OT |
| Nov. 3, 2012 | TCU 39, WVU 38 20T |
| Oct. 29, 2010 | UConn 16, WVU 13 OT |
| Sept. 10, 2010 | WVU 24, Marshall 21 OT |
| Nov. 8, 2008 | Cincinnati 26, WVU 23 OT |
| Sept. 18, 2008 | Colorado 17, WVU 14 OT |
| Dec. 2, 2006 | WVU 41, Rutgers 39, 3OT |
| Oct. 15, 2005 | WVU 46, Louisville 44, 3OT |
| Sept. 18, 2004 | WVU 19, Maryland 16 OT |
| Nov. 11, 2000 | WVU 31, Rutgers 24, 20T |
| Nov. 28, 1997 | Pitt 41, WVU 38, 30T |
| | |







FIFTH-YEAR SENIORS

There are 17 fifth-year seniors on the 2016 roster: Justin Arndt (LB), Christian Brown (DL), Antonio Crawford (CB), Rasul Douglas (CB), Maurice Fleming (CB), Jarrod Harper (S), Nana Kyeremeh (CB), Josh Lambert (K), Devonte Mathis (WR), Tony Matteo (OL), Noble Nwachukwu (DL), Tyler Orlosky (OL), Adam Pankey (OL), Rushel Shell (RB), Khairi Shariff (S), Sylvester Townes (OL) and Sean Walters (LB)

COACHING STAFF ASSIGNMENTS

Here's a breakdown of the WVU coaching staff assignments for the 2016 season:

Tony Gibson: DC/LB (Field) Joe Wickline: OC/TE-FB (Press Box) Blue Adams: CB (Field) Tyron Carrier: WR (Field) Matt Caponi: S (Field) Ron Crook: OL (Field) Mark Scott: Defense/Special Teams (Press Box) Ja'Juan Seider: RB (Field) Bruce Tall: DL (Field)

WVU VS. 2016 SLATE

- West Virginia owns a 31-28 record against its 2016 opponents
- The Mountaineers have winning records over BYU, Iowa State, Kansas, Oklahoma State, Texas, Texas Tech and Youngstown State and are even in their series with Baylor and Missouri.

| 2016 Opponent Baylor | Series Record |
|-------------------------|---------------|
| BYU | |
| lowa State | |
| Kansas | |
| Kansas State | |
| Missouri | |
| Oklahoma | |
| Oklahoma State | |
| TCU | |
| Texas | |
| Texas Tech | |
| Youngstown State | |

30 IS ENOUGH

- Dating back to 1980, the Mountaineers hold a 184-17-1 record when scoring 30 or more points in a game. During the 1990s, the Mountaineers were 42-4 when scoring 30 or more points in a contest and were 40-2-1 in the '80s when reaching that mark.
- WVU is 102-13 since 2000 when scoring 30 points or more in a contest.

SCORING 40 OR MORE POINTS

Under Dana Holgorsen, West Virginia is 18-4 when scoring 40 or more points. Since 2000, the Mountaineers are 51-4 when hitting the 40-point plateau, and WVU is 181-4 all-time when scoring at least 40 points in a game

Average Per Down

- Here's a breakdown of how the 2016 West Virginia offense has operated on first, second, third and fourth down:
- ✓ On first down, the Mountaineers have run 144 plays and gained 891 yards for a 6.2 average. On second down, the Mountaineers have run 109 plays for 731 yards and a 6.7 average. On third down, the Mountaineers have run 57 plays for 369 yards and a 6.5 average gain. West Virginia has run five fourth down plays in 2016, gaining 30 yards for a 6.0 average.
- ✓ WVU's touchdowns have come seven times on first down (3 rushing/4 passing), two times on second down (0 rushing/2 passing), four times on third down (3 rushing/1 passing), and no touchdowns on fourth down (0 rushing/0 passing).

OFFENSIVE ANALYSIS

- ✓ Breaking down the West Virginia offensive numbers for the 2016 season shows that the Mountaineers have run a total of 315 plays, 164 coming on the ground and 151 through the air. The rushing game has totaled 749 yards for an average of 4.6 yards per carry and six touchdowns. The passing attack has totaled 1,272 yards, seven touchdowns and an average of 13.0 yards per completion.
- ✓ Combine the two and the Mountaineers have turned in 2,021 yards of total offense, 13 touchdowns, an average of 6.4 yards per play, and an average of 29.0 points per game.
- Deeper analysis shows that the Mountaineer offense has gained 33 first downs by the run and 61 via the pass. On average, West Virginia has totaled 187.2 yards per game on the ground, 318.0 yards per game passing and 505.2 yards per game of total offense.

COMPARING THE TWO IN THE BIG 12 ...

| | WVU | TTU |
|--------------------------|--------|-----|
| Scoring Offense | 8 | 1 |
| Rushing Offense | 5 | 9 |
| Scoring Defense | 3 | 9 |
| Rushing Defense | 9 | T6 |
| Passing Offense | 4 | 1 |
| Total Offense | 5 | 1 |
| Passes Had Intercepted | T5 | T5 |
| Pass Defense | 3 | 6 |
| Total Defense | 3 | 7 |
| Kickoff Returns | 6 | 8 |
| Punt Returns | 9 | T5 |
| Net Punting | 8 | 10 |
| Passing Efficiency | 5 | 1 |
| Turnover Margin | 6 | 5 |
| Interceptions | 3 | 8 |
| Pass Eff. Defense | 2 8 | 4 |
| First Downs | 8 | 1 |
| First Down Defense | 2 | 8 |
| Third Down Conv. | 5 | 1 |
| Opponent Third Down | 10 | 4 |
| Fourth Down Conv. | 5 | 9 |
| Opponent Fourth Down | T5 | 7 |
| Sacks By | 10 | T8 |
| Sacks Against | 2 | T4 |
| Tackles for Loss | 10 | 8 |
| Tackles for Loss Allowed | 1 | 6 |
| Penalties | 2 | 9 |
| Possession Time | 4 | 2 |
| Punt Return Defense | 8 | 10 |
| Kickoff Return Defense | 10 | 9 |
| Turnovers Gained | 6 | 7 |
| Fumbles Gained | T8 | T8 |
| Red Zone Offense | 10 | 3 |
| Red Zone Defense | 5 | 10 |

AGAINST RANKED TEAMS

- Beginning with a 27-0 loss to Fordham on Oct. 18, 1941, West Virginia has played 147 games against nationally ranked teams. Of those, 41 have been Mountaineer victories.
- ✓ Since 2001, WVU has posted 19 victories over ranked teams.

NATIONAL POLLS

- In the Oct. 10 polls, WVU is ranked No. 20 in the Associated Press Poll and No. 18 in the Coaches Poll.
- ✓ West Virginia entered both polls for the first time on Oct. 2, appearing at No. 22 in the Associated Press Poll and No. 20 in the Coaches Poll.
- Posting a 4-0 record to open the 2016 season, WVU started receiving votes in the coaches' poll on Sept. 18.
- This marked the first time the Mountaineers have been in the rankings since Sept. 27, 2015 when WVU was No. 23 in the AP Poll and No. 21 in the Coaches' Poll.
- ✓ Since 2011, Dana Holgorsen's squads have bee ranked during five of his six years and have been among the Top 25 during 28 different weeks.

@WVUFootball #HailWV

On Network Television

- ✓The FS1 telecast of the WVU-Texas Tech game marks the 229th network television game for West Virginia.
- ✓ All-time WVU is 117-110-1 in nationally televised games.

MOST TOTAL WINS OVER THE LAST 14 YEARS (2003-16)

| (LUL | 10 10) | |
|------|-------------------|------|
| Rk. | School | Wins |
| 1. | Boise State | 151 |
| 2. | Oklahoma | 138 |
| 3. | LSU | 137 |
| 4. | Ohio State | 134 |
| 5. | Oregon | 130 |
| | TCU | 130 |
| 7. | Georgia | 129 |
| 8. | Wisconsin | 128 |
| 9. | Virginia Tech | 125 |
| 10. | Clemson | 124 |
| 11. | Florida | 123 |
| 12. | Texas | 122 |
| 13. | USC | 121 |
| | Utah | 121 |
| 15. | Auburn | 119 |
| 16. | Florida State | 117 |
| 17. | West Virginia | 116 |
| 18. | Alabama | 115 |
| | Navy | 115 |
| 20. | Louisville | 114 |
| | Nebraska | 114 |
| | Northern Illinois | 114 |

BEST WINNING PERCENTAGE AWAY FROM HOME (ROAD OR NEUTRAL) OVER THE LAST 14 YEARS (2003-16)

| | , | | |
|-----|---------------|-------|-----------|
| Rk. | School | W-L | Winning % |
| 1. | Boise State | 67-21 | .761 |
| | Ohio State | 51-16 | .761 |
| 3. | Oklahoma | 56-22 | .718 |
| 4. | Georgia | 54-24 | .692 |
| 5. | TCU | 54-25 | .684 |
| 6. | Texas | 53-25 | .679 |
| 7. | Oregon | 53-26 | .671 |
| 8. | Alabama | 46-23 | .667 |
| 9. | Virginia Tech | 51-26 | .662 |
| 10. | USC | 51-27 | .654 |
| 11. | LSU | 45-24 | .652 |
| 12. | Utah | 52-30 | .634 |
| 13. | Florida | 43-27 | .614 |
| 14. | Navy | 47-32 | .595 |
| 15. | West Virginia | 45-32 | .584 |
| 16. | Wisconsin | 45-33 | .577 |

BEST HOME WINNING PERCENTAGE OVER THE LAST 14 YEARS (2003-16)

| Rk. | School | W-L | Winning % |
|-----|---------------|-------|-----------|
| 1. | Boise State | 84-4 | .955 |
| 2. | Oklahoma | 74-7 | .914 |
| 3. | Ohio State | 83-12 | .874 |
| 4. | Wisconsin | 82-13 | .863 |
| 5. | LSU | 91-14 | .867 |
| 6. | USC | 69-13 | .841 |
| 7. | TCU | 76-15 | .835 |
| 8. | Oregon | 77-18 | .811 |
| 9. | Florida | 73-18 | .802 |
| | Clemson | 81-20 | .802 |
| 11. | Alabama | 68-19 | .782 |
| | Utah | 68-19 | .782 |
| 13. | West Virginia | 71-22 | .763 |
| 14. | Georgia | 74-24 | .755 |
| 15. | lowa | 69-24 | .742 |
| 16. | Virginia Tech | 71-25 | .740 |
| 17. | Texas Tech | 67-24 | .736 |



Ę

Ę

DaikielSHORTS JR.

West Virginia Offense

- ✓ WVU's offensive roster includes 19 true freshman, eight redshirt freshman, three sophomores, seven redshirt sophomores, one junior, eight redshirt juniors, two seniors and six redshirt seniors
- Nineteen offensive players were used against BYU, including one quarterback, three running backs, two tight ends/fullbacks, six offensive linemen and seven wide receivers
- Nine players saw action on 50 or more plays against Youngstown State, 11 with 40 or more plays and 13 with 30 or more plays
- Kennedy McKoy and Marcus Simms were the only true freshmen offensively who saw time against Kansas State and redshirt freshmen Rob Dowdy and Colton McKivitz saw action.
- In the Holgorsen era, WVU has thrown for 300 or more yards 32 times, 400 or more 11 times and 500 or more three times
- In 2016, Skyler Howard has completed 41 passes for more than 10 yards, 18 for more than 20 and six for more than 40 yards
- WVU and Missouri combined for 185 plays, setting a game-high output by two teams at Milan Puskar Stadium, besting the previous mark of 180 vs. Baylor on Sept. 29, 2012
- The top games for amount of plays during the Holgorsen era:
 - 108 Maryland (2014)
 - 98 Oklahoma State (2015) 2
 - 96 Maryland (2015) З.
 - 96 Towson (2014)
 - 94 Texas Tech (2014) 5 6
 - 91 Texas Tech (2012) 91 - Oklahoma State (2012)
 - 90 Texas (2014) 8
 - 90 Oklahoma State (2013)
 - 90 TCU (2012)
- WVU ran for a season-high 235 yards against Youngstown State and has run for 150 or more yards in 15 of its last 18 games and 200 or more yards in six of its last 10 games
- WVU is ranked No. 5 in the Big 12 in rushing
- offense averaging 187.2 yards per game In the Holgorsen era, WVU has rushed for 200 or more yards 22 times, 300 or more six times and 400 or more twice
- WVU finished with 422 yards of total offense against K-State, marking the eighth straight game with more than 400 yards of total offense and six of the past eight with 450 or more yards of total offense

- WVU ranked No. 16 nationally and No. 5 in the Big 12 in total offense, averaging 505.3 yards per game
- The top games for total first downs in school history
 - 1. 37 Maryland (2015)
 - 36 Washington & Lee (1923) 2
 - 35 Syracuse (1993) З.
 - 34 Colorado State (1980) 4. 5
 - 33 Maryland (2014)
 - 33 Towson (2014)
 - 33 Baylor (2014) 33 - Baylor (2012)

✓ When WVU has passed for 300 or more yards in the past 10 years, its record is 26-11.

| 300 | or More Yards Passing (Las | t nine vears) |
|--------|----------------------------|---------------|
| 656 | Baylor (2012) | 70-63/Ŵ |
| 532 | Arizona State (2015) | 43-42/W |
| 511 | Maryland (2014) | 40-37/W |
| 469 | Connecticut (2011) | 43-16/W |
| 463 | LSU (2011) | 21-47/L |
| 448 | James Madison (2012) | 42-12/W |
| 431 | Norfolk State (2011) | 55-12/W |
| 410 | Louisville (2011) | 35-28/L |
| 407 | Kansas (2012) | 59-10/W |
| 407 | Clemson (2011) | 70-33/W |
| 401 | Oklahoma State (2012) | 55-34/L |
| 389 | Youngstown State (2016) | 38-21/W |
| 388 | at Maryland (2011) | 37-31/W |
| 376 | Oklahoma (2014) | 45-33/L |
| 372 | at Cincinnati (2011) | 24-21/W |
| 365 | vs. Alabama (2014) | 33-23/L |
| 359 | Georgia Southern (2015) | 44-0/W |
| | Georgia State (2013) | 41-7/W |
| 355 | Towson (2014) | 54-0/W |
| 356 | Iowa State (2013) | 44-52/L |
| 352 | Rutgers (2010) | 35-10/W |
| 346 | Texas A&M (2014) | 45-37/L |
| 338 | Maryland (2012) | 31-21/W |
| 338 | at Syracuse (2011) | 49-23/L |
| 334 | East Carolina (2009) | 35-20/W |
| 332 | vs. BYU (2016) | 35-32/W |
| 332 | North Carolina (2008) | 31-30/W |
| 324 | Marshall (2012) | 69-34/W |
| 322 | Baylor (2014) | 41-27/W |
| 320 | Oklahoma State (2013) | 30-21/W |
| 320 | Oklahoma (2012) | 50-49/L |
| 316 | Marshall (2010) | 24-21/W (OT) |
| 313 | Liberty (2015) | 41-17/W |
| 310 | Kansas State (2012) | 26-20/L |
| 302 | Kansas (2014) | 33-14/W |
| 302 | Auburn (2009) | 30-41/L |
| 301 | Texas Tech (2014) | 37-34/W |
| Bold = | Holgorsen Era | |
| | | |





JustinARNDT(30), RasulDOUGLAS (13)

WEST VIRGINIA OFFENSE

- WVU has converted 51.2 percent of its thirddown attempts in 2016, ranking No. 33 nationally and No. 5 in the Big 12
- WVU is averaging 318 passing yards per game in 2016, ranking No. 17 nationally and No. 4 in the Big 12
- The Mountaineer offense has allowed four sacks in 2016, ranking No. 14 nationally
- WVU has allowed an average of 4.0 tackles for loss a game, ranking No. 9 nationally
- WVU has had at least one receiver with more than 100 yards receiving in every game of 2016 and in the last seven games, dating back to lowa State in 2015
- The Mountaineer offense has scored on seven drives of 80 or more yards, including drives of 99, 88, 86 and 59 yards against BYU
- Shelton Gibson has eight catches of 30 yards or more in 2016. Seven of the eight have led to a WVU score, six touchdowns and one field goal.
- Senior Dakiel Shorts Jr. leads the team with at least one reception in each of the last 17 games. Rushel Shell III is second on the team with at least one reception in 13 straight games.
- The win over Kansas State marks the first time since 2005 that WVU has been shutout in the first half and came back to win the game.
- The 16 points scored against Kansas State marks the lowest amount of points that WVU has scored and still claimed victory in the Dana Holgorsen era.

| • | | | | | | |
|--|--------|------|-------|--|--|--|
| Number of 40+ Yard Receptions since 2015 Name, School 2015 2016 Total | | | | | | |
| Name, School | 2015 | | Total | | | |
| Taywan Taylor, Western Kentucky | 11 | 5 | 16 | | | |
| Shelton Gibson, West Virginia | 9 | 6 | 15 | | | |
| Cody Thompson, Toledo | 5 | 8 | 13 | | | |
| James Washington, Oklahoma St. | 8 | 5 | 13 | | | |
| Number of 50+ Yard Receptions si | nce 20 | 15 | | | | |
| Name, School | 2015 | 2016 | Total | | | |
| Shelton Gibson, West Virginia | 6 | 4 | 10 | | | |
| Taywan Taylor, Western Kentucky | 8 | 2 | 10 | | | |
| Carlos Henderson, Louisiana Tech | 5 | 3 | 8 | | | |
| Ncholas Norris, Western Kentucky | 6 | 2 | 8 | | | |
| | | 5 | | | | |
| Cody Thompson, Toledo | 3 | | 8 | | | |
| James Washington, Oklahoma State | 5 | 3 | 8 | | | |
| Number of 40+ Yard Passes since | 2015 | | | | | |
| Name, School | 2015 | 2016 | Total | | | |
| Patrick Mahomes, Texas Tech | 21 | 10 | 31 | | | |
| Nick Mullens, USM | 17 | 7 | 24 | | | |
| Skyler Howard, West Virginia | 16 | 7 | 23 | | | |
| Dane Evans, Tulsa | 18 | 5 | 23 | | | |
| | | | | | | |
| Mason Rudolph, Oklahoma State | 16 | 7 | 23 | | | |
| Quinton Flowers, USF | 14 | 8 | 22 | | | |

DarrienHOWARD (49)

| Number of 50+ Yard Passes since 2015 | | | | |
|--------------------------------------|------|------|-------|--|
| Name, School | 2015 | 2016 | Total | |
| Patrick Mahomes, Texas Tech | 11 | 8 | 19 | |
| Skyler Howard, West Virginia | 11 | 5 | 16 | |
| Nick Mullens, USM | 9 | 7 | 16 | |
| Baker Mayfield, Oklahoma | 7 | 6 | 13 | |
| Zach Terrell, Western Michigan | 10 | 2 | 12 | |
| Seth Russell, Baylor | 8 | 3 | 11 | |
| Quinton Flowers, USF | 6 | 5 | 11 | |
| Chad Kelly, Ole Miss | 8 | 2 | 10 | |
| Mason Rudolph, Oklahoma State | 5 | 5 | 10 | |

WEST VIRGINIA DEFENSE

- WVU's defensive roster includes 20 true freshmen, 10 redshirt freshman, one sophomore, three redshirt sophomores, nine juniors, four redshirt juniors, two seniors and 10 redshirt seniors
- Seventeen defensive players were used against Kansas State, including five defensive linemen, five linebackers, four cornerbacks and three safeties
- ✓ Four players were used on 70 or more plays, seven saw action on 60 or more plays and 10 were used on 50 or more plays
- Ten players saw their first action for WVU against Missouri: Toyous Avery (S), Antonio Crawford (CB), Reese Donahue (DL), Maurice Fleming (CB), Adam Hensley (LB), David Long (LB), Zach Sandwisch (LB), Alec Shriner (DL), Adam Shuler (DL) and Kyzir White (S)
- ✓ WVU has not allowed an opponent to complete more than 50 percent of its third-down attempts in 28 of the past 29 games. The streak was at 27 straight before the BYU game.
- The West Virginia defense has not allowed a Big 12 team to complete more than 50 percent of its third down conversions in the past 22 games, dating back to the 2013 season
- The WVU defense is ranked No. 8 nationally and No. 2 in the Big 12 in pass efficiency defense
- ✓WVU has held its opponent to less than 300 yards passing 21 times in the past 30 games, including nine of the last 10 games
- ✓ Since the beginning of the 2014 season, WVU held its opponents to less than 100 yards rushing eight times, 13 times under 150 yards and 20 times under 200 yards
- During the past two seasons, WVU held its opponents to less than 35 percent on third down 21 times; less than 30 percent 11 times

- With a fourth quarter interception against Kansas State, the defense has forced a turnover in all four games in 2016 and nine of the last 10 games,
- Dating back to 2014 under Tony Gibson, the defense has forced a turnover in 23 of 30 games.
- WVU's defense is giving up 20.0 points per game during the 2016 season, ranking No. 27 nationally and No. 3 in the Big 12 in scoring defense
- WVU's defense has five interceptions in 2016, ranking No. 48 nationally and No. 3 in the Big 12
- Rasul Douglas and Antonio Crawford are ranked No. 2 and No. 3 in the Big 12 in passes defended and No. 16 and No. 30 nationally
- Douglas is tied for No. 2 in the league in interceptions and No. 36 nationally

WEST VIRGINIA SPECIAL TEAMS

- ✓ Senior Josh Lambert (K) holds the NCAA record for most FGs made of 40 yards+ (16) in a season (2014)
- ✓ Lambert tied the NCAA season record in 2014 for most contests with multiple field goals made in game (10) and tied the mark for most with three field goals made in a game (6)
- ✓ Lambert missed the first three games of 2016 due to a suspension
- Lambert made his season debut vs. Kansas State.
- With his 37-yard FG, he now needs six more field goals to become WVU's all-time leader and 45 total points to top the school mark in the scoring category
- ✓ In the season opener vs. Missouri, West Virginia featured a new long snapper (Nick Meadows), holder (Billy Kinney), kicker (Mike Molina) and punter (Billy Kinney)
- Key note about the new specialists is that all three hail from West Virginia. Meadows (Williamstown), Kinney (Morgantown) and Molina (Hurricane)
- ✓ Molina is 5-of-6 on field goals with a long of 33 yards He is No. 1 in Big 12 FG% and No. 21 nationally. He is No. 3 in the conference and No. 42 nationally in FGs made per game
- Kinney is No. 3 in the Big 12 and No. 24 nationally in punting, averaging 44.2 yards per punt
- Shelton Gibson ranks No. 6 in the Big 12 in kickoff returns (21.3)
- The top national ranking for WVU in special teams categories is No. 61 in net punting
- The top Big 12 ranking for the Mountaineers in special teams categories is No. 6 in kickoff returns
- Gibson and Gary Jennings are the only two Mountaineers who have registered returns in 2016
- Four Mountaineers recorded special teams tackles vs. K-State. Elijah Battle, Marvin Gross, Nana Kyeremeh and Mike Molina
- ✓ Gross and Kyeremeh lead the team in special teams tackles with three each

7

PRONUNCIATION GUIDE

LAST NAMES

| EAUTHAMEU | |
|--------------------|------------------|
| Arndt (Justin) | like Yarn-d |
| Behrndt (Chase) | |
| Buccigossi (Jacob) | Bootch-i-grose-E |
| Cajuste (Yodny) | ka-JUST |
| Carozza (D.J.) | kuh-rose-uh |
| Chugunov (Chris) | |
| Durante (Jovon) | duh-rani |
| Groh (John) | Grow |
| Gross (Marvin) | Grose |
| Kyeremeh (Nana) | Ky-rum |
| Lazard (Marcell) | Lah-zaro |
| Mahone (Sean) | muh-hone |
| Matteo (Tony) | |
| Nwachukwu (Noble) | wah-Chew-coc |
| Orlosky (Tyler) | or-Losk-E |
| Pegues (Xavier) | pah-Geese |
| Sandwisch (Zach) | |
| Seider (Ja'HShaun) | |
| Sharif (Khairi) | |
| Thimons (Logan) | timmons |
| Vucelik (Matt) | |
| | |

FIRST NAMES

| Daikiel (Shorts) da- | Keel |
|----------------------------|-------|
| Deamonte (Lindsay) Dee-a-m | |
| Dontae (Angus)Dor | |
| Dravon (Henry)Dray-vau | |
| Hodari (Christian) hoe-Da | |
| Jaleel (Fields)jah | |
| Ja'HShaun (Seider)Ja-Sh | |
| Jacquez (Adams)Joc | k-ez |
| Jashawn (Banks)Juh-sh | |
| Jovon (Durante)Joe-vau | ughn |
| Ka'Raun (White) kuh | |
| Khairi (Shariff)kuh-ha | |
| Kyzir (White)KI- | |
| Rasul (Douglas) Ra-se | |
| Rushel (Shell) rus | |
| Toyous (Avery)To | |
| Trevon (Wesco) Tre | |
| Xavier (Pegues) X-zay-vee | e-err |
| Xavier (Preston) X-zay-vee | e-err |

Online Prounciation Guide

✓ A pronunciation guide provided by TheNameEngine.com also can be found at WVUsports.com on the football roster page. To hear a pronunciation of these names, click on the ear icon beside the name and a correct pronounciation will be provided.

NCAA ALL-TIME LEADERS BY VICTORIES

| Теа | am | Years | Games | Record | Pct. |
|-----|---------------|-------|-------|------------|------|
| 1. | Michigan | 138 | 1,297 | 941-331-36 | .739 |
| 2. | Notre Dame | 129 | 1,252 | 894-316-42 | .731 |
| 3. | Texas | 125 | 1,277 | 888-356-33 | .708 |
| 4. | Nebraska | 129 | 1,293 | 885-368-40 | .700 |
| 5. | Ohio State | 129 | 1,253 | 880-320-53 | .723 |
| 6. | Alabama | 123 | 1,240 | 870-326-43 | .719 |
| 7. | Oklahoma | 123 | 1,238 | 864-321-53 | .719 |
| 8. | Penn State | 131 | 1,286 | 860-384-41 | .685 |
| 9. | Tennessee | 121 | 1,250 | 825-372-53 | .681 |
| 10 | USC | 124 | 1,205 | 815-336-54 | .699 |
| 11. | Georgia | 124 | 1,2 | 790-415-54 | .649 |
| 12 | LSU | 124 | 1,226 | 773-406-47 | .650 |
| 13 | Auburn | 125 | 1,220 | 745-429-47 | .630 |
| 14 | West Virginia | 125 | 1,258 | 731-482-45 | .599 |
| 15 | Texas A&M | 123 | 1,237 | 723-466-48 | .604 |
| 16 | Virginia Tech | 124 | 1,226 | 722-459-46 | .608 |
| 17 | Georgia Tech | 125 | 1,249 | 718-488-43 | .592 |
| 18 | . Pitt | 128 | 1,269 | 709-517-43 | .576 |



125 YEARS OF WVU FOOTBALL

- ✓ The 2016 football season marks the 125th year of football at West Virginia.
- As part of the 125th year celebration, fans can visit a website devoted to the special season – WVUsports.com/125 - which has special features, classic videos, interactive graphics and fan poll voting.
- ✓ Fans are also encouraged to use the hashtag #WVU125 when posting photos and videos throughout the season.

MOUNTAINEER ENERGIZERS

- When looking at career plays logged in by Mountaineer players, 11 players have seen action on more than 1,000 plays and four players have more than 2,000.
- Leading the group in career plays are senior offensive lineman Tyler Orlosky, who has recorded 2,837 plays over his career, 2,704 offensive plays and 133 on special teams. Senior offensive lineman Adam Pankey has seen action on 2,347 plays, 2,199 on offense and 148 on special teams. Senior wide receiver Daikiel Shorts Jr. has been used on 2,183 plays, 1,973 on offense and 210 on special teams.

NFL MOUNTAINEERS ✓ There are 21 former

Mountaineers on NFL rosters in 2016, playing for 15 different teams.



Daryl Worley Nick Kwiatkoski Kevin White Will Clarke Adam Jones Don Barclay KJ Dillon Pat McAfee Will Johnson J.T. Thomas Geno Smith Bruce Irvin Karl Joseph Najee Goode Wendell Smallwood Mark Glowinski Tavon Austin Charles Sims Keith Tandy Quinton Spain Terence Garvin

Chicago Bears Chicago Bears Cincinnati Bengals Cincinnati Bengals Green Bay Packers Houston Texans Indianapolis Colts New York Giants New York Giants New York Jets Oakland Raiders Oakland Raiders Oakland Raiders Philadelphia Eagles Philadelphia Eagles Seattle Seahawks St. Louis Rams Tampa Bay Buccaneers Tampa Bay Buccaneers Tennessee Titans Washington Redskins

Carolina Panthers

2016 Home and Away

| Rushing | Att-Yds-Avg | Avg/Gm |
|----------------|--|---------------|
| Home (3-0) | 129-600-4.7 | 200.0 |
| Away (1-0) | 35-149-4.3. | 149.0 |
| | Comp-Att-Yds-TD-Int 67-111-940-6-4 .31-40-332-1-1 | |
| Total Offense | Rush-Pass-Total | Avg/Gm |
| Home (3-0) | 600-940-1,540 | 513.3 |
| Away (1-0) | 149-332-481 | 481.0 |
| Rush Defense | Att-Yds-Avg | Avg/Gm |
| Home (3-0) | 130-485-3.7 | 161.7 |
| Away (1-0) | .40-280-7.0 | 280.0 |
| Pass Defense | Comp-Att-Yds-TD-Int | Avg/Gm |
| Home (3-0) | 49-115-668-2-2 | 227.7 |
| Away (1-0) | .23-36-241-2-3 | 241.0 |
| | Rush-Pass-Total 485-668-1,153 .280-241-521 | |

FOOTBALL





12.409

13.407

407 15. 401

16.396

17..390

18.389

19. 388

20. 380

21.376

22. 372 23. 371

24.365

1. 2. 3. 4. 5.

6. 655

7. 654

8. 647

9. 643

10. 641

12.630

13.627

14. 624 624

16. 623

17. 621

18.614

641

365

807 778 694

676 674 Pitt

Pitt

Kansas

Purdue

Miami

Maryland

Oklahoma Cincinnati

Boston College

Mountaineer Top Total Offense

Rutgers

Alabama

Baylor Oklahoma

Maryland

Marshall

Syracuse

Kansas Bowling Green

Kansas

Rutgers

Connecticut

East Carolina

Pitt

Pitt

Pitt

Temple

Arizona State

Washington & Lee

Youngstown State

Clemson Oklahoma State

Youngstown State

November 27, 1998

September 10, 2016

September 17, 2011

September 20, 2014 November 12, 2011

September 29, 2012 November 17, 2012 September 13, 2014

January 2, 2016 November 10, 1923

September 1, 2012

October 30, 1993

December 1, 2012 October 1, 2011

November 16, 2006

November 21, 2015

November 3, 2001

September 10, 2016 November 24, 2007 November 27, 1999

September 4, 2004

November 13, 1993

October 2, 1965

November 9, 1996

October 5, 1996

August 31, 2014

October 24, 1998

December 1, 2012 January 4, 2012 November 10, 2012 October 15, 1994 September 2, 1995

WEST VIRGINIA TOP OFFENSIVE PERFORMANCES

MOUNTAINEER TOP RUSHING MARKS

| 1. | 569 | Washington & Lee | November 10, 1923 | |
|-------------------------------|-----|------------------------|--------------------|--|
| 2. | 536 | East Carolina | September 28, 2002 | |
| З. | 517 | Connecticut | November 24, 2007 | |
| 4. | 478 | East Carolina | September 4, 2004 | |
| 5. | 457 | Syracuse | October 14, 2006 | |
| 6. | 458 | Oklahoma | November 17, 2012 | |
| 7. | 451 | Pitt | November 24, 2005 | |
| 8. | 446 | Syracuse | October 30, 1993 | |
| | 446 | Rutgers | November 3, 2001 | |
| | 437 | Pitt | November 16, 2006 | |
| 11. | 427 | Cincinnati | October 17, 1987 | |
| 12. | 426 | Kansas | November 21, 2015 | |
| 13 | 397 | East Carolina | September 22, 2007 | |
| 14. | 394 | Eastern Washington | September 9, 2006 | |
| | 382 | Georgia | January 2, 2006 | |
| 16. | 379 | Washington & Lee | November 10, 1923 | |
| | 379 | East Carolina | November 7, 1992 | |
| | 378 | Pitt | September 29, 1990 | |
| 19. | 376 | West Virginia Wesleyan | October 1, 1938 | |
| | 376 | Louisville | November 22, 2008 | |
| Mountainfer Top Passing Marks | | | | |

MOUNTAINEER IOP PASSING MARKS

| 1. 656 | Baylor | September 29, 2012 |
|---------|---------------|--------------------|
| 2. 532 | Arizona State | January 2, 2016 |
| 3. 511 | Maryland | September 13, 2014 |
| 4. 469 | UConn | October 8, 2011 |
| 5. 463 | LSU | September 24, 2011 |
| 6. 452 | Missouri | December 26, 1998 |
| 7. 448 | James Madison | September 15, 2012 |
| 8. 431 | Norfolk State | September 10, 2011 |
| 9. 416 | Pitt | September 28, 1968 |
| 10. 410 | Louisville | November 5, 2011 |
| | | |

CHARTING WVU PLAYERS OF THE WEEK

| Game | O-Champ | D-Champ | ST-Champ | O-Scout | D-Scout | Big 12 |
|-------------------|-------------|------------|-------------|------------|------------|--------|
| Missouri | D. Shorts | J. Arndt | M. Molina | A. Marenco | C. Behrndt | |
| Youngstown State | S. Howard | K. Sharif | B. Kinney | W. Grier | A. Marenco | |
| vs. BYU | S. Gibson | M. Fleming | N. Meadows | B. Willis | O. Kamara | |
| Kansas State | J. Crawford | K. White | N. Kyeremeh | C. Parry | T. Lilly | |
| at Texas Tech | | | | | | |
| TCU | | | | | | |
| at Oklahoma State | | | | | | |
| Kansas | | | | | | |
| at Texas | | | | | | |
| Oklahoma | | | | | | |
| at Iowa State | | | | | | |
| Baylor | | | | | | |

WEST VIRGINIA BESTS

| 11201 111011111 22010 | |
|--------------------------|-------------------------|
| Rushing Yards569 vs. | Washington & Lee 1923 |
| Passing Yards | |
| Total Yards | |
| Total First Downs | 37 vs. Maryland 2015 |
| Low Rushing Yards All | 30 vs. Florida 1981 |
| Low Passing Yards All. | 0 vs. Pitt 1981 |
| Low Total Yards Allowed | 14 vs. Maryland 1919 |
| Fewest First Downs All. | 0 vs. Maryland 1919 |
| Longest TD run | 96 vs. N. Illinois 1986 |
| Longest Non-TD Run | 79 vs. Louisville 2008 |
| Longest TD Reception | 96 vs. Penn State 1973 |
| Longest Non-TD Reception | |
| Points (Game) | 92 vs. Marshall 1916 |
| Victory Margin | 89 vs. Geneva 1951 |
| | |

WEST VIRGINIA BESTS - 2010 DECADE

| Rushing Yards | .458 vs. Oklahoma '12 |
|------------------------------|--------------------------|
| Passing Yards | |
| Total Yards | |
| Total First Downs | 37 vs Maryland '15 |
| First Downs Rushing | |
| First Downs Passing | 23 vs. LSU '11 |
| Low Rushing Yards All | 10 vs. Maryland '10 |
| Low Passing Yards All2 | 9 vs. Ga. Southern '14 |
| Low Total Yards Allowed | 122 vs. Towson '14 |
| Fewest First Downs All. | |
| Fewest 1st Downs Rushing All | 0 vs, Kansas St. '14 |
| Fewest 1st Downs Passing All | 2 vs. KU'13,GSU '15 |
| Longest TD run | 80 vs. Rutgers '11 |
| Longest Non-TD Run | 70 vs. Marshall '12 |
| Longest TD Reception | |
| Longest Non-TD Reception | 75 vs. Okla. St. '12 |
| Points (Game) 70 vs. C | Clemson '11, Baylor '12 |
| Points (Half) 49 vs. C | Clemson '11 (First Half) |
| Points (Qtr)35 vs. | Clemson '11 (Second) |
| Victory Margin | 54 vs. Towson '14 |

West Virginia Bests - Holgorsen Era

| Rushing Yards458 vs. Oklaho | ma '12 |
|--|----------|
| Passing Yards | ylor '12 |
| Total Yards807 vs. Bay | ylor '12 |
| Total First Downs | and '15 |
| First Downs Rushing 18 vs. Kans | |
| First Downs Passing 23 vs. L | SU '11 |
| Low Rushing Allowed1 vs. Kansas St | ate '14 |
| Low Passing Yards Allowed 29 vs. Ga. South | ern '15 |
| Low Total Yards Allowed 122 vs. Tows | on '14 |
| Fewest 1st Downs Allowed 7 vs. Tows | son '14 |
| Fewest 1st Downs Rushing All0 vs. Kansas | St. '14 |
| Fewest 1st Downs Passing All2 vs.KU'13,G | SU'15 |
| Longest TD run | ers '11 |
| Longest Non-TD Run70 vs. Marsl | nall '12 |
| Longest TD Reception | ylor '12 |
| Longest Non-TD Reception 75 vs. Okla. | St. '12 |
| Points (Game) 70 vs. Clemson '11, Bay | ylor '12 |
| Points (Half) 49 (First Half) vs. Clems | son '11 |
| Points (Qtr)35 (Second) vs. Clems | son '11 |
| Victory Margin | son '14 |
| | |

2016 BIG 12 STANDINGS

| Big 12 | Pct. | Overall | Pct. |
|--------|--|--|---|
| 2-0 | 1.000 | 5-0 | 1.000 |
| 2-0 | 1.000 | 3-2 | .667 |
| 1-0 | 1.000 | 4-0 | 1.000 |
| 2-1 | .667 | 4-2 | .667 |
| 2-1 | .667 | 4-2 | .667 |
| 1-1 | .500 | 3-2 | .600 |
| 1-1 | .500 | 3-2 | .600 |
| 0-2 | .000 | 2-3 | .400 |
| 0-2 | .000 | 1-4 | .200 |
| 0-3 | .000 | 1-5 | .167 |
| | 2-0 2-0 1-0 2-1 2-1 1-1 1-1 1-1 0-2 0-2 | 2-0 1.000 2-0 1.000 2-0 1.000 1-0 1.000 2-1 .667 2-1 .500 1-1 .500 0-2 .000 0-2 .000 | 2-0 1.000 5-0 2-0 1.000 3-2 1-0 1.000 4-0 2-1 .667 4-2 2-1 .667 4-2 1-1 .500 3-2 1-1 .500 3-2 0-2 .000 2-3 0-2 .000 1-4 |

9



SPECIAL TEAMS/DEFENSIVE TOUCHDOWNS SINCE 2000

2016

Rasul Douglas 54 interception return vs. BYU

2015

Terrell Chestnut 32 interception return at Kansas Jared Barber 42 fumble return vs. Texas Shelton Gibson 100 kickoff return at Baylor

2014

KJ Dillon 35 interception return vs. Texas A&M Terrell Chestnut 35 fumble recovery vs. TCU Dravon Henry 52 interception return at Oklahoma State

Mario Alford 94 kickoff return vs. Kansas Mario Alford 100 kickoff return vs. Alabama

2013

Karl Joseph 38 fumble return vs. Iowa State Karl Joseph 0 fumble return at Baylor Darwin Cook 32 interception return at Baylor Ishmael Banks 58 interception return vs. Oklahoma State

2012

Tavon Austin 76 punt return vs. TCU Tavon Austin 100 kickoff return vs. Kansas State Doug Rigg 51 fumble return vs. Maryland Isaiah Bruce 43 fumble return vs. Marshall

2011

Darwin Cook 99 fumble return vs. Clemson Pat Miller 52 interception return at USF Tavon Austin 90 kickoff return at USF Julian Miller 0 fumble recovery at Cincinnati Terence Garvin 37 interception return at Maryland Tavon Austin 100 kickoff return vs. Marshall

2009

Sidney Glover 24 interception return at Rutgers Tavon Austin 98 kickoff return vs. UConn

2008

Mortty Ivy 29 interception return vs. Villanova

2007

Reed Williams 0 fumble recovery vs. UConn Eric Wicks 44 fumble return vs. Louisville Keilen Dykes 19 interception return vs. Syracuse

2006

Vaughn Rivers 50 punt return vs. Mississippi State Darius Reynaud 96 kickoff return vs. Maryland

2005

Jamille Addae 40 interception return vs. Pitt Thandi Smith 1 punt return vs. Rutgers Antonio Lewis 77 punt return vs. East Carolina Eric Wicks 31 interception return vs. Syracuse

2004

Mike Lorello 21 interception return vs. Connecticut Eric Wicks 34 interception return vs. Virginia Tech Adam Lehnortt 21 fumble return vs. James Madison

Adam Jones 76 punt return vs. East Carolina

2003

Lance Frazier 64 punt return vs. Temple Adam Jones 47 fumble return vs. Temple Adam Jones 49 interception return vs. Boston College Adam Jones 87 kickoff return vs. BC

Joe Hunter 0 punt return vs. UCF

2002

Arthur Harrison 0 fumble recovery vs. East Carolina

Angel Estrada 43 interception return vs. Rutgers

2001

Shawn Terry 100 kickoff return vs. Maryland Shawn Hackett 10 fumble return vs. Rutgers Shawn Hackett 50 interception return vs. Rutgers

2000

Grant Wiley 22 interception return vs. Boston College

Shawn Hackett 41 interception return vs. Boston College

Grant Wiley 15 interception return vs. Idaho Ben Meighan 36 fumble return vs. VT Shawn Terry 100 kickoff return vs. Syracuse Bryant 49 interception return vs. Rutgers Jason Davis 0 fumble return vs. East Carolina Shawn Terry 89 kickoff return vs. Pitt Lance Frazier 32 interception return vs. Pitt Shawn Terry 99 kickoff return vs. Ole Miss

ALREADY GRADUATED

Eleven Mountaineers on the 2016 team already have earned their bachelor's degree; Christian Brown (DL), DJ Carozza (DL), Maurice Fleming (CB), Jarrod Harper (S), Skyler Howard (QB), Josh Lambert (K), Tony Matteo (OL), Tyler Orlosky (OL), Khairi Shariff (S), Sylvester Townes (OL) and Sean Walters (LB)

MOST GRADUATES ON ROSTER

| 1. | Virginia | 15 |
|-----|------------------------|--------|
| 2. | Pitt | 13 |
| 3. | West Virginia | 11 |
| | Georgia Southern | 11 |
| | Illinois | 11 |
| | Northwestern | 11 |
| | Temple | - 11 |
| 8. | Iowa State | 10 |
| | Middle Tennessee State | 10 |
| 10. | Alabama | 9 9 |
| | Kansas | 9 |
| | Michigan State | 9 |
| | - | |

SCORING 20 OR MORE IN A QUARTER

- ✓ West Virginia scored 28 points in the first quarter at Kansas, marking the second time in 2015 in which WVU scored at least 20 points in a quarter.
- WVU has scored 20 or more points in a quarter 50 times since 2001 and has done it in two quarters of a game eight different times.

| • | | . | . . |
|------------------|------|----------|------------|
| Game | Year | Points | Quarter |
| Kansas | 2015 | 28 | 1st |
| Maryland | 2015 | 21 | 1st |
| Texas A&M | 2014 | 20 | 1st |
| Iowa State | 2014 | 20 | 2nd |
| Towson | 2014 | 21 | 2nd |
| Baylor | 2013 | 21 | 4th |
| Georgia State | 2013 | 21 | 4th |
| Kansas | 2012 | 21 | 2nd |
| TCU | 2012 | 21 | 2nd |
| Baylor | 2012 | 21 | 3rd |
| Baylor | 2012 | 21 | 2nd |
| James Madison | 2012 | 21 | 1st |
| Marshall | 2012 | 21 | 3rd |
| Marshall | 2012 | 21 | 2nd |
| vs. Clemson | 2011 | 35 | 2nd |
| Connecticut | 2011 | 23 | 3rd |
| Bowling Green | 2011 | 21 | 2nd |
| Norfolk State | 2011 | 28 | 3rd |
| UNLV | 2010 | 21 | 1st |
| Auburn | 2009 | 21 | 1st |
| North Carolina | 2003 | 21 | 1st |
| Louisville | 2008 | 21 | 3rd |
| UConn | 2008 | 21 | 3rd |
| UConn | 2008 | 21 | 4th |
| UConn | 2007 | 21 | 3rd |
| Miss. State | 2007 | 28 | 1st |
| at Marshall | 2007 | 20 | 3rd |
| | | | |
| at Marshall | 2007 | 21 | 4th |
| W. Michigan | 2007 | 21 | 3rd |
| vs. Ga. Tech | 2006 | 21 | 3rd |
| Cincinnati | 2006 | 21 | 2nd |
| Cincinnati | 2006 | 21 | 3rd |
| Syracuse | 2006 | 21 | 3rd |
| at Miss. State | 2006 | 21 | 4th |
| Maryland | 2006 | 21 | 1st |
| vs. Georgia | 2005 | 21 | 1st |
| Pitt | 2005 | 21 | 4th |
| UConn | 2005 | 21 | 2nd |
| at Maryland | 2005 | 24 | 4th |
| James Madison | 2004 | 21 | 2nd |
| East Carolina | 2004 | 28 | 2nd |
| Temple | 2003 | 21 | 1st |
| at East Carolina | 2003 | 20 | 2nd |
| at East Carolina | 2003 | 21 | 3rd |
| at Temple | 2002 | 21 | 1st |
| UT-Chattanooga | 2002 | 21 | 2nd |
| UT-Chattanooga | 2002 | 21 | 4th |
| Rutgers | 2001 | 28 | 1st |
| Rutgers | 2001 | 31 | 2nd |
| Kent State | 2001 | 21 | 3rd |
| | / | | 2.0 |



MOUNTAINEER 250-YARD PASSING GAMES



SkylerHOWARD

Name

Geno Smith

Clint Trickett

Geno Smith

Geno Smith

Marc Bulger

Geno Smith

Geno Smith

Marc Bulger

Geno Smith

Geno Smith

Geno Smith

Marc Bulger

Clint Trickett

Geno Smith

Geno Smith

Clint Trickett

Geno Smith

Oliver Luck

Skyler Howard

Ford Childress

Chad Johnston

Clint Trickett

Marc Bulger

Geno Smith

Marc Bulger

Clint Trickett

Marc Bulger

Marc Bulger

Skyler Howard

Chad Johnston

Chad Johnston

Skyler Howard

Mike Sherwood

Skyler Howard

A/C/Yds 45/51/656 28/51/532 37/49/511 38/65/463 27/45/450 34/50/429 27/37/416 34/39/411 31/44/410 26/37/409 23/24/407 32/43/407 16/39/396 22/35/390 20/33/389 36/49/388 32/43/380 25/41/376 29/43/372 20/34/371 29/45/365 36/54/364 34/48/360 16/25/359 25/41/359 21/37/356 24/36/354 18/31/354 23/28/352 25/40/353 35/40/348 26/43/348 20/45/346 32/48/346 Opponent Baylor Arizona State Maryland LSU Connecticut Missouri Pitt James Madison Louisville Pitt Kansas Clemson Pitt Purdue Youngstown State Maryland Miami Oklahoma Cincinnati Norfolk State Alabama Oklahoma State Syracuse Georgia Southern Georgia State Iowa State Navy Boston College Rutgers Georgia Tech Towson Pitt Texas A&M Miami

Date 9/29/2012 1/2/2016 9/13/2014 9/24/2011 10/8/2011 12/26/98 9/28/68 9/15/2012 11/5/2011 11/27/98 12/1/2012 1/4/2012 10/15/94 9/2/95 9/10/2016 9/17/2011 10/24/98 9/20/2014 11/12/2011 9/10/2011 8/30/2014 11/10/2012 11/21/81 9/5/2015 9/14/2013 11/30/2012 10/3/98 10/5/96 12/4/2010 12/29/97 9/6/2014 11/28/97 12/29/2014 10/30/99

A/C/Yds Name 21/37/341 Bernie Galiffa 30/43/338 Geno Smith 24/41/338 Geno Smith 24/31/334 Jarrett Brown 16/21/334 Chad Johnston 31/40/332 Skyler Howard 32/26/332 Pat White 30/20/331 Marc Bulger 32/36/323 Geno Smith 23/35/322 **Clint Trickett** 17/37/321 Jeff Hostetler 20/35/320 Geno Smith 18/28/320 Allen McCune Brad Lewis 15/21/318 32/45/316 Geno Smith 20/25/314 Oliver Luck 18/37/314 Bernie Galiffa 20/28/312 Marc Bulger 24/50/309 Clint Trickett 21/34/309 Dan Kendra 23/41/308 Darren Studstill 20/33/306 Mike Sherwood 20/35/302 **Clint Trickett** 28/44/301 **Clint Trickett** 24/41/298 **Skyler Howard** 13/19/298 Bernie Galiffa 15/21/297 Maior Harris 15/18/296 Allen McCune 21/33/294 Skyler Howard 20/25/293 Marc Bulger 28/45/293 Dan Kendra 17/25/291 Chad Johnston 12/20/290 Brad Lewis Brad Lewis 27/34/286 21/40/285 Skyler Howard 19/37/285 Jeff Hostetler 19/42/281 Skyler Howard Bernie Galiffa 17/31/281 16/30/280 Kevin White 31/52/279 Brad Lewis 17/28/279 Jeff Hostetler 30/56/278 Geno Smith 17/28/274 Darren Studstill 18/29/273 Jeff Hostetler 14/25/271 **Rasheed Marshall** 15/19/270 Jake Kelchner 12/20/269 Oliver Luck 25/35/268 Geno Smith 19/29/268 Geno Smith 25/41/267 **Clint Trickett** 11/18/267 Bernie Galiffa 29/16/266 Marc Bulger 17/27/265 Oliver Luck 21/26/263 Skyler Howard 32/54/260 Geno Smith 16/32/259 Paul Millard 13/28/257 Scott McBrien 15/31/257 Marc Bulger 14/20/257 Marc Bulger 21/32/257 Oliver Luck 17/35/256 Dan Kendra 27/43/254 **Clint Trickett Richard Longfellow** 19/30/254 23/35/253 **Skyler Howard** 21/36/253 Marc Bulger 13/31/252 Scott McBrien 12/23/250 Maior Harris 19/37/250 Jeff Hostetler

Opponent Penn State Maryland Syracuse East Carolina Rutgers BYU North Carolina Pitt Marshall Baylor Oklahoma Oklahoma Pitt Mississippi Marshall Temple Pitt Boston College Oklahoma State Villanova Miami, Fla. East Carolina Kansas Texas Tech **Kansas State** Virginia Boston College William & Mary Maryland Maryland Syracuse Missouri East Carolina Kent State Iowa State Maryland Kansas State Syracuse TĊU Maryland Rutgers Texas Tech Temple Penn State Syracuse Maryland Colorado State Texas Maryland TCU Syracuse Temple Virginia Tech Liberty TCU Texas Pitt Syracuse Temple East Carolina **Boston College** Texas Tech Boston U. Missouri Tulsa Notre Dame Pitt Penn State

Date 10/28/72 9/22/2012 10/21/2011 9/12/2009 11/4/95 9/24/2016 12/27/2008 11/27/99 9/1/2012 10/18/2014 9/11/82 11/17/2012 10/2/65 12/28/2000 9/10/2010 11/8/80 11/4/72 11/21/98 9/28/2013 10/29/77 10/31/92 11/7/70 10/4/2014 10/11/2014 10/1/2016 9/23/72 10/22/88 9/25/65 9/26/2015 9/19/98 11/25/75 10/1/94 11/18/2000 9/22/2001 11/29/2014 9/18/82 12/5/2015 11/20/71 12/31/84 9/29/2001 11/12/83 10/13/2012 11/13/93 10/22/83 11/22/2003 9/13/93 9/13/80 10/6/2012 9/18/2010 11/2/2013 11/18/72 10/23/99 10/17/81 9/12/2015 11/3/2012 11/9/2013 11/24/2000 11/7/98 10/10/98 10/31/81 10/16/76 10/19/2013 10/11/58 9/3/2016 9/26/98 10/21/2000 9/30/89 10/23/82

11

MOUNTAINEER 100-YARD RECEIVERS

| Name |
|---|
| Stedman Bailey |
| Stedman Bailey |
| Kevin White |
| Mario Alford |
| Tavon Austin Chris Henry |
| Pat Greene |
| Stedman Bailey |
| Rahsaan Vanterpool |
| David Saunders |
| Calvin Phillips |
| Oscar Patrick |
| Shawn Foreman |
| Tavon Austin |
| Zach Abraham |
| Tavon Austin |
| Antonio Brown |
| Stedman Bailey |
| David Saunders Chris Henry |
| Kevin White |
| Stedman Bailey |
| Mike Baker |
| Shelton Gibson |
| Shawn Foreman |
| Stedman Bailey |
| Antonio Brown |
| Shawn Foreman |
| Khori Ivy |
| Shawn Foreman |
| Rahsaan Vanterpool |
| Willie Drewrey Gary Mullen |
| Danny Buggs |
| Danny Buggs Lovett Purnell |
| David Saunders |
| Shelton Gibson |
| Rich Hollins |
| Rich Hollins |
| Reggie Rembert |
| Shelton Gibson |
| Kevin White |
| Shelton Gibson |
| Khori Ivy Cedric Thomas |
| Darroll Miller |
| Darrell Miller Danny Buggs |
| Jerry Porter |
| Bob Dunlevy |
| Milt Clegg |
| Jim Braxton |
| Terry Fairbanks |
| Mario Alford |
| Rahsaan Vanterpool |
| James Jett |
| Darius Reynaud Lovett Purnell |
| Reggie Rembert |
| Kevin White |
| Kevin White |
| Kevin White |
| Chris Henry |
| Marshall Mills |
| Daikiel Shorts |
| Mario Alford |
| Ivan McCartney |
| Shelton Gibson |
| Kevin White |
| Stedman Bailey |
| Steve Slaton David Saunders |
| David Saunders |
| Ed Hill |
| Cedric Thomas |
| |
| Kevin White |
| Kevin White Greg Dykes |
| Greg Dykes Jordan Thompson |
| Greg Dykes Jordan Thompson Tavon Austin |
| Greg Dykes Jordan Thompson Tavon Austin Shawn Foreman |
| Greg Dykes Jordan Thompson Tavon Austin Shawn Foreman Mike Baker |
| Greg Dykes Jordan Thompson Tavon Austin Shawn Foreman Mike Baker Danny Buggs |
| Greg Dykes Jordan Thompson Tavon Austin Shawn Foreman Mike Baker Danny Buggs Bill Marker |
| Greg Dykes Jordan Thompson Tavon Austin Shawn Foreman Mike Baker Danny Buggs Bill Marker Jay Kearney |
| Greg Dykes Jordan Thompson Tavon Austin Shawn Foreman Mike Baker Danny Buggs Bill Marker Jay Kearney Cedric Thomas |
| Greg Dykes Jordan Thompson Tavon Austin Shawn Foreman Mike Baker Danny Buggs Bill Marker Jay Kearney Cedric Thomas Nate Stephens |
| Greg Dykes Jordan Thompson Tavon Austin Shawn Foreman Mike Baker Danny Buggs Bill Marker Jay Kearney Cedric Thomas |

| TAKU | NELE |
|--------------|------------|
| Yards/C | |
| 303 | /13 |
| 225 215 | /14 /13 |
| 215 | 5/8 |
| 215/ 209 | |
| 208 | |
| 205 | /13 |
| 205 191 | |
| 190 |)/5 |
| 190/ 189/ | /10 /11 |
| 187 | |
| 180 | |
| 179/ 179 | |
| 178 | \$/7 |
| 178/ 176 | |
| 173/ | /10 |
| 173/ 172 | |
| 171 | |
| 164 | |
| 159/ 156 | |
| 158 | 8/9 |
| 155 153/ | |
| 152 | |
| 152 152 | |
| 152 | |
| 149 | |
| 149 148 | |
| 148 | 8/6 |
| 148 145 | |
| 144 | /4 |
| 143 143 | |
| 143 | |
| 142 | |
| 141 140 | |
| 139 |)/3 |
| 139 139 | |
| 138 | |
| 138 136 | |
| 135 | |
| 135 | |
| 134 134 | |
| 134 | /5 |
| 132/ 132 | |
| 132 | |
| 132 132 | |
| 131 | /8 |
| 131/ | |
| 131 130 | |
| 130 |)/7 |
| 130 130 | |
| 130 | |
| 130 | |
| 130 130 |)/7 |
| 129 | |
| 128 127 | |
| 126 | 6/9 |
| 126 126 | |
| 126 | |
| 126 | |
| 125 125 | |
| 125 | 5/5 |
| 124 123/ | |
| 120 | .0 |

| Team/Year |
|---------------------------------------|
| Baylor/2012 |
| Oklahoma State/2012 |
| Maryland/2014 |
| Iowa State/2013 |
| Baylor/2012 |
| Syracuse/2003 |
| Pitt/1997 |
| Oklahoma/2012 |
| Pitt/1994 |
| Boston College/1996 |
| Cal-Fullerton/1988 |
| Penn State/1968 |
| Missouri/1998 |
| LSU/2011 |
| Pitt/1994 |
| Maryland/2012 |
| East Carolina/2000 |
| Connecticut/2011 |
| Rutgers/1996 |
| Rutgers/2003 |
| Oklahoma/2014 |
| James Madison/2012 |
| Rutgers/1993 |
| |
| Youngstown State/2016 Rutgers/1996 |
| |
| Kansas/2012 Ole Miss/2000 |
| |
| Miami/1998 |
| Temple/2000 |
| Boston College/1997 |
| Boston College/1996 |
| TCU/1984 |
| Virginia/1984 |
| Illinois/1973 |
| Purdue/1995 |
| Rutgers/1995 |
| Iowa State/2015 |
| Virginia Tech/1981 |
| Maryland/1981 |
| Pitt/1989 |
| BYU/2016 |
| Alabama/2014 |
| Arizona State/2016 |
| Miami/1999 |
| Temple/1980 |
| Virginia/1981 |
| William & Mary/1972 |
| Pitt/1999 |
| William & Mary/1965 |
| Syracuse/1964 |
| East Carolina/1970 |
| Boston U./1958 |
| Oklahoma State/2014 |
| Temple/1995 |
| Cincinnati/1990 |
| Marshall/2007 |
| Rutgers/1995 |
| Ball State/1989 |
| Texas/2014 |
| Baylor/2014 |
| Kansas/2014 |
| Boston College/2003 |
| Virginia/1972 |
| Missouri/2016 |
| Maryland/2014 |
| Connecticut/2011 |
| Georgia Southern/2015 |
| Baylor/2013 |
| Syracuse/2011 |
| Pitt/2006 |
| North Carolina/1996 |
| Purdue/1995 |
| Miami/1992 |
| Villanova/1977 |
| Texas A&M/2014 |
| South Carolina/1989 |
| Kansas State/2015 |
| Cincinnati/2011 |
| East Carolina/1997 |
| Maryland/1993 Penn State/1972 |
| Penn State/1972 |
| Penn State/1953 |
| Missouri/1993 |
| Colorado State/1980 |
| William & Mary/1971 |
| Georgia Tech/1997 |
| Georgia Tech/1997 Texas Tech/2014 |
| |

| MIN NO. |
|--|
| Name |
| Tavon Austin |
| Chris Henry |
| Zach Abraham |
| Tavon Austin Jovon Durante |
| Stedman Bailey |
| Tavon Austin |
| Ross Herron |
| Chris Henry |
| Shelton Gibson |
| Stedman Bailey |
| Chris Henry |
| Bob Dunlevy |
| Travis Garvin |
| Phil Braxton |
| Ka'Raun White |
| Antonio Brown |
| Stedman Bailey |
| Jock Sanders |
| Shawn Foreman |
| Rahsaan Vanterpool |
| Steve Lewis |
| Danny Buggs |
| Tom Yeater J.D. Woods |
| J.D. Woods |
| Calvin Phillips |
| Tavon Austin |
| Stedman Bailey |
| Khori Ivy |
| David Saunders |
| John Talley |
| Oscar Patrick |
| Oscar Patrick |
| Stedman Bailey |
| Steve Lewis |
| Rahsaan Vanterpool |
| Ed Hill Doppy Buggo |
| Danny Buggs Oscar Patrick |
| Tavon Austin |
| Darius Reynaud |
| David Saunders |
| Shawn Foreman |
| Rahsaan Vanterpool |
| Scott MacDonald |
| Jordan Thompson |
| Devon Brown |
| Jay Kearney |
| Rich Hollins |
| Oscar Patrick |
| Oscar Patrick |
| Phil Braxton |
| Dhil Drouton |
| Phil Braxton |
| Antonio Brown |
| Antonio Brown Zach Abraham |
| Antonio Brown Zach Abraham Tavon Austin |
| Antonio Brown Zach Abraham Tavon Austin Miquelle Henderson |
| Antonio Brown Zach Abraham Tavon Austin Miquelle Henderson Jay Kearney |
| Antonio Brown Zach Abraham Tavon Austin Miquelle Henderson Jay Kearney Jay Kearney |
| Antonio Brown Zach Abraham Tavon Austin Miquelle Henderson Jay Kearney Jay Kearney Harvey Smith |
| Antonio Brown Zach Abraham Tavon Austin Miquelle Henderson Jay Kearney Jay Kearney Harvey Smith Charles Becca |
| Antonio Brown Zach Abraham Tavon Austin Miquelle Henderson Jay Kearney Jay Kearney Harvey Smith Charles Becca Minuelle Henderson |
| Antonio Brown Zach Abraham Tavon Austin Miquelle Henderson Jay Kearney Jay Kearney Harvey Smith Charles Becca Miquelle Henderson Anthony Becht |
| Antonio Brown Zach Abraham Tavon Austin Miquelle Henderson Jay Kearney Jay Kearney Harvey Smith Charles Becca Miquelle Henderson Anthony Becht David Saunders |
| Antonio Brown Zach Abraham Tavon Austin Miquelle Henderson Jay Kearney Jay Kearney Harvey Smith Charles Becca Miquelle Henderson Anthony Becht David Saunders Randy Swinson |
| Antonio Brown Zach Abraham Tavon Austin Miquelle Henderson Jay Kearney Jay Kearney Harvey Smith Charles Becca Miquelle Henderson Anthony Becht David Saunders Randy Swinson Stedman Bailey |
| Antonio Brown Zach Abraham Tavon Austin Miquelle Henderson Jay Kearney Jay Kearney Harvey Smith Charles Becca Miquelle Henderson Anthony Becht David Saunders Randy Swinson Stedman Bailey Stedman Bailey |
| Antonio Brown Zach Abraham Tavon Austin Miquelle Henderson Jay Kearney Jay Kearney Harvey Smith Charles Becca Miquelle Henderson Anthony Becht David Saunders Randy Swinson Stedman Bailey Jay Kearney |
| Antonio Brown Zach Abraham Tavon Austin Miquelle Henderson Jay Kearney Jay Kearney Harvey Smith Charles Becca Miquelle Henderson Anthony Becht David Saunders Randy Swinson Stedman Bailey Stedman Bailey Jay Kearney Reggie Rembert |
| Antonio Brown Zach Abraham Tavon Austin Miquelle Henderson Jay Kearney Jay Kearney Harvey Smith Charles Becca Miquelle Henderson Anthony Becht David Saunders Randy Swinson Stedman Bailey Jay Kearney |
| Antonio Brown Zach Abraham Tavon Austin Miquelle Henderson Jay Kearney Harvey Smith Charles Becca Miquelle Henderson Anthony Becht David Saunders Randy Swinson Stedman Bailey Stedman Bailey Jay Kearney Reggie Rembert Shelton Gibson John Talley |
| Antonio Brown Zach Abraham Tavon Austin Miquelle Henderson Jay Kearney Jay Kearney Harvey Smith Charles Becca Miquelle Henderson Anthony Becht David Saunders Randy Swinson Stedman Bailey Stedman Bailey Stedman Bailey Jay Kearney Reggie Rembert Shelton Gibson John Talley Danny Buggs Tavon Austin |
| Antonio Brown Zach Abraham Tavon Austin Miquelle Henderson Jay Kearney Harvey Smith Charles Becca Miquelle Henderson Anthony Becht David Saunders Randy Swinson Stedman Bailey Stedman Bailey Jay Kearney Reggie Rembert Shelton Gibson John Talley Danny Buggs Tavon Austin James Jett |
| Antonio Brown Zach Abraham Tavon Austin Miquelle Henderson Jay Kearney Jay Kearney Harvey Smith Charles Becca Miquelle Henderson Anthony Becht David Saunders Randy Swinson Stedman Bailey Stedman Bailey Jay Kearney Reggie Rembert Shelton Gibson John Talley Danny Buggs Tavon Austin James Jett Tavon Austin |
| Antonio Brown Zach Abraham Tavon Austin Miquelle Henderson Jay Kearney Jay Kearney Harvey Smith Charles Becca Miquelle Henderson Anthony Becht David Saunders Randy Swinson Stedman Bailey Stedman Bailey Jay Kearney Reggie Rembert Shelton Gibson John Talley Danny Buggs Tavon Austin James Jett Tavon Austin Mario Alford |
| Antonio Brown Zach Abraham Tavon Austin Miquelle Henderson Jay Kearney Jay Kearney Harvey Smith Charles Becca Miquelle Henderson Anthony Becht David Saunders Randy Swinson Stedman Bailey Stedman Bailey Stedman Bailey Stedman Bailey Stedman Bailey Stedman Bailey Jay Kearney Reggie Rembert Shelton Gibson John Talley Danny Buggs Tavon Austin James Jett Tavon Austin Mario Alford Kevin White |
| Antonio Brown Zach Abraham Tavon Austin Miquelle Henderson Jay Kearney Jay Kearney Harvey Smith Charles Becca Miquelle Henderson Anthony Becht David Saunders Randy Swinson Stedman Bailey Stedman Bailey Jay Kearney Reggie Rembert Shelton Gibson John Talley Danny Buggs Tavon Austin James Jett Tavon Austin Mario Alford Kevin White Ivan McCartney |
| Antonio Brown Zach Abraham Tavon Austin Miquelle Henderson Jay Kearney Jay Kearney Harvey Smith Charles Becca Miquelle Henderson Anthony Becht David Saunders Randy Swinson Stedman Bailey Jay Kearney Reggie Rembert Shelton Gibson John Talley Danny Buggs Tavon Austin James Jett Tavon Austin Mario Alford Kevin White Ivan McCartney David Saunders |
| Antonio Brown Zach Abraham Tavon Austin Miquelle Henderson Jay Kearney Jay Kearney Harvey Smith Charles Becca Miquelle Henderson Anthony Becht David Saunders Randy Swinson Stedman Bailey Stedman Bailey Jay Kearney Reggie Rembert Shelton Gibson John Talley Danny Buggs Tavon Austin James Jett Tavon Austin Mario Alford Kevin White Ivan McCartney David Saunders James Jett |
| Antonio Brown Zach Abraham Tavon Austin Miquelle Henderson Jay Kearney Jay Kearney Harvey Smith Charles Becca Miquelle Henderson Anthony Becht David Saunders Randy Swinson Stedman Bailey Stedman Bailey |
| Antonio Brown Zach Abraham Tavon Austin Miquelle Henderson Jay Kearney Jay Kearney Harvey Smith Charles Becca Miquelle Henderson Anthony Becht David Saunders Randy Swinson Stedman Bailey Stedman Bailey Jay Kearney Reggie Rembert Shelton Gibson John Talley Danny Buggs Tavon Austin Mario Alford Kevin White Ivan McCartney David Saunders James Jett Tavon Austin Rein Hollins |
| Antonio Brown Zach Abraham Tavon Austin Miquelle Henderson Jay Kearney Jay Kearney Harvey Smith Charles Becca Miquelle Henderson Anthony Becht David Saunders Randy Swinson Stedman Bailey Jay Kearney Reggie Rembert Shelton Gibson John Talley Danny Buggs Tavon Austin James Jett Tavon Austin Mario Alford Kevin White Ivan McCartney David Saunders James Jett Tavon Austin Rich Hollins Steve Lewis |
| Antonio Brown Zach Abraham Tavon Austin Miquelle Henderson Jay Kearney Jay Kearney Harvey Smith Charles Becca Miquelle Henderson Anthony Becht David Saunders Randy Swinson Stedman Bailey Stedman Bailey Jay Kearney Reggie Rembert Shelton Gibson John Talley Danny Buggs Tavon Austin James Jett Tavon Austin Mario Alford Kevin White Ivan McCartney David Saunders James Jett Tavon Austin Mario Alford Kevin White Ivan McCartney David Saunders James Jett Tavon Austin Rich Hollins Steve Lewis Richard Rader |
| Antonio Brown Zach Abraham Tavon Austin Miquelle Henderson Jay Kearney Jay Kearney Harvey Smith Charles Becca Miquelle Henderson Anthony Becht David Saunders Randy Swinson Stedman Bailey Jay Kearney Reggie Rembert Shelton Gibson John Talley Danny Buggs Tavon Austin James Jett Tavon Austin Mario Alford Kevin White Ivan McCartney David Saunders James Jett Tavon Austin Rich Hollins Steve Lewis |

| Yards/Catches |
|--------------------------|
| 123/12 123/5 |
| 122/3 122/11 |
| 121/3 121/8 |
| 121/6 121/7 |
| 119/4 118/6 |
| 118/8 118/8 |
| 118/4 117/3 |
| 117/3 116/4 116/8 |
| 115/8 115/12 |
| 115/5 115/10 |
| 115/5 115/5 |
| 115/3 114/13 |
| 114/4 113/11 |
| 113/8 113/6 113/7 |
| 113/4 113/7 |
| 113/5 112/4 |
| 112/7 111/3 |
| 111/4 111/4 |
| 111/7 111/4 |
| 110/5 110/6 |
| 110/12 110/8 |
| 110/5 109/6 109/4 |
| 109/5 109/4 |
| 109/5 109/5 |
| 108/2 108/4 |
| 108/10 107/7 |
| 106/7 106/5 |
| 106/4 106/5 |
| 106/4 106/3 |
| 105/8 105/5 105/8 |
| 105/7 |
| 104/6 104/3 |
| 104/5 104/3 |
| 104/7 103/8 |
| 102/10 102/5 |
| 102/10 101/7 |
| 101/10 101/8 101/5 |
| 101/5 101/3 101/11 |
| 101/3 101/5 |
| 101/3 100/5 |
| 100/4 |

| Team/Year |
|---|
| Clemson/2012 UCF/2003 |
| Temple/1994 |
| Maryland/2011 Georgia Southern/2015 |
| Syracuse/2012 |
| Rutgers/2010 Western Reserve/1950 |
| Rutgers/2004 |
| Maryland/2015 Louisville/2011 |
| Boston College/2004 |
| Syracuse/1965 Virginia Tech/2003 |
| Pitt/2000 |
| Arizona State/2016 Kent State/2001 |
| LSU/2011 |
| Auburn/2009 Pitt/1998 |
| Ball State/1994 |
| California/1978 Pitt/1972 |
| Oregon State/1962 |
| Baylor/2012 Penn State/1988 |
| James Madison/2012 |
| Maryland/2011 Pitt/1998 |
| Syracuse/1996 |
| Syracuse/1987 Virginia Tech/1968 |
| Penn State/1967 |
| Bowling Green/2011 Colorado State/1978 |
| Louisiana Tech/1994 |
| Temple/1993 Boston College/1973 |
| Villanova/1968 |
| Kansas/2012 East Carolina/2006 |
| Syracuse/1998 Georgia Tech/1997 |
| Purdue/1996 |
| N.C. State/1975 Texas Tech/2014 |
| Norfolk State/2011 |
| Penn State/1992 Maryland/1983 |
| Richmond/1968 |
| Villanova/1967 Pitt/2002 |
| Virginia/2002 |
| Maryland/2001 South Carolina/1994 |
| Maryland/2010 |
| Wisconsin/2002 Rutgers/1993 |
| Boston College/1993 |
| Syracuse/1985 Temple/1948 |
| Cincinnati/2002 |
| Boston College/1999 East Carolina/1996 |
| Penn State/1977 |
| Marshall/2012 Cincinnati/2011 |
| Maryland/1993 Syracuse/1989 |
| Kansas State/2016 |
| Syracuse/1986 Temple/1974 |
| Texas/2012 |
| Maryland/1990 Pitt/2011 |
| Oklahoma/2014 |
| Towson/2014 Maryland/2011 |
| Temple/1998 |
| Louisiana Tech/1992 TCU/2012 |
| Oklahoma/1982 |
| Boston College/1976 Pitt/1965 |
| Florida State/1982 UNLV/2010 |
| 0112010 |
| |



West Virginia Depth Chart

| CAREER GAMES PLA | YED/S | START | S | | |
|---|---------------|------------|---------------|---------------|------------|
| | GP/GS | 2016 | 2015 | 2014 | 2013 |
| *Christian Brown, r-Jr., DL | 44/18 | 4/4 | 13/13 | 12/1 | 4/0 |
| Jarrod Harper, r-Jr. S | 42/13 | 4/4 | 13/9 | 13/0 | 12/0 |
| Daikiel Shorts, Jr., WR | 42/27 | 4/4 | 13/10 | 13/4 | 12/9 |
| Tyler Orlosky, r-Jr., OL | 41/33 | 4/4 | 13/13 | 13/13 | 11/3 |
| Justin Arndt, r-Jr., LB Noble Nwachukwu, r-Jr., DL | 39/4 39/30 | 4/4 4/4 | 13/0 13/13 | 13/0 13/13 | 9/0 9/0 |
| Jeremy Tyler, Jr., S | 39/30 37/5 | 4/4 4/4 | 12/0 | 13/13 | 9/0 8/1 |
| Josh Lambert, r-Jr., K | 37/0 | 1/0 | 12/0 | 13/0 | 11/0 |
| Adam Pankey, r-Jr., OL | 36/27 | 3/2 | 12/12 | 13/13 | 8/0 |
| Sean Walters, r-Jr., LB | 34/3 | 4/3 | 12/0 | 6/0 | 12/0 |
| *Nana Kyeremeh, r-Jr., CB | 34/1 | 4/0 | 13`/0 | 4/0 | 0/0 |
| Devonte Mathis, r-Jr., WR | 30/2 | 4/0 | 10/2 | 8/0 | 8/0 |
| Al-Rasheed Benton, r-So., LB | 30/5 | 4/4 | 13/1 | 13/0 | |
| Shelton Gibson, r-So., WR | 29/17 | 4/4 | 13/13 | 12/0 | |
| Darrien Howard, Sr., DL | 29/4 | 4/4 | 13/0 | 8/0 | 4/0 |
| Rushel Shell, r-Jr., RB | 29/15 | 4/4 | 13/3 | 12/8 | |
| Elijah Wellman, r-So., RB/FB | 29/5 | 4/0 | 13/5 | 12/0 | |
| Marvin Gross, r-So., LB | 28/0 | 4/0 | 13/0 | 0/0 | 11/0 |
| Dravon Askew-Henry, So., S | 26/26 | 0/0 | 13/13 | 13/13 | |
| Xavier Preston, So., LB | 25/0 | 3/0 | 13/0 | 9/0 | |
| Tony Matteo, r-Jr., OL | 21/6 | 4/4 | 12/1 | 5/1 | |
| Skyler Howard, Jr., QB | 21/19 | 4/4 | 13/13 | 4/2 | |
| Jon Lewis, r-So., DL | 18/0 | 4/0 | 6/0 | 8/0 | |
| Marcell Lazard, r-So., OL | 18/10 | 4/4 | 12/6 | 2/0 | |
| Kyle Bosch, r-So., OL | 17/17 | 4/4 | 13/13 | | |
| Gary Jennings, Fr., WR Khairi Shariff, r-Jr., CB | 17/0 17/0 | 4/0 4/0 | 13/0 13/0 | | |
| Jovon Durante, Fr., WR | 16/12 | 4/0 4/3 | 12/9 | | |
| Grant Lingafelter, r-So., OL | 16/0 | 2/0 | 9/0 | 5/0 | |
| Rasul Douglas, Jr., CB | 15/3 | 4/2 | 11/0 | | |
| William Crest, Jr., r-Fr., QB | 14/0 | 2/0 | 11/0 | 1/0 | |
| Ka'Raun White, r-So., WR | 13/6 | 4/4 | 9/2 | | |
| Hodari Christian, r-So., LB | 12/0 | 3/0 | 7/0 | 2/0 | |
| Mike Molina, r-So., K | 9/0 | 4/0 | 3/0 | 2/0 | |
| Shane Commodore, r-So., S | 9/0 | 4/0 | 5/0 | | |
| Yodny Cajuste, r-Fr., OL | 8/7 | 1/1 | 7/6 | | |
| Nick Meadows, r-So., LS | 7/0 | 4/0 | 2/0 | 1/0 | |
| Sylvester Townes, r-Jr., OL | 5/0 | 2/0 | 3/0 | | |
| Jaleel Fields, r-Fr., DL | 4/0 | 0/0 | 4/0 | | |
| Justin Crawford, Jr., RB | 4/1 | 4/1 | | | |
| Rob Dowdy, r-Fr., TE/OL | 4/0 | 4/0 | | | |
| Michael Ferns, r-So., TE/FB | 4/0 | 4/0 | | | |
| Maurice Fleming, r-Sr., CB | 4/2 | 4/2 | | | |
| Billy Kinney, r-So., P | 4/0 4/1 | 4/0 4/1 | | | |
| David Long, r-Fr., LB Colton McKivitz, r-Fr., OL | 4/1 | 4/1 | | | |
| Kennedy McKoy, Fr., RB | 4/0 | 4/0 | | | |
| Adam Shuler, r-Fr., DL | 4/0 | 4/0 | | | |
| Kyzir White, Jr., S | 4/4 | 4/4 | | | |
| Antonio Crawford, r-Sr., CB | 3/3 | 3/3 | | | |
| Reese Donahue, Fr., DL | 3/0 | 3/0 | | | |
| Jordan Adams, r-Fr., CB | 2/0 | 2/0 | | | |
| Elijah Battle, Jr., CB | 2/0 | 2/0 | | | |
| Toyous Avery, r-So., S | 2/0 | 2/0 | | | |
| Ricky Rogers, r-Fr., WR | 2/0 | 1/0 | 1/0 | | |
| Alec Shriner, r-Fr., DL | 2/0 | 2/0 | | | |
| Marcus Simms, Fr., WR | 2/0 | 2/0 | | | |
| Chris Chugunov, r-Fr., QB | 1/0 | 1/0 | | | |
| Mike Daniels, Jr., CB | 1/0 | 1/0 | | | |
| Adam Hensley, Fr., LB | 1/0 | 1/0 | | | |
| Zach Sandwisch, Fr., LB | 1/0 | 1/0 | | | |
| Steve Smothers, Fr., WR | 1/0 | 1/0 | | | |
| Trevon Wesco, r-So., TE/FB | 1/0 | 1/0 | | | |
| Stone Wolfley, r-Fr., TE/FB | 1/0 | 1/0 | | | |

| OFFENSE | | | | | | | | |
|---------------------|---------------------------|--|----------------------------------|--------------------------|--------------------------------|--------------------|---------------|--|
| Position | No. | Name | Ht. | Wt. | CI. | GP | GS | Hometown |
| WR (X) | 1 | Shelton Gibson | 5-11 | 195 | r-Jr. | 29 | 17 | Cleveland, Ohio |
| | 12 | Gary Jennings | 6-1 | 207 | So. | 17 | 0 | Stafford, Va. |
| LT | 57 | Adam Pankey | 6-5 | 316 | r-Sr. | 36 | 27 | Hamilton, Ohio |
| | 74 | Sylvester Townes | 6-6 | 310 | r-Sr. | 5 | 0 | Memphis, Tenn. |
| LG | 70 71 | Tony Matteo Rob Dowdy | 6-4 6-4 | 294 290 | r-Sr. r-Fr. | 21 4 | 6 0 | Clinton, Ohio Westerville, Ohio |
| с | 65 | Tyler Orlosky | 6-4 | 290 | r-Sr. | 4 41 | 33 | Cleveland, Ohio |
| U | 79 | Matt Jones | 6-3 | 316 | r-Fr. | 0 | 0 | Hubbard, Ohio |
| RG | *62 | Kyle Bosch | 6-5 | 310 | r-Jr. | 23 | 20 | St. Charles, III. |
| | 56 | Grant Lingafelter | 6-6 | 306 | r-Jr. | 16 | 0 | Chagrin Falls, Ohio |
| RT | 77 | Marcell Lazard | 6-5 | 306 | r-Jr. | 18 | 10 | Bloomfield, N.J. |
| or | 53 6 | Colton McKivitz Daikiel Shorts Jr. | 6-7 6-1 | 295 204 | r-Fr. Sr. | 4 42 | 1 27 | Jacobsburg, Ohio Clayton, N.J |
| IR (Y) | 5 | Jovon Durante | 6-0 | 204 165 | So. | 42 | 12 | Miami, Fla. |
| WR (Z) | 2 | Ka'Raun White | 6-1 | 198 | r-Jr. | 13 | 6 | Macungie, Pa. |
| . , | 82 | Devonte Mathis | 6-1 | 220 | r-Sr. | 30 | 2 | Miami, Fla. |
| QB | 3 | Skyler Howard | 6-0 | 207 | Sr. | 21 | 19 | Fort Worth, Texas |
| | 11 | Chris Chugunov | 6-1 | 203 | r-Fr. | 1 | 0 | Skillman, N.J. |
| FB | 16 28 | William Crest Jr. Elijah Wellman | 6-2 6-1 | 210 235 | r-So . r-Jr. | 14 29 | 0 5 | Baltimore, Md. Huntington, W.Va. |
| 10 | 20 47 | Michael Ferns | 6-2 | 235 245 | r-So. | 29 4 | 0 | St. Clairsville, Ohio |
| RB | 7 | Rushel Shell III | 5-10 | 220 | r-Sr. | 29 | 15 | Hopewell, Pa. |
| | 25 | Justin Crawford | 6-1 | 190 | Jr. | 4 | 1 | Columbus, Ga. |
| | 4 | Kennedy McKoy | 6-0 | 201 | Fr. | 4 | 0 | Lexington, N.C. |
| Лгггиог | | | | | | | | |
| DEFENSE Position | No. | Name | 1.14 | Wt. | CI. | GP | GS | Homotour |
| DE | 97 | Noble Nwachukwu | Ht. 6-2 | 275 | r-Sr. | 39 | 30 | Hometown Wylie, Texas |
| DL | 88 | Adam Shuler II | 6-2 6-4 | 270 | r-Fr. | 4 | 0 | Longwood, Fla. |
| NT | 49 | Darrien Howard | 6-1 | 297 | Sr. | 29 | 4 | Dayton, Ohio |
| | 67 | Alec Shriner | 6-4 | 286 | r-Fr. | 2 | 0 | Oviedo, Fla. |
| DE | 95 | Christian Brown | 6-2 | 298 | r-Sr. | 44 | 18 | Fort Myers, Fla. |
| 0.4.14 | 92 | Jon Lewis | 6-3 | 265 | r-Jr. | 18 | 0 | Morgantown, W.Va. |
| SAM | 30 5 | Justin Arndt Xavier Preston | 5-11 6-2 | 215 240 | r-Sr. Jr. | 39 25 | 4 0 | Martinsburg, W.Va. Stuart, Fla. |
| MIKE | 3 | Al-Rasheed Benton | 6-1 | 235 | r-Jr. | 30 | 5 | Newark, N.J. |
| | 44 | Hodari Christian | 6-0 | 225 | r-Jr. | 12 | 0 | McKeesport, Pa. |
| WILL | 11 | David Long | 5-11 | 225 | r-Fr. | 4 | 1 | Cincinnati, Ohio |
| | 27 | Sean Walters | 6-2 | 228 | r-Sr. | 34 | 3 | Hollywood, Fla. |
| FCB | 1 | Antonio Crawford | 5-10 | 185 | r-Sr. | 3 | 3 | Miami, Fla. |
| FS | 14 2 | Nana Kyeremeh Jeremy Tyler | 5-11 5-11 | 192 210 | r-Sr. Sr. | 34 37 | 1 5 | Worthington, Ohio Lithonia, Ga. |
| 13 | 16 | Toyous Avery | 5-10 | 200 | r-So. | 2 | 0 | Covington, Ga. |
| SPUR | 8 | Kyzir White | 6-3 | 212 | Jr. | 4 | 4 | Macungie, Pa. |
| | 18 | Marvin Gross Jr. | 6-3 | 208 | r-Jr. | 28 | 0 | Baltimore, Md. |
| BS | 22 | Jarrod Harper | 6-0 | 210 | r-Sr. | 42 | 13 | Frostburg, Md. |
| BCB | 7 | Khairi Sharif | 5-8 | 184 | r-Sr. | 17 | 0 | Houston, Texas |
| BCB | 13 24 | Rasul Douglas Maurice Fleming | 6-2 5-11 | 208 203 | r-Sr. r-Sr. | 15 4 | 3 2 | East Orange, N.J. Chicago, Ill. |
| | L T | | 5 11 | 200 | . 01. | т | <u>-</u> | ernougo, m. |
| SPECIAL | TFAM | 8 | | | | | | |
| Position | | Name | Ht. | Wt. | CI. | GP | GS | Hometown |
| K | 48 | Mike Molina | 5-8 | 180 | r-Jr. | 9 | 0 | Hurricane, W.Va. |
| | 86 | Josh Lambert | 6-0 | 203 | r-Sr. | 37 | Ő | Garland, Texas |
| Р | 15 | Billy Kinney | 6-4 | 207 | r-So. | 4 | 0 | Morgantown, W.Va. |
| | 80 | Jonn Young | 6-0 | 202 | Fr. | 0 | 0 | Advance, N.C. |
| LS | 46 | Nick Meadows | 5-11 | 238 | r-Jr. | 7 | 0 | Princeton, W.Va. |
| н | 43 | R.C. Brunstetter Billy Kinney | 6-3 6-4 | 230 207 | r-So r-So. | 0 4 | 0 0 | Mocksville, N.C. Morgantown, W.Va. |
| | 15 | | 0-4 | 201 | | | | worganiown, w.vd. |
| | 15 80 | | | 202 | Fr | 0 | 0 | |
| ко | 15 80 48 | Jonn Young Mike Molina | 6-0 5-8 | 202 180 | Fr. r-Jr. | 0 9 | 0 0 | Advance, N.C. Hurricane, W.Va. |
| | 80 | Jonn Young Mike Molina Billy Kinney | 6-0 | | | | | Advance, N.C. |
| PR | 80 48 15 12 | Jonn Young Mike Molina Billy Kinney Gary Jennings | 6-0 5-8 6-4 6-2 | 180 207 207 | r-Jr. r-So. So. | 9 4 17 | 0 0 0 | Advance, N.C. Hurricane, W.Va. Morgantown, W.Va. Stafford, Va. |
| | 80 48 15 12 1 | Jonn Young Mike Molina Billy Kinney Gary Jennings Shelton Gibson | 6-0 5-8 6-4 6-2 5-11 | 180 207 207 195 | r-Jr. r-So. So. r-Jr. | 9 4 17 29 | 0 0 0 | Advance, N.C. Hurricane, W.Va. Morgantown, W.Va. Stafford, Va. Cleveland, Ohio |
| PR | 80 48 15 12 | Jonn Young Mike Molina Billy Kinney Gary Jennings | 6-0 5-8 6-4 6-2 | 180 207 207 | r-Jr. r-So. So. | 9 4 17 | 0 0 0 | Advance, N.C. Hurricane, W.Va. Morgantown, W.Va. Stafford, Va. |

* - Bosch's Games Played/Started include Michigan numbers (6/3)

* - includes 2012 totals for Nana Kyeremeh (13/1)

* - Includes 2012 totals for Christian Brown (11/0)

13

RECORD UNDER HOLGORSEN

| overall | 40-28 |
|--------------------------------------|------------|
| playing at home | |
| playing on the road | 12-12 |
| playing at a neutral site | 4-4 |
| vs. ranked opponents | 6-14 |
| in bowl games | 2-2 |
| in overtime | <u>۲-۲</u> |
| | 1-4 |
| more than 7 days to prepare | 15-9 |
| in August | 1-1 |
| in September | 17-4 |
| in October | 9-10 |
| in November | 9-10 |
| in December | 2-3 |
| in January | 2-0 |
| outrushing opponent | 27-7 |
| when rushing for 200 yards | 17-4 |
| when rushing for 300 yards | 5-1 |
| outrushed by opponent | 13-21 |
| outpassing opponent | 30-14 |
| when passing for 300 yards | 22-10 |
| when passing for 400 yards | 0.022-10 |
| when passing for 500 yerds | o-J |
| when passing for 500 yards | |
| when passing for 600 yards | 1-0 |
| outpassed by opponent | 10-14 |
| when allowing 200 yards passing | 22-22 |
| when allowing 250 yards passing | 14-16 |
| when allowing 300+ yards passing | 7-10 |
| more total offense than opponent | 33-10 |
| when having 400+ total offense | 33-15 |
| when having 500+ total offense | 19-5 |
| when having 600+ total offense | 10-1 |
| when having 700+ total offense | 1_1 |
| when having 800+ total offense | |
| | 1-0 |
| same total offense as opponent | |
| less total offense than opponent | 6-18 |
| when allowing 400+ total offense | 17-20 |
| when allowing 500+ total offense | 4-11 |
| committing fewer turnovers | 17-7 |
| committing more turnovers | 13-18 |
| turnovers are even | 10-3 |
| 0-30:00 of time of possession | 23-20 |
| 30:01-plus of time of possession | 17-8 |
| scoring first | 34-8 |
| opponent scores first | 12_20 |
| leading after the 1st quarter | 02-20 |
| trailing after the 1st quarter | 11 10 |
| trailing after the 1st quarter | 11-19 |
| tied after the 1st quarter | /-1 |
| leading at halftime | 30-6 |
| trailing at halftime | 8-19 |
| tied at halftime | 2-3 |
| leading after the 3rd quarter | 31-5 |
| trailing after the 3rd quarter | 7-23 |
| tied after the 3rd quarter | 2-0 |
| scoring 0-10 points | 40-28 |
| scoring 11-20 points | 40-25 |
| scoring 21-30 points | |
| scoring 31-40 points | 2/ 10 |
| | |
| scoring 41-plus points | |
| opponent scores 0-10 points | 40-28 |
| opponent scores 11-20 points | 31-28 |
| opponent scores 21-30 points | |
| opponent scores 31-40 points | 10-26 |
| opponent scores 41-plus points | 3-13 |
| individual 100-yard rusher | 19-7 |
| opponent 100-yard rusher | 13-12 |
| opponent less than 100-yards rushing | 10-2 |
| individual 1 100-yard receiver | 27-13 |
| individual 2 100-yard receivers | 10-2 |
| individual 3 100-yard receivers | 2_0 |
| opponent 100-yard receiver | 12.10 |
| individual 200 yerd pages | |
| individual 300-yard passer | |
| individual 400-yard passer | 6-2 |

West Virginia Head Coach Dana Holgorsen - Sixth Year



COACHING HIGHLIGHTS West Virginia

- ✓ Has had 14 players earn All-America honors
- ✓ Has had at least one Top 15 draft pick in four of the past five years, only coach to accomplish this feat
- ✓ Has had four NFL Top-15 draft picks during the past five years, tying for No. 2 nationally
 - Has had nine NFL draft picks in first three rounds in the past five years, most in Big 12
 Has had 17 players drafted in five years at WVU, third-most in the Big 12
- Has had four wide receivers drafted since 2013, tied nationally for most during that time
 Since becoming offensive coordinator at Texas Tech in 2005, his offenses have averaged an outstanding 37.4 points per game over that 11-year period
 - A His passing offenses and total offensive output have ranked in the Top 10 nationally all but three years during the 11 year span since he became offensive coordinator at Texas Tech in 2005
 - ✓ His former pupils have earned 10 national awards and also has had 10 earn finalist honors
 - ✓ Had eight quarterbacks pass for 4,000 or more yards and throw for 30 or more touchdowns in a season
 - ✓ Had 14 receivers finish with 1,000 or more yards in a season, including 10 finish with 90 or more receptions and 12 finish with double figure TD receptions in a season
 - ✓ His 40 wins puts him in sixth place on the all-time WVU coaching win list; needs three more to move past Bobby Bowden into fifth place
 - ✓ Only coach in West Virginia history to have coached a team with at least 450 rushing yards in a game (Oklahoma, 2012) and at least 450 yards passing in a game (five times)
 - ✓ Has six wins over Top 25 opponents in his six-year tenure at WVU

2016

✓ Has led the Mountaineers to a 4-0 start for the 2016 season; WVU is ranked No. 20 in the AP Poll and No. 18 in the Coaches Poll

<u>2015</u>

- ✓ Finished the season with an 8-5 overall record and a 4-5 mark in the Big 12 Conference, tying for fifth
- ✓ The eight wins were the most in a season since becoming a member of the Big 12 Conference
 ✓ Led the Mountaineers to a 43-42 victory in the Motel 6 Cactus Bowl, his fourth bowl appearance in five years
- Tied or broke 19 individual or team, school and Cactus Bowl records and produced 11 NCAA Top 10 Bowl Rankings
 Seventeen players had their degrees in hand when the Cactus bowl was played, ranking among the Top 10
 - nationally in number of graduates playing in a bowl game
- ✓ Seven All-Big 12 Academic Team selections
- Twenty-Nine players were named to the Big 12 Commissioner's Honor Roll for the fall semester
 Twenty-Six players were named to the Big 12 Commissioner's Honor Roll for the spring semester
 Two All-American selections, Nick Kwiatkoski and Karl Joseph, named to three teams

- ✓ WVU had nine players named to the coaches' All-Big 12 team selections, including three on the first team
- ✓ Led Mountaineers to a Top 25 national ranking for the fourth year, reaching as high as No. 21 in the Coaches' Poll
- ✓ Wendell Smallwood became Holgorsen's second WVU running back and fourth overall to hit the 1,000-yard rushing plateau (1,519)
- WVU's offense was No. 17 nationally in rushing offense, No. 18 in first down offense and No. 23 in total offense
- ✓ WVU's defense was ranked No. 2 nationally in interceptions, No. 5 in turnovers gained, tied for No. 8 in number of defensive three-and-outs, No. 11 in opponents third-down defense and No. 15 in turnover margin
- ✓ WVU's special teams were ranked No. 11 in kickoff returns, No. 22 in net punting and punt return defense

<u>2014</u>

- ✓ Finished with a 7-6 overall record and a 5-4 record in Big 12 play, tying for fourth place, WVU's highest league finish in the Bia 12
- Led the Mountaineers to a Liberty Bowl berth, his third bowl appearance in four seasons at WVU
 Four Mountaineers earned 28 All-America honors.
- ✓ WVU had four players named to the coaches' All-Big 12 teams and five players selected to the Associated Press
- team Kevin White was a finalist for the Fred Biletnikoff Award and a semifinalist for the Maxwell Award.
- White was No. 6 nationally in receptions per game, receiving yards, No. 8 in receiving yards per game and No. 19
- in receiving touchdowns. White was the third Mountaineer to finish with more than 100 receptions in a season and the eighth to have 1,000 or more receiving yards.
- ✓ White's 109 receptions were third most in the nation and his 1,447 yards were sixth most



<mark>West Virginia Head Coach Dana Holgorsen - Sixth Year</mark>

| Year | School | Position | Record |
|----------|------------------------------|--|------------|
| 2016 | West Virginia | Head Coach | 4-0 |
| 2015 | West Virginia | Head Coach | 8-5 |
| | | Cactus Bowl Champions | |
| 2014 | West Virginia | Head Coach | 7-6 |
| | | Liberty Bowl | |
| 2013 | West Virginia | Head Coach | 4-8 |
| 2012 | West Virginia | Head Coach | 7-6 |
| | - | Pinstripe Bowl | |
| 2011 | West Virginia | Head Coach | 10-3 |
| | - | Big East Champions | |
| | | Orange Bowl Champions | |
| 2010 | Oklahoma State | Offensive Coordinator/Quarterbacks | 11-2 |
| | | Alamo Bowl Champions | |
| 2009 | Houston | Offensive Coordinator/Quarterbacks | 10-4 |
| | | Armed Forces Bowl | |
| 2008 | Houston | Offensive Coordinator/Quarterbacks | 8-5 |
| | | Armed Forces Bowl Champions | |
| 2007 | Texas Tech | Co-Offensive Coordinator/Inside Receivers | 9-4 |
| | | Gator Bowl Champions | |
| 2006 | Texas Tech | Co-Offensive Coordinator/Inside Receivers | 8-5 |
| | | Insight.com Bowl Champions | |
| 2005 | Texas Tech | Co-Offensive Coordinator/Inside Receivers | <u>9-3</u> |
| | | Cotton Bowl | |
| 2004 | Texas Tech | Inside Receivers | 8-4 |
| | | Holiday Bowl Champions | |
| 2003 | Texas Tech | Inside Receivers | <u>8-5</u> |
| | | Houston Bowl Champions | |
| 2002 | Texas Tech | Inside Receivers | <u>9-5</u> |
| | | Tangerine Bowl Champions | |
| 2001 | Texas Tech | Inside Receivers | 7-5 |
| | | Alamo Bowl | |
| 2000 | Texas Tech | Inside Receivers | 7-6 |
| | | Galleryfurniture.com Bowl | |
| 1999 | Wingate | Quarterbacks/Wide Receivers | 3-8 |
| 1998 | Mississippi College | Quarterbacks/Wide Receivers /Special Teams | 4-6 |
| 1997 | Mississippi College | Quarterbacks/Wide Receivers /Special Teams | 8-2 |
| | | American Southwest Conference Champions | |
| 1996 | Mississippi College | Quarterbacks/Wide Receivers /Special Teams | 4-8 |
| 1995 | Valdosta State | Quarterbacks/Wide Receivers /Special Teams | 6-5 |
| 1994 | Valdosta State | Quarterbacks/Wide Receivers /Special Teams | 11-2 |
| | | NCAA II National Quarterfinalist | |
| 1993 | Valdosta State | Quarterbacks/Wide Receivers /Special Teams | 8-3 |
| Holgorse | en Totals - at West Virginia | - 40-28 Overall - 40-28 (Sixth Season) | |

✓ Three receivers have had seven straight 100-yard receiving performances since 2000, Michael Crabtree, Justin Blackmon and Kevin White, all three coached by Holgorsen.

Kickoff returner Mario Alford was No. 8 nationally in kickoff return yards per game.

 Josh Lambert was a finalist for the Lou Groza Award, college football's top kicker
 Lambert finished No. 1 nationally in field goals per game and No. 8 in scoring
 Lambert set the NCAA record for most field goals made of 40 yards or more in a season (16) and tied the mark for games with the most multiple field goals (10).

✓ Lambert's 30 field goals made in the season tied the school record for most made in a season and was the most made in the nation.

- Clint Trickett was a semifinalist for the Davey O'Brien Award
- ✓ Trickett was No. 6 in the nation in completions per game, No. 10 in passing yards per game, No. 11 in completion percentage, No. 21 in total offense, No. 22 in passing yards, No. 33 in passing efficiency and No. 54 in passing touchdowns.
- Trickett was the third Mountaineer to finish with more than 3,000 yards passing in a season
- ✓ Austin was the recipient of the Jet Award, the nation's top returner
- Shaq Riddick was named the Big 12 Conference Defensive Newcomer of the Year
- ✓ Defeated No. 4 Baylor for his sixth win over a Top 25 and first over a Top 10 team
- ✓ WVU was ranked in the Top 25 for three weeks, including as high as No. 20

2013

- ✓ Defeated No. 11 Oklahoma State for his fifth win over a Top 25 team at WVU
- ✓ Had six players earn All-Big 12 Conference honors, including Charles Sims who was a first-team selection
- Sims also was named the Big 12 Conference Newcomer of the Year
- ✓ Sims and Will Clarke were drafted in the third round of the NFL Draft, giving him six players drafted in the Top three rounds

2012

- Served as West Virginia's Campaign Chair for United Way, raising more than \$330,000, exceeding the goal Led football program into its first year of competition in the Big 12 Conference reaching as high as No. 4 in USA Today Coaches' Poll and No. 5 in the AP Poll

HOLGORSEN'S OFFENSIVE OUTPUT

✓ Since 2005, Dana Holgorsen has been the mastermind behind some of the nation's most prolific offenses. Starting as the offensive coordinator at Texas Tech, then Houston and Oklahoma State, and now as the head coach at West Virginia, his offensive units are known for their ability to move the ball, pile up yardage and score a plethora of points.

| | a plethora of points. | | |
|---|---|--------------|----------------|
| | 4,000-Yard Passers | | |
| | Graham Harrell/Texas Tech | 2007 | 5,706 |
| | Case Keenum/Houston | 2009 | 5,671 |
| | Case Keenum/Houston | 2008 | 5,020 |
| | Graham Harrell/Texas Tech | 2006 | 4,555 |
| | Geno Smith/West Virginia | 2011 | 4,385 |
| | Brandon Weeden/Oklahoma State | 2010 | 4,277 |
| | Cody Hodges/Texas Tech | 2005 | 4,238 |
| | Geno Smith/West Virginia | 2012 | 4,205 |
| | 30+ Passing Touchdowns | | |
| | Graham Harrell/Texas Tech | 2007 | 48 |
| | Case Keenum/Houston | 2009 | 44 |
| | Case Keenum/Houston | 2008 | 44 |
| | Geno Smith/West Virginia | 2012 | 42 |
| | Graham Harrell/Texas Tech | 2006 | 38 |
| | Brandon Weeden/Oklahoma State | 2010 | 34 |
| | Geno Smith/West Virginia | 2011 | 31 |
| | Cody Hodges/Texas Tech | 2005 | 31 |
| | 4 000 Yourd Durch and | | |
| | 1,000-Yard Rushers Kendall Hunter/Oklahoma State | 0010 | 1 5 40 |
| | Wendell Smallwood/West Virginia | 2010 2015 | 1,548 1,519 |
| | Bryce Beall/Houston | 2008 | 1,247 |
| | Charles Sims/West Virginia | 2013 | 1,095 |
| | | | , |
| ļ | 1,000-Yard Receivers | | |
| | Michael Crabtree/Texas Tech | 2007 | 1,962 |
| | Justin Blackmon/Oklahoma State | 2010 | 1,782 |
| ļ | Stedman Bailey/West Virginia | 2012 | 1,622 |
| | Kevin White, West Virginia Joe Filani/Texas Tech | 2014 2006 | 1,447 1,300 |
| | Tavon Austin/West Virginia | 2006 | 1,300 |
| | Stedman Bailey/West Virginia | 2012 | 1,209 |
| | Danny Amendola/Texas Tech | 2007 | 1,245 |
| | James Cleveland/Houston | 2009 | 1,214 |
| | Tavon Austin/West Virginia | 2011 | 1,186 |
| | Joe Filani/Texas Tech | 2005 | 1,048 |
| | Tyron Carrier/Houston | 2009 | 1,029 |
| | Tyron Carrier/Houston | 2008 | 1,026 |
| | Patrick Edwards/Houston | 2009 | 1,021 |
| | 90+ Receptions | | |
| | Michael Crabtree/Texas Tech | 2007 | 134 |
| | Tavon Austin, West Virginia | 2012 | 114 |
| | Stedman Bailey/West Virginia | 2012 | 114 |
| | Justin Blackmon/Oklahoma State | 2010 | 111 |
| | Kevin White/West Virginia | 2014 | 109 |
| | Danny Amendola/Texas Tech | 2007 | 109 |
| | James Cleveland/Houston | 2009 2011 | 104 101 |
| | Tavon Austin/West Virginia Tyron Carrier/Houston | 2009 | 91 |
| | Joe Filani/Texas Tech | 2005 | 91 |
| | | | |
| | Double-Digit Receiving Touchdowns | | |
| | Stedman Bailey/West Virginia | 2012 | 25 |
| | Michael Crabtree/Texas Tech | 2007 | 22 |
| | Justin Blackmon/Oklahoma State | 2010 | 20 |
| | James Cleveland/Houston | 2009 2006 | 14 13 |
| | Joe Filani/Texas Tech Tavon Austin/West Virginia | 2006 | 13 |
| | Stedman Bailey/West Virginia | 2012 | 12 |
| | Mario Alford/West Virginia | 2014 | 11 |
| ļ | Mark Hafner/Houston | 2009 | 11 |
| | Robert Johnson/Texas Tech | 2006 | 11 |
| | Kevin White/West Virginia | 2014 | 10 |
| | Jarrett Hicks/Texas Tech | 2005 | 10 |
| | Double Digit Bushing Touchdowns | | |
| | Double-Digit Rushing Touchdowns Taureen Henderson/Texas Tech | 2005 | 17 |
| | Kendall Hunter/Oklahoma State | 2010 | 16 |
| | Bryce Beall/Houston | 2008 | 13 |
| ļ | Shawne Alston/West Virginia | 2011 | 12 |
| | Charles Sims/West Virginia | 2013 | 11 |
| | Shannon Woods/Texas Tech | 2006 | 10 |
| | 1 000 Verd All Durress Verds | | |
| | 1,800-Yard All-Purpose Yards Tavon Austin/West Virginia | 2012 | 2,910 |
| ļ | Tavon Austin/West Virginia | 2012 | 2,910 |
| | Tyrone Carrier/Houston | 2009 | 2,213 |
| | Michael Crabtree/Texas Tech | 2007 | 1,978 |
| | Justin Blackmon/Oklahoma State | 2010 | 1,866 |
| ļ | Tyron Carrier/Houston | 2008 | 1,844 |
| | Shannon Woods/Texas Tech | 2006 | 1,808 |
| | | | |

WVUFootball



Offensive Output Under Holgorsen (Continued)

Team Rankings

2016 (West Virginia) Tackles for Loss Allowed - No. 9 Sacks Allowed - No. 14 Total Offense - No. 16 Passing Offense - No. 17 Completion Percentage - No. 20 Third-Down Conversions - No. 33

2015 (West Virginia)

Turnover Margin - No. 15 Rushing Offense - No. 17 First Down Offense - No. 18 Passing Yards Per Completion - No. 20 Total Offense - No. 23 Scoring Offense - No. 35

2014 (West Virginia)

Passing Offense - No. 9 First Down Offense - No. 11 Total Offense - No. 12 Completion Percentage - No. 23

2012 (West Virginia) Passing Efficiency – No. 5 Scoring Offense - No. 9 Passing Offense – No. 10 Total Offense – No. 10 First Down Offense - No. 14

2011 (West Virginia)

Passing Offense – No. 6 Red Zone Offense – No. 11 Scoring Offense – No. 13 Total Offense – No. 15 Passing Efficiency - No. 19 First Down Offense - No. 27

2010 (Oklahoma State)

Red Zone Offense – No. 1 Passing Offense – No. 2 Total Offense – No. 3 Scoring Offense – No. 3 First Down Offense - No. 4 Tackles for Loss Allowed - No. 6 Sacks Allowed – No. 7 Passing Efficiency – No. 12

2009 (Houston)

Passing Offense – No. 1 Total Offense – No. 1 Scoring Offense – No. 1 First Down Offense - No. 1 Tackles for Loss Allowed – No. 2 Third Down Efficiency – No. 3 Passing Efficiency – No. 7 Sacks Allowed – No. 24 Red Zone Offense – No. 28

2008 (Houston)

Passing Offense – No. 2 Total Offense – No. 2 First Down Offense – No. 4 Passing Efficiency – No. 8 Scoring Offense – No. 10 Third Down Efficiency - No. 11

2007 (Texas Tech) Passing Offense – No. 1 Total Offense – No. 2 Passing Efficiency – No. 5 Scoring Offense – No. 7 Tackles for Loss Allowed – No. 12 Third Down Efficiency – No. 13 Sacks Allowed – No. 22

2006 (Texas Tech)

2006 (Texas Tech) Passing Offense – No. 3 Tackles for Loss Allowed – No. 3 Total Offense – No. 6 Scoring Offense – No. 13 Passing Efficiency – No. 23 Sacks Allowed – No. 24

2005 (Texas Tech) Passing Offense – No. 1 Scoring Offense – No. 4 Total Offense – No. 6 Passing Efficiency - No. 14

West Virginia Head Coach Dana Holgorsen - Sixth Year

2012 Continued

- ✓ Guided West Virginia to a 7-6 overall record in 2012 and an appearance in the New Era Pinstripe Bowl
- ✓ Earned national rankings in 10-of-16 weeks during the 2012 season in both the AP and USA Today Coaches' Polls,
- Fire Mountaineer players earned 25 All-America honors
 Fire Mountaineer players earned 25 All-America honors
 Three WVU players were drafted in the Top 3 rounds of the NFL Draft, including the No. 8 selection, Tavon Austin
 Holgorsen has had a first-round NFL draft choice for two straight years, the only WVU coach to accomplish that
 Tavon Austin and Stedman Bailey were one of four sets of 1,000-yard receivers nationally
 WVU was one of only two schools nationally to have a 4,000-yard passer and a pair of 1,000-yard receivers
 WVU was ranked No. 9 nationally in scoring offense and No. 10 in passing offense and total offense.
 Geno Smith led the nation in passing touchdowns (42)

- Smith was one of only two quarterbacks to throw for more than 4,000 yards for two straight years
- Smith was one of five quarterbacks nationally to throw for 30 or more touchdowns in two straight years
- ✓ Bailey led the nation in receiving touchdowns (25) and finished with the second highest amount in a season ✓ Austin was the only player nationally to finish with 100 or more receptions for two straight years
- ✓ Austin was the only player nationally to finish with more than 2,000 all-purpose yards for two straight years
- ✓ Austin was the only player in NCAA history to finish his career with more than 3,000 receiving yards and more than 1,000 yards rushing
- Austin was named the Big 12 Conference co-Special Teams Player of the Year
- ✓ Bailey was a finalist for the Fred Biletnikoff Award
- ✓ Smith was a finalist for the Johnny Unitas Golden Arm and Manning Awards

2011

- ✓ Named FWAA First-Year Head Coach of the Year

- V Named FWAA First-Year Head Coach of the Year
 Posted a 10-3 mark in his first season as head coach, only WVU coach to win 10 games in his first year
 Led West Virginia to Big East Championship and BCS win, first WVU coach to accomplish that feat
 Earned national rankings in 13-of-16 weeks of 2011 season in both the AP and USA Today Coaches Polls, reaching as high as No. 11 in the AP Poll and tied for No. 14 in the USA Today Coaches Poll
 Tied for fourth in wins among first-year head coaches nationally
 One of seven coaches to take his program to a BCS Bowl in his first year as a head coach, and only one of three (Larry Coker, 2001; Chris Peterson, 2007) to win the bowl game.
 Fourth WVU coach to make a bowl appearance and win in his first season (Stewart, DeGroot, Glenn)
 Three Mountaineer players earned seven All-America honors
 Three Mountaineer players draffed in the NEL Draft including the No. 15 pick. Bruce Join

- Three Mountaineer players drafted in the NFL Draft, including the No. 15 pick, Bruce Irvin
 WVU led the BIG EAST with 10 all-conference honorees and the Special Teams Player of the Year, Austin
- WVU finished No. 6 nationally in passing offense, No. 13 in scoring offense and No. 15 in total offense.
 ✓ The Mountaineer offense ranked No. 67 in total offense in 2010, the year before Holgorsen arrived, and he took
- it to No. 15 in 2011.
- ✓ In 2011, Austin and Bailey were the fourth pair of 1,000-yard receivers nationally (Houston, USC, SMU).
- ✓ WVU was one of two schools nationally to have a 4,000-yard passer and two 1,000-yard receivers (Houston). ✓ Quarterback Geno Smith finished No. 5 nationally in passing yards per game, No. 8 in completions per game and total offense and No. 17 in passing efficiency.
- 🗸 Austin finished No. 1 nationally in all-purpose yardage (198.0), No. 6 in punt returns, No. 8 in receptions per game, No. 20 in kickoff returns and No. 23 in receiving yards per game.
- ✓ Bailey finished No. 13 nationally in receiving yards per game.

Oklahoma State

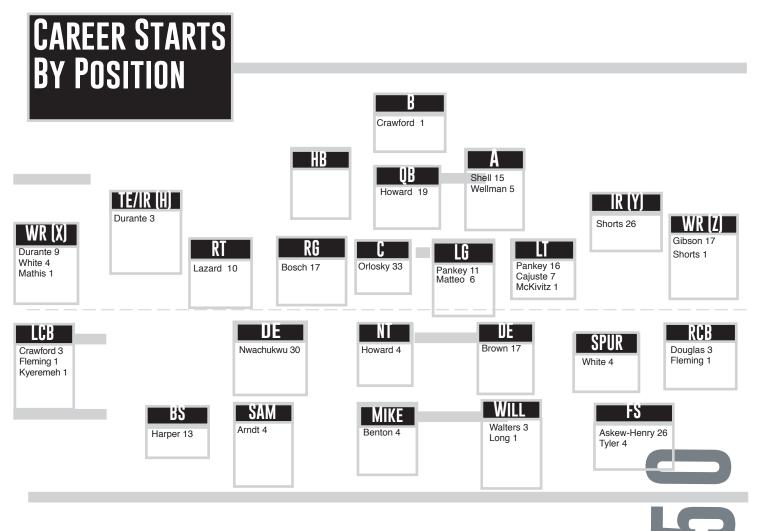
- ✓ In 2010, was named a finalist for the Frank Broyles Award, signifying the top assistant coach in college football and named the rivals.com national offensive coordinator of the year
- In 2010, the Cowboys led the nation in total offense during the regular season and finished No. 2 in passing offense and No. 3 in total and scoring offense.
- ✓ OSU averaged 520.23 yards per game in total offense, including 345.9 passing yards and 44.23 points per game.
 ✓ The Cowboy offense ranked No. 61 nationally in total offense in 2009, the year before Holgorsen arrived, and he
- In the cowboy offense failed no. of materials in total energy in
- for the Manning Award, given to the top guarterback in the nation.
- ✓ Receiver Justin Blackmon was named the recipient of the 2010 Biletnikoff Award, given to the top receiver in the nation, and running back Kendall Hunter was a finalist for the Doak Walker Award, given to the nation's top running back.
- ✓ Weeden, Hunter and Blackmon became only the second trio in NCAA history to pass for at least 3,000 yards, run for more than 1,500 yards and finish with more than 1,500 yards receiving in the same season.

Houston

- ✓ In 2009, UH led the nation in total offense with 563 yards per game, scoring offense with 42.2 points per game, and passing offense with 433.7 yards per game.
- ✓ In 2008, his first year at Houston, the Cougars ranked second in
- the nation in passing offense (401.6) and total offense (562.77). UH scored 40.62 points per game to rank 10th nationally.
- ✓ Houston quarterback Case Keenum led the nation in total offense in 2008 and 2009, with 403.15 yards of total offense per game as a sophomore and 416.36 yards of offense as a junior.
- ✓ Keenum ranked among the nation's top-10 passing efficiency leaders each of his two seasons under Holgorsen's watch.

Texas Tech

- V During his tenure as offensive coordinator, the Red Raiders increased their offensive numbers from 324.8 yards per game to 529.6 yards per game.
- In 2007, Texas Tech led the nation in passing offense (470.31 yards per game), ranked second in total offense (529.62 yards per game) and was seventh in scoring offense (40.92 points per game).
 Quarterback Graham Harrell led the nation in total offense and receiver Michael Crabtree led the nation in
- receptions per game and receiving yards per game. Crabtree won the Biletnikoff Award as America's top receiver in 2007
- ✓ In 2006, the Red Raiders ranked third nationally in passing offense and sixth in total offense. Harrell was third nationally in total offense with 344.38 yards per game.
- ✓ In 2005, Texas Tech led the nation in passing offense with 388.83 yards per game, was fourth in scoring offense at 39.42 points per game and was sixth in total offense with 495.83 yards per contest. ✓ Quarterback Cody Hodges ranked second in the country with 369.08 yards per game.



2016 OFFENSE GAME-BY-GAME STARTERS

| Game | WR (X) | TE/IR (H) | IR (Y) | WR (Z) | LT | LG | С | RG | RT | HB | RB | QB |
|-------------------|--------|-----------|--------|--------|----------|--------|---------|-------|--------|----------|-------|--------|
| Missouri | Gibson | | Shorts | White | Cajuste | Matteo | Orlosky | Bosch | Lazard | Crawford | Shell | Howard |
| Youngstown State | Gibson | Durante | Shorts | White | McKivitz | Matteo | Orlosky | Bosch | Lazard | | Shell | Howard |
| BYU | Gibson | Durante | Shorts | White | Pankey | Matteo | Orlosky | Bosch | Lazard | | Shell | Howard |
| Kansas State | Gibson | Durante | Shorts | White | Pankey | Matteo | Orlosky | Bosch | Lazard | | Shell | Howard |
| at Texas Tech | | | | | | | - | | | | | |
| TCU | | | | | | | | | | | | |
| at Oklahoma State | | | | | | | | | | | | |
| Kansas | | | | | | | | | | | | |
| <u>at Texas</u> | | | | | | | | | | | | |
| Oklahoma | | | | | | | | | | | | |
| at Iowa State | | | | | | | | | | | | |
| Baylor | | | | | | | | | | | | |


2016 DEFENSE GAME-BY-GAME STARTERS

| Game | DE | NG | DE | SAM | MIKE | WILL | BCB | SPUR | FS | BS | BCB |
|-------------------|-------|--------|-----------|-------|--------|---------|----------|-------|-------|--------|---------|
| Missouri | Brown | Howard | Nwachukwu | Arndt | Benton | Walters | Crawford | White | Tyler | Harper | Fleming |
| Youngstown State | Brown | Howard | Nwachukwu | Arndt | Benton | Walters | Crawford | White | Tyler | Harper | Douglas |
| BYU | Brown | Howard | Nwachukwu | Arndt | Benton | Walters | Crawford | White | Tyler | Harper | Douglas |
| Kansas State | Brown | Howard | Nwachukwu | Arndt | Benton | Long | Fleming | White | Tyler | Harper | Douglas |
| at Texas Tech | | | | | | 0 | Ū | | , | | 0 |
| TCU | | | | | | | | | | | |
| at Oklahoma State | | | | | | | | | | | |
| Kansas | | | | | | | | | | | |
| at Texas | | | | | | | | | | | |
| Oklahoma | | | | | | | | | | | |
| at Iowa State | | | | | | | | | | | |
| Baylor | | | | | | | | | | | |

17



MOUNTAINEER OFFENSE



Height: 5-11 | Weight: 198 | Class: Junior Last School: NW Mississippi CC | Hometown: Columbus, Ga.

2016 Notes

- Earned first start against Missouri, his first game at West Virginia after transferring from Northwest Mississippi CC Ranks No. 5 in Big 12 in rushing with 82.8 yards per
- game average
- Ranks No. 7 in Big 12 in rushing yards per carry with 5.52 average
- ✓ Gained a game- and career-best 104 yards rushing against Kansas State for second career 100-yard game; scored on a one-yard TD run
- Finished with a team-high 86 yards rushing against BYU
- Finished with 101 yards rushing on 21 carries against Missouri, becoming the first Mountaineer to gain 100+ yards rushing in his career debut since Charles Sims ran for 120 yards on 23 attempts against William & Mary on Aug. 31, 2013
- Scored first career TD against Mizzou, a one-yard run in the third quarter

2016 Game-By-Game

| Opponent | Att. | Yds | Avg. | TDs | Long | Rec | Yds | TDs |
|----------------|------|-----|------|-----|------|-----|-----|-----|
| Missouri | 21 | 101 | 4.8 | 1 | 29 | 5 | 9 | 0 |
| Youngstown St. | 12 | 40 | 3.3 | 0 | 6 | 0 | 0 | 0 |
| BYU | 9 | 86 | 9.6 | 0 | 21 | 3 | 36 | 0 |
| Kansas State | 18 | 104 | 5.8 | 1 | 21 | 0 | 0 | 0 |
| Texas Tech | | | | | | | | |
| Kansas | | | | | | | | |
| TCU | | | | | | | | |
| Oklahoma State | | | | | | | | |
| Texas | | | | | | | | |
| Oklahoma | | | | | | | | |
| lowa State | | | | | | | | |
| Bavlor | | | | | | | | |
| Totals | 60 | 331 | 5.5 | 2 | 29 | 8 | 45 | 0 |
| | | | | | | | | |

2016 Single-Game Bests

| Rushing Yards | 104 vs. Kansas State |
|----------------------|------------------------------|
| Rushing Attempts | 21 vs. Missouri |
| Rushing Touchdowns | 1 vs. Missouri, Kansas State |
| Long Rush | |
| Receptions | 5 vs. Missouri |
| Receiving Yards | |
| Receiving Touchdowns | |
| Long Reception | 17 vs. BYU |

| Crawfo | ord's Rush | ing Sta | atistics | | | |
|--------|------------|---------|----------|------|----|------|
| Year | Games | Att. | Yards | Avg. | TD | Long |
| 2016 | 4 | 60 | 331 | 5.5 | 2 | 29 |

| Crawfe | ord's Rece | iving S | statistics | | | |
|--------|------------|---------|------------|------|----|------|
| Year | Games | No. | Yards | Avg. | TD | Long |
| 2016 | 4 | 8 | 45 | 5.6 | 0 | 17 |



Height: 6-1 | Weight: 214 | Class: Redshirt Sophomore Last School: Dunbar | Hometown: Baltimore, Md.

2016 Notes

✓ Has played in 14 career games

2016 Game-By-Game

| Opponent | Comp. | Att. | Int. | Pct. | Yards | TDs | Long_ |
|---------------|-------|------|------|------|-------|-----|-------|
| Missouri | 0 | 0 | 0 | 0 | 0 | 0 | 0 |
| Youngstown St | . 0 | 0 | 0 | 0 | 0 | 0 | 0 |
| BYU | | | DNP | | | | |
| Kansas State | | | DNP | | | | |
| Texas Tech | | | | | | | |
| Kansas | | | | | | | |
| TCU | | | | | | | |
| Oklahoma Stat | е | | | | | | |
| Texas | | | | | | | |
| Oklahoma | | | | | | | |
| lowa State | | | | | | | |
| Baylor | | | | | | | |
| Totals | 0 | 0 | 0 | 0 | 0 | 0 | 0 |
| | | | | | | | |

2016 Single-Game Bests

| Rushing Yards | |
|--------------------|------------------------|
| Rushing Attempts | 3 vs. Youngstown State |
| Rushing Touchdowns | |
| | 9 vs. Youngstown State |
| | |
| | |
| | |
| | |
| | |

Career Bests

| Rushing Yards | 56 at Kansas ('15) |
|---------------------|------------------------------|
| Rushing Attempts 5 | vs. Liberty; at Kansas ('15) |
| Rushing Touchdowns1 | vs. Georgia Southern ('15) |
| Long Rush | |
| Passing Attempts | 10 at Kansas ('15) |
| Passing Completions | 6 vs. Liberty ('15) |
| Passing Yards | 71 at Kansas ('15) |
| Passing Touchdowns | |
| Long Completion | 45 at Kansas ('15) |

Crest Jr.'s Passing Statistics

| Year | Games | Č/A | Pct. | Yards | TD | Int. | Long |
|--------|-------|-------|------|-------|----|------|------|
| 2016 | 2 | 0 | 0 | 0 | 0 | 0 | 0 |
| 2015 | 11 | 11/25 | .440 | 124 | 0 | 1 | 45 |
| 2014 | 1 | 3/4 | .750 | 7 | 0 | 0 | 9 |
| Totals | 14 | 14/29 | .483 | 131 | 0 | 1 | 45 |

Crest Jr.'s Rushing Statistics

| Year | Games | Att. | Yards | Avg. | TD | Long |
|--------|-------|------|-------|------|----|------|
| 2016 | 2 | 4 | 10 | 2.5 | 0 | 9 |
| 2015 | 11 | 20 | 125 | 5.3 | 1 | 28 |
| 2014 | 1 | 5 | 27 | 5.4 | 1 | 13 |
| Totals | s 14 | 29 | 144 | 5.0 | 2 | 28 |

Crest Jr's Receiving Statistics

| Year | Games | No. | Yards | Avg. | TD | Long |
|--------|-------|-----|-------|------|----|------|
| 2016 | 2 | 0 | 0 | 0 | 0 | 0 |
| 2015 | 11 | 4 | 29 | 7.2 | 0 | 9 |
| 2014 | 1 | 0 | 0 | 0 | 0 | 0 |
| Totals | 14 | 4 | 29 | 7.2 | 0 | 9 |



Height: 6-0 | Weight: 172 | Class: Sophomore Last School: Miramar | Hometown: Hollywood, Fla.

2016 Notes

- Has played in 16 career games and started 12
 Hauled in a career single-game best seven catches against Kansas State and tallied game-winning TD with a seven-yard, fourth-quarter reception
- ✓ Game-high six receptions in win vs. BYU

2016 Game-By-Game

| Opponent | No. | Yards | Avg. | TDs | Long |
|----------------|-----|-------|------|-----|------|
| Missouri | 0 | 0 | 0 | 0 | 0 |
| Youngstown St. | 0 | 0 | 0 | 0 | 0 |
| BYU | 6 | 32 | 5.3 | 0 | 9 |
| Kansas State | 7 | 67 | 9.6 | 1 | 17 |
| Texas Tech | | | | | |
| Kansas | | | | | |
| TCU | | | | | |
| Oklahoma State | | | | | |
| Texas | | | | | |
| Oklahoma | | | | | |
| lowa State | | | | | |
| Baylor | | | | | |
| Totals | 13 | 99 | 7.6 | 1 | 17 |

2016 Single-Game Bests

| Receptions | 7 vs. Kansas State |
|----------------------|---------------------|
| Receiving Yards | 67 vs. Kansas State |
| Receiving Touchdowns | 1 vs. Kansas State |
| Long Reception | 17 vs. Kansas State |

Career Bests

| Receptions | |
|----------------------|---------------------------------|
| | . 121 vs. Georgia Southern (15) |
| Receiving Touchdowns | 1(6 times) |
| Long Reception | 57 vs. Georgia Southern ('15) |

Durante's Receiving Statistics

| Year | Games | No. | Yards | Avg. | TD | Long |
|--------|-------|-----|-------|------|----|------|
| 2016 | 4 | 13 | 99 | 7.6 | 1 | 17 |
| 2015 | 12 | 24 | 378 | 15.8 | 5 | 57 |
| Totals | 16 | 37 | 477 | 12.9 | 6 | 57 |



100 -+ 1/----- //d



SHELIUNGIBSUN Height: 6-0 | Weight: 198 | Class: Redshirt Junior Last School: Cleveland Heights | Hometown: Cleveland, Ohio

2016 Notes

Has played in 29 games and started 17

- Ranks No. 5 nationally and No. 2 in the Big 12 in all-purpose yards with an 178.5 per game average
 Ranks No. 6 nationally and No. 1 in the Big 12 in
- Ranks No. 9 nationally and No. 1 in the big 12 in yards per reception with 24.1 per catch average
 Ranks No. 9 nationally and No. 3 in the Big 12 in
- receiving yards per game with 114.5 avg. Anks No. 12 in the Big 12 in receptions per game with
- 6.0 avg.
- Has seven career 100-yard receiving games
- ✓ Tallied third straight 100-yard receiving game with game-high 104 yards on three catches against Kansas State
- Hauled in a 52-yard reception against the Wildcats, his second-longest catch of the season and his third reception of 50 yards or more in as many games
- Paced the field with 144 yards receiving on four catches in win vs. BYU; his second straight 100 yard receiving game
- Career day against Youngstown State, catching six passes, including two touchdowns, for a career-high 171 yards receiving, his fifth career 100-yard day; it was the 24th-best receiving day in program history

2016 Game-By-Game

| Opponent | No. | Yards | Avg. | TDs | Long |
|----------------|-----|-------|------|-----|------|
| Missouri | 6 | 39 | 6.5 | 0 | 11 |
| Youngstown St. | 6 | 171 | 28.5 | 2 | 57 |
| BYU | 4 | 144 | 36.0 | 0 | 51 |
| Kansas State | 3 | 104 | 34.7 | 0 | 52 |
| Texas Tech | | | | | |
| Kansas | | | | | |
| TCU | | | | | |
| Oklahoma State | | | | | |
| Texas | | | | | |
| Oklahoma | | | | | |
| lowa State | | | | | |
| Baylor | | | | | |
| Totals | 19 | 458 | 24.1 | 2 | 57 |
| | | | | | |

2016 Single-Game Bests

| Receptions | 6 vs. Missouri, Youngstown State |
|--------------------|----------------------------------|
| Receiving Yards | 171 vs. Youngstown State |
| Receiving Touchdow | ns2 vs. Youngstown State |
| Long Reception | |

Career Bests

| Receptions | |
|------------------------|--------------------------------|
| Receiving Yards | 171 vs. Youngstown State ('16) |
| Receiving Touchdowns | |
| Youngstown State ('16) | |
| Long Reception | 70 at Baylor ('15) |

Gibson's Receiving Statistics

| Year | Games | Ňo. | Yards | Avg. | TD | Long |
|--------|-------|-----|-------|------|----|------|
| 2016 | 4 | 19 | 458 | 24.1 | 2 | 57 |
| 2015 | 13 | 37 | 887 | 24.0 | 9 | 70 |
| 2014 | 12 | 4 | 60 | 15.0 | 0 | 47 |
| Totals | 29 | 60 | 1405 | 23.4 | 11 | 70 |



SKYLERHOWARD

Height: 6-0 | Weight: 210 | Class: Senior Last School: Riverside City Coll. | Hometown: Ft. Worth, Texas

2016 Notes

- Has played in 21 career games and started 19
 Ranks No. 8 in the Big 12 in yards per completion (12.98 avg.)
- Ranks No. 9 nationally and No. 3 in the Big 12 in total offense (344.5 avg.)
- Ranks No. 11 nationally and No. 3 in the Big 12 in completions per game (24.5 avg.)
- Ranks No. 14 nationally and No. 4 in the Big 12 in passing yards per game (318.0 avg.)
- Ranks No. 19 nationally and No. 3 in the Big 12 in completion percentage (.658)
- Ranks No. 29 nationally and No. 7 in the Big 12 in yards per pass attempt (8.54)
- Ranks No. 39 nationally and No. 5 in the Big 12 in passing efficiency (147.6)
- Ranks No. 7 in the Big 12 in points responsible for per game (12.0)
- Ranks No. 6 in the Big 12 in passing yards (1,272)
- ✓ Has completed five passes of 50 yards or more this season, including one in each of the last three games
- Finished with a career-high 41 pass attempts against Kansas State
- Tallied a career-high 31 pass completions in win vs. BYU; also accounted for two TDs (one passing, one rushing)
- Matched a career high with five touchdown passes in win over Youngstown State; also completed 20 passes for season-high 389 yards
- ✓ Finished with a season-high 23 pass completions in 2016 opener vs. Missouri

2016 Game-By-Game

| Opponent | Comp. | Att. | Int. | Pct. | Yards | TDs | Long |
|--------------|-------|------|------|------|-------|-----|------|
| Missouri | 23 | 35 | 1 | .657 | 253 | 0 | 29 |
| Youngstown S | t. 20 | 33 | 1 | .606 | 389 | 5 | 57 |
| BYU | 31 | 40 | 1 | .775 | 332 | 1 | 51 |
| Kansas State | 24 | 41 | 1 | .585 | 298 | 1 | 52 |
| Texas Tech | | | | | | | |
| Kansas | | | | | | | |
| TCU | | | | | | | |
| Oklahoma Sta | te | | | | | | |
| Texas | | | | | | | |
| Oklahoma | | | | | | | |
| lowa State | | | | | | | |
| Baylor | | | | | | | |
| Totals | 98 | 149 | 4 | .658 | 1272 | 7 | 57 |

2016 Single-Game Bests

| 50 vs. Youngstown State |
|--------------------------|
| 11 vs. BYU |
| 1 vs. BYU |
| |
| |
| |
| 389 vs. Youngstown State |
| 5 vs. Youngstown State |
| 57 vs. Youngstown State |
| |

Career Bests

| Rusning Yards | |
|---------------------|-----------------------------|
| Rushing Attempts | 19 vs. Oklahoma State ('15) |
| Rushing Touchdowns | 1 (7 times) |
| Long Rush | 50 at Oklahoma ('15) |
| Passing Attempts | 51 vs. Arizona State ('15) |
| Passing Completions | |
| Passing Yards | 532 vs. Arizona State ('15) |
| Passing Touchdowns | 5 vs. Arizona State ('15), |
| - | vs. Youngstown State ('16) |
| Long Completion | 70 at Baylor ('15) |
| | |

Howard's Passing Statistics

| Year | Games | C/A | Pct. | Yards | TD | Int. | Long |
|--------|-------|---------|------|-------|----|------|------|
| 2016 | 4 | 98/149 | .658 | 1272 | 7 | 4 | 57 |
| 2015 | 13 | 221/403 | .548 | 3,145 | 26 | 14 | 70 |
| 2014 | 4 | 56/110 | .509 | 829 | 8 | 0 | 53 |
| Totals | 21 | 375/662 | .566 | 5246 | 41 | 18 | 70 |

Howard's Rushing Statistics

| Year | Games | Att. | Yards | Avg. | TD | Long |
|--------|-------|------|-------|------|----|------|
| 2016 | 4 | 32 | 106 | 3.3 | 1 | 20 |
| 2015 | 13 | 157 | 502 | 3.2 | 6 | 50 |
| 2014 | 4 | 22 | 140 | 6.4 | 0 | 24 |
| Totals | 21 | 211 | 748 | 3.5 | 7 | 50 |



Last School: Colonial Forge | Hometown: Stafford, Va.

2016 Notes ✓ Has played in 17 career games

2016 Game-By-Game

| Loro danto by dat | | | | | |
|-------------------|-----|-------|------|-----|------|
| Opponent | No. | Yards | Avg. | TDs | Long |
| Missouri | 0 | 0 | 0 | 0 | 0 |
| Youngstown St. | 1 | 11 | 11.0 | 0 | 11 |
| BYU | 1 | 9 | 9.0 | 0 | 9 |
| Kansas State | 1 | 9 | 9.0 | 0 | 9 |
| Texas Tech | | | | | |
| Kansas | | | | | |
| TCU | | | | | |
| Oklahoma State | | | | | |
| Texas | | | | | |
| Oklahoma | | | | | |
| Iowa State | | | | | |
| Baylor | | | | | |
| Totals | 3 | 29 | 9.7 | 0 | 11 |

2016 Single-Game Bests

| Receptions | 1 (3 times) |
|----------------------|---------------------------|
| Receiving Yards | . 11 vs. Youngstown State |
| Receiving Touchdowns | - |
| Long Reception | . 11 vs. Youngstown State |

Career Bests

| Receptions | |
|----------------------|------------------------------|
| Receiving Yards | . 68 vs. Arizona State ('15) |
| Receiving Touchdowns | 1 vs. Arizona State ('15) |
| Long Reception | 64 vs. Arizona State ('15) |

Jennings' Receiving Statistics

| Year | Games | No. | Yards | Avg. | TD | Long |
|--------|-------|-----|-------|------|----|------|
| 2016 | 4 | 3 | 29 | 9.7 | 0 | 11 |
| 2015 | 13 | 7 | 116 | 16.6 | 1 | 64 |
| Totals | 17 | 10 | 145 | 14.5 | 1 | 64 |



Last School: Miramar I Hometown: Miami, Fla.

2016 Notes

✓ Has played in 30 career games and started two Grabbed a career-long reception of 20 yards against Missouri

2016 Game-By-Game

| 2010 Game-Dy-Gai | | | | | |
|------------------|-----|-------|------|-----|------|
| Opponent | No. | Yards | Avg. | TDs | Long |
| Missouri | 1 | 20 | 20.0 | 0 | 20 |
| Youngstown St. | 0 | 0 | 0 | 0 | 0 |
| BYU | 1 | 13 | 13.0 | 0 | 13 |
| Kansas State | 0 | 0 | 0 | 0 | 0 |
| Texas Tech | | | | | |
| Kansas | | | | | |
| TCU | | | | | |
| Oklahoma State | | | | | |
| Texas | | | | | |
| Oklahoma | | | | | |
| lowa State | | | | | |
| Baylor | | | | | |
| Totals | 2 | 33 | 16.5 | 0 | 20 |
| | | | | | |

2016 Single-Game Bests

| Receptions | 1 vs. Missouri, vs. BYU |
|----------------------|-------------------------|
| Receiving Yards | |
| Receiving Touchdowns | |
| Long Reception | |

Career Bests

| Receptions4 vs | s. William & Mary ('13) |
|----------------------|-------------------------|
| Receiving Yards44 vs | s. William & Mary ('13) |
| Receiving Touchdowns | |
| Long Reception | 20 vs. Missouri ('16) |

Mathis' Receiving Statistics

| Year | Games | No. | Yards | Avg. | TD | Long |
|--------|-------|-----|-------|------|----|------|
| 2016 | 4 | 2 | 33 | 16.5 | 0 | 20 |
| 2015 | 10 | 6 | 47 | 7.8 | 0 | 14 |
| 2014 | 8 | 0 | 0 | 0 | 0 | 0 |
| 2013 | 8 | 7 | 82 | 11.7 | 0 | 19 |
| Totals | 30 | 15 | 162 | 10.8 | 0 | 20 |



2016 Notes ✓ Has played in 29 career games and started 15
 ✓ Ranks No. 11 in the Big 12 in rushing yards per game

Height: 5-10 | Weight: 225 | Class: Redshirt Senior

Last School: Pitt | Hometown: Hopewell, Pa.

- (61.0 avg.) and No. 15 in rushing yards (244)
- First two-TD game of 2016 in win vs. BYU
- ✓ Paced the field with 84 rushing yards in win over Youngstown State
- \checkmark Finished second on team with 90 yards rushing against Missouri
- ✓ Hauled in a career-long reception of 22 yards against Missouri

2016 Game-By-Game

| Opponent | Att. | Yds | Avg. | TDs | Long | Rec | Yds | TDs |
|----------------|------|-----|------|-----|------|-----|-----|-----|
| Missouri | 16 | 90 | 5.6 | 1 | 23 | 1 | 22 | 0 |
| Youngstown St. | 16 | 84 | 5.2 | 0 | 21 | 1 | 5 | 0 |
| BYU | 11 | 35 | 3.2 | 2 | 10 | 4 | 22 | 0 |
| Kansas State | 8 | 35 | 4.4 | 0 | 12 | 1 | 5 | 0 |
| Texas Tech | | | | | | | | |
| Kansas | | | | | | | | |
| TCU | | | | | | | | |
| Oklahoma State | | | | | | | | |
| Texas | | | | | | | | |
| Oklahoma | | | | | | | | |
| lowa State | | | | | | | | |
| Baylor | | | | | | | | |
| Totals | 51 | 244 | 4.8 | 3 | 23 | 7 | 54 | 0 |

2016 Single-Game Bests

| Rushing Yards | |
|---------------------------|--------------------------------|
| Rushing Attempts 16 vs. N | lissouri, vs. Youngstown State |
| Rushing Touchdowns | |
| Long Rush | |
| Receptions | 4 vs. BYU |
| Receiving Yards | |
| Receiving Touchdowns | |
| Long Reception | |
| | |

Career Bests

| Curcor Booto | |
|----------------------|---------------------------|
| Rushing Yards | 146 at Iowa State ('14) |
| Rushing Attempts | 27 at Maryland ('14) |
| Rushing Touchdowns | |
| Long Rush | 54 at Iowa State ('14) |
| Receptions 4 vs. Tov | vson ('14), vs. BYU ('16) |
| Receiving Yards | |
| Receiving Touchdowns | |
| Long Reception | 22 vs. Missouri ('16) |

Shell's Rushing Statistics

| Year | Games | Att. | Yards | Avg. | TD | Long |
|--------|-------|------|-------|------|----|------|
| 2016 | 4 | 51 | 244 | 4.8 | 3 | 23 |
| 2015 | 13 | 161 | 708 | 4.4 | 8 | 43 |
| 2014 | 12 | 176 | 788 | 4.5 | 7 | 54 |
| Totals | 29 | 388 | 1740 | 4.5 | 18 | 54 |

Shell's Receiving Statistics

| Year | Games | No. | Yards | Avg. | TD | Long |
|--------|-------|-----|-------|------|----|------|
| 2016 | 4 | 7 | 54 | 7.7 | 0 | 22 |
| 2015 | 13 | 16 | 101 | 6.3 | 0 | 17 |
| 2014 | 12 | 21 | 140 | 6.7 | 0 | 19 |
| Totals | 29 | 44 | 295 | 6.7 | 0 | 22 |



2016 Notes

✓ Has played in 42 career games and started 27 Ranks No. 28 nationally and No. 5 in the Big 12 in

- receptions per game (6.0 avg.) ✓ Ranks No. 8 in the Big 12 in receiving yards per game
- (79.5) ✓ His 31-yard catch against Kansas State was a season
- long and his longest reception since hauling in a 38 yard catch at TCU on Nov. 2, 2013
- \checkmark Fourth-quarter TD reception vs. BYU proved to be the difference in the win
- ✓ Hauled in six passes for 93 yards, including an 11-yard TD, in win vs. Youngstown State
- In season opener against Missouri, caught eight passes for a career-best 131 yards, his first career 100-yard receiving game

2016 Game-By-Game

| Opponent | No. | Yards | Avg. | TDs | Long |
|----------------|-----|-------|------|-----|------|
| Missouri | 8 | 131 | 16.4 | 0 | 29 |
| Youngstown St. | 6 | 93 | 15.5 | 1 | 22 |
| BYU | 5 | 22 | 4.4 | 1 | 9 |
| Kansas State | 5 | 72 | 14.4 | 0 | 31 |
| Texas Tech | | | | | |
| Kansas | | | | | |
| TCU | | | | | |
| Oklahoma State | | | | | |
| Texas | | | | | |
| Oklahoma | | | | | |
| lowa State | | | | | |
| Baylor | | | | | |
| Totals | 24 | 318 | 13.2 | 2 | 31 |

2016 Single-Game Bests

Receptions......8 vs. Missouri Receiving Touchdowns... 1 vs. Youngstown State, vs. BYU

Career Bests

| Receptions | |
|----------------------|---------------------------|
| Receiving Yards | 131 vs. Missouri ('16) |
| Receiving Touchdowns | 2 vs. Georgia State ('13) |
| Long Reception | |

Shorts Jr.'s Receiving Statistics

| Year | Games | No. | Yards | Avg. | TD | Long |
|--------|-------|-----|-------|------|----|------|
| 2016 | 4 | 24 | 318 | 13.2 | 2 | 31 |
| 2015 | 13 | 45 | 528 | 11.7 | 5 | 29 |
| 2014 | 13 | 24 | 346 | 14.4 | 2 | 29 |
| 2013 | 12 | 45 | 495 | 11.0 | 2 | 38 |
| Totals | 42 | 138 | 1687 | 12.2 | 11 | 38 |



FL JAH

Height: 6-1 | Weight: 240 | Class: Redshirt Junior Last School: Spring Valley | Hometown: Huntington, W.Va.

 $\textcolor{red}{$2016$ Notes}$ \checkmark Has played in 29 career games and started five

2016 Game-By-Game

| Att. | Yds | Avg. | TDs | Long | Rec | Yds | TDs |
|------|-------|-------------------------------|---|--|--|--|---|
| 3 | 22 | 7.3 | 0 | 11 | 0 | 0 | 0 |
| 3 | 6 | 2.0 | 0 | 4 | 0 | 0 | 0 |
| 0 | 0 | 0 | 0 | 0 | 1 | 4 | 0 |
| 0 | 0 | 0 | 0 | 0 | 1 | 4 | 0 |
| | | | | | | | |
| | | | | | | | |
| | | | | | | | |
| | | | | | | | |
| | | | | | | | |
| | | | | | | | |
| | | | | | | | |
| | | | | | | | |
| 6 | 28 | 4.7 | 0 | 0 | 2 | 8 | 0 |
| | 3 0 0 | 3 22 3 6 0 0 0 0 | <u>3</u> 22 7.3 <u>3</u> 6 2.0 0 0 0 0 0 0 | $\begin{array}{cccccccccccccccccccccccccccccccccccc$ | $\begin{array}{cccccccccccccccccccccccccccccccccccc$ | $\begin{array}{cccccccccccccccccccccccccccccccccccc$ | 3 6 2.0 0 4 0 0 0 0 0 0 0 1 4 0 0 0 0 0 1 4 |

2016 Single-Game Bests

| Rushing Yards | |
|-----------------------|----------------------------------|
| Rushing Attempts3 vs. | . Missouri, vs. Youngstown State |
| Rushing Touchdowns | |
| Long Rush | 11 vs. Missouri |
| Receptions | 1 vs. BYU, Kansas State |
| Receiving Yards | 4 vs. BYU, Kansas State |
| Receiving Touchdowns | |
| Long Reception | 4 vs. BYU, Kansas State |
| | |

Career Bests

| Rushing Yards | 35 vs. Iowa State ('15) |
|----------------------|---------------------------------|
| Rushing Attempts 5 a | at Kansas, vs. Iowa State ('15) |
| Rushing Touchdowns | 1 vs. Texas ('15) |
| Long Rush | 14 vs. Iowa State ('15) |
| Receptions | 1 (10 times) |
| Receiving Yards | 10 vs. Alabama ('14) |
| Receiving Touchdowns | 1 (3 times) |
| Long Reception | |

Wellman's Rushing Statistics

| Year | Games | Att. | Yards | Avg. | TD | Long |
|--------|-------|------|-------|------|----|------|
| 2016 | 4 | 6 | 28 | 4.7 | 0 | 11 |
| 2015 | 13 | 14 | 73 | 5.2 | 1 | 17 |
| 2014 | 12 | 2 | 4 | 2.0 | 0 | 2 |
| Totals | 29 | 22 | 105 | 4.8 | 1 | 17 |

Wellman's Receiving Statistics

| Year | Games | No. | Yards | Avg. | TD | Long |
|--------|-------|-----|-------|------|----|------|
| 2016 | 4 | 2 | 8 | 4.0 | 0 | 4 |
| 2015 | 13 | 5 | 16 | 3.1 | 2 | 7 |
| 2014 | 12 | 4 | 11 | 2.8 | 1 | 10 |
| Totals | 3 29 | 11 | 35 | 3.2 | 3 | 10 |



KA'KAUN Height: 6-1 | Weight: 200 | Class: Redshirt Junior Last School: Lackawanna College | Hometown: Macungie, Pa.

2016 Notes

- Has played in 13 career games and started six
 Ranks No. 16 in the Big 12 in receptions per game (4.0)
- Career outing in win vs. Youngstown State, catching
 - five passes, a single-game career best, for 88 yards and one touchdown

2016 Game-By-Game

| Opponent | No. | Yards | Avg. | TDs | Long |
|----------------|-----|-------|------|-----|------|
| Missouri | 2 | 32 | 16.0 | 0 | 25 |
| Youngstown St. | 5 | 88 | 17.6 | 1 | 53 |
| BYU | 4 | 39 | 9.75 | 0 | 19 |
| Kansas State | 5 | 35 | 7.0 | 0 | 13 |
| Texas Tech | | | | | |
| Kansas | | | | | |
| TCU | | | | | |
| Oklahoma State | | | | | |
| Texas | | | | | |
| Oklahoma | | | | | |
| Iowa State | | | | | |
| Bavlor | | | | | |
| Totals | 16 | 194 | 12.1 | 1 | 53 |

2016 Single-Game Bests

| Receptions5 vs. | Youngstown State, Kansas State |
|----------------------|--------------------------------|
| Receiving Yards | |
| Receiving Touchdowns | 1 vs. Youngstown State |
| Long Reception | |

Career Bests

| Receptions5 vs. Youngstown State ('16), Kansas Stat | е |
|---|----|
| ('16) | |
| Receiving Yards116 vs. Arizona State ('15 | j) |
| Receiving Touchdowns1 vs. Arizona State ('15), vs | 3. |
| Youngstown State ('16) | |
| Long Reception | 5) |

White's Receiving Statistics

| Year | Games | No. | Yards | Avg. | TD | Long |
|--------|-------|-----|-------|------|----|------|
| 2016 | 4 | 16 | 194 | 12.1 | 1 | 53 |
| 2015 | 9 | 15 | 275 | 18.3 | 0 | 53 |
| Totals | 13 | 31 | 469 | 15.1 | 1 | 53 |

21



MOUNTAINEER DEFENSE



Last School: Martinsburg | Hometown: Martinsburg, W.Va.

2016 Notes

- Has played in 39 career games with three starts
- Ranks No. 15 in the Big 12 in sacks (0.50)
- Ranks No. 25 in the Big 12 in tackles per game (5.8) ✓ Led the team with 1.5 TFLs with a sack for a loss of 12 yards and totaled five tackles against Kansas State
- Recorded five tackles vs. BYU
- ✓ Had five tackles and assisted on a TFL vs. Youngstown State
- Recorded a team-high-tying eight tackles, six solo, with a team-best two TFLs and a sack, in his first career start against Missouri

2016 Game-By-Game

| Opponent | UT/AT/TT | TFL | Sacks | FF | FR | Int | PBU |
|----------------|----------|--------|--------|----|----|-----|-----|
| Missouri | 6/2/8 | 2/11 | 1/9 | 0 | 0 | 0 | 0 |
| Youngstown St. | 3/2/5 | 0.5/1 | 0 | 0 | 0 | 0 | 0 |
| BYU | 2/3/5 | 0 | 0 | 0 | 0 | 0 | 0 |
| Kansas State | 1/4/5 | 1.5/13 | 1.0/12 | 0 | 0 | 0 | 0 |
| Texas Tech | | | | | | | |
| TCU. | | | | | | | |
| Oklahoma State | | | | | | | |
| Kansas | | | | | | | |
| Texas | | | | | | | |
| Oklahoma | | | | | | | |
| Iowa State | | | | | | | |
| Baylor | | | | | | | |
| Totals | 12/11/23 | 4/25 | 2/21 | 0 | 0 | 0 | 0 |

2016 Season-Game Bests


| Unassisted Tackles | 6 vs. Missouri |
|--------------------|-----------------------------------|
| Assisted Tackles | 4 vs. Kansas State |
| Total Tackles | 8 vs. Missouri |
| Tackles For Loss | 2 vs. Missouri |
| Sacks | .1 vs. Missouri, vs. Kansas State |
| Forced Fumbles | |
| Fumble Recoveries | |
| Interceptions | |
| | |

Career Bests

| Unassisted Tackles | 6 vs. Missouri ('16) |
|---------------------|-----------------------------|
| Assisted Tackles | 4 vs. Kansas State ('16) |
| Total Tackles | |
| Tackles For Loss | |
| Sacks1 vs. Missouri | (16), vs. Kansas State (16) |
| Forced Fumbles | 1 vs. Kansas State ('14) |
| Fumble Recoveries | 1 vs. Texas ('15) |
| Interceptions | |
| Pass Breakups | |

Arndt's Defensive Statistics

| Year | GP | T/A/TT | TFL | Sacks | INT | PB | FF | FR | |
|--------|----|----------|------|-------|-----|----|----|----|---|
| 2016 | 4 | 12/11/23 | 4/25 | 2/21 | 0 | 0 | 0 | 0 | |
| 2015 | 13 | 5/5/10 | 0 | 0 | 0 | 0 | 0 | 1 | |
| 2014 | 13 | 9/3/12 | 0 | 0 | 0 | 0 | 1 | 0 | |
| 2013 | 9 | 3/2/5 | 0 | 0 | 0 | 0 | 0 | 0 | |
| Totals | 39 | 29/21/50 | 4/25 | 2/21 | 0 | 0 | 1 | 1 | |
| | | | | | | | | | 7 |



TOYOUS Height: 5-10 | Weight: 200 | Class: Redshirt Sophomore

Last School: Coffeyville CC | Hometown: Covington, Ga.

2016 Notes

- ✓ Has played in two career games
- ✓ Had four solo tackles and a pass-breakup in his career debut against Missouri

2016 Game-By-Game

| Opponent | UT/AT/TT | TFL | Sacks | FF | FR | Int | PBU |
|----------------|----------|-----|-------|----|----|-----|-----|
| Missouri | 4/0/4 | 0 | 0 | 0 | 0 | 0 | 1 |
| Youngstown St. | 1/0/1 | 0 | 0 | 0 | 0 | 0 | 0 |
| BYU | | | DNP | | | | |
| Kansas State | | | DNP | | | | |
| Texas Tech | | | | | | | |
| TCU. | | | | | | | |
| Oklahoma State | | | | | | | |
| Kansas | | | | | | | |
| Texas | | | | | | | |
| Oklahoma | | | | | | | |
| Iowa State | | | | | | | |
| Baylor | | | | | | | |
| Totals | 5/0/5 | 0 | 0 | 0 | 0 | 0 | 1 |
| | | | | | | | |

2016 Season-Game Bests

| Unassisted Tackles4 Assisted Tackles | |
|---|--|
| Total Tackles | |
| Tackles For Loss | |
| Sacks | |
| Forced Fumbles | |
| Fumble Recoveries | |
| Interceptions | |
| Pass Breakups 1 | |

Averv's Defensive Statistics

| | | T/A/TT | | | INT | PB | FF | FR |
|------|---|--------|---|---|-----|----|----|----|
| 2016 | 2 | 5/0/5 | 0 | 0 | 0 | 1 | 0 | 0 |



2016 Notes

- Tied for No. 10 in the Big 12 in interceptions
 Recorded six tackles against Kansas State

- Assisted on three tackles and had a QB-hurry vs. BYU ✓ Was second on the team with seven tackles and had his
- first career interception against Youngstown State
- ✓ Notched five tackles, four solo, against Missouri

2016 Game-By-Game

| 2010 Game-Dy- | Game | | | | | | |
|----------------|----------|-----|-------|----|----|------|-----|
| Opponent | UT/AT/TT | TFL | Sacks | FF | FR | Int | PBU |
| Missouri | 4/1/5 | 0 | 0 | 0 | 0 | 0 | 0 |
| Youngstown St. | 6/1/7 | 0 | 0 | 0 | 0 | 1/13 | 0 |
| BYU | 0/3/3 | 0 | 0 | 0 | 0 | 0 | 0 |
| Kansas State | 4/2/6 | 0 | 0 | 0 | 0 | 0 | 0 |
| Texas Tech | | | | | | | |
| TCU. | | | | | | | |
| Oklahoma State | | | | | | | |
| Kansas | | | | | | | |
| Texas | | | | | | | |
| Oklahoma | | | | | | | |
| Iowa State | | | | | | | |
| Baylor | | | | | | | |
| Totals | 14/7/21 | 0 | 0 | 0 | 0 | 1/13 | 0 |
| | | | | | | | |

2016 Season-Game Bests


| Unassisted Tackles | |
|--------------------|------------------------|
| Assisted Tackles | |
| Total Tackles | |
| Tackles For Loss | - |
| Sacks | |
| Forced Fumbles | |
| Fumble Recoveries | |
| Interceptions | 1 vs. Youngstown State |
| Pass Breakups | - |
| | |

Career Bests

| Unassisted Tackles 6 vs. Youngstown State ('16) |
|---|
| Assisted Tackles |
| Total Tackles 7 vs. Liberty ('15), vs. Youngstown State ('16) |
| Tackles For Loss2 vs. Liberty ('15) |
| Sacks |
| Forced Fumbles |
| Fumble Recoveries |
| Interceptions |
| Pass Breakups |
| |

Benton's Defensive Statistics

| Year | GP | T/A/TT | TFL | Sacks | INT | PB | FF | FR |
|--------|----|----------|-----|-------|------|----|----|----|
| 2016 | 4 | 14/7/21 | 0 | 0 | 1/13 | 0 | 0 | 0 |
| 2015 | 13 | 14/7/21 | 4/8 | 0 | 0 | 0 | 0 | 0 |
| 2014 | 13 | 3/3/6 | 0 | 0 | 0 | 0 | 0 | 0 |
| Totals | 30 | 31/17/48 | 4/8 | 0 | 1/13 | 0 | 0 | 0 |



Last School: Bridgeton | Hometown: Ft. Myers, Fla.

2016 Notes

- Has played in 44 career games and started 18
 Ranks No. 48 nationally and No. 4 in the Big 12 in fumbles recovered
- Notched a TFL and three total tackles against Kansas State
- ✓ Had a tackle and a pass break-up against BYU
- ✓ Had two tackles, including a TFL, vs. Youngstown State ✓ Recovered his first career fumble and recorded three

tackles, one solo, against Missouri

2016 Game-By-Game

| Opponent | UT/AT/TT | TFL | Sacks | FF | FR | Int | PBU |
|----------------|----------|-----|-------|----|-----|-----|-----|
| Missouri | 1/2/3 | 0 | 0 | 0 | 1/0 | 0 | 0 |
| Youngstown St. | 2/0/2 | 1/1 | 0 | 0 | 0 | 0 | 0 |
| BYU | 0/1/1 | 0 | 0 | 0 | 0 | 0 | 1 |
| Kansas State | 2/1/3 | 1/3 | 0 | 0 | 0 | 0 | 0 |
| Texas Tech | | | | | | | |
| TCU. | | | | | | | |
| Oklahoma State | | | | | | | |
| Kansas | | | | | | | |
| Texas | | | | | | | |
| Oklahoma | | | | | | | |
| Iowa State | | | | | | | |
| Baylor | | | | | | | |
| Totals | 5/4/9 | 2/4 | 0 | 0 | 1/0 | 0 | 1 |

2016 Season-Game Bests

| Unassisted Tackles | 2 vs. YSU, vs. Kansas State |
|--------------------|----------------------------------|
| Assisted Tackles | 2 vs. Missouri |
| Total Tackles | 3 vs. Missouri, vs. Kansas State |
| Tackles For Loss | 1 vs. YSU, vs. Kansas State |
| Sacks | |
| Forced Fumbles | |
| Fumble Recoveries | 1 vs. Missouri |
| Interceptions | |
| | 1 vs. BYU |

Career Bests

| Unassisted Tackles | END TOYOD ARM (14) |
|-----------------------|-----------------------------|
| | |
| Assisted Tackles | 3 at TCU ('15) |
| Total Tackles | |
| Tackles For Loss | 1.5 vs. Iowa State ('15) |
| Sacks 1 at Kansas | ('15), vs. Iowa State ('15) |
| Forced Fumbles | 1 vs. Oklahoma ('12) |
| Fumble Recoveries | 1 vs. Missouri ('16) |
| Interceptions | |
| Pass Breakups 1 at Ma | |
| | |

Brown's Defensive Statistics

| Year | GP | T/A/TT | TFL | Sacks | INT | PB | FF | FR |
|--------|----|----------|--------|-------|-----|----|----|-----|
| 2016 | 4 | 5/4/9 | 2/4 | 0 | 0 | 1 | 0 | 1/0 |
| 2015 | 13 | 24/9/33 | 4.5/20 | 2/15 | 0 | 0 | 0 | 0 |
| 2014 | 12 | 13/8/21 | 0 | 0 | 0 | 1 | 0 | 0 |
| 2013 | 4 | 1/2/3 | 0 | 0 | 0 | 0 | 0 | 0 |
| 2012 | 11 | 7/3/11 | 2/2 | 0 | 0 | 0 | 1 | 0 |
| Totals | 44 | 51/26/77 | 8.5/26 | 2/15 | 0 | 2 | 1 | 1/0 |



ANTONIOCRAWFURD

Height: 5-10 | Weight: 185 | Class: Redshirt Senior Last School: Miami | Hometown: Tampa, Fla.

2016 Notes

- ✓ Has played in three career games at WVU with three starts
- ✓ Ranks No. 30 nationally and No. 3 in the Big 12 in passes defended

✓ Had three solo tackles and a pass break-up vs. BYU ✓ Recorded three solo tackles, including a TFL, with two

 Recorded three solo tackies, including a TFL, with two pass breakups, vs. Youngstown State

Led the team with eight tackles, all solo, in his WVU debut against Missouri

2016 Game-By-Game

| Opponent | UT/AT/TT | TFL | Sacks | FF | FR | Int | PBU |
|----------------|----------|-----|-------|----|----|-----|-----|
| Missouri | 8/0/8 | 0 | 0 | 0 | 0 | 0 | 1 |
| Youngstown St. | 3/0/3 | 1/3 | 0 | 0 | 0 | 0 | 2 |
| BYU | 3/0/3 | 0 | 0 | 0 | 0 | 0 | 1 |
| Kansas State | | | DNP | | | | |
| Texas Tech | | | | | | | |
| TCU. | | | | | | | |
| Oklahoma State | • | | | | | | |
| Kansas | | | | | | | |
| Texas | | | | | | | |
| Oklahoma | | | | | | | |
| Iowa State | | | | | | | |
| Baylor | | | | | | | |
| Totals | 14/0/14 | 1/3 | 0 | 0 | 0 | 0 | 4 |
| | | | | | | | |

2016 Season-Game Bests

| 8 vs. Missouri |
|------------------------|
| |
| 8 vs. Missouri |
| 1 vs. Youngstown State |
| |
| |
| |
| |
| 2 vs. Youngstown State |
| |

Crawford's Defensive Statistics

| Year | GP | T/A/TT | TFL | Sacks | INT | PB | FF | FR |
|------|----|---------|-----|-------|-----|----|----|----|
| 2016 | 3 | 14/0/14 | 1/3 | 0 | 0 | 4 | 0 | 0 |



Last School: Nassau CC | Hometown: East Orange, N.J.

2016 Notes

- ✓ Has played in 15 career games with three starts
- Ranks No. 2 in the Big 12 and is No. 16 nationally in passes defended
- Ranks No. 17 in the NCAA and No. 2 in the Big 12 in interceptions
- Ranks No. 19 in the Big 12 in tackles
- ✓ Had an interception, assisted on a TFL and recorded five tackles against Kansas State
- ✓ Had his second career interception and returned it 54 yards for a touchdown and added six tackles vs. BYU
- Led the team with a career-best 11 tackles, nine solo, and assisted on a TFL and added two pass breakups against Youngstown State
- ✓ Had a career-high-tying three tackles, all solo, vs Missouri

2016 Game-By-Game

| Opponent | UT/AT/TT | TFL | Sacks | FF | FR | Int | PBU |
|----------------|----------|-------|-------|----|----|------|-----|
| Missouri | 3/0/3 | 0 | 0 | 0 | 0 | 0 | 1 |
| Youngstown St. | 9/2/11 | 0.5/0 | 0 | 0 | 0 | 0 | 2 |
| BYU | 1/5/6 | 0 | 0 | 0 | 0 | 1-54 | 0 |
| Kansas State | 3/2/5 | 0.5/1 | 0 | 0 | 0 | 1-0 | 1 |
| Texas Tech | | | | | | | |
| TCU. | | | | | | | |
| Oklahoma State | | | | | | | |
| Kansas | | | | | | | |
| Texas | | | | | | | |
| Oklahoma | | | | | | | |
| Iowa State | | | | | | | |
| Baylor | | | | | | | |
| Totals | 16/9/25 | 1/1 | 0 | 0 | 0 | 2-54 | 4 |
| | | | | | | | |

2016 Season-Game Bests

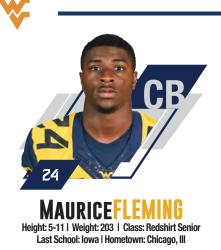
| Unassisted Tackles | |
|--------------------|-----------------------------|
| Assisted Tackles | |
| Total Tackles | 11 vs. Youngstown State |
| Tackles For Loss | 0.5 vs. YSU, |
| | vs. Kansas State |
| Sacks | |
| Forced Fumbles | |
| Fumble Recoveries | |
| Interceptions | 1 vs. BYU, vs. Kansas State |
| Pass Breakups | |
| | 5 |

Career Bests

| | 9 vs. Youngstown State ('16) 5 vs. BYU ('16) |
|-------------------|---|
| | . 11 vs. Youngstown State ('16) |
| Tackles For Loss | 0.5 vs. YSU ('16), |
| | vs. Kansas State ('16) |
| Sacks | |
| Forced Fumbles | 1 at Baylor ('15) |
| Fumble Recoveries | 1 at Baylor ('15) |
| Interceptions | 1 (3 times) |
| Pass Breakups | 2 vs. Youngstown State ('16) |
| | |

Douglas' Defensive Statistics

| Year | GP | T/A/TT | TFL | Sacks | INT | PB | FF | FR |
|--------|----|----------|-----|-------|-----|----|----|----|
| 2016 | 4 | 16/9/25 | 1/1 | 0 | 2 | 4 | 0 | 0 |
| 2015 | 11 | 6/2/8 | 0 | 0 | 1 | 1 | 1 | 0 |
| Totals | 15 | 22/11/33 | 1/1 | 0 | 3 | 5 | 1 | 0 |



2016 Notes

Has played in four career games at WVU with two starts
 Tied for No. 5 in the Big 12 in forced fumbles
 Tied for No. 10 in the Big 12 in interceptions

- ✓ Had three tackles against Kansas State
- ✓ Forced a fumble, had a game-saving interception and added seven tackles, all career-bests, against BYU \checkmark Recorded a pair of solo tackles and a pass breakup
- against Youngstown State
- ✓Had a tackle in his career debut against Missouri

2016 Game-By-Game

| UT/AT/TT | TFL | Sacks | FF | FR | Int | PBU |
|----------|----------------------------------|--|--|--|--|--|
| 1/0/1 | 0 | 0 | 0 | 0 | 0 | 0 |
| 2/0/2 | 0 | 0 | 0 | 0 | 0 | 1 |
| 6/1/7 | 0 | 0 | 1 | 0 | 1-2 | 1 |
| 2/1/3 | 0 | 0 | 0 | 0 | 0 | 0 |
| | | | | | | |
| | | | | | | |
| • | | | | | | |
| | | | | | | |
| | | | | | | |
| | | | | | | |
| | | | | | | |
| | | | | | | |
| 11/2/13 | 0 | 0 | 1 | 0 | 1-2 | 2 |
| | 1/0/1 2/0/2 6/1/7 2/1/3 | 1/0/1 0 2/0/2 0 6/1/7 0 2/1/3 0 | 1/0/1 0 0 2/0/2 0 0 6/1/7 0 0 2/1/3 0 0 | 1/0/1 0 0 0 2/0/2 0 0 0 6/1/7 0 0 1 2/1/3 0 0 0 | 1/0/1 0 0 0 0 2/0/2 0 0 0 0 6/1/7 0 0 1 0 2/1/3 0 0 0 0 | 1/0/1 0 0 0 0 0 2/0/2 0 0 0 0 0 6/1/7 0 0 1 0 1-2 2/1/3 0 0 0 0 0 |

2016 Season-Game Bests

| Unassisted Tackles | 6 vs. BYU |
|--------------------|------------------------------|
| Assisted Tackles | 1 vs. BYU, vs. Kansas State |
| Total Tackles | |
| Tackles For Loss | |
| Sacks | |
| Forced Fumbles | 1 vs. BYU |
| Fumble Recoveries | |
| Interceptions | 1 vs. BYU |
| Pass Breakups1 v | s. Youngstown State, vs. BYU |

Fleming's Defensive Statistics

| Year | GP | T/A/TT | TFL | Sacks | INT | PB | FF | FR | |
|------|----|---------|-----|-------|-----|----|----|----|--|
| 2016 | 4 | 11/2/13 | 0 | 0 | 1 | 2 | 1 | 0 | |



JARROD

Height: 6-0 | Weight: 210 | Class: Redshirt Senior Last School: Mountain Ridge | Hometown: Frostburg, Md.

2016 Notes

Has played in 42 career games with 13 starts Tied for No. 16 in the Big 12 in tackles (6.5)

- Led the team with a career-high-tying eight tackles, six solo, vs. Kansas State
- Second on the team with a career-best eight tackles vs. BYU
- , Third on the team with six tackles vs. Youngstown State
- Recorded four solo tackles and a pass breakup vs. Missouri

2016 Game-By-Game

| Opponent | UT/AT/TT | TFL | Sacks | FF | FR | Int | PBU |
|----------------|----------|-----|-------|----|----|-----|-----|
| Missouri | 4/0/4 | 0 | 0 | 0 | 0 | 0 | 1 |
| Youngstown St. | 5/1/6 | 0 | 0 | 0 | 0 | 0 | 0 |
| BYU | 3/5/8 | 0 | 0 | 0 | 0 | 0 | 0 |
| Kansas State | 6/2/8 | 0 | 0 | 0 | 0 | 0 | 0 |
| Texas Tech | | | | | | | |
| TCU. | | | | | | | |
| Oklahoma State | • | | | | | | |
| Kansas | | | | | | | |
| Texas | | | | | | | |
| Oklahoma | | | | | | | |
| Iowa State | | | | | | | |
| Baylor | | | | | | | |
| Totals | 18/8/26 | 0 | 0 | 0 | 0 | 0 | 1 |
| | | | | | | | |

2016 Season-Game Bests

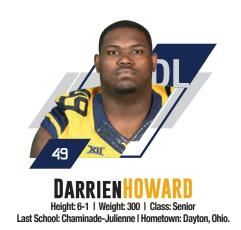
| Unassisted Tackles | 6 vs. Kansas State |
|--------------------|-----------------------------|
| Assisted Tackles | 5 vs. BYU |
| Total Tackles | 8 vs. BYU, vs. Kansas State |
| Tackles For Loss | |
| Sacks | |
| | |
| Fumble Recoveries | |
| Interceptions | |
| Pass Breakups | |

Career Bests

| | 6 vs. Kansas State ('16) 5 vs. BYU ('16) |
|-------------------|---|
| | U ('16), vs. Kansas State ('16) |
| Tackles For Loss | |
| Sacks | 1 vs. Towson ('14) |
| Forced Fumbles | 1 at Kansas ('13) |
| Fumble Recoveries | 1 at Kansas ('15) |
| Interceptions | |
| | /s. OSU ('15), vs. TCU ('15) |

Harper's Defensive Statistics

| Year | GP | T/A/TT | TFL | Sacks | INT | PB | FF | FR |
|--------|----|----------|------|-------|-----|----|----|----|
| 2016 | 4 | 18/8/26 | 0 | 0 | 0 | 1 | 0 | 0 |
| 2015 | 13 | 29/7/36 | 3/10 | 0 | 0 | 4 | 0 | 1 |
| 2014 | 13 | 9/4/13 | 1/9 | 1/9 | 0 | 0 | 0 | 0 |
| 2013 | 12 | 6/4/10 | 0 | 0 | 0 | 0 | 1 | 0 |
| Totals | 42 | 62/23/85 | 4/19 | 1/9 | 0 | 5 | 1 | 1 |



2016 Notes

- ✓ Has played in 29 career games with four starts ✓ Tied a career best with a TFL and four solo tackles vs.
- Kansas State
- ✓ Notched four tackles against BYU
- Earned his first career start and had six tackles, four solo, against Missouri

2016 Game-By-Game

| Opponent | UT/AT/TT | TFL | Sacks | FF | FR | Int | PBU |
|----------------|----------|-----|-------|----|----|-----|-----|
| Missouri | 4/2/6 | 0 | 0 | 0 | 0 | 0 | 0 |
| Youngstown St. | 0/1/1 | 0 | 0 | 0 | 0 | 0 | 0 |
| BYU | 1/3/4 | 0 | 0 | 0 | 0 | 0 | 0 |
| Kansas State | 4/0/4 | 1/1 | 0 | 0 | 0 | 0 | 0 |
| Texas Tech | | | | | | | |
| TCU. | | | | | | | |
| Oklahoma State |) | | | | | | |
| Kansas | | | | | | | |
| Texas | | | | | | | |
| Oklahoma | | | | | | | |
| Iowa State | | | | | | | |
| Baylor | | | | | | | |
| Totals | 9/6/15 | 1/1 | 0 | 0 | 0 | 0 | 0 |

2016 Season-Game Bests

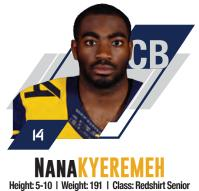
| Unassisted Tackles | 4 vs. Missouri, vs. Kansas State |
|--------------------|----------------------------------|
| Assisted Tackles | 3 vs. BYU |
| Total Tackles | 6 vs. Missouri |
| Tackles For Loss | 1 vs. Kansas State |
| Sacks | |
| Forced Fumbles | |
| Fumble Recoveries | |
| Interceptions | |
| Pass Breakups | |
| | |

Career Bests

| Unassisted Tackles4 vs. Miss | souri ('16), vs. Kansas State |
|------------------------------|-------------------------------|
| ('16) | |
| Assisted Tackles | 3 vs. BYU ('16) |
| Total Tackles | 6 vs. Missouri ('16) |
| Tackles For Loss | 1 (4 times) |
| Sacks | 1 vs. Maryland ('15) |
| Forced Fumbles | |
| Fumble Recoveries | |
| Interceptions | |
| Pass Breakups | |

Howard's Defensive Statistics

| Year | GP | T/A/TT | TFL | Sacks | INT | PB | FF | FR |
|--------|----|----------|--------|-------|-----|----|----|----|
| 2016 | 4 | 9/6/15 | 1/1 | 0 | 0 | 0 | 0 | 0 |
| 2015 | 13 | 13/3/16 | 3/12 | 1/3 | 0 | 1 | 0 | 0 |
| 2014 | 8 | 2/2/4 | 0.5/1 | 0 | 0 | 0 | 0 | 0 |
| 2013 | 4 | 4/2/6 | 0 | 0 | 0 | 0 | 0 | 0 |
| Totals | 29 | 28/13/41 | 4.5/14 | 1/3 | 0 | 1 | 0 | 0 |



Last School: Thomas Worthington | Hometown: Worthington, Ohio.

- 2016 Notes ✓ Has played in 34 career games
- Recorded three tackles against Kansas State
- ✓ Had a season-best four tackles against BYU
- \checkmark Had a solo tackle and a pass breakup vs. Missouri

2016 Game-By-Game

| Loro damo by | Ganno | | | | | | |
|----------------|----------|-----|-------|----|----|-----|-----|
| Opponent | UT/AT/TT | TFL | Sacks | FF | FR | Int | PBU |
| Missouri | 1/0/1 | 0 | 0 | 0 | 0 | 0 | 1 |
| Youngstown St. | 1/0/1 | 0 | 0 | 0 | 0 | 0 | 0 |
| BYU | 2/2/4 | 0 | 0 | 0 | 0 | 0 | 0 |
| Kansas State | 2/1/3 | 0 | 0 | 0 | 0 | 0 | 0 |
| Texas Tech | | | | | | | |
| TCU. | | | | | | | |
| Oklahoma State | • | | | | | | |
| Kansas | | | | | | | |
| Texas | | | | | | | |
| Oklahoma | | | | | | | |
| Iowa State | | | | | | | |
| Baylor | | | | | | | |
| Totals | 6/3/9 | 0 | 0 | 0 | 0 | 0 | 1 |

2016 Season-Game Bests

| Unassisted Tackles | 2 vs. BYU, vs. Kansas State |
|--------------------|-----------------------------|
| Assisted Tackles | |
| Total Tackles | 4 vs. BYU |
| Tackles For Loss | |
| | |
| Forced Fumbles | |
| Fumble Recoveries | |
| Interceptions | |
| Pass Breakups | 1 vs. Missouri |
| · | |
| | |

Career Bests

| Unassisted Tackles | |
|-------------------------|--------------------------------------|
| Assisted Tackles . 2 vs | . James Madison ('12), vs. BYU ('16) |
| Total Tackles | |
| Tackles For Loss | |
| Sacks | |
| Forced Fumbles | 1 vs. Texas ('15) |
| Fumble Recoveries | 1 vs. TCU ('12) |
| Interceptions | 1 vs. Kansas ('15) |
| Pass Breakups | |
| | |

Kvoromoh's Defensive Statistics

| Trycici | 1011 3 | Derensiv | c oluli | 131103 | | | | |
|---------|--------|----------|---------|--------|-----|----|----|----|
| Year | GP | T/A/TT | TFL | Sacks | INT | PB | FF | FR |
| 2016 | 4 | 6/3/9 | 0 | 0 | 0 | 1 | 0 | 0 |
| 2015 | 13 | 15/5/20 | 0.5/1 | 0 | 1 | 1 | 1 | 0 |
| 2014 | 4 | 1/0/1 | 0 | 0 | 0 | 0 | 0 | 0 |
| 2012 | 13 | 11/5/16 | 0 | 0 | 0 | 2 | 0 | 1 |
| Totals | 34 | 33/13/46 | 0.5/1 | 0 | 1 | 4 | 1 | 1 |



DAVID

Height: 5-11 | Weight: 223 | Class: Redshirt Freshman Last School: Winton Woods | Hometown: Cincinnati, Ohio

2016 Notes

- Has played in four career games with one start Made his first career start and had a TFL for a loss of six
- yards with three solo tackles against Kansas State
- Recorded two tackles against BYU
- ✓ Had four solo tackles in his career debut against Missouri

2016 Game-By-Game

| Opponent | UT/AT/TT | TFL | Sacks | FF | FR | Int | PBU |
|----------------|----------|-----|-------|----|----|-----|-----|
| Missouri | 4/0/4 | 0 | 0 | 0 | 0 | 0 | 0 |
| | - | - | | | - | - | |
| Youngstown St. | 0/0/0 | 0 | 0 | 0 | 0 | 0 | 0 |
| BYU | 0/2/2 | 0 | 0 | 0 | 0 | 0 | 0 |
| Kansas State | 3/0/3 | 1/6 | 0 | 0 | 0 | 0 | 0 |
| Texas Tech | | | | | | | |
| TCU. | | | | | | | |
| Oklahoma State | | | | | | | |
| Kansas | | | | | | | |
| Texas | | | | | | | |
| Oklahoma | | | | | | | |
| Iowa State | | | | | | | |
| Baylor | | | | | | | |
| Totals | 7/2/9 | 1/6 | 0 | 0 | 0 | 0 | 0 |
| | | | | | | | |


2016 Season-Game Bests

| Unassisted Tackles | 4 vs. Missouri |
|--------------------|--------------------|
| Assisted Tackles | 2 vs. BYU |
| Total Tackles | 4 vs. Missouri |
| Tackles For Loss | 1 vs. Kansas State |
| Sacks | |
| Forced Fumbles | |
| Fumble Recoveries | |
| Interceptions | |
| Pass Breakups | |
| • | |

Long's Defensive Statistics

 Sacks
 INT
 PB

 0
 0
 0
 Year 2016 GP T/A/TT TFL FF FR 4 7/2/9 1/6



- 2016 Notes V Has played in 39 career games and started 30 V Picked up a sack and three total tackles against K-State ✓ Had a sack for a loss of six yards and three tackles vs.
 - BYU
- Recorded four solo tackles against Youngstown State
- ✓ Had a solo tackle against Missouri

2016 Game-By-Game

| Opponent | UT/AT/TT | TFL | Sacks | FF | FR | Int | PBU |
|----------------|----------|-----|-------|----|----|-----|-----|
| Missouri | 1/0/1 | 0 | 0 | 0 | 0 | 0 | 0 |
| Youngstown St. | 4/0/4 | 0 | 0 | 0 | 0 | 0 | 0 |
| BYU | 2/1/3 | 1/6 | 1/6 | 0 | 0 | 0 | 0 |
| Kansas State | 3/0/3 | 1/2 | 1/2 | 0 | 0 | 0 | 0 |
| Texas Tech | | | | | | | |
| TCU. | | | | | | | |
| Oklahoma State | | | | | | | |
| Kansas | | | | | | | |
| Texas | | | | | | | |
| Oklahoma | | | | | | | |
| Iowa State | | | | | | | |
| Baylor | | | | | | | |
| Totals | 10/1/11 | 2/8 | 2/8 | 0 | 0 | 0 | 0 |

2016 Season-Game Rests


| 2010 Season-Game Desis | |
|------------------------|-----------------------------|
| Unassisted Tackles | 4 vs. Youngstown State |
| Assisted Tackles | 1 vs. BYU |
| Total Tackles | |
| Tackles For Loss | 1 vs. BYU, vs. Kansas State |
| Sacks | 1 vs. BYU, vs. Kansas State |
| Forced Fumbles | |
| Fumble Recoveries | |
| Interceptions | |
| Pass Breakups | |
| | |

Career Bests

| Unassisted Tackles | 6 at Kansas State ('15) |
|--------------------|-------------------------------------|
| Assisted Tackles | |
| Total Tackles | |
| Tackles For Loss | 3 vs. Texas ('15), at K-State ('15) |
| Sacks | |
| Forced Fumbles | 1 vs. Georgia Southern ('15) |
| Fumble Recoveries | |
| Interceptions | |
| Pass Breakups | |

Nwachukwu's Defensive Statistics

| Innacii | unvu | 3 Derena | | ausuos | | | | |
|---------|------|----------|-------|---------|-----|----|----|----|
| Year | GP | T/A/TT | TFL | Sacks | INT | PB | FF | FR |
| 2016 | 4 | 10/1/11 | 2/8 | 2/8 | 0 | 0 | 0 | 0 |
| 2015 | 13 | 37/10/47 | 13/52 | 8.5/46 | 0 | 1 | 1 | 0 |
| 2014 | 13 | 21/13/34 | 8/30 | 2/16 | 0 | 4 | 0 | 0 |
| 2013 | 9 | 4/1/5 | 1/8 | 1/8 | 0 | 0 | 1 | 0 |
| Totals | 39 | 69/25/94 | 24/98 | 13.5/78 | 0 | 5 | 2 | 0 |



Last School: Jensen Beach | Hometown: Stuart, Fla.

2016 Notes

✓ Has played in 25 career games ✓ Had a QB hurry against Kansas State

Recorded a solo tackle vs. BYU

✓ Made his season debut and had a pair of solo tackles vs. Youngstown State

2016 Game-By-Game

| Opponent | UT/AT/TT | TFL | Sacks | FF | FR | Int | PBU |
|----------------|----------|-----|-------|-----|----|-----|-----|
| | 01/41/11 | TE | | FF. | FR | mit | FDU |
| Missouri | | | DNP | | | | |
| Youngstown St. | 2/0/2 | 0 | 0 | 0 | 0 | 0 | 0 |
| BYU | 1/0/1 | 0 | 0 | 0 | 0 | 0 | 0 |
| Kansas State | 0 | 0 | 0 | 0 | 0 | 0 | 0 |
| Texas Tech | | | | | | | |
| TCU. | | | | | | | |
| Oklahoma State |) | | | | | | |
| Kansas | | | | | | | |
| Texas | | | | | | | |
| Oklahoma | | | | | | | |
| Iowa State | | | | | | | |
| Baylor | | | | | | | |
| Totals | 3/0/3 | 0 | 0 | 0 | 0 | 0 | 0 |

2016 Season-Game Bests

| Unassisted Tackles | 5 |
|--------------------|---|
| Assisted Tackles | |
| Total Tackles | |
| Tackles For Loss | - |
| Sacks | |
| Forced Fumbles | |
| Fumble Recoveries | |
| Interceptions | |
| Pass Breakups | |
| | |

Career Bests

| Unassisted Tackles | 3 at Baylor ('15) |
|--------------------|-------------------|
| Assisted Tackles | 3 at Baylor ('15) |
| Total Tackles | 6 at Baylor ('15) |
| Tackles For Loss | |
| Sacks | |
| Forced Fumbles | |
| Fumble Recoveries | |
| Interceptions | |
| Pass Breakups | |
| | |

Preston's Defensive Statistics

| Year | GP | T/A/TT | TFL | Sacks | INT | PB | FF | FR |
|--------|----|---------|-----|-------|-----|----|----|----|
| 2016 | 3 | 3/0/3 | 0 | 0 | 0 | 0 | 0 | 0 |
| 2015 | 13 | 10/8/18 | 3/7 | 0 | 0 | 0 | 0 | 0 |
| 2014 | 9 | 1/1/2 | 0 | 0 | 0 | 0 | 0 | 0 |
| Totals | 25 | 14/9/23 | 3/7 | 0 | 0 | 0 | 0 | 0 |



KHAIRI<mark>s</mark>

Height: 5-8 | Weight: 184 | Class: Redshirt Senior Last School: Cisco JC | Hometown: Houston, Texas

2016 Notes

- ✓ Has played in 17 career games ✓ Ranks No. 48 nationally and No. 4 in the Big 12 in fumbles recovered
- Recovered first career fumble and added a solo tackle vs. BYU
- ✓ Had two solo tackles against Missouri

2016 Game-By-Game

| Opponent | UT/AT/TT | TFL | Sacks | FF | FR | Int | PBU |
|----------------|----------|-----|-------|----|-----|-----|-----|
| Missouri | 2/0/2 | 0 | 0 | 0 | 0 | 0 | 0 |
| Youngstown St. | 1/0/1 | 0 | 0 | 0 | 0 | 0 | 0 |
| BYU | 1/0/1 | 0 | 0 | 0 | 1/0 | 0 | 0 |
| Kansas State | 0/0/0 | 0 | 0 | 0 | 0 | 0 | 0 |
| Texas Tech | | | | | | | |
| TCU. | | | | | | | |
| Oklahoma State | • | | | | | | |
| Kansas | | | | | | | |
| Texas | | | | | | | |
| Oklahoma | | | | | | | |
| Iowa State | | | | | | | |
| Baylor | | | | | | | |
| Totals | 4/0/4 | 0 | 0 | 0 | 1/0 | 0 | 0 |
| 2016 Season-G | amo Boet | • | | | | | |

2016 Season-Game Bests

| Unassisted Tackles | 2 vs. Missouri |
|--|--|
| Assisted Tackles | |
| Total Tackles | |
| Tackles For Loss | |
| Sacks | |
| Forced Fumbles | |
| Fumble Recoveries | |
| Interceptions | |
| Pass Breakups | |
| . abo Broakapo initiation | |
| | |
| Career Bests | |
| | 2 vs. Missouri ('16) |
| Unassisted Tackles | 2 vs. Missouri ('16) |
| Unassisted Tackles Assisted Tackles | 1 at TCU ('15) |
| Unassisted Tackles Assisted Tackles Total Tackles | 1 at TCU ('15) 2 vs. Missouri ('16) |
| Unassisted Tackles Assisted Tackles Total Tackles | 1 at TCU ('15) 2 vs. Missouri ('16) at TCU ('15) |
| Unassisted Tackles Assisted Tackles Total Tackles Tackles For Loss | 2 vs. Missouri ('15) 2 vs. Missouri ('16) at TCU ('15) |
| Unassisted Tackles Assisted Tackles Total Tackles Tackles For Loss Sacks | 2 vs. Missouri ('15) 2 vs. Missouri ('16) at TCU ('15) |
| Unassisted Tackles Assisted Tackles Total Tackles Tackles For Loss | 2 vs. Missouri ('15) 2 vs. Missouri ('16) at TCU ('15) |
| Unassisted Tackles Assisted Tackles Total Tackles Tackles For Loss Sacks | 1 at TCU (`15) 2 vs. Missouri ('16) at TCU ('15) |

Interceptions Pass Breakups

Sharif's Defensive Statistics

| Year | GP | T/A/TT | TFL | Sacks | INT | PB | FF | FR |
|--------|----|--------|-----|-------|-----|----|----|-----|
| 2016 | 4 | 4/0/4 | 0 | 0 | 0 | 0 | 0 | 1/0 |
| 2015 | 13 | 5/1/6 | 0 | 0 | 0 | 0 | 0 | 0 |
| Totals | 17 | 9/1/10 | 0 | 0 | 0 | 0 | 0 | 1/0 |



AUAM Height: 6-4 | Weight: 267 | Class: Redshirt Freshman Last School: Lyman | Hometown: Longwood, Fla.

2016 Notes

- Has played in four career games Ranks No. 5 in the Big 12 in forced fumbles
- ✓ Notched a career-best eight tackles against BYU
- Had six tackles, five solo, and forced a fumble in his career debut against Missouri

2016 Game-By-Game

| Opponent | UT/AT/TT | TFL | Sacks | FF | FR | Int | PBU |
|----------------|----------|-----|-------|----|----|-----|-----|
| Missouri | 5/1/6 | 0 | 0 | 1 | 0 | 0 | 0 |
| Youngstown St. | 0/0/0 | 0 | 0 | 0 | 0 | 0 | 0 |
| BYU | 3/5/8 | 0 | 0 | 0 | 0 | 0 | 0 |
| Kansas State | 0/1/1 | 0 | 0 | 0 | 0 | 0 | 0 |
| Texas Tech | | | | | | | |
| TCU. | | | | | | | |
| Oklahoma State |) | | | | | | |
| Kansas | | | | | | | |
| Texas | | | | | | | |
| Oklahoma | | | | | | | |
| Iowa State | | | | | | | |
| Baylor | | | | | | | |
| Totals | 8/7/15 | 0 | 0 | 1 | 0 | 0 | 0 |
| | | | | | | | |

2016 Season-Game Bests

| Unassisted Tackles | 5 vs. Missouri |
|--------------------|----------------|
| Assisted Tackles | 5 vs. BYU |
| Total Tackles | 8 vs. BYU |
| Tackles For Loss | |
| Sacks | |
| Forced Fumbles | 1 vs. Missouri |
| Fumble Recoveries | |
| Interceptions | |
| Pass Breakups | |
| • | |

Shuler's Defensive Statistics

| Year | GP | T/A/TT | TFL | Sacks | INT | PB | FF | FR |
|------|----|--------|-----|-------|-----|----|----|----|
| 2016 | 4 | 8/7/15 | 0 | 0 | 0 | 0 | 1 | 0 |



Last School: Martin Luther King | Hometown: Lithonia, Ga.

2016 Notes

Has played in 37 career games and started five

- Ranks No. 5 in the Big 12 in forced fumbles
- Tied for No. 9 in the Big 12 in passes defended
- ✓ Tied for No. 10 in the Big 12 in interceptions
- \checkmark Had a TFL and six total tackles against Kansas State \checkmark Forced a fumble, had an interception and added four
- tackles and a pass breakup vs. BYU
- ✓Had five solo tackles vs. Youngstown State
- ✓ Had five tackles, four solo, against Missouri

2016 Game-By-Game

| 2010 Guine by | Guine | | | | | | |
|----------------|----------|-----|-------|----|----|-----|-----|
| Opponent | UT/AT/TT | TFL | Sacks | FF | FR | Int | PBU |
| Missouri | 4/1/5 | 0 | 0 | 0 | 0 | 0 | 1 |
| Youngstown St. | 5/0/5 | 0 | 0 | 0 | 0 | 0 | 1 |
| BYU | 3/1/4 | 0 | 0 | 1 | 0 | 1/0 | 1 |
| Kansas State | 5/1/6 | 1/3 | 0 | 0 | 0 | 0 | 0 |
| Texas Tech | | | | | | | |
| TCU. | | | | | | | |
| Oklahoma State |) | | | | | | |
| Kansas | | | | | | | |
| Texas | | | | | | | |
| Oklahoma | | | | | | | |
| Iowa State | | | | | | | |
| Baylor | | | | | | | |
| Totals | 17/3/20 | 1/3 | 0 | 1 | 0 | 1/0 | 3 |
| | | | | | | | |

2016 Season-Game Bests

| Unassisted Tackles | 5 vs YSU vs K-State |
|--------------------------|---------------------|
| Assisted Tackles 1 vs. M | |
| Total Tackles | |
| Tackles For Loss | |
| Sacks | |
| Forced Fumbles | |
| Fumble Recoveries | |
| Interceptions | 1 vs. BYU |
| Pass Breakups | 1 (3 times) |

Career Bests

| Unassisted Tackles | |
|--------------------|-------------------------------|
| Assisted Tackles | |
| Total Tackles | |
| Tackles For Loss | 2.5 vs. Iowa State ('13) |
| Sacks | |
| Forced Fumbles | 1 (3 times) |
| Fumble Recoveries | 1. vs. Iowa State ('15) |
| Interceptions1 vs. | Maryland ('15), vs. BYU ('16) |
| Pass Breakups | 1 (6 times) |
| | |

Tyler's Defensive Statistics

| Year | GP | T/A/TT | TFL | Sacks | INT | PB | FF | FR |
|--------|----|----------|------|-------|------|----|----|----|
| 2016 | 4 | 17/3/20 | 1/3 | 0 | 1/0 | 3 | 1 | 0 |
| 2015 | 12 | 19/1/20 | 0 | 0 | 1/16 | 2 | 1 | 1 |
| 2014 | 13 | 7/2/9 | 0 | 0 | 0 | 0 | 0 | 0 |
| 2013 | 8 | 12/5/17 | 3/8 | 0 | 0 | 1 | 1 | 0 |
| Totals | 37 | 55/11/66 | 4/11 | 0 | 2/16 | 6 | 3 | 1 |



SEANWALTERS

Height: 6-2 | Weight: 227 | Class: Redshirt Senior Last School: Hallandale | Hometown: Hollywood, Fla.

2016 Notes

Has played in 34 career games with three starts

✓ Notched two tackles vs. BYU

✓ Recorded three solo tackles, including one TFL, against Youngstown State

Made his first career start against Missouri

2016 Game-By-Game

| 2016 Game-By Opponent | UT/AT/TT | TFL | Sacks | FF | FR | Int | PBU | |
|--------------------------|----------|-----|-------|----|----|-----|-----|--|
| Missouri | 1/0/1 | 0 | 0 | 0 | 0 | 0 | 0 | |
| Youngstown St. | 3/0/3 | 1/3 | 0 | 0 | 0 | 0 | 0 | |
| BYU | 0/2/2 | 0 | 0 | 0 | 0 | 0 | 0 | |
| Kansas State | 0/0/0 | 0 | 0 | 0 | 0 | 0 | 0 | |
| Texas Tech | | | | | | | | |
| TCU. | | | | | | | | |
| Oklahoma State |) | | | | | | | |
| Kansas | | | | | | | | |
| Texas | | | | | | | | |
| Oklahoma | | | | | | | | |
| Iowa State | | | | | | | | |
| Baylor | | | | | | | | |
| Totals | 4/2/6 | 1/3 | 0 | 0 | 0 | 0 | 0 | |
| 2016 Season-Game Bests | | | | | | | | |

| Fumble Recoveries | |
|-------------------|--|
| Interceptions | |
| Pass Breakups | |
| | |

Career Bests

| Unassisted Tackles | 3 at Baylor ('15) |
|--------------------|------------------------------------|
| Assisted Tackles | 2 at Kansas ('15), vs. BYU ('16) |
| Total Tackles | 4 at Baylor ('15), at Kansas ('15) |
| Tackles For Loss | |
| Sacks | 1 vs. Maryland ('15) |
| Forced Fumbles | |
| Fumble Recoveries | |
| Interceptions | |
| Pass Breakups | |

Walters' Defensive Statistics

| Year | GP | T/A/TT | TFL | Sacks | INT | PB | FF | FR | |
|--------|----|---------|------|-------|-----|----|----|----|---|
| 2016 | 4 | 4/2/6 | 1/3 | 0 | 0 | 0 | 0 | 0 | |
| 2015 | 12 | 15/3/18 | 1/10 | 1/10 | 0 | 0 | 0 | 0 | |
| 2014 | 6 | 1/0/1 | 0 | 0 | 0 | 0 | 0 | 0 | |
| 2013 | 12 | 3/0/3 | 0 | 0 | 0 | 0 | 0 | 0 | |
| Totals | 34 | 23/5/28 | 2/13 | 1/10 | 0 | 0 | 0 | 0 | _ |
| | | | | | | | | | |



KYZIRWHITE Height: 6-3 | Weight: 212 | Class: Junior Last School: Lackawanna College | Hometown: Macungie, Pa..

2016 Notes

Has played in four career games with four starts

- ✓ Tied for No. 20 in the Big 12 in tackles per game (6.0)
- Recorded a sack for a loss of eight yards with six total tackles and a pass breakup against Kansas State
- Had one tackle for loss with a team-best and career-high nine tackles vs. BYU
- Was third on the team with seven tackles, all solo, including a tackle for a loss of two yards while making his first career start vs. Missouri

2016 Game-By-Game

| Opponent | UT/AT/TT | TFL | Sacks | FF | FR | Int | PBU |
|----------------|----------|------|-------|----|----|-----|-----|
| Missouri | 7/0/7 | 1/2 | 0 | 0 | 0 | 0 | 0 |
| Youngstown St. | 1/1/2 | 0 | 0 | 0 | 0 | 0 | 0 |
| BYU | 6/3/9 | 1/1 | 0 | 0 | 0 | 0 | 0 |
| Kansas State | 5/1/6 | 1/8 | 1/8 | 0 | 0 | 0 | 1 |
| Texas Tech | | | | | | | |
| TCU. | | | | | | | |
| Oklahoma State | • | | | | | | |
| Kansas | | | | | | | |
| Texas | | | | | | | |
| Oklahoma | | | | | | | |
| Iowa State | | | | | | | |
| Baylor | | | | | | | |
| Totals | 19/5/24 | 3/11 | 1/8 | 0 | 0 | 0 | 0 |
| | | | | | | | |

2016 Season-Game Bests

| 2010 Season-Game De | 515 |
|--------------------------|-------------------------------------|
| Unassisted Tackles | 7 vs. Missouri |
| Assisted Tackles | |
| Total Tackles | |
| Tackles For Loss 1 vs. I | Missouri, vs. BYU, vs. Kansas State |
| Sacks | 1 vs. Kansas State |
| Forced Fumbles | |
| Fumble Recoveries | |
| Interceptions | |
| Pass Breakups | |
| | |

| White' | s Defe | nsive St | atistics | 5 | | | | |
|--------|--------|----------|----------|-------|-----|----|----|----|
| Year | GP | T/A/TT | TFL | Sacks | INT | PB | FF | FR |
| 2016 | 4 | 19/5/24 | 3/11 | 1/8 | 0 | 0 | 0 | 0 |

.





MOUNTAINEER SPECIAL TEAMS



Last School: Hurricane | Hometown: Hurricane, W.Va.

2016 Notes

Has played in nine career games

- Ranks No. 46 nationally and No. 5 in the Big 12 in field goals per game
- ✓ Ranks No. 22 nationally and No. 1 in the Big 12 in Ranks No. 22 Industrian, and field goal percentage
 Ranks No. 11 in the Big 12 in scoring
- Seven kickoffs vs. Youngstown State for a 63.0 average to go along with a 33-yard field goal
- \checkmark 4-for-4 in field goals vs. Missouri with a long of 33 yards Seven kickoffs vs. Missouri, totalling 435 yards for a 62.1 average with four touchbacks

2016 Game-By-Game

| Opponent | FGM/FGA | Pct. | Long | XP/XPA | Pts. |
|----------------|---------|-------|------|--------|------|
| Missouri | 4/4 | 1.000 | 33 | 2/2 | 14 |
| Youngstown St. | 1/2 | .500 | 32 | 5/5 | 8 |
| BYU | 0/0 | .000 | 0 | 5/5 | 5 |
| Kansas State | 0/0 | .000 | 0 | 2/2 | 2 |
| Texas Tech | | | | | |
| TCU. | | | | | |
| Oklahoma State | | | | | |
| Kansas | | | | | |
| Texas | | | | | |
| Oklahoma | | | | | |
| Iowa State | | | | | |
| Baylor | | | | | |
| Totals | 5/6 | .833 | 33 | 14/14 | 29 |

2016 EG SEQUENCE

| 2010 FG 3LG0L | NOL | |
|--------------------------|------------------------|-------------|
| Missouri | (19), (26), (21), (33) | |
| Youngstown St. | 30, (32) | |
| BYU | | |
| Kansas State | | |
| Texas Tech | | |
| TCU. | | |
| Oklahoma State | | |
| Kansas | | |
| Texas | | |
| Oklahoma | | |
| Iowa State | | |
| Baylor | | |
| Nitrania and the formula | | a sea a dia |


Numbers in (parentheses) indicate FG was made.

2016 Season-Game Bests

| Field Goals Made | 4 vs. Missouri |
|------------------------|---------------------------|
| Field Goals Attempted | |
| Field Goal Percentage | 1.000 vs. Missouri |
| Longest Field Goal | |
| Extra Points Made | 5 vs. YSU, BYU |
| Extra Points Attempted | |
| Most Kickoff Yards | 441 vs. Youngstown State |
| Best Kickoff Average | 63.0 vs. Youngstown State |
| Most Touchbacks | |

Molina's Field Goal Statistics

| Year | FG/A | Pct. | 1/29 | 30/39 | 40/49 | 50+ | LG | |
|--------|----------|----------|---------|-------|-------|-----|----|--|
| 2016 | 5/6 | .833 | 3/3 | 2/3 | 0 | 0 | 33 | |
| 2015 | 0 | 0 | 0 | 0 | 0 | 0 | 0 | |
| Totals | 5/6 | .833 | 3/3 | 2/3 | 0 | 0 | 33 | |
| | | | | | | | | |
| Molina | 's Kicko | off Stat | tistics | | | | | |
| Year | Kickof | fs ` | Yards | Avg. | TB | | | |
| 2016 | 23 | | 1,364 | 59.3 | 7 | | | |
| 2015 | 8 | | 510 | 63.8 | 3 | | | |
| Totals | 31 | | 1,874 | 60.5 | 10 | | | |



Height: 6-4 | Weight: 213 | Class: Redshirt Sophomore Last School: University | Hometown: Morgantown, W.Va.

2016 Notes

- ✓ Has played in four career games ✓ Ranks No. 20 nationally and No. 2 in the Big 12 in punting
- Four punts vs. Kansas State for a 40.0 avg. and a long of 46 yards. Also placed two punts inside the KSU 20
- \checkmark Three punts for a 41.0 avg. and a long of 46 yards vs. BYU
- Great day punting against Youngstown State with four punts for a 49.2 avg. Long punt went for 55 yards
 Booted five punts vs. Missouri for 227 yards and a 45.4
- average
- ✓ Long punt went for 53 yards, and placed one punt inside the 20 vs. Missouri

2016 Game-Bv-Game


| Opponent | Punts | Yds. | Avg. | Lg. | тв | FC | 50+ | I-20 |
|----------------|-------|------|------|-----|----|----|-----|------|
| Missouri | 5 | 227 | 45.4 | 53 | 2 | 1 | 1 | 1 |
| Youngstown St. | 4 | 197 | 49.2 | 55 | 1 | 0 | 2 | 1 |
| BYU | 3 | 123 | 41.0 | 46 | 0 | 1 | 0 | 1 |
| Kansas State | 4 | 160 | 40.0 | 46 | 0 | 1 | 0 | 2 |
| Texas Tech | | | | | | | | |
| TCU | | | | | | | | |
| Oklahoma State | | | | | | | | |
| Kansas | | | | | | | | |
| Texas | | | | | | | | |
| Oklahoma | | | | | | | | |
| lowa State | | | | | | | | |
| Baylor | | | | | | | | |
| Totals | 16 | 707 | 44.2 | 55 | 3 | 3 | 3 | 5 |

2016 Season-Game Bests

| Most Punts | 5 vs. Missouri |
|-------------------------------|-------------------------|
| Longest Punt | 55 vs Youngstown St. |
| Best Punting Average | 49.2 vs. Youngstown St. |
| Punts Inside the 20-Yard Line | |
| Punts of More Than 50 Yards | 2 vs. Youngstown St. |

Kinney's Punting Statistics

| | , | | | | | | | | |
|------|-------|-------|------|------|----|----|-----|------|---|
| Year | Punts | Yards | Avg. | Long | TB | FC | 50+ | I-20 | _ |
| 2016 | 16 | 707 | 44.2 | 55 | 3 | 3 | 3 | 5 | |



Height: 6-0 | Weight: 198 | Class: Redshirt Junior Last School: Cleveland Heights | Hometown: Cleveland, Ohio

2016 Notes

- Has played in 29 career games Ranks No. 6 in the Big 12 in kickoff return average ✓ Three kickoff returns vs. Kansas State for 56 yards with a long of 19 yards
- Six kickoff returns vs. BYU for a 19.8 avg. Long return went for 36 yards. Also turned in kickoff returns of 30 and 20 yards vs. the Cougars
- One kickoff return vs. Youngstown St. for 17 yards
- Returned two kickoffs vs. Missouri for 64 yards. Long return went for 34 yards

2016 Game-By-Game Kickoff Return Statistics

| Opponent | No. | Yards | Avg. | TDs | Long |
|----------------|-----|-------|------|-----|------|
| Missouri | 2 | 64 | 32.0 | 0 | 34 |
| Youngstown St. | 1 | 17 | 17.0 | 0 | 17 |
| BYU | 6 | 119 | 19.8 | 0 | 36 |
| Kansas State | 3 | 56 | 18.7 | 0 | 19 |
| Texas Tech | | | | | |
| Kansas | | | | | |
| TCU | | | | | |
| Oklahoma State | | | | | |
| Texas | | | | | |
| Oklahoma | | | | | |
| Iowa State | | | | | |
| Baylor | | | | | |
| Totals | 12 | 256 | 21.3 | 0 | 36 |
| | | | | | |

2016 Single-Game Bests

| Kickoff Returns | 6 vs. BYU |
|----------------------|-------------|
| Kickoff Return Yards | 119 vs. BYU |
| Touchdowns | 0 |
| Long Return | 36 vs. BYU |

Career Bests

| Kickoff Returns | 6 vs. BYU ('16) |
|----------------------|---------------------|
| Kickoff Return Yards | 185 at Baylor ('15) |
| Touchdowns | 1 at Baylor ('15) |
| Long Return | 100 at Baylor ('15) |

Gibson's Kickoff Return Statistics

| Year | Games | No. | Yards | Avg. | TD | Long |
|--------|-------|-----|-------|-------|----|------|
| 2016 | 4 | 12 | 256 | 21.3 | 0 | 36 |
| 2015 | 13 | 11 | 361 | 32.8 | 1 | 100 |
| 2014 | 12 | 13 | 250 | 19.2. | 0 | 42 |
| Totals | 29 | 36 | 867 | 24.1 | 1 | 100 |



G

Height: 6-2 | Weight: 203 | Class: Sophomore Last School: Colonial Forge | Hometown: Stafford, Va.

2016 Notes

- Has played in 17 career games One kickoff return vs. Youngstown St. for 21 yards to go along with a long punt return of 18 yards
- Returned four punts vs. Missouri with a long of eight yards

2016 Game-By-Game Punt Return Statistics

| Opponent | No. | Yards | Avg. | TDs | Long |
|----------------|-----|-------|------|-----|------|
| Missouri | 4 | 7 | 1.8 | 0 | 8 |
| Youngstown St. | 2 | 17 | 8.5 | 0 | 18 |
| BYU | 0 | 0 | 0.0 | 0 | 0 |
| Kansas State | 3 | -4 | -1.3 | 0 | 4 |
| Texas Tech | | | | | |
| Kansas | | | | | |
| TCU | | | | | |
| Oklahoma State | | | | | |
| Texas | | | | | |
| Oklahoma | | | | | |
| lowa State | | | | | |
| Baylor | | | | | |
| Totals | 9 | 20 | 2.2 | 0 | 18 |
| | | | | | |

2016 Game-By-Game Kickoff Return Statistics

| Opponent | No. | Yards | Avg. | TDs | Long |
|----------------|-----|-------|------|-----|------|
| Missouri | 0 | 0 | 0.0 | 0 | 0 |
| Youngstown St. | 1 | 21 | 21.0 | 0 | 21 |
| BYU | 0 | 0 | 0.0 | 0 | 0 |
| Kansas State | 0 | 0 | 0.0 | 0 | 0 |
| Texas Tech | | | | | |
| Kansas | | | | | |
| TCU | | | | | |
| Oklahoma State | | | | | |
| Texas | | | | | |
| Oklahoma | | | | | |
| lowa State | | | | | |
| Baylor | | | | | |
| Totals | 1 | 21 | 21.0 | 0 | 21 |

2016 Single-Game Bests

| Punt Returns | 4 vs. Missouri |
|----------------------|-----------------------|
| Punt Return Yards | 17 vs. Youngstown St. |
| Touchdowns | 0 |
| Long Punt Return | 18 vs. Youngstown St |
| Kickoff Returns | 1 vs. Youngstown St. |
| Kickoff Return Yards | |
| Touchdowns | 0 |
| Long Kickoff Return | |

Career Bests

| Punt Returns | 4 vs. Missouri ('16) |
|----------------------|----------------------------|
| Punt Return Yards | 21 vs. Arizona State ('15) |
| Touchdowns | |
| Long Return | 21 vs. Arizona State ('15) |
| Kickoff Returns | |
| Kickoff Return Yards | |
| Touchdowns | Long Return |
| Long Kickoff Return | |

Jennings' Punt Return Statistics

| Year | Games | No. | Yards | Avg. | TD | Long |
|--------|-------|-----|-------|------|----|------|
| 2016 | 4 | 9 | 20 | 2.2 | 0 | 18 |
| 2015 | 13 | 13 | 69 | 5.3 | 0 | 21 |
| Totals | 17 | 22 | 89 | 4.0 | 0 | 21 |

Jennings' Kickoff Return Statistics

| rear | Games | NO. | Yards | Avg. | טו | Long | |
|--------|-------|-----|-------|------|----|------|--|
| 2016 | 3 | 1 | 21 | 21.0 | 0 | 21 | |
| 2015 | 13 | 5 | 117 | 23.4 | 0 | 35 | |
| Totals | 15 | 6 | 138 | 23.0 | 0 | 35 | |





Last School: Garland | Hometown: Garland, Texas.

2016 Notes

- Has played in 37 career games
 Has made 69 career field goals and is No. 2 on WVU's all-time list; Needs six more to become the school's all-time leader
- ✓ His 340 career points rank him No. 3 on WVU's all-time list; Needs 45 points to become all-time leader
- ✓ His 133 career extra points rank him No. 5 on the all-time list
- First field goal of the season (37 yards) came against Kansas

State after being suspended for the first three games

2016 Game-By-Game

| Opponent | FGM/FGA | Pct. | Long | XP/XPA | Pts. |
|----------------|---------|------|------|--------|------|
| Missouri | | | DNP | | |
| Youngstown St. | | | DNP | | |
| BYU | | | DNP | | |
| Kansas State | 1/2 | .500 | 37 | 0/0 | 3 |
| Texas Tech | | | | | |
| TCU. | | | | | |
| Oklahoma State | | | | | |
| Kansas | | | | | |
| Texas | | | | | |
| Oklahoma | | | | | |
| Iowa State | | | | | |
| Baylor | | | | | |
| Totals | 1/2 | .500 | 37 | 0/0 | 3 |
| | | | | | |

2016 FG SEQUENCE

| Missouri | DNP | |
|----------------|----------|--|
| Youngstown St. | DNP | |
| BYU | DNP | |
| Kansas State | 30, (37) | |
| Texas Tech | | |
| TCU. | | |
| Oklahoma State | | |
| Kansas | | |
| Texas | | |
| Oklahoma | | |
| Iowa State | | |
| Baylor | | |

Numbers in (parentheses) indicate FG was made.

2016 Season-Game Bests

| 1 vs. Kansas State |
|-----------------------|
| 2 vs. Kansas State |
| 50.0 vs. Kansas State |
| 37 vs. Kansas State |
| 0 |
| 0 |
| 42 vs. Kansas State |
| 42.0 vs. Kansas State |
| 0 |
| |

Lambert's Career Bests

| sas ('14) |
|------------|
| sas ('14) |
| 11 times) |
| ech ('14) |
| sas ('14) |
| sas ('14) |
| . 10 ('13) |
| 108 |
| ed 2015) |
| |

Lambert's Field Goal Statistics

| Year | FG/A | Pct. | 1/29 | 30/39 | 40/49 | 50+ | LG |
|--------|-------|------|-------|-------|-------|------|----|
| 2016 | 1/2 | .500 | 0/0 | 1/2 | 0/0 | 0/0 | 37 |
| 2015 | 21/23 | .750 | 11/11 | 6/8 | 3/6 | 1/3 | 51 |
| 2014 | 30/39 | .769 | 8/8 | 6/7 | 12/19 | 4/5 | 55 |
| 2013 | 17/23 | .739 | 6/6 | 5/6 | 5/6 | 1/5 | 50 |
| Totals | 69/92 | .750 | 25/25 | 18/23 | 20/31 | 6/13 | 55 |

| WVU'S N Season | | ARD RECEIVING | G GAMES Total |
|-------------------|-----------------------------------|-----------------------------------|------------------|
| Season | 2 100-yard | 3 100-yard | Iotal |
| 2015 | Receivers | Receivers | 1 |
| 2013 | 3 | 0 | 3 |
| 2012 2011 | 2 3 | 1 1 | 3 4 |
| 1998 | 5 1 | 0 | 4 |
| 1997 | 1 | 0 | 1 |
| 1996 1995 | 2 2 | 0 0 | 2 2 |
| 1994 | 1 | 0 | 1 |
| 1993 1972 | 2 | 0 0 | 2 |
| 1972 | 1 | U | 1 |
| WVU'S N | | ARD RECEIVING | G GAMES |
| 9/5/15 | Georgia So | outhern oson (3/130/1) | W/44-0 |
| | | inte (3/121/1) | |
| 10/11/14 | at Texas Te | | W, 37-34 |
| | | e (13/123/1) mpson (6/109/1) | |
| 9/20/14 | Oklahoma | | L, 33-45 |
| | | e (10/173/1) d (7/101/1) | |
| 9/13/14 | at Marylar | d | W, 40-37 |
| | | e (13/216/1) d (11/131/2) | |
| 12/1/12 | Kansas | a (11/131/2) | W, 59-10 |
| | | ailey (11/159/2) | |
| 9/29/12 | lavon Aust Baylor | in (4/110/0) | W, 70-63 |
| | Stedman B | ailey (13/303/5) | , |
| | Tavon Aust J.D. Woods | in (14/215/2) (13/114/1) | |
| 9/15/12 | James Mae | dison | W, 42-12 |
| | | ailey (13/173/3) in (11/113/1) | |
| 11/12/11 | at Cincinn | | W, 24-21 |
| | | in (9/126/0) | |
| 10/8/11 | Stedman B | ailey (6/104/1) ut | W, 43-16 |
| | Stedman B | ailey (7/178/2) | , |
| 9/24/11 | Ivan McCar | tney (6/131/0) | L, 21-47 |
| 2/2 1/11 | Tavon Aust | in (11/187/0) | _,, |
| 9/17/11 | Stedman B at Marylar | ailey (8/115/1) | W, 37-31 |
| 2/17/11 | Tavon Aust | in (11/122/0) | W, 37-31 |
| | | ailey (8/113/1) tney (8/101/0) | |
| 11/27/98 | at Pitt | they (8/101/0) | W, 52-14 |
| | | eman (5/115/1) | |
| 12/29/97 | Khori Ivy (6 Georgia Te | | L, 30-35 |
| | Jerry Porte | r (4/124/2) | |
| 11/9/96 | Shawn Fore at Rutgers | eman (12/110/0) | W, 55-14 |
| | David Saur | ders (11/178/2) | , 55 |
| 10/5/96 | Shawn Fore Boston Co | eman (6/164/2) | W, 34-17 |
| 10/5/90 | David Saur | ders (8/191/1) | |
| 11/4/95 | | nterpool (9/152/1) | W, 59-26 |
| 11/4/95 | Rutgers David Saur | ders (8/149/2) | W, 39-20 |
| 0/2/05 | | nell (3/134/2) | 1 24 26 |
| 9/2/95 | Purdue Lovett Purr | nell (8/149/0) | L, 24-26 |
| | David Saur | ders (6/130/0) | |
| 10/15/94 | at Pitt Rahsaan Va | nterpool (9/205/2) | W, 47-41 |
| | Zach Abrah | nam (6/180/2) | |
| 11/6/93 | Rutgers Mike Baker | (8/172/2) | W, 58-22 |
| | Jay Kearne | y (4/106/0) | |
| 9/18/93 | at Marylar | d | W, 42-37 |
| | Mike Baker Jay Kearne | | |
| 9/23/72 | at Virginia | | W, 48-10 |
| | | ills (7/132/1) gs (3/113/2) | |
| | , 209 | | |



TOP GAME PERFORMANCES

| WEST 100-Y | VIRGINIA ARD RUSHEN Opponent | | | Vordo | Ave | TD | Long | |
|-------------------------|------------------------------------|--|--------|----------------------------|---------------------------|----------------|------------|-----|
| 10/1 9/3 | Kansas St. Missouri | Player Justin Crawford Justin Crawford | | Yards 104 101 | Avg. 5.8 4.8 | 1 1 1 | 21 29 | |
| 100-Y | ARD RECEIV | ERS | | | | | | |
| Date 10/1 | Opponent | Player Shelton Gibson | Rec. | Yards 104 | Avg. | | Long 52 | |
| 9/24 | BYU | Shelton Gibson | 3 4 | 104 | 34.7 36.0 | 0 0 | 52 51 | |
| 9/10 9/3 | YSU Missouri | Shelton Gibson Daikiel Shorts | 6 8 | 171 131 | 28.5 16.4 | 2 0 | 57 29 | |
| 0,0 | Miccourt | Duillior Orior 15 | U | 101 | 10.4 | U | 20 | |
| | ARD PASSER | | | | | | | |
| Date 9/10 | Opponent YSU | Player C Skyler Howard | 20 20 | Att. 33 | Yards 389 | TD 5 | Long 57 | |
| 9/24 | BYU | Sklyer Howard | 31 | 40 | 332 | 1 | 51 | |
| 10. 7 | | | | | | | | |
| <i>10+ </i> Date | ACKLES Opponent | Player | Solo | Assi | st To | tal T | FL Sa | cks |
| 9/10 | YSU | Rasul Douglas | 9 | 2 | 1 | | | 0 |
| | | | | | | | | |
| | | | | | | | | |
| | | | | | | | | |
| | | | | | | | | |
| | | | | | | | | |
| | | | | | | | | |
| | | | | | | | | |
| | | | | | | | | |
| | | | | | | | | |
| | | | | | | | | |
| | | | | | | | | |
| | | | | | | | | |
| | | | | | | | | |
| | | | | | | | | |
| | | | | | | | | |

Opponent 100-Yard Rushers

| T 00 | IAND NUUIILI | 10 | | | | | | |
|-----------------------------------|--|------------------------------|-----------------------|----------------------------|-----------------------------|---------------------|-------------------------|--|
| Date | Opponent | Player | Att. | Yards | Avg. | TD | Long | |
| 9/24 | BYU | J. Williams | 24 | 169 | 7.0 | 2 | 56 | |
| 9/24 | BYU | T. Hill | 13 | 101 | 7.8 | 0 | 27 | |
| 100- Date 9/3 9/3 | - YARD RECEIV Opponent Missouri Missouri | Player J'Mon Moore | Rec. 8 6 | Yards 104 102 | Avg. 13.0 17.0 | TD 0 1 | Long 42 26 | |

300-YARD PASSERS Date Opponent P

| Date Opponent Player | ent Player | Opponent | Date |
|----------------------|------------|----------|------|
|----------------------|------------|----------|------|

Comp. Att. Yards TD Long

10+ TACKLES

| Date | Opponent | Player | Solo | Assist | Total | TFL | Sacks |
|------|------------|-----------------|------|--------|-------|-------|-------|
| 10/1 | Kansas St. | Elijah Lee | 12 | 2 | 14 | 1/2 | 1/2 |
| 9/24 | BYU | Fred Warner | 9 | 5 | 14 | 0.5/1 | 0 |
| 9/10 | YSU | Jameel Smith | 10 | 2 | 12 | 0 | 0 |
| 9/3 | Missouri | Michael Scherer | 10 | 0 | 10 | 1/1 | 0 |

SPECIAL TEAMS TACKLES

| Player | Total | UA/A | ко | Р | мо | YSU | BYU | ĸs | тт | тси | OSU | κu | ΤХ | ок | ISU | BU |
|-----------------|-------|------|----|---|-----|-----|-----|-----|----|-----|-----|----|----|----|-----|----|
| Marvin Gross | 3 | 2/1 | 3 | 0 | 0 | 1/1 | 0 | 1/0 | 0 | 0 | 0 | 0 | 0 | 0 | 0 | 0 |
| Nana Kyeremeh | 3 | 3/0 | 1 | 2 | 1/0 | 1/0 | 0 | 1/0 | 0 | 0 | 0 | 0 | 0 | 0 | 0 | 0 |
| Shane Commodore | 2 | 1/1 | 2 | 0 | 0 | 0/1 | 1/0 | 0 | 0 | 0 | 0 | 0 | 0 | 0 | 0 | 0 |
| David Long | 2 | 1/1 | 2 | 0 | 1/0 | 0 | 0/1 | 0 | 0 | 0 | 0 | 0 | 0 | 0 | 0 | 0 |
| Khairi Sharif | 2 | 2/0 | 2 | 0 | 1/0 | 1/0 | 0 | 0 | 0 | 0 | 0 | 0 | 0 | 0 | 0 | 0 |
| Jovanni Stewart | 2 | 2/0 | 2 | 0 | 0 | 0 | 2/0 | 0 | 0 | 0 | 0 | 0 | 0 | 0 | 0 | 0 |
| Elijah Wellman | 2 | 1/1 | 0 | 2 | 0 | 1/0 | 0/1 | 0 | 0 | 0 | 0 | 0 | 0 | 0 | 0 | 0 |
| Toyous Avery | 1 | 1/0 | 0 | 1 | 1/0 | 0 | 0 | 0 | 0 | 0 | 0 | 0 | 0 | 0 | 0 | 0 |
| Elijah Battle | 1 | 1/0 | 1 | 0 | 0 | 0 | 0 | 1/0 | 0 | 0 | 0 | 0 | 0 | 0 | 0 | 0 |
| Rasul Douglas | 1 | 0/1 | 1 | 0 | 0 | 0 | 0/1 | 0 | 0 | 0 | 0 | 0 | 0 | 0 | 0 | 0 |
| Shelton Gibson | 1 | 1/0 | 1 | 0 | 0 | 1/0 | 0 | 0 | 0 | 0 | 0 | 0 | 0 | 0 | 0 | 0 |
| Kennedy McKoy | 1 | 0/1 | 0 | 1 | 0 | 0 | 0/1 | 0 | 0 | 0 | 0 | 0 | 0 | 0 | 0 | 0 |
| Mike Molina | 1 | 1/0 | 1 | 0 | 0 | 0 | 0 | 1/0 | 0 | 0 | 0 | 0 | 0 | 0 | 0 | 0 |

THE LAST TIME

By The Mountaineers ... 30 Rushing Attempts: 31 by Andrew Buie at Texas/Oct. 6, 2012 **40 Rushing Attempts:** 40 by Quincy Wilson vs. Rutgers/Oct. 11, 2003 **100 Rushing Yards:** 104 by Justin Crawford vs. Kansas State/Oct. 1, 2016 200 Rushing Yards: 344 by Tavon Austin vs. Oklahoma/Nov. 17, 2012 300 Rushing Yards: 344 by Tavon Austin vs. Oklahoma/Nov. 17, 2012 **75-Yard Run (no touchdown):** 79 by Noel Devine at Louisville/Nov. 22, 2008 **75-Yard Touchdown Run:** 76 by Charles Sims vs. Iowa State/Nov. 30, 2013 50-Yard Run (no touchdown): 52 by Wendell Smallwood at Baylor/Oct. 17, 2015 50-Yard Touchdown Run: 50 by Skyler Howard at Oklahoma/Oct. 3, 2015 2 Rushing Touchdowns: 2 by Rushel Shell vs. BYU/Sept. 24, 2016 2 Rushing Touchdowns in Back-to-Back Games: 2 by Andrew Buie at Texas/ Oct. 6, 2012 and vs. Baylor/Sept. 29, 2012 3 Rushing Touchdowns: 3 by Charles Sims vs. Texas/Nov. 9, 2013 Double 100-Yard Rushers: 163 by Wendell Smallwood and 111 by Rushel Shell vs. Texas Tech/Nov. 7, 2015 Three 100-Yard Rushers: 129 by Skyler Howard, 115 by Wendell Smallwood and 108 by Rushel Shell at Kansas/Nov. 21, 2015 Double 200-Yard Rushers: by Pat White (220) and Steve Slaton (215) at Pitt/ Nov. 16, 2006 Two 100-Yard Rushers and Two 100-Yard Receivers: 123 by Wendell Smallwood and 110 by Rushel Shell and 123 by Kevin White and 109 by Jordan Thompson at Texas Tech/Oct. 11. 2014 30 Pass Completions: 31 by Skyler Howard vs. BYU/Sept. 24, 2016 20 Pass Completions: 24 by Skyler Howard vs. Kansas State/Oct. 1, 2016 15 Pass Completions: 24 by Skyler Howard vs. Kansas State/Oct. 1, 2016 Consecutive Completions: 21 by Geno Smith vs. Kansas/Dec. 1, 2012 60 Pass Attempts: 65 by Geno Smith vs. LSU/Sept. 24, 2011 50 Pass Attempts: 51 by Skyler Howard vs. Arizona State/Jan. 2, 2016 40 Pass Attempts: 41 by Skyler Howard vs. Kansas State/Oct. 1, 2016 35 Pass Attempts: 41 by Skyler Howard vs. Kansas State/Oct. 1, 2016 30 Pass Attempts: 41 by Skyler Howard vs. Kansas State/Oct. 1, 2016 3 Touchdown Passes: 5 by Skyler Howard vs. Youngstown State/Sept. 10, 2016 4 Touchdown Passes: 5 by Skyler Howard vs. Youngstown State/Sept. 10, 2016 5 Touchdown Passes: 5 by Skyler Howard vs. Youngstown State/Sept. 10, 2016 6 Touchdown Passes: 8 by Geno Smith vs. Baylor/Sept. 29, 2012 300 Yards Passing: 332 by Skyler Howard vs. BYU/Sept. 24, 2016 **400 Yards Passing:** 532 by Skyler Howard vs. Arizona State/Jan. 2, 2016 **500 Yards Passing:** 532 by Skyler Howard vs. Arizona State/Jan. 2, 2016 600 Yards Passing: 656 by Geno Smith vs. Baylor/Sept. 29, 2012 100 Yards Rushing and Passing: by Skyler Howard (129/133) at Kansas/ Nov 21 2015 200 Yards Rushing and Passing: by Pat White (220/204) at Pitt/Nov. 16, 2006 100 Yards Rushing and Receiving: by Steve Slaton (215/130) at Pitt/Nov. 16, 2006 300 Yards Total Offense: 359 by Skyler Howard vs. BYU/Sept 24, 2016 400 Yards Total Offense: 439 by Skyler Howard vs. Youngstown State/Sept 10, 2016 500 Yards Total Offense: 555 by Skyler Howard vs. Arizona State/Jan. 2, 2016 600 Yards Total Offense: 687 by Geno Smith vs. Baylor/Sept. 29, 2012 **15 Receptions:** 16 by Kevin White at Texas/Nov. 8, 2014 **9 Receptions:** 16 by Kevin White at Texas/Nov. 8, 2014 4 Touchdown Receptions: 4 by Stedman Bailey vs. Oklahoma/Nov. 17, 2012 3 Touchdown Receptions: 4 by Stedman Bailey vs. Oklahoma/Nov. 17, 2012 2 Touchdown Receptions: 2 by Shelton Gibson vs. Youngstown State/Sept. 10, 2016 Two Players with 2 Touchdown Receptions: 5 by Stedman Bailey and 2 by Tavon Austin vs. Baylor/Sept. 29, 2012 Double 100-Yard Receivers: 143 by Shelton Gibson and 116 by Ka'Raun White vs. Arizona State/ Jan. 2, 2016 Three 100-Yard Receivers: 303 by Stedman Bailey, 215 by Tavon Austin and 114 by J.D. Woods vs. Baylor/Sept. 29, 2012 100 Yards Receiving: 104 by Shelton Gibson vs. Kansas State/Oct. 1, 2016 150 Yards Receiving: 171 by Shelton Gibson vs. Youngstown State/Sept. 10, 2016 200 Yards Receiving: 216 by Kevin White at Maryland/Sept. 13, 2014 75-Yard Touchdown Reception: 79 by Mario Alford from Clint Trickett at Oklahoma State/Oct. 25, 2014 50-Yard Touchdown Reception: 57 by Shelton Gibson from Skyler Howard vs. Youngstown State/Sept. 10, 2016 50-Yard Reception (no touchdown): 52 by Shelton Gibson from Skyler Howard vs. Kansas State/Oct. 1, 2016 Rushing and Receiving Touchdown: by Charles Sims at TCU/Nov. 2, 2013

2 Rushing and 2 Receiving Touchdowns: by Ghales Ghales



ChristianBROWN





Returned Opening Kick for a Touchdown: 98 yards by Tavon Austin vs. UConn/ Oct. 24, 2009 Punt Return For Touchdown: 76 yards by Tavon Austin vs. TCU/Nov. 3, 2012 Punt Blocked and Returned For Touchdown: 1 yard by Thandi Smith (blocked, picked up and returned) at Rutgers/Oct. 8, 2005 Punt Blocked: by Jarrod Harper at Maryland/Sept. 13, 2014 Punt Blocked For Touchdown: Blocked by Jerry White and recovered by Joe Hunter vs. UCF/Nov. 1, 2003 Punt Blocked For Safety: by Jarrod Harper at Maryland/Sept. 13, 2014 Interception Return For Touchdown: 54 yards by Rasul Douglas vs. BYU/Sept. 24, 2016 Interception Return For Touchdown by a Defensive Lineman: 19 yards by Keilen Dykes at Syracuse/Oct. 6, 2007 Two Interceptions Returned for Touchdown: by Shawn Hackett (41) and Grant Wiley (22) vs. Boston College/Sept. 2, 2000 50-Yard Field Goal: 51 by Josh Lambert at TCU/Oct. 29, 2015 Field Goal Blocked: by Kyle Rose vs. Kansas State/Nov. 20, 2014 Missed an Extra Point: by Josh Lambert at Kansas State/Oct. 26, 2013 Two Interceptions in a Game: 3 by Karl Joseph vs. Georgia Southern/Sept. 5, 2015 Three Interceptions in a Game: 3 by Karl Joseph vs. Georgia Southern/Sept. 5, 2015 Three Interceptions in a Quarter: 3 by Karl Joseph vs. Georgia Southern/Sept. 5, 2015 Four Interceptions in a Game: 4 by Mike Slater vs. Kentucky/Nov. 1, 1969 Intercepted Fumble Returned For Touchdown: no instance yet found Fumble Returned For Touchdown: 42 yards by Jared Barber vs. Texas/ Nov. 14, 2014 Fumble Recovered For Touchdown: 0 yards by Karl Joseph at Baylor/ Oct. 4, 2013 Two-Point Conversion By Rush: Tavon Austin at Iowa State/Nov. 23, 2012 Two-Point Conversion By Pass: Jock Sanders from Geno Smith at Marshall/ Sept. 10. 2010 Defensive Extra Point: Matt Taffoni interception return at Pitt/Oct. 15, 1994 Extra Point Blocked: by Rick Sherrod at Maryland/Sept. 29, 2001 Team Gained 300 Yards Rushing: 426 at Kansas/Nov. 21, 2015 Team Gained 400 Yards Rushing: 426 at Kansas/Nov. 21, 2015 Team Gained 500 Yards Rushing: 517 vs. Connecticut/Nov. 24, 2007 Team Failed To Gain 100 Yards Rushing: 28 vs. Alabama/Aug. 30, 2014 Team Failed To Gain 50 Yards Rushing: 28 vs. Alabama/Aug. 30, 2014 Team Gained 300 Yards Passing: 332 vs. BYU/Sept. 24, 2016 Team Gained 400 Yards Passing: 532 vs. Arizona State/Jan. 2, 2016 Team Gained 500 Yards Passing: 532 vs. Arizona State/Jan. 2, 2016 Team Failed To Gain 100 Yards Passing: 62 vs. Maryland/Sept. 21, 2012 Team Gained 500 Yards Total Offense: 624 vs. Youngstown State/Sept. 10, 2016 Team Gained 600 Yards Total Offense: 624 vs. Youngstown State/Sept. 10, 2016 Team Gained 700 Yards Total Offense: 778 vs. Oklahoma/Nov. 17, 2012 Team Gained 800 Yards Total Offense: 807 vs. Baylor/Sept. 29, 2012 Team Failed To Gain 200 Yards Total Offense: 175 vs. Maryland/Sept. 21, 2013 Drive of 99 Yards: 99 yards on 12 plays in fourth quarter against BYU/Sept. 24, 2016 Team Failed To Get A First Down: no instance yet found Team Failed To Get A Rushing First Down: vs. Texas Western/Nov. 25, 1950 Team Failed To Get A Passing First Down: vs. South Carolina/Dec. 30, 1969 Team Failed to Get a Third Down Conversion: vs. Syracuse (0/10)/Dec. 29, 2012 Team Had Six Turnovers: two interceptions, four fumbles vs. Maryland/Sept. 21, 2013 Team Had Five Turnovers: three interceptions, two fumbles at Oklahoma/Oct. 3, 2015 Successful Fake Punt: 13-yard run by Nick O'Toole vs. Maryland/Sept. 26, 2015 Scored 70+ Points: 70 vs. Baylor/Sept. 29, 2012 Scored 60+ Points: 70 vs. Baylor/Sept. 29, 2012 Scored 50+ Points: 54 vs. Towson/Sept. 6, 2014 Scored 40+ Points: 43 vs. Arizona State/Jan. 2, 2016 Scored 30+ Points: 35 vs. BYU/Sept. 24, 2016 Scored 40+ points in a Half: 42 at Kansas/Nov. 21, 2015 Scored 30+ points in a Half: 42 at Kansas/Nov. 21, 2015 Scored 0 points in a Half: 0 vs. Maryland/Sept. 21, 2013 Scored 0 points in a Half at Home: 0 vs. Louisville/Oct 15, 2005 Scored 30+ points in a Quarter: 35 vs. Clemson (2nd)/Jan. 4, 2012 Shutout Recorded: 49-0 at Kansas/Nov. 21, 2015 Forced Four Turnovers in a Game: 4 vs. BYU/Sept. 24, 2016 Forced Five Turnovers in a Game: 5 vs. Texas/Nov. 14, 2015 Forced Six Turnovers in a Game: 6 vs. Maryland/Sept. 26, 2015 Forced Eight Turnovers in a Game: 8 vs. Rutgers/Nov. 3, 2001 Safety Scored: Kyle Rose tackled Mason Rudolph of Oklahoma State in the end zone /Oct. 10, 2015 Two Safeties Scored: at Syracuse/Sept. 25, 2000 Played An Overtime Game: L/26-33 (OT) vs. Oklahoma State/Oct. 10, 2015 Played back-to-back Overtime Games: L 47-40 (1OT) vs. Texas/Nov. 9, 2013; W 30-27 (1OT) at TCU/Nov. 2, 2013



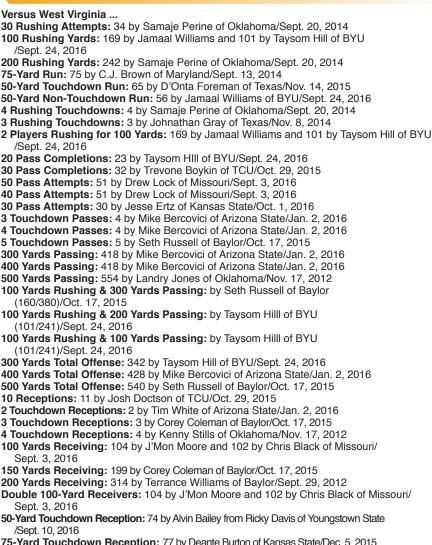
SeanWALTERS



AdamSHULER II

Won Game Without An Offensive TD: at Syracuse/Sept. 5, 2005 Won Game Without a Rushing TD: vs. Youngstown State/Sept. 10, 2016

THE LAST TIME



- 75-Yard Touchdown Reception: 77 by Deante Burton of Kansas State/Dec. 5, 2015
- 50-Yard Reception (no touchdown): 50 by Corey Coleman of Baylor/Oct. 17, 2015 Rushing and Receiving Touchdown: 1 rushing & 1 receiving by Aaron Wimberly of Iowa State/Nov. 29, 2014
- Passing and Rushing Touchdown: by Kody Cook of Kansas State/Dec. 5, 2015 Passing and Receiving Touchdown: by Trevor Knight of Oklahoma/
- Sept. 20, 2014

Kickoff Return For Touchdown: 97 vards Morgan Burns of Kansas State/Dec. 5, 2015 Opening Kickoff Return for Touchdown: 100 yards by Mardy Gilyard of Cincinnati/Nov. 8, 2008

- Punt Return For Touchdown: 43 yards by Tyler Lockett of Kansas State/ Nov. 20, 2014
- 2 Players Return Punts For Touchdown: by DeJuan Tribble (41) and Will Blackmon (71) of Boston College/Nov. 13, 2004
- Punt Blocked: blocked by Morgan Burns of Kansas State/Dec. 5, 2015
- Punt Blocked/Recovered in End Zone For Touchdown: blocked by Alex Lewis and recovered in end zone by Kareem Timbers of Wisconsin/ Aug 30 2003
- Punt Blocked/Returned For Touchdown: blocked by Marcus Gildersleeve and returned 17 yards by Ricky Hall of Virginia Tech/ Oct. 31, 1998
- Interception Return For Touchdown: 28 yards by A.J. Hendy of Maryland/ Sept. 21, 2013
- 50-Yard Field Goal: 57 by Jaden Oberkrom of TCU/Oct. 29, 2014 Field Goal Blocked: by Brandon Stewart of Kansas/Nov. 21, 2015



JarrodHARPER



Kennedy MCKOY





Blocked Field Goal Returned For Touchdown: 82 yards by Andrew Johnson of Louisville/Nov. 5, 2011

Intercepted Fumble Returned For Touchdown: 75 yards by Tim Quense of Pitt/Oct. 1, 1983

Fumble Recovered/Returned For Touchdown: 41 yards by Jordan Thomas of Oklahoma/Oct. 3, 2015

Two-Point Conversion By Rush: by Davin Meggett of Maryland/ Sept. 17, 2011

Two-Point Conversion By Pass: by E.J. Bibbs from Grant Rohach of Iowa State/Nov. 30, 2013

Defensive Extra Point: Tim White of Arizona State returned a blocked extra point 98 yards for a two-point conversion/Jan. 2, 2016

Extra Point Blocked: by Ishmael Murphy-Richardson of Arizona State/Jan. 2, 2016 Punt Blocked For Safety: by Chris Nofoaiga of Idaho/Oct. 7, 2000 Team Gained 400 Yards Rushing: 468 by Baylor/Oct. 4, 2013

Team Gained 300 Yards Rushing: 304 by Baylor/Oct. 17, 2015

Team Gained 200 Yards Rushing: 280 by BYU/Sept. 24, 2016

Team Failed To Gain 100 Yards Rushing: 98 at Kansas State/Dec. 5, 2015 Team Finished With Negative Rushing Yards: Minus-10 by Maryland/ Sept. 18, 2010

Team Gained 300 Yards Passing: 418 by Arizona State/Jan. 2, 2016

Team Gained 400 Yards Passing: 418 by Arizona State/Jan. 2, 2016

Team Failed To Gain 100 Yards Passing: 29 by Georgia Southern/Sept. 5, 2015

Team Failed To Gain 50 Yards Passing: 29 by Georgia Southern/Sept. 5, 2015

- Team Gained 500 Yards Total Offense: 521 by BYU/Sept. 24, 2016
- Team Gained 600 Yards Total Offense: 616 by TCU/Oct. 29, 2015
- Team Gained 700 Yards Total Offense: 872 by Baylor/Oct. 5, 2013
- Team Gained 800 Yards Total Offense: 872 by Baylor/Oct. 5, 2013
- Team Failed To Gain 250 Yards Total Offense: 221 at Kansas/Nov. 21, 2015
- Team Failed To Gain 200 Yards Total Offense: 176 by Kansas/Oct. 4, 2014
- Team Failed To Gain 100 Yards Total Offense: 90 by Rutgers/

Oct. 12, 2002 Team Finished with 35 or more First Downs: 35 by TCU/Oct. 29, 2015

Team Finished with 30 or more First Downs: 35 by TCU/Oct. 29, 2015

Team Failed To Get A First Down: no instance yet found Team Failed To Get A Rushing First Down: by Western Michigan/

Sept. 7, 1996

Team Failed To Get A Passing First Down: by Pitt/Oct. 10, 1981

Successful Fake Punt: by Kirby Van Der Kamp of Iowa State/Nov. 30, 2012

Team Scored 70+ Points: 73 by Baylor/Oct. 5, 2013

Team Scored 60+ Points: 62 by Baylor/Oct. 17, 2015 Team Scored 50+ Points: 62 by Baylor/Oct. 17, 2015

Team Scored 40+ Points: 42 by Arizona State/Jan. 2, 2016

Team Scored 30+ Points: 32 by BYU/Sept. 24, 2016

Shutout Recorded: 37-0 by Maryland/Sept. 21, 2013

Safety Scored: When WVU's Clint Trickett was sacked in the end zone by Texas' Cedric Reed/Nov. 8, 2014

Two Safeties Scored: When WVU's Geno Smith was tackled in the end zone by Syracuse's Cameron Lynch and Siriki Diabate, and when Smith was called for intentional grounding when he was being tackled by Brandon Sharpe/Dec. 29, 2012



BillyKINNEY



MikeMOLINA

2016 MOUNTAINEER ROSTER

| No. | Name | Pos. | Ht. | Wt. | CI. | Exp. | Hometown/High School/Previous College |
|----------|--------------------|-------|-------------|------------|-------|------|---|
| 1 | Antonio Crawford | CB | 5-10 | 185 | r-Sr. | RS | Tampa, Fla./H.B. Plant/Miami |
| 1 | Shelton Gibson | WR | 6-0 | 198 | r-Jr. | 2vl | Cleveland, Ohio/Cleveland Heights |
| 2 | Jeremy Tyler | S | 5-11 | 207 | Sr. | 3vl | Lithonia, Ga./Martin Luther King |
| 2 | Ka'Raun White | WR | 6-1 | 200 | r-Jr. | 1vl | Macungie, Pa./Lackawanna College/Emmaus |
| 3 | Al-Rasheed Benton | LB | 6-1 | 237 | r-Jr. | 2vl | Newark, N.J./Shabazz |
| 3 | Skyler Howard | QB | 6-0 | 210 | Sr. | 2vl | Fort Worth, Texas/Brewer/Riverside City College |
| 4 | Kennedy McKoy | RB | 6-0 | 204 | Fr. | HS | Lexington, N.C./North Davidson |
| 5 | Jovon Durante | WR | 6-0 | 172 | So. | 1vl | Hollywood, Fla./Miramar |
| 5 | Xavier Preston | LB | 6-2 | 240 | Jr. | 2vl | Stuart, Fla./Jensen Beach |
| 6 | Dravon Askew-Henry | S | 5-11 | 200 | Jr. | 2vl | Aliquippa, Pa./Aliquippa |
| 6 | Daikiel Shorts Jr. | WR | 6-1 | 202 | Sr. | 3vl | Clayton, N.J./Eastern Christian |
| 7 | Khairi Sharif | S | 5-8 | 184 | r-Sr. | 1vl | Houston, Texas/Bellaire/Cisco JC |
| 7 | Brendan Ferns | LB | 6-2 | 228 | Fr. | HS | St. Clairsville, Ohio/St. Clairsville |
| 7 | Rushel Shell | RB | 5-10 | 225 | r-Sr. | 2vl | Hopewell, Pa./Hopewell/Pitt |
| 8 | Marcus Simms | WR | 6-1 | 202 | Fr. | HS | |
| | | S | 6-3 | 202 | Jr. | JC | Sandy Spring, Md./Sherwood |
| 8 | Kyzir White | | | | | HS | Macungie, Pa./Emmaus/Lackawanna College |
| 9 | Steven Smothers | WR | 5-9 | 158 | Fr. | | Baltimore, Md./Franklin |
| 9 | Jovanni Stewart | S | 5-8 | 195 | Fr. | HS | Katy, Texas/Katy |
| 10 | Cody Saunders | QB | 6-1 | 210 | Fr. | HS | Panama City Beach, Fla./Arnold |
| 10 | Dylan Tonkery | S | 6-0 | 208 | Fr. | HS | Bridgeport, W.Va./Bridgeport |
| 11 | Chris Chugunov | QB | 6-1 | 206 | r-Fr. | RS | Skillman, N.J./Montgomery |
| 11 | David Long | LB | 5-11 | 223 | r-Fr. | RS | Cincinnati, Ohio/Winton Woods |
| 12 | Gary Jennings | WR | 6-2 | 203 | So. | 1vl | Stafford, Va./Colonial Forge |
| 13 | Will Grier | QB | 6-1 | 212 | r-So. | TR | Davidson, N.C./Davidson Day School/Florida |
| 13 | Rasul Douglas | CB | 6-2 | 203 | r-Sr. | 1vl | East Orange, N.J./ East Orange/Nassau CC |
| 14 | Nana Kyeremeh | CB | 5-10 | 191 | r-Sr. | 2vl | Worthington, Ohio/Thomas Worthington |
| 15 | Billy Kinney | K/P | 6-4 | 213 | r-So. | SQ | Morgantown, W.Va./University |
| 15 | Kody Shearer | S | 5-9 | 163 | Fr. | HS | Morgantown, W.Va./Morgantown |
| 16 | Toyous Avery | S | 5-10 | 200 | r-So. | HS | Covington, Ga./Newton/Coffeyville CC |
| 16 | William Crest Jr. | QB/RB | 6-1 | 214 | r-So. | 1vl | Baltimore, Md./Dunbar |
| 17 | Mitch Chugunov | WR | 6-0 | 168 | Fr. | HS | Skillman, N.J./Montgomery |
| 18 | Marvin Gross Jr. | S | 6-3 | 195 | r-Jr. | 2vl | Baltimore, Md./Dunbar |
| 18 | Chase Ridley | WR | 5-8 | 142 | Fr. | HS | Charlotte, N.C./Stone Bridge (Va.) |
| 19 | Elijah Battle | CB | 5-11 | 189 | Jr. | HS | Linden, N.J./Barringer/Dodge City CC |
| 19 | Evan Staley | К | 6-0 | 177 | Fr. | HS | Romney, W.Va./Hampshire |
| 20 | Elijah Drummond | TE/FB | 6-0 | 220 | Fr. | HS | Bridgeport, W.Va./Bridgeport |
| 20 | Jacquez Adams | CB | 5-10 | 166 | Fr. | HS | Reisterstown, Md./Milford Academy |
| 22 | Jarrod Harper | S | 6-0 | 210 | r-Sr. | 3vl | Frostburg, Md./Mountain Ridge |
| 23 | Jordan Adams | CB | 5-11 | 176 | r-Fr. | RS | Reisterstown, Md./Franklin |
| 23 | Jashawn Banks | RB | 5-10 | 206 | Fr. | TR | Ashburn, Va./Broad Run/Fork Union |
| 24 | Zayvion Lawson | RB | 5-8 | 189 | Fr. | HS | Lewisburg, W.Va./Greenbrier East |
| 24 | Maurice Fleming | CB | 5-11 | 203 | r-Sr. | JC | Chicago, III./Currie Metropolitan/Iowa |
| 25 | Justin Crawford | RB | 5-11 | 198 | Jr. | JC | Columbus, Ga./Hardaway/Northwest Mississippi CC |
| 26 | Conner Watts | WR | 5-10 | 206 | Fr. | HS | Hurricane, W.Va./Hurricane |
| 26 | Deamonte Lindsay | S | 6-2 | 197 | r-Fr. | RS | Martinsburg, W.Va./Martinsburg |
| 27 | Chris Parry | WR | 5-9 | 182 | r-So. | SQ | Niles, Ohio/Niles |
| 27 | Sean Walters | LB | 6-2 | 227 | r-Sr. | 2vl | Hollywood, Fla./Hallandale |
| 28 | Elijah Wellman | TE/FB | 6-1 | 240 | r-Jr. | 2vl | Huntington, W.Va./Spring Valley |
| 28 | Jake Long | CB | 5-11 | 185 | Fr. | HS | Columbus, Ohio/Hamilton Township |
| 29 | Sean Mahone | СВ | 5-11 | 202 | Fr. | HS | Liberty Township, Ohio/Lakota West |
| 30 | Druw Bowen | WR | 6-2 | 217 | Fr. | HS | Charleston, W.Va./George Washington |
| 30 | Justin Arndt | LB | 5-11 | 214 | r-Sr. | 3vl | Martinsburg, W.Va./Martinsburg |
| 31 | Zach Sandwisch | LB | 6-2 | 222 | Fr. | HS | Woodville, Ohio/Central Catholic |
| 32 | Dante Bonamico | S | 5-8 | 180 | Fr. | HS | Bridgeport, W.Va./Bridgeport |
| 32 | Martell Pettaway | RB | 5-10 | 203 | Fr. | HS | Detroit, Mich./Martin Luther King |
| 33 | Brandan Rivers | S | 6-0 | 185 | r-So. | SQ | Hubbard, Ohio/Hubbard |
| 33 34 | Shea Campbell | LB | 6-0 | 226 | r-Fr. | RS | Morgantown, W.Va./Morgantown |
| 34 35 | Brady Watson | RB | 6-0 5-7 | 220 | r-Fr. | RS | Ridgeley, W.Va./Frankfort |
| 36 | Carter Walburn | LB | 5-7 6-1 | 204 217 | Fr. | HS | Martinsburg, W.Va./Martinsburg |
| | Kevin Williams | CB | 5-11 | 217 196 | r-Fr. | RS | |
| 37 | Shane Commodore | S | 5-11 6-0 | 196 207 | | SQ | Pompano Beach, Fla./Blanche Ely |
| 38 | Share Commouore | 3 | 0-0 | 201 | r-Jr. | 20 | Morgantown, W.Va./Morgantown |

2016 MOUNTAINEER ROSTER

| | LOIO MOONTAINLLK KOO | | | | | | |
|----------|-------------------------------|----------|-------------|------------|--------------|-----------|---|
| No. | Name | Pos. | Ht. | Wt. | CI. | Exp. | Hometown/High School/Previous College |
| 39 | Mark Shaver | S | 5-10 | 195 | r-Jr. | RS | Huntington, W.Va./Huntington/Marshall |
| 40 | Mike Daniels | CB | 5-10 | 205 | Jr. | JC | Miami, Fla./South Dade/Globe Tech CC |
| 41 | Osman Kamara | S | 6-0 | 197 | Fr. | HS | Harrisburg, Pa./Bishop McDevitt |
| 41 | Alex Brooks | TE/FB | 5-11 | 235 | r-Jr. | SQ | Cleveland, Ohio/Mayfield |
| 42 | Logan Thimons | LB | 6-1 | 235 | Fr. | HS | Sarver, Pa./Freeport Area |
| 43 | Luke Williams | LB | 6-0 | 222 | Fr. | HS | Parkersburg, W.Va./Parkersburg South |
| 43 | R.C. Brunstetter | LS | 6-3 | 235 | r-So. | RS | Mocksville, N.C./Davie |
| 44 | Hodari Christian II | LB | 6-0 | 225 | r-Jr. | SQ | McKeesport, Pa./McKeesport |
| 45 | Adam Hensley | LB | 6-2 | 225 | Fr. | HS | Centerville, Ohio/Centerville |
| 46 | Reese Donahue | DL | 6-4 | 260 | Fr. | HS | Ona, W.Va./Cabell Midland |
| 47 | Michael Ferns | TE/FB | 6-2 | 245 | r-So. | RS | St. Clairsville, Ohio/Michigan |
| 47 | Jonah Campbell | LB | 6-0 | 235 | Fr. | HS | Morgantown, W.Va./Morgantown |
| 48 | Mike Molina | K | 5-8 | 180 | r-Jr. | SQ | Hurricane, W.Va./Hurricane |
| 49 | Darrien Howard | DL | 6-1 | 300 | Sr. | 3vl | Dayton, Ohio/Chaminade-Julienne |
| 50 | Troy Lilly | LB | 6-0 | 220 | r-Fr. | RS | Beckley, W.Va./Woodrow Wilson |
| 51 | Kyle Poland | LS | 6-1 | 230 | Fr. | HS | Morgantown, W.Va./Morgantown |
| 52 | Max Chefren | LB | 6-1 | 215 | r-Fr. | RS | Parkersburg, W.Va./Parkersburg |
| 52 | Nick Meadows | LS | 5-11 | 236 | r-Jr. | SQ | Williamstown, W.Va./Williamstown |
| 53 | Colton McKivitz | OL | 6-7 | 304 | r-Fr. | RS | Jacobsburg, Ohio/Union Local |
| 54 | Ja'HShaun Seider | OL | 6-3 | 287 | r-Fr. | RS | Belle Glade, Fla./Glades Central |
| 55 | Yodny Cajuste | OL | 6-5 | 304 | r-So. | 1vl | Miami, Fla./Miramar |
| 56 | Grant Lingafelter | OL | 6-6 | 308 | r-Jr. | 1vl | Chagrin Falls, Ohio/Chagrin Falls |
| 57 | Adam Pankey | OL | 6-5 | 316 | r-Sr. | 3vl | Hamilton, Ohio/Hamilton |
| 59 | Jonathan Szymczek | DL | 6-2 | 215 | Fr. | HS | Erie, Pa./Cathedral Prep |
| 61 62 | Zach Davis | OL | 6-2 | 299 | Fr. | HS | St. Mary's, W.Va./St. Mary's |
| 62 | Kyle Bosch | OL DL | 6-5 5-11 | 304 | r-Jr. Fr. | 1vl HS | St. Charles, III./St. Francis/Michigan |
| 63 65 | Kyle Ayers | OL | 6-4 | 301 296 | r-Sr. | | Beckley, W.Va./Woodrow Wilson |
| 65 67 | Tyler Orlosky Alec Shriner | DL | 6-4 6-4 | 290 300 | r-Sr. | 3vl RS | Cleveland, Ohio/St. Edward Oviedo, Fla./Oviedo |
| 68 | Dontae Angus | OL | 6-6 | 328 | r-So. | SQ | Philadelphia, Pa./Martin Luther King |
| 69 | Brendan Willis | OL | 6-3 | 282 | r-Jr. | SQ | Centreville, Va./Centreville |
| 70 | D.J. Carozza | DL | 5-11 | 305 | r-Jr. | SQ | Parkersburg, W.Va./Parkersburg |
| 70 | Tony Matteo | OL | 6-4 | 302 | r-Sr. | 2vl | Clinton, Ohio/Manchester |
| 73 | Josh Sills | OL | 6-5 | 316 | Fr. | HS | Byesville, Ohio/Meadowbrook |
| 74 | Sylvester Townes | OL | 6-6 | 310 | r-Sr. | SQ | Memphis, Tenn./Germantown/Coahoma CC |
| 76 | Chase Behrndt | DL | 6-4 | 308 | Fr. | HS | Wildwood, Mo./Lafayette |
| 77 | Marcell Lazard | OL | 6-6 | 306 | r-Jr. | 1vl | Bloomfield, N.J./Bloomfield |
| 78 | Jacob Buccigossi | OL | 6-3 | 294 | Fr. | HS | Pittsburgh, Pa./North Hills |
| 79 | Matt Jones | OL | 6-3 | 316 | r-Fr. | RS | Hubbard, Ohio/Hubbard |
| 80 | Jonn Young | K/P | 6-0 | 202 | Fr. | HS | Advance, N.C./Davie |
| 81 | 0 | TE/FB | 6-4 | 261 | r-So. | JC | Martinsburg, W.Va./Musselman/Lackawanna College |
| 82 | Devonte Mathis | WR | 6-1 | 221 | r-Sr. | 2vl | Miami, Fla./Miramar |
| 83 | Seth Aungst | WR | 6-2 | 200 | Fr. | HS | Hollidaysburg, Pa./Hollidaysburgz |
| 84 | Matt Bezjak | TE/FB | 6-5 | 245 | Fr. | HS | Loveland, Ohio/Loveland |
| 85 | Ricky Rogers | WR | 6-1 | 203 | r-So. | SQ | Monroeville, Pa./Gateway |
| 86 | Josh Lambert | К | 5-11 | 203 | r-Sr. | 3vl | Garland, Texas/Garland |
| 86 | Nick Davisson | WR | 5-9 | 148 | Fr. | HS | Fairmont, W.Va./Fairmont Senior |
| 87 | Stone Wolfley | TE/FB | 6-4 | 252 | r-Fr. | RS | Morgantown, W.Va./Morgantown |
| 88 | Adam Shuler II | DL | 6-4 | 267 | r-Fr. | RS | Longwood, Fla./Lyman |
| 89 | Rob Dowdy | OL | 6-5 | 296 | r-Fr. | RS | Westerville, Ohio/Westerville South |
| 90 | Matt Vucelik | TE/FB | 5-11 | 221 | r-Fr. | RS | McMechen, W.Va./Bishop Donahue |
| 91 | Nate Green | TE/FB | 6-4 | 257 | Fr. | HS | Wellsburg, W.Va./Brooke |
| 92 | Jon Lewis | DL | 6-3 | 270 | r-Jr. | SQ | Morgantown, W.Va./University |
| 93 | John Groh | DL | 6-2 | 240 | r-Fr. | RS | Lebanon, Pa./Lebanon Catholic |
| 95 | Christian Brown | DL | 6-2 | 305 | r-Sr. | 3vl | Fort Myers, Fla./Bridgeton |
| 96 | Jaleel Fields | DL | 6-1 | 295 | r-So. | SQ | Aliquippa, Pa./Aliquippa |
| 97 | Noble Nwachukwu | DL | 6-2 | 275 | r-Sr. | 3vl | Wylie, Texas/Wylie |
| 98 | Jeffery Pooler | DL | 6-2 | 284 | Fr. | HS | Dayton, Ohio/Dunbar |
| 99 | Xavier Pegues | DL | 6-2 | 280 | r-Jr. | RS | Oxford, Miss./ Oxford/Itawamba CC |
| | | | | | | | |

37





WEST VIRGINIA'S 20-YARD PLAYS IN 2016

OFFENSE

| 57/TD | Gibson pass from Howard (YSU) |
|-------|--|
| | Gibson pass from Howard (YSU) |
| | White pass from Howard (YSU |
| | Gibson pass from Howard (Kansas State) |
| 51 | Gibson pass from Howard (BYU) |
| 46 | Gibson pass from Howard (Kansas State) |
| 45 | Gibson pass from Howard (YSU) |
| 35 | Gibson pass from Howard (BYU) |
| | Gibson pass from Howard (BYU) |
| | Shorts pass from Howard (Kansas State) |
| | J. Crawford rush (Missouri |
| | Shorts pass from Howard (Missouri) |
| | Gibson pass from Howard (BYU) |
| | White pass from Howard (Missouri) |
| | Shorts pass from Howard (Missouri) |
| | Shell rush (Missouri) |
| | Shell pass from Howard (Missouri) |
| | Shorts pass from Howard (YSU) |
| | McKoy rush (YSU) |
| 21 | Shell rush (YSU) |
| | McKoy pass from Howard (YSU) |
| | Crawford rush (BYU) |
| | Crawford rush (Kansas State) Howard rush (Missouri) |
| | |
| | |
| | |
| 20 | |
| | |

DEFENSE

SPECIAL TEAMS

| 37/FG | Lambert field goal (Kansas State) |
|-------|-----------------------------------|
| 36 | Gibson kickoff return (BYU) |
| 34 | Gibson kickoff return (Missouri) |
| 33/FG | |
| 32/FG | |
| 30 | Gibson kickoff return (Missouri) |
| 30 | Gibson kickoff return (BYU) |
| 26/FG | |
| 21/FG | |
| 21 | Jennings kickoff return (YSU) |
| | Gibson kickoff return (BYU) |
| | |



WEST VIRGINIA OPPONENT'S 20-YARD PLAYS IN 2016

OFFENSE

| 74/TD | Bailey pass from Davis (YSU) |
|-------|--------------------------------------|
| | Williams rush (BYU) |
| 42 | Moore pass from Lock (Missouri) |
| 37 | Burton pass from Ertz (Kansas State) |
| 29 | Kurtz pass from Hill (BYU) |
| 27 | Hill rush (BYU) |
| 26 | Black pass from Lock (Missouri) |
| 26 | Heath pass from Ertz (Kansas State) |
| 25 | Black pass from Lock (Missouri) |
| 25 | Juergens pass from Hill (BYU) |
| 23 | Kurtz pass from Hill (BYU) |
| | Collins pass from Lock (Missouri) |
| 22 | Scott pass from Davis (YSU) |
| 21 | Zanders rush (Missouri) |
| 21 | Scott pass from Davis (YSU) |
| 21/TD | Juergens pass from Hill (BYU) |
| 20 | Ertz rush (Kansas State) |
| | |

DEFENSE

SPECIAL TEAMS

| 58 | Pringle kickoff return (Kansas State) |
|-------|---------------------------------------|
| 50 | Aleva kickoff return (BYU) |
| 41 | Hadley kickoff return (BYU) |
| 39 | |
| 37/FG | McCrane field goal (Kansas State) |
| 31/FG | |
| 30 | Pringle kickoff return (Kansas State) |
| 25 | |
| 25/FG | Almond field goal (BYU) |
| 24/FG | McCann field goal (Missouri) |
| 24 | Bailey kickoff return (YSU) |
| 23 | Ross kickoff return (Missouri) |
| | Almond field goal (BYU) |
| 22/FG | |
| 21 | Crockett kickoff return (Missouri) |
| | |



WEST VIRGINIA'S 2016 SCORING DRIVES

| Opponent | Plavs | Yds | Time | Result |
|--------------|-------|-----|------|--------------------------------|
| Missouri | 11 | 60 | 4:59 | Molina 19 FG |
| Missouri | 9 | 88 | 2:50 | Shell 23 rush |
| Missouri | 10 | 67 | 3:25 | Molina 26 FG |
| Missouri | 8 | 70 | 2:19 | J. Crawford 1 rush |
| Missouri | 12 | 67 | 4:41 | Molina 21 FG |
| Missouri | 9 | 60 | 3:21 | Molina 33 FG |
| YSU | 8 | 80 | 2:43 | White 53 pass from Howard |
| YSU | 6 | 86 | 2:09 | Gibson 54 pass from Howard |
| YSU | 9 | 86 | 3:05 | Shorts 11 pass from Howard |
| YSU | 14 | 65 | 4:42 | Molina 32 FG |
| YSU | 1 | 57 | 0:09 | Gibson 57 pass from Howard |
| YSU | 7 | 75 | 3:07 | McKov 21 pass from Howard |
| BYU | 13 | 88 | 5:38 | Shell 6 rush |
| BYU | 12 | 86 | 4:27 | Shell 2 rush |
| BYU | 0 | 0 | 0:00 | Douglas 54 interception return |
| BYU | 4 | 59 | 1:30 | Howard 5 rush |
| BYU | 12 | 99 | 4:18 | Shorts 9 pass from Howard |
| Kansas State | 9 | 55 | 3:36 | Lambert 37 FG |
| Kansas State | 8 | 73 | 3:08 | Crawford 1 rush |
| Kansas State | 9 | 57 | 2:07 | Durante 7 pass from Howard |



WEST VIRGINIA OPPONENT'S 2016 SCORING DRIVES

| Opponent | Plavs | Yds | Time | Result |
|--------------|-------|-----|------|---------------------------------|
| Missouri | 9 | 68 | 2:30 | McCann 24 FG |
| Missouri | 10 | 80 | 2:01 | Black 8 pass from Lock |
| YSU | 9 | 72 | 4:21 | Ruiz 1 rush |
| YSU | 3 | 80 | 1:17 | Bailev 74 pass from Davis |
| YSU | 9 | 57 | 3:18 | Hosick 15 rush |
| BYU | 12 | 78 | 6:33 | Juergens 25 pass from Hill |
| BYU | 5 | 55 | 1:39 | Almond 22 FG |
| BYU | 10 | 43 | 2:14 | Almond 25 FG |
| BYU | 8 | 57 | 4:08 | Williams 7 rush |
| BYU | 8 | 67 | 2:01 | Williams 3 rush |
| BYU | 9 | 79 | 2:01 | Laulu-Pututau 18 pass form Hill |
| Kansas State | 7 | 48 | 2:43 | Ertz 2 rush |
| Kansas State | 9 | 49 | 3:46 | McCrane 37 FG |
| Kansas State | 11 | 83 | 5:25 | McCrane 31 FG |
| Kansas State | 9 | 37 | 4:38 | McCrane 22 FG |



MikeMOLINA

RushelSHELL III

GAME 1: WEST VIRGINIA 26, MISSOURI 11

MORGANTOWN, W.Va. (Sept. 3, 2016) - West Virginia opened the 2016 season with a solid 26-11 victory the SEC's Missouri, in front of 60,125 fans at Milan Puskar Stadium.

A beautiful Labor Day Saturday, with an 81 degree temperature, provided the setting for the start of the 125th year of West Virginia football. Festivities for the day included the retirement of Bruce Bosley's No. 77, recognition of WVU's five Olympic medalists from the 2016 Rio games, including Gold medalist Ginny Thrasher and the wearing of a special helmet logo celebrating the 125th year.

The Mountaineers wasted little time in setting the tone for the game and sending the home folks away happy. Racking up 10 first-quarter points and the game's first 13 points, West Virginia grabbed the lead and never reliniquished it.

At the 5:41 mark of the first quarter, redshirt junior Mike Molina kicked the first field goal of his career, a 19-yarder that started the scoring for the season, giving WVU a 3-0 lead.

Before the end of the quarter, senior tailback Rushel Shell III finished off a nine-play 88-yard drive with a 23-yard run, giving WVU its first touchdown of 2016 and a 10-0 advantage.

In the second quarter, Molina added his second field goal, this time from 26 yards, to give West Virginia a 13-0 cushion. Missouri did strike before the half ended as Tucker McCann's 24-yard field goal finished off a nine-play, 68-yard drive and provided the Tigers their first points of the season.

Leading 13-3 at the half, West Virginia started the third quarter strong and essentially put the game away by outscoring the Tigers 10-0 in the quarter.

The opening possession of the third quarter saw the Mountaineers turn in an eight-play, 70-yard scoring drive, which was finished off by tailback Justin Crawford's first career touchdown from oneyard away.

Later in the quarter, Molina was good on his third field goal, as his 21-yarder ended a 67-yard drive and upped West Virginia's advantage to 23-3 heading into the fourth.

Missouri outscored the Mountaineers in the fourth quarter by scoring eight points in the game's final two minutes, but it was far too little and too late.

Molina struck for the fourth time at the 7:26 mark with his longest field goal, 33 yards, to up the WVU margin to 26-3. The Tigers scored their first touchdown of 2016 with 1:49 left, as quarterback Drew Lock found receiver Chris Black for an eight-yard scoring toss. Lock then connected with receiver J'Mon Moore for the two-point conversion to end the scoring at 26-11 in favor of the Mountaineers.

WVU's Skyler Howard finished with 253 yards passing, while Crawford made the most of his debut with 101 yards rushing and one score, averaging 4.8 yards per carry. Shell added 90 yards rushing and one touchdown, giving the Mountaineers a strong one-two combination in the running game

Receiver Daikiel Shorts turned in the first 100-yard receiving game of his career, and was Howard's favorite target with eight receptions for 131 yards with a long catch of 29 yards.

The Mountaineer defense received eight tackles each from Antonio Crawford and Justin Arndt to pace the unit.

Lock totalled 280 yards passing for Missouri and the Tigers had two 100-yard receivers. Moore caught eight passes for 104 yards, while Black added 102 yards on six receptions. Leading the Tiger defense was Michael Scherer with 10 stops.

Final numbers showed West Virginia with 241 yards rushing and 253 passing to total 494 yards of offense. Missouri turned in 180 yards on the ground to go along with 282 passing for 462 yards of offense.

Seven Mountaineers earned their first career start in the game and a whopping 21 players saw action for the first time in a West Virginia Uniform.

The win broke a five-game losing streak for the Mountaineers against SEC teams and now puts them at 6-5 in their last 11 games versus the conference. West Virginia is now 25-25-1 all-time against the SEC.

The victory also evened WVU's all-time series record against Missouri at 3-3, and marked the 13th straight year that the Mountaineers have won their home opener at Milan Puskar Stadium. Head coach Dana Holgorsen has won six of those 13 straight and now stands at 6-0 all-time in home openers.

SCORING AND STATISTICAL SUMMARY

| | 1 | 2 | 3 | 4 | Total |
|---------------|----|---|----|---|-------|
| Vissouri | 0 | 3 | 0 | 8 | 11 |
| West Virginia | 10 | 3 | 10 | 3 | 26 |

71 4/45

34:13

| 1st | 1st WVU - Mike Molina 19 FG | | | | |
|--------|--|-------------------|------------------|----------------------------|--|
| | WVU - Rushel Shell 23 rush (Molina kick) | | | | |
| 2nd | WVU - Molin | na 26 FG | | | |
| | MO - Tucke | r McCann 24 FG | ì | | |
| 3rd | WVU - Justi | in Crawford 1 rus | sh (Molina kick) | | |
| | WVU - Molii | na 21 FG | | | |
| 4th | WVU - Molii | na 33 FG | | | |
| | MO - Chris | Black 8 pass fro | m Drew Lock (J | 'Mon Moore pass from Lock) | |
| | | | | | |
| | | MO | wvu | | |
| First | Downs | 26 | 24 | | |
| Rush | es/Yards | 47/180 | 48/241 | | |
| Pass | ing Yardage | 282 | 253 | | |
| Passes | | 24/53/0 | 23/37/2 | | |
| Punts | 3 | 8/314/38.4 | 5/227/45.4 | | |
| Fumb | nlee/l net | 1/1 | 1/1 | | |

65

6/51

25:47

WVU RUSHING: J. Crawford 21-101, Shell III 16-90; WVU PASSING: Howard 23-35-1-253; WVU RECEIVING: Shorts Jr. 8-131; WVU TACKLES (TFL/QS): A. Crawford 10 (1/0); Arndt 8, (2/1); White 7 (1/0); WVU INTERCEPTIONS: None

MO RUSHING: Ross 18-67; Zanders 7-47; MO PASSING: Lock 23-51-0-280; MO RECEIVING: Moore 8-104, Black 6-102; MO TACKLES (TFL/QS): Scherer 10 (1/0), Newsom 8, Sherrils 7 (1/0); MO INTERCEPTIONS: Sherrils, Penton

Attendance - 60,125

Return Yardage

Penalties/Yards

Time of Possession





SkylerHOWARD

Al-RasheedBENTON

GAME 2: WEST VIRGINIA 38, YOUNGSTOWN STATE 21

MORGANTOWN, W.Va. (Sept. 10, 2016) - West Virginia used five touchdown passes, including three of more than 50 yards to defeat Youngstown State, 38-21, at Milan Puskar Stadium.

Quarterback Skyler Howard threw all five touchdown passes, which tied his career-best, and his 389 yards passing were the second-best of his career. He finished the day with 20 completions and added 50 yards rushing.

Youngstown State played the Mountaineers to a draw in the first half. However, the 91 degree temperatures for the day could have taken a toll on the Penguins as the Mountaineers depth dominated YSU to the tune of 24-7 in the second half.

West Virginia struck first with 3:16 left in the first quarter on a 53-yard pass play from Howard to Ka'Raun White to end an 80-yard drive.

Youngstown State came back to score the next 14 points to take a 14-7 lead at the 10:13 mark of the second quarter.

The Penguins' first score came early in the second quarter on a one-yard run by Martin Ruiz, capping a 72-yard drive.

YSU took the lead on a Ricky Davis 74-yard touchdown pass to Alvin Bailey that finished off an 80-yard drive in just three plays.

The Youngstown State game plan was working at this point with a methodical approach and ball-control offense to keep the ball away from the Mountaineers.

To counter, West Virginia had to strike when it had its chances and the big play worked on this day for the home team.

A 54-yard touchdown pass from Howard to Shelton Gibson took care of the deficit with 3:15 left in the half.

The Mountaineers had a chance to take the lead into the locker room, but a last-second missed field goal by Mike Molina kept the gamed knotted at 14.

Third-quarter action saw the Mountaineers rack up 17 points to take a 31-14 advantage. West Virginia's first possession in the quarter provided a nine-play, 86-yard drive and ended on a Howard 11-yard pass to Daikiel Shorts Jr.

Leading 21-14, West Virginia scored on its next two possessions as Molina made good on a 32-yard field goal. That scoring drive covered 65 yards, and the Mountaineers were starting to tally big numbers on the offensive side of the ball as their depth continued to wear down the Penguins in the scorching heat.

Taking advantage of their scoring chances, WVU's last touchdown of the third was a 57-yard touchdown pass from Howard to Gibson as the duo connected on their second score in the game.

YSU's backup quarterback, Trent Hosick, entered the game in the fourth quarter and engineered a nine-play drive that ended on his 15-yard scoring run, cutting WVU's lead to 31-21 with 8:44 left to play.

The Mountaineers added a score with 3:18 left to play, when Howard went to the air one more time

and found true freshman tailback Kennedy McKoy for a 21-yard reception, the first TD of McKoy's WVU career.

Aside from Howard's numbers, tailback Rushel Shell III was strong with 84 yards rushing and a 5.2 average. Gibson turned in a career day with 171 yards receiving, followed by Shorts with 93 and White with 88 receiving yards. Defensive back Rasul Douglas led the defensive effort with 11 tackles, while Al-Rasheed Benton pulled in the first interception of his career.

For Youngstown State, Davis finished with 189 yards passing, and his top target was Bailey with three catches for 92 yards. Davis also led the Penguins in rushing with 62 yards and a 4.8 yards per carry average. Jameel Smith led the Youngstown State defense with 12 stops.

Final numbers showed West Virginia with 235 yards rushing and 389 passing to total 624 yards of total offense. Youngstown State's final numbers came in at 185 yards on the ground and 220 passing for 405 total yards.

The victory gave West Virginia a 2-0 record all-time against Youngstown State and upped the Mountaineers' record to 17-0 all-time against FCS teams and 6-0 vs. the FCS under head coach Dana Holgorsen.

ick)

SCORING AND STATISTICAL SUMMARY

| | 1 | 2 | 3 | 4 | Total |
|------------------|---|----|----|---|-------|
| Youngstown State | 0 | 14 | 0 | 7 | 21 |
| West Virginia | 7 | 7 | 17 | 7 | 38 |

| 1st | WVU - Ka'Raun White 53 pass from Skyler Howard (Mike Molina k | | | | | | | | | | |
|------------------------------------|--|--|----------------|------------------|--|--|--|--|--|--|--|
| 2nd | YSU - Martin | Ruiz 1 rush (Z | ak Kennedy kic | (k) | | | | | | | |
| | YSU - Alvin E | - Alvin Bailey 74 pass from Ricky Davis (Kennedy kick) | | | | | | | | | |
| | | | | rd (Molina kick) | | | | | | | |
| 3rd | | el Shorts 11 pass from Howard (Molina kick)) | | | | | | | | | |
| 0.0 | WVU - Molina | | | | | | | | | | |
| | | | Howard (Molir | na kick) | | | | | | | |
| 4th | | | | | | | | | | | |
| | YSU - Trent Hosick 15 rush (Kennedy kick) WVU - Kennedy McCoy 21 pass from Howard (Molina kick) | | | | | | | | | | |
| | WWO - Kenne | | | | | | | | | | |
| | | YSU | WVU | | | | | | | | |
| First D | owns | 21 | 30 | | | | | | | | |
| Rushe | s/Yards | 41/185 | 46/235 | | | | | | | | |
| Passir | ng Yardage | 220 | 389 | | | | | | | | |
| Passe | s | 15/32/1 | 20/33/1 | | | | | | | | |
| Passing Yardage Passes Punts | | 8/356/44.5 | 4/197/49.2 | | | | | | | | |
| Fumbl | es/Lost | 1/0 | 0/0 | | | | | | | | |
| Return | n Yardage | 130 | 68 | | | | | | | | |
| Penalt | ies/Yards | 5/64 | 6/49 | | | | | | | | |
| Time c | of Possession | 31:49 | 28:11 | | | | | | | | |
| | | | | | | | | | | | |

WVU RUSHING: Shell 16-84, Howard 8-50, Crawford 12-40; WVU PASSING: Howard 20-33-1-389; WVU RECEIVING: Gibson 6-171, Short 6-93, White 5-88; WVU TACKLES (TFL/QS): Douglas 11 (1/0), Benton 7, Harper 6; WVU INTERCEPTIONS: Benton.

YSU RUSHING: Davis 13-62, Ruiz 11-48, McCaster 12-41, Hosick 4-37; YSU PASSING: Davis 11-26-0-189; YSU RECEIVING: Bailey 3-92; YSU TACKLES (TFL/QS): Smith 12, Alexander 7, Dellovade 7; YSU INTERCEPTIONS: Thompson.

Attendance - 56,261





SheltonGIBSON GAME 3: WEST VIRGINIA 35, BYU 32

Maurice FLEMING

LANDOVER, Md. (Sept. 24, 2016) - West Virginia and Brigham Young squared off in a neutral site game at the home of the Washington Redskins,

site game at the home of the Washington Redskins, and the Mountaineers came out a 35-32 winner at FedExField in Landover, Maryland. The game did not disappoint in terms of excite-

ment and big plays and came down to the final minute, as West Virginia turned in two big defensive plays in the fourth quarter to earn the victory.

With WVU leading, 35-32, Jeremy Tyler's interception with 4:15 left ended one Cougar threat. Iowa transfer Maurice Fleming's interception at the two-yard line in the final minute ended the last BYU chance and sealed the victory for the Mountaineers.

To get the game started, West Virginia used a 5:38 drive to march 88 yards on 13 plays for a 7-0 lead, when tailback Rushel Shell III rushed in from six-yards away. The big play in the drive was a 35-yard pass play from quarterback Skyler Howard to junior receiver Shelton Gibson.

BYU answered on its first possession with a 6:33 drive that lasted 12 plays and covered 78 yards. The Cougars tied the game on a 25-yard pass from Taysom Hill to Mitch Juergens.

Only 2:44 remained in the opening quarter and each team only had the ball once, as long sustained drives consumed much of the quarter.

The Cougars grabbed their only lead of the game with 14:17 left in the half with a Rhett Almond 22-yard field goal. A 56-yard run by tailback Jamaal Williams set up the score.

West Virginia regained the lead for good as Shell's second touchdown in the game came at the 9:50 mark of the first half, when he powered in from the two-yard line to end an 86-yard drive.

Leading 14-10, WVU cornerback Rasul Douglas made Hill pay for an errant pass, returning the interception 54 yards for West Virginia's third score of the game with 2:23 left before halftime.

Brigham Young quickly moved the ball 43 yards and ended the half on Almond's 25-yard field goal to put its deficit at 21-13 heading into the locker room.

Much like West Virginia started the game with a long scoring drive, Brigham Young did the same to start the second half. A 4:08 drive ended with a seven-yard touchdown run by Williams to tighten the game at, 21-19, early in the third.

However, there was no panic on the West

Virginia sideline, and after the defense forced a BYU fumble, the Mountaineers stretched their lead to 28-19 on Howard's five-yard scoring run with 2:28 left in the third quarter.

West Virginia's offense went back to work in the fourth quarter and turned in an impressive 99-yard drive highlighted by a 32-yard connection from Howard to Gibson. A nine-yard scoring reception by receiver Daikiel Shorts Jr. gave the Mountaineers what seemed to be a comfortable 35-19 lead with 11:20 left in the game.

But Brigham Young would not go away, which set up late game excitement on the neutral field. Hill brought the Cougars back to within 10, 3525, at the 9:09 mark, as he engineered a 67-yard drive that ended with a three-yard touchdown run by Williams.

After a West Virginia punt, Hill again had the Cougars on the move with a nine-play, 72 yard drive that ended with an 18-yard touchdown pass to Moroni Laulu-Pututau.

Only 4:15 was left, but WVU could not run out the clock, giving the ball back to BYU. Tyler's interception ended one Cougar drive, but when the Mountaineers fumbled on the BYU four-yard line with 2:36 left, the Cougars had one last chance. Needing only a field goal to tie, BYU moved the ball to the West Virginia 28-yard line, but Fleming's interception of Hill ended BYU's final threat.

West Virginia got big numbers from Gibson with 144 yards receiving, while Howard finished with 332 yards passing. The defensive effort came up with three total interceptions of Hill and was paced by Kyzir White with nine tackles.

Williams was an outstanding rusher for the Cougars as he finished with 169 yards (128 in the first half) and two scores. Not only did Hill pass for 241 yards, but he turned in another 101 yards rushing to join Williams in leading the BYU offense. Fred Warner collected 14 tackles for the Cougar defense.

Final numbers showed West Virginia with 149 yards on the ground and 332 through the air to total 481 yards of total offense. Brigham Young finished with 280 yards rushing and 241 passing for 521 total yards.

The Mountaineers won the turnover battle by a 4-2 count. The big play extended scoring drives of 99, 88, 86 and 59 yards, along with a 54-yard interception return. All those factors added up to improve West Virginia's record to 3-0 on the season and 1-0 all-time vs. BYU.

| SCORIN | G ANI | D ST/ | ATIS' | TICA | L SUI | MMARY |
|---------------|-------|-------|-------|------|-------|-------|
| | 1 | 2 | 3 | 4 | Total | |
| BYU | 7 | 6 | 6 | 13 | 32 | |
| West Virginia | 7 | 14 | 7 | 7 | 35 | |

1st WVU - Rushel Shell 6 rush (Mike Molina kick BYU - Mitch Juergens 25 pass from Taysom Hill (Rhett Almond kick)

2nd BYU - Almond 22 FG

- WVU Shell 2 rush (Molina kick)
- WVU Rasul Douglas 54 interception return (Molina kick)
- BYU Almond 25 FG
- 3rd BYU Jamaal Williams 7 rush (Hill pass failed) WVU - Skyler Howard 5 rushn (Molina kick)
- 4th WVU Daikiel Shorts Jr. 9 pass from Howard (Molina kick) BYU - Williams 3 rush (Juergens pass failed)
 - BYU Moroni Laulu-Pututau 18 pass from Hill (Almond kick)

| First Downs Rushes/Yards Passing Yardage Passes Punts Fumbles/Lost Beturn Yardage | BYU 27 40/280 241 23/36/3 2/70/35.0 2/1 141 | WVU 26 35/149 332 31/40/1 3/123/41.0 1/1 175 |
|---|--|---|
| | | |
| Return Yardage | 141 | 175 |
| Penalties/Yards | 8/51 | 4/38 |
| Time of Possession | 30:44 | 29:16 |

WVU RUSHING: Crawford 9-86, Shell 11-35, Howard 11-27; WVU PASSING: Howard 31-40-1-332; WVU RECEIVING: Gibson 4-144, Durante 6-32, White 4-39; WVU TACKLES (TFL/QS): White 9 (1/0), Harper 8, Shuler 8; WVU INTERCEPTIONS: Douglas, Fleming, Tyler.

BYU RUSHING: Williams 24-169, Hill 13-101; BYU PASSING: Hill 23-35-3-241; BYU RECEIVING: Kurtz 6-78, Juergens 5-50, Pearson 4-55; BYU TACKLES (TFL/QS): Warner 15 (1/0), Nacua 6; BYU INTERCEPTIONS: Pau'u.

Attendance - 38,207

| Date | Opponent | Score | Overall Record | Conference Record | Time | Attend |
|-----------------|----------|-------|-------------------|----------------------|------|--------|
| Sep 3, 2016 | | 26-11 | 1- 0- 0 | 0- 0- 0 | 3:27 | 60125 |
| Sep 10, 2016 | | 38-21 | 2- 0- 0 | 0- 0- 0 | 3:38 | 56261 |
| Sep 24, 2016 vs | | 35-32 | 3- 0- 0 | 0- 0- 0 | 3:23 | 38207 |
| * Oct. 1, 2016 | | 17-16 | 4- 0- 0 | 1- 0- 0 | 3:25 | 61701 |

* indicates conference game

| | | | FIRST I | DOWNS | | RUSHING | PASSING | | TOTAL OFFENSE | Return | Turn- |
|------------------|--------|--------|---------|-------|-----|------------------|----------------------|----------|--------------------|---------|-------|
| Opponent | Score | Total | Rush | Pass | Pen | Number-Yards | Comp-Att-Int | Yards | Plays-Yards | Yards | Overs |
| | | / | / | / | / | / | // | / | / | / | / |
| MISSOURI | 26-11 | 24/26 | 9/13 | 13/11 | 2/2 | 48-241 / 47-180 | 23-37- 2 / 24-53- 0 | 253/282 | 85-494 / 100-462 | 71/57 | 3/1 |
| YOUNGSTOWN STATE | 38-21 | 30/21 | 11/10 | 16/10 | 3/1 | 46-235 / 41-185 | 20-33- 1 / 15-32- 1 | 389/220 | 79-624 / 73-405 | 68/130 | 1/1 |
| вуџ | 35-32 | 26/27 | 7/12 | 17/14 | 2/1 | 35-149 / 40-280 | 31-40- 1 / 23-36- 3 | 332/241 | 75-481 / 76-521 | 175/157 | 2/4 |
| KANSAS STATE | 17-16 | 21/17 | 6/7 | 15/8 | 0/2 | 35-124 / 42-120 | 24-41- 1 / 10-30- 1 | 298/166 | 76-422 / 72-286 | 52/101 | 2/1 |
| Totals | 116-80 | 101/91 | 33/42 | 61/43 | 7/6 | 164-749 /170-765 | 98-151- 5/ 72-151- 5 | 1272/909 | 315-2021/ 321-1674 | 366/445 | 8/7 |

Note: Game totals are displayed in the format TEAM/OPPONENT for each category

The Automated ScoreBook West Virginia Overall Team Statistics (as of Oct 03, 2016) All games

| Team Statistics | WVU | OPP |
|---|--------------|----------------|
| SCORING | 116 | 80 |
| Points Per Game | 29.0 | 20.0 |
| Points Off Turnovers | 17 | 10 |
| FIRST DOWNS | 101 | 91 |
| Rushing | 33 | 42 |
| Passing | 61 | 43 |
| Penalty | 7 | 6 |
| RUSHING YARDAGE | 749 | 765 |
| Yards gained rushing | 804 | 832 |
| Yards lost rushing | 55 | 67 |
| Rushing Attempts | 164 | 170 |
| Average Per Rush | 4.6 | 4.5 |
| Average Per Game | 187.2 | 191.2 |
| TDs Rushing | 6 | 5 |
| PASSING YARDAGE | 1272 | 909 |
| Comp-Att-Int | 98-151-5 | 72-151-5 |
| Average Per Pass | 8.4 | 6.0 |
| Average Per Catch | 13.0 | 12.6 |
| Average Per Game | 318.0 | 227.2 |
| TDs Passing | 7 | 4 |
| TOTAL OFFENSE | 2021 | 1674 |
| Total Plays | 315 | 321 |
| Average Per Play | 6.4 | 5.2 |
| Average Per Game | 505.2 | 418.5 |
| KICK RETURNS: #-Yards | 13-277 | 15-388 |
| PUNT RETURNS: #-Yards | 9-20 | 5-39 |
| INT RETURNS: #-Yards | 5-69 | 5-18 |
| KICK RETURN AVERAGE | 21.3 | 25.9 |
| PUNT RETURN AVERAGE | 2.2 | 7.8 |
| INT RETURN AVERAGE | 13.8 | 3.6 |
| FUMBLES-LOST | 3-3 | 5-2 |
| PENALTIES-Yards | 20-192 | 25-191 |
| Average Per Game | 48.0 | 47.8 |
| PUNTS-Yards | 16-707 | 23-947 |
| Average Per Punt | 44.2 | 41.2 |
| Net punt average | 38.0 | 37.7 |
| KICKOFFS-Yards | 24-1406 | 17-1044 |
| Average Per Kick | 58.6 | 61.4 |
| Net kick average | 35.1 | 40.7 |
| TIME OF POSSESSION/Game | 29:30 | 30:30 |
| 3RD-DOWN Conversions | 26/57 | 33/71 |
| 3rd-Down Pct | 46% | 46% |
| 4TH-DOWN Conversions | 3/5 | 2/4 |
| 4th-Down Pct | 60% | 50% |
| SACKS BY-Yards | 5-37 | 4-15 |
| MISC YARDS | 0 | 0 |
| TOUCHDOWNS SCORED | 14 | 9 |
| FIELD GOALS-ATTEMPTS | 6-8 | 6-9 |
| ON-SIDE KICKS | 0-0 | 1-1 |
| RED-ZONE SCORES | (14-18) 78% | (13-16) 81% |
| RED-ZONE TOUCHDOWNS | (8-18) 44% | (7-16) 44% |
| PAT-ATTEMPTS | (14-14) 100% | |
| ATTENDANCE | 178087 | (6-6) 100% |
| | | 0 |
| Games/Avg Per Game Neutral Site Games | 3/59362 | 0/0 1/38207 |
| | | 1/30207 |
| Score by Quarters 1st 2nd 3rd 4th OT Tota | <u>al</u> | |

| | 150 | 2110 | 0.0 | | <u>.</u> | Iotal |
|---------------|-----|------|-----|----|----------|-------|
| West Virginia | 24 | 24 | 37 | 31 | 0 | 116 |
| Opponents | 14 | 29 | 9 | 28 | 0 | 80 |

The Automated ScoreBook West Virginia Overall Individual Statistics (as of Oct 03, 2016) All games

| Rushing | gp | att | gain | loss | net | avg | td | lg | avg/g | |
|--------------------|----|-------|-------|----------|-----|-------|-----|----|-------|----|
| Crawford, Justin | 4 | 60 | 342 | 11 | 331 | 5.5 | 2 | 29 | 82.8 | |
| Shell III, Rushel | 4 | 51 | 251 | 7 | 244 | 4.8 | 3 | 23 | 61.0 | |
| Howard, Skyler | 4 | 32 | 123 | 17 | 106 | 3.3 | 1 | 20 | 26.5 | |
| McKoy, Kennedy | 4 | 4 | 39 | 0 | 39 | 9.8 | 0 | 22 | 9.8 | |
| Wellman, Elijah | 4 | 6 | 28 | 0 | 28 | 4.7 | 0 | 11 | 7.0 | |
| Crest Jr., William | 2 | 4 | 17 | 7 | 10 | 2.5 | 0 | 9 | 5.0 | |
| Durante, Jovon | 4 | 1 | 4 | 0 | 4 | 4.0 | 0 | 4 | 1.0 | |
| Orlosky, Tyler | 4 | 1 | 0 | 2 | -2 | -2.0 | 0 | 0 | -0.5 | |
| TEAM | 2 | 5 | 0 | 11 | -11 | -2.2 | 0 | 0 | -5.5 | |
| Total | 4 | 164 | 804 | 55 | 749 | 4.6 | 6 | 29 | 187.2 | |
| Opponents | 4 | 170 | 832 | 67 | 765 | 4.5 | 5 | 56 | 191.2 | |
| | | | | | | | | | | |
| Passing | gp | effi | c com | p-att-in | t p | ct | yds | td | lg a∖ | /0 |
| Howard, Skyler | 4 | 147.6 | 2 98 | -149-4 | 65 | .8 12 | 272 | 7 | 57 31 | 8 |

| Passing | gp | effic | comp-att-int | pct | yds | td | lg avg/g |
|-----------------|----|---------|--------------|------|------|----|----------|
| Howard, Skyler | 4 | 147.62 | 98-149-4 | 65.8 | 1272 | 7 | 57 318.0 |
| Chugunov, Chris | 1 | -100.00 | 0-2-1 | 0.0 | 0 | 0 | 0 0.0 |
| Total | 4 | 144.34 | 98-151-5 | 64.9 | 1272 | 7 | 57 318.0 |
| Opponents | 4 | 100.37 | 72-151-5 | 47.7 | 909 | 4 | 74 227.2 |

| Receiving | gp | no. | yds | avg | td | lg | avg/g |
|---------------------|----|-----|------|------|----|----|-------|
| Shorts Jr., Daikiel | 4 | 24 | 318 | 13.2 | 2 | 31 | 79.5 |
| Gibson,Shelton | 4 | 19 | 458 | 24.1 | 2 | 57 | 114.5 |
| White, Ka'Raun | 4 | 16 | 194 | 12.1 | 1 | 53 | 48.5 |
| Durante, Jovon | 4 | 13 | 99 | 7.6 | 1 | 17 | 24.8 |
| Crawford, Justin | 4 | 8 | 45 | 5.6 | 0 | 17 | 11.2 |
| Shell III, Rushel | 4 | 7 | 54 | 7.7 | 0 | 22 | 13.5 |
| McKoy, Kennedy | 4 | 3 | 32 | 10.7 | 1 | 21 | 8.0 |
| Jennings, Gary | 4 | 3 | 29 | 9.7 | 0 | 11 | 7.2 |
| Mathis, Devonte | 4 | 2 | 33 | 16.5 | 0 | 20 | 8.2 |
| Wellman, Elijah | 4 | 2 | 8 | 4.0 | 0 | 4 | 2.0 |
| Simms, Marcus | 2 | 1 | 2 | 2.0 | 0 | 2 | 1.0 |
| Total | 4 | 98 | 1272 | 13.0 | 7 | 57 | 318.0 |
| Opponents | 4 | 72 | 909 | 12.6 | 4 | 74 | 227.2 |

| no. | yds | avg | td | lg |
|-----|--|--|---|---|
| 9 | 20 | 2.2 | 0 | 18 |
| 9 | 20 | 2.2 | 0 | 18 |
| 5 | 39 | 7.8 | 0 | 19 |
| | | | | |
| no. | yds | avg | td | lg |
| 2 | 54 | 27.0 | 1 | 54 |
| 1 | 0 | 0.0 | 0 | 0 |
| 1 | 2 | 2.0 | 0 | 2 |
| 1 | 13 | 13.0 | 0 | 13 |
| 5 | 69 | 13.8 | 1 | 54 |
| 5 | 18 | 3.6 | 0 | 20 |
| | | | | |
| no. | yds | avg | td | lg |
| 12 | 256 | 21.3 | 0 | 36 |
| 1 | 21 | 21.0 | 0 | 21 |
| 13 | 277 | 21.3 | 0 | 36 |
| 15 | 388 | 25.9 | 0 | 58 |
| | | | | |
| no. | yds | avg | td | lg |
| 0 | 0 | 0.0 | 0 | 0 |
| 0 | 0 | 0.0 | 0 | 0 |
| | 9 9 5 no . 1 1 5 5 no . 12 1 13 15 no . 0 | 9 20 9 20 5 39 no. yds 2 54 1 0 1 2 1 13 5 69 5 18 no. yds 12 256 1 21 13 277 15 388 no. yds 0 0 | 9 20 2.2 9 20 2.2 5 39 7.8 no. yds avg 2 54 27.0 1 0 0.0 1 2 2.0 1 13 13.0 5 69 13.8 5 18 3.6 no. yds avg 12 256 21.3 1 21 21.0 13 277 21.3 15 388 25.9 no. yds avg 0 0 0.0 | 9 20 2.2 0 9 20 2.2 0 5 39 7.8 0 no. yds avg td 2 54 27.0 1 1 0 0.0 0 1 2 2.0 0 1 2 2.0 0 1 2 2.0 0 1 3 13.0 0 5 69 13.8 1 5 18 3.6 0 no. yds avg td 12 256 21.3 0 13 277 21.3 0 15 388 25.9 0 no. yds avg td 0 0 0.0 0 |

The Automated ScoreBook West Virginia Overall Individual Statistics (as of Oct 03, 2016) All games

| | | | | PAT | | | | |
|---------------------|----|-----|-------|------|----------|-----|-----|-----|
| Scoring | td | fg | kick | rush | rcv pass | dxp | saf | pts |
| Molina, Mike | - | 5-6 | 14-14 | - | | - | - | 29 |
| Shell III, Rushel | 3 | - | - | - | | - | - | 18 |
| Shorts Jr., Daikiel | 2 | - | - | - | | - | - | 12 |
| Gibson, Shelton | 2 | - | - | - | | - | - | 12 |
| Crawford, Justin | 2 | - | - | - | | - | - | 12 |
| Howard, Skyler | 1 | - | - | - | | - | - | 6 |
| McKoy, Kennedy | 1 | - | - | - | | - | - | 6 |
| Durante, Jovon | 1 | - | - | - | | - | - | 6 |
| White, Ka'Raun | 1 | - | - | - | | - | - | 6 |
| Douglas, Rasul | 1 | - | - | - | | - | - | 6 |
| Lambert, Josh | - | 1-2 | - | - | | - | - | 3 |
| Total | 14 | 6-8 | 14-14 | - | | - | - | 116 |
| Opponents | 9 | 6-9 | 6-6 | - | 1 1-3 | - | - | 80 |

| Total Offense | g | plays | rush | pass | total | avg/g |
|--------------------|---|-------|------|------|-------|-------|
| Howard, Skyler | 4 | 181 | 106 | 1272 | 1378 | 344.5 |
| Crawford, Justin | 4 | 60 | 331 | 0 | 331 | 82.8 |
| Shell III, Rushel | 4 | 51 | 244 | 0 | 244 | 61.0 |
| McKoy, Kennedy | 4 | 4 | 39 | 0 | 39 | 9.8 |
| Wellman, Elijah | 4 | 6 | 28 | 0 | 28 | 7.0 |
| Crest Jr., William | 2 | 4 | 10 | 0 | 10 | 5.0 |
| Durante, Jovon | 4 | 1 | 4 | 0 | 4 | 1.0 |
| Orlosky, Tyler | 4 | 1 | -2 | 0 | -2 | -0.5 |
| TEAM | 2 | 5 | -11 | 0 | -11 | -5.5 |
| Total | 4 | 315 | 749 | 1272 | 2021 | 505.2 |
| Opponents | 4 | 321 | 765 | 909 | 1674 | 418.5 |

| Field Goals | fg | pct. 01-19 | 20-29 | 30-39 | 40-49 | 50-99 | lg | blk | Punting | no. | yds | avg | lg | tb | fc | i20 5 |)+ k | olk |
|------------------|---------|--------------|-------|--------|---------|-------|----|-----|---------------|-----|------|------|----|----|------|-------|------|-----|
| Molina, Mike | 5-6 | 83.3 1-1 | 2-2 | 2-3 | 0-0 | 0-0 | 33 | 0 | Kinney, Billy | 16 | 707 | 44.2 | 55 | 3 | 3 | 5 | 3 | 0 |
| Lambert, Josh | 1-2 | 50.0 0-0 | 0-0 | 1-2 | 0-0 | 0-0 | 37 | 0 | Total | 16 | 707 | 44.2 | 55 | 3 | 3 | 5 | 3 | 0 |
| | | | | | | | | | Opponents | 23 | 947 | 41.2 | 59 | 3 | 1 | 7 | 5 | 0 |
| FG Sequence | West V | 'irginia | | Орро | nents | | | | | | | | | | | | | |
| Missouri | (19),(2 | 6),(21),(33) | | (24),2 | 24,42 | | | | Kickoffs | no. | yds | avg | tb | ob | retn | ne | t yo | dln |
| Youngstown State | 30,(32 |) | | - | | | | | Molina, Mike | 23 | 1364 | 59.3 | 7 | 1 | | | | |
| BYU | - | | | (22),(| 25) | | | | Lambert, Josh | 1 | 42 | 42.0 | 0 | 0 | | | | |
| Kansas State | 30,(37 |) | | (37),(| 31),(22 |),43 | | | Total | 24 | 1406 | 58.6 | 7 | 1 | 25.9 | 35.1 | | 29 |
| | | | | | | | | | Opponents | 17 | 1044 | 61.4 | 3 | 1 | 21.3 | 40.7 | | 24 |

Numbers in (parentheses) indicate field goal was made.

The Automated ScoreBook West Virginia Overall Individual Statistics (as of Oct 03, 2016) All games

| All Purpose | g | rush | rcv | pr | kr | ir | total | avg/g |
|-------------------|---|------|------|----|-----|----|-------|-------|
| Gibson, Shelton | 4 | 0 | 458 | 0 | 256 | 0 | 714 | 178.5 |
| Crawford, Justin | 4 | 331 | 45 | 0 | 0 | 0 | 376 | 94.0 |
| Shorts Jr., Daiki | 4 | 0 | 318 | 0 | 0 | 0 | 318 | 79.5 |
| Shell III, Rushel | 4 | 244 | 54 | 0 | 0 | 0 | 298 | 74.5 |
| White, Ka'Raun | 4 | 0 | 194 | 0 | 0 | 0 | 194 | 48.5 |
| Howard, Skyler | 4 | 106 | 0 | 0 | 0 | 0 | 106 | 26.5 |
| Durante, Jovon | 4 | 4 | 99 | 0 | 0 | 0 | 103 | 25.8 |
| McKoy, Kenned | 4 | 39 | 32 | 0 | 0 | 0 | 71 | 17.8 |
| Jennings, Gary | 4 | 0 | 29 | 20 | 21 | 0 | 70 | 17.5 |
| Douglas, Rasul | 4 | 0 | 0 | 0 | 0 | 54 | 54 | 13.5 |
| Wellman, Elijah | 4 | 28 | 8 | 0 | 0 | 0 | 36 | 9.0 |
| Mathis, Devonte | 4 | 0 | 33 | 0 | 0 | 0 | 33 | 8.2 |
| Benton, Al-Rash | 4 | 0 | 0 | 0 | 0 | 13 | 13 | 3.2 |
| Crest Jr., Willia | 2 | 10 | 0 | 0 | 0 | 0 | 10 | 5.0 |
| Simms, Marcus | 2 | 0 | 2 | 0 | 0 | 0 | 2 | 1.0 |
| Fleming, Mauric | 4 | 0 | 0 | 0 | 0 | 2 | 2 | 0.5 |
| Orlosky, Tyler | 4 | -2 | 0 | 0 | 0 | 0 | -2 | -0.5 |
| TEAM | 2 | -11 | 0 | 0 | 0 | 0 | -11 | -5.5 |
| Total | 4 | 749 | 1272 | 20 | 277 | 69 | 2387 | 596.8 |
| Opponents | 4 | 765 | 909 | 39 | 388 | 18 | 2119 | 529.8 |

The Automated ScoreBook West Virginia Overall Defensive Statistics (as of Oct 03, 2016) All games

| | | | | Та | ickles | | Sacks | Pass d | lefense | | Fumbles | | blkd | |
|----|----------------------|----|-----|----|--------|---------|--------|---------|---------|-----|---------|----|------|-----|
| ## | Defensive Leaders | gp | ua | а | tot | tfl/yds | no-yds | int-yds | brup | qbh | rcv-yds | ff | kick | saf |
| 22 | Harper, Jarrod | 4 | 18 | 8 | 26 | | | | 1 | | | | | |
| 13 | Douglas, Rasul | 4 | 16 | 9 | 25 | 1.0-1 | | 2-54 | 4 | | | | | |
| 8D | White, Kyzir | 4 | 19 | 5 | 24 | 3.0-11 | 1.0-8 | | 1 | | | | | |
| 30 | Arndt, Justin | 4 | 12 | 11 | 23 | 4.0-25 | 2.0-21 | | | | | | | |
| 2D | Tyler, Jeremy | 4 | 18 | 3 | 21 | 1.0-3 | | 1-0 | 3 | | | 1 | | |
| 3D | Benton, Al-Rasheed | 4 | 14 | 7 | 21 | | | 1-13 | | 2 | | | | |
| 49 | Howard, Darrien | 4 | 9 | 6 | 15 | 1.0-1 | | | | | | | | |
| 1D | Crawford, Antonio | 3 | 14 | 1 | 15 | 1.0-3 | | | 4 | | | | | |
| 88 | Shuler II, Adam | 4 | 7 | 7 | 14 | | | | | | | 1 | | |
| 24 | Fleming, Maurice | 4 | 11 | 2 | 13 | | | 1-2 | 2 | | | 1 | | |
| 97 | Nwachukwu, Noble | 4 | 10 | 1 | 11 | 2.0-8 | 2.0-8 | | | | | | | |
| 95 | Brown, Christian | 4 | 5 | 4 | 9 | 2.0-4 | | | 1 | | 1-0 | | | |
| 14 | Kyeremeh, Nana | 4 | 6 | 3 | 9 | | | | 1 | | | | | |
| 1E | Long, David | 4 | 7 | 2 | 9 | 1.0-6 | | | | | | | | |
| 27 | Walters, Sean | 4 | 4 | 2 | 6 | 1.0-3 | | | | | | | | |
| 1B | Avery, Toyous | 2 | 5 | | 5 | | | | 1 | | | | | |
| 18 | Gross Jr., Marvin | 4 | 2 | 3 | 5 | | | | | | | | | |
| 7D | Shariff, Khairi | 4 | 4 | | 4 | | | | | | 1-0 | | | |
| 19 | Battle, Elijah | 2 | 3 | | 3 | | | | | | | | | |
| 5D | Preston, Xavier | 3 | 3 | | 3 | | | | | 1 | | | | |
| 92 | Lewis, Jon | 4 | 1 | 1 | 2 | | | | | | | | | |
| 38 | Commodore, Shane | 4 | 1 | 1 | 2 | | | | | | | | | |
| 28 | Wellman, Elijah | 4 | 1 | 1 | 2 | | | | | | | | | |
| 5 | Durante, Jovon | 4 | 2 | | 2 | | | | | | | | | |
| 9D | Stewart, Jovanni | 3 | 2 | | 2 | | | | | | | | | |
| 62 | Bosch, Kyle | 4 | 1 | | 1 | | | | | | | | | |
| 46 | Donahue, Reese | 3 | 1 | | 1 | | | | | | | | | |
| 44 | Christian II, Hodari | 3 | 1 | | 1 | | | | | | | | | |
| 4 | McKoy, Kennedy | 4 | | 1 | 1 | | | | | | | | | |
| 31 | Sandwisch, Zach | 1 | 1 | | 1 | | | | | | | | | |
| 48 | Molina, Mike | 4 | 1 | | 1 | | | | | | | | | |
| 1 | Gibson, Shelton | 4 | 1 | | 1 | | | | | | | | | |
| | Total | 4 | 200 | 78 | 278 | 17-65 | 5-37 | 5-69 | 18 | 3 | 2-0 | 3 | | |
| | Opponents | 4 | 228 | 58 | 286 | 16-38 | 4-15 | 5-18 | 10 | 8 | 3-0 | 1 | | |

The Automated ScoreBook West Virginia Individual Season/Career Statistics (as of Oct 03, 2016) All games

| | SEA | SON | | | | CAREEF | 2 | | | | |
|-----------------------|-------------|------------------|----------------------|----|-------|-----------|-----------|---------|--------|-------|----------|
| Rushing g | p att | gain loss | net avg td lg avg/g | | gp | att gain | loss | net | avg | td lo | g avg/g |
| | <u>4 60</u> | 342 11 | 331 5.5 2 29 82.8 | | | 60 342 | 11 | 331 | 5.5 | 2 2 | |
| | 4 51 | | 244 4.8 3 23 61.0 | | | 88 1822 | 82 | 1740 | | 18 54 | |
| | 4 32 | 123 17 | 106 3.3 1 20 26.5 | | | 11 1022 | 273 | 748 | 3.5 | 7 50 | |
| | 4 4 | 39 0 | 39 9.8 0 22 9.8 | | 4 | 4 39 | | 39 | 9.8 | 0 22 | |
| | 4 6 | 28 0 | 28 4.7 0 11 7.0 | | | 22 110 | 5 | 105 | 4.8 | 1 1 | |
| | 2 4 | 17 7 | 10 2.5 0 9 5.0 | | | 29 175 | 31 | 144 | 5.0 | 2 28 | |
| | 4 1 | 4 0 | 4 4.0 0 4 1.0 | | 16 | 1 4 | 0 | 4 | 4.0 | | 4 0.2 |
| | 4 1 | 0 2 | -2 -2.0 0 0 -0.5 | | 41 | 1 0 | 2 | -2 | -2.0 | | 0.2 |
| | 2 5 | 0 11 | -11 -2.2 0 0 -5.5 | | TI | 1 0 | 2 | 2 | 2.0 | 0 (| 0.0 |
| | 4 164 | 804 55 | 749 4.6 6 29 187.2 | | | | | | | | |
| | 4 170 | 832 67 | 765 4.5 5 56 191.2 | | | | | | | | |
| Passing g | p eff | ic comp-att-int | pct yds td lg avg/g | | gp | effic com | p-att-int | pct | yds | td | lg avg/g |
| | 4 147.6 | | 65.8 1272 7 57 318.0 | | | | -662-18 | 56.6 | 5246 | 41 | 70 249.8 |
| | 1 -100.0 | | 0.0 0 0 0 0.0 | | | |)-2-1 | 0.0 | 0 | 0 | 0 0.0 |
| | 4 144.3 | | 64.9 1272 7 57 318.0 | | | | | | | | |
| Opponents 4 | 4 100.3 | | 47.7 909 4 74 227.2 | | | | | | | | |
| Receiving g | p no. | yds avg | td Ig avg/g | | gp r | no. yds | avg | td | lg | avg/g | |
| 0 | 4 24 | 318 13.2 | 2 31 79.5 | | | 38 1687 | 12.2 | 11 | 38 | 40.2 | |
| Gibson,Shelton | 4 19 | 458 24.1 | 2 57 114.5 | | 29 | 60 1405 | 23.4 | 11 | 70 | 48.4 | |
| White, Ka'Raun | 4 16 | 194 12.1 | 1 53 48.5 | | 13 | 31 469 | 15.1 | 1 | 53 | 36.1 | |
| Durante, Jovon | 4 13 | 99 7.6 | 1 17 24.8 | | 16 | 37 477 | 12.9 | 6 | 57 | 29.8 | |
| Crawford, Justin | 4 8 | 45 5.6 | 0 17 11.2 | | 4 | 8 45 | 5.6 | 0 | 17 | 11.2 | |
| Shell III, Rushel | 4 7 | 54 7.7 | 0 22 13.5 | | 29 | 44 295 | 6.7 | 0 | 22 | 10.2 | |
| McKoy, Kennedy | 4 3 | 32 10.7 | 1 21 8.0 | | 4 | 3 32 | 10.7 | 1 | 21 | 8.0 | |
| Jennings, Gary | 4 3 | 29 9.7 | 0 11 7.2 | | 17 | 10 145 | 14.5 | 1 | 64 | 8.5 | |
| Mathis, Devonte | 42 | 33 16.5 | 0 20 8.2 | | 30 | 15 162 | 10.8 | 0 | 20 | 5.4 | |
| | 42 | 8 4.0 | 0 4 2.0 | | 29 | 11 35 | 3.2 | 3 | 10 | 1.2 | |
| | 2 1 | 2 2.0 | 0 2 1.0 | | 2 | 1 2 | 2.0 | 0 | 2 | 1.0 | |
| Total | 4 98 | 1272 13.0 | 7 57 318.0 | | | | | | | | |
| Opponents | 4 72 | 909 12.6 | 4 74 227.2 | | | | | | | | |
| Total Offense g | | rush pass | total avg/g | g | plays | rush | pass | total | avg/g | | |
| Howard, Skyler 4 | 181 | 106 1272 | 1378 344.5 | 21 | 873 | 748 | 5246 | 5994 | 285.4 | | |
| Crawford, Justin 4 | 60 | 331 0 | 331 82.8 | 4 | 60 | 331 | 0 | 331 | 82.8 | | |
| Shell III, Rushel 4 | 51 | 244 0 | 244 61.0 | 29 | 388 | 1740 | 0 | 1740 | 60.0 | | |
| McKoy, Kennedy 4 | 4 | 39 0 | 39 9.8 | 4 | 4 | 39 | 0 | 39 | 9.8 | | |
| Wellman, Elijah 4 | 6 | 28 0 | 28 7.0 | 29 | 22 | 105 | 0 | 105 | 3.6 | | |
| Crest Jr., William 2 | 4 | 10 0 | 10 5.0 | 14 | 58 | 144 | 131 | 275 | 19.6 | | |
| Durante, Jovon 4 | 1 | 4 0 | 4 1.0 | 16 | 1 | 4 | 0 | 4 | 0.2 | | |
| Orlosky, Tyler 4 | 1 | -2 0 | -2 -0.5 | 41 | 1 | -2 | 0 | -2 | 0.0 | | |
| TEAM 2 | | -11 0 | -11 -5.5 | | | | | | | | |
| Total 4 | 315 | 749 1272 | 2021 505.2 | | | | | | | | |
| Opponents 4 | 321 | 765 909 | 1674 418.5 | | | | | | | | |
| | | PA | | | | | PAT | | | _ | |
| Scoring td | | kick rush | | td | fg | kick | rush r | cv pass | dxp sa | | |
| Molina, Mike | 00 | 14-14 - | 29 | - | 5-6 | 16-16 | - | | - | - 31 | |
| Shell III, Rushel 3 | - | | 18 | 18 | - | - | - | | - | - 108 | |
| Gibson, Shelton 2 | - | | 12 | 12 | - | - | - | | - | - 72 | |
| Crawford, Justin 2 | | | 12 | 2 | - | - | - | | - | - 12 | |
| Shorts Jr., Daikiel 2 | | | 12 | 11 | - | - | - | | - | - 66 | |
| McKoy, Kennedy 1 | - | | 6 | 1 | - | - | - | | - | - 6 | |
| Durante, Jovon 1 | - | | 6 | 6 | - | - | - | | - | - 36 | |
| White, Ka'Raun 1 | - | | 6 | 1 | - | - | - | | - | - 6 | |
| Howard, Skyler 1 | - | | 6 | 7 | - | - | - | | - | - 42 | |
| Douglas, Rasul 1 | - | | 6 | 1 | - | - | - | | - | - 6 | |
| Lambert, Josh - | 1-2 | | 3 | - | 69-92 | 133-135 | - | | - | - 340 | |
| | | 4444 | | | 0772 | | | | | | |
| Total14Opponents9 | 6-8 | 14-14 - 6-6 - | 116 1 1-3 80 | | 0, ,2 | | | | | | |

The Automated ScoreBook West Virginia Individual Season/Career Statistics (as of Oct 03, 2016) All games

| | | SEA | SON | | | | | | | CARE | ER | | | | |
|---|---------|-------------------------|--------|--------------------|------------------|-------|------------|------------------|------------------|---------------|----------------------|---------------|--------|--------|------------|
| Punt Returns | no. | yds | avg | td I | g | | | no. | yds | avg | td I | a | | | |
| Jennings, Gary | 9 | | 2.2 | 0 1 | <u>y</u> 8 | | | 22 | <u>yus</u> 89 | 4.0 | td 0 2 | <u>9</u> 1 | | | |
| Total | 9 | | 2.2 | 0 1 | | | | 22 | 07 | 1.0 | 0 2 | | | | |
| Opponents | 5 | | 7.8 | 0 1 | | | | | | | | | | | |
| Kick Returns | no. | yds | avg | | g | | | no. | yds | avg | td I | g | | | |
| Gibson,Shelton | 12 | 256 | 21.3 | 0 3 | 6 | | | 36 | 867 | 24.1 | 1 10 | 0 | | | |
| Jennings, Gary | 1 | 21 | 21.0 | 0 2 | 1 | | | 6 | 138 | 23.0 | 0 3 | 5 | | | |
| Total | 13 | | 21.3 | | 6 | | | | | | | | | | |
| Opponents | 15 | 388 | 25.9 | 05 | 8 | | | | | | | | | | |
| Interceptions | no. | yds | avg | | g | | | no. | yds | avg | td I | g | | | |
| Douglas, Rasul | 2 | | 27.0 | 1 5 | | | | 3 | 54 | 18.0 | 1 5 | | | | |
| Benton, Al-Rasheed | 1 | | 13.0 | 0 1 | | | | 1 | 13 | 13.0 | | 3 | | | |
| Fleming, Maurice | 1 | | 2.0 | | 2 | | | 1 | 2 | 2.0 | | 2 | | | |
| Tyler, Jeremy | 1 | | 0.0 | 0 | 0 | | | 2 | 16 | 8.0 | 0 1 | 6 | | | |
| Total | 5 | | 13.8 | 1 5 | | | | | | | | | | | |
| Opponents | 5 | 18 | 3.6 | 0 2 | 0 | | | | | | | | | | |
| Fumble Returns | no. | yds | avg | | g | | | no. | yds | avg | td I | g | | | |
| Total | 0 | | 0.0 | | 0 | | | | | | | | | | |
| Opponents | 0 | 0 | 0.0 | 0 | 0 | | | | | | | | | | |
| All Purpose g | rush | rcv | pr | kr | ir | total | avg/g | g | rush | rcv | pr | kr | ir | total | avg/g |
| Gibson, Shelton 4 | 0 | 458 | 0 | 256 | 0 | 714 | 178.5 | 29 | 0 | 1405 | 0 | 867 | 0 | 2272 | 78.3 |
| Crawford, Justin 4 | 331 | 45 | 0 | 0 | 0 | 376 | 94.0 | 4 | 331 | 45 | 0 | 0 | 0 | 376 | 94.0 |
| Shorts Jr., Daikie 4 | 0 | 318 | 0 | 0 | 0 | 318 | 79.5 | 42 | 0 | 1687 | 0 | 0 | 0 | 1687 | 40.2 |
| Shell III, Rushel 4 | 244 | 54 | 0 | 0 | 0 | 298 | 74.5 | 29 | 1740 | 295 | 3 | 61 | 0 | 2099 | 72.4 |
| White, Ka'Raun 4 | 0 | 194 | 0 | 0 | 0 | 194 | 48.5 | 13 | 0 | 469 | 0 | 0 | 0 | 469 | 36.1 |
| Howard, Skyler 4 | 106 | 0 | 0 | 0 | 0 | 106 | 26.5 | 21 | 748 | 0 | 0 | 0 | 0 | 748 | 35.6 |
| Durante, Jovon 4 | 4 | 99 | 0 | 0 | 0 | 103 | 25.8 | 16 | 4 | 477 | 14 | 316 | 0 | 811 | 50.7 |
| McKoy, Kennedy 4 | 39 | 32 | 0 | 0 | 0 | 71 | 17.8 | 4 | 39 | 32 | 0 | 0 | 0 | 71 | 17.8 |
| Jennings, Gary 4 | 0 | 29 | 20 | 21 | 0 | 70 | 17.5 | 17 | 0 | 145 | 89 | 138 | 0 | 372 | 21.9 |
| Douglas, Rasul 4 | 0 | 0 | 0 | 0 | 54 | 54 | 13.5 | 15 | 0 | 0 | 0 | 0 | 54 | 54 | 3.6 |
| Wellman, Elijah 4 | 28 | 8 | 0 | 0 | 0 | 36 | 9.0 | 29 | 105 | 35 | 0 | 0 | 0 | 140 | 4.8 |
| Mathis, Devonte 4 | 0 | 33 | 0 | 0 | 0 | 33 | 8.2 | 30 | 0 | 162 | 0 | 0 | 0 | 162 | 5.4 |
| Benton, Al-Rash 4 | 0 | 0 | 0 | 0 | 13 | 13 | 3.2 5.0 | 30 14 | 0 | 0 29 | 0 | 0 | 13 | 13 | 0.4 |
| Crest Jr., William 2 Simms, Marcus 2 | 10 0 | 0 | 0 0 | 0 | 0 | 10 | 5.0 1.0 | | 144 | | 0 0 | 0 0 | 0 | 173 | 12.4 |
| Simms, Marcus 2 Fleming, Maurice 4 | 0 | 2 | 0 | 0 0 | 0 2 | 2 | 0.5 | 2 4 | 0 0 | 2 0 | 0 | 0 | 0 2 | 2 2 | 1.0 0.5 |
| Orlosky, Tyler 4 | -2 | 0 | 0 | 0 | 2 | -2 | -0.5 | 41 | -2 | 0 | 0 | 0 | 0 | -2 | 0.0 |
| TEAM 2 | -11 | 0 | 0 | 0 | 0 | -11 | -5.5 | 41 | -2 | 0 | 0 | 0 | 0 | -2 | 0.0 |
| Total 4 | 749 | 1272 | 20 | 277 | 69 | | 596.8 | | | | | | | | |
| Opponents 4 | 765 | 909 | 39 | 388 | | 2119 | | | | | | | | | |
| Field Goals | а | tt good | d lon | ig blk | d | | | att | good | long | blkd | | | | |
| Molina, Mike | | | | | 0 | | | 6 | <u>9000</u> 5 | 33 | 0 | | | | |
| Lambert, Josh | | - | | | 0 | | | 92 | 69 | 55 | 6 | | | | |
| Total | | | | | 0 | | | /_ | 0, | 00 | Ū | | | | |
| Opponents | | | | | 0 | | | | | | | | | | |
| Punting | | | no | vde | wa la | blk | | no | vde | ava | la hlk | | | | |
| Kinney, Billy | | | | | ivg Ig 4.2 55 | | | <u>no.</u> 16 | yds 707 | avg 44.2 ! | lg blk | | | | |
| Total | | | | 707 4 | | | | 10 | 707 | 11.2 \ | 50 0 | | | | |
| Opponents | | | | 947 4 ⁻ | | | | | | | | | | | |
| Kickoffs | no | yds a' | vg tb | ob | | | | no. | yds | avo | tb ob | | | | |
| Molina, Mike | | yus a 1364 59 | | | | | | 31 | | | <u>10 00</u> 10 1 | | | | |
| Lambert, Josh | 1 | 42 42 | | | | | | 3 | | 42.7 | 0 0 | | | | |
| Total | | 1406 58 | | | | | | 0 | 120 | | 5 0 | | | | |
| Opponents | | 1044 61 | | | | | | | | | | | | | |
| | | | | | | | | | | | | | | | |

The Automated ScoreBook West Virginia Individual Season/Career Statistics (as of Oct 03, 2016) All games

CAREER

SEASON

| | | | - | | | | | | | | | | | | | | | | | | |
|-------------------------|----|-----|----|-------|-----|------|-------|----|----|----|-----|----|----|----|-------|------|------|-------|----|----|--------|
| ## Defensive Leaders | gp | ua | а | total | | sack | int p | bu | fr | ff | blk | gp | ua | а | total | tfl | | int p | bu | fr | ff blk |
| 22 Harper, Jarrod | 4 | 18 | 8 | 26 | 0.0 | | | 1 | | | | 42 | 62 | 23 | 85 | 4.0 | 1.0 | | 5 | 1 | 1 1 |
| 13 Douglas, Rasul | 4 | 16 | 9 | 25 | 1.0 | | 2 | 4 | | | | 15 | 22 | 11 | 33 | 1.0 | | 3 | 5 | | 1. |
| 8D White, Kyzir | 4 | 19 | 5 | 24 | 3.0 | 1.0 | | 1 | | | | 4 | 19 | 5 | 24 | 3.0 | 1.0 | | 1 | | |
| 30 Arndt, Justin | 4 | 12 | 11 | 23 | 4.0 | 2.0 | | | | | | 39 | 29 | 21 | 50 | 4.0 | 2.0 | | | 1 | 1. |
| 3D Benton, Al-Rasheed | 4 | 14 | 7 | 21 | 0.0 | | 1 | | | | | 30 | 31 | 17 | 48 | 4.0 | | 1 | | | |
| 2D Tyler, Jeremy | 4 | 18 | 3 | 21 | 1.0 | | 1 | 3 | | 1 | | 37 | 56 | 11 | 67 | 4.0 | | 2 | 6 | 1 | 3. |
| 1D Crawford, Antonio | 3 | 14 | 1 | 15 | 1.0 | | | 4 | | | | 3 | 14 | 1 | 15 | 1.0 | | | 4 | | |
| 49 Howard, Darrien | 4 | 9 | 6 | 15 | 1.0 | | | | | | | 29 | 28 | 13 | 41 | 4.5 | 1.0 | | 1 | | |
| 88 Shuler II, Adam | 4 | 7 | 7 | 14 | 0.0 | | | | | 1 | | 4 | 7 | 7 | 14 | 0.0 | | | | | 1. |
| 24 Fleming, Maurice | 4 | 11 | 2 | 13 | 0.0 | | 1 | 2 | | 1 | | 4 | 11 | 2 | 13 | 0.0 | | 1 | 2 | | 1. |
| 97 Nwachukwu, Noble | 4 | 10 | 1 | 11 | 2.0 | 2.0 | | | | | | 39 | 72 | 25 | 97 | 24.0 | 13.5 | | 5 | | 2. |
| 14 Kyeremeh, Nana | 4 | 6 | 3 | 9 | 0.0 | | | 1 | | | | 34 | 33 | 13 | 46 | 0.5 | | 1 | 4 | 1 | 1. |
| 95 Brown, Christian | 4 | 5 | 4 | 9 | 2.0 | | | 1 | 1 | | | 44 | 51 | 26 | 77 | 8.5 | 2.0 | | 2 | 1 | 1. |
| 1E Long, David | 4 | 7 | 2 | 9 | 1.0 | | | | | | | 4 | 7 | 2 | 9 | 1.0 | | | | | |
| 27 Walters, Sean | 4 | 4 | 2 | 6 | 1.0 | | | | | | | 34 | 23 | 5 | 28 | 2.0 | 1.0 | | | | |
| 1B Avery, Toyous | 2 | 5 | | 5 | 0.0 | | | 1 | | | | 2 | 5 | | 5 | 0.0 | | | 1 | | |
| 18 Gross Jr., Marvin | 4 | 2 | 3 | 5 | 0.0 | | | | | | | 28 | 21 | 13 | 34 | 1.5 | | | | | |
| 7D Shariff, Khairi | 4 | 4 | | 4 | 0.0 | | | | 1 | | | 17 | 9 | 1 | 10 | 0.0 | | | | 1 | |
| 19 Battle, Elijah | 2 | 3 | | 3 | 0.0 | | | | | | | 2 | 3 | | 3 | 0.0 | | | | | |
| 5D Preston, Xavier | 3 | 3 | | 3 | 0.0 | | | | | | | 25 | 14 | 9 | 23 | 3.0 | | | | | |
| 5 Durante, Jovon | 4 | 2 | | 2 | 0.0 | | | | | | | 16 | 2 | | 2 | 0.0 | | | | | |
| 9D Stewart, Jovanni | 3 | 2 | | 2 | 0.0 | | | | | | | 3 | 2 | | 2 | 0.0 | | | | | |
| 92 Lewis, Jon | 4 | 1 | 1 | 2 | 0.0 | | | | | | | 18 | 4 | 6 | 10 | 0.0 | | | | | |
| 28 Wellman, Elijah | 4 | 1 | 1 | 2 | 0.0 | | | | | | | 29 | 1 | 1 | 2 | 0.0 | | | | | |
| 38 Commodore, Shane | 4 | 1 | 1 | 2 | 0.0 | | | | | | | 10 | 2 | 3 | 5 | 0.0 | | | | | |
| 44 Christian II, Hodari | 3 | 1 | | 1 | 0.0 | | | | | | | 12 | 4 | | 4 | 0.0 | | | | | 1. |
| 1 Gibson, Shelton | 4 | 1 | | 1 | 0.0 | | | | | | | 29 | 12 | 3 | 15 | 0.0 | | | | | 1. |
| 4 McKoy, Kennedy | 4 | | 1 | 1 | 0.0 | | | | | | | 4 | | 1 | 1 | 0.0 | | | | | |
| 31 Sandwisch, Zach | 1 | 1 | | 1 | 0.0 | | | | | | | 1 | 1 | | 1 | 0.0 | | | | | |
| 62 Bosch, Kyle | 4 | 1 | | 1 | 0.0 | | | | | | | 17 | 1 | | 1 | 0.0 | | | | | |
| 46 Donahue, Reese | 3 | 1 | | 1 | 0.0 | | | | | | | 3 | 1 | | 1 | 0.0 | | | | | |
| 48 Molina, Mike | 4 | 1 | | 1 | 0.0 | | | | | | | 9 | 2 | | 2 | 0.0 | | | | | |
| Total | 4 | 200 | 78 | 278 | 17 | 5 | 5 | 18 | 2 | 3 | | | | | | | | | | | |
| Opponents | 4 | 228 | 58 | 286 | 16 | 4 | 5 | 10 | 3 | 1 | | | | | | | | | | | |
| | | | | | | | | | | | | | | | | | | | | | |

The Automated ScoreBook West Virginia Team Game-by-Game (as of Oct 03, 2016) All games

TEAM STATISTICS

| | | | Rushing | g | | I | Receivir | ıg | | Pas | sing | | | Kio | k Retu | ırns | | Pu | nt Retu | ırns | | tot |
|-----------|------------------|-----|---------|----|----|-----|----------|----|----|-------------|------|----|----|-----|--------|------|----|-----|---------|------|----|------|
| Date | Opponent | no. | yds | td | lg | no. | yds | td | lg | cmp-att-int | yds | td | lg | no. | yds | td | lg | no. | yds | td | Ig | off |
| Sep 3 | MISSOURI | 48 | 241 | 2 | 29 | 23 | 253 | 0 | 29 | 23-37-2 | 253 | 0 | 29 | 2 | 64 | 0 | 34 | 4 | 7 | 0 | 8 | 494 |
| Sep 10 | YOUNGSTOWN STATE | 46 | 235 | 0 | 22 | 20 | 389 | 5 | 57 | 20-33-1 | 389 | 5 | 57 | 2 | 38 | 0 | 21 | 2 | 17 | 0 | 18 | 624 |
| Sep 24 | vs BYU | 35 | 149 | 3 | 21 | 31 | 332 | 1 | 51 | 31-40-1 | 332 | 1 | 51 | 6 | 119 | 0 | 36 | 0 | 0 | 0 | 0 | 481 |
| Oct. 1 | KANSAS STATE | 35 | 124 | 1 | 21 | 24 | 298 | 1 | 52 | 24-41-1 | 298 | 1 | 52 | 3 | 56 | 0 | 19 | 3 | -4 | 0 | 4 | 422 |
| West Virg | inia | 164 | 749 | 6 | 29 | 98 | 1272 | 7 | 57 | 98-151-5 | 1272 | 7 | 57 | 13 | 277 | 0 | 36 | 9 | 20 | 0 | 18 | 2021 |
| 0 | | 170 | 765 | 5 | 56 | 72 | 909 | 4 | 74 | 72-151-5 | 909 | 4 | 74 | 15 | 388 | 0 | 58 | 5 | 39 | 0 | 19 | 1674 |

Games: 4 • Avg/rush: 4.6 • Avg/catch: 13.0 • Pass effic: 144.34 • KR avg: 21.3 • PR avg: 2.2 • All purpose avg/game: 596.8 • Total offense avg/gm: 505.2

| | | | Та | ckles | | Sacks | Fun | nble | Pass I | Defens | e | blkd | PAT / | Attempt | S | | off | |
|---------|------------------|-----|----|-------|---------|--------|-----|--------|---------|--------|------|------|-------|---------|-----|-----|-----|-----|
| Date | Opponent | ua | а | total | tfl-yds | no-yds | ff | fr-yds | int-yds | qbh | brup | kick | kick | rush | rcv | saf | t/o | pts |
| Sep 3 | MISSOURI | 65 | 10 | 75 | 3.0-13 | 1.0-9 | 1 | 1-0 | 0-0 | 0 | 6 | 0 | 2-2 | 0 | 0 | 0 | 3 | 26 |
| Sep 10 | YOUNGSTOWN STATE | 52 | 10 | 62 | 4.0-8 | 0.0-0 | 0 | 0-0 | 1-13 | 1 | 6 | 0 | 5-5 | 0 | 0 | 0 | 0 | 38 |
| Sep 24 | vs BYU | 38 | 42 | 80 | 2.0-7 | 1.0-6 | 2 | 1-0 | 3-56 | 1 | 4 | 0 | 5-5 | 0 | 0 | 0 | 14 | 35 |
| Oct. 1 | KANSAS STATE | 45 | 16 | 61 | 8.0-37 | 3.0-22 | 0 | 0-0 | 1-0 | 1 | 2 | 0 | 2-2 | 0 | 0 | 0 | 0 | 17 |
| West Vi | rginia | 200 | 78 | 278 | 17.0-65 | 5.0-37 | 3 | 2-0 | 5-69 | 3 | 18 | 0 | 14-14 | 0 | 0 | 0 | 17 | 116 |
| | | 228 | 58 | 286 | 16.0-38 | 4.0-15 | 1 | 3-0 | 5-18 | 8 | 10 | 0 | 6-6 | 0 | 1 | 0 | 10 | 80 |

| | | | | Pun | iting | | | | | Field | Goals | 1 | | Ki | ckoffs | | |
|-------------------------|-----|-----|------|------|-------|----|----|-----|-----|--------|-------|------|-----|------|--------|----|----|
| Date Opponent | no. | yds | avg | long | blkd | tb | fc | 50+ | i20 | md-att | long | blkd | no. | yds | avg | tb | ob |
| Sep 3 MISSOURI | 5 | 227 | 45.4 | 53 | 0 | 2 | 1 | 1 | 1 | 4-4 | 33 | 0 | 7 | 435 | 62.1 | 4 | 0 |
| Sep 10 YOUNGSTOWN STATE | 4 | 197 | 49.2 | 55 | 0 | 1 | 0 | 2 | 1 | 1-2 | 32 | 0 | 7 | 441 | 63.0 | 3 | 0 |
| Sep 24 vs BYU | 3 | 123 | 41.0 | 46 | 0 | 0 | 1 | 0 | 1 | 0-0 | 0 | 0 | 6 | 320 | 53.3 | 0 | 1 |
| Oct. 1 KANSAS STATE | 4 | 160 | 40.0 | 46 | 0 | 0 | 1 | 0 | 2 | 1-2 | 37 | 0 | 4 | 210 | 52.5 | 0 | 0 |
| West Virginia | 16 | 707 | 44.2 | 55 | 0 | 3 | 3 | 3 | 5 | 6-8 | 37 | 0 | 24 | 1406 | 58.6 | 7 | 1 |
| - | 23 | 947 | 41.2 | 59 | 0 | 3 | 1 | 5 | 7 | 6-9 | 37 | 0 | 17 | 1044 | 61.4 | 3 | 1 |

The Automated ScoreBook West Virginia Opponent Game-by-Game (as of Oct 03, 2016) All games

OPPONENT STATISTICS

| | | | Rushing | g | | Receivir | ng | | Pas | sing | | 1 | Kio | k Reti | urns | | Pu | nt Retu | ırns | | tot |
|----------|------------------|-----|---------|-------|-----|----------|----|----|-------------|------|----|----|-----|--------|------|----|-----|---------|------|----|------|
| Date | Opponent | no. | yds | td lo | no. | yds | td | lg | cmp-att-int | yds | td | lg | no. | yds | td | lg | no. | yds | td | Ig | off |
| Sep 3 | MISSOURI | 47 | 180 | 0 2 | 24 | 282 | 1 | 42 | 24-53-0 | 282 | 1 | 42 | 3 | 59 | 0 | 23 | 1 | 2 | 0 | 2 | 462 |
| Sep 10 | YOUNGSTOWN STATE | 41 | 185 | 2 16 | 15 | 220 | 1 | 74 | 15-32-1 | 220 | 1 | 74 | 4 | 107 | 0 | 39 | 2 | 21 | 0 | 19 | 405 |
| Sep 24 | vs BYU | 40 | 280 | 2 56 | 23 | 241 | 2 | 29 | 23-36-3 | 241 | 2 | 29 | 5 | 121 | 0 | 50 | 1 | 16 | 0 | 16 | 521 |
| Oct. 1 | KANSAS STATE | 42 | 120 | 1 20 | 10 | 166 | 0 | 37 | 10-30-1 | 166 | 0 | 37 | 3 | 101 | 0 | 58 | 1 | 0 | 0 | 0 | 286 |
| Opponent | S | 170 | 765 | 5 56 | 72 | 909 | 4 | 74 | 72-151-5 | 909 | 4 | 74 | 15 | 388 | 0 | 58 | 5 | 39 | 0 | 19 | 1674 |
| | | 164 | 749 | 6 29 | 98 | 1272 | 7 | 57 | 98-151-5 | 1272 | 7 | 57 | 13 | 277 | 0 | 36 | 9 | 20 | 0 | 18 | 2021 |

Games: 4 • Avg/rush: 4.5 • Avg/catch: 12.6 • Pass effic: 100.37 • KR avg: 25.9 • PR avg: 7.8 • All purpose avg/game: 529.8 • Total offense avg/gm: 418.5

| | 1 | Та | ckles | | Sacks | Fun | nble | Pass | Defens | e | blkd | PAT A | Attempt | S | | off | |
|-------------------------|-----|----|-------|---------|--------|-----|--------|---------|--------|------|------|-------|---------|-----|-----|-----|-----|
| Date Opponent | ua | а | total | tfl-yds | no-yds | ff | fr-yds | int-yds | qbh | brup | kick | kick | rush | rcv | saf | t/o | pts |
| Sep 3 MISSOURI | 69 | 6 | 75 | 6.0-15 | 0.0-0 | 0 | 1-0 | 24 | 0 | 1 | 0 | 0-0 | 0 | 1 | 0 | 0 | 11 |
| Sep 10 YOUNGSTOWN STATE | 61 | 8 | 69 | 1.0-1 | 0.0-0 | 0 | 0-0 | 1-2 | 3 | 4 | 0 | 3-3 | 0 | 0 | 0 | 0 | 21 |
| Sep 24 vs BYU | 44 | 36 | 80 | 4.0-5 | 1.0-1 | 0 | 1-0 | 1-20 | 0 | 2 | 0 | 2-2 | 0 | 0 | 0 | 3 | 32 |
| Oct. 1 KANSAS STATE | 54 | 8 | 62 | 5.0-17 | 3.0-14 | 1 | 1-0 | 1-0 | 5 | 3 | 0 | 1-1 | 0 | 0 | 0 | 7 | 16 |
| Opponents | 228 | 58 | 286 | 16.0-38 | 4.0-15 | 1 | 3-0 | 5-18 | 8 | 10 | 0 | 6-6 | 0 | 1 | 0 | 10 | 80 |
| | 200 | 78 | 278 | 17.0-65 | 5.0-37 | 3 | 2-0 | 5-69 | 3 | 18 | 0 | 14-14 | 0 | 0 | 0 | 17 | 116 |

| | | | | Pur | iting | | | | | Field | Goals | | | Ki | ckoffs | | |
|-------------------------|-----|-----|------|------|-------|----|----|-----|-----|--------|-------|------|-----|------|--------|----|----|
| Date Opponent | no. | yds | avg | long | blkd | tb | fc | 50+ | i20 | md-att | long | blkd | no. | yds | avg | tb | ob |
| Sep 3 MISSOURI | 8 | 314 | 39.2 | 50 | 0 | 0 | 0 | 1 | 3 | 1-3 | 24 | 0 | 2 | 122 | 61.0 | 0 | 0 |
| Sep 10 YOUNGSTOWN STATE | 8 | 356 | 44.5 | 59 | 0 | 3 | 0 | 3 | 3 | 0-0 | 0 | 0 | 4 | 257 | 64.2 | 2 | 0 |
| Sep 24 vs BYU | 2 | 70 | 35.0 | 42 | 0 | 0 | 0 | 0 | 1 | 2-2 | 25 | 0 | 6 | 376 | 62.7 | 0 | 0 |
| Oct. 1 KANSAS STATE | 5 | 207 | 41.4 | 50 | 0 | 0 | 1 | 1 | 0 | 3-4 | 37 | 0 | 5 | 289 | 57.8 | 1 | 1 |
| Opponents | 23 | 947 | 41.2 | 59 | 0 | 3 | 1 | 5 | 7 | 6-9 | 37 | 0 | 17 | 1044 | 61.4 | 3 | 1 |
| | 16 | 707 | 44.2 | 55 | 0 | 3 | 3 | 3 | 5 | 6-8 | 37 | 0 | 24 | 1406 | 58.6 | 7 | 1 |

The Automated ScoreBook West Virginia Red-Zone Results (as of Oct 03, 2016) All games

West Virginia Inside Opponent Red-Zone

| | | | | Times | Times | Total | | Rush | Pass | FGs | | Failed | to sco | re inside | RZ | |
|--------------|------------------|---|-------|-------|--------|-------|-----|------|------|------|-----|--------|--------|-----------|------|------|
| Date | Opponent | | Score | In RZ | Scored | Pts | TDs | TDs | TDs | Made | FGA | Down | Int | Fumb | Half | Game |
| Sep 3, 2016 | MISSOURI | W | 26-11 | 5 | 5 | 19 | 1 | 1 | 0 | 4 | 0 | 0 | 0 | 0 | 0 | 0 |
| Sep 10, 2016 | YOUNGSTOWN STATE | W | 38-21 | 3 | 2 | 10 | 1 | 0 | 1 | 1 | 1 | 0 | 0 | 0 | 0 | 0 |
| Sep 24, 2016 | vs BYU | W | 35-32 | 5 | 4 | 28 | 4 | 3 | 1 | 0 | 0 | 0 | 0 | 1 | 0 | 0 |
| Oct. 1, 2016 | KANSAS STATE | W | 17-16 | 5 | 3 | 17 | 2 | 1 | 1 | 1 | 1 | 0 | 0 | 1 | 0 | 0 |
| | Totals | | | 18 | 14 | 74 | 8 | 5 | 3 | 6 | 2 | 0 | 0 | 2 | 0 | 0 |
| | 14 of 18 (77.8%) | | | | | | | | | | | | | | | |

Opponents Inside West Virginia Red-Zone

| | | | | Times | Times | Total | | Rush | Pass | FGs | | Failed | to sco | re inside | RZ | |
|--------------|------------------|---|-------|-------|--------|-------|-----|------|------|------|-----|--------|--------|-----------|------|------|
| Date | Opponent | | Score | In RZ | Scored | Pts | TDs | TDs | TDs | Made | FGA | Down | Int | Fumb | Half | Game |
| Sep 3, 2016 | MISSOURI | W | 26-11 | 5 | 2 | 11 | 1 | 0 | 1 | 1 | 2 | 1 | 0 | 0 | 0 | 0 |
| Sep 10, 2016 | YOUNGSTOWN STATE | W | 38-21 | 2 | 2 | 14 | 2 | 2 | 0 | 0 | 0 | 0 | 0 | 0 | 0 | 0 |
| Sep 24, 2016 | vs BYU | W | 35-32 | 5 | 5 | 25 | 3 | 2 | 1 | 2 | 0 | 0 | 0 | 0 | 0 | 0 |
| Oct. 1, 2016 | KANSAS STATE | W | 17-16 | 4 | 4 | 16 | 1 | 1 | 0 | 3 | 0 | 0 | 0 | 0 | 0 | 0 |
| | Totals | | | 16 | 13 | 66 | 7 | 5 | 2 | 6 | 2 | 1 | 0 | 0 | 0 | 0 |
| | 13 of 16 (81.2%) | | | | | | | | | | | | | | | |

The Automated ScoreBook West Virginia By-Quarter Statistics (as of Oct 03, 2016) All games

3rd-Down Conversions

| Date | Opponent | | Score | Overa | all | 1st Q | tr | 2nd C | 0tr | 3rd Q | tr | 4th Q | tr | Overtin | ne |
|--------------|------------------|---|-------|-------|------|-------|------|-------|------|-------|------|-------|------|---------|-----|
| Sep 3, 2016 | MISSOURI | W | 26-11 | 6-16 | 37.5 | 2-4 | 50.0 | 1-5 | 20.0 | 3-5 | 60.0 | 0-2 | 0.0 | | |
| Sep 10, 2016 | YOUNGSTOWN STATE | W | 38-21 | 10-15 | 66.7 | 2-3 | 66.7 | 3-5 | 60.0 | 5-6 | 83.3 | 0-1 | 0.0 | | |
| Sep 24, 2016 | vs BYU | W | 35-32 | 6-12 | 50.0 | 2-3 | 66.7 | 1-2 | 50.0 | 1-2 | 50.0 | 2-5 | 40.0 | | |
| Oct. 1, 2016 | KANSAS STATE | W | 17-16 | 4-14 | 28.6 | 1-3 | 33.3 | 0-3 | 0.0 | 1-4 | 25.0 | 2-4 | 50.0 | | |
| | West Virginia | | | 26-57 | 45.6 | 7-13 | 53.8 | 5-15 | 33.3 | 10-17 | 58.8 | 4-12 | 33.3 | 0-0 | 0.0 |
| | Opponents | | | 33-71 | 46.5 | 7-15 | 46.7 | 8-19 | 42.1 | 7-17 | 41.2 | 11-20 | 55.0 | 0-0 | 0.0 |

4th-Down Conversions

| Date | Opponent | | Score | Overa | ıll | 1st C | Ωtr | 2nd C | 0tr | 3rd C | 2tr | 4th Q | tr | Overtin | ne |
|--------------|------------------|---|-------|-------|------|-------|-------|-------|-----|-------|-------|-------|------|---------|-----|
| Sep 3, 2016 | MISSOURI | W | 26-11 | 0-0 | 0.0 | 0-0 | 0.0 | 0-0 | 0.0 | 0-0 | 0.0 | 0-0 | 0.0 | | |
| Sep 10, 2016 | YOUNGSTOWN STATE | W | 38-21 | 0-0 | 0.0 | 0-0 | 0.0 | 0-0 | 0.0 | 0-0 | 0.0 | 0-0 | 0.0 | | |
| Sep 24, 2016 | vs BYU | W | 35-32 | 1-2 | 50.0 | 1-1 | 100.0 | 0-0 | 0.0 | 0-1 | 0.0 | 0-0 | 0.0 | | |
| Oct. 1, 2016 | KANSAS STATE | W | 17-16 | 2-3 | 66.7 | 0-1 | 0.0 | 0-0 | 0.0 | 2-2 | 100.0 | 0-0 | 0.0 | | |
| | West Virginia | | | 3-5 | 60.0 | 1-2 | 50.0 | 0-0 | 0.0 | 2-3 | 66.7 | 0-0 | 0.0 | 0-0 | 0.0 |
| | Opponents | | | 2-4 | 50.0 | 0-0 | 0.0 | 0-0 | 0.0 | 0-0 | 0.0 | 2-4 | 50.0 | 0-0 | 0.0 |

3rd Qtr 4th Qtr Overtime Date Opponent Score Overall 1st Qtr 2nd Qtr Sep 3, 2016 MISSOURI 34:13 10:17 7:46 10:19 5:51 W 26-11 Sep 10, 2016 YOUNGSTOWN STATE W 38-21 28:11 5:28 7:54 7:56 6:53 Sep 24, 2016 vs BYU 35-32 29:16 7:26 6:06 6:37 9:07 W Oct. 1, 2016 KANSAS STATE W 17-16 26:18 7:22 4:59 7:32 6:25 30:33 28:16 0:00 West Virginia Total 117:58 26:45 32:24 8:06 27:36 Avg. Total 29:29 7:38 29:27 6:41 33:15 7:04 0:00 Opponents 31:44 122:02 0:00 7:21 30:30 6:54 7:56 0:00 Avg. 8:18

Time of Possession

| ## | PLAYER | GP-GS | MU | YSU | BYU | KS |
|----------|------------------------------|------------|------------|------------|-----------|------------|
| 23 | Adams, Jordan | 2/- | XXX | | | XXX |
| 30 | Arndt, Justin | 4/4 | START | START | START | START |
| 1B | Avery, Toyous | 2/- | XXX | XXX | | |
| 19 | Battle, Elijah | 2/- | XXX | | | XXX |
| 3D | Benton, A | 4/4 | START | START | START | START |
| 62 | Bosch, Kyle | 4/4 | START | START | START | START |
| 95 | Brown, C | 4/4 | START | START | START | START |
| 55 | Cajuste, Yodny | 1/1 | START | | | |
| 44 | Christian, H | 3/- | XXX | XXX | XXX | |
| 11 | Chugunov, Chris | 1/- | XXX | | | |
| 38 | Commodore, S | 4/- | XXX | XXX | XXX | XXX |
| 1D | Crawford, A. | 3/3 | START | START | START | |
| 25 | Crawford, J | 4/1 | START | XXX | XXX | XXX |
| 16 | Crest, William | 2/- | XXX | XXX | | |
| 40 | Daniels, Mike | 1/- | XXX | | | |
| 46 | Donahue, Reese | 3/- | XXX | XXX | XXX | |
| 13 | Douglas, Rasul | 4/3 | XXX | START | START | START |
| 89 | Dowdy, Rob | 4/- | XXX | XXX | XXX | XXX |
| 5 | Durante, Jovon | 4/3 | XXX | START | START | START |
| 47 | Ferns, Michael | 4/- | XXX | XXX | XXX | XXX |
| 24 | Fleming, M | 4/2 | START | XXX | XXX | START |
| 1 | Gibson, Shelton | 4/4 | START | START | START | START |
| 18 | Gross, Marvin | 4/- | XXX | XXX | XXX | XXX |
| 22 | Harper, Jarrod | 4/4 | START | START | START | START |
| 45 | Hensley, Adam | 1/- | XXX | CTADT | | CTADT |
| 49 | Howard, Darrien | 4/4 | START | START | START | START |
| 3 | Howard, Skyler | 4/4 | START | START | START | START |
| 12 | Jennings, Gary | 4/- | XXX | XXX | XXX | XXX |
| 15 | Kinney, Billy | 4/- 4/- | XXX | XXX | XXX | XXX |
| 14 | Kyeremeh, Nana | 4/- 1/- | XXX | XXX | XXX | XXX XXX |
| 86 77 | Lambert, Josh | 4/4 | CTADT | CTADT | СТАПТ | |
| | Lazard, Marcell | | START | START | START | START |
| 92 56 | Lewis, Jon Lingafelter, G | 4/- 2/- | XXX XXX | XXX XXX | XXX | XXX |
| 50 1E | Long, David | 4/1 | XXX | XXX | XXX | START |
| 1E 82 | Mathis, Devonte | 4/1 | XXX | XXX | XXX | XXX |
| oz 70 | Matteo, Tony | 4/- | START | START | START | START |
| 53 | McKivitz, C | 4/4 | XXX | START | XXX | XXX |
| 55 4 | McKoy, Kennedy | 4/1 | XXX | XXX | XXX | XXX |
| 4 52 | Meadows, Nick | 4/- | XXX | XXX | XXX | XXX |
| 52 48 | Molina, Mike | 4/- | XXX | XXX | XXX | XXX |
| 40 97 | Nwachukwu, N | 4/- | START | START | START | START |
| 97 65 | Orlosky, Tyler | 4/4 | START | START | START | START |
| 57 | Pankey, Adam | 3/2 | | XXX | START | START |
| 57 5D | Preston, Xavier | 3/2 | | XXX | XXX | XXX |
| 85 | Rogers, Ricky | 1/- | | XXX | | |
| oo 31 | Sandwisch, Zach | 1/- | XXX | | | |
| 31 | Januwisch, Zach | 1/- | ~~~ | | | |

| ## | PLAYER | GP-GS | MU | YSU | BYU | KS |
|----|-----------------|-------|-------|-------|-------|-------|
| 2E | Shariff, Khairi | 4/- | XXX | XXX | XXX | XXX |
| 7 | Shell, Rushel | 4/4 | START | START | START | START |
| 6 | Shorts, Daikiel | 4/4 | START | START | START | START |
| 67 | Shriner, Alec | 2/- | XXX | XXX | | |
| 88 | Shuler II, Adam | 4/- | XXX | XXX | XXX | XXX |
| 8 | Simms, Marcus | 2/- | | | XXX | XXX |
| 9 | Smothers, S | 1/- | | XXX | | |
| 9D | Stewart, J | 3/- | | XXX | XXX | XXX |
| 74 | Townes, S | 2/- | XXX | XXX | | |
| 2D | Tyler, Jeremy | 4/4 | START | START | START | START |
| 27 | Walters, Sean | 4/3 | START | START | START | XXX |
| 28 | Wellman, Elijah | 4/- | XXX | XXX | XXX | XXX |
| 81 | Wesco, Trevon | 1/- | | | | XXX |
| 2 | White, Ka'Raun | 4/4 | START | START | START | START |
| 8D | White, Kyzir | 4/4 | START | START | START | START |
| 87 | Wolfley, Stone | 1/- | XXX | | | |

INDIVIDUAL GAME HIGHS

| Rushes | 21 | Crawford, Justin vs Missouri (Sep 3, 2016) |
|---------------------|------|---|
| Yards Rushing | 104 | Crawford, Justin vs Kansas State (Oct. 1, 2016) |
| TD Rushes | 2 | Shell III, Rushel vs BYU (Sep 24, 2016) |
| Long Rush | 29 | Crawford, Justin vs Missouri (Sep 3, 2016) |
| Pass attempts | 41 | Howard, Skyler vs Kansas State (Oct. 1, 2016) |
| Pass completions | 31 | Howard, Skyler vs BYU (Sep 24, 2016) |
| Yards Passing | 389 | Howard, Skyler vs Youngstown State (Sep 10, 2016) |
| TD Passes | 5 | Howard, Skyler vs Youngstown State (Sep 10, 2016) |
| Long Pass | 57 | Howard, Skyler vs Youngstown State (Sep 10, 2016) |
| Receptions | 8 | Shorts Jr., Daikiel vs Missouri (Sep 3, 2016) |
| Yards Receiving | 171 | Gibson, Shelton vs Youngstown State (Sep 10, 2016) |
| TD Receptions | 2 | Gibson, Shelton vs Youngstown State (Sep 10, 2016) |
| Long Reception | 57 | Gibson, Shelton vs Youngstown State (Sep 10, 2016) |
| Field Goals | 4 | Molina, Mike vs Missouri (Sep 3, 2016) |
| Long Field Goal | 37 | Lambert, Josh vs Kansas State (Oct. 1, 2016) |
| Punts | 5 | Kinney, Billy vs Missouri (Sep 3, 2016) |
| Punting Avg | 49.2 | Kinney, Billy vs Youngstown State (Sep 10, 2016) |
| Long Punt | 55 | Kinney, Billy vs Youngstown State (Sep 10, 2016) |
| Punts inside 20 | 2 | Kinney, Billy vs Kansas State (Oct. 1, 2016) |
| Long Punt Return | 18 | Jennings, Gary vs Youngstown State (Sep 10, 2016) |
| Long Kickoff Return | 36 | Gibson, Shelton vs BYU (Sep 24, 2016) |
| Tackles | 11 | Douglas, Rasul vs Youngstown State (Sep 10, 2016) |
| Sacks | 1.0 | Arndt, Justin vs Missouri (Sep 3, 2016) |
| | 1.0 | Nwachukwu, Noble vs BYU (Sep 24, 2016) |
| | 1.0 | White, Kyzir vs Kansas State (Oct. 1, 2016) |
| | 1.0 | Arndt, Justin vs Kansas State (Oct. 1, 2016) |
| | 1.0 | Nwachukwu, Noble vs Kansas State (Oct. 1, 2016) |
| Tackles For Loss | 2.0 | Arndt, Justin vs Missouri (Sep 3, 2016) |
| Interceptions | 1 | Benton, Al-Rasheed vs Youngstown State (Sep 10, 2016) |
| | 1 | Douglas, Rasul vs BYU (Sep 24, 2016) |
| | 1 | Fleming, Maurice vs BYU (Sep 24, 2016) |
| | 1 | Tyler, Jeremy vs BYU (Sep 24, 2016) |
| | 1 | Douglas, Rasul vs Kansas State (Oct. 1, 2016) |
| | ı | |

TEAM GAME HIGHS

| | 1 | |
|------------------|------|------------------------------------|
| Rushes | 48 | vs Missouri (Sep 3, 2016) |
| Yards Rushing | 241 | vs Missouri (Sep 3, 2016) |
| Yards Per Rush | 5.1 | vs Youngstown State (Sep 10, 2016) |
| TD Rushes | 3 | vs BYU (Sep 24, 2016) |
| Pass attempts | 41 | vs Kansas State (Oct. 1, 2016) |
| Pass completions | 31 | vs BYU (Sep 24, 2016) |
| Yards Passing | 389 | vs Youngstown State (Sep 10, 2016) |
| Yards Per Pass | 11.8 | vs Youngstown State (Sep 10, 2016) |
| TD Passes | 5 | vs Youngstown State (Sep 10, 2016) |
| Total Plays | 85 | vs Missouri (Sep 3, 2016) |
| Total Offense | 624 | vs Youngstown State (Sep 10, 2016) |
| Yards Per Play | 7.9 | vs Youngstown State (Sep 10, 2016) |
| Points | 38 | vs Youngstown State (Sep 10, 2016) |
| Sacks By | 3 | vs Kansas State (Oct. 1, 2016) |
| First Downs | 30 | vs Youngstown State (Sep 10, 2016) |
| Penalties | 6 | vs Youngstown State (Sep 10, 2016) |
| | 6 | vs Kansas State (Oct. 1, 2016) |
| Penalty Yards | 60 | vs Kansas State (Oct. 1, 2016) |
| Turnovers | 3 | vs Missouri (Sep 3, 2016) |
| Interceptions By | 3 | vs BYU (Sep 24, 2016) |
| Punts | 5 | vs Missouri (Sep 3, 2016) |
| Punting Avg | 49.2 | vs Youngstown State (Sep 10, 2016) |
| Long Punt | 55 | vs Youngstown State (Sep 10, 2016) |
| Punts inside 20 | 2 | vs Kansas State (Oct. 1, 2016) |
| Long Punt Return | 18 | vs Youngstown State (Sep 10, 2016) |

OPPONENT INDIVIDUAL GAME HIGHS

| Rushes | 24 | WILLIAMS, Jamaa, vs BYU (Sep 24, 2016) |
|---------------------|------|---|
| Yards Rushing | 169 | WILLIAMS, Jamaa, vs BYU (Sep 24, 2016) |
| TD Rushes | 2 | WILLIAMS, Jamaa, vs BYU (Sep 24, 2016) |
| Long Rush | 56 | WILLIAMS, Jamaa, vs BYU (Sep 24, 2016) |
| Pass attempts | 51 | Lock, Drew, vs Missouri (Sep 3, 2016) |
| Pass completions | 23 | Lock, Drew, vs Missouri (Sep 3, 2016) |
| | 23 | HILL, Taysom, vs BYU (Sep 24, 2016) |
| Yards Passing | 280 | Lock, Drew, vs Missouri (Sep 3, 2016) |
| TD Passes | 2 | HILL, Taysom, vs BYU (Sep 24, 2016) |
| Long Pass | 74 | Davis, Ricky, vs Youngstown State (Sep 10, 2016) |
| Receptions | 8 | Moore, J'Mon, vs Missouri (Sep 3, 2016) |
| Yards Receiving | 104 | Moore, J'Mon, vs Missouri (Sep 3, 2016) |
| TD Receptions | 1 | Black, Chris, vs Missouri (Sep 3, 2016) |
| | 1 | Bailey, Alvin, vs Youngstown State (Sep 10, 2016) |
| | 1 | JUERGENS, Mitch, vs BYU (Sep 24, 2016) |
| | 1 | LAULU-PUTUTAU,M, vs BYU (Sep 24, 2016) |
| Long Reception | 74 | Bailey, Alvin, vs Youngstown State (Sep 10, 2016) |
| Field Goals | 3 | McCrane, M., vs Kansas State (Oct. 1, 2016) |
| Long Field Goal | 37 | McCrane, M., vs Kansas State (Oct. 1, 2016) |
| Punts | 8 | Fatony, Corey, vs Missouri (Sep 3, 2016) |
| | 8 | Schuler, Mark, vs Youngstown State (Sep 10, 2016) |
| Punting Avg | 44.5 | Schuler, Mark, vs Youngstown State (Sep 10, 2016) |
| Long Punt | 59 | Schuler, Mark, vs Youngstown State (Sep 10, 2016) |
| Punts inside 20 | 3 | Fatony, Corey, vs Missouri (Sep 3, 2016) |
| | 3 | Schuler, Mark, vs Youngstown State (Sep 10, 2016) |
| Long Punt Return | 19 | Townsend,Darien, vs Youngstown State (Sep 10, 2016) |
| Long Kickoff Return | 58 | Pringle, Byron, vs Kansas State (Oct. 1, 2016) |
| Tackles | 14 | WARNER, Fred, vs BYU (Sep 24, 2016) |
| | 14 | Lee, Elijah, vs Kansas State (Oct. 1, 2016) |
| Sacks | 2.0 | Willis, Jordan, vs Kansas State (Oct. 1, 2016) |
| Tackles For Loss | 2.0 | Willis, Jordan, vs Kansas State (Oct. 1, 2016) |
| Interceptions | 1 | Penton, Aarion, vs Missouri (Sep 3, 2016) |
| | 1 | Sherrils, A, vs Missouri (Sep 3, 2016) |
| | 1 | Thompson, Eric, vs Youngstown State (Sep 10, 2016) |
| | 1 | PAU'U, Butch, vs BYU (Sep 24, 2016) |
| | 1 | Lee, Elijah, vs Kansas State (Oct. 1, 2016) |
| | | |

OPPONENT TEAM GAME HIGHS

| Rushes | 47 | vs Missouri (Sep 3, 2016) |
|------------------|------|------------------------------------|
| Yards Rushing | 280 | vs BYU (Sep 24, 2016) |
| Yards Per Rush | 7.0 | vs BYU (Sep 24, 2016) |
| TD Rushes | 2 | vs Youngstown State (Sep 10, 2016) |
| | 2 | vs BYU (Sep 24, 2016) |
| Pass attempts | 53 | vs Missouri (Sep 3, 2016) |
| Pass completions | 24 | vs Missouri (Sep 3, 2016) |
| Yards Passing | 282 | vs Missouri (Sep 3, 2016) |
| Yards Per Pass | 6.9 | vs Youngstown State (Sep 10, 2016) |
| TD Passes | 2 | vs BYU (Sep 24, 2016) |
| Total Plays | 100 | vs Missouri (Sep 3, 2016) |
| Total Offense | 521 | vs BYU (Sep 24, 2016) |
| Yards Per Play | 6.9 | vs BYU (Sep 24, 2016) |
| Points | 32 | vs BYU (Sep 24, 2016) |
| Sacks By | 3 | vs Kansas State (Oct. 1, 2016) |
| First Downs | 27 | vs BYU (Sep 24, 2016) |
| Penalties | 8 | vs BYU (Sep 24, 2016) |
| Penalty Yards | 64 | vs Youngstown State (Sep 10, 2016) |
| Turnovers | 4 | vs BYU (Sep 24, 2016) |
| Interceptions By | 2 | vs Missouri (Sep 3, 2016) |
| Punts | 8 | vs Missouri (Sep 3, 2016) |
| | 8 | vs Youngstown State (Sep 10, 2016) |
| Punting Avg | 44.5 | vs Youngstown State (Sep 10, 2016) |
| Long Punt | 59 | vs Youngstown State (Sep 10, 2016) |
| Punts inside 20 | 3 | vs Missouri (Sep 3, 2016) |
| | 3 | vs Youngstown State (Sep 10, 2016) |
| Long Punt Return | 19 | vs Youngstown State (Sep 10, 2016) |