

FOOTBALL

WVU ATHLETIC COMMUNICATIONS
PO Box 877 | Morgantown, WV 26507-0877
304.293.2821

VVVVUS-COM

2016



MISSOURI September 3 Morgantown

F51

ESFN 2

₩

F51

obc

12 CONFERENCE GAME

Morgantown
W/26-11



Morgantown
W/38-21



BYU

September 24 Landover, Md. W/35-32



October 1 Morgantown W/17-16



TEXAS TECH* October 15

Lubbock, Texas W/48-17



TCU*

October 22 Morgantown W/34-10



OKLAHOMA STATE*

October 29 Stillwater, Okla. Noon



KANSAS*

November 5 Morgantown TBA



TEXAS*

November 12 Austin, Texas TBA



OKLAHOMA* November 19 Morgantown TBA



IOWA STATE*

November 26 Ames, Iowa TBA



BAYLOR* December 3 Morgantown TBA

GAME 7 // No. 10/9 WEST VIRGINIA AT OKLAHOMA STATE

SATURDAY, OCT. 29, 2016 | NOON (ET) | BOONE PICKENS STADIUM (60,218) | STILLWATER, OKLA.



At Neutral Site OSU leads 1-0
Dana Holgorsen vs. OSU 2-2
Holgorsen vs. Mike Gundy 2-2
Gundy vs. West Virginia 2-2
Gundy vs. Holgorsen 2-2



WEST VIRGINIA

TI EOI TIMOIMIN	
2016 Record	6-0, 3-0 Big 12
Head Coach	Dana Holgorsen
Alma Mater/Year	
Record at WVU	
Overall Record	42-28 (6th)

OKLAHOMA STATE

OILEILII OIMIL OIILIE	
2016 Record	5-2, 3-1 Big 12
	Mike Gundy
Alma Mater/Year	Oklahoma State ('90)
	99-49 (12th)
Overall Record	99-49 (12th)
	2016 Record Head Coach Alma Mater/Year Record at OSU



DaikielSHORTS JF

NOTES TO REMEMBER

RasulDOUGLAS

- √ The 2016 season marks West Virginia's 125th year of football. WVU is No. 14 all-time in college football wins.
- ✓ West Virginia has won seven games in a row and 11 of 12, dating back to Nov. 7, 2015
- ✓ The Mountaineers are 6-0 for the first time since 2006 and are ranked in the Top 10 for the first time since Oct. 7, 2012
- The WVU offense has had 10 touchdown drives of 80+ yards: Missouri (88), YSU (80, 86, 86), BYU (88, 96, 99) and Texas Tech: (91, 89, 83)
- ✓ Since 2000, WVU is 105-13 when scoring 30 or more points in a contest/53-4 when scoring 40 or more points in a game
- In the Dana Holgorsen era, WVU has produced 67 games with 300 or more yards of total offense, 50 games with 400 or more yards of total offense, 25 games with more than 500 yards and 13 with more than 600 yards
- In the Holgorsen era, WVU has scored 30 or more points in 48 games, 40 or more points in 24 games, 50 or more points in seven games and 60 or more points three times

- ✓ WVU is 78-11 since 2002 when winning the turnover battle
- WVU's offense is ranked No. 10 in total offense, No. 13 in completion percentage, No. 18 in third down conversions No. 19 nationally in fewest tackles for loss allowed, No. 20 in passing offense and No. 27 in fewest sacks allowed
- ✓ WVU quarterback Skyler Howard is ranked No. 10 nationally in yards per pass attempt, No. 11 in total offense, No. 15 in passing yards per game, No. 18 in completions per game, No. 15 in completion percentage, No. 14 in passing efficiency, No. 34 in passing yards and No. 35 in passing yards per completion
- WVU receiver Shelton Gibson is ranked No. 13 nationally in yards per reception No. 21 in all-purpose yards, and No. 31 in yards per game
- ✓ Kicker Mike Molina is No. 25 nationally in field goals made per game, and punter Billy Kinney is ranked No. 23 nationally in punting
- ✓ Cornerback Rasul Douglas is ranked No. 31 nationally in interceptions









Game Coverage

TVFOX
Joe Davis (PBP), Brady Quinn (analysis),
Jenny Taft (sideline)
Radio Tony Caridi (PBP), Dwight Wallace (analysis),
Jed Drenning (sideline),
Dan Zangrilli (pre and postgame host)
Satellite Radio Broadcast Sirius Ch 136, XM Ch 199
Live StatisticsWVU.Statbroadcast.com
Twitter Updates@WVUFootball, @WVUsports

National Rankings

ASSOCIATED PRESS // (OCT. 23)

	School	Record	Prev. Points	Rank
1.	Alabama (60)	8-0	1524	1
2.	Michigan (1)	7-0	1446	3
3.	Clemson	7-0	1382	4
4.	Washington	7-0	1373	5 7
5.	Louisville	6-1	1276	7
6.	Ohio State	6-1	1143	2 8
7.	Nebraska	7-0	1083	8
8.	Baylor	6-0	1063	9
9.	Texas A&M	6-1	1007	6
10.	West Virginia	6-0	997	12
11.	Wisconsin	5-2	980	10
12.	Florida State	5-2	725	13
13.	Boise State	7-0	716	14
14.	Florida	5-1	654	15
15.	Auburn	5-2	641	21
16.	Oklahoma	5-2	626	16
17.	Utah	7-1	584	19
18.	Tennessee	5-2	572	18
19.	LSU	5-2	352	25
20.	Western Michigan	8-0	349	20
21.	North Carolina	6-2	328	22
22.	Navy	5-1	251	24
23.	Colorado	6-2	207	NR
24.	Penn State	5-2	193	NR
25.	Virginia Tech	5-2	110	NR

ARV: Washington State 84, Houston 67, Oklahoma State 62, Arkansas 14, Troy 6, USC 5, San Diego State 2, Pitt 2, SMU.

USA TODAY COACHES POLL // (OCT. 23)

	School	Record	Prev. Points	Rank
4				
1.	Alabama (63)	8-0	1599	1
2.	Michigan	7-0	1486	4
3.	Clemson (1)	7-0	1485	3
4.	Washington	7-0	1434	3 5 7
5.	Louisville	6-1	1321	
6.	Baylor	6-0	1194	8
	Nebraska	7-0	1194	9
8.	Ohio State	6-1	1137	2
9.	West Virginia	6-0	1007	13
10.	Texas A&M	6-1	979	6
11.	Wisconsin	5-2	963	10
12.	Florida	5-1	821	12
13.	Boise State	7-0	776	14
14.		5-2	767	15
15.		5-2	692	16
16.		7-1	664	18
17.	Auburn	5-2	552	24
18.		5-2	523	19
19.	LSU	5-2	424	23
20.	North Carolina	6-2	388	21
21.	Western Michigan	8-0	352	20
22.	Navy	5-1	243	25
23.	Colorado	6-2	242	NR
24.	Houston	6-2	144	11
25.	Virginia Tech	5-2	116	NR
ΔR\	/· Washington State 93	Penn State 80	Oklahoma S	tate 64

ARV: Washington State 93, Penn State 80, Oklahoma State 64, San Diego State 15, Arkansas 11, USC 7, Troy 6, Miami 5, Middle Tennessee 3, USF 3, Ole Miss 3, Tulsa 2, Pitt 2, Appalachian State 2, Wyoming.



STATISTICAL COMPARISONS

	WVU			OSU
West Virginia	Opponents		OSU	Opponents
33.0	17.8	Scoring Offense	41.1	27.4
154	130	First Downs	166	148
206.5	158.5	Rushing Offense	144.0	181.6
303.5	233.7	Passing Offense	336.4	267.1
510.0	392.2	Total Offense	480.4	448.7
22.2	24.9	Kick Return Average	17.8	16.6
2.5	7.5	Punt Return Average	13.6	2.6
7-15.1	5-3.6	INT-Return Average	8-13.4	2-2.6
3-3	6-2	Fumbles/Lost	9-7	15-8
36-332	45-361	Penalties/Yards	38-360	43-376
38.5	37.5	Net Punting Avg.	41.0	38.1
10-14	8-11	Field Goal-Attempts	12-14	5-8
30:13	29:47	Time of Possession	30:05	29:55
41-85 (48%)	45-101 (45%)	3rd Down Conversion	43-103 (42%)	37-104 (36%)
4-6 (67%)	3-8 (38%)	4th Down Conversion	3-7 (43%)	4-14 (29%)
12-101	9-66	Sacks By-Yards	18-111	23-153
27-31 (87%)	17-21 (81%)	Red Zone Scoring	33-39 (85%)	14-19 (74%)
17-31 (55%)	9-21 (43%)	Red Zone TD	23-39 (59%)	11-19 (58%)

THE 2016 MOUNTAINEER ROSTER

- √The 2016 roster currently consists of 127 players. from 15 different states.
- Leading the way is West Virginia (35), followed by Ohio (24), Pennsylvania (16), Florida (14), Maryland (8), New Jersey (7), Texas (5), North Carolina (5), Georgia (3), Virginia (4), Illinois (2), Michigan (1), Mississippi (1), Missouri (1) and Tennessee (1).

AGAINST THE BIG 12 CONFERENCE

√WVU is 27-25 all-time against current members of the Big 12 Conference. WVU is 2-2 vs. Baylor; 3-1 against Iowa State; 4-1 against Kansas; 2-5 vs. Kansas State; 2-6 vs. Oklahoma; 4-3 vs. Oklahoma State; 3-2 vs. Texas; 3-3 vs. TCU and 4-2 vs. Texas Tech.

ON TURF

- ✓ Since 1980, West Virginia is 229-98-4 in games played on artificial turf surfaces. WVU was 57-29 on turf in the 1990s, 66-21 on turf in the 2000 decade and is 39-26 on turf in this decade
- The Mountaineers are 33-24 on turf under Dana Holgorsen. West Virginia is 5-0 in 2016, was 8-3 in 2015, 6-6 in 2014, was 3-7 in 2013, 5-5 in 2012 and was 7-3 during the 2011 season.

- **NON-CONFERENCE PLAY**✓ West Virginia finished 3-0 in its three non-conference games in 2016. The Mountaineers defeated Missouri, 26-11, on Sept. 3 in the season opener.
- ✓ On Sept. 10, WVU defeated FCS opponent Youngstown State, 38-21, at home.
- WVU closed out its non-confereence schedule' on Sept. 24 with a 35-32 win against BYU at FedExField in Landover, Md.

- √The 2016 season marks the 37th season of competition for West Virginia at Milan Puskar Stadium.
- ✓ WVU holds a 166-61-4 (.727) all-time mark at the facility, which opened in 1980.
- ✓ A sellout crowd of 60.125 fans was in attendance for the season opener against Missouri. In week two, 56,261 fans were in attendance for the Youngstown State game and a sellout season high crowd of 61,701 was in attendance for Kansas State. The TCU game was the third sellout and the 61,780 in attendance once again was the high for the season
- ✓ An average of 59,967 fans have been in attendance at Milan Puskar Stadium in 2016.
- ✓ A total of 12,660,856 fans all time have watched a game at Mountaineer Field.





WVU'S LAST GAME: No. 12/13 WEST VIRGINIA 34, TCU 10

MORGANTOWN, W.Va. (Oct. 22, 2016) - West Virginia used four touchdown passes from Skyler Howard and another great defensive effort to defeat TCU, 34-10, in front of 61,780 fans at Milan Puskar Stadium.

The game was West Virginia's most complete of the season. Howard completed 70 percent of his passes and threw touchdown passes of 10, 22, 11 and 16 yards in leading the Mountaineer offense. The WVU special teams forced two fumbles, with one leading to a touchdown, while the defense held the Horned Frogs scoreless in the second half and well below their more than 40-point scoring average.

On the game's opening kickoff, Marvin Gross Jr. forced a fumble by TCU's Deante Gray, which was recovered by Nana Kyeremeh to start the momentum and put the home crowd into a frenzy.

Starting at the TCU 17-yard line, it took only three plays for Howard to find receiver Daikiel Shorts Jr. for a 10-yard scoring strike.

The fumble and subsequent touchdown were important, because West Virginia won the coin toss and elected to defer to the second half. With the Mountaineers getting the ball to start the third quarter, along with forcing a fumble on the opening kickoff, it basically took a drive and scoring chance away from the Horned Frogs and they never recovered.

A Rasul Douglas interception on TCU's actual first possession again put the Horned Frogs in a hole. West Virginia added to its lead at the 9:37 mark of the first quarter when Howard connected with Shelton Gibson for a 22-yard touchdown pass.

TCU cut into the West Virginia lead before the quarter ended on a Brandon Hatfield 30-yard field goal, ending a 62-yard drive in 11 plays.

The Horned Frogs again were on the march early in the second quarter and completed a 76-yard drive on Jaelan Austin's 11-yard reception from quarterback Kenny Hill to pull within four at 14-10.

But that's as close as the Horned Frogs would get to overcoming the fumble on the opening kick-off. The Mountaineer defense took over from there and blanked the high-powered TCU offense the rest of the way.

West Virginia extended its lead in the second quarter to 21-10 and that's where it stayed going into the locker room after Gary Jennings hauled in an 11-yard pass from Howard for the score, ending a 67-yard drive.

Just as the fumble on the opening kickoff

eliminated a scoring opportunity for the Horned Frogs, the Mountaineers made the most of their first possession of the second half. By controlling the clock for 7:36, the Mountaineers kept the Horned Frog offense off the field and added a 38-yard Mike Molina field goal for a 24-10 advantage.

The scoring drive took 15 plays and saw the Mountaineers convert on three third-down opportunities to open up the 14-point cushion.

West Virginia found the end zone for the fourth and final time with 1:02 left in the third quarter. Howard's fourth TD stike was a 16-yard completion to Ka'Raun White, putting the finishing touches on an 11-play drive.

The Mountaineers added a Molina 26-yard field

goal in the fourth quarter to close the scoring. Molina's field goal ended a 5:51, 10-play drive giving West Virginia three drives of more than five minutes long. WVU's three scroring drives in the second half timed out at 7:36, 5:17 and 5:51 and eliminated any chance of a TCU comeback.

Aside from Howard's numbers, tailback Rushel Shell III was a workhorse for the Mountaineers, turning in his second straight 100-yard performance. Shell's numbers showed 24 carries for 117 yards with a long run of 28 yards and a 4.9 yards per carry average. He also turned in two catches for 35 yards with a long reception of 28.

Shorts topped the West Virginia receivers with four catches for 74 yards and one score as Howard completed passes to six different receivers in the game. West Virginia's defense was led by linebackers Justin Arndt and Al-Rasheed Benton with six tackles each

The TCU offense was paced by running back Kyle Hicks with 103 yards on 15 carries. Hill passed for 148 yards, with his favorite target being Daniel Walsh with four receptions. The TCU defense was led by Travin Howard with 11 tackles, while the unit as a whole collected five sacks and 10 tackles for loss.

Final numbers showed West Virginia with 158 yards rushing and 231 passing to total 389 yards of offense. TCU came in at 152 yards on the ground and 148 through the air for 300 yards of total offense.

West Virginia's edge in time of possession came into play with the Mountaineers holding a commanding 33:40 to 26:20 edge, which basically kept Howard and the Mountaineer offense on the field and Hill and the Horned Frog attack off the field.

The win raised the West Virginia record to 6-0 overall and 3-0 in the Big 12. It marked the first time the Mountaineers have started the season 6-0 since 2006

SCORING AND STATISTICAL SUMMARY

		1	2	3	4	Total
TCU		3	7	0	0	10
West	Virginia	14	7	10	3	34
1st	WVU - Daikie	el Shorts 10 pa	ss from Sk	yler Howard	(Mike Moli	na kick)
	WVU - Shelto	on Gibson 22 p	bass from F	łoward (Moli	na kick)	
	TCU - Brando	on Hatfield 30	FG			

2nd TCU - Jaelan Austin 11 pass from Kenny Hill (Hatfield kick) WVU - Gary Jennings 11 pass from Howard (Molina kick)

3rd WVU - Molina 38 FG WVU - Ka'Raun White 16 pass from Howard (Molina kick)

4th WVU - Ka Haun White 16 pass from Ho

WVU **TCU** First Downs 18 25 29/152 48/158 Rushes/Yards Passing Yardage 148 231 Passes 18/31/1 16/23/0 Punts 6/239/39.8 5/216/43.2 Fumbles/Lost 0/0 2/2 Return Yardage 113 99 Penalties/Yards 10/67 7/45 Time of Possession 26:20 33:40

WVU RUSHING: Shell 24-117, McKoy 7-38; WVU PASSING: Howard 16-23-0-231; WVU RECEIVING: Shorts 4-74, White 4-42; WVU TACKLES (TFL/QS): Arndt 6, Benton 8, Battle 5; WVU INTERCEPTIONS: Douglas.

TCU RUSHING: Hicks 15-103, Olonilua 2-20; TCU PASSING: Hill 18-31-1-148; TCU RECEIVING: Walsh 4-32, Hicks 3-17, Williams 2-19; TCU TACKLES (TFL/QS): Howard 11, Johnson 7 (1/0); TTU INTERCEPTIONS: None.

#HailWV

Attendance - 61,780











Jaredbarbe

LAST TIME VS OSU: No. 21/19 OKLAHOMA STATE 33, WEST VIRGINIA 26 (OT)

MORGANTOWN, W.Va. (Oct. 10, 2015) - Despite a second half comeback that saw a 15-point deficit erased, West Virginia could not overcome four turnovers and lost a 33-26 overtime decision to No. 21/19 Oklahoma State at sold-out Milan Puskar Stadium.

The Mountaineers started slow, which enabled the Cowboys to build a 17-2 lead at the half. The first score in the game came at the 4:45 mark of the first quarter when defensive lineman Emmanuel Ogbah recovered a Skyler Howard fumble in the end zone for a 7-0 OSU advantage.

Tailback Rushel Shell's fumble set up Oklahoma State's next score at the 14:02 mark of the second quarter. The Cowboys took advantage of great field position and padded their lead on Rennie Childs' one-yard run.

A Wendell Smallwood fumble deep in Oklahoma State territory was actually beneficial to the Mountaineers. While the fumble ended a scoring threat, it backed the Cowboys so deep that WVU defensive lineman Kyle Rose's sack of OSU quarterback Mason Rudolph resulted in a safety and the first two points of the night for the Mountaineers.

First-half scoring ended at the 3:43 mark of the second quarter, when the Cowboys converted on their longest drive of the half (76 yards) with a 21-yard Ben Grogan field goal, giving them a 17-2 lead at the half.

West Virginia got the ball to start the second half, and the comeback was on. The opening possession of the third quarter resulted in West Virginia's first touchdown, as Smallwood rushed in from 29 yards out, putting the score at 17-9.

The Cowboys were not rattled and answered the scored at the 9:20 mark of the third, when backup QB J.W. Walsh hit Blake Jarwin in the back of the end zone for a four-yard scoring reception. After what turned out to be a key extra point miss, the Cowboys led 23-9 with plenty of time left.

West Virginia scored the next 10 points in the game, with the first seven coming on Howard's 48-yard bomb in stride to receiver Shelton Gibson to put the final touch on a

75-yard drive.

Josh Lambert's 38-yard field goal to start the fourth quarter made it a 23-19 game, but the Cowboys seem poised to put the game away on Devante Averette's interception on the WVU 11-yard line. The Mountaineer defense held the Cowboys to a field goal, setting the stage for the offense to tie the game.

Howard led the Mountaineers on a 10-play, 68-yard drive that used a good mixture of the run and pass. It was Howard's three-yard rush with just 2:44 remaining that tied the

game at 26-26, thanks to the OSU missed extra point back in the third quarter, and set the stage for overtime.

Oklanoma State started with the ball first and got down to the WVU two-yard line where the Cowboys faced a 4th-and-1. Head Coach Mike Gundy elected to go for a first down instead of kicking a field goal, and the run by Walsh not only resulted in a first down but a touchdown.

West Virginia's chance in overtime saw the Mountaineers get down to the OSU four-yard line, but the game ended when they could not convert on fourth down.

The Mountaineer running game was strong behind Smallwood, who rushed for 147 yards. Howard finished with 188 yards passing, and Gibson led all receivers with 84 yards. Shaq Petteway led the defensive effort with eight tackles.

Rudolph led the Oklahoma State rushers from his quarterback position with 48 yards in addition to 218 yards passing. David Glidden topped the Cowboy receiving effort with five catches for 50 yards, while Tre Flowers led the defense with 13 tackles.

Final numbers showed West Virginia with 255 yards on the ground and 188 through the air for 443 yards of total offense. The Oklahoma State running game struggled to 134 yards rushing and mixed with 228 yards passing left the Cowboys with 362 yards of total offense.

SCORING AND STATISTICAL SUMMARY

	1	2	3	4	OT	F
Oklahoma State						
West Virginia	0	2	14	10	0	26
1st OSU - E	mmanuel Ogba	ah 0 fumble r	ecovery (Ben Grog	an kick)	
2nd OSU - F	lennie Childs 1	rush (Groga	n kick)			
WVU - k	Cyle Rose safet	y				
OSU - G	irogan 21 FG					
3rd WVU - V	Vendell Smallw	ood 29 rush	(Josh Lar	nbert kick)	
	3 Blake Jarwin 4					
	Shelton Gibson		n Skyler ŀ	Howard (L	ambert kid	ck)
	Lambert 38 FG					
	irogan 22 FG					
	łoward 3 run (L					
OT OSU - \	Walsh 2 rush (G	Grogan kick)				
	osu	wvu				
First Downs	20	26				
Rushes/Yards	38/134	61/255				
Passing Yardage	228	188				
Passes	22/43/3	18/37/1				
Punts	8/359/44.9	8/381/47.	6			
	1/0	5/3				
Fumbles/Lost						
Return Yardage	44	157				
	7/55	157 11/107 31:09				

WVU RUSHING: Smallwood 19-147; WVU PASSING: Howard 18-35-1-188; WVU RECEIVING: Gibson 5-84, Shorts 5-41; WVU TACKLES (TFL/QS): Petteway 8, Barber 7 (3/0), Chestnut 7; WVU INTERCEPTIONS: Chestnut, Kwiatkoski, Worley.

OSU RUSHING: Rudolph 7-48, childs 10-34; OSU PASSING: Rudolph 20-40-3-218; OSU RECEIVING: Glidden 5-50, Jarwin 3-37; OSU TACKLES (TFL/QS): Flowers 13 (1/0), Burton 11 (1/0), Whitener 11, Sterns 10; OSU INTERCEPTIONS: Averette.

Attendance - 60,410





Last Time AT OSU: No. 22/25 West Virginia 34, Oklahoma State 10

STILLWATER, Okla. (Oct. 25, 2014) -

No. 22/25 West Virginia jumped out to a quick 14-0 first quarter lead and never looked back in defeating Oklahoma State, 34-10, in front of a Homecoming crowd of 59,124 at Boone Pickens Stadium

Oklahoma State took the game's first possession from its own 25 to the WVU 38-yard line. Facing a 4th-and-4, the Cowboys failed on a surprising fourth-down attempt, which put the Mountaineer offense in good field position.

Quarterback Clint Trickett quickly took advantage of the good starting position, as he directed a five-play scoring drive that ended with a 19-yard touchdown pass to receiver Kevin White. Big plays in the drive came from running back Wendell Smallwood with a reception of 14 yards and a run of 20 to keep the chains moving.

After the Mountaineer defense held the Cowboy offense on downs, Trickett went right back to the air three minutes later on West Virginia's next possession.

The Mountaineers marched 90 yards in just three plays, keyed by a 79-yard scoring toss from Trickett to senior receiver Mario Alford. The play was West Virginia's longest from scrimmage to date on the season and gave the Mountaineers a 14-0 lead with 7:49 left in the opening quarter.

The Mountaineer defense held strong for the remainder of the quarter, as true freshman defensive back Dravon Henry stopped another Cowboy drive with an interception.

Oklahoma State scored its first points early in the second quarter, when kicker Ben Grogan connected on a 40-yard field goal to put the score at 14-3 at the 14:11 mark.

After a West Virginia drive stalled, the Cowboy offense went on the attack once again, and used a 51-yard rush by Brandon Sheperd, and 30 yards rushing on three plays from tailback Tyreek Hill to move to the WVU eight-yard line. OSU quarterback Daxx Garman then found Teddy Johnson open in the flat for an eight-yard touchdown reception, pulling the Cowboys to 14-10 with 8:34 left in the half.

Oklahoma State had another scoring chance thwarted by the WVU defense, when the

Cowboys reached the Mountaineer nine-yard line. A big10-yard sack of Garman and a missed field goal by Grogan gave the Mountaineers the 14-10 advantage at the half.

The strong defensive play by the Mountaineers continued in the second half. OSU would not convert on a third-down play until the middle of the fourth quarter and wound up just two of 15 on third down. The Cowboys turned in yardage, but no points in the final two quarters.

Meanwhile, Trickett and the Mountaineer offense were slowly putting the game out of reach. WVU added a 39-yard Josh Lambert field goal in the third quarter, and a 43-yarder from Lambert for a 20-10 lead with 10:14 left in the

game

When the Cowboys went on the offensive again to try to close the gap, Henry turned his second interception of the game into a 52-yard touchdown and essentially put the game away. Dreamius Smith added an insurance score with just over 3:00 left, when he scampered 40 yards for a touchdown, putting the final score at 34-10 in favor of the road team.

Trickett was a solid 21-of-30 passing for 238 yards and two scores. Smallwood, subbing for the injured Rushel Shell, turned in his second straight 100-yard rushing performance with 132 yards on 23 carries, and Alford finished with seven catches for 136 yards. Leading the way for the WVU defense was safety Karl Joseph with eight tackles, followed by linebacker Nick Kwiatkoski with seven stops and lineman Kyle Rose with six.

Oklahoma State got 242 yards passing from Garman, but he had 20 incompletions on his stat line. Hill finished with 78 yards rushing, while James Washington caught five passes for 87 yards.

The Cowboy defense was led by Jordan Sterns with an impressive 20 tackles and one tackle for loss.

Final numbers showed a very even game as West Virginia gained 210 yards rushing compared to OSU's 194. Passing numbers had the Mountaineers with 238 to Oklahoma State 242, putting the final offensive numbers at 448 for West Virginia and 436 for the Cowboys.

The win gave West Virginia a second straight victory over Oklahoma State and a 4-2 edge in the all-time series. The victory was also WVU's sixth of the season, making the Mountaineers bowl eligible after eight games.

SCORING AND STATISTICAL SUMMARY

		1	2	3	4	F
West Virgi	nia	14	0	3	17	34
Oklahoma	State	0	10	0	0	10
1st		evin White 19				
	WVU - M	ario Alford 79	pass from (Clint Tricket	t (Lambert k	ick)
2nd		en Grogan 40				
	OSU - Te	ddy Johnson	8 pass from	n Daxx Garr	nan (Grogar	ı kick)
3rd	WVU - La	ambert 39 FG				
4th WVU - Lambert 39 FG						
WVU - Dravon Henry 52 interception return (Lambert kick))	
		reamius Smith				
		WVU	osu			

	WVU	osu
First Downs	22	23
Rushes/Yards	44/210	39/194
Passing Yardage	238	242
Passes	21/30/0	21/41/2
Punts	7/288/41.1	5/263/52.6
Fumbles/Lost	1/0	0/0
Return Yardage	75	49
Penalties/Yards	7/57	4/30
Time of Possession	33:39	26:21

WVU RUSHING: Smallwood 23-132, Smith 5-72; WVU PASSING: Trickett 21-30-0-238; WVU RECEIVING: Alford 7-136, Thompson 5-46; WVU TACKLES (TFL/QS): Joseph 8, Kwiatkoski 7, Rose 6; WVU INTERCEPTIONS: Henry (2).

OSU RUSHING: Hill 14-78, Sheperd 1-51, Roland 12-37; OSU PASSING: Garmann 21-41-2-242; OSU RECEIVING: Washington 5-87, Glidden 5-63; OSU TACKLES (TFL/QS): Sterns 20 (1/0), Furman 8 (1/0), Simmons 8; OSU INTERCEPTIONS: None.

#HailWV

Attendance - 59,124









Comparing the Two Nationally ...

	WVU	OSU
Scoring Offense	44	14
Rushing Offense	37	99
Scoring Defense	15	64
Rushing Defense	63	82
Passing Offense	20	11
Total Offense	10	31
Passes Had Intercepted	37	2
Pass Defense	76	106
Total Defense	57	104
Kickoff Returns	49	115
Punt Returns	116	13
Net Punting	45	19
Passing Efficiency	15	16
Turnover Margin	35	9
Interceptions	T42	T31
Pass Eff. Defense	12	92
First Downs	63	42
First Down Defense	29	60
Third Down Conv.	18	56
Opponent Third Down	102	43
Fourth Down Conv.	18	92
Opponent Fourth Down	25	8
Sacks By	68	42
Sacks Against	27	121
Tackles for Loss	100	19
Tackles for Loss Allowed	19	123
Penalties	24	29
Possession Time	56	57
Punt Return Defense	65	13
Kickoff Return Defense	113	10
Turnovers Gained	61	12
Fumbles Gained	69	8
Red Zone Offense	47	57
Red Zone Defense	52	21

WVU'S RECORD WHEN WEARING ... (SINCE 2001)

Blue Jersey - Gold Pants: 28-9 Blue Jersey - White Pants: 7-5 Blue Jersey - Blue Pants: 23-8 White Jersey - Gold Pants: 12-9 White Jersey - White Pants: 18-15 White Jersey - Blue Pants: 16-8 Gold Jersey - Blue Pants: 9-1 Gold Jersey - Gold Pants: 5-3 Gold Jersey - White Pants: 4-1 Gold Jersey - Gray Pants: 0-1 Gray Jersey - Gray Pants: 1-0

Nike Pro Combat Uniforms: 1-1



KyzirWHITE

True and Redshirt Freshmen

- ✓ Seven true freshmen have seen saw action for the Mountaineers in 2016: Reese Donahue (DL), Adam Hensley (LB), Kennedy McKoy (RB), Zach Sandwisch (LB), Marcus Simms (WR), Steven Smothers (WR) and Jovanni Stewart (S).
- ✓ Nine redshirt freshmen have seen action for the Mountaineers in 2016: Jordan Adams (CB), Chris Chugunov (QB), Rob Dowdy (OL/TE). David Long (LB), Colton McKivitz (OL), Alec Shriner (DL), Adam Shuler II (DL), Kevin Williams (CB) and Stone Wolfley (TE/FB).

FOR STARTERS

- In 2016, the Mountaineers have a total of 32 players with at least one game of starting
- Tops on that list are senior offensive lineman Tyler Orlosky (35), senior defenisve lineman Noble Nwachukwu (32), senior offensive lineman Adam Pankey (29) and senior receiver Daikiel Shorts Jr.

FIRST-TIME STARTERS

Ten Mountaineers earned their first career start during the 2016 season: Justin Arndt (LB), Elijah Battle (CB), Antonio Crawford (CB), Justin Crawford (RB), Maurice Fleming (CB), Darrien' Howard (DL), David Long (LB), Colton McKivitz (OL), Sean Walters (LB) and Kyzir White (S).

FIRST-TIME PLAYERS

There are 25 Mountaineers who have seen their first WVU action during the 2016 season: Jordan Adams (CB), Toyous Avery (S), Elijah Battle (CB), Chris Chugunov (QB), Antonio Crawford (CB), Justin Crawford (RB), Mike Daniels (CB), Rob Dowdy (OL), Michael Ferns (TE/FB), Maurice Flemig (CB), Reese Donahue (DL), Adam Hensley (LB), Billy Kinney (P), David Long (LB), Colton McKivitz (OL), Kennedy McKoy (RB), Zach Sandwisch (LB), Marcus Simms (WR), Alec Shriner (DL), Adam Shuler II (DL), Steven Smothers (Wr), Jovanni Stewart (S), Kyzir White (S), Kevin Williams (CB) and Stone Wolfley (TE/FB).

OVERTIME GAMES

- ✓ The 33-26 overtime loss to Oklahoma State in 2015 marked the 14th overtime game in West Virginia history. The Mountaineers own a 6-8 record in overtime games.
- West Virginia played its first overtime game against Pitt in 1997, dropping a three-overtime thriller, 41-38.

Overtime Games

Oct. 10, 2015 Nov. 30, 2013 Nov. 9, 2013 Nov. 2, 2013 Nov. 3, 2012 Oct. 29, 2010 Sept. 10, 2010 Nov. 8, 2008 Sept. 18, 2008 Dec. 2, 2006 Oct. 15, 2005 Sept. 18, 2004 Nov. 11, 2000 Nov. 28, 1997

Cincinnati 26, WVU 23 OT Colorado 17, WVU 14 OT WVU 41, Rutgers 39, 3OT WVU 46, Louisville 44, 3OT WVU 19, Maryland 16 OT WVU 31, Rutgers 24, 2OT Pitt 41, WVU 38, 3OT

Weekly Media Planner (Monday, Oct. 24 - Sunday, Oct. 30) WED (26) THU (27) TUE (25) SUN (30) SAT (29)

Big 12 football conference call -11:40 a.m. - 11:50 a.m.

Golf at Quail Valley Intercollegiate 8:30 a m Vero Beach, Fla.

Dana Holgorsen Media Conference -12 p.m. (Team Room)

FB Player/Assistant Coach Interviews PuskarTeam Room 12:30 p.m.

Golf at Quail Valley Intercollegiate, 8:30 a.m. Vero Beach, Fla.

MSOC at Penn, 7 p.m.

Dana Holgorsen Statewide Radio Show 7 p.m. (Kegler's)

WSOC at TCU, 8 p.m.

FB at Oklahoma St., FOX. Noon

MBB vs. WVU Tech, Beckley, W.Va., 6 p.m.

VB vs. Texas Tech, 3:30 p.m.

MSOC at Western Michigan, 1 p.m.

XC at Big 12 Championships, 11 a.m. Lubbock, Texas





FIFTH-YEAR SENIORS

✓There are 16 fifth-year seniors on the 2016 roster: Justin Arndt (LB), Christian Brown (DL), Antonio Crawford (CB), Rasul Douglas (CB), Maurice Fleming (CB), Jarrod Harper (S), Nana Kyeremeh (CB), Devonte Mathis (WR), Tony Matteo (OL), Noble Nwachukwu (DL), Tyler Orlosky (OL), Adam Pankey (OL), Rushel Shell (RB), Khairi Sharif (S), Sylvester Townes (OL) and Sean Walters (LB)

COACHING STAFF ASSIGNMENTS

√ Here's a breakdown of the WVU coaching staff assignments for the 2016 season:

Tony Gibson: DC/LB (Field)
Joe Wickline: OC/TE-FB (Press Box)
Blue Adams: CB (Press Box)
Tyron Carrier: WR (Field)
Matt Caponi: S (Field)
Ron Crook: OL (Field)

Mark Scott: Defense/Special Teams (Field)

Ja'Juan Seider: RB (Field) Bruce Tall: DL (Press Box)

WVU VS. 2016 SLATE

✓ West Virginia owns a 33-28 record against its 2016 opponents The Mountaineers have winning records over BYU, Iowa State, Kansas, Oklahoma State, Texas, Texas Tech and Youngstown State and are even in their series with Baylor, Missouri and TCU.

2016 Opponent	Series Record
Baylor	2-2
BYÚ	1-0
lowa State	3-1
Kansas	4-1
Kansas State	
Missouri	3-3
Oklahoma	2-6
Oklahoma State	4-3
TCU	3-3
Texas	3-2
Texas Tech	
Youngstown State	2-0
•	

30 IS ENOUGH

- ✓ Dating back to 1980, the Mountaineers hold a 186-17-1 record when scoring 30 or more points in a game. During the 1990s, the Mountaineers were 42-4 when scoring 30 or more points in a contest and were 40-2-1 in the '80s when reaching that mark.
- ✓ WVU is 104-13 since 2000 when scoring 30 points or more in a contest.

SCORING 40 OR MORE POINTS

✓ Under Dana Holgorsen, West Virginia is 19-4 when scoring 40 or more points. Since 2000, the Mountaineers are 52-4 when hitting the 40-point plateau, and WVU is 182-4 all-time when scoring at least 40 points in a game

AVERAGE PER DOWN

- ✓ Here's a breakdown of how the 2016 West Virginia offense has operated on first, second, third and fourth down:
- ✓ On first down, the Mountaineers have run 213 plays and gained 1,451 yards for a 6.8 average. On second down, the Mountaineers have run 159 plays for 1,034 yards and a 6.5 average. On third down, the Mountaineers have run 85 plays for 542 yards and a 6.4 average gain. West Virginia has run six fourth down plays in 2016, gaining 33 yards for a 5.5 average.
- WVU's touchdowns have come 11 times on first down (5 rushing/6 passing), four times on second down (1 rushing/3 passing), seven times on third down (4 rushing/3 passing), and one touchdown on fourth down (1 rushing/0 passing).

Offensive Analysis

- ✓ Breaking down the West Virginia offensive numbers for the 2016 season shows that the Mountaineers have run a total of 463 plays, 258 coming on the ground and 205 through the air. The rushing game has totaled 1,239 yards for an average of 4.8 yards per carry and 11 touchdowns. The passing attack has totaled 1,821 yards, 12 touchdowns and an average of 13.5 yards per completion.
- ✓ Combine the two and the Mountaineers have turned in 3,060 yards of total offense, 23 touchdowns, an average of 6.6 yards per play, and an average of 33.0 points per game.
- ✓ Deeper analysis shows that the Mountaineer offense has gained 59 first downs by the run and 85 via the pass. On average, West Virginia has totaled 206.5 yards per game on the ground, 303.5 yards per game passing and 510.0 yards per game of total offense.

COMPARING THE TWO IN THE BIG 12 ...

	WVU	osu
Scoring Offense	7	4
Rushing Offense	4	7
Scoring Defense	2	4
Rushing Defense	4	2
Passing Offense	5	3
Total Offense	4	6
Passes Had Intercepted	4	2 3 6 1 7 7
Pass Defense	4	7
Total Defense	3	7
Kickoff Returns	5	9 2 2 4
Punt Returns	9	2
Net Punting	9	2
Passing Efficiency	3	
Turnover Margin	4	T1
Interceptions	3 2 6	T1
Pass Eff. Defense	2	5
First Downs	6	4
First Down Defense	3	5
Third Down Conv.	3	7 2 7
Opponent Third Down	9	2
Fourth Down Conv.	2 4	7
Opponent Fourth Down	4	1
Sacks By	8	4
Sacks Against	2 9 2 5	9
Tackles for Loss	9	4
Tackles for Loss Allowed	2	10
Penalties	5	4
Possession Time	2	T3
Punt Return Defense	8	3
Kickoff Return Defense	10	1
Turnovers Gained	4	1
Fumbles Gained	6	1
Red Zone Offense	5	7
Red Zone Defense	5	1

AGAINST RANKED TEAMS

- Beginning with a 27-0 loss to Fordham on Oct. 18, 1941, West Virginia has played 147 games against nationally ranked teams. Of those, 41 have been Mountaineer victories.
- ✓ Since 2001, WVU has posted 19 victories over ranked teams.

National Polls

- ✓ In the latest polls on Oct. 23, WVU moved into the Top 10, ranking No. 10 in the Associated Press Poll and No. 9 in Coaches' Poll.
- ✓ In the Oct. 16 polls, WVU moved up in the rankings to No. 12 in the Associated Press Poll and No. 13 in the Coaches Poll.
- ✓ In the Oct. 10 polls, WVU was No. 20 in the AP Poll and No. 18 in the Coaches Poll.
- ✓ West Virginia entered both polls for the first time on Oct. 2, appearing at No. 22 in the Associated Press Poll and No. 20 in the Coaches Poll.
- ✓ Posting a 4-0 record to open the 2016 season, WVU started receiving votes in the coaches' poll on Sept. 18.
- √ That marked the first time the Mountaineers have been in the rankings since Sept. 27, 2015 when WVU was No. 23 in the AP Poll and No. 21 in the Coaches' Poll.
- ✓ Since 2011, Dana Holgorsen's squads have bee ranked during five of his six years and have been among the Top 25 during 30 different weeks and in the Top 10 seven weeks.



On Network Television

- √The FOX telecast of the WVU-Oklahoma State game marks the 231st network television game for West Virginia.
- ✓ All-time WVU is 119-110-1 in nationally televised games.

MOST TOTAL WINS OVER THE LAST 14 YEARS (2003-16)

Rk.	School	Wins
1.	Boise State	153
2. 3.	Oklahoma	140
3.	LSU	139
4.	Ohio State	135
5.	Oregon	130
	TCU	130
7.	Georgia	129
	Wisconsin	129
9.	Virginia Tech	126
10.	Clemson	125
11.	Florida	124
12.	Utah	123
13.	Texas	122
	USC	122
15.	Auburn	120
16.	West Virginia	118
	Florida State	118
18.	Alabama	117
19.	Navy	116
	Louisville	116
	Nebraska	116

BEST WINNING PERCENTAGE AWAY FROM HOME (ROAD OR NEUTRAL) OVER THE LAST 14 YEARS [2003-16]

(2000 20)			
Rk.	School	W-L	Winning %
1.	Boise State	67-21	.761
2.	Ohio State	52-17	.754
3.	Oklahoma	57-22	.722
4.	Georgia	54-25	.684
5.	TCU	54-26	.675
6.	Texas	53-26	.671
	Alabama	47-23	.671
8.	Oregon	53-27	.663
9.	USC	52-27	.658
10.	Virginia Tech	51-27	.654
11.	LSU	45-24	.652
12.	Utah	54-30	.643
13.	Florida	43-27	.614
14.	Navy	47-32	.595
15.	West Virginia	46-32	.590
16.	Wisconsin	46-33	.582

BEST HOME WINNING PERCENTAGE OVER THE LAST 14 YEARS (2003-16)

UIL	OVER THE EAST IT TEARS (ESSE IS)					
Rk.	School	W-L	Winning %			
1.	Boise State	86-4	.955			
2.	Oklahoma	75-7	.915			
3.	Ohio State	83-12	.874			
4.	LSU	93-14	.869			
5.	Wisconsin	82-14	.854			
6.	USC	69-13	.841			
7.	TCU	76-15	.835			
8.	Oregon	77-18	.811			
9.	Florida	74-18	.804			
10.	Clemson	81-20	.802			
11.	Alabama	69-19	.784			
12.	Utah	68-19	.782			
13.	West Virginia	72-22	.766			
14.	Georgia	74-25	.747			
15.	Virginia Tech	72-25	.742			
16.	lowa	69-25	.734			
17.	Texas Tech	67-26	.720			
18.	Troy	47-19	.712			



TvlerORLOSKY

WEST VIRGINIA OFFENSE

- ✓ WVU's offensive roster includes 19 true freshman, eight redshirt freshman, three sophomores, seven redshirt sophomores, one junior, eight redshirt juniors, two seniors and six redshirt seniors
- Twenty-one offensive players were used against TCU, including one quarterback, three running backs, three tight ends/fullbacks, seven offensive linemen and seven wide receivers
- Five players saw action on 70 or more plays against TCU, eight with 60 or more plays and 10 with 50 or more plays
- ✓ Kennedy McKoy and Marcus Simms were the only true freshmen offensively who saw time against TCU and redshirt freshmen Rob Dowdy and Colton McKivitz saw action.
- In the Holgorsen era, WVU has thrown for 300 or more yards 33 times, 400 or more 11 times and 500 or more three times
- In 2016, Skyler Howard has completed 58 passes for more than 10 yards, 28 for more than 20 and 11 for more than 40 yards
- ✓ WVU and Missouri combined for 185 plays, setting a game-high output by two teams at Milan Puskar Stadium, besting the previous mark of 180 vs. Baylor on Sept. 29, 2012
- The top games for amount of plays during the Holgorsen era:
 - 1. 108 Maryland (2014)
 - 2. 98 Oklahoma State (2015)
 - 96 Maryland (2015)
 - 96 Towson (2014)
 - 94 Texas Tech (2014)
 - 91 Texas Tech (2012)
 - 91 Oklahoma State (2012)
- ✓ WVU ran for 158 yards against TCU and has run for 150 or more yards in 17 of its last 20 games and 200 or more yards in seven of its last 12 games
- ✓ WVU is ranked No. 4 in the Big 12 and No. 37 nationally in rushing offense averaging 206.5 yards per game
- ✓ In the Holgorsen era, WVU has rushed for 200 or more yards 23 times, 300 or more seven times and 400 or more twice
- WVU finished with a season high 650 yards of total offense at Texas Tech, marking the ninth straight game with more than 400 yards of total offense at that point and also has had seven of the past 10 games with 450 or more yards of total offense

- ✓ WVU's 650 yards of total offense at Texas Tech was the No. 7 top total offensive performance in school history
- The Mountaineers are ranked No. 15 in passing efficiency nationally and No. 3 in the Big 12
- WVU ranked No. 10 nationally and No. 4 in the Big 12 in total offense, averaging 510.0 yards per game
- The Mountaineer offense has allowed nine sacks in 2016, ranking No. 27 nationally and No. 2 in the Big 12
- WVU has allowed an average of 4.5 tackles for loss a game, ranking No. 19 nationally and No. 2 in the Big 12
- The top games for total first downs in school history
 - 1. 37 Maryland (2015)
 - 36 Washington & Lee (1923)
 - 35 Syracuse (1993)
 - 34 Colorado State (1980)
 - 5. 33 Maryland (2014)
 - 33 Towson (2014)
 - 33 Baylor (2014)
 - 33 Baylor (2012)

lumber of 40+ Yard Receptions since 20
--

Name, School	2015	2016	Total
Taywan Taylor, Western Kentucky	11	8	19
Shelton Gibson, West Virginia	9	6	15
Carlos Henderson, Louisiana Tech	6	7	13
Cody Thompson, Toledo	5	8	13
James Washington, Oklahoma St.	8	5	13

Number of 50+ Yard Receptions since 2015 Name, School 2015 2016 Total Taywan Taylor, Western Kentucky Shelton Gibson, West Virginia 6 4 10 Carlos Henderson, Louisiana Tech 5 2 10 Ncholas Norris, Western Kentucky 6 8 Cody Thompson, Toledo James Washington, Oklahoma State

Number of 40+ Yard Passes since 2015

Name, School	2015	2016	Total
Patrick Mahomes, Texas Tech	21	13	34
Skyler Howard, West Virginia	16	10	26
Dane Evans, Tulsa	18	8	26
Nick Mullens, USM	17	7	24
Mason Rudolph, Oklahoma State	16	8	24

Number of 50+ Yard Passes since 2015

Name, School	2015	2016	Total
Patrick Mahomes, Texas Tech	11	9	20
Skyler Howard, West Virginia	11	7	18
Nick Mullens, USM	9	7	16
Baker Mayfield, Oklahoma	7	9	16





✓When WVU has passed for 300 or more yards in the past 10 years, its record is 27-11.

200 -	w Maya Varda Dagaing /Loot nin	
300 o 656	r More Yards Passing (Last nin	e years) 70-63/W
	Baylor (2012)	
532	Arizona State (2015)	43-42/W
511	Maryland (2014)	40-37/W
469	Connecticut (2011)	43-16/W
463	LSU (2011)	21-47/L
448	James Madison (2012)	42-12/W
431	Norfolk State (2011)	55-12/W
410	Louisville (2011)	35-28/L
407	Kansas (2012)	59-10/W
407	Clemson (2011)	70-33/W
401	Oklahoma State (2012)	55-34/L
389	Youngstown State (2016)	38-21/W
388	at Maryland (2011)	37-31/W
376	Oklahoma (2014)	45-33/L
372	at Cincinnati (2011)	24-21/W
365	vs. Alabama (2014)	33-23/L
359	Georgia Southern (2015)	44-0/W
	Georgia State (2013)	41-7/W
355	Towson (2014)	54-0/W
356	Iowa State (2013)	44-52/L
352	Rutgers (2010)	35-10/W
346	Texas A&M (2014)	45-37/L
338	Maryland (2012)	31-21/W
338	at Syracuse (2011)	49-23/L
334	East Carolina (2009)	35-20/W
332	vs. BYU (2016)	35-32/W
332	North Carolina (2008)	31-30/W
324	Marshall (2012)	69-34/W
322	Baylor (2014)	41-27/W
320	Oklahoma State (2013)	30-21/W
320	Oklahoma (2012)	50-49/L
318	Texas Tech (2016)	48-17W
316		4-21/W (OT)
313	Liberty (2015)	41-17/W
310	Kansas State (2012)	26-20/L
302	Kansas (2014)	33-14/W
302	Auburn (2009)	30-41/L
301	Texas Tech (2014)	37-34/W
Bold = H	olgorsen Era	

- ✓ WVU has converted 48.2 percent of its thirddown attempts in 2016, ranking No. 18 nationally and No. 3 in the Big 12
- ✓ WVU is averaging 303.5 passing yards per game in 2016, ranking No. 20 nationally and No.5 in the Big 12
- WVU has had at least one receiver with more than 100 yards receiving in eight of the past nine,dating back to lowa State in 2015
- ✓ The Mountaineer offense has scored on 10 drives of 80 or more yards, including drives of 91, 89 and 83 at Texas Tech

 ✓ The Mountaineer offense has scored on 10 drives of 80 or more yards, including drives of 91, 89 and 83 at Texas Tech

 ✓ The Mountaineer offense has scored on 10 drives of 80 or more yards, including drives of 91, 89 and 83 at Texas Tech

 ✓ The Mountaineer offense has scored on 10 drives of 80 or more yards, including drives of 91, 89 and 83 at Texas Tech

 ✓ The Mountaineer offense has scored on 10 drives of 80 or more yards, including drives of 91, 89 and 83 at Texas Tech

 ✓ The Mountaineer offense has scored on 10 drives of 80 or more yards, including drives of 91, 89 and 83 at Texas Tech

 ✓ The Mountaineer offense has scored on 10 drives of 91, 89 and 83 at Texas Tech

 ✓ The Mountaineer offense has scored on 10 drives of 91, 89 and 83 at Texas Tech

 ✓ The Mountaineer offense has scored on 10 drives of 91, 80 and 83 at Texas Tech

 ✓ The Mountaineer offense has scored on 10 drives of 91, 80 and 83 at Texas Tech

 ✓ The Mountaineer offense has scored on 10 drives of 91, 80 and 83 at Texas Tech

 ✓ The Mountaineer offense has scored on 10 drives of 91, 80 and 81 at Texas Tech

 ✓ The Mountaineer offense has scored on 10 drives of 91, 80 and 91 at Texas Tech

 ✓ The Mountaineer offense has scored on 10 drives of 91, 80 and 91 at Texas Tech

 ✓ The Mountaineer offense has scored on 10 drives of 91 at Texas Tech

 ✓ The Mountaineer offense has scored on 10 drives of 91 at Texas T
- ✓ Shelton Gibson has eight catches of 30 yards or more in 2016. Seven of the eight have led to a WVU score, six touchdowns and one field goal.

- ✓ Senior Dakiel Shorts Jr. leads the team with at least one reception in each of the last 19 games. Rushel Shell III is second on the team with at least one reception in 15 straight games.
- √The win over Kansas State marks the first time since 2005 that WVU has been shutout in the first half and came back to win the game.
- ✓ The 16 points scored against Kansas State marks the lowest amount of points that WVU has scored and still claimed victory in the Dana Holgorsen era.
- ✓ WVŪ has converted 66.7 percent of its fourthdown attempts in 2016, ranking No. 18 nationally and No. 2 in the Big 12
- ✓ WVU has just eight turnovers during the 2016 season, ranking No. 20 nationally and No. 2 in the Big 12
- WVU is one of just two teams in the nation (Baylor) to have a Top 10 offense (Yardage) and a Top 15 scoring defense

WEST VIRGINIA DEFENSE

- ✓WVU's defensive roster includes 20 true freshmen, 10 redshirt freshman, one sophomore, three redshirt sophomores, nine juniors, four redshirt juniors, two seniors and 10 redshirt seniors
- √Twenty-one defensive players were used against TCU, including six defensive linemen, five linebackers, five cornerbacks and five safeties
- √ Four players were used on 60 or more plays, and seven were used on 50 or more plays
- ✓ WVU had a season high four sacks at Texas Tech, marking the most sacks since finishing with five against Iowa State in 2015
- ✓ WVU has not allowed an opponent to complete more than 50 percent of its third-down attempts in 29 of the past 31 games. The streak was at 27 straight before the BYU game.
- ✓ West Virginia's defense allowed TCU to complete 18.2 percent of its third-down attempts, marking 23 of the past 24 games in which the defense hheld a Big 12 team under 50 percent of its third down attempts, dating back to the 2013 season
- √The WVU defense is ranked No. 12 nationally and No. 2 in the Big 12 in pass efficiency defense
- ✓WVU has held its opponent to less than 300 yards passing 22 times in the past 32 games, including 10 of the last 12 games

WVU'S I Season	MULTI 100-YA 2 100-yard Receivers	ARD RECEIVING 3 100-yard Receivers	G GAMES Total
2015	1	0	1
2014	3	0	3
2012	2	1	3
2011	3	1	4
1998	1	0	1
1997	1	0	1
1996	2	0	2
1995	2	0	2
1994	1	0	1
1993	2	0	2
1972	1	0	1

WALLIE MILLEL TOO VADD DECEIVING CAMES

WVU'S MULTI 100-YARD RECEIVING GAMES			
9/5/15	Georgia Southern	W/44-0	
	Shelton Gibson (3/130/1)		
	Jovon Durante (3/121/1)		
10/11/14	at Texas Tech	W, 37-34	
	Kevin White (13/123/1)		
	Jordan Thompson (6/109/1)		
9/20/14	Oklahoma	L, 33-45	
	Kevin White (10/173/1)		
9/13/14	Mario Alford (7/101/1)	W 40 27	
9/13/14	at Maryland Kevin White (13/216/1)	W, 40-37	
	Mario Alford (11/131/2)		
12/1/12	Kansas	W, 59-10	
, .,	Stedman Bailey (11/159/2)	,	
	Tavon Austin (4/110/0)		
9/29/12	Baylor	W, 70-63	
	Stedman Bailey (13/303/5)		
	Tavon Austin (14/215/2)		
	J.D. Woods (13/114/1)		
9/15/12	James Madison	W, 42-12	
	Stedman Bailey (13/173/3)		
44/40/44	Tavon Austin (11/113/1)		
11/12/11	at Cincinnati Tavon Austin (9/126/0)	W, 24-21	
	Stedman Bailey (6/104/1)		
10/8/11	Connecticut	W, 43-16	
10/0/11	Stedman Bailey (7/178/2)	W, 43-10	
	Ivan McCartney (6/131/0)		
9/24/11	LSU	L, 21-47	
	Tavon Austin (11/187/0)	1	
	Stedman Bailey (8/115/1)		
9/17/11	at Maryland	W, 37-31	
	Tavon Austin (11/122/0)		
	Stedman Bailey (8/113/1)		
	Ivan McCartney (8/101/0)		
11/27/98	at Pitt	W, 52-14	
	Shawn Foreman (5/115/1)		
12/29/97	Khori Ivy (6/113/2) Georgia Tech	L, 30-35	
12/29/97	Jerry Porter (4/124/2)	L, 30-33	
	Shawn Foreman (12/110/0)		
11/9/96	at Rutgers	W, 55-14	
	David Saunders (11/178/2)	,	
	Shawn Foreman (6/164/2)		
10/5/96	Boston College	W, 34-17	
	David Saunders (8/191/1)		
	Rahsaan Vanterpool (9/152/1)		
11/4/95	Rutgers	W, 59-26	
	David Saunders (8/149/2)		
0/2/05	Lovett Purnell (3/134/2)	1 24 26	
9/2/95	Purdue	L, 24-26	
	Lovett Purnell (8/149/0) David Saunders (6/130/0)		
10/15/94	at Pitt	W, 47-41	
10/13/34	Rahsaan Vanterpool (9/205/2)		
	Zach Abraham (6/180/2)		
11/6/93	Rutgers	W, 58-22	
	Mike Baker (8/172/2)		
	Jay Kearney (4/106/0)		
9/18/93	at Maryland	W, 42-37	
	Mike Baker (8/126/1)		
0/22/72	Jay Kearney (3/104/1)	W 40 40	
9/23/72	at Virginia	W, 48-10	
	Marshall Mills (7/132/1)		
	Danny Buggs (3/113/2)		









WEST VIRGINIA DEFENSE

- ✓ Since the beginning of the 2014 season, WVU held its opponents to less than 100 yards rushing nine times, 14 times under 150 yards and 22 times under 200 yards
- ✓ WVU held Texas Tech's running attack to just 34 yards, the fewest number of rushing yards since Kansas State finished with one in 2014
- ✓ During the past two seasons, WVU held its opponents to less than 35 percent on third down 22 times; less than 30 percent 12 times
- ✓ With two fumble recoveries and an interception against TCU, the WVU defense has forced a turnover in all six games in 2016 and 11 of the last 12 games,
- ✓ Dating back to 2014 under Tony Gibson, the defense has forced a turnover in 25 of 32 games
- games.

 ✓ WVU's defense is giving up 17.8 points per game during the 2016 season, ranking No. 15 nationally and No. 2 in the Big 12 in scoring defense
- ✓ WVU's defense has seven interceptions in 2016, ranking No. 3 in the Big 12
- ✓ WVU has three cornerbacks, Rasul Douglas, Antonio Crawford and Maurice Flemsing, that are ranked in the top six in the Big 12 in passes defended
- ✓ Douglas is No. 13 nationally and No. 2 in the league in interceptions
- ✓ WVU's defense ranks No. 29 nationally and No. 3 in the Big 12 in first downs allowed
- ✓ The top games for amount of defensive plays during the Holgorsen era:
 - 1. 101 Marshall (2012)
 - 2. 100 Missouri (2016)
 - 3. 94 Baylor (2013)
 - 4. 92 Iowa State (2013)
 - 92 Baylor (2012)
 - 6. 90 Iowa State (2014)
 - 90 Texas (2013)
 - 8. 89 Syracuse (2012)
 - . 87 Oklahoma State (2013)
 - 87- TCU (2013)
 - 87 Maryland (2011)

WEST VIRGINIA SPECIAL TEAMS

- ✓ In 2016, West Virginia featured a new long snapper (Nick Meadows), holder (Billy Kinney), kicker (Mike Molina) and punter (Billy Kinney)
- Key note about the new specialists is that all three hail from West Virginia. Meadows (Williamstown), Kinney (Morgantown) and Molina (Hurricane)
- ✓ Molina is 9-of-12 on field goals with a long of 38 vards
- ✓ Molina is No. 2 in the Big 12 Conference and No. 25 nationally in FGs made per game
- ✓ Molina is No. 5 in the Big 12 and No. 46 nationally in field goal percentage
- ✓ Molina ranks No. 6 in Big 12 scoring and No. 4 in Big 12 scoring by kickers
- ✓ Molina ranks No. 44 nationally in scoring
- ✓ Kinney is No. 2 in Big 12 punting, averaging 44.0 yards per punt. Kinney is No. 23 nationally in punting
- ✓ Shelton Gibson ranks No. 4 in the Big 12 in kickoff returns and No. 59 nationally (22.3)
- ✓ Gary Jennings ranks No. 6 in Big 12 punt returns
- ✓ The top national ranking for WVU in special teams categories is No. 45 in net punting followed by No. 49 in kickoff returns
- ✓ The top Big 12 ranking for the Mountaineers in special teams categories is No. 5 in kickoff returns
- ✓ Gibson and Jennings are the only two Mountaineers to register returns in 2016
- ✓ Special teams notes vs. TCU showed a 43.2 punting avg., two made field goals with a long of 38 yards, a 60.3 kickoff avg. and a long kickoff return of 31 yards
- ✓ WVU forced two TCU turnovers on kickoffs and four Mountaineers recorded special teams tackles led by Marvin Gross with three
- ✓ Marvin Gross leads the team in special teams tackles with six, followed by Shane Commodore and David Long with four each

BOWL ELIGIBLE

- ✓ With its sixth win of the 2016 season against TCU, WVU now is bowl eligibile for the third straight season, fifth under head coach Dana Holgorsen and 34th bowl game in school history.
- ✓ In 2015, WVU defeated Arizona State, 43-42, in the Motel 6 Cactus Bowl in Phoenix, Ariz.

TOP 10 NATIONAL RANKING

- ✓ With its entrance into the Top 10 national rankings after the TCU game on Oct. 22 at No. 10 in the Associated Press Poll and No. 9 in the Coaches' Poll, WVU is ranked among the Top 10 for the first time since being ranked No. 5 in the AP Poll and No. 4 in the Coaches' Poll on Oct. 7, 2012.
- ✓ WVU has been ranked among the Top 10 in the nation for 82 weeks dating back to 1953.

TOP 5 COACH

- ✓ With his 34-10 win against TCU on Oct. 22, WVU coach Dana Holgorsen earned his 42nd win as the head coach. He is tied for No. 5 with former Mountaineer head coach and hall of famer Bobby Bowden (1970-75).
- ✓ He needs one more win to take sole possession of fifth place and two more wins to tie Ira Errett Rodgers (44) for fourth place.

	-BY-WE	EK NATIONAL	
Week	AP	USA Today	BCS
Preseason			
Sept. 4	RV	RV	
Sept. 11		RV	
Sept. 18		RV	
Sept. 25	RV	RV	
Oct. 3	22	20	
Oct. 8	20	18	
Oct. 16	12	13	
Oct. 23	10	9	



PRONUNCIATION GUIDE

like Yarn-dt
like parent
Bootch-i-grose-E
ka-JUST
kuh-rose-uh
chug-uh-nov
duh-rant
Grow
Grose
Ky-rum
Lah-zard
muh-hone
muh-TAY-O
wah-Chew-coo
or-Losk-E
pah-Geese
sandwich
Sy-der
share-EEf
timmons
Voo-selek

FIRST NAMES

FINOT NAMES	
Daikiel (Shorts)	da-Keel
Deamonte (Lindsay)	
Dontae (Angus)	
Dravon (Henry)	Drav-vaughn
Hodari (Christian)	
Jaleel (Fields)	
Ja'HShaun (Seider)	
Jacquez (Adams)	
Jashawn (Banks)	
Jovon (Durante)	
Ka'Raun (White)	
Khairi (Shariff)	
Kyzir (White)	
Rasul (Douglas)	Ra-sewell
Rushel (Shell)	rush-ell
Toyous (Avery)	
Trevon (Wesco)	
Xavier (Pegues)	
Xavier (Preston)	
, (

Online Prounciation Guide

✓ A pronunciation guide provided by TheNameEngine.com also can be found at WVUsports.com on the football roster page. To hear a pronunciation of these names, click on the ear icon beside the name and a correct pronounciation will be provided.

NCAA ALL-TIME LEADERS BY VICTORIES

110/1/1 / ILL 1111/	/	DENU B	' I I I I I I I I I I I I I I I I I I I	
Team	Years	Games	Record	Pct.
 Michigan 	138	1,298	943-331-36	.740
2. Notre Dame	129	1,253	894-317-42	.730
3. Texas	125	1,279	889-357-33	.708
Nebraska	129	1,295	887-368-40	.700
Ohio State	129	1,255	881-321-53	.723
Alabama	123	1,242	872-326-43	.719
Oklahoma	123	1,240	866-321-53	.720
Penn State	131	1,287	861-384-41	.685
9. Tennessee	121	1,251	825-373-53	.681
10. USC	124	1,206	816-336-54	.699
11. Georgia	124	1,260	790-416-54	.648
12. LSU	124	1,228	775-406-47	.650
13. Auburn	125	1,221	746-429-47	.630
14. West Virginia	125	1,260	733-482-45	.600
15. Texas A&M	123	1,238	723-467-48	.603
16. Virginia Tech	124	1,228	723-460-46	.607
17. Georgia Tech	125	1,250	719-488-43	.592
18. Pitt	128	1,270	710-517-43	.576



125 Years of WVU Football

- √ The 2016 football season marks the 125th year
 of football at West Virginia.
- ✓ As part of the 125th year celebration, fans can visit a website devoted to the special season – WVUsports.com/125 - which has special features, classic videos, interactive graphics and fan poll voting.
- √ Fans are also encouraged to use the hashtag #WVU125 when posting photos and videos throughout the season.

MOUNTAINEER ENERGIZERS

- ✓ When looking at career plays logged by Mountaineer players, 15 players have seen action on more than 1,000 plays and four players have more than 2,000.
- ✓ Leading the group in career plays are senior offensive lineman Tyler Orlosky, who has recorded 3,004 plays over his career, 2,855 offensive plays and 149 on special teams. Senior offensive lineman Adam Pankey has seen action on 2,515 plays, 2,351 on offense and 164 on special teams. Senior wide receiver Daikiel Shorts Jr. has been used on 2,309 plays, 2,092 on offense and 217 on special teams.

NFL MOUNTAINEERS

✓ There are 21 former Mountaineers on NFL rosters in 2016, playing for 15 different teams.



Daryl Worley Nick Kwiatkoski Kevin White Will Clarke Adam Jones Don Barclay KJ Dillon Pat McAfee Will Johnson J.T. Thomas Geno Smith Bruce Irvin Karl Joseph Najee Goode Wendell Smallwood Mark Glowinski Tavon Austin Charles Sims Keith Tandy Quinton Spain Terence Garvin

Carolina Panthers Chicago Bears Chicago Bears Cincinnati Bengals Cincinnati Bengals Green Bay Packers Houston Texans Indianapolis Colts New York Giants New York Giants New York Jets Oakland Raiders Oakland Raiders Philadelphia Eagles Philadelphia Eagles Seattle Seahawks St. Louis Rams
Tampa Bay Buccaneers
Tampa Bay Buccaneers
Tennessee Titans Washington Redskins

2016 HOME AND AWAY

Rushing Att-Yds-Avg Avg/Gm Home (4-0)			
Passing Comp-Att-Yds-TD-Int Avg/Gm Home (4-0) 83-134-1,171-10-4 292.8 Away (2-0) 52-71-650-2-1 325.0 Total Offense Rush-Pass-Total Avg/Gm Home (4-0) 758-1,171-1,929 482.2 Away (2-0) 481-650-1,131 565.5 Rush Defense Att-Yds-Avg Avg/Gm Home (4-0) 159-637-4.0 159.2 Away (2-0) 67-314-4.7 157.0 Pass Defense Comp-Att-Yds-TD-Int Avg/Gm Home (4-0) 67-146-816-3-3 204.0 Away (2-0) 55-86-586-4-4 293.0 Total Defense Rush-Pass-Total Avg/Gm Home (4-0) 637-816-1,453 363.2	Home (4-0)	177-758-4.3	189.5
Home (4-0) 83-134-1,171-10-4 292.8 Away (2-0) 52-71-650-2-1 325.0 Total Offense Rush-Pass-Total Avg/Gm Home (4-0) 758-1,171-1,929 482.2 Away (2-0) 481-650-1,131 565.5 Rush Defense Att-Yds-Avg Avg/Gm Home (4-0) 159-637-4.0 159.2 Away (2-0) 67-314-4.7 157.0 Pass Defense Comp-Att-Yds-TD-Int Avg/Gm Home (4-0) 67-146-816-3-3 204.0 Away (2-0) 55-86-586-4-4 293.0 Total Defense Rush-Pass-Total Avg/Gm Home (4-0) 637-816-1,453 363.2	Away (2-0)	81-481-5.9	240.5
Home (4-0) 83-134-1,171-10-4 292.8 Away (2-0) 52-71-650-2-1 325.0 Total Offense Rush-Pass-Total Avg/Gm Home (4-0) 758-1,171-1,929 482.2 Away (2-0) 481-650-1,131 565.5 Rush Defense Att-Yds-Avg Avg/Gm Home (4-0) 159-637-4.0 159.2 Away (2-0) 67-314-4.7 157.0 Pass Defense Comp-Att-Yds-TD-Int Avg/Gm Home (4-0) 67-146-816-3-3 204.0 Away (2-0) 55-86-586-4-4 293.0 Total Defense Rush-Pass-Total Avg/Gm Home (4-0) 637-816-1,453 363.2	Passing	Comp-Att-Yds-TD-Int	Ava/Gm
Away (2-0) 52-71-650-2-1 325.0 Total Offense Rush-Pass-Total Avg/Gm Home (4-0) 758-1,171-1,929 482.2 Away (2-0) 481-650-1,131 565.5 Rush Defense Att-Yds-Avg Avg/Gm Home (4-0) 159-637-4.0 159.2 Away (2-0) 67-314-4.7 157.0 Pass Defense Comp-Att-Yds-TD-Int Avg/Gm Home (4-0) 67-146-816-3-3 204.0 Away (2-0) 55-86-586-4-4 293.0 Total Defense Rush-Pass-Total Avg/Gm Home (4-0) 637-816-1,453 363.2			
Total Offense Rush-Pass-Total Avg/Gm Home (4-0)	Away (2-0)	52-71-650-2-1	325.0
Home (4-0) 758-1,171-1,929 482.2 Away (2-0) 481-650-1,131 565.5 Rush Defense Att-Yds-Avg Avg/Gm Home (4-0) 159-637-4.0 159.2 Away (2-0) 67-314-4.7 157.0 Pass Defense Comp-Att-Yds-TD-Int Avg/Gm Home (4-0) 67-146-816-3-3 204.0 Away (2-0) 55-86-586-4-4 293.0 Total Defense Rush-Pass-Total Avg/Gm Home (4-0) 637-816-1,453 363.2	, (-,		
Away (2-0) .481-650-1,131 .565.5 Rush Defense Att-Yds-Avg Avg/Gm Home (4-0) .159-637-4.0 .159.2 Away (2-0) .67-314-4.7 .157.0 Pass Defense Comp-Att-Yds-TD-Int Avg/Gm Home (4-0) .67-146-816-3-3 .204.0 Away (2-0) .55-86-586-4-4 .293.0 Total Defense Rush-Pass-Total Avg/Gm Home (4-0) .637-816-1,453 .363.2			Avg/Gm
Away (2-0) .481-650-1,131 .565.5 Rush Defense Att-Yds-Avg Avg/Gm Home (4-0) .159-637-4.0 .159.2 Away (2-0) .67-314-4.7 .157.0 Pass Defense Comp-Att-Yds-TD-Int Avg/Gm Home (4-0) .67-146-816-3-3 .204.0 Away (2-0) .55-86-586-4-4 .293.0 Total Defense Rush-Pass-Total Avg/Gm Home (4-0) .637-816-1,453 .363.2	Home (4-0)	758-1,171-1,929	482.2
Home (4-0) 159-637-4.0 159.2 Away (2-0) 67-314-4.7 157.0 Pass Defense Comp-Att-Yds-TD-Int Avg/Gm Home (4-0) 67-146-816-3-3 204.0 Away (2-0) 55-86-586-4-4 293.0 Total Defense Rush-Pass-Total Avg/Gm Home (4-0) 637-816-1,453 363.2			
Home (4-0) 159-637-4.0 159.2 Away (2-0) 67-314-4.7 157.0 Pass Defense Comp-Att-Yds-TD-Int Avg/Gm Home (4-0) 67-146-816-3-3 204.0 Away (2-0) 55-86-586-4-4 293.0 Total Defense Rush-Pass-Total Avg/Gm Home (4-0) 637-816-1,453 363.2			
Away (2-0) .67-314-4.7 .157.0 Pass Defense Comp-Att-Yds-TD-Int Avg/Gm Home (4-0) .67-146-816-3-3 .204.0 Away (2-0) .55-86-586-4-4 .293.0 Total Defense Rush-Pass-Total Avg/Gm Home (4-0) .637-816-1,453 .363.2	Rush Defense	Att-Yds-Avg	Avg/Gm
Away (2-0) .67-314-4.7 .157.0 Pass Defense Comp-Att-Yds-TD-Int Avg/Gm Home (4-0) .67-146-816-3-3 .204.0 Away (2-0) .55-86-586-4-4 .293.0 Total Defense Rush-Pass-Total Avg/Gm Home (4-0) .637-816-1,453 .363.2	Home (4-0)	159-637-4.0	159.2
Home (4-0) .67-146-816-3-3 .204.0 Away (2-0) .55-86-586-4-4 .293.0 Total Defense Rush-Pass-Total Avg/Gm Home (4-0) .637-816-1,453 .363.2	Away (2-0)	67-314-4.7	157.0
Home (4-0) .67-146-816-3-3 .204.0 Away (2-0) .55-86-586-4-4 .293.0 Total Defense Rush-Pass-Total Avg/Gm Home (4-0) .637-816-1,453 .363.2			
Away (2-0) .55-86-586-4-4 .293.0 Total Defense Rush-Pass-Total Avg/Gm Home (4-0) .637-816-1,453 .363.2	Pass Defense	Comp-Att-Yds-TD-Int	Avg/Gm
Total Defense Rush-Pass-Total Avg/Gm Home (4-0) .637-816-1,453 .363.2	Home (4-0)	67-146-816-3-3	204.0
Home (4-0)	Away (2-0)	55-86-586-4-4	293.0
Home (4-0)	Total Defense	Ruch-Pace-Total	Ava/Gm
	Home (4-0)	637-816-1 <i>4</i> 53	363.2







TOTAL OFFENSE



PLAYS/YARDS

WEST VIRGINIA CAREER RANKINGS

1. Geno Smith/2009-11	2. Pat White/2005-08	IUIML UII LIIUL	I LAI U/ IANUU
2. Pat White/2005-08	2. Pat White/2005-08	1. Geno Smith/2009-11	1,710/12,004
3. Marc Bulger/1996-98	3. Marc Bulger/1996-98	2. Pat White/2005-08	1.467/10.529
4. Rasheed Marshall/2001-04	4. Rasheed Marshall/2001-04	3 Marc Bulger/1996-98	1 100/7 827
5. Major Harris/1987-89	5. Major Harris/1987-89	4 Basheed Marshall/2001-04	1 286/7 598
6. Skyler Howard/2014-16	6. Skyler Howard/2014-16	5 Major Harris/1987-89	1 018/7 334
7. Oliver Luck/1978-81	7. Oliver Luck/1978-81	6 Skyler Howard/2014-16	055/6 637
### CARRIES CARRIES VARDS 1. Avon Cobourne 1999-2002 1,050/5,164 2. Pat White 2005-08 684 4,480 3. Noel Devine 2007-10 728 4,315 4. Amos Zereoue 1996-98 786 4,086 5. Steve Slaton 2005-06 664 3,923 6. Arthur Owens 1972-75 416 2,648 7. Robert Walker 1992-95 529 2,620 8. Quincy Wilson 1999-2003 474 2,608 9. Wendell Smallwood 2013-15 425 2,462 10. Robert Alexander 1977-80 491 2,456 11. Undra Johnson 1985-88 442 2,211 12. Robert Gresham 1968-70 417 2,181 13. Garrett Ford Sr. / 1965-67 453 2,166 14. Major Harris 1987-89 434 2,161 15. Adrian Murrell 1990-92 430 2,097 16. Rasheed Marshall 2001-04 491 2,040 17. Dwayne Woods 1973-76 406 1,970 18. Rushel Shell III 2014-16 433 1,961 19. Anthony "A.B." Brown 1987-88 377 1,937 **CUARTERBACK RUSHING YARDS CARRIES YARDS 1. Pat White 2005-08 684 4,80 2. Major Harris 1987-89 432 2,161 3. Rasheed Marshall 2001-02 491 2,040 4. Jarrett Brown 2006-09 234 1,138 5. Skyler Howard 2014-16 239 842 6. Fred Wyant 1952-55 303 793 ***RUSHING ATTEMPTS CARRIES CARRIES 1. Avon Cobourne 1999-2002 1,050 2. Amos Zereoue 1996-98 786 3. Noel Devine 2007-10 728 4. Pat White 2005-08 684 5. Steve Slaton 2005-06 664 6. Robert Walker 1992-95 529 7. Robert Alexander 1977-80 491 8. Rasheed Marshall 2001-04 491 9. Quincy Wilson 1999-2003 474 10. Garrett Ford Sr. / 1965-67 453 11. Undra Johnson 1985-88 442	## Carries Farbs Carries Farbs Farbs	7 Oliver Luck/1079 91	1 070/6 000
1. Avon Cobourne/1999-2002	1. Avon Cobourne/1999-2002	7. Oliver Luck/1976-61	1,270/0,202
1. Avon Cobourne/1999-2002	1. Avon Cobourne/1999-2002	Ducuino Vanno	Cannice/Vanne
2. Pat White/2005-08	2. Pat White/2005-08		
3. Noel Devine/2007-10	3. Noel Devine/2007-10	1. Avon Cobourne/1999-2002	1,050/5,164
4. Amos Zereoue/1996-98	4. Amos Zereoue/1996-98	2. Pat White/2005-08	684/4,480
5. Steve Slaton/2005-06	5. Steve Slaton/2005-06	3. Noel Devine/2007-10	728/4,315
6. Arthur Owens/1972-75	6. Arthur Owens/1972-75	4. Amos Zereoue/1996-98	786/4,086
7. Robert Walker/1992-95	7. Robert Walker/1992-95	5. Steve Slaton/2005-06	664/3,923
7. Robert Walker/1992-95	7. Robert Walker/1992-95	6. Arthur Owens/1972-75	416/2,648
8. Quincy Wilson/1999-2003	8. Quincy Wilson/1999-2003	7. Robert Walker/1992-95	529/2,620
9. Wendell Smallwood/2013-15	9. Wendell Smallwood/2013-15	8. Quincy Wilson/1999-2003	474/2,608
10. Robert Alexander/1977-80	10. Robert Alexander/1977-80	9. Wendell Smallwood/2013-15	425/2.462
11. Undra Johnson/1985-88	11. Undra Johnson/1985-88		
12. Robert Gresham/1968-70	12. Robert Gresham/1968-70	11 Undra Johnson/1985-88	442/2 211
13. Garrett Ford Sr./1965-67 453/2,166 14. Major Harris/1987-89 434/2,161 15. Adrian Murrell/1990-92 430/2,097 16. Rasheed Marshall/2001-04 491/2,040 17. Dwayne Woods/1973-76 406/1,970 18. Rushel Shell III/2014-16 433/1,961 19. Anthony "A.B." Brown/1987-88 377/1,937 QUARTERBACK RUSHING YARDS CARRIES/YARDS 1. Pat White/2005-08 684/4,480 2. Major Harris/1987-89 432/2,161 3. Rasheed Marshall/2001-02 491/2,040 4. Jarrett Brown/2006-09 234/1,138 5. Skyler Howard/2014-16 239/842 6. Fred Wyant/1952-55 303/793 RUSHING ATTEMPTS CARRIES 1. Avon Cobourne/1999-2002 1,050 2. Amos Zereoue/1996-98 786 3. Noel Devine/2007-10 728 4. Pat White/2005-08 684 5. Steve Slaton/2005-06 664 6. Robert Walker/1992-95 529 7. Robert Alexander/1977-80 491 8. Rasheed Marshall/2001-04 491 9. Quincy Wilson/1999-2003 474 10. Garrett Ford Sr./1965-67 453 11. Undra Johnson/1985-88 442	13. Garrett Ford Sr./1965-67		
14. Major Harris/1987-89	14. Major Harris/1987-89		
15. Adrian Murrell/1990-92	15. Adrian Murrell/1990-92	14 Major Harrig/1007 00	403/2,100
16. Rasheed Marshall/2001-04	16. Rasheed Marshall/2001-04		
17. Dwayne Woods/1973-76	17. Dwayne Woods/1973-76		
18. Rushel Shell III/2014-16. 433/1,961 19. Anthony "A.B." Brown/1987-88 377/1,937 QUARTERBACK RUSHING YARDS CARRIES/YARDS 1. Pat White/2005-08 684/4,480 2. Major Harris/1987-89 432/2,161 3. Rasheed Marshall/2001-02 491/2,040 4. Jarrett Brown/2006-09 234/1,138 5. Skyler Howard/2014-16 239/842 6. Fred Wyant/1952-55 303/793 RUSHING ATTEMPTS CARRIES 1. Avon Cobourne/1999-2002 1,050 2. Amos Zereoue/1996-98 786 3. Noel Devine/2007-10 728 4. Pat White/2005-08 684 5. Steve Slaton/2005-06 664 6. Robert Walker/1992-95 529 7. Robert Alexander/1977-80 491 8. Rasheed Marshall/2001-04 491 9. Quincy Wilson/1999-2003 474 10. Garrett Ford Sr./1965-67 453 11. Undra Johnson/1985-88 442	18. Rushel Shell III/2014-16	16. Rasneed Marshall/2001-04	491/2,040
19. Anthony "A.B." Brown/1987-88	19. Anthony "A.B." Brown/1987-88 377/1,937 QUARTERBACK RUSHING YARDS 1. Pat White/2005-08	17. Dwayne Woods/19/3-76	406/1,970
QUARTERBACK RUSHING YARDS CARRIES/YARDS 1. Pat White/2005-08 684/4,480 2. Major Harris/1987-89 432/2,161 3. Rasheed Marshall/2001-02 491/2,040 4. Jarrett Brown/2006-09 234/1,138 5. Skyler Howard/2014-16 239/842 6. Fred Wyant/1952-55 303/793 RUSHING ATTEMPTS CARRIES 1. Avon Cobourne/1999-2002 1,050 2. Amos Zereoue/1996-98 786 3. Noel Devine/2007-10 728 4. Pat White/2005-08 684 5. Steve Slaton/2005-06 664 6. Robert Walker/1992-95 529 7. Robert Alexander/1977-80 491 8. Rasheed Marshall/2001-04 491 9. Quincy Wilson/1999-2003 474 10. Garrett Ford Sr./1965-67 453 11. Undra Johnson/1985-88 442	QUARTERBACK RUSHING YARDS CARRIES/YARDS 1. Pat White/2005-08 684/4,480 2. Major Harris/1987-89 432/2,161 3. Rasheed Marshall/2001-02 491/2,040 4. Jarrett Brown/2006-09 234/1,138 5. Skyler Howard/2014-16 239/842 6. Fred Wyant/1952-55 303/793 RUSHING ATTEMPTS CARRIES 1. Avon Cobourne/1999-2002 1,050 2. Amos Zereoue/1996-98 786 3. Noel Devine/2007-10 728 4. Pat White/2005-08 684 5. Steve Slaton/2005-06 664 6. Robert Walker/1992-95 529 7. Robert Alexander/1977-80 491 8. Rasheed Marshall/2001-04 491 9. Quincy Wilson/1999-2003 474 10. Garrett Ford Sr./1965-67 453 11. Undra Johnson/1985-88 442	18. Rushel Shell III/2014-16	433/1,961
2. Major Harris/1987-89 432/2,161 3. Rasheed Marshall/2001-02 491/2,040 4. Jarrett Brown/2006-09 234/1,138 5. Skyler Howard/2014-16 239/842 6. Fred Wyant/1952-55 303/793 RUSHING ATTEMPTS 1. Avon Cobourne/1999-2002 1,050 2. Amos Zereoue/1996-98 786 3. Noel Devine/2007-10 728 4. Pat White/2005-08 684 5. Steve Slaton/2005-06 664 6. Robert Walker/1992-95 529 7. Robert Alexander/1977-80 491 8. Rasheed Marshall/2001-04 491 9. Quincy Wilson/1999-2003 474 10. Garrett Ford Sr./1965-67 453 11. Undra Johnson/1985-88 442	2. Major Harris/1987-89	19. Anthony "A.B." Brown/1987-88.	377/1,937
2. Major Harris/1987-89 432/2,161 3. Rasheed Marshall/2001-02 491/2,040 4. Jarrett Brown/2006-09 234/1,138 5. Skyler Howard/2014-16 239/842 6. Fred Wyant/1952-55 303/793 RUSHING ATTEMPTS 1. Avon Cobourne/1999-2002 1,050 2. Amos Zereoue/1996-98 786 3. Noel Devine/2007-10 728 4. Pat White/2005-08 684 5. Steve Slaton/2005-06 664 6. Robert Walker/1992-95 529 7. Robert Alexander/1977-80 491 8. Rasheed Marshall/2001-04 491 9. Quincy Wilson/1999-2003 474 10. Garrett Ford Sr./1965-67 453 11. Undra Johnson/1985-88 442	2. Major Harris/1987-89	O	0
2. Major Harris/1987-89 432/2,161 3. Rasheed Marshall/2001-02 491/2,040 4. Jarrett Brown/2006-09 234/1,138 5. Skyler Howard/2014-16 239/842 6. Fred Wyant/1952-55 303/793 RUSHING ATTEMPTS 1. Avon Cobourne/1999-2002 1,050 2. Amos Zereoue/1996-98 786 3. Noel Devine/2007-10 728 4. Pat White/2005-08 684 5. Steve Slaton/2005-06 664 6. Robert Walker/1992-95 529 7. Robert Alexander/1977-80 491 8. Rasheed Marshall/2001-04 491 9. Quincy Wilson/1999-2003 474 10. Garrett Ford Sr./1965-67 453 11. Undra Johnson/1985-88 442	2. Major Harris/1987-89	QUARTERBACK RUSHING YARDS	<i>CARRIES/YARDS</i>
3. Rasheed Marshall/2001-02	3. Rasheed Marshall/2001-02	1. Pat White/2005-08	684/4,480
4. Jarrett Brown/2006-09	4. Jarrett Brown/2006-09	2. Major Harris/1987-89	432/2,161
5. Skyler Howard/2014-16. 239/842 6. Fred Wyant/1952-55. 303/793 RUSHING ATTEMPTS CARRIES 1. Avon Cobourne/1999-2002. 1,050 2. Amos Zereoue/1996-98. 786 3. Noel Devine/2007-10. 728 4. Pat White/2005-08. 684 5. Steve Slaton/2005-06. 664 6. Robert Walker/1992-95. 529 7. Robert Alexander/1977-80. 491 8. Rasheed Marshall/2001-04 491 9. Quincy Wilson/1999-2003 474 10. Garrett Ford Sr./1965-67 453 11. Undra Johnson/1985-88 442	5. Skyler Howard/2014-16	3. Rasheed Marshall/2001-02	491/2,040
5. Skyler Howard/2014-16. 239/842 6. Fred Wyant/1952-55. 303/793 RUSHING ATTEMPTS CARRIES 1. Avon Cobourne/1999-2002. 1,050 2. Amos Zereoue/1996-98. 786 3. Noel Devine/2007-10. 728 4. Pat White/2005-08. 684 5. Steve Slaton/2005-06. 664 6. Robert Walker/1992-95. 529 7. Robert Alexander/1977-80. 491 8. Rasheed Marshall/2001-04 491 9. Quincy Wilson/1999-2003 474 10. Garrett Ford Sr./1965-67 453 11. Undra Johnson/1985-88 442	5. Skyler Howard/2014-16	4. Jarrett Brown/2006-09	234/1,138
6. Fred Wyant/1952-55	6. Fred Wyant/1952-55	5. Skyler Howard/2014-16	239/842
RUSHING ATTEMPTS CARRIES 1. Avon Cobourne/1999-2002 1,050 2. Amos Zereoue/1996-98 786 3. Noel Devine/2007-10 728 4. Pat White/2005-08 684 5. Steve Slaton/2005-06 664 6. Robert Walker/1992-95 529 7. Robert Alexander/1977-80 491 8. Rasheed Marshall/2001-04 491 9. Quincy Wilson/1999-2003 474 10. Garrett Ford Sr./1965-67 453 11. Undra Johnson/1985-88 442	RUSHING ATTEMPTS CARRIES 1. Avon Cobourne/1999-2002 1,050 2. Amos Zereoue/1996-98 786 3. Noel Devine/2007-10 728 4. Pat White/2005-08 684 5. Steve Slaton/2005-06 664 6. Robert Walker/1992-95 529 7. Robert Alexander/1977-80 491 8. Rasheed Marshall/2001-04 491 9. Quincy Wilson/1999-2003 474 10. Garrett Ford Sr./1965-67 453 11. Undra Johnson/1985-88 442		
1. Avon Cobourne/1999-2002 1,050 2. Amos Zereoue/1996-98 786 3. Noel Devine/2007-10 728 4. Pat White/2005-08 684 5. Steve Slaton/2005-06 664 6. Robert Walker/1992-95 529 7. Robert Alexander/1977-80 491 8. Rasheed Marshall/2001-04 491 9. Quincy Wilson/1999-2003 474 10. Garrett Ford Sr./1965-67 453 11. Undra Johnson/1985-88 442	1. Avon Cobourne/1999-2002 1,050 2. Amos Zereoue/1996-98 786 3. Noel Devine/2007-10 728 4. Pat White/2005-08 684 5. Steve Slaton/2005-06 664 6. Robert Walker/1992-95 529 7. Robert Alexander/1977-80 491 8. Rasheed Marshall/2001-04 491 9. Quincy Wilson/1999-2003 474 10. Garrett Ford Sr./1965-67 453 11. Undra Johnson/1985-88 442	ŕ	
2. Amos Zereoue/1996-98	2. Amos Zereoue/1996-98 786 3. Noel Devine/2007-10 728 4. Pat White/2005-08 684 5. Steve Slaton/2005-06 664 6. Robert Walker/1992-95 529 7. Robert Alexander/1977-80 491 8. Rasheed Marshall/2001-04 491 9. Quincy Wilson/1999-2003 474 10. Garrett Ford Sr./1965-67 453 11. Undra Johnson/1985-88 442	RUSHING ATTEMPTS	
2. Amos Zereoue/1996-98	2. Amos Zereoue/1996-98 786 3. Noel Devine/2007-10 728 4. Pat White/2005-08 684 5. Steve Slaton/2005-06 664 6. Robert Walker/1992-95 529 7. Robert Alexander/1977-80 491 8. Rasheed Marshall/2001-04 491 9. Quincy Wilson/1999-2003 474 10. Garrett Ford Sr./1965-67 453 11. Undra Johnson/1985-88 442	1. Avon Cobourne/1999-2002	1,050
3. Noel Devine/2007-10 728 4. Pat White/2005-08 684 5. Steve Slaton/2005-06 664 6. Robert Walker/1992-95 529 7. Robert Alexander/1977-80 491 8. Rasheed Marshall/2001-04 491 9. Quincy Wilson/1999-2003 474 10. Garrett Ford Sr./1965-67 453 11. Undra Johnson/1985-88 442	3. Noel Devine/2007-10 728 4. Pat White/2005-08 684 5. Steve Slaton/2005-06 664 6. Robert Walker/1992-95 529 7. Robert Alexander/1977-80 491 8. Rasheed Marshall/2001-04 491 9. Quincy Wilson/1999-2003 474 10. Garrett Ford Sr./1965-67 453 11. Undra Johnson/1985-88 442	Amos Zereoue/1996-98	786
4. Pat White/2005-08 684 5. Steve Slaton/2005-06 664 6. Robert Walker/1992-95 529 7. Robert Alexander/1977-80 491 8. Rasheed Marshall/2001-04 491 9. Quincy Wilson/1999-2003 474 10. Garrett Ford Sr./1965-67 453 11. Undra Johnson/1985-88 442	4. Pat White/2005-08 684 5. Steve Slaton/2005-06 664 6. Robert Walker/1992-95 529 7. Robert Alexander/1977-80 491 8. Rasheed Marshall/2001-04 491 9. Quincy Wilson/1999-2003 474 10. Garrett Ford Sr./1965-67 453 11. Undra Johnson/1985-88 442	3 Noel Devine/2007-10	728
5. Steve Slaton/2005-06 664 6. Robert Walker/1992-95 529 7. Robert Alexander/1977-80 491 8. Rasheed Marshall/2001-04 491 9. Quincy Wilson/1999-2003 474 10. Garrett Ford Sr./1965-67 453 11. Undra Johnson/1985-88 442	5. Steve Slaton/2005-06 664 6. Robert Walker/1992-95 529 7. Robert Alexander/1977-80 491 8. Rasheed Marshall/2001-04 491 9. Quincy Wilson/1999-2003 474 10. Garrett Ford Sr./1965-67 453 11. Undra Johnson/1985-88 442		
6. Robert Walker/1992-95	6. Robert Walker/1992-95 529 7. Robert Alexander/1977-80	5 Steve Slaton/2005-06	664
7. Robert Alexander/1977-80	7. Robert Alexander/1977-80	6 Robert Walker/1992-95	520
8. Rasheed Marshall/2001-04 491 9. Quincy Wilson/1999-2003 474 10. Garrett Ford Sr./1965-67 453 11. Undra Johnson/1985-88 442	8. Rasheed Marshall/2001-04 491 9. Quincy Wilson/1999-2003 474 10. Garrett Ford Sr./1965-67 453 11. Undra Johnson/1985-88 442	7 Pohort Movandor/1077 90	401
9. Quincy Wilson/1999-2003	9. Quincy Wilson/1999-2003 474 10. Garrett Ford Sr./1965-67 453 11. Undra Johnson/1985-88 442		
10. Garrett Ford Sr./1965-67 453 11. Undra Johnson/1985-88 442	10. Garrett Ford Sr./1965-67	o. nasneeu warshall/2001-04	491
11. Undra Johnson/1985-88 442	11. Undra Johnson/1985-88 442	9. Quincy Wilson/1999-2003	4/4
12. Major Harris/1987-89434	12. Major Harris/1987-89434		
		12. Major Harris/1987-89	434

	TAIL TO SEE	
12	. Rushel Shell III/2014-16	122
14	. Walter Easley/1976-77, 79-80	430
15	. Adrian Murrell/1990-92	430
16	. Wendell Smallwood/2013-15	425
	. Robert Greshman/1968-70	
18	. Arthur Owens/1972-75	416
Dii	SHING TOUCHDOWNS	Touchdowns
1.	Steve Slaton/2005-07	1006NV00NN3
2.	Pat White/2005-08	
3.	Avon Cobourne/1999-2002	
Ο.	Ira Errett Rodgers/1915-19	
5.	Amos Zereoue/1996-98	
6.	Noel Devine/2007-10	
7.	Rasheed Marshall/2001-04	
8.	Kerry Marbury/1971-72	
9.	Undra Johnson/1985-88	
	. Rushel Shell III/2014-16	
	Quincy Wilson/1999-2003	
	Fred Wyant/1952-55	
		V/0
UE	CEPTIONS	
	ULI 110HU	YARDS/CATCHES
1.	Tavon Austin/2009-12	3,413/288
1. 2.	Tavon Austin/2009-12 Stedman Bailey/2010-12	3,413/288 3,218/210
1. 2. 3,	Tavon Austin/2009-12 Stedman Bailey/2010-12 Jock Sanders/2007-10	3,413/288 3,218/210 1,980/206
1. 2. 3, 4.	Tavon Austin/2009-12 Stedman Bailey/2010-12 Jock Sanders/2007-10 David Saunders/1995-98	3,413/288 3,218/210 1,980/206 2,608/191
1. 2. 3, 4. 5.	Tavon Austin/2009-12 Stedman Bailey/2010-12 Jock Sanders/2007-10 David Saunders/1995-98 Shawn Foreman/1995-98	3,413/288 3,218/210 1,980/206 2,608/191 2,347/169
1. 2. 3, 4. 5. 6.	Tavon Austin/2009-12	3,413/288 3,218/210 1,980/206 2,608/191 2,347/169 2,402/160
1. 2. 3, 4. 5. 6. 7.	Tavon Austin/2009-12	3,413/288 3,218/210 1,980/206 2,608/191 2,347/169 2,402/160 2,405/155
1. 2. 3, 4. 5. 6. 7. 8.	Tavon Austin/2009-12	3,413/288 3,218/210 1,980/206 2,608/191 2,347/169 2,402/160 1,905/155 1,861/145
1. 2. 3, 4. 5. 6. 7. 8. 9.	Tavon Austin/2009-12	3,413/288 3,218/210 1,980/206 2,608/191 2,347/169 2,402/160 1,905/155 1,861/145
1. 2. 3, 4. 5. 6. 7. 8. 9.	Tavon Austin/2009-12	3,413/288 3,218/210 1,980/206 2,608/191 2,347/169 2,402/160 1,905/155 1,861/145 1,954/144 1,550/133
1. 2. 3, 4. 5. 6. 7. 8. 9.	Tavon Austin/2009-12	
1. 2. 3, 4. 5. 6. 7. 8. 9.	Tavon Austin/2009-12	
1. 2. 3, 4. 5. 6. 7. 8. 9. 10 <i>RU</i> 1. 2.	Tavon Austin/2009-12	
1. 2. 3, 4. 5. 6. 7. 8. 9. 10 <i>RU</i> 1. 2. 3.	Tavon Austin/2009-12	
1. 2. 3, 4. 5. 6. 7. 8. 9. 10 <i>RU</i> 1. 2. 3. 4.	Tavon Austin/2009-12	
1. 2. 3, 4. 5. 6. 7. 8. 9. 10 RU 1. 2. 3. 4. 5.	Tavon Austin/2009-12	
1. 2. 3, 4. 5. 6. 7. 8. 9. 10 RU 1. 2. 3. 4. 5. 6.	Tavon Austin/2009-12	
1. 2. 3, 4. 5. 6. 7. 8. 9. 10 <i>RU</i> 1. 2. 3. 4. 5. 6. 7.	Tavon Austin/2009-12	
1. 2. 3, 4. 5. 6. 7. 8. 9. 10 <i>RU</i> 1. 2. 3. 4. 5. 6. 7. 8.	Tavon Austin/2009-12	
1. 2. 3, 4. 5. 6. 7. 8. 9. 10 RU 1. 2. 3. 4. 5. 6. 7. 8. 9.	Tavon Austin/2009-12	
1. 2. 3, 4. 5. 6. 7. 8. 9. 10 RU 1. 2. 3. 4. 5. 6. 7. 8. 9. 10	Tavon Austin/2009-12	
1. 2. 3, 4. 5. 6. 7. 8. 9. 10 ? ! 1. 2. 3. 4. 5. 6. 7. 8. 9. 10 11	Tavon Austin/2009-12	

KEU	CEIVING YARDS	CATCHES/YARDS
1.	Tavon Austin/2009-12	288/3,413
2.	Stedman Bailey/2010-12	
3.	David Saunders/1995-98	191/2,608
4.	Khori Ivy 1997-2000	
5.	Shawn Foreman/1995-98	169/2.347
6.	Rahsaan Vanterpool/1993-96	
7.	Kevin White/2013-14	144/1 954
8.	Jock Sanders/2007-10	206/1,004
9.	Rich Hollins/1980-83	104/1,900
	Cedric Thomas/1976-80	1104/1,900
10.	Cedric Thomas/1976-80	110/1,930
11.	Antonio Brown/1998-2001	155/1,905
12.	Chris Henry/2003-04	93/1,8/8
	Daikiel Shorts Jr./2013-16	
14.	Darrell Miller/1978-82	111/1,799
	Danny Buggs/1972-74	
	Steve Lewis/1974-78	
17.	Darius Reynaud/2005-07	133/1,550
18.	Marshall Mills/1972-74	104/1.501
19	Mario Alford/2013-14	92/1 497
20.	Shelton Gibson/2013-16	66/1.448
		,
RIII	INING BACK RECEIVING YARDS	YARDS/CATCHES
1.	Jim Braxton/1968-70	906/54
2.	Steve Slaton/2005-07	
3.	Noel Devine/2007-10	710/09
4.	Tom Gray/1982-84	022//3
5.	Wendell Smallwood/2013-15	618/68
6.	Robert Alexander/1977-80	
7.	Mickey Walczak/1978-82	469/69
8.	Avon Cobourne/1999-2002	
9.	Andrew Buie/2011-12	477/48
	Mandall Condition of 10010 11	
10.	Wendell Smallwood/2013-14	458/42
11.	Charles Sims/2013	401/45
11.	Charles Sims/2013	401/45
11. 12.	Charles Sims/2013 Amos Zereoue/1996-98	401/45 374/55
11. 12. 13.	Charles Sims/2013 Amos Zereoue/1996-98 Adrian Murrell/1991-92	
11. 12. 13. 14.	Charles Sims/2013	
11. 12. 13. 14. 15.	Charles Sims/2013	
11. 12. 13. 14. 15.	Charles Sims/2013	
11. 12. 13. 14. 15. 16.	Charles Sims/2013	
11. 12. 13. 14. 15. 16.	Charles Sims/2013	
11. 12. 13. 14. 15. 16. <i>Tou</i> 1.	Charles Sims/2013	
11. 12. 13. 14. 15. 16. <i>Tou</i> 1. 2.	Charles Sims/2013	
11. 12. 13. 14. 15. 16. <i>Tou</i> 1. 2. 3.	Charles Sims/2013	
11. 12. 13. 14. 15. 16. Tou 1. 2. 3. 4.	Charles Sims/2013	
11. 12. 13. 14. 15. 16. <i>Tou</i> 1. 2. 3.	Charles Sims/2013	
11. 12. 13. 14. 15. 16. Tou 1. 2. 3. 4. 5.	Charles Sims/2013	
11. 12. 13. 14. 15. 16. Tou 1. 2. 3. 4.	Charles Sims/2013	
11. 12. 13. 14. 15. 16. Tou 1. 2. 3. 4. 5.	Charles Sims/2013	
11. 12. 13. 14. 15. 16. Tou 1. 2. 3. 4. 5.	Charles Sims/2013	
11. 12. 13. 14. 15. 16. TOU 1. 2. 3. 4. 5.	Charles Sims/2013	
11. 12. 13. 14. 15. 16. 1. 2. 3. 4. 5. 7.	Charles Sims/2013	
11. 12. 13. 14. 15. 16. 1. 2. 3. 4. 5. 7.	Charles Sims/2013	
11. 12. 13. 14. 15. 16. 1 . 2. 3. 4. 5. 7.	Charles Sims/2013	
11. 12. 13. 14. 15. 16. 700 1. 2. 3. 4. 5. 7. 9.	Charles Sims/2013	
11. 12. 13. 14. 15. 16. 700 1. 2. 3. 4. 5. 7. 9.	Charles Sims/2013	
11. 12. 13. 14. 15. 16. 1. 2. 3. 4. 5. 7. 9.	Charles Sims/2013	
11. 12. 13. 14. 15. 16. 1. 2. 3. 4. 5. 7. 9.	Charles Sims/2013	
11. 12. 13. 14. 15. 16. 1. 2. 3. 4. 5. 7. 9.	Charles Sims/2013	
11. 12. 13. 14. 15. Tou 1. 2. 3. 4. 5. 7. 9. 11. 13. 14. 16.	Charles Sims/2013	
11. 12. 13. 14. 15. Tou 1. 2. 3. 4. 5. 7. 9. 11. 13. 14. 16.	Charles Sims/2013	
11. 12. 13. 14. 15. Tou 1. 2. 3. 4. 5. 7. 9. 11. 13. 14. 16.	Charles Sims/2013	
11. 12. 13. 14. 15. Tou 1. 2. 3. 4. 5. 7. 9. 11. 13. 14. 16.	Charles Sims/2013	
11. 12. 13. 14. 15. Tou 1. 2. 3. 4. 5. 7. 9. 11. 13. 14. 16.	Charles Sims/2013	





WEST VIRGINIA CAREER RANKINGS

YARDS PER RECEPTION (MIN. 50) 1. Shelton Gibson/2014-16 2. Danny Buggs/1972-74 3. James Jett/1989-92 4. Chris Henry/2003-04 5. Reggie Rembert/1988-89 6. Calvin Phillips/1985-88	
PASSING YARDS 1. Geno Smith/2009-12	630/1,023/8,153 507/783/6,049 428/839/5,954 412/716/5,795 466/911/5,765
PASSING ATTEMPTS 1. Geno Smith/2009-11	
PASSING COMPLETIONS 1. Geno Smith/2009-12	
TOUCHDOWN PASSES 1. Geno Smith/2009-12	

PASSING EFFICIENCY (MIN. 100 ATT.)

1. Geno Smith/2009-12	153.52
2. Jake Kelchner/1992-93	148.42
3. Pat White/2005-08	147.37
4. Major Harris/1987-89	143.31
5. Skyler Howard/2014-16	141.70
6. Marc Bulger/1996-99	140.93
•	

COMPLETION PERCENTAGE (MIN. 100 ATT.)

1. Geno Smith/2009-12	674
2. Pat White/2005-08	
3. Jarrett Brown/2006-09	637
4. Clint Trickett/2013-14	620
5. Marc Bulger/1996-99	616
6. Jake Kelchner/1992-93	601
7. Skyler Howard/2014-16	575
8. Mike Sherwood/1968-70	574

INTERCEPTION AVOIDANCE (MIN. 100 ATT.)

1. Geno Smith/2009-12	
2. Skyler Howard/2014-16	
3. Clint Trickett/2013-14	
4. Jeff Hostetler/1982-83	
5. Kevin White/1981-84	
6. Pat White/2005-08	0294

KICKOFF RETURN YARDAGE YARDS/RETURNS

1.	Tavon Austin/2009-12	2,407/97
2.	Shawn Terry/1999-2001	1,747/63
3.	Adam Jones/2002-04	1,475/59
4.	Willie Drewrey/1981-84	1,329/54
5.	Nate Terry/1997-99	1,285/51
6.	Rahsaan Vanterpool/1993-96	1,163/51
7.	Darius Reynaud/2005-07	1,126/42
8.	Arthur Owens/1972-75	1,122/48
9.	James Jett/1989-92	1,086/50
10.	Mark Rodgers/2008-09	1,083/49
	Fulton Walker/1977-80	
12.	Mario Alford/2013-14	972/37
13.	Shelton Gibson/2014-16	945/39

KICKOFF RETURN AVERAGE (MIN. 25 ATT.)

1.	Shawn Terry/1999-2001	27.7
2.	Darius Reynaud/2005-07	26.8
3.	Mario Alford/2013-14	26.3
4.	Robert Gresham/1968-70	25.6
5.	Nate Terry/1997-99	25.2
6.	Kerry Marbury/1971-72	25.1
7.	Adam Jones/2002-04	25.0
8.	Tavon Austin/2009-12	24.8
9.	Willie Drewrey/1981-84	24.4
10.	Shelton Gibson/2014-16	24.2
11.	Mike Logan/1993-96	23.5
12.	Jock Sanders/2007-10	23.4

* total includes field goals and extra points

Touchdowns Responsible For	TOUCHDOWNS
1. Pat White/2005-08	103
2. Geno Smith/2009-12	102
3. Rasheed Marshall/2001-04	69
4. Ira Errett Rodgers/1915-19	66
5. Marc Bulger/1996-99	61
6. Major Harris/1987-89	59
7. Steve Slaton/2005-07	55
Skyler Howard/2014-16	55
8. Oliver Luck/1978-81	54
TACKLES FOR LOSS	TFLS
1 Iulian Millar/0007 11	40

		-
2.	Grant Wiley/2000-03 46	3
3.	James "Dirty" Davis/1998-2002 40)
4.	Kyle Kayden/1997-2000 39	9
5.	David Upchurch/1998-0034	1
6.	Mike Lorello/2002-05 32	2
	Will Clarke/2010-13 32	2
0	Dalland Familand 077 00	

Adam Lehnortt/2001-04	30
Bruce Irvin/2010-11	30
11. Henry Slay/1994-97	28
Johnny Dingle/2005-07	28
J.T. Thomas/2006-10	2
Nick Kwiatkoski/2012-15	28
Eric Wicks/2004-07	2
16. Noble Nwachukwu/2013-16	2 ⁻
Darryl Talley/1979-82	2 [.]

27
26
26
9 26
25

QU	ARTERBACK SACKS	SACKS
1.	Canute Curtis/1993-96	35
2.	Gary Stills/1996-98	26
3.	Bruce Irvin/2010-11	23
4.	Renaldo Turnbull/1986-89	19
5.	Darryl Talley/1979-82	18
6.	Delbert Fowler/1977-80	17
	Julian Miller/2007-11	17
8.	Henry Slay/1994-97	16
	Ken Landolt/1995-98	
10	. John Thornton/1995-98	15
	Chric Parkor/1095 99	15

10.00111 111011110111101111111111111111	
Chris Parker/1985-88	15
12. Noble Nwachukwu/2013-16	14.5
13. Mike Fox/1986-89	14
Barry Hawkins/1991-94	14
James "Dirty" Davis/1998-02	14
Steve Hathaway/1998-02	14
Brad Hunt/1984-87	14
18. Theron Ellis/1987-90	13
Chris Edmonds/1997-00	13











WEST VIRGINIA TOP OFFENSIVE PERFORMANCES

MOUNTAI	INEER TOP RUSHING MAR	rks	1
1. 569	Washington & Lee	November 10, 1923	1
2. 536	East Carolina	September 28, 2002	
3. 517	Connecticut	November 24, 2007	1
4. 478	East Carolina	September 4, 2004	1
5. 457	Syracuse	October 14, 2006	1
6. 458	Oklahoma	November 17, 2012	1
7. 451	Pitt	November 24, 2005	1
8. 446	Syracuse	October 30, 1993	2
446	Rutgers	November 3, 2001	2
10. 437	Pitt	November 16, 2006	2
11. 427	Cincinnati	October 17, 1987	2
12. 426	Kansas	November 21, 2015	2
13 397	East Carolina	September 22, 2007	_
14. 394	Eastern Washington	September 9, 2006	
15. 382	Georgia	January 2, 2006	\
16. 379	Washington & Lee	November 10, 1923	1
379	East Carolina	November 7, 1992	2
18. 378	Pitt	September 29, 1990	3
19. 376	West Virginia Wesleyan	October 1, 1938	4
376	Louisville	November 22, 2008	5
0.0	Lodiovino	14040111501 22, 2000	
MOUNTAI	INEER TOP PASSING MAR	KS	6 7
1 656	Baylor	September 29, 2012	8

IYI (JUN I AII	NEEK IUP FAJJINU WAKI	N D
1.	656	Baylor	September 29, 2012
2.	532	Arizona State	January 2, 2016
3.	511	Maryland	September 13, 2014
4.	469	UConn	October 8, 2011
5.	463	LSU	September 24, 2011
6.	452	Missouri	December 26, 1998
7.	448	James Madison	September 15, 2012
8.	431	Norfolk State	September 10, 2011
9.	416	Pitt	September 28, 1968
10.	410	Louisville	November 5, 2011

23. 371 Rutgers November 9, 19			Rutgers	October 15, 19: September 2, 19: September 10, 20: September 17, 20 October 24, 19: September 20, 20: November 12, 20: November 9, 19: October 5, 19:
--------------------------------	--	--	---------	---

MOUNTAINEER TOP TOTAL OFFENSE

1.	807	Baylor	September 29, 2012
2.	778	Oklahoma	November 17, 2012
3.	694	Maryland	September 13, 2014
4.	676	Arizona State	January 2, 2016
5.	674	Washington & Lee	November 10, 1923
6.	655	Marshall	September 1, 2012
7.	654	Syracuse	October 30, 1993
8.	650	Texas Tech	October 15, 2016
9.	647	Kansas	December 1, 2012
10.	643	Bowling Green	October 1, 2011
11.	641	Pitt	October 2, 1965
	641	Pitt	November 16, 2006
13.	630	Kansas	November 21, 2015
14.	627	Rutgers	November 3, 2001
15.	624	Youngstown State	September 10, 2016
	624	Connecticut	November 24, 2007
17.	623	Pitt	November 27, 1999
18.	621	East Carolina	September 4, 2004

CHARTING WVU PLAYERS OF THE WEEK

Game	O-Champ	D-Champ	ST-Champ	O-Scout	D-Scout	Big 12
Missouri	D. Shorts	J. Arndt	M. Molina	A. Marenco	C. Behrndt	
Youngstown State	S. Howard	K. Sharif	B. Kinney	W. Grier	A. Marenco	
vs. BYU	S. Gibson	M. Fleming	N. Meadows	B. Willis	O. Kamara	
Kansas State	J. Crawford	K. White	N. Kyeremeh	C. Parry	T. Lilly	
at Texas Tech	R. Shell III	S. Walters	M. Ferns	C. Watts	J. Pooler	S. Howard
TCU	T. Orlosky	N. Nwachukwu	S. Commodore	B. Watson	S. Mahone	
at Oklahoma State						
Kansas						
at Texas						
Oklahoma						
at Iowa State						
Baylor						

WEST VIRGINIA BESTS

Rushing Yards569	vs. Washington & Lee 192
Passing Yards	656 vs. Baylor 201
Total Yards	807 vs. Baylor 201
Total First Downs	37 vs. Maryland 201
Low Rushing Yards All	30 vs. Florida 198
Low Passing Yards All	
Low Total Yards Allowed	
Fewest First Downs All	,
Longest TD run	
Longest Non-TD Run	
Longest TD Reception	
Longest Non-TD Reception.	
Points (Game)	
Victory Margin	
violory iviargini	

WEST VIRGINIA BESTS - 2010 DECADE

Passing Yards 659 vs. Baylor '12 Total Yards 807 vs. Baylor '12 Total First Downs 37 vs Maryland '15 First Downs Rushing 19 vs. Cincinnati '10 First Downs Passing 23 vs. LSU '11 Low Rushing Yards All -10 vs. Maryland '10 Low Passing Yards All 29 vs. Ga. Southern '14 Low Total Yards Allowed 122 vs. Towson '14 Fewest First Downs All 7 vs. Towson '14 Fewest 1st Downs Rushing All 0 vs, Kansas St. '14 Fewest 1st Downs Passing All 2 vs. KU'13,GSU '15 Longest TD run 80 vs. Rutgers '11 Longest Non-TD Run 70 vs. Marshall '12 Longest Non-TD Reception 87 vs. Baylor '12 Longest Non-TD Reception 75 vs. Okla. St. '12
Total Yards .807 vs. Baylor '12 Total First Downs .37 vs Maryland '15 First Downs Rushing .19 vs. Cincinnati '10 First Downs Passing .23 vs. LSU '11 Low Rushing Yards All 10 vs. Maryland '10 Low Passing Yards All .29 vs. Ga. Southern '14 Low Total Yards Allowed .122 vs. Towson '14 Fewest First Downs All .7 vs. Towson '14 Fewest 1st Downs Rushing All .0 vs, Kansas St. '14 Fewest 1st Downs Passing All .2 vs. KU'13,GSU '15 Longest TD run .80 vs. Rutgers '11 Longest Non-TD Run .70 vs. Marshall '12 Longest TD Reception .87 vs. Baylor '12 Longest Non-TD Reception .75 vs. Okla. St. '12
Total First Downs
First Downs Rushing
Low Rushing Yards All
Low Passing Yards All
Low Total Yards Allowed 122 vs. Towson '14 Fewest First Downs All 7 vs. Towson '14 Fewest 1st Downs Rushing All 0 vs, Kansas St. '14 Fewest 1st Downs Passing All 2 vs. KU'13,GSU '15 Longest TD run 80 vs. Rutgers '11 Longest Non-TD Run 70 vs. Marshall '12 Longest TD Reception 87 vs. Baylor '12 Longest Non-TD Reception 75 vs. Okla. St. '12
Fewest First Downs All. 7 vs. Towson '14 Fewest 1st Downs Rushing All. 0 vs, Kansas St. '14 Fewest 1st Downs Passing All. 2 vs. KU'13,GSU '15 Longest TD run. 80 vs. Rutgers '11 Longest Non-TD Run. 70 vs. Marshall '12 Longest TD Reception. 87 vs. Baylor '12 Longest Non-TD Reception. 75 vs. Okla. St. '12
Fewest 1st Downs Rushing All. 0 vs, Kansas St. '14 Fewest 1st Downs Passing All. 2 vs. KU'13,GSU '15 Longest TD run. 80 vs. Rutgers '11 Longest Non-TD Run. 70 vs. Marshall '12 Longest TD Reception. 87 vs. Baylor '12 Longest Non-TD Reception. 75 vs. Okla. St. '12
Fewest 1st Downs Passing All 2 vs. KU'13,GSU '15 Longest TD run 80 vs. Rutgers '11 Longest Non-TD Run 70 vs. Marshall '12 Longest TD Reception 87 vs. Baylor '12 Longest Non-TD Reception 75 vs. Okla. St. '12
Longest TD run 80 vs. Rutgers '11 Longest Non-TD Run 70 vs. Marshall '12 Longest TD Reception 87 vs. Baylor '12 Longest Non-TD Reception 75 vs. Okla. St. '12
Longest Non-TD Run
Longest TD Reception
Longest Non-TD Reception 75 vs. Okla. St. '12
D :
Points (Game)70 vs. Clemson '11, Baylor '12
Points (Half)49 vs. Clemson '11 (First Half)
Points (Qtr)35 vs. Clemson '11 (Second)
Victory Margin54 vs. Towson '14

WEST VIRGINIA BESTS - HOLGORSEN ERA

TILOT TIMOTHINI BLOTO MOLOGIC	/= =
Rushing Yards	458 vs. Oklahoma '12
Passing Yards	656 vs. Baylor '12
Total Yards	807 vs. Baylor '12
Total First Downs	37 vs. Maryland '15
First Downs Rushing	
First Downs Passing	23 vs. LSU '11
Low Rushing Allowed	1 vs. Kansas State '14
Low Passing Yards Allowed	.29 vs. Ga.Southern '15
Low Total Yards Allowed	122 vs. Towson '14
Fewest 1st Downs Allowed	7 vs. Towson '14
Fewest 1st Downs Rushing All	0 vs. Kansas St. '14
Fewest 1st Downs Passing All	2 vs.KU'13,GSU'15
Longest TD run	80 vs. Rutgers '11
Longest Non-TD Run	70 vs. Marshall '12
Longest TD Reception	87 vs. Baylor '12
Longest Non-TD Reception	75 vs. Okla. St. '12
Points (Game)70 vs.	Clemson '11, Baylor '12
Points (Half) 49 (Fir	st Half) vs. Clemson '11
Points (Qtr)35 (S	Second) vs. Clemson '11
Victory Margin	54 vs. Towson '14

2016 BIG 12 STANDINGS

	Big 12	Pct.	Overall	Pct.
Oklahoma	4-0	1.000	5-2	.714
Baylor	3-0	1.000	6-0	1.000
West Virginia	3-0	1.000	6-0	1.000
Oklahoma State	3-1	.750	5-2	.714
Kansas State	2-2	.500	4-3	.571
TCU	2-2	.500	4-3	.571
Texas	1-3	.250	3-4	.429
Texas Tech	1-3	.250	3-4	.429
Iowa State	0-4	.000	1-6	.143
Kansas	0-4	.000	1-6	.143





SPECIAL TEAMS/DEFENSIVE TOUCHDOWNS SINCE 2000

2016

Rasul Douglas 54 interception return vs. BYU

2015

Terrell Chestnut 32 interception return at Kansas Jared Barber 42 fumble return vs. Texas Shelton Gibson 100 kickoff return at Baylor

2014

KJ Dillon 35 interception return vs. Texas A&M Terrell Chestnut 35 fumble recovery vs. TCU Dravon Henry 52 interception return at Oklahoma State

Mario Alford 94 kickoff return vs. Kansas Mario Alford 100 kickoff return vs. Alabama

2013

Karl Joseph 38 fumble return vs. Iowa State Karl Joseph 0 fumble return at Baylor Darwin Cook 32 interception return at Baylor Ishmael Banks 58 interception return vs. Oklahoma State

2012

Tavon Austin 76 punt return vs. TCU Tavon Austin 100 kickoff return vs. Kansas State Doug Rigg 51 fumble return vs. Maryland Isaiah Bruce 43 fumble return vs. Marshall

2011

Darwin Cook 99 fumble return vs. Clemson Pat Miller 52 interception return at USF Tavon Austin 90 kickoff return at USF Julian Miller 0 fumble recovery at Cincinnati Terence Garvin 37 interception return at Maryland Tavon Austin 100 kickoff return vs. Marshall

2009

Sidney Glover 24 interception return at Rutgers Tavon Austin 98 kickoff return vs. UConn

2008

Mortty Ivy 29 interception return vs. Villanova

2007

Reed Williams 0 fumble recovery vs. UConn Eric Wicks 44 fumble return vs. Louisville Keilen Dykes 19 interception return vs. Syracuse

2006

Vaughn Rivers 50 punt return vs. Mississippi State Darius Reynaud 96 kickoff return vs. Maryland

2005

Jamille Addae 40 interception return vs. Pitt Thandi Smith 1 punt return vs. Rutgers Antonio Lewis 77 punt return vs. East Carolina Eric Wicks 31 interception return vs. Syracuse

2004

Mike Lorello 21 interception return vs. Connecticut Eric Wicks 34 interception return vs. Virginia Tech Adam Lehnortt 21 fumble return vs. James Madison

Adam Jones 76 punt return vs. East Carolina

2003

Lance Frazier 64 punt return vs. Temple Adam Jones 47 fumble return vs. Temple Adam Jones 49 interception return vs. Boston College

Adam Jones 87 kickoff return vs. BC Joe Hunter 0 punt return vs. UCF

2002

Arthur Harrison 0 fumble recovery vs. East Carolina

Angel Estrada 43 interception return vs. Rutgers

2001

Shawn Terry 100 kickoff return vs. Maryland Shawn Hackett 10 fumble return vs. Rutgers Shawn Hackett 50 interception return vs. Rutgers

2000

Grant Wiley 22 interception return vs. Boston College

Shawn Hackett 41 interception return vs. Boston College

Grant Wiley 15 interception return vs. Idaho Ben Meighan 36 fumble return vs. VT Shawn Terry 100 kickoff return vs. Syracuse Bryant 49 interception return vs. Rutgers Jason Davis 0 fumble return vs. East Carolina Shawn Terry 89 kickoff return vs. Pitt Lance Frazier 32 interception return vs. Pitt Shawn Terry 99 kickoff return vs. Ole Miss

ALREADY GRADUATED

✓ Eleven Mountaineers on the 2016 team already have earned their bachelor's degree; Christian Brown (DL), DJ Carozza (DL), Maurice Fleming (CB), Jarrod Harper (S), Skyler Howard (QB), Josh Lambert (K), Tony Matteo (OL), Tyler Orlosky (OL), Khairi Shariff (S), Sylvester Townes (OL) and Sean Walters (LB)

MOST GRADUATES ON ROSTER

1.	Virginia	15
2.	Pitt	13
3.	West Virginia	11
	Georgia Southern	- 11
	Illinois	- 11
	Northwestern	- 11
	Temple	- 11
8.	Iowa State	10
	Middle Tennessee State	10
10.	Alabama	9
	Kansas	9 9 9
	Michigan State	9

SCORING 20 OR MORE IN A QUARTER

- ✓ West Virginia scored 21 points in the fourth quarter at Texas Tech, marking the first time in 2016 in which WVU scored at least 20 points in a quarter.
- ✓ WVU has scored 20 or more points in a quarter 51 times since 2001 and has done it in two quarters of a game eight different times

Rutgers 2001 28 1st Rutgers 2001 31 2nd Kent State 2001 21 3rd	Game Texas Tech Kansas Maryland Texas A&M lowa State Towson Baylor Georgia State Kansas TCU Baylor James Madison Marshall Ws. Clemson Connecticut Bowling Green Norfolk State UNLV Auburn North Carolina Louisville UConn UConl UCOn	Year 2016 2015 2015 2014 2014 2014 2014 2013 2012 2012 2012 2012 2012 2011 2011	Points 21 28 21 20 20 21 21 21 21 21 21 21 21 21 21 21 21 21	Quarter 4th 1st 1st 1st 2nd 4th 4th 4th 2nd 3rd 2nd 3rd 2nd 3rd 4th 3rd 4th 3rd 4th 1st 3rd 4th 1st 2nd 4th 2nd 1st 2nd 1st 2nd 1st 2nd 4th
	at East Carolina at Temple UT-Chattanooga UT-Chattanooga Rutgers Rutgers	2003 2002 2002 2002 2001 2001	21 21 21 21 21 28 31	3rd 1st 2nd 4th 1st 2nd









MOUNTAINEER 250-YARD PASSING GAMES



SkylerHO	WARD
----------	------

A/C/Yds 45/51/656 28/51/532 37/49/511 38/65/463 27/45/450 34/50/429 27/37/416 34/39/411 31/44/410 26/37/409 23/24/407 32/43/407 16/39/396 22/35/390 20/33/389 36/49/388 32/43/380 25/41/376 29/43/372 20/34/371 29/45/365 36/54/364 34/48/360 16/25/359 25/41/359 21/37/356 24/36/354 18/31/354 23/28/352 25/40/353 35/40/348 26/43/348 20/45/346

Name Opponent Geno Smith Baylor Skyler Howard Arizona State Clint Trickett Maryland Geno Smith LSU Geno Smith Connecticut Marc Bulger Missouri Mike Sherwood Pitt Geno Smith Geno Smith Louisville Marc Bulger Pitt Geno Smith Kansas Clemson Geno Smith Chad Johnston Pitt Chad Johnston Purdue **Skyler Howard** Geno Smith Maryland Marc Bulger Miami Clint Trickett Oklahoma Geno Smith Cincinnati Geno Smith Norfolk State Clint Trickett Alabama Geno Smith Oliver Luck Syracuse Skyler Howard Ford Childress Georgia State Clint Trickett Iowa State Navy Marc Bulger Chad Johnston Geno Smith Rutgers Marc Bulger Georgia Tech Clint Trickett Towson Marc Bulger Pitt Texas A&M Skyler Howard Marc Bulger Miami

Date 9/29/2012 1/2/2016 9/13/2014 9/24/2011 10/8/2011 12/26/98 9/28/68 James Madison 9/15/2012 11/5/2011 11/27/98 12/1/2012 1/4/2012 10/15/94 9/2/95 Youngstown State 9/10/2016 9/17/2011 10/24/98 9/20/2014 11/12/2011 9/10/2011 8/30/2014 Oklahoma State 11/10/2012 11/21/81 Georgia Southern 9/5/2015 9/14/2013 11/30/2012 10/3/98 Boston College 10/5/96 12/4/2010 12/29/97 9/6/2014 11/28/97 12/29/2014 10/30/99 A/C/Yds 21/37/341 30/43/338 24/41/338 24/31/334 16/21/334 31/40/332 32/26/332 30/20/331 32/36/323 23/35/322 17/37/321 20/35/320 18/28/320 21/31/318 15/21/318 32/45/316 20/25/314 18/37/314 20/28/312 24/50/309 21/34/309 23/41/308 20/33/306 20/35/302 28/44/301 24/41/298 13/19/298 15/21/297 15/18/296 21/33/294 20/25/293 28/45/293 17/25/291 12/20/290 27/34/286 21/40/285 19/37/285 19/42/281 17/31/281 16/30/280 31/52/279 17/28/279 30/56/278 17/28/274 18/29/273 14/25/271 15/19/270 12/20/269 25/35/268 19/29/268 25/41/267 11/18/267 29/16/266 17/27/265 21/26/263 32/54/260 16/32/259 13/28/257 15/31/257 14/20/257 21/32/257 17/35/256 27/43/254 19/30/254 23/35/253 21/36/253 13/31/252

12/23/250

19/37/250

Major Harris

Jeff Hostetler

Name Bernie Galiffa Geno Smith Geno Smith Jarrett Brown Chad Johnston **Skyler Howard** Pat White Marc Bulger Geno Smith Clint Trickett Jeff Hostetler Geno Smith Allen McCune **Skyler Howard Brad Lewis** Geno Smith Oliver Luck Bernie Galiffa Marc Bulger Clint Trickett Dan Kendra Darren Studstill Mike Sherwood Clint Trickett Clint Trickett **Skyler Howard** Bernie Galiffa Major Harris Allen McCune Skyler Howard Marc Bulger Dan Kendra Chad Johnston **Brad Lewis Brad Lewis** Skyler Howard Jeff Hostetler Skyler Howard Bernie Galiffa Kevin White **Brad Lewis** Jeff Hostetler Geno Smith Darren Studstill Jeff Hostetler Rasheed Marshall Jake Kelchner Oliver Luck Geno Smith Geno Smith Clint Trickett Bernie Galiffa Marc Bulger Oliver Luck Skyler Howard Geno Smith Paul Millard Scott McBrien Marc Bulger Marc Bulger Oliver Luck Dan Kendra Clint Trickett Richard Longfellow **Skyler Howard** Marc Bulger Scott McBrien

Opponent Date Penn State 10/28/72 Maryland 9/22/2012 Syracuse 10/21/2011 East Carolina 9/12/2009 Rutgers 11/4/95 BYU 9/24/2016 North Carolina 12/27/2008 Pitt 11/27/99 Marshall 9/1/2012 Baylor 10/18/2014 Oklahoma 9/11/82 Oklahoma 11/17/2012 Pitt 10/2/65 **Texas Tech** 10/15/2016 Mississippi 12/28/2000 Marshall 9/10/2010 11/8/80 Temple 11/4/72 Pitt **Boston College** 11/21/98 Oklahoma State 9/28/2013 Villanova 10/29/77 Miami. Fla. 10/31/92 East Carolina 11/7/70 Kansas 10/4/2014 Texas Tech 10/11/2014 **Kansas State** 10/1/2016 Virginia 9/23/72 Boston College 10/22/88 William & Mary 9/25/65 9/26/2015 Maryland Maryland 9/19/98 Syracuse 11/25/75 Missouri 10/1/94 East Carolina 11/18/2000 Kent State 9/22/2001 Iowa State 11/29/2014 Maryland 9/18/82 12/5/2015 Kansas State Syracuse 11/20/71 TĆU 12/31/84 Maryland 9/29/2001 11/12/83 Rutgers Texas Tech 10/13/2012 Temple 11/13/93 Penn State 10/22/83 Syracuse 11/22/2003 Maryland 9/13/93 Colorado State 9/13/80 Texas 10/6/2012 Maryland 9/18/2010 TCU 11/2/2013 Svracuse 11/18/72 Temple 10/23/99 Virginia Tech 10/17/81 Liberty 9/12/2015 TCU 11/3/2012 Texas 11/9/2013 11/24/2000 Pitt Syracuse 11/7/98 10/10/98 Temple East Carolina 10/31/81 10/16/76 **Boston College** Texas Tech 10/19/2013 Boston U. 10/11/58 Missouri 9/3/2016 Tulsa 9/26/98 Notre Dame 10/21/2000 Pitt 9/30/89 Penn State 10/23/82

32/48/346



MOUNTAINEER 100-YARD RECEIVERS

MUUNIAINEEK 1	UU-TAKU KELEIVEKS	
Name	Yards/Catches	Team/Year
Stedman Bailey	303/13	Baylor/2012
Stedman Bailey	225/14	Oklahoma State/2012
Kevin White	215/13	Maryland/2014
Mario Alford Tavon Austin	215/8 215/14	lowa State/2013 Baylor/2012
Chris Henry	209/6	Syracuse/2003
Pat Greene	205/12	Pitt/1997
Stedman Bailey	205/13	Oklahoma/2012
Rahsaan Vanterpool	205/9	Pitt/1994
David Saunders Calvin Phillips	191/8 190/5	Boston College/1996 Cal-Fullerton/1988
Oscar Patrick	190/10	Penn State/1968
Shawn Foreman	189/11	Missouri/1998
Tavon Austin	187/11	LSU/2011
Zach Abraham Tavon Austin	180/6 179/13	Pitt/1994
Antonio Brown	179/13	Maryland/2012 East Carolina/2000
Stedman Bailey	178/7	Connecticut/2011
David Saunders	178/11	Rutgers/1996
Chris Henry	176/4	Rutgers/2003
Kevin White Stedman Bailey	173/10 173/13	Oklahoma/2014 James Madison/2012
Mike Baker	172/8	Rutgers/1993
Shelton Gibson	171/6	Youngstown State/2016
Shawn Foreman	164/6	Rutgers/1996
Stedman Bailey Antonio Brown	159/11 156/6	Kansas/2012 Ole Miss/2000
Shawn Foreman	158/9	Miami/1998
Khori Ivy	155/7	Temple/2000
Shawn Foreman	153/10	Boston College/1997
Rahsaan Vanterpool	152/9	Boston College/1996
Willie Drewrey Gary Mullen	152/6 152/7	TCU/1984 Virginia/1984
Danny Buggs	151/6	Illinois/1973
Lovett Purnell	149/8	Purdue/1995
David Saunders	149/8	Rutgers/1995
Shelton Gibson Rich Hollins	148/6 148/6	Iowa State/2015
Rich Hollins	148/8	Virginia Tech/1981 Maryland/1981
Reggie Rembert	145/5	Pitt/1989
Shelton Gibson	144/4	BYU/2016
Kevin White	143/9	Alabama/2014
Shelton Gibson Khori Ivy	143/4 142/9	Arizona State/2016 Miami/1999
Cedric Thomas	142/7	Temple/1980
Darrell Miller	141/8	Virginia/1981
Danny Buggs	140/6	William & Mary/1972
Jerry Porter Bob Dunlevy	139/3 139/5	Pitt/1999 William & Mary/1965
Milt Clegg	139/8	Syracuse/1964
Jim Braxton	138/5	East Ćarolina/1970
Terry Fairbanks	138/4	Boston U./1958
Mario Alford Rahsaan Vanterpool	136/7 135/6	Oklahoma State/2014 Temple/1995
James Jett	135/5	Cincinnati/1990
Darius Reynaud	134/9	Marshall/2007
Lovett Purnell	134/3	Rutgers/1995
Reggie Rembert Kevin White	134/5 132/16	Ball State/1989 Texas/2014
Kevin White	132/8	Baylor/2014
Kevin White	132/6	Kansas/2014
Chris Henry	132/5	Boston College/2003
Marshall Mills Daikiel Shorts	132/7 131/8	Virginia/1972 Missouri/2016
Mario Alford	131/11	Maryland/2014
Ivan McCartney	131/6	Connecticut/2011
Shelton Gibson	130/3	Georgia Southern/2015
Kevin White Stedman Bailey	130/7 130/7	Baylor/2013 Syracuse/2011
Steve Slaton	130/6	Pitt/2006
David Saunders	130/9	North Carolina/1996
David Saunders	130/6	Purdue/1995
Ed Hill	130/9	Miami/1992
Cedric Thomas Kevin White	130/7 129/7	Villanova/1977 Texas A&M/2014
Greg Dykes	128/5	South Carolina/1989
Jordan Thompson	127/5	Kansas State/2015
Tavon Austin	126/9	Cincinnati/2011
Shawn Foreman Mike Baker	126/7 126/8	East Carolina/1997 Maryland/1993
Danny Buggs	126/7	Penn State/1972
Bill Marker	126/5	Penn State/1953
Jay Kearney	125/3	Missouri/1993
Cedric Thomas Nate Stephens	125/3 125/5	Colorado State/1980 William & Mary/1971
Jerry Porter	123/3	Georgia Tech/1997
Kevin White	123/13	Texas Tech/2014

Name	Yards/Catches
Tavon Austin Chris Henry	123/12 123/5
Zach Abraham	122/3
Tavon Austin	122/11
Jovon Durante Stedman Bailey	121/3 121/8
Tavon Austin	121/6
Ross Herron Chris Henry	121/7 119/4
Shelton Gibson	118/6
Stedman Bailey Chris Henry	118/8 118/8
Bob Dunlevy	118/4
Travis Garvin Phil Braxton	117/3 117/3
Ka'Raun White	116/4
Antonio Brown Stedman Bailey	116/8 115/8
Jock Sanders	115/12
Shawn Foreman Rahsaan Vanterpool	115/5 115/10
Steve Lewis	115/5
Danny Buggs Tom Yeater	115/5 115/3
J.D. Woods	114/13
Calvin Phillips Tavon Austin	114/4 113/11
Stedman Bailey	113/8
Khori Ivy David Saunders	113/6 113/7
John Talley	113/4
Oscar Patrick	113/7
Oscar Patrick Stedman Bailey	113/5 112/4
Steve Lewis	112/7
Rahsaan Vanterpool Ed Hill	111/3 111/4
Danny Buggs	111/4
Oscar Patrick Tavon Austin	111/7 111/4
Darius Reynaud	110/5
David Saunders Shawn Foreman	110/6 110/12
Rahsaan Vanterpool	110/8
Scott MacDonald Jordan Thompson	110/5 109/6
Devon Brown	109/4
Jay Kearney Rich Hollins	109/5 109/4
Oscar Patrick	109/5
Oscar Patrick Phil Braxton	109/5 108/2
Phil Braxton	108/4
Antonio Brown Zach Abraham	108/10 107/7
Tavon Austin	106/7
Miquelle Henderson Jay Kearney	106/5 106/4
Jay Kearney	106/5
Harvey Smith Charles Becca	106/4 106/3
Miquelle Henderson	105/8
Anthony Becht David Saunders	105/5 105/8
Randy Swinson	105/7
Stedman Bailey	104/9 104/6
Stedman Bailey Jay Kearney	104/3
Reggie Rembert	104/5 104/3
Shelton Gibson John Talley	104/3 104/7
Danny Buggs	103/8
Tavon Austin James Jett	102/10 102/5
Tavon Austin	102/10
Mario Alford Kevin White	101/7 101/10
Ivan McCartney	101/8
David Saunders James Jett	101/5 101/3
Tavon Austin	101/11
Rich Hollins Steve Lewis	101/3 101/5
Richard Rader	101/3
Daikiel Shorts Darrell Miller	100/3 100/5
Brad Starks	100/4

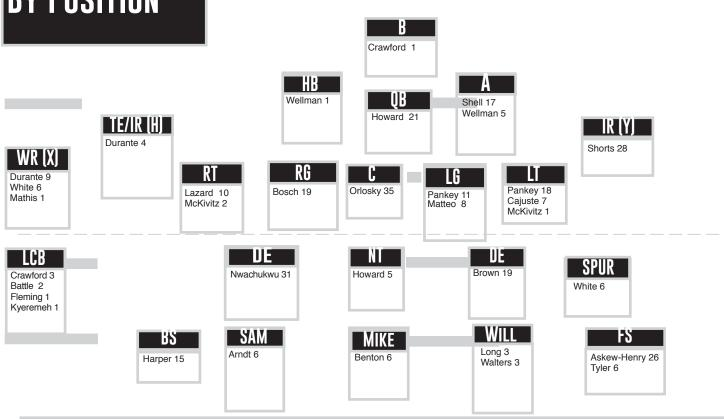
	Yards/Catches	Team/Year
	123/12	Clemson/2012
	123/5 122/3	UCF/2003 Temple/1994
	122/11	Maryland/2011
	121/3 121/8	Georgia Southern/2015 Syracuse/2012
	121/6	Rutgers/2010
	121/7	Western Reserve/1950
	119/4 118/6	Rutgers/2004 Maryland/2015
	118/8	Louisville/2011
	118/8 118/4	Boston College/2004 Syracuse/1965
	117/3	Virginia Tech/2003
	117/3 116/4	Pitt/2000 Arizona State/2016
	116/8	Kent State/2001
	115/8 115/12	LSU/2011 Auburn/2009
	115/5	Pitt/1998
	115/10 115/5	Ball State/1994 California/1978
	115/5	Pitt/1972
	115/3 114/13	Oregon State/1962 Baylor/2012
	114/4	Penn State/1988
	113/11 113/8	James Madison/2012 Maryland/2011
	113/6	Pitt/1998
	113/7 113/4	Syracuse/1996 Syracuse/1987
	113/7	Virginia Tech/1968
	113/5 112/4	Penn State/1967
	112/7	Bowling Green/2011 Colorado State/1978
	111/3	Louisiana Tech/1994
	111/4 111/4	Temple/1993 Boston College/1973
	111/7	Villanova/1968
	111/4 110/5	Kansas/2012 East Carolina/2006
	110/6	Syracuse/1998
	110/12 110/8	Georgia Tech/1997 Purdue/1996
	110/5	N.C. State/1975
	109/6 109/4	Texas Tech/2014 Norfolk State/2011
	109/5	Penn State/1992
	109/4 109/5	Maryland/1983 Richmond/1968
	109/5	Villanova/1967
	108/2 108/4	Pitt/2002 Virginia/2002
	108/10	Maryland/2001
	107/7 106/7	South Carolina/1994 Maryland/2010
	106/5	Wisconsin/2002
	106/4 106/5	Rutgers/1993 Boston College/1993
	106/4	Syracuse/1985
	106/3 105/8	Temple/1948 Cincinnati/2002
	105/5	Boston College/1999
	105/8 105/7	East Carolina/1996 Penn State/1977
	104/9	Marshall/2012
	104/6 104/3	Cincinnati/2011 Maryland/1993
	104/5	Syracuse/1989
	104/3 104/7	Kansas State/2016
	103/8	Syracuse/1986 Temple/1974
	102/10	Texas/2012
	102/5 102/10	Maryland/1990 Pitt/2011
	101/7	Oklahoma/2014
	101/10 101/8	Towson/2014 Maryland/2011
	101/5	Temple/1998
	101/3 101/11	Louisiana Tech/1992 TCU/2012
	101/3	Oklahoma/1982
	101/5 101/3	Boston College/1976 Pitt/1965
	100/3	Texas Tech/2016
	100/5 100/4	Florida State/1982 UNLV/2010
all		ntaineerFootball 17
0.311	ALLICATIVE V V V V V V V V V V V V V V V V V V	DEAD IN ACT I AND AND ACT III











2016 OFFENSE GAME-BY-GAME STARTERS

Game	WR (X)	TE/IR (H)	IR (Y)	WR (Z)	LT	LG	С	RG	RT	НВ	RB	QB
Missouri	Gibson		Shorts	White	Cajuste	Matteo	Orlosky	Bosch	Lazard	Crawford	Shell	Howard
Youngstown State	Gibson	Durante	Shorts	White	McKivitz	Matteo	Orlosky	Bosch	Lazard		Shell	Howard
BYU	Gibson	Durante	Shorts	White	Pankey	Matteo	Orlosky	Bosch	Lazard		Shell	Howard
Kansas State	Gibson	Durante	Shorts	White	Pankey	Matteo	Orlosky	Bosch	Lazard		Shell	Howard
at Texas Tech	Gibson	Durante	Shorts	White	Pankey	Matteo	Orlosky	Bosch	McKivitz		Shell	Howard
TCU	Gibson		Shorts	White	Pankey	Matteo	Orlosky	Bosch	McKivitz	Wellman	Shell	Howard
at Oklahoma State												
Kansas												
at Texas												
Oklahoma												
at Iowa State												
Baylor												

2016 DEFENSE GAME-BY-GAME STARTERS

Game	DE	NG	DE	SAM	MIKE	WILL	всв	SPUR	FS	BS	всв
Missouri	Brown	Howard	Nwachukwu	Arndt	Benton	Walters	Crawford	White	Tyler	Harper	Fleming
Youngstown State	Brown	Howard	Nwachukwu	Arndt	Benton	Walters	Crawford	White	Tyler	Harper .	Douglas
BYU	Brown	Howard	Nwachukwu	Arndt	Benton	Walters	Crawford	White	Tyler	Harper .	Douglas
Kansas State	Brown	Howard	Nwachukwu	Arndt	Benton	Long	Fleming	White	Tyler	Harper .	Douglas
at Texas Tech	Brown	Howard	Nwachukwu	Arndt	Benton	Long	Battle	White	Tyler	Harper	Douglas
TCU	Brown	Howard	Nwachukwu	Arndt	Benton	Long	Battle	White	Tyler	Harper .	Douglas
at Oklahoma State											
Kansas											
at Texas											
Oklahoma											
at Iowa State											
Baylor											



WEST VIRGINIA DEPTH CHART

CAREER GAMES PLAYED/STARTS

CAKEEK DAMES I LA			J		
	GP/GS	2016	2015	2014	2013
*Christian Brown, r-Jr., DL	46/20	6/6	13/13	12/1	4/0
Jarrod Harper, r-Jr. S	44/15	6/6	13/9	13/0	12/0
Daikiel Shorts, Jr., WR	44/29	6/6	13/10	13/4	12/9
Tyler Orlosky, r-Jr., OL	43/35	6/6	13/13	13/13	11/3
Justin Arndt, r-Jr., LB	41/6	6/6	13/0	13/0	9/0
Noble Nwachukwu, r-Jr., DL	41/32	6/6	13/13	13/13	9/0
Jeremy Tyler, Jr., S	39/7	6/6	12/0	13/0	8/1
Adam Pankey, r-Jr., OL	38/29	5/4	12/12	13/13	8/0
Sean Walters, r-Jr., LB	36/3	6/3	12/12	6/0	12/0
				4/0	0/0
*Nana Kyeremeh, r-Jr., CB	36/1	6/0	13`/0		
Devonte Mathis, r-Jr., WR	32/2	6/0	10/2	8/0	8/0
Al-Rasheed Benton, r-So., LB	32/7	6/6	13/1	13/0	
Shelton Gibson, r-So., WR	31/19	6/6	13/13	12/0	
Darrien Howard, Sr., DL	31/6	6/6	13/0	8/0	4/0
Rushel Shell, r-Jr., RB	31/17	6/6	13/3	12/8	
Elijah Wellman, r-So., RB/FB	31/6	6/1	13/5	12/0	
Marvin Gross, r-So., LB	30/0	6/0	13/0	0/0	11/0
Dravon Askew-Henry, So., S	26/26	0/0	13/13	13/13	
Xavier Preston, So., LB	27/0	5/0	13/0	9/0	
Tony Matteo, r-Jr., OL	23/8	6/6	12/1	5/1	
Skyler Howard, Jr., QB	23/21	6/6	13/13	4/2	
Jon Lewis, r-So., DL	20/0	6/0	6/0	8/0	
Marcell Lazard, r-So., OL	20/10	6/4	12/6	2/0	
Kyle Bosch, r-So., OL	19/19	6/6	13/13		
•					
Gary Jennings, Fr., WR	19/0	6/0	13/0		
Khairi Shariff, r-Jr., CB	19/0	6/0	13/0		
Jovon Durante, Fr., WR	18/13	6/4	12/9		
Grant Lingafelter, r-So., OL	18/0	4/0	9/0	5/0	
Rasul Douglas, Jr., CB	17/5	6/4	11/0		
William Crest, Jr., r-Fr., QB	15/0	3/0	11/0	1/0	
Ka'Raun White, r-So., WR	15/8	6/6	9/2		
Hodari Christian, r-So., LB	13/0	4/0	7/0	2/0	
Mike Molina, r-So., K	11/0	6/0	3/0	2/0	
Shane Commodore, r-So., S	11/0	6/0	5/0		
Yodny Cajuste, r-Fr., OL	8/7	1/1	7/6		
Nick Meadows, r-So., LS	9/0	6/0	2/0	1/0	
Sylvester Townes, r-Jr., OL	5/0	2/0	3/0		
Justin Crawford, Jr., RB	6/1	6/1			
Rob Dowdy, r-Fr., TE/OL	6/0	6/0			
Michael Ferns, r-So., TE/FB	6/0	6/0			
Maurice Fleming, r-Sr., CB	6/2	6/2			
Billy Kinney, r-So., P	6/0	6/0			
David Long, r-Fr., LB	6/3	6/3			
Colton McKivitz, r-Fr., OL	6/3	6/3			
Kennedy McKoy, Fr., RB	6/0	6/0			
Adam Shuler, r-Fr., DL	6/0	6/0			
Kyzir White, Jr., S	6/6	6/6			
Antonio Crawford, r-Sr., CB	5/3	5/3			
Reese Donahue, Fr., DL	5/0	5/0			
Jaleel Fields, r-Fr., DL	4/0	0/0	4/0		
Toyous Avery, r-So., S	4/0	4/0			
Elijah Battle, Jr., CB	4/2	4/2			
Alec Shriner, r-Fr., DL	3/0	3/0			
Marcus Simms, Fr., WR	4/0	4/0			
Jordan Adams, r-Fr., CB	2/0	2/0			
Adam Hensley, Fr., LB	2/0	2/0			
Ricky Rogers, r-Fr., WR	2/0	1/0	1/0		
Trevon Wesco, r-So., TE/FB	3/0	3/0			
Chris Chugunov, r-Fr., QB	1/0	1/0			
Mike Daniels, Jr., CB	2/0	2/0			
Zach Sandwisch, Fr., LB	1/0	1/0			
Steve Smothers, Fr., WR	1/0	1/0			
Kevin Williams, r-Fr., CB	1/0	1/0			
Stone Wolfley, r-Fr., TE/FB	1/0	1/0			
-· · ·					

- * includes 2012 totals for Nana Kyeremeh (13/1)
- * Includes 2012 totals for Christian Brown (11/0)

ı	OFFENSE								
	Position	No.	Name	Ht.	Wt.	CI.	GP	GS	Hometown
	WR (X)	1	Shelton Gibson	5-11	195	r-Jr.	31	19	Cleveland, Ohio
	()	12	Gary Jennings	6-1	207	So.	19	0	Stafford, Va.
	LT	57	Adam Pankey	6-5	316	r-Sr.	38	29	Hamilton, Ohio
		74	Sylvester Townes	6-6	310	r-Sr.	5	0	Memphis, Tenn.
	LG	70	Tony Matteo	6-4	294	r-Sr.	23	8	Clinton, Ohio
		71	Rob Dowdy	6-4	290	r-Fr.	6	0	Westerville, Ohio
	С	65	Tyler Orlosky	6-4	296	r-Sr.	43	35	Cleveland, Ohio
	•	79	Matt Jones	6-3	316	r-Fr.	0	0	Hubbard, Ohio
	RG	*62	Kyle Bosch	6-5	310	r-Jr.	25	22	St. Charles. III.
		56	Grant Lingafelter	6-6	306	r-Jr.	18	0	Chagrin Falls, Ohio
	RT	53	Colton McKivitz	6-7	295	r-Fr.	6	3	Jacobsburg, Ohio
		77	Marcell Lazard	6-5	306	r-Jr.	20	10	Bloomfield, N.J.
	IR (Y)	6	Daikiel Shorts Jr.	6-1	204	Sr.	44	29	Clayton, N.J
	(.)	5	Jovon Durante	6-0	165	So.	18	13	Miami, Fla.
	WR (Z)	2	Ka'Raun White	6-1	198	r-Jr.	15	8	Macungie, Pa.
	(_,	82	Devonte Mathis	6-1	220	r-Sr.	32	2	Miami, Fla.
	QB	3	Skyler Howard	6-0	207	Sr.	23	21	Fort Worth, Texas
		11	Chris Chuqunov	6-1	203	r-Fr.	1	0	Skillman, N.J.
	FB	28	Elijah Wellman	6-1	235	r-Jr.	31	6	Huntington, W.Va.
		47	Michael Ferns	6-2	245	r-So.	6	Ö	St. Clairsville, Ohio
	RB	7	Rushel Shell III	5-10	220	r-Sr.	31	17	Hopewell, Pa.
		25	Justin Crawford	6-1	190	Jr.	6	1	Columbus, Ga.
		4	Kennedy McKoy	6-0	201	Fr.	6	Ó	Lexington, N.C.
			, ,						3 ,
	DEFENSE								
	DEFENSE Position	No.	Name	Ht.	Wt.	CI.	GP	GS	Hometown
	DEFENSE Position DE	No. 97	Name Noble Nwachukwu	Ht. 6-2	Wt. 275	CI. r-Sr.	GP 41	GS 32	Hometown Wylie. Texas
	Position	97	Noble Nwachukwu		275	r-Sr.	41	32	Wylie, Texas
	Position DE	97 88	Noble Nwachukwu Adam Shuler II	6-2 6-4	275 270	r-Sr. r-Fr.	41 6	32 0	Wylie, Texas Longwood, Fla.
	Position	97	Noble Nwachukwu	6-2	275	r-Sr.	41	32	Wylie, Texas Longwood, Fla. Dayton, Ohio
	Position DE	97 88 49 67	Noble Nwachukwu Adam Shuler II Darrien Howard Alec Shriner	6-2 6-4 6-1 6-4	275 270 297 286	r-Sr. r-Fr. Sr. r-Fr.	41 6 31	32 0 6 0	Wylie, Texas Longwood, Fla. Dayton, Ohio Oviedo, Fla.
	Position DE NT	97 88 49	Noble Nwachukwu Adam Shuler II Darrien Howard	6-2 6-4 6-1 6-4 6-2	275 270 297	r-Sr. r-Fr. Sr.	41 6 31 3	32 0 6	Wylie, Texas Longwood, Fla. Dayton, Ohio Oviedo, Fla. Fort Myers, Fla.
	Position DE NT	97 88 49 67 95	Noble Nwachukwu Adam Shuler II Darrien Howard Alec Shriner Christian Brown	6-2 6-4 6-1 6-4	275 270 297 286 298	r-Sr. r-Fr. Sr. r-Fr. r-Sr.	41 6 31 3 46	32 0 6 0 20	Wylie, Texas Longwood, Fla. Dayton, Ohio Oviedo, Fla. Fort Myers, Fla. Morgantown, W.Va.
	Position DE NT DE	97 88 49 67 95 92 30	Noble Nwachukwu Adam Shuler II Darrien Howard Alec Shriner Christian Brown Jon Lewis	6-2 6-4 6-1 6-4 6-2 6-3	275 270 297 286 298 265	r-Sr. r-Fr. Sr. r-Fr. r-Sr. r-Jr.	41 6 31 3 46 20 41	32 0 6 0 20 0	Wylie, Texas Longwood, Fla. Dayton, Ohio Oviedo, Fla. Fort Myers, Fla. Morgantown, W.Va. Martinsburg, W.Va.
	Position DE NT DE	97 88 49 67 95 92	Noble Nwachukwu Adam Shuler II Darrien Howard Alec Shriner Christian Brown Jon Lewis Justin Arndt	6-2 6-4 6-1 6-4 6-2 6-3 5-11	275 270 297 286 298 265 215	r-Sr. r-Fr. Sr. r-Fr. r-Sr. r-Jr. r-Sr.	41 6 31 3 46 20	32 0 6 0 20 0 6	Wylie, Texas Longwood, Fla. Dayton, Ohio Oviedo, Fla. Fort Myers, Fla. Morgantown, W.Va. Martinsburg, W.Va. Stuart, Fla.
	Position DE NT DE SAM	97 88 49 67 95 92 30 5	Noble Nwachukwu Adam Shuler II Darrien Howard Alec Shriner Christian Brown Jon Lewis Justin Arndt Xavier Preston	6-2 6-4 6-1 6-4 6-2 6-3 5-11 6-2	275 270 297 286 298 265 215 240	r-Sr. r-Fr. Sr. r-Fr. r-Sr. r-Jr. r-Sr. Jr.	41 6 31 3 46 20 41 27	32 0 6 0 20 0 6 0	Wylie, Texas Longwood, Fla. Dayton, Ohio Oviedo, Fla. Fort Myers, Fla. Morgantown, W.Va. Martinsburg, W.Va. Stuart, Fla. Newark, N.J.
	Position DE NT DE SAM	97 88 49 67 95 92 30 5	Noble Nwachukwu Adam Shuler II Darrien Howard Alec Shriner Christian Brown Jon Lewis Justin Arndt Xavier Preston Al-Rasheed Benton	6-2 6-4 6-1 6-4 6-2 6-3 5-11 6-2 6-1	275 270 297 286 298 265 215 240 235	r-Sr. r-Fr. Sr. r-Fr. r-Sr. r-Jr. Jr. r-Jr.	41 6 31 3 46 20 41 27 32	32 0 6 0 20 0 6 0 7	Wylie, Texas Longwood, Fla. Dayton, Ohio Oviedo, Fla. Fort Myers, Fla. Morgantown, W.Va. Martinsburg, W.Va. Stuart, Fla.
	Position DE NT DE SAM	97 88 49 67 95 92 30 5 3	Noble Nwachukwu Adam Shuler II Darrien Howard Alec Shriner Christian Brown Jon Lewis Justin Arndt Xavier Preston Al-Rasheed Benton Hodari Christian	6-2 6-4 6-1 6-4 6-2 6-3 5-11 6-2 6-1 6-0	275 270 297 286 298 265 215 240 235 225	r-Sr. r-Fr. Sr. r-Fr. r-Sr. r-Jr. r-Sr. Jr. r-Jr. r-Jr.	41 6 31 3 46 20 41 27 32 13	32 0 6 0 20 0 6 0 7	Wylie, Texas Longwood, Fla. Dayton, Ohio Oviedo, Fla. Fort Myers, Fla. Morgantown, W.Va. Martinsburg, W.Va. Stuart, Fla. Newark, N.J. McKeesport, Pa.
	Position DE NT DE SAM	97 88 49 67 95 92 30 5 3 44	Noble Nwachukwu Adam Shuler II Darrien Howard Alec Shriner Christian Brown Jon Lewis Justin Arndt Xavier Preston Al-Rasheed Benton Hodari Christian David Long	6-2 6-4 6-1 6-4 6-2 6-3 5-11 6-2 6-1 6-0 5-11	275 270 297 286 298 265 215 240 235 225 225	r-Sr. r-Fr. Sr. r-Fr. r-Sr. r-Jr. r-Jr. r-Jr. r-Jr. r-Fr.	41 6 31 3 46 20 41 27 32 13 6	32 0 6 0 20 0 6 0 7 0 3	Wylie, Texas Longwood, Fla. Dayton, Ohio Oviedo, Fla. Fort Myers, Fla. Morgantown, W.Va. Martinsburg, W.Va. Stuart, Fla. Newark, N.J. McKeesport, Pa. Cincinnati, Ohio
	Position DE NT DE SAM MIKE	97 88 49 67 95 92 30 5 3 44 11 27	Noble Nwachukwu Adam Shuler II Darrien Howard Alec Shriner Christian Brown Jon Lewis Justin Arndt Xavier Preston Al-Rasheed Benton Hodari Christian David Long Sean Walters	6-2 6-4 6-1 6-4 6-2 6-3 5-11 6-2 6-1 6-0 5-11 6-2	275 270 297 286 298 265 215 240 235 225 225 228	r-Sr. r-Fr. Sr. r-Fr. r-Sr. r-Jr. r-Jr. r-Jr. r-Fr. r-Sr.	41 6 31 3 46 20 41 27 32 13 6 36	32 0 6 0 20 0 6 0 7 0 3 3	Wylie, Texas Longwood, Fla. Dayton, Ohio Oviedo, Fla. Fort Myers, Fla. Morgantown, W.Va. Martinsburg, W.Va. Stuart, Fla. Newark, N.J. McKeesport, Pa. Cincinnati, Ohio Hollywood, Fla.
	Position DE NT DE SAM MIKE	97 88 49 67 95 92 30 5 3 44 11 27 19	Noble Nwachukwu Adam Shuler II Darrien Howard Alec Shriner Christian Brown Jon Lewis Justin Arndt Xavier Preston Al-Rasheed Benton Hodari Christian David Long Sean Walters Elijah Battle	6-2 6-4 6-1 6-4 6-2 6-3 5-11 6-2 6-1 6-0 5-11 6-2 5-11	275 270 297 286 298 265 215 240 235 225 225 228 189	r-Sr. r-Fr. Sr. r-Fr. r-Sr. r-Jr. r-Jr. r-Jr. r-Fr. r-Sr. Jr.	41 6 31 3 46 20 41 27 32 13 6 36 4	32 0 6 0 20 0 6 0 7 0 3 3 2	Wylie, Texas Longwood, Fla. Dayton, Ohio Oviedo, Fla. Fort Myers, Fla. Morgantown, W.Va. Martinsburg, W.Va. Stuart, Fla. Newark, N.J. McKeesport, Pa. Cincinnati, Ohio Hollywood, Fla. Linden, N.J.
	Position DE NT DE SAM MIKE WILL	97 88 49 67 95 92 30 5 3 44 11 27 19	Noble Nwachukwu Adam Shuler II Darrien Howard Alec Shriner Christian Brown Jon Lewis Justin Arndt Xavier Preston Al-Rasheed Benton Hodari Christian David Long Sean Walters Elijah Battle Antonio Crawford	6-2 6-4 6-1 6-4 6-2 6-3 5-11 6-2 6-1 6-0 5-11 6-2 5-11 5-10	275 270 297 286 298 265 215 240 235 225 225 228 189 185	r-Sr. r-Fr. Sr. r-Fr. r-Sr. r-Jr. r-Jr. r-Jr. r-Jr. r-Fr. r-Sr. Jr. r-Fr. r-Sr. Jr.	41 6 31 3 46 20 41 27 32 13 6 36 4 5	32 0 6 0 20 0 6 0 7 0 3 3 2 3	Wylie, Texas Longwood, Fla. Dayton, Ohio Oviedo, Fla. Fort Myers, Fla. Morgantown, W.Va. Martinsburg, W.Va. Stuart, Fla. Newark, N.J. McKeesport, Pa. Cincinnati, Ohio Hollywood, Fla. Linden, N.J. Miami, Fla.
	Position DE NT DE SAM MIKE WILL	97 88 49 67 95 92 30 5 3 44 11 27 19 1	Noble Nwachukwu Adam Shuler II Darrien Howard Alec Shriner Christian Brown Jon Lewis Justin Arndt Xavier Preston Al-Rasheed Benton Hodari Christian David Long Sean Walters Elijah Battle Antonio Crawford Jeremy Tyler	6-2 6-4 6-1 6-2 6-3 5-11 6-2 6-1 6-0 5-11 6-2 5-11 5-10	275 270 297 286 298 265 215 240 235 225 225 228 189 185 210	r-Sr. r-Fr. Sr. r-Fr. r-Sr. r-Jr. r-Jr. r-Jr. r-Jr. r-Fr. r-Sr. Jr. r-Fr. r-Sr. Jr. r-Sr.	41 6 31 3 46 20 41 27 32 13 6 36 4 5 39	32 0 6 0 20 0 6 0 7 0 3 3 2 3 7	Wylie, Texas Longwood, Fla. Dayton, Ohio Oviedo, Fla. Fort Myers, Fla. Morgantown, W.Va. Martinsburg, W.Va. Stuart, Fla. Newark, N.J. McKeesport, Pa. Cincinnati, Ohio Hollywood, Fla. Linden, N.J. Miami, Fla. Lithonia, Ga.
	Position DE NT DE SAM MIKE WILL FCB	97 88 49 67 95 92 30 5 3 44 11 27 19 1 2	Noble Nwachukwu Adam Shuler II Darrien Howard Alec Shriner Christian Brown Jon Lewis Justin Arndt Xavier Preston Al-Rasheed Benton Hodari Christian David Long Sean Walters Elijah Battle Antonio Crawford Jeremy Tyler Toyous Avery	6-2 6-4 6-1 6-2 6-3 5-11 6-2 6-1 6-0 5-11 5-10 5-11	275 270 297 286 298 265 215 240 235 225 225 228 189 185 210 200	r-Sr. r-Fr. Sr. r-Fr. r-Sr. r-Jr. r-Sr. Jr. r-Jr. r-Fr. r-Sr. Jr. r-Sr. Sr. r-So.	41 6 31 3 46 20 41 27 32 13 6 36 4 5 39 4	32 0 6 0 20 0 6 0 7 0 3 3 2 3 7	Wylie, Texas Longwood, Fla. Dayton, Ohio Oviedo, Fla. Fort Myers, Fla. Morgantown, W.Va. Martinsburg, W.Va. Stuart, Fla. Newark, N.J. McKeesport, Pa. Cincinnati, Ohio Hollywood, Fla. Linden, N.J. Miami, Fla. Lithonia, Ga. Covington, Ga.
	Position DE NT DE SAM MIKE WILL FCB	97 88 49 67 95 92 30 5 3 44 11 27 19 1 2 16 8	Noble Nwachukwu Adam Shuler II Darrien Howard Alec Shriner Christian Brown Jon Lewis Justin Arndt Xavier Preston Al-Rasheed Benton Hodari Christian David Long Sean Walters Elijah Battle Antonio Crawford Jeremy Tyler Toyous Avery Kyzir White	6-2 6-4 6-1 6-4 6-2 6-3 5-11 6-2 5-11 5-10 5-11 5-10 6-3	275 270 297 286 298 265 215 240 235 225 225 228 189 185 210 200 212	r-Sr. r-Fr. Sr. r-Fr. r-Sr. r-Jr. r-Jr. r-Jr. r-Jr. r-Fr. Jr. r-Fr. sr. Jr. r-Sr. Jr. r-Sr. Jr.	41 6 31 3 46 20 41 27 32 13 6 36 4 5 39 4 6	32 0 6 0 20 0 6 0 7 0 3 3 2 3 7 0 6	Wylie, Texas Longwood, Fla. Dayton, Ohio Oviedo, Fla. Fort Myers, Fla. Morgantown, W.Va. Martinsburg, W.Va. Stuart, Fla. Newark, N.J. McKeesport, Pa. Cincinnati, Ohio Hollywood, Fla. Linden, N.J. Miami, Fla. Lithonia, Ga. Covington, Ga. Macungie, Pa.
	Position DE NT DE SAM MIKE WILL FCB FS	97 88 49 67 95 92 30 5 3 44 11 27 19 1 2 16 8 18	Noble Nwachukwu Adam Shuler II Darrien Howard Alec Shriner Christian Brown Jon Lewis Justin Arndt Xavier Preston Al-Rasheed Benton Hodari Christian David Long Sean Walters Elijah Battle Antonio Crawford Jeremy Tyler Toyous Avery Kyzir White Marvin Gross Jr.	6-2 6-4 6-1 6-2 6-3 5-11 6-0 5-11 5-10 5-11 5-10 6-3 6-3	275 270 297 286 298 265 215 240 235 225 225 228 189 185 210 200 212 208	r-Sr. r-Fr. Sr. r-Fr. r-Sr. r-Jr. r-Jr. r-Jr. r-Jr. r-Fr. sr. Jr. r-Sr. Jr. r-Sr. Jr. r-Sr. Jr. r-Sr. Jr. r-Sr. Jr. r-Sr.	41 6 31 3 46 20 41 27 32 13 6 36 4 5 39 4 6 30	32 0 6 0 20 0 6 0 7 0 3 3 2 3 7 0 6 0	Wylie, Texas Longwood, Fla. Dayton, Ohio Oviedo, Fla. Fort Myers, Fla. Morgantown, W.Va. Martinsburg, W.Va. Stuart, Fla. Newark, N.J. McKeesport, Pa. Cincinnati, Ohio Hollywood, Fla. Linden, N.J. Miami, Fla. Lithonia, Ga. Covington, Ga. Macungie, Pa. Baltimore, Md.
	Position DE NT DE SAM MIKE WILL FCB FS	97 88 49 67 95 92 30 5 3 44 11 27 19 1 2 16 8 18 22	Noble Nwachukwu Adam Shuler II Darrien Howard Alec Shriner Christian Brown Jon Lewis Justin Arndt Xavier Preston Al-Rasheed Benton Hodari Christian David Long Sean Walters Elijah Battle Antonio Crawford Jeremy Tyler Toyous Avery Kyzir White Marvin Gross Jr. Jarrod Harper	6-2 6-4 6-1 6-4 6-2 6-3 5-11 6-2 5-11 6-2 5-11 5-10 6-3 6-3 6-3 6-0	275 270 297 286 298 265 215 240 235 225 225 228 189 185 210 200 212 208 210	r-Sr. r-Fr. Sr. r-Fr. r-Sr. r-Jr. r-Jr. r-Jr. r-Jr. r-Jr. r-Fr. r-Sr. Jr. r-Sr. Jr. r-Sr. r-Sr. r-Sr. r-Sr. r-Sr.	41 6 31 3 46 20 41 27 32 13 6 36 4 5 39 4 6 30 44	32 0 6 0 20 0 6 0 7 0 3 3 2 3 7 0 6 0 15	Wylie, Texas Longwood, Fla. Dayton, Ohio Oviedo, Fla. Fort Myers, Fla. Morgantown, W.Va. Martinsburg, W.Va. Stuart, Fla. Newark, N.J. McKeesport, Pa. Cincinnati, Ohio Hollywood, Fla. Linden, N.J. Miami, Fla. Lithonia, Ga. Covington, Ga. Macungie, Pa. Baltimore, Md. Frostburg, Md.
	Position DE NT DE SAM MIKE WILL FCB FS SPUR BS	97 88 49 67 95 92 30 5 3 44 11 27 19 1 2 16 8 18 22 7	Noble Nwachukwu Adam Shuler II Darrien Howard Alec Shriner Christian Brown Jon Lewis Justin Arndt Xavier Preston Al-Rasheed Benton Hodari Christian David Long Sean Walters Elijah Battle Antonio Crawford Jeremy Tyler Toyous Avery Kyzir White Marvin Gross Jr. Jarrod Harper Khairi Sharif	6-2 6-4 6-1 6-2 6-3 5-11 6-2 6-1 6-0 5-11 5-10 6-3 6-3 6-0 5-8	275 270 297 286 298 265 215 240 235 225 225 228 189 185 210 200 212 208 210 184	r-Sr. r-Fr. Sr. r-Fr. r-Sr. r-Jr. r-Jr. r-Jr. r-Jr. r-Jr. r-Jr. r-Jr. r-Jr. r-Jr. r-Sr. Jr. r-Sr. Jr. r-Sr. r-Sr. r-Sr. r-Sr.	41 6 31 3 46 20 41 27 32 13 6 36 4 5 39 4 6 30 44 19	32 0 6 0 20 0 6 0 7 0 3 3 2 3 7 0 6 0 0 15 0 0 0 0 0 0 0 0 0 0 0 0 0 0 0 0	Wylie, Texas Longwood, Fla. Dayton, Ohio Oviedo, Fla. Fort Myers, Fla. Morgantown, W.Va. Martinsburg, W.Va. Stuart, Fla. Newark, N.J. McKeesport, Pa. Cincinnati, Ohio Hollywood, Fla. Linden, N.J. Miami, Fla. Lithonia, Ga. Covington, Ga. Macungie, Pa. Baltimore, Md. Frostburg, Md. Houston, Texas
	Position DE NT DE SAM MIKE WILL FCB FS SPUR BS	97 88 49 67 95 92 30 5 3 44 11 27 19 1 2 16 8 18 22 7	Noble Nwachukwu Adam Shuler II Darrien Howard Alec Shriner Christian Brown Jon Lewis Justin Arndt Xavier Preston Al-Rasheed Benton Hodari Christian David Long Sean Walters Elijah Battle Antonio Crawford Jeremy Tyler Toyous Avery Kyzir White Marvin Gross Jr. Jarrod Harper Khairi Sharif Rasul Douglas	6-2 6-4 6-1 6-2 6-3 5-11 6-2 5-11 5-10 5-11 5-10 6-3 6-3 6-3 6-0 5-8 6-2	275 270 297 286 298 265 215 240 235 225 225 228 189 185 210 200 212 208 210 184 208	r-Sr. r-Fr. Sr. r-Fr. r-Sr. r-Jr. r-Sr. Jr. r-Jr. r-Jr. r-Jr. r-Fr. r-Sr. Jr. r-Sr. r-Sr. r-Sr. r-Sr. r-Sr. r-Sr.	41 6 31 3 46 20 41 27 32 13 6 36 4 5 39 4 6 30 44 19 17	32 0 6 0 20 0 6 0 7 0 3 3 2 3 7 0 6 0 15 0 5	Wylie, Texas Longwood, Fla. Dayton, Ohio Oviedo, Fla. Fort Myers, Fla. Morgantown, W.Va. Martinsburg, W.Va. Stuart, Fla. Newark, N.J. McKeesport, Pa. Cincinnati, Ohio Hollywood, Fla. Linden, N.J. Miami, Fla. Lithonia, Ga. Covington, Ga. Macungie, Pa. Baltimore, Md. Frostburg, Md. Houston, Texas East Orange, N.J.

SPECIAL TEAMS

OLEPIAT	IEAM	9						
Position	No.	Name	Ht.	Wt.	CI.	GP	GS	Hometown
K	48	Mike Molina	5-8	180	r-Jr.	11	0	Hurricane, W.Va.
	80	Jonn Young	6-0	202	Fr.	0	0	Advance, N.C.
P	15	Billy Kinney	6-4	207	r-So.	6	0	Morgantown, W.Va.
	80	Jonn Young	6-0	202	Fr.	0	0	Advance, N.C.
LS	52	Nick Meadows	5-11	238	r-Jr.	9	0	Princeton, W.Va.
	43	R.C. Brunstetter	6-3	230	r-So.	0	0	Mocksville, N.C.
Н	15	Billy Kinney	6-4	207	r-So.	6	0	Morgantown, W.Va.
	80	Jonn Young	6-0	202	Fr.	0	0	Advance, N.C.
KO	48	Mike Molina	5-8	180	r-Jr.	11	0	Hurricane, W.Va.
	15	Billy Kinney	6-4	207	r-So.	6	0	Morgantown, W.Va.
PR	12	Gary Jennings	6-2	207	So.	19	0	Stafford, Va.
KR	1	Shelton Gibson	5-11	195	r-Jr.	31	0	Cleveland, Ohio
	12	Gary Jennings	6-2	207	So.	19	0	Stafford, Va.

^{* -} Bosch's Games Played/Started include Michigan numbers (6/3)







RECORD UNDER HOLGORSEN

overall	42-28
playing at home	25-12
playing on the road	10 10
playing on the road	13-12
playing at a neutral site	4-4
vs. ranked opponents	6-14
in bowl games	2-2
in overtime	1-4
more than 7 days to prepare	16-0
in August	10 3
in August	1-1
in September	17-4
in October	11-10
in November	9-10
in December	2-3
in January	2-0
outrushing opponent	20.7
outrustiling opportent	29-1
when rushing for 200 yards	18-4
when rushing for 300 yards	6-1
outrushed by opponent	13-21
outpassing opponent	.31-14
when passing for 300 yards	23-10
when passing for 400 yards	0 0
when passing for 400 yards	o - 0
when passing for 500 yards	3-0
when passing for 600 yards	1-0
outpassed by opponent	11-14
when allowing 200 yards passing	23-22
when allowing 250 yards passing	15-16
when allowing 300+ yards passing	0 10
when allowing 500+ yards passing	0-10
more total offense than opponent	35-10
when having 400+ total offense	34-15
when having 500+ total offense	20-5
when having 600+ total offense	11-1
when having 700+ total offense	1-1
when having 800+ total offense	1 0
when having 600+ total offense	1-0
same total offense as opponent	1-0
less total offense than opponent	6-18
when allowing 400+ total offense	17-20
when allowing 500+ total offense	4-11
committing fewer turnovers	19-7
committing more turnovers	13-18
turnovers are oven	40.0
turnovers are even	10-3
0-30:00 of time of possession	25-20
30:01-plus of time of possession	17-8
scoring first	36-8
opponent scores first	12-20
leading after the 1st quarter	24-8
trailing after the 1st quarter	11 10
training after the 1st quarter	۱۱-19
tied after the 1st quarter	/-1
leading at halftime	
trailing at halftime	8-19
tied at halftime	2-3
leading after the 3rd quarter	33-5
trailing after the 3rd quarter	
tied after the 3rd quarter	
scoring 0-10 points	
scoring 11-20 points	42-25
scoring 21-30 points	41-20
	1 - 20
scoring 31-40 points	
scoring 31-40 points	36-10
scoring 41-plus points	36-10 19-3
scoring 41-plus pointsopponent scores 0-10 points	36-10 19-3 42-28
scoring 41-plus pointsopponent scores 0-10 pointsopponent scores 11-20 points	36-10 19-3 42-28 32-28
scoring 41-plus pointsopponent scores 0-10 pointsopponent scores 11-20 pointsopponent scores 21-30 points	36-10 19-3 42-28 32-28 19-27
scoring 41-plus points	36-10 19-3 42-28 32-28 19-27
scoring 41-plus points	36-10 19-3 42-28 32-28 19-27
scoring 41-plus points	36-10 19-3 42-28 32-28 19-27 10-26
scoring 41-plus points	36-10 19-3 42-28 32-28 19-27 10-26 3-13
scoring 41-plus points	36-10 19-3 42-28 32-28 19-27 10-26 3-13 21-7
scoring 41-plus points	36-10 19-3 42-28 32-28 19-27 10-26 3-13 21-7 14-12
scoring 41-plus points	36-10 19-3 42-28 32-28 19-27 10-26 3-13 21-7 14-12 11-2
scoring 41-plus points	36-10 19-3 42-28 32-28 19-27 10-26 3-13 21-7 14-12 11-2
scoring 41-plus points	36-10 19-3 42-28 32-28 19-27 10-26 3-13 21-7 14-12 11-2
scoring 41-plus points	36-10 19-3 42-28 32-28 19-27 10-26 3-13 21-7 14-12 11-2 28-13 10-2
scoring 41-plus points	36-10 19-3 42-28 32-28 19-27 10-26 3-13 21-7 14-12 11-2 28-13 10-2
scoring 41-plus points	36-10 19-3 42-28 32-28 19-27 10-26 3-13 21-7 14-12 11-2 28-13 10-2 20

West Virginia Head Coach Dana Holgorsen - Sixth Year



COACHING HIGHLIGHTS

West Virginia

- ✓ Has had 14 players earn All-America honors
- ✓ Has had at least one Top 15 draft pick in four of the past five years, only coach to accomplish this feat
- ✓ Has had four NFL Top-15 draft picks during the past five years, tying for No. 2 nationally
- ✓ Has had nine NFL draft picks in first three rounds in the past five years, most in Big 12
 ✓ Has had 17 players drafted in five years at WVU, third-most in the Big 12

- ✓ Has had four wide receivers drafted since 2013, tied nationally for most during that time
 ✓ Since becoming offensive coordinator at Texas Tech in 2005, his offenses have averaged an outstanding 37.4 points per game over that 11-year period
- His passing offenses and total offensive output have ranked in the Top 10 nationally all but three years during the 11 year span since he became offensive coordinator at Texas Tech in 2005
- ✓ His former pupils have earned 10 national awards and also has had 10 earn finalist honors.
- ✓ Had eight quarterbacks pass for 4,000 or more yards and throw for 30 or more touchdowns in a season
- √ Had 14 receivers finish with 1,000 or more yards in a season, including 10 finish with 90 or more receptions and 12 finish with double figure TD receptions in a season
- ✓ His 42 wins puts him in a tie Bobby Bowden for fifth place on the all-time WVU coaching wins list and needs one more to take sole possession of fifth place
- Only coach in West Virginia history to have coached a team with at least 450 rushing yards in a game (Oklahoma, 2012) and at least 450 yards passing in a game (five times)
- ✓ Has six wins over Top 25 opponents in his six-year tenure at WVU

- ✓ Has led the Mountaineers to a 6-0 start for the 2016 season
- ✓ Guided WVU to bowl eligibility for the third straight year and five of the past six years
- ✓ WVU has been ranked for fouir weeks; currently No. 10 in the AP Poll and No. 9 in the Coaches Poll

- ✓ Finished the season with an 8-5 overall record and a 4-5 mark in the Big 12 Conference, tying for fifth
- ✓ The eight wins were the most in a season since becoming a member of the Big 12 Conference
- ✓ Led the Mountaineers to a 43-42 victory in the Motel 6 Cactus Bowl, his fourth bowl appearance in five years
 ✓ Tied or broke 19 individual or team, school and Cactus Bowl records and produced 11 NCAA Top 10 Bowl Rankings
- ✓ Seventeen players had their degrees in hand when the Cactus bowl was played, ranking among the Top 10 nationally in number of graduates playing in a bowl game
 ✓ Seven All-Big 12 Academic Team selections
- Twenty-Nine players were named to the Big 12 Commissioner's Honor Roll for the fall semester Twenty-Six players were named to the Big 12 Commissioner's Honor Roll for the spring semester
- Two All-American selections, Nick Kwiatkoski and Karl Joseph, named to three teams
- ✓ WVU had nine players named to the coaches' All-Big 12 team selections, including three on the first team
- ✓ Led Mountaineers to a Top 25 national ranking for the fourth year, reaching as high as No. 21 in the Coaches' Poll
- ✓ Wendell Smallwood became Holgorsen's second WVU running back and fourth overall to hit the 1,000-yard rushing
- WVU's offense was No. 17 nationally in rushing offense, No. 18 in first down offense and No. 23 in total offense
- ✓ WVU's defense was ranked No. 2 nationally in interceptions, No. 5 in turnovers gained, tied for No. 8 in number of defensive three-and-outs, No. 11 in opponents third-down defense and No. 15 in turnover margin
- ✓ WVU's special teams were ranked No. 11 in kickoff returns, No. 22 in net punting and punt return defense

- Finished with a 7-6 overall record and a 5-4 record in Big 12 play, tying for fourth place, WVU's highest league finish in the Big 12
- Led the Mountaineers to a Liberty Bowl berth, his third bowl appearance in four seasons at WVU
- ✓ Four Mountaineers earned 28 All-America honors.
- ✓ WVU had four players named to the coaches' All-Big 12 teams and five players selected to the Associated Press team
- Kevin White was a finalist for the Fred Biletnikoff Award and a semifinalist for the Maxwell Award.
- White was No. 6 nationally in receptions per game, receiving yards, No. 8 in receiving yards per game and No. 19 in receiving touchdowns.
- ✓ White was the third Mountaineer to finish with more than 100 receptions in a season and the eighth to have 1,000 or more receiving yards.



25

22 20

14

13 12

12

11 11

11

10 10

16 13 12

11 10

2012

2007

2010

2009

West Virginia Head Coach Dana Holgorsen - Sixth Year

Year	School	Position	Record
2016	West Virginia	Head Coach	6-0
2015	West Virginia	Head Coach	8-5
		Cactus Bowl Champions	
2014	West Virginia	Head Coach	7-6
		Liberty Bowl	
2013	West Virginia	Head Coach	4-8
2012	West Virginia	Head Coach	7-6
		Pinstripe Bowl	
2011	West Virginia	Head Coach	10-3
		Big East Champions	
		Orange Bowl Champions	
2010	Oklahoma State	Offensive Coordinator/Quarterbacks	11-2
		Alamo Bowl Champions	
2009	Houston	Offensive Coordinator/Quarterbacks	10-4
		Armed Forces Bowl	
2008	Houston	Offensive Coordinator/Quarterbacks	8-5
		Armed Forces Bowl Champions	
2007	Texas Tech	Co-Offensive Coordinator/Inside Receivers	9-4
		Gator Bowl Champions	
2006	Texas Tech	Co-Offensive Coordinator/Inside Receivers	8-5
0005		Insight.com Bowl Champions	
2005	Texas Tech	Co-Offensive Coordinator/Inside Receivers	9-3
0004	Tarres Tarres	Cotton Bowl	
2004	Texas Tech	Inside Receivers	8-4
2003	Texas Tech	Holiday Bowl Champions Inside Receivers	0.5
2003	Texas Tech	Houston Bowl Champions	8-5
2002	Texas Tech	Inside Receivers	9-5
2002	Texas Tech	Tangerine Bowl Champions	9-0
2001	Texas Tech	Inside Receivers	7-5
2001	TEXAS TECH	Alamo Bowl	1-5
2000	Texas Tech	Inside Receivers	7-6
2000	ickas icen	Galleryfurniture.com Bowl	7-0
1999	Wingate	Quarterbacks/Wide Receivers	3-8
1998	Mississippi College	Quarterbacks/Wide Receivers /Special Teams	4-6
1997	Mississippi College	Quarterbacks/Wide Receivers /Special Teams	8-2
1007	wildonsonppi dollege	American Southwest Conference Champions	0 2
1996	Mississippi College	Quarterbacks/Wide Receivers /Special Teams	4-8
1995	Valdosta State	Quarterbacks/Wide Receivers /Special Teams	6-5
1994	Valdosta State	Quarterbacks/Wide Receivers /Special Teams	11-2
		NCAA II National Quarterfinalist	
1993	Valdosta State	Quarterbacks/Wide Receivers /Special Teams	8-3
		a - 42-28 Overall - 42-28 (Sixth Season)	- 0

COACHING HIGHLIGHTS

West Virginia

- ✓ Has had 14 players earn All-America honors
- ✓ Has had at least one Top 15 draft pick in four of the past five years, only coach to accomplish this feat
- ✓ Has had four NFL Top-15 draft picks during the past five years, tying for No. 2 nationally.
- ✓ Has had nine NFL draft picks in first three rounds in the past five years, most in Big 12
- ✓ Has had 17 players drafted in five years at WVU, third-most in the Big 12
- ✓ Has had four wide receivers drafted since 2013, tied nationally for most during that time
- ✓ Since becoming offensive coordinator at Texas Tech in 2005, his offenses have averaged an outstanding 37.4 points per game over that 11-year period
- ✓ His passing offenses and total offensive output have ranked in the Top 10 nationally all but three years during the 11 year span since he became offensive coordinator at Texas Tech in 2005
- ✓ His former pupils have earned 10 national awards and also has had 10 earn finalist honors.
- ✓ Had eight quarterbacks pass for 4,000 or more yards and throw for 30 or more touchdowns in a season
- ✓ Had 14 receivers finish with 1,000 or more yards in a season, including 10 finish with 90 or more receptions and 12 finish with double figure TD receptions in a season
- ✓ His 42 wins puts him in a tie Bobby Bowden for fifth place on the all-time WVU coaching wins list and needs one more to take sole possession of fifth place
- Only coach in West Virginia history to have coached a team with at least 450 rushing yards in a game (Oklahoma, 2012) and at least 450 yards passing in a game (five times)
- ✓ Has six wins over Top 25 opponents in his six-year tenure at WVU

2016

- ✓ Has led the Mountaineers to a 6-0 start for the 2016 season
- ✓ Guided WVU to bowl eligibility for the third straight year and five of the past six years
- ✓ WVU has been ranked for fouir weeks; currently No. 10 in the AP Poll and No. 9 in the Coaches Poll

- ✓ Finished the season with an 8-5 overall record and a 4-5 mark in the Big 12 Conference, tying for fifth
- ✓ The eight wins were the most in a season since becoming a member of the Big 12 Conference
- ✓ Led the Mountaineers to a 43-42 victory in the Motel 6 Cactus Bowl, his fourth bowl appearance in five years
- Tied or broke 19 individual or team, school and Cactus Bowl records and produced 11 NCAA Top 10 Bowl Rankings
- ✓ Seventeen players had their degrees in hand when the Cactus bowl was played, ranking among the Top 10

HOLGORSEN'S OFFENSIVE OUTPUT

✓ Since 2005, Dana Holgorsen has been the mastermind behind some of the nation's most prolific offenses. Starting as the offensive coordinator at Texas Tech, then wn for core

Houston and Oklahoma State, and coach at West Virginia, his offensive their ability to move the ball, pile up a plethora of points.	e units are l	known for
4,000-Yard Passers Graham Harrell/Texas Tech Case Keenum/Houston Graham Harrell/Texas Tech Geno Smith/West Virginia Brandon Weeden/Oklahoma State Cody Hodges/Texas Tech Geno Smith/West Virginia	2007 2009 2008 2006 2011 2010 2005 2012	5,706 5,671 5,020 4,555 4,385 4,277 4,238 4,205
30+ Passing Touchdowns Graham Harrell/Texas Tech Case Keenum/Houston Gano Smith/West Virginia Graham Harrell/Texas Tech Brandon Weeden/Oklahoma State Geno Smith/West Virginia Cody Hodges/Texas Tech	2007 2009 2008 2012 2006 2010 2011 2005	48 44 44 42 38 34 31
1,000-Yard Rushers Kendall Hunter/Oklahoma State Wendell Smallwood/West Virginia Bryce Beall/Houston Charles Sims/West Virginia	2010 2015 2008 2013	1,548 1,519 1,247 1,095
1,000-Yard Receivers Michael Crabtree/Texas Tech Justin Blackmon/Oklahoma State Stedman Bailey/West Virginia Kevin White, West Virginia Joe Filani/Texas Tech Tavon Austin/West Virginia Stedman Bailey/West Virginia Danny Amendola/Texas Tech James Cleveland/Houston Tavon Austin/West Virginia Joe Filani/Texas Tech Tyron Carrier/Houston Tyron Carrier/Houston Patrick Edwards/Houston	2007 2010 2012 2014 2006 2012 2011 2007 2009 2011 2005 2009 2008 2009	1,962 1,782 1,622 1,447 1,300 1,289 1,279 1,245 1,214 1,186 1,048 1,029 1,026 1,021
90+ Receptions Michael Crabtree/Texas Tech Tavon Austin, West Virginia Stedman Bailey/West Virginia Justin Blackmon/Oklahoma State Kevin White/West Virginia Danny Amendola/Texas Tech James Cleveland/Houston Tavon Austin/West Virginia Tyron Carrier/Houston Joe Filani/Texas Tech	2007 2012 2012 2010 2014 2007 2009 2011 2009 2006	134 114 111 109 109 104 101 91

Double-Digit Receiving Touchdowns Stedman Bailey/West Virginia Michael Crabtree/Texas Tech Justin Blackmon/Oklahoma State

James Cleveland/Houston

Joe Filani/Texas Tech	200
Tavon Austin/West Virginia	201
Stedman Bailey/West Virginia	201
Mario Alford/West Virginia	201
Mark Hafner/Houston	200
Robert Johnson/Texas Tech	200
Kevin White/West Virginia	201
Jarrett Hicks/Texas Tech	200

Double-Digit Rushing Touchdowns	
Taureen Henderson/Texas Tech	2005
Kendall Hunter/Oklahoma State	2010
Bryce Beall/Houston	2008
Shawne Alston/West Virginia	2011
Charles Sims/West Virginia	2013
Shannon Woods/Texas Tech	2006

1,800-Yard All-Purpose Yards		
Tavon Austin/West Virginia	2012	2,91
Tavon Austin/West Virginia	2011	2,57
Tyrone Carrier/Houston	2009	2,21
Michael Crabtree/Texas Tech	2007	1,97
Justin Blackmon/Oklahoma State	2010	1,86
Tyron Carrier/Houston	2008	1,84
Shannon Woods/Texas Tech	2006	1,80







Offensive Output Under Holgorsen (Continued)

2016 (West Virginia)
Total Offense - No. 10
Completion Percentage - No. 13 Third-Down Conversions - No. 18 Tackles for Loss Allowed - No. 19 Passing Offense - No. 20 Sacks Allowed - No. 27 Rushing Offense - No. 37

2015 (West Virginia) Turnover Margin - No. 15 Rushing Offense - No. 17 First Down Offense - No. 18 Passing Yards Per Completion - No. 20 Total Offense - No. 23 Scoring Offense - No. 35

2014 (West Virginia)Passing Offense - No. 9
First Down Offense - No. 11 Total Offense - No. 12 Completion Percentage - No. 23

2012 (West Virginia) Passing Efficiency – No. 5 Scoring Offense - No. 9 Passing Offense – No. 10 Total Offense – No. 10 First Down Offense – No. 14

2011 (West Virginia) Passing Offense – No. 6 Red Zone Offense – No. 11 Scoring Offense – No. 13 Total Offense – No. 15 Passing Efficiency – No. 19 First Down Offense – No. 27

2010 (Oklahoma State)

Red Zone Offense – No. 1 Passing Offense – No. 2 Total Offense – No. 3 Scoring Offense - No. 3 First Down Offense – No. 4 Tackles for Loss Allowed – No. 6 Sacks Allowed – No. 7 Passing Efficiency – No. 12

2009 (Houston)Passing Offense – No. 1
Total Offense – No. 1 Scoring Offense – No. 1 First Down Offense – No. 1 Tackles for Loss Allowed – No. 2 Third Down Efficiency – No. 3
Passing Efficiency – No. 7
Sacks Allowed – No. 24
Red Zone Offense – No. 28

Passing Offense – No. 2 Total Offense – No. 2 First Down Offense – No. 4 Passing Efficiency – No. 8 Scoring Offense – No. 10 Third Down Efficiency – No. 11

2007 (Texas Tech)
Passing Offense – No. 1
Total Offense – No. 2
Passing Efficiency – No. 5
Scoring Offense – No. 7
Tackles for Loss Allowed – No. 12 Third Down Efficiency – No. 13 Sacks Allowed – No. 22

2006 (Texas Tech)

Passing Offense – No. 3
Tackles for Loss Allowed – No. 3
Total Offense – No. 6
Scoring Offense – No. 13 Passing Efficiency – No. 23 Sacks Allowed – No. 24

2005 (Texas Tech)

Passing Offense – No. 1 Scoring Offense – No. 4 Total Offense – No. 6 Passing Efficiency – No. 14

WEST VIRGINIA HEAD COACH DANA HOLGORSEN - SIXTH YEAR

- ✓ Guided West Virginia to a 7-6 overall record in 2012 and an appearance in the New Era Pinstripe Bowl
- ✓ Earned national rankings in 10-of-16 weeks during the 2012 season in both the AP and USA Today Coaches' Polls,
- Five Mountaineer players earned 25 All-America honors

 Three WVU players were drafted in the Top 3 rounds of the NFL Draft, including the No. 8 selection, Tavon Austin

 Holgorsen has had a first-round NFL draft choice for two straight years, the only WVU coach to accomplish that

 Tavon Austin and Stedman Bailey were one of four sets of 1,000-yard receivers nationally

 WVU was one of only two schools nationally to have a 4,000-yard passer and a pair of 1,000-yard receivers

 WVU was ranked No. 9 nationally in scoring offense and No. 10 in passing offense and total offense.

 Geno Smith led the nation in passing touchdowns (42)

- ✓ Smith was one of only two quarterbacks to throw for more than 4,000 yards for two straight years
- ✓ Smith was one of five quarterbacks nationally to throw for 30 or more touchdowns in two straight years
- ✓ Bailey led the nation in receiving touchdowns (25) and finished with the second highest amount in a season
- ✓ Austin was the only player nationally to finish with 100 or more receptions for two straight years
- ✓ Austin was the only player nationally to finish with more than 2,000 all-purpose yards for two straight years ✓ Austin was the only player in NCAA history to finish his career with more than 3,000 receiving yards and more than 1,000 yards rushing
- Austin was named the Big 12 Conference co-Special Teams Player of the Year
- ✓ Bailey was a finalist for the Fred Biletnikoff Award
- ✓ Smith was a finalist for the Johnny Unitas Golden Arm and Manning Awards

- ✓ Named FWAA First-Year Head Coach of the Year

- ✓ Named FWAA First-Year Head Coach of the Year
 ✓ Posted a 10-3 mark in his first season as head coach, only WVU coach to win 10 games in his first year
 ✓ Led West Virginia to Big East Championship and BCS win, first WVU coach to accomplish that feat
 ✓ Earned national rankings in 13-of-16 weeks of 2011 season in both the AP and USA Today Coaches Polls, reaching as high as No. 11 in the AP Poll and tied for No. 14 in the USA Today Coaches Poll
 ✓ Tied for fourth in wins among first-year head coaches nationally
 ✓ One of seven coaches to take his program to a BCS Bowl in his first year as a head coach, and only one of three (Larry Coker, 2001; Chris Peterson, 2007) to win the bowl game.
 ✓ Fourth WVU coach to make a bowl appearance and win in his first season (Stewart, DeGroot, Glenn)
 ✓ Three Mountaineer players carned seven All-America honors
 ✓ Three Mountaineer players carned seven All-America honors
 ✓ Three Mountaineer players carned seven All-Draft including the No. 15 pick. Bruce Irvin.

- ✓ Three Mountaineer players drafted in the NFL Draft, including the No. 15 pick, Bruce Irvin
 ✓ WVU led the BIG EAST with 10 all-conference honorees and the Special Teams Player of the Year, Austin
- ✓ WVO find the Bid Land with 10 alrectified inclines and the special realist raises of the teat, additionally in passing offense, No. 13 in scoring offense and No. 15 in total offense.
 ✓ The Mountaineer offense ranked No. 67 in total offense in 2010, the year before Holgorsen arrived, and he took it to No. 15 in 2011.
- ✓ In 2011, Austin and Bailey were the fourth pair of 1,000-yard receivers nationally (Houston, USC, SMU).
- ✓ WVU was one of two schools nationally to have a 4,000-yard passer and two 1,000-yard receivers (Houston). ✓ Quarterback Geno Smith finished No. 5 nationally in passing yards per game, No. 8 in completions per game
- and total offense and No. 17 in passing efficiency.
- 🗸 Austin finished No. 1 nationally İn all-purpose yardage (198.0), No. 6 in punt returns, No. 8 in receptions per game, No. 20 in kickoff returns and No. 23 in receiving yards per game.
- ✓ Bailey finished No. 13 nationally in receiving yards per game.

Oklahoma State

- ✓ In 2010, was named a finalist for the Frank Broyles Award, signifying the top assistant coach in college football and named the rivals.com national offensive coordinator of the year
- ✓ In 2010, the Cowboys led the nation in total offense during the regular season and finished No. 2 in passing offense and No. 3 in total and scoring offense.
- ✓ OSU averaged 520.23 yards per game in total offense, including 345.9 passing yards and 44.23 points per game.
 ✓ The Cowboy offense ranked No. 61 nationally in total offense in 2009, the year before Holgorsen arrived, and he
- took it to the No. 1 spot in 2010.
 ✓ Quarterback Brandon Weeden became the first OSU passer to earn first team all-Big 12 honors. He was a finalist
- for the Manning Award, given to the top quarterback in the nation.
- ✓ Receiver Justin Blackmon was named the recipient of the 2010 Biletnikoff Award, given to the top receiver in the nation, and running back Kendall Hunter was a finalist for the Doak Walker Award, given to the nation's top running back.
- ✓ Weeden, Hunter and Blackmon became only the second trio in NCAA history to pass for at least 3,000 yards, run for more than 1,500 yards and finish with more than 1,500 yards receiving in the same season.

- ✓ In 2009, UH led the nation in total offense with 563 yards per game, scoring offense with 42.2 points per game, and passing offense with 433.7 yards per game.
- ✓ In 2008, his first year at Houston, the Cougars ranked second in the nation in passing offense (401.6) and total offense (562.77). UH scored 40.62 points per game to rank 10th nationally.
- ✓ Houston quarterback Case Keenum led the nation in total offense in 2008 and 2009, with 403.15 yards of total offense per game as a sophomore and 416.36 yards of offense as a junior.
- ✓ Keenum ranked among the nation's top-10 passing efficiency leaders each of his two seasons under Holgorsen's watch.


Texas Tech

- ✓ During his tenure as offensive coordinator, the Red Raiders increased their offensive numbers from 324.8 yards per game to 529.6 yards per game.
- ✓ In 2007, Texas Tech led the nation in passing offense (470.31 yards per game), ranked second in total offense (529.62 yards per game) and was seventh in scoring offense (40.92 points per game).
 ✓ Quarterback Graham Harrell led the nation in total offense and receiver Michael Crabtree led the nation in
- receptions per game and receiving yards per game.

 Crabtree won the Biletnikoff Award as America's top receiver in 2007
- ✓ In 2006, the Red Raiders ranked third nationally in passing offense and sixth in total offense. Harrell was third nationally in total offense with 344.38 yards per game.
- ✓ In 2005, Texas Tech led the nation in passing offense with 388.83 yards per game, was fourth in scoring offense at 39.42 points per game and was sixth in total offense with 495.83 yards per contest.
 ✓ Quarterback Cody Hodges ranked second in the country with 369.08 yards per game.

MOUNTAINEER OFFENSE





Height: 5-11 | Weight: 198 | Class: Junior Last School: NW Mississippi CC | Hometown: Columbus, Ga.

2016 Notes

- ✓ Earned first start against Missouri, his first game at West Virginia after transferring from Northwest Mississippi CC
- ✓ Ranks No. 10 in Big 12 in rushing with 61.8 yards per game average
- ✓ Ranks No. 10 in Big 12 in rushing yards per carry with 5.5 average
- ✓ Recorded first career multiple TD game with one rushing and one receiving score at Texas Tech; TD reception was the first of his career
- ✓ Gained a game- and career-best 104 yards rushing against Kansas State for second career 100-yard game; scored on a one-yard TD run
- Finished with a team-high 86 yards rushing against BYU ✓ Finished with 101 yards rushing on 21 carries against Missouri, becoming the first Mountaineer to gain 100+ yards rushing in his career debut since Charles Sims ran for 120 yards on 23 attempts against William & Mary on Aug. 31, 2013
- ✓ Scored first career TD against Mizzou, a one-yard run in the third quarter

2016 Game-By-Game									
Att.	Yds	Avg.	TDs	Long	Rec	Yds	TDs		
21	101	4.8	1	29	5	9	0		
12	40	3.3	00	6	0	0	_0		
9	86	9.6	0	21	3	36	0		
18	104	5.8	_1_	21	0	0	0		
7	42	6.0	_1_	12	1	5	_1_		
1	-2	-2.0	0	0	0	0	0		
68	371	5.5	3	29	9	50	1_		
	Att. 21 12 9 18 7 1	Att. Yds 21 101 12 40 9 86 18 104 7 42 1 -2	Att. Yds Avg. 21 101 4.8 12 40 3.3 9 86 9.6 18 104 5.8 7 42 6.0 1 -2 -2.0	Att. Yds Avg. TDs 21 101 4.8 1 12 40 3.3 0 9 86 9.6 0 18 104 5.8 1 7 42 6.0 1 1 -2 -2.0 0	Att. Yds Avg. TDs Long 21 101 4.8 1 29 12 40 3.3 0 6 9 86 9.6 0 21 18 104 5.8 1 21 7 42 6.0 1 12 1 -2 -2.0 0 0	Att. Yds Avg. TDs Long Rec 21 101 4.8 1 29 5 12 40 3.3 0 6 0 9 86 9.6 0 21 3 18 104 5.8 1 21 0 7 42 6.0 1 12 1 1 -2 -2.0 0 0 0	Att. Yds Avg. TDs Long Rec Yds 21 101 4.8 1 29 5 9 12 40 3.3 0 6 0 0 9 86 9.6 0 21 3 36 36 18 10 21 0		

2016 Single-Game Bests

Rushing Yards	104 vs. Kansas State
Rushing Attempts	21 vs. Missouri
Rushing Touchdowns	1(3 times)
Long Rush	29 vs. Missouri
Receptions	5 vs. Missouri
Receiving Yards	36 vs. BYU
Receiving Touchdowns	1 at Texas Tech
Long Reception	17 vs. BYU
- '	

Crawford's Rushing Statistics

Year	Games	Att.	Yards	Avg.	TD	Long
2016	6	68	371	5.5	3	29

Crawford's Receiving Statistics

Year	Games	No.	Yards	Avg.	TD	Long
2016	6	9	50	5.6	1	17



Height: 6-1 | Weight: 214 | Class: Redshirt Sophomore Last School: Dunbar I Hometown: Baltimore, Md.

2016 Notes

✓ Has played in 15 career games

2016 Game-By-Game

Comp.	Att.	Int.	Pct.	Yards	TDs	Long
0	0	0	0	0	0	0
. 0	0	0	0	0	0	0
		DNP				
		DNP	1			
0	0	0	0	0	0	0
00	0	0	0	0	0	0
е						
0	0	0	0	0	0	0
	0 . 0	0 0 . 0 0	0 0 0 0 0 0 DNP DNP 0 0 0 0 0 0	0 0 0 0 0 0 0 0 0 DNP DNP 0 0 0 0 0 0 0	0 0 0 0 0 0 0	DNP DNP 0 0 0 0 0 0 0 0 0 0 0 0

2016 Single-Game Bests

Rushing Yards	17 vs. Youngstown State
Rushing Attempts	3 vs. Youngstown State
Rushing Touchdowns	
Long Rush	9 vs. Youngstown State
Passing Attempts	-
Passing Completions	
Passing Yards	
Passing Touchdowns	
Long Completion	

Career Bests

Crest Jr.'s Passing Statistics

Year	Games	C/A	Pct.	Yards	TD	Int.	Long
2016	4	0	0	0	0	0	0
2015	11	11/25	.440	124	0	1	45
2014	1	3/4	.750	7	0	0	9
Totals	16	14/29	.483	131	0	1	45

Crest Jr's Rushing Statistics

0.000	order on a riddining etationed								
Year	Games	Att.	Yards	Avg.	TD	Long			
2016	4	4	10	2.5	0	9			
2015	11	20	125	5.3	1	28			
2014	1	5	27	5.4	1	13			
Totals	16	29	144	5.0	2	28			

Crest Jr's Receiving Statistics

Year	Games	No.	Yards	Avg.	TD	Long
2016	4	0	0	0	0	0
2015	11	4	29	7.2	0	9
2014	1	0	0	0	0	0
Totals	16	4	29	7.2	0	9



Height: 6-0 | Weight: 172 | Class: Sophomore Last School: Miramar I Hometown: Hollywood, Fla.

- √ Has played in 18 career games and started 13
 √ Finished with three catches for 40 yards with a long of 31 yards against TCU
- ✓ Season-high 83 receiving yards at Texas Tech
- ✓ Hauled in a career single-game best seven catches against Kansas State and tallied game-winning TD with a seven-yard, fourth-quarter reception
- ✓ Game-high six receptions in win vs. BYU

2016 Game-By-Game

Opponent	No.	Yards	Avg.	TDs	Long
Missouri	0	0	0	0	0
Youngstown St.	0	0	0	0	0
BYU	6	32	5.3	0	9
Kansas State	7	67	9.6	1	17
Texas Tech	4	83	20.8	0	51
TCU	3	40	13.3	0	31
Oklahoma State					
Kansas					
Texas					
Oklahoma					
Iowa State					
Baylor					
Totals	20	222	11.1	1	51

2016 Single-Game Bests

Receptions	7 vs. Kansas State
Receiving Yards	83 at Texas Tech
Receiving Touchdowns	
Long Reception	
3	

Career Rests

Receptions	7 vs. Kansas State ('16)
Receiving Yards	. 121 vs. Georgia Southern ('15)
Receiving Touchdowns	1(6 times)
Long Reception	57 vs. Georgia Southern ('15)

Durante's Receiving Statistics

Year	Games	No.	Yards	Avg.	TD	Long
2016	6	20	222	11.1	1	51
2015	12	24	378	15.8	5	57
Totals	18	44	600	13.6	6	57





Height: 6-0 | Weight: 198 | Class: Redshirt Junior Last School: Cleveland Heights | Hometown: Cleveland, Ohio

- ✓Has played in 31 games and started 19
- ✓ Ranks No. 21 nationally and No. 4 in the Big 12 in all-purpose yards with an 139.2 per game average
- ✓ Ranks No. 13 nationally and No. 1 in the Big 12 in yards per reception at 20.0 per catch average
- ✓ Ranks No. 31 nationally and No. 5 in the Big 12 in receiving yards per game with 83.5 avg.
- ✓ Ranks No. 14 in the Big 12 in receptions per game with 4.2 avg.
- Has seven career 100-yard receiving games
- ✓ Tied with teammate Daikiel Shorts Jr., and Rahsaan Vanterpool for 16th place all-time with 12 career touchdown receptions
- ✓ Scored third touchdown of the season with a 22-yard catch against TCU
- ✓ Tallied third straight 100-yard receiving game with game-high 104 yards on three catches against Kansas
- ✓ Hauled in a 52-yard reception against the Wildcats, his second-longest catch of the season and his third reception of 50 yards or more in as many games
- ✓ Paced the field with 144 yards receiving on four catches in win vs. BYU; his second straight 100 yard receiving game
- Career day against Youngstown State, catching six passes, including two touchdowns, for a career-high 171 yards receiving, his fifth career 100-yard day; it was the 24th-best receiving day in program history

2016 Game-By-Game

Opponent	No.	Yards	Avg.	TDs	Long
Missouri	6	39	6.5	0	11
Youngstown St.	6	171	28.5	2	57
BYU	4	144	36.0	0	51
Kansas State	3	104	34.7	0	52
Texas Tech	4	14	3.5	0	88
TCU	2	29	14.5	1	22
Oklahoma State					
Kansas					
Texas					
Oklahoma					
Iowa State					
Baylor					
Totals	25	501	20.0	3	57

2016 Single-Game Bests

Receptions	6 vs. Missouri, Youngstown State
Receiving Yards	171 vs. Youngstown State
Receiving Touchdov	vns2 vs. Youngstown State
Long Pocontion	57 vc. Voungetown State

Career Desis	
Receptions	6 (4 times)
Receiving Yards	171 vs. Youngstown State ('16)
Receiving Touchdowns	2 vs. Maryland ('15),
-	vs. Youngstown State ('16)
Long Reception	70 at Baylor (`15)

Gibson's Receiving Statistics

Year	Games	NO.	Yaras	Avg.	עו	Long
2016	6	25	501	20.0	3	57
2015	13	37	887	24.0	9	70
2014	12	4	60	15.0	0	47
Totals	31	66	1448	21.9	12	70



Height: 6-0 | Weight: 210 | Class: Senior Last School: Riverside City Coll. I Hometown: Ft. Worth, Texas

- Has played in 23 career games and started 21 Ranks No. 28 nationally and No. 4 in the Big 12 in yards per completion (13.5 avg.)
- ✓ Ranks No. 10 nationally and No. 3 in the Big 12 in yards per pass attempt (9.0)
- Ranks No. 11 nationally and No. 4 in the Big 12 in total offense (336.8 avg.)
- ✓ Ranks No. 14 nationally and No. 3 in the Big 12 in passing efficiency (157.4)
- ✓ Ranks No. 15 nationally and No. 5 in the Big 12 in passing yards per game (303.5 avg.)
- Ranks No. 15 nationally and No. 3 in the Big 12 in completion percentage (.665)
- ✓ Ranks No. 18 nationally and No. 4 in the Big 12 in completions per game (22.5 avg.)
- \checkmark Ranks No. 28 nationally and No. 5 in the Big 12 in points responsible for per game (15.0)
- ✓ Ranks No. 34 nationally and No. 5 in the Big 12 in passing yards (1,821)
- ✓ Has completed seven passes of 50 yards or more this season, including one in four games (Youngstown State Texas Tech)
- ✓ With four touchdown passes against TCU, moved into fourth place all-time in career touchdown passes, passing Chad Johnston (1993-96), Oliver Luck (1978-81) and Rasheed Marshall (2001-04) for fourth place; he now has 46 career touchdown passes
- With 5,795 passing yards, moved past Oliver Luck for fifth place on the all-time list
- ✓ With 412 career passing completions, moved past Clint Trickett for seventh place on the all-time list
- ✓ Now tied with Steve Slaton for seventh place in touchdowns responsible for with 55, moving past Oliver Luck who had 54 for his career
- Threw four touchdowns in win against TCU
- ✓ Threw one TD and ran for two more at Texas Tech for his first career multiple rushing TD game
- Finished with a career-high 41 pass attempts against Kansas State
- ✓ Tallied a career-high 31 pass completions in win vs. BYU; also accounted for two TDs (one passing, one
- ✓ Matched a career high with five touchdown passes in win over Youngstown State; also completed 20 passes for season-high 389 yards
- ✓ Finished with a season-high 23 pass completions in 2016 opener vs. Missouri

2016 Game-By-Game

	•						
Opponent	Comp.	Att.	Int.	Pct.	Yards	TDs	Long
Missouri	23	35	_1_	.657	253	0	29
Youngstown S	st. 20	33	1	.606	389	5	57
BYU	31	40	1	.775	332	1	51
Kansas State	24	41	1	.585	298	1	52
Texas Tech	21	31	0	.677	318	1	53
TCU	16	23	0	.696	231	4	36
Oklahoma Sta	ıte						
Kansas							
Texas							
Oklahoma							
Iowa State							
Baylor							
Totals	135	203	4	.665	1821	12	57

2016 Single-Game Bests

Rushing Yards	89 at Texas Tech
Rushing Attempts	16 vs. TCU
Rushing Touchdowns	2 at Texas Tech
Long Rush	20 vs. Missouri, at Texas Tech
Passing Attempts	41 vs. Kansas State
Passing Completions	31 vs. BYU
Passing Yards	389 vs. Youngstown State
Passing Touchdowns	5 vs. Youngstown State
Long Completion	57 vs. Youngstown State

Career Bests	
Rushing Yards	129 at Kansas ('15)
Rushing Attempts	. 19 vs. Oklahoma State ('15)
Rushing Touchdowns	2 at Texas Tech ('16)
Long Rush	50 at Oklahoma ('15)
Passing Attempts	51 vs. Arizona State ('15)
Passing Completions	31 vs. BYU ('16)
Passing Yards	532 vs. Arizona State ('15)
Passing Touchdowns	5 vs. Arizona State ('15),
	vs. Youngstown State ('16)
Long Completion	70 at Baylor ('15)

Howard's Passing Statistics

Year	Games	C/A	Pct.	Yards	TD	Int.	Long
2016	6	135/203	.665	1821	12	4	57
2015	13	221/403	.548	3,145	26	14	70
2014	4	56/110	.509	829	8	0	53
Totals	23	412/716	.575	5795	46	18	70

Howard's Rushing Statistics

Year	Games	Att.	Yards	Avg.	TD	Long	
2016	6	60	200	3.3	3	20	
2015	13	157	502	3.2	6	50	
2014	4	22	140	6.4	0	24	
Totals	23	239	842	3.5	9	50	





Height: 6-2 | Weight: 203 | Class: Sophomore Last School: Colonial Forge | Hometown: Stafford, Va.

2016 Notes

- √ Has played in 19 career games
- ✓ First touchdown of season with 11-yard catch against
- √ Season-long 47-yard reception at Texas Tech

2016 Game-By-Game

ZUTU Gairie-Dy-Gai	116				
Opponent	No.	Yards	Avg.	TDs	Long
Missouri	00	00	0	00	0_
Youngstown St.	1_	11	11.0	0	11
BYU	1_	9	9.0	0	9
Kansas State	1_	9	9.0	0	9
Texas Tech	1_	47	47.0	0	47_
TCU	1_	11	11.0	1	11
Oklahoma State					
Kansas					
Texas					
Oklahoma					
Iowa State					
Baylor					
Totals	5	87	17.4	1	47_

2016 Single-Game Bests

Receptions	1 (5 times)
Receiving Yards	47 at Texas Tech
Receiving Touchdowns	1 vs. TCU
Long Reception	47 at Texas Tech

Career Bests

Receptions	4 vs. Liberty ('15)
Receiving Yards	. 68 vs. Arizona State ('15)
Receiving Touchdowns 1 vs. Ar	rizona State ('15), vs. TCÚ
('16)	
Long Reception	64 vs. Arizona State (*15)

Jennings' Receiving Statistics

Year	Games	No.	Yards	Avg.	TD	Long
2016	6	5	87	17.4	1	47
2015	13	7	116	16.6	1	64
Totals	19	12	203	16.9	2	64



Height: 6-1 | Weight: 221 | Class: Redshirt Senior Last School: Miramar I Hometown: Miami, Fla.

- ✓ Has played in 32 career games and started two
- ✓ Grabbed a career-long reception of 20 yards against Missouri

2016 Game-By-Game

Opponent	No.	Yards	Avg.	TDs	Long
Missouri	1	20	20.0	0	20
Youngstown St.	0	0	0	0	0
BYU	1_	13	13.0	0	13_
Kansas State	0	0	0	0	0
Texas Tech	0	0	0	0	0
TCU	0	0	0	0	0
Oklahoma State					
Kansas					
Texas					
Oklahoma					
Iowa State					
Baylor					
Totals	2	33	16.5	0	20

2016 Single-Game Bests

Receptions	
Receiving Touchdowns	
Long Reception	

Career Bests

William & Mary ('13)
William & Mary ('13)
20 vs. Missouri ('16)

Mathis' Receiving Statistics

Year	Games	No.	Yards	Avg.	TD	Long
2016	6	2	33	16.5	0	20
2015	10	6	47	7.8	0	14
2014	8	0	0	0	0	0
2013	8	7	82	11.7	0	19
Totals	32	15	162	10.8	0	20



Height: 6-0 | Weight: 204 | Class: Freshman Last School: North Davidson | Hometown: Lexington, N.C.

- 2016 Notes

 ✓ Has played in six games as a true freshman
 ✓ Season-high seven rushing attempts vs. TCU
 ✓ Ran for a season-best 99 yards at Texas Tech; including season-long run of 38 yards
- ✓ Saw first career action against Missouri
- First career rush, reception and touchdown was against Youngstown State

2016 Game-By-Game

Opponent	Att.	Yds	Avg.	TDs	Long	Rec	Yds	TDs
Missouri	0	0	0	0	0	0	0	0
Youngstown St.	3	34	11.3	0	22	1	21	1
BYU	1	5	5.0	0	5	2	11	0
Kansas State	0	0	0	0	0	0	0	0
Texas Tech	4	99	24.8	0	38	0	0	0
TCU	7	38	5.4	0	26	0	0	0
Oklahoma State								
Kansas								
Texas								
Oklahoma								
Iowa State								
Baylor								
Totals	15	176	11.7	0	38	3	32	1

2016 Single-Game Bests

Rushing Yards	99 at Texas Tech
Rushing Attempts	7 vs. TCU
Rushing Touchdowns	
Long Rush	38 at Texas Tech
Receptions	2 vs. BYU
Receiving Yards	21 vs. Youngstown State
Receiving Touchdowns	1 vs. Youngstown State
Long Reception	21 vs. Youngstown State

McKoy's Rushing Statistics

Year	Games	Att.	Yards	Avg.	TD	Long
2016	6	15	176	11.7	0	38

McKoy's Receiving Statistics

Year	Games	No.	Yards	Avg.	TD	Long
2016	6	3	32	10.7	1	21









Height: 5-10 | Weight: 225 | Class: Redshirt Senior Last School: Pitt I Hometown: Hopewell, Pa.

2016 Notes

- √ Has played in 31 career games and started 17
- ✓ Tied for No. 10 on WVU's career rushing touchdown list with 20
- ✓ Ranks No. 7 in the Big 12 in rushing yards per game (77.5 avg.), No. 8 in rushing yards (465) and No. 11 in rushing touchdowns (5)
- ✓ Moved into 18th place in career rushing yards at WVU with 117-yard effort vs. TCU, moving past A.B. Brown with 1,961 career rushing yards
- ✓ Recorded 100-yard rushing games in back-to-back weeks at Texas Tech and vs. TCU
- ✓ Second on the team with at least one reception in 15 straight games
- Season- and game-high 117 rushing yards against TCU ✓ Scored two rushing TDs at Texas Tech for his fifth career game with two or more TDs
- ✓ Went over 100 yards rushing at Texas Tech for the first time this season and the first time since gaining 146 yards at Iowa State in 2014
- First two-TD game of 2016 in win vs. BYU
- ✓ Paced the field with 84 rushing yards in win over Youngstown State
- Finished second on team with 90 yards rushing against Missouri
- ✓ Hauled in a career-long reception of 22 yards against Missouri

2016 Game-By-Game

2010 Gaine-by-Gaine									
Opponent	Att.	Yds	Avg.	TDs	Long	Rec	Yds	TDs	
Missouri	16	90	5.6	_1_	23	1	22	0	
Youngstown St.	16	84	5.2	0	21	1	5	0	
BYU	11	35	3.2	2	10	4	22	0	
Kansas State	8	35	4.4	0	12	1	5	0	
Texas Tech	21	104	5.0	2	14	1	2	0	
TCU	24	117	4.9	0	20	2	35	0	
Oklahoma State									
Kansas									
Texas									
Oklahoma									
Iowa State									
Baylor									
Totals	96	465	4.8	5	23	10	91	0	

2016 Single-Game Bests

Rushing Yards	117 vs. TCU
Rushing Attempts	24 vs. TCU
Rushing Touchdowns	. 2 vs. BYU, at Texas Tech
Long Rush	23 vs. Missouri
Receptions	4 vs. BYU
Receiving Yards	35 vs. TCU
Receiving Touchdowns	
Long Reception	28 vs. TCU

Career Bests	
Rushing Yards	146 at Iowa State ('14)
Rushing Attempts	27 at Maryland ('14)
Rushing Touchdowns	2 (5 times)
Long Rush	54 at Iowa State ('14)
Receptions	. 4 vs. Towson ('14), vs. BYU ('16)
Receiving Yards	47 vs. Towson ('14)
Receiving Touchdowns	
Long Reception	28 vs. TCU ('16)

Shell's Rushing Statistics

Year	Games	Att.	Yards	Avg.	TD	Long
2016	6	96	465	4.8	5	23
2015	13	161	708	4.4	8	43
2014	12	176	788	4.5	7	54
Totals	31	433	1961	4.5	20	54

Shell's Receiving Statistics

0	Chich o Hoodiving Clationed								
Year	Games	No.	Yards	Avg.	TD	Long			
2016	6	10	91	9.1	0	28			
2015	13	16	101	6.3	0	17			
2014	12	21	140	6.7	0	19			
Totals	31	47	332	7.1	0	28			



Height: 6-1 | Weight: 240 | Class: Redshirt Junior Last School: Spring Valley | Hometown: Huntington, W.Va.

✓ Has played in 31 career games and started six

2016 Game-By-Game

Att.	Yds	Avg.	TDs	Long	Rec	Yds	TDs
3	22	7.3	0	- 11	0	0	0
3	6	2.0	0	4	0	0	_0_
0	0	0	0	0	1	4	0
0	0	0	0	0	1	4	0
2	-2	-1.0	0	1	0	0	_0_
0	0	0	0	0	0	0	0
8	26	3.2	0	11	2	8	0
	3 3 0 0 2 0	3 22 3 6 0 0 0 0 2 -2 0 0	3 22 7.3 3 6 2.0 0 0 0 0 0 0 0 0 2 -2 -1.0 0 0 0	3 22 7.3 0 3 6 2.0 0 0 0 0 0 0 0 0 0 2 -2 -1.0 0 0 0 0 0	3 22 7.3 0 11 3 6 2.0 0 4 0 0 0 0 0 0 0 0 0 0 2 -2 -1.0 0 1 0 0 0 0 0	3 22 7.3 0 11 0 3 6 2.0 0 4 0 0 0 0 0 0 0 1 0 0 0 0 0 0 1 2 -2 -1.0 0 1 0 0 0 0 0 0 0	3 22 7.3 0 11 0 0 3 6 2.0 0 4 0 0 0 0 0 0 0 1 4 0 0 0 0 0 1 4 2 -2 -1.0 0 1 0 0 0 0 0 0 0 0 0

2016 Single-Game Bests

Rushing Yards	22 vs. Missouri
Rushing Attempts3 vs.	Missouri, vs. Youngstown State
Rushing Touchdowns	
Long Rush	11 vs. Missouri
Receptions	1 vs. BYU, Kansas State
Receiving Yards	4 vs. BYU, Kansas State
Receiving Touchdowns	
Long Reception	4 vs. BYU, Kansas State

Career Bests

Caleel Desis	
Rushing Yards	35 vs. Iowa State ('15)
Rushing Attempts 5	at Kansas, vs. Iowa State ('15)
Rushing Touchdowns	1 vs. Texas ('15)
Long Rush	14 vs. Iowa State ('15)
Receptions	1 (10 times)
Receiving Yards	10 vs. Alabama ('14)
Receiving Touchdowns	1 (3 times)
Long Reception	10 vs. Alabama ('14)

Wellman's Rushing Statistics

Year	Games	Att.	Yards	Avg.	TD	Long
2016	6	8	26	3.2	0	11
2015	13	14	73	5.2	1	17
2014	12	2	4	2.0	0	2
Totals	31	24	103	4.3	1	17

Wellman's Receiving Statistics

Year	Games	No.	Yards	Avg.	TD	Long	
2016	6	2	8	4.0	0	4	
2015	13	5	16	3.1	2	7	
2014	12	4	11	2.8	1	10	
Totals	31	11	35	3.2	3	10	





Height: 6-1 | Weight: 202 | Class: Senior Last School: Eastern Christian I Hometown: Clayton, N.J.

2016 Notes

- ✓ Has played in 43 career games and started 28
 ✓ Ranks No. 9 in the Big 12 in catches per game
- (5.2 avg.)
- ✓ Ranks No. 33 nationally and No. 6 in the Big 12 in receiving yards per game (82.0)
- ✓ Tied with teammate Shelton Gibson and Rahsaan Vanterpool for No. 16 place all-time with 12 career touchdown receptions
- ✓ Moved past Kevin White in career receptions for No. 8 place all-time with 145 career catches
- ✓ Jumped two places to No. 13 in career receiving yards with 1,861 yards
- Leads WVU with at least one catch in the last 19 games ✓ Game-high 74 yards receiving on four catches and a touchdown vs. TCU
- ✓ Finished with his second 100-yard receiving game of the season at Texas Tech with three catches for 100 yards
- ✓ Had a season and career long 53-yard reception at Texas Tech
- ✓ His 31-yard catch against Kansas State was a season long and his longest reception since hauling in a 38 yard catch at TCU on Nov. 2, 2013
- Fourth-quarter TD reception vs. BYU proved to be the difference in the win
- ✓ Hauled in six passes for 93 yards, including an 11-yard TD, in win vs. Youngstown State
- ✓ In season opener against Missouri, caught eight passes for a career-best 131 yards, his first career 100-yard receiving game

2016 Game-By-Game

Opponent	No.	Yards	Avg.	TDs	Long
Missouri	8	131	16.4	0	29
Youngstown St.	6	93	15.5	1	22
BYU	5	22	4.4	1	9
Kansas State	5	72	14.4	0	31
Texas Tech	3	100	33.3	0	53
TCU	4	74	18.5	11	36
Oklahoma State					
Kansas					
Texas					
Oklahoma					
Iowa State					
Baylor					
Totals	31	492	15.9	3	53

2016 Single-Game Bests

Receptions	8 vs. Missouri
Receiving Yards	131 vs. Missouri
Receiving Touchdowns	1(3 times)
Long Reception	

Career Bests

Receptions	9 vs. Texas Tech ('13)
Receiving Yards	131 vs. Missouri ('16)
Receiving Touchdowns	2 vs. Georgia State ('13)
Long Reception	53 at Texas Tech ('16)

Shorts Jr.'s Receiving Statistics

Year	Games	No.	Yards	Avg.	TD	Long
2016	6	31	492	15.9	3	53
2015	13	45	528	11.7	5	29
2014	13	24	346	14.4	2	29
2013	12	45	495	11.0	2	38
Totals	44	145	1861	12.8	12	53



Height: 6-1 | Weight: 200 | Class: Redshirt Junior Last School: Lackawanna College | Hometown: Macungie, Pa.

2016 Notes

- ✓ Has played in 15 career games and started eight
- ✓ Ranks No. 11 in the Big 12 in receptions per game (4.5) and No. 14 in receiving yards per game (50.5)
- ✓ Grabbed second touchdown of season with 16 yard catch vs. TCU; tied with Daikiel Shorts Jr with a game-high four receptions
- ✓ Hauled in a career single-game high seven receptions at Texas Tech
- Career outing in win vs. Youngstown State, catching five passes, a single-game career best, for 88 yards and one touchdown

2016 Game-By-Game

Opponent	No.	Yards	Avg.	TDs	Long
Missouri	2	32	16.0	0	25
Youngstown St.	5	88	17.6	1	53
BYU	4	39	9.75	0	19
Kansas State	5	35	7.0	0	13
Texas Tech	7	67	9.6	0	20
TCU	4	42	10.5	1	24
Oklahoma State					
Kansas					
Texas					
Oklahoma					
Iowa State					
Baylor					
Totals	27	303	11.2	2	53

2016 Single-Game Bests

Receptions	7 at Texas Tech
Receiving Yards	88 vs. Youngstown State
Receiving Touchdowns 1 vs.	Youngstown State, vs. TCU
Long Reception	53 vs. Youngstown State

Career Bests

Receptions	7 at Texas Tech ('16'
Receiving Yards	116 vs. Arizona State (15
Receiving Touchdowns	1 (3 times
Long Reception	64 vs. Arizona State ('15)

White's Receiving Statistics

AALIIIG S	, IICCCIVIII	y Stati	31103			
Year	Games	No.	Yards	Avg.	TD	Long
2016	6	27	303	11.2	2	53
2015	9	15	275	18.3	0	64
Totals	15	42	578	13.8	2	64





MOUNTAINEER DEFENSE



Height: 5-11 | Weight: 214 | Class: Redshirt Senior Last School: Martinsburg | Hometown: Martinsburg, W.Va.

2016 Notes

- ✓ Has played in 41 career games with five starts
- ✓ Recorded a team-best and career-high-tying six solo tackles against TCU
- ✓ Had a team-high-tying five tackles, three solo, at Texas Tech
- ✓ Led the team with 1.5 TFLs with a sack for a loss of 12 yards and totaled five tackles against Kansas State
- Recorded five tackles vs. BYU
- ✓ Had five tackles and assisted on a TFL vs. Youngstown State
- ✓ Recorded a team-high-tying eight tackles, six solo, with a team-best two TFLs and a sack, in his first career start against Missouri

2016 Game-By-Game

Opponent	UT/AT/TT	TFL	Sacks	FF	FR	Int	PBU
Missouri	6/2/8	2/11	1/9	0	0	0	0
Youngstown St.	3/2/5	0.5/1	0	0	0	0	0
BYU	2/3/5	0	0	0	0	0	0
Kansas State	1/4/5	1.5/13	1/12	0	0	0	0
Texas Tech	3/2/5	0	0	0	0	0	0
TCU	6/0/6	0	0	0	0	0	0
Oklahoma State)						
Kansas							
Texas							
Oklahoma							
Iowa State							
Baylor							
Totals	21/13/34	4/25	2/21	0	0	0	0

2016 Season-Game Bests

Unassisted Tackles	6 vs. Missouri, vs. 1CU
Assisted Tackles	4 vs. Kansas State
Total Tackles	8 vs. Missouri
Tackles For Loss	2 vs. Missouri
Sacks	1 vs. Missouri, vs. Kansas State
Forced Fumbles	
Fumble Recoveries	
Interceptions	
•	

Caraar Baata

Career Desis	
Unassisted Tackles6 vs	s. Missouri ('16) vs. TCU ('16)
Assisted Tackles	4 vs. Kansas State ('16)
Total Tackles	8 vs. Missouri ('16)
Tackles For Loss	2 vs. Missouri ('16)
Sacks 1 vs. Missour	i ('16), vs. Kansas State ('16)
Forced Fumbles	1 vs. Kansas State ('14)
Fumble Recoveries	1 vs. Texas ('15)
Interceptions	
Pass Breakups	

Arndt's Defensive Statistics

Year	GP	T/A/TT	TFL	Sacks	INT	PB	FF	FR
2016	6	21/13/34	4/25	2/21	0	0	0	0
2015	13	5/5/10	0	0	0	0	0	1
2014	13	9/3/12	0	0	0	0	1	0
2013	9	3/2/5	0	0	0	0	0	0
Totals	41	38/23/61	4/25	2/21	0	0	1	1



Height: 5-10 | Weight: 200 | Class: Redshirt Sophomore Last School: Coffeyville CC | Hometown: Covington, Ga.

2016 Notes

- ✓ Has played in four career games
- ✓ Had four solo tackles and a pass-breakup in his career debut against Missouri

2016 Game-By-Game

Opponent	UT/AT/TT	TFL	Sacks	FF	FR	Int	PBU
Missouri	4/0/4	0	0	0	0	0	1_
Youngstown St.	1/0/1	0	0	0	0	0	0
BYU			DNP				
Kansas State			DNP				
Texas Tech	0/0/0	0	0	0	0	0	0
TCU	0/0/0	0	0	0	0	0	1
Oklahoma State)						
Kansas							
Texas							
Oklahoma							
Iowa State							
Baylor							
Totals	5/0/5	0	0	0	0	0	2

2016 Concon Como Booto

2016 Season-Game Bests	
Unassisted Tackles4 vs. Missour	i
Assisted Tackles	
Total Tackles 4 vs. Missour	i
Tackles For Loss	
Sacks	
Forced Fumbles	
Fumble Recoveries	
Interceptions	
Pass Breakups 1 vs. Missouri, vs. TCL	J
•	

Avery's Defensive Statistics

Year	GP	I/A/II	IFL	Sacks	INI	PB	FF	FK	
2016	4	5/0/5	0	0	0	2	0	0	



Height: 6-1 | Weight: 237 | Class: Redshirt Junior Last School: Shabazz | Hometown: Newark, N.J.

2016 Notes

- Has played in 32 career games and started seven Notched a team-high-tying six tackles vs. TCU
- ✓ Had a team-high-tying five tackles, three solo, at Texas
- ✓ Recorded six tackles against Kansas State
- ✓ Assisted on three tackles and had a QB-hurry vs. BYU
- ✓ Was second on the team with seven tackles and had his first career interception against Youngstown State
- ✓ Notched five tackles, four solo, against Missouri

2016 Game-By-Game

Opponent	UT/AT/TT	TFL	Sacks	FF	FR	Int	PBU
Missouri	4/1/5	0	0	0	0	0	0
Youngstown St.	6/1/7	0	0	0	0	1/13	0
BYU	0/3/3	0	0	0	0	0	0
Kansas State	4/2/6	0	0	0	0	0	0
Texas Tech	3/2/5	0	0	0	0	0	0
TCU	3/3/6	0	0	0	0	0	0
Oklahoma State)						
Kansas							
Texas							
Oklahoma							
Iowa State							
Baylor							
Totals	20/12/32	0	0	0	0	1/13	0

2016 Season-Game Bests

Unassisted Tackles	6 vs. Youngstown State
Assisted Tackles	3 vs. BYU
Total Tackles	7 vs. Youngstown State
Tackles For Loss	-
Sacks	
Forced Fumbles	
Fumble Recoveries	
Interceptions	1 vs. Youngstown State
Pass Breakups	

Career Bests
Unassisted Tackles 6 vs. Youngstown State ('16)
Assisted Tackles 3 at TCU ('15), vs. BYU ('16)
Total Tackles 7 vs. Liberty ('15), vs. Youngstown State ('16)
Tackles For Loss2 vs. Liberty ('15)
Sacks
Forced Fumbles
Fumble Recoveries
Interceptions
Pass Breakups

Benton's Defensive Statistics

Denitor	13 DC	ichisive S	ıtatiəti	US					
Year	GP	T/A/TT	TFL	Sacks	INT	PB	FF	FR	
2016	6	20/12/32	0	0	1/13	0	0	0	
2015	13	14/7/21	4/8	0	0	0	0	0	
2014	13	3/3/6	0	0	0	0	0	0	
Totals	32	37/22/59	4/8	0	1/13	0	0	0	





Height: 6-2 | Weight: 305 | Class: Redshirt Senior Last School: Bridgeton | Hometown: Ft. Myers, Fla.

2016 Notes

- ✓ Has played in 46 career games and started 20
- ✓ Ranks No. 5 in the Big 12 in fumbles recovered
- ✓ Had three tackles against TCU
- ✓ Recorded a sack with four total tackles at Texas Tech
- ✓ Notched a TFL and three total tackles against Kansas State
- ✓ Had a tackle and a pass break-up against BYU
- ✓ Had two tackles, including a TFL, vs. Youngstown State
- ✓ Recovered his first career fumble and recorded three tackles, one solo, against Missouri

2016 Game-By-Game

Opponent	UT/AT/TT	TFL	Sacks	FF	FR	Int	PBU
Missouri	1/2/3	0	0	0	1/0	0	0
Youngstown St.	2/0/2	1/1	0	0	0	0	0
BYU	0/1/1	0	0	0	0	0	1
Kansas State	2/1/3	1/3	0	0	0	0	0
Texas Tech	3/1/4	1/5	1/5	0	0	0	0
TCU	2/1/3	0	0	0	0	0	0
Oklahoma State							
Kansas							
Texas							
Oklahoma							
Iowa State							
Baylor							
Totals	10/6/16	3/9	1/5	0	1/0	0	1

2016 Season-Game Bests

I Inaccipted Tackles

Ondoorotod raorrioo	du loxao looi
Assisted Tackles	2 vs. Missour
Total Tackles	4 at Texas Tech
Tackles For Loss 1 vs. YSI	J, vs. Kansas State, at Texas
Tech	
Sacks	1 at Texas Tech
Forced Fumbles	
Fumble Recoveries	1 vs. Missour
Interceptions	
Pass Breakups	

3 at Teyas Tech

Career Bests	
Unassisted Tackles	5 vs. Texas A&M ('14)
Assisted Tackles	3 at TCU ('15)
Total Tackles	7 vs. Texas A&M ('14)
Tackles For Loss	1.5 vs. lowa State ('15)
Sacks	1 (3 times)
Forced Fumbles	1 vs. Oklahoma ('12)
Fumble Recoveries	1 vs. Missouri ('16)
Interceptions	
Pass Breakups	1 at Maryland ('14), vs. BYU ('16)

Brown's Defensive Statistics

rear	GP	I/A/II	IFL	Sacks	INI	PB	FF	FK
2016	6	10/6/16	3/9	1/5	0	1	0	1/0
2015	13	24/9/33	4.5/20	2/15	0	0	0	0
2014	12	13/8/21	0	0	0	1	0	0
2013	4	1/2/3	0	0	0	0	0	0
2012	11	7/3/11	2/2	0	0	0	1	0
Totals	46	56/28/84	9.5/31	3/20	0	2	1	1/0



Height: 5-10 | Weight: 185 | Class: Redshirt Senior Last School: Miami | Hometown: Tampa, Fla.

2016 Notes

- ✓ Has played in five career games at WVU with three starts
- ✓ Had two tackles, with one for a loss of three yards vs. TCU
- Had a solo tackle against Texas Tech
- ✓ Had three solo tackles and a pass break-up vs. BYU
- ✓ Recorded three solo tackles, including a TFL, with two pass breakups, vs. Youngstown State
- Led the team with eight tackles, all solo, in his WVU debut against Missouri

2016 Game-By-Game

2010 danic by							
Opponent	UT/AT/TT	TFL	Sacks	FF	FR	Int	PBU
Missouri	8/0/8	0	0	0	0	0	1
Youngstown St.	3/0/3	1/3	0	0	0	0	2
BYU	3/0/3	0	0	0	0	0	1
Kansas State			DNP				
Texas Tech	1/0/1	0	0	0	0	0	0
TCU	2/0/2	1/3	0	0	0	0	0
Oklahoma State							
Kansas							
Texas							
Oklahoma							
Iowa State							
Baylor							
Totals	17/0/17	2/6	0	0	0	0	4

2016 Season-Game Bests

Unassisted Tackles	8 vs. Missouri
Assisted Tackles	
Total Tackles	8 vs. Missouri
Tackles For Loss	1 vs. Youngstown State
Sacks	
Forced Fumbles	
Fumble Recoveries	
Interceptions	
Pass Breakups	
•	=

Crawford's Defensive Statistics

Year	GP	T/A/TT	TFL	Sacks	INT	PB	FF	FR	
2016	5	17/0/17	2/6	0	0	4	0	0	



Height: 6-2 | Weight: 203 | Class: Redshirt Senior Last School: Nassau CC | Hometown: East Orange, N.J.

2016 Notes

- ✓ Has played in 17 career games with five starts
- Ranks No. 17 in the NCAA and No. 2 in the Big 12 in interceptions
- ✓ Returned an interception 37 yards and added four tackles against TCU
- ✓ Had his first career sack with three tackles at Texas Tech
- ✓ Had an interception, assisted on a TFL and recorded five tackles against Kansas State
- ✓ Had his second career interception and returned it 54 yards for a touchdown and added six tackles vs. BYU
- Led the team with a career-best 11 tackles, nine solo, and assisted on a TFL and added two pass breakups against Youngstown State
- ✓ Had a career-high-tying three tackles, all solo, vs. Missouri

2016 Game-By-Game

Орропені	UI/AI/II	IFL	Sacks	ГГ	гn	IIIL	PDU
Missouri	3/0/3	0	0	0	0	0	1
Youngstown St.	9/2/11	0.5/0	0	0	0	0	2
BYU	1/5/6	0	0	0	0	1-54	0
Kansas State	3/2/5	0.5/1	0	0	0	1-0	1
Texas Tech	3/0/3	1/11	1/11	0	0	0	0
TCU	4/0/4	0	0	0	0	1-37	0
Oklahoma State							
Kansas							
Texas							
Oklahoma							
Iowa State							
Baylor							
Totals	23/9/32	2/12	1/11	0	0	3-91	4

2016 Season-Game Bests

Unassisted Tackles	9 vs. Youngstown State
Assisted Tackles	5 vs. BYU
Total Tackles	11 vs. Youngstown State
Tackles For Loss	1 at Texas Tech
Sacks	1 at Texas Tech
Forced Fumbles	
Fumble Recoveries	
Interceptions 1 vs. BYU	J, vs. Kansas State, vs. TCU
Pass Breakups	2 vs. Youngstown State

Career Bests

#HailWV

Unassisted Tackles	9 vs. Youngstown State ('16)
Assisted Tackles	5 vs. BYU ('16)
Total Tackles	11 vs. Youngstown State ('16)
Tackles For Loss	1 at Texas Tech ('16)
Sacks	1 at Texas Tech ('16)
Forced Fumbles	1 at Baylor ('15)
Fumble Recoveries	1 at Baylor ('15)
Interceptions	1 (4 times)
Pass Breakups	2 vs. Youngstown State ('16)

Douglas' Defensive Statistics

Year	GP	T/A/TT	TFL	Sacks	INT	PB	FF	FR
2016	6	23/9/32	2/12	1/11	3	4	0	0
2015	11	6/2/8	0	0	1	1	1	0
Totals	17	29/11/40	2/12	1/11	4	5	1	0









Height: 5-11 | Weight: 203 | Class: Redshirt Senior Last School: Iowa | Hometown: Chicago, III

- Has played in six career games at WVU with two starts
 Recorded three tackles at Texas Tech
- ✓ Had three tackles against Kansas State
- Forced a fumble, had a game-saving interception and added seven tackles, all career-bests, against BYU
- √ Recorded a pair of solo tackles and a pass breakup against Youngstown State
- ✓ Had a tackle in his career debut against Missouri

2016 Game-By-Game

Opponent	UT/AT/TT	TFL	Sacks	FF	FR	Int	PBU
Missouri	1/0/1	0	0	0	0	0	0
Youngstown St.	2/0/2	0	0	0	0	0	1
BYU	6/1/7	0	0	1	0	1-2	1
Kansas State	2/1/3	0	0	0	0	0	0
Texas Tech	3/0/3	0	0	0	0	0	0
TCU.	0/0/0	0	0	0	0	0	0
Oklahoma State							
Kansas							
Texas							
Oklahoma							
Iowa State							
Baylor							
Totals	14/2/16	0	0	1	0	1-2	2

2016 Season-Game Bests

Unassisted Tackles	6 vs. BYU
Assisted Tackles	. 1 vs. BYU, vs. Kansas State
Total Tackles	7 vs. BYU
Tackles For Loss	
Sacks	
Forced Fumbles	1 vs. BYU
Fumble Recoveries	
Interceptions	1 vs. BYU
Pass Breakups1 vs	s. Youngstown State, vs. BYU

Fleming's Defensive Statistics

Year	GP	T/A/TT	TFL	Sacks	INT	PB	FF	FR	
2016	6	14/2/16	0	0	1	2	1	0	



JARRODHAKI

Height: 6-0 | Weight: 210 | Class: Redshirt Senior Last School: Mountain Ridge | Hometown: Frostburg, Md.

- Has played in 44 career games with 15 starts
 Notched four tackles, all solo, at Texas Tech
- ✓ Led the team with a career-high-tying eight tackles, six solo, vs. Kansas State
- Second on the team with a career-best eight tackles vs. BYU
- Third on the team with six tackles vs. Youngstown State
- ✓ Recorded four solo tackles and a pass breakup vs.

2016 Game-By-Game

Opponent	UT/AT/TT	TFL	Sacks	FF	FR	Int	PBU
Missouri	4/0/4	0	0	0	0	0	1
Youngstown St.	5/1/6	0	0	0	0	0	0
BYU	3/5/8	0	0	0	0	0	0
Kansas State	6/2/8	0	0	0	0	0	0
Texas Tech	4/0/4	0	0	0	0	0	0
TCU.	0/1/1	0	0	0	0	0	0
Oklahoma State)						
Kansas							
Texas							
Oklahoma							
Iowa State							
Baylor							
Totals	22/9/31	0	0	0	0	0	11

2016 Season-Game Bests

Unassisted fackles	6 vs. Kansas State
Assisted Tackles	5 vs. BYU
Total Tackles	8 vs. BYU, vs. Kansas State
Tackles For Loss	
Sacks	
Forced Fumbles	
Fumble Recoveries	
Interceptions	
Pass Breakups	1 vs. Missouri

Career Bests

Unassisted Tackles	6 vs. Kansas State ('16)
Assisted Tackles	5 vs. BYU ('16)
Total Tackles 8 vs	s. BYU ('16), vs. Kansas State ('16)
Tackles For Loss	1 (4 times)
Sacks	1 vs. Towson ('14)
Forced Fumbles	1 at Kansas ('13)
Fumble Recoveries	1 at Kansas ('15)
Interceptions	
Pass Breakups	2 vs. OSU ('15), vs. TCU ('15)

Harper's Defensive Statistics

Year	GP	T/A/TT	TFL	Sacks	INT	PB	FF	FR	
2016	6	22/9/31	0	0	0	1	0	0	
2015	13	29/7/36	3/10	0	0	4	0	1	
2014	13	9/4/13	1/9	1/9	0	0	0	0	
2013	12	6/4/10	0	0	0	0	1	0	
Totals	44	66/24/90	4/19	1/9	0	5	1	1	



Height: 6-1 | Weight: 300 | Class: Senior Last School: Chaminade-Julienne | Hometown: Dayton, Ohio.

- Has played in 31 career games with six starts
 Had a sack and four total tackles vs. TCU
- ✓ Forced his first career fumble, had a career-best two TFLs, including a sack for a loss of 22 yards, at Texas
- √ Tied a career best with a TFL and four solo tackles vs. Kansas State
- Notched four tackles against BYU
- ✓ Earned his first career start and had six tackles, four solo, against Missouri

2016 Game-By-Game

UT/AT/TT	TFL	Sacks	FF	FR	Int	PBU
4/2/6	0	0	0	0	0	0
0/1/1	0	0	0	0	0	0
1/3/4	0	0	0	0	0	0
4/0/4	1/1	0	0	0	0	0
3/1/4	2/23	1/22	1	0	0	0
3/1/4	1/3	1/3	0	0	0	0
)						
15/8/23	4/27	2/25	1	0	0	0
	4/2/6 0/1/1 1/3/4 4/0/4 3/1/4 3/1/4	4/2/6 0 0/1/1 0 1/3/4 0 4/0/4 1/1 3/1/4 2/23 3/1/4 1/3	4/2/6 0 0 0/1/1 0 0 1/3/4 0 0 4/0/4 1/1 0 3/1/4 2/23 1/22 3/1/4 1/3 1/3	4/2/6 0 0 0 0 0/1/1 0 0 0 1/3/4 0 0 0 4/0/4 1/1 0 0 3/1/4 2/23 1/22 1 3/1/4 1/3 1/3 0	4/2/6 0 0 0 0 0 0/1/1 0 0 0 0 1/3/4 0 0 0 0 4/0/4 1/1 0 0 0 3/1/4 2/23 1/22 1 0 3/1/4 1/3 1/3 0 0	4/2/6 0 0 0 0 0 0 0/1/1 0 0 0 0 0 1/3/4 0 0 0 0 0 4/0/4 1/1 0 0 0 3/1/4 2/23 1/22 1 0 0 3/1/4 1/3 1/3 0 0

2016 Season-Game Bests

Unassisted Tackles	4 vs. Missouri, vs. Kansas State
Assisted Tackles	3 vs. BYU
Total Tackles	6 vs. Missouri
Tackles For Loss	2 at Texas Tech
Sacks	1 at Texas Tech, vs. TCU
Forced Fumbles	1 at Texas Tech
Fumble Recoveries	
Interceptions	
Pass Breakups	

Caroor Boots

Career Desis	
Unassisted Tackles 4 vs. Misso	uri ('16), vs. Kansas State
('16)Assisted Tackles	3 vs. BYU ('16)
Total Tackles	6 vs. Missouri ('16)
Tackles For Loss	2 at Texas Tech
Sacks	1 (3 times)
Forced Fumbles	1 at Texas Tech ('16)
Fumble Recoveries	
Interceptions	
Pass Breakups	

Howard's Defensive Statistics

Year	GP	T/A/TT	TFL	Sacks	INT	PB	FF	FR
2016	6	15/8/23	4/27	2/25	0	0	1	0
2015	13	13/3/16	3/12	1/3	0	1	0	0
2014	8	2/2/4	0.5/1	0	0	0	0	0
2013	4	4/2/6	0	0	0	0	0	0
Totals	31	34/15/49	7.5/40	3/28	0	1	1	0





Height: 5-10 | Weight: 191 | Class: Redshirt Senior Last School: Thomas Worthington | Hometown: Worthington, Ohio.

2016 Notes

- ✓ Has played in 36 career games
- ✓ Ranks No. 5 in the Big 12 in fumbles recovered
- ✓ Recovered his second career fumble against TCU
- ✓ Recorded three tackles against Kansas State
- √ Had a season-best four tackles against BYU
- ✓ Had a solo tackle and a pass breakup vs. Missouri

2016 Game-By-Game

Opponent	UT/AT/TT	TFL	Sacks	FF	FR	Int	PBU
Missouri	1/0/1	0	0	0	0	0	1
Youngstown St.	1/0/1	0	0	0	0	0	0
BYU	2/2/4	0	0	0	0	0	0
Kansas State	2/1/3	0	0	0	0	0	0
Texas Tech	0/0/0	0	0	0	0	0	0
TCU.	0/0/0	0	0	0	1-0	0	0
Oklahoma State)						
Kansas							
Texas							
Oklahoma							
Iowa State							
Baylor							
Totals	6/3/9	0	0	0	1-0	0	1

2016 Season-Game Bests

Unassisted Tackies	. 2 vs. BYO, vs. Kansas State
Assisted Tackles	2 vs. BYU
Total Tackles	4 vs. BYU
Tackles For Loss	
Sacks	
Forced Fumbles	
Fumble Recoveries	1 vs. TCU
Interceptions	
Pass Breakups	1 vs. Missouri
-	

Career Bests	
Unassisted Tackles	5 at TCU ('15)
Assisted Tackles . 2 vs. Jar	mes Madison ('12), vs. BYU ('16)
Total Tackles	5 at TCU ('15), at Kansas ('15)
Tackles For Loss	0.5 vs. Georgia Southern (15)
Sacks	
Forced Fumbles	1 vs. Texas ('15)
Fumble Recoveries	1 vs. TCU ('12)1 vs. TCU ('16)
Interceptions	1 vs. Kansas ('15)
Dana Duantuuna	4 /4 *:

Pass Breakups 1 (4 times)

Kyeremeh's Defensive Statistics

Year	GP	T/A/TT	TFL	Sacks	INT	PB	FF	FR
2016	6	6/3/9	0	0	0	1	0	1
2015	13	15/5/20	0.5/1	0	1	1	1	0
2014	4	1/0/1	0	0	0	0	0	0
2012	13	11/5/16	0	0	0	2	0	1
Totals	36	33/13/46	0.5/1	0	1	4	1	2



Height: 5-11 | Weight: 223 | Class: Redshirt Freshman Last School: Winton Woods | Hometown: Cincinnati, Ohio

2016 Notes

- Has played in six career games with three starts
 Had four total tackles, including a sack vs. TCU
- ✓ Notched a career-best five tackles and assisted on a TFL at Texas Tech
- ✓ Made his first career start and had a TFL for a loss of six yards with three solo tackles against Kansas State Recorded two tackles against BYU
- \checkmark Had four solo tackles in his career debut against Missouri

2016 Game-By-	-Game						
Opponent	UT/AT/TT	TFL	Sacks	FF	FR	Int	PBU
Missouri	4/0/4	0	0	0	0	0	0
Youngstown St.	0/0/0	0	0	0	0	0	0
BYU	0/2/2	0	0	0	0	0	0
Kansas State	3/0/3	1/6	0	0	0	0	0
Texas Tech	3/2/5	0.5/1	0	0	0	0	0
TCU.	3/1/4	1/5	1/5	0	0	0	0
Oklahoma State)						
Kansas							
Texas							
Oklahoma							
Iowa State							
Baylor							
Totals	13/5/18	2.5/12	1/5	0	0	0	0

2016 Season-Game Bests

Unassisted Tackles	4 vs. Missouri
Assisted Tackles	2 vs. BYU, at Texas Tech
Total Tackles	5 at Texas Tech
Tackles For Loss	1 vs. Kansas State. vs. TCU
Sacks	1 vs. TCU
Forced Fumbles	
Fumble Recoveries	
Interceptions	
Pass Breakups	

Long's Defensive Statistics

Year	GP	I/A/II	IFL	Sacks	IIN I	PB	FF	FK	
2016	6	13/5/18	2.5/12	1/5	0	0	0	0	



Height: 6-2 | Weight: 275 | Class: Redshirt Senior Last School: Wylie I Hometown: Wylie, Texas

2016 Notes

- Has played in 41 career games and started 32
 Notched three solo tackles, including a sack vs. TCU
- √ Had a TFL for a loss of four yards with two tackles at Texas Tech
- Picked up a sack and three total tackles against K-State ✓ Had a sack for a loss of six yards and three tackles vs.
- Recorded four solo tackles against Youngstown State
- ✓ Had a solo tackle against Missouri

2016 Game-By-Game

Opponent	UT/AT/TT	TFL	Sacks	FF	FR	Int	PBU
Missouri	1/0/1	0	0	0	0	0	0
Youngstown St.	4/0/4	0	0	0	0	0	0
BYU	2/1/3	1/6	1/6	0	0	0	0
Kansas State	3/0/3	1/2	1/2	0	0	0	0
Texas Tech	2/0/2	1/4	0	0	0	0	0
TCU.	3/0/3	2/10	1/9	0	0	0	1
Oklahoma State	1						
Kansas							
Texas							
Oklahoma							
Iowa State							
Baylor							
Totals	15/1/16	5/22	3/17	0	0	0	0

2016 Season-Game Bests

Unassisted Tackles	4 vs. Youngstown State
Assisted Tackles	1 vs. BYU
Total Tackles	4 vs. Youngstown State
Tackles For Loss	2 vs. TCU
Sacks1 v	vs. BYU, vs. Kansas State, vs. TCU
Forced Fumbles	
Fumble Recoveries	
Interceptions	
Pass Breakups	

Carpor Rocto

Caleel Desis	
Unassisted Tackles	6 at Kansas State ('15)
Assisted Tackles	5 vs. Alabama ('14)
Total Tackles	7 at TCU ('15)
Tackles For Loss	3 vs. Texas ('15), at K-State ('15)
Sacks	3 vs. Texas ('15)
Forced Fumbles	1 vs. Georgia Southern ('15)
Fumble Recoveries	
Interceptions	
Pass Breakups	1 (5 times)

Nwachukwu's Defensive Statistics

Year	GP	T/A/TT	TFL	Sacks	INT	PB	FF	FR
2016	6	15/1/16	5/22	3/17	0	0	0	0
2015	13	37/10/47	13/52	8.5/46	0	1	1	0
2014	13	21/13/34	8/30	2/16	0	4	0	0
2013	9	4/1/5	1/8	1/8	0	0	1	0
Totals	41	74/25/99	27/112	14.5/87	0	5	2	0









Height: 6-2 | Weight: 240 | Class: Junior Last School: Jensen Beach | Hometown: Stuart, Fla.

2016 Notes

- ✓ Has played in 27 career games
- ✓ Assisted on a tackle at Texas Tech
- ✓ Had a QB hurry against Kansas State
- ✓ Recorded a solo tackle vs. BYU
- ✓ Made his season debut and had a pair of solo tackles vs. Youngstown State

2016 Game-By-Game

ZUTU Gaine-Dy	Gaille						
Opponent	UT/AT/TT	TFL	Sacks	FF	FR	Int	PBU
Missouri			DNP				
Youngstown St.	2/0/2	0	0	0	0	0	0
BYU	1/0/1	0	0	0	0	0	0
Kansas State	0/0/0	0	0	0	0	0	0
Texas Tech	0/1/1	0	0	0	0	0	0
TCU.	0/0/0	0	0	0	0	0	0
Oklahoma State)						
Kansas							
Texas							
Oklahoma							
Iowa State							
Baylor							
Totals	3/1/4	0	0	0	0	0	0

2016 Season-Game Bests

Unassisted Tackles	2 vs. Youngstown State
Assisted Tackles	1 at Texas Tech
Total Tackles	2 vs. Youngstown State
Tackles For Loss	-
Sacks	
Forced Fumbles	
Fumble Recoveries	
Interceptions	
Pass Breakups	

Career Bests

Ourcer Desis	
Unassisted Tackles	3 at Baylor ('15)
Assisted Tackles	3 at Baylor ('15)
Total Tackles	6 at Baylor ('15)
Tackles For Loss	2 at Baylor ('15)
Sacks	
Forced Fumbles	
Fumble Recoveries	
Interceptions	
Pass Breakups	
•	

Preston's Defensive Statistics

Year	GP	T/A/TT	TFL	Sacks	INT	PB	FF	FR
2016	5	3/1/4	0	0	0	0	0	0
2015	13	10/8/18	3/7	0	0	0	0	0
2014	9	1/1/2	0	0	0	0	0	0
Totals	27	14/10/24	3/7	0	0	0	0	0



Height: 5-8 | Weight: 184 | Class: Redshirt Senior Last School: Cisco JC | Hometown: Houston, Texas

2016 Notes

- Has played in 19 career games
 Ranks No. 5 in the Big 12 in fumbles recovered
 Notched a solo tackle against Texas Tech
- ✓ Recovered first career fumble and added a solo tackle vs. BYU
- ✓ Had two solo tackles against Missouri

2016 Game-By-Game

Opponent	UT/AT/TT	TFL	Sacks	FF	FR	Int	PBU
Missouri	2/0/2	0	0	0	0	0	0
Youngstown St.	1/0/1	0	0	0	0	0	0
BYU	1/0/1	0	0	0	1/0	0	0
Kansas State	0/0/0	0	0	0	0	0	0
Texas Tech	1/0/1	0	0	0	0	0	0
TCU.	1/0/1	0	0	0	0	0	0
Oklahoma State)						
Kansas							
Texas							
Oklahoma							
Iowa State							
Baylor							
Totals	6/0/6	0	0	0	1/0	0	0

2016 Season-Game Bests

Unassisted Tackles	2 vs. Missouri
Assisted Tackles	
Total Tackles	2 vs. Missouri
Tackles For Loss	
Sacks	
Forced Fumbles	
Fumble Recoveries	1 vs. BYU
Interceptions	
Pass Breakups	

Career Bests

Unassisted Tackles	
Total Tackles	2 vs. Missouri ('16)
	at TCU ('15)
Tackles For Loss	
Sacks	
Forced Fumbles	
Fumble Recoveries	1 vs. BYU ('16)
Interceptions	
Pass Breakups	

Sharif's Defensive Statistics

Year	GP	T/A/TT	TFL	Sacks	INT	PB	FF	FR
2016	6	6/0/6	0	0	0	0	0	1/0
2015	13	5/1/6	0	0	0	0	0	0
Totals	19	11/1/12	0	0	0	0	0	1/0



Height: 6-4 | Weight: 267 | Class: Redshirt Freshman Last School: Lyman I Hometown: Longwood, Fla.

2016 Notes

- Has played in six career games
 Recorded a pair of tackles at Texas Tech
- ✓ Notched a career-best eight tackles against BYU
- ✓ Had six tackles, five solo, and forced a fumble in his career debut against Missouri

2016 Game-By-Game

Opponent	UT/AT/TT	TFL	Sacks	FF	FR	Int	PBU
Missouri	5/1/6	0	0	1	0	0	0
Youngstown St.	0/0/0	0	0	0	0	0	0
BYU	3/5/8	0	0	0	0	0	0
Kansas State	0/1/1	0	0	0	0	0	0
Texas Tech	1/1/2	0	0	0	0	0	0
TCU.	0/0/0	0	0	0	0	0	0
Oklahoma State							
Kansas							
Texas							
Oklahoma							
Iowa State							
Baylor							
Totals	9/8/17	0	0	1	0	0	0

2016 Season-Game Bests

Unassisted Tackles	5 vs. Missouri
Assisted Tackles	5 vs. BYU
Total Tackles	8 vs. BYU
Tackles For Loss	
Sacks	
Forced Fumbles	
Fumble Recoveries	
Interceptions	
Pass Breakups	

Shuler's Defensive Statistics

Year	GP	T/A/TT	TFL	Sacks	INT	PB	FF	FR	
0016	-	0/0/47	^	0	_	0		_	





Height: 5-11 | Weight: 207 | Class: Senior Last School: Martin Luther King | Hometown: Lithonia, Ga.

2016 Notes

- ✓Has played in 39 career games and started seven
- ✓ Had two tackles and a career-best two pass breakups
- Tied for the team lead with five tackles at Texas Tech
- ✓ Had a TFL and six total tackles against Kansas State ✓ Forced a fumble, had an interception and added four
- tackles and a pass breakup vs. BYU ✓ Had five solo tackles vs. Youngstown State
- ✓ Had five tackles, four solo, against Missouri

2016 Game-By-Game

Opponent	UT/AT/TT	TFL	Sacks	FF	FR	Int	PBU
Missouri	4/1/5	0	0	0	0	0	1
Youngstown St.	5/0/5	0	0	0	0	0	1
BYU	3/1/4	0	0	1	0	1/0	1
Kansas State	5/1/6	1/3	0	0	0	0	0
Texas Tech	4/1/5	0	0	0	0	0	0
TCU.	1/1/2	0	0	0	0	0	2
Oklahoma State)						
Kansas							
Texas							
Oklahoma							
Iowa State							
Baylor							
Totale	22/5/27	1/3	0	1	Λ	1/0	-5

2016 Season-Game Bests

Unassisted Tackles	5 vs. YSU, vs. K-State
Assisted Tackles 1 vs.	Missouri, vs. BYU, vs. K-State
Total Tackles	6 vs. K-State
Tackles For Loss	1 vs. K-State
Sacks	
Forced Fumbles	1 vs. BYU
Fumble Recoveries	
Interceptions	1 vs. BYU
Pass Breakups	2 vs. TCU

Career besis	
Unassisted Tackles	7 vs. Iowa State ('13)
Assisted Tackles	3 vs. Iowa State ('13)
Total Tackles	10 vs. Iowa State ('13)
Tackles For Loss	2.5 vs. Iowa State (13)
Sacks	
Forced Fumbles	1 (3 times)
Fumble Recoveries	1. vs. Iowa State ('15)
Interceptions1 vs.	Maryland ('15), vs. BYU ('16)
Pace Broakune	2 vs TCII (46)

Tyler's Defensive Statistics

Year	GP	T/A/TT	TFL	Sacks	INT	PB	FF	FR	
2016	6	22/5/27	1/3	0	1/0	5	1	0	
2015	12	19/1/20	0	0	1/16	2	1	1	Ξ
2014	13	7/2/9	0	0	0	0	0	0	
2013	8	12/5/17	3/8	0	0	1	1	0	_
Totals	39	60/13/73	4/11	0	2/16	8	3	1	_



Height: 6-2 | Weight: 227 | Class: Redshirt Senior Last School: Hallandale | Hometown: Hollywood, Fla.

2016 Notes

- ✓Has played in 36 career games with three starts
- ✓ Had his first career interception at Texas Tech
- ✓ Collected three solo tackles at Texas Tech, including a nine-yard sack
- Notched two tackles vs. BYU
- ✓ Recorded three solo tackles, including one TFL, against Youngstown State
- ✓ Made his first career start against Missouri

2016 Game-By-Game

20 to Game-by	2016 Game-by-Game							
Opponent	UT/AT/TT	TFL	Sacks	FF	FR	Int	PBU	
Missouri	1/0/1	0	0	0	0	0	0	
Youngstown St.	3/0/3	1/3	0	0	0	0	0	
BYU	0/2/2	0	0	0	0	0	0	
Kansas State	0/0/0	0	0	0	0	0	0	
Texas Tech	3/0/3	1/9	1/9	0	0	1/0	0	
TCU.	0/0/0	0	0	0	0	0	0	
Oklahoma State)							
Kansas								
Texas								
Oklahoma								
Iowa State								
Baylor								
Totals	7/2/9	2/12	1/9	0	0	1/0	0	

2016 Season-Game Bests

Unassisted Tackles3 vs. Youngstown State, at Texas Tech Assisted Tackles
Total Tackles 3 vs. Youngstown State, at Texas Tech
Tackles For Loss 1 vs. Youngstown State, at Texas Tech
Sacks1 at Texas Tech
Forced Fumbles
Fumble Recoveries
Interceptions
Pass Breakups

Career Bests

Unassisted Tackles	3 (3 times)
Assisted Tackles	2 at Kansas ('15), vs. BYU ('16)
Total Tackles	4 at Baylor ('15), at Kansas ('15)
Tackles For Loss 1 vs	. Maryland ('15), at Texas Tech ('16)
Sacks1 vs.	Maryland ('15), at Texas Tech ('16)
Forced Fumbles	
Fumble Recoveries	
Interceptions	1 at Texas Tech
Pass Breakups	
•	

Walters' Defensive Statistics

Year	GP	T/A/TT	TFL	Sacks	INT	PB	FF	FR
2016	6	7/2/9	2/12	1/9	1/0	0	0	0
2015	12	15/3/18	1/10	1/10	0	0	0	0
2014	6	1/0/1	0	0	0	0	0	0
2013	12	3/0/3	0	0	0	0	0	0
Totals	36	26/5/31	3/22	2/19	1/0	0	0	0



Height: 6-3 | Weight: 212 | Class: Junior Last School: Lackawanna College | Hometown: Macungie, Pa..

2016 Notes

- Has played in six career games with six starts
 Notched four solo tackles against TCU
- ✓ Led the team with five solo tackles at Texas Tech
- ✓ Recorded a sack for a loss of eight yards with six total tackles and a pass breakup against Kansas State
- ✓ Had one tackle for loss with a team-best and career-high nine tackles vs. BYU
- ✓ Was third on the team with seven tackles, all solo, including a tackle for a loss of two yards while making his first career start vs. Missouri

2016 Game-By-Game

2010 Gaine-by-Gaine									
Opponent	UT/AT/TT	TFL	Sacks	FF	FR	Int	PBU		
Missouri	7/0/7	1/2	0	0	0	0	0		
Youngstown St.	1/1/2	0	0	0	0	0	0		
BYU	6/3/9	1/1	0	0	0	0	0		
Kansas State	5/1/6	1/8	1/8	0	0	0	1		
Texas Tech	5/0/5	0	0	0	0	0	0		
TCU.	4/0/4	0	0	0	0	0	0		
Oklahoma State)								
Kansas									
Texas									
Oklahoma									
Iowa State									
Baylor									
Totals	28/5/33	3/11	1/8	0	0	0	0		

2016 Season-Game Rests

Unassisted Tackles	7 vs. Missour
Assisted Tackles	3 vs. BYU
Total Tackles	9 vs. BYU
Tackles For Loss 1 vs. Missouri, vs. E	BYU, vs. Kansas State
Sacks	1 vs. Kansas State
Forced Fumbles	
Fumble Recoveries	
Interceptions	
Pass Breakups	

write	s Dele	lisive St	สแรแดง	j .					
Year	GP	T/A/TT	TFL	Sacks	INT	PB	FF	FR	
2016	6	28/5/33	3/11	1/8	Λ	Λ	Λ	Λ	

MOUNTAINEER SPECIAL TEAMS





MIKEMULINA

Height: 5-8 | Weight: 180 | Class: Redshirt Junior Last School: Hurricane | Hometown: Hurricane, W.Va.

2016 Notes

- ✓ Has played in 11 career games
- ✓ Ranks No. 25 nationally and No. 2 in the Big 12 in field goals per game
- √ Ranks No. 46 nationally and No. 5 in the Big 12 in field goal percentage
- ✓ Ranks No. 6 in the Big 12 in scoring
- ✓ Ranks No. 4 in Big 12 scoring by kickers
- ✓ Connected on two of three field goals vs. TCU with a long of 38 yards
- √Two of three field goals at Texas Tech to go along with nine kickoffs for a 61.4 avg.
- ✓ Seven kickoffs vs. Youngstown State for a 63.0 average to go along with a 33-yard field goal
- 4-for-4 in field goals vs. Missouri with a long of 33 yards Seven kickoffs vs. Missouri, totalling 435 yards for a 62.1 average with four touchbacks

2016 Game-By-Game

Opponent	FGM/FGA	Pct.	Long	XP/XPA	Pts.
Missouri	4/4	1.000	33	2/2	14
Youngstown St.	1/2	.500	32	5/5	8
BYU	0/0	.000	0	5/5	5
Kansas State	0/0	.000	0	2/2	2
Texas Tech	2/3	.666	34	6/6	12
TCU.	2/3	.666	38	4/4	10
Oklahoma State					
Kansas					
Texas					
Oklahoma					
Iowa State					
Baylor					
Totals	9/12	.750	38	24/24	51

2016 FG SEQUENCE

Missouri	(19), (26), (21), (33)	
Youngstown St.	30, (32)	
BYU		
Kansas State		
Texas Tech	43, (34), (22)	
TCU.	47, (38), (26)	
Oklahoma State		
Kansas		
Texas		
Oklahoma		
Iowa State		
Baylor		
Numbers in (pare	ntheses) indicate FG wa	as made

2016 Season-Game Bests

Field Goals Made	4 vs. Missouri
Field Goals Attempted	4 vs. Missouri
Field Goal Percentage	1.000 vs. Missouri
Longest Field Goal	38 vs. TCU
Extra Points Made	6 vs. Texas Tech
Extra Points Attempted	6 vs. Texas Tech
Most Kickoff Yards	553 vs. Texas Tech
Best Kickoff Average	63.0 vs. Youngstown State
Most Touchbacks	5 vs. Texas Tech

Molina's Field Goal Statistics

Year	FG/A	Pct.	1/29	30/39	40/49	50+	LG	
2016	9/12	.750	5/5	4/5	0/2	0	38	
2015	0	0	0	0	0	0	0	
Totals	9/12	.750	5/5	4/5	0/2	0	38	

Molina's Kickoff Statistics

Year	Kickoffs	Yards	Avg.	TB	
2016	39	2,307	59.2	14	
2015	8	510	63.8	3	
Totals	47	2,817	60.0	17	



BILLYKINNEY

Height: 6-4 | Weight: 213 | Class: Redshirt Sophomore Last School: University | Hometown: Morgantown, W.Va.

2016 Notes

- √ Has played in six career games
- ✓ Ranks No. 2 in the Big 12 in punting and No. 23 nationally
- Five punts vs. TCU for a 43.2 avg. with a long of 47 yards and placed two punts inside the 20
- ✓ One punt at Texas Tech for 45 yards
- √ Four punts vs. Kansas State for a 40.0 avg. and a long of 46 yards. Also placed two punts inside the KSU 20
- √ Three punts for a 41.0 avg. and a long of 46 yards vs. BYU
- ✓ Great day punting against Youngstown State with four punts for a 49.2 avg. Long punt went for 55 yards
- ✓ Booted five punts vs. Missouri for 227 yards and a 45.4 average
- ✓ Long punt went for 53 yards, and placed one punt inside the 20 vs. Missouri

2016 Game-By-Game

Opponent	Punts	Yds.	Avg.	Lg.	тв	FC	50+	I-20	
Missouri	5	227	45.4	53	2	1	1	1	
Youngstown St.	4	197	49.2	55	1	0	2	1	
BYU	3	123	41.0	46	0	1	0	1	
Kansas State	4	160	40.0	46	0	1	0	2	
Texas Tech	1	45	45.0	45	0	0	0	0	
TCU	5	216	43.2	47	0	1	0	2	
Oklahoma State									
Kansas									
Texas									
Oklahoma									
Iowa State									
Baylor									
Totals	22	968	44.0	55	3	4	3	7	


2016 Season-Game Bests

Most Punts	5 vs. Missouri, TCU
Longest Punt	55 vs Youngstown St.
Best Punting Average	49.2 vs. Youngstown St.
Punts Inside the 20-Yard Line	2 vs. Kansas Štate, TCU
Punts of More Than 50 Yards	2 vs. Youngstown St.

Kinney's Punting Statistics

Year	Punts	Yards	Avg.	Long	TB	FC	50+	I-20
2016	22	968	44.0	55	3	4	3	7





SHELTONGIBSON

Height: 6-0 | Weight: 198 | Class: Redshirt Junior Last School: Cleveland Heights | Hometown: Cleveland, Ohio

2016 Notes

- ✓ Has played in 31 career games
- Ranks No. 4 in the Big 12 in kickoff return average
- √ Two kickoff returns vs. TCU for 53 yards, with a long of

 ' 31
- ✓One kickoff return at Texas Tech for 25 yards
- √Three kickoff returns vs. Kansas State for 56 yards with a long of 19 yards
- ✓ Six kickoff returns vs. BYU for a 19.8 avg. Long return went for 36 yards. Also turned in kickoff returns of 30 and 20 yards vs. the Cougars
- ✓One kickoff return vs. Youngstown St. for 17 yards
- ✓ Returned two kickoffs vs. Missouri for 64 yards. Long return went for 34 yards

2016 Game-By-Game Kickoff Return Statistics

Opponent	No.	Yards	Avg.	TDs	Long
Missouri	2	64	32.0	0	34
Youngstown St.	1_	17	17.0	0	17_
BYU	6	119	19.8	0	36
Kansas State	3	56	18.7	0	19
Texas Tech	1	25	25.0	0	25
TCU	2	53	26.5	0	31
Oklahoma State					
Kansas					
Texas					
Oklahoma					
Iowa State					
Baylor					
Totals	15	334	22.3	0	36

2016 Single-Game Bests

Kickoff Returns	6 vs. BYU
Kickoff Return Yards	119 vs. BYU
Touchdowns	0
Long Return	36 vs. BYU

Career Bests

ourour booto	
Kickoff Returns	6 vs. BYU ('16)
Kickoff Return Yards	. 185 at Baylor ('15)
Touchdowns	1 at Baylor ('15)
Long Return	. 100 at Baylor ('15)

Gibson's Kickoff Return Statistics

Year	Games	No.	Yards	Avg.	TD	Long	
2016	6	15	334	22.3	0	36	
2015	13	11	361	32.8	1	100	
2014	12	13	250	19.2.	0	42	
Totals	31	39	945	24.2	1	100	_



GARYJENNINGS

Height: 6-2 | Weight: 203 | Class: Sophomore Last School: Colonial Forge | Hometown: Stafford, Va.

2016 Notes

- √ Has played in 19 career games
- ✓ Two punt returns vs. TCU for nine yards
- ✓ One kickoff return vs. Youngstown St. for 21 yards to go
- along with a long punt return of 18 yards
- ✓ Returned four punts vs. Missouri with a long of eight yards

2016 Game-By-Game Punt Return Statistics

Opponent Opponent		Yards			Long
Missouri		7	1.8	0	8_
Youngstown St.	2	17	8.5	0	18_
BYU	0	0	0.0	0	0
Kansas State	3	-4	-1.3	00	4
Texas Tech	2	4	2.0	0	3
TCU	2	9	4.5	0	9
Oklahoma State					
Kansas					
Texas					
Oklahoma					
Iowa State					
Baylor					
Totals	13	33	2.5	0	18_

2016 Game-By-Game Kickoff Return Statistics

Opponent	No.	Yards	Avg.	TDs	Long
Missouri	0	0	0.0	0	0
Youngstown St.	1	21	21.0	0	21
BYU	00	00	0.0	00	0
Kansas State	0	0	0.0	0	0
Texas Tech	0	0	0.0	0	0
TCU	0	0	0.0	0	00
Oklahoma State					
Kansas					
Texas					
Oklahoma					
Iowa State					
Baylor					
Totals	1	21	21.0	0	21

2016 Single-Game Bests

Punt Returns	4 vs. Missouri
Punt Return Yards	17 vs. Youngstown St.
Touchdowns	0
Long Punt Return	18 vs. Youngstown St
Kickoff Returns	1 vs. Youngstown St.
Kickoff Return Yards	21 vs. Youngstown St.
Touchdowns	0
Long Kickoff Return	21 vs. Youngstown St.

Career Bests

Punt Returns	4 vs. Missouri (*16)
Punt Return Yards	21 vs. Arizona State ('15)
Touchdowns	
Long Return	21 vs. Arizona State ('15)
Kickoff Returns	3 at Baylor ('15)
Kickoff Return Yards	64 at Baylor ('15)
Touchdowns	Long Return
Long Kickoff Return	35 at Kansas State ('15)



Year	Games	No.	Yards	Avg.	TD	Long	
2016		13		2.5	0	18	
2015	13	13	69	5.3	0	21	
Totals	19	26	102	4.0	0	21	

Jennings' Kickoff Return Statistics

definings Rickon Heturn Statistics										
Year	Games	No.	Yards	Avg.	TD	Long				
2016	6	1	21	21.0	0	21				
2015	13	5	117	23.4	0	35				
Totals	19	6	138	23.0	0	35				







THE LAST TIME ...

By The Mountaineers ...

30 Rushing Attempts: 31 by Andrew Buie at Texas/Oct. 6, 2012 40 Rushing Attempts: 40 by Quincy Wilson vs. Rutgers/Oct. 11, 2003

100 Rushing Yards: 117 by Rushel Shell vs. TCU/Oct. 22, 2016 200 Rushing Yards: 344 by Tavon Austin vs. Oklahoma/Nov. 17, 2012

300 Rushing Yards: 344 by Tavon Austin vs. Oklahoma/Nov. 17, 2012

75-Yard Run (no touchdown): 79 by Noel Devine at Louisville/Nov. 22, 2008 **75-Yard Touchdown Run:** 76 by Charles Sims vs. Iowa State/Nov. 30, 2013

50-Yard Run (no touchdown): 52 by Wendell Smallwood at Baylor/Oct. 17, 2015

50-Yard Touchdown Run: 50 by Skyler Howard at Oklahoma/Oct. 3, 2015 **2 Rushing Touchdowns:** 2 by Rushel Shell at Texas Tech/Oct. 15, 2016

2 Rushing Touchdowns in Back-to-Back Games: 2 by Andrew Buie at Texas/ Oct. 6, 2012 and vs. Baylor/Sept. 29, 2012

3 Rushing Touchdowns: 3 by Charles Sims vs. Texas/Nov. 9, 2013

Double 100-Yard Rushers: 163 by Wendell Smallwood and 111 by Rushel Shell vs. Texas Tech/Nov. 7, 2015

Three 100-Yard Rushers: 129 by Skyler Howard, 115 by Wendell Smallwood and 108 by Rushel Shell at Kansas/Nov. 21, 2015

Double 200-Yard Rushers: by Pat White (220) and Steve Slaton (215) at Pitt/ Nov. 16, 2006

Two 100-Yard Rushers and Two 100-Yard Receivers: 123 by Wendell Smallwood and 110 by Rushel Shell and 123 by Kevin White and 109 by Jordan Thompson at Texas Tech/Oct. 11, 2014

30 Pass Completions: 31 by Skyler Howard vs. BYU/Sept. 24, 2016 20 Pass Completions: 21 by Skyler Howard at Texas Tech/Oct. 15, 2016 Consecutive Completions: 21 by Geno Smith vs. Kansas/Dec. 1, 2012

60 Pass Attempts: 65 by Geno Smith vs. LSU/Sept. 24, 2011

50 Pass Attempts: 51 by Skyler Howard vs. Arizona State/Jan. 2, 2016 40 Pass Attempts: 41 by Skyler Howard vs. Kansas State/Oct. 1, 2016 35 Pass Attempts: 41 by Skyler Howard vs. Kansas State/Oct. 1, 2016

35 Pass Attempts: 41 by Skyler Howard vs. Kansas State/Oct. 1, 2016 30 Pass Attempts: 31 by Skyler Howard at Texas Tech/Oct. 15, 2016 3 Touchdown Passes: 4 by Skyler Howard vs. TCU/Oct. 22, 2016

4 Touchdown Passes: 4 by Skyler Howard vs. TCU/Oct. 22, 2016 5 Touchdown Passes: 5 by Skyler Howard vs. Youngstown State/Sept. 10, 2016

6 Touchdown Passes: 8 by Geno Smith vs. Baylor/Sept. 29, 2012 300 Yards Passing: 318 by Skyler Howard at Texas Tech/Oct. 15, 2016 400 Yards Passing: 532 by Skyler Howard vs. Arizona State/Jan. 2, 2016

500 Yards Passing: 532 by Skyler Howard vs. Arizona State/Jan. 2, 2016 600 Yards Passing: 656 by Geno Smith vs. Baylor/Sept. 29, 2012

100 Yards Rushing and Passing: by Skyler Howard (129/133) at Kansas/ Nov. 21, 2015

200 Yards Rushing and Passing: by Pat White (220/204) at Pitt/Nov. 16, 2006

100 Yards Rushing and Receiving: by Steve Slaton (215/130) at Pitt/Nov. 16, 2006 300 Yards Total Offense: 407 by Skyler Howard at Texas Tech/Oct 15, 2016 400 Yards Total Offense: 407 by Skyler Howard at Texas Tech/Oct 15, 2016 500 Yards Total Offense: 555 by Skyler Howard vs. Arizona State/Jan. 2, 2016 600 Yards Total Offense: 687 by Geno Smith vs. Baylor/Sept. 29, 2012 15 Receptions: 16 by Kevin White at Texas/Nov. 8, 2014

15 Receptions: 16 by Kevin White at Texas/Nov. 8, 2014 10 Receptions: 16 by Kevin White at Texas/Nov. 8, 2014 9 Receptions: 16 by Kevin White at Texas/Nov. 8, 2014

4 Touchdown Receptions: 4 by Stedman Bailey vs. Oklahoma/Nov. 17, 2012 3 Touchdown Receptions: 4 by Stedman Bailey vs. Oklahoma/Nov. 17, 2012

2 Touchdown Receptions: 2 by Shelton Gibson vs. Youngstown State/Sept. 10, 2016
Two Players with 2 Touchdown Receptions: 5 by Stedman Balley and 2 by Tayon

Two Players with 2 Touchdown Receptions: 5 by Stedman Bailey and 2 by Tavon Austin vs. Baylor/Sept. 29, 2012

Double 100-Yard Receivers: 143 by Shelton Gibson and 116 by Ka'Raun White vs. Arizona State/

Jan. 2, 2016

Three 100-Yard Receivers: 303 by Stedman Bailey, 215 by Tavon Austin and 114 by

J.D. Woods vs. Baylor/Sept. 29, 2012

100 Yards Receiving: 100 by Daikiel Shorts at Texas Tech/Oct. 15, 2016

150 Yards Receiving: 171 by Shelton Gibson vs. Youngstown State/Sept. 10, 2016

200 Yards Receiving: 216 by Kevin White at Maryland/Sept. 13, 2014
75-Yard Touchdown Reception: 79 by Mario Alford from Clint Trickett at Oklahoma State/Oct. 25, 2014

50-Yard Touchdown Reception: 57 by Shelton Gibson from Skyler Howard vs. Youngstown State/Sept. 10, 2016

50-Yard Reception (no touchdown): 53 by Daikiel Shorts from Skyler Howard at Texas Tech/ Oct. 15, 2016

Rushing and Receiving Touchdown: by Justin Crawford at Texas Tech/Oct. 15, 2016 2 Rushing and 2 Receiving Touchdowns: by Steve Slaton at Pitt/Nov. 16, 2006 Kickoff Return For Touchdown: 100 yards by Shelton Gibson at Baylor/Oct. 17, 2015 Recovered an On-Sides Kick: Josh Lambert kicked the ball 11 yards, recovered by Jarrod Harper at Baylor/Oct. 17, 2015





AntonioCRAWFORD



THE LAST TIME ...

Returned Opening Kick for a Touchdown: 98 yards by Tavon Austin vs. UConn/ Oct. 24, 2009

Punt Return For Touchdown: 76 yards by Tavon Austin vs. TCU/Nov. 3, 2012

Punt Blocked and Returned For Touchdown: 1 yard by Thandi Smith (blocked, picked up and returned) at Rutgers/Oct. 8, 2005

Punt Blocked: by Jarrod Harper at Maryland/Sept. 13, 2014

Punt Blocked For Touchdown: Blocked by Jerry White and recovered by Joe Hunter vs. UCF/Nov. 1, 2003

Punt Blocked For Safety: by Jarrod Harper at Maryland/Sept. 13, 2014

Interception Return For Touchdown: 54 yards by Rasul Douglas vs. BYU/Sept. 24, 2016

Interception Return For Touchdown by a Defensive Lineman: 19 yards by

Keilen Dykes at Syracuse/Oct. 6, 2007

Two Interceptions Returned for Touchdown: by Shawn Hackett (41) and

Grant Wiley (22) vs. Boston College/Sept. 2, 2000

50-Yard Field Goal: 51 by Josh Lambert at TCU/Oct. 29, 2015 Field Goal Blocked: by Kyle Rose vs. Kansas State/Nov. 20, 2014

Missed an Extra Point: by Josh Lambert at Kansas State/Oct. 26, 2013

Two Interceptions in a Game: 3 by Karl Joseph vs. Georgia Southern/Sept. 5, 2015 Three Interceptions in a Game: 3 by Karl Joseph vs. Georgia Southern/Sept. 5, 2015 Three Interceptions in a Quarter: 3 by Karl Joseph vs. Georgia Southern/Sept. 5, 2015

Four Interceptions in a Game: 4 by Mike Slater vs. Kentucky/Nov. 1, 1969 Intercepted Fumble Returned For Touchdown: no instance yet found Fumble Returned For Touchdown: 42 yards by Jared Barber vs. Texas/

Nov. 14, 2014 Fumble Recovered For Touchdown: 0 yards by Karl Joseph at Baylor/ Oct. 4, 2013

Two-Point Conversion By Rush: Tavon Austin at Iowa State/Nov. 23, 2012 Two-Point Conversion By Pass: Jock Sanders from Geno Smith at Marshall/ Sept. 10, 2010

Defensive Extra Point: Matt Taffoni interception return at Pitt/Oct. 15, 1994 Extra Point Blocked: by Rick Sherrod at Maryland/Sept. 29, 2001 Team Gained 300 Yards Rushing: 332 at Texas Tech/Oct. 15, 2016

Team Gained 400 Yards Rushing: 426 at Kansas/Nov. 21, 2015 Team Gained 500 Yards Rushing: 517 vs. Connecticut/Nov. 24, 2007 Team Failed To Gain 100 Yards Rushing: 28 vs. Alabama/Aug. 30, 2014 Team Failed To Gain 50 Yards Rushing: 28 vs. Alabama/Aug. 30, 2014 Team Gained 300 Yards Passing: 318 aat Texas Tech/Oct. 15, 2016

Team Gained 400 Yards Passing: 532 vs. Arizona State/Jan. 2, 2016 Team Gained 500 Yards Passing: 532 vs. Arizona State/Jan. 2, 2016 Team Failed To Gain 100 Yards Passing: 62 vs. Maryland/Sept. 21, 2012 Team Gained 500 Yards Total Offense: 650 at Texas Tech/Oct. 15, 2016 Team Gained 600 Yards Total Offense: 650 at Texas Tech/Oct. 15, 2016

Team Gained 700 Yards Total Offense: 778 vs. Oklahoma/Nov. 17, 2012 Team Gained 800 Yards Total Offense: 807 vs. Baylor/Sept. 29, 2012

Team Failed To Gain 200 Yards Total Offense: 175 vs. Maryland/Sept. 21, 2013 Drive of 99 Yards: 99 yards on 12 plays in fourth quarter against BYU/Sept. 24, 2016

Team Failed To Get A First Down: no instance yet found

Team Failed To Get A Rushing First Down: vs. Texas Western/Nov. 25, 1950 Team Failed To Get A Passing First Down: vs. South Carolina/Dec. 30, 1969 Team Failed to Get a Third Down Conversion: vs. Syracuse (0/10)/Dec. 29, 2012 Team Had Six Turnovers: two interceptions, four fumbles vs. Maryland/Sept. 21, 2013 Team Had Five Turnovers: three interceptions, two fumbles at Oklahoma/Oct. 3, 2015 Successful Fake Punt: 13-yard run by Nick O'Toole vs. Maryland/Sept. 26, 2015

Scored 70+ Points: 70 vs. Baylor/Sept. 29, 2012 Scored 60+ Points: 70 vs. Baylor/Sept. 29, 2012 Scored 50+ Points: 54 vs. Towson/Sept. 6, 2014 Scored 40+ Points: 48 at Texas Tech/Oct. 15, 2016 Scored 30+ Points: 34 vs.TCU/Oct. 22, 2016

Scored 40+ points in a Half: 42 at Kansas/Nov. 21, 2015 Scored 30+ points in a Half: 42 at Kansas/Nov. 21, 2015 Scored 0 points in a Half: 0 vs. Maryland/Sept. 21, 2013

Scored 0 points in a Half at Home: 0 vs. Louisville/Oct 15, 2005 Scored 30+ points in a Quarter: 35 vs. Clemson (2nd)/Jan. 4, 2012

Shutout Recorded: 49-0 at Kansas/Nov. 21, 2015

Forced Four Turnovers in a Game: 4 vs. BYU/Sept. 24, 2016 Forced Five Turnovers in a Game: 5 vs. Texas/Nov. 14, 2015 Forced Six Turnovers in a Game: 6 vs. Maryland/Sept. 26, 2015 Forced Eight Turnovers in a Game: 8 vs. Rutgers/Nov. 3, 2001

Safety Scored: Kyle Rose tackled Mason Rudolph of Oklahoma State in the end zone /Oct. 10, 2015

Two Safeties Scored: at Syracuse/Sept. 25, 2000 Played An Overtime Game: L/26-33 (OT) vs. Oklahoma State/Oct. 10, 2015 Played back-to-back Overtime Games: L 47-40 (1OT) vs. Texas/Nov. 9, 2013; W 30-27 (1OT) at TCU/Nov. 2, 2013

Won Game Without An Offensive TD: at Syracuse/Sept. 5, 2005

Won Game Without a Rushing TD: vs. Youngstown State/Sept. 10, 2016









#HailWV





THE LAST TIME ...

Versus West Virginia ...

30 Rushing Attempts: 34 by Samaje Perine of Oklahoma/Sept. 20, 2014

100 Rushing Yards: 103 by Kyle Hicks of TCU/Oct. 22, 2016

200 Rushing Yards: 242 by Samaje Perine of Oklahoma/Sept. 20, 2014

75-Yard Run: 75 by C.J. Brown of Maryland/Sept. 13, 2014

50-Yard Touchdown Run: 65 by D'Onta Foreman of Texas/Nov. 14, 2015 **50-Yard Non-Touchdown Run:** 56 by Jamaal Williams of BYU/Sept. 24, 2016 **4 Rushing Touchdowns:** 4 by Samaje Perine of Oklahoma/Sept. 20, 2014 **3 Rushing Touchdowns:** 3 by Johnathan Gray of Texas/Nov. 8, 2014

2 Players Rushing for 100 Yards: 169 by Jamaal Williams and 101 by Taysom Hill of BYU /Sept. 24, 2016

20 Pass Completions: 28 by Patrick Mahomes of Texas Tech/Oct. 15, 2016

30 Pass Completions: 32 by Trevone Boykin of TCU/Oct. 29, 2015

50 Pass Attempts: 51 by Drew Lock of Missouri/Sept. 3, 2016

40 Pass Attempts: 44 by Patrick Mahomes of Texas Tech/Oct. 15, 2016

30 Pass Attempts: 31 by Kenny Hill of TCU/Oct. 22, 2016

3 Touchdown Passes: 4 by Mike Bercovici of Arizona State/Jan. 2, 2016

4 Touchdown Passes: 4 by Mike Bercovici of Arizona State/Jan. 2, 2016

5 Touchdown Passes: 5 by Seth Russell of Baylor/Oct. 17, 2015 300 Yards Passing: 305 by Patrick Mahomes of Texas Tech/Oct. 15, 2016

400 Yards Passing: 305 by Patrick Mariothes of Texas Technoct. 15, 2016 400 Yards Passing: 418 by Mike Bercovici of Arizona State/Jan. 2, 2016 500 Yards Passing: 554 by Landry Jones of Oklahoma/Nov. 17, 2012

100 Yards Rushing & 300 Yards Passing: by Seth Russell of Baylor (160/380)/Oct. 17, 2015

100 Yards Rushing & 200 Yards Passing: by Taysom Hilll of BYU (101/241)/Sept. 24, 2016

100 Yards Rushing & 100 Yards Passing: by Taysom Hilll of BYU (101/241)/Sept. 24, 2016

300 Yards Total Offense: 342 by Taysom Hill of BYU/Sept. 24, 2016

400 Yards Total Offense: 428 by Mike Bercovici of Arizona State/Jan. 2, 2016

500 Yards Total Offense: 540 by Seth Russell of Baylor/Oct. 17, 2015

10 Receptions: 11 by Josh Doctson of TCU/Oct. 29, 2015

2 Touchdown Receptions: 2 by Jonathan Giles of Texas Tech/Oct. 15, 2016

3 Touchdown Receptions: 3 by Corey Coleman of Baylor/Oct. 17, 2015 4 Touchdown Receptions: 4 by Kenny Stills of Oklahoma/Nov. 17, 2012

100 Yards Receiving: 136 yards by Jonathan Giles of Texas Tech/Oct. 15, 2016

150 Yards Receiving: 199 by Corey Coleman of Baylor/Oct. 17, 2015

200 Yards Receiving: 133 by Corey Colonian of Baylor/Sept. 29, 2012

Double 100-Yard Receivers: 104 by J'Mon Moore and 102 by Chris Black of Missouri/

Sept. 3, 2016 50-Yard Touchdown Reception: 74 by Alvin Bailey from Ricky Davis of Youngstown State

/Sept. 10, 2016 **75-Yard Touchdown Reception:** 77 by Deante Burton of Kansas State/Dec. 5, 2015

50-Yard Reception (no touchdown): 50 by Corey Coleman of Baylor/Oct. 17, 2015 **Rushing and Receiving Touchdown:** 1 rushing & 1 receiving by Aaron

Wimberly of Iowa State/Nov. 29, 2014

Passing and Rushing Touchdown: by Kody Cook of Kansas State/Dec. 5, 2015 Passing and Receiving Touchdown: by Trevor Knight of Oklahoma/

Sept. 20, 2014

Kickoff Return For Touchdown: 97 yards Morgan Burns of Kansas State/Dec. 5, 2015 Opening Kickoff Return for Touchdown: 100 yards by Mardy Gilyard of

Cincinnati/Nov. 8, 2008 **Punt Return For Touchdown:** 43 yards by Tyler Lockett of Kansas State/Nov. 20, 2014

2 Players Return Punts For Touchdown: by DeJuan Tribble (41) and Will Blackmon (71) of Boston College/Nov. 13, 2004

Punt Blocked: blocked by Morgan Burns of Kansas State/Dec. 5, 2015
Punt Blocked/Recovered in End Zone For Touchdown: blocked by Alex
Lewis and recovered in end zone by Kareem Timbers of Wisconsin/
Aug. 30, 2003

Punt Blocked/Returned For Touchdown: blocked by Marcus Gildersleeve and returned 17 yards by Ricky Hall of Virginia Tech/ Oct. 31, 1998

Interception Return For Touchdown: 28 yards by A.J. Hendy of Maryland/ Sept. 21, 2013

50-Yard Field Goal: 57 by Jaden Oberkrom of TCU/Oct. 29, 2014 Field Goal Blocked: by Brandon Stewart of Kansas/Nov. 21, 2015



JarrodHARPER



JustinCRAWFORD



THE LAST TIME ...

Blocked Field Goal Returned For Touchdown: 82 yards by Andrew

Johnson of Louisville/Nov. 5, 2011

Intercepted Fumble Returned For Touchdown: 75 yards by Tim Quense of Pitt/Oct. 1, 1983

Fumble Recovered/Returned For Touchdown: 41 yards by Jordan Thomas of Oklahoma/Oct. 3, 2015

Two-Point Conversion By Rush: by Davin Meggett of Maryland/ Sept. 17, 2011

Two-Point Conversion By Pass: by E.J. Bibbs from Grant Rohach of Iowa State/Nov. 30, 2013

Defensive Extra Point: Tim White of Arizona State returned a blocked extra point 98 yards for a two-point conversion/Jan. 2, 2016

Extra Point Blocked: by Ishmael Murphy-Richardson of Arizona State/Jan. 2, 2016

Punt Blocked For Safety: by Chris Nofoaiga of Idaho/Oct. 7, 2000 Team Gained 400 Yards Rushing: 468 by Baylor/Oct. 4, 2013 Team Gained 300 Yards Rushing: 304 by Baylor/Oct. 17, 2015 Team Gained 200 Yards Rushing: 280 by BYU/Sept. 24, 2016

Team Failed To Gain 100 Yards Rushing: 34 at Texas Tech/Oct. 15, 2016 Team Finished With Negative Rushing Yards: Minus-10 by Maryland/ Sept. 18, 2010

Team Gained 300 Yards Passing: 345 by Texas Tech/Oct. 15, 2016 Team Gained 400 Yards Passing: 418 by Arizona State/Jan. 2, 2016

Team Failed To Gain 100 Yards Passing: 29 by Georgia Southern/Sept. 5, 2015 Team Failed To Gain 50 Yards Passing: 29 by Georgia Southern/Sept. 5, 2015

Team Gained 500 Yards Total Offense: 521 by BYU/Sept. 24, 2016 Team Gained 600 Yards Total Offense: 616 by TCU/Oct. 29, 2015 Team Gained 700 Yards Total Offense: 872 by Baylor/Oct. 5, 2013 Team Gained 800 Yards Total Offense: 872 by Baylor/Oct. 5, 2013

Team Failed To Gain 250 Yards Total Offense: 221 at Kansas/Nov. 21, 2015 Team Failed To Gain 200 Yards Total Offense: 176 by Kansas/Oct. 4, 2014

Team Failed To Gain 100 Yards Total Offense: 90 by Rutgers/

Oct. 12, 2002

Team Finished with 35 or more First Downs: 35 by TCU/Oct. 29, 2015 Team Finished with 30 or more First Downs: 35 by TCU/Oct. 29, 2015

Team Failed To Get A First Down: no instance yet found

Team Failed To Get A Rushing First Down: by Western Michigan/ Sept. 7, 1996

Team Failed To Get A Passing First Down: by Pitt/Oct. 10, 1981

Successful Fake Punt: by Kirby Van Der Kamp of Iowa State/Nov. 30, 2012


Team Scored 70+ Points: 73 by Baylor/Oct. 5, 2013 Team Scored 60+ Points: 62 by Baylor/Oct. 17, 2015 Team Scored 50+ Points: 62 by Baylor/Oct. 17, 2015 Team Scored 40+ Points: 42 by Arizona State/Jan. 2, 2016 Team Scored 30+ Points: 32 by BYU/Sept. 24, 2016 Shutout Recorded: 37-0 by Maryland/Sept. 21, 2013

Safety Scored: When WVU's Clint Trickett was sacked in the end zone by Texas' Cedric Reed/Nov. 8, 2014

Two Safeties Scored: When WVU's Geno Smith was tackled in the end zone by Syracuse's Cameron Lynch and Siriki Diabate, and when Smith was called for intentional grounding when he was being tackled by Brandon Sharpe/Dec. 29, 2012









#HailWV





2016 MOUNTAINEER ROSTER

	2010 MUUNTAINEEK KUS	ILN					
No.	Name	Pos.	Ht.	Wt.	CI.	Exp.	Hometown/High School/Previous College
1	Antonio Crawford	CB	5-10	185	r-Sr.	RS	Tampa, Fla./H.B. Plant/Miami
1	Shelton Gibson	WR	6-0	198	r-Jr.	2vl	Cleveland, Ohio/Cleveland Heights
2	Jeremy Tyler	S	5-11	207	Sr.	3vl	Lithonia, Ga./Martin Luther King
2	Ka'Raun White	WR	6-1	200	r-Jr.	1vl	Macungie, Pa./Lackawanna College/Emmaus
3	Al-Rasheed Benton	LB	6-1	237	r-Jr.	2vl	Newark, N.J./Shabazz
3	Skyler Howard	QB	6-0	210	Sr.	2vl	Fort Worth, Texas/Brewer/Riverside City College
4	Kennedy McKoy	RB	6-0	204	Fr.	HS	Lexington, N.C./North Davidson
5	Jovon Durante	WR	6-0	172	So.	1vl	Hollywood, Fla./Miramar
5	Xavier Preston	LB	6-2	240	Jr.	2vl	Stuart, Fla./Jensen Beach
6	Dravon Askew-Henry	S	5-11	200	Jr.	2vl	Aliquippa, Pa./Aliquippa
6	Daikiel Shorts Jr.	WR	6-1	202	Sr.	3vl	Clayton, N.J./Eastern Christian
7	Khairi Sharif	S	5-8	184	r-Sr.	1vl	Houston, Texas/Bellaire/Cisco JC
7	Brendan Ferns	LB	6-2	228	Fr.	HS	St. Clairsville, Ohio/St. Clairsville
7	Rushel Shell	RB	5-10	225	r-Sr.	2vl	Hopewell, Pa./Hopewell/Pitt
8	Marcus Simms	WR	6-1	202	Fr.	HS	Sandy Spring, Md./Sherwood
8	Kyzir White	S	6-3	212	Jr.	JC	Macungie, Pa./Emmaus/Lackawanna College
9	Steven Smothers	WR	5-9	158	Fr.	HS	Baltimore, Md./Franklin
9	Jovanni Stewart	S	5-8	195	Fr.	HS	Katy, Texas/Katy
10	Cody Saunders	QB	6-1	210	Fr.	HS	Panama City Beach, Fla./Arnold
10	Dylan Tonkery	S	6-0	208	Fr.	HS	Bridgeport, W.Va./Bridgeport
11	Chris Chugunov	QB	6-1	206	r-Fr.	RS	Skillman, N.J./Montgomery
11	David Long	LB	5-11	223	r-Fr.	RS	Cincinnati, Ohio/Winton Woods
12	Gary Jennings	WR	6-2	203	So.	1vl	Stafford, Va./Colonial Forge
13	Will Grier	QB	6-1	212	r-So.	TR	Davidson, N.C./Davidson Day School/Florida
13	Rasul Douglas	CB	6-2	203	r-Sr.	1vl	East Orange, N.J./ East Orange/Nassau CC
14	Nana Kyeremeh	CB	5-10	191	r-Sr.	2vl	Worthington, Ohio/Thomas Worthington
15	Billy Kinney	K/P	6-4	213	r-So.	SQ	Morgantown, W.Va./University
15	Kody Shearer	S	5-9	163	Fr.	HS	Morgantown, W.Va./Morgantown
16	Toyous Avery	S	5-10	200	r-So.	HS	Covington, Ga./Newton/Coffeyville CC
17	William Crest Jr.	S	6-1	214	r-So.	1vl	Baltimore, Md./Dunbar
17	Mitch Chugunov	WR	6-0	168	Fr.	HS	Skillman, N.J./Montgomery
18	Marvin Gross Jr.	S	6-3	195	r-Jr.	2vl	Baltimore, Md./Dunbar
18	Chase Ridley	WR	5-8	142	Fr.	HS	Charlotte, N.C./Stone Bridge (Va.)
19	Elijah Battle	СВ	5-11	189	Jr.	HS	Linden, N.J./Barringer/Dodge City CC
19	Evan Staley	K	6-0	177	Fr.	HS	Romney, W.Va./Hampshire
20	Elijah Drummond	TE/FB	6-0	220	Fr.	HS	Bridgeport, W.Va./Bridgeport
20	Jacquez Adams	CB	5-10	166	Fr.	HS	Reisterstown, Md./Milford Academy
22	Jarrod Harper	S	6-0	210	r-Sr.	3vl	Frostburg, Md./Mountain Ridge
23	Jordan Adams	СВ	5-11	176	r-Fr.	RS	Reisterstown, Md./Franklin
23	Jashawn Banks	RB	5-10	206	Fr.	TR	Ashburn, Va./Broad Run/Fork Union
	Zayvion Lawson	RB	5-8	189	Fr.	HS	Lewisburg, W.Va./Greenbrier East
24	Maurice Fleming	СВ	5-11	203	r-Sr.	JC	Chicago, Ill./Currie Metropolitan/Iowa
25	Justin Crawford	RB	5-11	198	Jr.	JC	Columbus, Ga./Hardaway/Northwest Mississippi CC
26	Conner Watts	WR	5-10	206	Fr.	HS	Hurricane, W.Va./Hurricane
26	Deamonte Lindsay	S	6-2	197	r-Fr.	RS	Martinsburg, W.Va./Martinsburg
27	Chris Parry	WR	5-9	182	r-So.	SQ	Niles, Ohio/Niles
27	Sean Walters	LB	6-2	227	r-Sr.	2vl	Hollywood, Fla./Hallandale
28	Elijah Wellman	TE/FB	6-1	240	r-Jr.	2vl	Huntington, W.Va./Spring Valley
28	Jake Long	СВ	5-11	185	Fr.	HS	Columbus, Ohio/Hamilton Township
29	Sean Mahone	СВ	5-11	202	Fr.	HS	Liberty Township, Ohio/Lakota West
30	Druw Bowen	WR	6-2	217	Fr.	HS	Charleston, W.Va./George Washington
30	Justin Arndt	LB	5-11	214	r-Sr.	3vl	Martinsburg, W.Va./Martinsburg
31	Zach Sandwisch	LB	6-2	222	Fr.	HS	Woodville, Ohio/Central Catholic
32	Dante Bonamico	S	5-8	180	Fr.	HS	Bridgeport, W.Va./Bridgeport
32	Martell Pettaway	RB	5-10	203	Fr.	HS	Detroit, Mich./Martin Luther King
33	Brandan Rivers	S	6-0	185	r-So.	SQ	Hubbard, Ohio/Hubbard
34	Shea Campbell	LB	6-0	226	r-Fr.	RS	Morgantown, W.Va./Morgantown
35	Brady Watson	RB	5-7	204	r-Fr.	RS	Ridgeley, W.Va./Frankfort
36	Carter Walburn	LB	6-1	217	Fr.	HS	Martinsburg, W.Va./Martinsburg
37	Kevin Williams	CB	5-11	196	r-Fr.	RS	Pompano Beach, Fla./Blanche Ely
38	Shane Commodore	S	6-0	207	r-Jr.	SQ	Morgantown, W.Va./Morgantown
		-					J ,



2016 MOUNTAINEER ROSTER

No.	Name	Pos.	Ht.	Wt.	CI.	Exp.	Hometown/High School/Previous College
39	Mark Shaver	S	5-10	195	r-Jr.	RS	Huntington, W.Va./Huntington/Marshall
40	Mike Daniels	CB	5-10	205	Jr.	JC	Miami, Fla./South Dade/Globe Tech CC
41	Osman Kamara	S	6-0	197	Fr.	HS	Harrisburg, Pa./Bishop McDevitt
41	Alex Brooks	TE/FB	5-11	235	r-Jr.	SQ	Cleveland, Ohio/Mayfield
42	Logan Thimons	LB	6-1	235	Fr.	HS	Sarver, Pa./Freeport Area
43	Luke Williams	LB	6-0	222	Fr.	HS	Parkersburg, W.Va./Parkersburg South
43	R.C. Brunstetter	LS	6-3	235	r-So.	RS	Mocksville, N.C./Davie
44	Hodari Christian II	LB	6-0	225	r-Jr.	SQ	McKeesport, Pa./McKeesport
45	Adam Hensley	LB	6-2	225	Fr.	HS	Centerville, Ohio/Centerville
46	Reese Donahue	DL	6-4	260	Fr.	HS	Ona, W.Va./Cabell Midland
47	Michael Ferns	TE/FB	6-2	245	r-So.	RS	St. Clairsville, Ohio/Michigan
47	Jonah Campbell	LB	6-0	235	Fr.	HS	Morgantown, W.Va./Morgantown
48	Mike Molina	K	5-8	180	r-Jr.	SQ	Hurricane, W.Va./Hurricane
49	Darrien Howard	DL	6-1	300	Sr.	3vl	Dayton, Ohio/Chaminade-Julienne
50	Troy Lilly	LB	6-0	220	r-Fr.	RS	Beckley, W.Va./Woodrow Wilson
51	Kyle Poland	LS	6-1	230	Fr.	HS	Morgantown, W.Va./Morgantown
52	Max Chefren	LB	6-1	215	r-Fr.	RS	Parkersburg, W.Va./Parkersburg
52	Nick Meadows	LS	5-11	236	r-Jr.	SQ	Williamstown, W.Va./Williamstown
53	Colton McKivitz	OL	6-7	304	r-Fr.	RS	Jacobsburg, Ohio/Union Local
54	Ja'HShaun Seider	OL	6-3	287	r-Fr.	RS	Belle Glade, Fla./Glades Central
55	Yodny Cajuste	OL	6-5	304	r-So.	1vl	Miami, Fla./Miramar
56	Grant Lingafelter	OL	6-6	308	r-Jr.	1vl	Chagrin Falls, Ohio/Chagrin Falls
57	Adam Pankey	OL	6-5	316	r-Sr.	3vl	Hamilton, Ohio/Hamilton
59	Jonathan Szymczek	DL	6-2	215	Fr.	HS	Erie, Pa./Cathedral Prep
61	Zach Davis	OL	6-2	299	Fr.	HS	St. Mary's, W.Va./St. Mary's
62	Kyle Bosch	OL	6-5	304	r-Jr.	1vl	St. Charles, III./St. Francis/Michigan
63	Kyle Ayers	DL	5-11	301	Fr.	HS	Beckley, W.Va./Woodrow Wilson
65	Tyler Orlosky	OL	6-4	296	r-Sr.	3vl	Cleveland, Ohio/St. Edward
67	Alec Shriner	DL	6-4	300	r-Fr.	RS	Oviedo, Fla./Oviedo
68	Dontae Angus	OL	6-6	328	r-So.	SQ	Philadelphia, Pa./Martin Luther King
69	Brendan Willis	OL	6-3	282	r-Jr.	SQ	Centreville, Va./Centreville
70	D.J. Carozza	DL	5-11	305	r-Jr.	SQ	Parkersburg, W.Va./Parkersburg
70	Tony Matteo	OL	6-4	302	r-Sr.	2vl	Clinton, Ohio/Manchester
73	Josh Sills	OL	6-5	316	Fr.	HS	Byesville, Ohio/Meadowbrook
74	Sylvester Townes	OL	6-6	310	r-Sr.	SQ	Memphis, Tenn./Germantown/Coahoma CC
76	Chase Behrndt	DL	6-4	308	Fr.	HS	Wildwood, Mo./Lafayette
77	Marcell Lazard	OL	6-6	306	r-Jr.	1vl	Bloomfield, N.J./Bloomfield
78	Jacob Buccigossi	OL	6-3	294	Fr.	HS	Pittsburgh, Pa./North Hills
79	Matt Jones	OL	6-3	316	r-Fr.	RS	Hubbard, Ohio/Hubbard
80	Jonn Young	K/P	6-0	202	Fr.	HS	Advance, N.C./Davie
81	Trevon Wesco	TE/FB	6-4	261	r-So.	JC	Martinsburg, W.Va./Musselman/Lackawanna College
82	Devonte Mathis	WR	6-1	221	r-Sr.	2vl	Miami, Fla./Miramar
83	Seth Aungst	WR	6-2	200	Fr.	HS	Hollidaysburg, Pa./Hollidaysburgz
84	Matt Bezjak	TE/FB	6-5	245	Fr.	HS	Loveland, Ohio/Loveland
85	Ricky Rogers	WR	6-1	203	r-So.	SQ	Monroeville, Pa./Gateway
86	Nick Davisson	WR	5-9	148	Fr.	HS	Fairmont, W.Va./Fairmont Senior
87	Stone Wolfley	TE/FB	6-4	252	r-Fr.	RS	Morgantown, W.Va./Morgantown
88	Adam Shuler II	DL	6-4	267	r-Fr.	RS	Longwood, Fla./Lyman
89	Rob Dowdy	OL	6-5	296	r-Fr.	RS	Westerville, Ohio/Westerville South
90	Matt Vucelik	TE/FB	5-11	221	r-Fr.	RS	McMechen, W.Va./Bishop Donahue
91	Nate Green	TE/FB	6-4	257	Fr.	HS	Wellsburg, W.Va./Brooke
92	Jon Lewis	DL	6-3	270	r-Jr.	SQ	Morgantown, W.Va./University
93	John Groh	DL	6-2	240	r-Fr.	RS	Lebanon, Pa./Lebanon Catholic
95	Christian Brown	DL	6-2	305	r-Sr.	3vl	Fort Myers, Fla./Bridgeton
96	Jaleel Fields	DL	6-1	295	r-So.	SQ	Aliquippa, Pa./Aliquippa
97	Noble Nwachukwu	DL	6-2	275	r-Sr.	3vl	Wylie, Texas/Wylie
98	Jeffery Pooler	DL	6-2	284	Fr.	HS	Dayton, Ohio/Dunbar
99	Xavier Pegues	DL	6-2	280	r-Jr.	RS	Oxford, Miss./ Oxford/Itawamba CC





WEST VIRGINIA'S 20-YARD PLAYS IN 2016

57/TD	
	Gibson pass from Howard (YSU)
	Gibson pass from Howard (YSU)
	Shorts pass from Howard (Texas Tech) Gibson pass from Howard (Kansas State)
51	Gibson pass from Howard (BYU)
	Durante pass from Howard (Texas Tech)
	Jennings pass from Howard (Texas Tech)
	Gibson pass from Howard (Kansas State)
	Gibson pass from Howard (YSU)
	McKoy rush (Texas Tech)
	Shorts pass from Howard (TCU)
	Gibson pass from Howard (BYU)
	Gibson pass from Howard (BYU)
	Shorts pass from Howard (Kansas State)
	Durante pass from Howard (TCU)
	J. Crawford rush (Missouri
	Shorts pass from Howard (Missouri)
	Shell pass from Howard (TCU)
	Shorts pass from Howard (Texas Tech)
	Gibson pass from Howard (BYU)McKoy rush (TCU)
	White pass from Howard (Missouri)
24	Shorts pass from Howard (Missouri)
	White pass from Howard (TCU)
	Shell rush (Missouri)
	Shell pass from Howard (Missouri)
22	Shorts pass from Howard (YSU)
22	McKoy rush (YSU)
	Gibson pass from Howard (TCU)Shell rush (YSU)
	McKoy pass from Howard (YSU)
	Crawford rush (BYU)
21	McKoy rush (Texas Tech)
20	Howard rush (Missouri)
	Shell rush (Missouri)
20	Mathis pass from Howard (Missouri)
20	Shorts pass from Howard (YSU)
	Shorts pass from Howard (Trexas Tech) Howard rush (Texas Tech)
	White pass from Howard (Texas Tech)
	Shell rush (TCU)
DEFENSE	
54/TD	Douglas interception return (BYU)
37	Douglas interception return (TCU)
_	
SPECIAL TEAMS	
SPECIAL TEAMS 38/FG	Molina field goal (TCU)
38/FG	Aolina field goal (TCU) Lambert field goal (Kansas State)
38/FG	Gibson kickoff return (BYU)
38/FG	Gibson kickoff return (BYU)Gibson kickoff return (Missouri)
38/FG	Gibson kickoff return (BYU)Gibson kickoff return (Missouri)Molina field goal (Texas Tech)
38/FG	Gibson kickoff return (BYU)Gibson kickoff return (Missouri)Molina field goal (Texas Tech)Molina field goal (Missouri)
38/FG	Gibson kickoff return (BYU)Gibson kickoff return (Missouri)Molina field goal (Texas Tech)Molina field goal (Missouri)Molina field goal (YSU)
38/FG	Gibson kickoff return (BYU) Gibson kickoff return (Missouri) Molina field goal (Texas Tech) Molina field goal (Missouri) Molina field goal (YSU) Gibson kickoff return (TCU) Gibson kickoff return (Missouri)
38/FG	Gibson kickoff return (BYU) Gibson kickoff return (Missouri) Molina field goal (Texas Tech) Molina field goal (Missouri) Molina field goal (YSU) Gibson kickoff return (TCU) Gibson kickoff return (Missouri) Gibson kickoff return (BYU)
38/FG	Gibson kickoff return (BYU) Gibson kickoff return (Missouri) Molina field goal (Texas Tech) Molina field goal (Missouri) Molina field goal (YSU) Gibson kickoff return (TCU) Gibson kickoff return (Missouri) Gibson kickoff return (BYU) Molina field goal(Missouri)
38/FG	Gibson kickoff return (BYU) Gibson kickoff return (Missouri) Molina field goal (Texas Tech) Molina field goal (Missouri) Molina field goal (YSU) Gibson kickoff return (TCU) Gibson kickoff return (Missouri) Gibson kickoff return (BYU) Molina field goal(Missouri) Molina field goal (TCU)
38/FG	Gibson kickoff return (BYU) Gibson kickoff return (Missouri) Molina field goal (Texas Tech) Molina field goal (Missouri) Molina field goal (YSU) Gibson kickoff return (TCU) Gibson kickoff return (Missouri) Gibson kickoff return (BYU) Molina field goal (Missouri) Molina field goal (TCU) Gibson kickoff return (Texas Tech)
38/FG	Gibson kickoff return (BYU) Gibson kickoff return (Missouri) Molina field goal (Texas Tech) Molina field goal (Missouri) Molina field goal (YSU) Gibson kickoff return (TCU) Gibson kickoff return (Missouri) Gibson kickoff return (BYU) Molina field goal(Missouri) Molina field goal (TCU) Gibson kickoff return (Texas Tech) Gibson kickoff return (TCU)
38/FG	Gibson kickoff return (BYU) Gibson kickoff return (Missouri) Molina field goal (Texas Tech) Molina field goal (Missouri) Molina field goal (YSU) Gibson kickoff return (TCU) Gibson kickoff return (Missouri) Gibson kickoff return (BYU) Molina field goal(Missouri) Molina field goal (TCU) Gibson kickoff return (TCU) Molina field goal (Texas Tech) Gibson kickoff return (TCU) Molina field goal (Texas Tech)
38/FG	Gibson kickoff return (BYU) Gibson kickoff return (Missouri) Molina field goal (Texas Tech) Molina field goal (Missouri) Molina field goal (YSU) Gibson kickoff return (TCU) Gibson kickoff return (Missouri) Gibson kickoff return (BYU) Molina field goal(Missouri) Molina field goal (TCU) Gibson kickoff return (TCU) Gibson kickoff return (TCU) Molina field goal (Texas Tech) Molina field goal (Missouri) Molina field goal (Missouri)
38/FG	Gibson kickoff return (BYU) Gibson kickoff return (Missouri) Molina field goal (Texas Tech) Molina field goal (Missouri) Molina field goal (YSU) Gibson kickoff return (TCU) Gibson kickoff return (Missouri) Gibson kickoff return (BYU) Molina field goal(Missouri) Molina field goal (TCU) Gibson kickoff return (TCU) Molina field goal (Texas Tech) Gibson kickoff return (TCU) Molina field goal (Texas Tech)



WEST VIRGINIA OPPONENT'S 20-YARD PLAYS IN 2016

OFFENSE	
74/TD	Bailey pass from Davis (YSU)
74/10	
44/TD	Giles pass from Mahomes (Texas Tech)
49/10	Moore pass from Lock (Missouri)
	Burton pass from Ertz (Kansas State)
	Sadler pass from Mahomes (Texas Tech)
	Sadier pass from Mahomes (Texas Tech)
	Coutee pass from Mahomes (Texas Tech)
30	Kurtz pass from Hill (BYU)
29	Giles pass from Mahomes (Texas Tech)
	Hill rush (BYU)Williams pass from Hill (TCU)
21	Black pass from Lock (Missouri)
20	Heath pass from Ertz (Kansas State)
	Black pass from Lock (Missouri)
	Juergens pass from Hill (BYU)
23	Kurtz pass from Hill (BYU)
22	Collins pass from Lock (Missouri)
22	Scott pass from Davis (YSU)
	Zanders rush (Missouri)
	Scott pass from Davis (YSU)
21/TD	Juergens pass from Hill (BYU)
20	Ertz rush (Kansas State)
20	Giles pass from Mahomes (Texas Tech)
December	
DEFENSE 20	Pau'u interception return (BYU)
20	Pau'u interception return (BYU)
SPECIAL TEAMS	
SPECIAL TEAMS 58	Pringle kickoff return (Kansas State)
SPECIAL TEAMS 58	Pringle kickoff return (Kansas State) Aleva kickoff return (BYU)
SPECIAL TEAMS 58	Pringle kickoff return (Kansas State) Aleva kickoff return (BYU) Davis kickoff return (Texas Tech)
20	Pringle kickoff return (Kansas State)Aleva kickoff return (BYU)Davis kickoff return (Texas Tech)Hatfield field goal (Texas Tech)
20	Pringle kickoff return (Kansas State)Aleva kickoff return (BYU)Davis kickoff return (Texas Tech)Hatfield field goal (Texas Tech)Hadley kickoff return (BYU)
20	Pringle kickoff return (Kansas State) Aleva kickoff return (BYU) Davis kickoff return (Texas Tech) Hatfield field goal (Texas Tech) Hadley kickoff return (BYU) Towsend kickoff return (YSU)
\$PECIAL TEAMS 58	Pringle kickoff return (Kansas State)Aleva kickoff return (BYU)Davis kickoff return (Texas Tech)Hatfield field goal (Texas Tech)Hadley kickoff return (BYU)Towsend kickoff return (YSU)McCrane field goal (Kansas State)
\$PECIAL TEAMS 58	Pringle kickoff return (Kansas State) Aleva kickoff return (BYU) Davis kickoff return (Texas Tech) Hatfield field goal (Texas Tech) Hadley kickoff return (BYU) Towsend kickoff return (YSU) McCrane field goal (Kansas State) McCrane field goal (Kansas State)
20	Pringle kickoff return (Kansas State) Aleva kickoff return (BYU) Davis kickoff return (Texas Tech) Hatfield field goal (Texas Tech) Hadley kickoff return (BYU) Towsend kickoff return (YSU) McCrane field goal (Kansas State) Pringle kickoff return (Kansas State)
20	Pringle kickoff return (Kansas State) Aleva kickoff return (BYU) Davis kickoff return (Texas Tech) Hatfield field goal (Texas Tech) Hadley kickoff return (BYU) Towsend kickoff return (YSU) McCrane field goal (Kansas State) Pringle kickoff return (Kansas State) Gray kickoff return (TCU)
20	Pringle kickoff return (Kansas State) Aleva kickoff return (BYU) Davis kickoff return (Texas Tech) Hatfield field goal (Texas Tech) Hadley kickoff return (BYU) Towsend kickoff return (YSU) McCrane field goal (Kansas State) Pringle kickoff return (Kansas State)
20	Pringle kickoff return (Kansas State) Aleva kickoff return (BYU) Davis kickoff return (Texas Tech) Hatfield field goal (Texas Tech) Towsend kickoff return (PSU) McCrane field goal (Kansas State) McCrane field goal (Kansas State) Pringle kickoff return (Kansas State) Gray kickoff return (TCU) Hatfield field goal (TCU Gray kickoff return (TCU)
20	Pringle kickoff return (Kansas State) Aleva kickoff return (BYU) Davis kickoff return (Texas Tech) Hatfield field goal (Texas Tech) Towsend kickoff return (YSU) McCrane field goal (Kansas State) McCrane field goal (Kansas State) Pringle kickoff return (Kansas State) Gray kickoff return (TCU) Hatfield field goal (TCU Gray kickoff return (TCU) Townsend kickoff return (YSU)
20	Pringle kickoff return (Kansas State)
20	Pringle kickoff return (Kansas State)
20	Pringle kickoff return (Kansas State)
20	Pringle kickoff return (Kansas State) Aleva kickoff return (BYU) Davis kickoff return (Texas Tech) Hatfield field goal (Texas Tech) Towsend kickoff return (BYU) McCrane field goal (Kansas State) Pringle kickoff return (Kansas State) Pringle kickoff return (Kansas State) Gray kickoff return (TCU) Hatfield field goal (TCU Gray kickoff return (YSU) Townsend kickoff return (YSU) Almond field goal (Missouri) Bailey kickoff return (YSU) Ross kickoff return (Missouri)
20	Pringle kickoff return (Kansas State) Aleva kickoff return (BYU) Davis kickoff return (Texas Tech) Hatfield field goal (Texas Tech) Towsend kickoff return (BYU) McCrane field goal (Kansas State) Pringle kickoff return (Kansas State) Pringle kickoff return (Kansas State) Gray kickoff return (TCU) Hatfield field goal (TCU Gray kickoff return (YSU) Townsend kickoff return (YSU) Almond field goal (Missouri) Bailey kickoff return (YSU) Ross kickoff return (Missouri)
20	Pringle kickoff return (Kansas State) Aleva kickoff return (BYU) Davis kickoff return (Texas Tech) Hatfield field goal (Texas Tech) Towsend kickoff return (BYU) McCrane field goal (Kansas State) Pringle kickoff return (Kansas State) Pringle kickoff return (Kansas State) Gray kickoff return (TCU) Hatfield field goal (TCU Gray kickoff return (YSU) Townsend kickoff return (YSU) Almond field goal (BYU) Ross kickoff return (Missouri) Ross kickoff return (Missouri)
20	Pringle kickoff return (Kansas State) Aleva kickoff return (BYU) Davis kickoff return (Texas Tech) Hatfield field goal (Texas Tech) Towsend kickoff return (BYU) McCrane field goal (Kansas State) Pringle kickoff return (Kansas State) Pringle kickoff return (Kansas State) Gray kickoff return (TCU) Hatfield field goal (TCU Gray kickoff return (YSU) Townsend kickoff return (YSU) Almond field goal (Missouri) Bailey kickoff return (YSU) Ross kickoff return (Missouri)







WEST VIRGINIA'S 2016 SCORING DRIVES

Opponent	Plavs	Yds	Time	Result
Missouri	11	60	4:59	Molina 19 FG
Missouri	9	88	2:50	Shell 23 rush
Missouri	10	67	3:25	Molina 26 FG
Missouri	8	70	2:19	J. Crawford 1 rush
Missouri	12	67	4:41	Molina 21 FG
Missouri	9	60	3:21	Molina 33 FG
YSU	8	80	2:43	White 53 pass from Howard
YSU	6	86	2:09	Gibson 54 pass from Howard
YSU	9	86	3:05	Shorts 11 pass from Howard
YSU	14	65	4:42	Molina 32 FG
YSU	1	57	0:09	Gibson 57 pass from Howard
YSU	7	75	3:07	McKov 21 pass from Howard
BYU	13	88	5:38	Shell 6 rush
BYU	12	86	4:27	Shell 2 rush
BYU	0	0	0:00	Douglas 54 interception return
BYU	4	59	1:30	Howard 5 rush
BYU	12	99	4:18	Shorts 9 pass from Howard
Kansas State	9	55	3:36	Lambert 37 FG
Kansas State	8	73	3:08	Crawford 1 rush
Kansas State	9	57	2:07	Durante 7 pass from Howard
Texas Tech	9	91	2:59	Crawford 10 rush
Texas Tech	7	58	1:34	Molina 34 FG
Texas Tech	10	89	4:05	Crawford 5 pass from Howard
Texas Tech	7	72	1:56	Howard 8 rush
Texas Tech	11	70	4:00	Molina 22 FG
Texas Tech	8	83	2:58	Howard 1 rush
Texas Tech	3	32	1:21	Shell 14 rush
Texas Tech	10	75	5:57	Shell 3 rush
TCU	3	17	0:56	Shorts 10 pass from Howard
TCU	3	58	0:57	Gibson 22 pass from Howard
TCU	5	67	1:45	Jennings 11 pass from Howard
TCU	15	54	7:36	Molina 38 FG
TCU	11	67	5:17	While 16 pass from Howard
TCU	10	75	5:51	Molina 26 FG



WEST VIRGINIA OPPONENT'S 2016 SCORING DRIVES

Opponent	Plavs	Yds	Time	Result
Missouri	9	68	2:30	McCann 24 FG
Missouri	10	80	2:01	Black 8 pass from Lock
YSU	9	72	4:21	Ruiz 1 rush
YSU	3	80	1:17	Bailey 74 pass from Davis
YSU	9	57	3:18	Hosick 15 rush
BYU	12	78	6:33	Juergens 25 pass from Hill
BYU	5	55	1:39	Almond 22 FG
BYU	10	43	2:14	Almond 25 FG
BYU	8	57	4:08	Williams 7 rush
BYU	8	67	2:01	Williams 3 rush
BYU	9	79	2:01	Laulu-Pututau 18 pass form Hill
Kansas State	7	48	2:43	Ertz 2 rush
Kansas State	9	49	3:46	McCrane 37 FG
Kansas State	11	83	5:25	McCrane 31 FG
Kansas State	9	37	4:38	McCrane 22 FG
Texas Tech	9	74	2:59	Giles 44 pass from Mahomes
Texas Tech	10	51	4:56	Hatfield FG
Texas Tech	8	48	2:11	Giles 16 pass from Shimonek
TCU	11	62	5:22	Hatfield 30 FG
TCU	12	76	5:14	Austin 11 pass from Hill







TOP GAME PERFORMANCES										
WEST V 100-YA	/IRGINIA IRD RUSHER	S								
Date	Opponent	Player	Att.	Yards	Avg.	TD	Long			
10/22	TCU	R. Shell	24	117	4.9	0	20			
10/15	Texas Tech	R. Shell	21	104	5.0	2	14			
10/1	Kansas St.	J. Crawford	18	104	5.8	1	21			
9/3	Missouri	J. Crawford	21	101	4.8	1	29			
100-YARD RECEIVERS										
Date	Opponent	Player	Rec.	Yards	Avg.	TD	Long			
10/15	Texas Tech	D. Shorts	3	100	33.3	0	53			
10/1	Kansas St.	S. Gibson	3	104	34.7	0	52			
9/24	BYU	S. Gibson	4	144	36.0	0	51			
9/10	YSU	S. Gibson	6	171	28.5	2	57			
9/3	Missouri	D. Shorts	8	131	16.4	0	29			
300-74	RD PASSER	S								
Date	Opponent	-	Comp.	Att.	Yards	TD	Long			
9/15	TTU	S. Howard	21	31	318	1	53			
9/10	YSU	S. Howard	20	33	389	5	57			
9/24	BYU	S. Howard	31	40	332	1	51			
10 Ta	0.// 2 0									
10+ TAI										
	Opponent	Player	Solo				FL Sa			
9/10	YSU	R. Douglas	9	2	11	1 0	.5/0	0		

OPPON 100-y	ENT ARD RUSHER						
Date	Opponent	Player	Att.	Yards	Avg.	TD	Long
10/22	TĊŪ	K. Hicks	15	103	6.9	0	18
0/04	DVII	1 \\/:!!:	0.4	400	7.0	_	F.C

J. Williams 24 169 7.0 2 T. Hill 13 101 7.8 0 56 9/24 BYU 27

100-YARD RECEIVERS

 Rec.
 Yards
 Avg.
 TD
 Long

 8
 136
 17.0
 2
 44

 8
 104
 13.0
 0
 42
 Opponent Player
Texas Tech J. Giles Date 9/15 9/3 Missouri J. Moore 9/3 Missouri C. Black 6 102 17.0 1 26

300-YARD PASSERS

DateOpponentPlayer10/15Texas TechP. Mahomes
 Comp.
 Att.
 Yards
 TD
 Long

 28
 44
 305
 1
 44

10+ TACKLES

Date	Opponent	Player	Solo	Assist	Total	TFL	Sacks
10/22	TCU	T. Howard	10	1	11	0	0
10/15	Texas Tech	J. Johnson	8	2	10	0	0
10/1	Kansas St.	E. Lee	12	2	14	1/2	1/2
9/24	BYU	F. Warner	9	5	14	0.5/1	0
9/10	YSU	J. Smith	10	2	12	0	0
9/3	Missouri	M. Scherer	10	0	10	1/1	0

SPECIAL TEAMS TACKLES

Player	Total	UA/A	ко	Р	МО	YSU	BYU	KS	TT	TCU	osu	KU	TX	ОК	ISU	BU
Marvin Gross	6	4/2	5	1	0	1/1	0	1/0	0	2/1	0	0	0	0	0	0
Shane Commodore	4	2/2	4	0	0	0/1	1/0	0	0	1/1	0	0	0	0	0	0
David Long	4	3/1	3	1	1/0	0	0/1	0	1/0	1/0	0	0	0	0	0	0
Nana Kyeremeh	3	3/0	1	2	1/0	1/0	0	1/0	0	0	0	0	0	0	0	0
Elijah Battle	2	2/0	2	0	0	0	0	1/0	0	1/0	0	0	0	0	0	0
Rasul Douglas	2	1/1	2	0	0	0	0/1	0	0	1/0	0	0	0	0	0	0
Khairi Sharif	2	2/0	2	0	1/0	1/0	0	0	0	0	0	0	0	0	0	0
Jovanni Stewart	2	2/0	2	0	0	0	2/0	0	0	0	0	0	0	0	0	0
Elijah Wellman	2	1/1	0	2	0	1/0	0/1	0	0	0	0	0	0	0	0	0
Toyous Avery	1	1/0	0	1	1/0	0	0	0	0	0	0	0	0	0	0	0
Antonio Crawford	1	1/0	1	0	0	0	0	0	1/0	0	0	0	0	0	0	0
Shelton Gibson	1	1/0	1	0	0	1/0	0	0	0	0	0	0	0	0	0	0
Gary Jennings	1	1/0	1	0	0	0	0	0	1/0	0	0	0	0	0	0	0
Kennedy McKoy	1	0/1	0	1	0	0	0/1	0	0	0	0	0	0	0	0	0
Nick Meadows	1	1/0	0	1	0	0	0	0	1/0	0	0	0	0	0	0	0
Mike Molina	1	1/0	1	0	0	0	0	1/0	0	0	0	0	0	0	0	0





GAME 1: WEST VIRGINIA 26, MISSOURI 11

MORGANTOWN, W.Va. (Sept. 3, 2016) - West Virginia opened the 2016 season with a solid 26-11 victory the SEC's Missouri, in front of 60,125 fans at Milan Puskar Stadium.

A beautiful Labor Day Saturday, with an 81 degree temperature, provided the setting for the start of the 125th year of West Virginia football. Festivities for the day included the retirement of Bruce Bosley's No. 77, recognition of WVU's five Olympic medalists from the 2016 Rio games, including Gold medalist Ginny Thrasher and the wearing of a special helmet logo celebrating the 125th year.

The Mountaineers wasted little time in setting the tone for the game and sending the home folks away happy. Racking up 10 first-quarter points and the game's first 13 points, West Virginia grabbed the lead and never reliniquished it.

At the 5:41 mark of the first quarter, redshirt junior Mike Molina kicked the first field goal of his career, a 19-yarder that started the scoring for the season, giving WVU a 3-0 lead.

Before the end of the quarter, senior tailback Rushel Shell III finished off a nine-play 88-yard drive with a 23-yard run, giving WVU its first touchdown of 2016 and a 10-0 advantage.

In the second quarter, Molina added his second field goal, this time from 26 yards, to give West Virginia a 13-0 cushion. Missouri did strike before the half ended as Tucker McCann's 24-yard field goal finished off a nine-play, 68-yard drive and provided the Tigers their first points of the season.

Leading 13-3 at the half, West Virginia started the third quarter strong and essentially put the game away by outscoring the Tigers 10-0 in the quarter.

The opening possession of the third quarter saw the Mountaineers turn in an eight-play, 70-yard scoring drive, which was finished off by tailback Justin Crawford's first career touchdown from one-yard away.

Later in the quarter, Molina was good on his third field goal, as his 21-yarder ended a 67-yard drive and upped West Virginia's advantage to 23-3 heading into the fourth.

Missouri outscored the Mountaineers in the fourth quarter by scoring eight points in the game's final two minutes, but it was far too little and too late.

Molina struck for the fourth time at the 7:26 mark with his longest field goal, 33 yards, to up the WVU margin to 26-3. The Tigers scored their first touchdown of 2016 with 1:49 left, as quarterback Drew Lock found receiver Chris Black for an eight-yard scoring toss. Lock then connected with receiver J'Mon Moore for the two-point conversion to end the scoring at 26-11 in favor of the Mountaineers

WVU's Skyler Howard finished with 253 yards passing, while Crawford made the most of his debut with 101 yards rushing and one score, averaging 4.8 yards per carry. Shell added 90

yards rushing and one touchdown, giving the Mountaineers a strong one-two combination in the running game

Receiver Daikiel Shorts turned in the first 100-yard receiving game of his career, and was Howard's favorite target with eight receptions for 131 yards with a long catch of 29 yards.

The Mountaineer defense received eight tackles each from Antonio Crawford and Justin Arndt to pace the unit.

Lock totalled 280 yards passing for Missouri and the Tigers had two 100-yard receivers. Moore caught eight passes for 104 yards, while Black added 102 yards on six receptions. Leading the Tiger defense was Michael Scherer with 10 stops.

Final numbers showed West Virginia with 241 yards rushing and 253 passing to total 494 yards of offense. Missouri turned in 180 yards on the ground to go along with 282 passing for 462 yards of offense.

Seven Mountaineers earned their first career start in the game and a whopping 21 players saw action for the first time in a West Virginia Uniform.

The win broke a five-game losing streak for the Mountaineers against SEC teams and now puts them at 6-5 in their last 11 games versus the conference. West Virginia is now 25-25-1 all-time against the SEC.

The victory also evened WVU's all-time series record against Missouri at 3-3, and marked the 13th straight year that the Mountaineers have won their home opener at Milan Puskar Stadium. Head coach Dana Holgorsen has won six of those 13 straight and now stands at 6-0 all-time in home openers.

SCORING AND STATISTICAL SUMMARY

	1	2	3	4	Total
Missouri	0	3	0	8	11
West Virginia	10	3	10	3	26

1st WVU - Mike Molina 19 FG

WVU - Rushel Shell 23 rush (Molina kick)

2nd WVU - Molina 26 FG

MO - Tucker McCann 24 FG

3rd WVU - Justin Crawford 1 rush (Molina kick)

WVU - Molina 21 FG

4th WVU - Molina 33 FG

MO - Chris Black 8 pass from Drew Lock (J'Mon Moore pass from Lock)

	MO	WVU
First Downs	26	24
Rushes/Yards	47/180	48/241
Passing Yardage	282	253
Passes	24/53/0	23/37/2
Punts	8/314/38.4	5/227/45.4
Fumbles/Lost	1/1	1/1
Return Yardage	65	71
Penalties/Yards	6/51	4/45
Time of Possession	25:47	34:13

WVU RUSHING: J. Crawford 21-101, Shell III 16-90; WVU PASSING: Howard 23-35-1-253; WVU RECEIVING: Shorts Jr. 8-131; WVU TACKLES (TFL/QS): A. Crawford 10 (1/0); Arndt 8, (2/1); White 7 (1/0); WVU INTERCEPTIONS: None

MO RUSHING: Ross 18-67; Zanders 7-47; MO PASSING: Lock 23-51-0-280; MO RECEIVING: Moore 8-104, Black 6-102; MO TACKLES (TFL/QS): Scherer 10 (1/0), Newsom 8, Sherrils 7 (1/0); MO INTERCEPTIONS: Sherrils, Penton

#HailWV

Attendance - 60,125











GAME 2: WEST VIRGINIA 38. YOUNGSTOWN STATE 21

MORGANTOWN, W.Va. (Sept. 10, 2016) - West Virginia used five touchdown passes, including three of more than 50 yards to defeat Youngstown State, 38-21, at Milan Puskar Stadium.

Quarterback Skyler Howard threw all five touchdown passes, which tied his career-best, and his 389 yards passing were the second-best of his career. He finished the day with 20 completions and added 50 yards rushing.

Youngstown State played the Mountaineers to a draw in the first half. However, the 91 degree temperatures for the day could have taken a toll on the Penguins as the Mountaineers depth dominated YSU to the tune of 24-7 in the second half.

West Virginia struck first with 3:16 left in the first quarter on a 53-yard pass play from Howard to Ka'Raun White to end an 80-yard drive.

Youngstown State came back to score the next 14 points to take a 14-7 lead at the 10:13 mark of the second guarter.

The Penguins' first score came early in the second quarter on a one-yard run by Martin Ruiz, capping a 72-yard drive.

YSU took the lead on a Ricky Davis 74-yard touchdown pass to Alvin Bailey that finished off an 80-yard drive in just three plays.

The Youngstown State game plan was working at this point with a methodical approach and ball-control offense to keep the ball away from the Mountaineers.

To counter, West Virginia had to strike when it had its chances and the big play worked on this day for the home team.

A 54-yard touchdown pass from Howard to Shelton Gibson took care of the deficit with 3:15 left in the half.

The Mountaineers had a chance to take the lead into the locker room, but a last-second missed field goal by Mike Molina kept the gamed knotted at 14.

Third-quarter action saw the Mountaineers rack up 17 points to take a 31-14 advantage. West Virginia's first possession in the quarter provided a nine-play, 86-yard drive and ended on a Howard 11-yard pass to Daikiel Shorts Jr.

Leading 21-14, West Virginia scored on its next two possessions as Molina made good on a 32-yard field goal. That scoring drive covered 65 yards, and the Mountaineers were starting to tally big numbers on the offensive side of the ball as their depth continued to wear down the Penguins in the scorching heat.

Taking advantage of their scoring chances, WVU's last touchdown of the third was a 57-yard touchdown pass from Howard to Gibson as the duo connected on their second score in the game.

YSU's backup quarterback, Trent Hosick, entered the game in the fourth quarter and engineered a nine-play drive that ended on his 15-yard scoring run, cutting WVU's lead to 31-21 with 8:44 left to play.

The Mountaineers added a score with 3:18 left to play, when Howard went to the air one more time

and found true freshman tailback Kennedy McKoy for a 21-yard reception, the first TD of McKoy's WVU career.

Aside from Howard's numbers, tailback Rushel Shell III was strong with 84 yards rushing and a 5.2 average. Gibson turned in a career day with 171 yards receiving, followed by Shorts with 93 and White with 88 receiving yards. Defensive back Rasul Douglas led the defensive effort with 11 tackles, while Al-Rasheed Benton pulled in the first interception of his career.

For Youngstown State, Davis finished with 189 yards passing, and his top target was Bailey with three catches for 92 yards. Davis also led the Penguins in rushing with 62 yards and a 4.8 yards per carry average. Jameel Smith led the Youngstown State defense with 12 stops.

Final numbers showed West Virginia with 235 yards rushing and 389 passing to total 624 yards of total offense. Youngstown State's final numbers came in at 185 yards on the ground and 220 passing for 405 total yards.

The victory gave West Virginia a 2-0 record all-time against Youngstown State and upped the Mountaineers' record to 17-0 all-time against FCS teams and 6-0 vs. the FCS under head coach Dana Holgorsen.

SCORING AND STATISTICAL SUMMARY

		1	2	3	4	Total				
Young	stown State	0	14	0	7	21				
West Virginia		7	7	17	7	38				
1st	WVU - Ka'Raun \	White 53	oass from Sk	cyler Howard	d (Mike Mol	ina kick)				
2nd	YSU - Martin Rui	z 1 rush (Zak Kenned	y kick)						
	YSU - Alvin Baile	ey 74 pass from Ricky Davis (Kennedy kick)								
	WVU - Shelton G	ibson 54	pass from H	oward (Moli	na kick)					
3rd	WVU - Daikiel Shorts 11 pass from Howard (Molina kick))									
	WVU - Molina 32	FG .								
	WVU - Gibson 57 pass from Howard (Molina kick)									

th YSU - Trent Hosick 15 rush (Kennedy kick) WVU - Kennedy McCoy 21 pass from Howard (Molina kick)

		YSU	WVU
- [First Downs	21	30
- [Rushes/Yards	41/185	46/235
- [Passing Yardage	220	389
- [Passes	15/32/1	20/33/1
- [Punts	8/356/44.5	4/197/49.2
- [Fumbles/Lost	1/0	0/0
- [Return Yardage	130	68
1	Penalties/Yards	5/64	6/49
	Time of Possession	31:49	28:11

WVU RUSHING: Shell 16-84, Howard 8-50, Crawford 12-40; WVU PASSING: Howard 20-33-1-389; WVU RECEIVING: Gibson 6-171, Short 6-93, White 5-88; WVU TACKLES (TFL/QS): Douglas 11 (1/0), Benton 7, Harper 6; WVU INTERCEPTIONS: Benton.

YSU RUSHING: Davis 13-62, Ruiz 11-48, McCaster 12-41, Hosick 4-37; YSU PASSING: Davis 11-26-0-189; YSU RECEIVING: Bailey 3-92; YSU TACKLES (TFL/QS): Smith 12, Alexander 7, Dellovade 7; YSU INTERCEPTIONS: Thompson.

Attendance - 56,261





GAME 3: WEST VIRGINIA 35, BYU 32

LANDOVER, Md. (Sept. 24, 2016) - West Virginia and Brigham Young squared off in a neutral site game at the home of the Washington Redskins, and the Mountaineers came out a 35-32 winner at FedExField in Landover, Maryland.

The game did not disappoint in terms of excitement and big plays and came down to the final minute, as West Virginia turned in two big defensive plays in the fourth quarter to earn the victory.

With WVU leading, 35-32, Jeremy Tyler's interception with 4:15 left ended one Cougar threat. lowa transfer Maurice Fleming's interception at the two-yard line in the final minute ended the last BYU chance and sealed the victory for the Mountaineers.

To get the game started, West Virginia used a 5:38 drive to march 88 yards on 13 plays for a 7-0 lead, when tailback Rushel Shell III rushed in from six-yards away. The big play in the drive was a 35-yard pass play from quarterback Skyler Howard to junior receiver Shelton Gibson.

BYU answered on its first possession with a 6:33 drive that lasted 12 plays and covered 78 yards. The Cougars tied the game on a 25-yard pass from Taysom Hill to Mitch Juergens.

Only 2:44 remained in the opening quarter and each team only had the ball once, as long sustained drives consumed much of the quarter.

The Cougars grabbed their only lead of the game with 14:17 left in the half with a Rhett Almond 22-yard field goal. A 56-yard run by tailback Jamaal Williams set up the score.

West Virginia regained the lead for good as Shell's second touchdown in the game came at the 9:50 mark of the first half, when he powered in from the two-yard line to end an 86-yard drive.

Leading 14-10, WVU cornerback Rasul Douglas made Hill pay for an errant pass, returning the interception 54 yards for West Virginia's third score of the game with 2:23 left before halftime.

Brigham Young quickly moved the ball 43 yards and ended the half on Almond's 25-yard field goal to put its deficit at 21-13 heading into the locker room.

Much like West Virginia started the game with a long scoring drive, Brigham Young did the same to start the second half. A 4:08 drive ended with a seven-yard touchdown run by Williams to tighten the game at, 21-19, early in the third.

However, there was no panic on the West

Virginia sideline, and after the defense forced a BYU fumble, the Mountaineers stretched their lead to 28-19 on Howard's five-yard scoring run with 2:28 left in the third quarter.

West Virginia's offense went back to work in the fourth quarter and turned in an impressive 99-yard drive highlighted by a 32-yard connection from Howard to Gibson. A nine-yard scoring reception by receiver Daikiel Shorts Jr. gave the Mountaineers what seemed to be a comfortable 35-19 lead with 11:20 left in the game.

But Brigham Young would not go away, which set up late game excitement on the neutral field.

Hill brought the Cougars back to within 10, 35-

25, at the 9:09 mark, as he engineered a 67-yard drive that ended with a three-yard touchdown run by Williams.

After a West Virginia punt, Hill again had the Cougars on the move with a nine-play, 72 yard drive that ended with an 18-yard touchdown pass to Moroni Laulu-Pututau.

Only 4:15 was left, but WVU could not run out the clock, giving the ball back to BYU. Tyler's interception ended one Cougar drive, but when the Mountaineers fumbled on the BYU four-yard line with 2:36 left, the Cougars had one last chance. Needing only a field goal to tie, BYU moved the ball to the West Virginia 28-yard line, but Fleming's interception of Hill ended BYU's final threat.

West Virginia got big numbers from Gibson with 144 yards receiving, while Howard finished with 332 yards passing. The defensive effort came up with three total interceptions of Hill and was paced by Kyzir White with nine tackles.

Williams was an outstanding rusher for the Cougars as he finished with 169 yards (128 in the first half) and two scores. Not only did Hill pass for 241 yards, but he turned in another 101 yards rushing to join Williams in leading the BYU offense. Fred Warner collected 14 tackles for the Cougar defense.

Final numbers showed West Virginia with 149 yards on the ground and 332 through the air to total 481 yards of total offense. Brigham Young finished with 280 yards rushing and 241 passing for 521 total yards.

The Mountaineers won the turnover battle by a 4-2 count. The big play extended scoring drives of 99, 88, 86 and 59 yards, along with a 54-yard interception return. All those factors added up to improve West Virginia's record to 3-0 on the season and 1-0 all-time vs. BYU.

SCORING AND STATISTICAL SUMMARY

BYU		7	6	6	13	32					
West \	/irginia	7	14	7	7	3					
1st	WVU - Rushel Sh BYU - Mitch Juery				Rhett Almono	l kick)					
2nd	BYU - Almond 22	FG		.,							
	WVU - Shell 2 rush (Molina kick) WVU - Rasul Douglas 54 interception return (Molina kick)										
3rd	BYU - Almond 25 BYU - Jamaal Wi		ush (Hill pas	s failed)							
	WVU - Skyler Ho	ward 5 rus	shn (Molina	kick)							
4th	WVU - Daikiel Sh	orts Jr. 9	pass from H	loward (Mol	ina kick)						
	BYU - Williams 3	rush (Jue	rgens pass	failed)							
	BYU - Moroni Lau	ılu-Pututa	u 18 pass fi	om Hill (Aln	nond kick)						

	BYU	WVU
First Downs	27	26
Rushes/Yards	40/280	35/149
Passing Yardage	241	332
Passes	23/36/3	31/40/1
Punts	2/70/35.0	3/123/41.0
Fumbles/Lost	2/1	1/1
Return Yardage	141	175
Penalties/Yards	8/51	4/38
Time of Possession	30.44	29:16

WVU RUSHING: Crawford 9-86, Shell 11-35, Howard 11-27; WVU PASSING: Howard 31-40-1-332; WVU RECEIVING: Gibson 4-144, Durante 6-32, White 4-39; WVU TACKLES (TFL/QS): White 9 (1/0), Harper 8, Shuler 8; WVU INTERCEPTIONS: Douglas, Fleming, Tyler.

BYU RUSHING: Williams 24-169, Hill 13-101; BYU PASSING: Hill 23-35-3-241; BYU RECEIVING: Kurtz 6-78, Juergens 5-50, Pearson 4-55; BYU TACKLES (TFL/QS): Warner 15 (1/0), Nacua 6; BYU INTERCEPTIONS: Pau'u.

Attendance - 38,207

elviountaine





GAME 4: WEST VIRGINIA 17, KANSAS STATE 16

MORGANTOWN, W.Va. (Oct. 1, 2016) - West Virginia was looking for its first Big 12 victory over Kansas State in four tries and finally broke through in the fifth effort with a 17-16 win over the Wildcats in front of 61,701 on Homecoming at Milan Puskar Stadium

While the offense struggled in the first half, the West Virginia defense kept the Mountaineers in the game by holding Kansas State to three field goals on key possessions and keeping the Wildcats out of the end zone.

Kansas State's chance for the road win ended with 2:03 remaining, when Matthew McCrane missed a 43-yard field goal, enabling the Mountaineers to run out the clock.

After being shut out in the first half for the first time since 2013 and first time at home since 2005, the Mountaineers used a spark in the running game from Justin Crawford, who delivered several key runs. The passing attack was aided by clutch catches from junior receiver Shelton Gibson to keep drives alive and move the chains in big chunks of vards.

The Mountaineers had the first crack at scoring, but senior kicker Josh Lambert missed on 30-yard field goal attempt to end an early drive. The fourth game of the season marked the return of the former Lou Groza Award finalist after being suspended for the first three games of the season.

After Lambert's miss, Kansas State came up with the game's first turnover when WVU guarterback Skyler Howard's pass to receiver Ka'Raun White was bobbled and intercepted by KSU's Elijah Lee.

The Wildcats made the Mountaineers pay for the turnover with a seven-play, 48-yard drive that ended with a two-yard scoring run by quarterback Jesse Ertz.

Kansas State extended its lead to 10-0 at the 12:04 mark of the second quarter, when McCrane converted a 37-yard field goal attempt. The scoring drive covered nine plays and 46 yards.

West Virginia could not muster any scoring chances in the second quarter and fell behind 13-0 at the half when McCrane converted on a 31-yard field goal with 1:06 remaining. Ertz completed a pass of 37 yards and tailback Dalvin Warmack had a big 18-yard rush in the drive to set up the score.

Once again, the Mountaineer defense was able to keep the Wildcats out of the end zone on the 11-play scoring drive, which consumed more than 5:00 in the quarter. Trailing only 13-0 at the half was a plus for West Virginia, which was outgained 178-174, in total yards at the halfway point.

West Virginia got the ball first in the second half, and needed to put some points on the board. The offense delivered with a 55-yard drive and a 37-yard field goal by Lambert. Howard hit receiver Daikiel Shorts Jr. for a 31-yard pass play to move the chains on third down and keep the drive alive.

After Lambert's field goal, Kansas State struck again with a 58-yard kickoff return by Byron Pringle setting the Wildcat offense up in good field position. Ertz took care of the rest as he rushed for 25 of the 37 yards in the nine-play drive, leading to a 22-yard field goal by McCrane for a 16-3 Wildcat

advantage. However, once again, the Mountaineer defense kept KSU out of the end zone, which would be crucial heading into the final stanza.

Fourth quarter action belonged to West Virginia as the Mountaineers used two scoring drives and a big defensive stand to finally break through and defeat Kansas State.

The Mountaineers scored their first touchdown of the game with 13:41 left to play on Crawford's one-yard run. The score was set up by Howard's 52-yard completion to Gibson.

With Kansas State leading 16-10, the Mountaineer defense continued to keep the game close, coming up with an interceptions and a three-andout on the Wildcats' next two drives.

With the sellout crowd back in the game, Howard started the winning drive with 8:18 left to play. Nine snaps later, he found Jovon Durante for a seven-yard scoring toss to give the Mountaineers their first lead

Howard finished with 298 yards passing, Crawford added 104 rushing and Gibson 104 yards receiving to lead the WVU offense. Jarrod Harper paced thre defense with eight tackles.

KSU got 166 yards passing from Ertz followed by 61 receiving from Pringle and 53 from tailback Charles Jones. The Wildcat defense was led by Elijah Lee with eight tackles, one sack and one interception. McCrane hit his first three field goals, but could not convert on attempt number four.

Final totals showed West Virginia with 124 yards rushing and 298 passing to total 422 yards of offense. Kansas State finished with 120 yards on the ground and 166 through the air for 286 total yards.

West Virginia improved to 4-0 and won its Big 12 Conference opener for the first time since 2012. The victory broke an overall five-game losing streak to Kansas State.

SCORING AND STATISTICAL SUMMARY

	1	2	3	4	Total
Kansas State	7	6	3	0	16
West Virginia	0	0	3	14	17

1st KSU - Jesse Ertz 2 rush (Matthew McCrane kick)

2nd KSU - McCrane 37 FG KSU - McCrane 31 FG

WVU - Josh Lambert 37 FG 3rd

KSU - McCrane 22 FG WVU - Justin Crawford 1 rush (Mike Molina kick)

WVU - Jovon Durante 7 pass from Skyler Howard (Molina kick)

	KSU	WVU
First Downs	17	21
Rushes/Yards	42/120	35/124
Passing Yardage	166	298
Passes	10/30/1	24/41/1
Punts	5/207/41.4	4/160/40.0
Fumbles/Lost	1/0	1/1
Return Yardage	101	60
Penalties/Yards	6/25	6/60
Time of Possession	33:42	26:18

WVU RUSHING: Crawford 18-104, Shell 8-35; WVU PASSING: Howard 24-41-1-298; WVU RECEIVING: Durante 7-67, Shorts 5-72, Gibson 3-104; WVU TACKLES (TFL/QS): Harper 8, White 8 (1/1), Tyler 8 (1/0), Benton 6; WVU INTERCEPTIONS: Douglas

KSU RUSHING: Jones 16-53, Warmack 8-35; KSU PASSING: Ertz 10-30-1-166; KSU RECEIVING: Pringle 4-61, Heath 2-35; KSU TACKLES (TFL/QS): Lee 14 (1/1), Barnette 8; KSU INTERCEPTIONS: Lee.

Attendance - 61,701





SeanWALTERS

GAME 5: NO. 20/18 WEST VIRGINIA 48, TEXAS TECH 17

LUBBOCK, TEXAS. (Oct. 15, 2016) - West Virginia gained an important Big 12 road victory with a dominating 48-17 victory over Texas Tech at Jones AT&T Stadium.

Texas Tech entered the Big 12 matchup as the No. 1 passing team in the nation and No. 2 in total offense and scoring, but that was before the Red Raiders met West Virginia defensive coordinator Tony Gibson and his 3-3-5 defense.

The Mountaineer defense dominated the Red Raider offense, holding it to a season low in points, breaking its 50-point home scoring streak and limiting the Texas Tech rushing attack to just 34 yards.

Meanwhile, the Mountaineer offense clicked on many cylinders with a 100-yard receiver and rusher, the highest scoring output of the season and outgaining the Red Raiders by 271 yards.

Pregame hype predicted a high-scoring shootout between the two teams and first-quarter action did not do anything to dispel the thinking.

West Virginia got on the board at the 9:30 mark of the first quarter on tailback Justin Crawford's 10-yard run, ending an impressive 91-yard drive. A 53-yard pass from quarterback Skyler Howard to receiver Daikiel Shorts Jr. proved to be the big play in the drive.

After a missed WVU field goal, Texas Tech took advantage of the field position to complete a 74yard scoring drive, highlighted by a 44-yard touchdown pass from quarterback Patrick Mahomes to receiver Jonathan Giles. The scoring play tied the game at 7-7 with 1:51 left in the quarter.

However, West Virginia was left with enough time to take a 10-7 lead after one quarter on a 34-yard field goal by kicker Mike Molina. A 51-yard pass play from Howard to Jovon Durante changed the field position and put the Mountaineers in field goal range.

After the Texas Tech touchdown, the West Virginia defense started to assert itself on the nation's No. 1 passing team. The Mountaineers held the Red Raiders to just three points on their next six possessions and 51 plays before a late fourth-quarter touchdown by Tech.

While the Mountaineer defense was putting the clamps on the Red Raiders, the offense kept clicking. Fourteen more points in the second quarter gave West Virginia a 24-7 halftime lead.

Crawford turned in his second touchdown on a five-yard pass play with Howard. Once again a big 47-yard pass play from Howard to Gary Jennings

set up the score, which completed an 89-yard drive.

Then Howard got in on the scoring action just over two minutes later with an eight-yard run. Howard's 20-yard run and his 27-yard completion to Shorts were the big plays.

Texas Tech took the opening possession of the third quarter and came away with a 42-yard field goal by Clayton Hatfield to pull the Red Raiders within 14 points at 24-10.

However, the Mountaineers went on to score 17 straight points to put the game away.

Before the third quarter ended, Molina added a 22-yard field goal, before Howard engineered an eight-play, 83-yard drive early in the fourth and capped it off with a one-yard run for his second

score of the afternoon. Freshman running back Kennedy McKoy provided the rushing spark in the second half, coming up with 56 yards on the ground in the drive

The Mountaineers took advantage of a bad Tech snap on a punt to gain good field position, setting up a 14-yard touchdown run by Rushel Shell III.

The Red Raiders added a fourth guarter score. when backup quarterback Nic Shimonek hit Giles for a 16-yard touchdown reception.

In an effort to run out the fourth quarter clock, the Mountaineers turned in a 75-yard fourth quarter drive, which saw Shell add his second touchdown in the game. Between Shell and McKoy, WVU rushed the ball 10-straight times en-route to the end zone

Howard turned in more than 400 yards of total offense with 318 yards passing and 89 yards rushing. Shorts reached 100 yards receiving on just three catches, while Shell finished with 104 yards rushing, just ahead of McKoy's 99 rushing yards.

Defensively, five Mountaineers turned in five tackles each, and the unit accumulated four sacks, eight tackles for a loss of 60 yards and one interception

For Texas Tech, Mahomes finished with 305 yards passing, while Giles hauled in 136 yards receiving. The Red Raider defense was led by Jah'Shawn Johnson with 10 tackles.

Final totals showed West Virginia with 332 yards rushing and 318 passing for a balanced 650 yards of total offense. Texas Tech finished with 34 yards on the ground and 345 through the air for a final total of 379 yard of offense.

The win gave West Virginia its third straight victory over Texas Tech and raised its season record to 5-0 overall and 2-0 in Big 12 play. The Red Raiders fell to 3-3 overall and 1-2 in league play. Overall, the Mountaineers now lead the all-time series against the Red Raiders by a 4-2 count.

SCORING AND STATISTICAL SUMMARY

	1	2	3	4	Total
West Virginia	10	14	3	21	48
Texas Tech	7	0	3	7	17

1st WVU - Justin Crawford 10 rush (Mike Molina kick)

TTU - Jonathan Giles 44 pass from Patrick Mahomes (Clayton Hatfield kick)

WVU - Molina 34 FG

2nd WVU - Crawford 5 pass from Skyler Howard (Molina kick)

WVU - Howard 8 rush

3rd TTU - Hatfield 42 FG

WVU - Molina 22 FG

WVU - Howard 1 rush (Molina kick)

WVU - Rushel Shell III 14 rush (Molina kick)

TTU - Giles 16 pass from Nic Shimonek (Hatfield kick)

WVU - Shell III 3 rush (Molina kick)

	WVU	TTU
First Downs	28	21
Rushes/Yards	46/332	27/34
Passing Yardage	318	345
Passes	21/31/0	32/50/1
Punts	1/45/45.0	4/146/36.5
Fumbles/Lost	0/0	1/0
Return Yardage	29	92
Penalties/Yards	9/95	10/103
Time of Possession	29:38	30:22

WVU RUSHING: Shell 21-104, McKoy 4-99, Howard 12-89; WVU PASSING: Howard 21-31-0-318; WVU RECEIV-ING: Shorts 3-100, White 7-67, Durante 4-83; WVU TACKLES (TFL/QS): White 5, Tyler 5, Benton 5, Long 5 (1/0), Arndt 5: WVU INTERCEPTIONS: Walters.

TTU RUSHING: Ward 6-27, Felton 5-18; TTU PASSING: Mahomes 28-44-1-305; TTU RECEIVING: Giles 8-136,

#HailWV

TTU TACKLES (TFL/QS): Johnson 10, Brooks 7 (1/0); TTU INTERCEPTIONS: None.

Attendance - 54,111





				Overall	Conference		
Date	Opponent		Score	Record	Record	Time	Attend
Sep 3, 2016	MISSOURI	W	26-11	1- 0- 0	0- 0- 0	3:27	60125
Sep 10, 2016	YOUNGSTOWN STATE	W	38-21	2- 0- 0	0- 0- 0	3:38	56261
Sep 24, 2016	vs BYU	W	35-32	3- 0- 0	0- 0- 0	3:23	38207
* Oct. 1, 2016	KANSAS STATE	W	17-16	4- 0- 0	1- 0- 0	3:25	61701
* Oct 15, 2016	at Texas Tech	W	48-17	5- 0- 0	2- 0- 0	3:37	54111
* Oct 22, 2016	TCU	W	34-10	6- 0- 0	3- 0- 0	3:23	61780

^{*} indicates conference game

i			-LIKSI I	JOMN2		KUSHING	PASSING		IOIAL OFFENSE	Recurii	Iurn-
Opponent	Score	Total	Rush	Pass	Pen	Number-Yards	Comp-Att-Int	Yards	Plays-Yards	Yards	Overs
		/	/	/	/	/	/	/	/	/	/
MISSOURI	26-11	24/26	9/13	13/11	2/2	48-241 / 47-180	23-37- 2 / 24-53- 0	253/282	85-494 / 100-462	71/57	3/1
YOUNGSTOWN STATE	38-21	30/21	11/10	16/10	3/1	46-235 / 41-185	20-33- 1 / 15-32- 1	389/220	79-624 / 73-405	68/130	1/1
BYU	35-32	26/27	7/12	17/14	2/1	35-149 / 40-280	31-40- 1 / 23-36- 3	332/241	75-481 / 76-521	175/157	2/4
KANSAS STATE	17-16	21/17	6/7	15/8	0/2	35-124 / 42-120	24-41- 1 / 10-30- 1	298/166	76-422 / 72-286	52/101	2/1
Texas Tech	48-17	28/21	15/6	12/12	1/3	46-332 / 27-34	21-31- 0 / 32-50- 1	318/345	77-650 / 77-379	29/92	0/1
TCU	34-10	25/18	11/11	12/6	2/1	48-158 / 29-152	16-23- 0 / 18-31- 1	231/148	71-389 / 60-300	99/113	0/3
Totals	198-107	154/130	59/59	85/61	10/10	258-1239/226-951	135-205- 5/122-232- 7	1821/1402	463-3060/ 458-2353	494/650	8/11

Note: Game totals are displayed in the format TEAM/OPPONENT for each category

The Automated ScoreBook West Virginia Overall Team Statistics (as of Oct 23, 2016) All games

Team Statistics	WVU	OPP
SCORING	198	107
Points Per Game	33.0	17.8
Points Off Turnovers	31	10
FIRST DOWNS	154	130
Rushing	59	59
Passing	85	61
Penalty	10	10
RUSHING YARDAGE	1239	951
Yards gained rushing	1354	1093
Yards lost rushing	115	142
Rushing Attempts	258	226
Average Per Rush	4.8	4.2
Average Per Game	206.5	158.5
TDs Rushing	11	5
PASSING YARDAGE	1821	1402
Comp-Att-Int	135-205-5	122-232-7
Average Per Pass	8.9	6.0
Average Per Catch	13.5	11.5
Average Per Game	303.5	233.7
TDs Passing	12	7
TOTAL OFFENSE	3060	2353
Total Plays	463	458
Average Per Play	6.6	5.1
Average Per Game	510.0	392.2
KICK RETURNS: #-Yards	16-355	23-572
PUNT RETURNS: #-Yards	13-33	8-60
INT RETURNS: #-Yards	7-106	5-18
KICK RETURN AVERAGE	22.2	24.9
PUNT RETURN AVERAGE	2.5	7.5
INT RETURN AVERAGE	15.1	3.6
FUMBLES-LOST	3-3	8-4
PENALTIES-Yards	36-332	45-361
Average Per Game	55.3	60.2
PUNTS-Yards	22-968	33-1332
Average Per Punt	44.0	40.4
Net punt average	38.5	37.5
KICKOFFS-Yards	40-2349	24-1494
Average Per Kick	58.7	62.2
Net kick average	35.7	40.2
TIME OF POSSESSION/Game	30:13	29:47
3RD-DOWN Conversions	41/85	45/101
3rd-Down Pct	48%	45%
4TH-DOWN Conversions	4/6	3/8
4th-Down Pct	67%	38%
SACKS BY-Yards	12-101	9-66
MISC YARDS	0	0
TOUCHDOWNS SCORED	24	12
FIELD GOALS-ATTEMPTS	10-14	8-11
ON-SIDE KICKS	0-0	1-1
RED-ZONE SCORES	(27-31) 87%	(17-21) 81%
RED-ZONE TOUCHDOWNS	(17-31) 55%	(9-21) 43%
PAT-ATTEMPTS	(24-24) 100%	(9-9) 100%
ATTENDANCE	239867	54111
Games/Avg Per Game	4/59967	1/54111
Neutral Site Games		1/38207

Score by Quarters	1st	2nd	3rd	4th	ОТ	Total
West Virginia	48	45	50	55	0	198
Opponents	24	36	12	35	0	107

The Automated ScoreBook West Virginia Overall Individual Statistics (as of Oct 23, 2016) All games

Rushing	gp	att	gain	loss	net	avg	td	lg	avg/g
Shell III, Rushel	6	96	476	11	465	4.8	5	23	77.5
Crawford, Justin	6	68	384	13	371	5.5	3	29	61.8
Howard, Skyler	6	60	268	68	200	3.3	3	20	33.3
McKoy, Kennedy	6	15	176	0	176	11.7	0	38	29.3
Wellman, Elijah	6	8	29	3	26	3.2	0	11	4.3
Crest Jr., William	4	4	17	7	10	2.5	0	9	2.5
Durante, Jovon	6	1	4	0	4	4.0	0	4	0.7
Orlosky, Tyler	6	1	0	2	-2	-2.0	0	0	-0.3
TEAM	2	5	0	11	-11	-2.2	0	0	<u>-5.5</u>
Total	6	258	1354	115	1239	4.8	11	38	206.5
Opponents	6	226	1093	142	951	4.2	5	56	158.5
Passing	gp			p-att-ir	nt p	ct	yds	td	lg avg/g
Howard, Skyler	6	157.4	2 135	5-203-4	66	.5 1	821	12	57 303.5
Chugunov, Chris	1	-100.0	0 ()-2-1	0	.0	0	0	0.0
Total	6	154.9	1 135	5-205-5	65	.9 1	821	12	57 303.5
Opponents	6	107.2	7 122	2-232-7	52	.6 1	402	7	74 233.7
Receiving	gp	no.	yds	avg	td	lg	avg		
Shorts Jr., Daikiel	6	31	492	15.9	3	53	82		
White, Ka'Raun	6	27	303	11.2	2	53	50		
Gibson,Shelton	6	25	501	20.0	3	57	83		
Durante, Jovon	6	20	222	11.1	1	51	37	.0	
Shell III, Rushel	6	10	91	9.1	0	28	15	.2	
Crawford, Justin	6	9	50	5.6	1	17	8	.3	
Jennings, Gary	6	5	87	17.4	1	47	14	.5	
McKoy, Kennedy	6	3	32	10.7	1	21	5	.3	
Mathis, Devonte	6	2	33	16.5	0	20	5	.5	
Wellman, Elijah	6	2	8	4.0	0	4	1	.3	
Simms, Marcus	4	1	2	2.0	0	2	0	.5	
Total	6	135	1821	13.5	12	57	303	.5	
Opponents	6	122	1402	11.5	7	74	233	.7	
• •									

no.	yds	avg	td	lg
13	33	2.5	0	18
13	33	2.5	0	18
8	60	7.5	0	19
no.	yds	avg	td	lg
3	91	30.3	1	54
1	0	0.0	0	0
1	2	2.0	0	2
1	13	13.0	0	13
1	0	0.0	0	0
7	106	15.1	1	54
5	18	3.6	0	20
no.	yds	avg	td	lg
15	334	22.3	0	36
1	21	21.0	0	21
16	355	22.2	0	36
23	572	24.9	0	58
no.	yds	avg	td	lg
0	0	0.0	0	0
0	0	0.0	0	0
	13 8 no. 3 1 1 1 7 5 no. 15 1 16 23 no.	13 33 13 33 8 60 no. yds 3 91 1 0 1 2 1 13 1 0 7 106 5 18 no. yds 15 334 1 21 16 355 23 572 no. yds 0 0	13 33 2.5 13 33 2.5 8 60 7.5 10 yds avg 3 91 30.3 1 0 0.0 1 2 2.0 1 13 13.0 1 0 0.0 7 106 15.1 5 18 3.6 15 334 22.3 1 21 21.0 16 355 22.2 23 572 24.9 10 yds avg 0 0 0.0	13 33 2.5 0 13 33 2.5 0 8 60 7.5 0 no. yds avg td 3 91 30.3 1 1 0 0.0 0 1 2 2.0 0 1 13 13.0 0 1 0 0.0 0 7 106 15.1 1 5 18 3.6 0 no. yds avg td 15 334 22.3 0 1 21 21.0 0 16 355 22.2 0 23 572 24.9 0 no. yds avg td 0 0 0.0 0

The Automated ScoreBook West Virginia Overall Individual Statistics (as of Oct 23, 2016) All games

				PAT					
Scoring	td	fg	kick	rush	rcv	pass	dxp	saf	pts
Molina, Mike	-	9-12	24-24	-	-	-	-	-	51
Shell III, Rushel	5	-	-	-	-	-	-	-	30
Crawford, Justin	4	-	-	-	-	-	-	-	24
Howard, Skyler	3	-	-	-	-	-	-	-	18
Gibson, Shelton	3	-	-	-	-	-	-	-	18
Shorts Jr., Daikiel	3	-	-	-	-	-	-	-	18
White, Ka'Raun	2	-	-	-	-	-	-	-	12
McKoy, Kennedy	1	-	-	-	-	-	-	-	6
Durante, Jovon	1	-	-	-	-	-	-	-	6
Jennings, Gary	1	-	-	-	-	-	-	-	6
Douglas, Rasul	1	-	-	-	-	-	-	-	6
Lambert, Josh	-	1-2	-	-	-	-	-	-	3
Total	24	10-14	24-24	-	-	-	-	-	198
Opponents	12	8-11	9-9	-	1	1-3	-	-	107

Total Offense	g	plays	rush	pass	total	avg/g
Howard, Skyler	6	263	200	1821	2021	336.8
Shell III, Rushel	6	96	465	0	465	77.5
Crawford, Justin	6	68	371	0	371	61.8
McKoy, Kennedy	6	15	176	0	176	29.3
Wellman, Elijah	6	8	26	0	26	4.3
Crest Jr., William	4	4	10	0	10	2.5
Durante, Jovon	6	1	4	0	4	0.7
Orlosky, Tyler	6	1	-2	0	-2	-0.3
TEAM	2	5	-11	0	-11	-5.5
Total	6	463	1239	1821	3060	510.0
Opponents	6	458	951	1402	2353	392.2

Field Goals	fg	pct. 01-19	20-29	30-39	40-49	50-99	lg	<u>blk</u>
Molina, Mike	9-12	75.0 1-1	4-4	4-5	0-2	0-0	38	0
Lambert, Josh	1-2	50.0 0-0	0-0	1-2	0-0	0-0	37	0

FG Sequence	West Virginia	Opponents
Missouri	(19),(26),(21),(33)	(24),24,42
Youngstown State	30,(32)	-
BYU	-	(22),(25)
Kansas State	30,(37)	(37),(31),(22),43
Texas Tech	43,(34),(22)	(42)
TCU	47,(38),(26)	(30)

Punting	no.	yds	avg	lg	tb	fc	i20	50+	blk
Kinney, Billy	22	968	44.0	55	3	4	7	3	0
Total	22	968	44.0	55	3	4	7	3	0
Opponents	33	1332	40.4	59	3	2	11	6	0
Kickoffs	no.	yds	avg	tb	ob	retr	n r	net y	ydln
Kickoffs Molina, Mike			avg 59.2			retr	n r	net y	ydln
		2307				retr	<u>1 r</u>	net y	ydin
Molina, Mike	39 1	2307 42	59.2	14 0	2 0				ydln 29
Molina, Mike Lambert, Josh	39 1 40	2307 42	59.2 42.0 58.7	14 0 14	2 0 2		35	5.7	

Numbers in (parentheses) indicate field goal was made.

The Automated ScoreBook West Virginia Overall Individual Statistics (as of Oct 23, 2016) All games

All Purpose	g	rush	rcv	pr	kr	ir	total	avg/g
Gibson, Shelton	6	0	501	0	334	0	835	139.2
Shell III, Rushel	6	465	91	0	0	0	556	92.7
Shorts Jr., Daiki	6	0	492	0	0	0	492	82.0
Crawford, Justin	6	371	50	0	0	0	421	70.2
White, Ka'Raun	6	0	303	0	0	0	303	50.5
Durante, Jovon	6	4	222	0	0	0	226	37.7
McKoy, Kenned	6	176	32	0	0	0	208	34.7
Howard, Skyler	6	200	0	0	0	0	200	33.3
Jennings, Gary	6	0	87	33	21	0	141	23.5
Douglas, Rasul	6	0	0	0	0	91	91	15.2
Wellman, Elijah	6	26	8	0	0	0	34	5.7
Mathis, Devonte	6	0	33	0	0	0	33	5.5
Benton, Al-Rash	6	0	0	0	0	13	13	2.2
Crest Jr., Willia	4	10	0	0	0	0	10	2.5
Fleming, Mauric	6	0	0	0	0	2	2	0.3
Simms, Marcus	4	0	2	0	0	0	2	0.5
Orlosky, Tyler	6	-2	0	0	0	0	-2	-0.3
TEAM	2	-11	0	0	0	0	-11	-5.5
Total	6	1239	1821	33	355	106	3554	592.3
Opponents	6	951	1402	60	572	18	3003	500.5

The Automated ScoreBook West Virginia Overall Defensive Statistics (as of Oct 23, 2016) All games

			Tackles			Sacks	Pass defense			Fumbles	blkd			
##	Defensive Leaders	gp	ua	a	tot	tfl/yds	no-yds	int-yds	brup	qbh	rcv-yds	ff	kick	saf
30	Arndt, Justin	6	21	13	34	4.0-25	2.0-21							
8D	White, Kyzir	6	28	5	33	3.0-11	1.0-8		2					
3D	Benton, Al-Rasheed	6	20	12	32			1-13		2				
13	Douglas, Rasul	6	23	9	32	2.0-12	1.0-11	3-91	4					
22	Harper, Jarrod	6	22	9	31				1					
2D	Tyler, Jeremy	6	23	5	28	1.0-3		1-0	5			1		
49	Howard, Darrien	6	15	8	23	4.0-27	2.0-25					1		
1E	Long, David	6	13	5	18	2.5-12	1.0-5			1				
1D	Crawford, Antonio	5	17	1	18	2.0-6			5					
24	Fleming, Maurice	6	14	2	16			1-2	4			1		
95	Brown, Christian	6	10	6	16	3.0-9	1.0-5		1		1-0			
97	Nwachukwu, Noble	6	15	1	16	5.0-22	3.0-17		1	1				
88	Shuler II, Adam	6	8	8	16							1		
27	Walters, Sean	6	7	2	9	2.0-12	1.0-9	1-0						
19	Battle, Elijah	4	8	1	9	0.5-1								
14	Kyeremeh, Nana	6	6	3	9				1		1-0			
18	Gross Jr., Marvin	6	5	4	9	1.0-6						1		
7D	Sharif, Khairi	6	6		6						1-0			
1B	Avery, Toyous	4	5		5				2					
5D	Preston, Xavier	5	3	1	4					1				
92	Lewis, Jon	6	3	1	4									
38	Commodore, Shane	6	2	2	4						1-0	1		
46	Donahue, Reese	5	3		3									
28	Wellman, Elijah	6	1	1	2									
44	Christian II, Hodari	4	2		2									
9D	Stewart, Jovanni	5	2		2									
5	Durante, Jovon	6	2		2									
52	Meadows, Nick	6	1		1									
62	Bosch, Kyle	6	1		1									
12	Jennings, Gary	6	1		1									
4	McKoy, Kennedy	6		1	1									
31	Sandwisch, Zach	1	1		1									
48	Molina, Mike	6	1		1									
1	Gibson, Shelton	6	1		1									
	Total	6	290	100	390	30-146	12-101	7-106	26	5	4-0	6		
	Opponents	6	335	80	415	27-97	9-66	5-18	15	10	3-0	1		

The Automated ScoreBook West Virginia Individual Season/Career Statistics (as of Oct 23, 2016) All games

	SEASON		CARE	EER	
Rushing	gp att gain loss net a	ivg td lg avg/g	gp att g	ain loss net	avg td lg avg/g
Shell III, Rushel		4.8 5 23 77.5		047 86 1961	4.5 20 54 63.3
Crawford, Justin		5.5 3 29 61.8		384 13 371	5.5 3 29 61.8
Howard, Skyler		3.3 3 20 33.3		166 324 842	3.5 9 50 36.6
McKoy, Kennedy	6 15 176 0 176 1			176 0 176	11.7 0 38 29.3
Wellman, Elijah	6 8 29 3 26 3	3.2 0 11 4.3	31 24 1	111 8 103	4.3 1 17 3.3
Crest Jr., William	4 4 17 7 10 2	2.5 0 9 2.5	16 29 1	175 31 144	5.0 2 28 9.0
Durante, Jovon		4.0 0 4 0.7	18 1	4 0 4	4.0 0 4 0.2
Orlosky, Tyler	6 1 0 2 -2 -2		43 1	0 2 -2	-2.0 0 0 0.0
TEAM		2.2 0 0 -5.5			
Total		4.8 11 38 206.5			
Opponents	6 226 1093 142 951	4.2 5 56 158.5			
Passing	gp effic comp-att-int pct	yds td lg avg/g		comp-att-int pct	
Howard, Skyler	6 157.42 135-203-4 66.5	1821 12 57 303.5		412-716-18 57.5	5795 46 70 252.0
Chugunov, Chris	1 -100.00 0-2-1 0.0	0 0 0 0.0	1 -100.00	0-2-1 0.0	0 0 0 0.0
Total	6 154.91 135-205-5 65.9	1821 12 57 303.5			
Opponents	6 107.27 122-232-7 52.6	1402 7 74 233.7			
Receiving Shorts Jr., Daikiel	gp no. yds avg td 6 31 492 15.9 3	lg avg/g 53 82.0		yds avg td 361 12.8 12	lg avg/g 53 42.3
White, Ka'Raun		53 82.0		578 13.8 2	53 42.3
Gibson, Shelton		57 83.5		148 21.9 12	70 46.7
Durante, Jovon		51 37.0		500 13.6 6	57 33.3
Shell III, Rushel		28 15.2		332 7.1 0	28 10.7
Crawford, Justin		17 8.3		50 5.6 1	17 8.3
Jennings, Gary		47 14.5		203 16.9 2	64 10.7
McKoy, Kennedy		21 5.3	6 3	32 10.7 1	21 5.3
Mathis, Devonte		20 5.5	32 15 1	162 10.8 0	20 5.1
Wellman, Elijah	6 2 8 4.0 0	4 1.3	31 11	35 3.2 3	10 1.1
Simms, Marcus	4 1 2 2.0 0	2 0.5	4 1	2 2.0 0	2 0.5
Total	6 135 1821 13.5 12	57 303.5			
Opponents	6 122 1402 11.5 7	74 233.7			
Total Offense		avg/g	g plays rush		avg/g
Howard, Skyler		336.8	23 955 842		288.6
Shell III, Rushel	6 96 465 0 465	77.5	31 433 1961		63.3
Crawford, Justin	6 68 371 0 371	61.8	6 68 371		61.8
McKoy, Kennedy	6 15 176 0 176	29.3	6 15 176		29.3
Wellman, Elijah	6 8 26 0 26	4.3	31 24 103		3.3
Crest Jr., William Durante, Jovon	4 4 10 0 10 6 1 4 0 4	2.5 0.7	16 58 144 18 1 4		17.2 0.2
Orlosky, Tyler	6 1 -2 0 -2	-0.3	18 1 4 43 1 -2		0.2
TEAM	2 5 -11 0 -11	-5.5	43 I -Z	. 0 -2	0.0
Total		<u>-5.5</u> 510.0			
Opponents	6 458 951 1402 2353				
		I		DAT	
Scoring	td fg kick rush rcv	nass dyn saf nts	td fg kick	PAT rush rcv pass	dxp saf pts
Scoring Molina, Mike	td fg kick rush rcv - 9-12 24-24	oass dxp saf pts 51	td fg kick - 9-12 26-20		dxp saf pts 53
Shell III, Rushel	5	30	20		120
Crawford, Justin	4 -	24	4		24
Gibson, Shelton	3	18	13		78
Shorts Jr., Daikiel	3	18	12		72
Howard, Skyler	3	18	9		54
White, Ka'Raun	2	12	2		12
McKoy, Kennedy	1 -	6	1		6
Douglas, Rasul	1 -	6	1		6
Durante, Jovon	1 -	6	6		36
Jennings, Gary	1	6	2		12
Lambert, Josh	- 1-2	3	- 69-92 133-13	35	340
Total	24 10-14 24-24	198			
Opponents	12 8-11 9-9 - 1	1-3 - 107			
		-			

The Automated ScoreBook West Virginia Individual Season/Career Statistics (as of Oct 23, 2016) All games

			SEA	SON							CARE	ER					
Punt Returns		no.	yds	avg	td	lg			no.	yds	avg	td	lg				
Jennings, Gary		13		2.5		18			26	102	3.9	0	21				
Total		13		2.5		18											
Opponents		8	60	7.5	0	19											
Kick Returns		no.	yds		td	lg			no.	yds	avg	td	lg				
Gibson,Shelton		15				36			39	945	24.2	1	100				
Jennings, Gary		1	21	21.0		<u>21</u>			6	138	23.0	0	35				
Total		16		22.2		36											
Opponents		23	572	24.9	0	58											
Interceptions		no.	yds		td	lg			no.	yds	avg	td	lg				
Douglas, Rasul		3		30.3		54			4	91	22.8	1	54				
Benton, Al-Rashee	d	1		13.0		13			1	13	13.0	0	13				
Walters, Sean		1			0	0			1	0	0.0	0	0				
Tyler, Jeremy		1			0	0			2	16	8.0	0	16				
Fleming, Maurice		1			0	2			1	2	2.0	0	2				
Total		7				54											
Opponents		5	18	3.6	0	20											
Fumble Returns		no.	yds	avg	td	lg			no.	yds	avg	td	lg				
Total		0		0.0	0	0											
Opponents		0	0	0.0	0	0											
All Purpose	g	rush	rcv	pr	kr	ir	total	avg/g	g	rush	rcv		pr	kr	ir	total	avg/g
Gibson, Shelton	6	0	501	0	334	0	835	139.2	31	0	1448		0	945	0	2393	77.2
Shell III, Rushel	6	465	91	0	0	0	556	92.7	31	1961	332		3	61	0	2357	76.0
Shorts Jr., Daikie	6	0	492	0	0	0	492	82.0	44	0	1861		0	0	0	1861	42.3
Crawford, Justin	6	371	50	0	0	0	421	70.2	6	371	50		0	0	0	421	70.2
White, Ka'Raun	6	0	303	0	0	0	303	50.5	15	0	578		0	0	0	578	38.5
Durante, Jovon	6	4	222	0	0	0	226	37.7	18	4	600		14	316	0	934	51.9
McKoy, Kennedy	6	176	32	0	0	0	208	34.7	6	176	32		0	0	0	208	34.7
Howard, Skyler	6	200	0	0	0	0	200	33.3	23	842	0		0	0	0	842	36.6
Jennings, Gary	6	0	87	33	21	0	141	23.5	19	0	203	1	02	138	0	443	23.3
Douglas, Rasul	6	0	0	0	0	91	91	15.2	17	0	0		0	0	91	91	5.4
Wellman, Elijah	6	26	8	0	0	0	34	5.7	31	103	35		0	0	0	138	4.5
Mathis, Devonte	6	0	33	0	0	0	33	5.5	32	0	162		0	0	0	162	5.1
Benton, Al-Rashe	6	0	0	0	0	13	13	2.2	32	0	0		0	0	13	13	0.4
Crest Jr., William	4	10	0	0	0	0	10	2.5	16	144	29		0	0	0	173	10.8
Fleming, Maurice	6	0	0	0	0	2	2	0.3	6	0	0		0	0	2	2	0.3
Simms, Marcus	4	0	2	0	0	0	2	0.5	4	0	2		0	0	0	2	0.5
Orlosky, Tyler	6	-2	0	0	0	0	-2	-0.3	43	-2	0		0	0	0	-2	0.0
TEAM	2	-11	0	0	0	0	-11	-5.5									
Total	6	1239	1821	33	355	106	3554										
Opponents	6	951	1402	60	572	18	3003	500.5									
Field Goals		a	tt goo			kd			 att	good	long	bl	<u>lkd</u>				
Molina, Mike		1	2		38	0			12	9	38		0				
Lambert, Josh			2	1 3	37	0			92	69	55		6				
Total			4 1		38	0											
Opponents		1	1	8 4	42	0											
Punting				no.			g blk		 no.	yds		lg l	<u>blk</u>				
Kinney, Billy				22	968 4	14.0 5			 22	968	44.0 !	55	0				
Total				22													
Opponents				33	1332	10.4 5	9 0										

The Automated ScoreBook West Virginia Individual Season/Career Statistics (as of Oct 23, 2016) All games

SEASON CAREER

Kickoffs	no.	yds	avg	tb	ob	no.	yds	avg	tb	ob
Molina, Mike	39	2307	59.2	14	2	47	2817	59.9	17	2
Lambert, Josh	1	42	42.0	0	0	3	128	42.7	0	0
Total	40	2349	58.7	14	2					
Opponents	24	1494	62.2	7	1					

##	Defensive Leaders	gp	ua		total	tfl	sack	int p	bu	fr	ff	blk	gp	ua	a	total	tfl	sack	int p	bu	fr	ff blk
30	Arndt, Justin	6	21	13	34	4.0	2.0						41	38	23	61	4.0	2.0			1	1 .
8D	White, Kyzir	6	28	5	33	3.0	1.0		2				6	28	5	33	3.0	1.0		2 5		
13	Douglas, Rasul	6	23	9	32	2.0	1.0	3	4				17	29	11	40	2.0	1.0	4	5		1 .
3D	Benton, Al-Rasheed	6	20	12	32	0.0		1					32	37	22	59	4.0		1			
22	Harper, Jarrod	6	22	9	31	0.0			1				44	66	24	90	4.0	1.0		5	1	1 1
2D	Tyler, Jeremy	6	23	5	28	1.0		1	5		1		39	61	13	74	4.0		2	8	1	3 .
49	Howard, Darrien	6	15	8	23	4.0	2.0				1		31	34	15	49	7.5	3.0		1		1 .
1E	Long, David	6	13	5	18	2.5	1.0						6	13	5	18	2.5	1.0				
1D	Crawford, Antonio	5	17	1	18	2.0			5				5	17	1	18	2.0			5		
97	Nwachukwu, Noble	6	15	1	16	5.0	3.0		1				41	77	25	102	27.0	14.5		6		2 .
24	Fleming, Maurice	6	14	2	16	0.0		1	4		1		6	14	2	16	0.0		1	4		1 .
95	Brown, Christian	6	10	6	16	3.0	1.0		1	1			46	56	28	84	9.5	3.0		2	1	1 .
88	Shuler II, Adam	6	8	8	16	0.0					1		6	8	8	16	0.0					1 .
27	Walters, Sean	6	7	2	9	2.0	1.0	1					36	26	5	31	3.0	2.0	1			
14	Kyeremeh, Nana	6	6	3	9	0.0			1	1			36	33	13	46	0.5		1	4	2	1 .
18	Gross Jr., Marvin	6	5	4	9	1.0					1		30	24	14	38	2.5					1 .
19	Battle, Elijah	4	8	1	9	0.5							4	8	1	9	0.5					
7D	Sharif, Khairi	6	6		6	0.0				1			6	6		6	0.0				1	
1B	Avery, Toyous	4	5		5	0.0			2				4	5		5	0.0			2		
92	Lewis, Jon	6	3	1	4	0.0							20	6	6	12	0.0					
38	Commodore, Shane	6	2	2	4	0.0				1	1		12	3	4	7	0.0				1	1 .
5D	Preston, Xavier	5	3	1	4	0.0							27	14	10	24	3.0					
46	Donahue, Reese	5	3		3	0.0							5	3		3	0.0					
5	Durante, Jovon	6	2		2	0.0							18	2		2	0.0					
44	Christian II, Hodari	4	2		2	0.0							13	5		5	0.0					1 .
28	Wellman, Elijah	6	1	1	2	0.0							31	1	1	2	0.0					
9D	Stewart, Jovanni	5	2		2	0.0							5	2		2	0.0					
1	Gibson, Shelton	6	1		1	0.0							31	12	3	15	0.0					1 .
4	McKoy, Kennedy	6		1	1	0.0							6		1	1	0.0					
48	Molina, Mike	6	1		1	0.0							11	2		2	0.0					
62	Bosch, Kyle	6	1		1	0.0							19	1		1	0.0					
31	Sandwisch, Zach	1	1		1	0.0							1	1		1	0.0					
52	Meadows, Nick	6	1		1	0.0							9	1		1	0.0					
12		6	1		1	0.0							19	1		1	0.0					
	Total	6	290	100	390	30	12	7	26	4	6											
	Opponents	6	335	80	415	27	9	5	15	3	1											

The Automated ScoreBook West Virginia Team Game-by-Game (as of Oct 23, 2016) All games

TEAM STATISTICS

			Rushin	g		ı	Receivir	ng		Pas	ssing			Kic	k Retu	urns		Pui	nt Reti	urns		tot
Date	Opponent	no.	yds	td	Ig	no.	yds	td	lg	cmp-att-int	yds	td	Ig	no.	yds	td	Ig	no.	yds	td	Ig	off
Sep 3	MISSOURI	48	241	2	29	23	253	0	29	23-37-2	253	0	29	2	64	0	34	4	7	0	8	494
Sep 10	YOUNGSTOWN STATE	46	235	0	22	20	389	5	57	20-33-1	389	5	57	2	38	0	21	2	17	0	18	624
Sep 24	vs BYU	35	149	3	21	31	332	1	51	31-40-1	332	1	51	6	119	0	36	0	0	0	0	481
Oct. 1	KANSAS STATE	35	124	1	21	24	298	1	52	24-41-1	298	1	52	3	56	0	19	3	-4	0	4	422
Oct 15	at Texas Tech	46	332	5	38	21	318	1	53	21-31-0	318	1	53	1	25	0	25	2	4	0	3	650
Oct 22	TCU	48	158	0	26	16	231	4	36	16-23-0	231	4	36	2	53	0	31	2	9	0	9	389
West Virg	inia	258	1239	11	38	135	1821	12	57	135-205-5	1821	12	57	16	355	0	36	13	33	0	18	3060
		226	951	5	56	122	1402	7	74	122-232-7	1402	7	74	23	572	0	58	8	60	0	19	2353

Games: 6 • Avg/rush: 4.8 • Avg/catch: 13.5 • Pass effic: 154.91 • KR avg: 22.2 • PR avg: 2.5 • All purpose avg/game: 592.3 • Total offense avg/gm: 510.0

			Ta	ckles		Sacks	Fun	nble	Pass I	Defens	e	blkd	PAT A	Attempt	S		off	
Date	Opponent	ua	a	total	tfl-yds	no-yds	ff	fr-yds	int-yds	qbh	brup	kick	kick	rush	rcv	saf	t/o	pts
Sep 3	MISSOURI	65	10	75	3.0-13	1.0-9	1	1-0	0-0	0	6	0	2-2	0	0	0	3	26
Sep 10	YOUNGSTOWN STATE	52	10	62	4.0-8	0.0-0	0	0-0	1-13	1	6	0	5-5	0	0	0	0	38
Sep 24	vs BYU	38	42	80	2.0-7	1.0-6	2	1-0	3-56	1	4	0	5-5	0	0	0	14	35
Oct. 1	KANSAS STATE	45	16	61	8.0-37	3.0-22	0	0-0	1-0	1	2	0	2-2	0	0	0	0	17
Oct 15	at Texas Tech	48	12	60	8.0-60	4.0-47	1	0-0	1-0	2	3	0	6-6	0	0	0	7	48
Oct 22	TCU	42	10	52	5.0-21	3.0-17	2	2-0	1-37	0	5	0	4-4	0	0	0	7	34
West Vi	rginia	290	100	390	30.0-146	12.0-101	6	4-0	7-106	5	26	0	24-24	0	0	0	31	198
		335	80	415	27.0-97	9.0-66	1	3-0	5-18	10	15	0	9-9	0	1	0	10	107

					Pun	iting					Field	Goals			Ki	ckoffs		
Date	Opponent	no.	yds	avg	long	blkd	tb	fc	50+	i20	md-att	long bl	lkd	no.	yds	avg	tb	ob
Sep 3	MISSOURI	5	227	45.4	53	0	2	1	1	1	4-4	33	0	7	435	62.1	4	0
Sep 10	YOUNGSTOWN STATE	4	197	49.2	55	0	1	0	2	1	1-2	32	0	7	441	63.0	3	0
Sep 24	vs BYU	3	123	41.0	46	0	0	1	0	1	0-0	0	0	6	320	53.3	0	1
Oct. 1	KANSAS STATE	4	160	40.0	46	0	0	1	0	2	1-2	37	0	4	210	52.5	0	0
Oct 15	at Texas Tech	1	45	45.0	45	0	0	0	0	0	2-3	34	0	9	521	57.9	5	1
Oct 22	TCU	5	216	43.2	47	0	0	1	0	2	2-3	38	0	7	422	60.3	2	0
West Vi	rginia	22	968	44.0	55	0	3	4	3	7	10-14	38	0	40	2349	58.7	14	2
	-	33	1332	40.4	59	0	3	2	6	11	8-11	42	0	24	1494	62.2	7	1

The Automated ScoreBook West Virginia Opponent Game-by-Game (as of Oct 23, 2016) All games

OPPONENT STATISTICS

			Rushin	g		ı	Receivir	ng		Pas	ssing			Kic	k Retu	urns		Pui	nt Reti	urns		tot
Date	Opponent	no.	yds	td	lg	no.	yds	td	Ig	cmp-att-int	yds	td	Ig	no.	yds	td	Ig	no.	yds	td	Ig	off
Sep 3	MISSOURI	47	180	0	21	24	282	1	42	24-53-0	282	1	42	3	59	0	23	1	2	0	2	462
Sep 10	YOUNGSTOWN STATE	41	185	2	16	15	220	1	74	15-32-1	220	1	74	4	107	0	39	2	21	0	19	405
Sep 24	vs BYU	40	280	2	56	23	241	2	29	23-36-3	241	2	29	5	121	0	50	1	16	0	16	521
Oct. 1	KANSAS STATE	42	120	1	20	10	166	0	37	10-30-1	166	0	37	3	101	0	58	1	0	0	0	286
Oct 15	at Texas Tech	27	34	0	10	32	345	2	44	32-50-1	345	2	44	3	73	0	46	1	19	0	19	379
Oct 22	TCU	29	152	0	18	18	148	1	27	18-31-1	148	1	27	5	111	0	30	2	2	0	1	300
Opponent	S	226	951	5	56	122	1402	7	74	122-232-7	1402	7	74	23	572	0	58	8	60	0	19	2353
		258	1239	11	38	135	1821	12	57	135-205-5	1821	12	57	16	355	0	36	13	33	0	18	3060

Games: 6 • Avg/rush: 4.2 • Avg/catch: 11.5 • Pass effic: 107.27 • KR avg: 24.9 • PR avg: 7.5 • All purpose avg/game: 500.5 • Total offense avg/gm: 392.2

			Ta	ckles		Sacks	Fun	nble	Pass I	Defens	e	blkd	PAT A	Attempt	s		off	
Date	Opponent	ua	a	total	tfl-yds	no-yds	ff	fr-yds	int-yds	qbh	brup	kick	kick	rush	rcv	saf	t/o	pts
Sep 3	MISSOURI	69	6	75	6.0-15	0.0-0	0	1-0	24	0	1	0	0-0	0	1	0	0	11
Sep 10	YOUNGSTOWN STATE	61	8	69	1.0-1	0.0-0	0	0-0	1-2	3	4	0	3-3	0	0	0	0	21
Sep 24	vs BYU	44	36	80	4.0-5	1.0-1	0	1-0	1-20	0	2	0	2-2	0	0	0	3	32
Oct. 1	KANSAS STATE	54	8	62	5.0-17	3.0-14	1	1-0	1-0	5	3	0	1-1	0	0	0	7	16
Oct 15	at Texas Tech	49	12	61	1.0-1	0.0-0	0	0-0	0-0	1	3	0	2-2	0	0	0	0	17
Oct 22	TCU	58	10	68	10.0-58	5.0-51	0	0-0	0-0	1	2	0	1-1	0	0	0	0	10
Oppone	nts	335	80	415	27.0-97	9.0-66	1	3-0	5-18	10	15	0	9-9	0	1	0	10	107
		290	100	390	30.0-146	12.0-101	6	4-0	7-106	5	26	0	24-24	0	0	0	31	198

					Pun	iting					Field	Goals			Ki	ckoffs		
Date	Opponent	no.	yds	avg	long	blkd	tb	fc	50+	i20	md-att	long bll	d	no.	yds	avg	tb	ob
Sep 3	MISSOURI	8	314	39.2	50	0	0	0	1	3	1-3	24	0	2	122	61.0	0	0
Sep 10	YOUNGSTOWN STATE	8	356	44.5	59	0	3	0	3	3	0-0	0	0	4	257	64.2	2	0
Sep 24	vs BYU	2	70	35.0	42	0	0	0	0	1	2-2	25	0	6	376	62.7	0	0
Oct. 1	KANSAS STATE	5	207	41.4	50	0	0	1	1	0	3-4	37	0	5	289	57.8	1	1
Oct 15	at Texas Tech	4	146	36.5	57	0	0	0	1	2	1-1	42	0	4	260	65.0	3	0
Oct 22	TCU	6	239	39.8	49	0	0	1	0	2	1-1	30	0	3	190	63.3	1	0
Oppone	nts	33	1332	40.4	59	0	3	2	6	11	8-11	42	0	24	1494	62.2	7	1
		22	968	44.0	55	0	3	4	3	7	10-14	38	0	40	2349	58.7	14	2

The Automated ScoreBook West Virginia Red-Zone Results (as of Oct 23, 2016) All games

West Virginia Inside Opponent Red-Zone

				Times	Times	Total		Rush	Pass	FGs		Failed	to sco	re inside	· RZ	
Date	Opponent		Score	In RZ	Scored	Pts	TDs	TDs	TDs	Made	FGA	Down	Int	Fumb	Half	Game
Sep 3, 2016	MISSOURI	W	26-11	5	5	19	1	1	0	4	0	0	0	0	0	0
Sep 10, 2016	YOUNGSTOWN STATE	W	38-21	3	2	10	1	0	1	1	1	0	0	0	0	0
Sep 24, 2016	vs BYU	W	35-32	5	4	28	4	3	1	0	0	0	0	1	0	0
Oct. 1, 2016	KANSAS STATE	W	17-16	5	3	17	2	1	1	1	1	0	0	1	0	0
Oct 15, 2016	at Texas Tech	W	48-17	8	8	48	6	5	1	2	0	0	0	0	0	0
Oct 22, 2016	TCU	W	34-10	5	5	27	3	0	3	2	0	0	0	0	0	0
	Totals			31	27	149	17	10	7	10	2	0	0	2	0	0
	27 of 31 (87.1%)															

Opponents Inside West Virginia Red-Zone

				Times	Times	Total		Rush	Pass	FGs		Failed	to sco	re inside	RZ	
Date	Opponent		Score	In RZ	Scored	Pts	TDs	TDs	TDs	Made	FGA	Down	Int	Fumb	Half	Game
Sep 3, 2016	MISSOURI	W	26-11	5	2	11	1	0	1	1	2	1	0	0	0	0
Sep 10, 2016	YOUNGSTOWN STATE	W	38-21	2	2	14	2	2	0	0	0	0	0	0	0	0
Sep 24, 2016	vs BYU	W	35-32	5	5	25	3	2	1	2	0	0	0	0	0	0
Oct. 1, 2016	KANSAS STATE	W	17-16	4	4	16	1	1	0	3	0	0	0	0	0	0
Oct 15, 2016	at Texas Tech	W	48-17	3	2	10	1	0	1	1	0	0	1	0	0	0
Oct 22, 2016	TCU	W	34-10	2	2	10	1	0	1	1	0	0	0	0	0	0
	Totals			21	17	86	9	5	4	8	2	1	1	0	0	0
	17 of 21 (81.0%)															

The Automated ScoreBook West Virginia By-Quarter Statistics (as of Oct 23, 2016) All games

3rd-Down Conversions

Date	Opponent		Score	Over	all	1st O	<u>)</u> tr	2nd C	Ωtr	3rd C)tr	4th Q	tr	Overtin	ne
Sep 3, 2016	MISSOURI	W	26-11	6-16	37.5	2-4	50.0	1-5	20.0	3-5	60.0	0-2	0.0		
Sep 10, 2016	YOUNGSTOWN STATE	W	38-21	10-15	66.7	2-3	66.7	3-5	60.0	5-6	83.3	0-1	0.0		
Sep 24, 2016	vs BYU	W	35-32	6-12	50.0	2-3	66.7	1-2	50.0	1-2	50.0	2-5	40.0		
Oct. 1, 2016	KANSAS STATE	W	17-16	4-14	28.6	1-3	33.3	0-3	0.0	1-4	25.0	2-4	50.0		
Oct 15, 2016	at Texas Tech	W	48-17	7-13	53.8	2-5	40.0	3-4	75.0	1-2	50.0	1-2	50.0		
Oct 22, 2016	TCU	W	34-10	8-15	53.3	1-3	33.3	1-2	50.0	5-7	71.4	1-3	33.3		
	West Virginia			41-85	48.2	10-21	47.6	9-21	42.9	16-26	61.5	6-17	35.3	0-0	0.0
	Opponents			45-101	44.6	10-23	43.5	11-27	40.7	10-23	43.5	14-28	50.0	0-0	0.0

4th-Down Conversions

Date	Opponent		Score	Over	all	1st (Ωtr	2nd C)tr	3rd (Ωtr	4th C	Ωtr	Overtin	ne
Sep 3, 2016	MISSOURI	W	26-11	0-0	0.0	0-0	0.0	0-0	0.0	0-0	0.0	0-0	0.0		
Sep 10, 2016	YOUNGSTOWN STATE	W	38-21	0-0	0.0	0-0	0.0	0-0	0.0	0-0	0.0	0-0	0.0		
Sep 24, 2016	vs BYU	W	35-32	1-2	50.0	1-1	100.0	0-0	0.0	0-1	0.0	0-0	0.0		
Oct. 1, 2016	KANSAS STATE	W	17-16	2-3	66.7	0-1	0.0	0-0	0.0	2-2	100.0	0-0	0.0		
Oct 15, 2016	at Texas Tech	W	48-17	1-1	100.0	0-0	0.0	0-0	0.0	0-0	0.0	1-1	100.0		
Oct 22, 2016	TCU	W	34-10	0-0	0.0	0-0	0.0	0-0	0.0	0-0	0.0	0-0	0.0		
	West Virginia			4-6	66.7	1-2	50.0	0-0	0.0	2-3	66.7	1-1	100.0	0-0	0.0
	Opponents			3-8	37.5	0-0	0.0	0-1	0.0	0-0	0.0	3-7	42.9	0-0	0.0

Time of Possession

Date	Opponent		Score	Overall	1st Qtr	2nd Qtr	3rd Qtr	4th Qtr	Overtime
Sep 3, 2016	MISSOURI	W	26-11	34:13	10:17	7:46	10:19	5:51	
Sep 10, 2016	YOUNGSTOWN STATE	W	38-21	28:11	5:28	7:54	7:56	6:53	
Sep 24, 2016	vs BYU	W	35-32	29:16	7:26	6:06	6:37	9:07	
Oct. 1, 2016	KANSAS STATE	W	17-16	26:18	7:22	4:59	7:32	6:25	
Oct 15, 2016	at Texas Tech	W	48-17	29:38	7:57	7:25	6:49	7:27	
Oct 22, 2016	TCU	W	34-10	33:40	4:12	7:31	13:46	8:11	
	West Virginia		Total	181:16	42:42	41:41	52:59	43:54	0:00
			Avg.	30:12	7:07	6:56	8:49	7:19	0:00
	Opponents		Total	178:44	47:18	48:19	37:01	46:06	0:00
			Avg.	29:47	7:53	8:03	6:10	7:41	0:00

##	PLAYER	GP-GS	MU	YSU	BYU	KS	TTU	TCU
23	Adams, Jordan	2/-	XXX			XXX		
30	Arndt, Justin	6/6	START	START	START	START	START	START
1B	Avery, Toyous	4/-	XXX	XXX			XXX	XXX
19	Battle, Elijah	4/2	XXX			XXX	START	START
3D	Benton, A	6/6	START	START	START	START	START	START
62	Bosch, Kyle	6/6	START	START	START	START	START	START
95	Brown, C	6/6	START	START	START	START	START	START
55	Cajuste, Yodny	1/1	START					
44	Christian, H	4/-	XXX	XXX	XXX		XXX	
11	Chugunov, Chris	1/-	XXX					
38	Commodore, S	6/-	XXX	XXX	XXX	XXX	XXX	XXX
1D	Crawford, A.	5/3	START	START	START		XXX	XXX
25	Crawford, J	6/1	START	XXX	XXX	XXX	XXX	XXX
16	Crest, William	4/-	XXX	XXX			XXX	XXX
40	Daniels, Mike	2/-	XXX					XXX
46	Donahue, Reese	5/-	XXX	XXX	XXX		XXX	XXX
13	Douglas, Rasul	6/5	XXX	START	START	START	START	START
89	Dowdy, Rob	6/-	XXX	XXX	XXX	XXX	XXX	XXX
5	Durante, Jovon	6/4	XXX	START	START	START	START	XXX
47	Ferns, Michael	6/-	XXX	XXX	XXX	XXX	XXX	XXX
24	Fleming, M	6/2	START	XXX	XXX	START	XXX	XXX
1	Gibson, Shelton	6/6	START	START	START	START	START	START
18	Gross, Marvin	6/-	XXX	XXX	XXX	XXX	XXX	XXX
22	Harper, Jarrod	6/6	START	START	START	START	START	START
45	Hensley, Adam	2/-	XXX		31AK1		XXX	31AK1
49	Howard, Darrien	6/6	START	START	START	START	START	START
3	Howard, Skyler	6/6	START	START	START	START	START	START
12	Jennings, Gary	6/-	XXX	XXX	XXX	XXX	XXX	XXX
15	Kinney, Billy	6/-	XXX	XXX	XXX	XXX	XXX	XXX
14	Kyeremeh, Nana	6/-	XXX	XXX	XXX	XXX	XXX	XXX
86	•	1/-				XXX		
77	Lambert, Josh	6/4	 START	 START	 START	START	 VVV	 VVV
92	Lazard, Marcell Lewis, Jon	6/-	XXX	XXX	XXX	XXX	XXX	XXX
56	Lingafelter, G	4/-	XXX	XXX			XXX	XXX
1E		6/3	XXX	XXX	 VVV	 START	START	START
82	Long, David	6/-	XXX	XXX	XXX	XXX	XXX	XXX
	Mathis, Devonte							
70	Matteo, Tony	6/6	START	START	START	START	START	START
53	McKivitz, C	6/3	XXX	START	XXX	XXX	START	START
4	McKoy, Kennedy	6/-	XXX	XXX	XXX	XXX	XXX	XXX
52	Meadows, Nick	6/-	XXX	XXX	XXX	XXX	XXX	XXX
48	Molina, Mike	6/-	XXX	XXX	XXX	XXX	XXX	XXX
97	Nwachukwu, N	6/6	START	START	START	START	START	START
65	Orlosky, Tyler	6/6	START	START	START	START	START	START
57	Pankey, Adam	5/4		XXX	START	START	START	START
5D	Preston, Xavier	5/-		XXX	XXX	XXX	XXX	XXX
85	Rogers, Ricky	1/-		XXX				
31	Sandwisch, Zach	1/-	XXX	•••	•••	•••	•••	

##	PLAYER	GP-GS	MU	YSU	BYU	KS	TTU	TCU
2E	Sharif, Khairi	6/-	XXX	XXX	XXX	XXX	XXX	XXX
7	Shell, Rushel	6/6	START	START	START	START	START	START
6	Shorts, Daikiel	6/6	START	START	START	START	START	START
67	Shriner, Alec	3/-	XXX	XXX			XXX	
88	Shuler II, Adam	6/-	XXX	XXX	XXX	XXX	XXX	XXX
8	Simms, Marcus	4/-			XXX	XXX	XXX	XXX
9	Smothers, S	1/-		XXX				
9D	Stewart, J	5/-		XXX	XXX	XXX	XXX	XXX
74	Townes, S	2/-	XXX	XXX				
2D	Tyler, Jeremy	6/6	START	START	START	START	START	START
27	Walters, Sean	6/3	START	START	START	XXX	XXX	XXX
28	Wellman, Elijah	6/1	XXX	XXX	XXX	XXX	XXX	START
81	Wesco, Trevon	3/-				XXX	XXX	XXX
2	White, Ka'Raun	6/6	START	START	START	START	START	START
8D	White, Kyzir	6/6	START	START	START	START	START	START
37	Williams, Kevin	1/-						XXX
87	Wolfley, Stone	1/-	XXX					

INDIVIDUAL GAME HIGHS

Rushes	24	Shell III, Rushel vs TCU (Oct 22, 2016)
Yards Rushing	117	Shell III, Rushel vs TCU (Oct 22, 2016)
TD Rushes	2	Shell III, Rushel vs BYU (Sep 24, 2016)
TD Rushes	2	Shell III, Rushel at Texas Tech (Oct 15, 2016)
	2	Howard, Skyler at Texas Tech (Oct 15, 2016)
Long Rush	38	McKoy, Kennedy at Texas Tech (Oct 15, 2016)
Pass attempts	41	Howard, Skyler vs Kansas State (Oct. 1, 2016)
Pass completions	31	Howard, Skyler vs BYU (Sep 24, 2016)
Yards Passing	389	Howard, Skyler vs Youngstown State (Sep 10, 2016)
TD Passes	5	Howard, Skyler vs Youngstown State (Sep 10, 2016)
Long Pass	57	Howard, Skyler vs Youngstown State (Sep 10, 2016)
Receptions	8	Shorts Jr., Daikiel vs Missouri (Sep 3, 2016)
Yards Receiving	171	Gibson, Shelton vs Youngstown State (Sep 10, 2016)
TD Receptions	2	Gibson, Shelton vs Youngstown State (Sep 10, 2016)
Long Reception	57	Gibson, Shelton vs Youngstown State (Sep 10, 2016)
Field Goals	4	Molina, Mike vs Missouri (Sep 3, 2016)
Long Field Goal	38	Molina, Mike vs TCU (Oct 22, 2016)
Punts	5	Kinney, Billy vs Missouri (Sep 3, 2016)
	5	Kinney, Billy vs TCU (Oct 22, 2016)
Punting Avg	49.2	Kinney, Billy vs Youngstown State (Sep 10, 2016)
Long Punt	55	Kinney, Billy vs Youngstown State (Sep 10, 2016)
Punts inside 20	2	Kinney, Billy vs Kansas State (Oct. 1, 2016)
	2	Kinney, Billy vs TCU (Oct 22, 2016)
Long Punt Return	18	Jennings, Gary vs Youngstown State (Sep 10, 2016)
Long Kickoff Return	36	Gibson, Shelton vs BYU (Sep 24, 2016)
Tackles	11	Douglas, Rasul vs Youngstown State (Sep 10, 2016)
Sacks	1.0	Arndt, Justin vs Missouri (Sep 3, 2016)
	1.0	Nwachukwu, Noble vs BYU (Sep 24, 2016)
	1.0	White, Kyzir vs Kansas State (Oct. 1, 2016)
	1.0	Arndt, Justin vs Kansas State (Oct. 1, 2016)
	1.0	Nwachukwu, Noble vs Kansas State (Oct. 1, 2016)
	1.0	Douglas, Rasul at Texas Tech (Oct 15, 2016)
	1.0	Walters, Sean at Texas Tech (Oct 15, 2016)
	1.0	Howard, Darrien at Texas Tech (Oct 15, 2016)
	1.0	Brown, Christian at Texas Tech (Oct 15, 2016)
	1.0	Long, David vs TCU (Oct 22, 2016)
	1.0	Howard, Darrien vs TCU (Oct 22, 2016)
	1.0	Nwachukwu, Noble vs TCU (Oct 22, 2016)
Tackles For Loss	2.0	Arndt, Justin vs Missouri (Sep 3, 2016)
	2.0	Howard, Darrien at Texas Tech (Oct 15, 2016)
	2.0	Nwachukwu, Noble vs TCU (Oct 22, 2016)
Interceptions	1	Benton, Al-Rasheed vs Youngstown State (Sep 10, 2016)
	1	Douglas, Rasul vs BYU (Sep 24, 2016)
	1	Fleming, Maurice vs BYU (Sep 24, 2016)
	1	Tyler, Jeremy vs BYU (Sep 24, 2016)
	1	Douglas, Rasul vs Kansas State (Oct. 1, 2016)
	1	Walters, Sean at Texas Tech (Oct 15, 2016)
	1	Douglas, Rasul vs TCU (Oct 22, 2016)
		· · · · · · · · · · · · · · · · · · ·

TEAM GAME HIGHS

Rushes	48	vs Missouri (Sep 3, 2016)
	48	vs TCU (Oct 22, 2016)
Yards Rushing	332	at Texas Tech (Oct 15, 2016)
Yards Per Rush	7.2	at Texas Tech (Oct 15, 2016)
TD Rushes	5	at Texas Tech (Oct 15, 2016)
Pass attempts	41	vs Kansas State (Oct. 1, 2016)
Pass completions	31	vs BYU (Sep 24, 2016)
Yards Passing	389	vs Youngstown State (Sep 10, 2016)
Yards Per Pass	11.8	vs Youngstown State (Sep 10, 2016)
TD Passes	5	vs Youngstown State (Sep 10, 2016)
Total Plays	85	vs Missouri (Sep 3, 2016)
Total Offense	650	at Texas Tech (Oct 15, 2016)
Yards Per Play	8.4	at Texas Tech (Oct 15, 2016)
Points	48	at Texas Tech (Oct 15, 2016)
Sacks By	4	at Texas Tech (Oct 15, 2016)
First Downs	30	vs Youngstown State (Sep 10, 2016)
Penalties	9	at Texas Tech (Oct 15, 2016)
Penalty Yards	95	at Texas Tech (Oct 15, 2016)
Turnovers	3	vs Missouri (Sep 3, 2016)
Interceptions By	3	vs BYU (Sep 24, 2016)
Punts	5	vs Missouri (Sep 3, 2016)
	5	vs TCU (Oct 22, 2016)
Punting Avg	49.2	vs Youngstown State (Sep 10, 2016)
Long Punt	55	vs Youngstown State (Sep 10, 2016)
Punts inside 20	2	vs Kansas State (Oct. 1, 2016)
	2	vs TCU (Oct 22, 2016)
Long Punt Return	18	vs Youngstown State (Sep 10, 2016)

OPPONENT INDIVIDUAL GAME HIGHS

Rushes	24	WILLIAMS, Jamaa, vs BYU (Sep 24, 2016)
Yards Rushing	169	WILLIAMS, Jamaa, vs BYU (Sep 24, 2016)
TD Rushes	2	WILLIAMS, Jamaa, vs BYU (Sep 24, 2016)
Long Rush	56	WILLIAMS, Jamaa, vs BYU (Sep 24, 2016)
Pass attempts	51	Lock, Drew, vs Missouri (Sep 3, 2016)
Pass completions	28	Mahomes, P., at Texas Tech (Oct 15, 2016)
Yards Passing	305	Mahomes, P., at Texas Tech (Oct 15, 2016)
TD Passes	2	HILL, Taysom, vs BYU (Sep 24, 2016)
Long Pass	74	Davis, Ricky, vs Youngstown State (Sep 10, 2016)
Receptions	8	Moore, J'Mon, vs Missouri (Sep 3, 2016)
	8	Giles, Jonathan, at Texas Tech (Oct 15, 2016)
Yards Receiving	136	Giles, Jonathan, at Texas Tech (Oct 15, 2016)
TD Receptions	2	Giles, Jonathan, at Texas Tech (Oct 15, 2016)
Long Reception	74	Bailey, Alvin, vs Youngstown State (Sep 10, 2016)
Field Goals	3	McCrane, M., vs Kansas State (Oct. 1, 2016)
Long Field Goal	42	Hatfield, C., at Texas Tech (Oct 15, 2016)
Punts	8	Fatony, Corey, vs Missouri (Sep 3, 2016)
	8	Schuler, Mark, vs Youngstown State (Sep 10, 2016)
Punting Avg	44.5	Schuler, Mark, vs Youngstown State (Sep 10, 2016)
Long Punt	59	Schuler, Mark, vs Youngstown State (Sep 10, 2016)
Punts inside 20	3	Fatony, Corey, vs Missouri (Sep 3, 2016)
	3	Schuler, Mark, vs Youngstown State (Sep 10, 2016)
Long Punt Return	19	Townsend, Darien, vs Youngstown State (Sep 10, 2016)
	19	Batson, Cameron, at Texas Tech (Oct 15, 2016)
Long Kickoff Return	58	Pringle, Byron, vs Kansas State (Oct. 1, 2016)
Tackles	14	WARNER, Fred, vs BYU (Sep 24, 2016)
	14	Lee, Elijah, vs Kansas State (Oct. 1, 2016)
Sacks	2.0	Willis, Jordan, vs Kansas State (Oct. 1, 2016)
Tackles For Loss	2.0	Willis, Jordan, vs Kansas State (Oct. 1, 2016)
Interceptions	1	Penton, Aarion, vs Missouri (Sep 3, 2016)
	1	Sherrils, A, vs Missouri (Sep 3, 2016)
	1	Thompson, Eric, vs Youngstown State (Sep 10, 2016)
	1	PAU'U, Butch, vs BYU (Sep 24, 2016)
	1	Lee, Elijah, vs Kansas State (Oct. 1, 2016)

OPPONENT TEAM GAME HIGHS

Rushes	47	vs Missouri (Sep 3, 2016)
Yards Rushing	280	vs BYU (Sep 24, 2016)
Yards Per Rush	7.0	vs BYU (Sep 24, 2016)
TD Rushes	2	vs Youngstown State (Sep 10, 2016)
	2	vs BYU (Sep 24, 2016)
Pass attempts	53	vs Missouri (Sep 3, 2016)
Pass completions	32	at Texas Tech (Oct 15, 2016)
Yards Passing	345	at Texas Tech (Oct 15, 2016)
Yards Per Pass	6.9	at Texas Tech (Oct 15, 2016)
TD Passes	2	vs BYU (Sep 24, 2016)
	2	at Texas Tech (Oct 15, 2016)
Total Plays	100	vs Missouri (Sep 3, 2016)
Total Offense	521	vs BYU (Sep 24, 2016)
Yards Per Play	6.9	vs BYU (Sep 24, 2016)
Points	32	vs BYU (Sep 24, 2016)
Sacks By	5	vs TCU (Oct 22, 2016)
First Downs	27	vs BYU (Sep 24, 2016)
Penalties	10	at Texas Tech (Oct 15, 2016)
	10	vs TCU (Oct 22, 2016)
Penalty Yards	103	at Texas Tech (Oct 15, 2016)
Turnovers	4	vs BYU (Sep 24, 2016)
Interceptions By	2	vs Missouri (Sep 3, 2016)
Punts	8	vs Missouri (Sep 3, 2016)
	8	vs Youngstown State (Sep 10, 2016)
Punting Avg	44.5	vs Youngstown State (Sep 10, 2016)
Long Punt	59	vs Youngstown State (Sep 10, 2016)
Punts inside 20	3	vs Missouri (Sep 3, 2016)
	3	vs Youngstown State (Sep 10, 2016)
Long Punt Return	19	vs Youngstown State (Sep 10, 2016)
	19	at Texas Tech (Oct 15, 2016)