

# FOOTBALL

WVU ATHLETIC COMMUNICATIONS
PO Box 877 | Morgantown, WV 26507-0877
304.293.2821

VVVUSPORTS.com

# **2016**



# **MISSOURI** September 3 Morgantown

F51

esen e

₩

**FS1** 

obc

12

CONFERENCE GAME

Morgantown
W/26-11





# BYU

September 24 Landover, Md. W/35-32



# KANSAS STATE\*°

October 1 Morgantown W/17-16



# TEXAS TECH\* October 15

October 15 Lubbock, Texas W/48-17



# TCU\*

October 22 Morgantown W/34-10



# October 29

October 29 Stillwater, Okla. L/20-37



# KANSAS\*\*

November 5 Morgantown 7 p.m.



# TEXAS\*

November 12 Austin, Texas TBA

**OKLAHOMA\*** 



November 19 Morgantown TBA



# **IOWA STATE\***

November 26 Ames, Iowa TBA



# BAYLOR\* December 3 Morgantown TBA

# GAME 8 // No. 14/15 WEST VIRGINIA VS. KANSAS

SATURDAY, NOV. 5, 2016 | 7 P.M. (ET) | MILAN PUSKAR STADIUM (60,000) | MORGANTOWN, W.VA..



THE SERIES WITH KANSAS

INE SEKIES MIIN KANSAS	
All-Time Series	.WVU leads 4-1
In Morgantown	.WVU leads 3-0
In Lawrence	.WVU leads 1-1
At Neutral Site	0-0
Dana Holgorsen vs. Kansas	
Holgorsen vs. David Beaty	
Beaty vs. West Virginia	0-1
Beaty vs. Holgorsen	0-1



WFST		

2016 Record	6-1, 3-1 Big 12
Head Coach	Dana Holgorsen
	lowa Wesleyan ('93)
Record at WVU	42-29 (6th)
Overall Record	42-29 (6th)
	` ,

**KANSAS** 

KANUAU	
2016 Record	1-7, 0-5 Big 12
Head Coach	David Beaty
Alma Mater/Year	Lindenwood ('94)
Record at Kansas	1-19 (2nd)
Overall Record	1-19 (2nd



JarrodHARPER

# NOTES TO REMEMBER

- √ The 2016 season marks West Virginia's 125th year of football. WVU is No. 14 all-time in college football wins.
- ✓ West Virginia has won 11 of its last 13 games, dating back to Nov. 7, 2015
- ✓ The WVU offense has had 16 scoring drives of 10 plays or more (7 TD/9 FG) and has had 20 scoring drives of 70 yards or more (17 TD/3 FG) including 10 TD drives of 80+ yards
- Since 2000, WVU is 105-13 when scoring 30 or more points in a contest/53-4 when scoring 40 or more points in a game
- ✓ In the Dana Holgorsen era, WVU has produced 68 games with 300 or more yards of total offense, 51 games with 400 or more yards of total offense, 25 games with more than 500 yards and 13 with more than 600 yards
- In the Holgorsen era, WVU has scored 30 or more points in 48 games, 40 or more points in 24 games, 50 or more points in seven games and 60 or more points three times
- ✓ WVU is 78-11 since 2002 when winning the turnover battle

- WVU's offense is ranked No. 15 nationally in completion percentage, No.16 in fewest tackles for loss allowed and third-down conversions, No. 18 in total offense, No. 24 in passing offense, No. 29 in passing efficiency and No. 38 in rushing offense.
- ✓ WVU quarterback Skyler Howard is ranked No. 15 nationally in total offense, No, 17 in completion percentage, No. 20 in completions per game, No. 21 in yards per pass attempt, No. 22 in passing yards per game, No. 27 in passing efficiency, No. 30 in passing yards and No. 35 in points responsible for per game.
- ✓ WVU Senior Daikiel Shorts Jr. is No. 32 nationally in receiving yards per game (82.0) and No. 5 in the Big 12. He also is No. 6 in receptions per game in the Big 12, and Shelton Gibson is No. 6 in receiving yards per game.
- ✓ Kicker Mike Molina is No. 22 nationally in field goals made per game. Punter Billy Kinney is ranked No. 2 in the Big 12 in punting.
- ✓ WVU's defense is ranked No. 24 nationally in scoring defense, No. 30 in pass efficiency defense and No. 27 in first down defense









# GAME COVERAGE

# **NATIONAL RANKINGS**

# ASSOCIATED PRESS // (OCT 30)

HUU	UUIATED I KEUU // (UUI	. 00)	_	
			Prev.	
	School	Record	Points	Rank
1.	Alabama (60)	8-0	1524	1
2.	Michigan (1)	8-0	1435	2
3.	Clemson	8-0	1401	3
4.	Washington	8-0	1369	4
5.	Louisville	7-1	1262	5
6.	Ohio State	7-1	1207	6
7.	Texas A&M	7-1	1150	9
8.	Wisconsin	6-2	1122	11
9.	Nebraska	7-1	951	7
10.	Florida	6-1	929	14
11.		6-2	927	15
12.	Oklahoma	6-2	835	16
13.		6-1	693	8
14.	West Virginia	6-1	620	10
15.	LSU	5-2	586	19
16.		7-2	506	17
	Western Michigan	8-0	481	20
18.	North Carolina	6-2	423	21
19.	Florida State	5-3	409	12
20.		6-2	330	24
21.		6-2	375	23
22.		6-2	355	NR
23.	Virginia Tech	6-2	345	25
24.	Boise State	7-1	203	13
25.	Washington State	6-2	139	NR
ΔR	I: Houston 65, USC 40	San Diego Stat	e 21 Troy 20	Tennes-

ARV: Houston 65, USC 40, San Diego State 21, Troy 20, Tennessee 17, USF 10, Arkansas 7, Wyoming 5, Tulsa 3.

# USA TODAY COACHES POLL // (OCT. 30)

			Prev.	
	School	Record	Points	Rank
1.	Alabama (63)	8-0	1599	1
2.	Michigan	8-0	1492	2
3.	Clemson (1)	8-0	1488	2 3 4
4.	Washington	8-0	1434	
5.	Louisville	7-1	1322	5
6.	Ohio State	7-1	1269	6
7.	Texas A&M	7-1	1207	10
8.	Wisconsin	6-2	1147	11
9.	Florida	6-1	1039	12
10.	Nebraska	7-1	963	14
11.	Oklahoma	6-2	907	15
12.	Auburn	6-2	896	17
13.		6-1	810	6
14.	LSU	5-2	652	19
15.		6-1	642	9
16.		7-2	523	16
17.		6-2	500	20
18.		8-0	448	21
19.	Florida State	5-3	432	14
20.	Colorado	6-2	394	23
21.		6-2	335	25
22.		6-2	298	NR
23.	Penn State	6-2	296	NR
24.		7-1	266	13
	Washington State	6-2	146	NR
ΔR\	I: Houston 111 Tenness	ee 38 San Die	no State 36	LISE

ARV: Houston 111, Tennessee 38, San Diego State 36, USF 34, USC 28, Arkansas 10, Troy 7, Navy 6, Wyoming 5, Middle Tennessee 5, Appalachian State 4, Tulsa 3, Northwestern 3, Minnesota 2, Ole Miss, Pitt. Louisiana Tech.



# STATISTICAL COMPARISONS

	WVU			KU
West Virginia	Opponents		KU	Opponents
31.1	20.6	Scoring Offense	19.4	39.2
181	147	First Downs	137	178
206.9	148.0	Rushing Offense	102.8	209.8
290.4	239.3	Passing Offense	237.6	236.1
497.3	387.3	Total Offense	340.4	445.9
22.5	24.9	Kick Return Average	19.5	20.0
2.3	7.4	Punt Return Average	-0.5	11.4
7-15.1	7-14.7	INT-Return Average	6-6.0	16-25.4
4-4	8-4	Fumbles/Lost	14-11	12-7
42-378	48-391	Penalties/Yards	43-365	55-453
38.3	38.3	Net Punting Avg.	37.5	39.8
12-17	11-15	Field Goal-Attempts	7-12	12-17
30:12	29:48	Time of Possession	28:27	31:33
49-101 (49%)	53-117 (45%)	3rd Down Conversion	38-119 (32%)	41-116 (35%)
4-6 (67%)	3-8 (38%)	4th Down Conversion	3-11 (27%)	5-12 (42%)
13-106	13-104	Sacks By-Yards	21-148	20-116
31-35 (89%)	24-28 (86%)	Red Zone Scoring	16-20 (80%)	34-42 (81%)
19-35 (54%)	13-28 (46%)	Red Zone TD	11-20 (55%)	26-42 (62%)

# THE 2016 MOUNTAINEER ROSTER

- √The 2016 roster currently consists of 127 players from 15 different states.
- Leading the way is West Virginia (35), followed by Ohio (24), Pennsylvania (16), Florida (14), Maryland (8), New Jersey (7), Texas (5), North Carolina (5), Georgia (3), Virginia (4), Illinois (2), Michigan (1), Mississippi (1), Missouri (1) and Tennessee (1).

# AGAINST THE BIG 12 CONFERENCE

✓WVU is 27-26 all-time against current members of the Big 12 Conference. WVU is 2-2 vs. Baylor; 3-1 against Iowa State; 4-1 against Kansas; 2-5 vs. Kansas State; 2-6 vs. Oklahoma; 4-4 vs. Oklahoma State; 3-2 vs. Texas; 3-3 vs. TCU and 4-2 vs. Texas Tech.

# ON TURF

- ✓ Since 1980, West Virginia is 229-99-4 in games played on artificial turf surfaces. WVU was 57-29 on turf in the 1990s, 66-21 on turf in the 2000 decade and is 39-27 on turf in this decade
- √ The Mountaineers are 33-25 on turf under Dana Holgorsen. West Virginia is 5-1 in 2016, was 8-3 in 2015, 6-6 in 2014, was 3-7 in 2013, 5-5 in 2012 and was 7-3 during the 2011 season.

# **NON-CONFERENCE PLAY**

- ✓ West Virginia finished 3-0 in its three non-conference games in 2016. The Mountaineers defeated Missouri, 26-11, on Sept. 3 in the season opener.
- ✓ On Sept. 10, WVU defeated FCS opponent Youngstown State, 38-21, at home.
- WVU closed out its non-confereence schedule' on Sept. 24 with a 35-32 win against BYU at FedExField in Landover, Md.

# at Home

- √The 2016 season marks the 37th season of competition for West Virginia at Milan Puskar Stadium.
- ✓ WVU holds a 166-61-4 (.727) all-time mark at the facility, which opened in 1980.
- ✓ A sellout crowd of 60,125 fans was in attendance for the season opener against Missouri. In week two, 56,261 fans were in attendance for the Youngstown State game and a sellout season high crowd of 61,701 was in attendance for Kansas State. The TCU game was the third sellout and the 61,780 in attendance once again was the high for the season
- ✓ An average of 59,967 fans have been in attendance at Milan Puskar Stadium in 2016.
- ✓ A total of 12,660,856 fans all time have watched a game at Mountaineer Field.





# <mark>WVU's Last Game: Oklahoma State 37, No. 10/9 West Virginia 20</mark>

STILLWATER, Okla. (Oct. 29, 2016) - Oklahoma State took advantage of three West Virginia turnovers to hand the No. 10/9 Mountaineers their first loss of the season, 37-20, at Boone Pickens Stadium.

The Cowboys converted those three turnovers into 17 points, which provided the difference in the game.

Despite winning just about every key statistical category, the Mountaineers could not overcome the turnovers, as the Cowboys won in front of 59,584 fans on Homecoming. The victory was also Oklahoma State Coach Mike Gundy's 100th career win at his alma mater.

The game started well for West Virginia as the Mountaineers scored first at the 10:57 mark of the first quarter. Capping an 11-play drive, kicker Mike Molina gave the Mountaineers a 3-0 lead after his 36-yard field goal.

it didn't take long for Oklahoma State to answer the score with a field goal of its own. Driving 49 yards, the Cowboys tied the game on Ben Grogan's 32-yard field goal with 7:02 left in the opening quarter.

The Cowboys took their first lead in the game with just 1:25 left in the first, when Grogan made good on a 25-yard field goal attempt, ending a 71-yard drive.

However, West Virginia regained the lead early in the second quarter, when quarterback Skyler Howard connected with receiver Shelton Gibson for a 19-yard touchdown pass. The drive covered 75 yards in 12 plays and ate up 4:57 of the clock.

But the day started to turn after that touchdown. On WVU's next possession, OSU's Vincent Taylor sacked Howard and forced a fumble, which was recovered at the Mountaineer eight-yard line.

It didn't take long for Oklahoma State to make the Mountaineers pay as quarterback Mason Rudolph connected with Chris Lacy two plays later for a five-yard scoring toss and a 13-10 OSU lead with 8:26 left in the half.

Seizing on the momentum, Oklahoma State would not lose the lead again and upped its margin to 20-10 after a missed WVU field goal. Rudolph led the Cowboys on a 15-play, 78-yard drive and ended it with a three-yard pass to Jalen McClesky for the 10-point lead at the break.

Oklahoma State had the ball first to start the third quarter, and the Mountaineers needed a stop, and got the break they needed, when Grogan missed on a 38-yard field goal attempt.

But West Virginia could not capitalize on the missed field goal and Oklahoma State added to its lead, when Ramon Richards intercepted Howard and returned it 59 yards to the Mountaineer nine-yard line. Three plays later, Rudolph scampered in from two yards out for a 27-10 OSU lead at the 2:08 mark of the third guarter.

Moving quickly, West Virginia countered early in the fourth quarter on a 12-yard Howard touchdown run, closing the deficit to 27-17. West Virginia then closed the gap even more to 27-20 on a Molina 21-yard field goal with 8:58 left in the game.

However, Oklahoma State answered when it needed too. Holding the seven-point advantage, Rudolph directed the Cowboy offense on a 67-yard drive that saw him throw for 59 of the 67 yards, giving Oklahoma State a 34-20 advantage with 5:15 left.

The Cowboys closed the game with one more interception of Howard, which was returned 26 yards by defensive back Kevin Henry. The interception led to a 22-yard field goal by Grogan, his third of the game, and the 17-point victory.

Howard finished with 212 yards passing and Kennedy McKoy and Justin Crawford combined for 163 yards rushing in the absence of an injured Rushel Shell III. Daikiel Shorts Jr. led the West Virginia receivers with 82 yards on a career high eight catches, while Justin Arndt, Noble Nwachukwu and Al-Rasheed Benton each turned in seven tackles.

Rudolph finished with 273 yards passing and three touchdowns to go along with one rushing score. James Washington finished with six catches for 177 yards, while McClesky hauled in 11 catches. The Cowboy defense was led by Chad Whitener with 13 tackles, including one sack.

Final totals for the two teams stood at 209 yards rushing for the Mountaineers and 212 passing for 421 yards of total offense. Oklahoma State turned in 85 yards on the ground and 273 through the air for 358 total yards.

The victory gave Oklahoma State a 3-2 lead in Big 12 play against West Virginia, and the loss broke a seven-game overall winning streak for the Mountaineers and a three-game Big 12 Conference winning streak.

# **SCORING AND STATISTICAL SUMMARY**

a	3	7	0	10	20
state	6	14	7	10	37
WVU - Mike Mo	lina 36 FG				
OSU - Ben Gro	gan 32 FG				
OSU - Grogan 2	25 FG				
WVU - Shelton	Gibson 19	pass from S	Skyler Howa	ard (Molina	kick)
OSU - Chris Lad	cy 5 pass fi	rom Mason∃	Rudolph (Gi	rogan kick)	
OSU - Jalen Mo	Cleskey 3	pass from F	ludolph (Ġro	ogan kick)	
OSU - Rudolph	2 rush (Gro	ogan kick)		,	
WVU - Howard	12 rush (M	olina kick)			
WVU - Molina 2	1 FG				
OSU - Lacy 7 pa	ass from R	udolph (Gro	gan kick)		
OSU - Grogan 2	22 FG				
	OSU - Ben Grog OSU - Grogan 2 WVU - Shelton OSU - Chris Lar OSU - Jalen Mo OSU - Rudolph WVU - Molina 2 OSU - Lacy 7 p.	State 6  WVU - Mike Molina 36 FG OSU - Ben Grogan 32 FG OSU - Grogan 25 FG WVU - Shelton Gibson 19 OSU - Chris Lacy 5 pass f OSU - Jalen McCleskey 3 OSU - Rudolph 2 rush (Gr WVU - Howard 12 rush (M WVU - Molina 21 FG	WVU - Mike Molina 36 FG OSU - Ben Grogan 32 FG OSU - Grogan 25 FG WVU - Shelton Gibson 19 pass from S OSU - Chris Lacy 5 pass from Mason I OSU - Jalen McCleskey 3 pass from F OSU - Rudolph 2 rush (Grogan kick) WVU - Howard 12 rush (Molina kick) WVU - Molina 21 FG OSU - Lacy 7 pass from Rudolph (Gro	State 6 14 7  WVU - Mike Molina 36 FG OSU - Ben Grogan 32 FG OSU - Grogan 25 FG WVU - Shelton Gibson 19 pass from Skyler Howa OSU - Chris Lacy 5 pass from Mason Rudolph (Gr OSU - Jalen McCleskey 3 pass from Rudolph (Gr OSU - Rudolph 2 rush (Grogan kick) WVU - Howard 12 rush (Molina kick) WVU - Molina 21 FG OSU - Lacy 7 pass from Rudolph (Grogan kick)	State 6 14 7 10  WVU - Mike Molina 36 FG OSU - Ben Grogan 32 FG OSU - Grogan 25 FG WVU - Shelton Gibson 19 pass from Skyler Howard (Molina OSU - Chris Lacy 5 pass from Mason Rudolph (Grogan kick) OSU - Jalen McCleskey 3 pass from Rudolph (Grogan kick) OSU - Rudolph 2 rush (Grogan kick) WVU - Howard 12 rush (Molina kick) WVU - Holina 21 FG OSU - Lacy 7 pass from Rudolph (Grogan kick)

	WVU	USU
First Downs	27	17
Rushes/Yards	41/209	31/85
Passing Yardage	212	273
Passes	24/39/2	26/36/0
Punts	3/136/45.3	4/179/44.8
Fumbles/Lost	1/1	0/0
Return Yardage	28	143
Penalties/Yards	6/46	3/30
Time of Possession	30:09	29:51

WVU RUSHING: McKoy 10-83, Crawford 13-80; WVU PASSING: Howard 24-39-2-212; WVU RECEIVING: Shorts 8-82, White 6-60; WVU TACKLES (TFL/QS): Arndt 7, Nwachukwu 7 (1/0), Benton 7; WVU INTERCEPTIONS: None.

OSU RUSHING: Hill 19-54; OSU PASSING: Rudolph 26-36-0-273; OSU RECEIVING: McCleskey 11-66, Washington 6-117; OSU TACKLES (TFL/QS): Whitener 13 (1/1), Flowers 9; OSU INTERCEPTIONS: Richards. Henry.

#HailWV

Attendance - 59,584











# LAST TIME VS. KANSAS: WEST VIRGINIA 49. KANSAS O

**LAWRENCE, Kansas, (Nov. 21, 2015) -** West Virginia turned in a strong performance on all three sides of the ball to defeat Kansas, 49-0, at Memorial Stadium.

The Mountaineers had three players go over 100 yards rushing for the first time since 1969 as the ground game racked up an impressive 426 yards.

Quarterback Skyler Howard was strong with his legs, leading the team with 129 yards rushing and a 14.3 average per carry. Tailback Wendell Smallwood recorded his fourth straight 100-yard rushing game with 115 yards, while backfield mate Rushel Shell added another 108 yards to the ground attack.

On defense, West Virginia recorded its second shutout of the season and held the Jayhawks to just 94 yards rushing in a dominating

performance that included three interceptions, along with holding the Jayhawks to just 2-of-15 on third downs.

Punter Nick O'Toole showed why he is one of the nation's best punters, ranking No. 7 nationally, as he averaged 53 yards per punt into the strong winds of Lawrence. O'Toole had a long punt of 64 yards and totaled three punts of more than 50 yards.

By scoring 28 points in the first quarter and never looking back, West Virginia put the game out of reach from the onset.

On their second possession, the Mountaineers cashed in on a 63-yard drive with an eight-yard Shell carry for a 7-0 lead.

Two Kansas plays later, WVU's Terrell Chestnut intercepted a Ryan Willis pass and returned it 32 yards for the touchdown and a 14-0 West Virginia advantage.

After one of many defensive stops by WVU, Shell's 26-yard scamper put the finishing touches on a 76-yard drive with 7:33 left in the opening quarter, upping the West Virginia lead to 21-0.

Smallwood got in on the scoring action with 3:26 left, when he rushed in from 24-yards out, giving the Mountaineers a 28-0 lead.

Smallwood's run capped a 75-yard drive in eight plays as West Virginia scored on four of its first five possessions.

Along with Chestnut's 32-yard interception return, scoring drives for the Mountaineers in the first quarter tallied 63, 76 and 75 yards.

Second-quarter action saw the Mountaineers add two more scores to take a 42-0 lead at halftime. Howard threw his only touchdown pass in the game at the 10:05 mark, when he hit Cody Clay for a two-yard toss. It was Clay's second catch of the sea-

son and second touchdown.

The final score of the half came from the legs of Howard. His previous runs and throws set up scores, but this time he took it himself, and his nine-yard scoring run with 5:37 left in the half closed out the scoring.

The second half provided the opportunity for the Mountaineer coaching staff to play several players and give the starters a break.

Howard only played one possession of the second half, and made the most of it by leading the offense on an 11-play, 72-yard drive in 4:03 that ended with Smallwood's second touchdown run.

From there, it was up to the WVU defense to preserve the shutout, and the unit turned in two more interceptions to end scoring threats and keep the Jayhawks off the board.

Jordan Thompson led the Mountaineer receivers with six catches for 68 yards, while Nana Kyeremeh topped the strong defensive effort with five tackles.

Kansas got 127 yards passing from quarterback Ryan Willis and 64 yards receiving from Tre' Parmalee. Joe Dineen was tremendous on defense for the Jayhawks with 16 solo tackles, one TFL and one pass deflection

West Virginia finished with 630 yards of total offense, while Kansas totaled 221 yards. The win made the Mountaineers bowl eligible for the fourth time in five years.

# SCORING AND STATISTICAL SUMMARY

		1	2	3	4	F
West Virg	ginia	28	14	7	0	49
		0				
1st	WVU -	Rushel Shell 8 r	ush (Josh L	ambert kic	k)	
	WVU -	Terrell Chestnut	32 intercep	tion return	(Lambert	kick)
	WVU -	Shell 26 rush (L	ambert kick	)		
	WVU -	Wendell Smallw	ood 24 rush	ı (Lambert	kick)	
2nd	WVU -	Cody Clay 2 pa	ss from Sky	ler Howard	d (Lamber	t kick)
	WVU -	Howard 9 rush	(Lambert ki	ck)		
3rd	WVU -	Smallwood 1 ru	sh (Lambert	kick)		
		WVU	KU			
First Dov	vns	30	10			
Rushes/\	Yards	55/426	29/94			
Passing '	Yardage	204	127			
Passes		16/32/2	13/38/3	3		
Punts		5/265/53.0	12/487/4	0.6		
Fumbles	/Lost	1/0	2/1			
Return Y	ardage	60	176			

5/58

28:50

5/52

31:10

WVU RUSHING: Howard 9-129, Smallwood 18-115, Shell 14-108; WVU PASSING: Howard 13-22-1-133; WVU RECEIVING: Thompson 6-68; WVU TACKLES (TFL/QS): Kyeremeh 5; WVU INTERCEPTIONS: Chestnut, Kyeremeh, Douglas.

KU RUSHING: Mann 4-49; KU PASSING: Willis 13-38-3-127; KU RECEIVING: Parmalee 5-64; KU TACKLES (TFL/QS): Dineen 16 (1/0); KU INTERCEPTIONS: Goodman, Glatczak.

Attendance - 21,415

Penalties/Yards

Time of Possession





# Last Time at WVU: West Virginia 33, Kansas 14

MORGANTOWN, W.Va. (Oct. 4, 2014) - West Virginia secured win No. 3 of the 2014 season with a 33-14 Homecoming victory over Kansas.

The win upped the WVU record to 3-2 on the season and evened its Big 12 record at 1-1. Kansas played the game under interim head coach Clint Bowen, after former head coach Charlie Weiss was dismissed just six days earlier

Kansas defeated West Virginia a year ago, and the Mountaineers knew it was important to get off to a fast start, and that's just what they did by scoring 16 first quarter points.

The Mountaineers took the game's first possession 40 yards, and came away with a 3-0 lead on kicker Josh Lambert's 42-yard field goal.

That was just the start for Lambert, as his leg would be used often. The sophomore kicker finished the day with 15 total points and added his second field goal at the 7:50 mark of the first, when he hit from 25-yards out. That field goal ended a nine-play, 59-yard drive.

Field goal No. 3 for Lambert came just over 1:30 later, ending a five-play, 26-yard drive with a 43-yarder.

After another stop by the West Virginia defense, the Mountaineers got on the scoreboard with a touchdown with just 29 seconds left in the first. Quarterback Clint Trickett connected on a 63-yard touchdown strike to receiver Kevin White, giving the Mountaineers a 16-0 lead. The touchdown to White was West Virginia's second longest play from scrimmage in 2014. Trickett and White also hold the longest on the season at 68 yards, which went for a score against Oklahoma.

The Mountaineers had three scoring chances in the second quarter and converted on two. Lambert had a 47-yard attempt blocked, before tailback Rushel Shell scored on a one-yard scoring run that gave the Mountaineers a 23-0 advantage, and culminating a 60-yard drive in just six plays. The key play was a 39-yard completion from Trickett to receiver Mario Alford.

As the half ended, Lambert kicked the second-longest field goal of his career, as his fourth in the first half was good from 53-yards out, giving West Virginia a 26-0 advantage at the intermission. Just one game earlier against

Oklahoma, Lambert hit for his career-best of 54 yards.

The West Virginia defense was strong in the first half, holding the Jayhawks to just 42 yards rushing and 42 passing for 84 total yards and seven punts.

Kansas got on the scoreboard at the 4:18 mark of the third quarter by taking advantage of a fumbled punt to gain possession at the WVU 18-yard line. Corey Avery's four-yard rush cut the Jayhawk deficit to 26-7.

However, any momentum Kansas gained was lost just 14 seconds later, when Alford returned the ensuing kickoff 94 yards for a touchdown and a 33-7 WVU lead. It was Alford's second

kickoff return for a score of the season, and he became the first WVU player to pull off the feat since Tavon Austin in 2011. Alford also became just the fourth Mountaineer in school history to return two kickoffs for a score in a season.

The Jayhawks ended the game's scoring with 2:23 left, when Nick Harwell returned a punt 76 yards for a touchdown.

White finished with six catches for 132 yards and a score. It marked the fifth straight 100-yard receiving performance for White and tied the school record held by Stedman Bailey. Trickett finished with 302 yards passing, while Shell turned in his first 100-yard rushing performance as a Mountaineer with 113 yards on 21 carries.

The outstanding defensive play for WVU continued in the second half, as Kansas finished with just 176 total yards. Linebacker Nick Kwiatkoski led the effort with seven tackles and two TFLs

Avery led the Jayhawks with 58 yards rushing, while Nigel King had four receptions for 52 yards. Quarterbacks Michael Cummings and Montell Cozart split the playing time and totaled 111 yards on 13 completions. The Jayhawk defense was led by Isaiah Johnson with nine stops

Final totals showed West Virginia with a solid 255 yards rushing and 302 passing for 557 yards. Kansas' 176 total yards broken down showed 111 passing and just 65 yards on the ground against a stingy Mountaineer defense that forced the Jayhawks to punt a WVU opponent record 14 times.

With the win, West Virginia improved to 3-1 all-time against the Jayhawks and 2-1 in Big 12 play.

# **SCORING AND STATISTICAL SUMMARY**

			9 0 11			
Kansas West Virgini	ia	1 0 16	2 0 10	3 7 7	4 7 0	F 14 33
1st	WVU -	losh Lambert 42 Lambert 25 FG Lambert 43 FG Kevin White 63		int Trickett (L	.ambert kick)	
2nd	WVU -	Rushel Shell 1 r Lambert 53 FG				
3rd		orey Avery 4 rus Mario Alford 94				
4th	KU - Ni	ck Harwell 76 p	unt return (V	Vyman kick)		
		KU	WVL	J		
First Downs		9	25			
Rushes/Yar	ds	34/65	42/25	55		
Passing Yar	dage	111	302			
Passes		13/28/0	20/37,	/1		
Punts		14/621/44.4	4/181/ <i>،</i>	45.2		
Fumbles/Lo		1/0	2/2			
Return Yard	age	254	132			

29:09

WVU RUSHING: Shell 21-113, Smallwood 10-48, Garrison 5-39; WVU PASSING: Trickett 20-35-1-302; WVU RECEIVING: White 6-132, Alford 4-80; WVU TACKLES (TFL/QS): Kwiatkoski 7 (2/0), Tonkery 5 (1/1); WVU INTERCEPTIONS: None.

KU RUSHING: Avery 17-58; KU PASSING: Cummings 8-17-0-65, Cozart 4-10-0-42; KU RECEIVING: King 4-52; KU TACKLES (TFL/QS): Johnson 9, McDonald 8, Sendish 8; KU INTERCEPTIONS: Johnson.

#HailWV

Attendance - 52,164

Penalties/Yards Time of Possession





30:51





# Comparing the Two Nationally ...

	WVU	KU
Scoring Offense	52 (31.1)	123 (19.4)
Rushing Offense	38 (206.9)	124 (102.8)
Scoring Defense	24 (20.6)	120 (39.3)
Rushing Defense	47 (148.0)	101 (210.0)
Passing Offense	24 (290.4)	59 (237.6)
Total Offense	18 (497.3)	118 (340.4)
Passes Had Intercepted	63 (7)	127 (16)
Pass Defense	80 (239.3)	76 (236.1)
Total Defense	52 (387.3)	103 (446.1)
Kickoff Returns	43 (22.5)	90 (19.5)
Punt Returns	122 (2.3)	127 (-0.5)
Net Punting	47 (38.3)	68 (37.5)
Passing Efficiency	29 (147.0)	111 (114.8)
Turnover Margin	58 (0.00)	127 (-1.8)
Interceptions	T58 (7)	T73 (6)
Pass Eff. Defense	30 (114.8)	91 (139.0)
First Downs	47 (181)	120 (137)
First Down Defense	27 (147)	83 (178)
Third Down Conv.	16 (48.5)	117 (31.9)
Opponent Third Down	105 (45.3)	39 (35.3)
Fourth Down Conv.	14 (66.7)	123 (27.3)
Opponent Fourth Down	24 (37.5)	31 (41.7)
Sacks By	90 (13)	35 (21)
Sacks Against	49 (13)	91 (20)
Tackles for Loss	108 (34)	14 (64)
Tackles for Loss Allowed	16 (32)	106 (55)
Penalties	32 (42)	36 (43)
Possession Time	54 (30:12)	88 (28:26)
Punt Return Defense	63 (7.4)	107 (12.1)
Kickoff Return Defense	113 (24.9)	51 (20.0)
Turnovers Gained	78 (11)	57 (13)
Fumbles Gained	82 (4)	29 (7)
Red Zone Offense	38 (89%)	89 (80%)
Red Zone Defense	76 (85.7)	46 (81.0)

# WVU'S RECORD WHEN WEARING ... (SINCE 2001)

Blue Jersey - Gold Pants: 28-9 Blue Jersey - White Pants: 7-5 Blue Jersey - Blue Pants: 23-8 White Jersey - Gold Pants: 12-10 White Jersey - White Pants: 18-15 White Jersey - Blue Pants: 16-8 Gold Jersey - Blue Pants: 9-1 Gold Jersey - Gold Pants: 5-3 Gold Jersey - White Pants: 4-1 Gold Jersey - Gray Pants: 0-1 Gray Jersey - Gray Pants: 1-0

Nike Pro Combat Uniforms: 1-1



DaikielSHORTS JR. True and Redshirt Freshmen

# FIRST-TIME PLAYERS

There are 25 Mountaineers who have seen their first WVU action during the 2016 season: Jordan Adams (CB), Toyous Avery (S), Elijah Battle (CB), Chris Chugunov (QB), Antonio Crawford (CB), Justin Crawford (RB), Mike Daniels (CB), Rob Dowdy (OL), Michael Ferns (TE/FB), Maurice Flemig (CB), Reese Donahue (DL), Adam Hensley (LB), Billy Kinney (P), David Long (LB), Colton McKivitz (OL), Kennedy McKoy (RB), Zach Sandwisch (LB), Marcus Simms (WR), Alec Shriner (DL), Adam Shuler II (DL), Steven Smothers (Wr), Jovanni Stewart (S), Kyzir White (S), Kevin Williams (CB) and Stone Wolfley (TE/FB).

✓ Seven true freshmen have seen action for the Mountaineers in 2016: Reese Donahue (DL), Adam Hensley (LB), Kennedy McKoy (RB). Zach Sandwisch (LB), Marcus Simms (WR), Steven Smothers (WR) and Jovanni Stewart (S).

√ Nine redshirt freshmen have seen action for the Mountaineers in 2016: Jordan Adams (CB), Chris Chugunov (QB), Rob Dowdy (OL/TE), David Long (LB), Colton McKivitz (OL), Alec Shriner (DL), Adam Shuler II (DL), Kevin Williams (CB) and Stone Wolfley (TE/FB).

# FOR STARTERS

- ✓ In 2016, the Mountaineers have a total of 32 players with at least one game of starting experience.
- Tops on that list are senior offensive lineman Tyler Orlosky (36), senior defenisve lineman Noble Nwachukwu (33), senior offensive lineman Adam Pankey (30) and senior receiver Daikiel Shorts Jr.

# FIRST-TIME STARTERS

Ten Mountaineers earned their first career start during the 2016 season: Justin Arndt (LB), Elijah Battle (CB), Antonio Crawford (CB), Justin Crawford (RB), Maurice Fleming (CB), Darrien' Howard (DL), David Long (LB), Colton McKivitz (OL), Sean Walters (LB) and Kyzir White (S).

# **OVERTIME GAMES**

- √ The 33-26 overtime loss to Oklahoma State in 2015 marked the 14th overtime game in West Virginia history. The Mountaineers own a 6-8 record in overtime games.
- West Virginia played its first overtime game against Pitt in 1997, dropping a three-overtime thriller, 41-38.

# Overtime Games

Oct. 10, 2015 Nov. 30, 2013 Nov. 9, 2013 Nov. 2, 2013 Nov. 3, 2012 Oct. 29, 2010 Sept. 10, 2010 Nov. 8, 2008 Sept. 18, 2008 Dec. 2, 2006 Oct. 15, 2005 Sept. 18, 2004 Nov. 11, 2000 Nov. 28, 1997

Oklahoma State 33, WVU 26, OT Iowa State 52, WVU 44, 3OT Texas 47, WVU 40, OT WVU 30, TCU 27, OT TCU 39, WVU 38 2OT UConn 16, WVU 13 OT WVU 24, Marshall 21 OT Cincinnati 26, WVU 23 OT Colorado 17, WVU 14 OT WVU 41, Rutgers 39, 3OT WVU 46, Louisville 44, 3OT WVU 19, Maryland 16 OT WVU 31, Rutgers 24, 2OT Pitt 41, WVU 38, 3OT

# Weekly Media Planner (Monday, Oct. 31 - Sunday, Nov. 6) THU (3) WED (2) TUE (1) SAT [5]

Big 12 football conference call -11:40 am - 11:50 am

Dana Holgorsen Media Conference 12 p.m. (Team Room)

FB Player/Assistant Coach Interviews PuskarTeam Room 12:30 p.m.

WBB vs. Concord, Clarksburg, W.Va.

WSOC vs. Texas Tech, Big 12 Championship 12:30 p.m.

VB at Iowa State. 7:30 p.m

Dana Holgorsen Statewide Radio Show

7 p.m. (Kegler's)

WSOC at Big 12 Championship

FB vs. Kansas, ESPN2, 7 p.m.

Rifle vs. Memphis, 8 a.m.

MSOC at Northern Illinois, 8 p.m.

Rowing -Head of Occoquan Fairfax Station, Va. TBA

WREST Mountaineer Quad Campbell - 10 a.m. Ohio - 2 p.m.

Big 12 Championship TRA

WSOC at





# FIFTH-YEAR SENIORS

✓ There are 16 fifth-year seniors on the 2016 roster: Justin Arndt (LB), Christian Brown (DL), Antonio Crawford (CB), Rasul Douglas (CB), Maurice Fleming (CB), Jarrod Harper (S), Nana Kyeremeh (CB), Devonte Mathis (WR), Tony Matteo (OL), Noble Nwachukwu (DL), Tyler Orlosky (OL), Adam Pankey (OL), Rushel Shell (RB), Khairi Sharif (S), Sylvester Townes (OL) and Sean Walters (LB)

# **COACHING STAFF ASSIGNMENTS**

√ Here's a breakdown of the WVU coaching staff assignments for the 2016 season:

Tony Gibson: DC/LB (Field)
Joe Wickline: OC/TE-FB (Press Box)
Blue Adams: CB (Press Box)
Tyron Carrier: WR (Field)
Matt Caponi: S (Field)
Ron Crook: OL (Field)

Mark Scott: Defense/Special Teams (Field)

Ja'Juan Seider: RB (Field) Bruce Tall: DL (Press Box)

# WVU VS. 2016 SLATE

✓ West Virginia owns a 33-29 record against its 2016 opponents The Mountaineers have winning records over BYU, Iowa State, Kansas, Texas, Texas Tech and Youngstown State and are even in their series with Baylor, Missouri, Oklahoma State and TCU.

2016 Opponent	Series Record
Baylor	2-2
BYÚ	
Iowa State	3-1
Kansas	4-1
Kansas State	2-5
Missouri	3-3
Oklahoma	2-6
Oklahoma State	4-4
TCU	3-3
Texas	3-2
Texas Tech	4-2
Youngstown State	2-0
=	

# *30 IS Enough*

- Dating back to 1980, the Mountaineers hold a 186-17-1 record when scoring 30 or more points in a game. During the 1990s, the Mountaineers were 42-4 when scoring 30 or more points in a contest and were 40-2-1 in the '80s when reaching that mark.
- ✓ WVU is 104-13 since 2000 when scoring 30 points or more in a contest.

# SCORING 40 OR MORE POINTS

✓ Under Dana Holgorsen, West Virginia is 19-4 when scoring 40 or more points. Since 2000, the Mountaineers are 52-4 when hitting the 40-point plateau, and WVU is 182-4 all-time when scoring at least 40 points in a game

# **AVERAGE PER DOWN**

- ✓ Here's a breakdown of how the 2016 West Virginia offense has operated on first, second, third and fourth down:
- ✓ On first down, the Mountaineers have run 251 plays and gained 1,661 yards for a 6.6 average. On second down, the Mountaineers have run 185 plays for 1,167 yards and a 6.3 average. On third down, the Mountaineers have run 101 plays for 620 yards and a 6.1 average gain. West Virginia has run six fourth down plays in 2016, gaining 33 yards for a 5.5 average.
- WVU's touchdowns have come 11 times on first down (5 rushing/6 passing), six times on second down (2 rushing/4 passing), seven times on third down (4 rushing/3 passing), and one touchdown on fourth down (1 rushing/0 passing).

# Offensive Analysis

- ✓ Breaking down the West Virginia offensive numbers for the 2016 season shows that the Mountaineers have run a total of 543 plays, 299 coming on the ground and 244 through the air. The rushing game has totaled 1,448 yards for an average of 4.8 yards per carry and 12 touchdowns. The passing attack has totaled 2,033 yards, 13 touchdowns and an average of 13.0 yards per completion.
- ✓ Combine the two and the Mountaineers have turned in 3,481 yards of total offense, 25 touchdowns, an average of 6.4 yards per play, and an average of 31.1 points per game.
- ✓ Deeper analysis shows that the Mountaineer offense has gained 71 first downs by the run and 99 via the pass. On average, West Virginia has totaled 207.0 yards per game on the ground, 290.4 yards per game passing and 497.3 yards per game of total offense.

# COMPARING THE TWO IN THE BIG 12 ...

......

	W۷	ľU	KU	
Scoring Offense	7	(31.1)	10	(19.4)
Rushing Offense	4	(206.9)	9	(102.8)
Scoring Defense	2	(20.6)	9	(39.3)
Rushing Defense	4	(148.0)	8	(210.0)
Passing Offense	5	(290.4)	9	(237.6)
Total Offense	4	(497.3)	10	(340.4)
Passes Had Intercepted	6	(7)	10	(16)
Pass Defense	4	(239.3)	3	(236.1)
Total Defense	3	(387.3)	7	(446.1)
Kickoff Returns	5	(22.5)	6	(19.5)
Punt Returns	9	(2.3)	10	(-0.5)
Net Punting	8	(38.3)	9	(37.5)
Passing Efficiency	5	(147.0)	10	(114.8)
Turnover Margin	T4	(0.00)	10	(-1.8)
Interceptions	3	(7)	5	(6)
Pass Eff. Defense	2	(114.8)	5	(139.0)
First Downs	7	(181)	10	(137)
First Down Defense	2	(147)	7	(178)
Third Down Conv.	3	(48.5)	10	(31.9)
Opponent Third Down	7	(45.3)	1	(35.3)
Fourth Down Conv.	2	(66.7)	10	(27.3)
Opponent Fourth Down	2	(37.5)	4	(41.7)
Sacks By	8	(13)	4	(21)
Sacks Against	2	(13)	7	(20)
Tackles for Loss	9	(34)	3	(64)
Tackles for Loss Allowed	1	(32)	9	(55)
Penalties	3	(42)	4	(43)
Possession Time	3	(30:12)	7	(28:26)
Punt Return Defense	8	(7.4)	10	(12.1)
Kickoff Return Defense	10	(24.9)	4	(20.0)
Turnovers Gained	5	(11)	3	(13)
Fumbles Gained	7	(4)	2	(7)
Red Zone Offense	4	(89%)	9	(80%)
Red Zone Defense	T6	(85.7)	4	(81.0)

# AGAINST RANKED TEAMS

- Beginning with a 27-0 loss to Fordham on Oct. 18, 1941, West Virginia has played 147 games against nationally ranked teams. Of those, 41 have been Mountaineer victories.
- ✓ Since 2001, WVU has posted 19 victories over ranked teams.

# **NATIONAL POLLS**

- ✓ After the Oklahoma State loss, WVU dropped out of the Top 10, ranking No. 14 in the Associated Press Poll and No. 15 in Coaches' Poll.
- ✓ In the Oct. 23 polls, WVU moved into the Top 10, ranking No. 10 in the Associated Press Poll and No. 9 in Coaches' Poll.
- ✓ In the Oct. 16 polls, WVU moved up in the rankings to No. 12 in the Associated Press Poll and No. 13 in the Coaches Poll.
- ✓ In the Oct. 10 polls, WVU was No. 20 in the AP Poll and No. 18 in the Coaches Poll.
- ✓ West Virginia entered both polls for the first time on Oct. 2, appearing at No. 22 in the Associated Press Poll and No. 20 in the Coaches Poll.
- ✓ Posting a 4-0 record to open the 2016 season, WVU started receiving votes in the coaches' poll on Sept. 18.
- √ That marked the first time the Mountaineers have been in the rankings since Sept. 27, 2015 when WVU was No. 23 in the AP Poll and No. 21 in the Coaches' Poll.
- ✓ Since 2011, Dana Holgorsen's squads have bee ranked during five of his six years and have been among the Top 25 during 31 different weeks and in the Top 10 seven weeks.



# ON NETWORK TELEVISION

- √The ESPN2 telecast of the WVU-Kansas game marks the 232nd network television game for West Virginia.
- ✓ All-time WVU is 119-111-1 in nationally televised games.

# MOST TOTAL WINS OVER THE LAST 14 YEARS (2003-16)

Řk.	School	Wins
1.	Boise State	153
2.	Oklahoma	141
3.	LSU	139
4.	Ohio State	136
5.	Oregon	131
6.	TCU	130
	Wisconsin	130
8.	Georgia	129
9.	Virginia Tech	127
10.	Clemson	126
11.	Florida	125
12.	Utah	123
	Texas	123
	USC	123
15.	Auburn	121
16.	West Virginia	118
	Florida State	118
18.	Alabama	117
	Louisville	117
19.	Navy	116
	Nebraska	116

# BEST WINNING PERCENTAGE AWAY FROM HOME (ROAD OR NEUTRAL) OVER THE LAST 14 YEARS (2003-16)

(2000 20)			
Rk.	School	W-L	Winning %
1.	Boise State	67-22	.753
2. 3.	Ohio State	52-17	.754
3.	Oklahoma	57-22	.722
4.	Georgia	54-26	.675
	TCU	54-26	.675
6.	Texas	53-26	.671
	Alabama	47-23	.671
8.	Oregon	53-27	.663
9.	USC	52-27	.658
	Virginia Tech	52-27	.658
11.	LSU	45-24	.652
12.	Utah	54-30	.643
13.	Florida	44-27	.620
14.	Navy	47-33	.589
15.	West Virginia	46-33	.582
	Wisconsin	46-33	.582

# BEST HOME WINNING PERCENTAGE OVER THE LAST 14 YEARS (2003-16)

UVEK INE LAJI 14 IEAKO (2000-10)					
Rk.	School	W-L	Winning %		
1.	Boise State	86-4	.955		
2.	Oklahoma	76-7	.916		
3.	Ohio State	84-12	.875		
4.	LSU	93-14	.869		
5.	Wisconsin	83-14	.856		
6.	USC	70-13	.843		
7.	TCU	76-16	.826		
8.	Oregon	78-18	.813		
9.	Florida	74-18	.804		
10.	Clemson	81-20	.802		
11.	Alabama	69-19	.784		
12.	Utah	68-20	.772		
13.	West Virginia	72-22	.766		
14.	Georgia	74-25	.747		
15.	Virginia Tech	72-25	.742		
16.	lowa	69-25	.734		
17.	Texas Tech	67-26	.720		
18.	Troy	47-19	.712		



JovonDURANTE

## SkylerHOWARD

# <mark>'EST VIRGINIA OFFENSE</mark>

- ✓ WVU's offensive roster includes 19 true freshmen, eight redshirt freshman, three sophomores, seven redshirt sophomores, one junior, eight redshirt juniors, two seniors and six redshirt seniors
- ✓ Nineteen offensive players were used at Oklahoma State, including one quarterback, three running backs, two tight ends/fullbacks, six offensive linemen and seven wide receivers
- ✓ Six players saw action on 70 or more plays at Oklahoma State, nine on 60 or more plays and nine on 50 or more plays
- ✓ Kennedy McKoy and Marcus Simms were the only true freshmen offensively who saw time against Oklahoma State and redshirt freshmen Colton McKivitz saw action.
- ✓ In the Holgorsen era, WVU has thrown for 300 or more yards 33 times, 400 or more 11 times and 500 or more three times
- ✓ In 2016, Skyler Howard has completed 68 passes for more than 10 yards, 29 for more than 20 and 11 for more than 40 yards
- ✓ WVU and Missouri combined for 185 plays, setting a game-high output by two teams at Milan Puskar Stadium, besting the previous mark of 180 vs. Baylor on Sept. 29, 2012
- ✓ The top games for amount of plays during the Holgorsen era:
  - 1. 108 Maryland (2014)
  - 2. 98 Oklahoma State (2015)
  - 3. 96 Maryland (2015)
    - 96 Towson (2014)
  - 5. 94 Texas Tech (2014)
  - 6. 91 Texas Tech (2012)
  - 91 Oklahoma State (2012)
- ✓ WVU ran for 209 yards at Oklahoma State and has run for 150 or more yards in 18 of its last 21 games and 200 or more yards in eight of its last 13 games
- ✓ WVU is ranked No. 4 in the Big 12 and No. 38 nationally in rushing offense averaging 206.9 yards per game
- ✓ In the Holgorsen era, WVU has rushed for 200 or more yards 24 times, 300 or more seven times and 400 or more twice
- ✓ WVU finished with a season high 650 yards of total offense at Texas Tech, marking the ninth straight game with more than 400 yards of total offense at that point and also has had seven of the past 11 games with 450 or more yards of total offense

- ✓ WVU's 650 yards of total offense at Texas Tech was the No. 7 top total offensive performance in school history
- ✓ The Mountaineers are ranked No. 29 in passing efficiency nationally and No. 5 in the Big 12
- ✓ WVU ranked No. 18 nationally and No. 4 in the Big 12 in total offense, averaging 497.3 yards per game
- √ The Mountaineer offense has allowed an average of 1.86 sacks per game in 2016, ranking No. 2 in the Big 12
- ✓ WVU has allowed an average of 4.6 tackles for loss a game, ranking No. 16 nationally and leading the Big 12
- ✓ The top games for total first downs in school history
  - 1. 37 Maryland (2015)
  - 2. 36 Washington & Lee (1923)
  - 3. 35 Syracuse (1993)
  - 4. 34 Colorado State (1980)
  - 5. 33 Maryland (2014)
    - 33 Towson (2014)
    - 33 Baylor (2014)
    - 33 Baylor (2012)

Number of 40+ Yard Receptions since 2015

2015	2016	Total
11	9	20
9	6	15
6	7	13
5	8	13
8	5	13
	11 <b>9</b> 6 5	11 9 <b>9 6</b> 6 7 5 8

Number of 50+ Yard Receptions since 2015 Name, School 2015 2016 Total Taywan Taylor, Western Kentucky Shelton Gibson, West Virginia 6 4 10 Carlos Henderson, Louisiana Tech 5 5 10 Ncholas Norris, Western Kentucky 6 3 9 8 Cody Thompson, Toledo James Washington, Oklahoma State

Number of 40+ Yard Passes since 2015 Name, School Patrick Mahomes, Texas Tech Skyler Howard, West Virginia Total 2015 2016 21 13 34 26 10 16 Dane Evans, Tulsa 8 26 18 Baker Mayfield, Oklahoma 15 11 26 Nick Mullens, USM 8 17 Brett Stockstill, Middle Tennesee 18

Number of 50+ Yard Passes since 2015						
Name, School	2015	2016	Total			
Patrick Mahomes, Texas Tech	11	9	20			
Skyler Howard, West Virginia	11	7	18			
Nick Mullens, USM	9	8	17			

Baker Mayfield, Oklahoma





√When WVU has passed for 300 or more yards in the past 10 years, its record is 27-11.

	or More Yards Passing (Last n	
656	Baylor (2012)	70-63/W
532	Arizona State (2015)	43-42/W
511	Maryland (2014)	40-37/W
469	Connecticut (2011)	43-16/W
463	LSU (2011)	21-47/L
448	James Madison (2012)	42-12/W
431	Norfolk State (2011)	55-12/W
410	Louisville (2011)	35-28/L
407	Kansas (2012)	59-10/W
407	Clemson (2011)	70-33/W
401	Oklahoma State (2012)	55-34/L
389	Youngstown State (2016)	38-21/W
388	at Maryland (2011)	37-31/W
376	Oklahoma (2014)	45-33/L
372	at Cincinnati (2011)	24-21/W
365	vs. Alabama (2014)	33-23/L
359	Georgia Southern (2015)	44-0/W
	Georgia State (2013)	41-7/W
355	Towson (2014)	54-0/W
356	Iowa State (2013)	44-52/L
352	Rutgers (2010)	35-10/W
346	Texas A&M (2014)	45-37/L
338	Maryland (2012)	31-21/W
338	at Syracuse (2011)	49-23/L
334	East Carolina (2009)	35-20/W
332	vs. BYU (2016)	35-32/W
332	North Carolina (2008)	31-30/W
324	Marshall (2012)	69-34/W
322	Baylor (2014)	41-27/W
320	Oklahoma State (2013)	30-21/W
320	Oklahoma (2012)	50-49/L
318	Texas Tech (2016)	48-17W
316		24-21/W (OT
313	Liberty (2015)	41-17/W
310	Kansas State (2012)	26-20/L
302	Kansas (2014)	33-14/W
302	Auburn (2009)	30-41/L
301	Texas Tech (2014)	37-34/W
Bold = F	lolgorsen Era	

- ✓ WVU has converted 48.5 percent of its thirddown attempts in 2016, ranking No. 16 nationally and No. 3 in the Big 12
- ✓ WVU is averaging 290.4 passing yards per game in 2016, ranking No. 24 nationally and No. 5 in the Big 12
- WVU has had at least one receiver with more than 100 yards receiving in eight of the past ten games,dating back to lowa State in 2015
- ✓ The Mountaineer offense has scored on 10 drives of 80 or more yards, including drives of 91, 89 and 83 at Texas Tech
- ✓ Shelton Gibson has eight catches of 30 yards or more in 2016. Seven of the eight have led to a WVU score, six touchdowns and one field goal.

- ✓ Senior Dakiel Shorts Jr. leads the team with at least one reception in each of the last 20 games. Rushel Shell III is second on the team with at least one reception in 16 straight games.
- ✓ The win over Kansas State marks the first time since 2005 that WVU has been shutout in the first half and came back to win the game.
- ✓ The 16 points scored against Kansas State marks the lowest amount of points that WVU has scored and still claimed victory in the Dana Holgorsen era.
- ✓ WVŪ has converted 66.7 percent of its fourthdown attempts in 2016, ranking No. 14 nationally and No. 2 in the Big 12

# **WEST VIRGINIA DEFENSE**

- WVU's defensive roster includes 20 true freshmen, 10 redshirt freshmen, one sophomore, three redshirt sophomores, nine juniors, four redshirt juniors, two seniors and 10 redshirt seniors
- √ Nineteen defensive players were used at Oklahoma State, including six defensive linemen, five linebackers, five cornerbacks and three safeties
- √ Three players were used on 70 or more plays, while seven players were used on 60 or more plays and 10 were used on 50 or more plays
- ✓WVU had a season high four sacks at Texas Tech, marking the most sacks since finishing with five against lowa State in 2015
- ✓ WVU has not allowed an opponent to complete more than 50 percent of its third-down attempts in 30 of the past 32 games. The streak was at 27 straight before the BYU game.
- ✓ West Virginia's defense hasn't allowed a Big 12 opponent to complete 50 percent or higher of its third-down attempts,in 24 of the past 25 games
- √ The WVU defense is ranked No. 30 nationally and No. 2 in the Big 12 in pass efficiency defense
- √WVU has held its opponent to less than 300 yards passing 23 times in the past 33 games, including 11 of the last 13 games
- ✓ Since the beginning of the 2014 season, WVU held its opponents to less than 100 yards rushing 10 times, 15 times under 150 yards and 23 times under 200 yards

WVU'S MULTI 100-YARD RECEIVING GAMES					
Season	2	3	Total		
	100-yard	100-yard			
	Receivers	Receivers			
2015	1	0	1		
2014	3	0	3		
2012	2	1	3		
2011	3	1	4		
1998	1	0	1		
1997	1	0	1		
1996	2	0	2		
1995	2	0	2		
1994	1	0	1		
1993	2	0	2		
1972	1	0	1		

WVU'S MU	JLTI 100-YARD RECEIVING	GAMES
9/5/15	Georgia Southern	W/44-0
	Shelton Gibson (3/130/1)	
10/11/14	Jovon Durante (3/121/1) at Texas Tech	W, 37-34
10/11/14	Kevin White (13/123/1)	11, 37 34
	Jordan Thompson (6/109/1)	
9/20/14	Oklahoma	L, 33-45
	Kevin White (10/173/1)	
9/13/14	Mario Alford (7/101/1) at Maryland	W, 40-37
2/13/14	Kevin White (13/216/1)	W, 40-37
	Mario Alford (11/131/2)	
12/1/12	Kansas	W, 59-10
	Stedman Bailey (11/159/2)	
9/29/12	Tavon Austin (4/110/0)	W, 70-63
9/29/12	<b>Baylor</b> Stedman Bailey (13/303/5)	W, 70-63
	Tavon Austin (14/215/2)	
	J.D. Woods (13/114/1)	
9/15/12	James Madison	W, 42-12
	Stedman Bailey (13/173/3)	
	Tavon Austin (11/113/1)	141 04 04
11/12/11	at Cincinnati	W, 24-21
	Tavon Austin (9/126/0) Stedman Bailey (6/104/1)	
10/8/11	Connecticut	W, 43-16
	Stedman Bailey (7/178/2)	,
	Ivan McCartney (6/131/0)	
9/24/11	LSU	L, 21-47
	Tavon Austin (11/187/0)	
0/17/11	Stedman Bailey (8/115/1)	W 27 21
9/17/11	at Maryland Tavon Austin (11/122/0)	W, 37-31
	Stedman Bailey (8/113/1)	
	Ivan McCartney (8/101/0)	
11/27/98	at Pitt	W, 52-14
	Shawn Foreman (5/115/1)	
40/00/07	Khori Ivy (6/113/2)	
12/29/97	Georgia Tech Jerry Porter (4/124/2)	L, 30-35
	Shawn Foreman (12/110/0)	
11/9/96	at Rutgers	W, 55-14
	David Saunders (11/178/2)	
	Shawn Foreman (6/164/2)	
10/5/96	Boston College	W, 34-17
	David Saunders (8/191/1)	
11/4/95	Rahsaan Vanterpool (9/152/1) <b>Rutgers</b>	W, 59-26
11/4/23	David Saunders (8/149/2)	W, 33-20
	Lovett Purnell (3/134/2)	
9/2/95	Purdue	L, 24-26
	Lovett Purnell (8/149/0)	
40/45/04	David Saunders (6/130/0)	144 477 44
10/15/94	at Pitt Rahsaan Vanterpool (9/205/2)	W, 47-41
	Zach Abraham (6/180/2)	
11/6/93	Rutgers	W, 58-22
	Mike Baker (8/172/2)	
	Jay Kearney (4/106/0)	
9/18/93	at Maryland	W, 42-37
	Mike Baker (8/126/1)	
9/23/72	Jay Kearney (3/104/1) at Virginia	W, 48-10
J123/12	Marshall Mills (7/132/1)	11, 40-10
	Danny Buggs (3/113/2)	









Rasul DOUGLAS

# **WEST VIRGINIA DEFENSE**

- ✓ WVU held Texas Tech's running attack to just 34 yards, the fewest number of rushing yards since Kansas State finished with one in 2014
- ✓ During the past two seasons, WVU held its opponents to less than 35 percent on third down 22 times; less than 30 percent 12 times
- ✓ The WVU defense has forced a turnover in six of the seven games in 2016 and 11 of the last 13 games
- ✓ Dating back to 2014 under Tony Gibson, the defense has forced a turnover in 25 of 33 games
- √ WVU's defense is giving up 20.6 points per game during the 2016 season, ranking No. 24 nationally and No. 2 in the Big 12 in scoring defense
- ✓ WVU's defense has held Big 12 opponents to fewer than 25 points in seven of the past eight games
- ✓ WVU's defense has seven interceptions in 2016, ranking No. 3 in the Big 12
- ✓ WVU has four defensive backs, Rasul Douglas, Antonio Crawford, Maurice Fleming and Jeremy Tyler, that are ranked in the top 15 in the Big 12 in passes defended, the most of any team in the conference
- ✓ Douglas is No. 27 nationally and No. 4 in the league in interceptions
- ✓ WVU's defense ranks No. 27 nationally and No. 2 in the Big 12 in first downs allowed
- ✓ The WVU defense gave up a season-low 17 first downs against Oklahoma State, tying Kansas State earlier this year.
- ✓ The top games for amount of defensive plays during the Holgorsen era:
  - 1. 101 Marshall (2012)
  - 2. 100 Missouri (2016)
  - 3. 94 Baylor (2013)
  - 4. 92 Iowa State (2013)
  - 92 Baylor (2012)
  - 6. 90 Iowa State (2014)
  - 90 Texas (2013)
  - 8. 89 Syracuse (2012)
  - 9. 87 Oklahoma State (2013)
    - 87- TCU (2013)
    - 87 Maryland (2011)

# **WEST VIRGINIA SPECIAL TEAMS**

- ✓ In 2016, West Virginia featured a new long snapper (Nick Meadows), holder (Billy Kinney), kicker (Mike Molina) and punter (Billy Kinney)
- ✓ Key note about the new specialists is that all three hail from West Virginia. Meadows (Williamstown), Kinney (Morgantown) and Molina (Hurricane)
- ✓ Molina is 11-of-15 on field goals with a long of 38 yards
- Molina is No. 2 in the Big 12 Conference and No. 22 nationally in FGs made per game
- ✓ Molina is No. 5 in the Big 12 and No. 57 nationally in field goal percentage
- ✓ Molina ranks No. 6 in Big 12 scoring and No. 4 in Big 12 scoring by kickers
- ✓ Molina ranks No. 44 nationally in scoring
- ✓ Kinney is No. 2 in Big 12 punting, averaging 44.0 yards per punt. He currently does not have enough punts to qualify nationally, but was last ranked at No. 23 going into the Oklahoma State game.
- ✓ Shelton Gibson ranks No. 4 in the Big 12 in kickoff returns and No. 56 nationally (23.0)
- ✓ Gary Jennings ranks No. 5 in Big 12 punt returns
- ✓ The top national ranking for WVÜ in special teams categories is No. 43 in kickoff returns followed by No. 47 in net punting
- ✓ The top Big 12 ranking for the Mountaineers in special teams categories is No. 5 in kickoff returns

- ✓ Gibson and Jennings are the only two Mountaineers to register returns in 2016
- ✓ Special teams notes vs. Oklahoma State showed a 45.3 punting avg., two made field goals with a long of 36 yards, a 63.0 kickoff avg. and a long kickoff return of 27 yards
- Top special teams tacklers at Oklahoma State were Maurice Fleming with two tackles on kickoff return defense and Khairi Sharif with one tackle on punt return defense.
- ✓ Strong special teams effort vs. TCU, forcing two Horned Frog turnovers on kickoffs
- ✓ Marvin Gross leads the team in special teams tackles with six, followed by Shane Commodore, Sharif, Fleming and David Long with four each.

# ROWI FLICIRI

- ✓ With its sixth win of the 2016 season against TCU, WVU now is bowl eligibile for the third straight season, fifth under head coach Dana Holgorsen and 34th bowl game in school history.
- ✓ In 2015, WVU defeated Arizona State, 43-42, in the Motel 6 Cactus Bowl in Phoenix, Ariz.

# TOP 5 COACH

- ✓ With his 34-10 win against TCU on Oct. 22, WVU coach Dana Holgorsen earned his 42nd win as the head coach. He is tied for No. 5 with former Mountaineer head coach and hall of famer Bobby Bowden (1970-75).
- He needs one more win to take sole possession of fifth place and two more wins to tie Ira Errett Rodgers (44) for fourth place.

-BY-WEER	<i>( NATIONAL RAI</i> USA Today	NKINGS BCS
	1	
RV	RV	
	RV	
	RV	
RV	RV	
22	20	
20	18	
12	13	
10	9	
14	15	
	AP	RV RV RV RV RV RV 22 20 20 18 12 13 10 9

# DANA HOLGORSEN YEAR-BY-YEAR COMPARISON (AFTER 7 GAMES)

	2016	2015	2014	2013	2012	2011	
Scoring Offense	31.1	32.6	37.3	24.4	41.1	38.3	
Scoring Defense	20.6	28.9	27.1	29.7	39.9	25.4	
Rushing Offense	206.9	208.7	176.7	152.6	148.3	115.4	
Rushing Defense	148.0	176.1	167.3	196.0	133.4	130.4	
Passing Offense	290.4	254.1	361.7	246.6	352.4	374.4	
Pass Defense	239.3	255.3	215.0	257.1	360.1	191.4	
Total Offense	497.3	462.9	538.4	399.1	500.7	489.9	
Total Defense	387.3	431.4	382.3	453.1	493.6	321.4	
Total Turnovers (WVU/Opp)	11/11	13/16	15/4	16/17	5/10	11/9	
WVU Turnovers (Int/Fumbles)	7/4	7/6	5/10	7/9	3/2	6/5	
Opp Turnovers (Int/Fumbles)	7/4	13/3	4/0	8/9	5/5	6/3	
Third Down Conv.	49/101 (49%)	44/115 (38%)	61/124 (49%)	33/106 (31%)	47/93 (51%)	44/95 (46%)	
Opponent Third Down	53/117 (45%)	29/97 (30%)	37/112 (33%)	48/113 (42%)	52/101 (51%)	41/106 (39%)	
Sacks By	13	12	12	9	16	8	
Sacks Against	13	20	15	14	12	11	



# PRONUNCIATION GUIDE

LAST NAMES	
Arndt (Justin)	like Yarn-dt
Behrndt (Chase)	like parent
Buccigossi (Jacob)	
Cajuste (Yodny)	ka-JUST
Carozza (D.J.)	kuh-rose-uh
Chugunov (Chris)	
Durante (Jovon)	duh-rant
Groh (John)	
Gross (Marvin)	
Kyeremeh (Nana)	Ky-rum
Lazard (Marcell)	Lah-zard
Mahone (Sean)	muh-hone
Matteo (Tony)	muh-TAY-O
Nwachukwu (Noble)	wah-Chew-coo
Orlosky (Tyler)	or-Losk-E
Pegues (Xavier)	pah-Geese
Sandwisch (Zach)	
Seider (Ja'HShaun)	Sy-der
Sharif (Khairi)	share-EEf
Thimons (Logan)	timmons
Vucelik (Matt)	

# **FIRST NAMES**

Daikiel (Shorts) da-Keel Deamonte (Lindsay) Dee-a-monty Dontae (Angus). Don-tay Dravon (Henry) Dray-vaughn Hodari (Christian) hoe-Darr-E Jaleel (Fields) jah-leel Ja'HShaun (Seider) Ja-Shaun Jacquez (Adams) Jock-ez Jashawn (Banks) Juh-shawn Jovon (Durante) Joe-vaughn Ka'Raun (White) kuh-ron Khairi (Shariff). kuh-harr-E
Dontae (Angus)
Dravon (Henry)
Hodari (Christian)
Jaleel (Fields)
Ja'HShaun (Seider) Ja-Shaun Jacquez (Adams) Jock-ez Jashawn (Banks) Juh-shawn Jovon (Durante) Joe-vaughn Ka'Raun (White) kuh-ron
Jacquez (Adams) Jock-ez Jashawn (Banks) Juh-shawn Jovon (Durante) Joe-vaughn Ka'Raun (White) kuh-ron
Jovon (Durante) Joe-vaughn Ka'Raun (White) kuh-ron
Ka'Raun (White)kuh-ron
Kilalii (Ollaliii)Kuli-liali-L
Kyzir (White)KI-zeer
Rasul (Douglas)Ra-sewell
Rushel (Shell) rush-ell
Toyous (Avery)Toy-es
Trevon (Wesco)Trev-on
Xavier (Pegues) X-zay-vee-err
Xavier (Preston)X-zay-vee-err

# **Online Prounciation Guide**

✓ A pronunciation guide provided by TheNameEngine.com also can be found at WVUsports.com on the football roster page. To hear a pronunciation of these names, click on the ear icon beside the name and a correct pronounciation will be provided.

# NCAA ALL-TIME LEADERS BY VICTORIES

NOAN ALL TIME LEADERS DI TIGIORILO				
Team	Years	Games	Record	Pct.
<ol> <li>Michigan</li> </ol>	138	1,299	944-331-36	.741
2. Notre Dame	129	1,254	895-317-42	.730
3. Texas	125	1,280	890-357-33	.708
<ol><li>Nebraska</li></ol>	129	1,296	887-369-40	.700
<ol><li>Ohio State</li></ol>	129	1,256	882-321-53	.723
6. Alabama	123	1,242	872-326-43	.719
<ol><li>Oklahoma</li></ol>	123	1,241	867-321-53	.720
8. Penn State	131	1,288	862-384-41	.685
9. Tennessee	121	1,252	825-374-53	.680
10. USC	124	1,207	817-336-54	.699
11. Georgia	124	1,261	790-417-54	.648
12. LSU	124	1,228	775-406-47	.650
13. Auburn	125	1,222	747-429-47	.631
14. West Virginia	125	1,261	733-483-45	.599
15. Texas A&M	123	1,239	724-467-48	.604
Virginia Tech	124	1,229	724-460-46	.608
17. Georgia Tech	125	1,251	720-488-43	.593
18. Pitt	128	1,271	710-518-43	.576



# 125 Years of WVU Football

- √ The 2016 football season marks the 125th year
  of football at West Virginia.
- ✓ As part of the 125th year celebration, fans can visit a website devoted to the special season – WVUsports.com/125 - which has special features, classic videos, interactive graphics and fan poll voting.
- √ Fans are also encouraged to use the hashtag #WVU125 when posting photos and videos throughout the season.

# **MOUNTAINEER ENERGIZERS**

- ✓ When looking at career plays logged by Mountaineer players, 15 players have seen action on more than 1,000 plays and four players have more than 2,000.
- ✓ Leading the group in career plays are senior offensive lineman Tyler Orlosky, who has recorded 3,089 plays over his career, 2,935 offensive plays and 154 on special teams. Senior offensive lineman Adam Pankey has seen action on 2,600 plays, 2,431 on offense and 169 on special teams. Senior wide receiver Daikiel Shorts Jr. has been used on 2,378 plays, 2,153 on offense and 225 on special teams.

# **NFL MOUNTAINEERS**

✓ There are 21 former Mountaineers on NFL rosters in 2016, playing for 15 different teams.



Daryl Worley Nick Kwiatkoski Kevin White Will Clarke Adam Jones Don Barclay KJ Dillon Pat McAfee Will Johnson J.T. Thomas Geno Smith Bruce Irvin Karl Joseph Najee Goode Wendell Smallwood Mark Glowinski Tavon Austin Charles Sims Keith Tandy Quinton Spain Terence Garvin

Carolina Panthers Chicago Bears Chicago Bears Cincinnati Bengals Cincinnati Bengals Green Bay Packers Houston Texans Indianapolis Colts New York Giants New York Giants New York Jets Oakland Raiders Oakland Raiders Philadelphia Eagles Philadelphia Eagles Seattle Seahawks St. Louis Rams Tampa Bay Buccaneers Tampa Bay Buccaneers Tennessee Titans Washington Redskins

# 2016 HOME AND AWAY

Rushing         Att-Yds-Avg         Avg/Gm           Home (4-0)         .177-758-4.3         189.5           Away (2-1)         .122-690-5.7         .230.0           Passing         Comp-Att-Yds-TD-Int         Avg/Gm           Home (4-0)         .83-134-1,171-10-4         .292.8           Away (2-1)         .76-110-862-3-3         .287.3           Total Offense         Rush-Pass-Total         Avg/Gm           Home (4-0)         .758-1,171-1,929         .482.2           Away (2-1)         .690-862-1,552         .517.3           Rush Defense         Att-Yds-Avg         Avg/Gm           Home (4-0)         .159-637-4.0         .159.2
Away (2-1)       122-690-5.7       230.0         Passing       Comp-Att-Yds-TD-Int       Avg/Gm         Home (4-0)       83-134-1,171-10-4       292.8         Away (2-1)       76-110-862-3-3       287.3         Total Offense       Rush-Pass-Total       Avg/Gm         Home (4-0)       758-1,171-1,929       482.2         Away (2-1)       690-862-1,552       517.3         Rush Defense       Att-Yds-Avg       Avg/Gm
Passing         Comp-Att-Yds-TD-Int         Avg/Gm           Home (4-0)         83-134-1,171-10-4         292.8           Away (2-1)         76-110-862-3-3         287.3           Total Offense         Rush-Pass-Total         Avg/Gm           Home (4-0)         758-1,171-1,929         482.2           Away (2-1)         690-862-1,552         517.3           Rush Defense         Att-Yds-Avg         Avg/Gm
Home (4-0)       83-134-1,171-10-4       292.8         Away (2-1)       76-110-862-3-3       287.3         Total Offense       Rush-Pass-Total       Avg/Gm         Home (4-0)       758-1,171-1,929       482.2         Away (2-1)       690-862-1,552       517.3         Rush Defense       Att-Vds-Avg       Avg/Gm
Away (2-1)
Away (2-1)
Home (4-0)
Home (4-0)
Away (2-1)
Away (2-1)
Rush Defense Att-Yds-Avg Avg/Gm
Hussi Detense Att-Yds-Avg Avg/Gm
Horrie (4-0)
Away (2-1)
Pass Defense Comp-Att-Yds-TD-Int Avg/Gm
Home (4-0)
Away (2-1)
Total Defense Rush-Pass-Total Avg/Gm
Home (4-0)
Away (2-1)







# **WEST VIRGINIA CAREER RANKINGS**

TOTAL OFFENSE  1. Geno Smith/2009-11	1,467/10,529 1,100/7,827 1,286/7,598 1,018/7,334 1,002/6,832
RUSHING YARDS  1. Avon Cobourne/1999-2002	
## OUTON CONTROL OF THE RESEARCH WAS ARRESTED FOR THE RESEARCH WAS	684/4,480 432/2,161 491/2,040 234/1,138 247/825
RUSHING ATTEMPTS  1. Avon Cobourne/1999-2002  2. Amos Zereoue/1996-98  3. Noel Devine/2007-10  4. Pat White/2005-08  5. Steve Slaton/2005-06  6. Robert Walker/1992-95  7. Robert Alexander/1977-80  8. Rasheed Marshall/2001-04  9. Quincy Wilson/1999-2003  10. Garrett Ford Sr./1965-67  11. Undra Johnson/1985-88  12. Rushel Shell III/2014-16	786 728 684 664 529 491 474 453

2		
1	O WILL	
3.	Major Harris/1987-89 Walter Easley/1976-77, 79-80	434
4.	Adrian Murrell/1990-92	430
6.	Wendell Smallwood/2013-15	425
7.	Robert Greshman/1968-70	417
8.	Arthur Owens/1972-75	416
2119	SHING TOUCHDOWNS	Touchdowns
	Steve Slaton/2005-07	50
2.	Pat White/2005-08	47
3.	Avon Cobourne/1999-2002	42
	Ira Errett Rodgers/1915-19	
5.	Amos Zereoue/1996-98	
). ,	Noel Devine/2007-10	
7. 3.	Rasheed Marshall/2001-04 Kerry Marbury/1971-72	
). ).	Undra Johnson/1985-88	
	Rushel Shell III/2014-16	20
-	Quincy Wilson/1999-2003	
	Fred Wyant/1952-55	
DEI	CEPTIONS	YARDS/CATCHES
	Eriuna	IMNUJ/UMIUNE
	Tayon Austin/2009-12	3 413/288
. 	Tavon Austin/2009-12 Stedman Bailey/2010-12	3,413/288
]. 2. 3,	Stedman Bailey/2010-12	3,413/288
2.	Stedman Bailey/2010-12  Jock Sanders/2007-10  David Saunders/1995-98	3,413/288 3,218/210 1,980/206 2,608/191
2. 3, 1. 5.	Stedman Bailey/2010-12 Jock Sanders/2007-10 David Saunders/1995-98 Shawn Foreman/1995-98	3,413/288 3,218/210 1,980/206 2,608/191 2,347/169
2. 3, 1. 5.	Stedman Bailey/2010-12	3,413/288 3,218/210 1,980/206 2,608/191 2,347/169 2,402/160
2. 3, 1. 5.	Stedman Bailey/2010-12	3,413/288 3,218/210 1,980/206 2,608/191 2,347/169 2,402/160
2. 3, 4. 5. 5. 7.	Stedman Bailey/2010-12	3,413/288 3,218/210 1,980/206 2,608/191 2,347/169 2,402/160 1,943/153
2. 3, 1. 5. 5.	Stedman Bailey/2010-12	3,413/2883,218/2101,980/2062,608/1912,347/1692,402/1601,943/1531,905/155
2. 3, 4. 5. 5. 7. 3.	Stedman Bailey/2010-12	3,413/2883,218/2101,980/2062,608/1912,347/1692,402/1601,943/1531,905/1581,550/133
2. 3, 4. 5. 5. 7. 3.	Stedman Bailey/2010-12	3,413/2883,218/2101,980/2062,608/1912,347/1692,402/1601,943/1531,955/1581,550/133
2. 3, 4. 5. 5. 7. 3. 10.	Stedman Bailey/2010-12	3,413/2883,218/2101,980/2062,608/1912,347/1692,402/1601,943/1531,955/1581,550/133
2. 3, 1. 5. 5. 3. 10. 10.	Stedman Bailey/2010-12	3,413/2883,218/2101,980/2062,608/1912,347/1692,402/1601,943/1531,955/1581,550/133
2. 33, 4. 55. 56. 7. 38. 10. 10.	Stedman Bailey/2010-12	3,413/2883,218/2101,980/2062,608/1912,347/1692,402/1601,943/1531,905/1551,954/1441,550/133  CATCHES/YARDS98/71098/710
2. 3, 1. 5. 7. 3. 10. <b>?</b> <b>?</b> <b>?</b> <b>?</b> <b>!</b>	Stedman Bailey/2010-12	
2. 3, 1. 5. 5. 3. 9. 10. <b>?</b> <b>?</b> <b>?</b> <b>?</b>	Stedman Bailey/2010-12	
2. 3, 1. 5. 7. 3. 10. <b>?</b> <b>?</b> <b>?</b> <b>?</b> <b>!</b>	Stedman Bailey/2010-12	
2. 3, 4. 5. 5. 7. 3. 10. 7. 10. 7. 10.	Stedman Bailey/2010-12	
2. 33, 4. 55. 56. 7. 38. 10. 7. 38. 4. 56. 56.	Stedman Bailey/2010-12	
2. 33, 4. 55. 56. 7. 38. 10. 7. 38. 4. 56. 56.	Stedman Bailey/2010-12	
2. 3, 1. 5. 5. 7. 3. 9. 10. 7. 11. 5. 10.	Stedman Bailey/2010-12	
2. 3, 1. 5. 5. 7. 3. 9. 10. 7. 11. 5. 10.	Stedman Bailey/2010-12	

<i>REC</i> 1.		
1.	CEIVING YARDS	CATCHES/YARDS
	Tavon Austin/2009-12	288/3,413
2.	Stedman Bailey/2010-12	210/3,218
3.	David Saunders/1995-98	191/2,608
4.	Khori Ivy 1997-2000	160/2,402
5.	Shawn Foreman/1995-98	169/2.347
6.	Rahsaan Vanterpool/1993-96	
7.	Kevin White/2013-14	144/1 954
8.	Jock Sanders/2007-10	206/1 980
9.	Rich Hollins/1980-83	
	Daikiel Shorts Jr./2013-16	153/1 0/3
	Cedric Thomas/1976-80	
	Antonio Brown/1998-2001	
	Chris Henry/2003-04	
	Darrell Miller/1978-82	
	Danny Buggs/1972-74	
16.	Steve Lewis/1974-78	111/1,/18
17.	Darius Reynaud/2005-07	133/1,550
18.	Marshall Mills/1972-74	104/1,501
19.	Mario Alford/2013-14	92/1,497
20.	Shelton Gibson/2013-16	68/1,481
	INING BACK RECEIVING YARDS	
1.	Jim Braxton/1968-70	
2.	Steve Slaton/2005-07	805/65
3.	Noel Devine/2007-10	710/98
4.	Tom Gray/1982-84	622/73
5.	Wendell Smallwood/2013-15	618/68
6.	Robert Alexander/1977-80	551/61
7.	Mickey Walczak/1978-82	
8.	Avon Cobourne/1999-2002	459/59
9.	Andrew Buie/2011-12	477/48
	Wendell Smallwood/2013-14	458/42
	Charles Sims/2013	
	Amos Zereoue/1996-98	
	Adrian Murrell/1991-92	
14. 15	Rodney Woodard/1991-93	340/45
15.	Robert Gresham/1968-70	340/45
15.	Robert Gresham/1968-70Rushel Shell III/2014-16	340/45
15. <b>16.</b>	Robert Gresham/1968-70Rushel Shell III/2014-16	
15. <b>16.</b> <i>Tou</i>	Robert Gresham/1968-70 Rushel Shell III/2014-16	
15. <b>16.</b> <i>Tou</i> 1.	Robert Gresham/1968-70  Rushel Shell III/2014-16  ICHDOWN RECEPTIONS  Stedman Bailey/2010-12	
15. <b>16.</b> <i>Tou</i> 1. 2.	Robert Gresham/1968-70  Rushel Shell III/2014-16  ICHDOWN RECEPTIONS  Stedman Bailey/2010-12  Tavon Austin/2009-12	
15. <b>16.</b> <b>Tou</b> 1. 2. 3.	Robert Gresham/1968-70  Rushel Shell III/2014-16  ICHDOWN RECEPTIONS  Stedman Bailey/2010-12  Tavon Austin/2009-12  Cedric Thomas/1976-80	
15. <b>16.</b> <b>Tou</b> 1. 2. 3. 4.	Robert Gresham/1968-70  Rushel Shell III/2014-16  ICHDOWN RECEPTIONS  Stedman Bailey/2010-12  Tavon Austin/2009-12  Cedric Thomas/1976-80  Chris Henry/2003-04	
15. <b>16.</b> <b>Tou</b> 1. 2. 3. 4. 5.	Robert Gresham/1968-70  Rushel Shell III/2014-16  ICHDOWN RECEPTIONS  Stedman Bailey/2010-12  Tavon Austin/2009-12  Cedric Thomas/1976-80  Chris Henry/2003-04  Darius Reynaud/2005-07	
15. <b>16.</b> <b>Tou</b> 1. 2. 3. 4. 5.	Robert Gresham/1968-70 <b>Rushel Shell III/2014-16</b>	
15. <b>16.</b> <b>Tou</b> 1. 2. 3. 4.	Robert Gresham/1968-70 <b>Rushel Shell III/2014-16</b>	
15. <b>Tou</b> 1. 2. 3. 4. 5.	Robert Gresham/1968-70  Rushel Shell III/2014-16  ICHDOWN RECEPTIONS  Stedman Bailey/2010-12  Tavon Austin/2009-12  Cedric Thomas/1976-80  Chris Henry/2003-04  Darius Reynaud/2005-07  Khori Ivy/1997-2000  David Saunders/1995-98  Reggie Rembert/1988-89	
15. <b>16.</b> <b>Tou</b> 1. 2. 3. 4. 5.	Robert Gresham/1968-70  Rushel Shell III/2014-16  ICHDOWN RECEPTIONS  Stedman Bailey/2010-12  Tavon Austin/2009-12  Cedric Thomas/1976-80  Chris Henry/2003-04  Darius Reynaud/2005-07  Khori Ivy/1997-2000  David Saunders/1995-98  Reggie Rembert/1988-89  Shawn Foreman/1995-98	
15. <b>Tou</b> 1. 2. 3. 4. 5.	Robert Gresham/1968-70  Rushel Shell III/2014-16  ICHDOWN RECEPTIONS  Stedman Bailey/2010-12  Tavon Austin/2009-12  Cedric Thomas/1976-80  Chris Henry/2003-04  Darius Reynaud/2005-07  Khori Ivy/1997-2000  David Saunders/1995-98  Reggie Rembert/1988-89	
15. <b>TOU</b> 1. 2. 3. 4. 5.	Robert Gresham/1968-70  Rushel Shell III/2014-16  ICHDOWN RECEPTIONS  Stedman Bailey/2010-12  Tavon Austin/2009-12  Cedric Thomas/1976-80  Chris Henry/2003-04  Darius Reynaud/2005-07  Khori Ivy/1997-2000  David Saunders/1995-98  Reggie Rembert/1988-89  Shawn Foreman/1995-98	
15. <b>16.</b> <b>TOU</b> 1. 2. 3. 4. 5. 7. 9.	Robert Gresham/1968-70  Rushel Shell III/2014-16  ICHDOWN RECEPTIONS  Stedman Bailey/2010-12  Tavon Austin/2009-12  Cedric Thomas/1976-80  Chris Henry/2003-04  Darius Reynaud/2005-07  Khori Ivy/1997-2000  David Saunders/1995-98  Reggie Rembert/1988-89  Shawn Foreman/1995-98  Rich Hollins/1981-83  Kevin White/2013-14  Danny Buggs/1972-74	
15. 16. TOU 1. 2. 3. 4. 5. 7. 9. 11.	Robert Gresham/1968-70	
15. 16. TOU 1. 2. 3. 4. 5. 7. 9. 11.	Robert Gresham/1968-70  Rushel Shell III/2014-16  ICHDOWN RECEPTIONS  Stedman Bailey/2010-12  Tavon Austin/2009-12  Cedric Thomas/1976-80  Chris Henry/2003-04  Darius Reynaud/2005-07  Khori Ivy/1997-2000  David Saunders/1995-98  Reggie Rembert/1988-89  Shawn Foreman/1995-98  Rich Hollins/1981-83  Kevin White/2013-14  Danny Buggs/1972-74	
15. 16. TOU 1. 2. 3. 4. 5. 7. 9. 11.	Robert Gresham/1968-70	
15. 16. TOU 1. 2. 3. 4. 5. 7. 9. 11.	Robert Gresham/1968-70	
15. <b>Tou</b> 1. 2. 3. 4. 5. 7. 9. 11. 13.	Robert Gresham/1968-70	
15. <b>Tou</b> 1. 2. 3. 4. 5. 7. 9. 11. 13.	Robert Gresham/1968-70	
15. <b>TOU</b> 1. 2. 3. 4. 5. 7. 9. 11. 13. 14.	Robert Gresham/1968-70	
15. <b>TOU</b> 1. 2. 3. 4. 5. 7. 9. 11. 13. 14.	Robert Gresham/1968-70  Rushel Shell III/2014-16	
15. <b>TOU</b> 1. 2. 3. 4. 5. 7. 9. 11. 13. 14.	Robert Gresham/1968-70  Rushel Shell III/2014-16	
15. <b>TOU</b> 1. 2. 3. 4. 5. 7. 9. 11. 13. 14.	Robert Gresham/1968-70  Rushel Shell III/2014-16	



30



# **WEST VIRGINIA CAREER RANKINGS**

<b>YARDS PER RECEPTION (MIN. 50) 1. Shelton Gibson/2014-16</b> 2. Danny Buggs/1972-74 3. James Jett/1989-92 4. Chris Henry/2003-04 5. Reggie Rembert/1988-89 6. Calvin Phillips/1985-88	
PASSING YARDS  1. Geno Smith/2009-12	630/1,023/8,153 507/783/6,049 <b>436/755/6,007</b> 428/839/5,954 466/911/5,765
PASSING ATTEMPTS  1. Geno Smith/2009-11  2. Marc Bulger/1996-99  3. Oliver Luck/1978-81  4. Chad Johnston/1993-96  5. Rasheed Marshall/2001-04  6. Pat White/2005-08  7. Skyler Howard/2014-16	
PASSING COMPLETIONS 1. Geno Smith/2009-12	
1. Geno Smith/2009-12	

# PASSING EFFICIENCY (MIN. 100 ATT.)

1. Geno Smith/2009-12	153.52
2. Jake Kelchner/1992-93	148.42
3. Pat White/2005-08	147.37
4. Major Harris/1987-89	143.31
5. Marc Bulger/1996-99	140.93
6. Skyler Howard/2014-16	139.83

# **COMPLETION PERCENTAGE (MIN. 100 ATT.)**

1. Geno Smith/2009-12	674
2. Pat White/2005-08	648
3. Jarrett Brown/2006-09	637
4. Clint Trickett/2013-14	620
5. Marc Bulger/1996-99	616
6. Jake Kelchner/1992-93	601
7. Skyler Howard/2014-16	577
8. Mike Sherwood/1968-70	574

# INTERCEPTION AVOIDANCE (MIN. 100 ATT.)

1. Geno Smith/2009-12	0143
2. Clint Trickett/2013-14	
3. Skyler Howard/2014-16	
4. Jeff Hostetler/1982-83	0279
5. Kevin White/1981-84	
6. Pat White/2005-08	0294

### KICKOFF RETURN YARDAGE YARDS/RETURNS

1.	Tavon Austin/2009-12	2,407/97
2.	Shawn Terry/1999-2001	1,747/63
3.	Adam Jones/2002-04	1,475/59
4.	Willie Drewrey/1981-84	1,329/54
5.	Nate Terry/1997-99	1,285/51
6.	Rahsaan Vanterpool/1993-96.	1,163/51
7.	Darius Reynaud/2005-07	1,126/42
8.	Arthur Owens/1972-75	1,122/48
9.	James Jett/1989-92	1,086/50
10.	Mark Rodgers/2008-09	1,083/49
11.	Fulton Walker/1977-80	1,066/51
12.	Shelton Gibson/2014-16	972/40
	Mario Alford/2013-14	972/37

# KICKOFF RETURN AVERAGE (MIN. 25 ATT.)

1.	Shawn Terry/1999-2001	27.7
2.	Darius Reynaud/2005-07	26.8
3.	Mario Alford/2013-14	26.3
4.	Robert Gresham/1968-70	25.6
5.	Nate Terry/1997-99	25.2
6.	Kerry Marbury/1971-72	25.1
7.	Adam Jones/2002-04	25.0
8.	Tavon Austin/2009-12	24.8
9.	Willie Drewrey/1981-84	24.4
10.	. Shelton Gibson/2014-16	24.3
11.	Mike Logan/1993-96	23.5
	. Jock Sanders/2007-10	

\* total includes field goals and extra points

Touchdowns Responsible For	Touchdowns
1. Pat White/2005-08	103
2. Geno Smith/2009-12	102
3. Rasheed Marshall/2001-04	69
4. Ira Errett Rodgers/1915-19	66
5. Marc Bulger/1996-99	61
6. Major Harris/1987-89	59
7. Skyler Howard/2014-16	57
8. Steve Slaton/2005-07	55
8. Oliver Luck/1978-81	54
TACKLES FOR LOSS	TFLS

1.	Julian Miller/2007-11	49
2.	Grant Wiley/2000-03	46
3.	James "Dirty" Davis/1998-2002	40
4.	Kyle Kayden/1997-2000	39
5.	David Upchurch/1998-00	34
6.	Mike Lorello/2002-05	32
	Will Clarke/2010-13	32
8.	Delbert Fowler/1977-80	30

Adam Lehnortt/2001-04.....

Bruce Irvin/2010-11	30
11. Noble Nwachukwu/2013-16	28
Henry Slay/1994-97	28
Johnny Dingle/2005-07	28
J.T. Thomas/2006-10	28
Nick Kwiatkoski/2012-15	28
Eric Wicks/2004-07	28
17. Darryl Talley/1979-82	27
Najee Goode/2008-11	27
18. Canute Curtis/1993-96	26

David Grant/1984-87 ...... 26 Renaldo Turnbull/1986-89 ...... 26 

Q	UARTERBACK SACKS	SACKS
1.	. Canute Curtis/1993-96	35
2	. Gary Stills/1996-98	26
3.	. Bruce Irvin/2010-11	23
4.	. Renaldo Turnbull/1986-89	19
5.	. Darryl Talley/1979-82	18
6.	. Delbert Fowler/1977-80	17
	Julian Miller/2007-11	17
8.	. Henry Slay/1994-97	16
	Ken Landolt/1995-98	16

10. John Thornton/1995-98	15
Chris Parker/1985-88	15
12. Noble Nwachukwu/2013-16	14.5
13. Mike Fox/1986-89	14
Barry Hawkins/1991-94	14
James "Dirty" Davis/1998-02	14
Steve Hathaway/1998-02	14
Brad Hunt/1984-87	14
18. Theron Ellis/1987-90	13
Chris Edmonds/1997-00	13









# **WEST VIRGINIA TOP OFFENSIVE PERFORMANCES**

MOUNTA	INEER TOP RUSHING MAR	?KS		409	Pitt	N
1. 569	Washington & Lee	November 10, 1923	13.	407	Kansas	
2. 536	East Carolina	September 28, 2002		407	Clemson	
3. 517	Connecticut	November 24, 2007	15.	401	Oklahoma State	N
4. 478	East Carolina	September 4, 2004	16.	396	Pitt	
5. 457	Syracuse	October 14, 2006	17.	.390	Purdue	5
6. 458	Oklahoma	November 17, 2012	18.	389	Youngstown State	Se
7. 451	Pitt	November 24, 2005	19.	388	Maryland	S
8. 446	Syracuse	October 30, 1993	20.	380	Miami	
446	Rutgers	November 3, 2001	21.	376	Oklahoma	S
10. 437	Pitt	November 16, 2006	22.	372	Cincinnati	N
11. 427	Cincinnati	October 17, 1987	23.	371	Rutgers	
12. 426	Kansas	November 21, 2015	24.	365	Boston College	
13 397	East Carolina	September 22, 2007		365	Alabama	
14. 394	Eastern Washington	September 9, 2006				
15. 382	Georgia	January 2, 2006	MU	JUNTA	IINEER TOP TOTAL OFFE	NSE
16. 379	Washington & Lee	November 10, 1923	1.	807	Baylor	S
379	East Carolina	November 7, 1992	2.	778	Oklahoma	N
18. 378	Pitt	September 29, 1990	3.	694	Maryland	S
19. 376	West Virginia Wesleyan	October 1, 1938	4.	676	Arizona State	
376	Louisville	November 22, 2008	5.	674	Washington & Lee	N
	7 8 14		6.	655	Marshall	5
MOUNTA	INEER TOP PASSING MAR	?KS	7.	654	Syracuse	
1. 656	Baylor	September 29, 2012	8.	650	Texas Tech	
2. 532	Arizona State	January 2, 2016	9.	647	Kansas	
3. 511	Maryland	September 13, 2014	10.	643	Bowling Green	
4. 469	UConn	October 8, 2011	11.	641	Pitt	
5. 463	LSU	September 24, 2011		641	Pitt	Ν
		_ ' '			14	

### September 15, 2012 14. 627 September 10, 2011 15. 624 September 28, 1968 624

13.630

17. 623

December 26, 1998

November 5, 2011

November 3, 201	18. 621	East Carolina	September 4, 20	
RS OF THE WEEK				
D-Champ	ST-Champ	O-Scout	D-Scout	Big 12
J. Arndt	M. Molina	A. Marenco	C. Behrndt	
K. Sharif	B. Kinney	W. Grier	A. Marenco	
M. Fleming	N. Meadows	B. Willis	O. Kamara	
K. White	N. Kyeremeh	C. Parry	T. Lilly	
S. Walters	M. Ferns	C. Watts	J. Pooler	S. Howard
N. Nwachukwu	S. Commodore	B. Watson	S. Mahone	
None	None	None	None	

Kansas

Rutgers

Pitt

Connecticut

Youngstown State

Oklahoma at Iowa State

452

448

431

9. 416 10. 410

Game

Missouri

vs. BYU

Kansas at Texas

Baylor

Kansas State at Texas Tech

Youngstown State

at Oklahoma State

8.

Missouri

Louisville

Pitt

James Madison

**CHARTING WVU PLAYER** 

O-Champ

D. Shorts

S. Gibson
J. Crawford

S. Howard

R. Shell III T. Orlosky

None

Norfolk State

WEST I	/IRGINIA I	BESTS
--------	------------	-------

Rushing Yards	.569 vs. Washington & Lee	1923
Passing Yards	656 vs. Baylor	2012
Total Yards	807 vs. Baylor	2012
Total First Downs	37 vs. Maryland	2015
Low Rushing Yards All.	30 vs. Florida	1981
Low Passing Yards All.	0 vs. Pitt	1981
Low Total Yards Allowe	d14 vs. Maryland	1919
Fewest First Downs All	0 vs. Maryland	1919
Longest TD run	96 vs. N. Illinois	1986
Longest Non-TD Run	79 vs. Louisville	2008
Longest TD Reception.	96 vs. Penn State	1973
Longest Non-TD Recen	otion 84 vs. Miami	2003
	92 vs. Marshall	
	89 vs. Geneva	

# WEST VIRGINIA BESTS - 2010 DECADE

Rushing Yards45	8 vs. Oklahoma '12
Passing Yards	659 vs. Baylor '12
Total Yards	807 vs. Baylor '12
Total First Downs	37 vs Maryland '15
First Downs Rushing	19 vs. Cincinnati '10
First Downs Passing	23 vs. LSU '11
Low Rushing Yards All	10 vs. Maryland '10
Low Passing Yards All29 v	rs. Ga. Southern '14
Low Total Yards Allowed	122 vs. Towson '14
Fewest First Downs All	7 vs. Towson '14
Fewest 1st Downs Rushing All	0 vs, Kansas St. '14
Fewest 1st Downs Passing All2	vs. KU'13,GSU '15
Longest TD run	80 vs. Rutgers '11
Longest Non-TD Run	70 vs. Marshall '12
Longest TD Reception	87 vs. Baylor '12
Longest Non-TD Reception	
Points (Game)70 vs. Cler	
Points (Half)49 vs. Cler	mson '11 (First Half)
Points (Qtr)35 vs. Cle	emson '11 (Second)
Victory Margin	54 vs. Towson '14

# WEST VIRGINIA BESTS - HOLGORSEN ERA

November 27, 1998 December 1, 2012 January 4, 2012

November 10, 2012 October 15, 1994 September 2, 1995

September 10, 2016 September 17, 2011 October 24, 1998 September 20, 2014

November 12, 2011

September 29, 2012

November 17, 2012 September 13, 2014 January 2, 2016 November 10, 1923

September 1, 2012 October 30, 1993

October 15, 2016 December 1, 2012 October 1, 2011 October 2, 1965

November 16, 2006

November 21, 2015

November 3, 2001

September 10, 2016

November 24, 2007

November 27, 1999

November 9, 1996


October 5, 1996 August 31, 2014

O = 11 = 11 11 1
458 vs. Oklahoma '12
656 vs. Baylor '12
807 vs. Baylor '12
37 vs. Maryland '15
18 vs. Kansas '15
23 vs. LSU '11
1 vs. Kansas State '14
29 vs. Ga.Southern '15
122 vs. Towson '14
7 vs. Towson '14
0 vs. Kansas St. '14
2 vs.KU'13,GSU'15
80 vs. Rutgers '11
70 vs. Marshall '12
87 vs. Baylor '12
75 vs. Okla. St. '12
Clemson '11, Baylor '12
rst Half) vs. Clemson '11
Second) vs. Clemson '11
54 vs. Towson '14

# 2016 Big 12 Standings

	Big 12	Pct.	Overall	Pct.
Oklahoma	4-0	1.000	5-2	.714
Baylor	3-0	1.000	6-0	1.000
West Virginia	3-0	1.000	6-0	1.000
Oklahoma State	3-1	.750	5-2	.714
Kansas State	2-2	.500	4-3	.571
TCU	2-2	.500	4-3	.571
Texas	1-3	.250	3-4	.429
Texas Tech	1-3	.250	3-4	.429
Iowa State	0-4	.000	1-6	.143
Kansas	0-4	.000	1-6	.143





# SPECIAL TEAMS/DEFENSIVE TOUCHDOWNS SINCE 2000

### 2016

Rasul Douglas 54 interception return vs. BYU

### 2015

Terrell Chestnut 32 interception return at Kansas Jared Barber 42 fumble return vs. Texas Shelton Gibson 100 kickoff return at Baylor

## 2014

KJ Dillon 35 interception return vs. Texas A&M Terrell Chestnut 35 fumble recovery vs. TCU Dravon Henry 52 interception return at Oklahoma State

Mario Alford 94 kickoff return vs. Kansas Mario Alford 100 kickoff return vs. Alabama

# 2013

Karl Joseph 38 fumble return vs. Iowa State Karl Joseph 0 fumble return at Baylor Darwin Cook 32 interception return at Baylor Ishmael Banks 58 interception return vs. Oklahoma State

# 2012

Tavon Austin 76 punt return vs. TCU Tavon Austin 100 kickoff return vs. Kansas State Doug Rigg 51 fumble return vs. Maryland Isaiah Bruce 43 fumble return vs. Marshall

# 2011

Darwin Cook 99 fumble return vs. Clemson Pat Miller 52 interception return at USF Tavon Austin 90 kickoff return at USF Julian Miller 0 fumble recovery at Cincinnati Terence Garvin 37 interception return at Maryland Tavon Austin 100 kickoff return vs. Marshall

# 2009

Sidney Glover 24 interception return at Rutgers Tavon Austin 98 kickoff return vs. UConn

# 2008

Mortty Ivy 29 interception return vs. Villanova

# 2007

Reed Williams 0 fumble recovery vs. UConn Eric Wicks 44 fumble return vs. Louisville Keilen Dykes 19 interception return vs. Syracuse

# 2006

Vaughn Rivers 50 punt return vs. Mississippi State Darius Reynaud 96 kickoff return vs. Maryland

### 2005

Jamille Addae 40 interception return vs. Pitt Thandi Smith 1 punt return vs. Rutgers Antonio Lewis 77 punt return vs. East Carolina Eric Wicks 31 interception return vs. Syracuse

### 2004

Mike Lorello 21 interception return vs. Connecticut Eric Wicks 34 interception return vs. Virginia Tech Adam Lehnortt 21 fumble return vs. James Madison

Adam Jones 76 punt return vs. East Carolina

### 2003

Lance Frazier 64 punt return vs. Temple Adam Jones 47 fumble return vs. Temple Adam Jones 49 interception return vs. Boston College

Adam Jones 87 kickoff return vs. BC Joe Hunter 0 punt return vs. UCF

# 2002

Arthur Harrison 0 fumble recovery vs. East Carolina

Angel Estrada 43 interception return vs. Rutgers

# 2001

Shawn Terry 100 kickoff return vs. Maryland Shawn Hackett 10 fumble return vs. Rutgers Shawn Hackett 50 interception return vs. Rutgers

# 2000

Grant Wiley 22 interception return vs. Boston College

Shawn Hackett 41 interception return vs. Boston College

Grant Wiley 15 interception return vs. Idaho Ben Meighan 36 fumble return vs. VT Shawn Terry 100 kickoff return vs. Syracuse Bryant 49 interception return vs. Rutgers Jason Davis 0 fumble return vs. East Carolina Shawn Terry 89 kickoff return vs. Pitt Lance Frazier 32 interception return vs. Pitt Shawn Terry 99 kickoff return vs. Ole Miss

# ALREADY GRADUATED

✓ Ten Mountaineers on the 2016 team already have earned their bachelor's degree; Christian Brown (DL), DJ Carozza (DL), Maurice Fleming (CB), Jarrod Harper (S), Skyler Howard (QB), Tony Matteo (OL), Tyler Orlosky (OL), Khairi Sharif (S), Sylvester Townes (OL) and Sean Walters (LB)

# MOST GRADUATES ON ROSTER

1.	Virginia	15
2.	Pitt	13
3.	Georgia Southern	- 11
	Illinois	- 11
	Northwestern	- 11
	Temple	- 11
8.	Wes't Virginia	10
	Iowa State	10
	Middle Tennessee State	10
10.	Alabama	9 9 9
	Kansas	9
	Michigan State	9

# SCORING 20 OR MORE IN A QUARTER

- ✓ West Virginia scored 21 points in the fourth quarter at Texas Tech, marking the first time in 2016 in which WVU scored at least 20 points in a quarter.
- ✓ WVU has scored 20 or more points in a quarter 51 times since 2001 and has done it in two quarters of a game eight different times

times.			
Game	Year	Points	Quarter
Texas Tech	2016	21	4th
Kansas	2015	28	1st
Maryland	2015	21	1st
Texas A&M	2014	20	1st
Iowa State	2014	20	2nd
Towson	2014	21	2nd
Baylor	2013	21	4th
Georgia State	2013	21	4th
Kansas	2012	21	2nd
TCU	2012	21	2nd
Baylor	2012	21	3rd
Baylor	2012	21	2nd
James Madison	2012	21	1st
Marshall	2012	21	3rd
Marshall	2012	21	2nd
vs. Clemson	2011	35	2nd
Connecticut	2011	23	3rd
Bowling Green	2011 2011	21 28	2nd 3rd
Norfolk State UNLV	2011	26 21	1st
Auburn	2010	21	1st
North Carolina	2009	21	1st
Louisville	2008	21	3rd
UConn	2008	21	3rd
UConn	2007	21	4th
UConn	2007	21	3rd
Miss. State	2007	28	1st
at Marshall	2007	21	3rd
at Marshall	2007	21	4th
W. Michigan	2007	21	3rd
vs. Ga. Tech	2006	21	3rd
Cincinnati	2006	21	2nd
Cincinnati	2006	21	3rd
Syracuse	2006	21	3rd
at Miss. State	2006	21	4th
Maryland	2006	21	1st
vs. Georgia	2005	21	1st
Pitt	2005	21	4th
UConn	2005	21	2nd
at Maryland	2005	24	4th
James Madison	2004	21	2nd
East Carolina	2004	28 21	2nd 1st
Temple at East Carolina	2003 2003	20	2nd
at East Carolina	2003	21	3rd
at Temple	2003	21	1st
UT-Chattanooga	2002	21	2nd
UT-Chattanooga	2002	21	4th
Rutgers	2001	28	1st
Rutgers	2001	31	2nd
Kent State	2001	21	3rd









# Mountaineer 250-YARD Passing Games



SkylerHOWARD

Oityio
A/C/Yds
45/51/656
28/51/532
37/49/511
38/65/463
27/45/450
34/50/429
27/37/416
34/39/411
31/44/410
26/37/409
23/24/407
32/43/407
16/39/396
22/35/390
20/33/389
36/49/388
32/43/380
25/41/376
29/43/372
20/34/371
29/45/365
36/54/364
34/48/360
16/25/359
25/41/359
21/37/356
24/36/354
18/31/354
23/28/352
25/40/353
35/40/348
26/43/348
20/45/346

Name Opponent Date Geno Smith Baylor 9/29/2012 Skyler Howard Arizona State 1/2/2016 Clint Trickett Maryland 9/13/2014 Geno Smith LSU 9/24/2011 Geno Smith Connecticut 10/8/2011 Marc Bulger Missouri 12/26/98 Mike Sherwood Pitt 9/28/68 Geno Smith James Madison 9/15/2012 Geno Smith Louisville 11/5/2011 Marc Bulger Pitt 11/27/98 Geno Smith Kansas 12/1/2012 Clemson Geno Smith 1/4/2012 Chad Johnston 10/15/94 Pitt Chad Johnston Purdue 9/2/95 **Skyler Howard** Youngstown State 9/10/2016 Geno Smith Maryland 9/17/2011 Marc Bulger Miami 10/24/98 Clint Trickett Oklahoma 9/20/2014 Geno Smith Cincinnati 11/12/2011 Geno Smith Norfolk State 9/10/2011 Clint Trickett Alabama 8/30/2014 Geno Smith Oklahoma State 11/10/2012 Oliver Luck Syracuse 11/21/81 Georgia Southern Skyler Howard 9/5/2015 Ford Childress Georgia State 9/14/2013 Clint Trickett Iowa State 11/30/2012 Marc Bulger 10/3/98 Navy Chad Johnston Boston College 10/5/96 Geno Smith Rutgers 12/4/2010 Marc Bulger Georgia Tech 12/29/97 Clint Trickett Towson 9/6/2014 Marc Bulger Pitt 11/28/97 Skyler Howard Texas A&M 12/29/2014 Marc Bulger Miami 10/30/99 A/C/Yds 21/37/341 30/43/338 24/41/338 24/31/334 16/21/334 31/40/332 32/26/332 30/20/331 32/36/323 23/35/322 17/37/321 20/35/320 18/28/320 21/31/318 15/21/318 32/45/316 20/25/314 18/37/314 20/28/312 24/50/309 21/34/309 23/41/308 20/33/306 20/35/302 28/44/301 24/41/298 13/19/298 15/21/297 15/18/296 21/33/294 20/25/293 28/45/293 17/25/291 12/20/290 27/34/286 21/40/285 19/37/285 19/42/281 17/31/281 16/30/280 31/52/279 17/28/279 30/56/278 17/28/274 18/29/273 14/25/271 15/19/270 12/20/269 25/35/268 19/29/268 25/41/267 11/18/267 29/16/266 17/27/265 21/26/263 32/54/260 16/32/259 13/28/257 15/31/257 14/20/257 21/32/257 17/35/256 27/43/254 19/30/254 23/35/253 21/36/253 13/31/252 12/23/250

19/37/250

Jeff Hostetler

Name Bernie Galiffa Geno Smith Geno Smith Jarrett Brown Chad Johnston **Skyler Howard** Pat White Marc Bulger Geno Smith Clint Trickett Jeff Hostetler Geno Smith Allen McCune **Skyler Howard Brad Lewis** Geno Smith Oliver Luck Bernie Galiffa Marc Bulger Clint Trickett Dan Kendra Darren Studstill Mike Sherwood Clint Trickett Clint Trickett **Skyler Howard** Bernie Galiffa Major Harris Allen McCune Skyler Howard Marc Bulger Dan Kendra Chad Johnston **Brad Lewis Brad Lewis** Skyler Howard Jeff Hostetler Skyler Howard Bernie Galiffa Kevin White **Brad Lewis** Jeff Hostetler Geno Smith Darren Studstill Jeff Hostetler Rasheed Marshall Jake Kelchner Oliver Luck Geno Smith Geno Smith Clint Trickett Bernie Galiffa Marc Bulger Oliver Luck Skyler Howard Geno Smith Paul Millard Scott McBrien Marc Bulger Marc Bulger Oliver Luck Dan Kendra Clint Trickett Richard Longfellow **Skyler Howard** Marc Bulger Scott McBrien Major Harris

Opponent Date Penn State 10/28/72 Maryland 9/22/2012 Syracuse 10/21/2011 East Carolina 9/12/2009 Rutgers 11/4/95 BYU 9/24/2016 North Carolina 12/27/2008 Pitt 11/27/99 Marshall 9/1/2012 Baylor 10/18/2014 Oklahoma 9/11/82 Oklahoma 11/17/2012 Pitt 10/2/65 **Texas Tech** 10/15/2016 Mississippi 12/28/2000 Marshall 9/10/2010 11/8/80 Temple Pitt 11/4/72 **Boston College** 11/21/98 Oklahoma State 9/28/2013 Villanova 10/29/77 Miami. Fla. 10/31/92 East Carolina 11/7/70 Kansas 10/4/2014 Texas Tech 10/11/2014 **Kansas State** 10/1/2016 Virginia 9/23/72 Boston College 10/22/88 William & Mary 9/25/65 9/26/2015 Maryland Maryland 9/19/98 Syracuse 11/25/75 Missouri 10/1/94 East Carolina 11/18/2000 Kent State 9/22/2001 Iowa State 11/29/2014 Maryland 9/18/82 12/5/2015 Kansas State Syracuse 11/20/71 TĆU 12/31/84 Maryland 9/29/2001 11/12/83 Rutgers Texas Tech 10/13/2012 Temple 11/13/93 Penn State 10/22/83 Syracuse 11/22/2003 Maryland 9/13/93 Colorado State 9/13/80 Texas 10/6/2012 Maryland 9/18/2010 TCU 11/2/2013 Svracuse 11/18/72 Temple 10/23/99 Virginia Tech 10/17/81 Liberty 9/12/2015 TCU 11/3/2012 Texas 11/9/2013 Pitt 11/24/2000 Syracuse 11/7/98 10/10/98 Temple East Carolina 10/31/81 **Boston College** 10/16/76 Texas Tech 10/19/2013 Boston U. 10/11/58 Missouri 9/3/2016 Tulsa 9/26/98 Notre Dame 10/21/2000 Pitt 9/30/89 Penn State 10/23/82

32/48/346



# **MOUNTAINEER 100-YARD RECEIVERS**

MUUNIAINEEK 100	J-TAKU KEGEIVE	:K3	
Name	Yards/Catches	Team/Year	Name
Stedman Bailey	303/13	Baylor/2012	Tavon
Stedman Bailey	225/14	Oklahoma State/2012	Chris
Kevin White	215/13	Maryland/2014	Zach
Mario Alford	215/8	Iowa State/2013	Tavon
Tavon Austin Chris Henry	215/14 209/6	Baylor/2012 Syracuse/2003	Jovon Stedn
Pat Greene	205/12	Pitt/1997	Tavon
Stedman Bailey	205/12	Oklahoma/2012	Ross
Rahsaan Vanterpool	205/9	Pitt/1994	Chris
David Saunders	191/8	Boston College/1996	Shelto
Calvin Phillips	190/5	Cal-Fullerton/1988	Stedn
Oscar Patrick	190/10	Penn State/1968	Chris
Shawn Foreman	189/11	Missouri/1998	Bob D
Tavon Austin	187/11	LSU/2011	Travis
Zach Abraham Tavon Austin	180/6	Pitt/1994	Phil B Ka'Ra
Antonio Brown	179/13 179/6	Maryland/2012 East Carolina/2000	Anton
Stedman Bailey	178/7	Connecticut/2011	Stedn
David Saunders	178/11	Rutgers/1996	Jock S
Chris Henry	176/4	Rutgers/2003	Shaw
Kevin White	173/10	Oklahoma/2014	Rahsa
Stedman Bailey	173/13	James Madison/2012	Steve
Mike Baker	172/8	Rutgers/1993	Danny
Shelton Gibson	171/6	Youngstown State/2016	Tom Y
Shawn Foreman	164/6 159/11	Rutgers/1996 Kansas/2012	J.D. V Calvir
Stedman Bailey Antonio Brown	156/6	Ole Miss/2000	Tavon
Shawn Foreman	158/9	Miami/1998	Stedn
Khori Ivy	155/7	Temple/2000	Khori
Shawn Foreman	153/10	Boston College/1997	David
Rahsaan Vanterpool	152/9	Boston College/1996	John <sup>-</sup>
Willie Drewrey	152/6	TCU/1984	Oscar
Gary Mullen	152/7	Virginia/1984	Oscar
Danny Buggs	151/6	Illinois/1973	Stedn
Lovett Purnell David Saunders	149/8 149/8	Purdue/1995	Steve Rahsa
Shelton Gibson	148/6	Rutgers/1995 Iowa State/2015	Ed Hil
Rich Hollins	148/6	Virginia Tech/1981	Danny
Rich Hollins	148/8	Maryland/1981	Oscar
Reggie Rembert	145/5	Pitt/1989	Tavon
Shelton Gibson	144/4	BYU/2016	Darius
Kevin White	143/9	Alabama/2014	David
Shelton Gibson	143/4	Arizona State/2016	Shaw Rahsa
Khori Ivy Cedric Thomas	142/9 142/7	Miami/1999 Temple/1980	Scott
Darrell Miller	141/8	Virginia/1981	Jorda
Danny Buggs	140/6	William & Mary/1972	Devor
Jerry Porter	139/3	Pitt/1999	Jay K
Bob Dunlevy	139/5	William & Mary/1965	Rich I
Milt Clegg	139/8	Syracuse/1964	Oscar
Jim Braxton	138/5	East Carolina/1970	Oscar
Terry Fairbanks	138/4 136/7	Boston U./1958	Phil B Phil B
Mario Alford Rahsaan Vanterpool	135/6	Oklahoma State/2014 Temple/1995	Anton
James Jett	135/5	Cincinnati/1990	Zach
Darius Reynaud	134/9	Marshall/2007	Tavon
Lovett Purnell	134/3	Rutgers/1995	Mique
Reggie Rembert	134/5	Ball State/1989	Jay K
Kevin White	132/16	Texas/2014	Jay K
Kevin White	132/8	Baylor/2014	Harve
Kevin White	132/6 132/5	Kansas/2014 Boston College/2003	Charle Mique
Chris Henry Marshall Mills	132/7	Virginia/1972	Antho
Daikiel Shorts	131/8	Missouri/2016	David
Mario Alford	131/11	Maryland/2014	Randy
Ivan McCartney	131/6	Connecticut/2011	Stedn
Shelton Gibson	130/3	Georgia Southern/2015	Stedn
Kevin White	130/7	Baylor/2013	Jay K
Stedman Bailey	130/7	Syracuse/2011	Reggi
Steve Slaton	130/6	Pitt/2006	Shelte John
David Saunders David Saunders	130/9 130/6	North Carolina/1996 Purdue/1995	Dann
Ed Hill	130/9	Miami/1992	Tavon
Cedric Thomas	130/7	Villanova/1977	James
Kevin White	129/7	Texas A&M/2014	Tavon
Greg Dykes	128/5	South Carolina/1989	Mario
Jordan Thompson	127/5	Kansas State/2015	Kevin
Tavon Austin	126/9	Cincinnati/2011	Ivan N
Shawn Foreman	126/7	East Carolina/1997	David
Mike Baker	126/8	Maryland/1993	James
Danny Buggs	126/7 126/5	Penn State/1972 Penn State/1953	Tavon Rich I
Bill Marker Jay Kearney	125/3	Missouri/1993	Steve
Cedric Thomas	125/3	Colorado State/1980	Richa
Nate Stephens	125/5	William & Mary/1971	Daiki
Jerry Porter	124/4	Georgia Tech/1997	Darre
Kevin White	123/13	Texas Tech/2014	Brad

Name	Yards/Catches
Tavon Austin	123/12
Chris Henry Zach Abraham	123/5 122/3
Tavon Austin Jovon Durante	122/11
Stedman Bailey	121/3 121/8
Tavon Austin	121/6
Ross Herron Chris Henry	121/7 119/4
Shelton Gibson	118/6
Stedman Bailey Chris Henry	118/8 118/8
Bob Dunlevy	118/4
Travis Garvin Phil Braxton	117/3 117/3
Ka'Raun White	116/4
Antonio Brown Stedman Bailey	116/8 115/8
Jock Sanders	115/12
Shawn Foreman Rahsaan Vanterpool	115/5 115/10
Steve Lewis	115/5
Danny Buggs Tom Yeater	115/5 115/3
J.D. Woods	114/13
Calvin Phillips Tavon Austin	114/4 113/11
Stedman Bailey	113/8
Khori Ivy David Saunders	113/6 113/7
John Talley	113/4
Oscar Patrick Oscar Patrick	113/7 113/5
Stedman Bailey	112/4
Steve Lewis Rahsaan Vanterpool	112/7 111/3
Ed Hill	111/4
Danny Buggs Oscar Patrick	111/4 111/7
Tavon Austin	111/4
Darius Reynaud David Saunders	110/5 110/6
Shawn Foreman	110/12
Rahsaan Vanterpool Scott MacDonald	110/8 110/5
Jordan Thompson	109/6
Devon Brown Jay Kearney	109/4 109/5
Rich Hollins	109/4
Oscar Patrick Oscar Patrick	109/5 109/5
Phil Braxton	108/2
Phil Braxton Antonio Brown	108/4 108/10
Zach Abraham	107/7
Tavon Austin	106/7
Miquelle Henderson Jay Kearney	106/5 106/4
Jay Kearney	106/5
Harvey Smith Charles Becca	106/4 106/3
Miquelle Henderson	105/8
Anthony Becht David Saunders	105/5 105/8
Randy Swinson	105/7
Stedman Bailey Stedman Bailey	104/9 104/6
Jay Kearney	104/3
Reggie Rembert Shelton Gibson	104/5 <b>104/3</b>
John Talley	104/7
Danny Buggs Tavon Austin	103/8 102/10
James Jett	102/5
Tavon Austin Mario Alford	102/10 101/7
Kevin White	101/10
Ivan McCartney David Saunders	101/8 101/5
James Jett	101/3
Tavon Austin Rich Hollins	101/11
Steve Lewis	101/3 101/5
Richard Rader  Daikiel Shorts	101/3 <b>100/3</b>

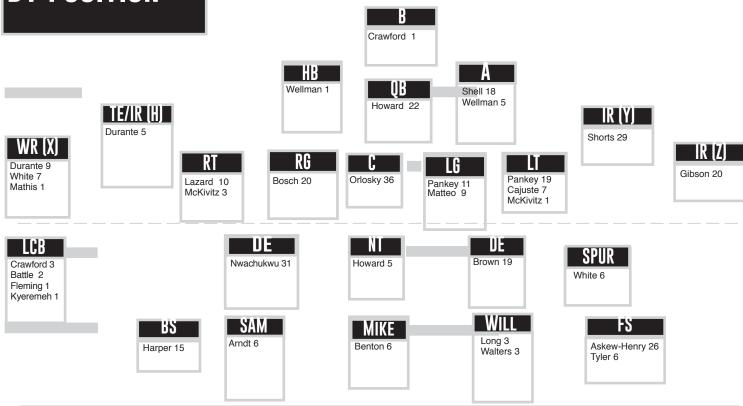
ne	Yards/Catches	Team/Year
on Austin is Henry	123/12 123/5	Clemson/2012 UCF/2003
h Abraham	122/3	Temple/1994
on Austin	122/11	Maryland/2011
on Durante	121/3	Georgia Southern/2015
dman Bailey on Austin	121/8 121/6	Syracuse/2012 Rutgers/2010
ss Herron	121/7	Western Reserve/1950
is Henry	119/4	Rutgers/2004
elton Gibson	118/6	Maryland/2015
dman Bailey	118/8	Louisville/2011
is Henry Dunlevy	118/8 118/4	Boston College/2004 Syracuse/1965
vis Garvin	117/3	Virginia Tech/2003
Braxton	117/3	Pitt/2000
Raun_White	116/4	Arizona State/2016
onio Brown	116/8 115/8	Kent State/2001 LSU/2011
dman Bailey k Sanders	115/12	Auburn/2009
wn Foreman	115/5	Pitt/1998
nsaan Vanterpool	115/10	Ball State/1994
ve Lewis	115/5	California/1978
nny Buggs n Yeater	115/5 115/3	Pitt/1972 Oregon State/1962
. Woods	114/13	Baylor/2012
vin Phillips	114/4	Penn State/1988
on Austin	113/11	James Madison/2012
dman Bailey	113/8	Maryland/2011
ori Ivy vid Saunders	113/6 113/7	Pitt/1998 Syracuse/1996
n Talley	113/4	Syracuse/1987
ar Patrick	113/7	Virginia Tech/1968
ar Patrick	113/5	Penn State/1967
dman Bailey	112/4 112/7	Bowling Green/2011 Colorado State/1978
ve Lewis Isaan Vanterpool	111/3	Louisiana Tech/1994
Hill	111/4	Temple/1993
nny Buggs	111/4	Boston College/1973
car Patrick	111/7	Villanova/1968
on Austin ius Reynaud	111/4 110/5	Kansas/2012 East Carolina/2006
rid Saunders	110/6	Syracuse/1998
awn Foreman	110/12	Georgia Tech/1997
nsaan Vanterpool	110/8	Purdue/1996
ott MacDonald dan Thompson	110/5 109/6	N.C. State/1975 Texas Tech/2014
on Brown	109/4	Norfolk State/2011
Kearney	109/5	Penn State/1992
h Hollins	109/4	Maryland/1983
car Patrick	109/5	Richmond/1968
car Patrick Braxton	109/5 108/2	Villanova/1967 Pitt/2002
Braxton	108/4	Virginia/2002
onio Brown	108/10	Maryland/2001
h Abraham	107/7	South Carolina/1994
on Austin uelle Henderson	106/7	Maryland/2010
Kearney	106/5 106/4	Wisconsin/2002 Rutgers/1993
Kearney	106/5	Boston College/1993
vey Smith	106/4	Syracuse/1985
arles Becca	106/3	Temple/1948
uelle Henderson hony Becht	105/8 105/5	Cincinnati/2002 Boston College/1999
rid Saunders	105/8	East Carolina/1996
ndy Swinson	105/7	Penn State/1977
dman Bailey	104/9	Marshall/2012
dman Bailey	104/6	Cincinnati/2011
Kearney agie Rembert	104/3 104/5	Maryland/1993 Syracuse/1989
elton Gibson	104/3	Kansas State/2016
n Talley	104/7	Syracuse/1986
nny Buggs	103/8	Temple/1974
on Austin	102/10	Texas/2012
nes Jett on Austin	102/5 102/10	Maryland/1990 Pitt/2011
rio Alford	101/7	Oklahoma/2014
rin White	101/10	Towson/2014
n McCartney	101/8	Maryland/2011
vid Saunders	101/5 101/3	Temple/1998
nes Jett on Austin	101/3 101/11	Louisiana Tech/1992 TCU/2012
h Hollins	101/11	Oklahoma/1982
ve Lewis	101/5	Boston College/1976
hard Rader	101/3	Pitt/1965
<b>kiel Shorts</b> rell Miller	<b>100/3</b> 100/5	<b>Texas Tech/2016</b> Florida State/1982
d Starks	100/5	UNLV/2010
		31427,2310
(*) @WVUFootball	#HailWV 🕝 @Moui	ntaineerFootball 17
3c. ootball		







# CAREER STARTS BY POSITION



# **2016 OFFENSE GAME-BY-GAME STARTERS**

Game	WR (X)	TE/IR (H)	IR (Y)	WR (Z)	LT	LG	С	RG	RT	НВ	RB	QB
Missouri	Gibson		Shorts	White	Cajuste	Matteo	Orlosky	Bosch	Lazard	Crawford	Shell	Howard
Youngstown State	Gibson	Durante	Shorts	White	McKivitz	Matteo	Orlosky	Bosch	Lazard		Shell	Howard
BYU	Gibson	Durante	Shorts	White	Pankey	Matteo	Orlosky	Bosch	Lazard		Shell	Howard
Kansas State	Gibson	Durante	Shorts	White	Pankey	Matteo	Orlosky	Bosch	Lazard		Shell	Howard
at Texas Tech	Gibson	Durante	Shorts	White	Pankey	Matteo	Orlosky	Bosch	McKivitz		Shell	Howard
TCU	Gibson		Shorts	White	Pankey	Matteo	Orlosky	Bosch	McKivitz	Wellman	Shell	Howard
at Oklahoma State	Gibson	Durante	Shorts	White	Pankey	Matteo	Orlosky	Bosch	McKivitz		Shell	Howard
Kansas												
at Texas												
Oklahoma												
at Iowa State	•			•					•			•
D 1												

# **2016 DEFENSE GAME-BY-GAME STARTERS**

Game	DE	NG	DE	SAM	MIKE	WILL	ВСВ	SPUR	FS	BS	ВСВ
Missouri	Brown	Howard	Nwachukwu	Arndt	Benton	Walters	Crawford	White	Tyler	Harper	Fleming
Youngstown State	Brown	Howard	Nwachukwu	Arndt	Benton	Walters	Crawford	White	Tyler	Harper .	Douglas
BYU	Brown	Howard	Nwachukwu	Arndt	Benton	Walters	Crawford	White	Tyler	Harper	Douglas
Kansas State	Brown	Howard	Nwachukwu	Arndt	Benton	Long	Fleming	White	Tyler	Harper .	Douglas
at Texas Tech	Brown	Howard	Nwachukwu	Arndt	Benton	Long	Battle	White	Tyler	Harper	Douglas
TCU	Brown	Howard	Nwachukwu	Arndt	Benton	Long	Battle	White	Tyler	Harper	Douglas
at Oklahoma State	Brown	Howard	Nwachukwu	Arndt	Benton	Long	Battle	White	Tyler	Harper	Douglas
Kansas											
at Texas											
Oklahoma											
at Iowa State											
Baylor											



# **WEST VIRGINIA DEPTH CHART**

# **CAREER GAMES PLAYED/STARTS**

CAKEEK DAMES LTV					
	GP/GS		2015	2014	2013
*Christian Brown, r-Jr., DL	47/21	7/7	13/13	12/1	4/0
Jarrod Harper, r-Jr. S	45/16	7/7	13/9	13/0	12/0
Daikiel Shorts, Jr., WR	45/30	7/7	13/10	13/4	12/9
Tyler Orlosky, r-Jr., OL	44/36	7/7	13/13	13/13	11/3
Justin Arndt, r-Jr., LB	42/7	7/7	13/0	13/0	9/0
Noble Nwachukwu, r-Jr., DL	42/33	7/7	13/13	13/13	9/0
Jeremy Tyler, Jr., S	40/8	7/7	12/0	13/0	8/1
Adam Pankey, r-Jr., OL	39/30	6/5	12/12	13/13	8/0
Sean Walters, r-Jr., LB	37/3	7/3	12/0	6/0	12/0
*Nana Kyeremeh, r-Jr., CB	37/1	7/0	13`/0	4/0	0/0
Devonte Mathis, r-Jr., WR	33/2	7/0	10/2	8/0	8/0
Al-Rasheed Benton, r-So., LB	33/8	7/7	13/1	13/0	
Shelton Gibson, r-So., WR	32/20	7/7	13/13	12/0	
Darrien Howard, Sr., DL	32/7	7/7	13/0	8/0	4/0
Rushel Shell, r-Jr., RB	32/18	7/7	13/3	12/8	
Elijah Wellman, r-So., RB/FB	32/6	7/1	13/5	12/0	
Marvin Gross, r-So., LB	31/0	7/0	13/0	0/0	11/0
Xavier Preston, So., LB	28/0	6/0	13/0	9/0	
Dravon Askew-Henry, So., S	26/26	0/0	13/13	13/13	
•					
Tony Matteo, r-Jr., OL	24/9	7/7	12/1	5/1	
Skyler Howard, Jr., QB	24/22	7/7	13/13	4/2	
Jon Lewis, r-So., DL	21/0	7/0	6/0	8/0	
Marcell Lazard, r-So., OL	20/10	6/4	12/6	2/0	
Kyle Bosch, r-So., OL	20/20	7/7	13/13		
Gary Jennings, Fr., WR	20/0	7/0	13/0		
Khairi Shariff, r-Jr., CB	20/0	7/0	13/0		
Jovon Durante, Fr., WR	19/14	7/5	12/9		
Grant Lingafelter, r-So., OL	19/0	5/0	9/0	5/0	
Rasul Douglas, Jr., CB	18/6	7/5	11/0		
Ka'Raun White, r-So., WR	16/9	7/7	9/2		
William Crest, Jr., r-Fr., QB	15/0	3/0	11/0	1/0	
Hodari Christian, r-So., LB	13/0	4/0	7/0	2/0	
Mike Molina, r-So., K	12/0	7/0	3/0	2/0	
Shane Commodore, r-So., S	12/0	7/0	5/0		
Nick Meadows, r-So., LS	10/0	7/0	2/0	1/0	
Yodny Cajuste, r-Fr., OL	8/7	1/1	7/6		
Justin Crawford, Jr., RB	7/1	7/1			
Rob Dowdy, r-Fr., TE/OL	7/0	7/0			
Michael Ferns, r-So., TE/FB	7/0	7/0			
Maurice Fleming, r-Sr., CB	7/2	7/2			
Billy Kinney, r-So., P	7/0	7/0			
David Long, r-Fr., LB	7/4	7/4			
Colton McKivitz, r-Fr., OL	7/4	7/4			
Kennedy McKoy, Fr., RB	7/0	7/0			
Adam Shuler, r-Fr., DL	7/0	7/0			
Kyzir White, Jr., S	7/7	7/7			
Antonio Crawford, r-Sr., CB	6/3	6/3			
Reese Donahue, Fr., DL	6/0	6/0			
Toyous Avery, r-So., S	5/0	5/0			
Elijah Battle, Jr., CB	5/3	5/3			
Marcus Simms, Fr., WR	5/0	5/0			
Sylvester Townes, r-Jr., OL	5/0	2/0	3/0		
Jaleel Fields, r-Fr., DL	4/0	0/0	4/0		
Trevon Wesco, r-So., TE/FB	4/0	4/0			
Mike Daniels, Jr., CB	3/0	3/0			
Alec Shriner, r-Fr., DL	3/0	3/0			
Jordan Adams, r-Fr., CB	2/0	2/0			
Adam Hensley, Fr., LB	2/0	2/0			
Ricky Rogers, r-Fr., WR	2/0	1/0	1/0		
Chris Chugunov, r-Fr., QB	1/0	1/0			
Zach Sandwisch, Fr., LB	1/0	1/0			
Steve Smothers, Fr., WR	1/0	1/0			
Kevin Williams, r-Fr., CB	1/0	1/0			
Stone Wolfley, r-Fr., TE/FB	1/0	1/0			

- \* includes 2012 totals for Nana Kyeremeh (13/1)
- \* Includes 2012 totals for Christian Brown (11/0)

OFFENSE								
Position	No.	Name	Ht.	Wt.	CI.	GP	GS	Hometown
WR (X)	1	Shelton Gibson	5-11	195	r-Jr.	32	20	Cleveland, Ohio
	12	Gary Jennings	6-1	207	So.	20	0	Stafford, Va.
LT	57	Adam Pankey	6-5	316	r-Sr.	39	30	Hamilton, Ohio
	74	Sylvester Townes	6-6	310	r-Sr.	5	0	Memphis, Tenn.
LG	70	Tony Matteo	6-4	294	r-Sr.	24	9	Clinton, Ohio
	71	Rob Dowdy	6-4	290	r-Fr.	7	0	Westerville, Ohio
С	65	Tyler Orlosky	6-4	296	r-Sr.	44	36	Cleveland, Ohio
	79	Matt Jones	6-3	316	r-Fr.	0	0	Hubbard, Ohio
RG	*62	Kyle Bosch	6-5	310	r-Jr.	26	23	St. Charles, III.
	56	Grant Lingafelter	6-6	306	r-Jr.	19	0	Chagrin Falls, Ohio
RT	53	Colton McKivitz	6-7	295	r-Fr.	7	4	Jacobsburg, Ohio

	56	Grant Lingareiter	6-6	306	r-Jr.	19	U	Chagrin Falls, Onl
RT	53	Colton McKivitz	6-7	295	r-Fr.	7	4	Jacobsburg, Ohio
	77	Marcell Lazard	6-5	306	r-Jr.	20	10	Bloomfield, N.J.
IR (Y)	6	Daikiel Shorts Jr.	6-1	204	Sr.	45	30	Clayton, N.J
	5	Jovon Durante	6-0	165	So.	19	14	Miami, Fla.
WR (Z)	2	Ka'Raun White	6-1	198	r-Jr.	16	9	Macungie, Pa.
	82	Devonte Mathis	6-1	220	r-Sr.	33	2	Miami, Fla.
QB	3	Skyler Howard	6-0	207	Sr.	24	22	Fort Worth, Texas
	11	Chris Chugunov	6-1	203	r-Fr.	1	0	Skillman, N.J.
FB	28	Elijah Wellman	6-1	235	r-Jr.	32	6	Huntington, W.Va.
	47	Michael Ferns	6-2	245	r-So.	7	0	St. Clairsville, Ohi
RB	7	Rushel Shell III	5-10	220	r-Sr.	32	18	Hopewell, Pa.
	25	Justin Crawford	6-1	190	Jr.	7	1	Columbus, Ga.
	4	Kennedy McKoy	6-0	201	Fr.	7	0	Lexington, N.C.

DEFENSE								
Position	No.	Name	Ht.	Wt.	CI.	GP	GS	Hometown
DE	97	Noble Nwachukwu	6-2	275	r-Sr.	42	33	Wylie, Texas
	88	Adam Shuler II	6-4	270	r-Fr.	7	0	Longwood, Fla.
NT	49	Darrien Howard	6-1	297	Sr.	32	7	Dayton, Ohio
	67	Alec Shriner	6-4	286	r-Fr.	3	0	Oviedo, Fla.
DE	95	Christian Brown	6-2	298	r-Sr.	47	21	Fort Myers, Fla.
	92	Jon Lewis	6-3	265	r-Jr.	21	0	Morgantown, W.Va.
SAM	30	Justin Arndt	5-11	215	r-Sr.	42	7	Martinsburg, W.Va.
	5	Xavier Preston	6-2	240	Jr.	28	0	Stuart, Fla.
MIKE	3	Al-Rasheed Benton	6-1	235	r-Jr.	33	8	Newark, N.J.
	44	Hodari Christian	6-0	225	r-Jr.	13	0	McKeesport, Pa.
WILL	11	David Long	5-11	225	r-Fr.	7	4	Cincinnati, Ohio
	27	Sean Walters	6-2	228	r-Sr.	37	3	Hollywood, Fla.
FCB	19	Elijah Battle	5-11	189	Jr.	5	3	Linden, N.J.
	1	Antonio Crawford	5-10	185	r-Sr.	6	3	Miami, Fla.
FS	2	Jeremy Tyler	5-11	210	Sr.	40	8	Lithonia, Ga.
	16	Toyous Avery	5-10	200	r-So.	5	0	Covington, Ga.
SPUR	8	Kyzir White	6-3	212	Jr.	7	7	Macungie, Pa.
	18	Marvin Gross Jr.	6-3	208	r-Jr.	31	0	Baltimore, Md.
BS	22	Jarrod Harper	6-0	210	r-Sr.	45	16	Frostburg, Md.
	7	Khairi Sharif	5-8	184	r-Sr.	20	0	Houston, Texas
BCB	13	Rasul Douglas	6-2	208	r-Sr.	18	6	East Orange, N.J.
	24	Maurice Fleming	5-11	203	r-Sr.	7	2	Chicago, III.
	14	Nana Kyeremeh	5-10	191	r-Sr.	37	1	Worthington, Ohio

# **SPECIAL TEAMS**

OLEPIAL	I CAM	ง						
Position	No.	Name	Ht.	Wt.	CI.	GP	GS	Hometown
K	48	Mike Molina	5-8	180	r-Jr.	12	0	Hurricane, W.Va.
	80	Jonn Young	6-0	202	Fr.	0	0	Advance, N.C.
P	15	Billy Kinney	6-4	207	r-So.	7	0	Morgantown, W.Va.
	80	Jonn Young	6-0	202	Fr.	0	0	Advance, N.C.
LS	52	Nick Meadows	5-11	238	r-Jr.	10	0	Princeton, W.Va.
	43	R.C. Brunstetter	6-3	230	r-So.	0	0	Mocksville, N.C.
Н	15	Billy Kinney	6-4	207	r-So.	7	0	Morgantown, W.Va.
	80	Jonn Young	6-0	202	Fr.	0	0	Advance, N.C.
KO	48	Mike Molina	5-8	180	r-Jr.	12	0	Hurricane, W.Va.
	15	Billy Kinney	6-4	207	r-So.	7	0	Morgantown, W.Va.
PR	12	Gary Jennings	6-2	207	So.	20	0	Stafford, Va.
KR	1	Shelton Gibson	5-11	195	r-Jr.	32	0	Cleveland, Ohio
	12	Gary Jennings	6-2	207	So.	20	0	Stafford, Va.

<sup>\* -</sup> Bosch's Games Played/Started include Michigan numbers (6/3)







# RECORD UNDER HOLGORSEN

overall	42-20
playing at home	25-12
playing on the road	13-13
playing at a neutral site	4-4
vs. ranked opponents	6-14
in boul games	0
in bowl games	2-2
in overtime	1-4
more than 7 days to prepare	16-9
in August	1_1
in August	1-1
in September	1/-4
in October	11-11
in November	9-10
in Docombor	2 2
in December	2-3
in January	2-0
outrushing opponent	29-8
when rushing for 200 yards	10 5
when rushing for 200 yards	10-5
when rushing for 300 yards	6-1
outrushed by opponent	13-21
outpassing opponent	31-14
outpassing opportunit	01 17
when passing for 300 yards	23-10
when passing for 400 yards	8-3
when passing for 500 yards	3-0
when passing for 600 yards	1 0
when passing for 600 yards	
outpassed by opponent	11-15
when allowing 200 yards passing	23-23
when allowing 250 yards passing	15 17
when allowing 250 yards passing	15-17
when allowing 300+ yards passing	8-10
more total offense than opponent	35-11
when having 400+ total offense	34-16
when having 500 total effects	07 10
when having 500+ total offense	20-5
when having 600+ total offense	11-1
when having 700+ total offense	
when having 900 : total offense	1 0
when having 800+ total offense	1-0
same total offense as opponent	1-0
less total offense than opponent	6-18
when allowing 400+ total offense	17 20
when allowing 400+ total offense	17-20
when allowing 500+ total offense	4-11
committing fewer turnovers	19-7
committing more turnovers	13-19
turnovers are even	
0-30:00 of time of possession	25-20
30:01-plus of time of possession	17-9
scoring first	
Scotting till St.	40.00
opponent scores first	
leading after the 1st quarter	24-8
trailing after the 1st quarter	11-20
tied after the 1st quarter	
leading at halftime	
trailing at halftime	8-20
tied at halftime	
leading offer the Ord supertor	2 0
leading after the 3rd quarter	
trailing after the 3rd quarter	7-24
tied after the 3rd quarter	2-0
scoring 0-10 points	
scoring 11-20 points	
scoring 21-30 points	41-20
scoring 31-40 points	
scoring 41-plus points	
opponent scores 0-10 points	42-29
opponent scores 11-20 points	
opponent scores 21-30 points	
opponent scores 31-40 points	10-27
opponent scores 41-plus points	
	3-13
individual 100-yard rusher	
individual 100-yard rusher	21-7
opponent 100-yard rusher	21-7 14-12
opponent 100-yard rusheropponent less than 100-yards rushing	21-7 14-12 11-3
opponent 100-yard rusheropponent less than 100-yards rushing	21-7 14-12 11-3
opponent 100-yard rusheropponent less than 100-yards rushing individual 1 100-yard receiver	21-7 14-12 11-3 28-13
opponent 100-yard rusheropponent less than 100-yards rushing individual 1 100-yard receiverindividual 2 100-yard receivers	21-7 14-12 11-3 28-13 10-2
opponent 100-yard rusheropponent less than 100-yards rushing individual 1 100-yard receiverindividual 2 100-yard receivers	21-7 14-12 11-3 28-13 10-2
opponent 100-yard rusheropponent less than 100-yards rushing individual 1 100-yard receiverindividual 2 100-yard receivers	21-7 14-12 11-3 28-13 10-2
opponent 100-yard rusher	21-7 14-12 11-3 28-13 10-2 2-0 13-17
opponent 100-yard rusheropponent less than 100-yards rushing individual 1 100-yard receiverindividual 2 100-yard receivers	21-714-1211-328-1310-22-013-1721-11

# **West Virginia Head Coach Dana Holgorsen - Sixth Year**



# **COACHING HIGHLIGHTS**

## West Virginia

- ✓ Has had 14 players earn All-America honors
- ✓ Has had at least one Top 15 draft pick in four of the past five years, only coach to accomplish this feat
- ✓ Has had four NFL Top-15 draft picks during the past five years, tying for No. 2 nationally
- ✓ Has had nine NFL draft picks in first three rounds in the past five years, most in Big 12
  ✓ Has had 17 players drafted in five years at WVU, third-most in the Big 12
- ✓ Has had four wide receivers drafted since 2013, tied nationally for most during that time
- ✓ Since becoming offensive coordinator at Texas Tech in 2005, his offenses have averaged an outstanding 37.4 points per game over that 11-year period
- His passing offenses and total offensive output have ranked in the Top 10 nationally all but three years during the 11 year span since he became offensive coordinator at Texas Tech in 2005
- ✓ His former pupils have earned 10 national awards and also has had 10 earn finalist honors.
- ✓ Had eight quarterbacks pass for 4,000 or more yards and throw for 30 or more touchdowns in a season
- ✓ Had 14 receivers finish with 1,000 or more yards in a season, including 10 finish with 90 or more receptions and 12 finish with double figure TD receptions in a season
- ✓ His 42 wins puts him in a tie Bobby Bowden for fifth place on the all-time WVU coaching wins list and needs one more to take sole possession of fifth place
- Only coach in West Virginia history to have coached a team with at least 450 rushing yards in a game (Oklahoma, 2012) and at least 450 yards passing in a game (five times)
- ✓ Has six wins over Top 25 opponents in his six-year tenure at WVU

- ✓ Has led the Mountaineers to a 6-1 start for the 2016 season
- ✓ Guided WVU to bowl eligibility for the third straight year and five of the past six years
- ✓ WVU has been ranked for five weeks; currently No. 14 in the AP Poll and No. 15 in the Coaches Poll

- ✓ Finished the season with an 8-5 overall record and a 4-5 mark in the Big 12 Conference, tying for fifth
- ✓ The eight wins were the most in a season since becoming a member of the Big 12 Conference
- ✓ Led the Mountaineers to a 43-42 victory in the Motel 6 Cactus Bowl, his fourth bowl appearance in five years
  ✓ Tied or broke 19 individual or team, school and Cactus Bowl records and produced 11 NCAA Top 10 Bowl Rankings
- ✓ Seventeen players had their degrees in hand when the Cactus bowl was played, ranking among the Top 10
- nationally in number of graduates playing in a bowl game Seven All-Big 12 Academic Team selections

- Twenty-Nine players were named to the Big 12 Commissioner's Honor Roll for the fall semester Twenty-Six players were named to the Big 12 Commissioner's Honor Roll for the spring semester
- Two All-American selections, Nick Kwiatkoski and Karl Joseph, named to three teams
- √ WVU had nine players named to the coaches' All-Big 12 team selections, including three on the first team
- ✓ Led Mountaineers to a Top 25 national ranking for the fourth year, reaching as high as No. 21 in the Coaches' Poll
- ✓ Wendell Smallwood became Holgorsen's second WVU running back and fourth overall to hit the 1,000-yard rushing
- WVU's offense was No. 17 nationally in rushing offense, No. 18 in first down offense and No. 23 in total offense
- ✓ WVU's defense was ranked No. 2 nationally in interceptions, No. 5 in turnovers gained, tied for No. 8 in number of defensive three-and-outs, No. 11 in opponents third-down defense and No. 15 in turnover margin
- ✓ WVU's special teams were ranked No. 11 in kickoff returns, No. 22 in net punting and punt return defense

- Finished with a 7-6 overall record and a 5-4 record in Big 12 play, tying for fourth place, WVU's highest league finish in the Big 12
- Led the Mountaineers to a Liberty Bowl berth, his third bowl appearance in four seasons at WVU
- ✓ Four Mountaineers earned 28 All-America honors.
   ✓ WVU had four players named to the coaches' All-Big 12 teams and five players selected to the Associated Press team
- Kevin White was a finalist for the Fred Biletnikoff Award and a semifinalist for the Maxwell Award.
- White was No. 6 nationally in receptions per game, receiving yards, No. 8 in receiving yards per game and No. 19 in receiving touchdowns.
- ✓ White was the third Mountaineer to finish with more than 100 receptions in a season and the eighth to have 1,000 or more receiving yards.



# **WEST VIRGINIA HEAD COACH DANA HOLGORSEN - SIXTH YEAR**

West Virginia West Virginia West Virginia	Head Coach Head Coach Coach Royal Champions	6-1 8-5
-		8-5
West Virginia	Castus Baul Champians	0-0
West Virginia	Cactus Bowl Champions	
	Head Coach	7-6
	Liberty Bowl	
West Virginia	Head Coach	4-8
West Virginia		7-6
West Virginia		10-3
Oklahoma State		11-2
Houston		10-4
Houston		8-5
Texas Tech		9-4
Texas Tech		8-5
Texas Tech		9-3
Texas Tech		8-4
Texas Tech		8-5
	The state of the s	
Texas Tech		9-5
Texas Tech		7-5
Texas Tech		7-6
		3-8
		4-6
Mississippi College		8-2
		4-8
		6-5
Valdosta State		11-2
		8-3
	West Virginia West Virginia West Virginia Oklahoma State Houston Texas Tech Vingate Mississippi College Mississippi College Valdosta State Valdosta State	West Virginia         Head Coach           Pinstripe Bowl           Head Coach           Big East Champions           Orange Bowl Champions           Oklahoma State         Offensive Coordinator/Quarterbacks           Alamo Bowl Champions           Houston         Offensive Coordinator/Quarterbacks           Armed Forces Bowl Champions           Texas Tech         Co-Offensive Coordinator/Inside Receivers           Gator Bowl Champions           Texas Tech         Co-Offensive Coordinator/Inside Receivers           Insight.com Bowl Champions           Texas Tech         Co-Offensive Coordinator/Inside Receivers           Cotton Bowl         Cotton Bowl           Texas Tech         Inside Receivers           Holiday Bowl Champions         Inside Receivers           Houston Bowl Champions         Inside Receivers           Texas Tech         Inside Receivers           Alamo Bowl         Champions           Texas Tech         Inside Receivers           Alamo Bowl         Cotton Bowl Champions           Texas Tech         Inside Receivers           Alamo Bowl         Cotton Bowl Champions           Texas Tech         Inside Receivers           Alamo Bowl         Cotton Bowl Champions

- ✓ White's 109 receptions were third most in the nation and his 1,44yards were sixth most
- Three receivers have had seven straight 100-yard receiving performances since 2000, Michael Crabtree, Justin Blackmon and Kevin White, all three coached by Holgorsen.
- ✓ Kickoff returner Mario Alford was No. 8 nationally in kickoff return yards per game.
- ✓ Josh Lambert was a finalist for the Lou Groza Award, college football's top kicker
- ✓ Lambert finished No. 1 nationally in field goals per game and No. 8 in scoring
   ✓ Lambert set the NCAA record for most field goals made of 40 yards or more in a season (16) and tied
- the mark for games with the most multiple field goals (10).
- Lambert's 30 field goals made in the season tied the school record for most made in a season and was the most made in the nation.
- ✓ Clint Trickett was a semifinalist for the Davey O'Brien Award
- ✓ Trickett was No. 6 in the nation in completions per game, No. 10 in passing yards per game, No. 11 in completion percentage, No. 21 in total offense, No. 22 in passing yards, No. 33 in passing efficiency and No. 54 in passing touchdowns.
- ✓ Trickett was the third Mountaineer to finish with more than 3,000 yards passing in a season
- ✓ Austin was the recipient of the Jet Award, the nation's top returner
- ✓ Shaq Riddick was named the Big 12 Conference Defensive Newcomer of the Year
- ✓ Defeated No. 4 Baylor for his sixth win over a Top 25 and first over a Top 10 team
- ✓ WVU was ranked in the Top 25 for three weeks, including as high as No. 20

# 2013

- ✓ Defeated No. 11 Oklahoma State for his fifth win over a Top 25 team at WVU
- Had six players earn All-Big 12 Conference honors, including Charles Sims who was a first-team selection
- ✓ Sims also was named the Big 12 Conference Newcomer of the Year
- ✓ Sims and Will Clarke were drafted in the third round of the NFL Draft, giving him six players drafted in the Top three rounds

# 2012

- √ Served as West Virginia's Campaign Chair for United Way, raising more than \$330,000, exceeding the goal
- Led football program into its first year of competition in the Big 12 Conference reaching as high as No. 4 in USA Today Coaches' Poll and No. 5 in the AP Poll

# HOLGORSEN'S OFFENSIVE OUTPUT

✓ Since 2005, Dana Holgorsen has been the mastermind behind some of the nation's most prolific offenses. Starting as the offensive coordinator at Texas Tech, then Houston and Oklahoma State, and now as the head coach at West Virginia, his offensive units are known for their ability to move the ball, pile up yardage and score a plethora of points

their ability to move the ball, pile up a plethora of points.	yardage aı	nd score
4,000-Yard Passers		
Graham Harrell/Texas Tech	2007	5,706
Case Keenum/Houston	2009	5,671
Case Keenum/Houston	2008	5,020
Graham Harrell/Texas Tech	2006	4,555
Geno Smith/West Virginia	2011	4,385
Brandon Weeden/Oklahoma State	2010	4,277
Cody Hodges/Texas Tech	2005	4,238
Geno Smith/West Virginia	2012	4,205
20. Bassing Toughdowns		
30+ Passing Touchdowns Graham Harrell/Texas Tech	2007	48
Case Keenum/Houston	2007	46
		44
Case Keenum/Houston Geno Smith/West Virginia	2008 2012	42
Graham Harrell/Texas Tech		38
Brandon Weeden/Oklahoma State	2006 2010	34
	2010	31
Geno Smith/West Virginia Cody Hodges/Texas Tech	2005	31
Cody Hodges/Texas Tech	2003	01
1,000-Yard Rushers		
Kendall Hunter/Oklahoma State	2010	1,548
Wendell Smallwood/West Virginia	2015	1,519
Bryce Beall/Houston	2008	1,247
Charles Sims/West Virginia	2013	1,095
The state of the s		.,000
1,000-Yard Receivers		
Michael Crabtree/Texas Tech	2007	1,962
Justin Blackmon/Oklahoma State	2010	1,782
Stedman Bailey/West Virginia	2012	1,622
Kevin White, West Virginia	2014	1,447
Joe Filani/Texas Tech	2006	1,300
Tavon Austin/West Virginia	2012	1,289
Stedman Bailey/West Virginia	2011	1,279
Danny Amendola/Texas Tech	2007	1,245
James Cleveland/Houston	2009	1,214
Tavon Austin/West Virginia	2011	1,186
Joe Filani/Texas Tech	2005	1,048
Tyron Carrier/Houston	2009	1,029
Tyron Carrier/Houston	2008	1,026
Patrick Edwards/Houston	2009	1,021
		,-
90+ Receptions		
Michael Crabtree/Texas Tech	2007	134
Tavon Austin, West Virginia	2012	114
Stedman Bailey/West Virginia	2012	114
Justin Blackmon/Oklahoma State	2010	111
Kevin White/West Virginia	2014	109
Danny Amendola/Texas Tech	2007	109
James Cleveland/Houston	2009	104
Tavon Austin/West Virginia	2011	101
Tyron Carrier/Houston	2009	91
Joe Filani/Texas Tech	2006	91
Double-Digit Receiving Touchdowns		
Stedman Bailey/West Virginia	2012	25
Michael Crabtree/Texas Tech	2007	22
Justin Blackmon/Oklahoma State	2010	20
James Cleveland/Houston	2009	14
Joe Filani/Texas Tech	2006	13
Tavon Austin/West Virginia	2012	12
Stedman Bailey/West Virginia	2011	12
Mario Alford/West Virginia	2014	11
Mark Hafner/Houston	2009	11
Robert Johnson/Texas Tech	2006	11
Kevin White/West Virginia	2014	10
Jarrett Hicks/Texas Tech	2005	10
Double Digit Bushing Touchdown		
Double-Digit Rushing Touchdowns	2005	47
Taureen Henderson/Texas Tech	2005	17
Kendall Hunter/Oklahoma State	2010	16
Bryce Beall/Houston	2008	13
Shawne Alston/West Virginia	2011	12
Charles Sims/West Virginia	2013	11
Shannon Woods/Texas Tech	2006	10
1,800-Yard All-Purpose Yards		
Tavon Austin/West Virginia	2012	2,910
Tavon Austin/West Virginia	2012	
Tyrone Carrier/Houston	2011	2,574 2,213





Tyrone Carrier/Houston Michael Crabtree/Texas Tech

Shannon Woods/Texas Tech

Tyron Carrier/Houston

#HailWV

Justin Blackmon/Oklahoma State

2,213 1,978

1,866

1 844

1,808

2007

2008

2006



## Offensive Output Under Holgorsen (Continued)

Team Rankings

2016 (West Virginia)
Completion Percentage - No. 15
Third-Down Conversions - No. 16 Tackles for Loss Allowed - No. 16 Passing Offense - No. 24 Passing Efficiency - No. 29 Rushing Offense - No. 38

2015 (West Virginia)

Turnover Margin - No. 15 Rushing Offense - No. 17 First Down Offense - No. 18
Passing Yards Per Completion - No. 20 Total Offense - No. 23 Scoring Offense - No. 35

2014 (West Virginia)

Passing Offense - No. 9 First Down Offense - No. 11 Total Offense - No. 12 Completion Percentage - No. 23

**2012 (West Virginia)**Passing Efficiency – No. 5
Scoring Offense - No. 9 Passing Offense - No. 10 Total Offense – No. 10 First Down Offense – No. 14

2011 (West Virginia)

Passing Offense – No. 6 Red Zone Offense – No. 11 Scoring Offense – No. 13 Total Offense – No. 15 Passing Efficiency – No. 19 First Down Offense – No. 27

2010 (Oklahoma State)

Passing Offense – No. 1
Passing Offense – No. 2
Total Offense – No. 3
Scoring Offense – No. 3 First Down Offense - No. 4 Tackles for Loss Allowed – No. 6 Sacks Allowed – No. 7 Passing Efficiency – No. 12

2009 (Houston)

Passing Offense – No. 1 Total Offense – No. 1 Scoring Offense - No. 1 First Down Offense – No. 1 Tackles for Loss Allowed – No. 2 Third Down Efficiency – No. 3 Passing Efficiency – No. 7 Sacks Allowed – No. 24 Red Zone Offense - No. 28

2008 (Houston)

Passing Offense - No. 2 Total Offense – No. 2 First Down Offense – No. 4 Passing Efficiency – No. 8 Scoring Offense – No. 10 Third Down Efficiency – No. 11

2007 (Texas Tech)
Passing Offense – No. 1
Total Offense – No. 2 Passing Efficiency – No. 5 Scoring Offense – No. 7 Tackles for Loss Allowed – No. 12 Third Down Efficiency - No. 13 Sacks Allowed - No. 22

2006 (Texas Tech)
Passing Offense – No. 3
Tackles for Loss Allowed – No. 3
Total Offense – No. 6
Scoring Offense – No. 13
Passing Efficiency – No. 23
Sacks Allowed – No. 24

2005 (Texas Tech)

Passing Offense – No. 1 Scoring Offense – No. 4 Total Offense – No. 6 Passing Efficiency – No. 14

# **WEST VIRGINIA HEAD COACH DANA HOLGORSEN - SIXTH YEAR**

- ✓ Guided West Virginia to a 7-6 overall record in 2012 and an appearance in the New Era Pinstripe Bowl
- ✓ Earned national rankings in 10-of-16 weeks during the 2012 season in both the AP and USA Today Coaches' Polls,

- Five Mountaineer players earned 25 All-America honors

  Three WVU players were drafted in the Top 3 rounds of the NFL Draft, including the No. 8 selection, Tavon Austin

  Holgorsen has had a first-round NFL draft choice for two straight years, the only WVU coach to accomplish that

  Tavon Austin and Stedman Bailey were one of four sets of 1,000-yard receivers nationally

  WVU was one of only two schools nationally to have a 4,000-yard passer and a pair of 1,000-yard receivers

  WVU was ranked No. 9 nationally in scoring offense and No. 10 in passing offense and total offense.

  Geno Smith led the nation in passing touchdowns (42)

- ✓ Smith was one of only two quarterbacks to throw for more than 4,000 yards for two straight years
- ✓ Smith was one of five quarterbacks nationally to throw for 30 or more touchdowns in two straight years
- ✓ Bailey led the nation in receiving touchdowns (25) and finished with the second highest amount in a season
- ✓ Austin was the only player nationally to finish with 100 or more receptions for two straight years
- ✓ Austin was the only player nationally to finish with more than 2,000 all-purpose yards for two straight years ✓ Austin was the only player in NCAA history to finish his career with more than 3,000 receiving yards and more than 1,000 yards rushing
- Austin was named the Big 12 Conference co-Special Teams Player of the Year
- ✓ Bailey was a finalist for the Fred Biletnikoff Award
- ✓ Smith was a finalist for the Johnny Unitas Golden Arm and Manning Awards

- ✓ Named FWAA First-Year Head Coach of the Year

- ✓ Named FWAA First-Year Head Coach of the Year
   ✓ Posted a 10-3 mark in his first season as head coach, only WVU coach to win 10 games in his first year
   ✓ Led West Virginia to Big East Championship and BCS win, first WVU coach to accomplish that feat
   ✓ Earned national rankings in 13-of-16 weeks of 2011 season in both the AP and USA Today Coaches Polls, reaching as high as No. 11 in the AP Poll and tied for No. 14 in the USA Today Coaches Poll
   ✓ Tied for fourth in wins among first-year head coaches nationally
   ✓ One of seven coaches to take his program to a BCS Bowl in his first year as a head coach, and only one of three (Larry Coker, 2001; Chris Peterson, 2007) to win the bowl game.
   ✓ Fourth WVU coach to make a bowl appearance and win in his first season (Stewart, DeGroot, Glenn)
   ✓ Three Mountaineer players carned seven All-America honors
   ✓ Three Mountaineer players carned seven All-America honors
   ✓ Three Mountaineer players carned seven All-Draft including the No. 15 pick. Bruce Irvin.

- ✓ Three Mountaineer players drafted in the NFL Draft, including the No. 15 pick, Bruce Irvin
- ✓ WVU led the BIG EAST with 10 all-conference honorees and the Special Teams Player of the Year. Austin
- ✓ WVO find the Bid Land with 10 alrectified inclines and the special realist raises of the teat, additionally in passing offense, No. 13 in scoring offense and No. 15 in total offense.
   ✓ The Mountaineer offense ranked No. 67 in total offense in 2010, the year before Holgorsen arrived, and he took it to No. 15 in 2011.
- ✓ In 2011, Austin and Bailey were the fourth pair of 1,000-yard receivers nationally (Houston, USC, SMU).
- ✓ WVU was one of two schools nationally to have a 4,000-yard passer and two 1,000-yard receivers (Houston). ✓ Quarterback Geno Smith finished No. 5 nationally in passing yards per game, No. 8 in completions per game and total offense and No. 17 in passing efficiency.
- 🗸 Austin finished No. 1 nationally İn all-purpose yardage (198.0), No. 6 in punt returns, No. 8 in receptions per game, No. 20 in kickoff returns and No. 23 in receiving yards per game.
- ✓ Bailey finished No. 13 nationally in receiving yards per game.

# Oklahoma State

- ✓ In 2010, was named a finalist for the Frank Broyles Award, signifying the top assistant coach in college football and named the rivals.com national offensive coordinator of the year
- ✓ In 2010, the Cowboys led the nation in total offense during the regular season and finished No. 2 in passing offense and No. 3 in total and scoring offense.

  ✓ OSU averaged 520.23 yards per game in total offense, including 345.9 passing yards and 44.23 points per game.

  ✓ The Cowboy offense ranked No. 61 nationally in total offense in 2009, the year before Holgorsen arrived, and he
- took it to the No. 1 spot in 2010.
  ✓ Quarterback Brandon Weeden became the first OSU passer to earn first team all-Big 12 honors. He was a finalist
- for the Manning Award, given to the top quarterback in the nation.

  Receiver Justin Blackmon was named the recipient of the 2010 Biletnikoff Award, given to the top receiver in the
- nation, and running back Kendall Hunter was a finalist for the Doak Walker Award, given to the nation's top running back.
- ✓ Weeden, Hunter and Blackmon became only the second trio in NCAA history to pass for at least 3,000 yards, run for more than 1,500 yards and finish with more than 1,500 yards receiving in the same season.

- ✓ In 2009, UH led the nation in total offense with 563 yards per game, scoring offense with 42.2 points per game, and passing offense with 433.7 yards per game.
- In 2008, his first year at Houston, the Cougars ranked second in the nation in passing offense (401.6) and total offense (562.77). UH scored 40.62 points per game to rank 10th nationally.
- ✓ Houston quarterback Case Keenum led the nation in total offense in 2008 and 2009, with 403.15 yards of total offense per game as a sophomore and 416.36 yards of offense as a junior.
- ✓ Keenum ranked among the nation's top-10 passing efficiency leaders each of his two seasons under Holgorsen's watch.

# Texas Tech

- ✓ During his tenure as offensive coordinator, the Red Raiders increased their offensive numbers from 324.8 yards
- ✓ During his teribite as offensive coordinator, the ned nations increased their offensive numbers from 324.8 yards per game to 529.6 yards per game.
   ✓ In 2007, Texas Tech led the nation in passing offense (470.31 yards per game), ranked second in total offense (529.62 yards per game) and was seventh in scoring offense (40.92 points per game).
   ✓ Quarterback Graham Harrell led the nation in total offense and receiver Michael Crabtree led the nation in
- receptions per game and receiving yards per game.

  Crabtree won the Biletnikoff Award as America's top receiver in 2007
- ✓ In 2006, the Red Raiders ranked third nationally in passing offense and sixth in total offense. Harrell was third nationally in total offense with 344.38 yards per game.
- ✓ In 2005, Texas Tech led the nation in passing offense with 388.83 yards per game, was fourth in scoring offense at 39.42 points per game and was sixth in total offense with 495.83 yards per contest.
- Quarterback Cody Hodges ranked second in the country with 369.08 yards per game.

# **MOUNTAINEER OFFENSE**



Height: 5-11 | Weight: 198 | Class: Junior Last School: NW Mississippi CC | Hometown: Columbus, Ga.

# 2016 Notes

- ✓ Earned first start against Missouri, his first game at West Virginia after transferring from Northwest Mississippi CC
- ✓ Ranks No. 10 in Big 12 in rushing with 65.4 yards per game average
- Ranks No. 8 in Big 12 in rushing yards per carry with 5.5 average
- √ Team-high 13 carries at Oklahoma State, finishing with 80 yards with a long of 20 yards
- ✓ Recorded first career multiple TD game with one rushing and one receiving score at Texas Tech; TD reception was the first of his career
- ✓ Gained a game- and career-best 104 yards rushing against Kansas State for second career 100-yard game; scored on a one-yard TD run
- $m{\checkmark}$ Finished with a team-high 86 yards rushing against BYU ✓ Finished with 101 yards rushing on 21 carries against Missouri, becoming the first Mountaineer to gain 100+ yards rushing in his career debut since Charles Sims ran for 120 yards on 23 attempts against William & Mary on Aug. 31, 2013
- ✓ Scored first career TD against Mizzou, a one-yard run in the third quarter

# 2016 Game-By-Game

Opponent	Att.	Yds	Avg.	TDs	Long	Rec	Yds	TDs
Missouri	21	101	4.8	_1_	29	5	9	_0
Youngstown St.	12	40	3.3	0	6	0	0	0
BYU	9	86	9.6	0	21	3	36	0
Kansas State	18	104	5.8	11	21	0	0	_0_
Texas Tech	7	42	6.0	1	12	1	5	_1_
TCU	_1_	-2	-2.0	0	0	0	0	0
Oklahoma State	13	80	6.2	0	20	2	8	_0_
Kansas								
Texas								
Oklahoma								
Iowa State								
Baylor								
Totals	82	458	5.6	3	29	11	58	_1_

# 2016 Single-Game Bests

Rushing Yards	104 vs. Kansas State
Rushing Attempts	21 vs. Missouri
Rushing Touchdowns	1(3 times)
Long Rush	29 vs. Missouri
Receptions	5 vs. Missouri
Receiving Yards	36 vs. BYU
Receiving Touchdowns	1 at Texas Tech
Long Reception	17 vs. BYU

# Crawford's Rushing Statistics

Year	Games	Att.	Yaras	Avg.	עו	Long
2016	7	82	458	5.6	3	29

# **Crawford's Receiving Statistics**

Year	Games	No.	Yards	Avg.	TD	Long
2016	7	11	58	5.3	1	17



Height: 6-1 | Weight: 214 | Class: Redshirt Sophomore Last School: Dunbar I Hometown: Baltimore, Md.

# 2016 Notes

✓ Has played in 15 career games

### 2016 Game-By-Game

Lo io daino by	Gaine						
Opponent	Comp.	Att.	Int.	Pct.	Yards	TDs	Long_
Missouri	0	0	0	0	0	0	0
Youngstown St.	. 0	0	0	0	0	0	0
BYU			DNP				
Kansas State			DNP				
Texas Tech	0	0	0	0	0	0	0
TCU	0	0	0	0	0	0	0
Oklahoma State	Э		DNP				
Kansas							
Texas							
Oklahoma							
Iowa State							
Baylor							
Totals	0	0	0	0	0	0	0

### 2016 Single-Game Bests

Rushing Yards	17 vs. Youngstown State
Rushing Attempts	3 vs. Youngstown State
Rushing Touchdowns	
Long Rush	9 vs. Youngstown State
Passing Attempts	-
Passing Completions	
Passing Yards	
Passing Touchdowns	
Long Completion	

# **Career Bests**

Rushing Yards	56 at Kansas ('15)
Rushing Attempts	. 5 vs. Liberty; at Kansas ('15)
Rushing Touchdowns	1 vs. Georgia Southern ('15)
Long Rush	28 at Kansas ('15)
Passing Attempts	10 at Kansas ('15)
Passing Completions	6 vs. Liberty ('15)
Passing Yards	71 at Kansas ('15)
Passing Touchdowns	
Long Completion	45 at Kansas ('15)

# Crest Jr.'s Passing Statistics

Year	Games	C/A	PCt.	Yaras	טו	ınt.	Long
2016	4	0	0	0	0	0	0
2015	11	11/25	.440	124	0	1	45
2014	1	3/4	.750	7	0	0	9
Totals	16	14/29	.483	131	0	1	45

# Crest Jr.'s Rushing Statistics

Year	Games	Att.	Yards	Avg.	TD	Long			
2016	4	4	10	2.5	0	9			
2015	11	20	125	5.3	1	28			
2014	1	5	27	5.4	1	13			
Totals	16	29	144	5.0	2	28			

# Crest Jr's Receiving Statistics

Year	Games	No.	Yards	Avg.	TD	Long
2016	4	0	0	0	0	0
2015	11	4	29	7.2	0	9
2014	1	0	0	0	0	0
Totals	16	4	29	7.2	0	9



Height: 6-0 | Weight: 172 | Class: Sophomore Last School: Miramar I Hometown: Hollywood, Fla.

- √ Has played in 19 career games and started 14
  √ Finished with three catches for 40 yards with a long of 31 yards against TCU
- Season-high 83 receiving yards at Texas Tech
- ✓ Hauled in a career single-game best seven catches against Kansas State and tallied game-winning TD with a seven-yard, fourth-quarter reception
- ✓ Game-high six receptions in win vs. BYU

## 2016 Game-By-Game

			_		
Opponent	No.	Yards	Avg.	TDs	Long
Missouri	0	00	0	0	0
Youngstown St.	0	0	0	0	0
BYU	6	32	5.3	0	9
Kansas State	7	67	9.6	1	17
Texas Tech	4	83	20.8	0	51
TCU	3	40	13.3	0	31
Oklahoma State	3	9	3.0	0	3
Kansas					
Texas					
Oklahoma					
Iowa State					
Baylor					
Totals	23	231	10.0	1	51

# 2016 Single-Game Bests

Receptions	.7 vs. k	Cansas S	State
Receiving Yards	83 a	t Texas	Tech
Receiving Touchdowns	.1 vs. k	Kansas S	State
Long Reception	51 a	t Texas	Tech
•			

# Career Rests

7 vs. Kansas State ('16)
121 vs. Georgia Southern ('15)
1(6 times)
57 vs. Georgia Southern ('15)

# **Durante's Receiving Statistics**

Year	Games	No.	Yards	Avg.	TD	Long
2016	7	23	231	10.0	1	51
2015	12	24	378	15.8	5	57
Totals	19	47	609	13.0	6	57











Height: 6-0 | Weight: 198 | Class: Redshirt Junior Last School: Cleveland Heights | Hometown: Cleveland, Ohio

- ✓ Has played in 32 games and started 20
- ✓ Ranks No. 39 nationally and No. 4 in the Big 12 in all-purpose yards with an 127.9 per game average
- Ranks No. 16 nationally and No. 2 in the Big 12 in vards per reception at 19.8 per catch average
- √ Ranks No. 6 in the Big 12 in receiving yards per game with 76.3 avg.
- √ Ranks No. 17 in the Big 12 in receptions per game with 3.9 avg.
- ✓ Has seven career 100-yard receiving games
- ✓ Tied with Mario Alford and Brandon Myles for 14th place all-time with 13 career touchdown receptions
- Hauled in a 19-yard TD reception at Oklahoma State ✓ Scored third touchdown of the season with a 22-yard catch against TCU
- ✓ Tallied third straight 100-yard receiving game with game-high 104 yards on three catches against Kansas
- ✓ Hauled in a 52-yard reception against the Wildcats, his second-longest catch of the season and his third reception of 50 yards or more in as many games
- Paced the field with 144 yards receiving on four catches in win vs. BYU; his second straight 100 yard receiving
- Career day against Youngstown State, catching six passes, including two touchdowns, for a career-high 171 yards receiving, his fifth career 100-yard day; it was the 24th-best receiving day in program history

# 2016 Game-Ry-Game

2016 Game-By-Game										
No.	Yards	Avg.	TDs	Long						
6	39	6.5	0	11						
6	171	28.5	2	57						
4	144	36.0	0	51_						
3	104	34.7	0	52_						
4	14	3.5	0	8						
2	29	14.5	11	22						
2	33	16.5	1	19						
27	534	19.8	4	57						
	No. 6 6 4 3 4 2	No. Yards 6 39 6 171 4 144 3 104 4 14 2 29 2 33	No.         Yards         Avg.           6         39         6.5           6         171         28.5           4         144         36.0           3         104         34.7           4         14         3.5           2         29         14.5           2         33         16.5	No.         Yards         Avg.         TDs           6         39         6.5         0           6         171         28.5         2           4         144         36.0         0           3         104         34.7         0           4         14         3.5         0           2         29         14.5         1           2         33         16.5         1						

# 2016 Single-Game Bests

Receptions	6 vs. Missouri, Youngstown State
Receiving Yards	171 vs. Youngstown State
Receiving Touchdown	ns2 vs. Youngstown State
Long Reception	57 vs. Youngstown State

# Career Rests

Ourcer Desig	
Receptions	6 (4 times)
Receiving Yards	171 vs. Youngstown State ('16)
-	vs. Youngstown State ('16)
Long Reception	70 at Baylor ('15)

# Gibson's Receiving Statistics

Year	Games	No.	Yards	Avg.	TD	Long
2016	7	27	534	19.8	4	57
2015	13	37	887	24.0	9	70
2014	12	4	60	15.0	0	47
Totals	32	68	1481	21.8	13	70



Height: 6-0 | Weight: 210 | Class: Senior Last School: Riverside City Coll. I Hometown: Ft. Worth, Texas

- ✓ Has played in 24 career games and started 22
- ✓ Ranks No. 8 in the Big 12 in yards per completion (12.8 avg.)
- ✓ Ranks No. 15 nationally and No. 4 in the Big 12 in total offense (316.6 avg.)
- ✓ Ranks No. 17 nationally and No. 3 in the Big 12 in completion percentage (.657)
- ✓ Ranks No. 20 nationally and No. 4 in the Big 12 in completions per game (22.7 avg.)
- ✓ Ranks No. 21 nationally and No. 5 in the Big 12 in yards per pass attempt (8.4)
- ✓ Ranks No. 22 nationally and No. 5 in the Big 12 in passing yards per game (290.4 avg.)
- Ranks No. 27 nationally and No. 6 in the Big 12 in passing efficiency (149.0)
- ✓ Ranks No. 30 nationally and No. 5 in the Big 12 in passing yards (2,033)
- Ranks No. 35 nationally and No. 5 in the Big 12 in points responsible for per game (14.6)
- Has completed seven passes of 50 yards or more this season, including one in four straight games (Youngstown State-Texas Tech)
- With four touchdown passes against TCU, moved into fourth place all-time in career touchdown passes, passing Chad Johnston (1993-96), Oliver Luck (1978-81) and Rasheed Marshall (2001-04) for fourth place; he now has 47 career touchdown passes
- With 6,007 passing yards, moved past Chad Johnston for fourth place on the all-time list
- ✓ With 436 career passing completions, moved past Chad Johnston for sixth place on the all-time list
- ✓ With 57 touchdowns responsiple for, moved passed Steve Slaton for seventh place on the all-time list
- Ran for and threw one TD at Oklahoma State
- ✓ Threw four touchdowns in win against TCU
- ✓ Threw one TD and ran for two more at Texas Tech for his first career multiple rushing TD game
- Finished with a career-high 41 pass attempts against Kansas State
- Tallied a career-high 31 pass completions in win vs. BYU; also accounted for two TDs (one passing, one rushing)
- ✓ Matched a career high with five touchdown passes in win over Youngstown State; also completed 20 passes for season-high 389 yards
- ✓ Finished with a season-high 23 pass completions in 2016 opener vs. Missouri

## 2016 Game-By-Game

2010 daile by daile								
Opponent C	omp.	Att.	Int.	Pct.	Yards	TDs	Long	
Missouri		35	1	.657	253	0	29	
Youngstown St.	20	33	1	.606	389	5	57	
BYU	31	40	1	.775	332	_1_	51	
Kansas State	24	41	1	.585	298	1	52	
Texas Tech	21	31	0	.677	318	1	53	
TCU	16	23	0	.696	231	4	36	
Oklahoma State	24	39	2	.615	212	1	20	
Kansas								
Texas								
Oklahoma								
Iowa State								
Baylor								
Totals	159	242	6	.657	2033	13	57	

## 2016 Single-Game Bests

Rushing Yards	89 at Texas Tech
Rushing Attempts	16 vs. TCU
Rushing Touchdowns	2 at Texas Tech
Long Rush	20 vs. Missouri, at Texas Tech
Passing Attempts	41 vs. Kansas State
Passing Completions	31 vs. BYU
Passing Yards	389 vs. Youngstown State
Passing Touchdowns	5 vs. Youngstown State
Long Completion	57 vs. Youngstown State
Career Rests	

Career Bests	
Rushing Yards	129 at Kansas ('15)
Rushing Attempts	. 19 vs. Oklahoma State ('15)
Rushing Touchdowns	2 at Texas Tech ('16)
Long Rush	50 at Oklahoma ('15)
Passing Attempts	51 vs. Arizona State ('15)
Passing Completions	31 vs. BYU ('16)
Passing Yards	532 vs. Arizona State ('15)
Passing Touchdowns	5 vs. Arizona State ('15),
	vs. Youngstown State ('16)
Long Completion	70 at Baylor ('15)

# **Howard's Passing Statistics**

Year	Games	C/A	Pct.	Yards	TD	Int.	Long
2016	7	159/242	.657	2,033	13	6	57
2015	13	221/403	.548	3,145	26	14	70
2014	4	56/110	.509	829	8	0	53
Totals	24	436/755	.577	6.007	47	20	70

# **Howard's Rushing Statistics**

Year	Games	Att.	Yards	Avg.	TD	Long
2016	7	68	183	2.7	4	20
2015	13	157	502	3.2	6	50
2014	4	22	140	6.4	0	24
Totals	24	247	825	3.3	10	50





Height: 6-2 | Weight: 203 | Class: Sophomore Last School: Colonial Forge | Hometown: Stafford, Va.

# 2016 Notes

- √ Has played in 20 career games
- First touchdown of season with 11-yard catch against
- ✓ Season-long 47-yard reception at Texas Tech

# 2016 Game-By-Game

2010 Gaine-Dy-Gaine							
Opponent	No.	Yards	Avg.	TDs	Long		
Missouri	0	0	0	0	0		
Youngstown St.	1_	11	11.0	0	11		
BYU	1_	9	9.0	0	9		
Kansas State	1	9	9.0	0	9		
Texas Tech	1	47	47.0	0	47		
TCU	1	11	11.0	1	11_		
Oklahoma State	0	0	0	0	0		
Kansas							
Texas							
Oklahoma							
Iowa State							
Baylor							
Totals	5	87	17.4	1	47		

# 2016 Single-Game Bests

Receptions	1 (5 times)
Receiving Yards	47 at Texas Tech
Receiving Touchdowns	1 vs. TCU
Long Reception	47 at Texas Tech

# **Career Bests**

Receptions	4 vs. Liberty ('15)
Receiving Yards	. 68 vs. Arizona State ('15)
Receiving Touchdowns 1 vs. A	rizona State ('15), vs. TCU
('16)	
Long Reception	64 vs. Arizona State ('15)

# Jennings' Receiving Statistics

Year	Games	No.	Yards	Avg.	טו	Long
2016	7	5	87	17.4	1	47
2015	13	7	116	16.6	1	64
Totals	20	12	203	16.9	2	64



Height: 6-1 | Weight: 221 | Class: Redshirt Senior Last School: Miramar I Hometown: Miami, Fla.

# 2016 Notes

- ✓ Has played in 33 career games and started two
- ✓ Grabbed a career-long reception of 20 yards against

## 2016 Game-By-Game

Opponent		Yards	Avg.	TDs	Long
Missouri	1	20	20.0	0	20
Youngstown St.	0	0	0	0	0
BYU	1_	13	13.0	0	13
Kansas State	0	0	0	0	0
Texas Tech	0	0	0	0	0
TCU	0	0	0	0	0
Oklahoma State	1_	13	13.0	0	13_
Kansas					
Texas					
Oklahoma					
Iowa State					
Baylor					
Totals	3	46	15.3	0	20

# 2016 Single-Game Bests

Receptions	(3 times)
Receiving Yards	20 vs. Missouri
Receiving Touchdowns	
Long Reception	20 vs. Missouri

# **Career Bests**

Receptions	4 vs. William & Mary ('13)
Receiving Yards	44 vs. William & Mary (13)
Receiving Touchdowns	
Long Reception	20 vs. Missouri ('16)

# Mathis' Receiving Statistics

rear	Games	NO.	rarus	Avg.	עו	Long
2016	7	3	46	15.3	0	20
2015	10	6	47	7.8	0	14
2014	8	0	0	0	0	0
2013	8	7	82	11.7	0	19
Totals	33	16	175	10.9	0	20



Height: 6-0 | Weight: 204 | Class: Freshman Last School: North Davidson | Hometown: Lexington, N.C.

- 2016 Notes

  ✓ Has played in seven games as a true freshman
- ✓ Ran for a game-high 83 yards on a season-high 10 rushing attempts at Oklahoma State with a long run of
- ✓ Ran for a season-best 99 yards at Texas Tech; including season-long run of 38 yards
- Saw first career action against Missouri
- ✓ First career rush, reception and touchdown was against Youngstown State

## 2016 Game-By-Game

Loro damo by	O.G.							
Opponent	Att.	Yds	Avg.	TDs	Long	Rec	Yds	TDs
Missouri	0	0	0	0	0	0	0	0
Youngstown St.	3	34	11.3	0	22	1	21	1
BYU	_1_	5	5.0	00	5	2	-11	0
Kansas State	0	0	0	0	0	0	0	0
Texas Tech	4	99	24.8	0	38	0	0	0
TCU	7	38	5.4	00	26	0	0	0
Oklahoma State	10	83	8.3	0	15	1	4	0
Kansas								
Texas								
Oklahoma								
Iowa State								
Baylor								
Totals	25	259	10.4	0	38	4	36	1_

# 2016 Single-Game Bests

Rushing Yards	
Rushing Attempts	10 at Oklahoma State
Rushing Touchdowns	
Long Rush	38 at Texas Tech
Receptions	2 vs. BYU
Receiving Yards	21 vs. Youngstown State
Receiving Touchdowns	1 vs. Youngstown State
Long Reception	21 vs. Youngstown State

# McKoy's Rushing Statistics

year	Games	Att.	yaras	Avg.	טו	Long	
2016	7	25	259	10.4	0	38	

# McKoy's Receiving Statistics

wicito	3 HCCCCIVI						
Year	Games	No.	Yards	Avg.	TD	Long	
2016	7	4	36	9.0	1	21	





Height: 5-10 | Weight: 225 | Class: Redshirt Senior Last School: Pitt | Hometown: Hopewell, Pa.

# 2016 Notes

- Has played in 32 career games and started 18
  Tied for No. 10 on WVU's career rushing touchdown list with 20
- ✓ Ranks No. 8 in the Big 12 in rushing yards per game (71.9 avg.), No. 8 in rushing yards (503) and No. 12 in rushing touchdowns (5)
- ✓ With 38 rushing yards at Oklahoma State, moved career rushing yards total to 1,999 and moved past Dwanye Woods into 17th place on WVU's all-time career list
- ✓ Recorded 100-yard rushing games in back-to-back weeks at Texas Tech and vs. TCU
- ✓ Second on the team with at least one reception in 16 straight games
- ✓ Ran for 38 yards at Oklahoma State before being sidelined with an injury
- Season- and game-high 117 rushing yards against TCU
- ✓ Scored two rushing TDs at Texas Tech for his fifth career game with two or more TDs
- Went over 100 yards rushing at Texas Tech for the first time this season and the first time since gaining 146 yards at Iowa State in 2014
- First two-TD game of 2016 in win vs. BYU
- ✓ Paced the field with 84 rushing yards in win over Youngstown State
- Finished second on team with 90 yards rushing against Missouri
- ✓ Hauled in a career-long reception of 22 yards against Missouri

# 2016 Game-By-Game

Opponent	Att.	Yds	Avg.	TDs	Long	Rec	Yds	TDs
Missouri	16	90	5.6	1	23	1	22	0
Youngstown St.	16	84	5.2	0	21	1	5	0
BYU	11	35	3.2	2	10	4	22	0
Kansas State	8	35	4.4	0	12	1	5	0
Texas Tech	21	104	5.0	2	14	1	2	0
TCU	24	117	4.9	0	20	2	35	0
Oklahoma State	7	38	5.4	0	15	1	3	0
Kansas								
Texas								
Oklahoma								
Iowa State								
Baylor								
Totals	103	503	4.9	5	23	11	94	0

2016 Single-Game Bests Rushing Yards	24 vs. TCU 2 vs. BYU, at Texas Tech 23 vs. Missouri 4 vs. BYU 35 vs. TCU
Career Bests Rushing Yards	

# **Shell's Rushing Statistics**

Receiving Touchdowns.....

Year	Games	Att.	Yards	Avg.	TD	Long
2016	7	103	503	4.9	5	23
2015	13	161	708	4.4	8	43
2014	12	176	788	4.5	7	54
Totals	32	440	1999	4.5	20	54

## Shell's Receiving Statistics

Chon C Hocorving Clanonoc								
Year	Games	No.	Yards	Avg.	TD	Long		
2016	7	11	94	8.5	0	28		
2015	13	16	101	6.3	0	17		
2014	12	21	140	6.7	0	19		
Totals	32	48	335	7.0	0	28		



Height: 6-1 | Weight: 240 | Class: Redshirt Junior Last School: Spring Valley | Hometown: Huntington, W.Va.

# 2016 Notes

✓ Has played in 32 career games and started six

2016 Game-By-Game

Opponent	Att.	Yds	Avg.	TDs	Long	Rec	Yds	TDs
Missouri	3	22	7.3	0	11	0	0	0_
Youngstown St.	3	6	2.0	0	4	0	0	_0_
BYU	0	0	0	0	0	1	4	0
Kansas State	0	0	0	0	0	_1_	4	_0_
Texas Tech	2	-2	-1.0	0	1	0	0	_0_
TCU	0	0	0	0	0	0	0	0
Oklahoma State	0	0	0	0	0	0	0	_0_
Kansas								
Texas								
Oklahoma								
Iowa State								
Baylor								
Totals	8	26	3.2	0	11	2	8	_0_

# 2016 Single-Game Bests

22 vs. Missouri s. Missouri, vs. Youngstown State
11 vs. Missouri
1 vs. BYU, Kansas State
4 vs. BYU, Kansas State
4 vs. BYU, Kansas State

# **Career Bests**

Rushing Yards	35 vs. Iowa State ('15)
Rushing Attempts	. 5 at Kansas, vs. Iowa State ('15)
Rushing Touchdowns	1 vs. Texas ('15)
Long Rush	14 vs. Iowa State ('15)
Receptions	1 (10 times)
Receiving Yards	10 vs. Alabama ('14)
	1 (3 times)
Long Reception	10 vs. Alabama ('14)

# Wellman's Rushing Statistics

Year	Games	Att.	Yards	Avg.	TD	Long	
2016	7	8	26	3.2	0	11	
2015	13	14	73	5.2	1	17	
2014	12	2	4	2.0	0	2	
Totals	32	24	103	4.3	1	17	

# Wellman's Receiving Statistics

Year	Games	No.	Yards	Avg.	TD	Long	
2016	7	2	8	4.0	0	4	
2015	13	5	16	3.1	2	7	
2014	12	4	11	2.8	1	10	
Totals	32	11	35	3.2	3	10	





# DAIKIELSHORTS JR

Height: 6-1 | Weight: 202 | Class: Senior Last School: Eastern Christian | Hometown: Clayton, N.J.

# 2016 Notes

- ✓ Has played in 44 career games and started 29
- ✓ Ranks No. 38 nationally and No. 6 in the Big 12 in catches per game (5.6 avg.)
- ✓ Ranks No. 32 nationally and No. 5 in the Big 12 in receiving yards per game (82.0)
- ✓ Tied with Rahsaan Vanterpool for No. 16 place all-time with 12 career touchdown receptions
- ✓ Moved past Kevin White in career receptions for No. 8
  place all-time with 145 career catches
- ✓ Jumped two places to No. 13 in career receiving yards with 1,861 yards
- ✓ Leads WVU with at least one catch in the last 20 games ✓ Paced offense at Oklahoma State with 82 yards on eight catches
- ✓ Game-high 74 yards receiving on four catches and a touchdown vs. TCU
- ✓ Finished with his second 100-yard receiving game of the season at Texas Tech with three catches for 100 yards
- ✓ Had a season and career long 53-yard reception at Texas Tech
- ✓ His 31-yard catch against Kansas State was a season long and his longest reception since hauling in a 38 yard catch at TCU on Nov. 2, 2013
- Fourth-quarter TD reception vs. BYU proved to be the difference in the win
- √ Hauled in six passes for 93 yards, including an 11-yard TD, in win vs. Youngstown State
- ✓ In season opener against Missouri, caught eight passes for a career-best 131 yards, his first career 100-yard receiving game

2016 Game-By-Game

Opponent	No.	Yards	Avg.	TDs	Long
Missouri	8	131	16.4	0	29
Youngstown St.	6	93	15.5	1	22
BYU	5	22	4.4	1	9
Kansas State	5	72	14.4	0	31_
Texas Tech	3	100	33.3	0	53
TCU	4	74	18.5	1	36
Oklahoma State	8	82	10.3	0	15
Kansas					
Texas					
Oklahoma					
Iowa State					
Baylor					
Totals	39	574	14.7	3	53

2016 Single-Game Bests

Receptions	.8 vs. Missouri, at Okianoma State
Receiving Yards	131 vs. Missouri
Receiving Touchdowns.	1(3 times)
Long Reception	53 at Texas Tech
. 5	

**Career Bests** 

9 vs. Texas Tech ('13)
131 vs. Missouri (16)
2 vs. Georgia State ('13)
53 at Texas Tech ('16)

Shorts Jr.'s Receiving Statistics

Year	Games	No.	Yards	Avg.	TD	Long
2016	7	39	574	14.7	3	53
2015	13	45	528	11.7	5	29
2014	13	24	346	14.4	2	29
2013	12	45	495	11.0	2	38
Totals	45	153	1943	12.7	12	53



# KA'RAIINWHITE

Height: 6-1 | Weight: 200 | Class: Redshirt Junior Last School: Lackawanna College | Hometown: Macungie, Pa.

## 2016 Notes

- ✓ Has played in 16 career games and started nine
- ✓ Ranks No. 12 in the Big 12 in receptions per game (4.7) and No. 15 in receiving yards per game (51.9)
- ✓ Second on team at Oklahoma State with six catches for 60 yards
- ✓ Grabbed second touchdown of season with 16 yard catch vs. TCU; tied with Daikiel Shorts Jr with a game-high four receptions
- ✓ Hauled in a career single-game high seven receptions at Texas Tech
- ✓ Career outing in win vs. Youngstown State, catching five passes, a single-game career best, for 88 yards and one touchdown

### 2016 Game-By-Game

ZUTU Gaine-Dy-C	aaiiic				
Opponent	No.	Yards	Avg.	TDs	Long
Missouri	2	32	16.0	0	25
Youngstown St.	5	88	17.6	1	53
BYU	4	39	9.8	0	19
Kansas State	5	35	7.0	0	13
Texas Tech	7	67	9.6	0	20
TCU	4	42	10.5	1	24
Oklahoma State	6	60	10.0	0	20
Kansas					
Texas					
Oklahoma					
Iowa State					
Baylor					
Totals	33	363	11.0	2	53

# 2016 Single-Game Bests

Receptions	7 at lexas lech
Receiving Yards	88 vs. Youngstown State
Receiving Touchdowns 1 vs.	Youngstown State, vs. TCU
Long Reception	53 vs. Youngstown State

# **Career Bests**

Receptions	7 at Texas Tech ('16)
Receiving Yards	116 vs. Arizona State ('15)
Receiving Touchdowns	1 (3 times)
Long Reception	64 vs. Arizona State ('15)

# White's Receiving Statistics

Year	Games	No.	Yards	Avg.	TD	Long
2016	7	33	363	11.0	2	53
2015	9	15	275	18.3	0	64
Totals	16	48	638	13.3	2	64





# **MOUNTAINEER DEFENSE**



Height: 5-11 | Weight: 214 | Class: Redshirt Senior Last School: Martinsburg | Hometown: Martinsburg, W.Va.

# 2016 Notes

- ✓ Has played in 42 career games with six starts
- ✓ Tied for No. 23 in the Big 12 in tackles with 41
- √ Tied for the team lead with seven tackles at Oklahoma
- Recorded a team-best and career-high-tying six solo tackles against TCU
- ✓ Had a team-high-tying five tackles, three solo, at Texas
- ✓ Led the team with 1.5 TFLs with a sack for a loss of 12 yards and totaled five tackles against Kansas State
- ✓ Recorded five tackles vs. BYU
- ✓ Had five tackles and assisted on a TFL vs. Youngstown State
- ✓ Recorded a team-high-tying eight tackles, six solo, with a team-best two TFLs and a sack, in his first career start against Missouri

## 2016 Game-By-Game

Opponent	UT/AT/TT	TFL	Sacks	FF	FR	Int	PBU
Missouri	6/2/8	2/11	1/9	0	0	0	0
Youngstown St.	3/2/5	0.5/1	0	0	0	0	0
BYU	2/3/5	0	0	0	0	0	0
Kansas State	1/4/5	1.5/13	1/12	0	0	0	0
Texas Tech	3/2/5	0	0	0	0	0	0
TCU	6/0/6	0	0	0	0	0	0
Oklahoma State	4/3/7	0	0	0	0	0	0
Kansas							
Texas							
Oklahoma							
Iowa State							
Baylor							
Totals	25/16/41	4/25	2/21	0	0	0	0

# 2016 Season-Game Bests

Unassisted Tackles	6 vs. Missouri, vs. TCU
Assisted Tackles	4 vs. Kansas State
Total Tackles	8 vs. Missouri
Tackles For Loss	2 vs. Missouri
Sacks	. 1 vs. Missouri, vs. Kansas State
Forced Fumbles	
Fumble Recoveries	
Interceptions	
Pass Breakups	

Career Bests
Unassisted Tackles6 vs. Missouri ('16) vs. TCU ('16)
Assisted Tackles4 vs. Kansas State ('16)
Total Tackles
Tackles For Loss2 vs. Missouri ('16)
Sacks 1 vs. Missouri ('16), vs. Kansas State ('16)
Forced Fumbles 1 vs. Kansas State ('14)
Fumble Recoveries 1 vs. Texas ('15)
Interceptions
Pass Breakups

### **Arndt's Defensive Statistics** T/A/TT

Icai	Q.	1////		Jacks				
2016	7	25/16/41	4/25	2/21	0	0	0	0
2015	13	5/5/10	0	0	0	0	0	1
2014	13	9/3/12	0	0	0	0	1	0
2013	9	3/2/5	0	0	0	0	0	0
Totals	42	42/26/68	4/25	2/21	0	0	1	1



Height: 5-10 | Weight: 200 | Class: Redshirt Sophomore Last School: Coffeyville CC | Hometown: Covington, Ga.

## 2016 Notes

- ✓ Has played in five career games
- ✓ Had four solo tackles and a pass-breakup in his career debut against Missouri

# 2016 Game-By-Game

Opponent	UT/AT/TT	TFL	Sacks	FF	FR	Int	PBU
Missouri	4/0/4	0	0	0	0	0	1
Youngstown St.	1/0/1	0	0	0	0	0	0
BYU			DNP				
Kansas State			DNP				
Texas Tech	0/0/0	0	0	0	0	0	0
TCU	0/0/0	0	0	0	0	0	1
Oklahoma State	0/0/0	0	0	0	0	0	0
Kansas							
Texas							
Oklahoma							
Iowa State							
Baylor							
Totals	5/0/5	0	0	0	0	0	2

# 2016 Season-Game Bests

2010 Season-Game Desis	
Unassisted Tackles	4 vs. Missouri
Assisted Tackles	
Total Tackles	4 vs. Missouri
Tackles For Loss	
Sacks	
Forced Fumbles	
Fumble Recoveries	
Interceptions	
Pass Breakups	1 vs. Missouri, vs. TCU

# **Avery's Defensive Statistics**

Year	GP	T/A/TT	TFL	Sacks	INT	PB	FF	FR	
2016	5	5/0/5	0	0	0	2	0	0	



Height: 6-1 | Weight: 237 | Class: Redshirt Junior Last School: Shabazz | Hometown: Newark, N.J.

## 2016 Notes

- ✓ Has played in 33 career games and started eight
- ✓ Ranks No. 27 in the Big 12 in tackles with 39
- ✓ Tied for the team lead with a career-high-tying seven tackles at Oklahoma State
- ✓ Notched a team-high-tying six tackles vs. TCU
- ✓ Had a team-high-tying five tackles, three solo, at Texas Tech
- Recorded six tackles against Kansas State
- ✓ Assisted on three tackles and had a QB-hurry vs. BYU
- ✓ Was second on the team with seven tackles and had his first career interception against Youngstown State
- ✓ Notched five tackles, four solo, against Missouri

## 2016 Game-By-Game

Opponent	UT/AT/TT	TFL	Sacks	FF	FR	Int	PBU
Missouri	4/1/5	0	0	0	0	0	0
Youngstown St.	6/1/7	0	0	0	0	1/13	0
BYU	0/3/3	0	0	0	0	0	0
Kansas State	4/2/6	0	0	0	0	0	0
Texas Tech	3/2/5	0	0	0	0	0	0
TCU	3/3/6	0	0	0	0	0	0
Oklahoma State	4/3/7	0	0	0	0	0	0
Kansas							
Texas							
Oklahoma							
Iowa State							
Baylor							
Totals	24/15/39	0	0	0	0	1/13	0

# 2016 Season-Game Bests Unassisted Tackles......6 vs. Youngstown State

	. 3 vs. BYU, at Oklahoma State
Total Tackles 7 vs. Youngs	stown State, at Oklahoma State
Tackles For Loss	
Sacks	
Forced Fumbles	
Interceptions	1 vs. Youngstown State
Pass Breakups	
Career Bests	
Unaccipted Tackles	6 ve. Voungetown State (*16)

Career Bests         6 vs. Youngstown State ('16)           Assisted Tackles         3 (3 times)           Total Tackles         7 (3 times)           Tackles For Loss         2 vs. Liberty ('15)           Sacks
Forced FumblesFumble Recoveries
Interceptions

# **Benton's Defensive Statistics**

Year	GP	T/A/TT	TFL	Sacks	INT	PB	FF	FR
2016	7	24/15/39	0	0	1/13	0	0	0
2015	13	14/7/21	4/8	0	0	0	0	0
2014	13	3/3/6	0	0	0	0	0	0
Totals	33	41/25/66	4/8	0	1/13	0	0	0





Height: 6-2 | Weight: 305 | Class: Redshirt Senior Last School: Bridgeton | Hometown: Ft. Myers, Fla.

# 2016 Notes

- ✓ Has played in 47 career games and started 21
- ✓ Ranks No. 6 in the Big 12 in fumbles recovered
- ✓ Had three tackles against TCU
- ✓ Recorded a sack with four total tackles at Texas Tech
- ✓ Notched a TFL and three total tackles against Kansas State
- ✓ Had a tackle and a pass break-up against BYU
- ✓ Had two tackles, including a TFL, vs. Youngstown State
- ✓ Recovered his first career fumble and recorded three tackles, one solo, against Missouri

2016 Game-By-Game

Opponent	UT/AT/TT	TFL	Sacks	FF	FR	Int	PBU
Missouri	1/2/3	0	0	0	1/0	0	0
Youngstown St.	2/0/2	1/1	0	0	0	0	0
BYU	0/1/1	0	0	0	0	0	1
Kansas State	2/1/3	1/3	0	0	0	0	0
Texas Tech	3/1/4	1/5	1/5	0	0	0	0
TCU	2/1/3	0	0	0	0	0	0
Oklahoma State	0/0/0	0	0	0	0	0	0
Kansas							
Texas							
Oklahoma							
Iowa State							
Baylor							
Totals	10/6/16	3/9	1/5	0	1/0	0	1

# 2016 Season-Game Bests

Unassisted Tackles	3 at Texas Tech
Assisted Tackles	2 vs. Missouri
Total Tackles	4 at Texas Tech
Tackles For Loss 1 vs. YSU,	vs. Kansas State, at Texas
Tech	
Sacks	1 at Texas Tech
Forced Fumbles	
Fumble Recoveries	1 vs. Missouri
Interceptions	
Page Breakting	1 vs RVII

Career Bests	
Unassisted Tackles	5 vs. Texas A&M ('14)
Assisted Tackles	3 at TCU ('15)
Total Tackles	7 vs. Texas A&M ('14)
Tackles For Loss	1.5 vs. lowa State ('15)
Sacks	1 (3 times)
Forced Fumbles	1 vs. Oklahoma ('12)
Fumble Recoveries	1 vs. Missouri ('16)
Interceptions	
Pass Breakups	1 at Maryland ('14), vs. BYU ('16)

# **Brown's Defensive Statistics**

Year	GP	T/A/TT	TFL	Sacks	INT	PB	FF	FR
2016	7	10/6/16	3/9	1/5	0	1	0	1/0
2015	13	24/9/33	4.5/20	2/15	0	0	0	0
2014	12	13/8/21	0	0	0	1	0	0
2013	4	1/2/3	0	0	0	0	0	0
2012	11	7/3/11	2/2	0	0	0	1	0
Totals	47	56/28/84	9.5/31	3/20	0	2	1	1/0



Height: 5-10 | Weight: 185 | Class: Redshirt Senior Last School: Miami | Hometown: Tampa, Fla.

### 2016 Notes

- ✓ Has played in six career games at WVU with three
- ✓ Recorded a pair of solo tackles at Oklahoma State
- ✓ Had two tackles, with one for a loss of three yards vs. TCU
- Had a solo tackle against Texas Tech
- ✓ Had three solo tackles and a pass break-up vs. BYU ✓ Recorded three solo tackles, including a TFL, with two
- pass breakups, vs. Youngstown State Led the team with eight tackles, all solo, in his WVU

2016 Game-Ry-Game

debut against Missouri

Opponent	UT/AT/TT	TFL	Sacks	FF	FR	Int	PBU
Missouri	8/0/8	0	0	0	0	0	1
Youngstown St.	3/0/3	1/3	0	0	0	0	2
BYU	3/0/3	0	0	0	0	0	1
Kansas State			DNP				
Texas Tech	1/0/1	0	0	0	0	0	0
TCU	2/0/2	1/3	0	0	0	0	0
Oklahoma State	2/0/2	0	0	0	0	0	0
Kansas							
Texas							
Oklahoma							
Iowa State							
Baylor							
Totals	19/0/19	2/6	0	0	0	0	4

# 2016 Season-Game Bests

Unassisted Tackles	8 vs. Missouri
Assisted Tackles	
Total Tackles	8 vs. Missouri
Tackles For Loss	1 vs. Youngstown State
Sacks	-
Forced Fumbles	
Fumble Recoveries	
Interceptions	
Pass Breakups	

# Crawford's Defensive Statistics

Year	GP	T/A/TT	TFL	Sacks	INT	PB	FF	FR
2016	6	19/0/19	2/6	0	0	4	0	0



Height: 6-2 | Weight: 203 | Class: Redshirt Senior Last School: Nassau CC | Hometown: East Orange, N.J.

# **2016 Notes**

- ✓ Has played in 18 career games with six starts
- ✓ Ranks No. 24 in the NCAA and No. 3 in the Big 12 in interceptions
- Ranks No. 32 in the Big 12 in tackles with 37
- ✓ Had five solo tackles and a pass breakup at Oklahoma State
- ✓ Returned an interception 37 yards and added four tackles against TCU
- ✓ Had his first career sack with three tackles at Texas.
- $\checkmark$  Had an interception, assisted on a TFL and recorded five tackles against Kansas State
- ✓ Had his second career interception and returned it 54 yards for a touchdown and added six tackles vs. BYU
- ✓ Led the team with a career-best 11 tackles, nine solo, and assisted on a TFL and added two pass breakups against Youngstown State
- ✓ Had a career-high-tying three tackles, all solo, vs. Missouri

2016 Game-By-Game

Opponent	UT/AT/TT	TFL	Sacks	FF	FR	Int	PBU
Missouri	3/0/3	0	0	0	0	0	1
Youngstown St.	9/2/11	0.5/0	0	0	0	0	2
BYU	1/5/6	0	0	0	0	1-54	0
Kansas State	3/2/5	0.5/1	0	0	0	1-0	1
Texas Tech	3/0/3	1/11	1/11	0	0	0	0
TCU	4/0/4	0	0	0	0	1-37	0
Oklahoma State	5/0/5	0	0	0	0	0	1
Kansas							
Texas							
Oklahoma							
Iowa State							
Baylor							
Totals	28/9/37	2/12	1/11	0	0	3-91	5

# 2016 Season-Game Bests

Unassisted Tackies	9 vs. Youngstown State
Assisted Tackles	5 vs. BYU
Total Tackles	11 vs. Youngstown State
Tackles For Loss	1 at Texas Tech
Sacks	1 at Texas Tech
Forced Fumbles	
Fumble Recoveries	
Interceptions 1 vs. BYU,	, vs. Kansas State, vs. TCU
Pass Breakups	2 vs. Youngstown State

# **Career Bests**

#HailWV

Unassisted Tackles	9 vs. Youngstown State ('16)
Assisted Tackles	5 vs. BYU ('16
Total Tackles	11 vs. Youngstown State ('16
Tackles For Loss	1 at Texas Tech ('16
Sacks	1 at Texas Tech ('16
Forced Fumbles	1 at Baylor ('15)
Fumble Recoveries	1 at Baylor ('15)
Interceptions	1 (4 times)
Pass Breakups	2 vs. Youngstown State ('16)

# **Douglas' Defensive Statistics**

Year	GP	T/A/TT	TFL	Sacks	INT	PB	FF	FR
2016	7	28/9/37	2/12	1/11	3	5	0	0
2015	11	6/2/8	0	0	1	1	1	0









# **MAURICEFLEMING**

Height: 5-11 | Weight: 203 | Class: Redshirt Senior Last School: Iowa | Hometown: Chicago, III

# 2016 Notes

- ✓ Has played in seven games and has two starts
- ✓ Had six solo tackles, with one for a loss, at Oklahoma State
- ✓ Recorded three tackles at Texas Tech
- ✓ Had three tackles against Kansas State
- √ Forced a fumble, had a game-saving interception and added seven tackles, all career-bests, against BYU
- ✓ Recorded a pair of solo tackles and a pass breakup against Youngstown State
- ✓ Had a tackle in his career debut against Missouri

2016 Game-By-Game

Opponent	UT/AT/TT	TFL	Sacks	FF	FR	Int	PBU
Missouri	1/0/1	0	0	0	0	0	0
Youngstown St.	2/0/2	0	0	0	0	0	1
BYU	6/1/7	0	0	1	0	1-2	1
Kansas State	2/1/3	0	0	0	0	0	0
Texas Tech	3/0/3	0	0	0	0	0	0
TCU.	0/0/0	0	0	0	0	0	0
Oklahoma State	6/0/6	1/1	0	0	0	0	0
Kansas							
Texas							
Oklahoma							
Iowa State							
Baylor							
Totals	20/2/22	1/1	0	1	0	1-2	2_

# 2016 Season-Game Bests

Unassisted Tackles	. 6 vs. BYU, at Oklahoma State
Assisted Tackles	1 vs. BYU, vs. Kansas State
Total Tackles	7 vs. BYU
Tackles For Loss	1 at Oklahoma State
Sacks	
	1 vs. BYU
Fumble Recoveries	
Interceptions	1 vs. BYU
Pass Breakups1	vs. Youngstown State, vs. BYU
•	<del>-</del>

Fleming's Defensive Statistics

Year	GP	T/A/TT	TFL	Sacks	INT	PB	FF	FR	
2016	7	20/2/22	1/1	0	1	2	1	0	



# JARRODHARPER

Height: 6-0 | Weight: 210 | Class: Redshirt Senior Last School: Mountain Ridge | Hometown: Frostburg, Md.

# **2016 Notes**

- ✓ Has played in 45 career games with 16 starts
- ✓ Tied for No. 33 in the Big 12 in tackles with 36
- ✓ Had five tackles with a tackle for loss at Oklahoma State
- ✓ Notched four tackles, all solo, at Texas Tech
- ✓ Led the team with a career-high-tying eight tackles, six solo, vs. Kansas State
- ✓ Second on the team with a career-best eight tackles vs. BYU
- ✓ Third on the team with six tackles vs. Youngstown State
- Recorded four solo tackles and a pass breakup vs.

  Missouri

2016 Game-By-Game

2010 Gaille-Dy-							
Opponent	UT/AT/TT	TFL	Sacks	FF	FR	Int	PBU
Missouri	4/0/4	0	0	0	0	0	1
Youngstown St.	5/1/6	0	0	0	0	0	0
BYU	3/5/8	0	0	0	0	0	0
Kansas State	6/2/8	0	0	0	0	0	0
Texas Tech	4/0/4	0	0	0	0	0	0
TCU.	0/1/1	0	0	0	0	0	0
Oklahoma State	4/1/5	1/1	0	0	0	0	0
Kansas							
Texas							
Oklahoma							
Iowa State							
Baylor							
Totals	26/10/36	1/1	0	0	0	0	1

# 2016 Season-Game Bests


Unassisted Tackles	6 vs. Kansas State
Assisted Tackles	5 vs. BYU
Total Tackles	8 vs. BYU, vs. Kansas State
Tackles For Loss	1 at Oklahoma State
Sacks	
Forced Fumbles	
Fumble Recoveries	
Interceptions	
Pass Breakups	1 vs. Missouri

# **Career Bests**

Unassisted Tackles	6 vs. Kansas State ('16)
Assisted Tackles	5 vs. BYU ('16)
Total Tackles 8 vs	s. BYU ('16), vs. Kansas State ('16)
Tackles For Loss	1 (5 times)
Sacks	1 vs. Towson ('14)
Forced Fumbles	1 at Kansas ('13)
Fumble Recoveries	1 at Kansas ('15)
Interceptions	
	2 vs. OSU ('15), vs. TCU ('15)

Harper's Defensive Statistics

Year	GP	T/A/TT	TFL	Sacks	INT	PB	FF	FR
2016	7	26/10/36	1/1	0	0	1	0	0
2015	13	29/7/36	3/10	0	0	4	0	1
2014	13	9/4/13	1/9	1/9	0	0	0	0
2013	12	6/4/10	0	0	0	0	1	0
Totals	45	70/25/95	5/20	1/9	0	5	1	1



# **DARRIENHOWARD**

Height: 6-1 | Weight: 300 | Class: Senior Last School: Chaminade-Julienne | Hometown: Dayton, Ohio.

# **2016 Notes**

- ✓ Has played in 32 career games with seven starts
- ✓ Finished with six tackles at Oklahoma State
- ✓ Had a sack and four total tackles vs. TCU
- ✓ Forced his first career fumble, had a career-best two TFLs, including a sack for a loss of 22 yards, at Texas Tech
- √ Tied a career best with a TFL and four solo tackles vs. Kansas State
- Notched four tackles against BYU
- Earned his first career start and had six tackles, four solo, against Missouri

## 2016 Game-By-Game

Opponent	UT/AT/TT	TFL	Sacks	FF	FR	Int	PBU
Missouri	4/2/6	0	0	0	0	0	0
Youngstown St.	0/1/1	0	0	0	0	0	0
BYU	1/3/4	0	0	0	0	0	0
Kansas State	4/0/4	1/1	0	0	0	0	0
Texas Tech	3/1/4	2/23	1/22	1	0	0	0
TCU.	3/1/4	1/3	1/3	0	0	0	0
Oklahoma State	3/3/6	0	0	0	0	0	0
Kansas							
Texas							
Oklahoma							
Iowa State							
Baylor							
Totals	18/11/29	4/27	2/25	1	0	0	0

# 2016 Season-Game Bests

Unassisted Tackles	4 vs. Missouri, vs. Kansas State
Assisted Tackles	3 vs. BYU, at Oklahoma State
Total Tackles	6 vs. Missouri, at Oklahoma State
Tackles For Loss	2 at Texas Tech
Sacks	1 at Texas Tech, vs. TCU
Forced Fumbles	1 at Texas Tech
Fumble Recoveries	
Interceptions	
Pass Breakups	

# **Career Bests**

Caleer bests
Unassisted Tackles4 vs. Missouri ('16), vs. Kansas State
('16)Assisted Tackles3 vs. BYU ('16), at Oklahoma State
('16)
Total Tackles 6 vs. Missouri ('16), at Oklahoma State ('16)
Tackles For Loss
Sacks
Forced Fumbles 1 at Texas Tech ('16)
Fumble Recoveries
Interceptions
Pass Breakups1 vs Liberty ('15)

# **Howard's Defensive Statistics**

Year	GP	T/A/TT	TFL	Sacks	INT	PB	FF	FR
2016	7	18/11/29	4/27	2/25	0	0	1	0
2015	13	13/3/16	3/12	1/3	0	1	0	0
2014	8	2/2/4	0.5/1	0	0	0	0	0
2013	4	4/2/6	0	0	0	0	0	0
Totals	32	37/18/55	7.5/40	3/28	0	1	1	0





Height: 5-10 | Weight: 191 | Class: Redshirt Senior Last School: Thomas Worthington | Hometown: Worthington, Ohio.

# 2016 Notes

- ✓ Has played in 37 career games
- ✓ Ranks No. 6 in the Big 12 in fumbles recovered
- ✓ Recovered his second career fumble against TCU ✓ Recorded three tackles against Kansas State
- ✓ Had a season-best four tackles against BYU
- ✓ Had a solo tackle and a pass breakup vs. Missouri

## 2016 Game-By-Game

ZUTU Gaille-Dy-	Gairie						
Opponent	UT/AT/TT	TFL	Sacks	FF	FR	Int	PBU
Missouri	1/0/1	0	0	0	0	0	1
Youngstown St.	1/0/1	0	0	0	0	0	0
BYU	2/2/4	0	0	0	0	0	0
Kansas State	2/1/3	0	0	0	0	0	0
Texas Tech	0/0/0	0	0	0	0	0	0
TCU.	0/0/0	0	0	0	1-0	0	0
Oklahoma State	0/0/0	0	0	0	0	0	0
Kansas							
Texas							
Oklahoma							
Iowa State							
Baylor							
Totals	6/3/9	0	0	0	1-0	0	1_

# 2016 Season-Game Bests

Unassisted Tackles	2 vs. BYU, vs. Kansas State
Assisted Tackles	2 vs. BYU
Total Tackles	4 vs. BYU
Tackles For Loss	
Sacks	
Forced Fumbles	
Fumble Recoveries	1 vs. TCU
Interceptions	
	1 vs. Missour
Career Bests	
Unassisted Tackles	5 at TCU ('15)
Assisted Tackles . 2 vs. Ja	mes Madison ('12), vs. BYU ('16)

# Total Tackles ...... 5 at TCU ('15), at Kansas ('15)

Sacks	
Forced Fumbles	1 vs. Texas ('15)
Fumble Recoveries 1 vs. TCL	J ('12)1 vs. TCU ('16)
Interceptions	1 vs. Kansas ('15)
Pass Breakups	1 (4 times)

# **Kyeremeh's Defensive Statistics**

Year	GP	T/A/TT	TFL	Sacks	INT	PB	FF	FR
2016	7	6/3/9	0	0	0	1	0	1
2015	13	15/5/20	0.5/1	0	1	1	1	0
2014	4	1/0/1	0	0	0	0	0	0
2012	13	11/5/16	0	0	0	2	0	1
Totale	37	33/13//6	0.5/1	0	1	1	1	2



Height: 5-11 | Weight: 223 | Class: Redshirt Freshman Last School: Winton Woods | Hometown: Cincinnati, Ohio

# 2016 Notes

- ✓ Has played in seven career games with four starts
- ✓ Recorded a pair of tackles at Oklahoma State
- ✓ Had four total tackles, including a sack vs. TCU
- ✓ Notched a career-best five tackles and assisted on a TFL at Texas Tech
- ✓ Made his first career start and had a TFL for a loss of six yards with three solo tackles against Kansas State
- Recorded two tackles against BYU
- √ Had four solo tackles in his career debut against Missouri

## 2016 Game-By-Game

Opponent	UT/AT/TT	TFL	Sacks	FF	FR	Int	PBU
Missouri	4/0/4	0	0	0	0	0	0
Youngstown St.	0/0/0	0	0	0	0	0	0
BYU	0/2/2	0	0	0	0	0	0
Kansas State	3/0/3	1/6	0	0	0	0	0
Texas Tech	3/2/5	0.5/1	0	0	0	0	0
TCU.	3/1/4	1/5	1/5	0	0	0	0
Oklahoma State	1/1/2	0	0	0	0	0	0
Kansas							
Texas							
Oklahoma							
Iowa State							
Baylor							
Totals	14/6/20	2.5/12	1/5	0	0	0	0

# 2016 Season-Game Bests

Assisted Tackles	
Fumble Recoveries	

# Long's Defensive Statistics

Year	GΡ	I/A/II	IFL	Sacks	INI	PB	FF	FK	
2016	7	14/6/20	2.5/12	1/5	0	0	0	0	



Height: 6-2 | Weight: 275 | Class: Redshirt Senior Last School: Wylie | Hometown: Wylie, Texas

## 2016 Notes

- ✓ Has played in 42 career games and started 33
- ✓ Had a career-high-tying seven tackles, with one for a loss, at Oklahoma State
- ✓ Notched three solo tackles, including a sack vs. TCU
- ✓ Had a TFL for a loss of four yards with two tackles at Texas Tech Picked up a sack and three total tackles against K-State
- ✓ Had a sack for a loss of six yards and three tackles vs. ✓ Recorded four solo tackles against Youngstown State
- ✓ Had a solo tackle against Missouri

# 2016 Game-By-Game

ZUTU Gaine-Dy-	Gairie	2010 Gaine-Dy-Gaine								
Opponent	UT/AT/TT	TFL	Sacks	FF	FR	Int	PBU			
Missouri	1/0/1	0	0	0	0	0	0			
Youngstown St.	4/0/4	0	0	0	0	0	0			
BYU	2/1/3	1/6	1/6	0	0	0	0			
Kansas State	3/0/3	1/2	1/2	0	0	0	0			
Texas Tech	2/0/2	1/4	0	0	0	0	0			
TCU.	3/0/3	2/10	1/9	0	0	0	1			
Oklahoma State	6/1/7	1/2	0	0	0	0	0			
Kansas										
Texas										
Oklahoma										
Iowa State										
Baylor										
Totals	21/2/23	6/24	3/17	0	0	0	0			

# 2016 Season-Game Bests

Unassisted Tackles	6 at Oklahoma State
Assisted Tackles	1 vs. BYU, at Oklahoma State
Total Tackles	7 at Oklahoma State
Tackles For Loss	2 vs. TCU
Sacks	.1 vs. BYU, vs. Kansas State, vs. TCU
Forced Fumbles	
Fumble Recoveries	S
Interceptions	
Pass Breakups	

# **Career Bests**

#HailWV

Unassisted Tackles...6 at Kansas St. ('15), at Oklahoma St. ('16)Tackles For Loss......3 vs. Texas ('15), at K-State ('15) Fumble Recoveries..... Interceptions..... Pass Breakups ...... 1 (5 times)

# Nwachukwu's Defensive Statistics

Year	GP	T/A/TT	TFL	Sacks	INT	PB	FF	FR	
2016	7	21/2/24	6/24	3/17	0	0	0	0	
2015	13	37/10/47	13/52	8.5/46	0	1	1	0	
2014	13	21/13/34	8/30	2/16	0	4	0	0	
2013	9	4/1/5	1/8	1/8	0	0	1	0	Ξ
Totals	42	80/26/106	28/114	14.5/87	0	5	2	0	





Height: 6-2 | Weight: 240 | Class: Junior Last School: Jensen Beach I Hometown: Stuart, Fla.

# 2016 Notes

- ✓ Has played in 28 career games
- ✓ Had his first career sack for a loss of five yards at OSU
- ✓ Assisted on a tackle at Texas Tech
- Had a QB hurry against Kansas State Recorded a solo tackle vs. BYU
- ✓ Made his season debut and had a pair of solo tackles vs. Youngstown State

2016 Game-By-Game

2016 Gaine-By-Gaine									
Opponent	UT/AT/TT	TFL	Sacks	FF	FR	Int	PBU		
Missouri			DNP						
Youngstown St.	2/0/2	0	0	0	0	0	0		
BYU	1/0/1	0	0	0	0	0	0		
Kansas State	0/0/0	0	0	0	0	0	0		
Texas Tech	0/1/1	0	0	0	0	0	0		
TCU.	0/0/0	0	0	0	0	0	0		
Oklahoma State	1/0/1	1/5	1/5	0	0	0	0		
Kansas									
Texas									
Oklahoma									
Iowa State									
Baylor									
Totals	4/1/5	1/5	1/5	0	0	0	0		

2016 Season-Game Bests Unassisted Tackles.....2 vs. Youngstown State

Assisted Tackles	1 at Texas Tech
Total Tackles	2 vs. Youngstown State
Tackles For Loss	1 at Oklahoma State
Sacks	1 at Oklahoma State
Forced Fumbles	
Fumble Recoveries	
Interceptions	
Pass Breakups	
Career Bests	
Unassisted Tackles	3 at Baylor ('15)
Assisted Tackles	
Total Tackles	6 at Baylor ('15)
Tackles For Loss	2 at Baylor ('15)
Sacks	1 at Oklahoma State ('16)
Forced Fumbles	

**Preston's Defensive Statistics** 

Year	GP	T/A/TT	TFL	Sacks	INT	PB	FF	FR
2016	6	4/1/5	1/5	1/5	0	0	0	0
2015	13	10/8/18	3/7	0	0	0	0	0
2014	9	1/1/2	0	0	0	0	0	0
Totals	28	15/10/25	4/12	1/5	0	0	0	0

Fumble Recoveries..... Interceptions ..... Pass Breakups .....



Height: 5-8 | Weight: 184 | Class: Redshirt Senior Last School: Cisco JC | Hometown: Houston, Texas

# 2016 Notes

- √ Has played in 20 career games
- ✓ Ranks No. 6 in the Big 12 in fumbles recovered
- ✓ Had a solo tackle at Oklahoma State
- ✓ Notched a solo tackle against Texas Tech
- ✓ Recovered first career fumble and added a solo tackle vs. BYU
- ✓ Had two solo tackles against Missouri

2016 Game-By-Game

Opponent	UT/AT/TT	TFL	Sacks	FF	FR	Int	PBU
Missouri	2/0/2	0	0	0	0	0	0
Youngstown St.	1/0/1	0	0	0	0	0	0
BYU	1/0/1	0	0	0	1/0	0	0
Kansas State	0/0/0	0	0	0	0	0	0
Texas Tech	1/0/1	0	0	0	0	0	0
TCU.	1/0/1	0	0	0	0	0	0
Oklahoma State	1/0/1	0	0	0	0	0	0
Kansas							
Texas							
Oklahoma							
Iowa State							
Baylor							
Totals	7/0/7	0	0	0	1/0	0	0

2016 Season-Game Bests

Unassisted Tackles	2 vs. Missouri
Assisted Tackles	
Total Tackles	2 vs. Missouri
Tackles For Loss	
Sacks	
Forced Fumbles	
Fumble Recoveries	1 vs. BYU
Interceptions	
Pass Breakups	

**Career Bests** 

Unassisieu lackies	2 vs. iviissuuri ( 10)
Assisted Tackles	1 at TCU (15)
Total Tackles	2 vs. Missouri ('16)
	at TCU ('15)
Tackles For Loss	
Sacks	
Forced Fumbles	
Fumble Recoveries	1 vs. BYU ('16)
Interceptions	
Pass Breakups	

2 ve Miccouri ('16)

**Sharif's Defensive Statistics** 

Onan ii	3 DCIC	,,,,,,,,,,,,,,,,,,,,,,,,,,,,,,,,,,,,,,,	unsuo	3					
Year	GP	T/A/TT	TFL	Sacks	INT	PB	FF	FR	
2016	7	7/0/7	0	0	0	0	0	1/0	
2015	13	5/1/6	0	0	0	0	0	0	_
Totals	20	12/1/13	0	0	0	0	0	1/0	



Height: 6-4 | Weight: 267 | Class: Redshirt Freshman Last School: Lyman I Hometown: Longwood, Fla.

# 2016 Notes

- ✓ Has played in seven career games
- ✓ Recorded a pair of tackles at Texas Tech
- ✓ Notched a career-best eight tackles against BYU
- ✓ Had six tackles, five solo, and forced a fumble in his career debut against Missouri

2016 Game-By-Game

Opponent	UT/AT/TT	TFL	Sacks	FF	FR	Int	PBU
Missouri	5/1/6	0	0	1	0	0	0
Youngstown St.	0/0/0	0	0	0	0	0	0
BYU	3/5/8	0	0	0	0	0	0
Kansas State	0/1/1	0	0	0	0	0	0
Texas Tech	1/1/2	0	0	0	0	0	0
TCU.	0/0/0	0	0	0	0	0	0
Oklahoma State	0/1/1	0	0	0	0	0	0
Kansas							
Texas							
Oklahoma							
Iowa State							
Baylor							
Totals	9/9/18	0	0	1	0	0	0

2016 Season-Game Bests

Unassisted Tackles	5 vs. Missouri
Assisted Tackles	5 vs. BYU
Total Tackles	8 vs. BYU
Tackles For Loss	
Sacks	
Forced Fumbles	1 vs. Missouri
Fumble Recoveries	
Interceptions	
Pass Breakups	

**Shuler's Defensive Statistics** 

Year	GP	T/A/TT	TFL	Sacks	INT	PB	FF	FR	
2016	7	0/0/19	Λ	0	Λ	Λ	- 1	0	





Height: 5-11 | Weight: 207 | Class: Senior Last School: Martin Luther King | Hometown: Lithonia, Ga.

# 2016 Notes

- ✓ Has played in 40 career games and started eight
- Recorded three solo tackles at Oklahoma State
- ✓ Had two tackles and a career-best two pass breakups vs. TCU
- ✓ Tied for the team lead with five tackles at Texas Tech
- ✓ Had a TFL and six total tackles against Kansas State
- ✓ Forced a fumble, had an interception and added four
- tackles and a pass breakup vs. BYU Had five solo tackles vs. Youngstown State
- ✓ Had five tackles, four solo, against Missouri

# 2016 Game-By-Game

Guille						
UT/AT/TT	TFL	Sacks	FF	FR	Int	PBU
4/1/5	0	0	0	0	0	1
5/0/5	0	0	0	0	0	_1_
3/1/4	0	0	1	0	1/0	1
5/1/6	1/3	0	0	0	0	0
4/1/5	0	0	0	0	0	0
1/1/2	0	0	0	0	0	2
3/0/3	0	0	0	0	0	0
25/5/30	1/3	0	1	0	1/0	5
	4/1/5 5/0/5 3/1/4 5/1/6 4/1/5 1/1/2 3/0/3	UT/AT/TT TFL 4/1/5 0 5/0/5 0 3/1/4 0 5/1/6 1/3 4/1/5 0 1/1/2 0 3/0/3 0	UT/AT/IT         TFL         Sacks           4/1/5         0         0           5/0/5         0         0           3/1/4         0         0           5/1/6         1/3         0           4/1/5         0         0           1/1/2         0         0           3/0/3         0         0	UT/AT/TT         TFL         Sacks         FF           4/1/5         0         0         0           5/0/5         0         0         0           3/1/4         0         0         1           5/1/6         1/3         0         0           4/1/5         0         0         0           1/1/2         0         0         0           3/0/3         0         0         0	UT/AT/TT         TFL         Sacks         FF         FR           4/1/5         0         0         0         0           5/0/5         0         0         0         0           3/1/4         0         0         1         0           5/1/6         1/3         0         0         0           4/1/5         0         0         0         0           1/1/2         0         0         0         0           3/0/3         0         0         0         0	UT/AT/TT         TFL         Sacks         FF         FR         Int           4/1/5         0         0         0         0         0           5/0/5         0         0         0         0         0           3/1/4         0         0         1         0         1/0           5/1/6         1/3         0         0         0         0           4/1/5         0         0         0         0         0           1/1/2         0         0         0         0         0           3/0/3         0         0         0         0         0

# 2016 Season-Game Bests

Unassisted Tackles	5 vs. YSU, vs. K-State
Assisted Tackles 1 vs.	Missouri, vs. BYU, vs. K-State
Total Tackles	6 vs. K-State
Tackles For Loss	1 vs. K-State
Sacks	
Forced Fumbles	1 vs. BYU
Fumble Recoveries	
Interceptions	1 vs. BYU
Pass Breakups	2 vs. TCU
•	
Caracr Boots	

# Unassisted Tackles.

Assisted Tackles	3 vs. Iowa State ('13)
Total Tackles	10 vs. Iowa State ('13)
Tackles For Loss	2.5 vs. Iowa State (13)
Sacks	
Forced Fumbles	
Frankla Danasania	1 va lavva Ctata (11 E)

Fumble Recoveries......1. vs. lowa State ('15) Pass Breakups ...... 2 vs. TCU ('16)

# Tyler's Defensive Statistics

Year	GP	T/A/TT	TFL	Sacks	INT	PB	FF	FR	
2016	7	25/5/30	1/3	0	1/0	5	1	0	
2015	12	19/1/20	0	0	1/16	2	1	1	
2014	13	7/2/9	0	0	0	0	0	0	
2013	8	12/5/17	3/8	0	0	1	1	0	
Totals	40	63/13/76	4/11	0	2/16	8	3	1	



Height: 6-2 | Weight: 227 | Class: Redshirt Senior Last School: Hallandale | Hometown: Hollywood, Fla.

# **2016 Notes**

- ✓ Has played in 37 career games with three starts
- ✓ Had his first career interception at Texas Tech
- ✓ Collected three solo tackles at Texas Tech, including a nine-yard sack
- Notched two tackles vs. BYU
- ✓ Recorded three solo tackles, including one TFL, against Youngstown State
- ✓ Made his first career start against Missouri

### 2016 Game-By-Game

Opponent	UT/AT/TT	TFL	Sacks	FF	FR	Int	PBU
Missouri	1/0/1	0	0	0	0	0	0
Youngstown St.	3/0/3	1/3	0	0	0	0	0
BYU	0/2/2	0	0	0	0	0	0
Kansas State	0/0/0	0	0	0	0	0	0
Texas Tech	3/0/3	1/9	1/9	0	0	1/0	0
TCU.	0/0/0	0	0	0	0	0	0
Oklahoma State	1/0/1	0	0	0	0	0	0
Kansas							
Texas							
Oklahoma							
Iowa State							
Baylor							
Totals	8/2/10	2/12	1/9	0	0	1/0	0

# 2016 Season-Game Bests

Unassisted Tackles3 vs. Youngstown State, at Texas Tech
Assisted Tackles2 vs. BYU
Total Tackles 3 vs. Youngstown State, at Texas Tech
Tackles For Loss 1 vs. Youngstown State, at Texas Tech
Sacks1 at Texas Tech
Forced Fumbles
Fumble Recoveries
Interceptions
Pass Breakups

# **Career Bests**

Unassisted Tackles.	3 (3 times)
Assisted Tackles	2 at Kansas ('15), vs. BYU ('16)
Total Tackles	4 at Baylor ('15), at Kansas ('15)
Tackles For Loss1	I vs. Maryland ('15), at Texas Tech ('16)
Sacks1 \	s. Maryland ('15), at Texas Tech ('16)
Forced Fumbles	
Fumble Recoverie	S
Interceptions	1 at Texas Tech
Pass Breakups	

# Walters' Defensive Statistics

Year	GP	T/A/TT	TFL	Sacks	INT	PB	FF	FR	
2016	7	8/2/10	2/12	1/9	1/0	0	0	0	
2015	12	15/3/18	1/10	1/10	0	0	0	0	
2014	6	1/0/1	0	0	0	0	0	0	
2013	12	3/0/3	0	0	0	0	0	0	Ξ
Totals	37	27/5/32	3/22	2/19	1/0	0	0	0	Ξ



Height: 6-3 | Weight: 212 | Class: Junior Last School: Lackawanna College I Hometown: Macungie, Pa..

# 2016 Notes

- ✓ Has played in seven career games with seven starts
- ✓ Recorded a pair of tackles at Oklahoma State
- Notched four solo tackles against TCU
- ✓ Led the team with five solo tackles at Texas Tech
- ✓ Recorded a sack for a loss of eight yards with six total tackles and a pass breakup against Kansas State
- ✓ Had one tackle for loss with a team-best and career-high nine tackles vs. BYU
- Was third on the team with seven tackles, all solo, including a tackle for a loss of two yards while making his first career start vs. Missouri

# 2016 Game-By-Game

Opponent	UT/AT/TT	TFL	Sacks	FF	FR	Int	PBU
Missouri	7/0/7	1/2	0	0	0	0	0
Youngstown St.	1/1/2	0	0	0	0	0	0
BYU	6/3/9	1/1	0	0	0	0	0
Kansas State	5/1/6	1/8	1/8	0	0	0	1
Texas Tech	5/0/5	0	0	0	0	0	0
TCU.	4/0/4	0	0	0	0	0	0
Oklahoma State	1/1/2	0	0	0	0	0	0
Kansas							
Texas							
Oklahoma							
Iowa State							
Baylor							
Totals	29/6/35	3/11	1/8	0	0	0	0

# 2016 Season-Game Bests

Unassisted Tackles	7 vs. Missour
Assisted Tackles	3 vs. BYU
Total Tackles	9 vs. BYL
Tackles For Loss 1 vs. Missouri, vs. B	YU, vs. Kansas State
Sacks	1 vs. Kansas State
Forced Fumbles	
Fumble Recoveries	
Interceptions	
Pass Breakuns	

AAIIIIG	2 DCIC	HISIVE SE	ลเเอเเษ	•				
Year	GP	T/A/TT	TFL	Sacks	INT	PB	FF	FR
0016	7	OOLOIDE	0/44	1 /0	0	0	0	_

# **MOUNTAINEER SPECIAL TEAMS**





# MIKEMOLINA

Height: 5-8 | Weight: 180 | Class: Redshirt Junior Last School: Hurricane | Hometown: Hurricane, W.Va.

# 2016 Notes

- ✓ Has played in 12 career games
- ✓ Ranks No. 22 nationally and No. 2 in the Big 12 in field goals per game
- ✓ Ranks No. 57 nationally and No. 5 in the Big 12 in field goal percentage
- ✓ Ranks No. 6 in the Big 12 in scoring
- Ranks No. 4 in Big 12 scoring by kickers
- Connected on two of three field goals at Oklahoma State with a long of 36 yards
- ✓ Connected on two of three field goals vs. TCU with a long of 38 yards
- √ Two of three field goals at Texas Tech to go along with nine kickoffs for a 61.4 avg.
- Seven kickoffs vs. Youngstown State for a 63.0 average to go along with a 33-yard field goal
- ✓ 4-for-4 in field goals vs. Missouri with a long of 33 yards
  ✓ Seven kickoffs vs. Missouri, totalling 435 yards for a
- 62.1 average with four touchbacks

# 2016 Game-By-Game

2010 Gaine-by-Gaine						
Opponent	FGM/FGA	Pct.	Long	XP/XPA	Pts.	
Missouri	4/4	1.000	33	2/2	14	
Youngstown St.	1/2	.500	32	5/5	8	
BYU	0/0	.000	0	5/5	5	
Kansas State	0/0	.000	0	2/2	2	
Texas Tech	2/3	.666	34	6/6	12	
TCU.	2/3	.666	38	4/4	10	
Oklahoma State	2/3	.666	36	2/2	8	
Kansas						
Texas						
Oklahoma						
Iowa State						
Baylor						
Totals	11/15	.733	38	26/26	59	

# 2016 FG SEQUENCE

Missouri	(19), (26), (21), (33)				
Youngstown St.	30, (32)				
BYU					
Kansas State					
Texas Tech	43, (34), (22)				
TCU.	47, (38), (26)				
Oklahoma State	(36), 39, (21)				
Kansas					
Texas					
Oklahoma					
Iowa State					
Baylor					
Numbers in (parentheses) indicate FG was made.					

# 2016 Season-Game Bests

2010 Season-Game Desis	
Field Goals Made	4 vs. Missouri
Field Goals Attempted	4 vs. Missouri
Field Goal Percentage	1.000 vs. Missouri
Longest Field Goal	38 vs. TCU
Extra Points Made	6 vs. Texas Tech
Extra Points Attempted	6 vs. Texas Tech
Most Kickoff Yards	553 vs. Texas Tech
Best Kickoff Average	63.0 vs. Youngstown State
Most Touchbacks	5 vs. Texas Tech

# Molina's Field Goal Statistics

Year	FG/A	Pct.	1/29	30/39	40/49	<b>50</b> +	LG
2016	11/15	.733	6/6	5/7	0/2	0	38
2015	0	0	0	0	0	0	0
Totals	11/15	.733	6/6	5/7	0/2	0	38

## Molina's Kickoff Statistics

Year	Kickoffs	Yards	Avg.	ТВ	
2016	44	2,620	59.5	16	
2015	8	510	63.8	3	
Totals	52	3,132	60.2	19	



# BILLYKINNEY

Height: 6-4 | Weight: 213 | Class: Redshirt Sophomore Last School: University | Hometown: Morgantown, W.Va.

### 2016 Notes

- ✓ Has played in seven career games
- ✓ Ranks No. 2 in the Big 12 in punting
- √ Three punts at Oklahoma State for 136 yards at a 45.3 average; long punt went for 49 yards
- Five punts vs. TCU for a 43.2 avg. with a long of 47 yards and placed two punts inside the 20
- ✓ One punt at Texas Tech for 45 yards
- ✓ Four punts vs. Kansas State for a 40.0 avg. and a long of 46 yards. Also placed two punts inside the KSU 20
- Three punts for a 41.0 avg. and a long of 46 yards vs. RYII
- ✓ Great day punting against Youngstown State with four punts for a 49.2 avg. Long punt went for 55 yards
- ✓ Booted five punts vs. Missouri for 227 yards and a 45.4 average
- Long punt went for 53 yards, and placed one punt inside the 20 vs. Missouri

2016 Game-By-Game

Opponent	<b>Punts</b>	Yds.	Avg.	Lg.	TB	FC	50+	I-20
Missouri	5	227	45.4	53	2	1	1	1
Youngstown St.	4	197	49.2	55	1	0	2	1
BYU	3	123	41.0	46	0	1	0	1
Kansas State	4	160	40.0	46	0	1	0	2
Texas Tech	1	45	45.0	45	0	0	0	0
TCU	5	216	43.2	47	0	1	0	2
Oklahoma State	3	136	45.3	49	1	1	0	0
Kansas								
Texas								
Oklahoma								
Iowa State								
Baylor								
Totals	25	1,104	44.2	55	4	5	3	7

# 2016 Season-Game Bests

Most Punts	5 vs. Missouri, TCU
Longest Punt	55 vs Youngstown St.
Best Punting Average	49.2 vs. Youngstown St.
Punts Inside the 20-Yard Line	2 vs. Kansas State, TCU
Punts of More Than 50 Yards	2 vs. Youngstown St.

Kinney's Punting Statistics

Year	Punts	Yards	Avg.	Long	TB	FC	50+	I-20	
2016	25	1,104	44.2	55	4	5	3	7	





Height: 6-0 | Weight: 198 | Class: Redshirt Junior Last School: Cleveland Heights | Hometown: Cleveland, Ohio

- ✓ Has played in 32 career games
- Ranks No. 4 in the Big 12 in kickoff return average
- ✓One kickoff return at Oklahoma State for 27 yards
- ✓ Two kickoff returns vs. TCU for 53 yards, with a long of
- One kickoff return at Texas Tech for 25 yards
- ✓ Three kickoff returns vs. Kansas State for 56 yards with a long of 19 yards
- ✓ Six kickoff returns vs. BYU for a 19.8 avg. Long return went for 36 yards. Also turned in kickoff returns of 30 and 20 yards vs. the Cougars
- ✓One kickoff return vs. Youngstown St. for 17 yards ✓ Returned two kickoffs vs. Missouri for 64 yards. Long return went for 34 yards

2016 Game-By-Game Kickoff Return Statistics

Opponent	No.	Yards	Avg.	TDs	Long
Missouri	2	64	32.0	00	34
Youngstown St.	1	17	17.0	0	17_
BYU	6	119	19.8	0	36
Kansas State	3	56	18.7	00	19_
Texas Tech	1	25	25.0	0	25
TCU	2	53	26.5	0	31
Oklahoma State	_1_	27	27.0	00	27_
Kansas					
Texas					
Oklahoma					
Iowa State					
Baylor					
Totals	16	361	22.6	0	36_

# 2016 Single-Game Bests

Kickoff Returns	6 vs. BYU
Kickoff Return Yards	119 vs. BYU
Touchdowns	0
Long Return	36 vs. BYU

# Career Bests

Kickoff Returns	6 vs. BYU ('16)
Kickoff Return Yards	185 at Baylor ('15)
Touchdowns	
Long Return	100 at Baylor (15)

# Gibson's Kickoff Return Statistics

Year	Games	No.	Yards	Avg.	TD	Long	
2016	7	16	361	22.6	0	36	
2015	13	11	361	32.8	1	100	
2014	12	13	250	19.2.	0	42	
Totals	31	39	945	24.2	1	100	



Height: 6-2 | Weight: 203 | Class: Sophomore Last School: Colonial Forge I Hometown: Stafford, Va.

# 2016 Notes

- ✓ Has played in 20 career games
- ✓ Two punt returns vs. TCU for nine yards
- ✓One kickoff return vs. Youngstown St. for 21 yards to go along with a long punt return of 18 yards
- ✓ Returned four punts vs. Missouri with a long of eight vards

2016 Game-By-Game Punt Return Statistics

Opponent	No.	Yards	Avg.	TDs	Long
Missouri	4	7	1.8	00	8
Youngstown St.	2	17	8.5	0	18
BYU	0	0	0.0	0	0
Kansas State	3	-4	-1.3	00	4
Texas Tech	2	4	2.0	0	3
TCU	2	9	4.5	0	9
Oklahoma State	2	1	0.50	00	2
Kansas					
Texas					
Oklahoma					
Iowa State					
Baylor					
Totals	15	34	2.3	0	18_

Opponent	No.	Yards	Avg.	TDs	Long
Missouri	0	0	0.0	0	0
Youngstown St.	1	21	21.0	0	21
BYU	00	00	0.0	00	0
Kansas State	0	0	0.0	0	0
Texas Tech	0	0	0.0	0	0
TCU	0	0	0.0	0	0
Oklahoma State	0	0	0.0	0	0
Kansas					
Texas					
Oklahoma					
Iowa State					
Baylor					
Totals	1	21	21.0	0	21_

# 2016 Single-Game Bests

Punt Returns	4 vs. Missouri
Punt Return Yards	17 vs. Youngstown St.
Touchdowns	0
Long Punt Return	18 vs. Youngstown St
Kickoff Returns	1 vs. Youngstown St.
Kickoff Return Yards	21 vs. Youngstown St.
Touchdowns	0
Long Kickoff Return	21 vs. Youngstown St.

# **Career Bests**

Punt Returns	4 VS. MISSOURI (*16)
Punt Return Yards	21 vs. Arizona State ('15)
Touchdowns	
Long Return	21 vs. Arizona State ('15)
Kickoff Returns	3 at Baylor ('15)
Kickoff Return Yards	64 at Baylor ('15)
Touchdowns	Long Return
Long Kickoff Return	35 at Kansas State ('15)



	Games				TD	Long	
2016	7	15	34	2.3	0	18	
2015	13	13	69	5.3	0	21	
Totals	20	28	103	3.7	0	21	

Jennings' Kickoff Return Statistics

	Games					Long
2016	7	1	21	21.0	0	21
2015	13	5	117	23.4	0	35
Totals	20	6	138	23.0	0	35







# THE LAST TIME ...

By The Mountaineers ...

30 Rushing Attempts: 31 by Andrew Buie at Texas/Oct. 6, 2012 40 Rushing Attempts: 40 by Quincy Wilson vs. Rutgers/Oct. 11, 2003

100 Rushing Yards: 117 by Rushel Shell vs. TCU/Oct. 22, 2016

200 Rushing Yards: 344 by Tavon Austin vs. Oklahoma/Nov. 17, 2012 300 Rushing Yards: 344 by Tavon Austin vs. Oklahoma/Nov. 17, 2012

75-Yard Run (no touchdown): 79 by Noel Devine at Louisville/Nov. 22, 2008 75-Yard Touchdown Run: 76 by Charles Sims vs. Iowa State/Nov. 30, 2013

50-Yard Run (no touchdown): 52 by Wendell Smallwood at Baylor/Oct. 17, 2015

50-Yard Touchdown Run: 50 by Skyler Howard at Oklahoma/Oct. 3, 2015

2 Rushing Touchdowns: 2 by Rushel Shell at Texas Tech/Oct. 15, 2016 2 Rushing Touchdowns in Back-to-Back Games: 2 by Andrew Buie at Texas/ Oct. 6, 2012 and vs. Baylor/Sept. 29, 2012

3 Rushing Touchdowns: 3 by Charles Sims vs. Texas/Nov. 9, 2013

Double 100-Yard Rushers: 163 by Wendell Smallwood and 111 by Rushel Shell vs. Texas Tech/Nov. 7, 2015

Three 100-Yard Rushers: 129 by Skyler Howard, 115 by Wendell Smallwood and 108 by Rushel Shell at Kansas/Nov. 21, 2015

Double 200-Yard Rushers: by Pat White (220) and Steve Slaton (215) at Pitt/ Nov 16 2006

Two 100-Yard Rushers and Two 100-Yard Receivers: 123 by Wendell Smallwood and 110 by Rushel Shell and 123 by Kevin White and 109 by Jordan Thompson at Texas Tech/Oct 11 2014

30 Pass Completions: 31 by Skyler Howard vs. BYU/Sept. 24, 2016

20 Pass Completions: 24 by Skyler Howard at Oklahoma State/Oct. 29, 2016

Consecutive Completions: 21 by Geno Smith vs. Kansas/Dec. 1, 2012

60 Pass Attempts: 65 by Geno Smith vs. LSU/Sept. 24, 2011

50 Pass Attempts: 51 by Skyler Howard vs. Arizona State/Jan. 2, 2016 40 Pass Attempts: 41 by Skyler Howard vs. Kansas State/Oct. 1, 2016 35 Pass Attempts: 39 by Skyler Howard at Oklahoma State/Oct. 29, 2016 30 Pass Attempts: 39 by Skyler Howard at Oklahoma State/Oct. 29, 2016

3 Touchdown Passes: 4 by Skyler Howard vs. TCU/Oct. 22, 2016

4 Touchdown Passes: 4 by Skyler Howard vs. TCU/Oct. 22, 2016

5 Touchdown Passes: 5 by Skyler Howard vs. Youngstown State/Sept. 10, 2016

6 Touchdown Passes: 8 by Geno Smith vs. Baylor/Sept. 29, 2012 300 Yards Passing: 318 by Skyler Howard at Texas Tech/Oct. 15, 2016

400 Yards Passing: 532 by Skyler Howard vs. Arizona State/Jan. 2, 2016 500 Yards Passing: 532 by Skyler Howard vs. Arizona State/Jan. 2, 2016 600 Yards Passing: 656 by Geno Smith vs. Baylor/Sept. 29, 2012

100 Yards Rushing and Passing: by Skyler Howard (129/133) at Kansas/ Nov. 21, 2015

200 Yards Rushing and Passing: by Pat White (220/204) at Pitt/Nov. 16, 2006

100 Yards Rushing and Receiving: by Steve Slaton (215/130) at Pitt/Nov. 16, 2006 300 Yards Total Offense: 407 by Skyler Howard at Texas Tech/Oct 15, 2016 400 Yards Total Offense: 407 by Skyler Howard at Texas Tech/Oct 15, 2016

500 Yards Total Offense: 555 by Skyler Howard vs. Arizona State/Jan. 2, 2016 600 Yards Total Offense: 687 by Geno Smith vs. Baylor/Sept. 29, 2012 15 Receptions: 16 by Kevin White at Texas/Nov. 8, 2014

10 Receptions: 16 by Kevin White at Texas/Nov. 8, 2014 9 Receptions: 16 by Kevin White at Texas/Nov. 8, 2014

4 Touchdown Receptions: 4 by Stedman Bailey vs. Oklahoma/Nov. 17, 2012

3 Touchdown Receptions: 4 by Stedman Bailey vs. Oklahoma/Nov. 17, 2012

2 Touchdown Receptions: 2 by Shelton Gibson vs. Youngstown State/Sept. 10, 2016 Two Players with 2 Touchdown Receptions: 5 by Stedman Bailey and 2 by Tavon

Austin vs. Baylor/Sept. 29, 2012 Double 100-Yard Receivers: 143 by Shelton Gibson and 116 by Ka'Raun White vs. Arizona State/ Jan. 2, 2016

Three 100-Yard Receivers: 303 by Stedman Bailey, 215 by Tavon Austin and 114 by J.D. Woods vs. Baylor/Sept. 29, 2012

100 Yards Receiving: 100 by Daikiel Shorts at Texas Tech/Oct. 15, 2016

150 Yards Receiving: 171 by Shelton Gibson vs. Youngstown State/Sept. 10, 2016

200 Yards Receiving: 216 by Kevin White at Maryland/Sept. 13, 2014 75-Yard Touchdown Reception: 79 by Mario Alford from Clint Trickett at Oklahoma State/Oct. 25, 2014

50-Yard Touchdown Reception: 57 by Shelton Gibson from Skyler Howard vs. Youngstown State/Sept. 10, 2016

50-Yard Reception (no touchdown): 53 by Daikiel Shorts from Skyler Howard at Texas Tech/

Rushing and Receiving Touchdown: by Justin Crawford at Texas Tech/Oct. 15, 2016 2 Rushing and 2 Receiving Touchdowns: by Steve Slaton at Pitt/Nov. 16, 2006 Kickoff Return For Touchdown: 100 yards by Shelton Gibson at Baylor/Oct. 17, 2015 Recovered an On-Sides Kick: Josh Lambert kicked the ball 11 yards, recovered by

Jarrod Harper at Baylor/Oct. 17, 2015



MauriceFLEMING



AntonioCRAWFORD



#### THE LAST TIME ...

Returned Opening Kick for a Touchdown: 98 yards by Tavon Austin vs. UConn/ Oct. 24, 2009

Punt Return For Touchdown: 76 yards by Tavon Austin vs. TCU/Nov. 3, 2012

Punt Blocked and Returned For Touchdown: 1 yard by Thandi Smith (blocked, picked up and returned) at Rutgers/Oct. 8, 2005

Punt Blocked: by Jarrod Harper at Maryland/Sept. 13, 2014

Punt Blocked For Touchdown: Blocked by Jerry White and recovered by Joe Hunter vs. UCF/Nov. 1, 2003

Punt Blocked For Safety: by Jarrod Harper at Maryland/Sept. 13, 2014

Interception Return For Touchdown: 54 yards by Rasul Douglas vs. BYU/Sept. 24, 2016

Interception Return For Touchdown by a Defensive Lineman: 19 yards by

Keilen Dykes at Syracuse/Oct. 6, 2007

Two Interceptions Returned for Touchdown: by Shawn Hackett (41) and

Grant Wiley (22) vs. Boston College/Sept. 2, 2000

50-Yard Field Goal: 51 by Josh Lambert at TCU/Oct. 29, 2015 Field Goal Blocked: by Kyle Rose vs. Kansas State/Nov. 20, 2014

Missed an Extra Point: by Josh Lambert at Kansas State/Oct. 26, 2013

Two Interceptions in a Game: 3 by Karl Joseph vs. Georgia Southern/Sept. 5, 2015 Three Interceptions in a Game: 3 by Karl Joseph vs. Georgia Southern/Sept. 5, 2015 Three Interceptions in a Quarter: 3 by Karl Joseph vs. Georgia Southern/Sept. 5, 2015

Four Interceptions in a Game: 4 by Mike Slater vs. Kentucky/Nov. 1, 1969 Intercepted Fumble Returned For Touchdown: no instance yet found Fumble Returned For Touchdown: 42 yards by Jared Barber vs. Texas/ Nov. 14, 2014

Fumble Recovered For Touchdown: 0 yards by Karl Joseph at Baylor/ Oct. 4, 2013

Two-Point Conversion By Rush: Tavon Austin at Iowa State/Nov. 23, 2012 Two-Point Conversion By Pass: Jock Sanders from Geno Smith at Marshall/ Sept. 10, 2010

Defensive Extra Point: Matt Taffoni interception return at Pitt/Oct. 15, 1994 Extra Point Blocked: by Rick Sherrod at Maryland/Sept. 29, 2001 Team Gained 300 Yards Rushing: 332 at Texas Tech/Oct. 15, 2016

Team Gained 400 Yards Rushing: 426 at Kansas/Nov. 21, 2015 Team Gained 500 Yards Rushing: 517 vs. Connecticut/Nov. 24, 2007 Team Failed To Gain 100 Yards Rushing: 28 vs. Alabama/Aug. 30, 2014 Team Failed To Gain 50 Yards Rushing: 28 vs. Alabama/Aug. 30, 2014 Team Gained 300 Yards Passing: 318 aat Texas Tech/Oct. 15, 2016

Team Gained 400 Yards Passing: 532 vs. Arizona State/Jan. 2, 2016 Team Gained 500 Yards Passing: 532 vs. Arizona State/Jan. 2, 2016 Team Failed To Gain 100 Yards Passing: 62 vs. Maryland/Sept. 21, 2012 Team Gained 500 Yards Total Offense: 650 at Texas Tech/Oct. 15, 2016 Team Gained 600 Yards Total Offense: 650 at Texas Tech/Oct. 15, 2016 Team Gained 700 Yards Total Offense: 778 vs. Oklahoma/Nov. 17, 2012

Team Gained 800 Yards Total Offense: 807 vs. Baylor/Sept. 29, 2012 Team Failed To Gain 200 Yards Total Offense: 175 vs. Maryland/Sept. 21, 2013 Drive of 99 Yards: 99 yards on 12 plays in fourth quarter against BYU/Sept. 24, 2016

Team Failed To Get A First Down: no instance yet found

Team Failed To Get A Rushing First Down: vs. Texas Western/Nov. 25, 1950 Team Failed To Get A Passing First Down: vs. South Carolina/Dec. 30, 1969 Team Failed to Get a Third Down Conversion: vs. Syracuse (0/10)/Dec. 29, 2012 Team Had Six Turnovers: two interceptions, four fumbles vs. Maryland/Sept. 21, 2013 Team Had Five Turnovers: three interceptions, two fumbles at Oklahoma/Oct. 3, 2015 Successful Fake Punt: 13-yard run by Nick O'Toole vs. Maryland/Sept. 26, 2015

Scored 70+ Points: 70 vs. Baylor/Sept. 29, 2012 Scored 60+ Points: 70 vs. Baylor/Sept. 29, 2012 Scored 50+ Points: 54 vs. Towson/Sept. 6, 2014 Scored 40+ Points: 48 at Texas Tech/Oct. 15, 2016 Scored 30+ Points: 34 vs.TCU/Oct. 22, 2016

Scored 40+ points in a Half: 42 at Kansas/Nov. 21, 2015 Scored 30+ points in a Half: 42 at Kansas/Nov. 21, 2015 Scored 0 points in a Half: 0 vs. Maryland/Sept. 21, 2013

Scored 0 points in a Half at Home: 0 vs. Louisville/Oct 15, 2005 Scored 30+ points in a Quarter: 35 vs. Clemson (2nd)/Jan. 4, 2012

Shutout Recorded: 49-0 at Kansas/Nov. 21, 2015

Forced Four Turnovers in a Game: 4 vs. BYU/Sept. 24, 2016 Forced Five Turnovers in a Game: 5 vs. Texas/Nov. 14, 2015 Forced Six Turnovers in a Game: 6 vs. Maryland/Sept. 26, 2015 Forced Eight Turnovers in a Game: 8 vs. Rutgers/Nov. 3, 2001

Safety Scored: Kyle Rose tackled Mason Rudolph of Oklahoma State in the end zone /Oct. 10, 2015

Two Safeties Scored: at Syracuse/Sept. 25, 2000 Played An Overtime Game: L/26-33 (OT) vs. Oklahoma State/Oct. 10, 2015 Played back-to-back Overtime Games: L 47-40 (1OT) vs. Texas/Nov. 9, 2013; W 30-27 (1OT) at TCU/Nov. 2, 2013

Won Game Without An Offensive TD: at Syracuse/Sept. 5, 2005

Won Game Without a Rushing TD: vs. Youngstown State/Sept. 10, 2016









AdamSHULER II

#HailWV



#### THE LAST TIME ...

Versus West Virginia ...

30 Rushing Attempts: 34 by Samaje Perine of Oklahoma/Sept. 20, 2014

100 Rushing Yards: 103 by Kyle Hicks of TCU/Oct. 22, 2016

200 Rushing Yards: 242 by Samaje Perine of Oklahoma/Sept. 20, 2014

75-Yard Run: 75 by C.J. Brown of Maryland/Sept. 13, 2014

50-Yard Touchdown Run: 65 by D'Onta Foreman of Texas/Nov. 14, 2015 50-Yard Non-Touchdown Run: 56 by Jamaal Williams of BYU/Sept. 24, 2016 4 Rushing Touchdowns: 4 by Samaje Perine of Oklahoma/Sept. 20, 2014 3 Rushing Touchdowns: 3 by Johnathan Gray of Texas/Nov. 8, 2014

2 Players Rushing for 100 Yards: 169 by Jamaal Williams and 101 by Taysom Hill of BYU

/Sept. 24, 2016

20 Pass Completions: 26 by Mason Rudolph/Oct. 29, 2016

30 Pass Completions: 32 by Trevone Boykin of TCU/Oct. 29, 2015

50 Pass Attempts: 51 by Drew Lock of Missouri/Sept. 3, 2016

40 Pass Attempts: 44 by Patrick Mahomes of Texas Tech/Oct. 15, 2016

30 Pass Attempts: 36 by Mason Rudolph/Oct. 29, 2016 3 Touchdown Passes: 3 by Mason Rudolph/Oct. 29, 2016

4 Touchdown Passes: 4 by Mike Bercovici of Arizona State/Jan. 2, 2016

5 Touchdown Passes: 5 by Seth Russell of Baylor/Oct. 17, 2015

300 Yards Passing: 305 by Patrick Mahomes of Texas Tech/Oct. 15, 2016 400 Yards Passing: 418 by Mike Bercovici of Arizona State/Jan. 2, 2016 500 Yards Passing: 554 by Landry Jones of Oklahoma/Nov. 17, 2012 100 Yards Rushing & 300 Yards Passing: by Seth Russell of Baylor

(160/380)/Oct 17 2015

100 Yards Rushing & 200 Yards Passing: by Taysom Hilll of BYU (101/241)/Sept. 24, 2016

100 Yards Rushing & 100 Yards Passing: by Taysom Hilll of BYU (101/241)/Sept. 24, 2016

300 Yards Total Offense: 342 by Taysom Hill of BYU/Sept. 24, 2016

400 Yards Total Offense: 428 by Mike Bercovici of Arizona State/Jan. 2, 2016

500 Yards Total Offense: 540 by Seth Russell of Baylor/Oct. 17, 2015 10 Receptions: 11 by Jalen McClesky of Oklahoma State/Oct. 29, 2016

2 Touchdown Receptions: 2 by Chris Lacy of Oklahoma State/Oct. 29, 2016

3 Touchdown Receptions: 3 by Corey Coleman of Baylor/Oct. 17, 2015

4 Touchdown Receptions: 4 by Kenny Stills of Oklahoma/Nov. 17, 2012

100 Yards Receiving: 117 yards by James Washington of Oklahoma State/Oct. 29, 2016

150 Yards Receiving: 199 by Corey Coleman of Baylor/Oct. 17, 2015

200 Yards Receiving: 314 by Terrance Williams of Baylor/Sept. 29, 2012

Double 100-Yard Receivers: 104 by J'Mon Moore and 102 by Chris Black of Missouri/ Sept. 3, 2016

50-Yard Touchdown Reception: 74 by Alvin Bailey from Ricky Davis of Youngstown State /Sept. 10, 2016

75-Yard Touchdown Reception: 77 by Deante Burton of Kansas State/Dec. 5, 2015 50-Yard Reception (no touchdown): 50 by Corey Coleman of Baylor/Oct. 17, 2015

Rushing and Receiving Touchdown: 1 rushing & 1 receiving by Aaron

Wimberly of Iowa State/Nov. 29, 2014 Passing and Rushing Touchdown: by Kody Cook of Kansas State/Dec. 5, 2015

Passing and Receiving Touchdown: by Trevor Knight of Oklahoma/ Sept. 20, 2014

Kickoff Return For Touchdown: 97 yards Morgan Burns of Kansas State/Dec. 5, 2015

Opening Kickoff Return for Touchdown: 100 yards by Mardy Gilyard of Cincinnati/Nov. 8, 2008

Punt Return For Touchdown: 43 yards by Tyler Lockett of Kansas State/ Nov. 20, 2014

2 Players Return Punts For Touchdown: by DeJuan Tribble (41) and Will Blackmon (71) of Boston College/Nov. 13, 2004

Punt Blocked: blocked by Morgan Burns of Kansas State/Dec. 5, 2015 Punt Blocked/Recovered in End Zone For Touchdown: blocked by Alex Lewis and recovered in end zone by Kareem Timbers of Wisconsin/

Aug. 30, 2003 Punt Blocked/Returned For Touchdown: blocked by Marcus Gildersleeve and returned 17 yards by Ricky Hall of Virginia Tech/ Oct. 31, 1998

Interception Return For Touchdown: 28 yards by A.J. Hendy of Maryland/ Sept. 21, 2013

50-Yard Field Goal: 57 by Jaden Oberkrom of TCU/Oct. 29, 2014 Field Goal Blocked: by Brandon Stewart of Kansas/Nov. 21, 2015



**NanaKYEREMEH** 



DavidLONG



#### THE LAST TIME ...

Blocked Field Goal Returned For Touchdown: 82 yards by Andrew Johnson of Louisville/Nov. 5. 2011

Intercepted Fumble Returned For Touchdown: 75 yards by Tim Quense of Pitt/Oct. 1, 1983

Fumble Recovered/Returned For Touchdown: 41 yards by Jordan Thomas of Oklahoma/Oct. 3, 2015

Two-Point Conversion By Rush: by Davin Meggett of Maryland/ Sept. 17, 2011

Two-Point Conversion By Pass: by E.J. Bibbs from Grant Rohach of Iowa State/Nov. 30, 2013

**Defensive Extra Point:** Tim White of Arizona State returned a blocked extra point 98 yards for a two-point conversion/Jan. 2, 2016

Extra Point Blocked: by Ishmael Murphy-Richardson of Arizona State/Jan. 2, 2016

Punt Blocked For Safety: by Chris Nofoaiga of Idaho/Oct. 7, 2000 Team Gained 400 Yards Rushing: 468 by Baylor/Oct. 4, 2013 Team Gained 300 Yards Rushing: 304 by Baylor/Oct. 17, 2015 Team Gained 200 Yards Rushing: 280 by BYU/Sept. 24, 2016

Team Failed To Gain 100 Yards Rushing: 85 at Oklahoma State/Oct. 29, 2016

Team Finished With Negative Rushing Yards: Minus-10 by Maryland/ Sept. 18, 2010

Team Gained 300 Yards Passing: 345 by Texas Tech/Oct. 15, 2016

Team Gained 400 Yards Passing: 418 by Arizona State/Jan. 2, 2016
Team Failed To Gain 100 Yards Passing: 29 by Georgia Southern/Se

Team Failed To Gain 100 Yards Passing: 29 by Georgia Southern/Sept. 5, 2015 Team Failed To Gain 50 Yards Passing: 29 by Georgia Southern/Sept. 5, 2015

Team Gained 500 Yards Total Offense: 521 by BYU/Sept. 24, 2016
Team Gained 600 Yards Total Offense: 616 by TCU/Oct. 29, 2015
Team Gained 700 Yards Total Offense: 872 by Baylor/Oct. 5, 2013
Team Gained 800 Yards Total Offense: 872 by Baylor/Oct. 5, 2013
Team Failed To Gain 250 Yards Total Offense: 221 at Kansas/Nov. 21, 2015
Team Failed To Gain 200 Yards Total Offense: 176 by Kansas/Oct. 4, 2014

Team Failed To Gain 100 Yards Total Offense: 90 by Rutgers/ Oct. 12, 2002

Team Finished with 35 or more First Downs: 35 by TCU/Oct. 29, 2015 Team Finished with 30 or more First Downs: 35 by TCU/Oct. 29, 2015

Team Failed To Get A First Down: no instance yet found

Team Failed To Get A Rushing First Down: by Western Michigan/ Sept. 7, 1996

Team Failed To Get A Passing First Down: by Pitt/Oct. 10, 1981

Successful Fake Punt: by Kirby Van Der Kamp of Iowa State/Nov. 30, 2012

Team Scored 70+ Points: 73 by Baylor/Oct. 5, 2013
Team Scored 60+ Points: 62 by Baylor/Oct. 17, 2015
Team Scored 50+ Points: 62 by Baylor/Oct. 17, 2015
Team Scored 40+ Points: 42 by Arizona State/Jan. 2, 2016
Team Scored 30+ Points: 37 at Oklahoma State/Oct. 29, 2016

Shutout Recorded: 37-0 by Maryland/Sept. 21, 2013


Safety Scored: When WVU's Clint Trickett was sacked in the end zone by Texas' Cedric Reed/Nov. 8, 2014

**Two Safeties Scored:** When WVU's Geno Smith was tackled in the end zone by Syracuse's Cameron Lynch and Siriki Diabate, and when Smith was called for intentional grounding when he was being tackled by

Brandon Sharpe/Dec. 29, 2012







WVUFootball





#### **2016 MOUNTAINEER ROSTER**

	LUIU MUUNTAINLLK K	DUILN					
No.	Name	Pos.	Ht.	Wt.	CI.	Exp.	Hometown/High School/Previous College
1	Antonio Crawford	СВ	5-10	185	r-Sr.	RS	Tampa, Fla./H.B. Plant/Miami
1	Shelton Gibson	WR	6-0	198	r-Jr.	2vl	Cleveland, Ohio/Cleveland Heights
2	Jeremy Tyler	S	5-11	207	Sr.	3vl	Lithonia, Ga./Martin Luther King
2	Ka'Raun White	WR	6-1	200	r-Jr.	1vl	Macungie, Pa./Lackawanna College/Emmaus
3	Al-Rasheed Benton	LB	6-1	237	r-Jr.	2vl	Newark, N.J./Shabazz
3	Skyler Howard	QB	6-0	210	Sr.	2vl	Fort Worth, Texas/Brewer/Riverside City College
4	Kennedy McKoy	RB	6-0	204	Fr.	HS	Lexington, N.C./North Davidson
5	Jovon Durante	WR	6-0	172	So.	1vl	Hollywood, Fla./Miramar
5	Xavier Preston	LB	6-2	240	Jr.	2vl	Stuart, Fla./Jensen Beach
6 6	Dravon Askew-Henry Daikiel Shorts Jr.	S WR	5-11 6-1	200 202	Jr. Sr.	2vl 3vl	Aliquippa, Pa./Aliquippa Clayton, N.J./Eastern Christian
7	Khairi Sharif	S	5-8	184	r-Sr.	1vl	Houston, Texas/Bellaire/Cisco JC
7	Brendan Ferns	LB	6-2	228	1-31. Fr.	HS	St. Clairsville, Ohio/St. Clairsville
7	Rushel Shell	RB	5-10	225	r-Sr.	2vl	Hopewell, Pa./Hopewell/Pitt
8	Marcus Simms	WR	6-1	202	Fr.	HS	Sandy Spring, Md./Sherwood
8	Kyzir White	S	6-3	212	Jr.	JC	Macungie, Pa./Emmaus/Lackawanna College
9	Steven Smothers	WR	5-9	158	Fr.	HS	Baltimore, Md./Franklin
9	Jovanni Stewart	S	5-8	195	Fr.	HS	Katy, Texas/Katy
10	Cody Saunders	QB	6-1	210	Fr.	HS	Panama City Beach, Fla./Arnold
10	Dylan Tonkery	S	6-0	208	Fr.	HS	Bridgeport, W.Va./Bridgeport
11	Chris Chugunov	QB	6-1	206	r-Fr.	RS	Skillman, N.J./Montgomery
11	David Long	LB	5-11	223	r-Fr.	RS	Cincinnati, Ohio/Winton Woods
12	Gary Jennings	WR	6-2	203	So.	1vl	Stafford, Va./Colonial Forge
13	Will Grier	QB	6-1	212	r-So.	TR	Davidson, N.C./Davidson Day School/Florida
13	Rasul Douglas	СВ	6-2	203	r-Sr.	1vl	East Orange, N.J./ East Orange/Nassau CC
14	Nana Kyeremeh	СВ	5-10	191	r-Sr.	2vl	Worthington, Ohio/Thomas Worthington
15	Billy Kinney	K/P	6-4	213	r-So.	SQ	Morgantown, W.Va./University
15	Kody Shearer	S	5-9	163	Fr.	HS	Morgantown, W.Va./Morgantown
16	Toyous Avery	S	5-10	200	r-So.	HS	Covington, Ga./Newton/Coffeyville CC
17	William Crest Jr.	S	6-1	214	r-So.	1vl	Baltimore, Md./Dunbar
17	Mitch Chugunov	WR	6-0	168	Fr.	HS	Skillman, N.J./Montgomery
18	Marvin Gross Jr.	S	6-3	195	r-Jr.	2vl	Baltimore, Md./Dunbar
18	Chase Ridley	WR	5-8	142	Fr.	HS	Charlotte, N.C./Stone Bridge (Va.)
19	Elijah Battle	CB	5-11	189	Jr.	HS	Linden, N.J./Barringer/Dodge City CC
19	Evan Staley	K	6-0	177	Fr.	HS	Romney, W.Va./Hampshire
20	Elijah Drummond	TE/FB	6-0	220	Fr.	HS	Bridgeport, W.Va./Bridgeport
20	Jacquez Adams	CB	5-10	166	Fr.	HS	Reisterstown, Md./Milford Academy
22	Jarrod Harper	S	6-0	210	r-Sr.	3vl	Frostburg, Md./Mountain Ridge
23	Jordan Adams	CB	5-11	176	r-Fr.	RS	Reisterstown, Md./Franklin
23	Jashawn Banks	RB	5-10	206	Fr.	TR	Ashburn, Va./Broad Run/Fork Union
24	Zayvion Lawson	RB	5-8	189	Fr.	HS	Lewisburg, W.Va./Greenbrier East
24	Maurice Fleming	CB	5-11	203	r-Sr.	JC	Chicago, III./Currie Metropolitan/Iowa
25	Justin Crawford	RB	5-11	198	Jr.	JC	Columbus, Ga./Hardaway/Northwest Mississippi CC
26	Conner Watts	WR	5-10	206	Fr.	HS	Hurricane, W.Va./Hurricane
26	Deamonte Lindsay	S	6-2	197	r-Fr.	RS	Martinsburg, W.Va./Martinsburg
27	Chris Parry	WR	5-9	182	r-So.	SQ	Niles, Ohio/Niles
27	Sean Walters	LB TE/ED	6-2	227	r-Sr.	2vl	Hollywood, Fla./Hallandale
28	Elijah Wellman	TE/FB	6-1	240	r-Jr.	2vl	Huntington, W.Va./Spring Valley
28	Jake Long	CB	5-11	185	Fr.	HS	Columbus, Ohio/Hamilton Township
29	Sean Mahone Druw Bowen	CB WR	5-11 6-2	202 217	Fr. Fr.	HS HS	Liberty Township, Ohio/Lakota West
30	Justin Arndt	LB		217			Charleston, W.Va./George Washington
30			5-11		r-Sr.	3vl	Martinsburg, W.Va./Martinsburg
31 32	Zach Sandwisch Dante Bonamico	LB S	6-2 5-8	222 180	Fr. Fr.	HS HS	Woodville, Ohio/Central Catholic Bridgeport, W.Va./Bridgeport
32		RB		203	Fr.	HS	• • • • • • • • • • • • • • • • • • • •
33	Martell Pettaway Brandan Rivers	S	5-10 6-0	203 185	r-So.	SQ	Detroit, Mich./Martin Luther King Hubbard, Ohio/Hubbard
34	Shea Campbell	LB	6-0	226	r-50. r-Fr.	RS	Morgantown, W.Va./Morgantown
35	Brady Watson	RB	5-7	204	r-Fr.	RS	Ridgeley, W.Va./Frankfort
36	Carter Walburn	LB	6-1	217	Fr.	HS	Martinsburg, W.Va./Martinsburg
37	Kevin Williams	CB	5-11	196	r-Fr.	RS	Pompano Beach, Fla./Blanche Ely
38	Shane Commodore	S	6-0	207	r-Jr.	SQ	Morgantown, W.Va./Morgantown
00		9	0 0	_0,	. 01.	<u> </u>	ga,a./morganiom/



#### **2016 MOUNTAINEER ROSTER**

No.	Name	Pos.	Ht.	Wt.	CI.	Exp.	Hometown/High School/Previous College
39	Mark Shaver	S	5-10	195	r-Jr.	RS	Huntington, W.Va./Huntington/Marshall
40	Mike Daniels	СВ	5-10	205	Jr.	JC	Miami, Fla./South Dade/Globe Tech CC
41	Osman Kamara	S	6-0	197	Fr.	HS	Harrisburg, Pa./Bishop McDevitt
41	Alex Brooks	TE/FB	5-11	235	r-Jr.	SQ	Cleveland, Ohio/Mayfield
42	Logan Thimons	LB	6-1	235	Fr.	HS	Sarver, Pa./Freeport Area
43	Luke Williams	LB	6-0	222	Fr.	HS	Parkersburg, W.Va./Parkersburg South
43	R.C. Brunstetter	LS	6-3	235	r-So.	RS	Mocksville, N.C./Davie
44	Hodari Christian II	LB	6-0	225	r-Jr.	SQ	McKeesport, Pa./McKeesport
45	Adam Hensley	LB	6-2	225	Fr.	HS	Centerville, Ohio/Centerville
46	Reese Donahue	DL	6-4	260	Fr.	HS	Ona, W.Va./Cabell Midland
47	Michael Ferns	TE/FB	6-2	245	r-So.	RS	St. Clairsville, Ohio/Michigan
47	Jonah Campbell	LB	6-0	235	Fr.	HS	Morgantown, W.Va./Morgantown
48	Mike Molina	K	5-8	180	r-Jr.	SQ	Hurricane, W.Va./Hurricane
49	Darrien Howard	DL	6-1	300	Sr.	3vl	Dayton, Ohio/Chaminade-Julienne
50	Troy Lilly	LB	6-0	220	r-Fr.	RS	Beckley, W.Va./Woodrow Wilson
51	Kyle Poland	LS	6-1	230	Fr.	HS	Morgantown, W.Va./Morgantown
52	Max Chefren	LB	6-1	215	r-Fr.	RS	Parkersburg, W.Va./Parkersburg
52	Nick Meadows	LS	5-11	236	r-Jr.	SQ	Williamstown, W.Va./Williamstown
53	Colton McKivitz	OL	6-7	304	r-Fr.	RS	Jacobsburg, Ohio/Union Local
54	Ja'HShaun Seider	OL	6-3	287	r-Fr.	RS	Belle Glade, Fla./Glades Central
55	Yodny Cajuste	OL	6-5	304	r-So.	1vl	Miami, Fla./Miramar
56	Grant Lingafelter	OL	6-6	308	r-Jr.	1vl	Chagrin Falls, Ohio/Chagrin Falls
	Adam Pankey	OL	6-5	316	r-Sr.	3vl	Hamilton, Ohio/Hamilton
57 50	Jonathan Szymczek	DL	6-3 6-2	215	1-31. Fr.	HS	
59	Zach Davis	OL	6-2	299	Fr.	HS	Erie, Pa./Cathedral Prep
61		OL	6-5	304	г. r-Jr.	по 1vl	St. Mary's, W.Va./St. Mary's
62	Kyle Bosch				Fr.		St. Charles, III./St. Francis/Michigan
63	Kyle Ayers	DL	5-11	301		HS	Beckley, W.Va./Woodrow Wilson
65	Tyler Orlosky	OL	6-4	296	r-Sr.	3vl RS	Cleveland, Ohio/St. Edward
67	Alec Shriner	DL	6-4	300	r-Fr.		Oviedo, Fla./Oviedo
68	Dontae Angus	OL	6-6	328	r-So.	SQ	Philadelphia, Pa./Martin Luther King
69	Brendan Willis	OL	6-3	282	r-Jr.	SQ	Centreville, Va./Centreville
70	D.J. Carozza	DL	5-11	305	r-Jr.	SQ	Parkersburg, W.Va./Parkersburg
70	Tony Matteo	OL	6-4	302	r-Sr.	2vl	Clinton, Ohio/Manchester
73	Josh Sills	OL	6-5	316	Fr.	HS	Byesville, Ohio/Meadowbrook
74	Sylvester Townes	OL	6-6	310	r-Sr.	SQ	Memphis, Tenn./Germantown/Coahoma CC
76	Chase Behrndt	DL	6-4	308	Fr.	HS	Wildwood, Mo./Lafayette
77	Marcell Lazard	OL	6-6	306	r-Jr.	1vl	Bloomfield, N.J./Bloomfield
78	Jacob Buccigossi	OL	6-3	294	Fr.	HS	Pittsburgh, Pa./North Hills
79	Matt Jones	OL K/D	6-3	316	r-Fr.	RS	Hubbard, Ohio/Hubbard
80	Jonn Young	K/P	6-0	202	Fr.	HS	Advance, N.C./Davie
81	Trevon Wesco	TE/FB	6-4	261	r-So.	JC Out	Martinsburg, W.Va./Musselman/Lackawanna College
82	Devonte Mathis	WR	6-1	221	r-Sr.	2vl	Miami, Fla./Miramar
83	Seth Aungst	WR TE/ER	6-2	200	Fr.	HS	Hollidaysburg, Pa./Hollidaysburgz Loveland, Ohio/Loveland
84	Matt Bezjak	TE/FB	6-5	245	Fr.	HS	,
85	Ricky Rogers	WR	6-1	203	r-So.	SQ	Monroeville, Pa./Gateway
86	Nick Davisson	WR	5-9	148	Fr.	HS	Fairmont, W.Va./Fairmont Senior
87	Stone Wolfley	TE/FB	6-4	252	r-Fr.	RS	Morgantown, W.Va./Morgantown
88	Adam Shuler II	DL	6-4	267	r-Fr.	RS	Longwood, Fla./Lyman
89	Rob Dowdy	OL TE/ED	6-5	296	r-Fr.	RS	Westerville, Ohio/Westerville South
90	Matt Vucelik	TE/FB	5-11	221	r-Fr.	RS	McMechen, W.Va./Bishop Donahue
91	Nate Green	TE/FB	6-4	257	Fr.	HS	Wellsburg, W.Va./Brooke
92	Jon Lewis	DL	6-3	270	r-Jr.	SQ	Morgantown, W.Va./University
93	John Groh	DL	6-2	240	r-Fr.	RS	Lebanon, Pa./Lebanon Catholic
95	Christian Brown	DL	6-2	305	r-Sr.	3vl	Fort Myers, Fla./Bridgeton
96	Jaleel Fields	DL	6-1	295	r-So.	SQ	Aliquippa, Pa./Aliquippa
97	Noble Nwachukwu	DL	6-2	275	r-Sr.	3vl	Wylie, Texas/Wylie
98	Jeffery Pooler	DL	6-2	284	Fr.	HS	Dayton, Ohio/Dunbar
99	Xavier Pegues	DL	6-2	280	r-Jr.	RS	Oxford, Miss./ Oxford/Itawamba CC





## WEST VIRGINIA'S 20-YARD PLAYS IN 2016

OFFENSE	
57/TDGibson pass from Howard (YSU)	
54/TDGibson pass from Howard (YSU) 53/TDWhite pass from Howard (YSU	)
53	,
52	
51 Gibson pass from Howard (BYU)	
51Durante pass from Howard (Texas Tech)	
47Jennings pass from Howard (Texas Tech)	
46	
38	
36Shorts pass from Howard (TCU)	)
35 Gibson pass from Howard (BYU)	
35	
32	
31	
29J. Crawford rush (Missour	
29Shorts pass from Howard (Missouri)	
28Shell pass from Howard (TCU)	
27Shorts pass from Howard (Texas Tech) 26Gibson pass from Howard (BYU)	
26McKoy rush (TCU)	
25	ĺ
24Shorts pass from Howard (Missouri)	)
24White pass from Howard (TCU)	
23/TDShell rush (Missouri) 22Shell pass from Howard (Missouri)	)
22	<i>)</i>
22McKoy rush (YSU)	
22/TDGibson pass from Howard (TCU)	)
21Shell rush (YSU)	)
21/TDMcKoy pass from Howard (YSU)	
21	
21	
20	, )
20Shell rush (Missouri)	
20	
20	
20	
20White pass from Howard (Texas Tech)	)
20Shell rush (TCU)	)
20White pass from Howard (Oklahoma St.)	)
20. Crawford rush (Oklahoma St.) 20. Durante rush (Oklahoma St.)	
20Durante rusir (Okianoma St.)	,
DEFENSE	
54/TDDouglas interception return (BYU)	)
37Douglas interception return (TCU)	)
SPECIAL TEAMS	
38/FGMolina field goal (TCU)	)
37/FGLambert field goal (Kansas State)	)
36/FGMolina field goal (Oklahoma St.) 36Gibson kickoff return (BYU)	)
34	)
34/FGMolina field goal (Texas Tech)	)
33/FG Molina field goal (Missouri)	)
32/FGMolina field goal (YSU)	)
31	)
30Gibson kickoff return (Missouri) 30Gibson kickoff return (BYU)	
27Gibson Kickoff return (Oklahoma St.)	)
26/FGMolina field goal(Missouri)	)
26/FGMolina field goal (TCU)	)
25	)
22	
ZZIFGlviolina nelu goai (Texas Tech)	,

21/FG	Molina field goal (Missouri)
	Jennings kickoff return (YSU)
	Molina field goal (Oklahoma St.)
20	Gibson kickoff return (BYÚ)
	,



## WEST VIRGINIA OPPONENT'S 20-YARD PLAYS IN 2016

Occasion	
OFFENSE	5 "
	Bailey pass from Davis (YSU)
42	
37	Burton pass from Ertz (Kansas State)
37	Sadler pass from Mahomes (Texas Tech)
34	Sadler pass from Mahomes (Texas Tech)
33Washi	ngton pass from Rudolph (Oklahoma St.)
	Coutee pass from Mahomes (Texas Tech)
	Kurtz pass from Hill (BYU) Giles pass from Mahomes (Texas Tech)
27	Hill rush (BYU)
27	
	Black pass from Lock (Missouri)
26	Heath pass from Ertz (Kansas State)
25	Black pass from Lock (Missouri)
25	Juergens pass from Hill (BYU)
	Kurtz pass from Hill (BYU)
	larwin pass from Rudolph (Oklahoma St.)
	Collins pass from Lock (Missouri)
	Scott pass from Davis (YSU)
21	Zanders rush (Missouri)Scott pass from Davis (YSU)
21/TD	Juergens pass from Hill (BYU)
20	Ertz rush (Kansas State)
20	Giles pass from Mahomes (Texas Tech)
	ton pass from Rudolph (Oklahoma St.)
_	
<b>DEFENSE</b> 59	chards interception return (Oklahoma St.) .Henry interception return (Oklahoma St.)
59Rid	chards interception return (Oklahoma St.) .Henry interception return (Oklahoma St.)
59	Henry interception return (Oklahoma St.)
59	Pau'u interception return (Oklahoma St.)Pau'u interception return (BYU)
59	Pau'u interception return (Oklahoma St.)Pau'u interception return (BYU)Pringle kickoff return (Kansas State)
\$PECIAL TEAMS 58	Pau'u interception return (Oklahoma St.)Pau'u interception return (BYU)Pringle kickoff return (Kansas State)Aleva kickoff return (BYU)
59	Pringle kickoff return (Kansas State)Aleva kickoff return (BYU)Pringle kickoff return (Kansas State)Aleva kickoff return (BYU)Davis kickoff return (Texas Tech)
\$PECIAL TEAMS 58 50 46 42/FG	Pau'u interception return (Oklahoma St.)Pau'u interception return (BYU)Pringle kickoff return (Kansas State)Aleva kickoff return (BYU)Davis kickoff return (Texas Tech)Hatfield field goal (Texas Tech)
59	Pau'u interception return (Oklahoma St.)Pau'u interception return (BYU)Pringle kickoff return (Kansas State)Aleva kickoff return (BYU)Davis kickoff return (Texas Tech)Hatfield field goal (Texas Tech)Hadley kickoff return (BYU)
59	Pau'u interception return (Oklahoma St.)Pau'u interception return (BYU)Pringle kickoff return (Kansas State)Aleva kickoff return (BYU)Davis kickoff return (Texas Tech)Hatfield field goal (Texas Tech)Hadley kickoff return (BYU)Towsend kickoff return (YSU)
59	Pau'u interception return (Oklahoma St.)Pau'u interception return (BYU)Pringle kickoff return (Kansas State)Aleva kickoff return (BYU)Davis kickoff return (Texas Tech)Hatfield field goal (Texas Tech)Hadley kickoff return (BYU)Towsend kickoff return (YSU)McCrane field goal (Kansas State)
59	Pau'u interception return (Oklahoma St.)Pau'u interception return (BYU)Pringle kickoff return (Kansas State)Aleva kickoff return (BYU)Davis kickoff return (Texas Tech)Hatfield field goal (Texas Tech)Hadley kickoff return (BYU)Towsend kickoff return (YSU)McCrane field goal (Kansas State)McGrogan field goal (Oklahoma St.)
59	Pau'u interception return (Oklahoma St.)Pau'u interception return (BYU)Pringle kickoff return (Kansas State)Aleva kickoff return (BYU)Davis kickoff return (Texas Tech)Hatfield field goal (Texas Tech)Hadley kickoff return (BYU)Towsend kickoff return (YSU)McCrane field goal (Kansas State)McCrane field goal (Kansas State)
59	Pau'u interception return (Oklahoma St.)Pau'u interception return (BYU)Pringle kickoff return (Kansas State)Aleva kickoff return (BYU)Davis kickoff return (Texas Tech)Hatfield field goal (Texas Tech)Hadley kickoff return (BYU)Towsend kickoff return (YSU)McCrane field goal (Kansas State)McCrane field goal (Kansas State)McCrane field goal (Kansas State)Grogan field goal (Kansas State)
59	Pau'u interception return (Oklahoma St.)Pau'u interception return (BYU)Pringle kickoff return (Kansas State)Aleva kickoff return (BYU)Davis kickoff return (Texas Tech)Hatfield field goal (Texas Tech)Hadley kickoff return (BYU)Towsend kickoff return (YSU)McCrane field goal (Kansas State)Grogan field goal (Kansas State)McCrane field goal (Kansas State)McCrane field goal (Kansas State)McCrane field goal (Kansas State)
59	
59	
59	
\$\frac{59}{36}\$ \$\frac{36}{20}\$ \$\frac{58}{58}\$ \$\frac{50}{46}\$ \$\frac{42}{FG}\$ \$\frac{41}{41}\$ \$\frac{39}{37/FG}\$ \$\frac{32}{FG}\$ \$\frac{31}{FG}\$ \$\frac{30}{30}\$ \$\frac{30}{30}\$ \$\frac{30}{50}\$ \$\frac{30}{	
\$\frac{59}{36}\$ \$\frac{36}{20}\$ \$\frac{5}{8}\$ \$\frac{50}{46}\$ \$\frac{42}{4}\frac{76}{39}\$ \$\frac{37}{7}\frac{6}{30}\$ \$\frac{30}{30}\$ \$30	
\$\frac{59}{36}\$ \$\frac{20}{20}\$  \$\frac{5}{8}\$ \$\frac{50}{46}\$ \$\frac{42}{4} \\ \$\frac{42}{4} \\ \$\frac{39}{37} \\ \$\frac{37}{46}\$ \$\frac{32}{46}\$ \$\frac{31}{46}\$ \$\frac{30}{30}\$ \$\frac{30}{30}\$ \$\frac{30}{30}\$ \$\frac{30}{30}\$ \$\frac{30}{30}\$ \$\frac{30}{25}\$ \$\frac{25}{4} \\ \$\frac{25}{47} \\ \$\frac{6}{6}\$ \$\frac{25}{47} \\ \$\frac{6}{6}\$ \$\frac{24}{47} \\ \$\frac{6}{6}\$ \$\frac{1}{6}\$ \$\frac{1}{6}	
\$\frac{59}{36}\$ \$\frac{36}{20}\$ \$\frac{5}{8}\$ \$\frac{50}{46}\$ \$\frac{42}{46}\$ \$\frac{42}{41}\$ \$\frac{39}{37/FG}\$ \$\frac{32}{7FG}\$ \$\frac{32}{7FG}\$ \$\frac{30}{30}\$ \$\frac{30}{30}\$ \$\frac{30}{30}\$ \$\frac{30}{30}\$ \$\frac{25}{7FG}\$ \$\frac{25}{7FG}\$ \$\frac{24}{7FG}\$ \$\frac{24}{7FG}\$ \$\frac{24}{7FG}\$ \$\frac{24}{7FG}\$	
59	
\$PECIAL TEAMS 58 50 46 42/FG 41 39 37/FG 32/FG 31/FG 30 30 30 25 25/FG 25/FG 24/FG 24/FG 24 23 22/FG	Henry interception return (Oklahoma St.)  Pau'u interception return (BYU)  Pringle kickoff return (Kansas State)  Aleva kickoff return (BYU)  Davis kickoff return (Texas Tech)  Hatfield field goal (Texas Tech)  Hadley kickoff return (BYU)  Towsend kickoff return (YSU)  McCrane field goal (Kansas State)  Grogan field goal (Kansas State)  Pringle kickoff return (Kansas State)  Pringle kickoff return (TCU)  Hatfield field goal (TCU)  Sanders kickoff return (Oklahoma St.)  Townsend kickoff return (YSU)  Almond field goal (BYU)  Bailey kickoff return (YSU)  Ross kickoff return (Missouri)  Ross kickoff return (Missouri)  Almond field goal (BYU)
\$PECIAL TEAMS 58 50 46 42/FG 41 39 37/FG 32/FG 31/FG 30 30 30 25 25/FG 25/FG 24/FG 24/FG 24 23 22/FG	
\$PECIAL TEAMS  58  50  46  42/FG  41  39  37/FG  32/FG  31/FG  30  30  30  25  25/FG  25/FG  24/FG  24  23  22/FG  22/FG  22/FG	Henry interception return (Oklahoma St.)  Pau'u interception return (BYU)  Pringle kickoff return (Kansas State)  Aleva kickoff return (BYU)  Davis kickoff return (Texas Tech)  Hatfield field goal (Texas Tech)  Hadley kickoff return (BYU)  Towsend kickoff return (YSU)  McCrane field goal (Kansas State)  Grogan field goal (Kansas State)  Pringle kickoff return (Kansas State)  Pringle kickoff return (TCU)  Hatfield field goal (TCU)  Sanders kickoff return (Oklahoma St.)  Townsend kickoff return (YSU)  Almond field goal (BYU)  Bailey kickoff return (YSU)  Ross kickoff return (Missouri)  Ross kickoff return (Missouri)  Almond field goal (BYU)









#### WEST VIRGINIA'S 2016 SCORING DRIVES

Opponent		<u>Yds</u>	Time	Result
Missouri		60	4:59	Molina 19 FG
Missouri	9	88	2:50	Shell 23 rush
Missouri	10	67	3:25	Molina 26 FG
Missouri	8	70	2:19	J. Crawford 1 rush
Missouri	12	67	4:41	Molina 21 FG
Missouri	9	60	3:21	Molina 33 FG
<u>YSU</u>	8	80	2:43	White 53 pass from Howard
YSU	6	86	2:09	Gibson 54 pass from Howard
YSU	9	86	3:05	Shorts 11 pass from Howard
YSU	14	65	4:42	Molina 32 FG
YSU	1	57	0:09	Gibson 57 pass from Howard
YSU	7	75	3:07	McKoy 21 pass from Howard
BYU	13	88	5:38	Shell 6 rush
BYU	12	86	4:27	Shell 2 rush
BYU	0	0	0:00	Douglas 54 interception return
BYU	4	59	1:30	Howard 5 rush
BYU	12	99	4:18	Shorts 9 pass from Howard
Kansas State	9	55	3:36	Lambert 37 FG
Kansas State	8	73	3:08	Crawford 1 rush
Kansas State	9	57	2:07	Durante 7 pass from Howard
Texas Tech	9	91	2:59	Crawford 10 rush
Texas Tech	7	58	1:34	Molina 34 FG
Texas Tech	10	89	4:05	Crawford 5 pass from Howard
Texas Tech	7	72	1:56	Howard 8 rush
Texas Tech	11	70	4:00	Molina 22 FG
Texas Tech	8	83	2:58	Howard 1 rush
Texas Tech	3	32	1:21	Shell 14 rush
Texas Tech	10	75	5:57	Shell 3 rush
TCU	3	17	0:56	Shorts 10 pass from Howard
TCU	3	58	0:57	Gibson 22 pass from Howard
TCU	5	67	1:45	Jennings 11 pass from Howard
TCU	15	54	7:36	Molina 38 FG
TCU	11	67	5:17	While 16 pass from Howard
TCU	10	75	5:51	Molina 26 FG
Oklahoma St.	11	56	4:03	Molina 36 FG
Oklahoma St.	12	75	4:57	Gibson 19 pass from Howard
Oklahoma St.	9	75	2:18	Howard 12 rush
Oklahoma St.	10	79	4:14	Molina 21 FG



## WEST VIRGINIA OPPONENT'S 2016 SCORING DRIVES

Opponent	Plays	Yds	Time	Result
Missouri	9	68	2:30	McCann 24 FG
Missouri	10	80	2:01	Black 8 pass from Lock
YSU	9	72	4:21	Ruiz 1 rush
YSU	3	80	1:17	Bailey 74 pass from Davis
YSU	9	57	3:18	Hosick 15 rush
BYU	12	78	6:33	Juergens 25 pass from Hill
BYU	5	55	1:39	Almond 22 FG
BYU	10	43	2:14	Almond 25 FG
BYU	8	57	4:08	Williams 7 rush
BYU	8	67	2:01	Williams 3 rush
BYU	9	79	2:01	Laulu-Pututau 18 pass form Hill
Kansas State	7	48	2:43	Ertz 2 rush
Kansas State	9	49	3:46	McCrane 37 FG
Kansas State	11	83	5:25	McCrane 31 FG
Kansas State	9	37	4:38	McCrane 22 FG
Texas Tech	9	74	2:59	Giles 44 pass from Mahomes
Texas Tech	10	51	4:56	Hatfield FG
Texas Tech	8	48	2:11	Giles 16 pass from Shimonek
TCU	11	62	5:22	Hatfield 30 FG
TCU	12	76	5:14	Austin 11 pass from Hill
Oklahoma St.	8	49	3:55	Grogan 32 FG
Oklahoma St.	10	71	3:22	Grogan 25 FG
Oklahoma St.	2	13	0:41	Lacy 5 pass from Rudolph
Oklahoma St.	15	78	5:01	McCleskev 3 pass from Rudolph
Oklahoma St.	3	9	1:18	Rudolph 2 rush
Oklahoma St.	9	67	3:43	Lacv 7 pass from Rudolph
Oklahoma St.	4	4	2:38	Grogan 22 FG







TOP	TOP GAME PERFORMANCES									
WFST	VIRGINIA									
	ARD RUSHER	S								
Date	Opponent	Player	Att.		-		Long			
10/22	TCU Texas Tech	R. Shell R. Shell	24 21	117 104	4.9 5.0	0	20 14			
10/13	Kansas St.	J. Crawford	18	104	5.8	1	21			
9/3	Missouri	J. Crawford	21	101	4.8	1	29			
700 1	/ADD DEGELLA	-no								
	ARD RECEIVE		D	Vl-						
<b>Date</b> 10/15	Opponent Texas Tech	Player D. Shorts	<b>Rec.</b> 3	Yards 100	<b>Avg.</b> 33.3	0	Long 53			
10/13	Kansas St.	S. Gibson	3	104	34.7	0	52			
9/24	BYU	S. Gibson	4	144	36.0	0	51			
9/10	YSU	S. Gibson	6	171	28.5	2	57			
9/3	Missouri	D. Shorts	8	131	16.4	0	29			
300-1	ARD PASSER	S								
Date	Opponent		Comp.	Att.	Yards	TD	Long			
9/15	ΤŤÙ	S. Howard	21	31	318	1	53			
9/10	YSU	S. Howard	20	33	389	5	57			
9/24	BYU	S. Howard	31	40	332	1	51			
10+ T	10+ TACKLES									
Date	Opponent	Player	Solo	Assi	st To	tal 1	FL Sacks			
9/10	YŚŪ	R. Douglas	9	2	11	1 0	.5/0 0			

OPPONENT	
<i>100-yard</i>	RUSHERS

Date	Opponent	Player	Att.	Yards	Avg.	TD	Long
10/22	TCU	K. Hicks	15	103	6.9	0	18
9/24	BYU	J. Williams	24	169	7.0	2	56
9/24	BYU	T. Hill	13	101	7.8	0	27

#### 100-YARD RECEIVERS

Date	Opponent	Player	Rec.	Yards	Avg.	TD	Long
10/29	Okla. State	J. Washington	6	117	19.5	0	33
9/15	Texas Tech	J. Giles	8	136	17.0	2	44
9/3	Missouri	J. Moore	8	104	13.0	0	42
9/3	Missouri	C. Black	6	102	17.0	1	26

#### 300-YARD PASSERS

Date	Opponent	Player	Comp.	Att.	Yards	TD	Long
10/15	Texas Tech	P. Mahomes	28	44	305	1	44

#### 10+ TACKLES

Opponent	Player	Solo	Assist	Total	TFL	Sacks
Okla. State	C. Whitener	8	5	13	1/4	1/4
TCU	T. Howard	10	1	11	0	0
Texas Tech	J. Johnson	8	2	10	0	0
Kansas St.	E. Lee	12	2	14	1/2	1/2
BYU	F. Warner	9	5	14	0.5/1	0
YSU	J. Smith	10	2	12	0	0
Missouri	M. Scherer	10	0	10	1/1	0
	Okla. State TCU Texas Tech Kansas St. BYU YSU	Okla. State TCU Texas Tech Kansas St. BYU YSU C. Whitener T. Howard J. Johnson E. Lee F. Warner J. Smith	Okla. State         C. Whitener         8           TCU         T. Howard         10           Texas Tech         J. Johnson         8           Kansas St.         E. Lee         12           BYU         F. Warner         9           YSU         J. Smith         10	Okla. State         C. Whitener         8         5           TCU         T. Howard         10         1           Texas Tech         J. Johnson         8         2           Kansas St.         E. Lee         12         2           BYU         F. Warner         9         5           YSU         J. Smith         10         2	Okla. State       C. Whitener       8       5       13         TCU       T. Howard       10       1       11         Texas Tech       J. Johnson       8       2       10         Kansas St.       E. Lee       12       2       14         BYU       F. Warner       9       5       14         YSU       J. Smith       10       2       12	Okla. State       C. Whitener       8       5       13       1/4         TCU       T. Howard       10       1       11       0         Texas Tech       J. Johnson       8       2       10       0         Kansas St.       E. Lee       12       2       14       1/2         BYU       F. Warner       9       5       14       0.5/1         YSU       J. Smith       10       2       12       0

#### SPECIAL TEAMS TACKLES

Player	Total	UA/A	KO	Р	MO	YSU	BYU	KS	TT	TCU	OSU	KU	TX	OK	ISU	BU
Marvin Gross	6	4/2	5	1	0	1/1	0	1/0	0	2/1	0	0	0	0	0	0
Shane Commodore	4	2/2	4	0	0	0/1	1/0	0	0	1/1	0	0	0	0	0	0
David Long	4	3/1	3	1	1/0	0	0/1	0	1/0	1/0	0	0	0	0	0	0
Nana Kyeremeh	3	3/0	1	2	1/0	1/0	0	1/0	0	0	0	0	0	0	0	0
Khairi Sharif	3	3/0	2	1	1/0	1/0	0	0	0	0	1/0	0	0	0	0	0
Elijah Battle	2	2/0	2	0	0	0	0	1/0	0	1/0	0	0	0	0	0	0
Rasul Douglas	2	1/1	2	0	0	0	0/1	0	0	1/0	0	0	0	0	0	0
Maurice Fleming	2	2/0	2	0	0	0	0	0	0	0	2/0	0	0	0	0	0
Jovanni Stewart	2	2/0	2	0	0	0	2/0	0	0	0	0	0	0	0	0	0
Elijah Wellman	2	1/1	0	2	0	1/0	0/1	0	0	0	0	0	0	0	0	0
Toyous Avery	1	1/0	0	1	1/0	0	0	0	0	0	0	0	0	0	0	0
Antonio Crawford	1	1/0	1	0	0	0	0	0	1/0	0	0	0	0	0	0	0
Shelton Gibson	1	1/0	1	0	0	1/0	0	0	0	0	0	0	0	0	0	0
Gary Jennings	1	1/0	1	0	0	0	0	0	1/0	0	0	0	0	0	0	0
Kennedy McKoy	1	0/1	0	1	0	0	0/1	0	0	0	0	0	0	0	0	0
Nick Meadows	1	1/0	0	1	0	0	0	0	1/0	0	0	0	0	0	0	0
Mike Molina	1	1/0	1	0	0	0	0	1/0	0	0	0	0	0	0	0	0





#### GAME 1: WEST VIRGINIA 26, MISSOURI 11

MORGANTOWN, W.Va. (Sept. 3, 2016) - West Virginia opened the 2016 season with a solid 26-11 victory the SEC's Missouri, in front of 60,125 fans at Milan Puskar Stadium.

A beautiful Labor Day Saturday, with an 81 degree temperature, provided the setting for the start of the 125th year of West Virginia football. Festivities for the day included the retirement of Bruce Bosley's No. 77, recognition of WVU's five Olympic medalists from the 2016 Rio games, including Gold medalist Ginny Thrasher and the wearing of a special helmet logo celebrating the 125th year.

The Mountaineers wasted little time in setting the tone for the game and sending the home folks away happy. Racking up 10 first-guarter points and the game's first 13 points, West Virginia grabbed the lead and never reliniqushed it.

At the 5:41 mark of the first quarter, redshirt junior Mike Molina kicked the first field goal of his career, a 19-yarder that started the scoring for the season, giving WVU a 3-0 lead.

Before the end of the quarter, senior tailback Rushel Shell III finished off a nine-play 88-yard drive with a 23-yard run, giving WVU its first touchdown of 2016 and a 10-0 advantage.

In the second quarter, Molina added his second field goal, this time from 26 yards, to give West Virginia a 13-0 cushion. Missouri did strike before the half ended as Tucker McCann's 24-yard field goal finished off a nine-play, 68-yard drive and provided the Tigers their first points of the season.

Leading 13-3 at the half, West Virginia started the third quarter strong and essentially put the game away by outscoring the Tigers 10-0 in the

The opening possession of the third quarter saw the Mountaineers turn in an eight-play, 70-yard scoring drive, which was finished off by tailback Justin Crawford's first career touchdown from onevard away

Later in the quarter, Molina was good on his third field goal, as his 21-yarder ended a 67-yard drive and upped West Virginia's advantage to 23-3 heading into the fourth.

Missouri outscored the Mountaineers in the fourth quarter by scoring eight points in the game's final two minutes, but it was far too little and too

Molina struck for the fourth time at the 7:26 mark with his longest field goal, 33 yards, to up the WVU margin to 26-3. The Tigers scored their first touchdown of 2016 with 1:49 left, as quarterback Drew Lock found receiver Chris Black for an eight-yard scoring toss. Lock then connected with receiver J'Mon Moore for the two-point conversion to end the scoring at 26-11 in favor of the Mountaineers

WVU's Skyler Howard finished with 253 yards passing, while Crawford made the most of his debut with 101 yards rushing and one score, averaging 4.8 yards per carry. Shell added 90

yards rushing and one touchdown, giving the Mountaineers a strong one-two combination in the

Receiver Daikiel Shorts turned in the first 100-yard receiving game of his career, and was Howard's favorite target with eight receptions for 131 yards with a long catch of 29 yards.

The Mountaineer defense received eight tackles each from Antonio Crawford and Justin Arndt to pace the unit.

Lock totalled 280 yards passing for Missouri and the Tigers had two 100-yard receivers. Moore caught eight passes for 104 yards, while Black added 102 yards on six receptions. Leading the Tiger defense was Michael Scherer with 10 stops.

Final numbers showed West Virginia with 241 yards rushing and 253 passing to total 494 yards of offense. Missouri turned in 180 yards on the ground to go along with 282 passing for 462 yards of offense.

Seven Mountaineers earned their first career start in the game and a whopping 21 players saw action for the first time in a West Virginia Uniform.

The win broke a five-game losing streak for the Mountaineers against SEC teams and now puts them at 6-5 in their last 11 games versus the conference. West Virginia is now 25-25-1 all-time against the SEC.

The victory also evened WVU's all-time series record against Missouri at 3-3, and marked the 13th straight year that the Mountaineers have won their home opener at Milan Puskar Stadium. Head coach Dana Holgorsen has won six of those 13 straight and now stands at 6-0 all-time in home openers.

## **SCORING AND STATISTICAL SUMMARY**

	1	2	3	4	Total
Missouri	0	3	0	8	11
West Virginia	10	3	10	3	26

WVU - Mike Molina 19 FG 1st

WVU - Rushel Shell 23 rush (Molina kick)

2nd WVU - Molina 26 FG

MO - Tucker McCann 24 FG

WVU - Justin Crawford 1 rush (Molina kick) 3rd

WVU - Molina 21 FG 4th

WVU - Molina 33 FG

MO - Chris Black 8 pass from Drew Lock (J'Mon Moore pass from Lock)

	MO	WVU
First Downs	26	24
Rushes/Yards	47/180	48/241
Passing Yardage	282	253
Passes	24/53/0	23/37/2
Punts	8/314/38.4	5/227/45.4
Fumbles/Lost	1/1	1/1
Return Yardage	65	71
Penalties/Yards	6/51	4/45
Time of Possession	25:47	34:13

WVU RUSHING: J. Crawford 21-101, Shell III 16-90; WVU PASSING: Howard 23-35-1-253; WVU RECEIVING: Shorts Jr. 8-131; WVU TACKLES (TFL/QS): A. Crawford 10 (1/0); Arndt 8, (2/1); White 7 (1/0); WVU INTERCEPTIONS: None

MO RUSHING: Ross 18-67; Zanders 7-47; MO PASSING: Lock 23-51-0-280; MO RECEIVING: Moore 8-104, Black 6-102; MO TACKLES (TFL/QS): Scherer 10 (1/0), Newsom 8, Sherrils 7 (1/0); MO INTERCEPTIONS: Sherrils,

#HailWV

Attendance - 60,125











GAME 2: WEST VIRGINIA 38, YOUNGSTOWN STATE 21

MORGANTOWN, W.Va. (Sept. 10, 2016) - West Virginia used five touchdown passes, including three of more than 50 yards to defeat Youngstown State, 38-21, at Milan Puskar Stadium.

Quarterback Skyler Howard threw all five touchdown passes, which tied his career-best, and his 389 yards passing were the second-best of his career. He finished the day with 20 completions and added 50 yards rushing.

Youngstown State played the Mountaineers to a draw in the first half. However, the 91 degree temperatures for the day could have taken a toll on the Penguins as the Mountaineers depth dominated YSU to the tune of 24-7 in the second half.

West Virginia struck first with 3:16 left in the first quarter on a 53-yard pass play from Howard to Ka'Raun White to end an 80-yard drive.

Youngstown State came back to score the next 14 points to take a 14-7 lead at the 10:13 mark of the second quarter.

The Penguins' first score came early in the second quarter on a one-yard run by Martin Ruiz, capping a 72-yard drive.

YSU took the lead on a Ricky Davis 74-yard touchdown pass to Alvin Bailey that finished off an 80-yard drive in just three plays.

The Youngstown State game plan was working at this point with a methodical approach and ball-control offense to keep the ball away from the Mountaineers.

To counter, West Virginia had to strike when it had its chances and the big play worked on this day for the home team.

A 54-yard touchdown pass from Howard to Shelton Gibson took care of the deficit with 3:15 left in the half

The Mountaineers had a chance to take the lead into the locker room, but a last-second missed field goal by Mike Molina kept the gamed knotted at 14.

Third-quarter action saw the Mountaineers rack up 17 points to take a 31-14 advantage. West Virginia's first possession in the quarter provided a nine-play, 86-yard drive and ended on a Howard 11-yard pass to Daikiel Shorts Jr.

Leading 21-14, West Virginia scored on its next two possessions as Molina made good on a 32-yard field goal. That scoring drive covered 65 yards, and the Mountaineers were starting to tally big numbers on the offensive side of the ball as

their depth continued to wear down the Penguins in the scorching heat.

Taking advantage of their scoring chances, WVU's last touchdown of the third was a 57-yard touchdown pass from Howard to Gibson as the duo connected on their second score in the game.

YSU's backup quarterback, Trent Hosick, entered the game in the fourth quarter and engineered a nine-play drive that ended on his 15-yard scoring run, cutting WVU's lead to 31-21 with 8:44 left to play.

The Mountaineers added a score with 3:18 left to play, when Howard went to the air one more time and found true freshman tailback Kennedy McKoy for a 21-yard reception, the first TD of McKoy's WVII career

Aside from Howard's numbers, tailback Rushel Shell III was strong with 84 yards rushing and a 5.2 average. Gibson turned in a career day with 171 yards receiving, followed by Shorts with 93 and White with 88 receiving yards. Defensive back Rasul Douglas led the defensive effort with 11 tackles, while Al-Rasheed Benton pulled in the first interception of his career.

For Youngstown State, Davis finished with 189 yards passing, and his top target was Bailey with three catches for 92 yards. Davis also led the Penguins in rushing with 62 yards and a 4.8 yards per carry average. Jameel Smith led the Youngstown State defense with 12 stops.

Final numbers showed West Virginia with 235 yards rushing and 389 passing to total 624 yards of total offense. Youngstown State's final numbers came in at 185 yards on the ground and 220 passing for 405 total yards.

The victory gave West Virginia a 2-0 record all-time against Youngstown State and upped the Mountaineers' record to 17-0 all-time against FCS teams and 6-0 vs. the FCS under head coach Dana Holgorsen.

## **SCORING AND STATISTICAL SUMMARY**

	gstown State Virginia	1 0 7	2 14 7	3 0 17	4 7 7	Total 21 38
1st 2nd	WVU - Ka'Raur YSU - Martin R			*	d (Mike Mo	lina kick)

YSU - Alvin Bailey 74 pass from Ricky Davis (Kennedy kick) WVU - Shelton Gibson 54 pass from Howard (Molina kick)

3rd WVU - Daikiel Shorts 11 pass from Howard (Molina kick)) WVU - Molina 32 FG

WVU - Gibson 57 pass from Howard (Molina kick)

4th

YSU - Trent Hosick 15 rush (Kennedy kick) WVU - Kennedy McCoy 21 pass from Howard (Molina kick)

	YSU	WVU
First Downs	21	30
Rushes/Yards	41/185	46/235
Passing Yardage	220	389
Passes	15/32/1	20/33/1
Punts	8/356/44.5	4/197/49.2
Fumbles/Lost	1/0	0/0
Return Yardage	130	68
Penalties/Yards	5/64	6/49
Time of Possession	31:49	28:11

WVU RUSHING: Shell 16-84, Howard 8-50, Crawford 12-40; WVU PASSING: Howard 20-33-1-389; WVU RECEIVING: Gibson 6-171, Short 6-93, White 5-88; WVU TACKLES (TFL/QS): Douglas 11 (1/0), Benton 7, Harper 6; WVU INTERCEPTIONS: Benton.

YSU RUSHING: Davis 13-62, Ruiz 11-48, McCaster 12-41, Hosick 4-37; YSU PASSING: Davis 11-26-0-189; YSU RECEIVING: Bailey 3-92; YSU TACKLES (TFL/QS): Smith 12, Alexander 7, Dellovade 7; YSU INTERCEPTIONS: Thompson.

Attendance - 56,261





#### GAME 3: WEST VIRGINIA 35, BYU 32

LANDOVER, Md. (Sept. 24, 2016) - West Virginia and Brigham Young squared off in a neutral site game at the home of the Washington Redskins, and the Mountaineers came out a 35-32 winner at FedExField in Landover, Maryland.

The game did not disappoint in terms of excitement and big plays and came down to the final minute, as West Virginia turned in two big defensive plays in the fourth quarter to earn the victory.

With WVU leading, 35-32, Jeremy Tyler's interception with 4:15 left ended one Cougar threat. lowa transfer Maurice Fleming's interception at the two-yard line in the final minute ended the last BYU chance and sealed the victory for the Mountaineers

To get the game started, West Virginia used a 5:38 drive to march 88 yards on 13 plays for a 7-0 lead, when tailback Rushel Shell III rushed in from six-yards away. The big play in the drive was a 35-yard pass play from quarterback Skyler Howard to junior receiver Shelton Gibson.

BYU answered on its first possession with a 6:33 drive that lasted 12 plays and covered 78 yards. The Cougars tied the game on a 25-yard pass from Taysom Hill to Mitch Juergens.

Only 2:44 remained in the opening quarter and each team only had the ball once, as long sustained drives consumed much of the quarter.

The Cougars grabbed their only lead of the game with 14:17 left in the half with a Rhett Almond 22-yard field goal. A 56-yard run by tailback Jamaal Williams set up the score.

West Virginia regained the lead for good as Shell's second touchdown in the game came at the 9:50 mark of the first half, when he powered in from the two-yard line to end an 86-yard drive.

Leading 14-10, WVU cornerback Rasul Douglas made Hill pay for an errant pass, returning the interception 54 yards for West Virginia's third score of the game with 2:23 left before halftime.

Brigham Young quickly moved the ball 43 yards and ended the half on Almond's 25-yard field goal to put its deficit at 21-13 heading into the locker room.

Much like West Virginia started the game with a long scoring drive, Brigham Young did the same to start the second half. A 4:08 drive ended with a seven-yard touchdown run by Williams to tighten the game at. 21-19, early in the third.

However, there was no panic on the West

Virginia sideline, and after the defense forced a BYU fumble, the Mountaineers stretched their lead to 28-19 on Howard's five-yard scoring run with 2:28 left in the third quarter.

West Virginia's offense went back to work in the fourth quarter and turned in an impressive 99-yard drive highlighted by a 32-yard connection from Howard to Gibson. A nine-yard scoring reception by receiver Daikiel Shorts Jr. gave the Mountaineers what seemed to be a comfortable 35-19 lead with 11:20 left in the game.

But Brigham Young would not go away, which set up late game excitement on the neutral field. Hill brought the Cougars back to within 10, 35-

25, at the 9:09 mark, as he engineered a 67-yard drive that ended with a three-yard touchdown run by Williams.

After a West Virginia punt, Hill again had the Cougars on the move with a nine-play, 72 yard drive that ended with an 18-yard touchdown pass to Moroni Laulu-Pututau.

Only 4:15 was left, but WVU could not run out the clock, giving the ball back to BYU. Tyler's interception ended one Cougar drive, but when the Mountaineers fumbled on the BYU four-yard line with 2:36 left, the Cougars had one last chance. Needing only a field goal to tie, BYU moved the ball to the West Virginia 28-yard line, but Fleming's interception of Hill ended BYU's final threat.

West Virginia got big numbers from Gibson with 144 yards receiving, while Howard finished with 332 yards passing. The defensive effort came up with three total interceptions of Hill and was paced by Kyzir White with nine tackles.

Williams was an outstanding rusher for the Cougars as he finished with 169 yards (128 in the first half) and two scores. Not only did Hill pass for 241 yards, but he turned in another 101 yards rushing to join Williams in leading the BYU offense. Fred Warner collected 14 tackles for the Cougar defense.

Final numbers showed West Virginia with 149 yards on the ground and 332 through the air to total 481 yards of total offense. Brigham Young finished with 280 yards rushing and 241 passing for 521 total yards.

The Mountaineers won the turnover battle by a 4-2 count. The big play extended scoring drives of 99, 88, 86 and 59 yards, along with a 54-yard interception return. All those factors added up to improve West Virginia's record to 3-0 on the season and 1-0 all-time vs. BYU.

## **SCORING AND STATISTICAL SUMMARY**

BYU	N.C. and also	7	6	6	13	32
vvest	Virginia	/	14	/	/	35
1st	WVU - Rushel She					
	BYU - Mitch Juerge	ens 25 p	pass from Tay	ysom Hill (F	Rhett Almond	l kick)
2nd	BYU - Almond 22 F	G				
	WVU - Shell 2 rush	(Molina	a kick)			
	WVU - Rasul Doug	las 54 i	nterception r	eturn (Molii	na kick)	
	BYU - Almond 25 F	G				
3rd	BYU - Jamaal Willia	ams 7 r	ush (Hill pas:	s failed)		
	WVU - Skyler Howa	ard 5 ru	shn (Molina	kick)		
4th	WVU - Daikiel Sho	ts Jr. 9	pass from H	oward (Mol	lina kick)	

BYU - Williams	3 rush (Juergens pass failed)
BYU - Moroni L	aulu-Pututau 18 pass from Hill (Almond kick)

	BYU	WVU
First Downs	27	26
Rushes/Yards	40/280	35/149
Passing Yardage	241	332
Passes	23/36/3	31/40/1
Punts	2/70/35.0	3/123/41.0
Fumbles/Lost	2/1	1/1
Return Yardage	141	175
Penalties/Yards	8/51	4/38
Time of Possession	30:44	29:16

WVU RUSHING: Crawford 9-86, Shell 11-35, Howard 11-27; WVU PASSING: Howard 31-40-1-332; WVU RECEIVING: Gibson 4-144, Durante 6-32, White 4-39; WVU TACKLES (TFL/QS): White 9 (1/0), Harper 8, Shuler 8; WVU INTERCEPTIONS: Douglas, Fleming, Tyler.

BYU RUSHING: Williams 24-169, Hill 13-101; BYU PASSING: Hill 23-35-3-241; BYU RECEIVING: Kurtz 6-78, Juergens 5-50, Pearson 4-55; BYU TACKLES (TFL/QS): Warner 15 (1/0), Nacua 6; BYU INTERCEPTIONS: Pau'u.

Attendance - 38,207

(a) wiviountain





#### GAME 4: WEST VIRGINIA 17, KANSAS STATE 16

MORGANTOWN, W.Va. (Oct. 1, 2016) - West Virginia was looking for its first Big 12 victory over Kansas State in four tries and finally broke through in the fifth effort with a 17-16 win over the Wildcats in front of 61,701 on Homecoming at Milan Puskar Stadium.

While the offense struggled in the first half, the West Virginia defense kept the Mountaineers in the game by holding Kansas State to three field goals on key possessions and keeping the Wildcats out of the end zone.

Kansas State's chance for the road win ended with 2:03 remaining, when Matthew McCrane missed a 43-yard field goal, enabling the Mountaineers to run out the clock.

After being shut out in the first half for the first time since 2013 and first time at home since 2005, the Mountaineers used a spark in the running game from Justin Crawford, who delivered several key runs. The passing attack was aided by clutch catches from junior receiver Shelton Gibson to keep drives alive and move the chains in big chunks of vards.

The Mountaineers had the first crack at scoring, but senior kicker Josh Lambert missed on 30-yard field goal attempt to end an early drive. The fourth game of the season marked the return of the former Lou Groza Award finalist after being suspended for the first three games of the season.

After Lambert's miss, Kansas State came up with the game's first turnover when WVU quarterback Skyler Howard's pass to receiver Ka'Raun White was bobbled and intercepted by KSU's Elijah Lee.

The Wildcats made the Mountaineers pay for the turnover with a seven-play, 48-yard drive that ended with a two-yard scoring run by quarterback Jesse Ertz.

Kansas State extended its lead to 10-0 at the 12:04 mark of the second quarter, when McCrane converted a 37-yard field goal attempt. The scoring drive covered nine plays and 46 yards.

West Virginia could not muster any scoring chances in the second quarter and fell behind 13-0 at the half when McCrane converted on a 31-yard field goal with 1:06 remaining. Ertz completed a pass of 37 yards and tailback Dalvin Warmack had a big 18-yard rush in the drive to set up the score.

Once again, the Mountaineer defense was able to keep the Wildcats out of the end zone on the 11-play scoring drive, which consumed more than

5:00 in the quarter. Trailing only 13-0 at the half was a plus for West Virginia, which was outgained 178-174, in total yards at the halfway point.

West Virginia got the ball first in the second half, and needed to put some points on the board. The offense delivered with a 55-yard drive and a 37-yard field goal by Lambert. Howard hit receiver Daikiel Shorts Jr. for a 31-yard pass play to move the chains on third down and keep the drive alive.

After Lambert's field goal, Kansas State struck again with a 58-yard kickoff return by Byron Pringle setting the Wildcat offense up in good field position. Ertz took care of the rest as he rushed for 25 of the 37 yards in the nine-play drive, leading to a 22-yard field goal by McCrane for a 16-3 Wildcat

advantage. However, once again, the Mountaineer defense kept KSU out of the end zone, which would be crucial heading into the final stanza.

Fourth quarter action belonged to West Virginia as the Mountaineers used two scoring drives and a big defensive stand to finally break through and defeat Kansas State.

The Mountaineers scored their first touchdown of the game with 13:41 left to play on Crawford's one-yard run. The score was set up by Howard's 52-yard completion to Gibson.

With Kansas State leading 16-10, the Mountaineer defense continued to keep the game close, coming up with an interceptions and a three-andout on the Wildcats' next two drives.

With the sellout crowd back in the game, Howard started the winning drive with 8:18 left to play. Nine snaps later, he found Jovon Durante for a seven-yard scoring toss to give the Mountaineers their first lead

Howard finished with 298 yards passing, Crawford added 104 rushing and Gibson 104 yards receiving to lead the WVU offense. Jarrod Harper paced thre defense with eight tackles.

KSU got 166 yards passing from Ertz followed by 61 receiving from Pringle and 53 from tailback Charles Jones. The Wildcat defense was led by Elijah Lee with eight tackles, one sack and one interception. McCrane hit his first three field goals, but could not convert on attempt number four.

Final totals showed West Virginia with 124 yards rushing and 298 passing to total 422 yards of offense. Kansas State finished with 120 yards on the ground and 166 through the air for 286 total yards.

West Virginia improved to 4-0 and won its Big 12 Conference opener for the first time since 2012. The victory broke an overall five-game losing streak to Kansas State.

## **SCORING AND STATISTICAL SUMMARY**

	1	2	3	4	Total
Kansas State	7	6	3	0	16
West Virginia	0	0	3	14	17

1st KSU - Jesse Ertz 2 rush (Matthew McCrane kick)

2nd KSU - McCrane 37 FG KSU - McCrane 31 FG

3rd WVU - Josh Lambert 37 FG KSU - McCrane 22 FG

4th WVU - Justin Crawford 1 rush (Mike Molina kick)

WVU - Jovon Durante 7 pass from Skyler Howard (Molina kick)

	KSU	WVU
First Downs	17	21
Rushes/Yards	42/120	35/124
Passing Yardage	166	298
Passes	10/30/1	24/41/1
Punts	5/207/41.4	4/160/40.0
Fumbles/Lost	1/0	1/1
Return Yardage	101	60
Penalties/Yards	6/25	6/60
Time of Possession	33:42	26:18

WVU RUSHING: Crawford 18-104, Shell 8-35; WVU PASSING: Howard 24-41-1-298; WVU RECEIVING: Durante 7-67, Shorts 5-72, Gibson 3-104; WVU TACKLES (TFL/QS): Harper 8, White 8 (1/1), Tyler 8 (1/0), Benton 6; WVU INTERCEPTIONS: Douglas

KSU RUSHING: Jones 16-53, Warmack 8-35; KSU PASSING: Ertz 10-30-1-166; KSU RECEIVING: Pringle 4-61, Heath 2-35;

KSU TACKLES (TFL/QS): Lee 14 (1/1), Barnette 8; KSU INTERCEPTIONS: Lee.

Attendance - 61,701





#### GAME 5: NO. 20/18 WEST VIRGINIA 48, TEXAS TECH 17

**LUBBOCK**, **TEXAS**. (Oct. 15, 2016) - West Virginia gained an important Big 12 road victory with a dominating 48-17 victory over Texas Tech at Jones AT&T Stadium.

Texas Tech entered the Big 12 matchup as the No. 1 passing team in the nation and No. 2 in total offense and scoring, but that was before the Red Raiders met West Virginia defensive coordinator Tony Gibson and his 3-3-5 defense.

The Mountaineer defense dominated the Red Raider offense, holding it to a season low in points, breaking its 50-point home scoring streak and limiting the Texas Tech rushing attack to just 34 yards.

Meanwhile, the Mountaineer offense clicked on many cylinders with a 100-yard receiver and rusher, the highest scoring output of the season and outgaining the Red Raiders by 271 yards.

Pregame hype predicted a high-scoring shootout between the two teams and first-quarter action did not do anything to dispel the thinking.

West Virginia got on the board at the 9:30 mark of the first quarter on tailback Justin Crawford's 10-yard run, ending an impressive 91-yard drive. A 53-yard pass from quarterback Skyler Howard to receiver Daikiel Shorts Jr. proved to be the big play in the drive.

After a missed WVU field goal, Texas Tech took advantage of the field position to complete a 74-yard scoring drive, highlighted by a 44-yard touchdown pass from quarterback Patrick Mahomes to receiver Jonathan Giles. The scoring play tied the game at 7-7 with 1:51 left in the quarter.

However, West Virginia was left with enough time to take a 10-7 lead after one quarter on a 34-yard field goal by kicker Mike Molina. A 51-yard pass play from Howard to Jovon Durante changed the field position and put the Mountaineers in field goal range.

After the Texas Tech touchdown, the West Virginia defense started to assert itself on the nation's No. 1 passing team. The Mountaineers held the Red Raiders to just three points on their next six possessions and 51 plays before a late fourth-quarter touchdown by Tech.

While the Mountaineer defense was putting the clamps on the Red Raiders, the offense kept clicking. Fourteen more points in the second quarter gave West Virginia a 24-7 halftime lead.

Crawford turned in his second touchdown on a five-yard pass play with Howard. Once again a big 47-yard pass play from Howard to Gary Jennings

set up the score, which completed an 89-yard drive.

Then Howard got in on the scoring action just over two minutes later with an eight-yard run. Howard's 20-yard run and his 27-yard completion to Shorts were the big plays.

Texas Tech took the opening possession of the third quarter and came away with a 42-yard field goal by Clayton Hatfield to pull the Red Raiders within 14 points at 24-10.

However, the Mountaineers went on to score 17 straight points to put the game away.

Before the third quarter ended, Molina added a 22-yard field goal, before Howard engineered an eight-play, 83-yard drive early in the fourth and capped it off with a one-yard run for his second score of the afternoon. Freshman running back Kennedy McKoy provided the rushing spark in the second half, coming up with 56 yards on the ground in the drive

The Mountaineers took advantage of a bad Tech snap on a punt to gain good field position, setting up a 14-yard touchdown run by Rushel Shell III.

The Red Raiders added a fourth quarter score, when backup quarterback Nic Shimonek hit Giles for a 16-yard touchdown reception.

In an effort to run out the fourth quarter clock, the Mountaineers turned in a 75-yard fourth quarter drive, which saw Shell add his second touchdown in the game. Between Shell and McKoy, WVU rushed the ball 10-straight times en-route to the end zone.

Howard turned in more than 400 yards of total offense with 318 yards passing and 89 yards rushing. Shorts reached 100 yards receiving on just three catches, while Shell finished with 104 yards rushing, just ahead of McKoy's 99 rushing yards.

Defensively, five Mountaineers turned in five tackles each, and the unit accumulated four sacks, eight tackles for a loss of 60 yards and one interception

For Texas Tech, Mahomes finished with 305 yards passing, while Giles hauled in 136 yards receiving. The Red Raider defense was led by Jah'Shawn Johnson with 10 tackles.

Final totals showed West Virginia with 332 yards rushing and 318 passing for a balanced 650 yards of total offense. Texas Tech finished with 34 yards on the ground and 345 through the air for a final total of 379 yard of offense.

The win gave West Virginia its third straight victory over Texas Tech and raised its season record to 5-0 overall and 2-0 in Big 12 play. The Red Raiders fell to 3-3 overall and 1-2 in league play. Overall, the Mountaineers now lead the all-time series against the Red Raiders by a 4-2 count.

## **SCORING AND STATISTICAL SUMMARY**

		1	2	3	4	Total
West	Virginia	10	14	3	21	48
Texas	s Tech	7	0	3	7	17
1st	WVU - Justin	Crawford 10 r	ush (Mike I	Molina kick)		

TTU - Jonathan Giles 44 pass from Patrick Mahomes (Clayton Hatfield kick) WVU - Molina 34 FG

2nd WVU - Crawford 5 pass from Skyler Howard (Molina kick)

WVU - Howard 8 rush 3rd TTU - Hatfield 42 FG

WVU - Molina 22 FG

WVU - Howard 1 rush (Molina kick) WVU - Rushel Shell III 14 rush (Molina kick)

TTU - Giles 16 pass from Nic Shimonek (Hatfield kick)

WVU - Shell III 3 rush (Molina kick)

WVU First Downs 28 27/34 Rushes/Yards 46/332 Passing Yardage 318 345 32/50/1 Passes 21/31/0 Punts 1/45/45.0 4/146/36.5 Fumbles/Lost 0/0 1/0 Return Yardage 29 92 9/95 Penalties/Yards 10/103 Time of Possession 29:38 30.22

WVU RUSHING: Shell 21-104, McKoy 4-99, Howard 12-89; WVU PASSING: Howard 21-31-0-318; WVU RECEIV-ING: Shorts 3-100, White 7-67, Durante 4-83; WVU TACKLES (TFL/QS): White 5, Tyler 5, Benton 5, Long 5 (1/0), Amdt 5: WVU INTERCEPTIONS: Walters.

TTU RUSHING: Ward 6-27, Felton 5-18; TTU PASSING: Mahomes 28-44-1-305; TTU RECEIVING: Giles 8-136, Sadler 4-93;

#HailWV

TTU TACKLES (TFL/QS): Johnson 10, Brooks 7 (1/0); TTU INTERCEPTIONS: None.

Attendance - 54,111











GAME NO. 6: NO. 12/13 WEST VIRGINIA 34, TCU 10

MORGANTOWN, W.Va. (Oct. 22, 2016) - West Virginia used four touchdown passes from Skyler Howard and another great defensive effort to defeat TCU, 34-10, in front of 61,780 fans at Milan Puskar Stadium.

The game was West Virginia's most complete of the season. Howard completed 70 percent of his passes and threw touchdown passes of 10, 22, 11 and 16 yards in leading the Mountaineer offense. The WVU special teams forced two fumbles, with one leading to a touchdown, while the defense held the Horned Frogs scoreless in the second half and well below their more than 40-point scoring average.

On the game's opening kickoff, Marvin Gross Jr. forced a fumble by TCU's Deante Gray, which was recovered by Nana Kyeremeh to start the momentum and put the home crowd into a frenzy.

Starting at the TCU 17-yard line, it took only three plays for Howard to find receiver Daikiel Shorts Jr. for a 10-yard scoring strike.

The fumble and subsequent touchdown were important, because West Virginia won the coin toss and elected to defer to the second half. With the Mountaineers getting the ball to start the third quarter, along with forcing a fumble on the opening kickoff, it basically took a drive and scoring chance away from the Horned Frogs and they never recovered.

A Rasul Douglas interception on TCU's actual first possession again put the Horned Frogs in a hole. West Virginia added to its lead at the 9:37 mark of the first quarter when Howard connected with Shelton Gibson for a 22-yard touchdown pass.

TCU cut into the West Virginia lead before the quarter ended on a Brandon Hatfield 30-yard field goal, ending a 62-yard drive in 11 plays.

The Horned Frogs again were on the march early in the second quarter and completed a 76-yard drive on Jaelan Austin's 11-yard reception from quarterback Kenny Hill to pull within four at 14-10.

But that's as close as the Horned Frogs would get to overcoming the fumble on the opening kick-off. The Mountaineer defense took over from there and blanked the high-powered TCU offense the rest of the way.

West Virginia extended its lead in the second quarter to 21-10 and that's where it stayed going into the locker room after Gary Jennings hauled in an 11-yard pass from Howard for the score, ending a 67-yard drive.

Just as the fumble on the opening kickoff

eliminated a scoring opportunity for the Horned Frogs, the Mountaineers made the most of their first possession of the second half. By controlling the clock for 7:36, the Mountaineers kept the Horned Frog offense off the field and added a 38-yard Mike Molina field goal for a 24-10 advantage.

The scoring drive took 15 plays and saw the Mountaineers convert on three third-down opportunities to open up the 14-point cushion.

West Virginia found the end zone for the fourth and final time with 1:02 left in the third quarter. Howard's fourth TD stike was a 16-yard completion to Ka'Raun White, putting the finishing touches on an 11-play drive.

The Mountaineers added a Molina 26-yard field

goal in the fourth quarter to close the scoring. Molina's field goal ended a 5:51, 10-play drive giving West Virginia three drives of more than five minutes long. WVU's three scroring drives in the second half timed out at 7:36, 5:17 and 5:51 and eliminated any chance of a TCU comeback.

Aside from Howard's numbers, tailback Rushel Shell III was a workhorse for the Mountaineers, turning in his second straight 100-yard performance. Shell's numbers showed 24 carries for 117 yards with a long run of 28 yards and a 4.9 yards per carry average. He also turned in two catches for 35 yards with a long reception of 28.

Shorts topped the West Virginia receivers with four catches for 74 yards and one score as Howard completed passes to six different receivers in the game. West Virginia's defense was led by linebackers Justin Arndt and Al-Rasheed Benton with six tackles each

The TCU offense was paced by running back Kyle Hicks with 103 yards on 15 carries. Hill passed for 148 yards, with his favorite target being Daniel Walsh with four receptions. The TCU defense was led by Travin Howard with 11 tackles, while the unit as a whole collected five sacks and 10 tackles for loss.

Final numbers showed West Virginia with 158 yards rushing and 231 passing to total 389 yards of offense. TCU came in at 152 yards on the ground and 148 through the air for 300 yards of total offense.

West Virginia's edge in time of possession came into play with the Mountaineers holding a commanding 33:40 to 26:20 edge, which basically kept Howard and the Mountaineer offense on the field and Hill and the Horned Frog attack off the field.

The win raised the West Virginia record to 6-0 overall and 3-0 in the Big 12. It marked the first time the Mountaineers have started the season 6-0 since 2006.

## SCORING AND STATISTICAL SUMMARY

		1	2	3	4	Total			
TCU		3	7	Ō	Ó	10			
West	Virginia	14	7	10	3	34			
1st	WVU - Daikie	el Shorts 10 pa	ss from Skv	ler Howard	(Mike Moli	na kick)			
WVU - Shelton Gibson 22 pass from Howard (Molina kick) TCU - Brandon Hatfield 30 FG									
2nd	nd TCU - Jaelan Austin 11 pass from Kenny Hill (Hatfield kick) WVU - Gary Jennings 11 pass from Howard (Molina kick)								
3rd	, , ,								
4th									
		TCU	WVU						
First I	Downs	18	25						
Rush	es/Yards	29/152	48/158	3					
D	a a Vanda a a	4.40	004						

	TCU	WVU
First Downs	18	25
Rushes/Yards	29/152	48/158
Passing Yardage	148	231
Passes	18/31/1	16/23/0
Punts	6/239/39.8	5/216/43.2
Fumbles/Lost	2/2	0/0
Return Yardage	113	99
Penalties/Yards	10/67	7/45
Time of Possession	26:20	33:40

WVU RUSHING: Shell 24-117, McKoy 7-38; WVU PASSING: Howard 16-23-0-231; WVU RECEIVING: Shorts 4-74, White 4-42; WVU TACKLES (TFL/QS): Arndt 6, Benton 8, Battle 5; WVU INTERCEPTIONS: Douglas.

TCU RUSHING: Hicks 15-103, Olonilua 2-20; TCU PASSING: Hill 18-31-1-148; TCU RECEIVING: Walsh 4-32, Hicks 3-17, Williams 2-19; TCU TACKLES (TFL/QS): Howard 11, Johnson 7 (1/0); TTU INTERCEPTIONS: None.

Attendance - 61,780

				Overall	Conference		
Date	Opponent		Score	Record	Record	Time	Attend
Sep 3, 2016	MISSOURI	W	26-11	1- 0- 0	0- 0- 0	3:27	60125
Sep 10, 2016	YOUNGSTOWN STATE	W	38-21	2- 0- 0	0- 0- 0	3:38	56261
Sep 24, 2016	vs BYU	W	35-32	3- 0- 0	0- 0- 0	3:23	38207
* Oct. 1, 2016	KANSAS STATE	W	17-16	4- 0- 0	1- 0- 0	3:25	61701
* Oct 15, 2016	at Texas Tech	W	48-17	5- 0- 0	2- 0- 0	3:37	54111
* Oct 22, 2016	5 TCU	W	34-10	6- 0- 0	3- 0- 0	3:23	61780
* Oct 29, 2016	at Oklahoma State		20-37 I	6- 1- 0	3- 1- 0	3:22	59584

<sup>\*</sup> indicates conference game

Opponent	Score	Total	Rush	Pass	Pen	Number-Yards	Comp-Att-Int	Yards	Plays-Yards	Yards	Overs
		/	/	/	/	/	/	/	/	/	/
MISSOURI	26-11	24/26	9/13	13/11	2/2	48-241 / 47-180	23-37- 2 / 24-53- 0	253/282	85-494 / 100-462	71/57	3/1
YOUNGSTOWN STATE	38-21	30/21	11/10	16/10	3/1	46-235 / 41-185	20-33- 1 / 15-32- 1	389/220	79-624 / 73-405	68/130	1/1
BYU	35-32	26/27	7/12	17/14	2/1	35-149 / 40-280	31-40- 1 / 23-36- 3	332/241	75-481 / 76-521	175/157	2/4
KANSAS STATE	17-16	21/17	6/7	15/8	0/2	35-124 / 42-120	24-41- 1 / 10-30- 1	298/166	76-422 / 72-286	52/101	2/1
Texas Tech	48-17	28/21	15/6	12/12	1/3	46-332 / 27-34	21-31- 0 / 32-50- 1	318/345	77-650 / 77-379	29/92	0/1
TCU	34-10	25/18	11/11	12/6	2/1	48-158 / 29-152	16-23- 0 / 18-31- 1	231/148	71-389 / 60-300	99/113	0/3
Oklahoma State	20-37	27/17	12/2	14/13	1/2	41-209 / 31-85	24-39- 2 / 26-36- 0	212/273	80-421 / 67-358	28/148	3/0
Totals	218-144	181/147	71/61	99/74	11/12	299-1448/257-1036	159-244- 7/148-268- 7	2033/1675	543-3481/ 525-2711	522/798	11/11

-----FIRST DOWNS------ ---RUSHING--- -----PASSING------ --TOTAL OFFENSE- Return Turn-

Note: Game totals are displayed in the format TEAM/OPPONENT for each category

#### The Automated ScoreBook West Virginia Overall Team Statistics (as of Oct 30, 2016) All games

Team Statistics	WVU	OPP
SCORING	218	144
Points Per Game	31.1	20.6
Points Off Turnovers	31	27
FIRST DOWNS	181	147
Rushing	71	61
Passing	99	74
Penalty	11	12
RUSHING YARDAGE	1448	1036
Yards gained rushing	1601	1185
Yards lost rushing	153	149
Rushing Attempts	299	257
Average Per Rush	4.8	4.0
Average Per Game	206.9	148.0
TDs Rushing	12	6
PASSING YARDAGE	2033	1675
Comp-Att-Int	159-244-7	148-268-7
Average Per Pass	8.3	6.2
Average Per Catch	12.8	11.3
Average Per Game	290.4	239.3
TDs Passing	13	10
TOTAL OFFENSE	3481	2711
Total Plays	543	525
Average Per Play	6.4	5.2
Average Per Game	497.3	387.3
KICK RETURNS: #-Yards	17-382	25-623
PUNT RETURNS: #-Yards	15-34	9-67
INT RETURNS: #-Yards	7-106	7-103
KICK RETURN AVERAGE	22.5	24.9
PUNT RETURN AVERAGE	2.3	7.4
INT RETURN AVERAGE	15.1	14.7
FUMBLES-LOST	4-4	8-4
PENALTIES-Yards	42-378	48-391
Average Per Game	54.0	55.9
PUNTS-Yards	25-1104	37-1511
Average Per Punt	44.2	40.8
Net punt average	38.3	38.3
KICKOFFS-Yards	45-2662	32-2014
Average Per Kick	59.2	62.9
Net kick average	36.4	40.1
TIME OF POSSESSION/Game	30:12	29:48
3RD-DOWN Conversions	49/101	53/117
3rd-Down Pct	49%	45%
4TH-DOWN Conversions	4/6	3/8
4th-Down Pct	67%	38%
SACKS BY-Yards	13-106	13-104
MISC YARDS	0	0
TOUCHDOWNS SCORED	26	16
FIELD GOALS-ATTEMPTS	12-17	11-15
ON-SIDE KICKS	0-0	1-1
RED-ZONE SCORES	(31-35) 89%	(24-28) 86%
RED-ZONE TOUCHDOWNS	(19-35) 54%	(13-28) 46%
PAT-ATTEMPTS	(26-26) 100%	(13-13) 100%
ATTENDANCE	239867	113695
Games/Avg Per Game	4/59967	2/56848
Neutral Site Games		1/38207

Score by Quarters	1st	2nd	3rd	4th	ОТ	Total
West Virginia	51	52	50	65	0	218
Opponents	30	50	19	45	0	144

#### The Automated ScoreBook West Virginia Overall Individual Statistics (as of Oct 30, 2016) All games

Rushing	gp	att	gain	loss	net	avg	td	lg	avç	ı/g
Shell III, Rushel	7	103	515	12	503	4.9	5	23	71	.9
Crawford, Justin	7	82	471	13	458	5.6	3	29	65	5.4
McKoy, Kennedy	7	25	259	0	259	10.4	0	38	37	'.0
Howard, Skyler	7	68	286	103	183	2.7	4	20	26	.1
Wellman, Elijah	7	8	29	3	26	3.2	0	11	3	3.7
Durante, Jovon	7	2	24	0	24	12.0	0	20	3	3.4
Crest Jr., William	4	4	17	7	10	2.5	0	9	2	2.5
Orlosky, Tyler	7	1	0	2	-2	-2.0	0	0	-0	).3
TEAM	3	6	0	13	-13	-2.2	0	0	-4	.3
Total	7	299	1601	153	1448	4.8	12	38	206	0.9
Opponents	7	257	1185	149	1036	4.0	6	56	148	3.0
Passing	gp			p-att-ir			yds	td	lg	avg/g
Howard, Skyler	7	149.0	4 159	9-242-6	65	.7 2	033	13	57	290.4
Chugunov, Chris		-100.0		)-2-1		0.0	0	0	0	0.0
Total	7	147.0		9-244-7			033	13	57	290.4
Opponents	7	114.8	1 148	3-268-7	7 55	.2 1	675	10	74	239.3
Receiving	gp	no.	yds	avg	td	lg	avç			
Shorts Jr., Daikiel	7	39	574	14.7	3	53	82			
White, Ka'Raun	7	33	363	11.0	2	53	51			
Gibson,Shelton	7	27	534	19.8	4	57	76			
Durante, Jovon	7	23	231	10.0	1	51	33			
Shell III, Rushel	7	11	94	8.5	0	28	13			
Crawford, Justin	7	11	58	5.3	1	17		1.3		
Jennings, Gary	7	5	87	17.4	1	47	12	.4		
McKoy, Kennedy	7	4	36	9.0	1	21		.1		
Mathis, Devonte	7	3	46	15.3	0	20		.6		
Wellman, Elijah	7	2	8	4.0	0	4	1	.1		
Simms, Marcus	5	1	2	2.0		2		<u>.4</u>		
Total	7	159	2033	12.8	13	57	290			
Opponents	7	148	1675	11.3	10	74	239	.3		

Punt Returns	no.	yds	avg	td	lg
Jennings, Gary	15	34	2.3	0	18
Total	15	34	2.3	0	18
Opponents	9	67	7.4	0	19
Interceptions	no.	yds	avg	td	lg
Douglas, Rasul	3	91	30.3	1	54
Tyler, Jeremy	1	0	0.0	0	0
Walters, Sean	1	0	0.0	0	0
Benton, Al-Rasheed	1	13	13.0	0	13
Fleming, Maurice	1	2	2.0	0	2
Total	7	106	15.1	1	54
Opponents	7	103	14.7	0	59
Kick Returns	no.	yds	avg	td	lg
Gibson, Shelton	16	361	22.6	0	36
Jennings, Gary	1	21	21.0	0	21
Total	17	382	22.5	0	36
Opponents	25	623	24.9	0	58
Fumble Returns	no.	yds	avg	td	lg
Total	0	0	0.0	0	0
Opponents	1	5	5.0	0	5

#### The Automated ScoreBook West Virginia Overall Individual Statistics (as of Oct 30, 2016) All games

				PAT		l		
Scoring	td	fg	kick	rush	rcv pass	dxp s	af	pts
Molina, Mike	-	11-15	26-26	-		-	-	59
Shell III, Rushel	5	-	-	-		-	-	30
Howard, Skyler	4	-	-	-		-	-	24
Gibson, Shelton	4	-	-	-		-	-	24
Crawford, Justin	4	-	-	-		-	-	24
Shorts Jr., Daikiel	3	-	-	-		-	-	18
White, Ka'Raun	2	-	-	-		-	-	12
McKoy, Kennedy	1	-	-	-		-	-	6
Durante, Jovon	1	-	-	-		-	-	6
Jennings, Gary	1	-	-	-		-	-	6
Douglas, Rasul	1	-	-	-		-	-	6
Lambert, Josh	-	1-2	-	-		-	-	3
Total	26	12-17	26-26	-		-	-	218
Opponents	16	11-15	13-13	-	1 1-3	-	-	144

Total Offense	g	plays	rush	pass	total	avg/g
Howard, Skyler	7	310	183	2033	2216	316.6
Shell III, Rushel	7	103	503	0	503	71.9
Crawford, Justin	7	82	458	0	458	65.4
McKoy, Kennedy	7	25	259	0	259	37.0
Wellman, Elijah	7	8	26	0	26	3.7
Durante, Jovon	7	2	24	0	24	3.4
Crest Jr., William	4	4	10	0	10	2.5
Orlosky, Tyler	7	1	-2	0	-2	-0.3
TEAM	3	6	-13	0	-13	-4.3
Total	7	543	1448	2033	3481	497.3
Opponents	7	525	1036	1675	2711	387.3

Field Goals	fg	pct.	01-19	20-29	30-39	40-49	50-99	Ig	blk
Molina, Mike	11-15	73.3	1-1	5-5	5-7	0-2	0-0	38	0
Lambert, Josh	1-2	50.0	0-0	0-0	1-2	0-0	0-0	37	0

FG Sequence	West Virginia	Opponents
Missouri	(19),(26),(21),(33)	(24),24,42
Youngstown State	30,(32)	-
BYU	-	(22),(25)
Kansas State	30,(37)	(37),(31),(22),43
Texas Tech	43,(34),(22)	(42)
TCU	47,(38),(26)	(30)
Oklahoma State	(36),39,(21)	(32),(25),38,(22)

Punting	no.	yds	avg	lg	tb	fc	i20 5	0+	blk
Kinney, Billy	25	1104	44.2	55	4	5	7	3	0
Total	25	1104	44.2	55	4	5	7	3	0
Opponents	37	1511	40.8	59	3	2	14	8	0
I/! -I ff -				11-	- 1-				
Kickoffs	no.	yds	avg	เม	ao	retn	ne ne	ty	<u>/dln</u>
Molina, Mike		<b>yas</b> 2620			3	retn	<u>ne</u>	τy	<u>/ain</u>
		2620				retn	<u>ne</u>	τy	<u>/ain</u>
Molina, Mike	44 1	2620	59.5 42.0	16 0	3 0				<u>28</u>
Molina, Mike Lambert, Josh	44 1 45	2620 42	59.5 42.0 59.2	16 0 16	3 0 3	24.9		1	

Numbers in (parentheses) indicate field goal was made.

#### The Automated ScoreBook West Virginia Overall Individual Statistics (as of Oct 30, 2016) All games

All Purpose	g	rush	rcv	pr	kr	ir	total	avg/g
Gibson, Shelton	7	0	534	0	361	0	895	127.9
Shell III, Rushel	7	503	94	0	0	0	597	85.3
Shorts Jr., Daiki	7	0	574	0	0	0	574	82.0
Crawford, Justin	7	458	58	0	0	0	516	73.7
White, Ka'Raun	7	0	363	0	0	0	363	51.9
McKoy, Kenned	7	259	36	0	0	0	295	42.1
Durante, Jovon	7	24	231	0	0	0	255	36.4
Howard, Skyler	7	183	0	0	0	0	183	26.1
Jennings, Gary	7	0	87	34	21	0	142	20.3
Douglas, Rasul	7	0	0	0	0	91	91	13.0
Mathis, Devonte	7	0	46	0	0	0	46	6.6
Wellman, Elijah	7	26	8	0	0	0	34	4.9
Benton, Al-Rash	7	0	0	0	0	13	13	1.9
Crest Jr., Willia	4	10	0	0	0	0	10	2.5
Simms, Marcus	5	0	2	0	0	0	2	0.4
Fleming, Mauric	7	0	0	0	0	2	2	0.3
Orlosky, Tyler	7	-2	0	0	0	0	-2	-0.3
TEAM	3	-13	0	0	0	0	-13	-4.3
Total	7	1448	2033	34	382	106	4003	571.9
Opponents	7	1036	1675	67	623	103	3504	500.6

#### The Automated ScoreBook West Virginia Overall Defensive Statistics (as of Oct 30, 2016) All games

## Defensive Leaders gp ua a tot 30 Arndt, Justin 7 25 16 41	Tackles			lefense		Fumbles		blkd	
30 Arndt, Justin 7 25 16 41	tfl/yds	no-yds	int-yds	brup	qbh	rcv-yds	ff	kick	saf
	4.0-25	2.0-21							
3D Benton, Al-Rasheed 7 24 15 39			1-13		2				
13 Douglas, Rasul 7 28 9 37	2.0-12	1.0-11	3-91	5					
22 Harper, Jarrod 7 26 10 36	1.0-1			1					
8D White, Kyzir 7 29 6 35	3.0-11	1.0-8		2					
2D Tyler, Jeremy 7 26 5 31	1.0-3		1-0	5			1		
49 Howard, Darrien 7 18 11 29	4.0-27	2.0-25					1		
97 Nwachukwu, Noble 7 21 2 23	6.0-24	3.0-17		1	1				
24 Fleming, Maurice 7 20 2 22	1.0-1		1-2	4			1		
1E Long, David 7 15 6 21	2.5-12	1.0-5			1				
1D Crawford, Antonio 6 19 1 20	2.0-6			5					
88 Shuler II, Adam 7 8 9 17							1		
95 Brown, Christian 7 10 6 16	3.0-9	1.0-5		1		1-0			
19 Battle, Elijah 5 11 1 12	0.5-1								
27 Walters, Sean 7 8 2 10	2.0-12	1.0-9	1-0						
14 Kyeremeh, Nana 7 6 3 9				1		1-0			
18 Gross Jr., Marvin 7 5 4 9	1.0-6						1		
7D Sharif, Khairi 7 7 . 7						1-0			
1B Avery, Toyous 5 5 . 5				2					
5D Preston, Xavier 6 4 1 5	1.0-5	1.0-5			1				
38 Commodore, Shane 7 2 2 4						1-0	1		
92 Lewis, Jon 7 3 1 4									
46 Donahue, Reese 6 3 . 3									
53 McKivitz, Colton 7 2 . 2									
44 Christian II, Hodari 4 2 . 2									
5 Durante, Jovon 7 2 . 2									
28 Wellman, Elijah 7 1 1 2									
9D Stewart, Jovanni 6 2 . 2									
48 Molina, Mike 7 1 . 1									
56 Lingafelter, Grant 5 1 . 1									
1 Gibson, Shelton 7 1 1									
4 McKoy, Kennedy 7 . 1 1									
31 Sandwisch, Zach 1 1 . 1									
52 Meadows, Nick 7 1 . 1									
62 Bosch, Kyle 7 1 . 1									
12 Jennings, Gary 7 1 . 1									
Total 7 339 114 453	34-155	13-106	7-106	27	5	4-0	6		
Opponents 7 381 108 489	32-136	13-104	7-103	19	11	4-5	2		

# The Automated ScoreBook West Virginia Individual Season/Career Statistics (as of Oct 30, 2016) All games

	SEASON	CAREER	
Rushing	gp att gain loss net avg td lg avg/g	gp att gain loss net avg td lg	avala
Shell III, Rushel	gp att gain loss net avg td lg avg/g 7 103 515 12 503 4.9 5 23 71.9	gp att gain loss net avg td lg 32 440 2086 87 1999 4.5 20 54	avg/g 62.5
Crawford, Justin	7 82 471 13 458 5.6 3 29 65.4	7 82 471 13 458 5.6 3 29	65.4
McKoy, Kennedy	7 25 259 0 259 10.4 0 38 37.0	7 25 259 0 259 10.4 0 38	37.0
Howard, Skyler	7 68 286 103 183 2.7 4 20 26.1	24 247 1184 359 825 3.3 10 50	34.4
Wellman, Elijah	7 8 29 3 26 3.2 0 11 3.7	32 24 111 8 103 4.3 1 17	3.2
Durante, Jovon	7 2 24 0 24 12.0 0 20 3.4	19 2 24 0 24 12.0 0 20	1.3
Crest Jr., William	4 4 17 7 10 2.5 0 9 2.5	16 29 175 31 144 5.0 2 28	9.0
Orlosky, Tyler	7 1 0 2 -2 -2.0 0 0 -0.3	44 1 0 2 -2 -2.0 0 0	0.0
TEAM	3 6 0 13 -13 -2.2 0 0 -4.3	44 1 0 2 -2 -2.0 0 0	0.0
Total	7 299 1601 153 1448 4.8 12 38 206.9		
Opponents	7 257 1185 149 1036 4.0 6 56 148.0		
Passing	gp effic comp-att-int pct yds td lg avg/g	gp effic comp-att-int pct yds td lg	avg/g
Howard, Skyler	7 149.04 159-242-6 65.7 2033 13 57 290.4	24 139.83 436-755-20 57.7 6007 47 70	
Chugunov, Chris	1 -100.00	1 -100.00 0-2-1 0.0 0 0	
Total	7 147.00 159-244-7 65.2 2033 13 57 290.4		
Opponents	7 114.81 148-268-7 55.2 1675 10 74 239.3		
Receiving	gp no. yds avg td lg avg/g	gp no. yds avg td lg avg/g	
Shorts Jr., Daikiel	7 39 574 14.7 3 53 82.0	45 153 1943 12.7 12 53 43.2	
White, Ka'Raun	7 33 363 11.0 2 53 51.9	16 48 638 13.3 2 53 39.9	
Gibson, Shelton	7 27 534 19.8 4 57 76.3	32 68 1481 21.8 13 70 46.3	
Durante, Jovon	7 23 231 10.0 1 51 33.0	19 47 609 13.0 6 57 32.1	
Shell III, Rushel	7 11 94 8.5 0 28 13.4	32 48 335 7.0 0 28 10.5	
Crawford, Justin	7 11 58 5.3 1 17 8.3	7 11 58 5.3 1 17 8.3	
Jennings, Gary	7 5 87 17.4 1 47 12.4	20 12 203 16.9 2 64 10.1	
McKoy, Kennedy	7 4 36 9.0 1 21 5.1	7 4 36 9.0 1 21 5.1	
Mathis, Devonte	7 3 46 15.3 0 20 6.6	33 16 175 10.9 0 20 5.3	
Wellman, Elijah	7 2 8 4.0 0 4 1.1	32 11 35 3.2 3 10 1.1	
Simms, Marcus	5 1 2 2.0 0 2 0.4	5 1 2 2.0 0 2 0.4	
Total	7 159 2033 12.8 13 57 290.4		
Opponents	7 148 1675 11.3 10 74 239.3		
Total Offense	g plays rush pass total avg/g	g plays rush pass total avg/g	
Howard, Skyler	7 310 183 2033 2216 316.6	24 1002 825 6007 6832 284.7	
Shell III, Rushel	7 103 503 0 503 71.9	32 440 1999 0 1999 62.5	
Crawford, Justin	7 82 458 0 458 65.4	7 82 458 0 458 65.4	
McKoy, Kennedy	7 25 259 0 259 37.0	7 25 259 0 259 37.0	
Wellman, Elijah	7 8 26 0 26 3.7	32 24 103 0 103 3.2	
Durante, Jovon	7 2 24 0 24 3.4	19 2 24 0 24 1.3	
Crest Jr., William	4 4 10 0 10 2.5	16 58 144 131 275 17.2	
Orlosky, Tyler	7 1 -2 0 -2 -0.3	44 1 -2 0 -2 0.0	
TEAM	3 6 -13 0 -13 -4.3		
Total	7 543 1448 2033 3481 497.3		
Opponents	7 525 1036 1675 2711 387.3		
	l DAT I	DAT	
2	PAT	PAT	
Scoring Molina Miles	td fg kick rush rcv pass dxp saf pts	td fg kick rush rcv pass dxp saf pts	
Molina, Mike	- 11-15   26-26 59	- 11-15 28-28 61	
Shell III, Rushel	5 -   30	20 120	
Crawford, Justin	4 -   24	4 24	
Howard, Skyler	4 -   24	10 60	
Gibson, Shelton	4 24	14 84	
Shorts Jr., Daikiel	3 -   18	12 72	
White, Ka'Raun	2 12	2 12	
Douglas, Rasul	1 -   6	1 6	
McKoy, Kennedy	1 -   6	1 6	
Jennings, Gary	1 -   6	2 12	
Durante, Jovon	1 -   6	6 36	
Lambert, Josh	- 1-2 3	- 69-92 133-135 340	
Total	26 12-17   26-26 218		
Opponents	16 11-15   13-13 - 1 1-3   144		

# The Automated ScoreBook West Virginia Individual Season/Career Statistics (as of Oct 30, 2016) All games

		SEA	SON							CARE	ER					
Punt Returns	no.	yds	avg	td	lg			no.	yds	avg	td	lg				
Jennings, Gary	15	34	2.3		18			28	103	3.7	0	21				
Total	15	34	2.3		18											
Opponents	9	67	7.4	0 1	19											
Kick Returns	no.	yds	avg		lg			no.	yds	avg	td	lg				
Gibson, Shelton	16	361			36			40	972	24.3	1	100				
Jennings, Gary	1	21	21.0		<u>21</u>			6	138	23.0	0	35				
Total	17		22.5		36											
Opponents	25	623	24.9	0 5	58											
Interceptions	no.	yds	avg		lg			no.	yds	avg	td	lg				
Douglas, Rasul	3		30.3		54			4	91	22.8	1	54				
Benton, Al-Rasheed	1		13.0		13			1	13	13.0	0	13				
Walters, Sean	1	0	0.0	0	0			1	0	0.0	0	0				
Tyler, Jeremy	1	0	0.0	0	0			2	16	8.0	0	16				
Fleming, Maurice	1		2.0	0	2			1	2	2.0	0	2				
Total	7				54											
Opponents	7	103	14.7	0 5	59											
Fumble Returns	no.	yds	avg		lg			no.	yds	avg	td	lg				
Total	0	0	0.0	0	0											
Opponents	1	5	5.0	0	5											
All Purpose g		rcv	pr	kr	ir	total	avg/g	g	rush	rcv		pr	kr	ir	total	avg/g
Gibson, Shelton 7		534	0	361	0	895	127.9	32	0	1481		0	972	0	2453	76.7
Shell III, Rushel 7	503	94	0	0	0	597	85.3	32	1999	335		3	61	0	2398	74.9
Shorts Jr., Daikie 7		574	0	0	0	574	82.0	45	0	1943		0	0	0	1943	43.2
Crawford, Justin 7		58	0	0	0	516	73.7	7	458	58		0	0	0	516	73.7
White, Ka'Raun 7		363	0	0	0	363	51.9	16	0	638		0	0	0	638	39.9
McKoy, Kennedy 7		36	0	0	0	295	42.1	7	259	36		0	0	0	295	42.1
Durante, Jovon 7		231	0	0	0	255	36.4	19	24	609		14	316	0	963	50.7
Howard, Skyler 7		0	0	0	0	183	26.1	24	825	0		0	0	0	825	34.4
Jennings, Gary 7		87	34	21	0	142	20.3	20	0	203	1	03	138	0	444	22.2
Douglas, Rasul 7		0	0	0	91	91	13.0	18	0	0		0	0	91	91	5.1
Mathis, Devonte 7		46	0	0	0	46	6.6	33	0	175		0	0	0	175	5.3
Wellman, Elijah 7		8	0	0	0	34	4.9	32	103	35		0	0	0	138	4.3
Benton, Al-Rashe 7		0	0	0	13	13	1.9	33	0	0		0	0	13	13	0.4
Crest Jr., William 4		0	0	0	0	10	2.5	16	144	29		0	0	0	173	10.8
Fleming, Maurice 7		0	0	0	2	2	0.3	7	0	0		0	0	2	2	0.3
Simms, Marcus 5	0	2	0	0	0	2	0.4	5	0	2		0	0	0	2	0.4
Orlosky, Tyler 7		0	0	0	0	-2	-0.3	44	-2	0		0	0	0	-2	0.0
TEAM 3		0	0	0	0	-13	-4.3									
Total 7		2033	34	382	106		571.9									
Opponents 7	1036	1675	67	623	103	3504	500.6									
Field Goals		tt goo						att	good	long	bl	kd				
Molina, Mike	1	5 1		38	0			15	11	38		0				
Lambert, Josh		2	1 3	37	0			92	69	55		6				
Total	1			38	0											
Opponents	1	5 1	1 4	12	0											
Punting				yds		g blk		no.	yds	avg		olk_				
Kinney, Billy				1104 4				25	1104	44.2	55	0				
Total	_			1104 4												
Opponents			37	1511 4	0.8 59	9 0										

# The Automated ScoreBook West Virginia Individual Season/Career Statistics (as of Oct 30, 2016) All games

SEASON CAREER

Kickoffs	no.	yds a	avg	tb	ob	no.	yds	avg	tb	ob
Molina, Mike	44 2	2620 5	9.5	16	3	52	3130	60.2	19	3
Lambert, Josh	1	42 4	12.0	0	0	3	128	42.7	0	0
Total	45 2	2662 5	9.2	16	3					
Opponents	32 2	2014 6	2.9	14	1					

## Defensive Lead	lers gp	ua	a			sack	int p	bu	fr	ff I	blk	gp	ua	а	total	tfl	sack	int p	bu	fr	ff I	blk
30 Arndt, Justin	7	25	16	41	4.0	2.0						42	42	26	68	4.0	2.0			1	1	
3D Benton, Al-Ras	sheed 7		15	39	0.0		1					33	41	25	66	4.0		1				
13 Douglas, Rasu	l 7	28	9	37	2.0	1.0	3	5				18	34	11	45	2.0	1.0	4	6		1	
22 Harper, Jarrod	7	26	10	36	1.0			1				45	70	25	95	5.0	1.0		5	1	1	1
8D White, Kyzir	7	29	6	35	3.0	1.0		2				7	29	6	35	3.0	1.0		2			
2D Tyler, Jeremy	7	26	5	31	1.0		1	5		1		40	64	13	77	4.0		2	8	1	3	
49 Howard, Darrie	en 7		11	29	4.0	2.0				1		32	37	18	55	7.5	3.0		1		1	
97 Nwachukwu, N	loble 7	21	2	23	6.0	3.0		1				42	83	26	109	28.0	14.5		6		2	
24 Fleming, Maur	ice 7	20	2	22	1.0		1	4		1		7	20	2	22	1.0		1	4		1	
1E Long, David	7	15	6	21	2.5	1.0						7	15	6	21	2.5	1.0					
1D Crawford, Anto	nio 6	19	1	20	2.0			5				6	19	1	20	2.0			5			٠.
88 Shuler II, Adar	n 7	8	9	17	0.0					1		7	8	9	17	0.0					1	
95 Brown, Christia	an 7	10	6	16	3.0	1.0		1	1			47	56	28	84	9.5	3.0		2	1	1	
19 Battle, Elijah	5	11	1	12	0.5							5	11	1	12	0.5						
27 Walters, Sean	7	8	2	10	2.0	1.0	1					37	27	5	32	3.0	2.0	1				
14 Kyeremeh, Na	na 7	6	3	9	0.0			1	1			37	33	13	46	0.5		1	4	2	1	
18 Gross Jr., Mar	vin 7	5	4	9	1.0					1		31	24	14	38	2.5					1	
7D Sharif, Khairi	7	7		7	0.0				1			7	7		7	0.0				1		
5D Preston, Xavie	r 6	4	1	5	1.0	1.0						28	15	10	25	4.0	1.0					
1B Avery, Toyous	5	5		5	0.0			2				5	5		5	0.0			2			
92 Lewis, Jon	7	3	1	4	0.0							21	6	6	12	0.0						
38 Commodore, S	Shane 7	2	2	4	0.0				1	1		13	3	4	7	0.0				1	1	
46 Donahue, Ree	se 6			3	0.0							6	3		3	0.0						
53 McKivitz, Colto	n 7	2		2	0.0							7	2		2	0.0						
9D Stewart, Jovar	ıni 6			2	0.0							6	2		2	0.0						
44 Christian II, Ho				2	0.0							13	5		5	0.0					1	
28 Wellman, Elija	h 7	1	1	2	0.0							32	1	1	2	0.0						
5 Durante, Jovoi	า 7	2		2	0.0							19	2		2	0.0						
52 Meadows, Nic	< 7	1		1	0.0							10	1		1	0.0						
12 Jennings, Gar		1		1	0.0							20	1		1	0.0						
<ol> <li>Gibson, Shelton</li> </ol>				1	0.0							32	12	3	15	0.0					1	
4 McKoy, Kenne	dy 7		1	1	0.0							7		1	1	0.0						
62 Bosch, Kyle	7	1		1	0.0							20	1		1	0.0						
48 Molina, Mike	7	1		1	0.0							12	2		2	0.0						
56 Lingafelter, Gr		1		1	0.0							19	1		1	0.0						
31 Sandwisch, Za	<u>ch</u> 1	1		1	0.0							1	1		1	0.0						
Total	7	339	114	453	34	13		27	4	6	-											
Opponents	7	381	108	489	32	13	7	19	4	2												

#### The Automated ScoreBook West Virginia Team Game-by-Game (as of Oct 30, 2016) All games

#### TEAM STATISTICS

		1	Rushin	g		Receiving			Pas	ssing			Kid	k Retu	urns		Pu	nt Reti	urns		tot	
Date	Opponent	no.	yds	td	lg	no.	yds	td	lg	cmp-att-int	yds	td	Ig	no.	yds	td	Ig	no.	yds	td	Ig	off
Sep 3	MISSOURI	48	241	2	29	23	253	0	29	23-37-2	253	0	29	2	64	0	34	4	7	0	8	494
Sep 10	YOUNGSTOWN STATE	46	235	0	22	20	389	5	57	20-33-1	389	5	57	2	38	0	21	2	17	0	18	624
Sep 24	vs BYU	35	149	3	21	31	332	1	51	31-40-1	332	1	51	6	119	0	36	0	0	0	0	481
Oct. 1	KANSAS STATE	35	124	1	21	24	298	1	52	24-41-1	298	1	52	3	56	0	19	3	-4	0	4	422
Oct 15	at Texas Tech	46	332	5	38	21	318	1	53	21-31-0	318	1	53	1	25	0	25	2	4	0	3	650
Oct 22	TCU	48	158	0	26	16	231	4	36	16-23-0	231	4	36	2	53	0	31	2	9	0	9	389
Oct 29	at Oklahoma State	41	209	1	20	24	212	1	20	24-39-2	212	1	20	1	27	0	27	2	1	0	2	421
		299	1448	12	38	159	2033	13	57	159-244-7	2033	13	57	17	382	0	36	15	34	0	18	3481
Opponent	S	257	1036	6	56	148	1675	10	74	148-268-7	1675	10	74	25	623	0	58	9	67	0	19	2711

Games: 7 • Avg/rush: 4.8 • Avg/catch: 12.8 • Pass effic: 147.00 • KR avg: 22.5 • PR avg: 2.3 • All purpose avg/game: 571.9 • Total offense avg/gm: 497.3

		Tackles			Sacks	Fun	nble	Pass I	Defens	e	blkd	PAT A	Attempt	s		off		
Date	Opponent	ua	a	total	tfl-yds	no-yds	ff	fr-yds	int-yds	qbh	brup	kick	kick	rush	rcv	saf	t/o	pts
Sep 3	MISSOURI	65	10	75	3.0-13	1.0-9	1	1-0	0-0	0	6	0	2-2	0	0	0	3	26
Sep 10	YOUNGSTOWN STATE	52	10	62	4.0-8	0.0-0	0	0-0	1-13	1	6	0	5-5	0	0	0	0	38
Sep 24	vs BYU	38	42	80	2.0-7	1.0-6	2	1-0	3-56	1	4	0	5-5	0	0	0	14	35
Oct. 1	KANSAS STATE	45	16	61	8.0-37	3.0-22	0	0-0	1-0	1	2	0	2-2	0	0	0	0	17
Oct 15	at Texas Tech	48	12	60	8.0-60	4.0-47	1	0-0	1-0	2	3	0	6-6	0	0	0	7	48
Oct 22	TCU	42	10	52	5.0-21	3.0-17	2	2-0	1-37	0	5	0	4-4	0	0	0	7	34
Oct 29	at Oklahoma State	49	14	63	4.0-9	1.0-5	0	0-0	0-0	0	1	0	2-2	0	0	0	0	20
		339	114	453	34.0-155	13.0-106	6	4-0	7-106	5	27	0	26-26	0	0	0	31	218
Oppone	nts	381	108	489	32.0-136	13.0-104	2	4-5	7-103	11	19	0	13-13	0	1	0	27	144

					Pun	iting				Field	Goals			Ki	ckoffs			
Date	Opponent	no.	yds	avg	long	blkd	tb	fc	50+	i20	md-att	long	blkd	no.	yds	avg	tb	ob
Sep 3	MISSOURI	5	227	45.4	53	0	2	1	1	1	4-4	33	0	7	435	62.1	4	0
Sep 10	YOUNGSTOWN STATE	4	197	49.2	55	0	1	0	2	1	1-2	32	0	7	441	63.0	3	0
Sep 24	vs BYU	3	123	41.0	46	0	0	1	0	1	0-0	0	0	6	320	53.3	0	1
Oct. 1	KANSAS STATE	4	160	40.0	46	0	0	1	0	2	1-2	37	0	4	210	52.5	0	0
Oct 15	at Texas Tech	1	45	45.0	45	0	0	0	0	0	2-3	34	0	9	521	57.9	5	1
Oct 22	TCU	5	216	43.2	47	0	0	1	0	2	2-3	38	0	7	422	60.3	2	0
Oct 29	at Oklahoma State	3	136	45.3	49	0	1	1	0	0	2-3	36	0	5	313	62.6	2	1
		25	1104	44.2	55	0	4	5	3	7	12-17	38	0	45	2662	59.2	16	3
Oppone	nts	37	1511	40.8	59	0	3	2	8	14	11-15	42	0	32	2014	62.9	14	1

#### The Automated ScoreBook West Virginia Opponent Game-by-Game (as of Oct 30, 2016) All games

#### OPPONENT STATISTICS

			Rushin	g		Receiving			Pas	ssing			Kic	k Reti	urns		Pu	nt Ret	urns		tot	
Date	Opponent	no.	yds	td	lg	no.	yds	td	lg	cmp-att-int	yds	td	lg	no.	yds	td	Ig	no.	yds	td	lg	off
Sep 3	MISSOURI	47	180	0	21	24	282	1	42	24-53-0	282	1	42	3	59	0	23	1	2	0	2	462
Sep 10	YOUNGSTOWN STATE	41	185	2	16	15	220	1	74	15-32-1	220	1	74	4	107	0	39	2	21	0	19	405
Sep 24	vs BYU	40	280	2	56	23	241	2	29	23-36-3	241	2	29	5	121	0	50	1	16	0	16	521
Oct. 1	KANSAS STATE	42	120	1	20	10	166	0	37	10-30-1	166	0	37	3	101	0	58	1	0	0	0	286
Oct 15	at Texas Tech	27	34	0	10	32	345	2	44	32-50-1	345	2	44	3	73	0	46	1	19	0	19	379
Oct 22	TCU	29	152	0	18	18	148	1	27	18-31-1	148	1	27	5	111	0	30	2	2	0	1	300
Oct 29	at Oklahoma State	31	85	1	8	26	273	3	33	26-36-0	273	3	33	2	51	0	30	1	7	0	7	358
		257	1036	6	56	148	1675	10	74	148-268-7	1675	10	74	25	623	0	58	9	67	0	19	2711
West Virg	inia	299	1448	12	38	159	2033	13	57	159-244-7	2033	13	57	17	382	0	36	15	34	0	18	3481

Games: 7 • Avg/rush: 4.0 • Avg/catch: 11.3 • Pass effic: 114.81 • KR avg: 24.9 • PR avg: 7.4 • All purpose avg/game: 500.6 • Total offense avg/gm: 387.3

		Tackles			Sacks	Fun	nble	Pass I	Defens	e	blkd	PAT A	Attempt	s		off		
Date	Opponent	ua	a	total	tfl-yds	no-yds	ff	fr-yds	int-yds	qbh	brup	kick	kick	rush	rcv	saf	t/o	pts
Sep 3	MISSOURI	69	6	75	6.0-15	0.0-0	0	1-0	24	0	1	0	0-0	0	1	0	0	11
Sep 10	YOUNGSTOWN STATE	61	8	69	1.0-1	0.0-0	0	0-0	1-2	3	4	0	3-3	0	0	0	0	21
Sep 24	vs BYU	44	36	80	4.0-5	1.0-1	0	1-0	1-20	0	2	0	2-2	0	0	0	3	32
Oct. 1	KANSAS STATE	54	8	62	5.0-17	3.0-14	1	1-0	1-0	5	3	0	1-1	0	0	0	7	16
Oct 15	at Texas Tech	49	12	61	1.0-1	0.0-0	0	0-0	0-0	1	3	0	2-2	0	0	0	0	17
Oct 22	TCU	58	10	68	10.0-58	5.0-51	0	0-0	0-0	1	2	0	1-1	0	0	0	0	10
Oct 29	at Oklahoma State	46	28	74	5.0-39	4.0-38	1	1-5	2-85	1	4	0	4-4	0	0	0	17	37
		381	108	489	32.0-136	13.0-104	2	4-5	7-103	11	19	0	13-13	0	1	0	27	144
West Vi	rginia	339	114	453	34.0-155	13.0-106	6	4-0	7-106	5	27	0	26-26	0	0	0	31	218

					Pun	iting					Field	Goals			Ki	ckoffs		
Date	Opponent	no.	yds	avg	long	blkd	tb	fc	50+	i20	md-att	long	blkd	no.	yds	avg	tb	ob
Sep 3	MISSOURI	8	314	39.2	50	0	0	0	1	3	1-3	24	0	2	122	61.0	0	0
Sep 10	YOUNGSTOWN STATE	8	356	44.5	59	0	3	0	3	3	0-0	0	0	4	257	64.2	2	0
Sep 24	vs BYU	2	70	35.0	42	0	0	0	0	1	2-2	25	0	6	376	62.7	0	0
Oct. 1	KANSAS STATE	5	207	41.4	50	0	0	1	1	0	3-4	37	0	5	289	57.8	1	1
Oct 15	at Texas Tech	4	146	36.5	57	0	0	0	1	2	1-1	42	0	4	260	65.0	3	0
Oct 22	TCU	6	239	39.8	49	0	0	1	0	2	1-1	30	0	3	190	63.3	1	0
Oct 29	at Oklahoma State	4	179	44.8	59	0	0	0	2	3	3-4	32	0	8	520	65.0	7	0
		37	1511	40.8	59	0	3	2	8	14	11-15	42	0	32	2014	62.9	14	1
West Vi	rginia	25	1104	44.2	55	0	4	5	3	7	12-17	38	0	45	2662	59.2	16	3

#### The Automated ScoreBook West Virginia Red-Zone Results (as of Oct 30, 2016) All games

#### West Virginia Inside Opponent Red-Zone

				Times	Times	Total		Rush	Pass	FGs		Failed	to sco	re inside	RZ	
Date	Opponent		Score	In RZ	Scored	Pts	TDs	TDs	TDs	Made	FGA	Down	Int	Fumb	Half	Game
Sep 3, 2016	MISSOURI	W	26-11	5	5	19	1	1	0	4	0	0	0	0	0	0
Sep 10, 2016	YOUNGSTOWN STATE	W	38-21	3	2	10	1	0	1	1	1	0	0	0	0	0
Sep 24, 2016	vs BYU	W	35-32	5	4	28	4	3	1	0	0	0	0	1	0	0
Oct. 1, 2016	KANSAS STATE	W	17-16	5	3	17	2	1	1	1	1	0	0	1	0	0
Oct 15, 2016	at Texas Tech	W	48-17	8	8	48	6	5	1	2	0	0	0	0	0	0
Oct 22, 2016	TCU	W	34-10	5	5	27	3	0	3	2	0	0	0	0	0	0
Oct 29, 2016	at Oklahoma State	L	20-37	4	4	20	2	1	1	2	0	0	0	0	0	0
	Totals			35	31	169	19	11	8	12	2	0	0	2	0	0

31 of 35 (88.6%)

#### Opponents Inside West Virginia Red-Zone

				Times	Times	Total		Rush	Pass	FGs		Failed	to sco	re inside	e RZ	
Date	Opponent		Score	In RZ	Scored	Pts	TDs	TDs	TDs	Made	FGA	Down	Int	Fumb	Half	Game
Sep 3, 2016	MISSOURI	W	26-11	5	2	11	1	0	1	1	2	1	0	0	0	0
Sep 10, 2016	YOUNGSTOWN STATE	W	38-21	2	2	14	2	2	0	0	0	0	0	0	0	0
Sep 24, 2016	vs BYU	W	35-32	5	5	25	3	2	1	2	0	0	0	0	0	0
Oct. 1, 2016	KANSAS STATE	W	17-16	4	4	16	1	1	0	3	0	0	0	0	0	0
Oct 15, 2016	at Texas Tech	W	48-17	3	2	10	1	0	1	1	0	0	1	0	0	0
Oct 22, 2016	TCU	W	34-10	2	2	10	1	0	1	1	0	0	0	0	0	0
Oct 29, 2016	at Oklahoma State	L	20-37	7	7	37	4	1	3	3	0	0	0	0	0	0
	Totals			28	24	123	13	6	7	11	2	1	1	0	0	0

24 of 28 (85.7%)

#### The Automated ScoreBook West Virginia By-Quarter Statistics (as of Oct 30, 2016) All games

#### 3rd-Down Conversions

Date	Opponent		Score	Over	all	1st C	tr	2nd C	Ωtr	3rd C	)tr	4th Q	tr	Overtin	ne
Sep 3, 2016	MISSOURI	W	26-11	6-16	37.5	2-4	50.0	1-5	20.0	3-5	60.0	0-2	0.0		
Sep 10, 2016	YOUNGSTOWN STATE	W	38-21	10-15	66.7	2-3	66.7	3-5	60.0	5-6	83.3	0-1	0.0		
Sep 24, 2016	vs BYU	W	35-32	6-12	50.0	2-3	66.7	1-2	50.0	1-2	50.0	2-5	40.0		
Oct. 1, 2016	KANSAS STATE	W	17-16	4-14	28.6	1-3	33.3	0-3	0.0	1-4	25.0	2-4	50.0		
Oct 15, 2016	at Texas Tech	W	48-17	7-13	53.8	2-5	40.0	3-4	75.0	1-2	50.0	1-2	50.0		
Oct 22, 2016	TCU	W	34-10	8-15	53.3	1-3	33.3	1-2	50.0	5-7	71.4	1-3	33.3		
Oct 29, 2016	at Oklahoma State	L	20-37	8-16	50.0	1-3	33.3	3-5	60.0	3-5	60.0	1-3	33.3		
	West Virginia			49-101	48.5	11-24	45.8	12-26	46.2	19-31	61.3	7-20	35.0	0-0	0.0
	Opponents			53-117	45.3	11-26	42.3	15-32	46.9	12-28	42.9	15-31	48.4	0-0	0.0

#### 4th-Down Conversions

Date	Opponent		Score	Over	all	1st (	Ωtr	2nd C	Ωtr	3rd (	Ωtr	4th (	Ωtr	Overtim	ne
Sep 3, 2016	MISSOURI	W	26-11	0-0	0.0	0-0	0.0	0-0	0.0	0-0	0.0	0-0	0.0		
Sep 10, 2016	YOUNGSTOWN STATE	W	38-21	0-0	0.0	0-0	0.0	0-0	0.0	0-0	0.0	0-0	0.0		
Sep 24, 2016	vs BYU	W	35-32	1-2	50.0	1-1	100.0	0-0	0.0	0-1	0.0	0-0	0.0		
Oct. 1, 2016	KANSAS STATE	W	17-16	2-3	66.7	0-1	0.0	0-0	0.0	2-2	100.0	0-0	0.0		
Oct 15, 2016	at Texas Tech	W	48-17	1-1	100.0	0-0	0.0	0-0	0.0	0-0	0.0	1-1	100.0		
Oct 22, 2016	TCU	W	34-10	0-0	0.0	0-0	0.0	0-0	0.0	0-0	0.0	0-0	0.0		
Oct 29, 2016	at Oklahoma State	L	20-37	0-0	0.0	0-0	0.0	0-0	0.0	0-0	0.0	0-0	0.0		
	West Virginia			4-6	66.7	1-2	50.0	0-0	0.0	2-3	66.7	1-1	100.0	0-0	0.0
	Opponents			3-8	37.5	0-0	0.0	0-1	0.0	0-0	0.0	3-7	42.9	0-0	0.0

#### Time of Possession

Date	Opponent		Score	Overall	1st Qtr	2nd Qtr	3rd Qtr	4th Qtr	Overtime
Sep 3, 2016	MISSOURI	W	26-11	34:13	10:17	7:46	10:19	5:51	
Sep 10, 2016	YOUNGSTOWN STATE	W	38-21	28:11	5:28	7:54	7:56	6:53	
Sep 24, 2016	vs BYU	W	35-32	29:16	7:26	6:06	6:37	9:07	
Oct. 1, 2016	KANSAS STATE	W	17-16	26:18	7:22	4:59	7:32	6:25	
Oct 15, 2016	at Texas Tech	W	48-17	29:38	7:57	7:25	6:49	7:27	
Oct 22, 2016	TCU	W	34-10	33:40	4:12	7:31	13:46	8:11	
Oct 29, 2016	at Oklahoma State	L	20-37	30:09	7:43	8:09	7:16	7:01	
	West Virginia		Total	211:25	50:25	49:50	60:15	50:55	0:00
			Avg.	30:12	7:12	7:07	8:36	7:16	0:00
	Opponents		Total	208:35	54:35	55:10	44:45	54:05	0:00
			Avg.	29:47	7:47	7:52	6:23	7:43	0:00

##	PLAYER	GP-GS	MU	YSU	BYU	KS	TTU	TCU	OSU
23	Adams, Jordan	2/-	XXX			XXX			
30	Arndt, Justin	7/7	START						
1B	Avery, Toyous	5/-	XXX	XXX			XXX	XXX	XXX
19	Battle, Elijah	5/3	XXX			XXX	START	START	START
3D	Benton, A	7/7	START						
62	Bosch, Kyle	7/7	START						
95	Brown, C	7/7	START						
55	Cajuste, Yodny	1/1	START						
44	Christian, H	4/-	XXX	XXX	XXX		XXX		
11	Chugunov, Chris	1/-	XXX						
38	Commodore, S	7/-	XXX						
1D	Crawford, A.	6/3	START	START	START		XXX	XXX	XXX
25	Crawford, J	7/1	START	XXX	XXX	XXX	XXX	XXX	XXX
16	Crest, William	4/-	XXX	XXX			XXX	XXX	
40	Daniels, Mike	3/-	XXX					XXX	XXX
46	Donahue, Reese	6/-	XXX	XXX	XXX		XXX	XXX	XXX
13	Douglas, Rasul	7/6	XXX	START	START	START	START	START	START
89	Dowdy, Rob	7/-	XXX						
5	Durante, Jovon	7/5	XXX	START	START	START	START	XXX	START
47	Ferns, Michael	7/-	XXX						
24	Fleming, M	7/2	START	XXX	XXX	START	XXX	XXX	XXX
1	Gibson, Shelton	7/7	START						
18	Gross, Marvin	7/-	XXX						
22	Harper, Jarrod	7/7	START						
45	Hensley, Adam	2/-	XXX				XXX		
49	Howard, Darrien	7/7	START						
3	Howard, Skyler	7/7	START						
12	Jennings, Gary	7/-	XXX						
15	Kinney, Billy	7/-	XXX						
14	Kyeremeh, Nana	7/-	XXX						
86	Lambert, Josh	1/-				XXX			
77	Lazard, Marcell	6/4	START	START	START	START	XXX	XXX	
92	Lewis, Jon	7/-	XXX						
26	Lindsay, D	1/-							XXX
56	Lingafelter, G	5/-	XXX	XXX			XXX	XXX	XXX
1E	Long, David	7/4	XXX	XXX	XXX	START	START	START	START
82	Mathis, Devonte	7/-	XXX						
70	Matteo, Tony	7/7	START						
53	McKivitz, C	7/4	XXX	START	XXX	XXX	START	START	START
4	McKoy, Kennedy	7/-	XXX						
52	Meadows, Nick	7/-	XXX						
48	Molina, Mike	7/-	XXX						
97	Nwachukwu, N	7/7	START						
65	Orlosky, Tyler	7/7	START						
57	Pankey, Adam	6/5		XXX	START	START	START	START	START
5D	Preston, Xavier	6/-		XXX	XXX	XXX	XXX	XXX	XXX
85	Rogers, Ricky	1/-		XXX					

##	PLAYER	GP-GS	MU	YSU	BYU	KS	TTU	TCU	OSU
31	Sandwisch, Zach	1/-	XXX						
2E	Sharif, Khairi	7/-	XXX						
7	Shell, Rushel	7/7	START						
6	Shorts, Daikiel	7/7	START						
67	Shriner, Alec	3/-	XXX	XXX			XXX		
88	Shuler II, Adam	7/-	XXX						
8	Simms, Marcus	5/-			XXX	XXX	XXX	XXX	XXX
9	Smothers, S	1/-		XXX					
9D	Stewart, J	6/-		XXX	XXX	XXX	XXX	XXX	XXX
74	Townes, S	2/-	XXX	XXX					
2D	Tyler, Jeremy	7/7	START						
27	Walters, Sean	7/3	START	START	START	XXX	XXX	XXX	XXX
28	Wellman, Elijah	7/1	XXX	XXX	XXX	XXX	XXX	START	XXX
81	Wesco, Trevon	4/-				XXX	XXX	XXX	XXX
2	White, Ka'Raun	7/7	START						
8D	White, Kyzir	7/7	START						
37	Williams, Kevin	1/-						XXX	
87	Wolfley, Stone	1/-	XXX						

#### INDIVIDUAL GAME HIGHS

Rushes	24	Shell III, Rushel vs TCU (Oct 22, 2016)
Yards Rushing	117	Shell III, Rushel vs TCU (Oct 22, 2016)
TD Rushes	2	Shell III, Rushel vs BYU (Sep 24, 2016)
	2	Shell III, Rushel at Texas Tech (Oct 15, 2016)
	2	Howard, Skyler at Texas Tech (Oct 15, 2016)
Long Rush	38	McKoy, Kennedy at Texas Tech (Oct 15, 2016)
Pass attempts	41	Howard, Skyler vs Kansas State (Oct. 1, 2016)
Pass completions	31	Howard, Skyler vs BYU (Sep 24, 2016)
Yards Passing	389	Howard, Skyler vs Youngstown State (Sep 10, 2016)
TD Passes	5	Howard, Skyler vs Youngstown State (Sep 10, 2016)
Long Pass	57	Howard, Skyler vs Youngstown State (Sep 10, 2016)
Receptions	8	Shorts Jr., Daikiel vs Missouri (Sep 3, 2016)
	8	Shorts Jr., Daikiel at Oklahoma State (Oct 29, 2016)
Yards Receiving	171	Gibson, Shelton vs Youngstown State (Sep 10, 2016)
TD Receptions	2	Gibson, Shelton vs Youngstown State (Sep 10, 2016)
Long Reception	57	Gibson, Shelton vs Youngstown State (Sep 10, 2016)
Field Goals	4	Molina, Mike vs Missouri (Sep 3, 2016)
Long Field Goal	38	Molina, Mike vs TCU (Oct 22, 2016)
Punts	5	Kinney, Billy vs Missouri (Sep 3, 2016)
	5	Kinney, Billy vs TCU (Oct 22, 2016)
Punting Avg	49.2	Kinney, Billy vs Youngstown State (Sep 10, 2016)
Long Punt	55	Kinney, Billy vs Youngstown State (Sep 10, 2016)
Punts inside 20	2	Kinney, Billy vs Kansas State (Oct. 1, 2016)
	2	Kinney, Billy vs TCU (Oct 22, 2016)
Long Punt Return	18	Jennings, Gary vs Youngstown State (Sep 10, 2016)
Long Kickoff Return	36	Gibson, Shelton vs BYU (Sep 24, 2016)
Tackles	11	Douglas, Rasul vs Youngstown State (Sep 10, 2016)
Sacks	1.0	Arndt, Justin vs Missouri (Sep 3, 2016)
	1.0	Nwachukwu, Noble vs BYU (Sep 24, 2016)
	1.0	White, Kyzir vs Kansas State (Oct. 1, 2016)
	1.0	Arndt, Justin vs Kansas State (Oct. 1, 2016)
	1.0	Nwachukwu, Noble vs Kansas State (Oct. 1, 2016)
	1.0	Douglas, Rasul at Texas Tech (Oct 15, 2016)
	1.0	Walters, Sean at Texas Tech (Oct 15, 2016)
	1.0	Howard, Darrien at Texas Tech (Oct 15, 2016)
	1.0	Brown, Christian at Texas Tech (Oct 15, 2016)
	1.0	Long, David vs TCU (Oct 22, 2016)
	1.0	Howard, Darrien vs TCU (Oct 22, 2016)
	1.0	Nwachukwu, Noble vs TCU (Oct 22, 2016)
	1.0	Preston, Xavier at Oklahoma State (Oct 29, 2016)
Tackles For Loss	2.0	Arndt, Justin vs Missouri (Sep 3, 2016)
	2.0	Howard, Darrien at Texas Tech (Oct 15, 2016)
	2.0	Nwachukwu, Noble vs TCU (Oct 22, 2016)
Interceptions	1	Benton, Al-Rasheed vs Youngstown State (Sep 10, 2016)
	1	Douglas, Rasul vs BYU (Sep 24, 2016)
	1	Fleming, Maurice vs BYU (Sep 24, 2016)
	1	Tyler, Jeremy vs BYU (Sep 24, 2016)
	1	Douglas, Rasul vs Kansas State (Oct. 1, 2016)
	1	Walters, Sean at Texas Tech (Oct 15, 2016) Douglas, Rasul vs TCU (Oct 22, 2016)

#### TEAM GAME HIGHS

Rushes	48	vs Missouri (Sep 3, 2016)
	48	vs TCU (Oct 22, 2016)
Yards Rushing	332	at Texas Tech (Oct 15, 2016)
Yards Per Rush	7.2	at Texas Tech (Oct 15, 2016)
TD Rushes	5	at Texas Tech (Oct 15, 2016)
Pass attempts	41	vs Kansas State (Oct. 1, 2016)
Pass completions	31	vs BYU (Sep 24, 2016)
Yards Passing	389	vs Youngstown State (Sep 10, 2016)
Yards Per Pass	11.8	vs Youngstown State (Sep 10, 2016)
TD Passes	5	vs Youngstown State (Sep 10, 2016)
Total Plays	85	vs Missouri (Sep 3, 2016)
Total Offense	650	at Texas Tech (Oct 15, 2016)
Yards Per Play	8.4	at Texas Tech (Oct 15, 2016)
Points	48	at Texas Tech (Oct 15, 2016)
Sacks By	4	at Texas Tech (Oct 15, 2016)
First Downs	30	vs Youngstown State (Sep 10, 2016)
Penalties	9	at Texas Tech (Oct 15, 2016)
Penalty Yards	95	at Texas Tech (Oct 15, 2016)
Turnovers	3	vs Missouri (Sep 3, 2016)
	3	at Oklahoma State (Oct 29, 2016)
Interceptions By	3	vs BYU (Sep 24, 2016)
Punts	5	vs Missouri (Sep 3, 2016)
	5	vs TCU (Oct 22, 2016)
Punting Avg	49.2	vs Youngstown State (Sep 10, 2016)
Long Punt	55	vs Youngstown State (Sep 10, 2016)
Punts inside 20	2	vs Kansas State (Oct. 1, 2016)
	2	vs TCU (Oct 22, 2016)
Long Punt Return	18	vs Youngstown State (Sep 10, 2016)

#### OPPONENT INDIVIDUAL GAME HIGHS

Rushes	24	WILLIAMS, Jamaa, vs BYU (Sep 24, 2016)
Yards Rushing	169	WILLIAMS, Jamaa, vs BYU (Sep 24, 2016)
TD Rushes	2	WILLIAMS, Jamaa, vs BYU (Sep 24, 2016)
Long Rush	56	WILLIAMS, Jamaa, vs BYU (Sep 24, 2016)
Pass attempts	51	Lock, Drew, vs Missouri (Sep 3, 2016)
Pass completions	28	Mahomes, P., at Texas Tech (Oct 15, 2016)
Yards Passing	305	Mahomes, P., at Texas Tech (Oct 15, 2016)
TD Passes	3	Rudolph, Mason, at Oklahoma State (Oct 29, 2016)
Long Pass	74	Davis, Ricky, vs Youngstown State (Sep 10, 2016)
Receptions	11	McCleskey, Jalen, at Oklahoma State (Oct 29, 2016)
Yards Receiving	136	Giles, Jonathan, at Texas Tech (Oct 15, 2016)
TD Receptions	2	Giles, Jonathan, at Texas Tech (Oct 15, 2016)
	2	Lacy, Chris, at Oklahoma State (Oct 29, 2016)
Long Reception	74	Bailey, Alvin, vs Youngstown State (Sep 10, 2016)
Field Goals	3	McCrane, M., vs Kansas State (Oct. 1, 2016)
	3	Grogan, Ben, at Oklahoma State (Oct 29, 2016)
Long Field Goal	42	Hatfield, C., at Texas Tech (Oct 15, 2016)
Punts	8	Fatony, Corey, vs Missouri (Sep 3, 2016)
	8	Schuler, Mark, vs Youngstown State (Sep 10, 2016)
Punting Avg	44.8	Sinor, Zach, at Oklahoma State (Oct 29, 2016)
Long Punt	59	Schuler, Mark, vs Youngstown State (Sep 10, 2016)
	59	Sinor, Zach, at Oklahoma State (Oct 29, 2016)
Punts inside 20	3	Fatony, Corey, vs Missouri (Sep 3, 2016)
	3	Schuler, Mark, vs Youngstown State (Sep 10, 2016)
	3	Sinor, Zach, at Oklahoma State (Oct 29, 2016)
Long Punt Return	19	Townsend, Darien, vs Youngstown State (Sep 10, 2016)
	19	Batson, Cameron, at Texas Tech (Oct 15, 2016)
Long Kickoff Return	58	Pringle, Byron, vs Kansas State (Oct. 1, 2016)
Tackles	14	WARNER, Fred, vs BYU (Sep 24, 2016)
	14	Lee, Elijah, vs Kansas State (Oct. 1, 2016)
Sacks	2.5	Taylor, Vincent, at Oklahoma State (Oct 29, 2016)
Tackles For Loss	3.0	Taylor, Vincent, at Oklahoma State (Oct 29, 2016)
Interceptions	1	Penton, Aarion, vs Missouri (Sep 3, 2016)
	1	Sherrils, A, vs Missouri (Sep 3, 2016)
	1	Thompson, Eric, vs Youngstown State (Sep 10, 2016)
	1	PAU'U, Butch, vs BYU (Sep 24, 2016)
	1	Lee, Elijah, vs Kansas State (Oct. 1, 2016)
	1	Henry, Kevin, at Oklahoma State (Oct 29, 2016)
	1	Richards, Ramon, at Oklahoma State (Oct 29, 2016)

#### OPPONENT TEAM GAME HIGHS

Yards Rushing       280       vs BYU (Sep 24, 2016)         Yards Per Rush       7.0       vs BYU (Sep 24, 2016)         TD Rushes       2       vs Youngstown State (Sep 10, 2016)         Pass attempts       53       vs Missouri (Sep 3, 2016)         Pass completions       32       at Texas Tech (Oct 15, 2016)         Yards Passing       345       at Texas Tech (Oct 15, 2016)         Yards Per Pass       7.6       at Oklahoma State (Oct 29, 2016)         TD Passes       3       at Oklahoma State (Oct 29, 2016)         Total Plays       100       vs Missouri (Sep 3, 2016)         Total Offense       521       vs BYU (Sep 24, 2016)         Yards Per Play       6.9       vs BYU (Sep 24, 2016)         Points       37       at Oklahoma State (Oct 29, 2016)         Sacks By       5       vs TCU (Oct 22, 2016)         First Downs       27       vs BYU (Sep 24, 2016)         Penalties       10       at Texas Tech (Oct 15, 2016)         vs TCU (Oct 22, 2016)       vs TCU (Oct 22, 2016)
TD Rushes       2       vs Youngstown State (Sep 10, 2016)         Pass attempts       53       vs Missouri (Sep 3, 2016)         Pass completions       32       at Texas Tech (Oct 15, 2016)         Yards Passing       345       at Texas Tech (Oct 15, 2016)         Yards Per Pass       7.6       at Oklahoma State (Oct 29, 2016)         TD Passes       3       at Oklahoma State (Oct 29, 2016)         Total Plays       100       vs Missouri (Sep 3, 2016)         Total Offense       521       vs BYU (Sep 24, 2016)         Yards Per Play       6.9       vs BYU (Sep 24, 2016)         Points       37       at Oklahoma State (Oct 29, 2016)         Sacks By       5       vs TCU (Oct 22, 2016)         First Downs       27       vs BYU (Sep 24, 2016)         Penalties       10       at Texas Tech (Oct 15, 2016)
2       vs BYU (Sep 24, 2016)         Pass attempts       53       vs Missouri (Sep 3, 2016)         Pass completions       32       at Texas Tech (Oct 15, 2016)         Yards Passing       345       at Texas Tech (Oct 15, 2016)         Yards Per Pass       7.6       at Oklahoma State (Oct 29, 2016)         TD Passes       3       at Oklahoma State (Oct 29, 2016)         Total Plays       100       vs Missouri (Sep 3, 2016)         Total Offense       521       vs BYU (Sep 24, 2016)         Yards Per Play       6.9       vs BYU (Sep 24, 2016)         Points       37       at Oklahoma State (Oct 29, 2016)         Sacks By       5       vs TCU (Oct 22, 2016)         First Downs       27       vs BYU (Sep 24, 2016)         Penalties       10       at Texas Tech (Oct 15, 2016)
Pass attempts         53         vs Missouri (Sep 3, 2016)           Pass completions         32         at Texas Tech (Oct 15, 2016)           Yards Passing         345         at Texas Tech (Oct 15, 2016)           Yards Per Pass         7.6         at Oklahoma State (Oct 29, 2016)           TD Passes         3         at Oklahoma State (Oct 29, 2016)           Total Plays         100         vs Missouri (Sep 3, 2016)           Total Offense         521         vs BYU (Sep 24, 2016)           Yards Per Play         6.9         vs BYU (Sep 24, 2016)           Points         37         at Oklahoma State (Oct 29, 2016)           Sacks By         5         vs TCU (Oct 22, 2016)           First Downs         27         vs BYU (Sep 24, 2016)           Penalties         10         at Texas Tech (Oct 15, 2016)
Pass completions       32       at Texas Tech (Oct 15, 2016)         Yards Passing       345       at Texas Tech (Oct 15, 2016)         Yards Per Pass       7.6       at Oklahoma State (Oct 29, 2016)         TD Passes       3       at Oklahoma State (Oct 29, 2016)         Total Plays       100       vs Missouri (Sep 3, 2016)         Total Offense       521       vs BYU (Sep 24, 2016)         Yards Per Play       6.9       vs BYU (Sep 24, 2016)         Points       37       at Oklahoma State (Oct 29, 2016)         Sacks By       5       vs TCU (Oct 22, 2016)         First Downs       27       vs BYU (Sep 24, 2016)         Penalties       10       at Texas Tech (Oct 15, 2016)
Yards Passing       345       at Texas Tech (Oct 15, 2016)         Yards Per Pass       7.6       at Oklahoma State (Oct 29, 2016)         TD Passes       3       at Oklahoma State (Oct 29, 2016)         Total Plays       100       vs Missouri (Sep 3, 2016)         Total Offense       521       vs BYU (Sep 24, 2016)         Yards Per Play       6.9       vs BYU (Sep 24, 2016)         Points       37       at Oklahoma State (Oct 29, 2016)         Sacks By       5       vs TCU (Oct 22, 2016)         First Downs       27       vs BYU (Sep 24, 2016)         Penalties       10       at Texas Tech (Oct 15, 2016)
Yards Per Pass       7.6       at Oklahoma State (Oct 29, 2016)         TD Passes       3       at Oklahoma State (Oct 29, 2016)         Total Plays       100       vs Missouri (Sep 3, 2016)         Total Offense       521       vs BYU (Sep 24, 2016)         Yards Per Play       6.9       vs BYU (Sep 24, 2016)         Points       37       at Oklahoma State (Oct 29, 2016)         Sacks By       5       vs TCU (Oct 22, 2016)         First Downs       27       vs BYU (Sep 24, 2016)         Penalties       10       at Texas Tech (Oct 15, 2016)
TD Passes       3       at Oklahoma State (Oct 29, 2016)         Total Plays       100       vs Missouri (Sep 3, 2016)         Total Offense       521       vs BYU (Sep 24, 2016)         Yards Per Play       6.9       vs BYU (Sep 24, 2016)         Points       37       at Oklahoma State (Oct 29, 2016)         Sacks By       5       vs TCU (Oct 22, 2016)         First Downs       27       vs BYU (Sep 24, 2016)         Penalties       10       at Texas Tech (Oct 15, 2016)
Total Plays         100         vs Missouri (Sep 3, 2016)           Total Offense         521         vs BYU (Sep 24, 2016)           Yards Per Play         6.9         vs BYU (Sep 24, 2016)           Points         37         at Oklahoma State (Oct 29, 2016)           Sacks By         5         vs TCU (Oct 22, 2016)           First Downs         27         vs BYU (Sep 24, 2016)           Penalties         10         at Texas Tech (Oct 15, 2016)
Total Offense         521         vs BYU (Sep 24, 2016)           Yards Per Play         6.9         vs BYU (Sep 24, 2016)           Points         37         at Oklahoma State (Oct 29, 2016)           Sacks By         5         vs TCU (Oct 22, 2016)           First Downs         27         vs BYU (Sep 24, 2016)           Penalties         10         at Texas Tech (Oct 15, 2016)
Yards Per Play       6.9       vs BYU (Sep 24, 2016)         Points       37       at Oklahoma State (Oct 29, 2016)         Sacks By       5       vs TCU (Oct 22, 2016)         First Downs       27       vs BYU (Sep 24, 2016)         Penalties       10       at Texas Tech (Oct 15, 2016)
Points         37         at Oklahoma State (Oct 29, 2016)           Sacks By         5         vs TCU (Oct 22, 2016)           First Downs         27         vs BYU (Sep 24, 2016)           Penalties         10         at Texas Tech (Oct 15, 2016)
Sacks By         5         vs TCU (Oct 22, 2016)           First Downs         27         vs BYU (Sep 24, 2016)           Penalties         10         at Texas Tech (Oct 15, 2016)
First Downs 27 vs BYU (Sep 24, 2016) Penalties 10 at Texas Tech (Oct 15, 2016)
Penalties 10 at Texas Tech (Oct 15, 2016)
10 vs TCU (Oct 22, 2016)
10 VS 1CU (UCI 22, 2010)
Penalty Yards 103 at Texas Tech (Oct 15, 2016)
Turnovers 4 vs BYU (Sep 24, 2016)
Interceptions By 2 vs Missouri (Sep 3, 2016)
at Oklahoma State (Oct 29, 2016)
Punts 8 vs Missouri (Sep 3, 2016)
vs Youngstown State (Sep 10, 2016)
Punting Avg 44.8 at Oklahoma State (Oct 29, 2016)
Long Punt 59 vs Youngstown State (Sep 10, 2016)
at Oklahoma State (Oct 29, 2016)
Punts inside 20 vs Missouri (Sep 3, 2016)
3 vs Youngstown State (Sep 10, 2016)
at Oklahoma State (Oct 29, 2016)
Long Punt Return 19 vs Youngstown State (Sep 10, 2016)
19 at Texas Tech (Oct 15, 2016)