

FOOTBALL

WVU ATHLETIC COMMUNICATIONS PO Box 877 | Morgantown, WV 26507-0877 304.293.2821

VVVUSPCRTS.com

2016



MISSOURI September 3

F51

esen e

₩

BIG 12 CONFERENCE GAME

HOMECOMING

MOUNTAINEER WEEK

Morgantown W/26-11



Morgantown W/38-21



BYU

September 24 Landover, Md. W/35-32



October 1 Morgantown 3:30 p.m.



TEXAS TECH*

October 15 Lubbock, Texas **TBA**



TCU*

October 22 Morgantown TBA



DKLAHOMA STATE*

October 29 Stillwater, Okla. TBA



KANSAS**

November 5 Morgantown ŤΒΑ



TEXAS*

November 12 Austin, Texas TBA



OKLAHOMA*

November 19 Morgantown TBA



IOWA STATE*

November 26 Ames, Iowa **TBA**



BAYLOR* December 3 Morgantown TBA

GAME 4 // WEST VIRGINIA VS. KANSAS STATE

SATURDAY, OCT. 1, 2016 | 3:30 P.M. (ET) | MILAN PUSKAR STADIUM (60,000) | MORGANTOWN, W.VA.



THE CEDICO WITH VANCAC CTATE

THE SEKIES MITH KANSAS	DIAIE
All-Time Series	. K-State leads 5-1
In Morgantown	. K-State leads 3-1
In Manhattan	. K-State leads 2-0
At Neutral Site	0-0
Dana Holgorsen vs. K-State	0-4
Holgorsen vs. Bill Snyder	0-4
Snyder vs. West Virginia	
Snyder vs. Holgorsen	



WEST VIRGINIA

2016 Record	3-0
Head Coach	Dana Holgorsen
Alma Mater/Year	
Record at WVU	
Overall Record	

KANSAS STATE

2016 Record	2-1
Head Coach	Bill Snyder
Alma Mater/Year	. William Jewell ('63)
Record at K-State	195-102-1 (26th)
Overall Record	195-102-1 (26th)



RushelSHELL III

RASULDOUGLAS

NOTES TO REMEMBER

- The 2016 season marks West Virginia's 125th year of football. WVU is No. 14 all-time in college football winning percentage
- Since 2000, WVU is 103-13 when scoring 30 or more points in a contest/52-4 when scoring 40 or more points in a game
- In the Dana Holgorsen era, WVU has produced 64 games with 300 or more yards of total offense, 48 games with 400 or more yards of total offense, 24 games with more than 500 yards and 12 with more than 600 yards
- In the Holgorsen era, WVU has scored 30 or more points in 46 games, 40 or more points in 23 games, 50 or more points in seven games and 60 or more points three times
- WVU is 76-11 since 2002 when winning the turnover battle
- The Mountaineers are 32-16 in day games under Holgorsen/19-4 in home day games under Holgorsen
- Since WVU began celebrating Homecoming in 1921, the Mountaineers have a 50-33-3 mark in Homecoming games/26-9-1 at Milan Puskar Stadium/Dana Holgorsen is 3-2 in those games

- Since 1980, West Virginia is 226-98-4 in games played on artificial turf surfaces/36-26 on turf in this decade/30-24 on turf under Holgorsen
- WVU's offense is ranked No. 4 nationally in fewest sacks allowed, No. 9 in fewest tackles for loss allowed, No. 10 in completion percentage, No. 12 in total offense, No. 18 in passing offense and third-down conversions and No. 42 in rushing offense.
- WVU guarterback Skyler Howard is ranked No. 8 nationally in total offense, No. 9 in completion percentage, No. 11 in completions per game, No. 14 in passing yards per game, No. 23 in yards per pass attempt, No. 26 in passing efficiency, No. 30 in passing yards and No. 44 in points responsible for.
- ✓ WVU receiver Shelton Gibson is ranked No. 4 nationally in all-purpose yards, No. 9 in receiving yards per game, No. 19 in yards per reception and No. 31 in receiving yards.
- Kicker Mike Molina is No. 18 nationally in field goals made per game, No. 25 in field goal percentage and No. 42 in scoring. Punter Billy Kinney is ranked No. 11 nationally in punting yards per game.









Jed Drenning (sideline),

Dan Zangrilli (pre and postgame host) Satellite Radio Broadcast Sirius Ch 136, XM Ch 199

NATIONAL RANKINGS ASSOCIATED PRESS // (SEPT. 25)

		,	Prev.			
	School	Record	Points	Rank		
1.	Alabama (50)	4-0	1511	1		
2.	Ohio State (4)	3-0	1440	2		
3.	Louisville (6)	4-0	1409	3 4		
4.	Michigan (1)	4-0	1292	4		
5.	Clemson	4-0	1267	5		
6.	Houston	4-0	1239	6		
7.	Stanford	3-0	1166	7		
8.	Wisconsin	4-0	1084	11		
9.	Texas A&M	4-0	1036	10		
10.	Washington	4-0	986	9		
	Tennessee	4-0	909	14		
12.		3-1	804	13		
13.		4-0	729	16		
14.		3-0	696	15		
15.		4-0	640	20		
	Ole Miss	2-2	540	23		
	Michigan State	2-1	527	8		
18.		4-0	493	24		
19.		3-0	304	22		
20.	Arkansas	3-1	241	17		
21.	TCU	3-1	239	NR		
22.		2-1	217	21		
23.	Florida	3-1	176	19		
24.		3-0	163	NR		
25.		3-1	142	12		
A D	ADV. Avisana Ctata 105 Oklahama 100 North Dakata Ctata 50					

ARV: Arizona State 135, Oklahoma 120, North Dakota State 58, West Virginia 51, Virginia Tech 38, Colorado 33, North Carolina 26, Iowa 25, UCLA 22, Auburn 18, LSU 17, Western Michigan 14, Wake Forest 9, Memphis 6, Maryland 2, Toledo.

USA TODAY COACHES POLL // (SEPT. 25)

0011 105111 001101120 1 022 77 (021 11 20)					
	School F	Record	Points	Rank	
1.	Alabama (61)	4-0	1597	1	
2.	Ohio State (2)	3-0	1506	2	
3.	Clemson (1)	4-0	1440	3 4	
4.	Louisville	4-0	1411	4	
5.	Michigan	4-0	1333	5	
6.	Stanford	3-0	1269	6	
7.	Houston	4-0	1250	7	
8.	Wisconsin	4-0	1127	10	
9.	Washington	4-0	1049	9	
	Texas A&M	4-0	1016	13	
11.	Tennessee	4-0	986	12	
12.	Florida State	3-1	843	14	
13.		4-0	797	15	
14.		3-0	664	19	
15.		4-0	649	20	
16.		2-1	597	8	
	Ole Miss	2-2	558	21	
18.	Utah	4-0	504	23	
19.	TCU	3-1	330	21	
20.		3-1	271	11	
21.		3-1	254	16	
22.	Arkansas	3-1	197	18	
	North Carolina	3-1	173	NR	
	San Diego State	3-0	156	NR	
25.		2-1	142	24	
A DV	ADV. Journ 107 Doing Chota 106 Arizana Chata 04 Oklahama				

ARV: Iowa 127, Boise State 126, Arizona State 94, Oklahoma 77, West Virginia 46, LSU 30, Western Michigan 25, Memphis 23. Virginia Tech 20. UCLA 20. Auburn 18. Colorado 16. Minnesota 14, Navy 14, Wake Forest 9, Kansas State 6, Air Force 4, Toledo 4, Oregon 3, Maryland 2, USF, Appalachian State, Troy.



STATISTICAL COMPARISONS

	WVU			K-State
West Virginia	Opponents		K-State	Opponents
33.0	21.3	Scoring Offense	37.0	11.1
80	74	First Downs	55	30
208.3	215.0	Rushing Offense	197.7	72.3
324.7	247.7	Passing Offense	169.0	106.7
533.0	462.7	Total Offense	366.7	179.0
22.1	23.9	Kick Return Average	26.7	18.7
4.0	9.8	Punt Return Average	15.7	3.2
4-17.2	4-4.5	INT-Return Average	3-5.0	2-13.0
2-2	4-2	Fumbles/Lost	1-1	7-4
14-132	19-166	Penalties/Yards	22-173	14-119
37.3	36.4	Net Punting Avg.	41.5	31.3
5-6	3-5	Field Goal-Attempts	2-4	1-1
30:33	29:27	Time of Possession	27:28	22:32
22-43 (51%)	25-53 (47%)	3rd Down Conversion	16-35 (46%)	10-34(29%)
1-2 (50%)	2-4 (50%)	4th Down Conversion	3-5 (60.0%)	1-3 (33.3%)
2-15	1-1	Sacks By-Yards	6-46	9-43
11-13 (85%)	9-12 (75%)	Red Zone Scoring	16-16(100%)	1-1 (100%)
6-13 (46%)	6-12 (50%)	Red Zone TD	14-16 (88%)	1-1 (100%)

THE 2016 MOUNTAINEER ROSTER

- √The 2016 roster currently consists of 120 players from 15 different states.
- Leading the way is West Virginia (34), followed by Ohio (24), Pennsylvania (14), Florida (12), Maryland (7), New Jersey (7), North Carolina (5), Texas (5), Georgia (3), Virginia (3), Illinois (2), Michigan (1), Mississippi (1), Missouri (1) and Tennessee (1).

AGAINST THE BIG 12 CONFERENCE

√WVU is 24-25 all-time against current members of the Big 12 Conference. WVU is 2-2 vs. Baylor; 3-1 against Iowa State; 4-1 against Kansas; 1-5 vs. Kansas State; 2-6 vs. Oklahoma; 4-3 vs. Oklahoma State; 3-2 vs. Texas; 2-3 vs. TCU and 3-2 vs. Texas Tech.

ON TURF

- ✓ Since 1980, West Virginia is 226-98-4 in games played on artificial turf surfaces. WVU was 57-29 on turf in the 1990s, 66-21 on turf in the 2000 decade and is 36-26 on turf in this decade
- The Mountaineers are 30-24 on turf under Dana Holgorsen. West Virginia is 1-0 in 2016, was 8-3 in 2015, 6-6 in 2014, was 3-7 in 2013, 5-5 in 2012 and was 7-3 during the 2011 season.

- **NON-CONFERENCE PLAY**✓ West Virginia finished 3-0 in its three non-conference games in 2016. The Mountaineers defeated Missouri, 26-11, on Sept. 3 in the season opener.
- ✓ On Sept. 10, WVU defeated FCS opponent Youngstown State, 38-21, at home.
- WVU closed out its non-confereence schedule' on Sept. 24 with a 35-32 win against BYU at FedExField in Landover, Md.

- √The 2016 season marks the 37th season of competition for West Virginia at Milan Puskar Stadium.
- ✓ WVU holds a 164-61-4 (.725) all-time mark at the facility, which opened in 1980.
- A sellout crowd of 60.125 fans were in attendance for the season opener against Missouri. In week two, 56,261 fans were in attendance for the Youngstown State game, giving WVU an average home attendance of 58,193 for the 2016 season A total of 12.537.375 fans all time have watched a game at Mountaineer Field.





WVU'S LAST GAME: WEST VIRGINIA 35, BYU 32

LANDOVER, Md. (Sept. 24, 2016) - West Virginia and Brigham Young squared off in a neutral site game at the home of the Washington Redskins, and the Mountaineers came out a 35-32 winner at FedExField in Landover, Maryland.

The game did not disappoint in terms of excitement and big plays and came down to the final minute, as West Virginia turned in two big defensive plays in the fourth quarter to earn the victory.

With WVU leading, 35-32, Jeremy Tyler's interception with 4:15 left ended one Cougar threat. lowa transfer Maurice Fleming's interception at the two-yard line in the final minute ended the last BYU chance and sealed the victory for the Mountaineers

To get the game started, West Virginia used a 5:38 drive to march 88 yards on 13 plays for a 7-0 lead, when tailback Rushel Shell III rushed in from six-yards away. The big play in the drive was a 35-yard pass play from quarterback Skyler Howard to junior receiver Shelton Gibson.

BYU answered on its first possession with a 6:33 drive that lasted 12 plays and covered 78 yards. The Cougars tied the game on a 25-yard pass from Taysom Hill to Mitch Juergens.

Only 2:44 remained in the opening quarter and each team only had the ball once, as long sustained drives consumed much of the quarter.

The Cougars grabbed their only lead of the game with 14:17 left in the half with a Rhett Almond 22-yard field goal. A 56-yard run by tailback Jamaal Williams set up the score.

West Virginia regained the lead for good as Shell's second touchdown in the game came at the 9:50 mark of the first half, when he powered in from the two-yard line to end an 86-yard drive.

Leading 14-10, WVU cornerback Rasul Douglas made Hill pay for an errant pass, returning the interception 54 yards for West Virginia's third score of the game with 2:23 left before halftime.

Brigham Young quickly moved the ball 43 yards and ended the half on Almond's 25-yard field goal to put its deficit at 21-13 heading into the locker room

Much like West Virginia started the game with a long scoring drive, Brigham Young did the same to start the second half. A 4:08 drive ended with a seven-yard touchdown run by Williams to tighten the game at, 21-19, early in the third.

However, there was no panic on the West

Virginia sideline, and after the defense forced a BYU fumble, the Mountaineers stretched their lead to 28-19 on Howard's five-yard scoring run with 2:28 left in the third quarter.

West Virginia's offense went back to work in the fourth quarter and turned in an impressive 99-yard drive highlighted by a 32-yard connection from Howard to Gibson. A nine-yard scoring reception by receiver Daikiel Shorts Jr. gave the Mountaineers what seemed to be a comfortable 35-19 lead with 11:20 left in the game.

But Brigham Young would not go away, which set up late game excitement on the neutral field. Hill brought the Cougars back to within 10, 35-

25, at the 9:09 mark, as he engineered a 67-yard drive that ended with a three-yard touchdown run by Williams.

After a West Virginia punt, Hill again had the Cougars on the move with a nine-play, 72 yard drive that ended with an 18-yard touchdown pass to Moroni Laulu-Pututau.

Only 4:15 was left, but WVU could not run out the clock, giving the ball back to BYU. Tyler's interception ended one Cougar drive, but when the Mountaineers fumbled on the BYU four-yard line with 2:36 left, the Cougars had one last chance. Needing only a field goal to tie, BYU moved the ball to the West Virginia 28-yard line, but Fleming's interception of Hill ended BYU's final threat.

West Virginia got big numbers from Gibson with 144 yards receiving, while Howard finished with 332 yards passing. The defensive effort came up with three total interceptions of Hill and was paced by Kyzir White with nine tackles.

Williams was an outstanding rusher for the Cougars as he finished with 169 yards (128 in the first half) and two scores. Not only did Hill pass for 241 yards, but he turned in another 101 yards rushing to join Williams in leading the BYU offense. Fred Warner collected 14 tackles for the Cougar defense.

Final numbers showed West Virginia with 149 yards on the ground and 332 through the air to total 481 yards of total offense. Brigham Young finished with 280 yards rushing and 241 passing for 521 total yards.

The Mountaineers won the turnover battle by a 4-2 count. The big play extended scoring drives of 99, 88, 86 and 59 yards, along with a 54-yard interception return. All those factors added up to improve West Virginia's record to 3-0 on the season and 1-0 all-time vs. BYU.

SCORING AND STATISTICAL SUMMARY

			_	J		1010
BYU		7	6	6	13	32
West '	Virginia	7	14	7	7	35
1st	WVU - Rushe	l Shell 6 rush	(Mike Molin	a kick		
	BYU - Mitch J	uergens 25 p	ass from Ta	ysom Hill (F	Rhett Almond	d kick)
2nd	BYU - Almono	1 22 FG				
	WVU - Shell 2	rush (Molina	kick)			
	WVU - Rasul			eturn (Molir	na kick)	
	BYU - Almono					
3rd	BYU - Jamaa	l Williams 7 ru	ısh (Hill pas	s failed)		
	WVU - Skyler					
4th	WVU - Daikie				ina kick)	
	BYU - William					

BYU - Moroni Laulu-Pututau 18 pass from Hill (Almond kick)

	BYU	WVU
First Downs	27	26
Rushes/Yards	40/280	35/149
Passing Yardage	241	332
Passes	23/36/3	31/40/1
Punts	2/70/35.0	3/123/41.0
Fumbles/Lost	2/1	1/1
Return Yardage	141	175
Penalties/Yards	8/51	4/38

WVU RUSHING: Crawford 9-86, Shell 11-35, Howard 11-27; WVU PASSING: Howard 31-40-1-332; WVU RECEIVING: Gibson 4-144, Durante 6-32, White 4-39; WVU TACKLES (TFL/QS): White 9 (1/0), Harper 8, Shuler 8; WVU INTERCEPTIONS: Douglas, Fleming, Tyler.

BYU RUSHING: Williams 24-169, Hill 13-101; BYU PASSING: Hill 23-35-3-241; BYU RECEIVING: Kurtz 6-78, Juergens 5-50, Pearson 4-55; BYU TACKLES (TFL/QS): Warner 15 (1/0), Nacua 6; BYU INTERCEPTIONS: Pau'u.

#HailWV

Attendance - 38,207

Time of Possession





29:16





Comparing the Two Nationally ...

	WVU	K-State
Scoring Offense	55	44
Rushing Offense	42	46
Scoring Defense	40	5
Rushing Defense	105	6
Passing Offense	18	110
Total Offense	12	96
Passes Had Intercepted	T80	T25
Pass Defense	82	1
Total Defense	108	1
Kickoff Returns	56	21
Punt Returns	102	14
Net Punting	69	18
Passing Efficiency	35	81
Turnover Margin	61	12
Interceptions	T28	T56
Pass Eff. Defense	28	11
First Downs	69	120
First Down Defense	57	1
Third Down Conv.	18	39
Opponent Third Down	115	21
Fourth Down Conv.	T68	T49
Opponent Fourth Down	T39	T23
Sacks By	T119	T71
Sacks Against	4	106
Tackles for Loss	126	65
Tackles for Loss Allowed	9	62
Penalties	8	49
Possession Time	53	100
Punt Return Defense	85	32
Kickoff Return Defense	108	37
Turnovers Gained	T51	T38
Fumbles Gained	64	14
Red Zone Offense	T60	T1
Red Zone Defense	30	116



Blue Jersey - Gold Pants: 28-9 Blue Jersey - White Pants: 6-5 Blue Jersey - Blue Pants: 23-8 White Jersey - Gold Pants: 11-9 White Jersey - White Pants: 18-15 White Jersey - Blue Pants: 16-8 Gold Jersey - Blue Pants: 8-1 Gold Jersey - Gold Pants: 5-3 Gold Jersey - White Pants: 4-1 Gold Jersey - Gray Pants: 0-1 Gray Jersey - Gray Pants: 1-0

Nike Pro Combat Uniforms: 1-1



SkylerHOWARD

True and Redshirt Freshmen

- ✓ Seven true freshmen have seen saw action for the Mountaineers in 2016: Reese Donahue (DL), Adam Hensley (LB), Kennedy McKoy (RB), Zach Sandwisch (LB), Marcus Simms (WR), Steven Smothers (WR) and Jovanni Stewart (S).
- ✓ Eight redshirt freshmen have seen action for the Mountaineers in 2016: Jordan Adams (CB), Chris Chugunov (QB), Rob Dowdy (OL), David Long (LB), Colton McKivitz (OL), Alec Shriner (DL), Adam Shuler II (DL) and Stone Wolfley

FOR STARTERS

- ✓ In 2016, the Mountaineers have a total of 30 players with at least one game of starting experience.
- Tops on that list are senior offensive lineman Tyler Orlosky (32), senior defenisve lineman Noble Nwachukwu (29), senior offensive lineman Adam Pankey (26) and senior receiver Daikiel Shorts

FIRST-TIME STARTERS

✓ Eight Mountaineers earned their first career start during the 2016 season: Justin Arndt (LB), Antonio Crawford (CB), Justin Crawford (RB), Maurice Fleming (CB), Darrien Howard (DL), Colton McKivitz (OL), Sean Walters (LB) and Kyzir White (S).

FIRST-TIME PLAYERS

There are 24 Mountaineers who have seen their first WVU action during the 2016 season: Jordan Adams (CB), Toyous Avery (S), Elijah Battle (CB), Chris Chugunov (QB), Antonio Crawford (CB), Justin Crawford (RB), Mike Daniels (CB), Rob Dowdy (OL), Michael Ferns (TE/FB), Maurice Flemig (CB), Reese Donahue (DL), Adam Hensley (LB), Billy Kinney (P), David Long (LB), Colton McKivitz (OL), Kennedy McKoy (RB), Zach Sandwisch (LB), Marcus Simms (WR), Alec Shriner (DL), Adam Shuler II (DL), Steven Smothers (Wr), Jovanni Stewart (S), Kyzir White (S) and Stone Wolfley (TE/FB).

Overtime Games

- √ The 33-26 overtime loss to Oklahoma State in 2015 marked the 14th overtime game in West Virginia history. The Mountaineers own a 6-8 record in overtime games.
- West Virginia played its first overtime game against Pitt in 1997, dropping a three-overtime thriller, 41-38.

Overtime Games

Oct. 10, 2015 Nov. 30, 2013 Nov. 9, 2013 Nov. 2, 2013 Nov. 3, 2012 Oct. 29, 2010 Sept. 10, 2010 Nov. 8, 2008 Sept. 18, 2008 Dec. 2, 2006 Oct. 15, 2005 Sept. 18, 2004 Nov. 11, 2000 Nov. 28, 1997

Oklahoma State 33, WVU 26, OT Iowa State 52, WVU 44, 3OT Texas 47, WVU 40, OT WVU 30, TCU 27, OT TCU 39, WVU 38 2OT UConn 16, WVU 13 OT WVU 24, Marshall 21 OT Cincinnati 26, WVU 23 OT Colorado 17, WVU 14 OT WVU 41, Rutgers 39, 3OT WVU 46, Louisville 44, 3OT WVU 19, Maryland 16 OT WVU 31, Rutgers 24, 2OT Pitt 41, WVU 38, 3OT

Weekly Media Planner (Monday, Sept. 26 - Sunday, Oct. 2) THU (29) WED (28) Tue (27) SAT [1]

Big 12 football conference call -11:40 a.m. - 11:50 a.m.

Golf at Primland Collegiate Invite Meadows of Dan. Va.

Dana Holgorsen Media Conference -12 p.m. (Team Room)

FB Player/Assistant Coach Interviews PuskarTeam Room 12:30 p.m.

Golf at Primland Collegiate Invite. Meadows of Dan, Va. VB vs. TCU, 6 p.m.

Dana Holgorsen Statewide Radio Show 7 p.m. (Kegler's)

VB vs. lowa State, 6 p.m.

WSOC vs. Baylor,

FB vs. Kansas State, ESPNU, 3:30 p.m.

MSOC at St. Mary's, Noon

XC at Paul Short Invite, 9:30 a.m.

WSOC vs. Okalhoma, 3 p.m.





FIFTH-YEAR SENIORS

✓ There are 17 fifth-year seniors on the 2016 roster: Justin Arndt (LB), Christian Brown (DL), Antonio Crawford (CB), Rasul Douglas (CB), Maurice Fleming (CB), Jarrod Harper (S), Nana Kyeremeh (CB), Josh Lambert (K), Devonte Mathis (WR), Tony Matteo (OL), Noble Nwachukwu (DL), Tyler Orlosky (OL), Adam Pankey (OL), Rushel Shell (RB), Khairi Shariff (S), Sylvester Townes (OL) and Sean Walters (LB)

COACHING STAFF ASSIGNMENTS

√ Here's a breakdown of the WVU coaching staff assignments for the 2016 season:

Tony Gibson: DC/LB (Field)

Joe Wickline: OC/TE-FB (Press Box)

Blue Adams: CB (Field) Tyron Carrier: WR (Field) Matt Caponi: S (Field) Ron Crook: OL (Field)

Mark Scott: Defense/Special Teams (Press Box)

Ja'Juan Seider: RB (Field) Bruce Tall: DL (Field)

WVU VS. 2016 SLATE

✓ West Virginia owns a 59-47-2 record against its 2015 opponents

√The Mountaineers have winning records over BYU, Iowa State, Kansas, Oklahoma State, Texas, Texas Tech and Youngstown State and are even in their series with Baylor and Missouri.

2016 Opponent	Series Record
Baylor	2-2
BYÚ	
Iowa State	3-1
Kansas	4-1
Kansas State	1-5
Missouri	3-3
Oklahoma	2-6
Oklahoma State	4-3
TCU	2-3
Texas	3-2
Texas Tech	3-2
Youngstown State	2-0
3	

30 IS ENOUGH

- ✓ Dating back to 1980, the Mountaineers hold a 184-17-1 record when scoring 30 or more points in a game. During the 1990s, the Mountaineers were 42-4 when scoring 30 or more points in a contest and were 40-2-1 in the '80s when reaching that mark.
- ✓ WVU is 102-13 since 2000 when scoring 30 points or more in a contest.

SCORING 40 OR MORE POINTS

✓ Under Dana Holgorsen, West Virginia is 18-4 when scoring 40 or more points. Since 2000, the Mountaineers are 51-4 when hitting the 40-point plateau, and WVU is 181-4 all-time when scoring at least 40 points in a game

AVERAGE PER DOWN

- √ Here's a breakdown of how the 2016 West Virginia offense has operated on first, second, third and fourth down:
- ✓ On first down, the Mountaineers have run 112 plays and gained 731 yards for a 6.5 average. On second down, the Mountaineers have run 82 plays for 563 yards and a 6.9 average. On third down, the Mountaineers have run 43 plays for 299 yards and a 6.9 average gain. West Virginia has run two fourth down plays in 2016, gaining 6 yards for a 3.0
- ✓WVU's touchdowns have come seven times on first down (3 rushing/4 passing), one time on second down (0 rushing/1 passing), 3 times on third down (2 rushing/1 passing), and no touchdowns on fourth down (0 rushing/0 passing).

OFFENSIVE ANALYSIS

- ✓ Breaking down the West Virginia offensive numbers for the 2016 season shows that the Mountaineers have run a total of 239 plays, 129 coming on the ground and 110 through the air. The rushing game has totaled 625 yards for an average of 4.8 yards per carry and five touchdowns. The passing attack has totaled 974 yards, six touchdowns and an average of 13.2 yards per completion.
- ✓ Combine the two and the Mountaineers have turned in 1,599 yards of total offense, 11 touchdowns, an average of 6.7 yards per play, and an average of 33.0 points per game.
- Deeper analysis shows that the Mountaineer offense has gained 27 first downs by the run and 46 via the pass. On average, West Virginia has totaled 208.3 yards per game on the ground, 324.7 yards per game passing and 533.0 yards per game of total offense.

COMPARING THE TWO IN THE BIG 12 ...

	WVU	K-State
Scoring Offense	8	6
Rushing Offense	3	4
Scoring Defense	3	1
Rushing Defense	9	1
Passing Offense	4	10
Total Offense	4	9
Passes Had Intercepted	7	1
Pass Defense	6	1
Total Defense	9	1
Kickoff Returns	5	3
Punt Returns	9	3
Net Punting	7	2
Passing Efficiency	5	10
Turnover Margin	T4	1
Interceptions	T1	T4
Pass Eff. Defense	4	2
First Downs	6	9
First Down Defense	T5	1
Third Down Conv.	3	4
Opponent Third Down	10	1
Fourth Down Conv.	Т6	4
Opponent Fourth Down	T4	3
Sacks By	10	T6
Sacks Against	1	7
Tackles for Loss	10	8
Tackles for Loss Allowed	2	8
Penalties	3	5 7
Possession Time	1	7
Punt Return Defense	8	2 4
Kickoff Return Defense	10	4
Turnovers Gained	4	3
Fumbles Gained	4	3
Red Zone Offense	Т6	T1
Red Zone Defense	T2	10

ALREADY GRADUATED

✓ Eleven Mountaineers on the 2016 team already have earned their bachelor's degree; Christian Brown (DL), DJ Carozza (DL), Maurice Fleming (CB), Jarrod Harper (S), Skyler Howard (QB), Josh Lambert (K), Tony Matteo (OL), Tyler Orlosky (OL), Khairi Shariff (S), Sylvester Townes (OL) and Sean Walters (LB)

MOST GRADUATES ON ROSTER

Virginia	15
Pitt	13
West Virginia	11
Georgia Southern	11
Illinois	11
Northwestern	- 11
Temple	- 11
Iowa State	10
Middle Tennessee State	10
Alabama	9
Kansas	9
Michigan State	9
	Pitt West Virginia Georgia Southern Illinois Northwestern Temple Iowa State Middle Tennessee State Alabama Kansas

AGAINST RANKED TEAMS

- Beginning with a 27-0 loss to Fordham on Oct. 18, 1941, West Virginia has played 147 games against nationally ranked teams. Of those, 41have been Mountaineer victories.
- ✓ Since 2001, WVU has posted 19 victories over ranked teams.









ON NETWORK TELEVISION

- √The ESPNU telecast of the WVU-Kansas State game marks the 228th network television game for West Virginia.
- ✓ All-time WVU is 116-110-1 in nationally televised games.

MOST TOTAL WINS OVER THE LAST 14 YEARS (2003-16)

Rk.	School	Wins
1.	Boise State	150
2.	Oklahoma	137
3.	LSU	135
4.	USC	131
5.	Oregon	130
	Ohio State	130
	TCU	130
8.	Wisconsin	129
9.	Georgia	128
10.	Virginia Tech	124
11.	Florida	122
	Clemson	122
13.	Texas	119
	Utah	119
15.	Auburn	117
16.	West Virginia	115
17.	BYU	114
	Nebraska	114
18.	Northern Illinois	113
	Louisville	113

BEST WINNING PERCENTAGE AWAY FROM HOME (ROAD OR NEUTRAL) OVER THE LAST 14 YEARS *[2003-16]*

(2000 10)			
Rk.	School	W-L	Winning %
1.	Boise State	66-21	.759
2. 3.	Ohio State	48-16	.750
3.	USC	65-24	.730
4.	Texas	60-24	.714
	TCU	60-24	.714
6.	Oregon	56-27	.675
7.	LSU	53-26	.671
8.	Oklahoma	55-28	.663
9.	Georgia	57-31	.648
10.	Florida	51-33	.607
	Navy	54-35	.607
12.	Virginia Tech	51-35	.593
13.	West Virginia	47-34	.580
14.	Auburn	38-32	.543

BEST HOME WINNING PERCENTAGE OVER THE LAST 14 YEARS (2003-16)

OVER THE LAST 14 TEARS (2000 10)			
Rk.	School	W-L	Winning %
1.	Boise State	80-4	.952
2.	Ohio State	85-9	.904
3.	Oklahoma	75-9	.893
4.	LSU	84-12	.875
5.	Wisconsin	79-12	.868
6.	Georgia	65-12	.844
7.	TCU	70-14	.833
8.	USC	68-14	.829
9.	Florida	72-18	.800
10.	Virginia Tech	67-18	.788
11.	West Virginia	68-20	.773
12.	lowa	61-20	.753
13.	Texas	62-22	.738
14.	Texas Tech	61-24	.718
15.	Troy	47-19	.712



DaikielSHORTS JR.

WEST VIRGINIA OFFENSE

- ✓ WVU's offensive roster includes 19 true freshman, eight redshirt freshman, three sophomores, seven redshirt sophomores, one junior, eight redshirt juniors, two seniors and six redshirt seniors
- Eighteen offensive players were used against BYU, including one quarterback, three running backs, two tight ends/fullbacks, six offensive linemen and seven wide receivers
- Ten players saw action on 50 or more plays against Youngstown State, 11 with 40 or more plays and 13 with 30 or more plays
- Kennedy McKoy and Marcus Simms were the only true freshmen offensively who saw time against BYU and two redshirt freshmen, Rob Dowdy and Colton McKivitz saw action.
- In the Holgorsen era, WVU has thrown for 300 or more yards 32 times, 400 or more 11 times and 500 or more three times
- In 2016, Skyler Howard has completed 31 passes for more than 10 yards, 15 for more than 20 and five for more than 40 yards
- WVU and Missouri combined for 185 plays, setting a game-high output by two teams at Milan Puskar Stadium, besting the previous mark of 180 vs. Baylor on Sept. 29, 2012
- The top games for amount of plays during the Holgorsen era:
 - 108 Maryland (2014)
 - 98 Oklahoma State (2015)
 - 96 Maryland (2015)
 - 96 Towson (2014)
 - 94 Texas Tech (2014)
 - 91 Texas Tech (2012)
 - 91 Oklahoma State (2012)
 - 90 Texas (2014)
 - 90 Oklahoma State (2013)
 - 90 TCU (2012)
- WVU ran for a season-high 235 yards against Youngstown State and has ran for 150 or more yards in 15 of its last 17 games and 200 or more yards in six of its last nine games
- WVU is ranked No. 3 in the Big 12 in rushing offense averaging 208.3 yards per game
- In the Holgorsen era, WVU has rushed for 200 or more yards 22 times, 300 or more six times and 400 or more twice
- WVU finished with 481 yards of total offense against BYU, marking the seventh straight game with more than 400 yards of total offense and six of the past seven with 450 or more vards of total offense

- WVU ranked No. 12 nationally and No. 3 in the Big 12 in total offense, averaging 533.0 yards per game
- The top games for total first downs in school history
 - 1. 37 Maryland (2015)
 - 36 Washington & Lee (1923)
 - 35 Syracuse (1993)
 - 34 Colorado State (1980)
 - 33 Maryland (2014)
 - 33 Towson (2014)
 - 33 Baylor (2014)
 - 33 Baylor (2012)

✓ When WVU has passed for 300 or more yards in the past 10 years, its record is 26-11.

300 or More Yards Passing (Last nine years)

300 0	r More Yards Passing (Last nine	e years)
656	Baylor (2012)	70-63/W
532	Arizona State (2015)	43-42/W
511	Maryland (2014)	40-37/W
469	Connecticut (2011)	43-16/W
463	LSU (2011)	21-47/L
448	James Madison (2012)	42-12/W
431	Norfolk State (2011)	55-12/W
410	Louisville (2011)	35-28/L
407	Kansas (2012)	59-10/W
407	Clemson (2011)	70-33/W
401	Oklahoma State (2012)	55-34/L
389	Youngstown State (2016)	38-21/W
388	at Maryland (2011)	37-31/W
376	Oklahoma (2014)	45-33/L
372	at Cincinnati (2011)	24-21/W
365	vs. Alabama (2014)	33-23/L
359	Georgia Southern (2015)	44-0/W
	Georgia State (2013)	41-7/W
355	Towson (2014)	54-0/W
356	Iowa State (2013)	44-52/L
352	Rutgers (2010)	35-10/W
346	Texas A&M (2014)	45-37/L
338	Maryland (2012)	31-21/W
338	at Syracuse (2011)	49-23/L
334	East Carolina (2009)	35-20/W
332	vs. BYU (2016)	35-32/W
332	North Carolina (2008)	31-30/W
324	Marshall (2012)	69-34/W
322	Baylor (2014)	41-27/W
320	Oklahoma State (2013)	30-21/W
320	Oklahoma (2012)	50-49/L
316	Marshall (2010) 24	-21/W (OT)
313	Liberty (2015)	41-17/W
310	Kansas State (2012)	26-20/L
302	Kansas (2014)	33-14/W
302	Auburn (2009)	30-41/L
301	Texas Tech (2014)	37-34/W

Bold = Holgorsen Era





Noble NWACHUKWU

KhairiSHARIF (7)

WEST VIRGINIA OFFENSE

- ✓ WVU has converted 51.2 percent of its thirddown attempts in 2016, ranking No. 18 nationally and No. 3 in the Big 12
- ✓ WVU is averaging 324 passing yards per game in 2016, ranking No. 18 nationally and No. 4 in the Big 12
- √ The Mountaineer offense has only allowed one sack in 2016, tying for No. 1 nationally
- ✓ WVU has allowed an average of 3.5 tackles for loss a game, ranking No. 9 nationally
- ✓ The Mountaineers offense is averaging 26.7 first downs per game, ranking No. 4 in the Big 12
- ✓ WVU has had at least one receiver with more than 100 yards receiving in every game of 2016 and in the last six games, dating back to lowa State in 2015
- ✓ The Mountaineer offense has scored on seven drives of 80 or more yards, including drives of 99, 88, 86 and 59 yards against BYU
- Shelton Gibson has six catches of 30 yards or more in 2016. All six have led to a WVU score, five touchdowns and one field goal.
- ✓ Senior Dakiel Shorts Jr. leads the team with a reception in each of the last 16 games. Rushel Shell III is second on the team with at least one reception in 12 straight games.

WEST VIRGINIA DEFENSE

- ✓WVU's defensive roster includes 20 true freshmen, 10 redshirt freshman, one sophomore, three redshirt sophomores, nine juniors, four redshirt juniors, two seniors and 10 redshirt seniors
- √Twenty defensive players were used against Youngstown State, including six defensive linemen, five linebackers, four cornerbacks and five safeties
- √Two players were used on 80 or more plays, six saw action on 60 or more plays and nine were used on 50 or more plays
- √Ten players saw their first action for WVU against Missouri: Toyous Avery (S), Antonio Crawford (CB), Reese Donahue (DL), Maurice Fleming (CB), Adam Hensley (LB), David Long (LB), Zach Sandwisch (LB), Alec Shriner (DL), Adam Shuler (DL) and Kyzir White (S)
- WVU has not allowed an opponent to complete more than 50 percent of its third-down attempts in 27 of the past 28 games. The streak was at 27 straight before the BYU game.

- √ The WVU defense is ranked No. 28 nationally and No. 4 in the Big 12 in pass efficiency defense
- ✓WVU has held its opponent to less than 300 yards passing 20 times in the past 29 games, including eight of the last nine games
- Since the beginning of the 2014 season, WVU held its opponents to less than 100 yards rushing eight times, 12 times under 150 yards and 19 times under 200 yards
- ✓ During the past two seasons, WVU held its opponents to less than 35 percent on third down 21 times; less than 30 percent 11 times
- ✓ With three forced turnovers against BYU, the defense has forced a turnover in all three games in 2016 and eight of the last nine games,
- ✓ Dating back to 2014 under Tony Gibson, the defense has forced a turnover in 22 of 29 games.
- ✓ The Mountaineers defense is ranked No. 30 nationally and tied for No. 2 in the Big 12 on its red zone chances, holding its opponents to 9-of-12 opportunities, 75.0 percent
- ✓ WVU's defense is giving up 21.3 points per game during the 2016 season, ranking No. 40 nationally and No. 3 in the Big 12 in scoring defense
- ✓ WVU's defense has four interceptions in 2016, ranking No. 28 nationally and No. 3 in the Big 12

WEST VIRGINIA SPECIAL TEAMS

- √ Senior Josh Lambert (K) holds the NCAA record for most FGs made of 40 yards+ (16) in a season (2014)
- ✓ Lambert tied the NCAA season record in 2014 for most contests with multiple field goals made in game (10) and tied the mark for most with three field goals made in a game (6)
- ✓ Lambert missed the first three games of 2016 due to a suspension
- ✓ Lambert is eligible to make his 2016 debut vs.

 Kansas State and needs seven more field goals
 to become WVU's all-time leader and 48 total
 points to top the school mark in that category
- ✓ In the season opener vs. Missouri, West Virginia put out on the field a new long snapper (Nick Meadows), holder (Billy Kinney), kicker (Mike Molina) and punter (Billy Kinney)
- Key note about the new specialists is that all three hail from West Virginia. Meadows (Williamstown), Kinney (Morgantown) and Molina (Hurricane)

SCORING 20 OR MORE IN A QUARTER

- ✓ West Virginia scored 28 points in the first quarter at Kansas, marking the second time in 2015 in which WVU scored at least 20 points in a quarter.
- ✓ WVU has scored 20 or more points in a quarter 50 times since 2001 and has done it in two quarters of a game eight different times

Game	Year	Points	Quarter
Kansas	2015	28	1st
Maryland	2015	21	1st
Texas A&M	2014	20	1st
Iowa State	2014	20	2nd
Towson	2014	21	2nd
Baylor	2013	21	4th
Georgia State	2013	21	4th
Kansas	2012	21	2nd
TCU	2012	21	2nd
Baylor	2012	21	3rd
Baylor	2012	21	2nd
James Madison	2012	21	1st
Marshall	2012	21	3rd
Marshall	2012	21	2nd
vs. Clemson	2011	35	2nd
Connecticut	2011	23	3rd
Bowling Green	2011	21	2nd
Norfolk State UNLV	2011	28 21	3rd
	2010		1st
Auburn North Carolina	2009	21 21	1st 1st
Louisville	2008 2008	21	3rd
UConn	2008	21	3rd
UConn	2008	21	4th
UConn	2007	21	3rd
Miss. State	2007	28	1st
at Marshall	2007	21	3rd
at Marshall	2007	21	4th
W. Michigan	2007	21	3rd
vs. Ga. Tech	2006	21	3rd
Cincinnati	2006	21	2nd
Cincinnati	2006	21	3rd
Syracuse	2006	21	3rd
at Miss. State	2006	21	4th
Maryland	2006	21	1st
vs. Georgia	2005	21	1st
Pitt	2005	21	4th
UConn	2005	21	2nd
at Maryland	2005	24	4th
James Madison	2004	21	2nd
East Carolina	2004	28	2nd
Temple	2003	21	1st
at East Carolina	2003	20	2nd
at East Carolina	2003	21	3rd
at Temple	2002	21	1st
UT-Chattanooga	2002	21	2nd
UT-Chattanooga	2002	21	4th
Rutgers	2001	28	1st
Rutgers	2001	31	2nd
Kent State	2001	21	3rd

- ✓ Molina is 5-of-6 on field goals after three games with a long of 33 yards. He is No. 2 in Big 12 FG% and No. 25 nationally and tops in the conference and No. 18 nationally in FGs made per game
- ✓ Kinney is No. 2 in the Big 12 and No. 11 nationally in punting, averaging 45.6 yards per punt

 ✓ Kinney is No. 2 in the Big 12 and No. 11

 No. 11

 No. 12

 No.
- ✓ Kinney was outstanding vs. YSU, punting four times for a 49.2 average and a long of 55 yards
- ✓ Top return effort vs. BYU was turned in by Shelton Gibson with kickoff returns of 36, 30 and 20 yards
- ✓ Gibson ranks No. 5 in the Big 12 and No. 60 nationally in kickoff returns (22.2)
- √ The top national ranking for WVU in special teams categories is No. 56 in kickoff returns
- √The top Big 12 ranking for the Mountaineers in special teams categories is No. 5 in kickoff returns







PRONUNCIATION GUIDE

LAST NAMES	
Arndt (Justin)	like Yarn-dt
Behrndt (Chase)	
Buccigossi (Jacob)	Bootch-i-grose-F
Cajuste (Yodny)	
Carozza (D.J.)	kuh-rose-uh
Chugunov (Chris)	chug-uh-nov
Durante (Jovon)	
Groh (John)Gross (Marvin)	
Kyeremeh (Nana)	
Lazard (Marcell)	
Mahone (Sean)	
Matteo (Tony)	
Nwachukwu (Noble)	
Orlosky (Tyler)	
Pegues (Xavier)	pah-Geese
Sandwisch (Zach)	sandwich
Seider (Ja'HShaun)	Sy-der
Sharif (Khairi)	share-EEf
Thimons (Logan)	
Vucelik (Matt)	Voo-selek
,	
FIRST NAMES	

FIRST NAMES

FINOT INAMES	
Daikiel (Shorts)	da-Keel
Deamonte (Lindsay)	
Dontae (Angus)	Don-tay
Dravon (Henry)	
Hodari (Christian)	
Jaleel (Fields)	
Ja'HShaun (Śeider)	
Jacquez (Adams)	
Jashawn (Banks)	
Jovon (Durante)	
Ka'Raun (White)	
Khairi (Shariff)	
Kyzir (White)	
Rasul (Douglas)	Ra-sewell
Rushel (Shell)	rush-ell
Toyous (Avery)	Tov-es
Trevon (Wesco)	Trev-on
Xavier (Pegues)	X-zav-vee-err
Xavier (Preston)	
, ,	,

Online Prounciation Guide

✓ A pronunciation guide provided by TheNameEngine.com also can be found at WVUsports.com on the football roster page. To hear a pronunciation of these names, click on the ear icon beside the name and a correct pronounciation will be provided.

NCAA ALL-TIME LEADERS BY VICTORIES

HOW THE TIME ELMBERG BY FIGURIES				
Team	Years	Games	Record	Pct.
 Michigan 	138	1,295	929-331-36	.731
Notre Dame	129	1,251	894-315-42	.731
Texas	125	1,275	888-354-33	.709
Nebraska	129	1,292	884-368-40	.700
Ohio State	129	1,251	878-320-53	.723
6. Alabama	123	1,238	868-326-43	.718
Oklahoma	123	1,236	862-321-53	.718
8. Penn State	131	1,284	858-384-41	.684
9. Tennessee	121	1,248	824-371-53	.681
10. USC	124	1,204	814-336-54	.699
11. Georgia	124	1,258	790-414-54	.649
12. LSU	124	1,225	772-406-47	.649
13. Auburn	125	1,218	743-429-47	.629
14. West Virginia	125	1,257	730-482-45	.599
15. Virginia Tech	124	1,225	721-459-46	.607
Texas A&M	123	1,235	721-466-48	.603
17. Georgia Tech	125	1,247	717-487-43	.592
18. Pitt	128	1,267	707-517-43	.575



125 Years of WVU Football

- √The 2016 football season marks the 125th year
 of football at West Virginia.
- ✓ As part of the 125th year celebration, fans can visit a website devoted to the special season – WVUsports.com/125 - which has special features, classic videos, interactive graphics and fan poll voting.
- √ Fans are also encouraged to use the hashtag #WVU125 when posting photos and videos throughout the season.

MOUNTAINEER ENERGIZERS

- ✓ When looking at career plays logged in by Mountaineer players, 10 players have seen action on more than 1,000 plays and three players have more than 2,000.
- ✓ Leading the group in career plays are senior offensive lineman Tyler Orlosky, who has recorded 2,759 plays over his career, 2,630 offensive plays and 129 on special teams. Senior offensive lineman Adam Pankey has seen action on 2,269 plays, 2,125 on offense and 144 on special teams. Senior wide receiver Daikiel Shorts Jr. has been used on 2,116 plays, 1,911 on offense and 205 on special teams.

NFL MOUNTAINEERS

√ There are 23 former Mountaineers on NFL rosters in 2016, playing for 17 different teams.



Shaq Riddick
Daryl Worley
Nick Kwiatkoski
Kevin White
Will Clarke
Adam Jones
Don Barclay
KJ Dillon
Pat McAfee
Will Johnson
J.T. Thomas
Geno Smith
Bruce Irvin
Karl Joseph
Najee Goode
Wendell Smallwood
Terrell Chestnut
Mark Glowinski
Tavon Austin
Charles Sims
Keith Tandy
Quinton Spain
Terence Garvin

Arizona Cardinals
Carolina Panthers
Chicago Bears
Chicago Bears
Cincinnati Bengals
Cincinnati Bengals
Cincinnati Bengals
Cincinnati Bengals
Green Bay Packers
Houston Texans
Indianapolis Colts
New York Giants
New York Giants
New York Giants
New York Jets
Oakland Raiders
Oakland Raiders
Oakland Raiders
Philadelphia Eagles
Philadelphia Eagles
San Diego Chargers
Seattle Seahawks
St. Louis Rams
Tampa Bay Buccaneers
Tampa Bay Buccaneers
Tennessee Titans
Washington Redskins

2016 HOME AND AWAY

Rushing Home (2-0)	Att-Yds-Avg 94-476-5.1	Avg/Gm 238.0
Away (1-0)	35-149-4.3	149.0
Passing Home (2-0)	Comp-Att-Yds-TD-Int 43-70-642-5-3	Avg/Gm 321.0
Away (1-0)	31-40-332-1-1	332.0
Total Offense Home (2-0)	Rush-Pass-Total 476-642-1,118 149-332-481	Avg/Gm 559.0
Rush Defense Home (2-0)	Att-Yds-Avg 88-365-4.1	Avg/Gm 182.5
Away (1-0)	40-280-7.0	280.0
Pass Defense Home (2-0) Away (1-0)	Comp-Att-Yds-TD-Int 39-85-502-2-1 23-36-241-2-3	Avg/Gm 251.0 241.0
Total Defense Home (2-0) Away (1-0)	Rush-Pass-Total 365-502-867 280-241-521	Avg/Gm 433.5 521.0





WEST VIRGINIA TOP OFFENSIVE PERFORMANCES

MOUNTA	INEER TOP RUSHING MAR	oks.	
1. 569	Washington & Lee	November 10, 1923	
2. 536	East Carolina	September 28, 2002	
3. 517	Connecticut	November 24, 2007	
4. 478	East Carolina	September 4, 2004	
5. 457	Syracuse	October 14, 2006	
6. 458	Oklahoma	November 17, 2012	
7. 451	Pitt	November 24, 2005	
8. 446	Syracuse	October 30, 1993	
446	Rutgers	November 3, 2001	
10. 437	Pitt	November 16, 2006	
11. 427	Cincinnati	October 17, 1987	
12. 426	Kansas	November 21, 2015	
13 397	East Carolina	September 22, 2007	
14. 394	Eastern Washington	September 9, 2006	
15. 382	Georgia	January 2, 2006	
16. 379	Washington & Lee	November 10, 1923	
379	East Carolina	November 7, 1992	
18. 378	Pitt	September 29, 1990	
19. 376	West Virginia Wesleyan	October 1, 1938	
376	Louisville	November 22, 2008	
MOUNTAINEER TOP PASSING MARKS			

	,,,,,,,,,,,,,,,,,,,,,,,,,,,,,,,,,,,,,,,	TINEEK IOI I NOOIN	U IIII/IIIIU
1	. 656	Baylor	September 29,
2	. 532	Arizona State	January 2
3	8. 511	Maryland	September 13,
4	. 469	UConn	October 8
5	. 463	LSU	September 24
6	. 452	Missouri	December 26,
7	'. 448	James Madison	September 15,

ο.	452	MISSOUTI	December 26, 1998
7.	448	James Madison	September 15, 2012
8.	431	Norfolk State	September 10, 2011
9.	416	Pitt	September 28, 1968
10.	410	Louisville	November 5, 2011

12. 409	Pitt	November 27, 1998
13. 407	Kansas	December 1, 2012
407	Clemson	January 4, 2012
15. 401	Oklahoma State	November 10, 2012
16. 396	Pitt	October 15, 1994
17390	Purdue	September 2, 1995
18. 389	Youngstown State	September 10, 2016
19. 388	Maryland	September 17, 2011
20. 380	Miami	October 24, 1998
21. 376	Oklahoma	September 20, 2014
22. 372	Cincinnati	November 12, 2011
23. 371	Rutgers	November 9, 1996
24. 365	Boston College	October 5, 1996
365	Alabama	August 31, 2014

MOUNTAINEER TOP TOTAL OFFENSE

1. 807	Baylor	September 29, 2012
2. 778	Oklahoma	November 17, 2012
3. 694	Maryland	September 13, 2014
4. 676	Arizona State	January 2, 2016
5. 674	Washington & Lee	November 10, 1923
6. 655	Marshall	September 1, 2012
7. 654	Syracuse	October 30, 1993
8. 647	Kansas	December 1, 2012
9. 643	Bowling Green	October 1, 2011
10. 641	Pitt	October 2, 1965
641	Pitt	November 16, 2006
12. 630	Kansas	November 21, 2015
13. 627	Rutgers	November 3, 2001
14. 624	Youngstown State	September 10, 2016
624	Connecticut	November 24, 2007
16. 623	Pitt	November 27, 1999
17. 621	East Carolina	September 4, 2004
18. 614	Temple	November 13, 1993

CHARTING WVU PLAYERS OF THE WEEK

Game	O-Champ	D-Champ	ST-Champ	O-Scout	D-Scout	Big 12
Missouri	D. Shorts	J. Arndt	M. Molina	A. Marenco	C. Behrndt	
Youngstown State	S. Howard	K. Sharif	B. Kinney	W. Grier	A. Marenco	
vs. BYU	S. Gibson	M. Fleming	N. Meadows	B. Willis	O. Kamara	
Kansas State						
at Texas Tech						
TCU						
at Oklahoma State						
Kansas						
at Texas						
Oklahoma						
at Iowa State						
Baylor						

2012 , 2016 , 2014

, 2011 , 2011 , 1998

WEST VIRGINIA BESTS

Rushing Yards	.569 vs. Washington & Lee	1923
Passing Yards	656 vs. Baylor	2012
Total Yards	807 vs. Baylor	2012
Total First Downs	37 vs. Maryland	2015
Low Rushing Yards All.	30 vs. Florida	1981
Low Passing Yards All.	0 vs. Pitt	1981
Low Total Yards Allowe	d14 vs. Maryland	1919
Fewest First Downs All.	0 vs. Maryland	1919
Longest TD run	96 vs. N. Illinois	1986
Longest Non-TD Run	79 vs. Louisville	2008
Longest TD Reception.	96 vs. Penn State	1973
Longest Non-TD Recep	otion84 vs. Miami	2003
Points (Game)	92 vs. Marshall	1916
Victory Margin	89 vs. Geneva	1951

WEST VIRGINIA BESTS - 2010 DECADE

Rushing Yards	458 vs. Oklahoma '12
Passing Yards	659 vs. Baylor '12
Total Yards	807 vs. Baylor '12
Total First Downs	37 vs Maryland '15
First Downs Rushing	
First Downs Passing	23 vs. LSU '11
Low Rushing Yards All	10 vs. Maryland '10
Low Passing Yards All	29 vs. Ga. Southern '14
Low Total Yards Allowed	122 vs. Towson '14
Fewest First Downs All	7 vs. Towson '14
Fewest 1st Downs Rushing All.	0 vs, Kansas St. '14
Fewest 1st Downs Passing All	2 vs. KU'13,GSU '15
Longest TD run	80 vs. Rutgers '11
Longest Non-TD Run	70 vs. Marshall '12
Longest TD Reception	87 vs. Baylor '12
Longest Non-TD Reception	75 vs. Okla. St. '12
Points (Game)70 vs	. Clemson '11, Baylor '12
Points (Half) 49 vs	. Clemson '11 (First Half)
Points (Qtr)35 v	rs. Clemson '11 (Second)
Victory Margin	54 vs. Towson '14

WEST VIRGINIA BESTS - HOLGORSEN ERA

Rushing Yards	458 vs. Oklahoma '12
Passing Yards	656 vs. Baylor '12
Total Yards	807 vs. Baylor '12
Total First Downs	37 vs. Maryland '15
First Downs Rushing	18 vs. Kansas '15
First Downs Passing	23 vs. LSU '11
Low Rushing Allowed	1 vs. Kansas State '14
Low Passing Yards Allowed	.29 vs. Ga.Southern '15
Low Total Yards Allowed	122 vs. Towson '14
Fewest 1st Downs Allowed	7 vs. Towson '14
Fewest 1st Downs Rushing All	0 vs. Kansas St. '14
Fewest 1st Downs Passing All	2 vs.KU'13,GSU'15
Longest TD run	80 vs. Rutgers '11
Longest Non-TD Run	70 vs. Marshall '12
Longest TD Reception	87 vs. Baylor '12
Longest Non-TD Reception	75 vs. Okla. St. '12
Points (Game)70 vs.	Clemson '11, Baylor '12
Points (Half)49 (Fir	st Half) vs. Clemson '11
Points (Qtr)35 (S	
Victory Margin	54 vs. Towson '14

2016 Big 12 Standings

	Big 12	Pct.	Overall	Pct.
Baylor	1-0	1.000	4-0	1.000
TCU	1-0	1.000	3-1	.750
West Virginia	0-0	.000	3-0	1.000
Kansas State	0-0	.000	2-1	.667
Texas	0-0	.000	2-1	.667
Texas Tech	0-0	.000	2-1	.667
Kansas	0-0	.000	1-2	.333
Oklahoma	0-0	.000	1-2	.333
Oklahoma State	0-1	.000	2-2	.500
Iowa State	0-1	.000	1-3	.250











JeremyTYLER

SPECIAL TEAMS/DEFENSIVE TOUCHDOWNS SINCE 2000

2016

Rasul Douglas 54 interception return vs. BYU

2015

Terrell Chestnut 32 interception return at Kansas Jared Barber 42 fumble return vs. Texas Shelton Gibson 100 kickoff return at Baylor

2014

KJ Dillon 35 interception return vs. Texas A&M Terrell Chestnut 35 fumble recovery vs. TCU Dravon Henry 52 interception return at Oklahoma State

Mario Alford 94 kickoff return vs. Kansas Mario Alford 100 kickoff return vs. Alabama

2013

Karl Joseph 38 fumble return vs. Iowa State Karl Joseph 0 fumble return at Baylor Darwin Cook 32 interception return at Baylor Ishmael Banks 58 interception return vs. Oklahoma State

2012

Tavon Austin 76 punt return vs. TCU Tavon Austin 100 kickoff return vs. Kansas State Doug Rigg 51 fumble return vs. Maryland Isaiah Bruce 43 fumble return vs. Marshall

2011

Darwin Cook 99 fumble return vs. Clemson Pat Miller 52 interception return at USF Tavon Austin 90 kickoff return at USF Julian Miller 0 fumble recovery at Cincinnati Terence Garvin 37 interception return at Maryland Tavon Austin 100 kickoff return vs. Marshall

2009

Sidney Glover 24 interception return at Rutgers Tavon Austin 98 kickoff return vs. UConn

2008

Mortty Ivy 29 interception return vs. Villanova

2007

Reed Williams 0 fumble recovery vs. UConn Eric Wicks 44 fumble return vs. Louisville Keilen Dykes 19 interception return vs. Syracuse

2006

Vaughn Rivers 50 punt return vs. Mississippi State Darius Reynaud 96 kickoff return vs. Maryland

2005

Jamille Addae 40 interception return vs. Pitt Thandi Smith 1 punt return vs. Rutgers Antonio Lewis 77 punt return vs. East Carolina Eric Wicks 31 interception return vs. Syracuse

2004

Mike Lorello 21 interception return vs. Connecticut Eric Wicks 34 interception return vs. Virginia Tech Adam Lehnortt 21 fumble return vs. James Madison

Adam Jones 76 punt return vs. East Carolina

2003

Lance Frazier 64 punt return vs. Temple Adam Jones 47 fumble return vs. Temple Adam Jones 49 interception return vs. Boston College

Adam Jones 87 kickoff return vs. BC Joe Hunter 0 punt return vs. UCF

2002

Arthur Harrison 0 fumble recovery vs. East Carolina

Angel Estrada 43 interception return vs. Rutgers

2001

Shawn Terry 100 kickoff return vs. Maryland Shawn Hackett 10 fumble return vs. Rutgers Shawn Hackett 50 interception return vs. Rutgers

2000

Grant Wiley 22 interception return vs. Boston College

Shawn Hackett 41 interception return vs. Boston College

Grant Wiley 15 interception return vs. Idaho Ben Meighan 36 fumble return vs. VT Shawn Terry 100 kickoff return vs. Syracuse Bryant 49 interception return vs. Rutgers Jason Davis 0 fumble return vs. East Carolina Shawn Terry 89 kickoff return vs. Pitt Lance Frazier 32 interception return vs. Pitt Shawn Terry 99 kickoff return vs. Ole Miss

2016 GAME PROMOTIONS

- ✓ This week's honorary captain is former Mountaineer All-American Reggie Rembert (WR) from Okeechobee, Fla. He lettered for the Mountaineers from 1988-89 and helped lead WVU to a 19-4-1 record and two bowl appearances, including the 1989 national championship game.
- √The Kansas State game also is the annual "Stripe the Stadium" promotion. Fans sitting in even-numbered sections (Sec. 102, 104, 202, 204 etc.), Touchdown Terrace and WVU stu dents seated in the upper level student sections are encouraged to wear Gold. Fans sitting in odd-numbered sections (Sec. 101, 103, 201, 203, etc.) and WVU students seated in the lower level student sections are encouraged to wear Blue. To see a Stripe the Stadium map, visit www.WVUsports.com/StripeTheStadium.
- ✓ WVU golfer and Vienna resident Alan Cooke, will be recognized for winning the 2016 West Virginia State Amateur championship held at The Greenbriar Course and Old White Course in
- ✓WVU Fans also will take part in a "Card Stunt" during today's game as Mountaineer-themed Cards will be given out for fans to hold up during the game to create a WVU message.

2016 SEASON PROMOTIONS

- ✓ Kansas State (10/1) Homecoming; Stripe the Stadium presented by Staples
- √ TCU (10/22) Breast Cancer Awareness presented by WVU Medicine
- √ Kansas (11/5) Mountaineer Week presented by Shoney's
- ✓ Oklahoma (11/19) True Blue presented by GoMart
- ✓ Baylor Senior Day presented by Dan Ryan Builders



Date

MOUNTAINEER 250-YARD PASSING GAMES



SkylerHOWARD

Okyleniow	AND
A/C/Yds	Name
45/51/656	Geno Smith
28/51/532	Skyler Howard
37/49/511	Clint Trickett
38/65/463	Geno Smith
27/45/450	Geno Smith
34/50/429	Marc Bulger
27/37/416	Mike Sherwood
34/39/411	Geno Smith
31/44/410	Geno Smith
26/37/409	Marc Bulger
23/24/407	Geno Smith
32/43/407	Geno Smith
16/39/396	Chad Johnston
22/35/390	Chad Johnston
20/33/389	Skyler Howard
36/49/388	Geno Smith
32/43/380	Marc Bulger
25/41/376	Clint Trickett
29/43/372	Geno Smith
20/34/371	Geno Smith
29/45/365	Clint Trickett
36/54/364	Geno Smith
34/48/360	Oliver Luck
16/25/359	Skyler Howard
25/41/359	Ford Childress
21/37/356	Clint Trickett
24/36/354	Marc Bulger
18/31/354	Chad Johnston
23/28/352	Geno Smith
25/40/353	Marc Bulger
35/40/348	Clint Trickett
26/43/348	Marc Bulger

Opponent **Date** 9/29/2012 **Baylor** Arizona State 1/2/2016 Maryland 9/13/2014 LSU 9/24/2011 Connecticut 10/8/2011 Missouri 12/26/98 9/28/68 James Madison 9/15/2012 Louisville 11/5/2011 Pitt 11/27/98 Kansas 12/1/2012 Clemson 1/4/2012 Pitt 10/15/94 Purdue 9/2/95 Youngstown State 9/10/2016 Maryland 9/17/2011 Miami 10/24/98 Oklahoma 9/20/2014 Cincinnati 11/12/2011 Norfolk State 9/10/2011 Alabama 8/30/2014 Oklahoma State 11/10/2012 Syracuse 11/21/81 Georgia Southern 9/5/2015 Georgia State 9/14/2013 Iowa State 11/30/2012 10/3/98 Navy **Boston College** 10/5/96 Rutgers 12/4/2010 Georgia Tech 12/29/97 9/6/2014 Towson Pitt 11/28/97

A/C/Yds 20/45/346 32/48/346 21/37/341 30/43/338 24/41/338 24/31/334 16/21/334 31/40/332 32/26/332 30/20/331 32/36/323 23/35/322 17/37/321 20/35/320 18/28/320 15/21/318 32/45/316 20/25/314 18/37/314 20/28/312 24/50/309 21/34/309 23/41/308 20/33/306 20/35/302 28/44/301 13/19/298 15/21/297 15/18/296 21/33/294 20/25/293 28/45/293 17/25/291 12/20/290 27/34/286 21/40/285 19/37/285 19/42/281 17/31/281 16/30/280 31/52/279 17/28/279 30/56/278 17/28/274 18/29/273 14/25/271 15/19/270 12/20/269 25/35/268 19/29/268 25/41/267 11/18/267 29/16/266 17/27/265 21/26/263 32/54/260 16/32/259 13/28/257 15/31/257 14/20/257 21/32/257 17/35/256 27/43/254 19/30/254 23/35/253 21/36/253 13/31/252 Name Skyler Howard Marc Bulger Bernie Galiffa Geno Smith Geno Smith Jarrett Brown Chad Johnston **Skyler Howard** Pat White Marc Bulger Geno Smith Clint Trickett Jeff Hostetler Geno Smith Allen McCune **Brad Lewis** Geno Smith Oliver Luck Bernie Galiffa Marc Bulger Clint Trickett Dan Kendra Darren Studstill Mike Sherwood Clint Trickett Clint Trickett Bernie Galiffa Major Harris Allen McCune Skyler Howard Marc Bulger Dan Kendra Chad Johnston Brad Lewis **Brad Lewis** Skyler Howard Jeff Hostetler Skyler Howard Bernie Galiffa Kevin White **Brad Lewis** Jeff Hostetler Geno Smith Darren Studstill Jeff Hostetler Rasheed Marshall Jake Kelchner Oliver Luck Geno Smith Geno Smith Clint Trickett Bernie Galiffa Marc Bulger Oliver Luck Skyler Howard Geno Smith Paul Millard Scott McBrien Marc Bulger Marc Bulger Oliver Luck Dan Kendra Clint Trickett Richard Longfellow **Skyler Howard** Marc Bulger Scott McBrien Major Harris

Opponent Texas A&M 12/29/2014 Miami 10/30/99 Penn State 10/28/72 Maryland 9/22/2012 10/21/2011 Syracuse East Carolina 9/12/2009 11/4/95 Rutgers BYU 9/24/2016 North Carolina 12/27/2008 Pitt 11/27/99 Marshall 9/1/2012 Baylor 10/18/2014 Oklahoma 9/11/82 Oklahoma 11/17/2012 Pitt 10/2/65 Mississippi 12/28/2000 Marshall 9/10/2010 Temple 11/8/80 Pitt 11/4/72 **Boston College** 11/21/98 Oklahoma State 9/28/2013 Villanova 10/29/77 Miami, Fla 10/31/92 East Carolina 11/7/70 Kansas 10/4/2014 Texas Tech 10/11/2014 Virginia 9/23/72 **Boston College** 10/22/88 William & Mary 9/25/65 Maryland 9/26/2015 9/19/98 Maryland Syracuse 11/25/75 Missouri 10/1/94 East Carolina 11/18/2000 Kent State 9/22/2001 Iowa State 11/29/2014 Marvland 9/18/82 Kansas State 12/5/2015 Syracuse 11/20/71 TCU 12/31/84 Maryland 9/29/2001 Rutgers 11/12/83 Texas Tech 10/13/2012 Temple 11/13/93 Penn State 10/22/83 11/22/2003 Syracuse Maryland 9/13/93 Colorado State 9/13/80 10/6/2012 Texas Maryland 9/18/2010 **TCU** 11/2/2013 Svracuse 11/18/72 Temple 10/23/99 Virginia Tech 10/17/81 Liberty 9/12/2015 TCU 11/3/2012 Texas 11/9/2013 Pitt 11/24/2000 Syracuse 11/7/98 Temple 10/10/98 East Carolina 10/31/81 **Boston College** 10/16/76 10/19/2013 Texas Tech Boston U. 10/11/58 Missouri 9/3/2016 Tulsa 9/26/98 Notre Dame 10/21/2000 Pitt 9/30/89





Penn State

10/23/82

12/23/250

19/37/250

Jeff Hostetler



MOUNTAINEER 100-YARD RECEIVERS

Name Stedman Bailey	Yards/Catches 303/13	Team/Year Baylor/2012	Name Tavon Austin	Yards/Catches 123/12	
Stedman Bailey	225/14	Oklahoma State/2012	Chris Henry	123/5	
Kevin White	215/13	Maryland/2014	Zach Abraham	122/3	
Mario Alford Tavon Austin	215/8 215/14	lowa State/2013 Baylor/2012	Tavon Austin Jovon Durante	122/11 121/3	
Chris Henry	209/6	Syracuse/2003	Stedman Bailey	121/8	
Pat Greene	205/12	Pitt/1997	Tavon Austin	121/6	
Stedman Bailey	205/13	Oklahoma/2012	Ross Herron	121/7	
Rahsaan Vanterpool	205/9	Pitt/1994	Chris Henry	119/4	
David Saunders Calvin Phillips	191/8 190/5	Boston College/1996 Cal-Fullerton/1988	Shelton Gibson	118/6	
Oscar Patrick	190/10	Penn State/1968	Stedman Bailey Chris Henry	118/8 118/8	
Shawn Foreman	189/11	Missouri/1998	Bob Dunlevy	118/4	
Tavon Austin	187/11	LSU/2011	Travis Garvin	117/3	
Zach Abraham	180/6	Pitt/1994	Phil Braxton	117/3	
Tavon Austin Antonio Brown	179/13 179/6	Maryland/2012 East Carolina/2000	Ka'Raun White	116/4	
Stedman Bailey	178/7	Connecticut/2011	Antonio Brown	116/8	
David Saunders	178/11	Rutgers/1996	Stedman Bailey Jock Sanders	115/8 115/12	
Chris Henry	176/4	Rutgers/2003	Shawn Foreman	115/12	
Kevin White	173/10	Oklahoma/2014	Rahsaan Vanterpool	115/10	
Stedman Bailey Mike Baker	173/13 172/8	James Madison/2012 Rutgers/1993	Steve Lewis	115/5	
Shelton Gibson	171/6	Youngstown State/2016	Danny Buggs	115/5	
Shawn Foreman	164/6	Rutgers/1996	Tom Yeater	115/3	
Stedman Bailey	159/11	Kansas/2012	J.D. Woods Calvin Phillips	114/13 114/4	
Antonio Brown	156/6	Ole Miss/2000	Tavon Austin	113/11	
Shawn Foreman Khori Ivy	158/9 155/7	Miami/1998 Temple/2000	Stedman Bailey	113/8	
Shawn Foreman	153/10	Boston College/1997	Khori Ivy	113/6	
Rahsaan Vanterpool	152/9	Boston College/1996	David Saunders	113/7	
Willie Drewrey	152/6	TČU/1984	John Talley	113/4	
Gary Mullen	152/7	Virginia/1984	Oscar Patrick Oscar Patrick	113/7 113/5	
Danny Buggs Lovett Purnell	151/6 149/8	Illinois/1973 Purdue/1995	Stedman Bailey	112/4	
David Saunders	149/8	Rutgers/1995	Steve Lewis	112/7	
Shelton Gibson	148/6	Iowa State/2015	Rahsaan Vanterpool	111/3	
Rich Hollins	148/6	Virginia Tech/1981	Ed Hill	111/4	
Rich Hollins	148/8	Maryland/1981	Danny Buggs	111/4	
Reggie Rembert Shelton Gibson	145/5 144/4	Pitt/1989 BYU/2016	Oscar Patrick Tavon Austin	111/7 111/4	
Kevin White	143/9	Alabama/2014	Darius Reynaud	110/5	
Shelton Gibson	143/4	Arizona State/2016	David Saunders	110/6	
Khori Ivy	142/9	Miami/1999	Shawn Foreman	110/12	
Cedric Thomas	142/7	Temple/1980	Rahsaan Vanterpool	110/8	
Darrell Miller Danny Buggs	141/8 140/6	Virginia/1981 William & Mary/1972	Scott MacDonald	110/5	
Jerry Porter	139/3	Pitt/1999	Jordan Thompson Devon Brown	109/6 109/4	
Bob Dunlevy	139/5	William & Mary/1965	Jay Kearney	109/5	
Milt Clegg	139/8	Syracuse/1964	Rich Hollins	109/4	
Jim Braxton Terry Fairbanks	138/5	East Carolina/1970	Oscar Patrick	109/5	
Mario Alford	138/4 136/7	Boston U./1958 Oklahoma State/2014	Oscar Patrick	109/5	
Rahsaan Vanterpool	135/6	Temple/1995	Phil Braxton	108/2	
James Jett	135/5	Cincinnati/1990	Phil Braxton Antonio Brown	108/4 108/10	
Darius Reynaud	134/9	Marshall/2007	Zach Abraham	107/7	
Lovett Purnell	134/3	Rutgers/1995	Tavon Austin	106/7	
Reggie Rembert Kevin White	134/5 132/16	Ball State/1989 Texas/2014	Miquelle Henderson	106/5	
Kevin White	132/8	Baylor/2014	Jay Kearney	106/4	
Kevin White	132/6	Kansas/2014	Jay Kearney	106/5 106/4	
Chris Henry	132/5	Boston College/2003	Harvey Smith Charles Becca	106/3	
Marshall Mills Daikiel Shorts	132/7	Virginia/1972 Missouri/2016	Miguelle Henderson	105/8	
Mario Alford	131/8 131/11	Maryland/2014	Anthony Becht	105/5	
Ivan McCartney	131/6	Connecticut/2011	David Saunders	105/8	
Shelton Gibson	130/3	Georgia Southern/2015	Randy Swinson	105/7	
Kevin White	130/7	Baylor/2013	Stedman Bailey	104/9 104/6	
Stedman Bailey	130/7	Syracuse/2011	Stedman Bailey Jav Kearney	104/3	
Steve Slaton David Saunders	130/6 130/9	Pitt/2006 North Carolina/1996	Reggie Rembert	104/5	
David Saunders	130/6	Purdue/1995	John Talley	104/7	
Ed Hill	130/9	Miami/1992	Danny Buggs	103/8	
Cedric Thomas	130/7	Villanova/1977	Tavon Austin	102/10	
Kevin White	129/7	Texas A&M/2014	James Jett	102/5	
Greg Dykes Jordan Thompson	128/5 127/5	South Carolina/1989 Kansas State/2015	Tavon Austin Mario Alford	102/10 101/7	
Tavon Austin	126/9	Cincinnati/2011	Kevin White	101/7	
Shawn Foreman	126/7	East Carolina/1997	Ivan McCartney	101/8	
Mike Baker	126/8	Maryland/1993	David Saunders	101/5	
Danny Buggs	126/7	Penn State/1972	James Jett	101/3	
Bill Marker Jay Kearney	126/5 125/3	Penn State/1953 Missouri/1993	Tavon Austin	101/11	
Cedric Thomas	125/3	Colorado State/1980	Rich Hollins Steve Lewis	101/3 101/5	
Nate Stephens	125/5	William & Mary/1971	Richard Rader	101/3	
	125/5 124/4 123/13	William & Mary/1971 Georgia Tech/1997 Texas Tech/2014	Richard Rader Darrell Miller	101/3 100/5	

Team/Year Clemson/2012 UCF/2003 Temple/1994

Rutgers/2004 Maryland/2015 Louisville/2011 Boston College/2004 Syracuse/1965 Virginia Tech/2003 Pitt/2000 Arizona State/2016 Kent State/2001 LSU/2011 Auburn/2009 Pitt/1998 Ball State/1994 California/1978 Pitt/1972 Oregon State/1962 Baylor/2012 Penn State/1988 James Madison/2012 Maryland/2011 Pitt/1998

Syracuse/1996 Syracuse/1987 Virginia Tech/1968 Penn State/1967

Bowling Green/2011
Colorado State/1978
Louisiana Tech/1994
Temple/1993
Boston College/1973
Villanova/1968
Kansas/2012
East Carolina/2006
Syracuse/1998
Georgia Tech/1997
Purdue/1996
N.C. State/1975
Texas Tech/2014
Norfolk State/2011
Penn State/1992
Maryland/1983
Richmond/1968
Villanova/1967
Pitt/2002

Virginia/2002 Waryland/2001 South Carolina/1994 Maryland/2010

Wisconsin/2002 Rutgers/1993 Boston College/1993 Syracuse/1985 Temple/1948 Cincinnati/2002 Boston College/1999

East Carolina/1996 Penn State/1977 Marshall/2012 Cincinnati/2011

Maryland/2011 Temple/1998 Louisiana Tech/1992 TCU/2012

Oklahoma/1982 Boston College/1976 Pitt/1965 Florida State/1982 UNLV/2010

Maryland/1993 Syracuse/1989 Syracuse/1986 Temple/1974 Texas/2012 Maryland/1990 Pitt/2011 Oklahoma/2014 Towson/2014

Maryland/2011 Georgia Southern/2015 Syracuse/2012 Rutgers/2010 Western Reserve/1950



WEST VIRGINIA DEPTH CHART

CAREER GAMES PLAYED/STARTS

CAREER DAMES I LA			J		
	GP/GS	2016	2015	2014	2013
*Christian Brown, r-Jr., DL	43/17	3/3	13/13	12/1	4/0
Jarrod Harper, r-Jr. S	41/12	3/3	13/9	13/0	12/0
Daikiel Shorts, Jr., WR	41/26	3/3	13/10	13/4	12/9
Tyler Orlosky, r-Jr., OL	40/32	3/3	13/13	13/13	11/3
Justin Arndt, r-Jr., LB	38/3	3/3	13/0	13/0	9/0
Noble Nwachukwu, r-Jr., DL	38/29	3/3	13/13	13/13	9/0
Jeremy Tyler, Jr., S	36/4	3/3	12/0	13/0	8/1
Josh Lambert, r-Jr., K	36/0	0/0	12/0	13/0	11/0
Adam Pankey, r-Jr., OL	35/26	2/1	12/12	13/13	8/0
Sean Walters, r-Jr., LB	33/3	3/3	12/0	6/0	12/0
*Nana Kyeremeh, r-Jr., CB	33/1	3/0	13`/0	4/0	0/0
Devonte Mathis, r-Jr., WR	29/2	3/0	10/2	8/0	8/0
Al-Rasheed Benton, r-So., LB	29/4	3/3	13/1	13/0	
Shelton Gibson, r-So., WR	28/16	3/3	13/13	12/0	
Darrien Howard, Sr., DL	28/3	3/3	13/0	8/0	4/0
Rushel Shell, r-Jr., RB	28/14	3/3	13/3	12/8	
Elijah Wellman, r-So., RB/FB	28/5	3/0	13/5	12/0	
Marvin Gross, r-So., LB	27/0	3/0	13/0	0/0	11/0
Dravon Askew-Henry, So., S	26/26	0/0	13/13	13/13	
Xavier Preston, So., LB	24/0	2/0	13/0	9/0	
Tony Matteo, r-Jr., OL	20/5	3/3	12/1	5/1	
Skyler Howard, Jr., QB	20/18	3/3	13/13	4/2	
Jon Lewis, r-So., DL	17/0	3/0	6/0	8/0	
Marcell Lazard, r-So., OL	17/9	3/3	12/6	2/0	
Kyle Bosch, r-So., OL	16/16	3/3	13/13		
Gary Jennings, Fr., WR	16/0	3/0	13/0		
Grant Lingafelter, r-So., OL	16/0	2/0	9/0	5/0	
Khairi Shariff, r-Jr., CB	16/0	3/0	13/0		
Jovon Durante, Fr., WR	15/11	3/2	12/9		
William Crest, Jr., r-Fr., QB	14/0	2/0	11/0	1/0	
Rasul Douglas, Jr., CB	14/2	3/1	11/0		
Hodari Christian, r-So., LB	12/0	3/0	7/0	2/0	
Ka'Raun White, r-So., WR	12/5	3/3	9/2		
Yodny Cajuste, r-Fr., OL	8/7	1/1	7/6		
Mike Molina, r-So., K	8/0	3/0	3/0	2/0	
Shane Commodore, r-So., S	8/0	3/0	5/0		
Nick Meadows, r-So., LS	6/0	3/0	2/0	1/0	
Sylvester Townes, r-Jr., OL	5/0	2/0	3/0		
Jaleel Fields, r-Fr., DL	4/0	0/0	4/0		
Antonio Crawford, r-Sr., CB	3/3	3/3			
Justin Crawford, Jr., RB	3/1	3/1			
Reese Donahue, Fr., DL	3/0	3/0			
Rob Dowdy, r-Fr., TE/OL	3/0	3/0			
Michael Ferns, r-So., TE/FB	3/0	3/0			
Maurice Fleming, r-Sr., CB	3/1	3/1			
Billy Kinney, r-So., P	3/0	3/0			
David Long, r-Fr., LB	3/0	3/0			
Colton McKivitz, r-Fr., OL	3/1	3/1			
Kennedy McKoy, Fr., RB	3/0	3/0			
Adam Shuler, r-Fr., DL	3/0	3/0			
Kyzir White, Jr., S	3/3	3/3			
	2/0	1/0	1/0		
Ricky Rogers, r-Fr., WR		2/0			
Toyous Avery, r-So., S	2/0				
Alec Shriner, r-Fr., DL	2/0	2/0			
Jordan Adams, r-Fr., CB	1/0	1/0			
Elijah Battle, Jr., CB	1/0	1/0			
Chris Chugunov, r-Fr., QB	1/0	1/0			
Mike Daniels, Jr., CB	1/0	1/0			
Adam Hensley, Fr., LB	1/0	1/0			
Zach Sandwisch, Fr., LB	1/0	1/0			
Marcus Simms, Fr., WR	1/0	1/0			
Steve Smothers, Fr., WR	1/0	1/0			
Stone Wolfley, r-Fr., TE/FB	1/0	1/0			

^{* -} includes 2012 totals for Nana Kyeremeh (13/1)

OFFENSE								
Position	No.	Name	Ht.	Wt.	CI.	GP	GS	Hometown
WR (X)	1	Shelton Gibson	5-11	195	r-Jr.	28	16	Cleveland, Ohio
_	12	Gary Jennings	6-1	207	So.	16	0	Stafford, Va.
LT	57	Adam Pankey	6-5	316	r-Sr.	35	26	Hamilton, Ohio
	74	Sylvester Townes	6-6	310	r-Sr.	5	0	Memphis, Tenn.
LG	70 71	Tony Matteo Rob Dowdy	6-4 6-4	294 290	r-Sr. r-Fr.	20 3	5 0	Clinton, Ohio Westerville, Ohio
С	65	Tyler Orlosky	6-4	296	r-Sr.	40	32	Cleveland, Ohio
•	79	Matt Jones	6-3	316	r-Fr	0	0	Hubbard, Ohio
RG	*62	Kyle Bosch	6-5	310	r-Jr.	22	19	St. Charles, III.
	56	Grant Lingafelter	6-6	306	r-Jr.	16	0	Chagrin Falls, Ohio
RT	77	Marcell Lazard	6-5	306	r-Jr.	17	9	Bloomfield, N.J.
or	53	Colton McKivitz	6-7	295	r-Fr.	3	1	Jacobsburg, Ohio
R (Y)	6	Daikiel Shorts Jr.	6-1	204	Sr.	41	26	Clayton, N.J
	5	Jovon Durante	6-0	165	So.	15	11	Miami, Fla.
WR (Z)	2	Ka'Raun White	6-1	198	r-Jr.	12	5	Macungie, Pa.
	82	Devonte Mathis	6-1	220	r-Sr.	29	2	Miami, Fla.
QB	3	Skyler Howard	6-0	207	Sr.	20	18	Fort Worth, Texas
	11	Chris Chugunov	6-1	203	r-Fr.	1	0	Skillman, N.J.
FB	16	William Crest Jr.	6-2 6-1	210	r-So.	14	0	Baltimore, Md.
гв	28 47	Elijah Wellman Michael Ferns	6-1 6-2	235 245	r-Jr. r-So.	28 3	5 0	Huntington, W.Va. St. Clairsville, Ohio
RB	7	Rushel Shell III	0-∠ 5-10	220	r-Sr.	28	14	Hopewell. Pa.
n D	25	Justin Crawford	6-1	190	Jr.	3	1	Columbus, Ga.
	4	Kennedy McKoy	6-0	201	Fr.	3	Ö	Lexington, N.C.
DEELNOE								
DEFENSE								
Position	No.	Name	Ht.	Wt.	CI.	GP	GS	Hometown
DE	97	Noble Nwachukwu	6-2	275	r-Sr.	38	29	Wylie, Texas
NT	88	Adam Shuler II	6-4	270	r-Fr.	3	0	Longwood, Fla.
NT	49 67	Darrien Howard Alec Shriner	6-1 6-4	297 286	Sr. r-Fr.	28 2	3	Dayton, Ohio Oviedo, Fla.
DE	95	Christian Brown	6-2	298	r-Sr.	43	17	Fort Myers, Fla.
	92	Jon Lewis	6-3	265	r-Jr.	17	0	Morgantown, W.Va
SAM	30	Justin Arndt	5-11	215	r-Sr.	38	3	Martinsburg, W.Va.
	5	Xavier Preston	6-2	240	Jr.	24	0	Stuart. Fla.
MIKE	3	Al-Rasheed Benton	6-1	235	r-Jr.	29	4	Newark, N.J.
	44	Hodari Christian	6-0	225	r-Jr.	12	0	McKeesport, Pa.
WILL	27	Sean Walters	6-2	228	r-Sr.	33	3	Hollywood, Fla.
	11	David Long	5-11	225	r-Fr.	3	0	Cincinnati, Ohio
FCB	1	Antonio Crawford	5-10	185	r-Sr.	3	3	Miami, Fla.
	14	Nana Kyeremeh	5-11	192	r-Sr.	33	1	Worthington, Ohio
FS	2	Jeremy Tyler	5-11	210	Sr.	36	4	Lithonia, Ga.
	16	Toyous Avery	5-10	200	r-So.	2	0	Covington, Ga.
SPUR	8	Kyzir White	6-3	212	Jr.	3	3	Macungie, Pa.
	18	Marvin Gross Jr.	6-3	208	r-Jr.	27	0	Baltimore, Md.
BS	22	Jarrod Harper	6-0	210	r-Sr.	41	12	Frostburg, Md.
BCB	7	Khairi Sharif	5-8	184	r-Sr.	16	0	Houston, Texas
ВСВ	13 24	Rasul Douglas Maurice Fleming	6-2 5-11	208 203	r-Sr. r-Sr.	14 3	2	East Orange, N.J. Chicago, III.

SPECIAL TEAMS

OI LUIAL I LAMO									
Position	No.	Name	Ht.	Wt.	CI.	GP	GS	Hometown	
K	48	Mike Molina	5-8	180	r-Jr.	8	0	Hurricane, W.Va.	
	86	Josh Lambert	6-0	203	r-Sr.	37	0	Garland, Texas	
P	15	Billy Kinney	6-4	207	r-So.	3	0	Morgantown, W.Va.	
	80	Jonn Young	6-0	202	Fr.	0	0	Advance, N.C.	
LS	46	Nick Meadows	5-11	238	r-Jr.	6	0	Princeton, W.Va.	
	43	R.C. Brunstetter	6-3	230	r-So	0	0	Mocksville, N.C.	
Н	15	Billy Kinney	6-4	207	r-So.	3	0	Morgantown, W.Va.	
	80	Jonn Young	6-0	202	Fr.	0	0	Advance, N.C.	
KO	48	Mike Molina	5-8	180	r-Jr.	8	0	Hurricane, W.Va.	
	15	Billy Kinney	6-4	207	r-So.	3	0	Morgantown, W.Va.	
PR	12	Gary Jennings	6-2	207	So.	16	0	Stafford, Va.	
KR	1	Shelton Gibson	5-11	195	r-Jr.	28	0	Cleveland, Ohio	
	12	Gary Jennings	6-2	207	So.	16	0	Stafford, Va.	

^{* -} Bosch's Games Played/Started include Michigan numbers (6/3)







^{* -} Includes 2012 totals for Christian Brown (11/0)



RECORD UNDER HOLGORSEN

overall	.39-28
playing at homeplaying on the road	23-12
playing at a neutral site	4-4
vs. ranked opponents	6-14
in bowl gamesin overtime	
more than 7 days to prepare	15-9
in August	1-1
in September	
in Octoberin November	8-10 9-10
in December	
in January	2-0
outrushing opponentwhen rushing for 200 yards	26-7
when rushing for 300 yards	5-1
outrushed by opponent	.13-21
outpassing opponentwhen passing for 300 yards	29-14
when passing for 400 yards	8-3
when passing for 500 yards	3-0
when passing for 600 yards	
outpassed by opponentwhen allowing 200 yards passing	22-22
when allowing 250 yards passing	14-16
when allowing 300+ yards passing	7-10
more total offense than opponentwhen having 400+ total offense	32-10
when having 500+ total offense	19-5
when having 600+ total offense	10-1
when having 700+ total offensewhen having 800+ total offense	1-1
same total offense as opponent	1-0
less total offense than opponent	6-18
when allowing 400+ total offense	17-20
when allowing 500+ total offensecommitting fewer turnovers	4-11
committing more turnovers	.12-18
turnovers are even	10-3
0-30:00 of time of possession	22-20
scoring first	
opponent scores first	.11-20
leading after the 1st quarter	22-8
trailing after the 1st quartertied after the 1st quarter	
leading at halftime	
trailing at halftime	7-19
tied at halftimeleading after the 3rd quarter	
trailing after the 3rd quarter	
tied after the 3rd quarter	2-0
scoring 0-10 points	
scoring 11-20 pointsscoring 21-30 points	
scoring 31-40 points	
scoring 41-plus points	18-3
opponent scores 0-10 pointsopponent scores 11-20 points	
opponent scores 21-30 points	
opponent scores 31-40 points	.10-26
opponent scores 41-plus points	
individual 100-yard rusher	
opponent 100-yard rusheropponent less than 100-yards rushing	.13-12 10-2
opponent 100-yard rusheropponent less than 100-yards rushingindividual 1 100-yard receiver	.13-12 10-2 .26-13
opponent 100-yard rusheropponent less than 100-yards rushingindividual 1 100-yard receiverindividual 2 100-yard receivers	.13-12 10-2 .26-13 10-2
opponent 100-yard rusheropponent less than 100-yards rushingindividual 1 100-yard receiver	.13-12 10-2 .26-13 10-2
opponent 100-yard rusher	.13-12 10-2 .26-13 10-2 2-0 .12-16

WEST VIRGINIA HEAD COACH DANA HOLGORSEN - SIXTH YEAR



COACHING HIGHLIGHTS

West Virginia

- ✓ Has had 14 players earn All-America honors
- ✓ Has had at least one Top 15 draft pick in four of the past five years, only coach to accomplish this feat
- ✓ Has had four NFL Top-15 draft picks during the past five years, tying for No. 2 nationally
- ✓ Has had nine NFL draft picks in first three rounds in the past five years, most in Big 12
 ✓ Has had 17 players drafted in five years at WVU, third-most in the Big 12

- ✓ Has had four wide receivers drafted since 2013, tied nationally for most during that time
 ✓ Since becoming offensive coordinator at Texas Tech in 2005, his offenses have averaged an outstanding 37.4 points per game over that 11-year period
- His passing offenses and total offensive output have ranked in the Top 10 nationally all but three years during the 11 year span since he became offensive coordinator at Texas Tech in 2005
- ✓ His former pupils have earned 10 national awards and also has had 10 earn finalist honors
- ✓ Had eight quarterbacks pass for 4,000 or more yards and throw for 30 or more touchdowns in a season
- ✓ Had 14 receivers finish with 1,000 or more yards in a season, including 10 finish with 90 or more receptions and 12 finish with double figure TD receptions in a season
- ✓ His 39 wins puts him in sixth place on the all-time WVU coaching win list; needs four more to move past Bobby Bowden into fifth place
- ✓ Only coach in West Virginia history to have coached a team with at least 450 rushing yards in a game (Oklahoma, 2012) and at least 450 yards passing in a game (five times)
- ✓ Has six wins over Top 25 opponents in his six-year tenure at WVU

✓ Has led the Mountaineers to a 3-0 start for the 2016 season; WVU is receiving votes in both national polls

- ✓ Finished the season with an 8-5 overall record and a 4-5 mark in the Big 12 Conference, tying for fifth
- ✓ The eight wins were the most in a season since becoming a member of the Big 12 Conference
- ✓ Led the Mountaineers to a 43-42 victory in the Motel 6 Cactus Bowl, his fourth bowl appearance in five years
- ✓ Tied or broke 19 individual or team, school and Cactus Bowl records and produced 11 NCAA Top 10 Bowl Rankings
- Seventeen players had their degrees in hand when the Cactus bowl was played, ranking among the Top 10 nationally in number of graduates playing in a bowl game
- Seven All-Big 12 Academic Team selections
- ✓ Twenty-Nine players were named to the Big 12 Commissioner's Honor Roll for the fall semester
 ✓ Twenty-Six players were named to the Big 12 Commissioner's Honor Roll for the spring semester
 ✓ Two All-American selections, Nick Kwiatkoski and Karl Joseph, named to three teams
- ✓ WVU had nine players named to the coaches' All-Big 12 team selections, including three on the first team
- ✓ Led Mountaineers to a Top 25 national ranking for the fourth year, reaching as high as No. 21 in the Coaches' Poll
- ✓ Wendell Smallwood became Holgorsen's second WVU running back and fourth overall to hit the 1,000-yard rushing plateau (1,519)
- WVU's offense was No. 17 nationally in rushing offense, No. 18 in first down offense and No. 23 in total offense
- ✓ WVU's defense was ranked No. 2 nationally in interceptions, No. 5 in turnovers gained, tied for No. 8 in number of defensive three-and-outs, No. 11 in opponents third-down defense and No. 15 in turnover margin
- ✓ WVU's special teams were ranked No. 11 in kickoff returns, No. 22 in net punting and punt return defense

2014

- √ Finished with a 7-6 overall record and a 5-4 record in Big 12 play, tying for fourth place, WVU's highest league finish in the Big 12
- ✓ Led the Mountaineers to a Liberty Bowl berth, his third bowl appearance in four seasons at WVU
- ✓ Four Mountaineers earned 28 All-America honors.
- ✓ WVU had four players named to the coaches' All-Big 12 teams and five players selected to the Associated Press
- ✓ Kevin White was a finalist for the Fred Biletnikoff Award and a semifinalist for the Maxwell Award.
- ✓ White was No. 6 nationally in receptions per game, receiving yards, No. 8 in receiving yards per game and No. 19 in receiving touchdowns.
- ✓ White was the third Mountaineer to finish with more than 100 receptions in a season and the eighth to have 1,000 or more receiving yards.
- White's 109 receptions were third most in the nation and his 1,447 yards were sixth most



West Virginia Head Coach Dana Holgorsen - Sixth Year

Year	School	Position	Record
2016	West Virginia	Head Coach	3-0
2015	West Virginia	Head Coach	8-5
		Cactus Bowl Champions	
2014	West Virginia	Head Coach	7-0
		Liberty Bowl	
2013	West Virginia	Head Coach	4-8
2012	West Virginia	Head Coach	7-6
		Pinstripe Bowl	
2011	West Virginia	Head Coach	10-3
		Big East Champions	
		Orange Bowl Champions	
2010	Oklahoma State	Offensive Coordinator/Quarterbacks	11-2
		Alamo Bowl Champions	
2009	Houston	Offensive Coordinator/Quarterbacks	10-4
		Armed Forces Bowl	
2008	Houston	Offensive Coordinator/Quarterbacks	8-
		Armed Forces Bowl Champions	
2007	Texas Tech	Co-Offensive Coordinator/Inside Receivers	9-4
		Gator Bowl Champions	
2006	Texas Tech	Co-Offensive Coordinator/Inside Receivers	8-
		Insight.com Bowl Champions	
2005	Texas Tech	Co-Offensive Coordinator/Inside Receivers	9-3
		Cotton Bowl	
2004	Texas Tech	Inside Receivers	8-4
		Holiday Bowl Champions	
2003	Texas Tech	Inside Receivers	8-4
0000		Houston Bowl Champions	
2002	Texas Tech	Inside Receivers	9-
0004	Torres Torres	Tangerine Bowl Champions	
2001	Texas Tech	Inside Receivers Alamo Bowl	7-5
0000	Towar Took		7.
2000	Texas Tech	Inside Receivers	7-6
1000	Wingsto	Galleryfurniture.com Bowl Quarterbacks/Wide Receivers	3-8
<u>1999</u> 1998	Wingate Mississippi College	Quarterbacks/Wide Receivers /Special Teams	4-6
1996 1997	Mississippi College	Quarterbacks/Wide Receivers /Special Teams	8-2
1997	wiississippi College	American Southwest Conference Champions	0-2
1996	Mississippi College	Quarterbacks/Wide Receivers /Special Teams	4-8
1995	Valdosta State	Quarterbacks/Wide Receivers /Special Teams	6-5
1995 1994	Valdosta State	Quarterbacks/Wide Receivers /Special Teams Quarterbacks/Wide Receivers /Special Teams	11-2
1334	valuusta State	NCAA II National Quarterfinalist	11-2
1993	Valdosta State	Quarterbacks/Wide Receivers /Special Teams	8-3
1000		a - 39-28 Overall - 39-28 (Sixth Season)	0-0

- ✓ Three receivers have had seven straight 100-yard receiving performances since 2000, Michael Crabtree, Justin Blackmon and Kevin White, all three coached by Holgorsen.
- ✓ Kickoff returner Mario Alford was No. 8 nationally in kickoff return yards per game.
- ✓ Josh Lambert was a finalist for the Lou Groza Award, college football's top kicker
- ✓ Lambert finished No. 1 nationally in field goals per game and No. 8 in scoring
- ✓ Lambert set the NCAA record for most field goals made of 40 yards or more in a season (16) and tied the mark for games with the most multiple field goals (10).
- \checkmark Lambert's 30 field goals made in the season tied the school record for most made in a season and was the most made in the nation.
- Clint Trickett was a semifinalist for the Davey O'Brien Award
- ✓ Trickett was No. 6 in the nation in completions per game, No. 10 in passing yards per game, No. 11 in completion percentage, No. 21 in total offense, No. 22 in passing yards, No. 33 in passing efficiency and No. 54 in passing touchdowns.
- Trickett was the third Mountaineer to finish with more than 3,000 yards passing in a season
- Austin was the recipient of the Jet Award, the nation's top returner
- ✓ Shaq Riddick was named the Big 12 Conference Defensive Newcomer of the Year
- ✓ Defeated No. 4 Baylor for his sixth win over a Top 25 and first over a Top 10 team
- ✓ WVU was ranked in the Top 25 for three weeks, including as high as No. 20

- ✓ Defeated No. 11 Oklahoma State for his fifth win over a Top 25 team at WVU
- ✓ Had six players earn All-Big 12 Conference honors, including Charles Sims who was a first-team
- Sims also was named the Big 12 Conference Newcomer of the Year
- ✓ Sims and Will Clarke were drafted in the third round of the NFL Draft, giving him six players drafted in the Top three rounds

2012

- ✓ Served as West Virginia's Campaign Chair for United Way, raising more than \$330,000, exceeding the goal ✓ Led football program into its first year of competition in the Big 12 Conference reaching as high as No. 4 in USA Today Coaches' Poll and No. 5 in the AP Poll

HOLGORSEN'S OFFENSIVE OUTPUT

✓ Since 2005, Dana Holgorsen has been the mastermind behind some of the nation's most prolific offenses. Starting as the offensive coordinator at Texas Tech, then Houston and Oklahoma State, and now as the head coach at West Virginia, his offensive units are known for their ability to move the ball, pile up yardage and score a plethora of points.

a plethora of points.		
4,000-Yard Passers		
Graham Harrell/Texas Tech	2007	5,706
Case Keenum/Houston	2009	5,671
Case Keenum/Houston Graham Harrell/Texas Tech	2008 2006	5,020 4,555
Geno Smith/West Virginia	2011	4,385
Brandon Weeden/Oklahoma State	2010	4,277
Cody Hodges/Texas Tech	2005	4,238
Geno Smith/West Virginia	2012	4,205
30+ Passing Touchdowns		
Graham Harrell/Texas Tech	2007	48
Case Keenum/Houston	2009	44 44
Case Keenum/Houston Geno Smith/West Virginia	2008 2012	42
Graham Harrell/Texas Tech	2006	38
Brandon Weeden/Oklahoma State	2010	34
Geno Smith/West Virginia	2011	31
Cody Hodges/Texas Tech	2005	31
1,000-Yard Rushers		
Kendall Hunter/Oklahoma State	2010	1,548
Wendell Smallwood/West Virginia Bryce Beall/Houston	2015 2008	1,519 1,247
Charles Sims/West Virginia	2008	1,095
Onanes Sims/West Virginia	2013	1,095
1,000-Yard Receivers		
Michael Crabtree/Texas Tech	2007	1,962
Justin Blackmon/Oklahoma State	2010	1,782
Stedman Bailey/West Virginia	2012	1,622
Kevin White, West Virginia	2014	1,447
Joe Filani/Texas Tech	2006	1,300
Tavon Austin/West Virginia	2012	1,289
Stedman Bailey/West Virginia Danny Amendola/Texas Tech	2011 2007	1,279
James Cleveland/Houston	2007	1,245 1,214
Tavon Austin/West Virginia	2011	1,186
Joe Filani/Texas Tech	2005	1,048
Tyron Carrier/Houston	2009	1,029
Tyron Carrier/Houston	2008	1,026
Patrick Edwards/Houston	2009	1,021
90+ Receptions	2007	134
Michael Crabtree/Texas Tech Tavon Austin, West Virginia	2007	114
Stedman Bailey/West Virginia	2012	114
Justin Blackmon/Oklahoma State	2010	111
Kevin White/West Virginia	2014	109
Danny Amendola/Texas Tech	2007	109
James Cleveland/Houston	2009	104
Tavon Austin/West Virginia	2011	101
Tyron Carrier/Houston	2009	91
Joe Filani/Texas Tech	2006	91
Double-Digit Receiving Touchdowns		
Stedman Bailey/West Virginia	2012	25
Michael Crabtree/Texas Tech	2007	22
Justin Blackmon/Oklahoma State	2010	20
James Cleveland/Houston	2009	14
Joe Filani/Texas Tech	2006	13
Tavon Austin/West Virginia	2012	12
Stedman Bailey/West Virginia	2011	12
Mario Alford/West Virginia Mark Hafner/Houston	2014 2009	11 11
Robert Johnson/Texas Tech	2009	11
Kevin White/West Virginia	2014	10
Jarrett Hicks/Texas Tech	2005	10
Double-Digit Rushing Touchdowns		
Taureen Henderson/Texas Tech	2005	17
Kendall Hunter/Oklahoma State	2010	16
Bryce Beall/Houston	2008	13
Shawne Alston/West Virginia Charles Sims/West Virginia	2011 2013	12 11
Shannon Woods/Texas Tech	2013	10
	2000	10
1,800-Yard All-Purpose Yards		
Tavon Austin/West Virginia	2012	2,910
Tavon Austin/West Virginia	2011	2,574
Tyrone Carrier/Houston	2009	2,213
Michael Crabtree/Texas Tech	2007	1,978
Justin Blackmon/Oklahoma State Tvron Carrier/Houston	2010 2008	1,866 1.844





Tyron Carrier/Houston Shannon Woods/Texas Tech

#HailWV

1,844 1.808

2008 2006



Offensive Output Under Holgorsen (Continued)

Team Rankings

2016 (West Virginia)
Sacks Allowed - No. 4
Tackles for Loss Allowed - No. 9
Completion Percentage - No. 10 Total Offense - No. 12

Passing Offense - No. 18 Third-Down Conversions - No. 18

2015 (West Virginia)

2015 (West Virginia)
Turnover Margin - No. 15
Rushing Offense - No. 17
First Down Offense - No. 18
Passing Yards Per Completion - No. 20
Total Offense - No. 23
Scoring Offense - No. 35

2014 (West Virginia)

Passing Offense - No. 9 First Down Offense - No. 11 Total Offense - No. 12 Completion Percentage - No. 23

2012 (West Virginia) Passing Efficiency – No. 5 Scoring Offense - No. 9 Passing Offense – No. 10 Total Offense – No. 10 First Down Offense – No. 14

2011 (West Virginia)

Passing Offense – No. 6 Red Zone Offense – No. 11 Scoring Offense – No. 13 Total Offense – No. 15 Passing Efficiency - No. 19 First Down Offense - No. 27

2010 (Oklahoma State)

Passing Offense – No. 1
Passing Offense – No. 2
Total Offense – No. 3
Scoring Offense – No. 3
First Down Offense – No. 4 Tackles for Loss Allowed – No. 6 Sacks Allowed – No. 7 Passing Efficiency – No. 12

2009 (Houston)

Passing Offense – No. 1 Total Offense – No. 1 Scoring Offense – No. 1 First Down Offense - No. 1 Tackles for Loss Allowed – No. 2
Third Down Efficiency – No. 3
Passing Efficiency – No. 7
Sacks Allowed – No. 24
Red Zone Offense – No. 28

2008 (Houston)

Passing Offense – No. 2 Total Offense – No. 2
First Down Offense – No. 4
Passing Efficiency – No. 8
Scoring Offense – No. 10 Third Down Efficiency - No. 11

2007 (Texas Tech)
Passing Offense – No. 1
Total Offense – No. 2 Passing Efficiency – No. 5 Scoring Offense – No. 7 Tackles for Loss Allowed – No. 12 Third Down Efficiency – No. 13 Sacks Allowed – No. 22

2006 (Texas Tech)
Passing Offense – No. 3
Tackles for Loss Allowed – No. 3
Total Offense – No. 6
Scoring Offense – No. 13
Passing Efficiency – No. 23
Sacks Allowed – No. 24

2005 (Texas Tech)
Passing Offense – No. 1
Scoring Offense – No. 4
Total Offense – No. 6
Passing Efficiency – No. 14

WEST VIRGINIA HEAD COACH DANA HOLGORSEN - SIXTH YEAR

- ✓ Guided West Virginia to a 7-6 overall record in 2012 and an appearance in the New Era Pinstripe Bowl
- ✓ Earned national rankings in 10-of-16 weeks during the 2012 season in both the AP and USA Today Coaches' Polls,
- Five Mountaineer players earned 25 All-America honors

 Three WVU players were drafted in the Top 3 rounds of the NFL Draft, including the No. 8 selection, Tavon Austin

 Holgorsen has had a first-round NFL draft choice for two straight years, the only WVU coach to accomplish that

 Tavon Austin and Stedman Bailey were one of four sets of 1,000-yard receivers nationally

 WVU was one of only two schools nationally to have a 4,000-yard passer and a pair of 1,000-yard receivers

 WVU was ranked No. 9 nationally in scoring offense and No. 10 in passing offense and total offense.

 Geno Smith led the nation in passing touchdowns (42)

- ✓ Smith was one of only two quarterbacks to throw for more than 4,000 yards for two straight years
- ✓ Smith was one of five quarterbacks nationally to throw for 30 or more touchdowns in two straight years
- ✓ Bailey led the nation in receiving touchdowns (25) and finished with the second highest amount in a season
- ✓ Austin was the only player nationally to finish with 100 or more receptions for two straight years
- ✓ Austin was the only player nationally to finish with more than 2,000 all-purpose yards for two straight years ✓ Austin was the only player in NCAA history to finish his career with more than 3,000 receiving yards and more than 1,000 yards rushing
- Austin was named the Big 12 Conference co-Special Teams Player of the Year
- ✓ Bailey was a finalist for the Fred Biletnikoff Award
- ✓ Smith was a finalist for the Johnny Unitas Golden Arm and Manning Awards

- ✓ Named FWAA First-Year Head Coach of the Year

- ✓ Named FWAA First-Year Head Coach of the Year
 ✓ Posted a 10-3 mark in his first season as head coach, only WVU coach to win 10 games in his first year
 ✓ Led West Virginia to Big East Championship and BCS win, first WVU coach to accomplish that feat
 ✓ Earned national rankings in 13-of-16 weeks of 2011 season in both the AP and USA Today Coaches Polls, reaching as high as No. 11 in the AP Poll and tied for No. 14 in the USA Today Coaches Poll
 ✓ Tied for fourth in wins among first-year head coaches nationally
 ✓ One of seven coaches to take his program to a BCS Bowl in his first year as a head coach, and only one of three (Larry Coker, 2001; Chris Peterson, 2007) to win the bowl game.
 ✓ Fourth WVU coach to make a bowl appearance and win in his first season (Stewart, DeGroot, Glenn)
 ✓ Three Mountaineer players carned seven All-America honors
 ✓ Three Mountaineer players carned seven All-America honors
 ✓ Three Mountaineer players carned seven All-Draft including the No. 15 pick. Bruce Invin.

- ✓ Three Mountaineer players drafted in the NFL Draft, including the No. 15 pick, Bruce Irvin
 ✓ WVU led the BIG EAST with 10 all-conference honorees and the Special Teams Player of the Year, Austin
- ✓ WVO find the Bid Land with 10 alrectified inclines and the special reality rivers in the land value of the tall, sustainties with the bid Land with 10 alrectified inclines and land in the special reality rivers.
 ✓ WVU finished No. 6 nationally in passing offense, No. 13 in scoring offense and No. 15 in total offense.
 ✓ The Mountaineer offense ranked No. 67 in total offense in 2010, the year before Holgorsen arrived, and he took it to No. 15 in 2011.
- ✓ In 2011, Austin and Bailey were the fourth pair of 1,000-yard receivers nationally (Houston, USC, SMU).
- ✓ WVU was one of two schools nationally to have a 4,000-yard passer and two 1,000-yard receivers (Houston). ✓ Quarterback Geno Smith finished No. 5 nationally in passing yards per game, No. 8 in completions per game
- and total offense and No. 17 in passing efficiency.
- 🗸 Austin finished No. 1 nationally İn all-purpose yardage (198.0), No. 6 in punt returns, No. 8 in receptions per game, No. 20 in kickoff returns and No. 23 in receiving yards per game.
- ✓ Bailey finished No. 13 nationally in receiving yards per game.

Oklahoma State

- ✓ In 2010, was named a finalist for the Frank Broyles Award, signifying the top assistant coach in college football and named the rivals.com national offensive coordinator of the year
- ✓ In 2010, the Cowboys led the nation in total offense during the regular season and finished No. 2 in passing offense and No. 3 in total and scoring offense.
 ✓ OSU averaged 520.23 yards per game in total offense, including 345.9 passing yards and 44.23 points per game.
 ✓ The Cowboy offense ranked No. 61 nationally in total offense in 2009, the year before Holgorsen arrived, and he
- took it to the No. 1 spot in 2010.
 ✓ Quarterback Brandon Weeden became the first OSU passer to earn first team all-Big 12 honors. He was a finalist
- for the Manning Award, given to the top quarterback in the nation.
- ✓ Receiver Justin Blackmon was named the recipient of the 2010 Biletnikoff Award, given to the top receiver in the nation, and running back Kendall Hunter was a finalist for the Doak Walker Award, given to the nation's top running back.
- ✓ Weeden, Hunter and Blackmon became only the second trio in NCAA history to pass for at least 3,000 yards, run for more than 1,500 yards and finish with more than 1,500 yards receiving in the same season.

- ✓ In 2009, UH led the nation in total offense with 563 yards per game, scoring offense with 42.2 points per game, and passing offense with 433.7 yards per game.
- ✓ In 2008, his first year at Houston, the Cougars ranked second in the nation in passing offense (401.6) and total offense (562.77). UH scored 40.62 points per game to rank 10th nationally.
- ✓ Houston quarterback Case Keenum led the nation in total offense in 2008 and 2009, with 403.15 yards of total offense per game as a sophomore and 416.36 yards of offense as a junior.
- ✓ Keenum ranked among the nation's top-10 passing efficiency leaders each of his two seasons under Holgorsen's watch.

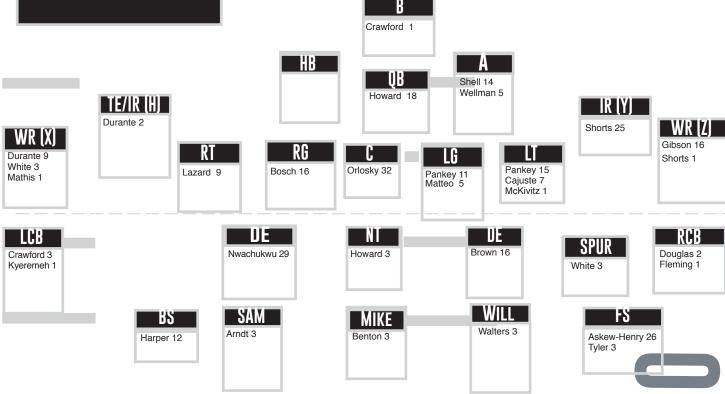
Texas Tech

- ✓ During his tenure as offensive coordinator, the Red Raiders increased their offensive numbers from 324.8 yards per game to 529.6 yards per game.
- ✓ In 2007, Texas Tech led the nation in passing offense (470.31 yards per game), ranked second in total offense (529.62 yards per game) and was seventh in scoring offense (40.92 points per game).
 ✓ Quarterback Graham Harrell led the nation in total offense and receiver Michael Crabtree led the nation in
- receptions per game and receiving yards per game.

 Crabtree won the Biletnikoff Award as America's top receiver in 2007
- ✓ In 2006, the Red Raiders ranked third nationally in passing offense and sixth in total offense. Harrell was third nationally in total offense with 344.38 yards per game.
- ✓ In 2005, Texas Tech led the nation in passing offense with 388.83 yards per game, was fourth in scoring offense at 39.42 points per game and was sixth in total offense with 495.83 yards per contest.
 ✓ Quarterback Cody Hodges ranked second in the country with 369.08 yards per game.







2016 OFFENSE GAME-BY-GAME STARTERS

Game	WR (X)	TE/IR (H)	IR (Y)	WR (Z)	LT	LG	С	RG	RT	НВ	RB	QB
Missouri	Gibson		Shorts	White	Cajuste	Matteo	Orlosky	Bosch	Lazard	Crawford	Shell	Howard
Youngstown State	Gibson	Durante	Shorts	White	McKivitz	Matteo	Orlosky	Bosch	Lazard		Shell	Howard
BYU	Gibson	Durante	Shorts	White	Pankey	Matteo	Orlosky	Bosch	Lazard		Shell	Howard
Kansas State												
at Texas Tech												
TCU												
at Oklahoma State												
Kansas												
at Texas												
Oklahoma												
at Iowa State												

2016 DEFENSE GAME-BY-GAME STARTERS

Baylor

Game	DE	NG	DE	SAM	MIKE	WILL	ВСВ	SPUR	FS	BS	ВСВ
Missouri	Brown	Howard	Nwachukwu	Arndt	Benton	Walters	Crawford	White	Tyler	Harper	Flemina
Youngstown State	Brown	Howard	Nwachukwu	Arndt	Benton	Walters	Crawford	White	Tyler	Harper	Douglas
BYU	Brown	Howard	Nwachukwu	Arndt	Benton	Walters	Crawford	White	Tyler	Harper	Douglas
Kansas State											
at Texas Tech											
TCU											
at Oklahoma State											
Kansas											
at Texas											
Oklahoma											
at Iowa State											
Baylor											



MOUNTAINEER OFFENSE





Height: 5-11 | Weight: 198 | Class: Junior Last School: NW Mississippi CC | Hometown: Columbus, Ga.

- ✓ Earned first start against Missouri, his first game at West Virginia after transferring from Northwest Mississippi CC
- ✓ Ranks No. 4 in Big 12 in rushing with 75.7 yards per game average
- ✓ Ranks No. 2 in Big 12 in rushing yards per carry with 5.4 average
- Finished with a team-high 86 yards rushing against BYU ✓ Finished with 101 yards rushing on 21 carries against Missouri, becoming the first Mountaineer to gain 100+ yards rushing in his career debut since Charles Sims ran for 120 yards on 23 attempts against William & Mary on Aug. 31, 2013
- ✓ Scored first career TD against Mizzou, a one-yard run in the third quarter

2016 Game-By-Game

Opponent	Att.	Yds	Avg.	TDs	Long	Rec	Yds	TDs
Missouri	21	101	4.8	_1_	29	5	9	_0
Youngstown St.	12	40	3.3	0	6	0	0	0
BYU	9	86	9.6	0	21	3	36	0
Kansas State								
Texas Tech								
Kansas								
TCU								
Oklahoma State								
Texas								
Oklahoma								
Iowa State								
Baylor								
Totals	42	227	5.4	_1	29	88	45	_0

2016 Single-Game Bests

Rushing Yards	101 vs. Missouri
Rushing Attempts	21 vs. Missouri
Rushing Touchdowns	1 vs. Missouri
Long Rush	29 vs. Missouri
Receptions	5 vs. Missouri
Receiving Yards	36 vs. BYU
Receiving Touchdowns	
Long Reception	17 vs. BYU

Crawford's Rushing Statistics

Year	Games	Att.	Yards	Avg.	TD	Long
2016	3	42	227	5.4	1	29

Crawford's Receiving Statistics

Year	Games	No.	Yards	Avg.	TD	Long
2016	3	8	45	5.6	0	17



Height: 6-1 | Weight: 214 | Class: Redshirt Sophomore Last School: Dunbar I Hometown: Baltimore, Md.

2016 Notes

✓ Has played in 14 career games

2016 Game-By-Game

2010 Gaille-by	/-Gaille						
Opponent	Comp.	Att.	Int.	Pct.	Yards	TDs	Long
Missouri	0	0	0	0	0	0	0
Youngstown St	. 0	0	0	0	0	0	0
BYU			DNP	•			
Kansas State							
Texas Tech							
Kansas							
TCU							
Oklahoma Stat	е						
Texas							
Oklahoma							
Iowa State							
Baylor							
Totals	0	0	0	0	0	0	0

2016 Single-Game Bests

Rushing Yards	17 vs. Youngstown State
Rushing Attempts	3 vs. Youngstown State
Rushing Touchdowns	
	9 vs. Youngstown State
Passing Attempts	
3	

Career Bests

Rushing Yards	56 at Kansas ('15)
Rushing Attempts	5 vs. Liberty; at Kansas ('15)
Rushing Touchdowns	.1 vs. Georgia Southern ('15)
Long Rush	28 at Kansas ('15)
Passing Attempts	10 at Kansas ('15)
Passing Completions	6 vs. Liberty ('15)
Passing Yards	71 at Kansas ('15)
Passing Touchdowns	
Long Completion	45 at Kansas ('15)

Crest Jr.'s Passing Statistics

0.00.0	o . acc	9					
Year	Games	C/A	Pct.	Yards	TD	Int.	Long
2016	2	0	0	0	0	0	0
2015	11	11/25	.440	124	0	1	45
2014	1	3/4	.750	7	0	0	9
Totals	14	14/29	.483	131	0	1	45

Crest Jr.'s Rushing Statistics

Year	Games	Att.	Yards	Avg.	TD	Long			
2016	2	4	10	2.5	0	9			
2015	11	20	125	5.3	1	28			
2014	1	5	27	5.4	1	13			
Totals	14	29	144	5.0	2	28			

Crest Jr's Receiving Statistics

Year	Games	No.	Yards	Avg.	TD	Long
2016	2	0	0	0	0	0
2015	11	4	29	7.2	0	9
2014	1	0	0	0	0	0
Totals	14	4	29	7.2	0	9



Height: 6-0 | Weight: 172 | Class: Sophomore Last School: Miramar I Hometown: Hollywood, Fla.

Has played in 15 career games
Game-high six receptions in win vs. BYU

2016 Game-By-Game

ZOTO GUITIC Dy GUIT					
Opponent	No.	Yards	Avg.	TDs	Long
Missouri	0	0	0	0	0
Youngstown St.	0	0	0	0	0
BYU	6	32	5.33	0	9
Kansas State					
Texas Tech					
Kansas					
TCU					
Oklahoma State					
Texas					
Oklahoma					
Iowa State					
Baylor					
Totals	6	32	5.33	0	9

2016 Single-Game Bests

Receptions	6 vs. BYU
Receiving Yards	32 vs. BYU
Receiving Touchdowns	
Long Reception	

Career Bests

Receptions	6 vs. Liberty ('15), vs. BYU ('16)
Receiving Yards	121 vs. Georgia Southern ('15)
Receiving Touchdowns	1(5 times)
Long Reception	57 vs. Georgia Southern ('15)

Durante's Receiving Statistics

Year	Games	No.	Yards	Avg.	TD	Long
2016	3	6	32	5.3	0	9
2015	12	24	378	15.8	5	57
Totals	14	24	378	15.8	5	57





Height: 6-0 | Weight: 198 | Class: Redshirt Junior Last School: Cleveland Heights | Hometown: Cleveland, Ohio

- ✓ Has played in 28 games and started 16
- Ranks No. 9 nationally and No. 2 in the Big 12 in receiving yards per game with 118.0 avg.
- ✓ Ranks No. 4 nationally and No. 1 in the Big 12 in all-purpose yards with an 185.0 per game average
- Ranks No. 8 in the Big 12 in receptions per game with
- ✓ Paced the field with 144 yards receiving on four catches in win vs. BYU; his second straight 100 yard receiving game
- ✓ Career day against Youngstown State, catching six passes, including two touchdowns, for a career-high 171 yards receiving, his fifth career 100-yard day; it was the 24th-best receiving day in program history

2016 Game-By-Game

Opponent	No.	Yards	Avg.	TDs	Long
Missouri	6	39	6.5	00	11
Youngstown St.	6	171	28.5	2	57
BYU	4	144	36.0	0	51
Kansas State					
Texas Tech					
Kansas					
TCU					
Oklahoma State					
Texas					
Oklahoma					
Iowa State					
Baylor					
Totals	16	354	22.1	2	57

2016 Single-Game Bests

Receptions	6 vs. Missouri, Youngstown State
Receiving Yards	171 vs. Youngstown State
Receiving Touchdown	ns2 vs. Youngstown State
Long Reception	57 vs. Youngstown State

Career Bests

Receptions	6 (4 times)
Receiving Yards	.171 vs. Youngstown State ('16)
Receiving Touchdowns	2 vs. Maryland ('15), vs.
Youngstown State ('16)	
Long Reception	70 at Baylor ('15)

Gibson's Receiving Statistics

Year	Games	Ño.	Yards	Avg.	TD	Long		
2016	3	16	354	22.1	2	57		
2015	13	37	887	24.0	9	70		
2014	12	4	60	15.0	0	47		
Totals	28	57	1301	22.8	11	70		



Height: 6-0 | Weight: 210 | Class: Senior Last School: Riverside City Coll. I Hometown: Ft. Worth, Texas

- ✓ Has played in 20 career games and started 18
 ✓ Ranks No. 8 nationally and No. 3 in the Big 12 in total offense (362.0 avg.)
- ✓ Ranks No. 14 nationally and No. 3 in the Big 12 in passing yards per game (324.7 avg.)
- Ranks No. 7 in the Big 12 in yards per completion (13.2 avg.)
- ✓ Ranks No. 23 nationally and No. 3 in the Big 12 in yards per pass attempt (9.0)
- ✓ Ranks No. 11 nationally and No. 3 in the Big 12 in completions per game (24.7 avg.)
- ✓ Ranks No. 26 nationally and No. 5 in the Big 12 in passing efficiency (157.1)
- Tallied a career-high 31 pass completions in win vs. BYU; also accounted for two TDs (one passing, one rushing)
- ✓ Matched a career high with five touchdown passes in win over Youngstown State; also completed 20 passes for season-high 389 yards
- √ Finished with a season-high 23 pass completions in 2016 opener vs. Missouri

2016 Game-By-Game

Opponent	Comp.	Att.	Int.	Pct.	Yards	TDs	Long
Missouri	23	35	1	.657	253	0	29
Youngstown	St. 20	33	_1_	.606	389	5	57
BYU	31	40	_1_	.775	332	1	51
Kansas State)						
Texas Tech							
Kansas							
TCU							
Oklahoma St	ate						
Texas							
Oklahoma							
Iowa State							
Baylor							
Totals	74	108	3	.685	974	6	57

2016 Single-Game Bests

Rusning yards	50 vs. Youngstown State
Rushing Attempts	11 vs. BYU
Rushing Touchdowns	1 vs. BYU
Long Rush	20 vs. Missouri
Passing Attempts	40 vs. BYU
Passing Completions	31 vs. BYU
Passing Yards	.389 vs. Youngstown State
Passing Touchdowns	5 vs. Youngstown State
Long Completion	57 vs. Youngstown State

Career Bests

Rushing Yards	
Rushing Touchdowns	
Long Rush	
Passing Attempts	51 vs. Arizona State (15)
Passing Completions	31 vs. BYU ('16)
Passing Yards	532 vs. Arizona State (15)
Passing Touchdowns	5 vs. Arizona State (15),
· ·	vs. Youngstown State ('16)
Long Completion	70 at Baylor (*15)



noward 5 r assing oldustics									
Year	Games	C/A	Pct.	Yards	TD	Int.	Long		
2016	3	74/108	.685	974	6	3	57		
2015	13	221/403	.548	3,145	26	14	70		
2014	4	56/110	.509	829	8	0	53		
Totals	20	351/621	565	4948	40	17	70		

Howard's Rushing Statistics

Year	Games	Att.	Yards	Avg.	TD	Long	
2016	3	26	112	4.3	1	20	
2015	13	157	502	3.2	6	50	
2014	4	22	140	6.4	0	24	
Totals	20	205	754	3.7	7	50	











Height: 6-2 | Weight: 203 | Class: Sophomore Last School: Colonial Forge | Hometown: Stafford, Va.

2016 Notes

√ Has played in 16 career games

2016 Game-By-Game

ZOTO GUITIC Dy GUI	iiic				
Opponent	No.	Yards	Avg.	TDs	Long
Missouri	0	0	0	0	0
Youngstown St.	1_	11	11.0	0	11
BYU	1_	9	9.0	0	9
Kansas State					
Texas Tech					
Kansas					
TCU					
Oklahoma State					
Texas					
Oklahoma					
Iowa State					
Baylor					
Totals	2	20	10.0	0	11

2016 Single-Game Bests

Receptions	1 vs.	Youngstown State, vs. BYU
Receiving Yards		11 vs. Youngstown State
Receiving Touchdowns		-
Long Reception		11 vs. Youngstown State

Career Bests

Receptions	4 vs. Liberty ('15)
Receiving Yards	
Receiving Touchdowns	1 vs. Arizona State (15)
Long Reception	64 vs. Arizona State ('15)

Jennings' Receiving Statistics

Year	Games	No.	Yards	Avg.	TD	Long
2016	3	2	20	10.0	0	11
2015	13	7	116	16.6	1	64
Totals	16	9	136	15.1	1	64



Height: 6-1 | Weight: 221 | Class: Redshirt Senior Last School: Miramar I Hometown: Miami, Fla.

- ✓ Has played in 29 career games and started two
- ✓ Grabbed a career-long reception of 20 yards against Missouri

2016 Game-By-Game

ZUTU Gairie-Dy-Gai	110				
Opponent	No.	Yards	Avg.	TDs	Long
Missouri	1_	20	20.0	0	20
Youngstown St.	0	0	0	0	0
BYU	1_	13	13.0	0	13
Kansas State					
Texas Tech					
Kansas					
TCU					
Oklahoma State					
Texas					
Oklahoma					
Iowa State					
Baylor					
Totals	2	33	16.5	0	20

2016 Single-Game Bests

Receptions	1 vs. Missouri, vs. BYU
Receiving Yards	20 vs. Missouri
Receiving Touchdowns	
Long Reception	20 vs. Missouri

Career Bests

Receptions	4 vs. William & Mary ('13)
Receiving Yards	44 vs. William & Mary (13)
Receiving Touchdowns	
Long Reception	

Mathis' Receiving Statistics

Year	Games	No.	Yards	Avg.	TD	Long
2016	3	2	33	16.5	0	20
2015	10	6	47	7.8	0	14
2014	8	0	0	0	0	0
2013	8	7	82	11.7	0	19
Totals	29	15	162	10.8	0	20



Height: 5-10 | Weight: 225 | Class: Redshirt Senior Last School: Pitt I Hometown: Hopewell, Pa.

2016 Notes

- Has played in 28 career games and started 14
 Ranks No. 6 in the Big 12 in rushing yards per game (69.7 avg.) and No. 11 in rushing yards (209)
- ✓ First two-TD game of 2016 in win vs. BYU
- ✓ Paced the field with 84 rushing yards in win over Youngstown State
- √ Finished second on team with 90 yards rushing against Missouri
- ✓ Hauled in a career-long reception of 22 yards against Missouri

2016 Game-Ry-Game

2010 Gaille-by	/-Gai	iie						
Opponent	Att.	Yds	Avg.	TDs	Long	Rec	Yds	TDs
Missouri	16	90	5.6	1	23	1	22	0
Youngstown St.	16	84	5.2	0	21	1	5	0
BYU	-11	35	3.2	2	10	4	22	0
Kansas State								
Texas Tech								
Kansas								
TCU								
Oklahoma State								
Texas								
Oklahoma								
Iowa State								
Baylor								
Totals	43	209	4.9	3	23	6	49	0

2016 Single-Game Bests

Rushing Yards	90 vs. Missouri
Rushing Attempts16 vs.	Missouri, vs. Youngstown State
Rushing Touchdowns	2 vs. BYU
Long Rush	23 vs. Missouri
Receptions	4 vs. BYU
Receiving Yards	22 vs. Missouri, vs. BYU
Receiving Touchdowns	
Long Reception	22 vs. Missouri

Career Bests

Rushing Yards	146 at Iowa State ('14)
Rushing Attempts	27 at Maryland ('14)
Rushing Touchdowns	2 (4 times)
Long Rush	54 at Iowa State ('14)
Receptions	4 vs. Towson ('14), vs. BYU ('16)
Receiving Yards	47 vs. Towson ('14
Receiving Touchdowns.	
Long Reception	22 vs. Missouri ('16'

Shell's Rushing Statistics

Year	Games	Att.	Yards	Avg.	TD	Long
2016	3	43	209	4.9	3	23
2015	13	161	708	4.4	8	43
2014	12	176	788	4.5	7	54
Totals	28	380	1705	4.5	18	54

Shell's Receiving Statistics

Shell's neceiving Statistics							
Year	Games	No.	Yards	Avg.	TD	Long	
2016	3	6	49	8.2	0	22	
2015	13	16	101	6.3	0	17	
2014	12	21	140	6.7	0	19	
Totals	28	43	290	6.7	0	22	





Height: 6-1 | Weight: 202 | Class: Senior Last School: Eastern Christian I Hometown: Clayton, N.J.

2016 Notes

- ✓ Has played in 41 career games and started 26
- Ranks No. 19 nationally and No. 2 in the Big 12 in receptions per game (6.3 avg.)
- ✓ Ranks No. 6 in the Big 12 in receiving yards per game (82.0)
- Fourth-quarter TD reception vs. BYU proved to be the difference in the win
- \checkmark Hauled in six passes for 93 yards, including an 11-yard TD, in win vs. Youngstown State
- ✓ In season opener against Missouri, caught eight passes for a career-best 131 yards, his first career 100-yard receiving game

2016 Game-By-Game

Lord dailed by dai					
Opponent	No.	Yards	Avg.	TDs	Long
Missouri	88	131	16.4	0	29
Youngstown St.	6	93	15.5	1	22
BYU	5	22	4.4	1	9
Kansas State					
Texas Tech					
Kansas					
TCU					
Oklahoma State					
Texas					
Oklahoma					
Iowa State					
Baylor					
Totals	19	246	12.9	2	29

2016 Single-Game Bests

Receptions	8 vs. Missouri
Receiving Yards	131 vs. Missouri
Receiving Touchdowns 1 vs.	Youngstown State, vs. BYU
Long Reception	29 vs. Missouri

Career Bests

Receptions	
Receiving Yards	
Receiving Touchdowns	2 vs. Georgia State ('13)
Long Reception	

Shorts Jr.'s Receiving Statistics

Games	No.	Yards	Avg.	TD	Long
3	19	246	12.9	2	29
13	45	528	11.7	5	29
13	24	346	14.4	2	29
12	45	495	11.0	2	38
41	133	1615	12.1	11	38
	3 13 13 12	3 19 13 45 13 24 12 45	3 19 246 13 45 528 13 24 346 12 45 495	3 19 246 12.9 13 45 528 11.7 13 24 346 14.4 12 45 495 11.0	3 19 246 12.9 2 13 45 528 11.7 5 13 24 346 14.4 2 12 45 495 11.0 2



Height: 6-1 | Weight: 240 | Class: Redshirt Junior Last School: Spring Valley | Hometown: Huntington, W.Va.

2016 Notes

✓ Has played in 28 career games and started five

2016 Game-By-Game

ZUIU Gaine D	, au	110						
Opponent	Att.	Yds	Avg.	TDs	Long	Rec	Yds	TDs
Missouri	3	22	7.3	0	11	0	0	0
Youngstown St.	3	6	2.0	0	4	0	0	0
BYU	0	0	0	0	0	1	4	0
Kansas State								
Texas Tech								
Kansas								
TCU								
Oklahoma State								
Texas								
Oklahoma								
Iowa State								
Baylor								
Totals	6	28	4.7	0	0	1	4	0

2016 Single-Game Bests

Rushing Yards	22 vs. Missouri
Rushing Attempts3 vs. Missouri, vs.	Youngstown State
Rushing Touchdowns	
Long Rush	11 vs. Missouri
Receptions	1 vs. BYU
Receiving Yards	4 vs. BYU
Receiving Touchdowns	
Long Reception	4 vs. BYU

Career Bests

Rushing Yards	35 vs. Iowa State ('15)
Rushing Attempts	5 at Kansas, vs. Iowa State ('15)
Rushing Touchdowns	1 vs. Texas ('15)
Long Rush	14 vs. lowa State ('15)
Receptions	1 (9 times)
Receiving Yards	10 vs. Alabama ('14)
Receiving Touchdowns.	1 (3 times)
Long Reception	10 vs. Alabama ('14)

Wellman's Rushing Statistics

Year	Games	Att.	Yards	Avg.	TD	Long	
2016	3	6	28	4.7	0	11	
2015	13	14	73	5.2	1	17	
2014	12	2	4	2.0	0	2	
Totals	28	22	105	4.8	1	17	

Wellman's Receiving Statistics

Year	Games	No.	Yards	Avg.	TD	Long	
2016	3	1	4	4.0	0	4	
2015	13	5	16	3.1	2	7	
2014	12	4	11	2.8	1	10	
Totals	28	10	31	3.1	3	10	



Height: 6-1 | Weight: 200 | Class: Redshirt Junior Last School: Lackawanna College | Hometown: Macungie, Pa.

2016 Notes

 ✓ Has played in 12 career games and started five
 ✓ Career outing in win vs. Youngstown State, catching five passes, a single-game career best, for 88 yards and one touchdown

2016 Game-By-Game

2010 dame-by-dame								
Opponent	No.	Yards	Avg.	TDs	Long			
Missouri	2	32	16.0	0	25			
Youngstown St.	5	88	17.6	1	53			
BYU	4	39	9.75	0	19			
Kansas State								
Texas Tech								
Kansas								
TCU								
Oklahoma State								
Texas								
Oklahoma								
Iowa State								
Baylor					-			
Totals	11	159	14.5	1	53			

2016 Single-Game Bests

Receptions	5 vs.	Youngstown	State
Receiving Yards	88 vs.	Youngstown	State
Receiving Touchdowns	1 vs.	Youngstown	State
Long Reception	53 vs.	Youngstown	State

Career Bests

Receptions	5 vs. Youngstown State ('16)
Receiving Yards	116 vs. Arizona State ('15)
Receiving Touchdowns	1 vs. Arizona State ('15), vs.
Youngstown State ('16)	
Long Reception	64 vs. Arizona State ('15)

White's Receiving Statistics

Year	Games	No.	Yards	Avg.	TD	Long
2016	3	11	159	14.5	1	53
2015	9	15	275	18.3	0	53
Totals	12	26	434	16.7	1	53





MOUNTAINEER DEFENSE



Height: 5-11 | Weight: 214 | Class: Redshirt Senior Last School: Martinsburg | Hometown: Martinsburg, W.Va.

2016 Notes

- ✓ Has played in 38 career games with two starts
- ✓ Recorded five tackles vs. BYU
- ✓ Had five tackles and assisted on a TFL vs. Youngstown
- ✓ Recorded a team-high-tying eight tackles, six solo, with a team-best two TFLs and a sack, in his first career start against Missouri

2016 Game-By-Game

ZOTO Gaine Dy	aumo						
Opponent	UT/AT/TT	TFL	Sacks	FF	FR	Int	PBU
Missouri	6/2/8	2/11	1/9	0	0	0	0
Youngstown St.	3/2/5	0.5/1	0	0	0	0	0
BYU	2/3/5	0	0	0	0	0	0
Kansas State							
Texas Tech							
TCU.							
Oklahoma State)						
Kansas							
Texas							
Oklahoma							
Iowa State							
Baylor							
Totals	11/7/18	2.5/12	1/9	0	0	0	0

2016 Season-Game Bests

Uliassisieu lackies	0 vs. iviissuuri
Assisted Tackles	3 vs. BYU
Total Tackles	8 vs. Missouri
Tackles For Loss	2 vs. Missouri
Sacks	1 vs. Missouri
Forced Fumbles	
Fumble Recoveries	
Interceptions	
Pass Breakups	
•	

6 vc Miccouri

Caroor Booto

Career Bests	
Unassisted Tackles	6 vs. Missouri ('16)
Assisted Tackles	3 vs. BYU ('16)
Total Tackles	8 vs. Missouri ('16)
Tackles For Loss	2 vs. Missouri ('16)
Sacks	1 vs. Missouri ('16)
Forced Fumbles	1 vs. Kansas State ('14)
Fumble Recoveries	1 vs. Texas ('15)
Interceptions	

Arndt's Defensive Statistics

Year	GP	T/A/TT	TFL	Sacks	INT	PB	FF	FR
2016	3	11/7/18	2.5/12	1/9	0	0	0	0
2015	13	5/5/10	0	0	0	0	0	1
2014	13	9/3/12	0	0	0	0	1	0
2013	9	3/2/5	0	0	0	0	0	0
Totals	38	28/17/45	2.5/12	1/9	0	0	1	1



Height: 5-10 | Weight: 200 | Class: Redshirt Sophomore Last School: Coffeyville CC | Hometown: Covington, Ga.

2016 Notes

- ✓ Has played in two career games
- ✓ Had four solo tackles and a pass-breakup in his career debut against Missouri

2016 Game-By-Game

Opponent	UT/AT/TT	TFL	Sacks	FF	FR	Int	PBU
Missouri	4/0/4	0	0	0	0	0	1
Youngstown St.	1/0/1	0	0	0	0	0	0
BYU			DNP				
Kansas State							
Texas Tech							
TCU.							
Oklahoma State							
Kansas							
Texas							
Oklahoma							
Iowa State							
Baylor							
Totals	5/0/5	0	0	0	0	0	1

2016 Season-Game Bests

Unassisted Tackles4	vs. Missouri
Assisted Tackles	
Total Tackles4	vs. Missouri
Tackles For Loss	
Sacks	
Forced Fumbles	
Fumble Recoveries	
Interceptions	
Pass Breakups1	

Avery's Defensive Statistics

Year	GP	T/A/TT	TFL	Sacks	INT	PB	FF	FR	
2016	2	5/0/5	0	0	0	1	0	0	



Height: 6-1 | Weight: 237 | Class: Redshirt Junior Last School: Shabazz I Hometown: Newark, N.J.

- 2016 Notes

 ✓ Has played in 29 career games and started four
 ✓ Ranks No. 3 in the Big 12 in interceptions
 ✓ Assisted on three tackles and had a QB-hurry vs. BYU
- Was second on the team with seven tackles and had his first career interception against Youngstown State
- ✓ Notched five tackles, four solo, against Missouri

2016 Game-By-Game

2016 Game-by-Game							
Opponent	UT/AT/TT	TFL	Sacks	FF	FR	Int	PBU
Missouri	4/1/5	0	0	0	0	0	0
Youngstown St.	6/1/7	0	0	0	0	1/13	0
BYU	0/3/3	0	0	0	0	0	0
Kansas State							
Texas Tech							
TCU.							
Oklahoma State)						
Kansas							
Texas							
Oklahoma							
Iowa State							
Baylor							
Totals	10/5/15	0	0	0	0	1/13	0

2016 Season-Game Bests

Unassisted Tackles	6 vs. Youngstown State
Assisted Tackles	3 vs. BYU
Total Tackles	7 vs. Youngstown State
Tackles For Loss	-
Sacks	
Forced Fumbles	
Fumble Recoveries	
Interceptions	1 vs. Youngstown State
Pass Breakups	

Career Bests

Gui Goi Booto	
Unassisted Tackles	6 vs. Youngstown State ('16)
Assisted Tackles	3 at TCU ('15), vs. BYU ('16)
Total Tackles 7 vs. Liberty ('15	5), vs. Youngstown State ('16)
Tackles For Loss	2 vs. Liberty ('15)
Sacks	
Forced Fumbles	
Fumble Recoveries	
Interceptions	.1 vs. Youngstown State ('16)
Pass Breakups	

Renton's Defensive Statistics

DCIIIOI	. 3 00	ICHSIVE C							
Year	GP	T/A/TT	TFL	Sacks	INT	PB	FF	FR	
2016	3	10/5/15	0	0	1/13	0	0	0	
2015	13	14/7/21	4/8	0	0	0	0	0	
2014	13	3/3/6	0	0	0	0	0	0	
Totals	29	27/15/42	4/8	0	1/13	0	0	0	





CHRISTIANBROWN

Height: 6-2 | Weight: 305 | Class: Redshirt Senior Last School: Bridgeton | Hometown: Ft. Myers, Fla.

2016 Notes

- Has played in 43 career games and started 17
- ✓ Ranks No. 21 nationally and No. 4 in the Big 12 in fumbles recovered
- ✓ Had a tackle and a pass break-up against BYU
- Had two tackles, including a TFL, vs. Youngstown State
- ✓ Recovered his first career fumble and recorded three tackles, one solo, against Missouri

2016 Game-By-Game

Opponent	UT/AT/TT	TFL	Sacks	FF	FR	Int	PBU
Missouri	1/2/3	0	0	0	1/0	0	0
Youngstown St.	2/0/2	1/1	0	0	0	0	0
BYU	0/1/1	0	0	0	0	0	1
Kansas State							
Texas Tech							
TCU.							
Oklahoma State							
Kansas							
Texas							
Oklahoma							
Iowa State							
Baylor							
Totals	3/3/6	1/1	0	0	1/0	0	1_

2016 Season-Game Bests

Unassisted Tackles	2 vs. Youngstown State
Assisted Tackles	2 vs. Missouri
Total Tackles	3 vs. Missouri
Tackles For Loss	1 vs. Youngstown State
Sacks	
Forced Fumbles	
Fumble Recoveries	1 vs. Missouri
Interceptions	
Pass Breakups	
·	

Career Bests

Career besis	
Unassisted Tackles	5 vs. Texas A&M ('14)
Assisted Tackles	3 at TCU ('15)
Total Tackles	7 vs. Texas A&M ('14)
Tackles For Loss	1.5 vs. Iowa State ('15)
Sacks 1 at Kansas	(15), vs. lowa State (15)
Forced Fumbles	1 vs. Oklahoma ('12)
Fumble Recoveries	1 vs. Missouri ('16)
Interceptions	
Pass Breakups 1 at Ma	

Brown's Defensive Statistics

Year	GP	T/A/TT	TFL	Sacks	INT	PB	FF	FR
2016	3	3/3/6	1/1	0	0	1	0	1/0
2015	13	24/9/33	4.5/20	2/15	0	0	0	0
2014	12	13/8/21	0	0	0	1	0	0
2013	4	1/2/3	0	0	0	0	0	0
2012	11	7/3/11	2/2	0	0	0	1	0
Totals	42	49/25/74	7.5/23	2/15	0	2	1	1/0



ANTONIOCRAWFORD

Height: 5-10 | Weight: 185 | Class: Redshirt Senior Last School: Miami | Hometown: Tampa, Fla.

2016 Notes

- Has played in three career games with three starts
- ✓ Ranks No. 37 nationally and No. 2 in the Big 12 in passes defended
- Had three solo tackles and a pass break-up vs. BYU
- ✓ Recorded three solo tackles, including a TFL, with two pass breakups, vs. Youngstown State
- Led the team with eight tackles, all solo, in his WVU debut against Missouri

2016 Game-By-Game

Opponent	UT/AT/TT	TFL	Sacks	FF	FR	Int	PBU
Missouri	8/0/8	0	0	0	0	0	1
Youngstown St.	3/0/3	1/3	0	0	0	0	2
BYU	3/0/3	0	0	0	0	0	_1_
Kansas State							
Texas Tech							
TCU.							
Oklahoma State)						
Kansas							
Texas							
Oklahoma							
Iowa State							
Baylor							
Totals	14/0/14	1/3	0	0	0	0	4

2016 Season-Game Bests

Unassisted Tackles	8 vs. Missouri
Assisted Tackles	
Total Tackles	8 vs. Missouri
Tackles For Loss	1 vs. Youngstown State
Sacks	
Fumble Recoveries	
Interceptions	
Pass Breakups	

Crawford's Defensive Statistics

i cai	uг	1//4/11	11.5	Jacks	1141	гы		Гn	
2016	3	14/0/14	1/3	0	0	4	0	0	



RASIII DOUGLAS

Height: 6-2 | Weight: 203 | Class: Redshirt Senior Last School: Nassau CC | Hometown: East Orange, N.J.

2016 Notes

- ✓ Has played in 14 career games with two starts
- Ranks No. 37 nationally and No. 2 in the Big 12 in passes defended
- Ranks No. 3 in the Big 12 in interceptions
- √ Had his second career interception and returned it 54 yards for a touchdown and added six tackles vs. BYU
- ✓ Led the team with a career-best 11 tackles, nine solo, and assisted on a TFL and added two pass breakups against Youngstown State
- Had a career-high-tying three tackles, all solo, vs Missouri

2016 Game-Ry-Game

2016 Game-By-	-Game						
Opponent	UT/AT/TT	TFL	Sacks	FF	FR	Int	PBU
Missouri	3/0/3	0	0	0	0	0	1
Youngstown St.	9/2/11	0.5/0	0	0	0	0	2
BYU	1/5/6	0	0	0	0	1-54	0
Kansas State							
Texas Tech							
TCU.							
Oklahoma State)						
Kansas							
Texas							
Oklahoma							
Iowa State							
Baylor							
Totals	13/7/20	0.5/0	0	0	0	1-54	3

2016 Season-Game Bests

Unassisted Tackles	9 vs. Youngstown State
Assisted Tackles	5 vs. BYU
Total Tackles	11 vs. Youngstown State
Tackles For Loss	0.5 vs. Youngstown State
Sacks	
Forced Fumbles	
Fumble Recoveries	
Interceptions	1 vs. BYU
Pass Breakups	2 vs. Youngstown State

Career Bests

Assisted Tackles Total Tackles Tackles For Loss	9 vs. Youngstown State ('16) 5 vs. BYU ('16) 11 vs. Youngstown State ('16) 0.5 vs. Youngstown State ('16)
Forced Fumbles Fumble Recoveries Interceptions	1 at Baylor ('15) 1 at Baylor ('15) 1 at Kansas ('15), vs. BYU ('16) 2 vs. Youngstown State ('16)

Douglas' Defensive Statistics

Year	GP	T/A/TT	TFL	Sacks	INT	PB	FF	FR
2016	3	13/7/20	0.5/0	0	1	3	0	0
2015	11	6/2/8	0	0	1	1	1	0
Totals	14	19/9/28	0.5/0	0	2	4	1	0









Height: 5-11 | Weight: 203 | Class: Redshirt Senior Last School: Iowa | Hometown: Chicago, III

2016 Notes

- Has played in three career games at WVU with one start Ranks No. 3 in the Big 12 in interceptions
- Ranks No. 5 in the Big 12 in forced fumbles
- Forced a fumble, had a game-saving interception and added seven tackles, all career-bests, against BYU
- ✓ Recorded a pair of solo tackles and a pass breakup against Youngstown State
- ✓ Had a tackle in his career debut against Missouri

2016 Game-By-Game

ZUTU Gaine-Dy	2010 danie-by-danie								
Opponent	UT/AT/TT	TFL	Sacks	FF	FR	Int	PBU		
Missouri	1/0/1	0	0	0	0	0	0		
Youngstown St.	2/0/2	0	0	0	0	0	1		
BYU	6/1/7	0	0	1	0	1-2	_1_		
Kansas State									
Texas Tech									
TCU.									
Oklahoma State)								
Kansas									
Texas									
Oklahoma									
Iowa State									
Baylor									
Totals	9/1/10	0	0	1	0	1-2	2		

P C	6 6,	200	า-Gaเ	ma	Roct	•

Unassisted Tackles	6 vs. BYU
Assisted Tackles	1 vs. BYU
Total Tackles	7 vs. BYU
Tackles For Loss	
Sacks	
Forced Fumbles	1 vs. BYU
Fumble Recoveries	
Interceptions	1 vs. BYU
Pass Breakups	1 vs. Youngstown State, vs. BYU

Fleming's Defensive Statistics

Year	GP	T/A/TT	TFL	Sacks	INT	PB	FF	FR	_
2016	3	9/1/10	0	0	1	2	1	0	



Height: 6-0 | Weight: 210 | Class: Redshirt Senior Last School: Mountain Ridge | Hometown: Frostburg, Md.

2016 Notes

- ✓ Has played in 41 career games with 12 starts
- ✓ Second on the team with a career-best eight tackles vs.
- ✓ Third on the team with six tackles vs. Youngstown State
- √ Recorded four solo tackles and a pass breakup vs. Missouri

2016 Game-By-Game

Opponent	UT/AT/TT	TFL	Sacks	FF	FR	Int	PBU
							PBU
Missouri	4/0/4	0	0	0	0	0	1
Youngstown St.	5/1/6	0	0	0	0	0	0
BYU	3/5/8	0	0	0	0	0	0
Kansas State							
Texas Tech							
TCU.							
Oklahoma State							
Kansas							
Texas							
Oklahoma							
Iowa State							
Baylor							
Totals	12/6/18	0	0	0	0	0	1

2016 Season-Game Bests

Unassisted rackies	Tourigstown State
Assisted Tackles	5 vs. BYU
Total Tackles	8 vs. BYU
Tackles For Loss	
Sacks	
Forced Fumbles	
Fumble Recoveries	
Interceptions	
Pass Breakups	1 vs. Missouri


E ve. Voungetown Stato

Career Bests

ourcor Booto	
Unassisted Tackles	5 (3 times)
Assisted Tackles	5 vs. BYU ('16)
Total Tackles	8 vs. BYU ('16)
Tackles For Loss	1 (4 times)
Sacks	1 vs. Towson ('14)
Forced Fumbles	1 at Kansas ('13)
Fumble Recoveries	1 at Kansas ('15)
Interceptions	
Pass Breakups2 vs	

Harper's Defensive Statistics

Year	GP	T/A/TT	TFL	Sacks	INT	PB	FF	FR
2016	3	12/6/18	0	0	0	1	0	0
2015	13	29/7/36	3/10	0	0	4	0	1
2014	13	9/4/13	1/9	1/9	0	0	0	0
2013	12	6/4/10	0	0	0	0	1	0
Totals	41	56/21/77	4/19	1/9	0	5	1	1



Height: 6-1 | Weight: 300 | Class: Senior Last School: Chaminade-Julienne I Hometown: Dayton, Ohio.

2016 Notes

- ✓ Has played in 28 career games with three starts
- ✓ Notched four tackles against BYU
- ✓ Earned his first career start and had six tackles, four solo, against Missouri

2016 Game-By-Game

Opponent	UT/AT/TT	TFL	Sacks	FF	FR	Int	<u>PBU</u>
Missouri	4/2/6	0	0	0	0	0	0
Youngstown St.	0/1/1	0	0	0	0	0	0
BYU	1/3/4	0	0	0	0	0	0
Kansas State							
Texas Tech							
TCU.							
Oklahoma State	1						
Kansas							
Texas							
Oklahoma							
Iowa State							
Baylor							
Totals	5/6/11	0	0	0	0	0	0

2016 Season-Game Bests


2010 Season-Game Desis	
Unassisted Tackles	4 vs. Missouri
Assisted Tackles	3 vs. BYU
Total Tackles	6 vs. Missouri
Tackles For Loss	
Sacks	
Forced Fumbles	
Fumble Recoveries	
Interceptions	
Pass Breakups	
•	

Career Bests	
Unassisted Tackles	4 vs. Missouri ('16)
Assisted Tackles	3 vs. BYU ('16)
Total Tackles	6 vs. Missouri ('16)
Tackles For Loss	1 (3 times)
Sacks	1 vs. Maryland ('15)
Forced Fumbles	
Fumble Recoveries	
Interceptions	
Pass Breakups	
·	* ` '

Howard's Defensive Statistics

Year	GP	T/A/TT	TFL	Sacks	INT	PB	FF	FR
2016	3	5/6/11	0	0	0	0	0	0
2015	13	13/3/16	3/12	1/3	0	1	0	0
2014	8	2/2/4	0.5/1	0	0	0	0	0
2013	4	4/2/6	0	0	0	0	0	0
Totals	28	24/13/37	3.5/13	1/3	0	1	0	0





Height: 5-10 | Weight: 191 | Class: Redshirt Senior Last School: Thomas Worthington | Hometown: Worthington, Ohio.

- 2016 Notes

 ✓ Has played in 33 career games

 ✓ Had a season-best four tackles against BYU
- ✓ Had a solo tackle and a pass breakup vs. Missouri

2016 Game-By-Game

Opponent	UT/AT/TT	TFL	Sacks	FF	FR	Int	PBU
Missouri	1/0/1	0	0	0	0	0	1
Youngstown St.	1/0/1	0	0	0	0	0	0
BYU	2/2/4	0	0	0	0	0	0
Kansas State							
Texas Tech							
TCU.							
Oklahoma State							
Kansas							
Texas							
Oklahoma							
Iowa State							
Baylor							
Totals	4/2/6	0	0	0	0	0	1

2016 Season-Game Bests

Unassisted TacklesAssisted Tackles	2 vs. BYU 4 vs. BYU
Tackles For Loss	
SacksForced Fumbles	
Fumble Recoveries	
Interceptions	

Assisted Tackles . 2 vs. Ja Total Tackles	5 at TCU ('15) imes Madison ('12), vs. BYU ('16) 5 at TCU ('15), at Kansas ('15) 0.5 vs. Georgia Southern ('15)
Fumble Recoveries Interceptions	1 vs. Texas ('15) 1 vs. TCU ('12) 1 vs. Kansas ('15) 1 (4 times)

Kyeremeh's Defensive Statistics

Year	GP	1/A/11	IFL	Sacks	INI	ЬR	FF	FK	
2016	3	4/2/6	0	0	0	1	0	0	
2015	13	15/5/20	0.5/1	0	1	1	1	0	
2014	4	1/0/1	0	0	0	0	0	0	
2012	13	11/5/16	0	0	0	2	0	1	
Totals	33	31/12/43	0.5/1	0	1	4	1	1	



Height: 5-11 | Weight: 223 | Class: Redshirt Freshman Last School: Winton Woods | Hometown: Cincinnati, Ohio

- 2016 Notes

 Has played in three career games

 Recorded two tackles against BYU
- ✓ Had four solo tackles in his career debut against Missouri

2016 Game-By-Game

Opponent	UT/AT/TT	TFL	Sacks	FF	FR	Int	PBU
Missouri	4/0/4	0	0	0	0	0	0
Youngstown St.	0/0/0	0	0	0	0	0	0
BYU	0/2/2	0	0	0	0	0	0
Kansas State							
Texas Tech							
TCU.							
Oklahoma State)						
Kansas							
Texas							
Oklahoma							
Iowa State							
Baylor							
Totals	4/2/6	0	0	0	0	0	0

2016 Season-Game Bests

Unassisted Tackles	4 vs. Missouri
Assisted Tackles	2 vs. BYU
Total Tackles	4 vs. Missouri
Tackles For Loss	
Sacks	
Forced Fumbles	
Fumble Recoveries	
Interceptions	
Pass Breakups	

Long's Defensive Statistics

Year	GP	T/A/TT	TFL	Sacks	INT	PB	FF	FR	
2016	3	4/2/6	0	0	0	0	0	0	



Height: 6-2 | Weight: 275 | Class: Redshirt Senior Last School: Wylie | Hometown: Wylie, Texas

- 2016 Notes

 ✓ Has played in 38 career games and started 29

 ✓ Had a sack for a loss of six yards and three tackles vs.
- Recorded four solo tackles against Youngstown State Had a solo tackle against Missouri

2016 Game-By-Game

ZOTO GUILLO Dy	duille						
Opponent	UT/AT/TT	TFL	Sacks	FF	FR	Int	PBU
Missouri	1/0/1	0	0	0	0	0	0
Youngstown St.	4/0/4	0	0	0	0	0	0
BYU	2/1/3	1/6	1/6	0	0	0	0
Kansas State							
Texas Tech							
TCU.							
Oklahoma State)						
Kansas							
Texas							
Oklahoma							
Iowa State							
Baylor							
Totals	7/1/8	1/6	1/6	0	0	0	0

2016 Season-Game Bests

Unassisted Tackles	4 vs. Youngstown State
Assisted Tackles	1 vs. BYL
Total Tackles	4 vs. Youngstown State
Tackles For Loss	1 vs. BYL
Sacks	1 vs. BYU
Forced Fumbles	
Fumble Recoveries	
Interceptions	
Pass Breakups	

Career Bests

Unassisted Tackles	6 at Kansas State ('15)
Assisted Tackles	5 vs. Alabama ('14)
Total Tackles	7 at TCU ('15)
Tackles For Loss	3 vs. Texas ('15), at K-State ('15)
Sacks	3 vs. Texas ('15)
Forced Fumbles	1 vs. Georgia Southern ('15)
Fumble Recoveries	
Interceptions	
	1 (5 times)

Nwachukwu's Defensive Statistics

Year	GP	T/A/TT	TFL	Sacks	INT	PB	FF	FR
2016	3	7/1/8	1/6	1/6	0	0	0	0
2015	13	37/10/47	13/52	8.5/46	0	1	1	0
2014	13	21/13/34	8/30	2/16	0	4	0	0
2013	9	4/1/5	1/8	1/8	0	0	1	0
Totals	38	69/25/94	23/96	12.5/76	0	5	2	0









Height: 6-2 | Weight: 240 | Class: Junior Last School: Jensen Beach | Hometown: Stuart, Fla.

2016 Notes

- √ Has played in 24 career games
- ✓ Recorded a solo tackle vs. BYU
- ✓ Made his season debut and had a pair of solo tackles vs. Youngstown State

2016 Game-By-Game

Opponent	UT/AT/TT	TFL	Sacks	FF	FR	Int	PBU
Missouri			DNP				
Youngstown St.	2/0/2	0	0	0	0	0	0
BYU	1/0/1	0	0	0	0	0	0
Kansas State							
Texas Tech							
TCU.							
Oklahoma State							
Kansas							
Texas							
Oklahoma							
Iowa State							
Baylor							
Totals	3/0/3	0	0	0	0	0	0

2016 Season-Game Bests

Unassisted Tackles	2 vs. Youngstown State
Assisted Tackles	-
Total Tackles	2 vs. Youngstown State
Tackles For Loss	-
Sacks	
Forced Fumbles	
Fumble Recoveries	
Interceptions	
Pass Breakups	
•	

Career Bests

Unassisted Tackles	3 at Baylor ('15)
Assisted Tackles	3 at Baylor ('15)
Total Tackles	
Tackles For Loss	2 at Baylor ('15)
Sacks	
Forced Fumbles	
Fumble Recoveries	
Interceptions	
Pass Breakups	

Preston's Defensive Statistics

Year	GP	T/A/TT	TFL	Sacks	INT	PB	FF	FR
2016	2	3/0/3	0	0	0	0	0	0
2015	13	10/8/18	3/7	0	0	0	0	0
2014	9	1/1/2	0	0	0	0	0	0
Totals	24	14/9/23	3/7	0	0	0	0	0



Height: 5-8 | Weight: 184 | Class: Redshirt Senior Last School: Cisco JC | Hometown: Houston, Texas

2016 Notes

- Has played in 16 career games
 Ranks No. 21 nationally and No. 4 in the Big 12 in fumbles recovered
- ✓ Recovered first career fumble and added a solo tackle vs. BYU
- ✓ Had two tackles, both solo, against Missouri

2016 Game-By-Game							DDII
Opponent	UT/AT/TT	TFL	Sacks	FF	FR	Int	PBU
Missouri	2/0/2	0	0	0	0	0	0
Youngstown St.	1/0/1	0	0	0	0	0	0
BYU	1/0/1	0	0	0	1/0	0	0
Kansas State							
Texas Tech							
TCU.							
Oklahoma State	1						
Kansas							
Texas							
Oklahoma							
Iowa State							
Baylor							
Totals	4/0/4	0	0	0	1/0	0	0

2016 Season-Game Bests

Unassisted Tackles	2 vs. Missouri
Assisted Tackles	
Total Tackles	2 vs. Missouri
Tackles For Loss	
Sacks	
Forced Fumbles	
Fumble Recoveries	1 vs. BYU
Interceptions	
Pass Breakups	

Career Bests

Unassisted TacklesAssisted TacklesTotal Tackles	1 at TCU ('15) 2 vs. Missouri ('16)
Tarlda Farl and	
Tackles For Loss	
Forced Fumbles	
Fumble Recoveries	
Interceptions	
Pass Breakups	

Sharif's Defensive Statistics

Year	GP	T/A/TT	TFL	Sacks	INT	PB	FF	FR	
2016	3	4/0/4	0	0	0	0	0	1/0	
2015	13	5/1/6	0	0	0	0	0	0	
Totals	16	9/1/10	0	0	0	0	0	1/0	



Height: 6-4 | Weight: 267 | Class: Redshirt Freshman Last School: Lyman I Hometown: Longwood, Fla.

2016 Notes

- Has played in three career games
 Ranks No. 5 in the Big 12 in forced fumbles
 Notched a career-best eight tackles against BYU
- ✓ Had six tackles, five solo, and forced a fumble in his career debut against Missouri

2016 Game-By-Game

2016 Game-By-	2016 Game-By-Game							
Opponent	UT/AT/TT	TFL	Sacks	FF	FR	Int	PBU	
Missouri	5/1/6	0	0	1	0	0	0	
Youngstown St.	0/0/0	0	0	0	0	0	0	
BYU	3/5/8	0	0	0	0	0	0	
Kansas State								
Texas Tech								
TCU.								
Oklahoma State								
Kansas								
Texas								
Oklahoma								
Iowa State								
Baylor								
Totals	8/6/14	0	0	1	0	0	0	

2016 Season-Game Bests

Unassisted Tackles	5 vs. Missouri
Assisted Tackles	5 vs. BYU
Total Tackles	8 vs. BYU
Tackles For Loss	
Sacks	
Forced Fumbles	
Fumble Recoveries	
Interceptions	
Pass Breakups	
•	

Shuler's Defensive Statistics

		T/A/TT			INT	PB	FF	FR	
2016	2	0/6/4/4	0	Λ	Λ	0	- 1	Λ	





JEREMYTYLER

Height: 5-11 | Weight: 207 | Class: Senior Last School: Martin Luther King | Hometown: Lithonia, Ga.

2016 Notes

- ✓ Has played in 36 career games and started four.
- Ranks No. 37 nationally and No. 2 in the Big 12 in passes defended
- Ranks No. 3 in the Big 12 in interceptions
- ✓ Ranks No. 5 in the Big 12 in forced fumbles
- √ Forced a fumble, had an interception and added four tackles and a pass breakup vs. BYU
- ✓ Had five solo tackles vs. Youngstown State
- √ Had five tackles, four solo, against Missouri

2016 Game-By-Game

2016 Game-by-Game								
Opponent	UT/AT/TT	TFL	Sacks	FF	FR	Int	PBU	
Missouri	4/1/5	0	0	0	0	0	1	
Youngstown St.	5/0/5	0	0	0	0	0	1_	
BYU	3/1/4	0	0	1	0	1/0	1	
Kansas State								
Texas Tech								
TCU.								
Oklahoma State)							
Kansas								
Texas								
Oklahoma								
Iowa State								
Baylor								
Totals	12/2/14	0	0	1	0	1/0	3	

2016 Season-Game Bests

Unassisted fackles	5 vs. Youngstown State
Assisted Tackles	1 vs. Missouri, vs. BYU
Total Tackles 5 v	s. Missouri, vs. Youngstown State
Tackles For Loss	
Sacks	
Forced Fumbles	1 vs. BYL
Fumble Recoveries	
Interceptions	1 vs. BYL
Pass Breakups	1 (3 times
•	
Career Bests	
Unassisted Tackles	7 vs. Iowa State (*13)

Total Tackles	10 vs. Iowa State ('13)
Tackles For Loss	2.5 vs. Iowa State ('13)
Sacks	
	1 (3 times)
Fumble Recoveries	1. vs. Iowa State ('15)
Interceptions1 vs.	Maryland ('15), vs. BYU ('16)
Pass Breaklins	1 (6 times)

Tyler's Defensive Statistics

Year	GP	T/A/TT	TFL	Sacks	INT	PB	FF	FR	
2016	3	12/2/14	0	0	1/0	3	1	0	
2015	12	19/1/20	0	0	1/16	2	1	1	
2014	13	7/2/9	0	0	0	0	0	0	
2013	8	12/5/17	3/8	0	0	1	1	0	
Totals	35	50/10/60	3/8	0	2/16	6	3	1	



SEANWALTERS

Height: 6-2 | Weight: 227 | Class: Redshirt Senior Last School: Hallandale | Hometown: Hollywood, Fla.

2016 Notes

- ✓ Has played in 33 career games with three starts
- ✓ Notched two tackles vs. BYU
- Recorded three solo tackles, including one TFL, against Youngstown State
- ✓ Made his first career start against Missouri

2016 Game-By-Game

Opponent	UT/AT/TT	TFL	Sacks	FF	FR	Int	PBU
Missouri	1/0/1	0	0	0	0	0	0
Youngstown St.	3/0/3	1/3	0	0	0	0	0
BYU	0/2/2	0	0	0	0	0	0
Kansas State							
Texas Tech							
TCU.							
Oklahoma State							
Kansas							
Texas							
Oklahoma							
Iowa State							
Baylor							
Totals	4/2/6	1/3	0	0	0	0	0

2016 Season-Game Bests

Unassisted Tackles

Onassisted facilies	vs. roungstown state
Assisted Tackles	2 vs. BYU
Total Tackles	3 vs. Youngstown State
Tackles For Loss	1 vs. Youngstown State
Sacks	-
Forced Fumbles	
Fumble Recoveries	
Interceptions	
Pass Breakups	

3 vs. Youngstown State

Career Bests

Career Desis	
Unassisted Tackles	3 at Baylor ('15)
Assisted Tackles	2 at Kansas ('15), vs. BYU ('16)
Total Tackles	4 at Baylor ('15), at Kansas ('15)
Tackles For Loss	1 vs. Maryland ('15)
Sacks	1 vs. Maryland ('15)
Forced Fumbles	
Fumble Recoveries	
Interceptions	
•	

Walters' Defensive Statistics

Year	GP	T/A/TT	TFL	Sacks	INT	PB	FF	FR	
2016	3	4/2/6	1/3	0	0	0	0	0	
2015	12	15/3/18	1/10	1/10	0	0	0	0	
2014	6	1/0/1	0	0	0	0	0	0	
2013	12	3/0/3	0	0	0	0	0	0	Ι
Totals	33	23/5/28	2/13	1/10	0	0	0	0	



KYZIRWHITE

Height: 6-3 | Weight: 212 | Class: Junior Last School: Lackawanna College | Hometown: Macungie, Pa..

2016 Notes

- ✓ Has played in three career games with three starts
 ✓ Had one tackle for loss with a team-best and
 career-high nine tackles vs. BYU
- √ Was third on the team with seven tackles, all solo, including a tackle for a loss of two yards while making his first career start vs. Missouri

2016 Game-By-Game

Opponent	UT/AT/TT	TFL	Sacks	FF	FR	Int	PBU
Missouri	7/0/7	1/2	0	0	0	0	0
Youngstown St.	1/1/2	0	0	0	0	0	0
BYU	6/3/9	1/1	0	0	0	0	0
Kansas State							
Texas Tech							
TCU.							
Oklahoma State							
Kansas							
Texas							
Oklahoma							
Iowa State							
Baylor							
Totals	14/4/18	2/3	0	0	0	0	0

2016 Season-Game Bests

Unassisted Tackles	7 vs	. Missouri
Assisted Tackles		3 vs. BYU
Total Tackles		9 vs. BYU
Tackles For Loss	1 vs. Missour	i, vs. BYU
Sacks		
Forced Fumbles		
Fumble Recoveries		
Interceptions		
Pass Breakups		

White's Defensive Statistics

Year	GP	T/A/TT	TFL	Sacks	INT	PB	FF	FR
2016	3	14/4/18	2/3	0	0	0	0	0

MOUNTAINEER SPECIAL TEAMS





Height: 5-8 | Weight: 180 | Class: Redshirt Junior Last School: Hurricane | Hometown: Hurricane, W.Va.

- Has played in eight career games
 Ranks No. 18 nationally and No. 1 in the Big 12 in field goals per game
- ✓ Ranks No. 25 nationally and No. 2 in the Big 12 in field goal percentage

 Ranks No. 42 nationally and No. 6 in the Big 12 in
- Seven kickoffs vs. Youngstown State for a 63.0 average to go along with a 33-yard field goal

 4-for-4 in field goals vs. Missouri with a long of 33 yards
- Seven kickoffs vs. Missouri, totalling 435 yards for a 62.1 average with four touchbacks

2016 Game-By-Game

Opponent	FGM/FGA	Pct.	Long	XP/XPA	Pts.
Missouri	4/4	1.000	33	2/2	14
Youngstown St.	1/2	.500	32	5/5	8
BYU	0/0	.000	0	5/5	5
Kansas State					
Texas Tech					
TCU.					
Oklahoma State					
Kansas					
Texas					
Oklahoma					
Iowa State					
Baylor					
Totals	5/6	.833	33	12/12	27

2016 FG SEQUENCE

Missouri	(19), (26), (21), (33)	
Youngstown St.	30, (32)	
BYU		
Kansas State		
Texas Tech		
TCU.		
Oklahoma State		
Kansas		
Texas		
Oklahoma		
Iowa State		
Baylor		
Numbers in (parer	theses) indicate FG was made.	

2016 Season-Game Bests

Ed to ocacon dame boots	
Field Goals Made	4 vs. Missouri
Field Goals Attempted	4 vs. Missouri
Field Goal Percentage	1.000 vs. Missouri
Longest Field Goal	33 vs. Missouri
Extra Points Made	5 vs. YSU, BYU
Extra Points Attempted	5 vs. YSU, BYU
Most Kickoff Yards	441 vs. Youngstown State
Best Kickoff Average	63.0 vs. Youngstown State
Most Touchbacks	4 vs. Missouri

Molina's Field Goal Statistics

Year	FG/A	Pct.	1/29	30/39	40/49	50+	LG	
2016	5/6	.833	3/3	2/3	0	0	33	
2015	0	0	0	0	0	0	0	
Totals	5/6	.833	3/3	2/3	0	0	33	
Molina's Kickoff Statistics								

1,196 510 59.8 20 2015 Totals 1.706 60.9



Height: 6-4 | Weight: 213 | Class: Redshirt Sophomore Last School: University | Hometown: Morgantown, W.Va.

2016 Notes

- Played in his first career game vs. Missouri
 Ranks No. 11 nationally and No. 2 in the Big 12 in punting
- √ Three punts for a 41.0 avg. and a long of 46 yards vs.
- ✓ Great day punting against Youngstown State with four punts for a 49.2 avg. Long punt went for 55 yards
- ✓ Booted five punts vs. Missouri for 227 yards and a 45.4 average
- ✓ Long punt went for 53 yards, and placed one punt inside the 20 vs. Missouri

2016 Game-By-Game

Opponent	Punts	Yds.	Avg.	Lg.	TB	FC	50+	I-20
Missouri	5	227	45.4	53	2	1	1	1
Youngstown St.	4	197	49.2	55	1	0	2	1
BYU	3	123	41.0	46	0	1	0	1
Kansas State								
Texas Tech								
TCU.								
Oklahoma State								
Kansas								
Texas								
Oklahoma								
Iowa State								
Baylor								
Totals	12	547	45.6	55	3	2	3	3


2016 Season-Game Bests

Most Punts	5 vs. Missouri
Longest Punt	55 vs Youngstown St.
Best Punting Average	49.2 vs. Youngstown St.
Punts Inside the 20-Yard Line	. 1 vs. Missouri, YSU, BYU
Punts of More Than 50 Yards	2 vs. Youngstown St.

Kinney's Punting Statistics

Year	Punts	Yards	Avg.	Long	TB	FC	50+	I-20
2016	12	547	45.6	55	3	2	3	3





Height: 6-0 | Weight: 198 | Class: Redshirt Junior Last School: Cleveland Heights | Hometown: Cleveland, Ohio

- Has played in 28 career games
 Ranks No. 60 nationally and No. 5 in the Big 12 in kickoff return average
- ✓ Six kickoff returns vs. BYU for a 19.8 avg. Long return went for 36 yards. Also turned in kickoff returns of 30 and 20 yards vs. the Cougars
- One kickoff return vs. Youngstown St. for 17 yards
- ✓ Returned two kickoffs vs. Missouri for 64 yards. Long return went for 34 yards

2016 Game-By-Game Kickoff Return Statistics

Opponent	No.	Yards	Avg.	TDs	Long
Missouri	2	64	32.0	0	34
Youngstown St.	1	17	17.0	0	17
BYU	6	119	19.8	00	36_
Kansas State					
Texas Tech					
Kansas					
TCU					
Oklahoma State					
Texas					
Oklahoma					
Iowa State					
Baylor					
Totals	9	200	22.2	0	36

2016 Single-Game Bests

Kickoff Returns	6 vs. BYU
Kickoff Return Yards	119 vs. BYU
Touchdowns	0
Long Return	36 vs. BYU

Career Bests

6 vs. BYU (16)
at Baylor ('15)
at Baylor ('15)
at Baylor ('15)

Gibson's Kickoff Return Statistics Year Games No. Yards Avo

rear	Games	NO.	rarus	Avg.	עו	Long	
2016	3	9	200	22.2	0	36	
2015	13	11	361	32.8	1	100	
2014	12	13	250	19.2.	0	42	
Totals	28	33	811	24.6	1	100	



Height: 6-2 | Weight: 203 | Class: Sophomore Last School: Colonial Forge | Hometown: Stafford, Va.

2016 Notes

- ✓ Has played in 16 career games
 ✓ One kickoff return vs. Youngstown St. for 21 yards to go along with a long punt return of 18 yards
- ✓ Returned four punts vs. Missouri with a long of eight

2016 Game-By-Game Punt Return Statistics

Opponent	No.	Yards	Avg.	TDs	Long
Missouri	4	7	1.8	0	8
Youngstown St.	2	17	8.5	0	18_
BYU	0	0	0.0	0	0
Kansas State					
Texas Tech					
Kansas					
TCU					
Oklahoma State					
Texas					
Oklahoma					
Iowa State					
Baylor					
Totals	6	24	4.0	0	18_

2016 Game-By-Game Kickoff Return Statistics

Opponent	No.	Yards	Avg.	TDs	Long
Missouri	0	0	0.0	0	0
Youngstown St.	1	21	21.0	0	21
BYU	00	00	0.0	00	0
Kansas State					
Texas Tech					
Kansas					
TCU					
Oklahoma State					
Texas					
Oklahoma					
Iowa State					
Baylor					
Totals	_1_	21	21.0	0	21_

2016 Single-Game Bests

Lo 10 Omgio damo Booto	
Punt Returns	4 vs. Missouri
Punt Return Yards	17 vs. Youngstown St.
Touchdowns	0
Long Punt Return	18 vs. Youngstown St
Kickoff Returns	1 vs. Youngstown St.
Kickoff Return Yards	21 vs. Youngstown St.
Touchdowns	0
Long Kickoff Return	21 vs. Youngstown St.

Career Bests

Punt Returns	4 vs. Missouri ('16)
Punt Return Yards	21 vs. Arizona State (15)
Touchdowns	
Long Return	21 vs. Arizona State ('15)
Kickoff Returns	3 at Baylor ('15)
Kickoff Return Yards	64 at Baylor ('15)
Touchdowns	Long Return
Long Kickoff Return	35 at Kansas State ('15)

Jennings' Punt Return Statistics

rear	Games	NO.	rarus	Avg.	עו	Long	
2016	3	6	24	4.0	0	18	
2015	13	13	69	5.3	0	21	
Totals	15	19	93	4.9	0	21	

Jennings' Kickoff Return Statistics

Year	Games	No.	Yards	Avg.	TD	Long
2016	3	1	21	21.0	0	21
2015	13	5	117	23.4	0	35
Totals	15	6	138	23.0	0	35











Height: 5-11 | Weight: 203 | Class: Redshirt Senior Last School: Garland I Hometown: Garland, Texas.

2016 Notes

- Has played in 36 career games
 Has made 68 career field goals and is No. 2 on WVU's
 all-time list; Needs seven more to become all-time leader

 His 337 career points rank him No. 3 on WVU's all-time
- list; Needs 48 points to become all-time leader
- ✓ His 133 career extra points rank him No. 5 on the all-time list

2016 Game-By-Game

Opponent	FGM/FGA	Pct.	Long	XP/XPA	Pts.
Missouri			DNP		
Youngstown St.			DNP		
BYU			DNP		
Kansas State					
Texas Tech					
TCU.					
Oklahoma State					
Kansas					
Texas					
Oklahoma					
Iowa State					
Baylor					
Totals	5/6	.833	33	7/0	22

2016 FG SEQUENCE

Missouri	DNP		
Youngstown St.	DNP		
BYU	DNP		
Kansas State			
Texas Tech			
TCU.			
Oklahoma State			
Kansas			
Texas			
Oklahoma			
Iowa State			
Baylor			
Numbers in (parenthese	es) indicate	FG was made	е.

2016 Season-Game Bests

2010 Ocason Game Desis
Field Goals Made
Field Goals Attempted
Field Goal Percentage
Longest Field Goal
Extra Points Made
Extra Points Attempted
Most Kickoff Yards
Best Kickoff Average
Most Touchbacks

Lambert's Career Bests

Field Goals Made	4 vs. Kansas ('14)
Field Goals Attempted 5 vs	s. OSU ('13), Kansas ('14)
Field Goal Percentage	1.000 (11 times)
Longest Field Goal	55 vs. Texas Tech ('14)
Extra Points Made	7 vs. Kansas ('14)
Extra Points Attempted	7 vs. Kansas ('14)
Consecutve Field Goals Made	10 ('13)
Consecutive Extra Points Made	108
(5	Started 2013 Ended 2015)

Lambert's Field Goal Statistics

Year	FG/A	Pct.	1/29	30/39	40/49	50+	LG
2016	0/0	.000	0/0	0/0	0/0	0/0	
2015	21/23	.750	11/11	6/8	3/6	1/3	51
2014	30/39	.769	8/8	6/7	12/19	4/5	55
2013	17/23	.739	6/6	5/6	5/6	1/5	50
Totals	68/90	.755	25/25	17/21	20/31	6/13	55

WVU'S Season	MULTI 100-Y/ 2 100-yard Receivers	ARD RECEIVING 3 100-yard Receivers	G GAMES Total
2015	1	0	1
2014	3	0	3
2012	2	1	3
2011	3	1	4
1998	1	0	1
1997	1	0	1
1996	2	0	2
1995	2	0	2
1994	1	0	1
1993	2	0	2
1972	1	0	1

9/5/15	Georgia Southern Shelton Gibson (3/130/1)	W/44-0
	Jovon Durante (3/121/1)	
10/11/14	at Texas Tech	W, 37-34
10/11/14	Kevin White (13/123/1)	W, 37-34
	Jordan Thompson (6/109/1)	
9/20/14	Oklahoma	L, 33-45
9/20/14	Kevin White (10/173/1)	L, 33-43
	Mario Alford (7/101/1)	
9/13/14	at Maryland	W, 40-37
2/13/14	Kevin White (13/216/1)	W, 40-37
	Mario Alford (11/131/2)	
12/1/12	Kansas	W, 59-10
,	Stedman Bailey (11/159/2)	11, 33 10
	Tavon Austin (4/110/0)	
9/29/12	Baylor	W, 70-63
J12J1 12	Stedman Bailey (13/303/5)	11, 70 03
	Tavon Austin (14/215/2)	
	J.D. Woods (13/114/1)	
9/15/12	James Madison	W, 42-12
J/ 13/ 12	Stedman Bailey (13/173/3)	10, 42 12
	Tavon Austin (11/113/1)	
11/12/11	at Cincinnati	W, 24-21
11/12/11	Tavon Austin (9/126/0)	VV, ZZ I
	Stedman Bailey (6/104/1)	
10/8/11	Connecticut	W, 43-16
10/0/11	Stedman Bailey (7/178/2)	W, 43-10
	Ivan McCartney (6/131/0)	
9/24/11	LSU	L, 21-47
3/24/11	Tavon Austin (11/187/0)	L, 21-4/
	Stedman Bailey (8/115/1)	
9/17/11	at Maryland	W, 37-31
2/1//11	Tavon Austin (11/122/0)	VV, 37-31
	Stedman Bailey (8/113/1)	
	Ivan McCartney (8/101/0)	
11/27/98	at Pitt	W, 52-14
11/2//90	Shawn Foreman (5/115/1)	W, 32-14
	Khori Ivy (6/113/2)	
12/29/97	Georgia Tech	L, 30-35
12/23/37	Jerry Porter (4/124/2)	L, 30-33
	Shawn Foreman (12/110/0)	
11/9/96	at Rutgers	W, 55-14
11/5/50	David Saunders (11/178/2)	W, 33-14
	Shawn Foreman (6/164/2)	
10/5/96	Boston College	W, 34-17
10/3/30	David Saunders (8/191/1)	11, 34-17
	Rahsaan Vanterpool (9/152/1)	
11/4/95	Rutgers	W, 59-26
11/4/33	David Saunders (8/149/2)	11, 39-20
	Lovett Purnell (3/134/2)	
9/2/95	Purdue	L, 24-26
3/2/33	Lovett Purnell (8/149/0)	L, 24-20
	David Saunders (6/130/0)	
10/15/94	at Pitt	W, 47-41
10/13/94	Rahsaan Vanterpool (9/205/2)	VV, 47-41
	Zach Abraham (6/180/2)	
11/6/93	Rutgers	W, 58-22
11/0/93	Mike Baker (8/172/2)	W, 30-22
0/19/03	Jay Kearney (4/106/0)	W 42.27
9/18/93	at Maryland	W, 42-37
	Mike Baker (8/126/1)	
0/22/72	Jay Kearney (3/104/1)	W 40 40
9/23/72	at Virginia	W, 48-10
	Marshall Mills (7/132/1)	



TOP GAME PERFORMANCES ...

WEST VIRGINIA 100-YARD RUSHERS

DateOpponentPlayerAtt. YardsAvg. TDLong9/3MissouriJustin Crawford211014.8129

100-YARD RECEIVERS

Date **Opponent Player** Rec. Yards Avg. TD Long Missouri Daikiel Shorts 9/3 8 131 16.4 0 29 Shelton Gibson 6 Shelton Gibson 4 9/10 YSU 171 28.5 2 57 BYU 9/24 144 36.0 0 51

300-YARD PASSERS

Date Opponent Player Comp. Att. Yards TD Long YSU Skyler Howard 20 9/10 33 389 5 57 9/24 Sklyer Howard 31 40 332 51

10+ TACKLES

DateOpponentPlayerSoloAssistTotalTFLSacks9/10YSURasul Douglas92110.5/00

OPPONENT 100-YARD RUSHERS

Opponent Player Att. Yards Avg. TD Long Date 9/24 BYU J. Williams 24 169 7.0 2 56 BYU 27 9/24 T. Hill 13 101 7.8 0

100-YARD RECEIVERS

DateOpponentPlayerRec.YardsAvg.TDLong9/3MissouriJ'Mon Moore810413.00429/3MissouriChris Black610217.0126

300-YARD PASSERS

Date Opponent Player Comp. Att. Yards TD Long

10+ TACKLES

Date	Opponent	Player	Solo	Assist	Total	TFL S	Sacks
9/3	Missouri	Michael Scherer	10	0	10	1/1	0
9/10	YSU	Jameel Smith	10	2	12	0	0
9/24	BYU	Fred Warner	9	5	14	0.5/1	0

SPECIAL TEAMS TACKLES

Player	Total	UA/A	ко	Р	МО	YSU	BYU	KS	TT	TCU	osu	KU	TX	ок	ISU	BU
Shane Commodore	2	1/1	2	0	0	0/1	1/0	0	0	0	0	0	0	0	0	0
Marvin Gross	2	1/1	2	0	0	1/1	0	0	0	0	0	0	0	0	0	0
Nana Kyeremeh	2	2/0	1	1	1/0	1/0	0	0	0	0	0	0	0	0	0	0
David Long	2	1/1	2	0	1/0	0	0/1	0	0	0	0	0	0	0	0	0
Khairi Sharif	2	2/0	2	0	1/0	1/0	0	0	0	0	0	0	0	0	0	0
Jovanni Stewart	2	2/0	2	0	0	0	2/0	0	0	0	0	0	0	0	0	0
Elijah Wellman	2	1/1	0	2	0	1/0	0/1	0	0	0	0	0	0	0	0	0
Toyous Avery	1	1/0	0	1	1/0	0	0	0	0	0	0	0	0	0	0	0
Rasul Douglas	1	0/1	1	0	0	0	0/1	0	0	0	0	0	0	0	0	0
Shelton Gibson	1	1/0	1	0	0	1/0	0	0	0	0	0	0	0	0	0	0
Kennedy McKoy	1	0/1	0	1	0	0	0/1	0	0	0	0	0	0	0	0	0





By The Mountaineers ...

30 Rushing Attempts: 31 by Andrew Buie at Texas/Oct. 6, 2012 40 Rushing Attempts: 40 by Quincy Wilson vs. Rutgers/Oct. 11, 2003 100 Rushing Yards: 101 by Justin Crawford vs. Missouri/Sept. 3, 2016 200 Rushing Yards: 344 by Tavon Austin vs. Oklahoma/Nov. 17, 2012 300 Rushing Yards: 344 by Tavon Austin vs. Oklahoma/Nov. 17, 2012

75-Yard Run (no touchdown): 79 by Noel Devine at Louisville/Nov. 22, 2008 **75-Yard Touchdown Run:** 76 by Charles Sims vs. lowa State/Nov. 30, 2013 50-Yard Run (no touchdown): 52 by Wendell Smallwood at Baylor/Oct. 17, 2015

50-Yard Touchdown Run: 50 by Skyler Howard at Oklahoma/Oct. 3, 2015

2 Rushing Touchdowns: 2 by Rushel Shell vs. BYU/Sept. 24, 2016
2 Rushing Touchdowns in Back-to-Back Games: 2 by Andrew Buie at Texas/ Oct. 6, 2012 and vs. Baylor/Sept. 29, 2012

3 Rushing Touchdowns: 3 by Charles Sims vs. Texas/Nov. 9, 2013

Double 100-Yard Rushers: 163 by Wendell Smallwood and 111 by Rushel Shell vs. Texas Tech/Nov. 7, 2015

Three 100-Yard Rushers: 129 by Skyler Howard, 115 by Wendell Smallwood and 108 by Rushel Shell at Kansas/Nov. 21, 2015

Double 200-Yard Rushers: by Pat White (220) and Steve Slaton (215) at Pitt/ Nov. 16, 2006

Two 100-Yard Rushers and Two 100-Yard Receivers: 123 by Wendell Smallwood and 110 by Rushel Shell and 123 by Kevin White and 109 by Jordan Thompson at Texas Tech/Oct. 11, 2014

30 Pass Completions: 31 by Skyler Howard vs. BYU/Sept. 24, 2016 20 Pass Completions: 31 by Skyler Howard vs. BYU/Sept. 24, 2016 15 Pass Completions: 31 by Skyler Howard vs. BYU/Sept. 24, 2016 Consecutive Completions: 21 by Geno Smith vs. Kansas/Dec. 1, 2012 60 Pass Attempts: 65 by Geno Smith vs. LSU/Sept. 24, 2011

50 Pass Attempts: 51 by Skyler Howard vs. Arizona State/Jan. 2, 2016

40 Pass Attempts: 40 by Skyler Howard vs. BYU/Sept. 24, 2016 35 Pass Attempts: 40 by Skyler Howard vs. BYU/Sept. 24, 2016 30 Pass Attempts: 40 by Skyler Howard vs. BYU/Sept. 24, 2016

3 Touchdown Passes: 5 by Skyler Howard vs. Youngstown State/Sept. 10, 2016 4 Touchdown Passes: 5 by Skyler Howard vs. Youngstown State/Sept. 10, 2016 5 Touchdown Passes: 5 by Skyler Howard vs. Youngstown State/Sept. 10, 2016

6 Touchdown Passes: 8 by Geno Smith vs. Baylor/Sept. 29, 2012

300 Yards Passing: 332 by Skyler Howard vs. BYU/Sept. 24, 2016 **400 Yards Passing:** 532 by Skyler Howard vs. Arizona State/Jan. 2, 2016 **500 Yards Passing:** 532 by Skyler Howard vs. Arizona State/Jan. 2, 2016

600 Yards Passing: 656 by Geno Smith vs. Baylor/Sept. 29, 2012

100 Yards Rushing and Passing: by Skyler Howard (129/133) at Kansas/ Nov 21 2015

200 Yards Rushing and Passing: by Pat White (220/204) at Pitt/Nov. 16, 2006 100 Yards Rushing and Receiving: by Steve Slaton (215/130) at Pitt/Nov. 16, 2006

300 Yards Total Offense: 359 by Skyler Howard vs. BYU/Sept 24, 2016

400 Yards Total Offense: 439 by Skyler Howard vs. Youngstown State/Sept 10, 2016

500 Yards Total Offense: 555 by Skyler Howard vs. Arizona State/Jan. 2, 2016 600 Yards Total Offense: 687 by Geno Smith vs. Baylor/Sept. 29, 2012

15 Receptions: 16 by Kevin White at Texas/Nov. 8, 2014
10 Receptions: 16 by Kevin White at Texas/Nov. 8, 2014
9 Receptions: 16 by Kevin White at Texas/Nov. 8, 2014

4 Touchdown Receptions: 4 by Stedman Bailey vs. Oklahoma/Nov. 17, 2012

3 Touchdown Receptions: 4 by Stedman Bailey vs. Oklahoma/Nov. 17, 2012

2 Touchdown Receptions: 2 by Shelton Gibson vs. Youngstown State/Sept. 10, 2016 Two Players with 2 Touchdown Receptions: 5 by Stedman Bailey and 2 by Tavon

Austin vs. Baylor/Sept. 29, 2012

Double 100-Yard Receivers: 143 by Shelton Gibson and 116 by Ka'Raun White vs. Arizona State/ Jan. 2, 2016

Three 100-Yard Receivers: 303 by Stedman Bailey, 215 by Tavon Austin and 114 by J.D. Woods vs. Baylor/Sept. 29, 2012

100 Yards Receiving: 144 by Shelton Gibson vs. BYU/Sept. 24, 2016

150 Yards Receiving: 171 by Shelton Gibson vs. Youngstown State/Sept. 10, 2016

200 Yards Receiving: 216 by Kevin White at Maryland/Sept. 13, 2014 75-Yard Touchdown Reception: 79 by Mario Alford from Clint Trickett at Oklahoma State/Oct. 25, 2014

50-Yard Touchdown Reception: 57 by Shelton Gibson from Skyler Howard vs. Youngstown State/Sept. 10, 2016

50-Yard Reception (no touchdown): 51 by Shelton Gibson from Skyler Howard vs. BYU /Sept. 24, 2016

Rushing and Receiving Touchdown: by Charles Sims at TCU/Nov. 2, 2013 2 Rushing and 2 Receiving Touchdowns: by Steve Slaton at Pitt/Nov. 16, 2006 Kickoff Return For Touchdown: 100 yards by Shelton Gibson at Baylor/Oct. 17, 2015 Recovered an On-Sides Kick: Josh Lambert kicked the ball 11 yards, recovered by Jarrod Harper at Baylor/Oct. 17, 2015



ChristianBROWN



Antonio CRAWFORD



Returned Opening Kick for a Touchdown: 98 yards by Tavon Austin vs. UConn/ Oct. 24, 2009

Punt Return For Touchdown: 76 yards by Tavon Austin vs. TCU/Nov. 3, 2012

Punt Blocked and Returned For Touchdown: 1 yard by Thandi Smith

(blocked, picked up and returned) at Rutgers/Oct. 8, 2005

Punt Blocked: by Jarrod Harper at Maryland/Sept. 13, 2014

Punt Blocked For Touchdown: Blocked by Jerry White and recovered by Joe Hunter vs. UCF/Nov. 1, 2003

Punt Blocked For Safety: by Jarrod Harper at Maryland/Sept. 13, 2014 Interception Return For Touchdown: 54 yards by Rasul Douglas vs. BYU/Sept. 24, 2016 Interception Return For Touchdown by a Defensive Lineman: 19 yards by

Keilen Dykes at Syracuse/Oct. 6, 2007

Two Interceptions Returned for Touchdown: by Shawn Hackett (41) and

Grant Wiley (22) vs. Boston College/Sept. 2, 2000

50-Yard Field Goal: 51 by Josh Lambert at TCU/Oct. 29, 2015 Field Goal Blocked: by Kyle Rose vs. Kansas State/Nov. 20, 2014 Missed an Extra Point: by Josh Lambert at Kansas State/Oct. 26, 2013

Two Interceptions in a Game: 3 by Karl Joseph vs. Georgia Southern/Sept. 5, 2015 Three Interceptions in a Game: 3 by Karl Joseph vs. Georgia Southern/Sept. 5, 2015 Three Interceptions in a Quarter: 3 by Karl Joseph vs. Georgia Southern/Sept. 5, 2015

Four Interceptions in a Game: 4 by Mike Slater vs. Kentucky/Nov. 1, 1969 Intercepted Fumble Returned For Touchdown: no instance yet found Fumble Returned For Touchdown: 42 yards by Jared Barber vs. Texas/ Nov. 14, 2014

Fumble Recovered For Touchdown: 0 yards by Karl Joseph at Baylor/ Oct. 4, 2013

Two-Point Conversion By Rush: Tavon Austin at Iowa State/Nov. 23, 2012 Two-Point Conversion By Pass: Jock Sanders from Geno Smith at Marshall/ Sept. 10, 2010

Defensive Extra Point: Matt Taffoni interception return at Pitt/Oct. 15, 1994

Extra Point Blocked: by Rick Sherrod at Maryland/Sept. 29, 2001 Team Gained 300 Yards Rushing: 426 at Kansas/Nov. 21, 2015 Team Gained 400 Yards Rushing: 426 at Kansas/Nov. 21, 2015 Team Gained 500 Yards Rushing: 517 vs. Connecticut/Nov. 24, 2007 Team Failed To Gain 100 Yards Rushing: 28 vs. Alabama/Aug. 30, 2014 Team Failed To Gain 50 Yards Rushing: 28 vs. Alabama/Aug. 30, 2014
Team Gained 300 Yards Passing: 332 vs. BYU/Sept. 24, 2016

Team Gained 400 Yards Passing: 532 vs. Arizona State/Jan. 2, 2016 Team Gained 500 Yards Passing: 532 vs. Arizona State/Jan. 2, 2016 Team Failed To Gain 100 Yards Passing: 62 vs. Maryland/Sept. 21, 2012

Team Gained 500 Yards Total Offense: 624 vs. Youngstown State/Sept. 10, 2016 Team Gained 600 Yards Total Offense: 624 vs. Youngstown State/Sept. 10, 2016 Team Gained 700 Yards Total Offense: 778 vs. Oklahoma/Nov. 17, 2012

Team Gained 800 Yards Total Offense: 807 vs. Baylor/Sept. 29, 2012

Team Failed To Gain 200 Yards Total Offense: 175 vs. Maryland/Sept. 21, 2013 Drive of 99 Yards: 99 yards on 12 plays in fourth quarter against BYU/Sept. 24, 2016

Team Failed To Get A First Down: no instance yet found

Team Failed To Get A Rushing First Down: vs. Texas Western/Nov. 25, 1950 Team Failed To Get A Passing First Down: vs. South Carolina/Dec. 30, 1969 Team Failed to Get a Third Down Conversion: vs. Syracuse (0/10)/Dec. 29, 2012 Team Had Six Turnovers: two interceptions, four fumbles vs. Maryland/Sept. 21, 2013 Team Had Five Turnovers: three interceptions, two fumbles at Oklahoma/Oct. 3, 2015 Successful Fake Punt: 13-yard run by Nick O'Toole vs. Maryland/Sept. 26, 2015

Scored 70+ Points: 70 vs. Baylor/Sept. 29, 2012 Scored 60+ Points: 70 vs. Baylor/Sept. 29, 2012 Scored 50+ Points: 54 vs. Towson/Sept. 6, 2014 Scored 40+ Points: 43 vs. Arizona State/Jan. 2, 2016 Scored 30+ Points: 35 vs. BYU/Sept. 24, 2016

Scored 40+ points in a Half: 42 at Kansas/Nov. 21, 2015 Scored 30+ points in a Half: 42 at Kansas/Nov. 21, 2015

Scored 30+ points in a Quarter: 35 vs. Clemson (2nd)/Jan. 4, 2012

Shutout Recorded: 49-0 at Kansas/Nov. 21, 2015

Forced Four Turnovers in a Game: 4 vs. BYU/Sept. 24, 2016 Forced Five Turnovers in a Game: 5 vs. Texas/Nov. 14, 2015 Forced Six Turnovers in a Game: 6 vs. Maryland/Sept. 26, 2015 Forced Eight Turnovers in a Game: 8 vs. Rutgers/Nov. 3, 2001

Safety Scored: Kyle Rose tackled Mason Rudolph of Oklahoma State in the end zone /Oct. 10, 2015

Two Safeties Scored: at Syracuse/Sept. 25, 2000

Played An Overtime Game: L/26-33 (OT) vs. Oklahoma State/Oct. 10, 2015 Played back-to-back Overtime Games: L 47-40 (1OT) vs. Texas/Nov. 9, 2013; W 30-27 (1OT) at TCU/Nov. 2, 2013

Won Game Without An Offensive TD: at Syracuse/Sept. 5, 2005 Won Game Without a Rushing TD: vs. Youngstown State/Sept. 10, 2016















Versus West Virginia ...

30 Rushing Attempts: 34 by Samaje Perine of Oklahoma/Sept. 20, 2014 100 Rushing Yards: 169 by Jamaal Williams and 101 by Taysom Hill of BYU /Sept. 24, 2016

200 Rushing Yards: 242 by Samaje Perine of Oklahoma/Sept. 20, 2014

75-Yard Run: 75 by C.J. Brown of Maryland/Sept. 13, 2014

50-Yard Touchdown Run: 65 by D'Onta Foreman of Texas/Nov. 14, 2015 50-Yard Non-Touchdown Run: 56 by Jamaal Williams of BYU/Sept. 24, 2016 4 Rushing Touchdowns: 4 by Samaje Perine of Oklahoma/Sept. 20, 2014

3 Rushing Touchdowns: 3 by Johnathan Gray of Texas/Nov. 8, 2014

2 Players Rushing for 100 Yards: 169 by Jamaal Williams and 101 by Taysom Hill of BYU /Sept. 24, 2016

20 Pass Completions: 23 by Taysom HIII of BYU/Sept. 24, 2016 30 Pass Completions: 32 by Trevone Boykin of TCU/Oct. 29, 2015 50 Pass Attempts: 51 by Drew Lock of Missouri/Sept. 3, 2016 40 Pass Attempts: 51 by Drew Lock of Missouri/Sept. 3, 2016 30 Pass Attempts: 35 by Taysom HiII of BYU/Sept. 24, 2016

3 Touchdown Passes: 4 by Mike Bercovici of Arizona State/Jan. 2, 2016 4 Touchdown Passes: 4 by Mike Bercovici of Arizona State/Jan. 2, 2016

5 Touchdown Passes: 5 by Seth Russell of Baylor/Oct. 17, 2015

300 Yards Passing: 418 by Mike Bercovici of Arizona State/Jan. 2, 2016
400 Yards Passing: 418 by Mike Bercovici of Arizona State/Jan. 2, 2016
500 Yards Passing: 554 by Landry Jones of Oklahoma/Nov. 17, 2012
100 Yards Rushing & 300 Yards Passing: by Seth Russell of Baylor (160/380)/Oct. 17, 2015

100 Yards Rushing & 200 Yards Passing: by Taysom Hilll of BYU (101/241)/Sept. 24, 2016

100 Yards Rushing & 100 Yards Passing: by Taysom Hilll of BYU (101/241)/Sept. 24, 2016

300 Yards Total Offense: 342 by Taysom Hill of BYU/Sept. 24, 2016

400 Yards Total Offense: 428 by Mike Bercovici of Arizona State/Jan. 2, 2016

500 Yards Total Offense: 540 by Seth Russell of Baylor/Oct. 17, 2015

10 Receptions: 11 by Josh Doctson of TCU/Oct. 29, 2015

2 Touchdown Receptions: 2 by Tim White of Arizona State/Jan. 2, 2016
3 Touchdown Receptions: 3 by Corey Coleman of Baylor/Oct. 17, 2015
4 Touchdown Receptions: 4 by Kenny Stills of Oklahoma/Nov. 17, 2012
100 Yards Receiving: 104 by J'Mon Moore and 102 by Chris Black of Missouri/Sept. 3, 2016

150 Yards Receiving: 199 by Corey Coleman of Baylor/Oct. 17, 2015 200 Yards Receiving: 314 by Terrance Williams of Baylor/Sept. 29, 2012

Double 100-Yard Receivers: 104 by J'Mon Moore and 102 by Chris Black of Missouri/ Sept. 3, 2016

50-Yard Touchdown Reception: 74 by Alvin Bailey from Ricky Davis of Youngstown State /Sept. 10. 2016

75-Yard Touchdown Reception: 77 by Deante Burton of Kansas State/Dec. 5, 2015 **50-Yard Reception (no touchdown):** 50 by Corey Coleman of Baylor/Oct. 17, 2015 **Rushing and Receiving Touchdown:** 1 rushing & 1 receiving by Aaron

Wimberly of Iowa State/Nov. 29, 2014

Passing and Rushing Touchdown: by Kody Cook of Kansas State/Dec. 5, 2015

Passing and Receiving Touchdown: by Trevor Knight of Oklahoma/

Sept. 20, 2014

Kickoff Return For Touchdown: 97 yards Morgan Burns of Kansas State/Dec. 5, 2015
Opening Kickoff Return for Touchdown: 100 yards by Mardy Gilyard of Cincinnati/Nov. 8, 2008

Punt Return For Touchdown: 43 yards by Tyler Lockett of Kansas State/ Nov. 20, 2014

2 Players Return Punts For Touchdown: by DeJuan Tribble (41) and Will Blackmon (71) of Boston College/Nov. 13, 2004

Punt Blocked: blocked by Morgan Burns of Kansas State/Dec. 5, 2015Punt Blocked/Recovered in End Zone For Touchdown: blocked by Alex Lewis and recovered in end zone by Kareem Timbers of Wisconsin/ Aug. 30, 2003

Punt Blocked/Returned For Touchdown: blocked by Marcus Gildersleeve and returned 17 yards by Ricky Hall of Virginia Tech/ Oct. 31, 1998

Interception Return For Touchdown: 28 yards by A.J. Hendy of Maryland/ Sept. 21, 2013

50-Yard Field Goal: 57 by Jaden Oberkrom of TCU/Oct. 29, 2014 Field Goal Blocked: by Brandon Stewart of Kansas/Nov. 21, 2015



JarrodHARPER



KennedyMCKOY



Blocked Field Goal Returned For Touchdown: 82 yards by Andrew Johnson of Louisville/Nov. 5, 2011

Intercepted Fumble Returned For Touchdown: 75 yards by Tim Quense of Pitt/Oct. 1, 1983

Fumble Recovered/Returned For Touchdown: 41 yards by Jordan Thomas of Oklahoma/Oct. 3, 2015

Two-Point Conversion By Rush: by Davin Meggett of Maryland/ Sept. 17, 2011

Two-Point Conversion By Pass: by E.J. Bibbs from Grant Rohach of Iowa State/Nov. 30, 2013

Defensive Extra Point: Tim White of Arizona State returned a blocked extra point 98 yards for a two-point conversion/Jan. 2, 2016

Extra Point Blocked: by Ishmael Murphy-Richardson of Arizona State/Jan. 2, 2016

Punt Blocked For Safety: by Chris Nofoaiga of Idaho/Oct. 7, 2000 Team Gained 400 Yards Rushing: 468 by Baylor/Oct. 4, 2013 Team Gained 300 Yards Rushing: 304 by Baylor/Oct. 17, 2015 Team Gained 200 Yards Rushing: 280 by BYU/Sept. 24, 2016

Team Failed To Gain 100 Yards Rushing: 98 at Kansas State/Dec. 5, 2015
Team Finished With Negative Rushing Yards: Minus-10 by Maryland/
Sept. 18, 2010

Team Gained 300 Yards Passing: 418 by Arizona State/Jan. 2, 2016 Team Gained 400 Yards Passing: 418 by Arizona State/Jan. 2, 2016

Team Failed To Gain 100 Yards Passing: 29 by Georgia Southern/Sept. 5, 2015 Team Failed To Gain 50 Yards Passing: 29 by Georgia Southern/Sept. 5, 2015

Team Gained 500 Yards Total Offense: 521 by BYU/Sept. 24, 2016
Team Gained 600 Yards Total Offense: 616 by TCU/Oct. 29, 2015
Team Gained 700 Yards Total Offense: 872 by Baylor/Oct. 5, 2013
Team Gained 800 Yards Total Offense: 872 by Baylor/Oct. 5, 2013
Team Failed To Gain 250 Yards Total Offense: 221 at Kansas/Nov. 21, 2015
Team Failed To Gain 200 Yards Total Offense: 176 by Kansas/Oct. 4, 2014

Team Failed To Gain 200 Yards Total Offense: 176 by Ransas/Oct. 4
Team Failed To Gain 100 Yards Total Offense: 90 by Rutgers/

Oct. 12, 2002

Team Finished with 35 or more First Downs: 35 by TCU/Oct. 29, 2015 Team Finished with 30 or more First Downs: 35 by TCU/Oct. 29, 2015

Team Failed To Get A First Down: no instance yet found

Team Failed To Get A Rushing First Down: by Western Michigan/ Sept. 7, 1996

Team Failed To Get A Passing First Down: by Pitt/Oct. 10, 1981

Successful Fake Punt: by Kirby Van Der Kamp of Iowa State/Nov. 30, 2012

Team Scored 70+ Points: 73 by Baylor/Oct. 5, 2013
Team Scored 60+ Points: 62 by Baylor/Oct. 17, 2015
Team Scored 50+ Points: 62 by Baylor/Oct. 17, 2015
Team Scored 40+ Points: 42 by Arizona State/Jan. 2, 2016
Team Scored 30+ Points: 32 by BYU/Sept. 24, 2016
Shutout Recorded: 37-0 by Maryland/Sept. 21, 2013

Safety Scored: When WVU's Clint Trickett was sacked in the end zone by Texas' Cedric Reed/Nov. 8, 2014

Two Safeties Scored: When WVU's Geno Smith was tackled in the end zone by Syracuse's Cameron Lynch and Siriki Diabate, and when Smith was called for intentional grounding when he was being tackled by Brandon Sharpe/Dec. 29, 2012







I







2016 MOUNTAINEER ROSTER

	2016 MUUNTAINEER N	RUSTEK					
No.	Name	Pos.	Ht.	Wt.	CI.	Exp.	Hometown/High School/Previous College
1	Antonio Crawford	СВ	5-10	185	r-Sr.	RS	Tampa, Fla./H.B. Plant/Miami
1	Shelton Gibson	WR	6-0	198	r-Jr.	2vl	Cleveland, Ohio/Cleveland Heights
2	Jeremy Tyler	S	5-11	207	Sr.	3vl	Lithonia, Ga./Martin Luther King
2	Ka'Raun White	WR	6-1	200	r-Jr.	1vl	Macungie, Pa./Lackawanna College/Emmaus
3	Al-Rasheed Benton	LB	6-1	237	r-Jr.	2vl	Newark, N.J./Shabazz
3	Skyler Howard	QB	6-0	210	Sr.	2vl	Fort Worth, Texas/Brewer/Riverside City College
4	Mike Daniels	CB	5-10	205	Jr.	JC	Miami, Fla./South Dade/Globe Tech CC
4	Kennedy McKoy	RB	6-0	204	Fr.	HS	Lexington, N.C./North Davidson
5	Jovon Durante	WR	6-0	172	So.	1vl	Hollywood, Fla./Miramar
5	Xavier Preston	LB	6-2	240	Jr.	2vl	Stuart, Fla./Jensen Beach
6	Dravon Askew-Henry	S	5-11	200	Jr.	2vl	Aliquippa, Pa./Aliquippa
6	Daikiel Shorts Jr.	WR	6-1	202	Sr.	3vl	Clayton, N.J./Eastern Christian
7	Khairi Sharif	S	5-8	184	r-Sr.	1vl	Houston, Texas/Bellaire/Cisco JC
7	Brendan Ferns	LB	6-2	228	Fr.	HS	St. Clairsville, Ohio/St. Clairsville
7	Rushel Shell	RB	5-10	225	r-Sr.	2vl	Hopewell, Pa./Hopewell/Pitt
8	Marcus Simms	WR	6-1	202	Fr.	HS	Sandy Spring, Md./Sherwood
8	Kyzir White	S	6-3	212	Jr.	JC	Macungie, Pa./Emmaus/Lackawanna College
9	Steven Smothers	WR	5-9	158	Fr.	HS	Baltimore, Md./Franklin
9	Jovanni Stewart	S	5-8	195	Fr.	HS	Katy, Texas/Katy
10	Cody Saunders Dylan Tonkery	QB S	6-1 6-0	210 208	Fr. Fr.	HS HS	Panama City Beach, Fla./Arnold Bridgeport, W.Va./Bridgeport
10 11	Chris Chugunov	QB	6-1	206	r-Fr.	RS	Skillman, N.J./Montgomery
11	David Long	LB	5-11	223	r-Fr.	RS	Cincinnati, Ohio/Winton Woods
12	Gary Jennings	WR	6-2	203	So.	1vl	Stafford, Va./Colonial Forge
13	Will Grier	QB	6-1	212	r-So.	TR	Davidson, N.C./Davidson Day School/Florida
13	Rasul Douglas	CB	6-2	203	r-Sr.	1vl	East Orange, N.J./ East Orange/Nassau CC
14	Nana Kyeremeh	CB	5-10	191	r-Sr.	2vl	Worthington, Ohio/Thomas Worthington
15	Billy Kinney	K/P	6-4	213	r-So.	SQ	Morgantown, W.Va./University
15	Kody Shearer	S	5-9	163	Fr.	HS	Morgantown, W.Va./Morgantown
16	Toyous Avery	S	5-10	200	r-So.	HS	Covington, Ga./Newton/Coffeyville CC
16	William Crest Jr.	QB/RB	6-1	214	r-So.	1vl	Baltimore, Md./Dunbar
17	Mitch Chugunov	WR	6-0	168	Fr.	HS	Skillman, N.J./Montgomery
18	Marvin Gross Jr.	S	6-3	195	r-Jr.	2vl	Baltimore, Md./Dunbar
18	Chase Ridley	WR	5-8	142	Fr.	HS	Charlotte, N.C./Stone Bridge (Va.)
19	Elijah Battle	CB	5-11	189	Jr.	HS	Linden, N.J./Barringer/Dodge City CC
19	Evan Staley	K	6-0	177	Fr.	HS	Romney, W.Va./Hampshire
20	Elijah Drummond	TE/FB	6-0	220	Fr.	HS	Bridgeport, W.Va./Bridgeport
20	Jacquez Adams	СВ	5-10	166	Fr.	HS	Reisterstown, Md./Milford Academy
22	Jarrod Harper	S	6-0	210	r-Sr.	3vl	Frostburg, Md./Mountain Ridge
23	Jordan Adams	CB	5-11	176	r-Fr.	RS	Reisterstown, Md./Franklin
23	Jashawn Banks	RB	5-10	206	Fr.	TR	Ashburn, Va./Broad Run/Fork Union
24	Zayvion Lawson	RB	5-8	189	Fr.	HS	Lewisburg, W.Va./Greenbrier East
24	Maurice Fleming	СВ	5-11	203	r-Sr.	JC	Chicago, III./Currie Metropolitan/lowa
25	Justin Crawford	RB	5-11	198	Jr.	JC	Columbus, Ga./Hardaway/Northwest Mississippi CC
26	Conner Watts	WR	5-10	206	Fr.	HS	Hurricane, W.Va./Hurricane
26	Deamonte Lindsay Chris Parry	S WR	6-2 5.0	197	r-Fr.	RS	Martinsburg, W.Va./Martinsburg
27 27	Sean Walters	LB	5-9 6-2	182 227	r-So. r-Sr.	SQ 2vl	Niles, Ohio/Niles Hollywood, Fla./Hallandale
28	Elijah Wellman	TE/FB	6-1	240	r-Jr.	2vi	Huntington, W.Va./Spring Valley
28	Jake Long	CB	5-11	185	Fr.	HS	Columbus, Ohio/Hamilton Township
29	Sean Mahone	CB	5-11	202	Fr.	HS	Liberty Township, Ohio/Lakota West
30	Druw Bowen	WR	6-2	217	Fr.	HS	Charleston, W.Va./George Washington
30	Justin Arndt	LB	5-11	214	r-Sr.	3vl	Martinsburg, W.Va./Martinsburg
31	Zach Sandwisch	LB	6-2	222	Fr.	HS	Woodville, Ohio/Central Catholic
32	Dante Bonamico	S	5-8	180	Fr.	HS	Bridgeport, W.Va./Bridgeport
32	Martell Pettaway	RB	5-10	203	Fr.	HS	Detroit, Mich./Martin Luther King
33	Brandan Rivers	S	6-0	185	r-So.	SQ	Hubbard, Ohio/Hubbard
34	Jonah Campbell	LB	6-0	235	Fr.	HS	Morgantown, W.Va./Morgantown
35	Brady Watson	RB	5-7	204	r-Fr.	RS	Ridgeley, W.Va./Frankfort
36	Carter Walburn	LB	6-1	217	Fr.	HS	Martinsburg, W.Va./Martinsburg
37	Kevin Williams	CB	5-11	196	r-Fr.	RS	Pompano Beach, Fla./Blanche Ely



2016 MOUNTAINEER ROSTER

No.	Name	Pos.	Ht.	Wt.	CI.	Ехр.	Hometown/High School/Previous College
38	Shane Commodore	S	6-0	207	r-Jr.	sQ.	Morgantown, W.Va./Morgantown
39	Mark Shaver	S	5-10	195	r-Jr.	RS	Huntington, W.Va./Huntington/Marshall
40	Shea Campbell	LB	6-0	226	r-Fr.	RS	Morgantown, W.Va./Morgantown
41	Osman Kamara	S	6-0	197	Fr.	HS	Harrisburg, Pa./Bishop McDevitt
41	Alex Brooks	TE/FB	5-11	235	r-Jr.	SQ	Cleveland, Ohio/Mayfield
42	Logan Thimons	LB	6-1	235	Fr.	HS	Sarver, Pa./Freeport Area
43	Luke Williams	LB	6-0	222	Fr.	HS	Parkersburg, W.Va./Parkersburg South
43	R.C. Brunstetter	LS	6-3	235	r-So.	RS	Mocksville, N.C./Davie
44	Hodari Christian II	LB	6-0	225	r-Jr.	SQ	McKeesport, Pa./McKeesport
45	Adam Hensley	LB	6-2	225	Fr.	HS	Centerville, Ohio/Centerville
46	Reese Donahue	DL	6-4	260	Fr.	HS	Ona, W.Va./Cabell Midland
47	Michael Ferns	TE/FB	6-2	245	r-So.	RS	St. Clairsville, Ohio/Michigan
48	Mike Molina	K	5-8	180	r-Jr.	SQ	Hurricane, W.Va./Hurricane
49	Darrien Howard	DL	6-1	300	Sr.	3vl	Dayton, Ohio/Chaminade-Julienne
50	Troy Lilly	LB	6-0	220	r-Fr.	RS	Beckley, W.Va./Woodrow Wilson
51	Kyle Poland	LS	6-1	230	Fr.	HS	Morgantown, W.Va./Morgantown
52	Max Chefren	LB	6-1	215	r-Fr.	RS	Parkersburg, W.Va./Parkersburg
52	Nick Meadows	LS	5-11	236	r-Jr.	SQ	Williamstown, W.Va./Williamstown
53	Colton McKivitz	OL	6-7	304	r-Fr.	RS	Jacobsburg, Ohio/Union Local
54	Ja'HShaun Seider	OL	6-3	287	r-Fr.	RS	Belle Glade, Fla./Glades Central
55	Yodny Cajuste	OL	6-5	304	r-So.	1vl	Miami, Fla./Miramar
56	Grant Lingafelter	OL	6-6	308	r-Jr.	1vl	Chagrin Falls, Ohio/Chagrin Falls
57	Adam Pankey	OL	6-5	316	r-Sr.	3vl	Hamilton, Ohio/Hamilton
59	Jonathan Szymczek	DL	6-2	215	Fr.	HS	Erie, Pa./Cathedral Prep
61	Zach Davis	OL	6-2	299	Fr.	HS	St. Mary's, W.Va./St. Mary's
62	Kyle Bosch	OL	6-5	304	r-Jr.	1vl	St. Charles, III./St. Francis/Michigan
63	Kyle Ayers	DL	5-11	301	Fr.	HS	Beckley, W.Va./Woodrow Wilson
65	Tyler Orlosky	OL	6-4	296	r-Sr.	3vl	Cleveland, Ohio/St. Edward
67	Alec Shriner	DL	6-4	300	r-Fr.	RS	Oviedo, Fla./Oviedo
68	Dontae Angus	OL	6-6	328	r-So.	SQ	Philadelphia, Pa./Martin Luther King
69	Brendan Willis	OL	6-3	282	r-Jr.	SQ	Centreville, Va./Centreville
70	D.J. Carozza	DL	5-11	305	r-Jr.	SQ	Parkersburg, W.Va./Parkersburg
70	Tony Matteo	OL	6-4	302	r-Sr.	2vl	Clinton, Ohio/Manchester
73	Josh Sills	OL	6-5	316	Fr.	HS	Byesville, Ohio/Meadowbrook
74	Sylvester Townes	OL	6-6	310	r-Sr.	SQ	Memphis, Tenn./Germantown/Coahoma CC
76	Chase Behrndt	DL	6-4	308	Fr.	HS	Wildwood, Mo./Lafayette
77	Marcell Lazard	OL	6-6	306	r-Jr.	1vl	Bloomfield, N.J./Bloomfield
78	Jacob Buccigossi	OL	6-3	294	Fr.	HS	Pittsburgh, Pa./North Hills
79	Matt Jones	OL	6-3	316	r-Fr.	RS	Hubbard, Ohio/Hubbard
80	Jonn Young	K/P	6-0	202	Fr.	HS	Advance, N.C./Davie
81	Trevon Wesco	TE/FB	6-4	261	r-So.	JC	Martinsburg, W.Va./Musselman/Lackawanna College
82	Devonte Mathis	WR	6-1	221	r-Sr.	2vl	Miami, Fla./Miramar
83	Seth Aungst	WR	6-2	200	Fr.	HS	Hollidaysburg, Pa./Hollidaysburgz
84	Matt Bezjak	TE/FB	6-5	245	Fr.	HS	Loveland, Ohio/Loveland
85	Ricky Rogers	WR	6-1	203	r-So.	SQ	Monroeville, Pa./Gateway
86	Josh Lambert	K	5-11	203	r-Sr.	3vl	Garland, Texas/Garland
86	Nick Davisson	WR	5-9	148	Fr.	HS	Fairmont, W.Va./Fairmont Senior
87	Stone Wolfley	TE/FB	6-4	252	r-Fr.	RS	Morgantown, W.Va./Morgantown
88	Adam Shuler II	DL	6-4	267	r-Fr.	RS	Longwood, Fla./Lyman
89	Rob Dowdy	OL	6-5	296	r-Fr.	RS	Westerville, Ohio/Westerville South
90	Matt Vucelik	TE/FB	5-11	221	r-Fr.	RS	McMechen, W.Va./Bishop Donahue
91	Nate Green	TE/FB	6-4	257	Fr.	HS	Wellsburg, W.Va./Brooke
92	Jon Lewis	DL	6-3	270	r-Jr.	SQ	Morgantown, W.Va./University
93	John Groh	DL	6-2	240	r-Fr.	RS	Lebanon, Pa./Lebanon Catholic
95	Christian Brown	DL	6-2	305	r-Sr.	3vl	Fort Myers, Fla./Bridgeton
96	Jaleel Fields	DL	6-1	295	r-So.	SQ	Aliquippa, Pa./Aliquippa
97	Noble Nwachukwu	DL	6-2	275	r-Sr.	3vl	Wylie, Texas/Wylie
98	Jeffery Pooler	DL	6-2	284	Fr.	HS	Dayton, Ohio/Dunbar
99	Xavier Pegues	DL	6-2	280	r-Jr.	RS	Oxford, Miss./ Oxford/Itawamba CC
30		2	J 2	_50	. 51.		5.11.5.4, Illioon Onlora harrantiba OO





WEST VIRGINIA'S 20-YARD PLAYS IN 2016

OFFENSE	
57/TD	
54/TD	
53/TD	
51	
45	
35	Gibson pass from Howard (BYU)
32	
29	
29	
26	
25	
24	
23/TD	
22	
22	
22	
21	
21/TD 21	
20	
20	
20	
20	
20	Orions pass from Floward (100)
DEFENSE	
54/TD	Douglas interception return (BYU)
Opposat Transp	
SPECIAL TEAMS	
36	Gibson kickoff return (BYU)
34	Gibson kickoff return (Missouri)
33/FG	Molina field goal (Missouri)
32/FG	Molina field goal (YSU)
30	
30	
26/FG	
21/FG	
21	
20	Gibson kickon return (BYO)



WEST VIRGINIA OPPONENT'S 20-YARD PLAYS IN 2016

Π	ÌF	F	F	N	2	F
u	,,		_	м	u	_

74/TD	Bailey pass from Davis (YSU)
42	
29	
	Hill rush (BYU)
26	Black pass from Lock (Missouri)
25	
25	Juergens pass from Hill (BYU)
23	Kurtz pass from Hill (BYU)
22	
22	Scott pass from Davis (YSU)
21	
21	
21/TD	Juergens pass from Hill (BYU)


DEFENSE

20......Pau'u interception return (BYU)

SPECIAL TEAMS

(BYU)
(BYU)
(YSU)
(YSU)
BYU)
souri)
(YSU)
souri)
(BYU)
souri)
֡









WEST VIRGINIA'S 2016 SCORING DRIVES

Opponent	Plavs	Yds	Time	Result
Missouri	11	60	4:59	Molina 19 FG
Missouri	9	88	2:50	Shell 23 rush
Missouri	10	67	3:25	Molina 26 FG
Missouri	8	70	2:19	J. Crawford 1 rush
Missouri	12	67	4:41	Molina 21 FG
Missouri	9	60	3:21	Molina 33 FG
YSU	8	80	2:43	White 53 pass from Howard
YSU	6	86	2:09	Gibson 54 pass from Howard
YSU	9	86	3:05	Shorts 11 pass from Howard
YSU	14	65	4:42	Molina 32 FG
YSU	1	57	0:09	Gibson 57 pass from Howard
YSU	7	75	3:07	McKov 21 pass from Howard
BYU	13	88	5:38	Shell 6 rush
BYU	12	86	4:27	Shell 2 rush
BYU	0	0	0:00	Douglas 54 interception return
BYU	4	59	1:30	Howard 5 rush
BYU	12	99	4:18	Shorts 9 pass from Howard



WEST VIRGINIA OPPONENT'S 2016 SCORING DRIVES

Opponent	Plavs	Yds	Time	Result
Missouri	9	68	2:30	McCann 24 FG
Missouri	10	80	2:01	Black 8 pass from Lock
YSU	9	72	4:21	Ruiz 1 rush
YSU	3	80	1:17	Bailey 74 pass from Davis
YSU	9	57	3:18	Hosick 15 rush
BYU	12	78	6:33	Juergens 25 pass from Hill
BYU	5	55	1:39	Almond 22 FG
BYU	10	43	2:14	Almond 25 FG
BYU	8	57	4:08	Williams 7 rush
BYU	8	67	2:01	Williams 3 rush
BYU	9	79	2:01	Laulu-Pututau 18 pass form Hill











GAME 1: WEST VIRGINIA 26, MISSOURI 11

MORGANTOWN, W.Va. (Sept. 3, 2016) - West Virginia opened the 2016 season with a solid 26-11 victory the SEC's Missouri, in front of 60,125 fans at Milan Puskar Stadium.

A beautiful Labor Day Saturday, with an 81 degree temperature, provided the setting for the start of the 125th year of West Virginia football. Festivities for the day included the retirement of Bruce Bosley's No. 77, recognition of WVU's five Olympic medalists from the 2016 Rio games, including Gold medalist Ginny Thrasher and the wearing of a special helmet logo celebrating the 125th year.

The Mountaineers wasted little time in setting the tone for the game and sending the home folks away happy. Racking up 10 first-quarter points and the game's first 13 points, West Virginia grabbed the lead and never reliniquished it.

At the 5:41 mark of the first quarter, redshirt junior Mike Molina kicked the first field goal of his career, a 19-yarder that started the scoring for the season, giving WVU a 3-0 lead.

Before the end of the quarter, senior tailback Rushel Shell III finished off a nine-play 88-yard drive with a 23-yard run, giving WVU its first touchdown of 2016 and a 10-0 advantage.

In the second quarter, Molina added his second field goal, this time from 26 yards, to give West Virginia a 13-0 cushion. Missouri did strike before the half ended as Tucker McCann's 24-yard field goal finished off a nine-play, 68-yard drive and provided the Tigers their first points of the season.

Leading 13-3 at the half, West Virginia started the third quarter strong and essentially put the game away by outscoring the Tigers 10-0 in the quarter.

The opening possession of the third quarter saw the Mountaineers turn in an eight-play, 70-yard scoring drive, which was finished off by tailback Justin Crawford's first career touchdown from one-yard away.

Later in the quarter, Molina was good on his third field goal, as his 21-yarder ended a 67-yard drive and upped West Virginia's advantage to 23-3 heading into the fourth.

Missouri outscored the Mountaineers in the fourth quarter by scoring eight points in the game's final two minutes, but it was far too little and too late.

Molina struck for the fourth time at the 7:26 mark with his longest field goal, 33 yards, to up the WVU margin to 26-3. The Tigers scored their first touchdown of 2016 with 1:49 left, as quarterback Drew Lock found receiver Chris Black for an eight-yard scoring toss. Lock then connected with receiver J'Mon Moore for the two-point conversion to end the scoring at 26-11 in favor of the Mountaineers.

WVU's Skyler Howard finished with 253 yards passing, while Crawford made the most of his debut with 101 yards rushing and one score, averaging 4.8 yards per carry. Shell added 90

yards rushing and one touchdown, giving the Mountaineers a strong one-two combination in the running game

Receiver Daikiel Shorts turned in the first 100-yard receiving game of his career, and was Howard's favorite target with eight receptions for 131 yards with a long catch of 29 yards.

The Mountaineer defense received eight tackles each from Antonio Crawford and Justin Arndt to pace the unit.

Lock totalled 280 yards passing for Missouri and the Tigers had two 100-yard receivers. Moore caught eight passes for 104 yards, while Black added 102 yards on six receptions. Leading the Tiger defense was Michael Scherer with 10 stops.

Final numbers showed West Virginia with 241 yards rushing and 253 passing to total 494 yards of offense. Missouri turned in 180 yards on the ground to go along with 282 passing for 462 yards of offense.

Seven Mountaineers earned their first career start in the game and a whopping 21 players saw action for the first time in a West Virginia Uniform.

The win broke a five-game losing streak for the Mountaineers against SEC teams and now puts them at 6-5 in their last 11 games versus the conference. West Virginia is now 25-25-1 all-time against the SEC.

The victory also evened WVU's all-time series record against Missouri at 3-3, and marked the 13th straight year that the Mountaineers have won their home opener at Milan Puskar Stadium. Head coach Dana Holgorsen has won six of those 13 straight and now stands at 6-0 all-time in home openers.

SCORING AND STATISTICAL SUMMARY

	1	2	3	4	Total
Missouri	0	3	0	8	11
West Virginia	10	3	10	3	26

1st WVU - Mike Molina 19 FG

WVU - Rushel Shell 23 rush (Molina kick)

2nd WVU - Molina 26 FG

MO - Tucker McCann 24 FG

3rd WVU - Justin Crawford 1 rush (Molina kick)

WVU - Molina 21 FG 4th WVU - Molina 33 FG

MO - Chris Black 8 pass from Drew Lock (J'Mon Moore pass from Lock)

	MO	WVU
First Downs	26	24
Rushes/Yards	47/180	48/241
Passing Yardage	282	253
Passes	24/53/0	23/37/2
Punts	8/314/38.4	5/227/45.4
Fumbles/Lost	1/1	1/1
Return Yardage	65	71
Penalties/Yards	6/51	4/45
Time of Possession	25:47	34:13

WVU RUSHING: J. Crawford 21-101, Shell III 16-90; WVU PASSING: Howard 23-35-1-253; WVU RECEIVING: Shorts Jr. 8-131; WVU TACKLES (TFL/QS): A. Crawford 10 (1/0); Arndt 8, (2/1); White 7 (1/0); WVU INTERCEPTIONS: None

MO RUSHING: Ross 18-67; Zanders 7-47; MO PASSING: Lock 23-51-0-280; MO RECEIVING: Moore 8-104, Black 6-102; MO TACKLES (TFL/QS): Scherer 10 (1/0), Newsom 8, Sherrils 7 (1/0); MO INTERCEPTIONS: Sherrils, Penton

Attendance - 60,125





GAME 2: WEST VIRGINIA 38, YOUNGSTOWN STATE 21

MORGANTOWN, W.Va. (Sept. 10, 2016) - West Virginia used five touchdown passes, including three of more than 50 yards to defeat Youngstown State, 38-21, at Milan Puskar Stadium.

Quarterback Skyler Howard threw all five touchdown passes, which tied his career-best, and his 389 yards passing were the second-best of his career. He finished the day with 20 completions and added 50 yards rushing.

Youngstown State played the Mountaineers to a draw in the first half. However, the 91 degree temperatures for the day could have taken a toll on the Penguins as the Mountaineers depth dominated YSU to the tune of 24-7 in the second half.

West Virginia struck first with 3:16 left in the first quarter on a 53-yard pass play from Howard to Ka'Raun White to end an 80-yard drive.

Youngstown State came back to score the next 14 points to take a 14-7 lead at the 10:13 mark of the second quarter.

The Penguins' first score came early in the second quarter on a one-yard run by Martin Ruiz, capping a 72-yard drive.

YSU took the lead on a Ricky Davis 74-yard touchdown pass to Alvin Bailey that finished off an 80-yard drive in just three plays.

The Youngstown State game plan was working at this point with a methodical approach and ball-control offense to keep the ball away from the Mountaineers.

To counter, West Virginia had to strike when it had its chances and the big play worked on this day for the home team.

A 54-yard touchdown pass from Howard to Shelton Gibson took care of the deficit with 3:15 left in the half.

The Mountaineers had a chance to take the lead into the locker room, but a last-second missed field goal by Mike Molina kept the gamed knotted at 14.

Third-quarter action saw the Mountaineers rack up 17 points to take a 31-14 advantage. West Virginia's first possession in the quarter provided a nine-play, 86-yard drive and ended on a Howard 11-yard pass to Daikiel Shorts Jr.

Leading 21-14, West Virginia scored on its next two possessions as Molina made good on a 32-yard field goal. That scoring drive covered 65 yards, and the Mountaineers were starting to tally big numbers on the offensive side of the ball as

their depth continued to wear down the Penguins in the scorching heat.

Taking advantage of their scoring chances, WVU's last touchdown of the third was a 57-yard touchdown pass from Howard to Gibson as the duo connected on their second score in the game.

YSU's backup quarterback, Trent Hosick, entered the game in the fourth quarter and engineered a nine-play drive that ended on his 15-yard scoring run, cutting WVU's lead to 31-21 with 8:44 left to play.

The Mountaineers added a score with 3:18 left to play, when Howard went to the air one more time and found true freshman tailback Kennedy McKoy for a 21-yard reception, the first TD of McKoy's WVI J career

Aside from Howard's numbers, tailback Rushel Shell III was strong with 84 yards rushing and a 5.2 average. Gibson turned in a career day with 171 yards receiving, followed by Shorts with 93 and White with 88 receiving yards. Defensive back Rasul Douglas led the defensive effort with 11 tackles, while Al-Rasheed Benton pulled in the first interception of his career.

For Youngstown State, Davis finished with 189 yards passing, and his top target was Bailey with three catches for 92 yards. Davis also led the Penguins in rushing with 62 yards and a 4.8 yards per carry average. Jameel Smith led the Youngstown State defense with 12 stops.

Final numbers showed West Virginia with 235 yards rushing and 389 passing to total 624 yards of total offense. Youngstown State's final numbers came in at 185 yards on the ground and 220 passing for 405 total yards.

The victory gave West Virginia a 2-0 record all-time against Youngstown State and upped the Mountaineers' record to 17-0 all-time against FCS teams and 6-0 vs. the FCS under head coach Dana

SCORING AND STATISTICAL SUMMARY

	1	2	3	4	Total
Youngstown State	0	14	0	7	21
West Virginia	7	7	17	7	38
1st WVII - Ka'	Raun White 53 r	ass from S	kyler Howard	d (Mike Mo	lina kick)

YSU - Martin Ruiz 1 rush (Zak Kennedy kick)
YSU - Alvin Bailey 74 pass from Ricky Davis (Kennedy kick) 2nd

WVU - Shelton Gibson 54 pass from Howard (Molina kick)

WVU - Daikiel Shorts 11 pass from Howard (Molina kick)) 3rd

WVU - Molina 32 FG

WVU - Gibson 57 pass from Howard (Molina kick)

4th

YSU - Trent Hosick 15 rush (Kennedy kick) WVU - Kennedy McCoy 21 pass from Howard (Molina kick)

	YSU	WVU
First Downs	21	30
Rushes/Yards	41/185	46/235
Passing Yardage	220	389
Passes	15/32/1	20/33/1
Punts	8/356/44.5	4/197/49.2
Fumbles/Lost	1/0	0/0
Return Yardage	130	68
Penalties/Yards	5/64	6/49
Time of Possession	31.49	28:11

WVU RUSHING: Shell 16-84, Howard 8-50, Crawford 12-40; WVU PASSING: Howard 20-33-1-389; WVU RECEIVING: Gibson 6-171, Short 6-93, White 5-88; WVU TACKLES (TFL/QS): Douglas 11 (1/0), Benton 7, Harper 6; WVU INTERCEPTIONS: Benton

YSU RUSHING: Davis 13-62, Ruiz 11-48, McCaster 12-41, Hosick 4-37; YSU PASSING: Davis 11-26-0-189; YSU RECEIVING: Bailey 3-92; YSU TACKLES (TFL/QS): Smith 12, Alexander 7, Dellovade 7; YSU INTERCEPTIONS: Thompson.

#HailWV

Attendance - 56,261







Date	Opponent	Score	Overall Record	Conference Record	Time	Attend
Sep 3, 2016	MISSOURI V	26-11	1- 0- 0	0- 0- 0	3:27	60125
Sep 10, 2016	YOUNGSTOWN STATE W	38-21	2- 0- 0	0- 0- 0	3:38	56261
Sep 24, 2016 vs	BYU V	35-32	3- 0- 0	0- 0- 0	3:23	38207

^{*} indicates conference game

			FIRST 1	OOWNS		RUSHING	PASSING		TOTAL OFFENSE	Return	Turn-
Opponent	Score	Total	Rush	Pass	Pen	Number-Yards	Comp-Att-Int	Yards	Plays-Yards	Yards	Overs
		/	/	/	/	/	/	/	/	/	/
MISSOURI	26-11	24/26	9/13	13/11	2/2	48-241 / 47-180	23-37- 2 / 24-53- 0	253/282	85-494 / 100-462	71/57	3/1
YOUNGSTOWN STATE	38-21	30/21	11/10	16/10	3/1	46-235 / 41-185	20-33- 1 / 15-32- 1	389/220	79-624 / 73-405	68/130	1/1
BYU	35-32	26/27	7/12	17/14	2/1	35-149 / 40-280	31-40- 1 / 23-36- 3	332/241	75-481 / 76-521	175/157	2/4
Totals	99-64	80/74	27/35	46/35	7/4	129-625 /128-645	74-110- 4/ 62-121- 4	974/743	239-1599/ 249-1388	314/344	6/6

Note: Game totals are displayed in the format TEAM/OPPONENT for each category

The Automated ScoreBook West Virginia Overall Team Statistics (as of Sep 26, 2016) All games

Team Statistics	WVU	OPP
SCORING	99	64
Points Per Game	33.0	21.3
Points Off Turnovers	17	3
FIRST DOWNS	80	74
Rushing	27	35
Passing	46	35
Penalty	7	4
RUSHING YARDAGE	625	645
Yards gained rushing	654	673
Yards lost rushing	29	28
Rushing Attempts	129	128
Average Per Rush	4.8	5.0
Average Per Game	208.3	215.0
TDs Rushing	5	213.0
PASSING YARDAGE	974	743
Comp-Att-Int	74-110-4	62-121-4
•	8.9	6.1
Average Per Catch	13.2	12.0
Average Per Catch		
Average Per Game	324.7	247.7
TDs Passing	6	4
TOTAL OFFENSE	1599	1388
Total Plays	239	249
Average Per Play	6.7	5.6
Average Per Game	533.0	462.7
KICK RETURNS: #-Yards	10-221	12-287
PUNT RETURNS: #-Yards	6-24	4-39
INT RETURNS: #-Yards	4-69	4-18
KICK RETURN AVERAGE	22.1	23.9
PUNT RETURN AVERAGE	4.0	9.8
INT RETURN AVERAGE	17.2	4.5
FUMBLES-LOST	2-2	4-2
PENALTIES-Yards	14-132	19-166
Average Per Game	44.0	55.3
PUNTS-Yards	12-547	18-740
Average Per Punt	45.6	41.1
Net punt average	37.3	36.4
KICKOFFS-Yards	20-1196	12-755
Average Per Kick	59.8	62.9
Net kick average	36.7	40.3
TIME OF POSSESSION/Game	30:33	29:27
3RD-DOWN Conversions	22/43	25/53
3rd-Down Pct	51%	47%
4TH-DOWN Conversions	1/2	2/4
4th-Down Pct	50%	50%
SACKS BY-Yards	2-15	1-1
MISC YARDS	0	0
TOUCHDOWNS SCORED	12	8
FIELD GOALS-ATTEMPTS	5-6	3-5
ON-SIDE KICKS	0-0	1-1
RED-ZONE SCORES	(11-13) 85%	(9-12) 75%
RED-ZONE TOUCHDOWNS	(6-13) 46%	(6-12) 50%
PAT-ATTEMPTS	(12-12) 100%	(5-5) 100%
		_
ATTENDANCE	116386	0
Games/Avg Per Game	2/58193	0/0
Neutral Site Games		1/38207

Score by Quarters	1st	2nd	3rd	4th	ОТ	Total
West Virginia	24	24	34	17	0	99
Opponents	7	23	6	28	0	64

The Automated ScoreBook West Virginia Overall Individual Statistics (as of Sep 26, 2016) All games

Rushing	gp	att		loss	net	avg	td	lg	avg/g	Punt Returns	no.	yds	avg	td	<u>lg</u>
Crawford, Justin	3	42	236	9	227	5.4	1	29	75.7	Jennings, Gary	6	24	4.0	0	18
Shell III, Rushel	3	43	215	6	209	4.9	3	23	69.7	Total	6	24	4.0	0	18
Howard, Skyler	3	26	115	3	112	4.3	1	20	37.3	Opponents	4	39	9.8	0	19
McKoy, Kennedy	3	4	39	0	39	9.8	0	22	13.0						
Wellman, Elijah	3	6	28	0	28	4.7	0	11	9.3	Interceptions	no.	yds	avg	td	<u>Ig</u>
Crest Jr., William	2	4	17	7	10	2.5	0	9	5.0	Douglas, Rasul	1	54	54.0	1	54
Durante, Jovon	3	1	4	0	4	4.0	0	4	1.3	Tyler, Jeremy	1	0	0.0	0	0
TEAM	1	2	0	2	-2	-1.0	0	0	-2.0	Fleming, Maurice	1	2	2.0	0	2
Orlosky, Tyler	3	1	0	2	-2	-2.0	0	0	-0.7	Benton, Al-Rasheed	1	13	13.0	0	13
Total	3	129	654	29	625	4.8	5	29	208.3	Total	4	69	17.2	1	54
Opponents	3	128	673	28	645	5.0	4	56	215.0	Opponents	4	18	4.5	0	20
Passing	gp	effic	com	p-att-ir	ıt p	ct	yds	td	lg avg/g	Kick Returns	no.	yds	avg	td	lg
Howard, Skyler	3	157.05	74-	-108-3	68	.5	974	6	57 324.7	Gibson, Shelton	9	200	22.2	0	36
Chugunov, Chris	1	-100.00) (1-2-1	0	.0	0	0	0.0	Jennings, Gary	1	21	21.0	0	21
Total	3	152.38	3 74	110-4	67	.3 (974	6	57 324.7	Total	10	221	22.1	0	36
Opponents	3	107.12	2 62-	121-4	51	.2	743	4	74 247.7	Opponents	12	287	23.9	0	50
Receiving	gp	no.	yds	avg	td	lg	avg	/g		Fumble Returns	no.	yds	avg	td	lg
Shorts Jr., Daikiel	3	19	246	12.9	2	29	82	.0		Total	0	0	0.0	0	0
Gibson, Shelton	3	16	354	22.1	2	57	118	.0		Opponents	0	0	0.0	0	0
White, Ka'Raun	3	11	159	14.5	1	53	53	.0							
Crawford, Justin	3	8	45	5.6	0	17	15	.0							
Shell III, Rushel	3	6	49	8.2	0	22	16	.3							
Durante, Jovon	3	6	32	5.3	0	9	10	.7							
McKoy, Kennedy	3	3	32	10.7	1	21	10	.7							
Mathis, Devonte	3	2	33	16.5	0	20	11	.0							
Jennings, Gary	3	2	20	10.0	0	11	6	.7							
Wellman, Elijah	3	1	4	4.0	0	4	1	.3							
Total	3	74	974	13.2	6	57	324	. 7							
Onnononto	2	40	7/2	12.0	1	71	247	7							

3 62 743 12.0 4 74 247.7

Total Opponents

The Automated ScoreBook West Virginia Overall Individual Statistics (as of Sep 26, 2016) All games

		PA	ιT									
Scoring	td fg	kick rush	rcv pass	dxp saf	pts	Total Offense	g	plays	rush	pass	total	avg/g
Molina, Mike	- 5-6	12-12 -			27	Howard, Skyler	3	134	112	974	1086	362.0
Shell III, Rushel	3 -				18	Crawford, Justin	3	42	227	0	227	75.7
Gibson,Shelton	2 -				12	Shell III, Rushel	3	43	209	0	209	69.7
Shorts Jr., Daikiel	2 -				12	McKoy, Kennedy	3	4	39	0	39	13.0
McKoy, Kennedy	1 -				6	Wellman, Elijah	3	6	28	0	28	9.3
Howard, Skyler	1 -				6	Crest Jr., William	2	4	10	0	10	5.0
Crawford, Justin	1 -				6	Durante, Jovon	3	1	4	0	4	1.3
White, Ka'Raun	1 -				6	Orlosky, Tyler	3	1	-2	0	-2	-0.7
Douglas, Rasul	1 -				6	TEAM	1	2	-2	0	-2	-2.0
Total	12 5-6	12-12 -			99	Total	3	239	625	974	1599	533.0
Opponents	8 3-5	5-5 -	1 1-3		64	Opponents	3	249	645	743	1388	462.7
Field Goals	fg po	t. 01-19 20-29	30-39 40-4	9 50-99	lg blk	Punting	no.	yds	avg Ig	tb	fc i20	50+ blk
Molina, Mike	5-6 83.	3 1-1 2-2	2-3 0-0	0-0	33 0	Kinney, Billy	12	547 4	5.6 55	3	2 3	3 0
						Total	12	547 4	5.6 55	3	2 3	3 0
FG Sequence	West Virgin	а	Opponents			Opponents	18	740 4	1.1 59	3	0 7	4 0
Missouri	(19),(26),(2	1),(33)	(24),24,42									
Youngstown State	30,(32)		-			Kickoffs	no.	yds	avg tb	ob ı	retn n	et ydln
BYU	-		(22),(25)			Molina, Mike	20	1196 5	9.8 7	1		
						Total	20	1196 5	9.8 7	1 2	3.9 36	.7 28
Numbers in (parenthe	ses) indicate	ield goal was n	nade.			Opponents	12	755 6	2.9 2	0 2	2.1 40	.3 24

The Automated ScoreBook West Virginia Overall Individual Statistics (as of Sep 26, 2016) All games

All Purpose	g	rush	rcv	pr	kr	ir	total	avg/g
Gibson, Shelton	3	0	354	0	200	0	554	184.7
Crawford, Justin	3	227	45	0	0	0	272	90.7
Shell III, Rushel	3	209	49	0	0	0	258	86.0
Shorts Jr., Daiki	3	0	246	0	0	0	246	82.0
White, Ka'Raun	3	0	159	0	0	0	159	53.0
Howard, Skyler	3	112	0	0	0	0	112	37.3
McKoy, Kenned	3	39	32	0	0	0	71	23.7
Jennings, Gary	3	0	20	24	21	0	65	21.7
Douglas, Rasul	3	0	0	0	0	54	54	18.0
Durante, Jovon	3	4	32	0	0	0	36	12.0
Mathis, Devonte	3	0	33	0	0	0	33	11.0
Wellman, Elijah	3	28	4	0	0	0	32	10.7
Benton, Al-Rash	3	0	0	0	0	13	13	4.3
Crest Jr., Willia	2	10	0	0	0	0	10	5.0
Fleming, Mauric	3	0	0	0	0	2	2	0.7
TEAM	1	-2	0	0	0	0	-2	-2.0
Orlosky, Tyler	3	-2	0	0	0	0	-2	-0.7
Total	3	625	974	24	221	69	1913	637.7
Opponents	3	645	743	39	287	18	1732	577.3

The Automated ScoreBook West Virginia Overall Defensive Statistics (as of Sep 26, 2016) All games

				Ta	ickles		Sacks	Pass d	efense		Fumbles		blkd	
##	Defensive Leaders	gp	ua	a	tot	tfl/yds	no-yds	int-yds	brup	qbh	rcv-yds	ff	kick	saf
13	Douglas, Rasul	3	13	7	20	0.5-0		1-54	3					
30	Arndt, Justin	3	11	7	18	2.5-12	1.0-9							
22	Harper, Jarrod	3	12	6	18				1					
8D	White, Kyzir	3	14	4	18	2.0-3								
3D	Benton, Al-Rasheed	3	10	5	15			1-13		2				
2D	Tyler, Jeremy	3	13	2	15			1-0	3			1		
1D	Crawford, Antonio	3	14	1	15	1.0-3			4					
88	Shuler II, Adam	3	7	6	13							1		
49	Howard, Darrien	3	5	6	11									
24	Fleming, Maurice	3	9	1	10			1-2	2			1		
97	Nwachukwu, Noble	3	7	1	8	1.0-6	1.0-6							
14	Kyeremeh, Nana	3	4	2	6				1					
95	Brown, Christian	3	3	3	6	1.0-1			1		1-0			
27	Walters, Sean	3	4	2	6	1.0-3								
1E	Long, David	3	4	2	6									
1B	Avery, Toyous	2	5		5				1					
7D	Shariff, Khairi	3	4		4						1-0			
18	Gross Jr., Marvin	3	1	3	4									
5D	Preston, Xavier	2	3		3									
9D	Stewart, Jovanni	2	2		2									
28	Wellman, Elijah	3	1	1	2									
92	Lewis, Jon	3	1	1	2									
5	Durante, Jovon	3	2		2									
38	Commodore, Shane	3	1	1	2									
1	Gibson, Shelton	3	1		1									
4	McKoy, Kennedy	3		1	1									
31	Sandwisch, Zach	1	1		1									
46	Donahue, Reese	3	1		1									
62	Bosch, Kyle	3	1		1									
44	Christian II, Hodari	3	1		1									
	Total	3	155	62	217	9-28	2-15	4-69	16	2	2-0	3		
	Opponents	3	174	50	224	11-21	1-1	4-18	7	3	2-0			

The Automated ScoreBook West Virginia Individual Season/Career Statistics (as of Sep 26, 2016) All games

	SEASON			CAR	EER				
Rushing	gp att gain loss net avg td lg	avg/g	gp	att	gain loss	net	avg td	lg	avg/g
Crawford, Justin	3 42 236 9 227 5.4 1 29	75.7	3	42	236 9	227	5.4 1		75.7
Shell III, Rushel	3 43 215 6 209 4.9 3 23	69.7	28		1786 81	1705	4.5 18		60.9
Howard, Skyler	3 26 115 3 112 4.3 1 20	37.3	20		1013 259	754	3.7 7		37.7
McKoy, Kennedy	3 4 39 0 39 9.8 0 22		3	4	39 0	39	9.8 0		13.0
Wellman, Elijah	3 6 28 0 28 4.7 0 11	9.3	28	22	110 5	105	4.8 1		3.8
Crest Jr., William	2 4 17 7 10 2.5 0 9		14	29	175 31	144	5.0 2		10.3
Durante, Jovon	3 1 4 0 4 4.0 0 4	1.3	15	1	4 0	4	4.0 0	4	0.3
TEAM	1 2 0 2 -2 -1.0 0 0	-2.0							
Orlosky, Tyler	3 1 0 2 -2 -2.0 0 0		40	1	0 2	-2	-2.0 0	0	-0.1
Total	3 129 654 29 625 4.8 5 29								
Opponents	3 128 673 28 645 5.0 4 56	215.0							
Passing	gp effic comp-att-int pct yds td	lg avg/g	gp	effic	comp-att-int	pct	yds		lg avg/g
Howard, Skyler	3 157.05 74-108-3 68.5 974 6	57 324.7	20	139.23	351-621-17	56.5	4948		70 247.4
Chugunov, Chris	1 -100.00	0 0.0	1	-100.00	0-2-1	0.0	0	0	0.0
Total	3 152.38 74-110-4 67.3 974 6	57 324.7							
Opponents	3 107.12 62-121-4 51.2 743 4	74 247.7							
Receiving	gp no. yds avg td lg avg/g		gp	no.	yds avg	j td	lg av	g/g	
Shorts Jr., Daikiel	3 19 246 12.9 2 29 82.0		41		1615 12.1		38 3	9.4	
Gibson, Shelton	3 16 354 22.1 2 57 118.0		28	57 1	1301 22.8	3 11		6.5	
White, Ka'Raun	3 11 159 14.5 1 53 53.0		12	26	434 16.7	1		6.2	
Crawford, Justin	3 8 45 5.6 0 17 15.0		3	8	45 5.6			5.0	
Shell III, Rushel	3 6 49 8.2 0 22 16.3		28	43	290 6.7			0.4	
Durante, Jovon	3 6 32 5.3 0 9 10.7		15	30	410 13.7			7.3	
McKoy, Kennedy	3 3 32 10.7 1 21 10.7		3	3	32 10.7			0.7	
Mathis, Devonte	3 2 33 16.5 0 20 11.0		29	15	162 10.8			5.6	
Jennings, Gary	3 2 20 10.0 0 11 6.7		16	9	136 15.1			8.5	
Wellman, Elijah	3 1 4 4.0 0 4 1.3 3 74 974 13.2 6 57 324.7		28	10	31 3.1	3	10	1.1	
Total Opponents	3 74 974 13.2 6 57 324.7 3 62 743 12.0 4 74 247.7								
Орропень	3 02 743 12.0 4 74 247.7								
Total Offense	g plays rush pass total avg/g		g pl	lays rus	h pass	total	avg/g		
Howard, Skyler	3 134 112 974 1086 362.0		20	826 75	4 4948	5702	285.1		
Crawford, Justin	3 42 227 0 227 75.7		3	42 22		227	75.7		
Shell III, Rushel	3 43 209 0 209 69.7			380 170		1705	60.9		
McKoy, Kennedy	3 4 39 0 39 13.0		3		9 0	39	13.0		
Wellman, Elijah	3 6 28 0 28 9.3		28	22 10		105	3.8		
Crest Jr., William	2 4 10 0 10 5.0		14	58 14		275	19.6		
Durante, Jovon	3 1 4 0 4 1.3 3 1 -2 0 -2 -0.7		15		4 0	4 -2	0.3		
Orlosky, Tyler TEAM	3 1 -2 0 -2 -0.7 1 2 -2 0 -2 -2.0		40	-	2 0	-2	-0.1		
Total	3 239 625 974 1599 533.0								
Opponents	3 249 645 743 1388 462.7								
					D.4.T				
Scoring	PAT td fg kick rush rcv pass dxp sa	af pts	td f	g kic	PAT k rush	rcv pass	dxp saf	pts	
Molina, Mike	- 5-6 12-12	- 27	- 5-	-6 14-				29	
Shell III, Rushel	3	- 18	18 -					108	
Gibson, Shelton	2	- 12	12 -		-			72	
Shorts Jr., Daikiel	2 -	- 12	11 -		-			66	
White, Ka'Raun	1 - -	- 6	1 -		-			6	
Crawford, Justin	1 - -	- 6	1 -		-			6	
Douglas, Rasul	1	- 6	1 -		-			6	
McKoy, Kennedy	1 -	- 6	1 -		-			6	
Howard, Skyler	1	- 6	7 -	-	-			42	
Total	12 5-6 12-12	- 99							
Opponents	8 3-5 5-5 - 1 1-3 -	- 64							

The Automated ScoreBook West Virginia Individual Season/Career Statistics (as of Sep 26, 2016) All games

		SEAS	SON							CAREI	ER					
Punt Returns	no.	yds	avg	td Ig	1			no.	yds	avg	td	lg				
Jennings, Gary	6	24	4.0	0 18	3			19	93	4.9	0	21				
Total	6	24	4.0	0 18												
Opponents	4	39	9.8	0 19	9											
Kick Returns	no.	yds	avg	td lo				no.	yds	avg	td	lg				
Gibson,Shelton	9		22.2	0 36				33	811	24.6	1	100				
Jennings, Gary	1		21.0	0 21				6	138	23.0	0	35				
Total	10		22.1	0 36												
Opponents	12	287	23.9	0 50)											
Interceptions	no.	yds	avg	td lo				no.	yds	avg	td	Ig 2				
Fleming, Maurice	1	2	2.0		2			1	2	2.0	0					
Douglas, Rasul	1		54.0	1 54				2	54	27.0	1	54				
Benton, Al-Rasheed	1		13.0	0 13				1	13	13.0	0	13				
<u>Tyler, Jeremy</u> Total	1 4		0.0 17.2	0 (2	16	8.0	0	16				
Opponents	4		4.5	0 20												
Орроненіз	4	10	4.5	0 20	,											
Fumble Returns	no.	yds	avg	td lo				no.	yds	avg	td	lg				
Total	0		0.0)											
Opponents	0	0	0.0	0 ()											
All Purpose g	rush	rcv	pr	kr	ir	total	avg/g	g	rush	rcv		pr	kr	ir	total	avg/g
Gibson, Shelton 3	0	354	0	200	0	554	184.7	28	0	1301		0	811	0	2112	75.4
Crawford, Justin 3	227	45	0	0	0	272	90.7	3	227	45		0	0	0	272	90.7
Shell III, Rushel 3	209	49	0	0	0	258	86.0	28	1705	290		3	61	0	2059	73.5
Shorts Jr., Daikie 3	0	246	0	0	0	246	82.0	41	0	1615		0	0	0	1615	39.4
White, Ka'Raun 3	0	159	0	0	0	159	53.0	12	0	434		0	0	0	434	36.2
Howard, Skyler 3	112	0	0	0	0	112	37.3	20	754	0		0	0	0	754	37.7
McKoy, Kennedy 3	39	32	0	0	0	71	23.7	3	39	32		0	0	0	71	23.7
Jennings, Gary 3	0	20	24	21	0	65	21.7	16	0	136		93	138	0	367	22.9
Douglas, Rasul 3	0	0	0	0	54	54	18.0	14	0	0		0	0	54	54	3.9
Durante, Jovon 3	4	32	0	0	0	36	12.0	15	4	410		14	316	0	744	49.6
Mathis, Devonte 3	0	33	0	0	0	33	11.0	29	0	162		0	0	0	162	5.6
Wellman, Elijah 3	28	4	0	0	0	32	10.7	28	105	31		0	0	0	136	4.9
Benton, Al-Rash 3	0 10	0	0	0	13	13	4.3	29	144	0 29		0	0	13	13 173	0.4
Crest Jr., William 2 Fleming, Maurice 3	0	0	0	0	0	10	5.0 0.7	14 3	144 0	0		0	0	0	2	12.4 0.7
TEAM 1	-2	0	0	0	0	-2	-2.0	3	U	U		U	U	Z	Z	0.7
Orlosky, Tyler 3	-2	0	0	0	0	-2	-0.7	40	-2	0		0	0	0	-2	-0.1
Total 3	625	974	24	221	69		637.7	10	_	O		U	U	J	_	0.1
Opponents 3	645	743	39	287	18		577.3									
Field Goals	a	tt good	d lon	g blko	ł			att	good	long	b	lkd				
Molina, Mike		6 5)			6	5	33		0				
Total		6 5			<u>,</u>											
Opponents		5 3	3 2	5 ()											
Punting			no.	yds a	vg Ig	ı blk		no.	yds	avg	lg I	blk				
Kinney, Billy				547 45				12			55	0				
Total			12	547 45					017	10.0	50	Ü				
Opponents				740 41												
					,	ŭ			_							
Kickoffs		yds av		ob				no.	yds			<u>ob</u>				
Molina, Mike		196 59						28	1706	60.9	10	1				
Total		196 59		•												
Opponents	12	755 62	.9 2	0												

The Automated ScoreBook West Virginia Individual Season/Career Statistics (as of Sep 26, 2016) All games

CAREER

16

28

3

1

12

3

0.0

0.0

0.0

1

15

SEASON

3

3

155

3 174

62 217

62 Bosch, Kyle 1 Gibson, Shelton

46 Donahue, Reese

Opponents

Total

##	Defensive Leaders	gp	ua	а	total	tfl	sack	int p	bu	fr	ff I	blk	qр	ua	a	total	tfl	sack	int p	bu	fr	ff bl	k
13	Douglas, Rasul	3	13	7	20	0.5		1	3				14	19	9	28	0.5		2	4		1	-
22	Harper, Jarrod	3	12	6	18	0.0			1				41	56	21	77	4.0	1.0		5	1	1	1
30	Arndt, Justin	3	11	7	18	2.5	1.0						38	28	17	45	2.5	1.0			1	1	
8D	White, Kyzir	3	14	4	18	2.0							3	14	4	18	2.0						
1D	Crawford, Antonio	3	14	1	15	1.0			4				3	14	1	15	1.0			4			
2D	<i>y</i> - , <i>y</i>	3	13	2	15	0.0		1	3		1		36	51	10	61	3.0		2	6	1	3	
3D		3	10	5	15	0.0		1					29	27	15	42	4.0		1				
88	Shuler II, Adam	3	7	6	13	0.0					1		3	7	6	13	0.0					1	
49	Howard, Darrien	3	5	6	11	0.0							28	24	13	37	3.5	1.0		1			
24	Fleming, Maurice	3	9	1	10	0.0		1	2		1		3	9	1	10	0.0		1	2		1	
97	Nwachukwu, Noble	3	7	1	8	1.0	1.0						38	69	25	94	23.0	12.5		5		2	
27	Walters, Sean	3	4	2	6	1.0							33	23	5	28	2.0	1.0					
95	Brown, Christian	3	3	3	6	1.0			1	1			43	49	25	74	7.5	2.0		2	1	1	
14	Kyeremeh, Nana	3	4	2	6	0.0			1				33	31	12	43	0.5		1	4	1	1	
1E	J.	3	4	2	6	0.0							3	4	2	6	0.0						
1B		2	5		5	0.0			1				2	5		5	0.0			1			
18	Gross Jr., Marvin	3	1	3	4	0.0							27	20	13	33	1.5						
7D		3	4		4	0.0				1			16	9	1	10	0.0				1		
5D		2	3		3	0.0							24	14	9	23	3.0						
5	Durante, Jovon	3	2		2	0.0							15	2		2	0.0						
9D		2	2		2	0.0							2	2		2	0.0						
28	Wellman, Elijah	3	1	1	2	0.0							28	1	1	2	0.0						
38	Commodore, Shane	3	1	1	2	0.0							9	2	3	5	0.0						
92	Lewis, Jon	3	1	1	2	0.0							17	4	6	10	0.0						
31	Sandwisch, Zach	1	1		1	0.0							1	1		1	0.0						
4	McKoy, Kennedy	3		1	1	0.0							3		1	1	0.0						
44	Christian II, Hodari	3	1		1	0.0							12	4		4	0.0					1	
62	Dosch Kylo	2	1		1	\cap							14	1		1	\cap						

0.0

1 0.0

50 224 11

0.0

9

4 16

The Automated ScoreBook West Virginia Team Game-by-Game (as of Sep 26, 2016) All games

TEAM STATISTICS

			Rushin	g		Receivir	ng	Pas	sing		Ki	ck Ret	urns		Pui	nt Retu	urns		tot
Date	Opponent	no.	yds	td Ig	no.	yds	td Ig	cmp-att-int	yds	td Ig	no.	yds	td	Ig	no.	yds	td	Ig	off
Sep 3	MISSOURI	48	241	2 29	23	253	0 29	23-37-2	253	0 29	2	64	0	34	4	7	0	8	494
Sep 10	YOUNGSTOWN STATE	46	235	0 22	20	389	5 57	20-33-1	389	5 57	2	38	0	21	2	17	0	18	624
Sep 24	vs BYU	35	149	3 21	31	332	1 51	31-40-1	332	1 51	6	119	0	36	0	0	0	0	481
		129	625	5 29	74	974	6 57	74-110-4	974	6 57	10	221	0	36	6	24	0	18	1599
Opponent	S	128	645	4 56	62	743	4 74	62-121-4	743	4 74	12	287	0	50	4	39	0	19	1388

Games: 3 • Avg/rush: 4.8 • Avg/catch: 13.2 • Pass effic: 152.38 • KR avg: 22.1 • PR avg: 4.0 • All purpose avg/game: 637.7 • Total offense avg/gm: 533.0

			Tac	ckles		Sacks	Fun	nble	Pass I	Defens	е	blkd	PAT A	Attempt	S		off	
Date	Opponent	ua	а	total	tfl-yds	no-yds	ff	fr-yds	int-yds	qbh	brup	kick	kick	rush	rcv	saf	t/o	pts
Sep 3	MISSOURI	65	10	75	3.0-13	1.0-9	1	1-0	0-0	0	6	0	2-2	0	0	0	3	26
Sep 10	YOUNGSTOWN STATE	52	10	62	4.0-8	0.0-0	0	0-0	1-13	1	6	0	5-5	0	0	0	0	38
Sep 24	vs BYU	38	42	80	2.0-7	1.0-6	2	1-0	3-56	1	4	0	5-5	0	0	0	14	35
		155	62	217	9.0-28	2.0-15	3	2-0	4-69	2	16	0	12-12	0	0	0	17	99
Oppone	ents	174	50	224	11.0-21	1.0-1	0	2-0	4-18	3	7	0	5-5	0	1	0	3	64

					Pur	nting					Field	Goals			Ki	ckoffs		
Date Oppone	ent	no.	yds	avg	long	blkd	tb	fc	50+	i20	md-att	long	blkd	no.	yds	avg	tb	ob
Sep 3 MISSO	URI	5	227	45.4	53	0	2	1	1	1	4-4	33	0	7	435	62.1	4	0
Sep 10 YOUNG	GSTOWN STATE	4	197	49.2	55	0	1	0	2	1	1-2	32	0	7	441	63.0	3	0
Sep 24 vs BYL	J	3	123	41.0	46	0	0	1	0	1	0-0	0	0	6	320	53.3	0	1
		12	547	45.6	55	0	3	2	3	3	5-6	33	0	20	1196	59.8	7	1
Opponents		18	740	41.1	59	0	3	0	4	7	3-5	25	0	12	755	62.9	2	0

The Automated ScoreBook West Virginia Opponent Game-by-Game (as of Sep 26, 2016) All games

OPPONENT STATISTICS

			Rushin	g	F	Receivir	ng		Pas	sing			Kid	k Ret	urns		Pu	nt Reti	urns		tot
Date	Opponent	no.	yds	td Ig	no.	yds	td	lg	cmp-att-int	yds	td	lg	no.	yds	td	lg	no.	yds	td	Ig	off
Sep 3	MISSOURI	47	180	0 21	24	282	1	42	24-53-0	282	1	42	3	59	0	23	1	2	0	2	462
Sep 10	YOUNGSTOWN STATE	41	185	2 16	15	220	1	74	15-32-1	220	1	74	4	107	0	39	2	21	0	19	405
Sep 24	vs BYU	40	280	2 56	23	241	2	29	23-36-3	241	2	29	5	121	0	50	1	16	0	16	521
		128	645	4 56	62	743	4	74	62-121-4	743	4	74	12	287	0	50	4	39	0	19	1388
West Virg	inia	129	625	5 29	74	974	6	57	74-110-4	974	6	57	10	221	0	36	6	24	0	18	1599

Games: 3 • Avg/rush: 5.0 • Avg/catch: 12.0 • Pass effic: 107.12 • KR avg: 23.9 • PR avg: 9.8 • All purpose avg/game: 577.3 • Total offense avg/gm: 462.7

			Ta	ckles		Sacks	Fur	nble	Pass I	Defens	е	blkd	PAT A	Attempt	S		off	
Date	Opponent	ua	a	total	tfl-yds	no-yds	ff	fr-yds	int-yds	qbh	brup	kick	kick	rush	rcv	saf	t/o	pts
Sep 3	MISSOURI	69	6	75	6.0-15	0.0-0	0	1-0	24	0	1	0	0-0	0	1	0	0	11
Sep 10	YOUNGSTOWN STATE	61	8	69	1.0-1	0.0-0	0	0-0	1-2	3	4	0	3-3	0	0	0	0	21
Sep 24	vs BYU	44	36	80	4.0-5	1.0-1	0	1-0	1-20	0	2	0	2-2	0	0	0	3	32
		174	50	224	11.0-21	1.0-1	0	2-0	4-18	3	7	0	5-5	0	1	0	3	64
West Vi	rginia	155	62	217	9.0-28	2.0-15	3	2-0	4-69	2	16	0	12-12	0	0	0	17	99

					Pur	iting					Field	Goals			Ki	ckoffs		
Date Opponent		no.	yds	avg	long	blkd	tb	fc	50+	i20	md-att	long bll	κd	no.	yds	avg	tb	ob
Sep 3 MISSOURI		8	314	39.2	50	0	0	0	1	3	1-3	24	0	2	122	61.0	0	0
Sep 10 YOUNGSTOWN S	TATE	8	356	44.5	59	0	3	0	3	3	0-0	0	0	4	257	64.2	2	0
Sep 24 vs BYU		2	70	35.0	42	0	0	0	0	1	2-2	25	0	6	376	62.7	0	0
		18	740	41.1	59	0	3	0	4	7	3-5	25	0	12	755	62.9	2	0
West Virginia		12	547	45.6	55	0	3	2	3	3	5-6	33	0	20	1196	59.8	7	1

The Automated ScoreBook West Virginia Red-Zone Results (as of Sep 26, 2016) All games

West Virginia Inside Opponent Red-Zone

				Times	Times	Total		Rush	Pass	FGs		Failed	to sco	re inside	: RZ	
Date	Opponent		Score	In RZ	Scored	Pts	TDs	TDs	TDs	Made	FGA	Down	Int	Fumb	Half	Game
Sep 3, 2016	MISSOURI	W	26-11	5	5	19	1	1	0	4	0	0	0	0	0	0
Sep 10, 2016	YOUNGSTOWN STATE	W	38-21	3	2	10	1	0	1	1	1	0	0	0	0	0
Sep 24, 2016	vs BYU	W	35-32	5	4	28	4	3	1	0	0	0	0	1	0	0
	Totals			13	11	57	6	4	2	5	1	0	0	1	0	0

11 of 13 (84.6%)

Opponents Inside West Virginia Red-Zone

				Times	Times	Total		Rush	Pass	FGs		Failed	to sco	re inside	· RZ	
Date	Opponent		Score	In RZ	Scored	Pts	TDs	TDs	TDs	Made	FGA	Down	Int	Fumb	Half	Game
Sep 3, 2016	MISSOURI	W	26-11	5	2	11	1	0	1	1	2	1	0	0	0	0
Sep 10, 2016	YOUNGSTOWN STATE	W	38-21	2	2	14	2	2	0	0	0	0	0	0	0	0
Sep 24, 2016	vs BYU	W	35-32	5	5	25	3	2	1	2	0	0	0	0	0	0
	Totals			12	9	50	6	4	2	3	2	1	0	0	0	0

9 of 12 (75.0%)

The Automated ScoreBook West Virginia By-Quarter Statistics (as of Sep 26, 2016) All games

3rd-Down Conversions

Date	Opponent		Score	Overa	all	1st Q	tr	2nd C	Ωtr	3rd C	tr	4th Q	tr	Overtin	ne
Sep 3, 2016	MISSOURI	W	26-11	6-16	37.5	2-4	50.0	1-5	20.0	3-5	60.0	0-2	0.0		
Sep 10, 2016	YOUNGSTOWN STATE	W	38-21	10-15	66.7	2-3	66.7	3-5	60.0	5-6	83.3	0-1	0.0		
Sep 24, 2016	vs BYU	W	35-32	6-12	50.0	2-3	66.7	1-2	50.0	1-2	50.0	2-5	40.0		
	West Virginia			22-43	51.2	6-10	60.0	5-12	41.7	9-13	69.2	2-8	25.0	0-0	0.0
	Opponents			25-53	47.2	6-12	50.0	6-14	42.9	5-13	38.5	8-14	57.1	0-0	0.0

4th-Down Conversions

Date	Opponent		Score	Overa	all	1st (Ωtr	2nd C)tr	3rd Q	tr	4th Q	tr	Overtin	ne
Sep 3, 2016	MISSOURI	W	26-11	0-0	0.0	0-0	0.0	0-0	0.0	0-0	0.0	0-0	0.0		
Sep 10, 2016	YOUNGSTOWN STATE	W	38-21	0-0	0.0	0-0	0.0	0-0	0.0	0-0	0.0	0-0	0.0		
Sep 24, 2016	vs BYU	W	35-32	1-2	50.0	1-1	100.0	0-0	0.0	0-1	0.0	0-0	0.0		
	West Virginia			1-2	50.0	1-1	100.0	0-0	0.0	0-1	0.0	0-0	0.0	0-0	0.0
	Opponents			2-4	50.0	0-0	0.0	0-0	0.0	0-0	0.0	2-4	50.0	0-0	0.0

Time of Possession

Date	Opponent		Score	Overall	1st Qtr	2nd Qtr	3rd Qtr	4th Qtr	Overtime
Sep 3, 2016	MISSOURI	W	26-11	34:13	10:17	7:46	10:19	5:51	
Sep 10, 2016	YOUNGSTOWN STATE	W	38-21	28:11	5:28	7:54	7:56	6:53	
Sep 24, 2016	vs BYU	W	35-32	29:16	7:26	6:06	6:37	9:07	
	West Virginia		Total	91:40	23:11	21:46	24:52	21:51	0:00
			Avg.	30:33	7:43	7:15	8:17	7:17	0:00
	Opponents		Total	88:20	21:49	23:14	20:08	23:09	0:00
			Avg.	29:26	7:16	7:44	6:42	7:43	0:00

##	PLAYER	GP-GS	MU	YSU	BYU
23	Adams, Jordan	1/-	XXX		
30	Arndt, Justin	3/3	START	START	START
1B	Avery, Toyous	2/-	XXX	XXX	
19	Battle, Elijah	1/-	XXX		
3D	Benton, A	3/3	START	START	START
62	Bosch, Kyle	3/3	START	START	START
95	Brown, C	3/3	START	START	START
55	Cajuste, Yodny	1/1	START		
44	Christian, H	3/-	XXX	XXX	XXX
11	Chugunov, Chris	1/-	XXX		
38	Commodore, S	3/-	XXX	XXX	XXX
1D	Crawford, A.	3/3	START	START	START
25	Crawford, J	3/1	START	XXX	XXX
16	Crest, William	2/-	XXX	XXX	
40	Daniels, Mike	1/-	XXX		
46	Donahue, Reese	3/-	XXX	XXX	XXX
13	Douglas, Rasul	3/2	XXX	START	START
89	Dowdy, Rob	3/-	XXX	XXX	XXX
5	Durante, Jovon	3/2	XXX	START	START
47	Ferns, Michael	3/-	XXX	XXX	XXX
24	Fleming, M	3/1	START	XXX	XXX
1	Gibson, Shelton	3/3	START	START	START
18	Gross, Marvin	3/-	XXX	XXX	XXX
22	Harper, Jarrod	3/3	START	START	START
45	Hensley, Adam	1/-	XXX		
49	Howard, Darrien	3/3	START	START	START
3	Howard, Skyler	3/3	START	START	START
12	Jennings, Gary	3/-	XXX	XXX	XXX
15	Kinney, Billy	3/-	XXX	XXX	XXX
14	Kyeremeh, Nana	3/-	XXX	XXX	XXX
77	Lazard, Marcell	3/3	START	START	START
92	Lewis, Jon	3/-	XXX	XXX	XXX
56	Lingafelter, G	2/-	XXX	XXX	
1E	Long, David	3/-	XXX	XXX	XXX
82	Mathis, Devonte	3/-	XXX	XXX	XXX
70	Matteo, Tony	3/3	START	START	START
53	McKivitz, C	3/1	XXX	START	XXX
4	McKoy, Kennedy	3/-	XXX	XXX	XXX
52	Meadows, Nick	3/-	XXX	XXX	XXX
48	Molina, Mike	3/-	XXX	XXX	XXX
97	Nwachukwu, N	3/3	START	START	START
65	Orlosky, Tyler	3/3	START	START	START
57	Pankey, Adam	2/1		XXX	START
5D	Preston, Xavier	2/-		XXX	XXX
85	Rogers, Ricky	1/-		XXX	
31	Sandwisch, Zach	1/-	XXX		
2E	Shariff, Khairi	3/-	XXX	XXX	XXX

##	PLAYER	GP-GS	MU	YSU	BYU
7	Shell, Rushel	3/3	START	START	START
6	Shorts, Daikiel	3/3	START	START	START
67	Shriner, Alec	2/-	XXX	XXX	
88	Shuler II, Adam	3/-	XXX	XXX	XXX
8	Simms, Marcus	1/-			XXX
9	Smothers, S	1/-		XXX	
9D	Stewart, J	2/-		XXX	XXX
74	Townes, S	2/-	XXX	XXX	
2D	Tyler, Jeremy	3/3	START	START	START
27	Walters, Sean	3/3	START	START	START
28	Wellman, Elijah	3/-	XXX	XXX	XXX
2	White, Ka'Raun	3/3	START	START	START
8D	White, Kyzir	3/3	START	START	START
87	Wolfley, Stone	1/-	XXX		

INDIVIDUAL GAME HIGHS

Rushes	21	Crawford, Justin vs Missouri (Sep 3, 2016)
Yards Rushing	101	Crawford, Justin vs Missouri (Sep 3, 2016)
TD Rushes	2	Shell III, Rushel vs BYU (Sep 24, 2016)
Long Rush	29	Crawford, Justin vs Missouri (Sep 3, 2016)
Pass attempts	40	Howard, Skyler vs BYU (Sep 24, 2016)
Pass completions	31	Howard, Skyler vs BYU (Sep 24, 2016)
Yards Passing	389	Howard, Skyler vs Youngstown State (Sep 10, 2016)
TD Passes	5	Howard, Skyler vs Youngstown State (Sep 10, 2016)
Long Pass	57	Howard, Skyler vs Youngstown State (Sep 10, 2016)
Receptions	8	Shorts Jr., Daikiel vs Missouri (Sep 3, 2016)
Yards Receiving	171	Gibson, Shelton vs Youngstown State (Sep 10, 2016)
TD Receptions	2	Gibson, Shelton vs Youngstown State (Sep 10, 2016)
Long Reception	57	Gibson, Shelton vs Youngstown State (Sep 10, 2016)
Field Goals	4	Molina, Mike vs Missouri (Sep 3, 2016)
Long Field Goal	33	Molina, Mike vs Missouri (Sep 3, 2016)
Punts	5	Kinney, Billy vs Missouri (Sep 3, 2016)
Punting Avg	49.2	Kinney, Billy vs Youngstown State (Sep 10, 2016)
Long Punt	55	Kinney, Billy vs Youngstown State (Sep 10, 2016)
Punts inside 20	1	Kinney, Billy vs Missouri (Sep 3, 2016)
	1	Kinney, Billy vs Youngstown State (Sep 10, 2016)
	1	Kinney, Billy vs BYU (Sep 24, 2016)
Long Punt Return	18	Jennings, Gary vs Youngstown State (Sep 10, 2016)
Long Kickoff Return	36	Gibson, Shelton vs BYU (Sep 24, 2016)
Tackles	11	Douglas, Rasul vs Youngstown State (Sep 10, 2016)
Sacks	1.0	Arndt, Justin vs Missouri (Sep 3, 2016)
	1.0	Nwachukwu, Noble vs BYU (Sep 24, 2016)
Tackles For Loss	2.0	Arndt, Justin vs Missouri (Sep 3, 2016)
Interceptions	1	Benton, Al-Rasheed vs Youngstown State (Sep 10, 2016)
	1	Douglas, Rasul vs BYU (Sep 24, 2016)
	1	Fleming, Maurice vs BYU (Sep 24, 2016)
	1	Tyler, Jeremy vs BYU (Sep 24, 2016)

TEAM GAME HIGHS

Rushes	48	vs Missouri (Sep 3, 2016)
Yards Rushing	241	vs Missouri (Sep 3, 2016)
Yards Per Rush	5.1	vs Youngstown State (Sep 10, 2016)
TD Rushes	3	vs BYU (Sep 24, 2016)
Pass attempts	40	vs BYU (Sep 24, 2016)
Pass completions	31	vs BYU (Sep 24, 2016)
Yards Passing	389	vs Youngstown State (Sep 10, 2016)
Yards Per Pass	11.8	vs Youngstown State (Sep 10, 2016)
TD Passes	5	vs Youngstown State (Sep 10, 2016)
Total Plays	85	vs Missouri (Sep 3, 2016)
Total Offense	624	vs Youngstown State (Sep 10, 2016)
Yards Per Play	7.9	vs Youngstown State (Sep 10, 2016)
Points	38	vs Youngstown State (Sep 10, 2016)
Sacks By	1	vs Missouri (Sep 3, 2016)
	1	vs BYU (Sep 24, 2016)
First Downs	30	vs Youngstown State (Sep 10, 2016)
Penalties	6	vs Youngstown State (Sep 10, 2016)
Penalty Yards	49	vs Youngstown State (Sep 10, 2016)
Turnovers	3	vs Missouri (Sep 3, 2016)
Interceptions By	3	vs BYU (Sep 24, 2016)
Punts	5	vs Missouri (Sep 3, 2016)
Punting Avg	49.2	vs Youngstown State (Sep 10, 2016)
Long Punt	55	vs Youngstown State (Sep 10, 2016)
Punts inside 20	1	vs Missouri (Sep 3, 2016)
	1	vs Youngstown State (Sep 10, 2016)
	1	vs BYU (Sep 24, 2016)
Long Punt Return	18	vs Youngstown State (Sep 10, 2016)

OPPONENT INDIVIDUAL GAME HIGHS

Rushes	24	WILLIAMS, Jamaa, vs BYU (Sep 24, 2016)
Yards Rushing	169	WILLIAMS, Jamaa, vs BYU (Sep 24, 2016)
TD Rushes	2	WILLIAMS, Jamaa, vs BYU (Sep 24, 2016)
Long Rush	56	WILLIAMS, Jamaa, vs BYU (Sep 24, 2016)
Pass attempts	51	Lock, Drew, vs Missouri (Sep 3, 2016)
Pass completions	23	Lock, Drew, vs Missouri (Sep 3, 2016)
	23	HILL, Taysom, vs BYU (Sep 24, 2016)
Yards Passing	280	Lock, Drew, vs Missouri (Sep 3, 2016)
TD Passes	2	HILL, Taysom, vs BYU (Sep 24, 2016)
Long Pass	74	Davis, Ricky, vs Youngstown State (Sep 10, 2016)
Receptions	8	Moore, J'Mon, vs Missouri (Sep 3, 2016)
Yards Receiving	104	Moore, J'Mon, vs Missouri (Sep 3, 2016)
TD Receptions	1	Black, Chris, vs Missouri (Sep 3, 2016)
	1	Bailey, Alvin, vs Youngstown State (Sep 10, 2016)
	1	JUERGENS, Mitch, vs BYU (Sep 24, 2016)
	1	LAULU-PUTUTAU,M, vs BYU (Sep 24, 2016)
Long Reception	74	Bailey, Alvin, vs Youngstown State (Sep 10, 2016)
Field Goals	2	ALMOND, Rhett, vs BYU (Sep 24, 2016)
Long Field Goal	25	ALMOND, Rhett, vs BYU (Sep 24, 2016)
Punts	8	Fatony, Corey, vs Missouri (Sep 3, 2016)
	8	Schuler, Mark, vs Youngstown State (Sep 10, 2016)
Punting Avg	44.5	Schuler, Mark, vs Youngstown State (Sep 10, 2016)
Long Punt	59	Schuler, Mark, vs Youngstown State (Sep 10, 2016)
Punts inside 20	3	Fatony, Corey, vs Missouri (Sep 3, 2016)
	3	Schuler, Mark, vs Youngstown State (Sep 10, 2016)
Long Punt Return	19	Townsend, Darien, vs Youngstown State (Sep 10, 2016)
Long Kickoff Return	50	HIFO, Aleva, vs BYU (Sep 24, 2016)
Tackles	14	WARNER, Fred, vs BYU (Sep 24, 2016)
Sacks	1.0	LANGI, Harvey, vs BYU (Sep 24, 2016)
Tackles For Loss	1.5	LANGI, Harvey, vs BYU (Sep 24, 2016)
Interceptions	1	Penton, Aarion, vs Missouri (Sep 3, 2016)
	1	Sherrils, A, vs Missouri (Sep 3, 2016)
	1	Thompson, Eric, vs Youngstown State (Sep 10, 2016)
	1	PAU'U, Butch, vs BYU (Sep 24, 2016)

OPPONENT TEAM GAME HIGHS

Rushes	47	vs Missouri (Sep 3, 2016)
Yards Rushing	280	vs BYU (Sep 24, 2016)
Yards Per Rush	7.0	vs BYU (Sep 24, 2016)
TD Rushes	2	vs Youngstown State (Sep 10, 2016)
	2	vs BYU (Sep 24, 2016)
Pass attempts	53	vs Missouri (Sep 3, 2016)
Pass completions	24	vs Missouri (Sep 3, 2016)
Yards Passing	282	vs Missouri (Sep 3, 2016)
Yards Per Pass	6.9	vs Youngstown State (Sep 10, 2016)
TD Passes	2	vs BYU (Sep 24, 2016)
Total Plays	100	vs Missouri (Sep 3, 2016)
Total Offense	521	vs BYU (Sep 24, 2016)
Yards Per Play	6.9	vs BYU (Sep 24, 2016)
Points	32	vs BYU (Sep 24, 2016)
Sacks By	1	vs BYU (Sep 24, 2016)
First Downs	27	vs BYU (Sep 24, 2016)
Penalties	8	vs BYU (Sep 24, 2016)
Penalty Yards	64	vs Youngstown State (Sep 10, 2016)
Turnovers	4	vs BYU (Sep 24, 2016)
Interceptions By	2	vs Missouri (Sep 3, 2016)
Punts	8	vs Missouri (Sep 3, 2016)
	8	vs Youngstown State (Sep 10, 2016)
Punting Avg	44.5	vs Youngstown State (Sep 10, 2016)
Long Punt	59	vs Youngstown State (Sep 10, 2016)
Punts inside 20	3	vs Missouri (Sep 3, 2016)
	3	vs Youngstown State (Sep 10, 2016)
Long Punt Return	19	vs Youngstown State (Sep 10, 2016)