FOOTBALL

WVU ATHLETIC COMMUNICATIONS PO Box 877 | Morgantown, WV 26507-0877 304.293.2821

VVVUSPORTS.com

2016



GAME 12 // BAYLOR AT NO. 14/13 WEST VIRGINIA

SATURDAY, DEC. 3, 2016 | 3:30 P.M. (ET) | MILAN PUSKAR STADIUM (60,000) | MORGANTOWN, W.VA.

THE SERIES WITH BAYLOR

All-Time Series	Tied at 2-2
In Morgantown	WVU leads 2-0
In Waco, Texas	BU leads 2-0
At Neutral Site	
Dana Holgorsen vs. Baylor	2-2
Holgorsen vs. Jim Grobe	First Meeting
Grobe vs. West Virginia	First Meeting
Grobe vs. Holgorsen	First Meeting

BAYLOR

2016 Record	6-5, 3-5 Big 12
Head Coach	Jim Grobe
Alma Mater/Year	Virginia ('75)
Record at Baylor	
Overall Record	



Al-RasheedBENTON

Notes to remember

WEST VIRGINIA

The 2016 season marks West Virginia's 125th year of football. WVU is No. 14 all-time in college football wins.

2016 Record 9-2, 6-2 Big 12

Head Coach.....Dana Holgorsen

Alma Mater/Year lowa Wesleyan ('93)

Record at WVU 45-30 (6th)

- West Virginia has won 14 of its last 17 games, dating back to Texas Tech on Nov. 7, 2015
- The WVU offense has had 18 scoring drives of 10 plays or more (8 TD/10 FG) and has had 29 scoring drives of 70 yards or more (26 TD/3 FG) including 14 TD drives of 80+ yards Since 2000, WVU is 107-13 when scoring 30 or
- more points in a contest/55-4 when scoring 40 or more points in a game
- In the Dana Holgorsen era, WVU has produced 72 games with 300 or more yards of total offense, 54 games with 400 or more yards of total offense, 28 games with more than 500 yards and 15 with more than 600 yards
- 1 In the Holgorsen era, WVU has scored 30 or more points in 50 games, 40 or more points in 26 games, 50 or more points in seven games and 60 or more points three times WVU is 80-11 since 2002 when winning the

turnover battle

SheltonGIBSON

- WVU's offense is ranked No. 10 nationanlly in total offense, No. 19 in third down percentage, No. 22 in passing efficiency, No. 23 in rushing offense, No. 25 in passing offense, No. 30 in first down offense, No. 31 in completion percentage and No. 41 in scoring offense
- 1 WVU quarterback Skyler Howard is ranked No. 14 nationally in yards per pass attempt, No. 16 in total offense, No. 17 in points responsible for per game, No. 18 in passing yards per game, No. 19 in pass efficiency, No. 21 in points responsible for and No. 24 in passing yards and No. 25 in passing TDs
- WVU wide receiver Shelton Gibson is ranked No. 3 nationally in yards per reception (23.2) and No. 24 in all-purpose yards
- Running back Justin Crawford is ranked No. 6 nationally in rushing yards per carry (7.4)
- Kicker Mike Molina is No. 39 nationally in field goals made per game, and punter Billy Kinney is ranked No. 40 nationally in punting.
- Cornerback Rasul Douglas is tied for No. 1 nationally in interceptions (8) and No. 10 in passes defended



NATIONAL RANKINGS Associated press // (nov. 27)

				Prev.
	School	Record	Points	Rank
1.	Alabama (61)	12-0	1525	1
2.	Ohio State	11-1	1456	2
3.	Clemson	11-1	1383	4
4.	Washington	11-1	1298	6
5.	Michigan	10-2	1264	3
6.	Wisconsin	10-2	1237	5
7.	Oklahoma	9-2	1141	7
8.	Penn State	10-2	1118	8
9.	Colorado	10-2	1035	9
10.	USC	9-3	948	12
11.		9-2	931	10
12.	Florida State	9-3	847	15
13.	Western Michigan	12-0	807	14
14.	West Virginia	9-2	726	19
15.		8-3	471	13
	Louisville	9-3	468	11
17.	Stanford	9-3	452	NR
18.	Auburn	8-4	423	17
19.	Virginia Tech	9-3	420	NR
20.	Navy	9-2	387	NR
21.	LSU	7-4	338	25
22.	lowa	8-4	217	NR
23.	Nebraska	9-3	181	17
24.	Pitt	8-4	168	NR
-	USF	10-2	168	NR

ARV: Houston 98, Boise State 92, Utah 88, Washington State 35, Texas A&M 33, Air Force 22, Temple 21, Tennessee 12, Troy 7, Miami 5, Georgia Tech 2, Tulsa.

USA TODAY COACHES POLL // (NOV. 27)

				Prev.
	School	Record	Points	Rank
1.	Alabama (64)	12-0	1600	1
2.	Ohio State	11-1	1520	2 3 5 6
3.	Clemson	11-1	1475	3
4.	Washington	11-1	1388	5
5.	Wisconsin	10-2	1298	6
6.	Michigan	10-2	1265	4
7.	Oklahoma	9-2	1223	7
8.	Penn State	10-2	1156	8
9.	Colorado	10-2	1116	9
10.		9-2	1018	10
11.	USC	9-3	965	12
12.	Florida State	9-3	902	14
13.	West Virginia	9-2	814	17
	Western Michigan	12-0	659	18
	Louisville	9-3	554	11
16.	Florida	8-3	515	13
17.	Stanford	9-3	474	NR
18.	Virginia Tech	9-3	467	NR
19.	Auburn	8-4	442	16
20.	Navy	9-2	380	NR
21.	LSU	7-4	315	NR
22.	Nebraska	9-3	309	15
23.	USF	10-2	237	NR
24.	Utah	8-4	159	20
25.	lowa	8-4	114	NR

ARV: Boise State 93, Houston 58, Pitt 56, Washington State 44, Texas A&M 34, Miami 34, Temple 26, Tennessee 23, San Diego State 18, Air Force 12, Georgia Tech 9, North Carolina 9, Minnesota 6, Tulsa 5, Appalachian State 3, Western Kentucky 2, Middle Tennessee, Troy, Wyoming



STATISTICAL COMPARISONS

West Virginia	WVU Opponents		Baylor	Baylor Opponents
33.4	23.6	Scoring Offense	36.2	31.0
278	245	First Downs	281	240
233.0	173.6	Rushing Offense	255.2	201.4
281.6	256.7	Passing Offense	275.7	234.2
514.6	430.4	Total Offense	530.9	435.5
22.3	23.1	Kick Return Average	18.8	19.5
1.9	7.7	Punt Return Average	10.7	1.8
12-9.7	11-16.8	INT-Return Average	10-29.5	12-16.8
10-9	17-9	Fumbles/Lost	24-10	16-9
68-653	75-702	Penalties/Yards	106-843	68-545
38.6	38.5	Net Punting Avg.	39.7	35.5
15-21	17-22	Field Goal-Attempts	9-15	11-12
28.47	31:13	Time of Possession	27:05	32:55
70-152 (46%)	76-181 (42%)	3rd Down Conversion	82-194 (42%)	78-180 (43%)
5-10 (50%)	7-17 (41%)	4th Down Conversion	26-42 (62%)	8-13 (62%)
18-131	19-143	Sacks By-Yards	26-163	20-98
42-52 (81%)	39-46 (85/%)	Red Zone Scoring	40-55 (73%)	38-43 (88%)
29-52 (56%)	23-46 (50%)	Red Zone TD	32-55 (58%)	28-43 (65%)

THE 2016 MOUNTAINEER ROSTER

- The 2016 roster currently consists of 127 players from 15 different states.
- ✓ Leading the way is West Virginia (35), followed by Ohio (24), Pennsylvania (16), Florida (14), Maryland (8), New Jersey (7), Texas (5), North Carolina (5), Georgia (3), Virginia (4), Illinois (2), Michigan (1), Mississippi (1), Missouri (1) and Tennessee (1).

AGAINST THE BIG 12 CONFERENCE

✓ WVU is 30-27 all-time against current members of the Big 12 Conference. WVU is 2-2 vs. Baylor; 4-1 against Iowa State; 5-1 against Kansas; 2-5 vs. Kansas State; 2-7 vs. Oklahoma; 4-4 vs. Oklahoma State; 4-2 vs. Texas; 3-3 vs. TCU and 4-2 vs. Texas Tech.

ON TURF

- ✓ Since 1980, West Virginia is 231-100-4 in games played on artificial turf surfaces. WVU was 57-29 on turf in the 1990s, 66-21 on turf in the 2000 decade and is 42-28 on turf in this decade.
- ✓ The Mountaineers are 35-26 on turf under Dana Holgorsen. West Virginia is 7-2 in 2016, was 8-3 in 2015, 6-6 in 2014, was 3-7 in 2013, 5-5 in 2012 and was 7-3 during the 2011 season.

NON-CONFERENCE PLAY

- ✓ West Virginia finished 3-0 in its three non-conference games in 2016. The Mountaineers defeated Missouri, 26-11, on Sept. 3 in the season opener.
- On Sept. 10, WVU defeated FCS opponent Youngstown State, 38-21, at home.
 - ✓ WVU closed out its non-confereence schedule on Sept. 24 with a 35-32 win against BYU at FedExField in Landover, Md.

AT HOME

- The 2016 season marks the 37th season of competition for West Virginia at Milan Puskar Stadium.
- ✓ WVU holds a 167-62-4 (.725) all-time mark at the facility, which opened in 1980.
- A sellout crowd of 60,125 fans was in attendance for the season opener against Missouri. In week two, 56,261 fans were in attendance for the Youngstown State game and sellout crowds of 61,701 was in attendance for Kansas State and 61,780 for TCU. There were 56,343 fans for the Kansas game and 57,645 fans for the Oklahoma game.
- ✓ An average of 58,976 fans have been in attendance at Milan Puskar Stadium in 2016.
- ✓ A total of 12,774,844 fans all time have watched a game at Mountaineer Field.





WVU'S LAST GAME: No. 19/17 WEST VIRGINIA 49, IOWA STATE 19

AMES, Iowa (Nov. 26, 2016) - West Virginia took advantage of Iowa State mistakes to chalk up its third straight victory over the Cyclones, 49-19, on Thanksgiving weekend at Jack Trice Stadium.

The Mountaineers scored 21 points off Iowa State turnovers, and made the Cyclones pay even more by scoring seven points off an unsuccessful onside kick in the first quarter and another 14 points from stopping ISU on two first-half fourth down plays from near midfield.

Between turnovers and missed ISU opportunities, the Mountaineers pounced for 35 points to break open the game.

Quarterback Škyler Howard threw for five touchdown passes, including a 71-yard scoring play to Shelton Gibson in the third quarter, which was WVU's longest play from scrimmage of the season. The performance marked Howard's third career game of throwing five touchdown passes.

Injuries to three tailbacks forced the WVU coaching staff to burn the redshirt of Martell Pettaway, and the true freshman running back responded with 181 yards rushing, one score and a 6.0 yards per carry average.

Iowa State started the scoring with a 40-yard Cole Netten field goal at the 11:18 mark of the first quarter. When the Cyclones failed on a surprise onside kick, West Virginia started its second drive of the game at the ISU 49-yard line.

It didn't take long to take advantage of the great field position as Howard connected with Ka'Raun White for a 34-yard scoring completion and a 7-3 Mountaineer lead.

West Virginia upped its lead to 14-3, when linebacker Justin Arndt recovered a Mike Warren fumble on a fourth-down try. A 50-yard completion from Howard to Shelton Gibson set up Kennedy McKoy's three-yard run with 4:56 left.

lowa State ignited the home faithful by following up with a 97-yard kickoff return for a touchdown from Kene Nwangwu, putting the score at 14-10.

Before the first quarter ended, the Cyclones added a 28-yard Netten field goal, putting their deficit at 14-13 heading to the second quarter.

Howard found receiver Marcus Simms for a 48yard touchdown strike after the WVU defense held the Cyclones on another fourth-down attempt. The catch was Simms' first career touchdown.

Before the half ended, Netten added his third field goal, this one from 32 yards, to put the half-time score at 21-16 in favor of West Virginia.

Key for the Mountaineers was the play of the defense. Even though the Cyclones totaled 263

yards of offense in the first half, the defense held lowa State to three field goals.

The strong play from the WVU defense would continue in the second half. Iowa State took the first possession of the third quarter only 19 yards before Howard went to the air again and found Gibson for the 71-yard touchdown catch and a 28-16 Mountaineer lead.

lowa State scored its final points in the contest at the 8:50 mark of the third, when Netten connected on a 31-yard field goal attempt, giving him four on the day.

With West Virginia leading 28-19, a 38-yard run by Howard set up the next score. Pettaway accounted for 36 more yards and ended the 86-yard drive with a four-yard scoring run for his first career touchdown.

Another Iowa State fumble put West Virginia back on offense, and the Mountaineers first score of the fourth quarter was a 40-yard touchdown strike from Howard to Gibson, making it 42-19.

West Virginia closed the scoring at the 10:14 mark of the the fourth, when Howard found tight end Trevon Wesco for a six-yard scoring reception. The score was not only Wesco's first career catch, but his first career touchdown.

To go with his five touchdown passes, Howard totaled 330 yards passing with 161 of those yards going to Gibson. Rasul Douglas turned in his fourth straight game with an interception and led the team with nine tackles. The pick was Douglas' eighth interception of the season and good enough for the No. 1 spot nationally and in the Big 12.

lowa State quarterback Jacob Park finished with 371 yards passing on 23 completions. Running back David Montgomery led the Cyclone rushing attack with 141 yards, while Allen Lazard hauled in four catches for 103 yards. The Iowa State defensive effort was paced by Kane Seeley with 11 tackles and two TFL.

Final numbers showed West Virginia with 272 yards rushing and 341 passing for an impressive 613 yards of total offense. Of WVU's seven scoring drives, three went for more than 80 yards (80, 86, 88) and another went for 61 yards.

The Cyclones rushed for 190 yards and passed for 371 to total a strong 561 yards of offense. However, it was the Mountaineer defense that bent but did not break, holding the hosts to four field goals and no offensive touchdowns.

The win improved West Virginia's record to 9-2 overall and 6-2 in the Big 12. The nine wins marked the 18th time in school history that football has achieved at least a nine-win season. Iowa State finished its 2016 campaign, its first under head coach Matt Campbell, at 3-9.

SCORING AND STATISTICAL SUMMARY

West Vi	rainia		2 7			Total 49	
Iowa Sta	ate	13	3	. 3	0	19	
1st		le Netten 40 FG					
		a'Raun White 34			ward (Mike	Molina kick)	
		Cennedy McKoy 3			1.1.1.5		
		ne Nwangwu 97	kickoff return	(Netten	KICK)		
Ond		tten 28 FG	D noos from l	loword (Malina kiak	`	
2nd		Varcus Simms 48 etten 28 FG	s pass from F	iowaru (woina kick)	
3rd		Shelton Gibson 71	I nace from H	loward (Molina kick)	
oru		tten 31 FG		iowara (,	
		/artell Pettaway 4	4 rush (Molina	a kick)			
4th		aibson 40 pass fr			ick)		
	WVU -Tr	evon Wesco 6 pa	ass from How	/ard (Mo	liná kick)		
		WVU	ISU				
First Do	wns	25	21				
Rushes		51/272	34/190				
	Yardage	341	371				
Passes		13/23/0					
Punts		6/217/36.2		3			
Fumbles		0/0	4/3				
	Yardage	18	220				
	s/Yards	8/70	7/85				
Time of	Possession	28:16	31:44				

WVU RUSHING: Pettaway 30-181; WVU PASSING: Howard 12-21-0-330; WVU RECEIVING: Gibson 3-161, Simms 3-76; WVU TACKLES (TFL/QS): Douglas 9, Arndt 8 (1/0); WVU INTERCEPTIONS: Douglas.

ISU RUSHING: Montgomery 21-141; ISU PASSING: Park 23-44-1-371; ISU RECEIVING: Lazard 4-103, Jones 5-83; ISU TACKLES (TFL/QS): Seeley 11 (2/0), Edwards 9 (1/0); ISU INTERCEPTIONS: None.

#HailWV

Attendance - 51,365



DavidSILLS

DravonASKEW-HENRY

LAST TIME AGAINST BAYLOR: NO. 2/2 BAYLOR 62, WEST VIRGINIA 38

WACO, TEXAS (Oct. 19, 2015) - Baylor used five touchdown passes from quarterback Seth Russell to defeat West Virginia, 62-38, in front of 45,370 at McLane Stadium.

The Bears threw six touchdown passes in all and posted 389 passing yards in the contest. Using both the quick strike offense and sustained drives, Baylor never trailed in handing West Virginia its third straight defeat.

However, the Mountaineers did match the Baylor offensive explosion in the first half, by tying the score and then pulling within three, before the half ended with a 10-point Baylor lead.

Baylor scored first on the opening possession with the quick strike, as the Bears went 80 yards in four plays and took a 7-0 lead on Russell's 16-yard scamper. The big play in the drive was Russell's 50-yard completion to receiver Corey Coleman.

The Mountaineers answered the score with a big play, when quarterback Skyler Howard connected with receiver Shelton Gibson for a 70-yard pass play to tie the game at 7-7.

Baylor added two more scores in the quarter, as Russell hit Coleman for a two-yard pass play to end a 73-yard drive. Kicker Chris Callahan then converted on a 36-yard field goal, giving the Bears a 17-7 advantage.

Early second quarter action saw the Mountaineers pull to within three at 17-14, when Howard connected with Cody Clay for a six-yard touchdown reception.

The Bears extended the lead back to 10, when Coleman caught his second touchdown pass in the game on a 11-yard reception from Russell at the 12:24 mark.

To close out the first half, both teams traded field goals. West Virginia's Josh Lambert converted on one from 25 yards with 4:55 left to end a 72-yard drive and cut the Baylor lead down to seven at 24-14.

But the gap was extended back to 10 points with 1:42 left as a 10-play, 56-yard drive ended with a 36-yard Callahan field goal, giving Baylor a 27-17 advantage at the half. While West Virginia kept the game in striking distance in the first half, third quarter action saw Baylor outscore the Mountaineers 21-7 to break the game open.

Coleman's third touchdown catch was a 33-yarder from Russell, ending an 82-yard drive, while teammate Jay Lee added touchdown catches of 36 yards and 52 yards in the quarter, ending drives of 75 and 52 yards for the Bears.

West Virginia's score in the quarter came at the 7:15 mark, when Howard hit true fresh-

292 8/80

32:52

man David Sills for a 35-yard touchdown toss. Sills, listed on the roster as a quarterback, saw his first action and performed well as a receiver catching two passes for 64 yards.

Both teams added two touchdowns in the fourth quarter. Running back Shock Linwood scored for Baylor on an 11-yard run, and Trevor Clemmons-Valdez hauled in a nineyard touchdown catch.

West Virginia's scores came on a five-yard pass from Howard to Daikiel Shorts and a pretty 100-yard kickoff return by Gibson.

On the day, Howard finished with a solid 289 yards passing and four touchdowns. Wendell Smallwood led the rushing effort with 89 yards, and Gibson's strong day included three catches for 92 yards, along with 185 yards in returns to total 277 all-purpose yards and two touchdowns. On the defensive side, linebacker Shaq Petteway led the way with eight tackles.

Russell led the Baylor attack with 380 yards passing and five touchdowns. Along with his rushing score, he accounted for six touchdowns in the game and added an impressive 160 rushing yards to total 540 yards of total offense. Coleman caught 199 of those passing yards and collected three scores.

The offensive showdown saw WVU with 471 yards of total offense on 83 plays, while Baylor collected 693 total yards on 84 plays.

With the win, Baylor evened the series with West Virginia at 2-2.

SCORING AND STATISTICAL SUMMARY

		1	2	3	4	Total	
West Virc	ainia	7	10	7	14	38	
Baylor	, 	17	10	21	14	62	
1st		eth Russell 16 ru					- I X
		Shelton Gibson orey Coleman 2					іск)
		allahan 36 FG				(y)	
2nd		Cody Clay 6 pas	s from Howa	rd (Lamb	ert kick)		
		Coleman 11 pass	from Russell	(Callaha	n kick)		
		Lambert 25 FG					
0.1		allahan 36 FG	(
3rd		Coleman 33 pass David Sills 35 pa					
		av Lee 36 pass f					
		Lee 52 pass from					
4th	BU-S	Shock Linwood 11	I rush (Càllah	an kick)			
		Daikiel Shorts 5					
		revor Clemons-V				am (Callahan I	kick)
	WVU -	Gibson 100 kick	off return (La	mbert kic	:K)		
		WVU	BU				
First Dow		22	34				
Rushes/\		44/182	50/304				
Passing `	Yardage	289	389				
Passes		18/39/1	21/34/0				
Punts		4/190/47.5	2/84/42.0				

167

6/80

27:08

WVU RUSHING: Smallwood 12-89; WVU PASSING: Howard 18-37-1-289; WVU RECEIVING: Gibson 3-92, Sills 2-64; WVU TACKLES (TFL/QS): Petteway 8 (1/0), Kwiatkoski 6 (1/0), Preston 6 (2/0); WVU INTERCEPTIONS: None.

BU RUSHING: Russell 14-160, Linwood 19-84; BU PASSING: Russell 20-33-0-380; BU RECEIVING: Coleman 10-199, Cannon 7-92; BU TACKLES (TFL/QS): Stewart 9, Young 9 (2/0), Blanchard 9; BU INTERCEPTIONS: Reid.

Attendance - 45,370

umbles/Lost

Return Yardage

Penalties/Yards Time of Possession





KevinWHITE

LAST TIME IN MORGANTOWN: WEST VIRGINIA 41, No. 4/4 BAYLOR 27

MORGANTOWN, W.Va. (Oct. 18, 2014) -West Virginia put together its best defensive performance of the season and knocked off No. 4 Baylor, 41-27, before a sellout crowd at Milan Puskar Stadium.

Tony Gibson's defense held the potent Baylor offense to just 95 yards rushing (24 at the half) and 223 yards passing. The Mountaineers sacked Baylor quarterback Bryce Petty four times and came up with 10 tackles for a loss of 45 yards in the impressive performance.

Slowing down the Bears' offense was the goal, but the Mountaineers did more than slow them down. Gibson's defense was able to match Baylor's intensity and at times frustrated the Bears, who turned in a Big 12 and Milan Puskar Stadium record 18 penalties for 215 yards.

Meanwhile on offense, Baylor simply could not guard West Virginia receiver Kevin White as the Bears had five pass interference penalties called on White's defender that resulted in automatic first downs for the Mountaineers.

White finished with eight catches for 132 yards and two touchdowns and continues to lead the nation and Big 12 in receiving. The 100yard receiving effort extended White's streak to a nation's leading seven straight games with 100 yards or more receiving.

Also in the game, White became just the fifth Mountaineer in school history to record 1,000 receiving yards in a season, and he did so in just seven games.

Any hopes West Virginia had in starting fast were quickly diminished as a sack of quarterback Clint Trickett caused a fumble, which was recovered by Baylor at the WVU seven-yard line.

One play later, Petty connected with receiver Corey Coleman for a seven-yard score, and the Bears had a 7-0 lead just barely a minute into the game.

Most would have thought that the Baylor rout was on, but not in 2014 as this West Virginia squad would have none of that talk.

West Virginia answered just two minutes later, when Trickett hit White for a 36-yard touchdown pass to bring the crowd back into the game and tie the score at 7-7.

Baylor kicker Chris Callahan added two field goals before the quarter ended. His 38-yarder ended a 41-yard drive, and his 34-yarder was set up by an interception of Trickett.

Holding Baylor to two field goals and not touchdowns was key for the Mountaineer defense, which gained confidence and swagger as the day went on.

Second-quarter action was all West Virginia, as the Mountaineers outscored the Bears by 10 points.

West Virginia took its first lead at the 10:56 mark, when tailback Andrew Buie rushed in from one-yard out to end a 74-yard drive.

The Bears went back on top, 21-20, with 8:25 left in the half on Petty's 63-yard pass play to Antwan Goodley. But once again, the

Mountaineers took the Baylor punch and never flinched.

WVU regained the lead, 21-20, on a nine-yard scamper from running back Dreamius Smith, before going up 24-20 on Josh Lambert's 54-yard field goal as the half came to an end. The kick was Lambert's fourth of 50 yards or more on the season and fifth of his career. The kick also gave him four straight games with a successful field goal of 50 yards or more.

Lambert came back in the third quarter with a 24-yard field goal, giving West Virginia a 27-20 advantage with 9:28 left. But Baylor struck for a huge 92-yard drive that ended with a Shock Linwood one-yard run to tie the game at 27-27 heading into the fourth.

The Baylor contest marked the third Top 5 opponent for WVU in seven games. While they came close in the previous two, Coach Dana Holgorsen talked to his team in the week leading up to the game about finishing and that's exactly what the Mountaineers did.

Trickett went to White for a 12-yard scoring toss at the 11:36 mark of the fourth to give the Mountaineers a 34-27 lead. White's beautiful one-handed grab ended a 68-yard drive in just four plays.

Then with 7:35 left in the game, Trickett went to the air again and found Mario Alford for a 39-yard touchdown pass, giving WVU a 14-point advantage, and the defense kept the Bears silent the rest of the way.

Trickett's 322 yards passing marked the seventh straight game that he has surpassed 300-yards passing, and the win over No. 4 was WVU's highest since 2008, and highest at home since 2003.

SCORING AND STATISTICAL SUMMARY

KyleROSE

	1	2	3	4	Total
Baylor	13			0	27
West Virginia	7	17	3	14	41

1st	WVU - ł BU - Ca			e Petty (Chris Callahan kick) Trickett (Josh Lambert kick)
2nd		Andrew Buie 1	rush (Lambert k	rick)
LING				tty (Callahan kick)
		Dreamius Smith		
	WVU - L	ambert 54 FG		
3rd	WVU - L	ambert 24 FG		
	BU - Sh	ock Linwood 1	rush (Callahan I	kick)
4th	WVU - V	Nhite 12 pass fi	om Trickett (La	mbert kick)
	WVU - N	Mario Alford 39	pass from Trick	ett (Lambert kick)
		BU	wvu	
First Do	owns	22	33	
Rushes		42/95	50/134	
	Yardage	223	322	
-	,		00/05/	

40000	10/01/0	20/03/1
unts	9/403/44.8	6/256/42.
umbles/Lost	1/0	2/2
eturn Yardage	124	91
enalties/Yards	18/215	14/138
ime of Possession	29:17	30:43

WVU RUSHING: Smallwood 20-66, Smith 13-60; WVU PASSING: Trickett 23-35-1-322; WVU RECEIVING: White 8-132, Buie 4-63, Alford 4-53; WVU TACKLES (TFL/QS): Tonkery 8 (1/0), Kwiatkoski 7 (1/0), Rumph 6; WVU INTERCEPTIONS: None.

BU RUSHING: Linwood 21-69, Chafin 7-31; BU PASSING: Petty 16-36-0-223; BU RECEIVING: Goodley 9-132, Coleman 5-77; BU TACKLES (TFL/QS): Hagar 13 (1/0), Young 12 (3/2), Stewart 11; BU INTERCEPTIONS: Howard.

Attendance - 60,758

F

R

📧 @WVUFootball

Comparing the Two Nationally ...

	WV	U	BU	
Scoring Offense	41	(33.4)	27	(36.2)
Rushing Offense	23	(233.0)	12	(255.2)
Scoring Defense	37	(23.6)	85	(31.0)
Rushing Defense	65	(173.6)	90	(201.4)
Passing Offense	25	(281.6)	29	(275.7)
Total Offense	10	(514.6)	4	(530.9)
Passes Had Intercepted	71	(11)	87	(12)
Pass Defense	101	(256.7)	72	(234.2)
Total Defense	78	(430.4)	85	(435.5)
Kickoff Returns	37	(22.3)	102	(18.8)
Punt Returns	124	(1.9)	29	(10.7)
Net Punting	41	(38.6)	26	(39.7)
Passing Efficiency	22	(151.1)	56	(134.0)
Turnover Margin	58	(0.09)	92	(-0.3)
Interceptions	38	(12)	62	(10)
Pass Eff. Defense	30	(119.8)	56	(127.3)
First Downs	30	(278)	26	(281)
First Down Defense	60	(245)	55	(240)
Third Down Conv.	19	(46.1)	53	(42.3)
Opponent Third Down	89	(42.0)	99	(43.3)
Fourth Down Conv.	62	(50.0)	30	(61.9)
Opponent Fourth Down	33	(41.2)	103	(61.5)
Sacks By	98	(18)	38	(26)
Sacks Against	42	(19)	48	(20)
Tackles for Loss		(48)	13	(86)
Tackles for Loss Allowed	64	(63)	23	(54)
Penalties	50	(68)	128	(106)
Possession Time	86	(28:47)	109	(27:04)
Punt Return Defense	59	(7.7)	5	(1.8)
Kickoff Return Defense		(23.1)	45	(19.5)
Turnovers Gained	36	(21)	55	(19)
Fumbles Gained	T42	. ,	T42	. ,
Red Zone Offense	91	(80.8%)	125	(72.7%)
Red Zone Defense	67	(84.8%)	94	(88.4%)

WVU'S RECORD WHEN WEARING ... (SINCE 2001)

Blue Jersey - Gold Pants: 28-9
Blue Jersey - White Pants: 7-5
Blue Jersey - Blue Pants: 24-9
White Jersey - Gold Pants: 12-10
White Jersey - White Pants: 20-15
White Jersey - Blue Pants: 16-8
Gold Jersey - Blue Pants: 9-1
Gold Jersey - Gold Pants: 5-3
Gold Jersey - White Pants: 4-1
Gold Jersey - Gray Pants: 0-1
Gray Jersey - Gray Pants: 1-0
Nike Pro Combat Uniforms: 1-1



TRUE AND REDSHIRT FRESHMEN

- ✓ Eight true freshmen have seen action for the Mountaineers in 2016: Reese Donahue (DL), Adam Hensley (LB), Kennedy McKoy (RB), Martell Pettaway (RB), Zach Sandwisch (LB), Marcus Simms (WR), Steven Smothers (WR) and Jovanni Stewart (S).
- Ten redshirt freshmen have seen action for the Mountaineers in 2016: Jordan Adams (CB), Chris Chugunov (QB), Rob Dowdy (OL/TE), Deamonte Linsday (S), David Long (LB), Colton McKivitz (OL), Alec Shriner (DL), Adam Shuler II (DL), Kevin Williams (CB) and Stone Wolfley (TE/FB).

FOR STARTERS

- In 2016, the Mountaineers have a total of 34 players with at least one game of starting experience.
- Tops on that list are senior offensive lineman Tyler Orlosky (40), senior defenisve lineman Noble Nwachukwu (36), senior offensive lineman Adam Pankey (34) and senior receiver Daikiel Shorts Jr. (34).

FIRST-TIME STARTERS

Twelve Mountaineers earned their first career start during the 2016 season: Justin Arndt (LB), Elijah Battle (CB), Antonio Crawford (CB), Justin Crawford (RB), Maurice Fleming (CB), Darrien Howard (DL), David Long (LB), Colton McKivitz (OL), Kennedy McKoy (RB), Adam Shuler (DL), Sean Walters (LB) and Kyzir White (S).

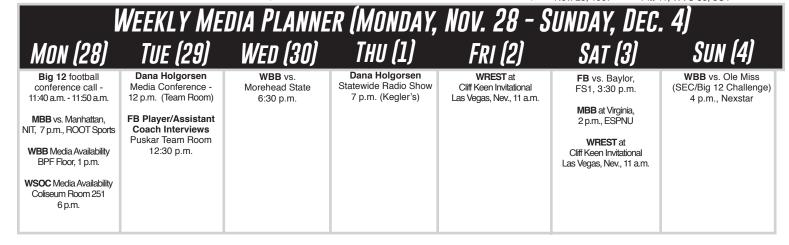
FIRST-TIME PLAYERS

There are 28 Mountaineers who have seen their first WVU action during the 2016 season: Jordan Adams (CB), Toyous Avery (S), Elijah Battle (CB), Chris Chugunov (QB), Antonio Crawford (CB), Justin Crawford (RB), Mike Daniels (CB), Rob Dowdy (OL), Michael Ferns (TE/FB), Maurice Flemig (CB), Reese Donahue (DL), Adam Hensley (LB), Billy Kinney (P), Deamonte Lindsay (S), David Long (LB), Colton McKivitz (OL), Kennedy McKoy (RB), Martell Pettaway (RB), Zach Sandwisch (LB), Marcus Simms (WR), Alec Shriner (DL), Adam Shuler II (DL), Steven Smothers (Wr), Jovanni Stewart (S), Trevon Wesco (TE/FB), Kyzir White (S), Kevin Williams (CB) and Stone Wolfley (TE/FB).

OVERTIME GAMES

- ✓ The 33-26 overtime loss to Oklahoma State in 2015 marked the 14th overtime game in West Virginia history. The Mountaineers own a 6-8 , record in overtime games.
- WVU played its first overtime game vs. Pitt in 1997, dropping a three-overtime thriller, 41-38.

Overtime Games	
Oct. 10, 2015	Oklahoma State 33, WVU 26, OT
Nov. 30, 2013	lowa State 52, WVU 44, 3OT
Nov. 9, 2013	Texas 47, WVU 40, OT
Nov. 2, 2013	WVU 30, TCU 27, OT
Nov. 3, 2012	TCU 39, WVU 38 20T
Oct. 29, 2010	UConn 16, WVU 13 OT
Sept. 10, 2010	WVU 24, Marshall 21 OT
Nov. 8, 2008	Cincinnati 26, WVU 23 OT
Sept. 18, 2008	Colorado 17, WVU 14 OT
Dec. 2, 2006	WVU 41, Rutgers 39, 3OT
Oct. 15, 2005	WVU 46, Louisville 44, 3OT
Sept. 18, 2004	WVU 19, Maryland 16 OT
Nov. 11, 2000	WVU 31, Rutgers 24, 2OT
Nov. 28, 1997	Pitt 41, WVU 38, 30T







FIFTH-YEAR SENIORS

There are 16 fifth-year seniors on the 2016 roster: Justin Arndt (LB), Christian Brown (DL), Antonio Crawford (CB), Rasul Douglas (CB), Maurice Fleming (CB), Jarrod Harper (S), Nana Kyeremeh (CB), Devonte Mathis (WR), Tony Matteo (OL), Noble Nwachukwu (DL), Tyler Orlosky (OL), Adam Pankey (OL), Rushel Shell (RB), Khairi Sharif (S), Sylvester Townes (OL) and Sean Walters (LB)

COACHING STAFF ASSIGNMENTS

Here's a breakdown of the WVU coaching staff assignments for the 2016 season:

Tony Gibson: DC/LB (Field) Joe Wickline: OC/TE-FB (Press Box) Blue Adams: CB (Press Box) Tyron Carrier: WR (Field) Matt Caponi: S (Field) Ron Crook: OL (Field) Mark Scott: Defense/Special Teams (Field) Ja'Juan Seider: RB (Field) Bruce Tall: DL (Press Box)

WVU VS. 2016 SLATE

✓ West Virginia owns a 36-30 record against its 2016 opponents The Mountaineers have winning records over BYU, Iowa State, Kansas, Texas, Texas Tech and Youngstown State and are even in their series with Baylor, Missouri, Oklahoma State and TCU.

2016 Opponent Baylor	Series Record
BYÚ	
Iowa State	
Kansas	
Kansas State	
Missouri	
Oklahoma	
Oklahoma State	
TCU	
Texas	
Texas Tech	
Youngstown State	

30 IS ENOUGH

- Dating back to 1980, the Mountaineers hold a 188-17-1 record when scoring 30 or more points in a game. During the 1990s, the Mountaineers were 42-4 when scoring 30 or more points in a contest and were 40-2-1 in the '80s when reaching that mark.
- WVU is 107-13 since 2000 when scoring 30 points or more in a contest.

SCORING 40 OR MORE POINTS

Under Dana Holgorsen, West Virginia is 21-4 when scoring 40 or more points. Since 2000, the Mountaineers are 54-4 when hitting the 40-point plateau, and WVU is 184-4 all-time when scoring at least 40 points in a game

Average Per Down

- ✓ Here's a breakdown of how the 2016 West Virginia offense has operated on first, second, third and fourth down:
- ✓ On first down, the Mountaineers have run 388 plays and gained 2,697 yards for a 7.0 average. On second down, the Mountaineers have run 280 plays for 1,960 yards and a 7.0 average. On third down, the Mountaineers have run 152 plays for 979 yards and a 6.4 average gain. West Virginia has run 10 fourth down plays in 2016, gaining 25 yards for a 2.5 average.
- ✓ WVU's touchdowns have come 18 times on first down (9 rushing/9 passing), 16 times on second down (5 rushing/11 passing), 10 times on third down (6 rushing/4 passing), and one touchdown on fourth down (1 rushing/0 passing).

OFFENSIVE ANALYSIS

- Breaking down the West Virginia offensive numbers for the 2016 season shows that the Mountaineers have run a total of 830 plays, 473 coming on the ground and 357 through the air. The rushing game has totaled 2,563 yards for an average of 5.4 yards per carry and 21 touchdowns. The passing attack has totaled 3,098 yards, 24 touchdowns and an average of 14.0 yards per completion.
- ✓ Combine the two and the Mountaineers have turned in 5,661 yards of total offense, 45 touchdowns, an average of 6.8 yards per play, and an average of 33.4 points per game.
- Deeper analysis shows that the Mountaineer offense has gained 118 first downs by the run and 141 via the pass. On average, West Virginia has totaled 233.0 yards per game on the ground, 281.6 yards per game passing and 514.6 yards per game of total offense.

COMPARING THE TWO IN THE BIG 12 ...

0	wv		BU	(00.0)
Scoring Offense	6	(33.4)	4 1	(36.2)
Rushing Offense	3	(233.0)	-	(255.2)
Scoring Defense	2	(23.6)	6	(31.0)
Rushing Defense	4	(173.6)	7	(201.4)
Passing Offense	5	(281.6)	6	(275.7)
Total Offense	4	(514.6)	3	(530.9)
Passes Had Intercepted	5	(11)	7	(12)
Pass Defense	6	(256.7)	2	(234.2)
Total Defense	3	(430.4)	4	(435.5)
Kickoff Returns	5	(22.3)	7	(18.8)
Punt Returns	9	(1.9)	5	(10.7)
Net Punting	7	(38.6)	4	(39.7)
Passing Efficiency	4	(151.1)	7	(134.0)
Turnover Margin	3	(0.09)	T7	(-0.3)
Interceptions	3	(12)	4	(10)
Pass Eff. Defense	1	(119.8)	2	(127.3)
First Downs	4	(278)	3	(281)
First Down Defense	5	(245)	4	(240)
Third Down Conv.	3	(46.1)	7	(42.3)
Opponent Third Down	6	(42.0)	8	(43.3)
Fourth Down Conv.	T4	(50.0)	2	(61.9)
Opponent Fourth Down	3	(41.2)	10	(61.5)
Sacks By	9	(18)	6	(26)
Sacks Against	1	(19)	T2	(20)
Tackles for Loss	9 (4	18)	1	(86)
Tackles for Loss Allowed	7	(63)	1	(54)
Penalties	6	(68)	10	(106)
Possession Time	6	(28:47)	10	(27:04)
Punt Return Defense	7	(7.7)	2	(1.8)
Kickoff Return Defense	10	(23.1)	3	(19.5)
Turnovers Gained	4	(21)	6	(19)
Fumbles Gained	Τ4	(9)	T4	(9)
Red Zone Offense	8	(80.8%)	10	(72.7%)
Red Zone Defense	5	(84.8%)	8	(88.4%)

AGAINST RANKED TEAMS

- Beginning with a 27-0 loss to Fordham on Oct. 18, 1941, West Virginia has played 148 games against nationally ranked teams. Of those, 41 have been Mountaineer victories.
- ✓ Since 2001, WVU has posted 19 victories over ranked teams.

National Polls

- ✓ In the Nov. 27 polls, WVU moved up to No. 14 in the Associated Press Poll and No. 13 in the Coaches' Poll.
- ✓ In the Nov. 20 polls, WVU was No. 19 in the Associated Press Poll and No. 17 in the Coaches' Poll
- ✓ In the Nov. 13 polls, WVU saw its highest ranking, No. 9 in the Coaches' Poll and No. 10 spot in the AP Poll
- In the Nov. 6 polls, WVU entered the Top 10 for the second time in 2016 in the Coaches' Poll and moves up to No. 11 in the AP Poll.
- ✓ In the Oct. 23 polls, WVU moved into the Top 10, ranking No. 10 in the AP Press Poll and No. 9 in Coaches' Poll.
- ✓ West Virginia entered both polls for the first time on Oct. 2, appearing at No. 22 in the Associated Press Poll and No. 20 in the Coaches Poll.
- That marked the first time the Mountaineers have been in the rankings since Sept. 27, 2015 when WVU was No. 23 in the AP Poll and No. 21 in the Coaches' Poll.
- ✓ Since 2011, Dana Holgorsen's squads have bee ranked during five of his six years and have been among the Top 25 during 35 different weeks and in the Top 10 nine weeks.

#HailWV

On Network Television

- ✓The FS1 telecast of the WVU-Baylor game marks the 236th network television game for West Virginia.
- ✓ All-time WVU is 122-112-1 in nationally televised games.

MOST TOTAL WINS OVER THE LAST 14 YEARS (2003-16)

(200	,	
Rk.	School	Wins
1.	Boise State	156
2.	Oklahoma	144
3.	LSU	141
4.	Ohio State	140
5.	Wisconsin	134
6.	Oregon	132
	Georgia	132
	TCU	132
9.	Virginia Tech	130
10.	Clemson	129
11.	Florida	127
	USC	127
13.	Texas	124
	Utah	124
15.	Auburn	123
16.	Florida State	122
17.	West Virginia	121
	Alabama	121
19.	Navy	120
20	Louisville	119
21.	Nebraska	118

Best Winning Percentage Away From Home (Road or Neutral) Over the last 14 Years (2003-16)

	School	W-L	Winning %
1.	Ohio State	54-17	.761
2.	Boise State	68-23	.747
3.	Oklahoma	59-22	.728
4.	TCU	56-26	.683
5.	Georgia	55-26	.680
6.	Alabama	48-23	.676
7.	Virginia Tech	55-27	.671
8.	Texas	54-27	.666
	USC	54-27	.666
10.	LSU	47-24	.662
11.	Oregon	54-29	.651
12.	Utah	55-31	.640
13.	Florida	45-29	.608
14.	Navy	49-33	.598
15.	West Virginia	48-33	.593
	Wisconsin	48-33	.593

BEST HOME WINNING PERCENTAGE OVER THE LAST 14 YEARS (2003-16)

Rk.	School	W-L	Winning %
1.	Boise State	88-4	.957
2.	Oklahoma	77-7	.917
3.	Ohio State	86-12	.878
4.	Wisconsin	85-14	.859
5.	LSU	93-16	.853
6.	USC	72-13	.847
7.	TCU	76-17	.817
8.	Florida	75-18	.806
9.	Oregon	78-19	.804
10.	Clemson	83-21	.798
11.	Alabama	72-19	.791
12.	Utah	68-21	.764
13.	West Virginia	73-23	.760
14.	Georgia	76-26	.745
15.	lowa	71-25	.740
16.	Virginia Tech	72-26	.735
17.	Troy	49-19	.721
18.	Texas Tech	68-27	.716



MarcusSIMMS

West Virginia Offense

TrevonW

- ✓WVU has had 32 players who have seen action on offense in 2016: nine receivers, four running backs, five tight ends/fullbacks and 11 offensive linemen and three guarterbacks
- ✓ Twenty-five offensive players were used at Iowa State including two quarterbacks, three running backs, four tight ends/fullbacks, nine offensive linemen and seven wide receivers
- ✓ Five players saw action on 60 or more plays at Iowa State (Skyler Howard, Adam Pankey, Tyler Orlosky, Colton McKivitz, Kyle Bosch) and nine players were used on 50 or more plays
- ✓ Martell Pettaway, Kennedy McKoy and Marcus Simms were the only true freshmen offensively who saw time at Iowa State. Redshirt freshmen Chris Chugunov, Matt Jones and Colton McKivitz also saw action.
- ✓ In the Holgorsen era, WVU has thrown for 300 or more yards 34 times, 400 or more 11 times and 500 or more three times
- ✓ In 2016, Skyler Howard has completed 106 passes for more than 10 yards, 45 for more than 20 and 16 for more than 40 yards
- WVU and Missouri combined for 185 plays. setting a game-high output by two teams at Milan Puskar Stadium, besting the previous mark of 180 vs. Baylor on Sept. 29, 2012
- ✓ The top games for amount of plays during the Holgorsen era:
 - 1. 108 Maryland (2014)
 - 98 Oklahoma State (2015) 2.
 - 96 Maryland (2015) 3.
 - 96 Towson (2014)
 - 5. 94 - Texas Tech (2014)
 - 91 Texas Tech (2012) 6
 - 91 Oklahoma State (2012)
- ✓ WVU ran for 388 yards against Oklahoma, the most yards in a game since having 426 rushing yards against Kansas (11/21/2015)
- ✓ WVU has run for 150 or more yards in 21 of its last 24 games and 200 or more yards in 11 of its last 16 games
- ✓ Against Kansas, Justin Crawford and Kennedy McKoy were the first two Mountaineers to have 100 yards rushing in the same game since Nov. 7. 2015 against Texas Tech
- ✓ WVU is ranked No. 3 in the Big 12 and No. 23 nationally in rushing offense averaging 233 yards per game
- ✓ In the Holgorsen era, WVU has rushed for 200 or more vards 26 times. 300 or more eight times and 400 or more twice

- ✓ WVU finished with 613 vards of total offense at Iowa State and has had 400 or more yards in 19 of the last 24 games and has had 450 or more yards of total offense in nine of the past 15 games
- WVU's season-high 650 yards of total offense at Texas Tech was the No. 7 top total offensive performance in school history
- ✓ WVU is ranked No. 10 nationally in total offense, averaging 514.6 yards per game
- ✓ The Mountaineer offense has allowed an average of 1.73 sacks per game in 2016, leading the Big 12 conference
- ✓ WVU has recorded 20 or more first downs in 13 straight games, the longest active streak in the nation
- The top games for total first downs in school history
 - 1. 37 Maryland (2015)
 - 2. 36 - Washington & Lee (1923)
 - 35 Syracuse (1993) 3
 - 34 Colorado State (1980) 4.
 - 5 33 - Marvland (2014)
 - 33 Towson (2014)
 - 33 Baylor (2014)
 - 33 Baylor (2012)

Number of 40+ Yard Receptions since 2015

Name, School	2015	2016	Total
Taywan Taylor, Western Kentucky	1112	23	
Shelton Gibson, West Virginia	9 1 1	20	
James Washington, Oklahoma Sta	ate87	15	
Corey Davis, Western Michigan	77	14	
Carlos Henderson, Louisiana Tech	68	14	
Dede Westbrook, Oklahoma	212	14	
Cody Thompson, Toledo	59	14	
Thomas Sperbeck, Boise State	86	14	
Number of 50+ Yard Receptions	since	2015	
Name. School	2015	2016	Total
Taywan Taylor, Western Kentucky	8.6	14	
Shelton Gibson, West Virginia	67	13	
Carlos Henderson, Louisiana Tech		11	
James Washington, Oklahoma Sta		10	

Number of 40+ Yard Passes since 2015			
Name, School	2015	2016	Total
Patrick Mahomes, Texas Tech	2117	38	
Dane Evans, Tulsa	1815	33	
Skyler Howard, West Virginia	1616	32	
Baker Mayfield, Oklahoma	1119	30	
Mason Rudolph, Oklahoma State	1614	30	
Number of 50+ Yard Passes sind	ce 2015	2016	Total

Name, School	2015	2016	Total
Patrick Mahomes, Texas Tech	1112	23	
Skyler Howard, West Virginia	1110	21	
Nick Mullens, USM	99	18	
Baker Mayfield, Oklahoma	7 11	18	





SkylerHOWARD

- The Mountaineers are ranked No. 22 in passing efficiency nationally and No. 4 in the Big 12
- When WVU has passed for 300 or more yards in the past 10 years, its record is 28-11.

300 or More Yards Passing (Last nine years)

	i more raius rassing (Last inii	
656	Baylor (2012)	70-63/W
532	Arizona State (2015)	43-42/W
511	Maryland (2014)	40-37/W
469	Connecticut (2011)	43-16/W
463	LSU (2011)	21-47/L
448	James Madison (2012)	42-12/W
431	Norfolk State (2011)	55-12/W
410	Louisville (2011)	35-28/L
407	Kansas (2012)	59-10/W
407	Clemson (2011)	70-33/W
401	Oklahoma State (2012)	55-34/L
389	Youngstown State (2016)	38-21/W
388	at Maryland (2011)	37-31/W
376	Oklahoma (2014)	45-33/L
372	at Cincinnati (2011)	24-21/W
365	vs. Alabama (2014)	33-23/L
359	Georgia Southern (2015)	44-0/W
	Georgia State (2013)	41-7/W
355	Towson (2014)	54-0/W
356	Iowa State (2013)	44-52/L
352	Rutgers (2010)	35-10/W
346	Texas A&M (2014)	45-37/L
338	Maryland (2012)	31-21/W
338	at Syracuse (2011)	49-23/L
334	East Carolina (2009)	35-20/W
332	vs. BYU (2016)	35-32/W
332	North Carolina (2008)	31-30/W
324	Marshall (2012)	69-34/W
322	Baylor (2014)	41-27/W
320	Oklahoma State (2013)	30-21/W
320	Oklahoma (2012)	50-49/L
318	Texas Tech (2016)	48-17W
316	Marshall (2010) 24	4-21/W (OT)
314	Iowa State (2016)	49-19/W
313	Liberty (2015)	41-17/W
310	Kansas State (2012)	26-20/L
302	Kansas (2014)	33-14/W
302	Auburn (2009)	30-41/L
301	Texas Tech (2014)	37-34/W
Bold = H	olgorsen Era	

- ✓ WVU has converted 46.1 percent of its thirddown attempts in 2016, ranking No. 19 nationally and No. 3 in the Big 12
- WVU is averaging 281.6 passing yards per game in 2016, ranking No. 281.6 nationally and No. 5 in the Big 12
- ✓ Daikiel Shorts Jr. and Shelton Gibson each had 100 yards receiving against Kansas, marking the first time that WVU has had two recievers with more than 100 yards receiving since the 2015 opener against Georgia Southern
- WVU has had at least one receiver with more than 100 yards receiving in 10 of the past 14 games, dating back to Iowa State in 2015

DaikielSHORTS JR

- The Mountaineer offense has scored on 14 drives of 80 or more yards, including drives of 80, 86 and 88 at Iowa State
- ✓ Shelton Gibson has 14 catches of 30 yards or more in 2016. 13 of the 14 have led to a WVU score, 11 touchdowns and two field goals.
- ✓ Senior Dakiel Shorts Jr. leads the team with at least one reception in each of the last 24 games.
- The win over Kansas State marked the first time since 2005 that WVU had been shutout in the first half and came back to win the game.
- The 16 points scored against Kansas State marks the lowest amount of points that WVU has scored and still claimed victory in the Dana Holgorsen era.

West Virginia Defense

- ✓WVU has had 28 players who have seen action on defense in 2016; seven linemen, eight linebackers, seven safeties and six cornerbacks
- Twenty-four defensive players were used at lowa State, including seven defensive linemen, six linebackers, four cornerbacks and seven safeties
- ✓ Four players were used on 70 or more plays, (Jeremy Tyler, Rasul Douglas, Maurice Fleming), while eight players were used on 60 or more plays and nine were used on 50 or more plays
- ✓ Two true freshmen, Reese Donahue and Adam Hensley and two redshirt freshmen, Alec Shriner and Adam Shuler II, saw action at Iowa State
- ✓ WVU tied a season-high with four sacks at Texas, marking the most sacks since finishing with four at Texas Tech. WVU has recorded three or more sacks in four games in 2016.
- ✓ WVU has not allowed an opponent to complete more than 50 percent of its third down attempts in 34 of the past 36 games. The streak was at 27 straight before the BYU game.
- game. ✓ West Virginia's defense hasn't allowed a Big 12 opponent to complete 50 percent or higher of its third-down attempts, in 28 of the past 29 games
- past 29 games
 ✓ The WVU defense is ranked No. 30 nationally and leading the Big 12 in pass efficiency defense
- ✓ WVU has held its opponent to less than 300 yards passing 25 times in the past 37 games, including 13 of the last 17 games

WVU'S Season	MULTI 100-Y/ 2	ARD RECEIVING	G GAMES Total
	100-yard	100-yard	
	Receivers	Receivers	
2016	1	0	1
2015	1	0	1
2014	3	0	3
2012	2	1	3
2011	3	1	4
1998	1	0	1
1997	1	0	1
1996	2	0	2
1995	2	0	2
1994	1	0	1
1993	2	0	2
1972	1	0	1

WVU'S MULTI 100-YARD RECEIVING GAMES

		GAMES
1/5/16	Kansas	W/48-21
	Daikiel Shorts Jr. (7/104/1)	
	Shelton Gibson (4/102/2)	
		14/44 0
/5/15	Georgia Southern	W/44-0
	Shelton Gibson (3/130/1)	
	Jovon Durante (3/121/1)	
0/11/14	at Texas Tech	W, 37-34
	Kevin White (13/123/1)	
	Jordan Thompson (6/109/1)	
100100		
/20/14	Oklahoma	L, 33-45
	Kevin White (10/173/1)	
	Mario Alford (7/101/1)	
14-214.4		W 40 27
/13/14	at Maryland	W, 40-37
	Kevin White (13/216/1)	
	Mario Alford (11/131/2)	
2/1/12		W 50 10
2/1/12	Kansas	W, 59-10
	Stedman Bailey (11/159/2)	
	Tavon Austin (4/110/0)	
120/12		W 70 C2
/29/12	Baylor	W, 70-63
	Stedman Bailey (13/303/5)	
	Tavon Austin (14/215/2)	
	J.D. Woods (13/114/1)	
/15/12	James Madison	W, 42-12
		,
	Stedman Bailey (13/173/3)	
	Tavon Austin (11/113/1)	
1/12/11	at Cincinnati	W, 24-21
		,
	Tavon Austin (9/126/0)	
	Stedman Bailey (6/104/1)	
0/8/11	Connecticut	W, 43-16
0,0,11		11, 15 10
	Stedman Bailey (7/178/2)	
	Ivan McCartney (6/131/0)	
/24/11	LSU	L, 21-47
		-,
	Tavon Austin (11/187/0)	
	Stedman Bailey (8/115/1)	
/17/11	at Maryland	W, 37-31
		,
	Tavon Austin (11/122/0)	
	Stedman Bailey (8/113/1)	
	Ivan McCartney (8/101/0)	
1/27/00		W 50 14
1/27/98	at Pitt	W, 52-14
	Shawn Foreman (5/115/1)	
	Khori Ivy (6/113/2)	
2/20/07		1 20 25
2/29/97	Georgia Tech	L, 30-35
	Jerry Porter (4/124/2)	
	Shawn Foreman (12/110/0)	
1/0/06		W
1/9/96	at Rutgers	W, 55-14
	David Saunders (11/178/2)	
	Shawn Foreman (6/164/2)	
0/5/06		W 24 17
0/5/96	Boston College	W, 34-17
	David Saunders (8/191/1)	
	Rahsaan Vanterpool (9/152/1)	
1/4/95		W E0 26
1/4/95	Rutgers	W, 59-26
	David Saunders (8/149/2)	
	Lovett Purnell (3/134/2)	
12/05		1 24 26
/2/95	Purdue	L, 24-26
	Lovett Purnell (8/149/0)	
	David Saunders (6/130/0)	
0/15/94	at Pitt	W, 47-41
0/15/94		vv, 47-41
	Rahsaan Vanterpool (9/205/2)	
	Zach Abraham (6/180/2)	
1/6/02		W 59 33
1/6/93	Rutgers	W, 58-22
	Mike Baker (8/172/2)	
	Jay Kearney (4/106/0)	
/19/02		W, 42-37
/18/93	at Maryland	11, 42-37
	Mike Baker (8/126/1)	
	Jay Kearney (3/104/1)	
122/22		W 49 10
/23/72	at Virginia	W, 48-10
	Marshall Mills (7/132/1)	
	Danny Buggs (3/113/2)	
	2 a j Duggs (3/ 1 13/2)	

9



Maurice

West Virginia Defense

- ✓ The WVU defense held the lowa State offense without a touchdown, only surrendering four field goals, marking the first the defense hasn't given up a touchdown since Kansas in 2015
- WVU held Texas Tech's running attack to just 34 yards, the fewest number of rushing yards since Kansas State finished with one in 2014
- During the past two seasons, WVU held its opponents to less than 35 percent on third down 24 times: less than 30 percent 14 times
- ✓ With four takeaways aginst Iowa State, the WVU defense has forced a turnover in 10 of the 11 games in 2016 and 15 of the last 17 games
- Dating back to 2014 under Tony Gibson, the defense has forced a turnover in 29 of 37 games
- ✓ WVU's defense is giving up 23.6 points per game during the 2016 season, ranking No. 2 in the Big 12 in scoring defense
- WVU's defense has held Big 12 opponents to fewer than 25 points in 10 of the past 12 games
- ✓ WVU's defense has 12 interceptions in 2016, ranking, which is No. 3 in the Big 12
- After intercepting a pass at Iowa State. Rasul Douglas ranks No. 1 nationally in interceptions
- WVU defense is holding opponents to 430.4 yards per game, ranking third in the Big 12.
- The WVU defense gave up a season-low 17 first downs against Oklahoma State, tying Kansas State earlier this year.
- ✓ WVU's defense faced a total of 100 plays against Texas, which marks the second time in 2016 that the defense has played 100 plays. Prior to 2016, the defense has seen 100 or more plays just once in the Holgorsen era.
- ✓ In the Tony Gibson Era, WVU is 15-0 when holding opponents to 20 points or less and 18-1 when opponents score less than 25
- 1 The top games for amount of defensive plays during the Holgorsen era:
 - 101 Marshall (2012)
 - 2. 100 - Missouri (2016) 100 - Texas (2016)
 - 3 94 - Baylor (2013)
 - 92 Iowa State (2013) 4.
 - 92 Baylor (2012)
 - 6 90 - Iowa State (2014)
 - 90 Texas (2013)
 - 8 89 - Syracuse (2012)

West Virginia Special teams

- ✓ In 2016, West Virginia features a new long snapper (Nick Meadows), holder (Billy Kinney), kicker (Mike Molina) and punter (Billy Kinney)
- Key note about the new specialists is that all three hail from West Virginia. Meadows (Williamstown), Kinney (Morgantown) and Molina (Hurricane)
- Molina is 14-of-19 on field goals; long of 44 Molina is No. 3 in the Big 12 Conference and No.
- 39 nationally in FGs made per game ✓ Molina is No. 4 in the Big 12 and No. 66
- nationally in field goal percentage Molina ranks No. 6 in Big 12 scoring and No. 4 in Big 12 scoring by kickers
- Molina ranks No. 51 nationally in scoring
- ✓ Molina is averaging 58.0 yards per kickoff
- ✓ Kinney is No. 4 in Big 12 punting, averaging 42.5 yards per punt. He is No. 40 nationally
- ✓ Kinney has placed 12 punts inside the 20; has five punts of 50 yards or more in his first season
- Kinney's long punt of the year is 55 yards
- Shelton Gibson ranks No. 5 in the Big 12 in kickoff returns and No. 59 nationally (22.5) ✓ Gary Jennings ranks No. 4 in Big 12 punt returns
- 1
- The top national ranking for WVU in special teams categories is No. 37 in kickoff returns followed by No. 41 in net punting
- ✓ The top Big 12 ranking for WVU in special teams categories is No. 5 in kickoff returns and No. 7 in net punting and punt return defense
- Until the Oklahoma game, Gibson and Jennings were the only WVU players to register returns on special teams in 2016. Against OU, Jovon Durante added a 16-yard kickoff return
- ✓ Special teams notes vs. ISU showed a 36.2 punting avg. with a long of 49 yards. Long

DANA HOLGORSEN YEAR-BY-YEAR COMPARISON (AFTER 11 GAMES)

	2016	2015	2014	2013	2012	2011
Scoring Offense	33.4	34.2	32.8	24.7	40.0	35.4
Scoring Defense	23.6	23.1	26.4	31.6	40.6	26.2
Rushing Offense	233.0	241.5	178.6	142.9	171.9	116.9
Rushing Defense	173.6	169.5	165.1	186.9	141.2	138.0
Passing Offense	281.6	223.3	317.3	253.8	334.9	351.4
Pass Defense	256.7	224.2	221.5	257.2	346.2	197.2
Total Offense	514.6	464.8	495.9	396.7	506.8	468.3
Total Defense	430.4	393.6	386.6	444.1	487.4	335.2
Total Turnovers (WVU/Opp)	20/21	19/29	26/11	28/26	11/17	18/17
WVU Turnovers (Int/Fumbles)	11/9	13/6	10/16	14/14	6/5	6/12
Opp Turnovers (Int/Fumbles)	12/9	21/8	9/2	11/15	8/9	11/6
Third Down Conv.	70/152 (46%)	69/170 (41%)	85/194 (44%)	55/169 (33%)	73/162 (45%)	61/150 (41%)
Opponent Third Down	70/181 (42%)	53/167 (32%)	52/171 (30%)	77/179 (43%)	77/163 (47%)	60/172 (35%)
Sacks By	18	26	15	14	21	26
Sacks Against	19	26	28	26	17	25

Nov. 12 marked WVU's eighth win of the 2016 season ✓ WVU has posted eight or more wins for the

✓ The Mountaineers' 24-20 win at Texas on

kickoff return was 11 yards by Gibson and Molina

Top special teams tacklers vs. ISU were Jeremy Tyler with two tackles on kickoffs followed by seven players with one tackle each

Strong special teams effort vs. TCU, forcing two

✓ The Mountaineers' 49-19 win at Iowa State on Nov. 26 marked WVU's ninth win of the 2016

WVU has posted nine or more wins for the first time since 2011 and 18th time in school

averaged 49.0 yards on kickoffs

Horned Frog turnovers on kickoffs ✓ Marvin Gross Jr. leads WVU in special team tackles with nine, Shane Commodore has eight

and Nana Kveremeh with six.

history with nine or wins.

second straight year, 11 of the past 15 years and 37th time in school history.

BOWL ELIGIBLE

NINF WINS

season

EIGHT BALL

- With its sixth win of the 2016 season against TCU, WVU now is bowl eligibile for the third straight season, fifth under head coach Dana Holgorsen and 34th bowl game in school history.
- ✓ In 2015, WVU defeated Arizona State, 43-42, in the Motel 6 Cactus Bowl in Phoenix, Ariz.

TOP 5 COACH

With WVU's 49-19 win at Iowa State on Nov. 26, WVU coach Dana Holgorsen earned his 45th win as the Mountaineers' head coach. He moved past Ira Errett Rodgers (44) for fourth place and needs 13 more wins to tie Art Lewis for third place on the school's win chart.

WVU'S WEEK-BY-WEEK NATIONAL RANKINGS

Week	AP	USA Today	CFP
Preseason			
Sept. 4	RV	RV	
Sept. 11		RV	
Sept. 18		RV	
Sept. 25	RV	RV	
Oct. 3	22	20	
Oct. 8	20	18	
Oct. 16	12	13	
Oct. 23	10	9	
Oct. 30	14	15	20
Nov. 6	11	10	16
Nov. 13	10	9	14
Nov. 20	19	17	18
Nov. 27	14	13	

JustinARNDT

PRONUNCIATION GUIDE

LAST NAMES

Arndt (Justin)	like Yarn-dt
Behrndt (Chase)	like parent
Buccigossi (Jacob) E	Bootch-i-grose-E
Cajuste (Yodny)	
Carozza (D.J.).	
Chugunov (Chris)	
Durante (Jovon)	
Groh (John)	
Gross (Marvin)	
Kyeremeh (Nana)	
Lazard (Marcell)	
Mahone (Sean)	
Matteo (Tony).	
Nwachukwu (Noble)	
Orlosky (Tyler)	
Pegues (Xavier)	
Sandwisch (Zach)	
Seider (Ja'HShaun)	
Sharif (Khairi)	
Thimons (Logan)	
Vucelik (Matt)	

FIRST NAMES

Daikiel (Shorts)	da-Keel
Deamonte (Lindsay)	
Dontae (Angus)	
Dravon (Henry)	
Hodari (Christian)	
Jaleel (Fields)	
Ja'HShaun (Śeider)	Ja-Shaun
Jacquez (Adams)	Jock-ez
Jashawn (Banks)	
Jovon (Durante)	
Ka'Raun (White)	
Khairi (Shariff)	
Kyzir (White)	
Rasul (Douglas)	
Rushel (Shell)	
Toyous (Avery)	
Trevon (Wesco)	
Xavier (Pegues)	. X-zay-vee-err
Xavier (Preston)	. X-zay-vee-err

Online Prounciation Guide

✓ A pronunciation guide provided by TheNameEngine.com also can be found at WVUsports.com on the football roster page. To hear a pronunciation of these names, click on the ear icon beside the name and a correct pronounciation will be provided.

NCAA ALL-TIME LEADERS BY VICTORIES

Теа	am	Years	Games	Record	Pct.
1.	Michigan	138	1,303	946-333-36	.740
2.	Notre Dame	129	1,258	896-320-42	.729
3.	Texas	125	1,284	891-360-33	.707
4.	Nebraska	129	1,300	889-371-40	.699
5.	Ohio State	129	1,260	886-321-53	.724
6.	Alabama	123	1,246	876-326-43	.720
7.	Oklahoma	123	1,244	870-321-53	.721
8.	Penn State	131	1,292	866-384-41	.686
9.	Tennessee	121	1,256	828-375-53	.680
10	USC	124	1,211	821-336-54	.700
11.	Georgia	124	1,265	793-418-54	.648
12	LSU	124	1,232	777-408-47	.650
13	Auburn	125	1,226	749-431-47	.630
14	West Virginia	125	1,265	736-484-45	.600
15	Virginia Tech	124	1,233	727-461-46	.608
16	Texas A&M	123	1,243	725-470-48	.603
17.	. Georgia Tech	125	1,255	723-489-43	.593
18	. Pitt	128	1,275	713-519-43	.576



125 Years of WVU Football

- ✓ The 2016 football season marks the 125th year of football at West Virginia.
- ✓ As part of the 125th year celebration, fans can visit a website devoted to the special season – WVUsports.com/125 - which has special features, classic videos, interactive graphics and fan poll voting.
- ✓ Fans are also encouraged to use the hashtag #WVU125 when posting photos and videos throughout the season.

MOUNTAINEER ENERGIZERS

- ✓ When looking at career plays logged by Mountaineer players, 17 players have seen action on more than 1,000 plays and five players have more than 2,000.
- ✓ Leading the group in career plays are senior offensive lineman Tyler Orlosky, who has recorded 3,312 plays over his career, 3,147 offensive plays and 165 on special teams. Senior offensive lineman Adam Pankey has seen action on 2,793 plays, 2,611 on offense and 182 on special teams. Senior wide receiver Daikiel Shorts Jr. has been used on 2,564 plays, 2,334 on offense and 230 on special teams. Senior safety Jarrod Harper has been used on 2,036 plays, including 1,346 on defense and 690 on special teams.

2016 Home and Away

Rushing Home (5-1)	Att-Yds-Avg 	Avg/Gm 247.8 .215.2
Passing Home (5-1)	Comp-Att-Yds-TD-Int 	Avg/Gm 271.0
	Rush-Pass-Total 1,487-1,626-3,113 1,076-1,472-2,548	
Rush Defense Home (5-1) Away (4-1)	Att-Yds-Avg 	Avg/Gm
Pass Defense Home (5-1) Away (4-1)	Comp-Att-Yds-TD-Int 	Avg/Gm 212.7 309.6
	Rush-Pass-Total 1,103-1,276-2,379 .807-1,548-2,355	

NFL MOUNTAINEERS

✓ There are 22 former Mountaineers on NFL rosters in 2016, playing for 15 different teams.



Daryl Worley Nick Kwiatkoski Kevin White Will Clarke Adam Jones Don Barclay KJ Dillon Pat McAfee Tavon Austin Will Johnson J.T. Thomas Mario Alford Geno Smith Bruce Irvin Karl Joseph Najee Goode Wendell Smallwood Mark Glowinski Charles Sims Keith Tandy Quinton Spain Terence Garvin

Chicago Bears Chicago Bears Cincinnati Bengals Cincinnati Bengals Green Bay Packers Houston Texans Indianapolis Colts Los Angeles Rams New York Giants New York Giants New York Jets New York Jets Oakland Raiders **Oakland Raiders** Philadelphia Eagles Philadelphia Eagles Seattle Seahawks Tampa Bay Buccaneers Tampa Bay Buccaneers Tennessee Titans Washington Redskins

Carolina Panthers

📧 @WVUFootball

11



West Virginia Season Rankings

Total Offense	PLAYS/YARDS
1. Geno Smith/2012	584/4,356
2. Geno Smith/2011	582/4,352
3. Skyler Howard/2015	560/3,647
4. Marc Bulger/1998	452/3,515
5. Skyler Howard/2016	461/3,457
6. Clint Trickett/2014	461/3,179
7. Pat White/2007	413/3,059

Passing Yards	Comp./Att./Yards
1. Geno Smith/2011	346/526/4,385
2. Geno Smith/2012	369/518/4,205
3. Marc Bulger/1998	274/419/3,607
4. Clint Trickett/2014	281/419/3,285
5. Skyler Howard/2015	221/403/3,145
6. Skyler Howard/2016	230/352/3,083
7. Geno Smith/2010	241/372/2,763
8. Bernie Galiffa/1972	164/334/2,496

PASSING COMPLETIONS

1. Geno Smith/2012	. 369
2. Geno Smith/2011	. 346
3. Clint Trickett/2014	. 281
4. Marc Bulger/1998	. 274
5. Geno Smith/2010	. 241
6. Skyler Howard/2015	. 221
7. Skyler Howard/2016	. 220
8. Oliver Luck/1981	

PASSING ATTEMPTS

1. Geno Smith/2011	526
2. Geno Smith/2012	518
3. Clint Trickett/2014	419
4. Marc Bulger/1998	419
5. Skyler Howard/2015	403
6. Oliver Luck/1981	394
7. Geno Smith/2010	372
8. Skyler Howard/2016	352
9. Chad Johnston/1996	
10. Bernie Galiffa/1972	334

TOUCHDOWN PASSES

1.	Geno Smith/2012	42
2.	Geno Smith/2011	31
З.	Marc Bulger/1998	31
	Skyler Howard/2015	
5.	Skyler Howard/2016	24
	Geno Smith/2010	24
7.	Pat White/2008	21

12 MOUNTAINEER FOOTBALL

TOUCHDOWNS RESPONSIBLE FOR

1.	Geno Smith/2012	44
2.	Geno Smith/2011	33
3.	Skyler Howard/2016	32
	Skyler Howard/2015	32
5.	Pat White/2006	31
	Marc Bulger/1998	
7.	Ira Errett Rodgers/1919	30

RECEIVING YARDS

1. Stedman Bailey/2012	114/1,622
2. Kevin White/2014	109/1,447
3. Tavon Austin/2012	114/1,289
4. Stedman Bailey/2011	72/1,279
5. Tavon Austin/2011	101/1,186
6. David Saunders/1996	76/1,043
7. Chris Henry/2003	41/1,006
8. Shawn Foreman/1998	
9. Mario Alford/2014	65/945
10. Shawn Foreman/1997	77/928
11. Shelton Gibson/2016	40/927
12. Shelton Gibson/2015	37/887
13. David Saunders/1998	77/883
14. Antonio Brown/2000	51/877
15. Chris Henry/2004	52/872
16. Reggie Rembert/1989	
17. Rahsaan Vanterpool/1994	50/849
18. Daikiel Shorts Jr./2016	55/815

RECEPTIONS

NEOEI HONO	
1. Stedman Bailey/2012	114/1,622
2. Tavon Austin/2012	114/1,289
3. Kevin White/2014	109/1,447
4. Tavon Austin/2011	101/1,186
5. David Saunders/1998	
6. Shawn Foreman/1997	
7. David Saunders/1996	76/1,043
8. Stedman Bailey/2011	72/1,279
9. Jock Sanders/2009	
10. Jock Sanders/2010	69/728
11. Mario Alford/2014	65/945
12. Darius Reynaud/2007	
13. Mark Raugh/1981	64/601
14. Shawn Foreman/1998	63/948
15. J.D. Woods/2012	61/637
16. Tavon Austin/2010	58/787
17. Daikiel Shorts Jr./2016	55/815

TOUCHDOWN RECEPTIONS

1. Stedman Bailey/2012	25
2. Tavon Austin/2012	12
Stedman Bailey/2011	12
Darius Reynaud/2007	12
Chris Henry/2004	12
6. Mario Alford/2014	11

Reggie Rembert/1989	11
8. Kevin White/2014	
Chris Henry/2003	10
Cedric Thomas/1980	
11. Shelton Gibson/2015	9
12. Shelton Gibson/2016	8
Tavon Austin/2011	8
Tavon Austin/2010	8
Brandon Myles/2006	8
Shawn Foreman/1998	8
David Saunders/1998	8
Cedric Thomas/1977	
Danny Buggs/1972	
Jim Braxton/1970	

ALL-PURPOSE YARDS

	Rush/Rec/PR/KR Yards
Tavon Austin/2012	643/1,289/165/813/2,910
Tavon Austin/2011	182/1,186/268/938/2,574
Steve Slaton/2006	
Avon Cobourne/2002	
Amos Zereoue/1998	1,462/184/0/168/1,814
Stedman Bailey/2012	
Noel Devine/2009	
Amos Zereoue/1997	
Mario Alford/2014	
Wendell Smallwood/2015	
Rahsaan Vanterpool/1994	
Charles Sims/2013	
Willie Drewrey/1984	
Noel Devine/2008	
Shelton Gibson/2016	
Robert Gresham/1969	1,155/147/15/188/1,505

FIELD GOALS MADE

1. Josh Lambert/2014	30
2. Paul Woodside/1982	30
3. Josh Lambert/2015	
Paul Woodside/1983	
5. Charlie Baumann/1988	20
6. Josh Lambert/2013	17
Pat McAfee/2008	17
Pat McAfee/2006	17
9. Tyler Bitancurt/2011	
10. Jay Taylor/1997	15
Jay Taylor/1996	
Mike Vanderjagt/1992	15
Paul Woodside/1984	
14. Mike Molina/2016	

INTERCEPTIONS

1.	Aaron Beasley/199410
2.	Rasul Douglas/2016 8
	Preston Waters/19897
	Tim Agee/19837
	Tom Geishauser/19727
	Mike Slater/1969 7
	Bob Snider/1952 7

WEST VIRGINIA CAREER RANKINGS

RECORD AS STARTING QUARTERBACK IN MODERN ERA

1. Pat White/2005-08	
2. Fred Wyant/1952-55	
3. Geno Smith/2009-12	
4. Mike Sherwood/1968-70	
5. Major Harris/1987-89	
6. Rasheed Marshall/2001-04	23-12
7. Oliver Luck/1978-81	
8. Dan Kendra/1974-78	
Chad Johnston/1994-96	
10. Skyler Howard/2014-16	
Marc Bulger/1997-99	
11. Jeff Hostetler/1982-83	
Total Offense	PLAYS/YARDS
1. Geno Smith/2009-11	1,710/12,004
2 Pat White/2005-08	1 467/10 529

2. Pat White/2005-081,467/10,529 3. Skyler Howard/2014-161,153/8,073



Тписнппи

CARRIES/YARDS RUSHING YARDS 1. Avon Cobourne/1999-2002......1,050/5,164 Pat White/2005-08.....684/4,480 2. Noel Devine/2007-10.....728/4,315 3 Amos Zereoue/1996-98.....786/4,086 4. 5 Arthur Owens/1972-75.....416/2,648 6 Robert Walker/1992-95.....529/2,620 7. Quincy Wilson/1999-2003......474/2,608 8 9 11. 13. Garrett Ford Sr./1965-67......453/2,166 14. Major Harris/1987-89434/2,161 15. Adrian Murrell/1990-92430/2,097 16. Rasheed Marshall/2001-04......491/2,040 17. Rushel Shell III/2014-16......441/2,001 18. Dwayne Woods/1973-76406/1,970 19. Anthony "A.B." Brown/1987-88377/1,937 QUARTERBACK RUSHING YARDS **CARRIES/YARDS** 2. Major Harris/1987-89432/2,161 Jarrett Brown/2006-09234/1,138 5. Skyler Howard/2014-16......288/1,016 **RUSHING ATTEMPTS** CARRIES 1. Avon Cobourne/1999-2002.....1,050 2 3. 4 Pat White/2005-08......684 Steve Slaton/2005-06664 5. Robert Walker/1992-95......529 6. 7 Robert Alexander/1977-80......491 Rasheed Marshall/2001-04......491 8. Quincy Wilson/1999-2003......474 q 10. Garrett Ford Sr./1965-67......453 TOUCHDOWNS RUSHING TOUCHDOWNS 1. Steve Slaton/2005-0750 Pat White/2005-08......47 2. Avon Cobourne/1999-2002......42 3 Ira Errett Rodgers/1915-19......42 Amos Zereoue/1996-98......40 5 Noel Devine/2007-10......29 6. Rasheed Marshall/2001-04......24 7 Kerry Marbury/1971-72......22 8 Undra Johnson/1985-8821 10. Rushel Shell III/2014-16.....20 Quincy Wilson/1999-2003......20 Fred Ŵyant/1952-55.....20 **YARDS/CATCHES** RECEPTIONS Tavon Austin/2009-12 3.413/288 1 Stedman Bailey/2010-12 2. 3,218/210 3 Jock Sanders/2007-10 1,980/206 David Saunders/1995-98 2.608/191 4 Shawn Foreman/1995-98 5 2,347/169 Daikiel Shorts Jr./2013-16 2,184/169 6. Khori Ivy 1997-2000 7 2,402/160 Antonio Brown/1998-2001 1,905/155 8 RIINNING RACK RECEPTIONS Ситенбе/Улопе

KUNNING BAGK KEGEPTIUNS	LAICHES/TAKUS
1. Noel Devine/2007-10	
2. Tom Gray/1982-84	
3. Mickey Walczak/1978-82	69/469
4. Wendell Smallwood/2013-15	68/618
5. Steve Slaton/2005-07	65/805
6. Robert Alexander/1977-80	61/551
7. Avon Cobourne/1999-2002	59/459
8. Amos Zereoue/1996-98	55/374
9. Jim Braxton/1968-70	54/906
10. Rushel Shell III/2014-16	48/335
Andrew Buie/2011-12, 14	

RECEIVING YARDS

1.	Tavon Austin/2009-12	288/3,413
2.	Stedman Bailey/2010-12	210/3,218
З.	David Saunders/1995-98	191/2,608
4.	Khori Ivy 1997-2000	160/2,402
5.	Shawn Foreman/1995-98	169/2,347
6.	Daikiel Shorts Jr./2013-16	169/2,184
7.	Rahsaan Vanterpool/1993-96	126/2,022
8.	Kevin White/2013-14	144/1,954
9.	Jock Sanders/2007-10	206/1,980
10.	Rich Hollins/1980-83	104/1,968
11.	Cedric Thomas/1976-80	
12.	. Antonio Brown/1998-2001	155/1,905
13.	. Chris Henry/2003-04	
14.	. Shelton Gibson/2013-16	

RUNNING BACK RECEIVING YARDS	YARDS/CATCHES
1. Jim Braxton/1968-70	
2. Steve Slaton/2005-07	805/65
3. Noel Devine/2007-10	
4. Tom Gray/1982-84	622/73
5. Wendell Smallwood/2013-15	
6. Robert Alexander/1977-80	551/61
7. Mickey Walczak/1978-82	469/69
8. Avon Cobourne/1999-2002	459/59
9. Andrew Buie/2011-12	
10. Wendell Smallwood/2013-14	458/42
11. Charles Sims/2013	401/45
12. Amos Zereoue/1996-98	374/55
13. Adrian Murrell/1991-92	344/32
14. Rodney Woodard/1991-93	340/45
15. Robert Gresham/1968-70	
16. Rushel Shell III/2014-16	335/48

TOUCHDOWN RECEPTIONS

1. Stedman Bailey/2010-12	41
2. Tavon Austin/2009-12	
3. Cedric Thomas/1976-80	
4. Chris Henry/2003-04	22
5. Darius Reynaud/2005-07	19
Khori Ivy/1997-2000	
7. David Saunders/1995-98	
Reggie Rembert/1988-89	18
9. Shelton Gibson/2014-16	17
10. Shawn Foreman/1995-98	
Rich Hollins/1981-83	
Kevin White/2013-14	15
Danny Buggs/1972-74	15
14. Jock Sanders/2007-10	14
15. Daikiel Shorts Jr./2013-16	
Mario Alford/2013-14	13
Brandon Myles/2004-06	13
YARDS PER RECEPTION (MIN. 50)	AVERAGE
1. Shelton Gibson/2014-16	
	20.0

2. Danny Buggs/1972-74	20.9
3. James Jett/1989-92	
4. Chris Henry/2003-04	20.2

PASSING YARDS

1. Geno Smith/2009-12	988/1,465/11,662
2. Marc Bulger/1996-99	630/1,023/8,153
3. Skyler Howard/2014-16	497/865/7,057
4. Pat White/2005-08	

PASSING ATTEMPTS

1,465
1,023
865
839

PASSING COMPLETIONS

4. Skyler Howard/2014-16 4	97
3. Pat White/2005-08 5	507
2. Marc Bulger/1996-99 6	
1. Geno Smith/2009-129	88

TOUCHDOWN PASSES CATCHES/YARDS

1. Geno Smith/2009-12	
2. Marc Bulger/1996-99	
3. Skyler Howard/2014-16	58
•	

PASSING EFFICIENCY (MIN. 100 ATT.)

1. Geno Smith/2009-12	153.52
2. Jake Kelchner/1992-93	148.42
3. Pat White/2005-08	147.37
4. Major Harris/1987-89	143.31
5. Skyler Howard/2014-16	142.57
6. Marc Bulger/1996-99	

COMPLETION PERCENTAGE (MIN. 100 ATT.)

1. Geno Smith/2009-12	
2. Pat White/2005-08	
3. Jarrett Brown/2006-09	
4. Clint Trickett/2013-14	
5. Marc Bulger/1996-99	616
6. Jake Kelchner/1992-93	
7. Skyler Howard/2014-16	
8. Mike Sherwood/1968-70	

INTERCEPTION AVOIDANCE (MIN. 100 ATT.)

	Clint Trickett/2013-14 Skyler Howard/2014-16	
1.	Geno Smith/2009-12	.0143

K

TOUCHDOWNS

COMP./ATT./YARDS

COMPLETIONS

	Return Yardage	YARDS/RETURNS
1. Tavo	n Austin/2009-12	
2. Shaw	n Terry/1999-2001	1,747/63
3. Adan	n Jones/2002-04	
4. Willie	Drewrey/1981-84	
5. Nate	Terry/1997-99	
	ton Gibson/2014-16	
7. Rahs	aan Vanterpool/1993-9	61,163/51
KICKOFF	RETURN AVERAGE (MIN. 2	5 ATT)
1 Shaw	n Terry/1999-2001	27.7
2. Dariu	vn Terry/1999-2001 Is Reynaud/2005-07	26.8
Mario) Alford/2013-14	
4. Robe	ert Gresham/1968-70	
5. Nate	Terry/1997-99	
Kerry	Marbury/1971-72	
7. Adan	n Jones/2002-04	
8. Shel	ton Gibson/2014-16	
Тоисноо	WNS RESPONSIRI E FOR	TAUCHAAWNS
	WNS RESPONSIBLE FOR	
1. Pat W	hite/2005-08	103
1. Pat Wi 2. Geno	hite/2005-08 Smith/2009-12	
1. Pat Wi 2. Geno 3. Skyler	hite/2005-08 Smith/2009-12 Howard/2014-16	
1. Pat Wi 2. Geno 3 3. Skyler	hite/2005-08 Smith/2009-12 Howard/2014-16 <i>FOR LOSS</i>	
1. Pat WI 2. Geno 3 3. Skyler TACKLES 1. Juliar	hite/2005-08 Smith/2009-12 • Howard/2014-16 FOR LOSS • Miller/2007-11	103 102 72 <i>TFLS</i> 49
1. Pat Wi 2. Geno 3 3. Skyler TACKLES 1. Juliar 2. Gran	hite/2005-08 Smith/2009-12 • Howard/2014-16 • FOR LOSS • Miller/2007-11 t Wiley/2000-03	
1. Pat Wi 2. Geno 3 3. Skyler TACKLES 1. Juliar 2. Gran	hite/2005-08 Smith/2009-12 • Howard/2014-16 • FOR LOSS • Miller/2007-11 t Wiley/2000-03	
1. Pat Wi 2. Geno 3 3. Skyler TACKLES 1. Juliar 2. Gran 3. Jame 4. Kyle	hite/2005-08 Smith/2009-12 • Howard/2014-16 FOR LOSS • Miller/2007-11 t Wiley/2000-03 s "Dirty" Davis/1998-20 Kayden/1997-2000	103 102 72 <i>TFLS</i> 49 46 002 40 39
1. Pat Wi 2. Geno 3 3. Skyler TACKLES 1. Juliar 2. Gran 3. Jame 4. Kyle 5. David	hite/2005-08 Smith/2009-12 Howard/2014-16 FOR LOSS n Miller/2007-11 t Wiley/2000-03 s "Dirty" Davis/1998-20 Kayden/1997-2000 d Upchurch/1998-00	103 102 72 <i>TFLS</i> 49 002 40 39 34
1. Pat Wi 2. Geno 3 3. Skyler TACKLES 1. Julian 2. Gran 3. Jame 4. Kyle 5. David 6. Mike	hite/2005-08 Smith/2009-12 Howard/2014-16 FOR LOSS n Miller/2007-11 t Wiley/2000-03 s "Dirty" Davis/1998-20 Kayden/1997-2000 d Upchurch/1998-00 Lorello/2002-05	103 102 72 <i>IFLS</i> 49 002 40 39 34 32
1. Pat Wi 2. Geno 3 3. Skyler 7ACKLES 1. Julian 2. Gran 3. Jame 4. Kyle 5. David 6. Mike Will C	hite/2005-08 Smith/2009-12 Howard/2014-16 FOR LOSS n Miller/2007-11 t Wiley/2000-03 t Wiley/2000-03 s "Dirty" Davis/1998-20 Kayden/1997-2000 d Upchurch/1998-00 Lorello/2002-05 Clarke/2010-13	103 102 72 <i>IFLS</i> 49 46 002 40 39 34 34 32 32
1. Pat Wi 2. Geno 3 3. Skyler 7ACKLES 1. Julia 2. Gran 3. Jame 4. Kyle 5. Davio 6. Mike Will (8. Delbo	hite/2005-08 Smith/2009-12 Howard/2014-16 FOR LOSS n Miller/2007-11 t Wiley/2000-03 s "Dirty" Davis/1998-20 Kayden/1997-2000 d Upchurch/1998-00 Lorello/2002-05 Clarke/2010-13 pert Fowler/1977-80	103 102 72 72 72 72 74 75 76 76 77 72 77 76 77 72 77 72 77 72 72 72 72 72 72 72 72
1. Pat Wi 2. Geno 3 3. Skyler 7ACKLES 1. Julia 2. Gran 3. Jame 4. Kyle 5. David 6. Mike Will (8. Delbo Adan	hite/2005-08 Smith/2009-12 Howard/2014-16 FOR LOSS n Miller/2007-11 t Wiley/2000-03 t Wiley/2000-03 s "Dirty" Davis/1998-20 Kayden/1997-2000 d Upchurch/1998-00 Lorello/2002-05 Clarke/2010-13	103 102 72 72 72 72 74 75 49 40 202 40 39 34 34 32 32 32 32 30 30

NHARTERRACK SACKS ATTEMPTS

		UNUNU
1.	Canute Curtis/1993-96	35
2.	Gary Stills/1996-98	26
З.	Bruce Irvin/2010-11	23
4.	Renaldo Turnbull/1986-89	19
5.	Darryl Talley/1979-82	18
6.	Delbert Fowler/1977-80	17
	Julian Miller/2007-11	17
8.	Henry Slay/1994-97	16
	Ken Landolt/1995-98	16
10.	John Thornton/1995-98	15
	Chris Parker/1985-88	15
12.	Noble Nwachukwu/2013-16	14.5

SACKS

13



12. 409

13.407

407 15. 401

16.396

17..390

18. 389

19. 388

20. 380 21.376

22. 372 23. 371

24.365

1. 2. 807

3. 4. 5. 676 674

6. 7. **8.** 655

365

778 694

654

650

641

9. 647 10. 643

11. 641

13.630

14. 627

15. 624 624

17. 623

18. 621

Pitt

Pitt

Kansas

Purdue

Maryland

Miami Oklahoma Cincinnati

Boston College

MOUNTAINEER TOP TOTAL OFFENSE

Washington & Lee

Youngstown State Connecticut

East Carolina

Rutgers

Alabama

Baylor

Okĺahoma Maryland Arizona State

Marshall

Syracuse

Kansas Bowling Green

Kansas

Rutgers

Pitt

Pitt

Pitt

Texas Tech

Clemson Oklahoma State

Youngstown State

WEST VIRGINIA TOP OFFENSIVE PERFORMANCES

MOUNTAINEER TOP RUSHING MARKS			
1.	569	Washington & Lee	November 10, 1923
2.	536	East Carolina	September 28, 2002
З.	517	Connecticut	November 24, 2007
4.	478	East Carolina	September 4, 2004
5.	457	Syracuse	October 14, 2006
6.	458	Oklahoma	November 17, 2012
7.	451	Pitt	November 24, 2005
8.	446	Syracuse	October 30, 1993
	446	Rutgers	November 3, 2001
	437	Pitt	November 16, 2006
	427	Cincinnati	October 17, 1987
	426	Kansas	November 21, 2015
	397	East Carolina	September 22, 2007
	394	Eastern Washington	September 9, 2006
	382	Georgia	January 2, 2006
16.	379	Washington & Lee	November 10, 1923
	379	East Carolina	November 7, 1992
	378	Pitt	September 29, 1990
19.	376	West Virginia Wesleyan	October 1, 1938
	376	Louisville	November 22, 2008
MOUNTAINEER TOP PASSING MARKS			

MOUNTAINEER IOP PASSING MARKS

1.	656	Baylor	September 29, 2012
2.	532	Arizona State	January 2, 2016
3.	511	Maryland	September 13, 2014
4.	469	UConn	October 8, 2011
5.	463	LSU	September 24, 2011
6.	452	Missouri	December 26, 1998
7.	448	James Madison	September 15, 2012
8.	431	Norfolk State	September 10, 2011
9.	416	Pitt	September 28, 1968
10.	410	Louisville	November 5, 2011

CHARTING WVU PLAYERS OF THE WEEK

Game	O-Champ	D-Champ	ST-Champ	O-Scout	D-Scout	Big 12
Missouri	D. Shorts	J. Arndt	M. Molina	A. Marenco	C. Behrndt	_
Youngstown State	S. Howard	K. Sharif	B. Kinney	W. Grier	A. Marenco	
vs. BYU	S. Gibson	M. Fleming	N. Meadows	B. Willis	O. Kamara	
Kansas State	J. Crawford	K. White	N. Kyeremeh	C. Parry	T. Lilly	
at Texas Tech	R. Shell III	S. Walters	M. Ferns	C. Watts	J. Pooler	S. Howard
TCU	T. Orlosky	N. Nwachukwu	S. Commodore	B. Watson	S. Mahone	
at Oklahoma State	None	None	None	None	None	
Kansas	E. Wellman	N. Nwachukwu	M. Gross	M. Pettaway	S. Campbell	J. Crawford
at Texas	K. McKoy	R. Douglas	B. Kinney	E. Drummond	Ja. Adams	
Oklahoma	None	None	None	None	None	J. Crawford
at Iowa State	A. Pankey	D. Howard	S. Commodore	S. Smothers	J. Campbell	M. Pettaway
Baylor						

WEST VIRGINIA BESTS

Rushing Yards	569 vs. Washington & Lee 1923
Passing Yards	
Total Yards	
Total First Downs	
Low Rushing Yards All.	30 vs. Florida 1981
Low Passing Yards All.	0 vs. Pitt 1981
Low Total Yards Allowed	114 vs. Maryland 1919
Fewest First Downs All.	0 vs. Maryland 1919
Longest TD run	
Longest Non-TD Run	
Longest TD Reception	
Longest Non-TD Recep	tion 84 vs. Miami 2003
Points (Game)	
Victory Margin	89 vs. Geneva 1951

WEST VIRGINIA BESTS - 2010 DECADE

Rushing Yards	458 vs. Oklahoma '12
Passing Yards	
Total Yards	
Total First Downs	
First Downs Rushing	19 vs. Cincinnati '10
First Downs Passing	
Low Rushing Yards All	10 vs. Maryland '10
Low Passing Yards All.	29 vs. Ga. Southern '14
Low Total Yards Allowed	
Fewest First Downs All.	
Fewest 1st Downs Rushing All.	0 vs, Kansas St. '14
Fewest 1st Downs Passing All	2 vs. KU'13,GSU '15
Longest TD run	
Longest Non-TD Run	
Longest TD Reception	
Longest Non-TD Reception	
Points (Game) 70 vs.	. Clemson '11, Baylor '12
Points (Half) 49 vs	. Clemson '11 (First Half)
Points (Qtr)35 v	s. Clemson '11 (Second)
Victory Margin	

West Virginia Bests - Holgorsen Era

November 27, 1998 December 1, 2012

January 4, 2012 November 10, 2012 October 15, 1994 September 2, 1995

September 10, 2016

September 17, 2011

October 24, 1998 September 20, 2014 November 12, 2011

November 9, 1996

September 29, 2012 November 17, 2012 September 13, 2014 January 2, 2016 November 10, 1923

September 1, 2012

October 30, 1993

October 15, 2016

December 1, 2012 October 1, 2011 October 2, 1965

November 16, 2006

November 21, 2015

November 3, 2001

September 10, 2016 November 24, 2007

November 27, 1999 September 4, 2004

October 5, 1996

August 31, 2014

Rushing Yards458 vs. Oklahoma '12	
Passing Yards	
Total Yards	
Total First Downs	
First Downs Rushing 18 vs. Kansas '15	
First Downs Passing 23 vs. LSU '11	
Low Rushing Allowed1 vs. Kansas State '14	
Low Passing Yards Allowed 29 vs. Ga. Southern '15	
Low Total Yards Allowed 122 vs. Towson '14	
Fewest 1st Downs Allowed7 vs. Towson '14	
Fewest 1st Downs Rushing All0 vs. Kansas St. '14	
Fewest 1st Downs Passing All2 vs.KU'13,GSU'15	
Longest TD run80 vs. Rutgers '11	
Longest Non-TD Run70 vs. Marshall '12	
Longest TD Reception	
Longest Non-TD Reception 75 vs. Okla. St. '12	
Points (Game) 70 vs. Clemson '11, Baylor '12	
Points (Half) 49 (First Half) vs. Clemson '11	
Points (Qtr)35 (Second) vs. Clemson '11	
Victory Margin54 vs. Towson '14	

2016 BIG 12 STANDINGS

	Big 12	Pct.	Overall	Pct.
Oklahoma	8-0	1.000	9-2	.818
Oklahoma State	7-1	.875	9-2	.818
West Virginia	6-2	.750	9-2	.818
Kansas State	5-3	.625	7-4	.636
TCU	4-4	.500	6-5	.545
Baylor	3-5	.375	6-5	.545
Texas	3-6	.333	5-7	.417
Texas Tech	3-6	.333	5-7	.417
Iowa State	2-7	.222	3-9	.250
Kansas	1-8	.111	2-10	.167





SPECIAL TEAMS/DEFENSIVE TOUCHDOWNS SINCE 2000

2016

Rasul Douglas 54 interception return vs. BYU

2015

Terrell Chestnut 32 interception return at Kansas Jared Barber 42 fumble return vs. Texas Shelton Gibson 100 kickoff return at Baylor

2014

KJ Dillon 35 interception return vs. Texas A&M Terrell Chestnut 35 fumble recovery vs. TCU Dravon Henry 52 interception return at Oklahoma State

Mario Alford 94 kickoff return vs. Kansas Mario Alford 100 kickoff return vs. Alabama

2013

Karl Joseph 38 fumble return vs. Iowa State Karl Joseph 0 fumble return at Baylor Darwin Cook 32 interception return at Baylor Ishmael Banks 58 interception return vs. Oklahoma State

2012

Tavon Austin 76 punt return vs. TCU Tavon Austin 100 kickoff return vs. Kansas State Doug Rigg 51 fumble return vs. Maryland Isaiah Bruce 43 fumble return vs. Marshall

2011

Darwin Cook 99 fumble return vs. Clemson Pat Miller 52 interception return at USF Tavon Austin 90 kickoff return at USF Julian Miller 0 fumble recovery at Cincinnati Terence Garvin 37 interception return at Maryland Tavon Austin 100 kickoff return vs. Marshall

2009

Sidney Glover 24 interception return at Rutgers Tavon Austin 98 kickoff return vs. UConn

2008

Mortty Ivy 29 interception return vs. Villanova

2007

Reed Williams 0 fumble recovery vs. UConn Eric Wicks 44 fumble return vs. Louisville Keilen Dykes 19 interception return vs. Syracuse

2006

Vaughn Rivers 50 punt return vs. Mississippi State Darius Reynaud 96 kickoff return vs. Maryland

2005

Jamille Addae 40 interception return vs. Pitt Thandi Smith 1 punt return vs. Rutgers Antonio Lewis 77 punt return vs. East Carolina Eric Wicks 31 interception return vs. Syracuse

2004

Mike Lorello 21 interception return vs. Connecticut Eric Wicks 34 interception return vs. Virginia Tech Adam Lehnortt 21 fumble return vs. James Madison

Adam Jones 76 punt return vs. East Carolina

2003

Lance Frazier 64 punt return vs. Temple Adam Jones 47 fumble return vs. Temple Adam Jones 49 interception return vs. Boston College Adam Jones 87 kickoff return vs. BC

Joe Hunter 0 punt return vs. UCF

2002

Arthur Harrison 0 fumble recovery vs. East Carolina

Angel Estrada 43 interception return vs. Rutgers

2001

Shawn Terry 100 kickoff return vs. Maryland Shawn Hackett 10 fumble return vs. Rutgers Shawn Hackett 50 interception return vs. Rutgers

2000

Grant Wiley 22 interception return vs. Boston College

Shawn Hackett 41 interception return vs. Boston College

Grant Wiley 15 interception return vs. Idaho Ben Meighan 36 fumble return vs. VT Shawn Terry 100 kickoff return vs. Syracuse Bryant 49 interception return vs. Rutgers Jason Davis 0 fumble return vs. East Carolina Shawn Terry 89 kickoff return vs. Pitt Lance Frazier 32 interception return vs. Pitt Shawn Terry 99 kickoff return vs. Ole Miss

ALREADY GRADUATED

✓ Ten Mountaineers on the 2016 team already have earned their bachelor's degree; Christian Brown (DL), DJ Carozza (DL), Maurice Fleming (CB), Jarrod Harper (S), Skyler Howard (QB), Tony Matteo (OL), Tyler Orlosky (OL), Khairi Sharif (S), Sylvester Townes (OL) and Sean Walters (LB)

4.0

MOST GRADUATES ON ROSTER

1.	virginia	15
2.	Pitt	13
3.	Georgia Southern	11
	Illinois	11
	Northwestern	11
	Temple	11
8.	West Virginia	10
	Iowa State	10
	Middle Tennessee State	10
10.	Alabama	9
	Kansas	9 9 9
	Michigan State	9
	-	

SCORING 20 OR MORE IN A QUARTER

- ✓ West Virginia scored 21 points in the second quarter against Kansas, marking the second time in 2016 in which WVU scored at least 20 points in a quarter.
- ✓ WVU has scored 20 or more points in a quarter 52 times since 2001 and has done it in two quarters of a game eight different times.

Game Kansas Texas Tech Kansas Maryland Texas A&M Iowa State Towson Baylor Georgia State Kansas TCU Baylor Baylor James Madison Marshall vs. Clemson Connecticut Bowling Green Norfolk State UNLV Auburn North Carolina Louisville UConn UConn UConn UConn Miss. State at Marshall at Marshall w. Michigan vs. Ga. Tech Cincinnati	Year 2016 2015 2015 2014 2014 2014 2013 2012 2012 2012 2012 2012 2012 2012 2012 2012 2012 2012 2012 2012 2012 2012 2014 2013 2015 2015 2015 2015 2015 2015 2015 2015 2015 2015 2015 2015 2015 2015 2015 2015 2015 2015 2015 2015 2015 2015 2015 2015 2015 2015 2012 2012 2012 2012 2012 2012 2012 2012 2012 2012 2012 2012 2012 2012 2012 2012 2012 2012 2012 2012 2012 2012 2012 2012 2012 2012 2012 2012 2012 2012 2012 2012 2012 2012 2012 2012 2012 2012 2017 2017 2017 2017 2017 2017 2017 2017 2017 2017 2017 2017 2017 2017 2017 2017 2017 2017 2017 2017 2017 2017 2017 2017 2017 2017 2017 2017 2017 2017 2017 2017 2017 2017 2017 2017 2017 2017 2017 2017 2017 2017 2008 2008 2007 2007 2007 2007 2007 2007 2007 2007 2007 2006 2006 2006 2006 2006 2006 2006 2006 2006 2006 2006 2006 2006 2006 2006 2006 2006 2006 2006 2006 2006 2006 2006 2006 2006 2006 2006 2006 2006 2006 2006 2006 2006 2006 2006 2006 2006 2006 2006 2006 2006 2006 2006 2006 2006 2006 2006 2006 2006 2006 2006 2006 2006 2006 2006 2006 2006 2006 2006 2006 2006 2006 2007 2007 2007 2007 2007 2007 2007 2007 2007 2007 2007 2007 2007 2007 2007 2007 2007 2007 2007 2007 2007 2007 2007 2007 2007 2007 2007 2007 2007 2007 2007 2007 2007 2007 2007 2007 2007 2007 2007 2007 2007 2007 2007 2007 2007 2007 2007 2007 2007 2007 2007 2007 2007 2007 2007 2007 2007 2007 2007 2007 2007 2007 2007 2007 2007 2007 2007 2007 2007 2007 2007 2007 2007 2007 2007 2007 2007 2007 2007 2007 2007 2007 2007 2007 2007 2007 2007 2007 2007 2007 2007 2007 2007 2007 2007 2007 2007 2007 2007 2007 2007 2007 2007 2007 2007 2007 2007 2007 2007 2007 2007 2007 2007 2007 2007 2007 2007 2007 2007 2007 2007 2007 2007 2007 2007 2007 2007 2007 2007 2007 2007 2007 2007 2007 2007 2007 2007	Points 21 21 28 20 20 21 21 21 21 21 21 21 21 21 21	Quarter 2nd 4th 1st 1st 2nd 2nd 2nd 3rd 2nd 3rd 2nd 3rd 2nd 3rd 3rd 3rd 3rd 3rd 3rd 3rd 3rd 3rd 3r
Connecticut	2011	23	3rd
Bowling Green	2011	21	2nd
UNLV	2010	21	1st
Auburn	2009	21	1st
Louisville	2008	21	3rd
UConn	2008	21	3rd
UConn	2007	21	3rd
Miss. State	2007	28	1st
at Marshall	2007	21	4th
W. Michigan	2007	21	3rd
Cincinnati	2006	21	3rd
Syracuse	2006	21	3rd
at Miss. State Maryland vs. Georgia Pitt UConn	2006 2006 2005 2005 2005	21 21 21 21 21 21	4th 1st 1st 4th 2nd
at Maryland	2005	24	4th
James Madison	2004	21	2nd
East Carolina	2004	28	2nd
Temple	2003	21	1st
at East Carolina at East Carolina at Temple UT-Chattanooga UT-Chattanooga	2003 2003 2002 2002 2002	20 21 21 21 21 21	2nd 3rd 1st 2nd 4th
Rutgers	2001	28	1st
Rutgers	2001	31	2nd
Kent State	2001	21	3rd

MOUNTAINEER 250-YARD PASSING GAMES



SkylerHOWARD

A/C/Yds Name 45/51/656 Geno Smith 28/51/532 Skyler Howard Clint Trickett 37/49/511 38/65/463 Geno Smith 27/45/450 Geno Smith 34/50/429 Marc Bulger 27/37/416 Mike Sherwood 34/39/411 Geno Smith 31/44/410 Geno Smith 26/37/409 Marc Bulger 23/24/407 Geno Smith 32/43/407 Geno Smith 16/39/396 Chad Johnston 22/35/390 Chad Johnston 20/33/389 Skyler Howard 36/49/388 Geno Smith 32/43/380 Marc Bulger Clint Trickett 25/41/376 29/43/372 Geno Smith Geno Smith 20/34/371 29/45/365 **Clint Trickett** 36/54/364 Geno Smith 34/48/360 Oliver Luck 16/25/359 Skyler Howard 25/41/359 Ford Childress 21/37/356 **Clint Trickett** 24/36/354 Marc Bulger Chad Johnston 18/31/354 23/28/352 Geno Smith 25/40/353 Marc Bulger 35/40/348 Clint Trickett 26/43/348 Marc Bulger 20/45/346 Skyler Howard 32/48/346 Marc Bulger 21/37/341 Bernie Galiffa 30/43/338 Geno Smith

Opponent Bavlor Arizona State Maryland LSU Connecticut Missouri Pitt James Madison Louisville Pitt Kansas Clemson Pitt Purdue Youngstown State Marvland Miami Oklahoma Cincinnati Norfolk State Alabama Oklahoma State Syracuse Georgia Southern Georgia State Iowa State Navy Boston College Rutgers Georgia Tech Towson Pitt Texas A&M Miami

Penn State

Maryland

Date 9/29/2012 1/2/2016 9/13/2014 9/24/2011 10/8/2011 12/26/98 9/28/68 9/15/2012 11/5/2011 11/27/98 12/1/2012 1/4/2012 10/15/94 9/2/95 9/10/2016 9/17/2011 10/24/98 9/20/2014 11/12/2011 9/10/2011 8/30/2014 11/10/2012 11/21/81 9/5/2015 9/14/2013 11/30/2012 10/3/98 10/5/96 12/4/2010 12/29/97 9/6/2014 11/28/97 12/29/2014 10/30/99 10/28/72

9/22/2012

19/37/250

A/C/Yds 24/41/338 24/31/334 16/21/334 31/40/332 32/26/332 30/20/331 12/21/330 32/36/323 23/35/322 17/37/321 20/35/320 18/28/320 21/31/318 15/21/318 32/45/316 20/25/314 18/37/314 20/28/312 24/50/309 21/34/309 23/41/308 20/33/306 20/35/302 28/44/301 24/41/298 13/19/298 15/21/297 15/18/296 21/33/294 20/25/293 28/45/293 17/25/291 12/20/290 27/34/286 21/40/285 19/37/285 19/42/281 17/31/281 16/30/280 31/52/279 17/28/279 30/56/278 17/28/274 18/29/273 14/25/271 15/19/270 21/35/269 12/20/269 25/35/268 19/29/268 25/41/267 11/18/267 29/16/266 17/27/265 21/26/263 16/27/260 32/54/260 16/32/259 13/28/257 15/31/257 14/20/257 21/32/257 17/35/256 27/43/254 19/30/254 23/35/253 21/36/253 13/31/252 12/23/250

Geno Smith Jarrett Brown Chad Johnston Skyler Howard Pat White Marc Bulger Skyler Howard Geno Smith **Clint Trickett** Jeff Hostetler Geno Smith Allen McCune **Skyler Howard** Brad Lewis Geno Smith Oliver Luck Bernie Galiffa Marc Bulger Clint Trickett Dan Kendra Darren Studstill Mike Sherwood **Clint Trickett Clint Trickett Skyler Howard** Bernie Galiffa Major Harris Allen McCune Skyler Howard Marc Bulger Dan Kendra Chad Johnston Brad Lewis Brad Lewis Skyler Howard Jeff Hostetler Skyler Howard Bernie Galiffa Kevin White Brad Lewis Jeff Hostetler Geno Smith Darren Studstill Jeff Hostetler **Rasheed Marshall** Jake Kelchner **Skyler Howard** Oliver Luck Geno Smith Geno Smith **Clint Trickett** Bernie Galiffa Marc Bulger Oliver Luck Skyler Howard **Skyler Howard** Geno Smith Paul Millard Scott McBrien Marc Bulger Marc Bulger Oliver Luck Dan Kendra **Clint Trickett Richard Longfellow** Skyler Howard Marc Bulger Scott McBrien Major Harris Jeff Hostetler

Name

Opponent Syracuse East Carolina Rutgers BYU North Carolina Pitt Iowa State Marshall Baylor Oklahoma Oklahoma Pitt **Texas Tech** Mississippi Marshall Temple Pitt **Boston College** Oklahoma State Villanova Miami, Fla East Carolina Kansas Texas Tech **Kansas State** Virginia Boston College William & Mary Maryland Maryland Syracuse Missouri East Carolina Kent State Iowa State Marvland Kansas State Syracuse TCU Maryland Rutgers Texas Tech Temple Penn State Svracuse Maryland Texas Colorado State Texas Maryland TCU Svracuse Temple Virginia Tech Liberty Kansas TCU Texas Pitt Syracuse Temple East Carolina **Boston College** Texas Tech Boston U. Missouri Tulsa Notre Dame Pitt Penn State

Date 10/21/2011 9/12/2009 11/4/95 9/24/2016 12/27/2008 11/27/99 11/26/2016 9/1/2012 10/18/2014 9/11/82 11/17/2012 10/2/65 10/15/2016 12/28/2000 9/10/2010 11/8/80 11/4/72 11/21/98 9/28/2013 10/29/77 10/31/92 11/7/70 10/4/2014 10/11/2014 10/1/2016 9/23/72 10/22/88 9/25/65 9/26/2015 9/19/98 11/25/75 10/1/94 11/18/2000 9/22/2001 11/29/2014 9/18/82 12/5/2015 11/20/71 12/31/84 9/29/2001 11/12/83 10/13/2012 11/13/93 10/22/83 11/22/2003 9/13/93 11/12/2016 9/13/80 10/6/2012 9/18/2010 11/2/2013 11/18/72 10/23/99 10/17/81 9/12/2015 11/5/2016 11/3/2012 11/9/2013 11/24/2000 11/7/98 10/10/98 10/31/81 10/16/76 10/19/2013 10/11/58 9/3/2016 9/26/98 10/21/2000 9/30/89 10/23/82

MOUNTAINEER 100-YARD RECEIVERS

MUUNIAINEEK
Name
Stedman Bailey
Stedman Bailey Kevin White
Mario Alford
Tavon Austin Chris Henry
Pat Greene
Stedman Bailey
Rahsaan Vanterpool
David Saunders Calvin Phillips
Oscar Patrick
Shawn Foreman
Tavon Austin Zach Abraham
Tavon Austin
Antonio Brown
Stedman Bailey David Saunders
Chris Henry
Kevin White
Stedman Bailey Mike Baker
Shelton Gibson
Shawn Foreman
Shelton Gibson Stedman Bailey
Antonio Brown
Shawn Foreman
Khori Ivy Shawn Foreman
Rahsaan Vanterpool
Willie Drewrey
Gary Mullen
Danny Buggs Lovett Purnell
David Saunders
Shelton Gibson Rich Hollins
Rich Hollins
Reggie Rembert
Shelton Gibson Kevin White
Shelton Gibson
Khori Ivy
Cedric Thomas Darrell Miller
Danny Buggs
Jerry Porter
Bob Dunlevy Milt Clegg
Jim Braxton
Terry Fairbanks
Mario Alford Rahsaan Vanterpool
James Jett
Darius Reynaud
Lovett Purnell Reggie Rembert
Kevin White
Kevin White
Kevin White Chris Henry
Marshall Mills
Daikiel Shorts Mario Alford
Ivan McCartney
Shelton Gibson
Kevin White Stedman Bailey
Steve Slaton
David Saunders
David Saunders Ed Hill
Cedric Thomas
Kevin White
Greg Dykes Jordan Thompson
Tavon Austin
Shawn Foreman
Mike Baker Danny Buggs
Bill Marker
Jay Kearney
Cedric Thomas Nate Stephens
Jerry Porter
Kevin White
Tavon Austin

TAKU	KELI
Yards/C	
303/ 225/	/13 /14
215/	13
215 215/	
209	/6
205/ 205/	
205	/9
191 190	
190/	10
189/ 187/	
180 179/	/6
179/	
178 178/	
176	/4
173/ 173/	
172	/8
171 164	
161	/3
159/ 156	
158	/9
155 153/	
152	/9
152 152	
151 149	
149	/8
148 148	
148	/8
145 144	
143	/9
143 142	
142 141	
140	/6
139 139	
139	/8
138 138	
136 135	
135	/5
134 134	
134	/5
132/ 132	/8
132	/6
132 132	/7
131 131/	/8 /11
131	/6
130 130	
130	/7
130 130	
130 130	
130	/7
129 128	
127	/5
126 126	
126	/8
126 126	/5
125 125	/3
125	/5
124 123/	
123/	

Team/Year Baylor/2012 Oklahoma State/2012 Maryland/2014 Iowa State/2013 Baylor/2012 Syracuse/2003 Pitt/1997 Oklahoma/2012 Pitt/1994 Boston College/1996 Cal-Fullerton/1988 Penn State/1968 Missouri/1998 LSU/2011 Pitt/1994 Maryland/2012 East Carolina/2000 Connecticut/2011 Rutgers/1996 Rutgers/2003 Oklahoma/2014 James Madison/2012 Rutgers/1993 Youngstown State/2016 Rutgers/1996 Iowa State/2016 Kansas/2012 Ole Miss/2000 Miami/1998 Temple/2000 Boston College/1997 Boston College/1996 TCU/1984 Virginia/1984 Illinois/1973 Purdue/1995 Rutgers/1995 Iowa State/2015 Virginia Tech/1981 Maryland/1981 Pitt/1989 BYU/2016 Alabama/2014 Arizona State/2016 Miami/1999 Temple/1980 Virginia/1981 William & Mary/1972 Pitt/1999 William & Mary/1965 Syracuse/1964 East Carolina/1970 Boston U./1958 Oklahoma State/2014 Temple/1995 Cincinnati/1990 Marshall/2007 Rutgers/1995 Ball State/1989 Texas/2014 Baylor/2014 Kansas/2014 Boston College/2003 Virginia/1972 Missouri/2016 Maryland/2014 Connecticut/2011 Georgia Southern/2015 Baylor/2013 Syracuse/2011 Pitt/2006 North Carolina/1996 Purdue/1995 Miami/1992 Villanova/1977 Texas A&M/2014 South Carolina/1989 Kansas State/2015 Cincinnati/2011 East Carolina/1997 Maryland/1993 Penn State/1972 Penn State/1953 Missouri/1993 Colorado State/1980 William & Mary/1971 Georgia Tech/1997 Texas Tech/2014 Clemson/2012

Name
Chris Henry
Zach Abraham
Tavon Austin
Jovon Durante
Stedman Bailey
Tavon Austin
Ross Herron
Chris Henry
Shelton Gibson
Stedman Bailey
Chris Henry
Bob Dunlevy
Travis Garvin
Phil Braxton
Ka'Raun White
Antonio Brown
Stedman Bailey
Jock Sanders
Shawn Foreman
Rahsaan Vanterpool
Steve Lewis
Danny Buggs
Danny Buggs Tom Yeater J.D. Woods
J.D. WOOds
Calvin Phillips
Tavon Austin
Stedman Bailey
Khori Ivy
David Saunders
John Talley
Oscar Patrick
Oscar Patrick
Stedman Bailey
Steve Lewis
Rahsaan Vanterpool
Ed Hill
Danny Buggs Oscar Patrick
Oscar Patrick
Tavon Austin
Darius Reynaud
David Saunders
Shown Eoromon
Shawn Foreman
Rahsaan Vanterpool
Scott MacDonald
Jordan Thompson Devon Brown
Devon Brown
Jay Kearney
Rich Hollins
Oscar Patrick
Oscar Patrick
Phil Braxton
Phil Braxton
Antonio Brown
Zach Abraham
Tavon Austin
Miquelle Henderson
Jay Kearney
Jay Kearney
Harvey Smith
Harvey Smith Charles Becca
Miguelle Henderson
Miquelle Henderson Anthony Becht
Antinony Bech
David Saunders
Randy Swinson
Stedman Bailey
Stedman Bailey
Jay Kearney
Reggie Rembert
Daikiel Shorts
Shelton Gibson
John Talley
Shelton Gibson
Danny Buggs
Tavon Austin
James Jett
Tavon Austin
Mario Alford
Kevin White
Ivan McCartney
David Saunders
James Jett
Tavon Austin Rich Hollins
Tavon Austin Rich Hollins Steve Lewis
Tavon Austin Rich Hollins Steve Lewis Richard Rader
Tavon Austin Rich Hollins Steve Lewis Richard Rader Daikiel Shorts
Tavon Austin Rich Hollins Steve Lewis Richard Rader Daikiel Shorts
Tavon Austin Rich Hollins Steve Lewis Richard Rader

Yards/Catches
123/5 122/3 122/11
121/3 121/8 121/6
121/7 119/4
118/6 118/8 118/8
118/4 117/3 117/3
116/4 116/8 115/8
115/12 115/5
115/10 115/5 115/5
115/3 114/13 114/4
113/11 113/8 113/6
113/7 113/4 113/7
113/5 112/4
112/7 111/3 111/4
111/4 111/7 111/4
110/5 110/6 110/12
110/8 110/5 109/6
109/4 109/5
109/4 109/5 109/5
108/2 108/4 108/10
107/7 106/7 106/5
106/4 106/5
106/4 106/3 105/8
105/5 105/8 105/7
104/9 104/6 104/3
104/5 104/7 104/3
104/7 102/4
103/8 102/10 102/5
102/10 101/7 101/10
101/8 101/5 101/3
101/11 101/3 101/5
101/3 100/3 100/5
100/4



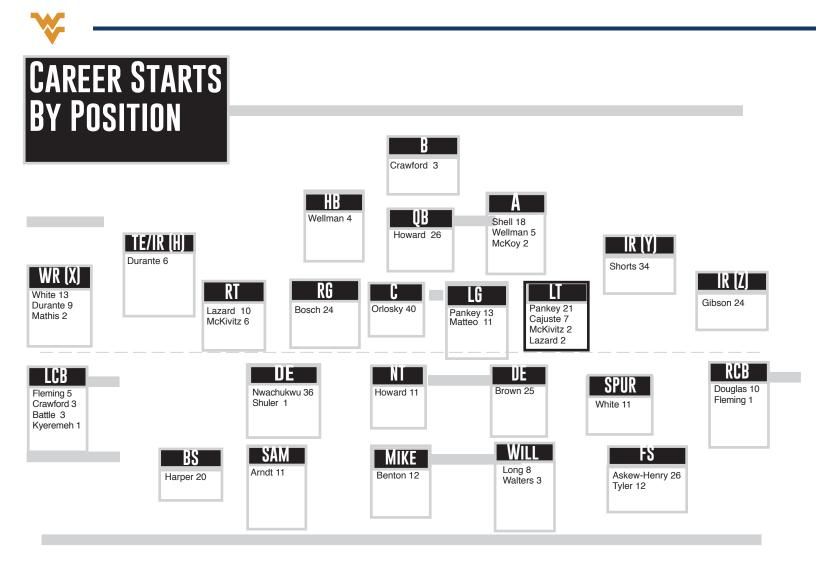
Team/Year

UCF/2003 Temple/1994

Syracuse/2012

Maryland/2011 Georgia Southern/2015

Syracuse/2012
Rutgers/2010 Western Reserve/1950
Rutgers/2004
Maryland/2015
Louisville/2011
Boston College/2004
Syracuse/1965
Virginia Tech/2003
Pitt/2000
Arizona State/2016
Kent State/2001
LSU/2011 Auburn/2009
Pitt/1998
Ball State/1994
California/1978
Pitt/1972
Oregon State/1962
Baylor/2012
Penn State/1988
James Madison/2012
Maryland/2011
Pitt/1998
Syracuse/1996
Syracuse/1987
Virginia Tech/1968 Penn State/1967
Bowling Green/2011
Colorado State/1978
Louisiana Tech/1994
Temple/1993
Boston College/1973
Villanova/1968
Kansas/2012
East Carolina/2006
Syracuse/1998
Georgia Tech/1997 Purdue/1996
N.C. State/1975
Texas Tech/2014
Texas Tech/2014 Norfolk State/2011
Penn State/1992
Maryland/1983
Richmond/1968
Villanova/1967 Pitt/2002
Virginia/2002
Maryland/2001
South Carolina/1994
Maryland/2010
Wisconsin/2002
Rutgers/1993
Boston College/1993 Syracuse/1985
Temple/1948
Cincinnati/2002
Boston College/1999
East Carolina/1996
Penn State/1977
Marshall/2012
Cincinnati/2011
Maryland/1993
Syracuse/1989
Kansas/2016
Kansas/2016 Kansas State/2016
Kansas/2016
Kansas/2016 Kansas State/2016 Syracuse/1986 Kansas/2016 Temple/1974
Kansas/2016 Kansas State/2016 Syracuse/1986 Kansas/2016 Temple/1974 Texas/2012
Kansas/2016 Kansas State/2016 Syracuse/1986 Kansas/2016 Temple/1974 Texas/2012 Maryland/1990
Kansas/2016 Kansas State/2016 Syracuse/1986 Kansas/2016 Temple/1974 Texas/2012 Maryland/1990 Pitt/2011
Kansas/2016 Kansas State/2016 Syracuse/1986 Kansas/2016 Temple/1974 Texas/2012 Maryland/1990 Pitt/2011 Oklahoma/2014
Kansas/2016 Kansas State/2016 Syracuse/1986 Kansas/2016 Temple/1974 Texas/2012 Maryland/1990 Pitt/2011
Kansas/2016 Kansas State/2016 Syracuse/1986 Kansas/2016 Temple/1974 Texas/2012 Maryland/1990 Pitt/2011 Oklahoma/2014 Towson/2014 Maryland/2011 Temple/1998
Kansas/2016 Kansas State/2016 Syracuse/1986 Kansas/2016 Temple/1974 Texas/2012 Maryland/1990 Pitt/2011 Oklahoma/2014 Towson/2014 Maryland/2011 Temple/1998 Louisiana Tech/1992
Kansas/2016 Kansas State/2016 Syracuse/1986 Temple/1974 Texas/2012 Maryland/1990 Pitt/2011 Oklahoma/2014 Towson/2014 Maryland/2011 Temple/1998 Louisiana Tech/1992 TCU/2012
Kansas/2016 Kansas State/2016 Syracuse/1986 Kansas/2016 Temple/1974 Texas/2012 Maryland/1990 Pitt/2011 Oklahoma/2014 Maryland/2011 Temple/1998 Louisiana Tech/1992 TCU/2012 Oklahoma/1982
Kansas/2016 Kansas State/2016 Syracuse/1986 Kansas/2016 Temple/1974 Texas/2012 Maryland/1990 Pitt/2011 Oklahoma/2014 Towson/2014 Maryland/2011 Temple/1998 Louisiana Tech/1992 TCU/2012 Oklahoma/1982 Boston College/1976
Kansas/2016 Kansas State/2016 Syracuse/1986 Temple/1974 Texas/2012 Maryland/1990 Pitt/2011 Oklahoma/2014 Towson/2014 Maryland/2011 Temple/1998 Louisiana Tech/1992 TCU/2012 Oklahoma/1982 Boston College/1976 Pitt/1965
Kansas/2016 Kansas State/2016 Syracuse/1986 Kansas/2016 Temple/1974 Texas/2012 Maryland/1990 Pitt/2011 Oklahoma/2014 Towson/2014 Maryland/2011 Temple/1998 Louisiana Tech/1992 TCU/2012 Oklahoma/1982 Boston College/1976
Kansas/2016 Kansas State/2016 Syracuse/1986 Kansas/2016 Temple/1974 Texas/2012 Maryland/1990 Pitt/2011 Oklahoma/2014 Towson/2014 Maryland/2011 Temple/1998 Louisiana Tech/1992 TCU/2012 Oklahoma/1982 Boston College/1976 Pitt/1965 Texas Tech/2016
Kansas/2016 Kansas State/2016 Syracuse/1986 Kansas/2016 Temple/1974 Texas/2012 Maryland/1990 Pitt/2011 Oklahoma/2014 Maryland/2011 Temple/1998 Louisiana Tech/1992 TCU/2012 Oklahoma/1982 Boston College/1976 Pitt/1965 Texas Tech/2016 Florida State/1982



2016 OFFENSE GAME-BY-GAME STARTERS

Game	WR (X)	TE/IR (H)	IR (Y)	WR (Z)	LT	LG	С	RG	RT	HB	RB	QB
Missouri	Gibson		Shorts	White	Cajuste	Matteo	Orlosky	Bosch	Lazard	Crawford	Shell	Howard
Youngstown State	Gibson	Durante	Shorts	White	McKivitz	Matteo	Orlosky	Bosch	Lazard		Shell	Howard
BYU	Gibson	Durante	Shorts	White	Pankey	Matteo	Orlosky	Bosch	Lazard		Shell	Howard
Kansas State	Gibson	Durante	Shorts	White	Pankey	Matteo	Orlosky	Bosch	Lazard		Shell	Howard
at Texas Tech	Gibson	Durante	Shorts	White	Pankey	Matteo	Orlosky	Bosch	McKivitz		Shell	Howard
TCU	Gibson		Shorts	White	Pankey	Matteo	Orlosky	Bosch	McKivitz	Wellman	Shell	Howard
at Oklahoma State	Gibson	Durante	Shorts	White	Pankey	Matteo	Orlosky	Bosch	McKivitz		Shell	Howard
Kansas	Gibson		Shorts	White	Pankey	Matteo	Orlosky	Bosch	McKivitz	Wellman	Crawford	Howard
at Texas	Gibson	Durante	Shorts	White	Pankey	Matteo	Orlosky	Bosch	McKivitz		McKoy	Howard
Oklahoma	Gibson		Shorts	White	Lazard	Pankey	Orlosky	Bosch	McKivitz	Wellman	McKoy	Howard
at Iowa State	Gibson		Shorts	White	Larzard	Pankey	Orlosky	Bosch	McKivitz	Wellman	Crawford	Howard
Bavlor												

2016 DEFENSE GAME-BY-GAME STARTERS

Game	DE	NG	DE	SAM	MIKE	WILL	BCB	SPUR	FS	BS	BCB
Missouri	Brown	Howard	Nwachukwu	Arndt	Benton	Walters	Crawford	White	Tyler	Harper	Fleming
Youngstown State	Brown	Howard	Nwachukwu	Arndt	Benton	Walters	Crawford	White	Tyler	Harper	Douglas
BYU	Brown	Howard	Nwachukwu	Arndt	Benton	Walters	Crawford	White	Tyler	Harper	Douglas
Kansas State	Brown	Howard	Nwachukwu	Arndt	Benton	Long	Fleming	White	Tyler	Harper	Douglas
at Texas Tech	Brown	Howard	Nwachukwu	Arndt	Benton	Long	Battle	White	Tyler	Harper	Douglas
TCU	Brown	Howard	Nwachukwu	Arndt	Benton	Long	Battle	White	Tyler	Harper	Douglas
at Oklahoma State	Brown	Howard	Nwachukwu	Arndt	Benton	Long	Battle	White	Tyler	Harper	Douglas
Kansas	Brown	Howard	Nwachukwu	Arndt	Benton	Long	Fleming	White	Tyler	Harper	Douglas
<u>at Texas</u>	Brown	Howard	Shuler	Arndt	Benton	Long	Fleming	White	Tyler	Harper	Douglas
Oklahoma	Brown	Howard	Nwachukwku	Arndt	Benton	Long	Fleming	White	Tyler	Harper	Douglas
at Iowa State	Brown	Howard	Nwachukwku	Arndt	Benton	Long	Fleming	White	Tyler	Harper	Douglas
Baylor						-					



WEST VIRGINIA DEPTH CHART

CAREER GAMES PLA	YED/S	START	S		
	GP/GS	2016	2015	2014	2013
*Christian Brown, r-Sr., DL	51/25	11/11	13/13	12/1	4/0
Jarrod Harper, r-Sr. S	49/20	11/11	13/9	13/0	12/0
Daikiel Shorts, Sr., WR	49/34	11/11	13/10	13/4	12/9
Tyler Orlosky, r-Sr., OL	48/40	11/11	13/13	13/13	11/3
Justin Arndt, r-Sr., LB	46/11	11/11	13/0	13/0	9/0
Noble Nwachukwu, r-Sr., DL	45/36	10/10	13/13	13/13	9/0
Jeremy Tyler, Sr., S	44/12	11/11	12/0	13/0	8/1
Adam Pankey, r-Sr., OL	43/34	10/9	12/12	13/13	8/0
*Nana Kyeremeh, r-Sr., CB	41/1	11/0	13`/0	4/0	0/0
Sean Walters, r-Sr., LB	41/3	11/3	12/0	6/0	12/0
Al-Rasheed Benton, r-Jr., LB	37/12	11/11	13/1	13/0	
Devonte Mathis, r-Sr., WR Shelton Gibson, r-Jr., WR	37/2 36/24	11/0 11/11	10/2 13/13	8/0 12/0	8/0
Darrien Howard, Sr., DL	36/11	11/11	13/0	8/0	4/0
Elijah Wellman, r-Jr., RB/FB	36/9	11/4	13/5	12/0	
Marvin Gross, r-Jr., LB	35/0	11/0	13/0	0/0	11/0
Rushel Shell, r-Sr., RB	33/18	8/7	13/3	12/8	
Xavier Preston, Jr., LB	31/0	9/0	13/0	9/0	
Skyler Howard, Sr., QB	28/26	11/11	13/13	4/2	
Tony Matteo, r-Sr., OL	28/11	11/9	12/1	5/1	
Dravon Askew-Henry, Jr., S	26/26	0/0	13/13	13/13	
Jon Lewis, r-Jr., DL	25/0	11/0	6/0	8/0	
Kyle Bosch, r-Jr., OL	24/24	11/11	13/13		
Gary Jennings, So., WR	24/0	11/0	13/0		
Marcell Lazard, r-Jr., OL	24/12	10/6	12/6	2/0	
Jovon Durante, So., WR	23/15	11/6	12/9		
Khairi Shariff, r-Sr., CB	23/0	10/0	13/0		
Rasul Douglas, Sr., CB	22/10	11/10	11/0		
Grant Lingafelter, r-Jr., OL	22/0	8/0	9/0	5/0	
Ka'Raun White, r-Jr., WR	20/13	11/11	9/2		
William Crest, Jr., r-So., QB	19/0	7/0	11/0	1/0	
Hodari Christian, r-Jr., LB	17/0	8/0	7/0	2/0	
Shane Commodore, r-Jr., S	16/0	11/0	5/0		
Mike Molina, r-Jr., K	16/0	11/0	3/0	2/0	
Nick Meadows, r-Jr., LS Justin Crawford, Jr., RB	14/0 11/3	11/0 11/3	2/0	1/0 	
Michael Ferns, r-So., TE/FB	11/0	11/0			
Maurice Fleming, r-Sr., CB	11/6	11/6			
Billy Kinney, r-So., P	11/0	11/0			
David Long, r-Fr., LB	11/8	11/8			
Colton McKivitz, r-Fr., OL	11/8	11/8			
Kennedy McKoy, Fr., RB	11/2	11/2			
Adam Shuler, r-Fr., DL	11/1	11/1			
Kyzir White, Jr., S	11/11	11/11			
Reese Donahue, Fr., DL	10/0	10/0			
Toyous Avery, r-So., S	9/0	9/0			
Elijah Battle, Jr., CB	9/3	9/3			
Yodny Cajuste, r-So., OL	8/7	1/1	7/6		
Rob Dowdy, r-Fr., TE/OL	8/0	8/0			
Marcus Simms, Fr., WR	8/0	8/0			
Trevon Wesco, r-So., TE/FB	8/0	8/0			
Antonio Crawford, r-Sr., CB	7/3	7/3			
Sylvester Townes, r-Sr., OL	6/0	3/0	3/0		
Mike Daniels, Jr., CB	5/0	5/0			
Adam Hensley, Fr., LB	5/0	5/0			
Deamonte Lindsay, r-Fr., S	5/0	5/0			
Alec Shriner, r-Fr., DL	5/0	5/0			
Jaleel Fields, r-So., DL	4/0	0/0	4/0		
Jordan Adams, r-Fr., CB	3/0	3/0			
Ricky Rogers, r-So., WR	3/0	2/0	1/0		
Chris Chugunov, r-Fr., QB	3/0	3/0			
Kevin Williams, r-Fr., CB	2/0	2/0			
Martell Pettaway, Fr., RB	1/0	1/0			
Zach Sandwisch, Fr., LB Steve Smothers, Fr., WR	1/0 1/0	1/0 1/0			
Stone Wolfley, r-Fr., TE/FB	1/0	1/0			
Stone Womey, I-II., IL/FD	1/0	1/0			

OFFENSE								
Position	No.	Name	Ht.	Wt.	CI.	GP	GS	Hometown
WR (X)	1	Shelton Gibson	5-11	195	r-Jr.	36	24	Cleveland, Ohio
. ,	12	Gary Jennings	6-1	207	So.	24	0	Stafford, Va.
LT	77	Marcell Lazard	6-5	306	r-Jr.	24	12	Bloomfield, N.J.
LG	74 57	Sylvester Townes Adam Pankey	6-6 6-5	310 316	r-Sr. r-Sr.	6 43	0 34	Memphis, Tenn. Hamilton, Ohio
LG	70	Tony Matteo	6-4	294	r-Sr.	28	11	Clinton, Ohio
С	65	Tyler Orlosky	6-4	296	r-Sr.	48	40	Cleveland, Ohio
	79	Matt Jones	6-3	316	r-Fr.	1	0	Hubbard, Ohio
RG	*62	Kyle Bosch	6-5	310	r-Jr.	30	27	St. Charles, III.
RT	56 53	Grant Lingafelter Colton McKivitz	6-6 6-7	306 295	r-Jr. r-Fr.	22 11	0 8	Chagrin Falls, Ohio Jacobsburg, Ohio
	71	Rob Dowdy	6-4	290	r-Fr.	8	0	Westerville, Ohio
IR (Y)	6	Daikiel Shorts Jr.	6-1	204	Sr.	49	34	Clayton, N.J
	5	Jovon Durante	6-0	165	So.	23	15	Miami, Fla.
WR (Z)	2 82	Ka'Raun White	6-1 6-1	198 220	r-Jr. r-Sr.	20 37	13 2	Macungie, Pa.
QB	82 3	Devonte Mathis Skyler Howard	6-0	220	Sr.	37 28	26	Miami, Fla. Fort Worth, Texas
45	11	Chris Chugunov	6-1	203	r-Fr.	3	0	Skillman, N.J.
FB	28	Elijah Wellman	6-1	235	r-Jr.	36	9	Huntington, W.Va.
	47	Michael Ferns	6-2	245	r-So.	11	0	St. Clairsville, Ohio
RB	7 25	Rushel Shell III	5-10	220 190	r-Sr.	33 11	18 3	Hopewell, Pa.
	25 4	Justin Crawford Kennedy McKoy	6-1 6-0	201	Jr. Fr.	11	3	Columbus, Ga. Lexington, N.C.
	•	. connous morely	50	201			~	
DEFENSE								
Position	No.	Name	Ht.	Wt.	CI.	GP	GS	Hometown
DE	97	Noble Nwachukwu	6-2	275	r-Sr.	45	36	Wylie, Texas
NT	88 49	Adam Shuler II Darrien Howard	6-4 6-1	270 297	r-Fr. Sr.	11 36	1 11	Longwood, Fla. Dayton, Ohio
N I	49 67	Alec Shriner	6-4	286	r-Fr.	5	0	Oviedo, Fla.
DE	95	Christian Brown	6-2	298	r-Sr.	51	25	Fort Myers, Fla.
	92	Jon Lewis	6-3	265	r-Jr.	25	0	Morgantown, W.Va.
SAM	30	Justin Arndt	5-11	215	r-Sr.	46	11	Martinsburg, W.Va.
MIKE	5 3	Xavier Preston Al-Rasheed Benton	6-2 6-1	240 235	Jr. r-Jr.	31 37	0 12	Stuart, Fla. Newark, N.J.
WINE	3 44	Hodari Christian	6-0	235	r-Jr.	17	0	McKeesport, Pa.
WILL	11	David Long	5-11	225	r-Fr.	11	8	Cincinnati, Ohio
	27	Sean Walters	6-2	228	r-Sr.	41	3	Hollywood, Fla.
FCB	24	Maurice Fleming	5-11	203	r-Sr.	11	6	Chicago, III.
	19 1	Elijah Battle Antonio Crawford	5-11 5-10	189 185	Jr. r-Sr.	9 7	3 3	Linden, N.J. Miami, Fla.
FS	2	Jeremy Tyler	5-10	210	Sr.	44	12	Lithonia, Ga.
	16	Toyous Avery	5-10	200	r-So.	9	0	Covington, Ga.
SPUR	8	Kyzir White	6-3	212	Jr.	11	11	Macungie, Pa.
50	18	Marvin Gross Jr.	6-3	208	r-Jr.	35	0	Baltimore, Md.
BS	22 7	Jarrod Harper Khairi Sharif	6-0 5-8	210 184	r-Sr. r-Sr.	49 23	20 0	Frostburg, Md. Houston, Texas
BCB	13	Rasul Douglas	6-2	208	r-Sr.	22	10	East Orange, N.J.
	14	Nana Kyeremeh	5-10	191	r-Sr.	41	1	Worthington, Ohio
SPECIAL	TEAM	S						
Position	No.	Name	Ht.	Wt.	CI.	GP	GS	Hometown
к	48	Mike Molina	5-8	180	r-Jr.	16	0	Hurricane, W.Va.
Р	80 15	Jonn Young Billy Kinney	6-0 6-4	202	Fr. r-So.	0	0	Advance, N.C.
r	15 80	Jonn Young	6-4 6-0	207 202	r-So. Fr.	11 0	0 0	Morgantown, W.Va. Advance, N.C.
LS	52	Nick Meadows	5-11	238	r-Jr.	14	Ő	Princeton, W.Va.
	43	R.C. Brunstetter	6-3	230	r-So.	0	0	Mocksville, N.C.
н	15	Billy Kinney	6-4	207	r-So.	11	0	Morgantown, W.Va.
ко	80 48	Jonn Young Mike Molina	6-0 5-8	202 180	Fr.	0 16	0 0	Advance, N.C. Hurricane, W.Va.
NU	48 15	Billy Kinney	5-8 6-4	207	r-Jr. r-So.	10	0	Morgantown, W.Va.
PR	12	Gary Jennings	6-2	207	So.	24	õ	Stafford, Va.
KR	1	Shelton Gibson	5-11	195	r-Jr.	36	0	Cleveland, Ohio
	12	Gary Jennings	6-2	207	So.	24	0	Stafford, Va.
	_							

* - Bosch's Games Played/Started include Michigan numbers (6/3)

* - includes 2012 totals for Nana Kyeremeh (13/1)

* - Includes 2012 totals for Christian Brown (11/0)

RECORD UNDER HOLGORSEN

overall45-30 playing at home26-13 playing on the road15-13 playing at a neutral site......4-4 vs. ranked opponents6-15 in bowl games.....2-2 in overtime1-4 more than 7 days to prepare16-9 in August.....1-1 in September17-4 in October 11-11 in November12-11 in December2-3 in January......2-0 outrushed by opponent.....14-21 when passing for 600 yards......1-0 outpassed by opponent14-15 when allowing 250 yards passing......18-17 when allowing 300+ yards passing......10-10 when having 700+ total offense......1-1 when having 800+ total offense.....1-0 same total offense as opponent1-0 less total offense than opponent......7-18 when allowing 400+ total offense20-21 when allowing 500+ total offense6-11 committing fewer turnovers21-7 committing more turnovers14-20 opponent scores first14-21 leading after the 1st quarter27-8 trailing after the 1st quarter.....11-21 trailing at halftime8-21 tied at halftime2-3 leading after the 3rd quarter36-5 scoring 11-20 points45-27 scoring 31-40 points38-10 scoring 41-plus points......21-3 opponent scores 0-10 points45-30 opponent scores 21-30 points20-29 opponent scores 31-40 points10-28 opponent scores 41-plus points3-14 individual 100-yard rusher23-8 opponent 100-yard rusher16-13 opponent less than 100-yards rushing 11-3 individual 2 100-yard receivers......11-2 individual 3 100-yard receivers......2-0 opponent 100-yard receiver......16-18 individual 300-yard passer......23-11 individual 400-yard passer......6-2

West Virginia Head Coach Dana Holgorsen - Sixth Year



COACHING HIGHLIGHTS West Virginia

- ✓ Has had 14 players earn All-America honors
 ✓ Has had at least one Top 15 draft pick in four
- Has had at least one Top 15 draft pick in four of the past five years, only coach to accomplish this feat Has had four NFL Top 15 draft picks during the past five years, tying for No. 2 nationally
- 1
 - 1
 - `
 - Has had four NE Top stratt picks during the past five years, fying for NO.2 inductionally Has had none NFL draft picks in first three rounds in the past five years, most in Big 12 Has had four wide receivers drafted since 2013, tied nationally for most during that time Since becoming offensive coordinator at Texas Tech in 2005, his offenses have averaged an outstanding 37.4 points
 - per game over that 11-year period His passing offenses and total offensive output have ranked in the Top 10 nationally all but three years during the 11 year span since he became offensive coordinator at Texas Tech in 2005

 - His former pupils have earned 10 national awards and also has had 10 earn finalist honors
 - Had eight guarterbacks pass for 4,000 or more yards and throw for 30 or more touchdowns in a season
 - Had 14 receivers finish with 1,000 or more yards in a season, including 10 finish with 90 or more receptions and 12 1 finish with double figure TD receptions in a season
 - His 45 wins puts him in fourth place on the all-time WVU coaching wins list and needs 13 more to tie Art Lewis for third place
 - Only coach in West Virginia history to have coached a team with at least 450 rushing yards in a game (Oklahoma, 2012) and at least 450 yards passing in a game (five times)
 - Has six wins over Top 25 opponents in his six-year tenure at WVU

2016

- ✓ Has led the Mountaineers to a 9-2 record in the 2016 season
- ✓ Currently posted six Big 12 Conference wins, most Big 12 wins as a member of the league

- Guided WVU to bowl eligibility for the third straight year and five of the past six years
 WVU has been ranked for nine weeks; currently No. 14 in the AP Poll and No. 13 in the Coaches Poll
 Named to Bobby Dodd, George Munger and Paul "Bear" Bryant National Coach of the Year Award Midseason Watch Lists

2015

- Finished the season with an 8-5 overall record and a 4-5 mark in the Big 12 Conference, tying for fifth
- The eight wins were the most in a season since becoming a member of the Big 12 Conference Led the Mountaineers to a 43-42 victory in the Motel 6 Cactus Bowl, his fourth bowl appearance in five years
- Tied or broke 19 individual or team, school and Cactus Bowl records and produced 11 NCAA Top 10 Bowl Rankings Seventeen players had their degrees in hand when the Cactus bowl was played, ranking among the Top 10 nationally in number of graduates playing in a bowl game
- Seven All-Big 12 Academic Team selections
- Twenty-Nine players were named to the Big 12 Commissioner's Honor Roll for the fall semester
- Twenty-Six players were named to the Big 12 Commissioner's Honor Roll for the spring semester
- Two All-American selections, Nick Kwiatkoski and Karl Joseph, named to three teams
- WVU had nine players named to the coaches' All-Big 12 team selections, including three on the first team
- Led Mountaineers to a Top 25 national ranking for the fourth year, reaching as high as No. 21 in the Coaches' Poll
- Wendell Smallwood became Holgorsen's second WVU running back and fourth overall to hit the 1,000-yard rushing plateau (1,519)
- WVU's offense was No. 17 nationally in rushing offense, No. 18 in first down offense and No. 23 in total offense WVU's defense was ranked No. 2 nationally in interceptions, No. 5 in turnovers gained, tied for No. 8 in number of
- defensive three-and-outs, No. 11 in opponents third-down defense and No. 15 in turnover margin WVU's special teams were ranked No. 11 in kickoff returns, No. 22 in net punting and punt return defense

<u>2014</u>

- Finished with a 7-6 overall record and a 5-4 record in Big 12 play, tying for fourth place, WVU's highest league finish in the Big 12

- Led the Mountaineers to a Liberty Bowl berth, his third bowl appearance in four seasons at WVU Four Mountaineers earned 28 All-America honors. WVU had four players named to the coaches' All-Big 12 teams and five players selected to the AP team
- Kevin White was a finalist for the Fred Biletnikoff Award and a semifinalist for the Maxwell Award.
- White was No. 6 nationally in receptions per game, receiving yards, No. 8 in receiving yards per game and No. 19 in receiving touchdowns.



West Virginia Head Coach Dana Holgorsen - Sixth Year

Year	School	Position	Record
2016	West Virginia	Head Coach	9-2
2015	West Virginia	Head Coach	8-5
		Cactus Bowl Champions	
2014	West Virginia	Head Coach	7-6
		Liberty Bowl	
2013	West Virginia	Head Coach	4-8
2012	West Virginia	Head Coach	7-6
		Pinstripe Bowl	
2011	West Virginia	Head Coach	10-3
		Big East Champions	
		Orange Bowl Champions	
2010	Oklahoma State	Offensive Coordinator/Quarterbacks	11-2
		Alamo Bowl Champions	
2009	Houston	Offensive Coordinator/Quarterbacks	10-4
		Armed Forces Bowl	
2008	Houston	Offensive Coordinator/Quarterbacks	8-5
		Armed Forces Bowl Champions	
2007	Texas Tech	Co-Offensive Coordinator/Inside Receivers	9-4
		Gator Bowl Champions	
2006	Texas Tech	Co-Offensive Coordinator/Inside Receivers	8-5
		Insight.com Bowl Champions	
2005	Texas Tech	Co-Offensive Coordinator/Inside Receivers	9-3
		Cotton Bowl	
2004	Texas Tech	Inside Receivers	8-4
		Holiday Bowl Champions	
2003	Texas Tech	Inside Receivers	8-5
		Houston Bowl Champions	
2002	Texas Tech	Inside Receivers	9-5
0004		Tangerine Bowl Champions	
2001	Texas Tech	Inside Receivers	7-5
0000	Tours Tools	Alamo Bowl	7.0
2000	Texas Tech	Inside Receivers	7-6
4000		Galleryfurniture.com Bowl	
1999	Wingate	Quarterbacks/Wide Receivers	3-8
1998	Mississippi College	Quarterbacks/Wide Receivers /Special Teams	4-6
<u>1997</u>	Mississippi College	Quarterbacks/Wide Receivers /Special Teams	8-2
1000	Mississing' Orling	American Southwest Conference Champions	
1996	Mississippi College	Quarterbacks/Wide Receivers /Special Teams	4-8
1995	Valdosta State	Quarterbacks/Wide Receivers /Special Teams	6-5
<u>1994</u>	Valdosta State	Quarterbacks/Wide Receivers /Special Teams	11-2
1000		NCAA II National Quarterfinalist	
<u>1993</u>	Valdosta State	Quarterbacks/Wide Receivers /Special Teams	8-3
Hoigors	en totals - at west virginia	- 45-30 Overall - 45-30 (Sixth Season)	

✓ White was the third Mountaineer to finish with more than 100 receptions in a season and the eighth to have 1,000 or more receiving yards.

✓ White's 109 receptions were third most in the nation and his 1,44yards were sixth most

✓ White's hose receivers have had seven straight 100-yard receiving performances since 2000, Michael Crabtree, Justin Blackmon and Kevin White, all three coached by Holgorsen.

Kickoff returner Mario Alford was No. 8 nationally in kickoff return yards per game.

- ✓ Josh Lambert was a finalist for the Lou Groza Award, college football's top kicker
- ✓ Lambert finished No. 1 nationally in field goals per game and No. 8 in scoring

Lambert set the NCAA record for most field goals made of 40 yards or more in a season (16) and tied the mark for games with the most multiple field goals (10).

Lambert's 30 field goals made in the season tied the school record for most made in a season and was the most made in the nation.

✓ Clint Trickett was a semifinalist for the Davey O'Brien Award

✓ Trickett was No. 6 in the nation in completions per game, No. 10 in passing yards per game, No. 11 in completion percentage, No. 21 in total offense, No. 22 in passing yards, No. 33 in passing efficiency and No. 54 in passing touchdowns.

- ✓ Trickett was the third Mountaineer to finish with more than 3,000 yards passing in a season
- ✓ Austin was the recipient of the Jet Award, the nation's top returner
- \checkmark Shaq Riddick was named the Big 12 Conference Defensive Newcomer of the Year
- \checkmark Defeated No. 4 Baylor for his sixth win over a Top 25 and first over a Top 10 team
- \checkmark WVU was ranked in the Top 25 for three weeks, including as high as No. 20

<u>2013</u>

- ✓ Defeated No. 11 Oklahoma State for his fifth win over a Top 25 team at WVU
- ✓ Had six players earn All-Big 12 Conference honors, including Charles Sims who was a first-team selection
- ✓ Sims also was named the Big 12 Conference Newcomer of the Year

✓ Sims and Will Clarke were drafted in the third round of the NFL Draft, giving him six players drafted in the Top three rounds

HOLGORSEN'S OFFENSIVE OUTPUT

✓ Since 2005, Dana Holgorsen has been the mastermind behind some of the nation's most prolific offenses. Starting as the offensive coordinator at Texas Tech, then Houston and Oklahoma State, and now as the head coach at West Virginia, his offensive units are known for their ability to move the ball, pile up yardage and score a plethora of points.

a plethora of points.	i yaluaye al	
4,000-Yard Passers		
Graham Harrell/Texas Tech	2007	5,706
Case Keenum/Houston	2009	5,671
Case Keenum/Houston	2008	5,020
Graham Harrell/Texas Tech	2006	4,555
Geno Smith/West Virginia	2011	4,385
Brandon Weeden/Oklahoma State	2010	4,277
Cody Hodges/Texas Tech	2005	4,238
Geno Smith/West Virginia	2012	4,205
30+ Passing Touchdowns		
Graham Harrell/Texas Tech	2007	48
Case Keenum/Houston	2009	44
Case Keenum/Houston	2008	44
Geno Smith/West Virginia	2012	42
Graham Harrell/Texas Tech	2006	38
Brandon Weeden/Oklahoma State	2010	34
Geno Smith/West Virginia	2011	31
Cody Hodges/Texas Tech	2005	31
1,000-Yard Rushers		
Kendall Hunter/Oklahoma State	2010	1,548
Wendell Smallwood/West Virginia	2015	1,519
Bryce Beall/Houston	2008	1,247
Charles Sims/West Virginia	2013	1,095
· · · · · · · · · · · · · · · · · ·		.,
1,000-Yard Receivers		
Michael Crabtree/Texas Tech	2007	1,962
Justin Blackmon/Oklahoma State	2010	1,782
Stedman Bailey/West Virginia	2012	1,622
Kevin White, West Virginia	2014	1,447
Joe Filani/Texas Tech	2006	1,300
Tavon Austin/West Virginia	2012	1,289
Stedman Bailey/West Virginia Danny Amendola/Texas Tech	2011 2007	1,279 1,245
James Cleveland/Houston	2007	1,245
Tavon Austin/West Virginia	2009	1,186
Joe Filani/Texas Tech	2005	1,048
Tyron Carrier/Houston	2009	1,029
Tyron Carrier/Houston	2008	1,026
Patrick Edwards/Houston	2009	1,021
90+ Receptions		
Michael Crabtree/Texas Tech	2007	134
Tavon Austin, West Virginia	2012	114
Stedman Bailey/West Virginia	2012	114
Justin Blackmon/Oklahoma State Kevin White/West Virginia	2010 2014	111 109
Danny Amendola/Texas Tech	2014	109
James Cleveland/Houston	2009	103
		104
Lavon Austin/West Virginia	2011	101
Tavon Austin/West Virginia	2011 2009	101 91
Tavon Austin/West Virginia Tyron Carrier/Houston Joe Filani/Texas Tech	2011 2009 2006	101 91 91
Tyron Carrier/Houston Joe Filani/Texas Tech	2009	91
Tyron Carrier/Houston Joe Filani/Texas Tech Double-Digit Receiving Touchdowns	2009 2006	91 91
Tyron Carrier/Houston Joe Filani/Texas Tech Double-Digit Receiving Touchdowns Stedman Bailey/West Virginia	2009 2006 2012	91 91 25
Tyron Carrier/Houston Joe Filani/Texas Tech Double-Digit Receiving Touchdowns Stedman Bailey/West Virginia Michael Crabtree/Texas Tech	2009 2006 2012 2007	91 91 25 22
Tyron Carrier/Houston Joe Filani/Texas Tech Double-Digit Receiving Touchdowns Stedman Bailey/West Virginia Michael Crabtree/Texas Tech Justin Blackmon/Oklahoma State	2009 2006 2012 2007 2010	91 91 25 22 20
Tyron Carrier/Houston Joe Filani/Texas Tech Double-Digit Receiving Touchdowns Stedman Bailey/West Virginia Michael Crabtree/Texas Tech Justin Blackmon/Oklahoma State James Cleveland/Houston	2009 2006 2012 2007 2010 2009	91 91 25 22 20 14
Tyron Carrier/Houston Joe Filani/Texas Tech Double-Digit Receiving Touchdowns Stedman Bailey/West Virginia Michael Crabtree/Texas Tech Justin Blackmon/Oklahoma State James Cleveland/Houston Joe Filani/Texas Tech	2009 2006 2012 2007 2010 2009 2006	91 91 25 22 20 14 13
Tyron Carrier/Houston Joe Filani/Texas Tech Double-Digit Receiving Touchdowns Stedman Bailey/West Virginia Michael Crabtree/Texas Tech Justin Blackmon/Oklahoma State James Cleveland/Houston Joe Filani/Texas Tech Tavon Austin/West Virginia	2009 2006 2012 2007 2010 2009 2006 2012	91 91 25 22 20 14 13 12
Tyron Carrier/Houston Joe Filani/Texas Tech Double-Digit Receiving Touchdowns Stedman Bailey/West Virginia Michael Crabtree/Texas Tech Justin Blackmon/Oklahoma State James Cleveland/Houston Joe Filani/Texas Tech Tavon Austin/West Virginia Stedman Bailey/West Virginia	2009 2006 2012 2007 2010 2009 2006	91 91 25 22 20 14 13
Tyron Carrier/Houston Joe Filani/Texas Tech Double-Digit Receiving Touchdowns Stedman Bailey/West Virginia Michael Crabtree/Texas Tech Justin Blackmon/Oklahoma State James Cleveland/Houston Joe Filani/Texas Tech Tavon Austin/West Virginia	2009 2006 2012 2007 2010 2009 2006 2012 2011 2014	91 91 25 22 20 14 13 12 12 12
Tyron Carrier/Houston Joe Filani/Texas Tech Double-Digit Receiving Touchdowns Stedman Bailey/West Virginia Michael Crabtree/Texas Tech Justin Blackmon/Oklahoma State James Cleveland/Houston Joe Filani/Texas Tech Tavon Austin/West Virginia Stedman Bailey/West Virginia Mario Alford/West Virginia	2009 2006 2012 2007 2010 2009 2006 2012 2011	91 91 25 22 20 14 13 12 12
Tyron Carrier/Houston Joe Filani/Texas Tech Double-Digit Receiving Touchdowns Stedman Bailey/West Virginia Michael Crabtree/Texas Tech Justin Blackmon/Oklahoma State James Cleveland/Houston Joe Filani/Texas Tech Tavon Austin/West Virginia Stedman Bailey/West Virginia Mario Alford/West Virginia Mark Hafner/Houston	2009 2006 2012 2007 2010 2009 2006 2012 2011 2014 2009	91 91 25 22 20 14 13 12 12 11 11
Tyron Carrier/Houston Joe Filani/Texas Tech Double-Digit Receiving Touchdowns Stedman Bailey/West Virginia Michael Crabtree/Texas Tech Justin Blackmon/Oklahoma State James Cleveland/Houston Joe Filani/Texas Tech Tavon Austin/West Virginia Stedman Bailey/West Virginia Mark Hafner/Houston Robert Johnson/Texas Tech	2009 2006 2012 2007 2010 2009 2006 2012 2011 2014 2009 2006	91 91 25 22 20 14 13 12 12 11 11
Tyron Carrier/Houston Joe Filani/Texas Tech Double-Digit Receiving Touchdowns Stedman Bailey/West Virginia Michael Crabtree/Texas Tech Justin Blackmon/Oklahoma State James Cleveland/Houston Joe Filani/Texas Tech Tavon Austin/West Virginia Stedman Bailey/West Virginia Mark Hafrer/Houston Robert Johnson/Texas Tech Kevin White/West Virginia Jarrett Hicks/Texas Tech	2009 2006 2012 2007 2010 2009 2006 2012 2011 2014 2009 2006 2014	91 91 25 22 20 14 13 12 12 12 11 11 11 11
Tyron Carrier/Houston Joe Filani/Texas Tech Double-Digit Receiving Touchdowns Stedman Bailey/West Virginia Michael Crabtree/Texas Tech Justin Blackmon/Oklahoma State James Cleveland/Houston Joe Filani/Texas Tech Tavon Austin/West Virginia Stedman Bailey/West Virginia Mark Hafner/Houston Robert Johnson/Texas Tech Kevin White/West Virginia Jarrett Hicks/Texas Tech Double-Digit Rushing Touchdowns	2009 2006 2012 2007 2010 2009 2006 2012 2011 2014 2009 2006 2014 2005	91 91 25 20 20 14 13 12 11 11 11 11 10 10
Tyron Carrier/Houston Joe Filani/Texas Tech Double-Digit Receiving Touchdowns Stedman Bailey/West Virginia Michael Crabtree/Texas Tech Justin Blackmon/Oklahoma State James Cleveland/Houston Joe Filani/Texas Tech Tavon Austin/West Virginia Stedman Bailey/West Virginia Mario Alford/West Virginia Mark Hafner/Houston Robert Johnson/Texas Tech Kevin White/West Virginia Jarrett Hicks/Texas Tech	2009 2006 2012 2007 2010 2009 2006 2012 2011 2014 2009 2006 2014 2009 2005	91 91 25 20 14 12 12 12 11 11 11 11 10 10
Tyron Carrier/Houston Joe Filani/Texas Tech Double-Digit Receiving Touchdowns Stedman Bailey/West Virginia Michael Crabtree/Texas Tech Justin Blackmon/Oklahoma State James Cleveland/Houston Joe Filani/Texas Tech Tavon Austin/West Virginia Mario Alford/West Virginia Mark Hafner/Houston Robert Johnson/Texas Tech Kevin White/West Virginia Jarrett Hicks/Texas Tech Double-Digit Rushing Touchdowns Taureen Henderson/Texas Tech Kendall Hunter/Oklahoma State	2009 2006 2012 2007 2010 2009 2006 2012 2011 2014 2009 2006 2014 2005 2005 2010	91 91 25 20 14 13 12 12 11 11 11 10 10 10
Tyron Carrier/Houston Joe Filani/Texas Tech Double-Digit Receiving Touchdowns Stedman Bailey/West Virginia Michael Crabtree/Texas Tech Justin Blackmon/Oklahoma State James Cleveland/Houston Joe Filani/Texas Tech Tavon Austin/West Virginia Stedman Bailey/West Virginia Mark Hafner/Houston Robert Johnson/Texas Tech Kevin White/West Virginia Jarrett Hicks/Texas Tech Double-Digit Rushing Touchdowns Taureen Henderson/Texas Tech Kendall Hunter/Oklahoma State Bryce Beall/Houston	2009 2006 2012 2007 2010 2009 2006 2012 2011 2014 2009 2006 2014 2005 2005 2010 2008	91 91 25 22 20 14 13 12 12 11 11 11 10 10 10
Tyron Carrier/Houston Joe Filani/Texas Tech Double-Digit Receiving Touchdowns Stedman Bailey/West Virginia Michael Crabtree/Texas Tech Justin Blackmon/Oklahoma State James Cleveland/Houston Joe Filani/Texas Tech Tavon Austin/West Virginia Stedman Bailey/West Virginia Mario Alford/West Virginia Mark Hafner/Houston Robert Johnson/Texas Tech Kevin White/West Virginia Jarrett Hicks/Texas Tech Double-Digit Rushing Touchdowns Taureen Henderson/Texas Tech Kendall Hunter/Oklahoma State Bryce Beall/Houston Shawne Alston/West Virginia	2009 2006 2012 2007 2010 2009 2006 2012 2011 2014 2009 2006 2014 2005 2005 2010	91 91 25 20 14 13 12 12 11 11 11 10 10 10
Tyron Carrier/Houston Joe Filani/Texas Tech Double-Digit Receiving Touchdowns Stedman Bailey/West Virginia Michael Crabtree/Texas Tech Justin Blackmon/Oklahoma State James Cleveland/Houston Joe Filani/Texas Tech Tavon Austin/West Virginia Stedman Bailey/West Virginia Mark Hafner/Houston Robert Johnson/Texas Tech Kevin White/West Virginia Jarrett Hicks/Texas Tech Double-Digit Rushing Touchdowns Taureen Henderson/Texas Tech Kendall Hunter/Oklahoma State Bryce Beall/Houston	2009 2006 2012 2007 2010 2009 2006 2012 2011 2014 2009 2006 2014 2009 2006 2014 2005 2010 2005	91 91 25 20 14 12 12 12 12 11 11 11 11 10 10 10 17 16 13 12
Tyron Carrier/Houston Joe Filani/Texas Tech Double-Digit Receiving Touchdowns Stedman Bailey/West Virginia Michael Crabtree/Texas Tech Justin Blackmon/Oklahoma State James Cleveland/Houston Joe Filani/Texas Tech Tavon Austin/West Virginia Stedman Bailey/West Virginia Mario Alford/West Virginia Mario Alford/West Virginia Mark Hafner/Houston Robert Johnson/Texas Tech Kevin White/West Virginia Jarrett Hicks/Texas Tech Double-Digit Rushing Touchdowns Taureen Henderson/Texas Tech Kendall Hunter/Oklahoma State Bryce Beall/Houston Shawne Alston/West Virginia Charles Sims/West Virginia	2009 2006 2012 2007 2010 2009 2006 2012 2011 2014 2009 2006 2014 2005 2010 2005 2010 2008 2011 2013	91 91 25 20 14 13 12 12 11 11 11 11 10 10 10 17 16 13 12 11
Tyron Carrier/Houston Joe Filani/Texas Tech Double-Digit Receiving Touchdowns Stedman Bailey/West Virginia Michael Crabtree/Texas Tech Justin Blackmon/Oklahoma State James Cleveland/Houston Joe Filani/Texas Tech Tavon Austin/West Virginia Mario Alford/West Virginia Mark Hafner/Houston Robert Johnson/Texas Tech Kevin White/West Virginia Jarrett Hicks/Texas Tech Kendall Hunter/Oklahoma State Bryce Beall/Houston Shawne Alston/West Virginia Charles Sims/West Virginia Shannon Woods/Texas Tech	2009 2006 2012 2007 2010 2009 2006 2012 2011 2014 2009 2006 2014 2005 2010 2005 2010 2008 2011 2013 2006	91 91 255 220 14 13 12 12 11 11 11 11 10 10 10 17 16 13 12 11 10
Tyron Carrier/Houston Joe Filani/Texas Tech Double-Digit Receiving Touchdowns Stedman Bailey/West Virginia Michael Crabtree/Texas Tech Justin Blackmon/Oklahoma State James Cleveland/Houston Joe Filani/Texas Tech Tavon Austin/West Virginia Stedman Bailey/West Virginia Mario Alford/West Virginia Mark Hafner/Houston Robert Johnson/Texas Tech Kevin White/West Virginia Jarrett Hicks/Texas Tech Kevin White/West Virginia Jarrett Hicks/Texas Tech Kendall Hunter/Oklahoma State Bryce Beall/Houston Shawne Alston/West Virginia Shannon Woods/Texas Tech 1,800-Yard All-Purpose Yards Tavon Austin/West Virginia	2009 2006 2012 2007 2010 2009 2006 2012 2011 2014 2009 2006 2014 2005 2005 2010 2008 2011 2008 2011 2013 2006	91 91 25 22 20 14 13 12 12 11 11 11 10 10 17 16 13 12 11 10 2,910
Tyron Carrier/Houston Joe Filani/Texas Tech Double-Digit Receiving Touchdowns Stedman Bailey/West Virginia Michael Crabtree/Texas Tech Justin Blackmon/Oklahoma State James Cleveland/Houston Joe Filani/Texas Tech Tavon Austin/West Virginia Mario Alford/West Virginia Mario Alford/West Virginia Mark Hafner/Houston Robert Johnson/Texas Tech Kevin White/West Virginia Jarrett Hicks/Texas Tech Souble-Digit Rushing Touchdowns Taureen Henderson/Texas Tech Kendall Hunter/Oklahoma State Bryce Beall/Houston Shawne Alston/West Virginia Shannon Woods/Texas Tech 1,800-Yard All-Purpose Yards Tavon Austin/West Virginia Tavon Austin/West Virginia	2009 2006 2012 2007 2010 2009 2006 2012 2011 2014 2009 2006 2014 2005 2005 2005 2010 2008 2011 2013 2006 2011 2012 2012	91 91 25 25 20 14 13 12 12 12 12 11 11 11 11 10 10 2,910 2,574
Tyron Carrier/Houston Joe Filani/Texas Tech Double-Digit Receiving Touchdowns Stedman Bailey/West Virginia Michael Crabtree/Texas Tech Justin Blackmon/Oklahoma State James Cleveland/Houston Joe Filani/Texas Tech Tavon Austin/West Virginia Mario Alford/West Virginia Mark Hafner/Houston Robert Johnson/Texas Tech Kevin White/West Virginia Jarrett Hicks/Texas Tech Mouble-Digit Rushing Touchdowns Taureen Henderson/Texas Tech Kendall Hunter/Oklahoma State Bryce Beall/Houston Shawne Alston/West Virginia Shannon Woods/Texas Tech 1,800-Yard All-Purpose Yards Tavon Austin/West Virginia Tavon Austin/West Virginia Tavon Austin/West Virginia	2009 2006 2012 2007 2010 2009 2006 2012 2011 2014 2009 2006 2014 2009 2006 2014 2005 2010 2008 2011 2013 2006 2011 2013 2006	91 91 252 20 14 13 12 12 11 11 11 11 10 10 10 2,910 2,574 2,213
Tyron Carrier/Houston Joe Filani/Texas Tech Double-Digit Receiving Touchdowns Stedman Bailey/West Virginia Michael Crabtree/Texas Tech Justin Blackmon/Oklahoma State James Cleveland/Houston Joe Filani/Texas Tech Tavon Austin/West Virginia Mario Alford/West Virginia Mark Hafner/Houston Robert Johnson/Texas Tech Kevin White/West Virginia Jarrett Hicks/Texas Tech Starreen Henderson/Texas Tech Kendall Hunter/Oklahoma State Bryce Beall/Houston Shawne Alston/West Virginia Shannon Woods/Texas Tech 1,800-Yard All-Purpose Yards Tavon Austin/West Virginia Tavon Cartirer/Houston Michael Crabtree/Texas Tech	2009 2006 2012 2007 2010 2009 2006 2012 2011 2014 2009 2006 2014 2005 2010 2005 2010 2008 2011 2013 2006 2011 2013 2006 2012 2007 2007 2007 2009 2007 2009 2007 2009 2006 2012 2012 2010 2009 2006 2012 2010 2009 2006 2012 2010 2009 2006 2012 2010 2009 2006 2012 2010 2009 2006 2012 2010 2009 2006 2012 2011 2011 2011 2011 2011 2011	91 91 25 22 20 14 13 12 12 11 11 11 11 10 10 17 16 13 12 11 10 2,910 2,910 2,910 2,913
Tyron Carrier/Houston Joe Filani/Texas Tech Double-Digit Receiving Touchdowns Stedman Bailey/West Virginia Michael Crabtree/Texas Tech Justin Blackmon/Oklahoma State James Cleveland/Houston Joe Filani/Texas Tech Tavon Austin/West Virginia Stedman Bailey/West Virginia Mario Alford/West Virginia Mario Alford/West Virginia Mark Hafner/Houston Robert Johnson/Texas Tech Kevin White/West Virginia Jarrett Hicks/Texas Tech Stedman Beiley/West Streph Taureen Henderson/Texas Tech Kendall Hunter/Oklahoma State Bryce Beall/Houston Shawne Alston/West Virginia Shannon Woods/Texas Tech 1,800-Yard All-Purpose Yards Tavon Austin/West Virginia Tavon Austin/West Virginia Tyrone Carrier/Houston Michael Crabtree/Texas Tech Justin Blackmon/Oklahoma State	2009 2006 2012 2007 2010 2009 2006 2012 2011 2014 2009 2006 2014 2005 2005 2010 2008 2011 2013 2006 2011 2013 2006 2011 2012 2011 2007 2010	91 91 25 22 20 14 13 12 12 12 12 11 11 11 11 10 10 2,574 2,213 1,976 1,866
Tyron Carrier/Houston Joe Filani/Texas Tech Double-Digit Receiving Touchdowns Stedman Bailey/West Virginia Michael Crabtree/Texas Tech Justin Blackmon/Oklahoma State James Cleveland/Houston Joe Filani/Texas Tech Tavon Austin/West Virginia Mario Alford/West Virginia Mark Hafner/Houston Robert Johnson/Texas Tech Kevin White/West Virginia Jarrett Hicks/Texas Tech Starreen Henderson/Texas Tech Kendall Hunter/Oklahoma State Bryce Beall/Houston Shawne Alston/West Virginia Shannon Woods/Texas Tech 1,800-Yard All-Purpose Yards Tavon Austin/West Virginia Tavon Cartirer/Houston Michael Crabtree/Texas Tech	2009 2006 2012 2007 2010 2009 2006 2012 2011 2014 2009 2006 2014 2005 2010 2005 2010 2008 2011 2013 2006 2011 2013 2006 2012 2007 2007 2007 2009 2007 2009 2007 2009 2006 2012 2012 2010 2009 2006 2012 2010 2009 2006 2012 2010 2009 2006 2012 2010 2009 2006 2012 2010 2009 2006 2012 2010 2009 2006 2012 2011 2011 2011 2011 2011 2011	91 91 25 22 20 14 13 12 12 11 11 11 11 10 10 17 16 13 12 11 10 2,910 2,910 2,910 2,913

#HailWV

@WVUFootball



Offensive Output Under Holgorsen (Continued)

Team Rankings

Total Offense - No. 10 Third-Down Conversions - No. 19 Passing Efficiency - No. 22 Rushing Offense - No. 23 Passing Yards Per Completion - No. 23 Passing Offense - No. 25 Completion Percentage - No. 31

2015 (West Virginia) Turnover Margin - No. 15 Rushing Offense - No. 17 First Down Offense - No. 18 Passing Yards Per Completion - No. 20 Total Offense - No. 23 Scoring Offense - No. 35

2014 (West Virginia) Passing Offense - No. 9 First Down Offense - No. 11 Total Offense - No. 12 Completion Percentage - No. 23

2012 (West Virginia) Passing Efficiency – No. 5 Scoring Offense - No. 9 Passing Offense – No. 10 Total Offense – No. 10 First Down Offense – No. 14

2011 (West Virginia) Passing Offense – No. 6 Red Zone Offense – No. 11 Scoring Offense – No. 13 Total Offense – No. 15 Passing Efficiency – No. 19 First Down Offense – No. 27

2010 (Oklahoma State)

Red Zone Offense – No. 1 Passing Offense – No. 2 Total Offense – No. 3 Scoring Offense - No. 3 First Down Offense – No. 4 Tackles for Loss Allowed – No. 6 Sacks Allowed – No. 7 Passing Efficiency – No. 12

2009 (Houston) Passing Offense – No. 1 Total Offense – No. 1 Scoring Offense – No. 1 First Down Offense – No. 1 Tackles for Loss Allowed – No. 2 Third Down Efficiency – No. 3 Passing Efficiency – No. 7 Sacks Allowed – No. 24 Red Zone Offense – No. 28

2008 (Houston)

Passing Offense – No. 2 Total Offense – No. 2 First Down Offense – No. 4 Passing Efficiency – No. 8 Scoring Offense – No. 10 Third Down Efficiency – No. 11

2007 (Texas Tech) Passing Offense – No. 1 Total Offense – No. 2 Passing Efficiency – No. 5 Scoring Offense – No. 7 Tackles for Loss Allowed – No. 12 Third Down Efficiency – No. 13 Sacks Allowed – No. 22

2006 (Texas Tech)

Passing Offense – No. 3 Tackles for Loss Allowed – No. 3 Total Offense – No. 6 Scoring Offense – No. 13 Passing Efficiency – No. 23 Sacks Allowed – No. 24

2005 (Texas Tech)

Passing Offense – No. 1 Scoring Offense – No. 4 Total Offense – No. 6 Passing Efficiency - No. 14

West Virginia Head Coach Dana Holgorsen - Sixth Year

2012

- Served as West Virginia's Campaign Chair for United Way, raising more than \$330,000, exceeding the goal
 Led football program into its first year of competition in the Big 12 Conference reaching as high as No. 4 in USA Today Coaches' Poll and No. 5 in the AP Poll
 Guided West Virginia to a 7-6 overall record in 2012 and an appearance in the New Era Pinstripe Bowl
- ✓ Earned national rankings in 10-of-16 weeks during the 2012 season in both the AP and USA Today Coaches' Polls,
- ✓ Five Mountaineer players earned 25 All-America honors
- ✓ Three WVU players were drafted in the Top 3 rounds of the NFL Draft, including the No. 8 selection, Tavon Austin ✓ Holgorsen has had a first-round NFL draft choice for two straight years, the only WVU coach to accomplish that
- ✓ Tavon Austin and Stedman Bailey were one of four sets of 1,000-yard receivers nationally
- ✓ WVU was one of only two schools nationally to have a 4,000-yard passer and a pair of 1,000-yard receivers
 ✓ WVU was ranked No. 9 nationally in scoring offense and No. 10 in passing offense and total offense.

- Wro was ranked No. 9 nationally in scoring offense and No. 10 in passing offense and total offense.
 Geno Smith led the nation in passing touchdowns (42)
 Smith was one of only two quarterbacks to throw for more than 4,000 yards for two straight years
 Smith was one of five quarterbacks nationally to throw for 30 or more touchdowns in two straight years
 Bailey led the nation in receiving touchdowns (25) and finished with the second highest amount in a season
 Austin was the only player nationally to finish with 100 or more receptions for two straight years
 Austin was the only player nationally to finish his career with more than 3,000 receiving yards and more than 1000 words unphysical works. than 1,000 yards rushing ✓ Austin was named the Big 12 Conference co-Special Teams Player of the Year
- - ✓ Bailey was a finalist for the Fred Biletnikoff Award;
- ✓ Smith was a finalist for the Johnny Unitas Golden Arm and Manning Awards

2011

- Yamed FWAA First-Year Head Coach of the Year
 Posted a 10-3 mark in his first season as head coach, only WVU coach to win 10 games in his first year
 Led West Virginia to Big East Championship and BCS win, first WVU coach to accomplish that feat
 Earned national rankings in 13-of-16 weeks of 2011 season in both the AP and USA Today Coaches Polls, reaching as high as No. 11 in the AP Poll and tied for No. 14 in the USA Today Coaches Poll
 Tad for further write compared for the proceeder of the processor.
- Tied for fourth in wins among first-year head coaches nationally
- One of seven coaches to take his program to a BCS Bowl in his first year as a head coach, and only one of three (Larry Coker, 2001; Chris Peterson, 2007) to win the bowl game. Fourth WVU coach to make a bowl appearance and win in his first season (Stewart, DeGroot, Glenn)
- ✓ Three Mountaineer players earned seven All-America honors
- Three Mountaineer players drafted in the NFL Draft, including the No. 15 pick, Bruce Irvin
 WVU led the BIG EAST with 10 all-conference honorees and the Special Teams Player of the Year, Austin
- ✓ WVU finished No. 6 nationally in passing offense, No. 13 in scoring offense and No. 15 in total offense.
 ✓ The Mountaineer offense ranked No. 67 in total offense in 2010, the year before Holgorsen arrived, and he took In 2011, Austin and Bailey were the fourth pair of 1,000-yard receivers nationally (Houston, USC, SMU).
 WVU was one of two schools nationally to have a 4,000-yard passer and two 1,000-yard receivers (Houston).
 Quarterback Geno Smith finished No. 5 nationally in passing yards per game, No. 8 in completions per game

- and total offense and No. 17 in passing efficiency.
- A dustin finished No. 1 nationally in all-purpose yardage (198.0), No. 6 in punt returns, No. 8 in receptions per game, No. 20 in kickoff returns and No. 23 in receiving yards per game.
- ✓ Bailey finished No. 13 nationally in receiving yards per game.

Oklahoma State

- ✓ In 2010, was named a finalist for the Frank Broyles Award, signifying the top assistant coach in college football and named the rivals com national offensive coordinator of the year
 ✓ In 2010, the Cowboys led the nation in total offense during the regular season and finished No. 2 in passing
- offense and No. 3 in total and scoring offense.
- ✓ OSU averaged 520.23 yards per game in total offense, including 345.9 passing yards and 44.23 points per game.
 ✓ The Cowboy offense ranked No. 61 nationally in total offense in 2009, the year before Holgorsen arrived, and he took it to the No. 1 spot in 2010.
- ✓ Quarterback Brandon Weeden became the first OSU passer to earn first team all-Big 12 honors. He was a finalist for the Manning Award, given to the top guarterback in the nation.
- \checkmark Receiver Justin Blackmon was named the recipient of the 2010 Biletnikoff Award, given to the top receiver in the nation, and running back Kendall Hunter was a finalist for the Doak Walker Award, given to the nation's top running back
- Weeden, Hunter and Blackmon became only the second trio in NCAA history to pass for at least 3,000 yards, run for more than 1,500 yards and finish with more than 1,500 yards receiving in the same season.

- Houston ✓ In 2009, UH led the nation in total offense with 563 yards per game, scoring offense with 42.2 points per game, ✓ In 2008, his first year at Houston, the Cougars ranked second in the nation in passing offense (401.6) and total
- offense (562.77). UH scored 40.62 points per game to rank 10th nationally.
- ✓ Houston guarterback Case Keenum led the nation in total offense in 2008 and 2009, with 403.15 yards of total offense per game as a sophomore and 416.36 yards of offense as a junior.
- ✓ Keenum ranked in the nation's top-10 passing efficiency leaders each of his two seasons under Holgorsen's watch.

Texas Tech

- During his tenure as offensive coordinator, the Red Raiders increased their offensive numbers from 324.8 yards per game to 529.6 yards per game.
- ✓ In 2007, Texas Tech led the nation in passing offense (470.31 yards per game), ranked second in total offense (529.62 yards per game) and was seventh in scoring offense (40.92 points per game).
 ✓ Quarterback Graham Harrell led the nation in total offense and receiver Michael Crabtree led the nation in
- creative won the Biletnikoff Award as America's top receiver in 2007
- ✓ In 2006, the Red Raiders ranked third nationally in passing offense and sixth in total offense. Harrell was third nationally in total offense with 344.38 yards per game. ✓ In 2005, Texas Tech led the nation in passing offense with 388.83 yards per game, was fourth in scoring offense
- at 39.42 points per game and was sixth in total offense with 495.83 yards per contest. ✓ Quarterback Cody Hodges ranked second in the country with 369.08 yards per game.

MOUNTAINEER OFFENSE



Height: 5-11 | Weight: 198 | Class: Junior Last School: NW Mississippi CC | Hometown: Columbus, Ga.

2016 Notes

- Earned first start against Missouri, his first game at West Virginia after transferring from Northwest Mississippi CC
 Ranks No. 1 in the Big 12 and sixth nationally in rushing
- yards per carry, averaging 7.43 yards
- Ranks No. 3 in the Big 12 in rushing with 87.2 yards per game
- Ranks No. 3 in the Big 12 in rushing yards, with 959
- ✓ Ranks No. 10 in the Big 12 in all-purpose yards, averaging 92.45 per game
- ✓ Ran for a career-best 331 yards, third-most in a game in team history, with a career-long of 61 against Oklahoma
- ✓ Had a career- and game-best 129 rushing yards with one TD and a career-long run of 37 yards vs. Kansas
- ✓ Team-high 13 carries at Oklahoma State, finishing with 80 yards with a long of 20 yards
- Recorded first career multiple TD game with one rushing and one receiving score at Texas Tech; TD reception was the first of his career
- Gained a game- and career-best 104 yards rushing against Kansas State for second career 100-yard game; scored on a one-yard TD run
- Finished with a team-high 86 yards rushing against BYU Finished with 101 yards rushing on 21 carries against Missouri, becoming the first Mountaineer to gain 100+ yards rushing in his career debut since Charles Sims ran for 120 yards on 23 attempts against William & Mary on Aug. 31, 2013
- Scored first career TD against Mizzou, a one-yard run in the third quarter

2016 Game-By-Game

Opponent	Att.	Yds	Avg.	TDs	Long	Rec	Yds	TDs
Missouri	21	101	4.8	1	29	5	9	0
Youngstown St.	12	40	3.3	0	6	0	0	0
BYU	9	86	9.6	0	21	3	36	0
Kansas State	18	104	5.8	1	21	0	0	0
Texas Tech	7	42	6.0	11	12	1	5	_1
TCU	1	-2	-2.0	0	0	0	0	0
Oklahoma State	13	80	6.2	0	20	2	8	0
Kansas	13	129	9.9	11	37	0	0	0
Texas	3	12	4.0	0	7	0	0	0
Oklahoma	24	331	13.8	0	61	0	0	0
Iowa State	7	29	4.1	0	10	0	0	0
Baylor								
Totals	129	959	7.4	4	61	11	58	1

2016 Single-Game Bests

Rushing Yards	331 vs. Oklahoma
Rushing Attempts	24 vs. Oklahoma
Rushing Touchdowns	1(4 times)
Long Rush	61 vs. Oklahoma
Receptions	5 vs. Missouri
Receiving Yards	
Receiving Touchdowns	1 at Texas Tech
Long Reception	17 vs. BYU

Crawford's Rushing Statistics

Year	Games	Att.	Yards	Avg.	TD	Long					
2016	11	129	959	7.4	4	61					
Crawf	Crawford's Receiving Statistics										
Year	Games	No.	Yards	Avg.	TD	Long					

Year	Games	No.	Yards	Avg.	TD	Long
2016	11	11	58	5.3	1	17



WILLIAMCREST JR. Height: 6-1 | Weight: 214 | Class: Redshirt Sophomore Last School: Dunbar | Hometown: Baltimore, Md.

Last ochool. Dunbar Monetown. Datam

2016 Notes

Has played in 19 career games

016 Como By C

2016 Game-By-Game										
Opponent	Comp.	Att.	Int.	Pct.	Yards	TDs	Long			
Missouri	0	0	0	0	0	0	0			
Youngstown St.	0	0	0	0	0	0	0			
BYU			DNP							
Kansas State			DNP							
Texas Tech	0	0	0	0	0	0	0			
TCU	0	0	0	0	0	0	0			
Oklahoma State	Э		DNP							
Kansas	0	0	0	0	0	0	0			
Texas	0	0	0	0	0	0	0			
Oklahoma	0	0	0	0	0	0	0			
Iowa State	0	0	0	0	0	0	0			
Baylor										
Totals	0	0	0	0	0	0	0			

2016 Single-Game Bests

17 vs. Youngstown State
3 vs. Youngstown State
-
9 vs. Youngstown State
-

Career Bests

Rushing Yards	56 at Kansas ('15)
Rushing Attempts	5 vs. Liberty; at Kansas ('15)
Rushing Touchdowns	.1 vs. Georgia Southern ('15)
Long Rush	
Passing Attempts	10 at Kansas ('15)
Passing Completions	6 vs. Liberty ('15)
Passing Yards	71 at Kansas ('15)
Passing Touchdowns	
Long Completion	

Crest Jr.'s Passing Statistics


Year	Games	C/A	Pct.	Yards	TD	Int.	Long
2016	8	0	0	0	0	0	0
2015	11	11/25	.440	124	0	1	45
2014	1	3/4	.750	7	0	0	9
Totals	19	14/29	.483	131	0	1	45

Crest Jr.'s Rushing Statistics

Year	Games	Att.	Yards	Avg.	TD	Long
2016	8	4	10	2.5	0	9
2015	11	20	125	5.3	1	28
2014	1	5	27	5.4	1	13
Totals	s 19	29	144	5.0	2	28

Crest Jr's Receiving Statistics

Year	Games	No.	Yards	Avg.	TD	Long
2016	8	0	0	0	0	0
2015	11	4	29	7.2	0	9
2014	1	0	0	0	0	0
Totals	19	4	29	7.2	0	9



JOVONDURANTE Height: 6-0 | Weight: 172 | Class: Sophomore Last School: Miramar | Hometown: Hollywood, Fla.

2016 Notes

- Has played in 23 career games and started 15
 Had three catches for 39 yards with a TD vs. Oklahoma
- Team-long reception of 36 yards at Texas
- ✓ Finished with three catches for 40 yards with a long of 31 yards against TCU
- Season-high 83 receiving yards at Texas Tech
- Hauled in a career single-game best seven catches against Kansas State and tallied game-winning TD with a seven-yard, fourth-quarter reception
- ✓ Game-high six receptions in win vs. BYU

2016 Game-By-Game

Opponent	No.	Yards	Avg.	TDs	Long
Missouri	0	0	0	0	0
Youngstown St.	0	0	0	0	0
BYU	6	32	5.3	0	9
Kansas State	7	67	9.6	11	17
Texas Tech	4	83	20.8	0	51
TCU	3	40	13.3	0	31
Oklahoma State	3	9	3.0	0	3
Kansas	2	11	5.5	0	7
Texas	3	30	10.0	0	36
Oklahoma	3	39	13.0	1	20
Iowa State	1	-2	-2.0	0	0
Baylor					
Totals	32	309	9.7	2	51
-					

2016 Single-Game Bests

Receptions	7 vs. Kansas State
Receiving Yards	83 at Texas Tech
Receiving Touchdowns1 vs. Kansas	State, vs. Oklahoma
Long Reception	51 at Texas Tech

Career Bests

Receptions	
Receiving Yards	. 121 vs. Georgia Southern (15)
Receiving Touchdowns	1(7 times)
Long Reception	57 vs. Georgia Southern ('15)

Durante's Receiving Statistics

Year	Games	No.	Yards	Avg.	TD	Long
2016	11	32	309	9.7	2	51
2015	12	24	378	15.8	5	57
Totals	23	56	687	12.3	7	57

23





Height: 6-0 | Weight: 198 | Class: Redshirt Junior Last School: Cleveland Heights | Hometown: Cleveland, Ohio

2016 Notes

- ✓ Has played in 36 games and started 24
- ✓ Ranks No. 3 nationally and No. 1 in the Big 12 in yards per reception at 23.18 per-catch average ✓ Ranks No. 24 nationally and No. 4 in the Big 12 in
- all-purpose yards with a 137.82 per-game average
- ✓Ranks No. 5 in the Big 12 in receiving yards, with 927
- ✓ Ranks No. 5 in the Big 12 with eight receiving TDs
- Ranks No. 6 in the Big 12 in receiving yards per game (84.3)
- ✓ Ranks No. 15 in the Big 12 in receptions per game (3.6)
- ✓Has nine career 100-yard receiving games
- Moved into ninth place all-time with 17 career touchdown receptions
- Had three catches for 161 yards with two TDs, including a career-long reception of 71 yards, at Iowa State
- ✓Had two catches for 65 yards with a season-long reception of 61 yards vs. Oklahoma
- ✓Netted 65 yards on four receptions at Texas
 ✓Had a career-best two TD receptions vs. Kansas; also
- ✓ Had a career-best two TD receptions vs. Kansas, also finished with 102 yards receiving on four catches ✓ Hauled in a 19-yard TD reception at Oklahoma State
- Scored third TD of the season 22-yard catch vs. TCU
- ✓ Tallied third straight 100-yard receiving game with game-high 104 yards on three catches vs. K-State
- Hauled in a 52-yard reception against the Wildcats, his second-longest catch of the season and his third reception of 50 yards or more in as many games
- Paced the field with 144 yards receiving on four catches in BYU win; second straight 100-yard receiving game
 Career day against Youngstown State, catching six
- passes, including two touchdowns, for a career-high 171 yards receiving, his fifth career 100-yard day; it was the 24th-best receiving day in program history

2016 Game-By-Game

Opponent	No.	Yards	Avg.	TDs	Long
Missouri	6	39	6.5	0	
Youngstown St.	6	171	28.5	2	57
BYU	4	144	36.0	0	51
Kansas State	3	104	34.7	0	52
Texas Tech	4	14	3.5	0	8
TCU	2	29	14.5	1	22
Oklahoma State	2	33	16.5	1	19
Kansas	4	102	25.5	2	40
Texas	4	65	16.3	0	23
Oklahoma	2	65	32.5	0	61
Iowa State	3	161	53.6	2	71
Bavlor					
Totals	40	927	23.2	8	71

2016 Single-Game Bests

	s. Missouri, vs. Youngstown State
Receiving Touchdowns	
Long Reception	71 at Iowa State

Career Bests

Receptions	6 (4 times)
Receiving Yards	171 vs. Youngstown State ('16)
Long Reception	71 at lowa State ('16)

Gibson's Receiving Statistics

<u>Year</u> 2016	Games	No.	Yards	Avg.	TD	Long
2016	11	40	927	23.2	8	71
2015	13	37	887	24.0	9	70
2014	12	4	60	15.0	0	47
Totals	36	81	1874	23.1	17	71



SKYLERHOWARD Height: 6-0 | Weight: 210 | Class: Senior

Last School: Riverside City Coll. | Hometown: Ft. Worth, Texas

2016 Notes

- Has played in 28 career games and started 26
 Ranks No. 14 nationally and No. 3 in the Big 12 in
- yards per pass attempt (8.76) Ranks No. 15 nationally and No. 3 in the Big 12 in
- passing yards per completion (14.01 avg.) Ranks No. 16 nationally and No. 5 in the Big 12 in total
- Analysis No. 10 nationally and No. 3 in the Big 12 in total offense (314.3 avg.)
 Ranks No. 17 nationally and No. 4 in the Big 12 in
- Planks No. 17 hationally and No. 4 in the Big 12 in points responsible for per game (17.5)
- Ranks No. 18 nationally and No. 4 in the Big 12 in passing yards per game (280.3 avg.)
- Ranks No. 19 nationally and No. 4 in the Big 12 in passing efficiency (152.9)
- Ranks No. 21 nationally and No. 3 in the Big 12 in points responsible for (192)
- Ranks No. 24 nationally and No. 4 in the Big 12 in passing yards (3,083)
- Ranks No. 24 nationally and No. 4 in the Big 12 in passing touchdowns (24)
- Ranks No. 32 nationally and No. 5 in the Big 12 in completions per game (20.0 avg.)
- Ranks No. 32 nationally and No. 4 in the Big 12 in completion percentage (.625)
- Ranks No. 10 in the Big 12 in rushing touchdowns (8)
- Has completed nine passes of 50 yards or more this season, including one in four straight games (Youngstown State-Texas Tech)
- With five touchdown passes at Iowa State, moved into third place all-time in career touchdown passes, passing Pat White (2005-08); he now has 58 career touchdown passes, needing one to tie Marc Bulger for second place
- ✓ With 7,057 passing yards, moved past Pat White for third place on the all-time list
- With 497 career passing completions, moved past Rasheed Marshall for fifth place on the all-time list
 With 72 touchdowns responsiple for, moved passed
- Rasheed Marshall for third place on the all-time list ✓ Eclipsed 3,000 yards passing on the season with 330
- yards and five touchowns at lowa State, including a career-long TD pass of 71 yards
- Completed 12-of-27 with a long of 61 and two passing touchdowns and two rushing touchdowns against Oklahoma, becoming the first Mountaineer to run for at least two touchdowns and pass for at least two touchdowns in a game twice in a season since Pat White in 2007.
- Connected with Ka'Raun White on a 29-yard TD at.. Texas
- Responsible for five touchdowns against Kansas, three passing, two rushing
- Ran for and threw one TD at Oklahoma State
- ✓ Threw four touchdowns in win against TCU
- Threw one TD and ran for two more at Texas Tech for his first career multiple rushing TD game
- Finished with a career-high 41 pass attempts against Kansas State
- ✓ Tallied a career-high 31 pass completions in win vs. BYU; also accounted for two TDs (one passing, one rushing)

- ✓ Matched a career high with five touchdown passes in win over Youngstown State; also completed 20 passes for season-high 389 yards
- Finished with a season-high 23 pass completions in 2016 opener vs. Missouri

2016 Game-By-Game

Opponent	Comp.	Att.	Int.	Pct.	Yards	TDs	Long
Missouri	23	35	1	.657	253	0	29
Youngstown S	St. 20	33	1	.606	389	5	57
BYU	31	40	1	.775	332	1	51
Kansas State	24	41	1	.585	298	1	52
Texas Tech	21	31	0	.677	318	1	53
TCU	16	23	0	.696	231	4	36
Oklahoma St.	24	39	2	.615	212	1	20
Kansas	16	27	0	.593	260	3	40
Texas	21	35	3	.600	269	1	36
Oklahoma	12	27	1	.444	191	2	61
Iowa State	12	21	0	.571	330	5	71
Baylor							
Totals	220	352	10	.625	3,083	24	71

2016 Single-Game Bests

Rushing Yards	
Rushing Attempts	16 vs. TCU
Rushing Touchdowns	
Long Rush	
Passing Attempts	
Passing Completions	
Passing Yards	389 vs. Youngstown State
Passing Touchdowns5 vs.	Youngstown State, at Iowa
State	
Long Completion	71 at Iowa State

Career Bests

19 vs. Oklahoma State ('15)
50 at Oklahoma ('15)
51 vs. Arizona State ('15)
532 vs. Arizona State ('15)
5 vs. Arizona State ('15),
own State ('16), at Iowa State

Howard's Passing Statistics

Year	Games	C/A	Pct.	Yards	TD	Int.	Long
2016	11	220/352	.625	3,083	24	10	71
2015	13	221/403	.548	3,145	26	14	70
2014	4	56/110	.509	829	8	0	53
Totals	28	497/865	.575	7,057	58	24	71

Howard's Rushing Statistics

Year	Games	Att.	Yards	Avg.	TD	Long
2016	11	109	374	3.4	8	38
2015	13	157	502	3.2	6	50
2014	4	22	140	6.4	0	24
Totals	28	288	1,016	3.5	14	50



Last School: Colonial Forge | Hometown: Stafford, Va.

2016 Notes

✓ Has played in 24 career games

Scored first touchdown of season with an 11-yard catch against TCU Season-long 47-yard reception at Texas Tech

2016 Game-By-Game

Opponent	No.	Yards	Avg.	TDs	Long
Missouri	0	0	0	0	0
Youngstown St.	1	11	11.0	0	11
BYU	1	9	9.0	0	9
Kansas State	1	9	9.0	0	9
Texas Tech	1	47	47.0	0	47
TCU	1	11	11.0	1	11
Oklahoma State	0	0	0	0	0
Kansas	1	4	4.0	0	4
Texas	0	0	0	0	0
Oklahoma	1	5	5.0	0	5
Iowa State	0	0	0	0	0
Baylor					
Totals	7	96	13.7	1	47

2016 Single-Game Bests

Receptions	1 (7 times)
Receiving Yards	
Receiving Touchdowns	1 vs. TCU
Long Reception	47 at Texas Tech

Career Bests

Receptions	
Receiving Yards	68 vs. Arizona State ('15)
Receiving Touchdowns	. 1 vs. Arizona State (15),
	vs. TCU ('16)
Long Reception	

Jennings' Receiving Statistics

					Long
11	7	96	13.7	1	47
13	7	116	16.6	1	64
24	14	212	15.1	2	64
			13 7 116	13 7 116 16.6	13 7 116 16.6 1



Last School: Miramar | Hometown: Miami, Fla.

2016 Notes

✓ Has played in 37 career games and started two Grabbed a career-long reception of 20 yards against Missouri

2016 Game-By-Game

Opponent	No.	Yards	Avg.	TDs	Long
Missouri	1	20	20.0	0	20
Youngstown St.	0	0	0	0	0
BYU	1	13	13.0	0	13
Kansas State	0	0	0	0	0
Texas Tech	0	0	0	0	0
TCU	0	0	0	0	0
Oklahoma State	11	13	13.0	0	13
Kansas	0	0	0	0	0
Texas	0	0	0	0	0
Oklahoma	0	0	0	0	0
Iowa State	0	0	0	0	0
Baylor					
Totals	3	46	15.3	0	20

2016 Single-Game Bests

Receptions	1 (3 times)
Receiving Yards	
Receiving Touchdowns	
Long Reception	20 vs. Missouri

Career Bests

Receptions	4 vs. William & Mary ('13)
Receiving Yards	44 vs. William & Mary ('13)
Receiving Touchdowns	
Long Reception	

Mathis' Receiving Statistics

Year	Games	No.	Yards	Avg.	TD	Long
2016	11	3	46	15.3	0	20
2015	10	6	47	7.8	0	14
2014	8	0	0	0	0	0
2013	8	7	82	11.7	0	19
Totals	37	16	175	10.9	0	20



2016 Notes

- \checkmark Has played in 11 games as a true freshman, including two starts
- \checkmark Injured on his first carry against Oklahoma and did not return
 - Earned his first career start at Texas
- Ranks No. 16 in the Big 12 in rushing yards per game (46.4)
- ✓ Tallied first career rushing TDs with two scores at Texas, finished with a team-high 73 yards rushing
- ✓ Ran for a career-best 127 yards with a long of 44 yards against Kansas
- \sqrt{Ran} for a game-high 83 yards on a season-high 10 rushing attempts at Oklahoma State with a long run of 15 yards
- ✓ Ran for a season-best 99 yards at Texas Tech; including season-long run of 38 yards
- Saw first career action against Missouri
- First career rush, reception and touchdown was against Youngstown State

2016 Game-By-Game

Opponent	Att.	Yds	Avg.	TDs	Long	Rec	Yds	TDs
Missouri	0	0	0	0	0	0	0	0
Youngstown St.	3	34	11.3	0	22	1	21	1
BYU	1	5	5.0	0	5	2	11	0
Kansas State	0	0	0	0	0	0	0	0
Texas Tech	4	99	24.8	0	38	0	0	0
TCU	7	38	5.4	0	26	0	0	0
Oklahoma State	10	83	8.3	0	15	1	4	0
Kansas	18	127	7.1	0	44	0	0	0
Texas	25	73	2.9	2	10	3	17	0
Oklahoma	1	5	5.0	0	5	0	0	0
Iowa State	2	1	0.5	1	3	0	0	0
Baylor								
Totals	71	465	6.5	3	44	7	53	1


2016 Single-Game Bests

Rushing Yards	127 vs. Kansas
Rushing Attempts	25 at Texas
Rushing Touchdowns	2 at Texas
Long Rush	44 vs. Kansas
Receptions	3 at Texas
Receiving Yards	21 vs. Youngstown State
Receiving Touchdowns	1 vs. Youngstown State
Long Reception	21 vs. Youngstown State

McKov's Rushing Statistics

	Games			Avg.	TD	Long
2016	11	71	465	6.5	3	44

McKoy's Receiving Statistics									
Year	Games	No.	Yards	Avg.	TD	Long			
2016	11	7	53	7.6	1	21			



E Height: 5-10 | Weight: 225 | Class: Redshirt Senior Last School: Pitt | Hometown: Hopewell, Pa.

2016 Notes

- ✓ Has played in 33 career games and started 18 ✓ Tied for No. 10 on WVU's career rushing touchdown list with 20
- Ranks No. 18 in the Big 12 in rushing touchdowns (5) Shows 2,001 career rushing yards and ranks 17th on WVU's all-time career list
- Recorded 100-yard rushing games in back-to-back weeks at Texas Tech and vs. TCU
- Second on the team with at least one reception in 16 straight games
- Ran for 38 yards at Oklahoma State before being sidelined with an injury
- Season- and game-high 117 rushing yards against TCU Scored two rushing TDs at Texas Tech for his fifth
- career game with two or more TDs
- ✓ Went over 100 yards rushing at Texas Tech for the first time this season and the first time since gaining 146 yards at Iowa State in 2014
- First two-TD game of 2016 in win vs. BYU
- ✓ Paced the field with 84 rushing yards in win over
- Youngstown State Finished second on team with 90 yards rushing against Missouri
- ✓ Hauled in a career-long reception of 22 yards against Missouri

2016 Game-By-Game

Opponent	Att.	Yds	Avg.	TDs	Long	Rec	Yds	TD
Missouri	16	90	5.6	1	23	1	22	0
Youngstown St.	16	84	5.2	0	21	1	5	0
BYU	11	35	3.2	2	10	4	22	0
Kansas State	8	35	4.4	0	12	1	5	0
Texas Tech	21	104	5.0	2	14	1	2	0
TCU	24	117	4.9	0	20	2	35	0
Oklahoma State	7	38	5.4	0	15	1	3	0
Kansas				DNP				
Texas	1	2	2.0	0	2	0	0	0
Oklahoma				DNP				
Iowa State				DNP				
Bavlor		_	_				_	_
Totals	104	505	4.9	5	23	11	94	0

2016 Single-Game Bests

Rushing Yards	117 vs. TCU
Rushing Attempts	
Rushing Touchdowns	2 vs. BYU, at Texas Tech
Long Rush	
Receptions	4 vs. BYU
Receiving Yards	35 vs. TCU
Receiving Touchdowns	
Long Reception	

Career Bests

Rushing Yards	146 at Iowa State ('14)
Rushing Attempts	
Rushing Touchdowns	
Long Rush	54 at Iowa State ('14)
Receptions	4 vs. Towson ('14), vs. BYU ('16)
Receiving Yards	
Receiving Touchdowns	

Shell's Rushing Statistics

Year	Games	Att.	Yards	Avg.	TD	Long
2016	8	104	505	4.9	5	23
2015	13	161	708	4.4	8	43
2014	12	176	788	4.5	7	54
Totals	33	441	2001	4.5	20	54

Shell's Receiving Statistics

Officit 3	neccenting	y otaut	5003			
Year	Games	No.	Yards	Avg.	TD	Long
2016	8	11	94	8.5	0	28
2015	13	16	101	6.3	0	17
2014	12	21	140	6.7	0	19
Totals	33	48	335	7.0	0	28



Last School: Spring Valley | Hometown: Huntington, W.Va.

2016 Notes

- ✓ Has played in 36 career games and started nine ✓ Finished with three carries for 13 yards with a long of six at Iowa State
- ✓ Had a season high three carries for 22 yards with a long of 11 yards against Missouri

2016 Game-By-Game

Opponent	Att.	Yds	Avg.	TDs	Long	Rec	Yds	TDs
Missouri	3	22	7.3	0	11	0	0	0
Youngstown St.	3	6	2.0	0	4	0	0	0
BYU	0	0	0	0	0	1	4	0
Kansas State	0	0	0	0	0	1	4	_0
Texas Tech	2	-2	-1.0	0	1	0	0	0
TCU	0	0	0	0	0	0	0	0
Oklahoma State	0	0	0	0	0	0	0	0
Kansas	3	5	1.7	0	4	0	0	0
Texas	0	0	0	0	0	0	0	0
Oklahoma	0	0	0	0	0	0	0	0
Iowa State	3	13	4.3	0	6	0	0	0
Baylor								
Totals	14	44	3.1	0	11	2	8	0

2016 Single-Game Bests

Rushing Yards	
Rushing Attempts	
Rushing Touchdowns	
Long Rush	11 vs. Missouri
Receptions	1 vs. BYU, Kansas State
Receiving Yards	4 vs. BYU, Kansas State
Receiving Touchdowns	
Long Reception	4 vs. BYU, Kansas State

Career Bests

Rushing Yards	
Rushing Attempts 5	at Kansas, vs. Iowa State ('15)
Rushing Touchdowns	1 vs. Texas ('15)
Long Rush	14 vs. Iowa State ('15)
Receptions	1 (10 times)
Receiving Yards	10 vs. Alabama ('14)
Receiving Touchdowns	1 (3 times)
Long Reception	

Wellman's Rushing Statistics

Year	Games	Att.	Yards	Avg.	TD	Long
2016	11	14	44	3.1	0	11
2015	13	14	73	5.2	1	17
2014	12	2	4	2.0	0	2
Totals	36	30	121	4.0	1	17

Wellman's Receiving Statistics

Year	Games	No.	Yards	Avg.	TD	Long	
2016	11	2	8	4.0	0	4	
2015	13	5	16	3.1	2	7	
2014	12	4	11	2.8	1	10	
Totals	s 36	11	35	3.2	3	10	





Last School: Eastern Christian | Hometown: Clayton, N.J.

2016 Notes

- Has played in 49 career games and started 33
 Ranks No. 8 in the Big 12 in receiving yards per game
- (74.1) ✓ Ranks No. 9 in the Big 12 in receiving yards (815)
- Ranks No. 10 in the Big 12 in teceving yards (01)
- (5.0 avg.) ✓ Ranks No. 13 in the Big 12 in yards per reception
- Ranks No. 13 in the Big 12 in yards per reception (14.8)
- Ranks No. 18 in the Big 12 with four receiving touchdowns
- Tied with two players (Mario Alford, Brandon Myles) for No. 15 all-time with 13 WVU career touchdown receptions
- ✓ Tied for fifth all-time with Shawn Foreman (1995-98) in career receptions with 169
- ✓ Jumped four places to No. 6 on WVU's career receiving yards chart with 2,184 yards

Leads WVU with at least one catch in the last 24 games
 Netted 75 yards on five catches at Texas

- Had a team-best seven catches for 104 yards with a touchdown against Kansas
- ✓ Paced offense at Oklahoma State with 82 yards on eight catches
- ✓ Game-high 74 yards receiving on four catches and a touchdown vs. TCU
- ✓ Finished with his second 100-yard receiving game of the season at Texas Tech with three catches for 100 yards
- ✓ Had a season and career long 53-yard reception at Texas Tech
- His 31-yard catch against Kansas State was a season long and his longest reception since hauling in a 38 yard catch at TCU on Nov. 2, 2013
- ✓ Fourth-quarter TD reception vs. BYU proved to be the difference in the win
- Hauled in six passes for 93 yards, including an 11-yard TD, in win vs. Youngstown State
- In season opener against Missouri, caught eight passes for a career-best 131 yards, his first career 100-yard receiving game

2016 Game-By-Game

Opponent	No.	Yards	Avg.	TDs	Long
Missouri	8	131	16.4	0	29
Youngstown St.	6	93	15.5	11	22
BYU	5	22	4.4	1	9
Kansas State	5	72	14.4	0	31
Texas Tech	3	100	33.3	0	53
TCU	4	74	18.5	1	36
Oklahoma State	8	82	10.3	0	15
Kansas	7	104	14.9	1	22
Texas	5	75	15.0	0	26
Oklahoma	2	24	12.0	0	19
lowa State	2	38	19.0	0	23
Bavlor					
Totals	55	815	14.8	4	53

2016 Single-Game Bests

Receptions	.8 vs. Missouri, at Oklahoma State
Receiving Yards	
Receiving Touchdowns.	1 (4 times)
Long Reception	53 at Texas Tech


Career Bests

l

Receptions	
Receiving Yards	131 vs. Missouri ('16)
Receiving Touchdowns	2 vs. Georgia State ('13)
Long Reception	

Shorts Jr.'s Receiving Statistics

Year	Games	No.	Yards	Avg.	TD	Long
2016	11	55	815	14.8	4	53
2015	13	45	528	11.7	5	29
2014	13	24	346	14.4	2	29
2013	12	45	495	11.0	2	38
Totals	49	169	2,184	12.9	13	53



KA'RAUNWHITE

Height: 6-1 | Weight: 200 | Class: Redshirt Junior Last School: Lackawanna College | Hometown: Macungie, Pa.

2016 Notes

Has played in 20 career games and started 13

- Ranks No. 13 in the Big 12 in receptions per game (4.4) and No. 15 in receiving yards per game (53.0)
- Ranks No. 15 in the Big 12 with five receiving touchdowns
- Ranks No. 16 in the Big 12 with 583 total receiving yards
- ✓ Finished with two catches for 37 yards at Iowa State including a 34-yard touchdown reception before leaving with an injury
- Had four catches for 58 yards with a touchdown against Oklahoma
- ✓ Hauled in a 29-yard TD reception at Texas; paced the team with six catches for 82 yards
- Second on team at Oklahoma State with six catches for 60 yards
- ✓ Grabbed second touchdown of season with 16 yard catch vs. TCU; tied with Daikiel Shorts Jr with a game-high four receptions
- ✓ Hauled in a career single-game high seven receptions at Texas Tech
- Career outing in win vs. Youngstown State, catching five passes, a single-game career best, for 88 yards and one touchdown

2016 Game-By-Game

Opponent	No.	Yards	Avg.	TDs	Long
Missouri	2	32	16.0	0	25
Youngstown St.	5	88	17.6	1	53
BYU	4	39	9.8	0	19
Kansas State	5	35	7.0	0	13
Texas Tech	7	67	9.6	0	20
TCU	4	42	10.5	11	24
Oklahoma State	6	60	10.0	0	20
Kansas	3	43	14.3	0	17
Texas	6	82	13.7	11	29
Oklahoma	4	58	14.5	1	37
Iowa State	2	37	18.5	1	34
Baylor					
Totals	48	583	12.1	5	53

2016 Single-Game Bests

Receptions	
Receiving Yards	
Receiving Touchdowns	
Long Reception	53 vs. Youngstown State

Career Bests

Receptions	
Receiving Yards	116 vs. Arizona State ('15)
Receiving Touchdowns	
Long Reception	64 vs. Arizona State ('15)

White's Receiving Statistics

Year	Games	No.	Yards	Avg.	TD	Long
2016	11	48	583	12.1	5	53
2015	9	15	275	18.3	0	64
Totals	20	63	858	13.6	5	53





2016 Notes

- Has played in 46 career games with 10 starts
- Leads the team in tackles (71) and seven TFLs; tied for the team lead with three sacks
- Forced a fumble and was second on the team with eight tackles, including a TFL at Iowa State
- Had five tackles, all solo, with a TFL against Oklahoma
- Led the team with a career-best 12 tackles and added a sack and his first career PBU at Texas
- Had five tackles against Kansas
- ✓ Tied for the team lead with seven tackles at OSU
- Recorded a team-best and career-high-tying six solo tackles against TCU
- Had a team-high-tying five tackles, three solo, at TTU
- Led the team with 1.5 TFLs with a sack for a loss of 12 yards and totaled five tackles against Kansas State
- Recorded five tackles vs. BYU
- Had five tackles and assisted on a TFL vs. YSU
- Recorded a team-high-tying eight tackles, six solo, with a team-best two TFLs and a sack, in his first career start against Missouri

2016 Game-By-Game

Opponent	UT/AT/T1	TFL	Sacks	FF	FR	Int	PBU
Missouri	6/2/8	2/11	1/9	0	0	0	0
Youngstown St.	3/2/5	0.5/1	0	0	0	0	0
BYU	2/3/5	0	0	0	0	0	0
Kansas State	1/4/5	1.5/13	1/12	0	0	0	0
Texas Tech	3/2/5	0	0	0	0	0	0
TCU	6/0/6	0	0	0	0	0	0
Oklahoma State	e 4/3/7	0	0	0	0	0	0
Kansas	3/2/5	0	0	0	0	0	0
Texas	11/1/12	1/7	1/7	0	0	0	1
Oklahoma	5/0/5	1/2	0	0	0	0	0
Iowa State	5/3/8	1/2	0	1	0	0	0
Baylor							
Totals	49/22/71	7/36	3/28	1	0	0	1

2016 Season-Game Bests

Unassisted Tackles 11 at Texas
Assisted Tackles 4 vs. Kansas State
Total Tackles
Tackles For Loss
Sacks1 (3 times)
Forced Fumbles 1 at Iowa State
Fumble Recoveries
Interceptions
Pass Breakups 1 at Texas
·
Career Bests
Unassisted Tackles11 at Texas ('16)
Assisted Tackles
Assisted Tackles
Total Tackles
Total Tackles
Total Tackles
Total Tackles
Total Tackles
Total Tackles 12 at Texas (*16) Tackles For Loss 2 vs. Missouri (*16) Sacks 1 (3 times) Forced Fumbles 1 vs. Kansas St. (*14), at Iowa St.
Total Tackles 12 at Texas (*16) Tackles For Loss 2 vs. Missouri (*16) Sacks 1 (3 times) Forced Fumbles 1 vs. Kansas St. (*14), at Iowa St. (*16) Fumble Recoveries 1 vs. Texas (*15)

Arndt's Defensive Statistics

Year	GP	T/A/TT	TFL	Sacks	INT	PB	FF	FR
2016	11	49/22/71	7/36	3/28	0	1	1	0
2015	13	5/5/10	0	0	0	0	0	1
2014	13	9/3/12	0	0	0	0	1	0
2013	9	3/2/5	0	0	0	0	0	0
Totals	45	66/32/98	7/36	3/28	0	1	2	1



TOYOUS

Height: 5-10 | Weight: 200 | Class: Redshirt Sophomore Last School: Coffeyville CC | Hometown: Covington, Ga.

2016 Notes

- ✓ Has played in nine career games
- ✓ Had a career-high-tying four solo tackles with his first career TFL at Texas
- Notched three solo tackles against Kansas
- Had four solo tackles and a pass-breakup in his career debut against Missouri

2016 Game-By-Game

Opponent	UT/AT/TT	TFL	Sacks	FF	FR	Int	PBU
Missouri	4/0/4	0	0	0	0	0	1
Youngstown St.	1/0/1	0	0	0	0	0	0
BYU			DNP				
Kansas State			DNP				
Texas Tech	0/0/0	0	0	0	0	0	0
TCU	0/0/0	0	0	0	0	0	1
Oklahoma State	0/0/0	0	0	0	0	0	0
Kansas	3/0/3	0	0	0	0	0	0
Texas	4/0/4	1/1	0	0	0	0	0
Oklahoma	1/0/1	0	0	0	0	0	0
Iowa State	1/0/1	0	0	0	0	0	0
Baylor							
Totals	14/0/14	1/1	0	0	0	0	2

2016 Season-Game Bests

Unassisted Tackles Assisted Tackles	
Total Tackles	
Tackles For Loss	1 at Texas
Sacks	
Forced Fumbles	
Fumble Recoveries	
Interceptions	
Pass Breakups	

Avery's Defensive Statistics

Year	GP	T/A/TT	TFL	Sacks	INT	PB	FF	FR
2016	9	14/0/14	1/1	0	0	2	0	0



2016 Notes

- Has played in 37 career games and started 12 Second on the team in tackles with 65
- Recorded five tackles at Iowa State
- Led the team with a career-best 14 tackles vs. Oklahoma
- Recovered his first career fumble and had two tackles at Texas
- Had five tackles against Kansas
- ✓ Tied for the team lead with a career-high-tying seven tackles at Oklahoma State
- Notched a team-high-tying six tackles vs. TCU
- ✓ Had a team-high-tying five tackles, three solo, at Texas Tech
- Recorded six tackles against Kansas State
- Assisted on three tackles and had a QB-hurry vs. BYU
 - ✓ Was second on the team with seven tackles and had his first career interception against Youngstown State
 - ✓ Notched five tackles, four solo, against Missouri

2016 Game-By-Game

Opponent	UT/AT/TT	TFL	Sacks	FF	FR	Int	PBU
Missouri	4/1/5	0	0	0	0	0	0
Youngstown St.	6/1/7	0	0	0	0	1/13	0
BYU	0/3/3	0	0	0	0	0	0
Kansas State	4/2/6	0	0	0	0	0	0
Texas Tech	3/2/5	0	0	0	0	0	0
TCU	3/3/6	0	0	0	0	0	0
Oklahoma State	e 4/3/7	0	0	0	0	0	0
Kansas	4/1/5	0	0	0	0	0	0
Texas	1/1/2	0	0	0	1/0	0	0
Oklahoma	10/4/14	0	0	0	0	0	0
Iowa State	2/3/5	0	0	0	0	0	0
Baylor							
Totals	41/24/65	0	0	0	1/0	1/13	0

2016 Season-Game Bests Assisted Tackles 4 vs. Oklahoma Total Tackles 14 vs. Oklahoma Tackles For Loss..... Sacks..... Forced Fumbles..... Fumble Recoveries..... 1 at Texas Interceptions 1 vs. Youngstown State Pass Breakups

Career Bests

Unassisted Tackles	
Assisted Tackles	
Total Tackles	14 vs. Oklahoma (`16)
Tackles For Loss	2 vs. Liberty ('15)
Sacks	
Fumble Recoveries	1 at Texas
Interceptions	1 vs. Youngstown State ('16)
Pass Breakups	

Benton's Defensive Statistics

Year	GP	T/A/TT	TFL	Sacks	INT	PB	FF	FR
2016	11	41/24/65	0	0	1/13	0	0	1
2015	13	14/7/21	4/8	0	0	0	0	0
2014	13	3/3/6	0	0	0	0	0	0
Totals	37	58/34/92	4/8	0	1/13	0	0	1

MOUNTAINEER DEFENSE



Last School: Bridgeton | Hometown: Ft. Myers, Fla.

2016 Notes

- Has played in 51 career games and started 25
- Ranks No. 4 in the Big 12 in fumbles recovered (2)
- Recovered a fumble and assisted on a TFL while
- posting two tackles at Iowa State
- Had a season-high six tackles at Texas with one PBU ✓ Posted a pair of solo tackles against Kansas
- ✓ Had three tackles against TCU
- Recorded a sack with four total tackles at Texas Tech ✓ Notched a TFL and three total tackles against Kansas
- State
- ✓ Had a tackle and a pass break-up against BYU
- Had two tackles, including a TFL, vs. Youngstown State Recovered his first career fumble and recorded three tackles, one solo, against Missouri

2016 Game-By-Game

Opponent	UT/AT/TT	TFL	Sacks	FF	FR	Int	PBU
Missouri	1/2/3	0	0	0	1/0	0	0
Youngstown St.	2/0/2	1/1	0	0	0	0	0
BYU	0/1/1	0	0	0	0	0	1
Kansas State	2/1/3	1/3	0	0	0	0	0
Texas Tech	3/1/4	1/5	1/5	0	0	0	0
TCU	2/1/3	0	0	0	0	0	0
Oklahoma State	0/0/0	0	0	0	0	0	0
Kansas	2/0/2	0	0	0	0	0	0
Texas	3/3/6	0	0	0	0	0	1
Oklahoma	0/0/0	0	0	0	0	0	0
Iowa State	0/2/2	0.5/1	0	0	1/0	0	0
Baylor							

15/11/26 3.5/10 1/5 0 2/0 0

2016 Season-Game Bests

Totals

Unassisted Tackles	
Sacks	
Forced Fumbles Fumble Recoveries 1 vs. I Interceptions	Vissouri, at Iowa State
Pass Breakups	
Career Bests Unassisted Tackles	CU ('15), at Texas ('16) 7 vs. Texas A&M ('14) 1.5 vs. Iowa State ('15)

Interceptions Pass Breakups1 (3 times)

Brown's Defensive Statistics

Year	GP	T/A/TT	TFL	Sacks	INT	PB	FF	FR
2016	11	15/11/26	3.5/10	1/5	0	2	0	2/0
2015	13	24/9/33	4.5/20	2/15	0	0	0	0
2014	12	13/8/21	0	0	0	1	0	0
2013	4	1/2/3	0	0	0	0	0	0
2012	11	7/3/11	2/2	0	0	0	1	0
Totals	51	61/33/94	10/32	3/20	0	3	1	2/0



Height: 5-10 | Weight: 185 | Class: Redshirt Senior Last School: Miami | Hometown: Tampa, Fla.

2016 Notes

- ✓ Has played in six career games at WVU with three starts
- Recorded a pair of solo tackles at Oklahoma State ✓ Had two tackles, with one for a loss of three yards vs. TCU
- Had a solo tackle against Texas Tech
- ✓ Had four tackles and a pass break-up vs. BYU
- Recorded three solo tackles, including a TFL, with two pass breakups, vs. Youngstown State
- Led the team with eight tackles, all solo, in his WVU debut against Missouri

2016 Game-By-Game

Opponent	UT/AT/TT	TFL	Sacks	FF	FR	Int	PBU
Missouri	8/0/8	0	0	0	0	0	1
Youngstown St.	3/0/3	1/3	0	0	0	0	2
BYU	3/1/4	0	0	0	0	0	1
Kansas State			DNP				
Texas Tech	1/0/1	0	0	0	0	0	0
TCU	2/0/2	1/3	0	0	0	0	0
Oklahoma State	2/0/2	0	0	0	0	0	0
Kansas			DNP				
Texas			DNP				
Oklahoma			DNP				
Iowa State			DNP				
Baylor							
Totals	19/1/20	2/6	0	0	0	0	4

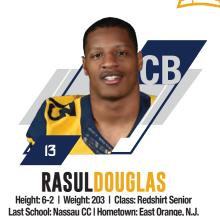
2016 Season-Game Bests

2

Unassisted Tackles	8 vs. Missouri
Assisted Tackles	1 vs. BYU
Total Tackles	8 vs. Missouri
Tackles For Loss	1 vs. Youngstown State
Sacks	-
Forced Fumbles	
Fumble Recoveries	
Interceptions	
Pass Breakups	

Crawford's Defensive Statistics

Year	GP	T/A/TT	TFL	Sacks	INT	PB	FF	FR	
2016	6	19/1/20	2/6	0	0	4	0	0	



2016 Notes

- Has played in 22 career games with 10 starts
- Leads the nation with eight interceptions
- ✓ Ranks No. 3 in the Big 12 and No. 10 nationally in passes defended per game (1.4)
- Third-leading tackler for WVU with 60 tackles ✓ Had an interception and a forced fumble while leading
- the team with nine tackles at Iowa State
- Had an interception and one solo tackle vs. Oklahoma
- Had nine tackles and an interception at Texas ✓ Had a career-best two interceptions and added a TFL
- and four total tackles against Kansas
- Had five solo tackles and a pass breakup at OSU Returned an interception 37 yards and added four
- tackles against TCU
- Had three tackles, including first career sack at TTU \checkmark Had an interception, assisted on a TFL and recorded
- five tackles against Kansas State Had his second career interception and returned it 54
- yards for a touchdown and added six tackles vs. BYU Led the team with a career-best 11 tackles, nine solo,
- and assisted on a TFL and added two pass breakups against Youngstown State

2016 Game-By-Game

Opponent	UT/AT/TT	TFL	Sacks	FF	FR	Int	PBU
Missouri	3/0/3	0	0	0	0	0	1
Youngstown St.	9/2/11	0.5/0	0	0	0	0	2
BYU	1/5/6	0	0	0	0	1-54	0
Kansas State	3/2/5	0.5/1	0	0	0	1-0	1
Texas Tech	3/0/3	1/11	1/11	0	0	0	0
TCU	4/0/4	0	0	0	0	1-37	0
Oklahoma State	5/0/5	0	0	0	0	0	1
Kansas	3/1/4	1/1	0	0	0	2-0	0
Texas	5/4/9	0	0	0	0	1-3	1
Oklahoma	1/0/1	0	0	0	0	1-0	0
lowa State	6/3/9	0	0	1	0	1-7	1
Baylor							
Totals	43/17/60	3/13	1/11	1	0	8-101	7

2016 Season-Game Bests

Unassisted Tackles	
Assisted Tackles	
Total Tackles	11 vs. Youngstown State
Tackles For Loss	1 at Texas Tech, vs. Kansas
Sacks	1 at Texas Tech
Forced Fumbles	1 at Iowa State
Fumble Recoveries	
Interceptions	2 vs. Kansas
Pass Breakups	

Career Bests

#HailWV

Unassisted Tackles	
Total Tackles 11 vs	s. Youngstown State (*16) ach (*16), vs. Kansas (*16) 1 at Texas Tech (*16) 15), at Iowa State (*16) 1 at Baylor (*15)
Pass Breakups2 vs	s. Youngstown State ('16)

Douglas' Defensive Statistics

Year	GP	T/A/TT	TFL	Sacks	INT	PB	FF	FR
2016	11	43/17/60	3/13	1/11	8	7	1	0
2015	11	6/2/8	0	0	1	1	1	0
Totals	22	49/19/68	3/13	1/11	9	8	2	0

@WVUFootball

29



2016 Notes

- \checkmark Has played in 11 games and has six starts Recovered first career fumble, had two PBUs and added three tackles at Iowa State
- ✓ Had a career-high-tying eight solo tackles and a PBU against Oklahoma
- Had a career-best nine tackles and two PBUs at Texas ✓ Notched four solo tackles against Kansas
- ✓ Had six solo tackles, with one for a loss, at Oklahoma State
- Recorded three tackles at Texas Tech
- ✓ Had three tackles against Kansas State
- Forced a fumble, had a game-saving interception and added seven tackles, all career-bests, against BYU
- Recorded a pair of solo tackles and a pass breakup against Youngstown State
- ✓ Had a tackle in his WVU debut against Missouri

2016 Game-By-Game

Opponent	UT/AT/TT	TFL	Sacks	FF	FR	Int	PBU
Missouri	1/0/1	0	0	0	0	0	0
Youngstown St.	2/0/2	0	0	0	0	0	1
BYU	6/1/7	0	0	1	0	1-2	1
Kansas State	2/1/3	0	0	0	0	0	0
Texas Tech	3/0/3	0	0	0	0	0	0
TCU	0/0/0	0	0	0	0	0	0
Oklahoma State	6/0/6	1/1	0	0	0	0	0
Kansas	4/0/4	0	0	0	0	0	0
Texas	8/1/9	0	0	0	0	0	2
Oklahoma	8/0/8	0	0	0	0	0	1
Iowa State	2/1/3	0	0	0	1/0	0	2
Baylor							
Totals	42/4/46	1/1	0	1	1/0	1-2	7

2016 Season-Game Bests

Unassisted Tackles	8 at Texas, vs. Oklahoma
Assisted Tackles1 vs. BYU	, vs. Kansas State, at Texas
Total Tackles	9 at Texas
Tackles For Loss	1 at Oklahoma State
Sacks	
Forced Fumbles	1 vs. BYU
Fumble Recoveries	1 at Iowa State
Interceptions	1 vs. BYU
Pass Breakups	. 2 at Texas, at Iowa State

Fleming's Defensive Statistics

Year	GP	T/A/TT	TFL	Sacks	INT	PB	FF	FR	_
2016	11	42/4/46	1/1	0	1	7	1	1	



JARROD

Height: 6-0 | Weight: 210 | Class: Redshirt Senior Last School: Mountain Ridge | Hometown: Frostburg, Md.

2016 Notes

- Has played in 49 career games with 20 starts
- ✓ Fourth on the team in tackles with 59
- Recorded seven tackles, including one TFL, at Iowa
- State
- Recorded six tackles, all solo, at Texas
- ✓ Led the team with career-best seven solo tackles vs. Kansas
- Had five tackles with a tackle for loss at Oklahoma State ✓ Notched four tackles, all solo, at Texas Tech
- Led the team with a career-high-tying eight tackles, six
- solo, vs. Kansas State Second on the team with a career-best eight tackles vs.
- BYU
- Third on the team with six tackles vs. Youngstown State Recorded four solo tackles and a pass breakup vs. Missouri

2016 Game-By-Game

Opponent	UT/AT/TT	TFL	Sacks	FF	FR	Int	PBU
Missouri	4/0/4	0	0	0	0	0	1
Youngstown St.	5/1/6	0	0	0	0	0	0
BYU	3/5/8	0	0	0	0	0	0
Kansas State	6/2/8	0	0	0	0	0	0
Texas Tech	4/0/4	0	0	0	0	0	0
TCU	0/1/1	0	0	0	0	0	0
Oklahoma State	4/1/5	1/1	0	0	0	0	0
Kansas	7/0/7	0	0	0	0	0	0
Texas	6/0/6	0	0	0	0	0	0
Oklahoma	1/2/3	0	0	0	0	0	0
Iowa State	4/3/7	1/2	0	0	0	0	0
Baylor							
Totals	44/15/59	2/3	0	0	0	0	1

2016 Season-Game Bests

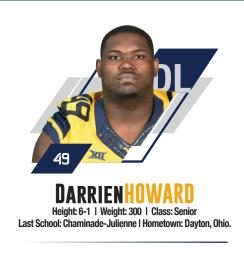
S
U
е
е
ri

Career Bests

04.00.20010	
Unassisted Tackles	
Assisted Tackles	5 vs. BYU ('16)
Total Tackles 8 vs. BYU ('	16), vs. Kansas State ('16)
Tackles For Loss	1 (6 times)
Sacks	1 vs. Towson ('14)
Forced Fumbles	
Fumble Recoveries	1 at Kansas ('15)
Interceptions	
Pass Breakups2 vs. 0	

Harper's Defensive Statistics

Year	GP	T/A/TT	TFL	Sacks	INT	PB	FF	FR
2016	11	44/15/59	2/3	0	0	1	0	0
2015	13	29/7/36	3/10	0	0	4	0	1
2014	13	9/4/13	1/9	1/9	0	0	0	0
2013	12	6/4/10	0	0	0	0	1	0
Totals	49	88/30/118	6/22	1/9	0	5	1	1



2016 Notes

- ✓ Has played in 36 career games with 11 starts
- ✓ Had six tackles, including a sack at Iowa State
- Recorded a career-best 10 tackles against Oklahoma
- ✓ Posted a then career-best seven tackles at Texas
- ✓ Had three tackles against Kansas
- Finished with six tackles at Oklahoma State
- Had a sack and four total tackles vs. TCU
- Forced his first career fumble, had a career-best two TFLs, including a sack for a loss of 22 yards, at Texas Tech
- ✓ Tied a career best with a TFL and four solo tackles vs. Kansas State
- Notched four tackles against BYU
- Earned his first career start and had six tackles, four solo, against Missouri

2016 Game-By-Game

Opponent	UT/AT/TT	TFL	Sacks	FF	FR	Int	PBU
Missouri	4/2/6	0	0	0	0	0	0
Youngstown St.	0/1/1	0	0	0	0	0	0
BYU	1/3/4	0	0	0	0	0	0
Kansas State	4/0/4	1/1	0	0	0	0	0
Texas Tech	3/1/4	2/23	1/22	1	0	0	0
TCU	3/1/4	1/3	1/3	0	0	0	0
Oklahoma State	3/3/6	0	0	0	0	0	0
Kansas	2/1/3	0	0	0	0	0	0
Texas	5/2/7	0	0	0	0	0	0
Oklahoma	7/3/10	0	0	0	0	0	0
Iowa State	3/3/6	1/3	1/3	0	0	0	0
Baylor	_		_				
Totals	35/20/55	5/30	3/28	1	0	0	0

2016 Season-Game Bests


Unassisted Tackles
Assisted Tackles
Oklahoma
Total Tackles 10 vs. Oklahoma
Tackles For Loss 2 at Texas Tech
Sacks 1 at Texas Tech, vs. TCU, at Iowa State
Forced Fumbles1 at Texas Tech
Fumble Recoveries
Interceptions
Pass Breakups

Coroor Pooto

Calcel Desis	
Unassisted Tackles	7 vs. Oklahoma ('16)
Assisted Tackles	
Total Tackles	
Tackles For Loss	2 at Texas Tech
Sacks	1 (4 times)
Forced Fumbles	1 at Texas Tech ('16)
Fumble Recoveries	
Interceptions	
Pass Breakups	1 vs Liberty ('15)

Howard's Defensive Statistics

Year	GP	T/A/TT	TFL	Sacks	INT	PB	FF	FR
2016	11	35/20/55	5/30	3/28	0	0	1	0
2015	13	13/3/16	3/12	1/3	0	1	0	0
2014	8	2/2/4	0.5/1	0	0	0	0	0
2013	4	4/2/6	0	0	0	0	0	0
Totals	36	54/27/81	8.5/43	4/31	0	1	1	0



Last School: Thomas Worthington | Hometown: Worthington, Ohio.

2016 Notes

- ✓ Has played in 41 career games
- ✓ Notched three tackles, all solo, against Kansas
- Recovered his second career fumble against TCU
- Recorded three tackles against Kansas State
- ✓ Had a season-best four tackles against BYU
- ✓ Had a solo tackle and a pass breakup vs. Missouri

2016 Game-By-Game

Opponent	UT/AT/TT	TFL	Sacks	FF	FR	Int	PBU
Missouri	1/0/1	0	0	0	0	0	1
Youngstown St.	1/0/1	0	0	0	0	0	0
BYU	2/2/4	0	0	0	0	0	0
Kansas State	2/1/3	0	0	0	0	0	0
Texas Tech	0/0/0	0	0	0	0	0	0
TCU	0/0/0	0	0	0	1-0	0	0
Oklahoma State	0/0/0	0	0	0	0	0	0
Kansas	3/0/3	0	0	0	0	0	0
Texas	0/0/0	0	0	0	0	0	0
Oklahoma	0/0/0	0	0	0	0	0	0
Iowa State	1/0/1	0	0	0	0	0	0
Baylor							
Totals	10/3/13	0	0	0	1-0	0	1

2016 Season-Game Bests


Unassisted Tackles	3 vs. Kansas
Assisted Tackles	2 vs. BYU
Total Tackles	4 vs. BYU
Tackles For Loss	
Sacks	
Forced Fumbles	
Fumble Recoveries	1 vs. TCU
Interceptions	
Pass Breakups	

Career Bests

Unassisted Tackles	5 at TCU ('15)
Assisted Tackles.2	vs. James Madison ('12), vs. BYU ('16)
Total Tackles	5 at TCU ('15), at Kansas ('15)
Tackles For Loss	0.5 vs. Georgia Southern ('15)
Sacks	
Forced Fumbles	1 vs. Texas ('15)
Fumble Recoverie	es 1 vs. TCU ('12)1 vs. TCU ('16)
Interceptions	1 vs. Kansas ('15)
Pass Breakups	1 (4 times)

Kyeremeh's Defensive Statistics

Year	GP	T/A/TT	TFL	Sacks	INT	PB	FF	FR
2016	11	10/3/13	0	0	0	1	0	1
2015	13	15/5/20	0.5/1	0	1	1	1	0
2014	4	1/0/1	0	0	0	0	0	0
2012	13	11/5/16	0	0	0	2	0	1
Totals	41	37/13/50	0.5/1	0	1	4	1	2



DAVIDLONG

Height: 5-11 | Weight: 223 | Class: Redshirt Freshman Last School: Winton Woods | Hometown: Cincinnati, Ohio

2016 Notes

- Has played in 11 career games with eight starts
- ✓ Had six tackles at Iowa State
- Finished with nine tackles against Oklahoma
- Had a career-best 10 tackles with his second career sack for a loss of four yards at Texas
- Posted three tackles against Kansas
- Recorded three tackles at Oklahoma State
- Had four total tackles, including a sack vs. TCU
 Notched a career-best five tackles and assisted on a TFL at Texas Tech
- Made his first career start and had a TFL for a loss of six yards with three solo tackles against Kansas State
- Recorded two tackles against BYU
- Had four solo tackles in his career debut against Missouri

2016 Game-By-Game

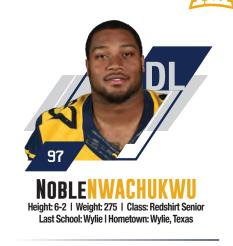
Opponent	UT/AT/TT	TFL	Sacks	FF	FR	Int	PBU
Missouri	4/0/4	0	0	0	0	0	0
Youngstown St.	0/0/0	0	0	0	0	0	0
BYU	0/2/2	0	0	0	0	0	0
Kansas State	3/0/3	1/6	0	0	0	0	0
Texas Tech	3/2/5	0.5/1	0	0	0	0	0
TCU	3/1/4	1/5	1/5	0	0	0	0
Oklahoma State	2/1/3	0	0	0	0	0	0
Kansas	2/1/3	0	0	0	0	0	0
Texas	7/3/10	1/4	1/4	0	0	0	0
Oklahoma	5/4/9	0	0	0	0	0	0
Iowa State	1/5/6	0	0	0	0	0	0
Baylor							
Totals	30/19/49	3.5/16	2/9	0	0	0	0

2016 Season-Game Bests

Unassisted Tackles	7 at Texas
Assisted Tackles	5 at Iowa State
Total Tackles	10 at Texas
Tackles For Loss 1 vs. Kansas State.,	vs. TCU, at Texas
Sacks1	vs. TCU, at Texas
Forced Fumbles	
Fumble Recoveries	
Interceptions	
Pass Breakups	

Long's Defensive Statistics

		T/A/TT		Sacks	INT	PB	FF	FR
2016	11	30/19/49	3.5/16	2/9	0	0	0	0



2016 Notes

- Has played in 45 career games and started 36
 Tied for the team lead with three sacks and is second
- Tied for the team lead with three sacks and is second with 6.5 TFLs
- Recorded first career fumble recovery and added a PBU and two tackles while assisting on a TFL at Iowa State
- Had three tackles vs. Oklahoma
- Posted four tackles against Kansas
- ✓ Had a career-high-tying seven tackles, with one for a loss, at Oklahoma State
- Notched three solo tackles, including a sack vs. TCU
 Had a TFL for a loss of four yards with two tackles at Texas Tech
- \checkmark Picked up a sack and three total tackles against K-State \checkmark Had a sack for a loss of six yards and three tackles vs.
- BYU
- Recorded four solo tackles against Youngstown State
- ✓ Had a solo tackle against Missouri

2016 Game-By-Game

Opponent	UT/AT/TT	TFL	Sacks	FF	FR	Int	PBU
Missouri	1/0/1	0	0	0	0	0	0
Youngstown St.	4/0/4	0	0	0	0	0	0
BYU	2/1/3	1/6	1/6	0	0	0	0
Kansas State	3/0/3	1/2	1/2	0	0	0	0
Texas Tech	2/0/2	1/4	0	0	0	0	0
TCU	3/0/3	2/10	1/9	0	0	0	1
Oklahoma State	6/1/7	1/2	0	0	0	0	0
Kansas	3/1/4	0	0	0	0	0	0
Texas			DNP				
Oklahoma	1/2/3	0	0	0	0	0	0
Iowa State	0/2/2	0.5/1	0	0	1/0	0	1
Baylor							
Totals	25/7/32	6.5/25	3/17	0	1/0	0	1

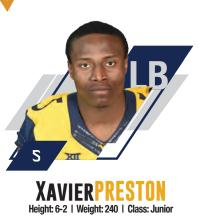
Assisted Tackles Total Tackles Tackles For Loss Sacks Forced Fumbles	ne Bests s
	1 at Iowa State
Assisted Tackles	s

Assisted Tackles 5 vs. Alabama ('14)
Total Tackles
Tackles For Loss
Sacks
Forced Fumbles 1 vs. Georgia Southern (15)
Fumble Recoveries 1 at Iowa State ('16)
Interceptions
Pass Breakups 1 (6 times)

Nwachukwu's Defensive Statistics

Year	GP	T/A/TT	TFL	Sacks	INT	PB	FF	FR
2016	10	25/7/32	6.5/25	3/17	0	1	0	1
2015	13	37/10/47	13/52	8.5/46	0	1	1	0
2014	13	21/13/34	8/30	2/16	0	4	0	0
2013	9	4/1/5	1/8	1/8	0	0	1	0
Totals	45	84/31/115	28.5/115	14.5/87	0	6	2	1

31



Last School: Jensen Beach | Hometown: Stuart, Fla.

2016 Notes

- ✓ Has played in 31 career games
- Had a season-high-tying two solo tackles at Texas
- Recorded a pair of solo tackles against Kansas
- ✓ Had his first career sack for a loss of five yards at OSU
- Assisted on a tackle at Texas Tech
- ✓Had a QB hurry against Kansas State
- Recorded a solo tackle vs. BYU
- ✓ Made his season debut and had a pair of solo tackles
- vs. Youngstown State

2016 Game-By-Game

Opponent	UT/AT/TT	TFL	Sacks	FF	FR	Int	PBU
Missouri			DNP				
Youngstown St.	2/0/2	0	0	0	0	0	0
BYU	1/0/1	0	0	0	0	0	0
Kansas State	0/0/0	0	0	0	0	0	0
Texas Tech	0/1/1	0	0	0	0	0	0
TCU	0/0/0	0	0	0	0	0	0
Oklahoma State	1/0/1	1/5	1/5	0	0	0	0
Kansas	2/0/2	0	0	0	0	0	0
Texas	2/0/2	0	0	0	0	0	0
Oklahoma	0/1/1	0	0	0	0	0	0
Iowa State			DNP				
Baylor							
Totals	8/2/10	1/5	1/5	0	0	0	0

2016 Season-Game Bests

Unassisted Tackles. 2 vs. Youngstown State, vs. Kansas, at Texas

Assisted Tackles	1 at Texas Tech, vs. Oklahoma
Total Tackles 2 vs. Youngs	stown State, vs. Kansas, at Texas
Tackles For Loss	1 at Oklahoma State
Sacks	1 at Oklahoma State
Forced Fumbles	
Fumble Recoveries	
Interceptions	
Pass Breakups	

Career Bests

Unassisted Tackles	3 at Baylor ('15)
Assisted Tackles	3 at Baylor ('15)
Total Tackles	6 at Baylor ('15)
Tackles For Loss	
Sacks	1 at Oklahoma State ('16)
Forced Fumbles	
Fumble Recoveries	
Interceptions	
Pass Breakups	

Preston's Defensive Statistics

Year	GP	T/A/TT	TFL	Sacks	INT	PB	FF	FR	
2016	9	8/2/10	1/5	1/5	0	0	0	0	
2015	13	10/8/18	3/7	0	0	0	0	0	
2014	9	1/1/2	0	0	0	0	0	0	
Totals	31	19/11/30	4/12	1/5	0	0	0	0	_



Height: 5-8 | Weight: 184 | Class: Redshirt Senior Last School: Cisco JC | Hometown: Houston, Texas

2016 Notes

✓ Has played in 23 career games

- ✓ Had two tackles at Iowa State
- ✓ Had a solo tackle against Oklahoma
- ✓ Had a solo tackle at Oklahoma State
- ✓ Notched a solo tackle against Texas Tech
- Recovered first career fumble and added a solo tackle vs. BYU
- ✓ Had two solo tackles against Missouri

2016 Game-By-Game

Opponent	UT/AT/TT	TFL	Sacks	FF	FR	Int	PBU
Missouri	2/0/2	0	0	0	0	0	0
Youngstown St.	1/0/1	0	0	0	0	0	0
BYU	1/0/1	0	0	0	1/0	0	0
Kansas State	0/0/0	0	0	0	0	0	0
Texas Tech	1/0/1	0	0	0	0	0	0
TCU	1/0/1	0	0	0	0	0	0
Oklahoma State	1/0/1	0	0	0	0	0	0
Kansas			DNP				
Texas	0/0/0	0	0	0	0	0	0
Oklahoma	1/0/1	0	0	0	0	0	0
Iowa State	1/1/2	0	0	0	0	0	0
Baylor							
Totals	9/1/10	0	0	0	1/0	0	0

2016 Season-Game Bests


	2 vs. Missouri 1 at Iowa State
Total Tackles	. 2 vs. Missouri, at Iowa State
Tackles For Loss	
Sacks	
Fumble Recoveries	1 vs. BYU
Interceptions	

Career Bests

Jnassisted Tackles
Assisted Tackles 1 at TCU ('15), at Iowa State ('16)
Total Tackles
Fackles For Loss
Sacks
Forced Fumbles
Fumble Recoveries 1 vs. BYU ('16)
nterceptions
Pass Breakups

Sharif's Defensive Statistics

Year	GP	T/A/TT	TFL	Sacks	INT	PB	FF	FR
2016	10	9/1/10	0	0	0	0	0	1/0
2015	13	5/1/6	0	0	0	0	0	0
Totals	23	14/2/16	0	0	0	0	0	1/0



Height: 6-4 | Weight: 267 | Class: Redshirt Freshman Last School: Lyman | Hometown: Longwood, Fla.

2016 Notes

- Has played in 11 career games Posted three tackles at Iowa State
- ✓ Notched two tackles, both solo, against Oklahoma
- ✓ Posted four tackles against Kansas
- Recorded a pair of tackles at Texas Tech
- ✓ Notched a career-best seven tackles against BYU
- ✓ Had six tackles, five solo, and forced a fumble in his career debut against Missouri

2016 Game-By-Game


Opponent	UT/AT/TT	TFL	Sacks	FF	FR	Int	PBU
Missouri	5/1/6	0	0	1	0	0	0
Youngstown St.	0/0/0	0	0	0	0	0	0
BYU	2/5/7	0	0	0	0	0	0
Kansas State	0/1/1	0	0	0	0	0	0
Texas Tech	1/1/2	0	0	0	0	0	0
TCU	0/0/0	0	0	0	0	0	0
Oklahoma State	0/1/1	0	0	0	0	0	0
Kansas	2/2/4	0	0	0	0	0	0
Texas	1/1/2	0	0	0	0	0	0
Oklahoma	2/0/2	0	0	0	0	0	0
Iowa State	2/1/3	0	0	0	0	0	0
Baylor							
Totals	15/13/28	0	0	1	0	0	0

2016 Season-Game Bests

Unassisted Tackles	5 vs. Missouri
Assisted Tackles	5 vs. BYU
Total Tackles	7 vs. BYU
Tackles For Loss	
Sacks	
Forced Fumbles	1 vs. Missouri
Fumble Recoveries	
Interceptions	
Pass Breakups	

Shuler's Defensive Statistics

	T/A/TT		INT	PB	FF	FR	
	15/13/28						-



Last School: Martin Luther King | Hometown: Lithonia, Ga.

2016 Notes

- ✓ Has played in 44 career games and started 12 ✓ Recorded a season-best seven tackles with a
- career-high-tying two PBUs at Iowa State Had six tackles, all solo, against Oklahoma
- Posted five tackles and a PBU at Texas
- Had two tackles against Kansas, both solo
- Recorded three solo tackles at Oklahoma State
- Hecorded three solo tackles at Oklahoma State
 Had two tackles and a career-best two pass breakups vs. TCU
- \checkmark Tied for the team lead with five tackles at Texas Tech
- ✓ Had a TFL and six total tackles against Kansas State
- ✓ Forced a fumble, had an interception and added five tackles and a pass breakup vs. BYU
- ✓ Had five solo tackles vs. Youngstown State
- ✓ Had five tackles, four solo, against Missouri

2016 Game-By-Game

Opponent	UT/AT/TT	TFL	Sacks	FF	FR	Int	PBU
Missouri	4/1/5	0	0	0	0	0	1
Youngstown St.	5/0/5	0	0	0	0	0	1
BYU	4/1/5	0	0	1	0	1/0	1
Kansas State	5/1/6	1/3	0	0	0	0	0
Texas Tech	4/1/5	0	0	0	0	0	0
TCU	1/1/2	0	0	0	0	0	2
Oklahoma State	3/0/3	0	0	0	0	0	0
Kansas	2/0/2	0	0	0	0	0	0
Texas	3/2/5	0	0	0	0	0	1
Oklahoma	6/0/6	0	0	0	0	0	0
Iowa State	5/2/7	0	0	0	0	0	2
Baylor							
Totals	42/9/51	1/3	0	1	0	1/0	8

2016 Season-Game Bests

Unassisted Tackles	6 vs. Oklahoma
Assisted Tackles	2 at Texas, at Iowa State
Total Tackles	7 at Iowa State
Tackles For Loss	1 vs. Kansas State
Sacks	
Forced Fumbles	1 vs. BYU
Fumble Recoveries	
Interceptions	1 vs. BYU
Pass Breakups	2 vs. TCU, at Iowa State
Osussu Dasta	

Career Bests

001001 00010	
Unassisted Tackles	
Assisted Tackles	
Total Tackles	
Tackles For Loss	2.5 vs. Iowa State ('13)
Sacks	
	1 (3 times)
Fumble Recoveries	1. vs. Iowa State ('15)
Interceptions	1 vs. Maryland ('15), vs. BYU ('16)
Pass Breakups	2 vs. TCU ('16), at Iowa State ('16)

Tyler's Defensive Statistics

Year	GP	T/A/TT	TFL	Sacks	INT	PB	FF	FR
2016	11	42/9/51	1/3	0	1/0	8	1	0
2015	12	19/1/20	0	0	1/16	2	1	1
2014	13	7/2/9	0	0	0	0	0	0



SEANWALTERS

Height: 6-2 | Weight: 227 | Class: Redshirt Senior Last School: Hallandale | Hometown: Hollywood, Fla.

2016 Notes

- Has played in 41 career games with three starts
 Notched a career-high-tying four tackles and his first career PBU at Iowa State
- ✓ Had three tackles, all solo, against Oklahoma
- ✓ Posted a career-high-tying three solo tackles against Kansas
- ✓ Had his first career interception at Texas Tech
- Collected three solo tackles at Texas Tech, including a nine-yard sack
- Notched two tackles vs. BYU
- Recorded three solo tackles, including one TFL, against Youngstown State
- ✓ Made his first career start against Missouri

2016 Game-By-Game

Opponent	UT/AT/TT	TFL	Sacks	FF	FR	Int	PBU
Missouri	1/0/1	0	0	0	0	0	0
Youngstown St.	3/0/3	1/3	0	0	0	0	0
BYU	0/2/2	0	0	0	0	0	0
Kansas State	0/0/0	0	0	0	0	0	0
Texas Tech	3/0/3	1/9	1/9	0	0	1/0	0
TCU	0/0/0	0	0	0	0	0	0
Oklahoma State	1/0/1	0	0	0	0	0	0
Kansas	3/0/3	0	0	0	0	0	0
Texas	0/0/0	0	0	0	0	0	0
Oklahoma	3/0/3	0	0	0	0	0	0
Iowa State	2/2/4	0	0	0	0	0	1
Baylor					_		
Totals	16/4/20	2/12	1/9	0	0	1/0	1

2016 Season-Game Bests

Unassisted Tackles	3 (4 times)
Assisted Tackles	
Total Tackles	4 at Iowa State
Tackles For Loss 1 vs. Youngstown S	tate, at Texas Tech
Sacks	1 at Texas Tech
Forced Fumbles	
Fumble Recoveries	
Interceptions	1 at Texas Tech
Pass Breakups	1 at Iowa State

Career Bests

Unassisted Tackles.	
Assisted Tackles	2 at Kansas ('15), vs. BYU ('16)
Total Tackles	
Tackles For Loss *	vs. Maryland ('15), at Texas Tech ('16)
Sacks1 \	vs. Maryland ('15), at Texas Tech ('16)
Forced Fumbles	
Fumble Recoverie	S
Interceptions	1 at Texas Tech
Pass Breakups	1 at Iowa State ('16)

Walters' Defensive Statistics

Year	GP	T/A/TT	TFL	Sacks	INT	PB	FF	FR
2016	11	16/4/20	2/12	1/9	1/0	1	0	0
2015	12	15/3/18	1/10	1/10	0	0	0	0
2014	6	1/0/1	0	0	0	0	0	0
2013	12	3/0/3	0	0	0	0	0	0
Totals	41	35/7/42	3/22	2/19	1/0	1	0	0



KYZIRWHITE

Height: 6-3 | Weight: 212 | Class: Junior Last School: Lackawanna College | Hometown: Macungie, Pa..

2016 Notes

- Has played in 11 career games with 11 starts
- ✓ Tied for the team lead in sacks (3) and is third in TFLs (6)
- Notched two solo tackles and had two PBUs at Iowa State
- Had seven tackles with a TFL and a forced fumble against Oklahoma
- Had a career-best two sacks for a loss of 11 yards with his first career forced fumble and fumble recovery while adding five tackles at Texas
- ✓ Had three tackles, all solo, against Kansas
- Recorded a pair of tackles at Oklahoma State
- ✓ Notched four solo tackles against TCU
- Led the team with five solo tackles at Texas Tech
- ✓ Recorded a sack for a loss of eight yards with six total tackles and a pass breakup against Kansas State
- Had one tackle for loss with a team-best and career-high nine tackles vs. BYU
- Was third on the team with seven tackles, all solo, including a tackle for a loss of two yards while making his first career start vs. Missouri

2016 Game-By-Game

2010 Game-Dy-	Game						
Opponent	UT/AT/TT	TFL	Sacks	FF	FR	Int	PBU
Missouri	7/0/7	1/2	0	0	0	0	0
Youngstown St.	1/1/2	0	0	0	0	0	0
BYU	6/3/9	1/1	0	0	0	0	0
Kansas State	5/1/6	1/8	1/8	0	0	0	1
Texas Tech	5/0/5	0	0	0	0	0	0
TCU	4/0/4	0	0	0	0	0	0
Oklahoma State	1/1/2	0	0	0	0	0	0
Kansas	3/0/3	0	0	0	0	0	0
Texas	4/1/5	2/11	2/11	1	1/0	0	0
Oklahoma	6/1/7	1/1	0	1	0	0	0
Iowa State	2/0/2	0	0	0	0	0	2
Baylor							
Totals	44/8/52	6/23	3/19	2	1/0	0	2

2016 Season-Game Bests

Unassisted Tackles	7 vs. Missouri
Assisted Tackles	3 vs. BYU
Total Tackles	9 vs. BYU
Tackles For Loss	2 at Texas
Sacks	2 at Texas
Forced Fumbles	1 at Texas, vs. Oklahoma
Fumble Recoveries	1 at Texas
Interceptions	
Pass Breakups	2 at Iowa State

White's Defensive Statistics

Year	GP	T/A/TT	TFL	Sacks	INT	PB	FF	FR
2016	11	44/8/52	6/23	3/19	0	2	2	1





2016 Notes

✓ Has played in 16 career games

- Ranks No. 39 nationally and No. 3 in the Big 12 in field goals per game
- Ranks No. 66 nationally and No. 4 in the Big 12 in field goal percentage
- Ranks No. 6 in the Big 12 in scoring
- Ranks No. 4 in Big 12 scoring by kickers
- Ranks No. 51 nationally in scoring
- Leads team in scoring with 88 points
- Hit a season and career long 44-yard field goal at Texas
- Converted on two of three field goal attempts vs. Kansas and connected on six PATs to total 12 points in the win
- Season and career-long 39-yard FG vs. Kansas
- Connected on two of three field goals at Oklahoma
- State with a long of 36 yards Connected on two of three field goals vs. TCU with a long of 38 yards
- \checkmark Two of three field goals at Texas Tech to go along with nine kickoffs for a 61.4 avg.
- Seven kickoffs vs. Youngstown State for a 63.0 average to go along with a 33-yard field goal
- ✓ 4-for-4 in field goals vs. Missouri with a long of 33 yards Seven kickoffs vs. Missouri, totalling 435 yards for a
- 62.1 average with four touchbacks

2016 Game-By-Game

Opponent	FGM/FGA	Pct.	Long	XP/XPA	Pts.
Missouri	4/4	1.000	33	2/2	14
Youngstown St.	1/2	.500	32	5/5	8
BYU	0/0	.000	0	5/5	5
Kansas State	0/0	.000	0	2/2	2
Texas Tech	2/3	.666	34	6/6	12
TCU	2/3	.666	38	4/4	10
Oklahoma State	2/3	.666	36	2/2	8
Kansas	2/3	.666	39	6/6	12
Texas	1/1	1.000	44	3/3	6
Oklahoma	0/0	0.00	0	4.4	4
Iowa State	0/0	0.00	0	7/7	7
Baylor					
Totals	14/19	.737	44	46/46	88

2016 FG SEQUENCE

Missouri	(19), (26), (21), (33)	
Youngstown St.	30, (32)	
BYU		
Kansas State		
Texas Tech	43, (34), (22)	
TCU.	47, (38), (26)	
Oklahoma State	(36), 39, (21)	
Kansas	(35), 27, (39)	
Texas	(44)	
Oklahoma		
Iowa State		
Baylor		

Numbers in (parentheses) indicate FG was made.

MOUNTAINEER SPECIAL TEAMS

2016 Season-Game Bests

Field Goals Made	4 vs. Missouri
Field Goals Attempted	4 vs. Missouri
Field Goal Percentage	1.000 vs. Missouri, Texas
Longest Field Goal	44 vs. Texas
Extra Points Made	7 vs. Iowa State
Extra Points Attempted	7 vs. Iowa State
Most Kickoff Yards	537 vs. Kansas
Best Kickoff Average	65.0 vs. Texas
Most Touchbacks	5 vs. Texas Tech

Molina's Field Goal Statistics

Year	FG/A	Pct.	1/29	30/39	40/49	50+	LG
2016	14/19	.737	6/7	7/9	1/3	0	44
2015	0	0	0	0	0	0	0
Totals	14/19	.737	6/7	7/9	1/3	0	44

Molina's Kickoff Statistics

Year	Kickoffs	Yards	Avg.	TB	
2016	71	4,094	57.7	21	
2015	8	510	63.8	3	
Totals	79	4,604	58.3	24	



Height: 6-4 | Weight: 213 | Class: Redshirt Sophomore Last School: University | Hometown: Morgantown, W.Va.

2016 Notes

- ✓ Has played in 11 career games
- ✓ Ranks No. 4 in the Big 12 in punting (42.5)
- Ranks No. 40 nationally in punting
- \checkmark Has five punts of 50 or more yards on the season and has placed 12 punts inside the opponents 20
- ✓ Averaged 40.0 yards in the snow, wind and cold vs. Oklahoma with a long punt of 47 yards
- Great effort at Texas swinging field position for the Mountaineers. Finished with five punts for a 44.6 avg., two punts of 50 yards and placed two inside the Longhorn 20
- Three punts for a 42. 7 avg. vs. Kansas with a long of 47 yards
- Three punts at Oklahoma State for 136 yards at a 45.3 average; long punt went for 49 yards
- Five punts vs. TCU for a 43.2 avg. with a long of 47 yards and placed two punts inside the 20 ✓ One punt at Texas Tech for 45 yards
- Four punts vs. Kansas State for a 40.0 avg. and a long of 46 yards. Also placed two punts inside the KSU 20
- \checkmark Three punts for a 41.0 avg. and a long of 46 yards vs. BYU
- ✓ Great day punting against Youngstown State with four punts for a 49.2 avg. Long punt went for 55 yards
- ✓ Booted five punts vs. Missouri for 227 yards and a 45.4 average
- Long punt went for 53 yards, and placed one punt inside the 20 vs. Missouri

2016 Game-Bv-Game

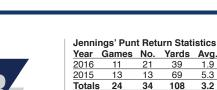
Opponent	Punts	Yds.	Avg.	Lg.	ΤB	FC	50+	I-20
Missouri	5	227	45.4	53	2	1	1	1
Youngstown St.	4	197	49.2	55	1	0	2	1
BYU	3	123	41.0	46	0	1	0	1
Kansas State	4	160	40.0	46	0	1	0	2
Texas Tech	1	45	45.0	45	0	0	0	0
TCU	5	216	43.2	47	0	1	0	2
Oklahoma State	3	136	45.3	49	1	1	0	0
Kansas	3	128	42.7	47	0	3	0	1
Texas	5	223	44.6	50	0	2	2	2
Oklahoma	5	200	40.0	47	0	4	0	0
Iowa State	6	217	36.2	49	0	3	0	2
Baylor								
Totals	44	1.872	42.5	55	4	17	5	12

2016 Season-Game Bests

Most Punts	5 vs. Iowa State
Longest Punt	55 vs Youngstown St.
Best Punting Average	49.2 vs. Youngstown St.
Punts Inside the 20-Yard Line2 vs	. 4 teams - latest lowa St.
Punts of More Than 50 Yards 2 v	vs. Youngstown St., Texas

Kinney's Punting Statistics

Year					тв	FC	50+	I-20
2016	44	1,872	42.5	55	4	17	5	12



11

13

Year Games No.

11

13

24

<u>2016</u>

2015

Totals

21

13

34

Jennings' Kickoff Return Statistics

5

6

39

69

108

21

117

138

Yards Avg.

1.9 0 18

5.3

3.2

21.0 0 21

23.4 0 35

23.0 0 35



TD Long

TD Long

0 21 21

0

Height: 6-0 | Weight: 198 | Class: Redshirt Junior Last School: Cleveland Heights | Hometown: Cleveland, Ohio

2016 Notes

✓ Has played in 36 career games

- Ranks No. 5 in the Big 12 and No. 59 nationally in kickoff return average
- Four kickoff returns for 86 yards vs. Oklahoma with a long of 26
- ✓ Two kickoff returns at Texas with a long of 20 yards
- Strong day vs. Kansas with two kickoff returns for 81 yards; Long return vs. Jayhawks went for 51 yards, and also collected a 30-yard return
- One kickoff return at Oklahoma State for 27 yards
- Two kickoff returns vs. TCU for 53 yards, with a long of 31
- \checkmark One kickoff return at Texas Tech for 25 yards
- Three kickoff returns vs. Kansas State for 56 yards with a long of 19 yards
- Six kickoff returns vs. BYU for a 19.8 avg. Long return went for 36 yards. Also turned in kickoff returns of 30 and 20 yards vs. the Cougars
- One kickoff return vs. Youngstown St. for 17 yards
- Returned two kickoffs vs. Missouri for 64 yards. Long return went for 34 yards

2016 Game-By-Game Kickoff Return Statistics

Opponent	No.	Yards	Avg.	TDs	Long
Missouri	2	64	32.0	0	34
Youngstown St.	1	17	17.0	0	17
BYU	6	119	19.8	0	36
Kansas State	3	56	18.7	0	19
Texas Tech	1	25	25.0	0	25
TCU	2	53	26.5	0	31
Oklahoma State	1	27	27.0	0	27
Kansas	2	81	40.5	0	51
Texas	2	25	12.5	0	20
Oklahoma	4	86	21.5	0	26
Iowa State	1	11	11.0	0	11
Baylor					
Totals	25	564	22.6	0	51

2016 Single-Game Bests

Kickoff Returns	6 vs. BYU
Kickoff Return Yards	
Touchdowns	
Long Return	

Career Bests

Kickoff Returns	6 vs. BYU ('16)
Kickoff Return Yards	. 185 at Baylor ('15)
Touchdowns	1 at Baylor ('15)
Long Return	100 at Baylor ('15)

Gibson's Kickoff Return Statistics

Year	Games	NO.	Yards	Avg.	ID	Long	
2016	11	25	564	22.6	0	51	_
2015	13	11	361	32.8	1	100	
2014	12	13	250	19.2.	0	42	
Totals	36	49	1,175	24.0	1	100	



Height: 6-2 | Weight: 203 | Class: Sophomore Last School: Colonial Forge | Hometown: Stafford, Va.

2016 Notes

- ✓Has played in 24 career games
- Two punt returns vs. TCU for nine yards
- ✓ One kickoff return vs. Youngstown St. for 21 yards to go along with a long punt return of 18 yards
- Returned four punts vs. Missouri with a long of eight vards

2016 Game-By-Game Punt Return Statistics

Opponent	No.	Yards	Avg.	TDs	Long
Missouri	4	7	1.8	0	8
Youngstown St.	2	17	8.5	0	18
BYU	0	0	0.0	0	0
Kansas State	3	-4	-1.3	0	4
Texas Tech	2	4	2.0	0	3
TCU	2	9	4.5	0	9
Oklahoma State	2	1	0.50	0	2
Kansas	2	2	1.0	0	8
Texas	3	-3	-1.0	0	1
Oklahoma	1	6	6.0	0	6
Iowa State					
Baylor					
Totals	21	39	1.9	0	18

2016 Game-By-Game Kickoff Return Statistics

Opponent	No.	Yards	Avg.	TDs	Long
Missouri	0	0	0.0	0	0
Youngstown St.	1	21	21.0	0	21
BYU	0	0	0.0	0	0
Kansas State	0	0	0.0	0	0
Texas Tech	0	0	0.0	0	0
TCU	0	0	0.0	0	0
Oklahoma State	0	0	0.0	0	0
Kansas	0	0	0.0	0	0
Texas	0	0	0.0	0	0
Oklahoma	0	0	0.0	0	0
Iowa State	0	0	0.0	0	0
Baylor					
Totals	1	21	21.0	0	21

2016 Single-Game Bests

Punt Returns	4 vs. Missouri
Punt Return Yards	17 vs. Youngstown St.
Touchdowns	-
Long Punt Return	18 vs. Youngstown St
Kickoff Returns	1 vs. Youngstown St.
Kickoff Return Yards	
Touchdowns	-
Long Kickoff Return	
Career Bests	

Punt Returns	4 vs. Missouri ('16)
Punt Return Yards	21 vs. Arizona State ('15)
Touchdowns	
Long Return	21 vs. Arizona State ('15)
Kickoff Returns	
Kickoff Return Yards	
Touchdowns	

🚹 WVUFootball

35

2016 MOUNTAINEER ROSTER

No.	Name	Pos.	Ht.	Wt.	CI.	Exp.	Hometown/High School/Previous College
1	Antonio Crawford	CB	5-10	185	r-Sr.	RS	Tampa, Fla./H.B. Plant/Miami
1	Shelton Gibson	WR	6-0	198	r-Jr.	2vl	Cleveland, Ohio/Cleveland Heights
2	Jeremy Tyler	S	5-11	207	Sr.	3vl	Lithonia, Ga./Martin Luther King
2	Ka'Raun White	WR	6-1	200	r-Jr.	1vl	Macungie, Pa./Lackawanna College/Emmaus
3	Al-Rasheed Benton	LB	6-1	237	r-Jr.	2vl	Newark, N.J./Shabazz
3	Skyler Howard	QB	6-0	210	Sr.	2vl	Fort Worth, Texas/Brewer/Riverside City College
4	Kennedy McKoy	RB	6-0	204	Fr.	HS	Lexington, N.C./North Davidson
5	Jovon Durante	WR	6-0	172	So.	1vl	Hollywood, Fla./Miramar
5	Xavier Preston	LB	6-2	240	Jr.	2vl	Stuart, Fla./Jensen Beach
6	Dravon Askew-Henry	S	5-11	200	Jr.	2vl	Aliquippa, Pa./Aliquippa
6	Daikiel Shorts Jr.	WR	6-1	200	Sr.	2vi 3vl	Clayton, N.J./Eastern Christian
7	Khairi Sharif	S	5-8	184	r-Sr.	1vl	Houston, Texas/Bellaire/Cisco JC
7	Brendan Ferns	LB	5-8 6-2	228	Fr.	HS	St. Clairsville, Ohio/St. Clairsville
					r-Sr.		
7	Rushel Shell	RB	5-10	225		2vl	Hopewell, Pa./Hopewell/Pitt
8	Marcus Simms	WR	6-1	202	Fr.	HS	Sandy Spring, Md./Sherwood
8	Kyzir White	S	6-3	212	Jr.	JC	Macungie, Pa./Emmaus/Lackawanna College
9	Steven Smothers	WR	5-9	158	Fr.	HS	Baltimore, Md./Franklin
9	Jovanni Stewart	S	5-8	195	Fr.	HS	Katy, Texas/Katy
10	Cody Saunders	QB	6-1	210	Fr.	HS	Panama City Beach, Fla./Arnold
10	Dylan Tonkery	S	6-0	208	Fr.	HS	Bridgeport, W.Va./Bridgeport
11	Chris Chugunov	QB	6-1	206	r-Fr.	RS	Skillman, N.J./Montgomery
11	David Long	LB	5-11	223	r-Fr.	RS	Cincinnati, Ohio/Winton Woods
12	Gary Jennings	WR	6-2	203	So.	1vl	Stafford, Va./Colonial Forge
13	Will Grier	QB	6-1	212	r-So.	TR	Davidson, N.C./Davidson Day School/Florida
13	Rasul Douglas	CB	6-2	203	r-Sr.	1vl	East Orange, N.J./ East Orange/Nassau CC
14	Nana Kyeremeh	CB	5-10	191	r-Sr.	2vl	Worthington, Ohio/Thomas Worthington
15	Billy Kinney	K/P	6-4	213	r-So.	SQ	Morgantown, W.Va./University
15	Kody Shearer	S	5-9	163	Fr.	HS	Morgantown, W.Va./Morgantown
16	Toyous Avery	S	5-10	200	r-So.	HS	Covington, Ga./Newton/Coffeyville CC
17	William Crest Jr.	S	6-1	214	r-So.	1vl	Baltimore, Md./Dunbar
17	Mitch Chugunov	WR	6-0	168	Fr.	HS	Skillman, N.J./Montgomery
18	Marvin Gross Jr.	S	6-3	195	r-Jr.	2vl	Baltimore, Md./Dunbar
18	Chase Ridley	WR	5-8	142	Fr.	HS	Charlotte, N.C./Stone Bridge (Va.)
19	Elijah Battle	CB	5-11	189	Jr.	HS	Linden, N.J./Barringer/Dodge City CC
19	Evan Staley	К	6-0	177	Fr.	HS	Romney, W.Va./Hampshire
20	Elijah Drummond	TE/FB	6-0	220	Fr.	HS	Bridgeport, W.Va./Bridgeport
20	Jacquez Adams	CB	5-10	166	Fr.	HS	Reisterstown, Md./Milford Academy
22	Jarrod Harper	S	6-0	210	r-Sr.	3vl	Frostburg, Md./Mountain Ridge
23	Jordan Adams	CB	5-11	176	r-Fr.	RS	Reisterstown, Md./Franklin
23	Jashawn Banks	RB	5-10	206	Fr.	TR	Ashburn, Va./Broad Run/Fork Union
24	Maurice Fleming	CB	5-11	203	r-Sr.	JC	Chicago, III./Currie Metropolitan/Iowa
25	Justin Crawford	RB	5-11	198	Jr.	JC	Columbus, Ga./Hardaway/Northwest Mississippi CC
26	Conner Watts	WR	5-10	206	Fr.	HS	Hurricane, W.Va./Hurricane
26	Deamonte Lindsay	S	6-2	197	r-Fr.	RS	Martinsburg, W.Va./Martinsburg
27	Chris Parry	WR	5-9	182	r-So.	SQ	Niles, Ohio/Niles
27	Sean Walters	LB	6-2	227	r-Sr.	2vl	Hollywood, Fla./Hallandale
28	Elijah Wellman	TE/FB	6-1	240	r-Jr.	2vl	Huntington, W.Va./Spring Valley
28	Jake Long	CB	5-11	185	Fr.	HS	Columbus, Ohio/Hamilton Township
20 29	Sean Mahone	CB	5-11	202	Fr.	HS	Liberty Township, Ohio/Lakota West
	Druw Bowen	WR	6-2	202	Fr.	HS	
30							Charleston, W.Va./George Washington
30	Justin Arndt	LB	5-11	214	r-Sr.	3vl	Martinsburg, W.Va./Martinsburg
31	Zach Sandwisch	LB	6-2	222	Fr.	HS	Woodville, Ohio/Central Catholic
32	Dante Bonamico	S	5-8	180	Fr.	HS	Bridgeport, W.Va./Bridgeport
32	Martell Pettaway	RB	5-10	203	Fr.	HS	Detroit, Mich./Martin Luther King
33	Brandan Rivers	S	6-0	185	r-So.	SQ	Hubbard, Ohio/Hubbard
34	Shea Campbell	LB	6-0	226	r-Fr.	RS	Morgantown, W.Va./Morgantown
35	Brady Watson	RB	5-7	204	r-Fr.	RS	Ridgeley, W.Va./Frankfort
36	Carter Walburn	LB	6-1	217	Fr.	HS	Martinsburg, W.Va./Martinsburg
37	Kevin Williams	CB	5-11	196	r-Fr.	RS	Pompano Beach, Fla./Blanche Ely
38	Shane Commodore	S	6-0	207	r-Jr.	SQ	Morgantown, W.Va./Morgantown
No.	Name	Pos.	Ht.	Wt.	CI.	Exp.	Hometown/High School/Previous College

2016 MOUNTAINEER ROSTER

	LOID MOONTAINEER ROO						
39	Mark Shaver	S	5-10	195	r-Jr.	RS	Huntington, W.Va./Huntington/Marshall
40	Mike Daniels	CB	5-10	205	Jr.	JC	Miami, Fla./South Dade/Globe Tech CC
41	Osman Kamara	S	6-0	197	Fr.	HS	Harrisburg, Pa./Bishop McDevitt
41	Alex Brooks	TE/FB	5-11	235	r-Jr.	SQ	Cleveland, Ohio/Mayfield
42	Logan Thimons	LB	6-1	235	Fr.	HS	Sarver, Pa./Freeport Area
43	Luke Williams	LB	6-0	222	Fr.	HS	Parkersburg, W.Va./Parkersburg South
43	R.C. Brunstetter	LS	6-3	235	r-So.	RS	Mocksville, N.C./Davie
44	Hodari Christian II	LB	6-0	225	r-Jr.	SQ	McKeesport, Pa./McKeesport
45	Adam Hensley	LB	6-2	225	Fr.	HS	Centerville, Ohio/Centerville
46	Reese Donahue	DL	6-4	260	Fr.	HS	Ona, W.Va./Cabell Midland
47	Michael Ferns	TE/FB	6-2	245	r-So.	RS	St. Clairsville, Ohio/Michigan
47	Jonah Campbell	LB	6-0	235	Fr.	HS	Morgantown, W.Va./Morgantown
48	Mike Molina	К	5-8	180	r-Jr.	SQ	Hurricane, W.Va./Hurricane
49	Darrien Howard	DL	6-1	300	Sr.	3vl	Dayton, Ohio/Chaminade-Julienne
50	Troy Lilly	LB	6-0	220	r-Fr.	RS	Beckley, W.Va./Woodrow Wilson
51	Kyle Poland	LS	6-1	230	Fr.	HS	Morgantown, W.Va./Morgantown
52	Max Chefren	LB	6-1	215	r-Fr.	RS	Parkersburg, W.Va./Parkersburg
52	Nick Meadows	LS	5-11	236	r-Jr.	SQ	Williamstown, W.Va./Williamstown
53	Colton McKivitz	OL	6-7	304	r-Fr.	RS	Jacobsburg, Ohio/Union Local
54	Ja'HShaun Seider	OL	6-3	287	r-Fr.	RS	Belle Glade, Fla./Glades Central
55	Yodny Cajuste	OL	6-5	304	r-So.	1vl	Miami, Fla./Miramar
56	Grant Lingafelter	OL	6-6	308	r-Jr.	1vl	Chagrin Falls, Ohio/Chagrin Falls
57	Adam Pankey	OL	6-5	316	r-Sr.	3vl	Hamilton, Ohio/Hamilton
59	Jonathan Szymczek	DL	6-2	215	Fr.	HS	Erie, Pa./Cathedral Prep
61	Zach Davis	OL	6-2	299	Fr.	HS	St. Mary's, W.Va./St. Mary's
62	Kyle Bosch	OL	6-5	304	r-Jr.	1vl	St. Charles, III./St. Francis/Michigan
63	Kyle Ayers	DL	5-11	301	Fr.	HS	Beckley, W.Va./Woodrow Wilson
65	Tyler Orlosky	OL	6-4	296	r-Sr.	3vl	Cleveland, Ohio/St. Edward
67	Alec Shriner	DL	6-4	300	r-Fr.	RS	Oviedo, Fla./Oviedo
68	Dontae Angus	OL	6-6	328	r-So.	SQ	Philadelphia, Pa./Martin Luther King
69	Brendan Willis	OL	6-3	282	r-Jr.	SQ	Centreville, Va./Centreville
70	D.J. Carozza	DL	5-11	305	r-Jr.	SQ	Parkersburg, W.Va./Parkersburg
70	Tony Matteo	OL	6-4	302	r-Sr.	2vl	Clinton, Ohio/Manchester
73	Josh Sills	OL	6-5	316	Fr.	HS	Byesville, Ohio/Meadowbrook
74	Sylvester Townes	OL	6-6	310	r-Sr.	SQ	Memphis, Tenn./Germantown/Coahoma CC
76	Chase Behrndt	DL	6-4	308	Fr.	HS	Wildwood, Mo./Lafayette
77	Marcell Lazard	OL	6-6	306	r-Jr.	1vl	Bloomfield, N.J./Bloomfield
78	Jacob Buccigossi	OL	6-3	294	Fr.	HS	Pittsburgh, Pa./North Hills
79	Matt Jones	OL	6-3	316	r-Fr.	RS	Hubbard, Ohio/Hubbard
80	Jonn Young	K/P	6-0	202	Fr.	HS	Advance, N.C./Davie
81	Trevon Wesco	TE/FB	6-4	261	r-So.	JC	Martinsburg, W.Va./Musselman/Lackawanna College
82		WR WR	6-1 6-2	221	r-Sr.	2vl HS	Miami, Fla./Miramar
83	Seth Aungst	TE/FB	6-2 6-5	200 245	Fr. Fr.		Hollidaysburg, Pa./Hollidaysburgz Loveland, Ohio/Loveland
84	Matt Bezjak Biolog Bogoro	WR	6-5 6-1	245	r-So.	HS SQ	
85	Ricky Rogers	WR	5-9	203 148	Fr.		Monroeville, Pa./Gateway Fairmont, W.Va./Fairmont Senior
86 87	Nick Davisson Stone Wolfley	TE/FB	6-4	252	r-Fr.	HS RS	Morgantown, W.Va./Morgantown
88	Adam Shuler II	DL	6-4	267	r-Fr.	RS	Longwood, Fla./Lyman
89	Rob Dowdy	OL	6-5	296	r-Fr.	RS	Westerville, Ohio/Westerville South
90	Matt Vucelik	TE/FB	5-11	221	r-Fr.	RS	McMechen, W.Va./Bishop Donahue
91	Nate Green	TE/FB	6-4	257	Fr.	HS	Wellsburg, W.Va./Brooke
92	Jon Lewis	DL	6-3	270	r-Jr.	SQ	Morgantown, W.Va./University
92 93	John Groh	DL	6-2	240	r-Fr.	RS	Lebanon, Pa./Lebanon Catholic
93 95	Christian Brown	DL	6-2	305	r-Sr.	3vl	Fort Myers, Fla./Bridgeton
96	Jaleel Fields	DL	6-1	295	r-So.	SQ	Aliquippa, Pa./Aliquippa
97	Noble Nwachukwu	DL	6-2	275	r-Sr.	3vl	Wylie, Texas/Wylie
98	Jeffery Pooler	DL	6-2	284	Fr.	HS	Dayton, Ohio/Dunbar
99	Xavier Pegues	DL	6-2	280	r-Jr.	RS	Oxford, Miss./ Oxford/Itawamba CC



¥

WEST VIRGINIA'S 20-YARD PLAYS IN 2016

OFFENSE

UFFENJE	on <i>(</i>), (,), (,), (,), (,), (,), (,), (,), (,), (,), (,), (,), (,), (,), (,), (,), (,), (,), (,), (,), (,), (,), (,), (,), (,), (,), (,), (,), (,), (,), (,), (,), (,), (,), (,), (,), (,), (,), (,), (,), (,), (,), (,), (,), (,), (,), (,), (,), (,), (,), (,), (,), (,), (,), (,), (,), (,), (,), (,), (,), (,), (,), (,), (,), (,), (,), (,), (,), (,), (,), (,), (,), (,), (,), (,), (,), (,), (,), (,), (,), (,), (,), (,), (,), (,), (,), (,), (,), (,), (,), (,), (,), (,), (,), (,), (,), (,), (,), (,), (,), (,), (,), (,), (,), (,), (,), (,), (,), (,), (,), (,), (,), (,), (,), (,), (,), (,), (,), (,), (,), (,), (,), (,), (,), (,), (,), (,), (,), (,), (,), (,), (,), (,), (,), (,), (,), (,), (,), (,), (,), (,), (,), (,), (,), (,), (,), (,), (,), (,), (,), (,), (,), (,), (,), (,), (,), (,), (,), (,), (,), (,), (,), (,), (,), (,), (,), (,), (,), (,), (,), (,), (,), (,), (,), (,), (,), (,), (,), (,), (,), (,), (,), (,), (,), (,), (,), (,), (,), (,), (,), (,), (,), (,), (,), (,), (,), (,), (,), (,), (,), (,), (,), (,), (,), (,), (,), (,), (,), (,), (,), (,), (,), (,), (,), (,), (,), (,), (,), (,), (,), (,), (,), (,), (,), (,), (,), (,), (,), (,), (,), (,), (,), (,), (,), (,), (,), (,), (,), (,), (,), (,), (,), (,), (,), (,), (,), (,), (,), (,), (,), (,), (,), (,), (,), (,), (,), (,), (,), (,), (,), (,), (,), (,), (,), (,), (,), (,), (,), (,), (,), (,), (,), (,), (,), (,), (,), (,), (,), (,), (,), (,), (,), (,), (,), (,), (,), (,), (,), (,), (,), (,), (,), (,), (,), (,), (,), (,), (,), (,), (,), (,), (,), (,), (,), (,), (,), (,), (,), (,), (,), (,), (,), (,), (,), (,), (,), (,), (,), (,), (,), (,), (,), (,), (,), (,), (,), (,), (,), (,), (,), (,), (,), (,), (,), (,), (,), (,), (,), (,), (,), (,
71/TD	Gibson pass from Howard (Iowa State)
	Crawford rush (Oklahoma)
	Gibson pass from Howard (Oklahoma)
	Gibson pass from Howard (YSU)
54/TD	Gibson pass from Howard (YSU)
53/TD	White pass from Howard (YSU
	Shorts pass from Howard (Texas Tech)
	Gibson pass from Howard (Kansas State)
51	Durante pass from Howard (Texas Tech)
	Gibson pass from Howard (lowa State)
30	Cimmo pass from Howard (lowe State)
	Simms pass from Howard (Iowa State)
47	Jennings pass from Howard (Texas Tech)
	Gibson pass from Howard (Kansas State)
	Gibson pass from Howard (YSU)
	Crawford rush (Oklahoma)
	Crawford rush (Oklahoma)
44	McKoy rush (Kansas)
40	Gibson pass from Howard Kansas)
	Gibson pass from Howard (Iowa State)
38	McKoy rush (Texas Tech)
38	Howard rush (lowa State
	Crawford rush (Kansas)
37/TD	White pass from Howard (Oklahoma)
36	
<u></u>	Durante pass from Howard (Texas)
<u> </u>	
30	Crawford rush (Oklahoma)
	Crawford rush (Oklahoma)
	Gibson pass from Howard (BYU)
35	McKoy rush (Texas Tech)
	White pass from Howard (Iowa State)
33/TD	Howard rush (Kansas)
32	Gibson pass from Howard (BYU)
32/TD	Gibson pass from Howard (Kansas)
31	Shorts pass from Howard (Kansas State)
	J. Crawford rush (Missouri
29/TD	
20	
	Shorts pass from Howard (Texas Tech)
2//10	Crawford rush (Kansas)
	Gibson pass from Howard (BYU)
	McKoy rush (TCU)
	White pass from Howard (Missouri)
25	Gibson rush (Kansas)
25	Pettaway pass from Howard (Iowa State)
24	
24	White pass from Howard (TCU)
	McKoy rush (Kansas)
	Crawford 25 rush (Kansas)
	Shell rush (Missouri)
23	
20	
	Shorts pass from Howard (Iowa State)
<u> </u>	Shell pass from Howard (Missouri)
	McKoy rush (YSU)
	Gibson pass from Howard (TCU)
22/TD	Howard 22 rush (Kansas)
22	Shorts pass from Howard (Kansas)
21	Shell rush (YSU)
21/TD	McKoy pass from Howard (YSU)
	Crawford rush (Kansas State)
21	
	Shorts pass from Howard (Kansas)
	Howard rush (Missouri)
۷	Shell rush (Missouri)

20	
	Shorts pass from Howard (YSU)
20	
20	Howard rush (Texas Tech)
20	White pass from Howard (Texas Tech)
20	
20	White pass from Howard (Oklahoma St.)
	Crawford rush (Oklahoma St.)
20	Durante rush (Oklahoma St.)
	Durante pass from Howard (Oklahoma)

DEFENSE

54/TD	Douglas interception return	(BYU)
37		

SPECIAL TEAMS

	Gibson kickoff return (Kansas)
44/FG	Molina field goal (Texas)
39/FG	Molina field goal (Kansas)
38/FG	Molina field goal (TCU)
	Lambert field goal (Kansas State)
36/FG	
36	Gibson kickoff return (BYU)
35/FG	Molina field goal (Kansas)
34	Gibson kickoff return (Missouri)
	Molina field goal (Texas Tech)
33/FG	Molina field goal (Missouri)
32/FG	Molina field goal (YSU)
31	Gibson kickoff return (TCU)
30	Gibson kickoff return (Missouri)
30	Gibson kickoff return (BYU)
30	Gibson kickoff return (Kansas)
27	Gibson Kickoff return (Oklahoma St.)
26/FG	Molina field goal(Missouri)
26/FG	Molina field goal (TCU)
26	Gibson kickoff return (Oklahoma)
25	Gibson kickoff return (Texas Tech)
23	Gibson kickoff return (Oklahoma)
22	Gibson kickoff return (TCU)
22/FG	Molina field goal (Texas Tech)
21/FG	Molina field goal (Missouri)
21	Jennings kickoff return (YSU)
21/FG	Molina field goal (Oklahoma St.)
20	Gibson kickoff return (BYU)
20	Gibson kickoff return (Texas)



WEST VIRGINIA OPPONENT'S 20-YARD PLAYS IN 2016

39	
37/FG	McCrane field goal (Kansas State)
32/FG	Grogan field goal (Oklahoma St.)
32/FG	Netten field goal (lowa State)
31/FG	McCrane field goal (Kansas State)
31/FG	Netten field goal (lowa State)
30	Pringle kickoff return (Kansas State)
30	Gray kickoff return (TCU)
30/FG	
30	Gray kickoff return (TCU)
	Sanders kickoff return (Oklahoma St.)
	Mixon kickoff return (Oklahoma)
	Netten field goal (lowa State)
27/FG	Domingue field goal (Texas)
27	
25	
25/FG	Almond field goal (BYU)
	Grogan field goal (Oklahoma St.)
	McCann field goal (Missouri)
24	Bailey kickoff return (YSU)
24	
22/FG	Almond field goal (BYU)
	McCrane field goal (Kansas State)
	Grogan field goal (Oklahoma St.)
	Crockett kickoff return (Missouri)
	Sanders kickoff return (Oklahoma St.)
	Mixon kickoff return (Oklahoma)

OFFENSE	
75/TD	Westbrook pass from Mayfield (Oklahoma)
74/TD	Bailey pass from Davis (YSU)
67	Lazard pass from Park (Iowa State)
56	Williams rush (BYU)
46	
45/TD	Taylor pass from Stanley (Kansas)
44/TD	Giles pass from Mahomes (Texas Tech)
42	Barbel pass from Cozart (Kansas)
41	Deshaunte 41 pass from Park (Iowa State)
	Zunica pass from Sims (Kansas)
37	Burton pass from Ertz (Kansas State)
37	
34	
33	Washington pass from Rudolph (Oklahoma St.)
32	Sims pass from Cozart (Kansas)
32	Sims pass from Stanley (Kansas)
	Leonard 32 pass from Buechele (Texas)
30	
	Leonard pass from Buechele (Texas)
28	
28	Leonard pass from Buechele (Texas)
27	
26	Black pass from Lock (Missouri)
26	
25	Black pass from Lock (Missouri)
	Juergens pass from Hill (BYU)
25	
25	
	Stanley rush (Kansas)
23	
23	Jarwin pass from Rudolph (Oklahoma St.)
23	Buechele rush (Texas)
	Scott pass from Davis (YSU)
22	
22	
	Zanders rush (Missouri)
	Scott pass from Davis (YSU)
21/TD	Juergens pass from Hill (BYU)
21	Foreman rush (Texas)
	Perine rush (Oklahoma)
	Ertz rush (Kansas State)
20	
<u>۲</u> ۷	(Okianoma)

DEFENSE 80/TD	
	Richards interception return (Oklahoma St.)
20	Pau'u interception return (BYU)

SPECIAL TEAMS

97/TD	Nwangwu kickoff return (Iowa State)
	Pringle kickoff return (Kansas State)
	Aleva kickoff return (BYU)
46	Davis kickoff return (Texas Tech)
	Hatfield field goal (Texas Tech)
41	
40/FG	Netten field goal (lowa State)
42/FG 41	

@WVUFootball

WVUFootball



WEST VIRGINIA'S 2016 SCORING DRIVES

Opponent	Plays	Yds	Time	Result
Missouri	11	60	4:59	Molina 19 FG
Missouri	9	88	2:50	Shell 23 rush
Missouri	10	67	3:25	Molina 26 FG
Missouri	8	70	2:19	J. Crawford 1 rush
Missouri	12	67	4:41	Molina 21 FG
Missouri	9	60	3:21	Molina 33 FG
YSU	8	80	2:43	White 53 pass from Howard
YSU	6	86	2:09	Gibson 54 pass from Howard
YSU	9	86	3:05	Shorts 11 pass from Howard
<u>YSU</u> YSU	<u>14</u> 1	65	4:42	Molina 32 FG Gibson 57 pass from Howard
YSU	7	<u>57</u> 75	0:09 3:07	McKov 21 pass from Howard
BYU	13	88	5:38	Shell 6 rush
BYU	12	86	4:27	Shell 2 rush
BYU	0	0	0:00	Douglas 54 interception return
BYU	4	59	1:30	Howard 5 rush
BYU	12	99	4:18	Shorts 9 pass from Howard
Kansas State	9	55	3:36	Lambert 37 FG
Kansas State	8	73	3:08	Crawford 1 rush
Kansas State	9	57	2:07	Durante 7 pass from Howard
Texas Tech	9	91	2:59	Crawford 10 rush
Texas Tech	7	58	1:34	Molina 34 FG
<u>Texas Tech</u>	10	89	4:05	Crawford 5 pass from Howard
<u>Texas Tech</u>	7	72	1:56	Howard 8 rush
Texas Tech		70	4:00	Molina 22 FG
Texas Tech	8	83	2:58	Howard 1 rush
Texas Tech	3	32	1:21	Shell 14 rush
Texas Tech	10	75	5:57	Shell 3 rush
TCU TCU	<u>3</u> 3	<u>17</u> 58	0:56 0:57	Shorts 10 pass from Howard
TCU	5	<u>58</u> 67	1:45	Gibson 22 pass from Howard Jennings 11 pass from Howard
TCU	15	<u> </u>	7:36	Molina 38 FG
TCU	11	<u> </u>	5:17	While 16 pass from Howard
TCU	10	75	5:51	Molina 26 FG
Oklahoma St.	11	56	4:03	Molina 36 FG
Oklahoma St.	12	75	4:57	Gibson 19 pass from Howard
Oklahoma St.	9	75	2:18	Howard 12 rush
Oklahoma St.	10	79	4:14	Molina 21 FG
Kansas	6	57	1:41	Molina 35 FG
Kansas	5	77	1:37	Howard 22 rush
Kansas	4	52	1:13	Howard 33 rush
<u>Kansas</u>	7	72	2:55	Shorts 7 pass from Howard
Kansas	5	56	0:52	Gibson 19 pass from Howard
Kansas	4	65	1:20	Crawford 27 rush
Kansas	5	67	2:11	Gibson 32 pass from Howard
Kansas	6	23	1:43	Molina 39 FG
Texas	13	48	4:39	Molina 44 FG
<u>Texas</u>	9	66	2:51	McKoy 8 rush
Texas	<u>6</u> 14	70	1:44	White 29 pass from Howard
<u>Texas</u>	6	79	<u>5:34</u> 1:13	McKoy 3 rush Durante 20 pass from Howard
<u>Oklahoma</u> Oklahoma	5	<u>60</u> 63	1:37	Howard 6 rush
Oklahoma	4	79	0:56	Howard 9 rush
Oklahoma	7	85	2:24	White 37 pass from Howard
lowa State	7	49	2:15	White 34 pass from Howard
lowa State	4	<u>45</u> 54	1:14	McKov 3 rush
lowa State	4	61	1:36	Simms pass from Howard
lowa State	2	80	0:38	Gibson 71 pass from Howard
lowa State	8	86	3:24	Pettaway 4 rush
lowa State	7	88	3:03	Gibson 40 pass from Howard
lowa State	5	47	2:14	Wesco 6 pass from Howard



WEST VIRGINIA OPPONENT'S 2016 SCORING DRIVES

Opponent	Plavs	Yds	Time	Result
Missouri	9	68	2:30	McCann 24 FG
Missouri	10	80	2:00	Black 8 pass from Lock
YSU	9	72	4:21	Ruiz 1 rush
YSU	3	80	1:17	Bailey 74 pass from Davis
YSU	9	57	3:18	Hosick 15 rush
BYU	12	78	6:33	Juergens 25 pass from Hill
BYU	5	55	1:39	Almond 22 FG
BYU	10	43	2:14	Almond 25 FG
BYU	8	57	4:08	Williams 7 rush
BYU	8	67	2:01	Williams 3 rush
BYU	9	79	2:01	Laulu-Pututau 18 pass form Hill
Kansas State	7	48	2:43	Ertz 2 rush
Kansas State	9	49	3:46	McCrane 37 FG
Kansas State	11	83	5:25	McCrane 31 FG
Kansas State	9	37	4:38	McCrane 22 FG
Texas Tech	9	74	2:59	Giles 44 pass from Mahomes
Texas Tech	10	51	4:56	Hatfield FG
Texas Tech	8	48	2:11	Giles 16 pass from Shimonek
TCU	11	62	5:22	Hatfield 30 FG
TCU	12	76	5:14	Austin 11 pass from Hill
Oklahoma St.	8	49	3:55	Grogan 32 FG
Oklahoma St.	10	71	3:22	Grogan 25 FG
Oklahoma St.	2	13	0:41	Lacy 5 pass from Rudolph
Oklahoma St.	15	78	5:01	McCleskev 3 pass from Rudolph
Oklahoma St.	3	9	1:18	Rudolph 2 rush
Oklahoma St.	9	67	3:43	Lacy 7 pass from Rudolph
Oklahoma St.	4	4	2:38	Grogan 22 FG
Kansas	5	29	1:37	Kinner 2 rush
Kansas	7	74	2:33	Tavlor 45 pass from Stanley
Kansas	4	80	1:03	Sims 11 pass from Stanley
Texas	12	65	2:59	Domingue 27 FG
Texas	5	58	1:44	Buechele 10 rush
Texas	21	84	6:48	Domingue 19 FG
	9	80	2:12	Johnson 20 pass from Buechele
<u>Texas</u> Oklahoma	6	34	2:50	Perine 2 rush
Oklahoma	3	<u> </u>	0:54	Westbrook 75 pass from Mayfield
	9		3:52	Mead 5 pass from Mayfield
<u>Oklahoma</u>	8	<u>78</u> 96	<u>3:52</u> 3:49	Mixon 5 rush
Oklahoma	<u> </u>	<u>96</u> 97		
Oklahoma			5:46	Perine 9 rush
Oklahoma	0	0	0:00	Evans 80 interception return
Oklahoma		65	5:21	Mayfield 1 rush
Oklahoma	5	28	2:58	Mayfield 1 rush
lowa State	6	27	1:56	Netten 40 FG
lowa State	0	0	0:00	Nwangwu 97 kickoff return
lowa State	7	79	2:03	Netten 28 FG
lowa State	10	55	3:29	Netten 32 FG
lowa State	9	56	3:04	Netten 31 FG

TOP GAME PERFORMANCES

WEST 100-y	Virginia 'Ard Rusher	s						
Date 11/26 11/19 11/5 11/5 10/22 10/15 10/1 9/3	Opponent Iowa State Oklahoma Kansas TCU Texas Tech Kansas St. Missouri	Player M. Pettaway J. Crawford J. Crawford K. McKoy R. Shell R. Shell J. Crawford J. Crawford	Att. 30 24 13 18 24 21 18 21	Yards 181 331 129 127 117 104 104 101	Avg. 6.0 13.8 9.9 7.1 4.9 5.0 5.8 4.8	TD 1 0 1 0 2 1 1	Long 23 61 37 44 20 14 21 29	
100-Y	ARD RECEIVI	ERS						
Date 11/26 11/5 10/15 10/15 10/1 9/24 9/10 9/3	Opponent Iowa State Kansas Texas Tech Kansas St. BYU YSU Missouri	Player S. Gibson D. Shorts S. Gibson D. Shorts S. Gibson S. Gibson S. Gibson D. Shorts	Rec. 3 7 4 3 3 4 6 8	Yards 161 104 102 100 104 144 171 131	Avg. 53.7 14.9 25.5 33.3 34.7 36.0 28.5 16.4	TD 2 1 2 0 0 0 2 0	Long 71 22 40 53 52 51 57 29	
	ARD PASSER							
Date 11/26 10/15 9/10 9/24	Opponent Iowa State TTU YSU BYU	Player S. Howard S. Howard S. Howard S. Howard	Comp. 12 21 20 31	Att. 21 31 33 40	Yards 330 318 389 332	TD 5 1 5 1	Long 71 53 57 51	
	ACKLES							
Date 11/19 11/19 11/12 11/12 9/10	Opponent Oklahoma Oklahoma Texas Texas YSU	Player A. Benton D. Howard D. Long J. Arndt R. Douglas	Solo 10 7 11 9	Assi 4 3 3 1 2	st To 1- 1- 1- 1- 1- 1-	4 0 0 1 2 1	FL Sack 0 0 /4 1/4 /7 1/7 5/0 0	

Opponent 100-Yard Rushers

Date	Opponent	Player	Att.	Yards	Avg.	TD	Long
11/26	Iowa State	D. Montgomery	21	141	6.7	0	46
11/19	Oklahoma	S. Perine	31	160	5.2	2	21
11/19	Oklahoma	J. Mixon	24	147	6.1	1	21
11/12	Texas	D. Foreman	35	167	4.8	0	32
10/22	TCU	K. Hicks	15	103	6.9	0	18
9/24	BYU	J. Williams	24	169	7.0	2	56
9/24	BYU	T. Hill	13	101	7.8	0	27

100-YARD RECEIVERS

Date	Opponent	Player	Rec.	Yards	Avg.	TD	Long
11/26	Iowa State	A. Lazard	4	103	25.8	0	67
11/19	Oklahoma	D. Westbrook	2	100	50.0	1	75
11/12	Texas	D. Leonard	7	125	17.9	0	32
11/5	Kansas	S. Sims	9	124	13.8	1	32
10/29	Okla. State	J. Washington	6	117	19.5	0	33
9/15	Texas Tech	J. Giles	8	136	17.0	2	44
9/3	Missouri	J. Moore	8	104	13.0	0	42
9/3	Missouri	C. Black	6	102	17.0	1	26

300-YARD PASSERS

Date	Opponent	Player	Comp.	Att.	Yards	TD	Long
11/26	Iowa State	J. Park	23	44	371	0	67
11/12	Texas	S. Buechele	31	48	318	1	32
10/15	Texas Tech	P. Mahomes	28	44	305	1	44

10+ TACKLES

Date	Opponent	Player	Solo	Assist	Total	TFL	Sacks
11/26	Iowa State	K. Seeley	4	7	11	2/2	0
10/29	Okla. State	C. Whitener	8	5	13	1/4	1/4
10/22	TCU	T. Howard	10	1	11	0	0
10/15	Texas Tech	J. Johnson	8	2	10	0	0
10/1	Kansas St.	E. Lee	12	2	14	1/2	1/2
9/24	BYU	F. Warner	9	5	14	0.5/1	0
9/10	YSU	J. Smith	10	2	12	0	0
9/3	Missouri	M. Scherer	10	0	10	1/1	0

SPECIAL TEAMS TACKLES

Player	Total	UA/A	ко	Р	мо	YSU	BYU	KS	тт	тси	OSU	κu	тх	ок	ISU	BU
Marvin Gross	9	7/2	7	2	0	1/1	0	1/0	0	2/1	0	1/0	1/0	0	1/0	0
Shane Commodore	8	4/4	8	0	õ	0/1	1/0	0	õ	1/1	Õ	0	1/1	0/1	1/0	õ
Nana Kyeremeh	6	6/0	3	3	1/0	1/0	0	1/0	0	Ó	0	2/0	Ó	0	1/0	0
David Long	5	3/2	4	1	1/0	0	0/1	0	1/0	1/0	0	0	0	0	1/0	0
Khairi Sharif	5	5/0	4	1	1/0	1/0	0	0	Ó	Ó	1/0	0	0	1/0	0/1	0
Maurice Fleming	4	4/0	4	0	Ö	Ö	0	0	0	0	2/0	1/0	0	Ö	1/0	0
Elijah Battle	3	3/0	3	0	0	0	0	1/0	0	1/0	0	Ö	0	1/0	0	0
Rasul Douglas	3	1/2	3	0	0	0	0/1	Ó	0	1/0	0	0	0/1	Ö	0	0
Xavier Preston	3	2/1	3	0	0	0	0	0	0	0	0	1/0	1/0	0/1	0	0
Toyous Avery	2	2/0	1	1	1/0	0	0	0	0	0	0	1/0	0	0	0	0
Jovanni Stewart	2	2/0	2	0	0	0	2/0	0	0	0	0	0	0	0	0	0
Jeremy Tyler	2	2/0	2	0	0	0	0	0	0	0	0	0	0	0	2/0	0
Elijah Wellman	2	1/1	0	2	0	1/0	0/1	0	0	0	0	0	0	0	0	0
Antonio Crawford	1	1/0	1	0	0	0	0	0	1/0	0	0	0	0	0	0	0
Shelton Gibson	1	1/0	1	0	0	1/0	0	0	0	0	0	0	0	0	0	0
Gary Jennings	1	1/0	1	0	0	0	0	0	1/0	0	0	0	0	0	0	0
Kennedy McKoy	1	0/1	0	1	0	0	0/1	0	0	0	0	0	0	0	0	0
Nick Meadows	1	1/0	0	1	0	0	0	0	1/0	0	0	0	0	0	0	0
Mike Molina	1	1/0	1	0	0	0	0	1/0	0	0	0	0	0	0	0	0
Sean Walters	1	1/0	0	1	0	0	0	0	0	0	0	0	0	0	1/0	0





MikeMOLINA

RushelSHELL III

GAME 1: WEST VIRGINIA 26, MISSOURI 11

MORGANTOWN, W.Va. (Sept. 3, 2016) - West Virginia opened the 2016 season with a solid 26-11 victory the SEC's Missouri, in front of 60,125 fans at Milan Puskar Stadium.

A beautiful Labor Day Saturday, with an 81 degree temperature, provided the setting for the start of the 125th year of West Virginia football. Festivities for the day included the retirement of Bruce Bosley's No. 77, recognition of WVU's five Olympic medalists from the 2016 Rio games, including Gold medalist Ginny Thrasher and the wearing of a special helmet logo celebrating the 125th year.

The Mountaineers wasted little time in setting the tone for the game and sending the home folks away happy. Racking up 10 first-quarter points and the game's first 13 points, West Virginia grabbed the lead and never reliniquished it.

At the 5:41 mark of the first quarter, redshirt junior Mike Molina kicked the first field goal of his career, a 19-yarder that started the scoring for the season, giving WVU a 3-0 lead.

Before the end of the quarter, senior tailback Rushel Shell III finished off a nine-play 88-yard drive with a 23-yard run, giving WVU its first touchdown of 2016 and a 10-0 advantage.

In the second quarter, Molina added his second field goal, this time from 26 yards, to give West Virginia a 13-0 cushion. Missouri did strike before the half ended as Tucker McCann's 24-yard field goal finished off a nine-play, 68-yard drive and provided the Tigers their first points of the season.

Leading 13-3 at the half, West Virginia started the third quarter strong and essentially put the game away by outscoring the Tigers 10-0 in the quarter.

The opening possession of the third quarter saw the Mountaineers turn in an eight-play, 70-yard scoring drive, which was finished off by tailback Justin Crawford's first career touchdown from oneyard away.

Later in the quarter, Molina was good on his third field goal, as his 21-yarder ended a 67-yard drive and upped West Virginia's advantage to 23-3 heading into the fourth.

Missouri outscored the Mountaineers in the fourth quarter by scoring eight points in the game's final two minutes, but it was far too little and too late.

Molina struck for the fourth time at the 7:26 mark with his longest field goal, 33 yards, to up the WVU margin to 26-3. The Tigers scored their first touchdown of 2016 with 1:49 left, as quarterback Drew Lock found receiver Chris Black for an eight-yard scoring toss. Lock then connected with receiver J'Mon Moore for the two-point conversion to end the scoring at 26-11 in favor of the Mountaineers

WVU's Skyler Howard finished with 253 yards passing, while Crawford made the most of his debut with 101 yards rushing and one score, averaging 4.8 yards per carry. Shell added 90 yards rushing and one touchdown, giving the Mountaineers a strong one-two combination in the running game

Receiver Daikiel Shorts turned in the first 100-yard receiving game of his career, and was Howard's favorite target with eight receptions for 131 yards with a long catch of 29 yards.

The Mountaineer defense received eight tackles each from Antonio Crawford and Justin Arndt to pace the unit.

Lock totalled 280 yards passing for Missouri and the Tigers had two 100-yard receivers. Moore caught eight passes for 104 yards, while Black added 102 yards on six receptions. Leading the Tiger defense was Michael Scherer with 10 stops.

Final numbers showed West Virginia with 241 yards rushing and 253 passing to total 494 yards of offense. Missouri turned in 180 yards on the ground to go along with 282 passing for 462 yards of offense.

Seven Mountaineers earned their first career start in the game and a whopping 21 players saw action for the first time in a West Virginia Uniform.

The win broke a five-game losing streak for the Mountaineers against SEC teams and now puts them at 6-5 in their last 11 games versus the conference. West Virginia is now 25-25-1 all-time against the SEC.

The victory also evened WVU's all-time series record against Missouri at 3-3, and marked the 13th straight year that the Mountaineers have won their home opener at Milan Puskar Stadium. Head coach Dana Holgorsen has won six of those 13 straight and now stands at 6-0 all-time in home openers.

SCORING AND STATISTICAL SUMMARY

	1	2	3	4	Total
Missouri	0	3	0	8	11
West Virginia	10	3	10	3	26

34:13

1st	WVU - Mike	Molina 19 FG							
	WVU - Rusł	nel Shell 23 rush	n (Molina kick)						
2nd	WVU - Molin	na 26 FG							
	MO - Tucke	r McCann 24 FC	à						
3rd	d WVU - Justin Crawford 1 rush (Molina kick)								
	WVU - Molin	na 21 FG							
4th	WVU - Molin	na 33 FG							
	MO - Chris	Black 8 pass fro	m Drew Lock (J	Mon Moore pass from Lock)					
		MO	wvu						
First D	Downs	26	24						
Rushe	es/Yards	47/180	48/241						
Passi	ng Yardage	282	253						
Passe	es	24/53/0	23/37/2						
Punts		8/314/38.4	5/227/45.4						
Fumb	les/Lost	1/1	1/1						
Retur	n Yardage	65	71						
Penal	ties/Yards	6/51	4/45						

25:47

WVU RUSHING: J. Crawford 21-101, Shell III 16-90; WVU PASSING: Howard 23-35-1-253; WVU RECEIVING: Shorts Jr. 8-131; WVU TACKLES (TFL/QS): A. Crawford 10 (1/0); Arndt 8, (2/1); White 7 (1/0); WVU INTERCEPTIONS: None

MO RUSHING: Ross 18-67; Zanders 7-47; MO PASSING: Lock 23-51-0-280; MO RECEIVING: Moore 8-104, Black 6-102; MO TACKLES (TFL/QS): Scherer 10 (1/0), Newsom 8, Sherrils 7 (1/0); MO INTERCEPTIONS: Sherrils, Penton

Attendance - 60,125

Time of Possession



SkylerHOWARD

Al-RasheedBENTON

GAME 2: WEST VIRGINIA 38, YOUNGSTOWN STATE 21

MORGANTOWN, W.Va. (Sept. 10, 2016) - West Virginia used five touchdown passes, including three of more than 50 yards to defeat Youngstown State, 38-21, at Milan Puskar Stadium.

Quarterback Skyler Howard threw all five touchdown passes, which tied his career-best, and his 389 yards passing were the second-best of his career. He finished the day with 20 completions and added 50 yards rushing.

Youngstown State played the Mountaineers to a draw in the first half. However, the 91 degree temperatures for the day could have taken a toll on the Penguins as the Mountaineers depth dominated YSU to the tune of 24-7 in the second half.

West Virginia struck first with 3:16 left in the first quarter on a 53-yard pass play from Howard to Ka'Raun White to end an 80-yard drive.

Youngstown State came back to score the next 14 points to take a 14-7 lead at the 10:13 mark of the second quarter.

The Penguins' first score came early in the second quarter on a one-yard run by Martin Ruiz, capping a 72-yard drive.

YSU took the lead on a Ricky Davis 74-yard touchdown pass to Alvin Bailey that finished off an 80-yard drive in just three plays.

The Youngstown State game plan was working at this point with a methodical approach and ball-control offense to keep the ball away from the Mountaineers.

To counter, West Virginia had to strike when it had its chances and the big play worked on this day for the home team.

A 54-yard touchdown pass from Howard to Shelton Gibson took care of the deficit with 3:15 left in the half.

The Mountaineers had a chance to take the lead into the locker room, but a last-second missed field goal by Mike Molina kept the gamed knotted at 14.

Third-quarter action saw the Mountaineers rack up 17 points to take a 31-14 advantage. West Virginia's first possession in the quarter provided a nine-play, 86-yard drive and ended on a Howard 11-yard pass to Daikiel Shorts Jr.

Leading 21-14, West Virginia scored on its next two possessions as Molina made good on a 32-yard field goal. That scoring drive covered 65 yards, and the Mountaineers were starting to tally big numbers on the offensive side of the ball as their depth continued to wear down the Penguins in the scorching heat.

Taking advantage of their scoring chances, WVU's last touchdown of the third was a 57-yard touchdown pass from Howard to Gibson as the duo connected on their second score in the game.

YSU's backup quarterback, Trent Hosick, entered the game in the fourth quarter and engineered a nine-play drive that ended on his 15-yard scoring run, cutting WVU's lead to 31-21 with 8:44 left to play.

The Mountaineers added a score with 3:18 left to play, when Howard went to the air one more time

and found true freshman tailback Kennedy McKoy for a 21-yard reception, the first TD of McKoy's WVU career.

Aside from Howard's numbers, tailback Rushel Shell III was strong with 84 yards rushing and a 5.2 average. Gibson turned in a career day with 171 yards receiving, followed by Shorts with 93 and White with 88 receiving yards. Defensive back Rasul Douglas led the defensive effort with 11 tackles, while Al-Rasheed Benton pulled in the first interception of his career.

For Youngstown State, Davis finished with 189 yards passing, and his top target was Bailey with three catches for 92 yards. Davis also led the Penguins in rushing with 62 yards and a 4.8 yards per carry average. Jameel Smith led the Youngstown State defense with 12 stops.

Final numbers showed West Virginia with 235 yards rushing and 389 passing to total 624 yards of total offense. Youngstown State's final numbers came in at 185 yards on the ground and 220 passing for 405 total yards.

The victory gave West Virginia a 2-0 record all-time against Youngstown State and upped the Mountaineers' record to 17-0 all-time against FCS teams and 6-0 vs. the FCS under head coach Dana Holgorsen.

ick)

SCORING AND STATISTICAL SUMMARY

	1	2	3	4	Total
Youngstown State	0	14	0	7	21
West Virginia	7	7	17	7	38

1st	WVU - Ka'Raun White 53 pass from Skyler Howard (Mike Molina ki								
2nd	YSU - Martin	Ruiz 1 rush (Z	ak Kennedy kic	k)					
	YSU - Alvin E	Bailey 74 pass f	rom Ricky Davi	s (Kennedy kick)					
	WVU - Shelton Gibson 54 pass from Howard (Molina kick)								
3rd		/U - Daikiel Shorts 11 pass from Howard (Molina kick))							
	WVU - Molina								
	WVU - Gibson 57 pass from Howard (Molina kick)								
4th			(Kennedy kick)						
				ard (Molina kick)					
		, a, incee, 2, 1							
		YSU	WVU						
First D	owns	21	30						
Rushe	s/Yards	41/185	46/235						
Passir	ng Yardage	220	389						
Passe	s	15/32/1	20/33/1						
Punts		8/356/44.5	4/197/49.2						
Fumbl	es/Lost	1/0	0/0						
Return	n Yardage	130	68						
Penalt	ies/Yards	5/64	6/49						
Time c	of Possession	31:49	28:11						

WVU RUSHING: Shell 16-84, Howard 8-50, Crawford 12-40; WVU PASSING: Howard 20-33-1-389; WVU RECEIVING: Gibson 6-171, Short 6-93, White 5-88; WVU TACKLES (TFL/QS): Douglas 11 (1/0), Benton 7, Harper 6; WVU INTERCEPTIONS: Benton.

YSU RUSHING: Davis 13-62, Ruiz 11-48, McCaster 12-41, Hosick 4-37; YSU PASSING: Davis 11-26-0-189; YSU RECEIVING: Bailey 3-92; YSU TACKLES (TFL/QS): Smith 12, Alexander 7, Dellovade 7; YSU INTERCEPTIONS: Thompson.

Attendance - 56,261





SheltonGIBSON GAME 3: WEST VIRGINIA 35, BYU 32

Maurice FLEMING

LANDOVER, Md. (Sept. 24, 2016) - West Virginia and Brigham Young squared off in a neutral

Virginia and Brigham Young squared off in a neutral site game at the home of the Washington Redskins, and the Mountaineers came out a 35-32 winner at FedExField in Landover, Maryland.

The game did not disappoint in terms of excitement and big plays and came down to the final minute, as West Virginia turned in two big defensive plays in the fourth quarter to earn the victory.

With WVU leading, 35-32, Jeremy Tyler's interception with 4:15 left ended one Cougar threat. Iowa transfer Maurice Fleming's interception at the two-yard line in the final minute ended the last BYU chance and sealed the victory for the Mountaineers.

To get the game started, West Virginia used a 5:38 drive to march 88 yards on 13 plays for a 7-0 lead, when tailback Rushel Shell III rushed in from six-yards away. The big play in the drive was a 35-yard pass play from quarterback Skyler Howard to junior receiver Shelton Gibson.

BYU answered on its first possession with a 6:33 drive that lasted 12 plays and covered 78 yards. The Cougars tied the game on a 25-yard pass from Taysom Hill to Mitch Juergens.

Only 2:44 remained in the opening quarter and each team only had the ball once, as long sustained drives consumed much of the guarter.

The Cougars grabbed their only lead of the game with 14:17 left in the half with a Rhett Almond 22-yard field goal. A 56-yard run by tailback Jamaal Williams set up the score.

West Virginia regained the lead for good as Shell's second touchdown in the game came at the 9:50 mark of the first half, when he powered in from the two-yard line to end an 86-yard drive.

Leading 14-10, WVU cornerback Rasul Douglas made Hill pay for an errant pass, returning the interception 54 yards for West Virginia's third score of the game with 2:23 left before halftime.

Brigham Young quickly moved the ball 43 yards and ended the half on Almond's 25-yard field goal to put its deficit at 21-13 heading into the locker room.

Much like West Virginia started the game with a long scoring drive, Brigham Young did the same to start the second half. A 4:08 drive ended with a seven-yard touchdown run by Williams to tighten the game at, 21-19, early in the third.

However, there was no panic on the West

Virginia sideline, and after the defense forced a BYU fumble, the Mountaineers stretched their lead to 28-19 on Howard's five-yard scoring run with 2:28 left in the third quarter.

West Virginia's offense went back to work in the fourth quarter and turned in an impressive 99-yard drive highlighted by a 32-yard connection from Howard to Gibson. A nine-yard scoring reception by receiver Daikiel Shorts Jr. gave the Mountaineers what seemed to be a comfortable 35-19 lead with 11:20 left in the game.

But Brigham Young would not go away, which set up late game excitement on the neutral field. Hill brought the Cougars back to within 10, 3525, at the 9:09 mark, as he engineered a 67-yard drive that ended with a three-yard touchdown run by Williams.

After a West Virginia punt, Hill again had the Cougars on the move with a nine-play, 72 yard drive that ended with an 18-yard touchdown pass to Moroni Laulu-Pututau.

Only 4:15 was left, but WVU could not run out the clock, giving the ball back to BYU. Tyler's interception ended one Cougar drive, but when the Mountaineers fumbled on the BYU four-yard line with 2:36 left, the Cougars had one last chance. Needing only a field goal to tie, BYU moved the ball to the West Virginia 28-yard line, but Fleming's interception of Hill ended BYU's final threat.

West Virginia got big numbers from Gibson with 144 yards receiving, while Howard finished with 332 yards passing. The defensive effort came up with three total interceptions of Hill and was paced by Kyzir White with nine tackles.

Williams was an outstanding rusher for the Cougars as he finished with 169 yards (128 in the first half) and two scores. Not only did Hill pass for 241 yards, but he turned in another 101 yards rushing to join Williams in leading the BYU offense. Fred Warner collected 14 tackles for the Cougar defense.

Final numbers showed West Virginia with 149 yards on the ground and 332 through the air to total 481 yards of total offense. Brigham Young finished with 280 yards rushing and 241 passing for 521 total yards.

The Mountaineers won the turnover battle by a 4-2 count. The big play extended scoring drives of 99, 88, 86 and 59 yards, along with a 54-yard interception return. All those factors added up to improve West Virginia's record to 3-0 on the season and 1-0 all-time vs. BYU.

SCORING AND STATISTICAL SUMMARY

	1	2	3	4	Total
BYU		. 6	6	13	32
West Virginia		14	7	. 7	35

1st	WVU - Rushe	el Shell 6 rush	(Mike Molina kid	xk			
	BYU - Mitch J	lueraens 25 pa	ass from Tavson	h Hill (Rhett Almond kick)			
2nd	BYU - Almono						
	WVU - Shell 2	2 rush (Molina	kick)				
			terception return	n (Molina kick)			
	BYU - Almono						
3rd			sh (Hill pass fail	ed)			
			hn (Molina kick)				
4th			bass from Howa				
	BYU - Williams 3 rush (Juergens pass failed)						
				-/ Hill (Almond kick)			
		BYU	WVU				
First I	Downs	27	26				
Rush	es/Yards	40/280	35/149				
Passi	ing Yardage	241	332				
Passe	es	23/36/3	31/40/1				
Punts	;	2/70/35.0	3/123/41.0				
Fumb	oles/Lost	2/1	1/1				
Retur	n Yardage	141	175				
Pena	Ities/Yards	8/51	4/38				
Time	of Possession	30:44	29:16				

WVU RUSHING: Crawford 9-86, Shell 11-35, Howard 11-27; WVU PASSING: Howard 31-40-1-332; WVU RECEIVING: Gibson 4-144, Durante 6-32, White 4-39; WVU TACKLES (TFL/QS): White 9 (1/0), Harper 8, Shuler 8; WVU INTERCEPTIONS: Douglas, Fleming, Tyler.

BYU RUSHING: Williams 24-169, Hill 13-101; BYU PASSING: Hill 23-35-3-241; BYU RECEIVING: Kurtz 6-78, Juergens 5-50, Pearson 4-55; BYU TACKLES (TFL/QS): Warner 15 (1/0), Nacua 6; BYU INTERCEPTIONS: Pau'u.

Attendance - 38,207





KyzirWHITE

GAME 4: WEST VIRGINIA 17, KANSAS STATE 16

MORGANTOWN, W.Va. (Oct. 1, 2016) - West Virginia was looking for its first Big 12 victory over Kansas State in four tries and finally broke through in the fifth effort with a 17-16 win over the Wildcats in front of 61,701 on Homecoming at Milan Puskar Stadium

While the offense struggled in the first half, the West Virginia defense kept the Mountaineers in the game by holding Kansas State to three field goals on key possessions and keeping the Wildcats out of the end zone.

Kansas State's chance for the road win ended with 2:03 remaining, when Matthew McCrane missed a 43-yard field goal, enabling the Mountaineers to run out the clock.

After being shut out in the first half for the first time since 2013 and first time at home since 2005, the Mountaineers used a spark in the running game from Justin Crawford, who delivered several key runs. The passing attack was aided by clutch catches from junior receiver Shelton Gibson to keep drives alive and move the chains in big chunks of vards.

The Mountaineers had the first crack at scoring, but senior kicker Josh Lambert missed on 30-yard field goal attempt to end an early drive. The fourth game of the season marked the return of the former Lou Groza Award finalist after being suspended for the first three games of the season.

After Lambert's miss, Kansas State came up with the game's first turnover when WVU guarterback Skyler Howard's pass to receiver Ka'Raun White was bobbled and intercepted by KSU's Elijah Lee.

The Wildcats made the Mountaineers pay for the turnover with a seven-play, 48-yard drive that ended with a two-yard scoring run by quarterback Jesse Ertz.

Kansas State extended its lead to 10-0 at the 12:04 mark of the second quarter, when McCrane converted a 37-yard field goal attempt. The scoring drive covered nine plays and 46 yards.

West Virginia could not muster any scoring chances in the second guarter and fell behind 13-0 at the half when McCrane converted on a 31-yard field goal with 1:06 remaining. Ertz completed a pass of 37 yards and tailback Dalvin Warmack had a big 18-yard rush in the drive to set up the score.

Once again, the Mountaineer defense was able to keep the Wildcats out of the end zone on the 11-play scoring drive, which consumed more than 5:00 in the quarter. Trailing only 13-0 at the half was a plus for West Virginia, which was outgained 178-174, in total yards at the halfway point.

West Virginia got the ball first in the second half, and needed to put some points on the board. The offense delivered with a 55-yard drive and a 37-yard field goal by Lambert. Howard hit receiver Daikiel Shorts Jr. for a 31-yard pass play to move the chains on third down and keep the drive alive.

After Lambert's field goal, Kansas State struck again with a 58-yard kickoff return by Byron Pringle setting the Wildcat offense up in good field position. Ertz took care of the rest as he rushed for 25 of the 37 yards in the nine-play drive, leading to a 22-yard field goal by McCrane for a 16-3 Wildcat

advantage. However, once again, the Mountaineer defense kept KSU out of the end zone, which would be crucial heading into the final stanza.

Fourth guarter action belonged to West Virginia as the Mountaineers used two scoring drives and a big defensive stand to finally break through and defeat Kansas State.

The Mountaineers scored their first touchdown of the game with 13:41 left to play on Crawford's one-yard run. The score was set up by Howard's 52-yard completion to Gibson.

With Kansas State leading 16-10, the Mountaineer defense continued to keep the game close, coming up with an interceptions and a three-andout on the Wildcats' next two drives.

With the sellout crowd back in the game, Howard started the winning drive with 8:18 left to play. Nine snaps later, he found Jovon Durante for a seven-yard scoring toss to give the Mountaineers their first lead

Howard finished with 298 yards passing, Crawford added 104 rushing and Gibson 104 yards receiving to lead the WVU offense. Jarrod Harper paced thre defense with eight tackles.

KSU got 166 yards passing from Ertz followed by 61 receiving from Pringle and 53 from tailback Charles Jones. The Wildcat defense was led by Elijah Lee with eight tackles, one sack and one interception. McCrane hit his first three field goals, but could not convert on attempt number four.

Final totals showed West Virginia with 124 yards rushing and 298 passing to total 422 yards of offense. Kansas State finished with 120 yards on the ground and 166 through the air for 286 total yards.

West Virginia improved to 4-0 and won its Big 12 Conference opener for the first time since 2012. The victory broke an overall five-game losing streak to Kansas State.

Total

.16

SCORING AND STATISTICAL SUMMARY

		1	2	3	4
Kan	sas State	7	6	3	0
Wes	t Virginia	0	0	3	14
1st	KSU - Jesse	Ertz 2 rush (M	atthew McCr	ane kick)	
2nd	KSU - McCra				
	KSU - McCra	ane 31 FG			
3rd	WVU - Josh	Lambert 37 FG	à		
	KSU - McCra	ane 22 FG			
4th	WVU - Justir	n Crawford 1 ru	sh (Mike Mol	ina kick)	
		n Durante 7 pa			(Molina kick
		KSU	WVU		
First	Downs	17	21		
Rus	hes/Yards	42/120	35/124		
Pase	sing Yardage	166	298		

1 1031163/ 1 41 03	42/120	00/124
Passing Yardage	166	298
Passes	10/30/1	24/41/1
Punts	5/207/41.4	4/160/40.0
Fumbles/Lost	1/0	1/1
Return Yardage	101	60
Penalties/Yards	6/25	6/60
Time of Possession	33:42	26:18

WVU RUSHING: Crawford 18-104, Shell 8-35; WVU PASSING: Howard 24-41-1-298; WVU RECEIVING: Durante 7-67, Shorts 5-72, Gibson 3-104; WVU TACKLES (TFL/QS): Harper 8, White 8 (1/1), Tyler 8 (1/0), Benton 6; WVU INTERCEPTIONS: Douglas

KSU RUSHING: Jones 16-53, Warmack 8-35; KSU PASSING: Ertz 10-30-1-166; KSU RECEIVING: Pringle 4-61, Heath 2-35

KSU TACKLES (TFL/QS): Lee 14 (1/1), Barnette 8; KSU INTERCEPTIONS: Lee.

Attendance - 61,701





SkylerHOWARD

SeanWALTERS

GAME 5: NO. 20/18 WEST VIRGINIA 48, TEXAS TECH 17

LUBBOCK, TEXAS. (Oct. 15, 2016) - West Virginia gained an important Big 12 road victory with a dominating 48-17 victory over Texas Tech at Jones AT&T Stadium.

Texas Tech entered the Big 12 matchup as the No. 1 passing team in the nation and No. 2 in total offense and scoring, but that was before the Red Raiders met West Virginia defensive coordinator Tony Gibson and his 3-3-5 defense.

The Mountaineer defense dominated the Red Raider offense, holding it to a season low in points, breaking its 50-point home scoring streak and limiting the Texas Tech rushing attack to just 34 yards.

Meanwhile, the Mountaineer offense clicked on many cylinders with a 100-yard receiver and rusher, the highest scoring output of the season and outgaining the Red Raiders by 271 yards.

Pregame hype predicted a high-scoring shootout between the two teams and first-quarter action did not do anything to dispel the thinking.

West Virginia got on the board at the 9:30 mark of the first quarter on tailback Justin Crawford's 10-yard run, ending an impressive 91-yard drive. A 53-yard pass from quarterback Skyler Howard to receiver Daikiel Shorts Jr. proved to be the big play in the drive.

After a missed WVU field goal, Texas Tech took advantage of the field position to complete a 74yard scoring drive, highlighted by a 44-yard touchdown pass from quarterback Patrick Mahomes to receiver Jonathan Giles. The scoring play tied the game at 7-7 with 1:51 left in the quarter.

However, West Virginia was left with enough time to take a 10-7 lead after one quarter on a 34-yard field goal by kicker Mike Molina. A 51-yard pass play from Howard to Jovon Durante changed the field position and put the Mountaineers in field goal range.

After the Texas Tech touchdown, the West Virginia defense started to assert itself on the nation's No. 1 passing team. The Mountaineers held the Red Raiders to just three points on their next six possessions and 51 plays before a late fourth-quarter touchdown by Tech.

While the Mountaineer defense was putting the clamps on the Red Raiders, the offense kept clicking. Fourteen more points in the second quarter gave West Virginia a 24-7 halftime lead.

Crawford turned in his second touchdown on a five-yard pass play with Howard. Once again a big 47-yard pass play from Howard to Gary Jennings

set up the score, which completed an 89-yard drive. Then Howard got in on the scoring action just over two minutes later with an eight-yard run. Howard's 20-yard run and his 27-yard completion to Shorts were the big plays.

Texas Tech took the opening possession of the third quarter and came away with a 42-yard field goal by Clayton Hatfield to pull the Red Raiders within 14 points at 24-10.

However, the Mountaineers went on to score 17 straight points to put the game away.

Before the third quarter ended, Molina added a 22-yard field goal, before Howard engineered an eight-play, 83-yard drive early in the fourth and capped it off with a one-yard run for his second score of the afternoon. Freshman running back Kennedy McKoy provided the rushing spark in the second half, coming up with 56 yards on the ground in the drive.

The Mountaineers took advantage of a bad Tech snap on a punt to gain good field position, setting up a 14-yard touchdown run by Rushel Shell III.

The Red Raiders added a fourth quarter score, when backup quarterback Nic Shimonek hit Giles for a 16-yard touchdown reception.

In an effort to run out the fourth quarter clock, the Mountaineers turned in a 75-yard fourth quarter drive, which saw Shell add his second touchdown in the game. Between Shell and McKoy, WVU rushed the ball 10-straight times en-route to the end zone.

Howard turned in more than 400 yards of total offense with 318 yards passing and 89 yards rushing. Shorts reached 100 yards receiving on just three catches, while Shell finished with 104 yards rushing, just ahead of McKoy's 99 rushing yards.

Defensively, five Mountaineers turned in five tackles each, and the unit accumulated four sacks, eight tackles for a loss of 60 yards and one interception

For Texas Tech, Mahomes finished with 305 yards passing, while Giles hauled in 136 yards receiving. The Red Raider defense was led by Jah'Shawn Johnson with 10 tackles.

Final totals showed West Virginia with 332 yards rushing and 318 passing for a balanced 650 yards of total offense. Texas Tech finished with 34 yards on the ground and 345 through the air for a final total of 379 yard of offense.

The win gave West Virginia its third straight victory over Texas Tech and raised its season record to 5-0 overall and 2-0 in Big 12 play. The Red Raiders fell to 3-3 overall and 1-2 in league play. Overall, the Mountaineers now lead the all-time series against the Red Raiders by a 4-2 count.

SCORING AND STATISTICAL SUMMARY

	\ <i>(</i>	1	2		4	Total
Vvest	Virginia	10 7	14	პ ი	21 7	
Texas	iecn		0	J		
1st	WVU - Justin	Crawford 10 r	ush (Mike M	olina kick)		
					nes (Claytor	n Hatfield kick)
	WVU - Molina					
2nd	WVU - Crawf	ord 5 pass from	n Skyler Ho	ward (Molir	na kick)	
	WVU - Howai					
3rd	TTU - Hatfield	1 42 FG				
	WVU - Molina	a 22 FG				
4th		rd 1 rush (Moli				
		el Shell III 14 ru				
		6 pass from N		: (Hatfield k	(ick)	
	WVU - Shell I	II 3 rush (Moli	na kick)			
		WVU	TTU			
	Downs	28	21			
Rushe	es/Yards	46/332	27/34			
Rushe Passir	ng Yardage	318	345			
Rushe	ng Yardage	318 21/31/0	345 32/50/1			
Rushe Passir Passe Punts	ng Yardage es	318 21/31/0 1/45/45.0	345 32/50/1 4/146/36			
Rushe Passir Passe Punts Fumb	ng Yardage es les/Lost	318 21/31/0 1/45/45.0 0/0	345 32/50/1 4/146/36 1/0			
Rushe Passir Passe Punts Fumb Return	ng Yardage es les/Lost n Yardage	318 21/31/0 1/45/45.0 0/0 29	345 32/50/1 4/146/36 1/0 92	.5		
Rushe Passir Passe Punts Fumb Return Penal	ng Yardage es les/Lost n Yardage	318 21/31/0 1/45/45.0 0/0 29 9/95	345 32/50/1 4/146/36 1/0	.5		

WVU RUSHING: Shell 21-104, McKoy 4-99, Howard 12-89; WVU PASSING: Howard 21-31-0-318; WVU RECEIV-ING: Shorts 3-100, White 7-67, Durante 4-83; WVU TACKLES (TFL/QS): White 5, Tyler 5, Benton 5, Long 5 (1/0), Arndt 5; WVU INTERCEPTIONS: Walters.

TTU RUSHING: Ward 6-27, Felton 5-18; TTU PASSING: Mahomes 28-44-1-305; TTU RECEIVING: Giles 8-136, Sadler 4-93;

#HailWV

TTU TACKLES (TFL/QS): Johnson 10, Brooks 7 (1/0); TTU INTERCEPTIONS: None.

Attendance - 54,111



Ka'RaunWHITE

NobleNWACHUKWU

GAME NO. 6: NO. 12/13 WEST VIRGINIA 34, TCU 10

MORGANTOWN, W.Va. (Oct. 22, 2016) - West Virginia used four touchdown passes from Skyler Howard and another great defensive effort to defeat TCU, 34-10, in front of 61,780 fans at Milan Puskar Stadium.

The game was West Virginia's most complete of the season. Howard completed 70 percent of his passes and threw touchdown passes of 10, 22, 11 and 16 yards in leading the Mountaineer offense. The WVU special teams forced two fumbles, with one leading to a touchdown, while the defense held the Horned Frogs scoreless in the second half and well below their more than 40-point scoring average.

On the game's opening kickoff, Marvin Gross Jr. forced a fumble by TCU's Deante Gray, which was recovered by Nana Kyeremeh to start the momentum and put the home crowd into a frenzy.

Starting at the TCU 17-yard line, it took only three plays for Howard to find receiver Daikiel Shorts Jr. for a 10-yard scoring strike.

The fumble and subsequent touchdown were important, because West Virginia won the coin toss and elected to defer to the second half. With the Mountaineers getting the ball to start the third quarter, along with forcing a fumble on the opening kickoff, it basically took a drive and scoring chance away from the Horned Frogs and they never recovered.

A Rasul Douglas interception on TCU's actual first possession again put the Horned Frogs in a hole. West Virginia added to its lead at the 9:37 mark of the first quarter when Howard connected with Shelton Gibson for a 22-yard touchdown pass.

TCU cut into the West Virginia lead before the quarter ended on a Brandon Hatfield 30-yard field goal, ending a 62-yard drive in 11 plays.

The Horned Frogs again were on the march early in the second quarter and completed a 76-yard drive on Jaelan Austin's 11-yard reception from quarterback Kenny Hill to pull within four at 14-10.

But that's as close as the Horned Frogs would get to overcoming the fumble on the opening kickoff. The Mountaineer defense took over from there and blanked the high-powered TCU offense the rest of the way.

West Virginia extended its lead in the second quarter to 21-10 and that's where it stayed going into the locker room after Gary Jennings hauled in an 11-yard pass from Howard for the score, ending a 67-yard drive.

Just as the fumble on the opening kickoff

eliminated a scoring opportunity for the Horned Frogs, the Mountaineers made the most of their first possession of the second half. By controlling the clock for 7:36, the Mountaineers kept the Horned Frog offense off the field and added a 38vard Mike Molina field goal for a 24-10 advantage.

The scoring drive took 15 plays and saw the Mountaineers convert on three third-down opportunities to open up the 14-point cushion.

West Virginia found the end zone for the fourth and final time with 1:02 left in the third quarter. Howard's fourth TD stike was a 16-yard completion to Ka'Raun White, putting the finishing touches on an 11-play drive.

The Mountaineers added a Molina 26-yard field

goal in the fourth quarter to close the scoring. Molina's field goal ended a 5:51, 10-play drive giving West Virginia three drives of more than five minutes long. WVU's three scroring drives in the second half timed out at 7:36, 5:17 and 5:51 and eliminated any chance of a TCU comeback.

Aside from Howard's numbers, tailback Rushel Shell III was a workhorse for the Mountaineers, turning in his second straight 100-yard performance. Shell's numbers showed 24 carries for 117 yards with a long run of 28 yards and a 4.9 yards per carry average. He also turned in two catches for 35 yards with a long reception of 28.

Shorts topped the West Virginia receivers with four catches for 74 yards and one score as Howard completed passes to six different receivers in the game. West Virginia's defense was led by linebackers Justin Arndt and Al-Rasheed Benton with six tackles each.

The TCU offense was paced by running back Kyle Hicks with 103 yards on 15 carries. Hill passed for 148 yards, with his favorite target being Daniel Walsh with four receptions. The TCU defense was led by Travin Howard with 11 tackles, while the unit as a whole collected five sacks and 10 tackles for loss.

Final numbers showed West Virginia with 158 yards rushing and 231 passing to total 389 yards of offense. TCU came in at 152 yards on the ground and 148 through the air for 300 yards of total offense.

West Virginia's edge in time of possession came into play with the Mountaineers holding a commanding 33:40 to 26:20 edge, which basically kept Howard and the Mountaineer offense on the field and Hill and the Horned Frog attack off the field.

The win raised the West Virginia record to 6-0 overall and 3-0 in the Big 12. It marked the first time the Mountaineers have started the season 6-0 since 2006.

tal

SCORING AND STATISTICAL SUMMARY

		1	2	3	4	Tot
West	Virginia	14	7	10	3	34
1st	WVU - Shelto	el Shorts 10 pa on Gibson 22 p on Hatfield 30 l	ass from Hov			na kick)
2nd		Austin 11 pass Jennings 11 pa				
3rd	WVU - Molina					
	WVU - Ka'Ra	un White 16 p	ass from How	ard (Molir	na kick)	
4th	WVU - Molina					
		TCU	WVU			
	Downs	18	25			
Rush	es/Yards	29/152	48/158			
Pass	ing Yardage	148	231			
Pass	es	18/31/1	16/23/0			
Punts	S	6/239/39.8	5/216/43.2	2		
Eumk	oles/Lost	2/2	0/0			
Fulli	rn Yardage	113	99			
	in raiuaye					
Retu	lties/Yards	10/67	7/45			

WVU RUSHING: Shell 24-117, McKoy 7-38; WVU PASSING: Howard 16-23-0-231; WVU RECEIVING: Shorts 4-74, White 4-42; WVU TACKLES (TFL/QS): Arndt 6, Benton 8, Battle 5; WVU INTERCEPTIONS: Douglas.

TCU RUSHING: Hicks 15-103, Olonilua 2-20; TCU PASSING: Hill 18-31-1-148; TCU RECEIVING: Walsh 4-32, Hicks 3-17, Williams 2-19; TCU TACKLES (TFL/QS): Howard 11, Johnson 7 (1/0); TTU INTERCEPTIONS: None.

Attendance - 61,780





NobleNWACHUKWU

KennedyMCKOY

GAME NO. 7: OKLAHOMA STATE 37, No. 10/9 WEST VIRGINIA 20

STILLWATER, Okla. (Oct. 29, 2016) - Oklahoma State took advantage of three West Virginia turnovers to hand the No. 10/9 Mountaineers their first loss of the season, 37-20, at Boone Pickens Stadium.

The Cowboys converted those three turnovers into 17 points, which provided the difference in the game.

Despite winning just about every key statistical category, the Mountaineers could not overcome the turnovers, as the Cowboys won in front of 59,584 fans on Homecoming. The victory was also Oklahoma State Coach Mike Gundy's 100th career win at his alma mater.

The game started well for West Virginia as the Mountaineers scored first at the 10:57 mark of the first quarter. Capping an 11-play drive, kicker Mike Molina gave the Mountaineers a 3-0 lead after his 36-yard field goal.

it didn't take long for Oklahoma State to answer the score with a field goal of its own. Driving 49 yards, the Cowboys tied the game on Ben Grogan's 32-yard field goal with 7:02 left in the opening quarter.

The Cowboys took their first lead in the game with just 1:25 left in the first, when Grogan made good on a 25-yard field goal attempt, ending a 71-yard drive.

However, West Virginia regained the lead early in the second quarter, when quarterback Skyler Howard connected with receiver Shelton Gibson for a 19-yard touchdown pass. The drive covered 75 yards in 12 plays and ate up 4:57 of the clock.

But the day started to turn after that touchdown. On WVU's next possession, OSU's Vincent Taylor sacked Howard and forced a fumble, which was recovered at the Mountaineer eight-yard line.

It didn't take long for Oklahoma State to make the Mountaineers pay as quarterback Mason Rudolph connected with Chris Lacy two plays later for a five-yard scoring toss and a 13-10 OSU lead with 8:26 left in the half.

Seizing on the momentum, Oklahoma State would not lose the lead again and upped its margin to 20-10 after a missed WVU field goal. Rudolph led the Cowboys on a 15-play, 78-yard drive and ended it with a three-yard pass to Jalen McClesky for the 10-point lead at the break. Oklahoma State had the ball first to start the third quarter, and the Mountaineers needed a stop, and got the break they needed, when Grogan missed on a 38-yard field goal attempt.

But West Virginia could not capitalize on the missed field goal and Oklahoma State added to its lead, when Ramon Richards intercepted Howard and returned it 59 yards to the Mountaineer nine-yard line. Three plays later, Rudolph scampered in from two yards out for a 27-10 OSU lead at the 2:08 mark of the third quarter.

Moving quickly, West Virginia countered early in the fourth quarter on a 12-yard Howard touchdown run, closing the deficit to 27-17. West Virginia then closed the gap even more to 27-20 on a Molina 21-yard field goal with 8:58 left in the game.

However, Oklahoma State answered when it needed too. Holding the seven-point advantage, Rudolph directed the Cowboy offense on a 67-yard drive that saw him throw for 59 of the 67 yards, giving Oklahoma State a 34-20 advantage with 5:15 left.

The Cowboys closed the game with one more interception of Howard, which was returned 26 yards by defensive back Kevin Henry. The interception led to a 22-yard field goal by Grogan, his third of the game, and the 17-point victory.

Howard finished with 212 yards passing and Kennedy McKoy and Justin Crawford combined for 163 yards rushing in the absence of an injured Rushel Shell III. Daikiel Shorts Jr. led the West Virginia receivers with 82 yards on a career high eight catches, while Justin Arndt, Noble Nwachukwu and Al-Rasheed Benton each turned in seven tackles.

Rudolph finished with 273 yards passing and three touchdowns to go along with one rushing score. James Washington finished with six catches for 177 yards, while McClesky hauled in 11 catches. The Cowboy defense was led by Chad Whitener with 13 tackles, including one sack.

Final totals for the two teams stood at 209 yards rushing for the Mountaineers and 212 passing for 421 yards of total offense. Oklahoma State turned in 85 yards on the ground and 273 through the air for 358 total yards.

The victory gave Oklahoma State a 3-2 lead in Big 12 play against West Virginia, and the loss broke a seven-game overall winning streak for the Mountaineers and a three-game Big 12 Conference winning streak.

SCORING AND STATISTICAL SUMMARY

		1	2	3	4	Total		
West Virg	ginia	3	7	0	10	20		
		6						
1st	W//U -	Mike Molina 36	FG					
	OSU - Ben Grogan 32 FG							
		Grogan 25 FG						
2nd		Shelton Gibson	19 pass from	Skvler F	loward (Moli	na kick)		
		Chris Lacy 5 pas						
	OSU - J	Jalen McĆleskev	y 3 pass from I	Rudolph	(Grogan kic	k)		
3rd	OSU - I	Rudolph 2 rush ((Grogan kick)		, o			
4th	WVU -	Howard 12 rush	(Molina kick)					
	WVU -	Molina 21 FG						
	OSU - I	Lacy 7 pass fron	n Rudolph (Gro	ogan kic	k)			
	OSU - (Grogan 22 FG						
		wvu	osu					
First Dov	ns	27	17					
Rushes/		41/209	31/85					
Passing		212	273					
Passes	. a. aago	24/39/2						
Punts		3/136/45.3						
Fumbles	/Lost	1/1	0/0					
Return Y		28	143					

3/30

29:51

WVU RUSHING: McKoy 10-83, Crawford 13-80; WVU PASSING: Howard 24-39-2-212; WVU RECEIVING: Shorts 8-82, White 6-60; WVU TACKLES (TFL/QS): Arndt 7, Nwachukwu 7 (1/0), Benton 7; WVU INTERCEPTIONS: None.

OSU RUSHING: Hill 19-54; OSU PASSING: Rudolph 26-36-0-273; OSU RECEIVING: McCleskey 11-66, Washington 6-117; OSU TACKLES (TFL/QS): Whitener 13 (1/1), Flowers 9; OSU INTERCEPTIONS: Richards. Henry.

Attendance - 59,584

Penalties/Yards

Time of Possession

6/46

30:09



JarrodHARPER

SheltonGIBSON

GAME NO. 8: NO. 14/15 WEST VIRGINIA 48, KANSAS 21

MORGANTOWN, W.Va. (Nov. 5, 2016) - West Virginia brought in the month of November with its seventh win of the season, dominating Kansas, 48-21, in front of 56,343 on a chilly night in Morgantown.

Trying to bounce back from a loss at Oklahoma State the week before, the Mountaineers took care of business and built up a 31-0 halftime lead to let everyone know that there were no lingering effects from the week before.

The Mountaineer defense held the Jayhawks to just 53 rushing yards in the first half and 135 yards total in tossing a first-half shutout.

WVU quarterback Skyler Howard was responsible for five touchdowns (2 rushing, 3 passing) and totaled 324 all-purpose yards.

Despite missing injured starter Rushel Shell III at tailback, Justin Crawford and Kennedy McKoy filled in admirably as both went over 100 yards to lead the rushing attack. The ground game complemented the passing attack as two WVU receivers went over the 100-yard receiving mark, giving the Mountaineers four players with more than 100 yards at their respective positions.

It didn't take West Virginia long to get on the scoreboard, as the Mountaineers took the game's opening possession 57 yards and collected a 35-yard field goal from Mike Molina.

Before the quarter ended, Howard engineered a 77-yard drive that ended with his 22-yard touchdown run for a 10-0 advantage. A 44-yard run by McKoy was the big play in the drive.

Three more touchdowns in the second quarter enabled West Virginia to build up a 31-point cushion. Howard called his own number again with 8:27 left in the half, rushing in from 33 yards out. His run accounted for 33 of the 52 yards in the drive.

West Virginia marched again on its next possession, going 72 yards in seven plays, scoring on Howard's seven-yard touchdown strike to Daikiel Shorts Jr. Like McKoy on a previous scoring drive, Crawford turned in the big play with a 37-yard rush on third-and-two to keep the drive alive.

West Virginia's final scoring drive of the first half started with just 1:32 left on the clock, but the Mountaineers made the most of what little time was left before halftime.

Howard completed a 21-yard pass to Shorts and a 17-yard pass to receiver Ka'Raun White to set up a 19-yard scoring toss to receiver Shelton Gibson for the 31-0 advantage. Kansas got its first points of the game early in the third by taking advantage of a West Virginia fumble deep in its own territory. Ke'aun Kinners rushed in from two yards away and accounted for all 29 yards in the drive, putting the score at 31-7.

The Mountaineers rebounded from the fumble on the earlier possession and drove 65 yards in four plays to take a 38-7 lead on Crawford's 27-yard touchdown run. Crawford also had a 25-yard run to get the drive started before ending it with his first score of the night.

Later in the third quarter, the Mountaineers padded their lead, when Howard connected with Gibson for another scoring toss. The 32-yard pass play ended a 67-yard drive and gave West Virginia a 45-7 lead with 5:35 left in the third quarter.

Kansas closed the scoring in the third, when backup quarterback Carter Stanley hit Martin Taylor for a 45-yard pass play, putting the score at 45-14 heading into the fourth.

After a missed WVU field goal, Kansas scored its final points, when Stanley hooked up with Steven Sims for an 11-yard touchdown reception.

Making amends for the earlier miss, Molina ended the scoring with 9:53 left, when he converted on a career-long 39-yard field goal, which was set up by a 51-yard kickoff return by Gibson.

Howard's night ended at 260 passing yards, with 104 going to Shorts on seven catches and 102 going to Gibson on four catches. Crawford finished with 129 rushing yards on 13 carries, while McKoy totaled 127 on 18 attempts. The Mountaineer defense was led by Jarrod Harper with seven solo tackles and Rasul Douglas with two interceptions.

Jayhawk quarterback Montell Cozart finished with 124 yards passing, while Stanley added 127 passing yards coming off the bench. Kinner led the Jayhawk rushers with 65 yards, while Sims topped all receivers with 124 yards on nine catches. Leading the Kansas defense was Tevin Shaw, Fish Smithson and Dorance Armstrong with seven tackles each.

Final numbers showed West Virginia with an impressive 341 yards rushing and 264 passing for 605 yards of offense. Kansas ended the night with 150 yards on the ground and 291 through the air for 441 yards.

With the win, West Virginia upped its record to 7-1 overall and 4-1 in the Big 12. The Mountaineers have now won three straight in the series with Kansas.

SCORING AND STATISTICAL SUMMARY

		1	2	3	4	Tota
Kansas		0	0	14		
West Vir	ginia	10	21	14	3	48
1st	WVU -	Mike Molina 35	FG			
	WVU -	Skyler Howard	22 rush (M	olina kick)		
2nd	WVU -	- Howard 33 rus	n (Molina k	ick)		
	WVU -	Daikiel Shorts 7	pass from	Howard (Mo	olina kick)	
		Shelton Gibson				()
3rd		e'aun Kinner 2 r				
0.0		Justin Crawford			liony	
		Gibson 32 pass			(ick)	
		lartin Taylor 45 p				kick)
4th		teven Sims 11 p				NON)
401		Molina 39 FG	ass 110111 S	laniey (vvyni	an rick)	
	•••0-	MOIITIA 39 FG				
		κu	wvu	J		
First Dov	vns	18	28			
Rushes/	Varde	37/150	47/34	1		

First Downs	18	28
Rushes/Yards	37/150	47/341
Passing Yardage	291	264
Passes	21/36/2	17/28/0
Punts	6/250/41.7	3/128/42.7
Fumbles/Lost	1/0	2/1
Return Yardage	102	83
Penalties/Yards	9/10	6/59
Time of Possession	29:27	30:33

WVU RUSHING: Crawford 13-129, McKoy 18-127; WVU PASSING: Howard 16-27-0-260; WVU RECEIVING: Shorts 7-104, Gibson 4-102; WVU TACKLES (TFL/QS): Harper 7, Benton 5, Arndt 5; WVU INTERCEPTIONS: Douglas (2).

KU RUSHING: Kinner 14-65, Taylor 14-43; KU PASSING: Cozart 11-24-1-124, Stanley 9-11-1-127; KU RECEIVING: Sims 9-124, Barbel 5-60; KU TACKLES (TFL/QS): Shaw 7 (2/0), Smithson 7, Armstrong 7 (2/0); KU INTERCEPTIONS: None.

Attendance - 56,343





DaikielSHORTS JR

GAME NO. 9: NO. 11/10 WEST VIRGINIA 24, TEXAS 20

AUSTIN, Texas. (Nov.12, 2016) - No. 11/10 West Virginia earned victory number eight of the 2016 season with a 24-20 win at Texas in front of 98,673 fans at DKR Texas Memorial Stadium.

The Mountaineers jumped out to a 17-3 firsthalf lead and survived several Texas comeback attempts to hang on for the win.

Despite committing four turnovers, West Virginia got a strong effort from its defense, which kept the Longhorns scoreless on all four drives after the turnovers.

It was the Mountaineers who scored the only points off miscues as three Longhorn turnovers resulted in seven points for the visitors.

Texas won the coin toss and elected to receive, and the move paid off as the Longhorns jumped out to a 3-0 lead on Trent Domingue's 25-yard field goal. The drive covered 65 yards in 12 plays and proved to be Texas' only lead in the game.

The lead lasted only 4:39 before West Virginia scored on its first possession. Quarterback Skyler Howard directed a 13-play drive that resulted in kicker Mike Molina's 44-yard field goal to tie the game. The kick was a season and career long for Molina.

The Mountaineers took the lead with 2:27 left in the first, when freshman tailback Kennedy McKoy found the end zone on an eight-yard run. McKoy's touchdown came after West Virginia marched 66 yards in nine plays. On the drive, Howard completed three passes of 11 yards or more to keep the chains moving.

West Virginia upped its lead to 17-3 early in the second guarter, when Howard connected on a 29-yard touchdown pass to Ka'Raun White to end a 70-yard drive. White was interfered with on the play and actually caught the ball while lying on his back.

Trailing by 14 points, Texas battled back in the second quarter to cut its deficit to four at halftime.

At the 7:35 mark, Longhorn guarterback Shane Buechele scored on a 10-yard run to make the score 17-10.

On its next possession, Texas basically ran out the second quarter clock by keeping the ball for 6:48, using 21 plays to drive 84 yards. However, the Mountaineer defense held at the two-yard line, forcing the Longhorns to settle for a Domingue 19vard field goal.

With the first possession of the second half, West Virginia moved the ball 41 yards in two plays, but faltered on one of three Howard interceptions.

After the West Virginia defense held again, the

Mountaineers added to their lead after blocking a Texas field goal attempt. Howard directed a 79-yard scoring drive that was highlighted by his 48 yards passing and ended with McKoy's second touchdown in the game, this one from three yards away.

With WVU leading 24-13, Texas scored before the end of the third to close the gap to 24-20.

The Longhorns turned in an 80-yard drive, and receiver Colin Johnson hauled in a 20-yard touchdown pass from Buechele for the score with 1:28 left in the third.

Who knew at the time that those would be the final points in the game. Texas mounted four more drives in the fourth quarter only to be stopped by the Mountaineer defense.

The Longhorns reached the West Virginia 15yard line on one drive before WVU safety Kyzir White forced a Buechele fumble on a dramatic sack. The next two drives lasted five and six plays before the Longhorns reached the Mountaineer 27yard line on their final possession. However, when Buechele's pass fell incomplete as time expired, the West Virginia defense had come up big yet again.

Despite the three interceptions, Howard finished with 269 yards passing, while McKoy added 73 yards rushing and two scores. White totaled six catches for 82 yards and a touchdown, while Justin Arndt and David Long combined for 22 tackles on defense with each recording a sack.

Texas was led by the rushing of star tailback D'Onta Foreman with 167 yards. Buechele finished with 318 yards passing, and Dorian Leonard led all receivers with seven catches for 125 yards. The Longhorn defense was led by Edwin Freeman with eight stops.

Final totals heavily favored Texas. West Virginia rushed for 114 yards and passed for 269 to total 383 yards of offense. Texas, behind Foreman's rushing numbers, finished with 218 yards on the ground and 318 passing for 536 yards of total offense.

Several long drives in the game enabled the Longhorns to run 100 offensive plays compared to West Virginia's 73, which resulted in a time of possession advantage for the Longhorns by a 33:42 to 26:18 count.

The win was West Virginia's second straight over Texas and gives the Mountaineers a 4-2 all-time lead in the series and a 3-2 mark vs. the Longhorns in all-time Big 12 play.

The Mountaineers are now 3-1 all-time in Austin and 2-1 on the road vs. the Longhorns under Dana Holgorsen.

SCORING AND STATISTICAL SUMMARY

		1	2	3	4	Total	
West Vi	rginia		7	7	0	24	
1st	UT - Tre	nt Domingue 27	FG				
		/ike Molina 44 F					
		Kennedy McKoy 8		olina kick)			
2nd		Ka'Raun White 2			loward (Mo	lina kick)	
		ane Buechele 10					
		mingue 19 FG		inigae nei	•)		
3rd		VVU - McKoy 3 rush (Molina kick)					
		lin Johnson 20 p		Buechele (I	Dominaue k	(ick)	
	01 001				Sominguo	liony	
		WVU	U	ī			
First Do	wns	22	32				
Rushes	/Yards	38/114	50/2	18			
Passing	Yardage	269	318	3			
Passes		21/35/3	31/50	D/1			
Punts		5/223/44.6	4/175/	43.8			
Fumble	s/Lost	1/1	3/2	2			
Return '	Yardage	31	66				
Penaltie	es/Yards	5/55	5/5	0			
renaitie	s/ rards	5755	- 5/5	0			

33:42

WVU RUSHING: McKoy 25-73; WVU PASSING: Howard 21-35-3-269; WVU RECEIVING: White 6-82, Shorts 5-75, Gibson 4-65; WVU TACKLES (TFL/QS): Arndt 12 (1/1), Long 10 (1/1), Fleming 9, Douglas 9; WVU INTERCEPTIONS: Douglas.

UT RUSHING: Foreman 35-167; UT PASSING: Buechele 31-48-1-318; UT RECEIVING: Leonard 7-125, Johnson 7-68; UT TACKLES (TFL/QS): Freeman 8 (1/0), Boyd 7, Roach 7 (3/1); UT INTERCEPTIONS: Locke, Haines (2).

Attendance - 98,673

Time of Possession

26:18



JustinCRAWFORD Darri **GAME NO. 10: NO. 8/8 OKLAHOMA 56, NO 10/9 WEST VIRGINIA 28**

MORGANTOWN, W.Va. (Nov. 19, 2016) - A cold, snowy November evening was the setting at Milan Puskar Stadium as No. 8/8 Oklahoma defeated No. 10/9 West Virginia, 56-28, in front of 57,645 fans.

It was the first matchup of two Top 10 ranked teams in Morgantown since 1993, and it was Oklahoma that handled the weather conditions and the football better.

Four West Virginia turnovers resulted in 21 points for the Sooners, who jumped out to a 34-0 first-half lead and never looked back.

The loss overshadowed an impressive performance from West Virginia tailback Justin Crawford, who rushed for a career-high 331 yards on 24 carries. He sprung for runs of 36, 36, 45, 45, and 61 yards on his way to the third-best rushing performance in Mountaineer football history.

Oklahoma countered with the strong running of Samaje Perine and Joe Mixon, combining for 307 yards and three touchdowns in the Sooner victory.

West Virginia forced an Oklahoma punt on the game's opening possession, but when the Mountaineers mishandled it, the Sooners recovered at the WVU 34-yard line. Six plays later, it was Perine who opened up the scoring with a two-yard run and a 7-0 OU lead.

OU struck again on its next possession, when quarterback Baker Mayfield hit receiver Dede Westbrook with a short pass that turned into a 75yard touchdown, giving OU a 14-0 lead with 9:16 left in the opening quarter.

Another West Virginia punt set up the Sooners next score as they traveled 78 yards in nine plays and grabbed a 21-0 advantage on Mayfield's five-yard scoring toss to Jeffery Mead. A 25-yard completion to Westbrook and a 20-yard run by Mixon were the key plays in the drive.

The Mountaineers got their running game going in the second quarter, and used runs of 29 and 36 yards by Crawford to reach the Sooner 11-yard line before a fumble killed the drive.

Oklahoma marched 96 yards in eight plays and took a 28-0 lead when Mixon scored from fiveyards out. Mixon had runs of 20, 13 and five yards to carry the load in the drive.

West Virginia went back on the offensive again on its next possession, using a 61-yard run by Crawford to reach the Oklahoma three-yard line. However a fumbled snap ended this drive, and the Sooners made WVU pay for the miscue.

This time a 97-yard scoring drive allowed the Sooners to jump out to a 34-0 advantage as Perine scored on a nine-yard rush. After the missed OU extra point, West Virginia finally punched in its first score just before halftime as quarterback Skyler Howard connected with Jovon Durante for a 20-yard pass play.

Trailing 34-7, West Virginia took the third quarter's opening drive all the way down to the OU 27 before the Sooners' Jordan Evans intercepted a Howard fourth-down pass and returned it 80 yards for a 41-7 Sooner lead.

To West Virginia's credit, the Mountaineers kept fighting and after two punts, went on the offensive again before the end of the third guarter.

Crawford broke loose for a 45-yard run, and Howard rushed in from six-yards out to cut the deficit to 41-14 with 2:36 left in the third. On the next drive, Howard hit receiver Shelton Gibson for a 61-yard completion to set up the quarterback's nine-yard rushing touchdown, putting the score at, 41-21, with 14:25 left in the game.

After forcing another Sooner punt, West Virginia closed the gap to 41-28 when Howard hit Ka'Raun White for a 37-yard scoring pass. The drive covered 85 yards in just 2:32.

West Virginia seemed to have the momentum with plenty of game left, but when the Sooner offense needed to come up big, it did. Mayfield engineered a 5:27 drive that ended with his one-yard run and extended the OU advantage to 49-28.

From there, Oklahoma closed the game with another Mayfield touchdown run that was set up by a 21-yard carry from Perine, and the Sooners left chilly Morgantown with the 28-point victory.

Besides Crawford's strong night, in which he averaged 13.8-yards per carry, top West Virginia performances came from Howard, who threw for two scores and ran for two more. Al-Rasheed Benton and Darrien Howard combined for 24 tackles to pace the defense.

Oklahoma's offensive numbers saw Perine with 160 rushing yards and two scores, Mixon with 147 yards and one touchdown and Mayfeild with two passing touchdowns and two rushing to match Howard's totals. The Sooner defense was led by Emmanuel Beal with eight stops.

Final numbers showed West Virginia clearly in the lead, but turnovers definitely took a toll. The Mountaineers rushed for 388 yards and passed for 191 to total 579 yards. The Sooners collected 316 yards on the ground and 169 through the air for 485 total yards.

As strong as the tandem of Perine and Mixon was, WVU's Crawford outrushed the duo's combined efforts by 24 yards.

With the victory, Oklahoma has now won five straight against the Mountaineers, leading 5-0 in all-time Big 12 play.

SCORING AND STATISTICAL SUMMARY

		1	2	3	4	Total
		21				
West Vi	rginia	0	7	7	14	28
1st		naje Perine 2 ru				
		le Westbrook 75				ert kick)
		ery Mead 5 pas		ld (Seib	ert kick)	
2nd		Mixon 5 rush (
		ine 9 rush (Seib				
~ .		ovon Durante 20				Molina kick)
3rd		dan Evans 80 in		urn (Sei	bert kick)	
411.		oward 6 rush (M				
4th		oward 9 rush (M				
		a'Raun White 37)
		field 1 rush (Ma		lass Iroi	n Mayneid)	
	OU - May	/field 1 rush (Se	IDEIT KICK)			
		OU	WVU			
First Do	wns	27	22			
Rushes/	/Yards	64/316	38/388			
Passing	Yardage	169	191			
Passes	Ŭ	9/15/1	12/27/1			
Punts		5/188/37.6	5/200/40.0	0		
Fumbles	s/Lost	1/0	3/3			
Return \	Yardage	136	102			
Penaltie	s/Yards	6/72	7/91			
Time of	Possession	39.54	20.06			

WVU RUSHING: Crawford 24-331; WVU PASSING: Howard 12-27-1-191; WVU RECEIVING: White 4-58, Gibson 2-65:

WVU TACKLES (TFL/QS): Benton 14, Howard 10 , Long 9; WVU INTERCEPTIONS: Douglas.

OU RUSHING: Perine 31-160, Mixon 24-147; OU PASSING: Mayfield 9-15-1-169; OU RECEIVING: Westbrook 2-100, Lewis 2-25; OU TACKLES (TFL/QS): Beal 8, Okoronkwo 7, Hunter 7 (1/0); OU INTERCEPTIONS: Evans.

Attendance - 57,645

Date	Opponent	Score	Overall Record	Conference Record	Time	Attend
Sep 3, 2016	MISSOURI	W 26-11	1- 0- 0	0- 0- 0	3:27	60125
Sep 10, 2016	YOUNGSTOWN STATE	W 38-21	2- 0- 0	0- 0- 0	3:38	56261
Sep 24, 2016 v	rs BYU	W 35-32	3- 0- 0	0- 0- 0	3:23	38207
* Oct. 1, 2016	KANSAS STATE	W 17-16	4-0-0	1- 0- 0	3:25	61701
* Oct 15, 2016 a	at Texas Tech	W 48-17	5- 0- 0	2- 0- 0	3:37	54111
* Oct 22, 2016	TCU	W 34-10	6- 0- 0	3- 0- 0	3:23	61780
* Oct 29, 2016 a	at Oklahoma State	20-37	L 6-1-0	3- 1- 0	3:22	59584
* Nov 5, 2016	KANSAS	W 48-21	7- 1- 0	4- 1- 0	3:37	56343
* Nov 12, 2016 a	at Texas	W 24-20	8- 1- 0	5- 1- 0	3:45	98673
* Nov 19, 2016	#8 OKLAHOMA	28-56	L 8-2-0	5- 2- 0	3:27	57645
* Nov 26, 2016 a	at Iowa State	W 49-19	9- 2- 0	6- 2- 0	3:47	51365

* indicates conference game

			FIRST I	DOWNS		RUSHING	PASSING		TOTAL OFFENSE	Return	Turn-
Opponent	Score	Total	Rush	Pass	Pen	Number-Yards	Comp-Att-Int	Yards	Plays-Yards	Yards	Overs
		/	/	/	/	/	/	/	/	/	/
MISSOURI	26-11	24/26	9/13	13/11	2/2	48-241 / 47-180	23-37- 2 / 24-53- 0	253/282	85-494 / 100-462	71/57	3/1
YOUNGSTOWN STATE	38-21	30/21	11/10	16/10	3/1	46-235 / 41-185	20-33- 1 / 15-32- 1	389/220	79-624 / 73-405	68/130	1/1
вуџ	35-32	26/27	7/12	17/14	2/1	35-149 / 40-280	31-40- 1 / 23-36- 3	332/241	75-481 / 76-521	175/157	2/4
KANSAS STATE	17-16	21/17	6/7	15/8	0/2	35-124 / 42-120	24-41- 1 / 10-30- 1	298/166	76-422 / 72-286	52/101	2/1
Texas Tech	48-17	28/21	15/6	12/12	1/3	46-332 / 27-34	21-31- 0 / 32-50- 1	318/345	77-650 / 77-379	29/92	0/1
TCU	34-10	25/18	11/11	12/6	2/1	48-158 / 29-152	16-23- 0 / 18-31- 1	231/148	71-389 / 60-300	99/113	0/3
Oklahoma State	20-37	27/17	12/2	14/13	1/2	41-209 / 31-85	24-39- 2 / 26-36- 0	212/273	80-421 / 67-358	28/148	3/0
KANSAS	48-21	28/18	13/6	11/10	4/2	47-341 / 37-150	17-28- 0 / 21-36- 2	264/291	75-605 / 73-441	83/102	1/2
Texas	24-20	22/32	7/16	15/15	0/1	38-114 / 50-218	21-35- 3 / 31-50- 1	269/318	73-383 / 100-536	25/66	4/3
OKLAHOMA	28-56	22/27	14/15	6/7	2/5	38-388 / 64-316	12-27-1 / 9-15-1	191/169	65-579 / 79-485	108/136	4/1
Iowa State	49-19	25/21	13/9	10/12	2/0	51-272 / 34-190	13-23- 0 / 23-44- 1	341/371	74-613 / 78-561	18/220	0/4

Note: Game totals are displayed in the format TEAM/OPPONENT for each category

The Automated ScoreBook West Virginia Overall Team Statistics (as of Nov 27, 2016) All games

Team Statistics	WVU	OPP
SCORING	367	260
Points Per Game	33.4	23.6
Points Off Turnovers	59	68
FIRST DOWNS	278	245
Rushing	118	107
Passing	141	118
Penalty	19	20
RUSHING YARDAGE	2563	1910
Yards gained rushing	2803	2111
Yards lost rushing	240	201
Rushing Attempts	473	442
Average Per Rush	5.4	4.3
Average Per Game	233.0	173.6
TDs Rushing	21	13
PASSING YARDAGE	3098	2824
Comp-Att-Int	222-357-11	232-413-12
Average Per Pass	8.7	6.8
Average Per Catch	14.0	12.2
Average Per Game	281.6	256.7
	201.0	15
TDs Passing TOTAL OFFENSE		
	5661	4734
Total Plays	830	855
Average Per Play	6.8	5.5
Average Per Game	514.6	430.4
KICK RETURNS: #-Yards	27-601	45-1040
PUNT RETURNS: #-Yards	21-39	12-92
INT RETURNS: #-Yards	12-116	11-185
KICK RETURN AVERAGE	22.3	23.1
PUNT RETURN AVERAGE	1.9	7.7
INT RETURN AVERAGE	9.7	16.8
FUMBLES-LOST	10-9	17-9
PENALTIES-Yards	68-653	75-702
Average Per Game	59.4	63.8
PUNTS-Yards	44-1872	55-2236
Average Per Punt	42.5	40.7
Net punt average	38.6	38.5
KICKOFFS-Yards	72-4136	55-3441
Average Per Kick	57.4	62.6
Net kick average	35.7	39.8
TIME OF POSSESSION/Game	28:47	31:13
3RD-DOWN Conversions	70/152	76/181
3rd-Down Pct	46%	42%
4TH-DOWN Conversions	5/10	7/17
4th-Down Pct	50%	41%
SACKS BY-Yards	18-131	19-143
MISC YARDS	1	0
TOUCHDOWNS SCORED	46	30
FIELD GOALS-ATTEMPTS	15-21	17-22
ON-SIDE KICKS	0-0	1-2
RED-ZONE SCORES	(42-52) 81%	(39-46) 85%
RED-ZONE TOUCHDOWNS	(29-52) 56%	(23-46) 50%
PAT-ATTEMPTS	(46-46) 100%	(25-26) 96%
ATTENDANCE	353855	263733
Games/Avg Per Game	6/58976	4/65933
Neutral Site Games	0,007,0	1/38207
	Total	
Score by Quarters 1st 2nd 3rd 4th 01		

Score by Quarters	ist	2na	sra	4tn	01	Total
West Virginia	85	94	92	96	0	367
Opponents	67	76	50	67	0	260

The Automated ScoreBook West Virginia Overall Individual Statistics (as of Nov 27, 2016) All games

Rushing	gp	att	gain	loss	net	avg	td	lg	avg/	g
Crawford, Justin	11	129	976	17	959	7.4	4	61	87.	2
Shell III, Rushel	8	104	517	12	505	4.9	5	23	63.	1
McKoy, Kennedy	11	71	476	11	465	6.5	3	44	42.	3
Howard, Skyler	11	109	532	158	374	3.4	8	38	34.	0
Pettaway, Martell	1	30	189	8	181	6.0	1	23	181.	0
Wellman, Elijah	11	14	47	3	44	3.1	0	11	4.	0
Gibson, Shelton	11	1	25	0	25	25.0	0	25	2.	3
Durante, Jovon	11	3	24	9	15	5.0	0	20	1.	4
Crest Jr., William	8	4	17	7	10	2.5	0	9	1.	2
Orlosky, Tyler	11	1	0	2	-2	-2.0	0	0	-0.	2
TEAM	6	7	0	13	-13	-1.9	0	0	-2.	2
Total	11	473	2803	240	2563	5.4	21	61	233.	0
Opponents	11	442	2111	201	1910	4.3	13	56	173.	6
Passing	gp	eff	ic com	p-att-ii	nt p	oct	yds	td	lg	avg/g
Howard, Skyler	11	152.8	9 220	-352-1	0 62	2.5 3	083	24	71	280.3
Chugunov, Chris	3	25.2		2-5-1	40		15	0	11	5.0
Total	11			-357-1		2.2 3	098	24	71	281.6
Opponents	11	119.7	9 232	-413-1	2 56	.2 2	824	15	75	256.7
Receiving	gp	no.	yds	avg		lg	avg			
Shorts Jr., Daikiel	11	55	815	14.8		53	74			
White, Ka'Raun	11	48	583	12.1	5	53	53			
Gibson, Shelton	11	40	927	23.2		71	84			
Durante, Jovon	11	32	309	9.7		51	28			
Shell III, Rushel	8	11	94	8.5		28	11			
Crawford, Justin	11	11	58	5.3		17		.3		
Jennings, Gary	11	7	96	13.7		47		.7		
McKoy, Kennedy	11	7	53	7.6		21	4	.8		
Simms, Marcus	8	4	78	19.5	1	48	9	.8		
Mathis, Devonte	11	3	46	15.3	0	20	4	.2		
Wellman, Elijah	11	2	8	4.0	0	4	0	.7		
Pettaway, Martell	1	1	25	25.0	0	25	25	.0		
Wesco, Trevon	8	1	6	6.0		6		.8		
Total	11	222	3098	14.0		71	281			
Opponents	11	232	2824	12.2	15	75	256	.7		

Punt Returns	no.	yds	avg	td	lg
Jennings, Gary	21	39	1.9	0	18
Total	21	39	1.9	0	18
Opponents	12	92	7.7	0	27
Interceptions	no.	yds	avg	td	lg
Douglas, Rasul	8	101	12.6	1	54
Benton, Al-Rasheed	1	13	13.0	0	13
Fleming, Maurice	1	2	2.0	0	2
Tyler, Jeremy	1	0	0.0	0	0
Walters, Sean	1	0	0.0	0	0
Total	12	116	9.7	1	54
Opponents	11	185	16.8	1	80
Kick Returns	no.	yds	avg	td	lg
Gibson, Shelton	25	564	22.6	0	51
Durante, Jovon	1	16	16.0	0	16
Jennings, Gary	1	21	21.0	0	21
Total	27	601	22.3	0	51
Opponents	45	1040	23.1	1	97
Fumble Returns	no.	yds	avg	td	lg
Total	0	0	0.0	0	0
Opponents	2	5	2.5	0	5

The Automated ScoreBook West Virginia Overall Individual Statistics (as of Nov 27, 2016) All games

				PAT					
Scoring	td	fg	kick	rush	rcv	pass	dxp	saf	pts
Molina, Mike	-	14-19	46-46	-	-	-	-	-	88
Gibson, Shelton	8	-	-	-	-	-	-	-	48
Howard, Skyler	8	-	-	-	-	-	-	-	48
White, Ka'Raun	5	-	-	-	-	-	-	-	30
Shell III, Rushel	5	-	-	-	-	-	-	-	30
Crawford, Justin	5	-	-	-	-	-	-	-	30
Shorts Jr., Daikiel	4	-	-	-	-	-	-	-	24
McKoy, Kennedy	4	-	-	-	-	-	-	-	24
Durante, Jovon	2	-	-	-	-	-	-	-	12
Wesco, Trevon	1	-	-	-	-	-	-	-	6
Pettaway, Martell	1	-	-	-	-	-	-	-	6
Simms, Marcus	1	-	-	-	-	-	-	-	6
Jennings, Gary	1	-	-	-	-	-	-	-	6
Douglas, Rasul	1	-	-	-	-	-	-	-	6
Lambert, Josh	-	1-2	-	-	-	-	-	-	3
Total	46	15-21	46-46	-	-	-	-	-	367
Opponents	30	17-22	25-26	-	2	2-4	-	-	260

Total Offense	g	plays	rush	pass	total	avg/g
Howard, Skyler	11	461	374	3083	3457	314.3
Crawford, Justin	11	129	959	0	959	87.2
Shell III, Rushel	8	104	505	0	505	63.1
McKoy, Kennedy	11	71	465	0	465	42.3
Pettaway, Martell	1	30	181	0	181	181.0
Wellman, Elijah	11	14	44	0	44	4.0
Gibson,Shelton	11	1	25	0	25	2.3
Durante, Jovon	11	3	15	0	15	1.4
Chugunov, Chris	3	5	0	15	15	5.0
Crest Jr., William	8	4	10	0	10	1.2
Orlosky, Tyler	11	1	-2	0	-2	-0.2
TEAM	6	7	-13	0	-13	-2.2
Total	11	830	2563	3098	5661	514.6
Opponents	11	855	1910	2824	4734	430.4

Field Goals	fg	pct.	01-19	20-29	30-39	40-49	50-99	lg	blk
Molina, Mike	14-19	73.7	1-1	5-6	7-9	1-3	0-0	44	0
Lambert, Josh	1-2	50.0	0-0	0-0	1-2	0-0	0-0	37	0
FG Sequence	West Vi	rginia			Орро	nents			
Missouri	(19),(26	5),(21),	(33)		(24),2	4,42			
Youngstown State	30,(32)				-				
BYU	-				(22),(25)			
Kansas State	30,(37)				(37),(31),(22),43		
Texas Tech	43,(34)	,(22)			(42)				
TCU	47,(38)	,(26)			(30)				
Oklahoma State	(36),39	,(21)			(32),(25),38,	(22)		
Kansas	(35),27	,(39)			-				
Texas	(44)				(27),(19),37			
Oklahoma	-				-				
Iowa State	-				(40),(28),(32),(31)		

Punting	no.	yds	avg	lg	tb	fc	i20	50+	blk
Kinney, Billy	44	1872	42.5	55	4	17	12	5	0
Total	44	1872	42.5	55	4	17	12	5	0
Opponents	55	2236	40.7	59	4	6	21	10	0
Kickoffs	no.	yds	avg	tb	ob	retr	n r	net	ydIn
Kickoffs Molina, Mike	-	yds 4094	<u> </u>		ob 4	retr	n r	net	ydIn
	-	4094	<u> </u>			retr	<u>1</u>	net	ydIn
Molina, Mike	71 1	4094	57.7 42.0	21 0	4 0	retr 23.2			ydln 29

Numbers in (parentheses) indicate field goal was made.

The Automated ScoreBook West Virginia Overall Individual Statistics (as of Nov 27, 2016) All games

All Purpose	g	rush	rcv	pr	kr	ir	total	avg/g
Gibson, Shelton	11	25	927	0	564	0	1516	137.8
Crawford, Justin	11	959	58	0	0	0	1017	92.5
Shorts Jr., Daiki	11	0	815	0	0	0	815	74.1
Shell III, Rushel	8	505	94	0	0	0	599	74.9
White, Ka'Raun	11	0	583	0	0	0	583	53.0
McKoy, Kenned	11	465	53	0	0	0	518	47.1
Howard, Skyler	11	374	0	0	0	0	374	34.0
Durante, Jovon	11	15	309	0	16	0	340	30.9
Pettaway, Martel	1	181	25	0	0	0	206	206.0
Jennings, Gary	11	0	96	39	21	0	156	14.2
Douglas, Rasul	11	0	0	0	0	101	101	9.2
Simms, Marcus	8	0	78	0	0	0	78	9.8
Wellman, Elijah	11	44	8	0	0	0	52	4.7
Mathis, Devonte	11	0	46	0	0	0	46	4.2
Benton, Al-Rash	11	0	0	0	0	13	13	1.2
Crest Jr., Willia	8	10	0	0	0	0	10	1.2
Wesco, Trevon	8	0	6	0	0	0	6	0.8
Fleming, Mauric	11	0	0	0	0	2	2	0.2
Orlosky, Tyler	11	-2	0	0	0	0	-2	-0.2
TEAM	6	-13	0	0	0	0	-13	-2.2
Total	11	2563	3098	39	601	116	6417	583.4
Opponents	11	1910	2824	92	1040	185	6051	550.1

The Automated ScoreBook West Virginia Overall Defensive Statistics (as of Nov 27, 2016) All games

eaders gp n 11 Rasheed 11	ua 49	а	tot	tfl/yds	no vdc	int vdc	brun					
	49			ui/yus	no-yds	int-yds	brup	qbh	rcv-yds	ff	kick	saf
Rasheed 11	т,	22	71	7.0-36	3.0-28		1	1		1		
	41	24	65			1-13		3	1-0			
asul 11	43	17	60	3.0-13	1.0-11	8-101	7			1		
rod 11	44	15	59	2.0-3			1					
irrien 11	35	20	55	5.0-30	3.0-28			1		1		
r 11	44	8	52	6.0-23	3.0-19		4	1	1-0	2		
ny 11	42	9	51	1.0-3		1-0	8			1		
1 11	31	19	50	3.5-16	2.0-9			2		1		
aurice 11	42	4	46	1.0-1		1-2	9		1-0	1		
ı, Noble 10	25	7	32	6.5-25	3.0-17		2	1	1-0			
dam 11	15	13	28							1		
istian 11	15	11	26	3.5-10	1.0-5		2		2-0		1	
ntonio 7	19	1	20	2.0-6			5					
an 11	16	4	20	2.0-12	1.0-9	1-0	1	1				
Marvin 11	10	8	18	1.0-6						1		
h 9	15	1	16	0.5-1			1					
	14		14	1.0-1			3					
	10	3	13				1		1-0			
	6	5	11									
	9	1	10						1-0			
	8	2	10	1.0-5	1.0-5			1				
									1-0	1		
Hodari 8	4		4	2.0-4								
11	3	1										
von 11	2											
	2		2									
	1	1	2									
-	2		2									
		2	2									
	1		1									
ke 5	1		1									
e 11	1		1									
	1		1									
	1		1									
	1		1									
		1	1									
	1		1									
	1		1									
	1		1									
	1		1									
11	561	204	765	48-195	18-131	12-116	45	11	9-0	11	1	
		196	754	63-234	19-143	11-185	26	14	9-5	6		
	rod 11 rrien 11 r 11 ny 11 aurice 11 aurice 11 aurice 11 aurice 11 istian 11 istian 11 dam 11 farvin 11 Arvin 11 Arvin 11 Arvin 11 Reese 10 vier 9 e, Shane 11 von 11 von 11 von 11 oton 11 oc 5 Zach 1 ke 5 e 11 Grant 7 Vick 11 aun 11 aun 5 e 11 fam 5 e 11 <tr td=""> 11 <td>rod 11 44 rrien 11 35 r 11 44 ny 11 44 ny 11 42 aurice 11 15 sitian 11 15 antonio 7 19 an 11 10 Arvin 11 10 Arvin 11 10 bas 9 14 Nana 11 10 bas 9 14 Hodari 8 4 von 11 2 von 11 2 2</td><td>rod 11 44 15 rrien 11 35 20 r 11 34 8 ny 11 44 8 ny 11 42 9 aurice 11 42 4 J, Noble 10 25 7 dam 11 15 13 istian 11 15 11 antonio 7 19 1 an 11 16 4 Marvin 11 10 8 h 9 15 1 ous 9 14 . nus 9 14 . ous 9 14 . ous 9 14 . ous 9 8 2 e, Shane 11 4 5 Hodari 8 4 . oton 11</td><td>rod 11 44 15 59 r 11 35 20 55 r 11 44 8 52 ny 11 42 9 51 aurice 11 42 4 46 aurice 11 42 4 46 aurice 11 42 4 46 aurice 11 15 13 28 stan 11 15 13 28 stan 11 15 13 28 stan 11 15 11 26 antonio 7 19 1 20 an 11 16 4 20 Marvin 11 10 8 18 h 9 15 1 16 pus 9 14 14 10 scese 10 6 5 11</td><td>rod 11 44 15 59 2.0.3 rrien 11 35 20 55 5.0.30 ry 11 44 8 52 6.0.23 ny 11 42 9 51 1.0.3 aurice 11 42 4 46 1.0.1 aurice 11 15 13 28 . dam 11 15 11 26 3.5-10 antonio 7 19 1 20 2.0-6 an 11 10 8 18 1.0-6 h 9 15 1 16 0.5-1 anon 11 10 3 13 . Reese 10 6 5 11 . ri 10 9 1</td><td>rod 11 44 15 59 2.0.3 rrien 11 35 20 55 5.0.30 3.0-28 r 11 44 8 52 6.0-23 3.0-19 ny 11 42 9 51 1.0.3 aurice 11 42 4 46 1.0.1 aurice 11 42 4 46 1.0.1 aurice 11 15 13 28 sitian 11 15 13 28 sitian 11 16 4 20 2.0-12 10.0-9 antonio 7 19 1 20 2.0-6 an 11 10 8 18 1.0-6 stan 11 10 8 10 1.0-5 nus 9 1 10 nus 9</td><td>rod 11 44 15 59 2.0.3 rrien 11 35 20 55 5.0.30 3.0.28 r 11 44 8 52 6.0.23 3.0.19 ny 11 42 9 51 1.0.3 1.0 aurice 11 42 4 46 1.0.1 1.2 u,Noble 10 25 7 32 6.5-25 3.0.17 dam 11 15 13 28 dam 11 15 11 26 3.5-10 1.0-5 atistan 11 15 11 20 2.0-6 atam 11 10 8 18 1.0-6 atam 11 10 3 13 <td>rod 11 44 15 59 2.0.3 1 rrien 11 35 20 55 5.0.30 3.0-28 r 11 44 8 52 6.0-23 3.0-19 4 ny 11 42 9 51 1.0.3 1-0 8 aurice 11 42 4 46 1.0.1 1-2 9 J, Noble 10 25 7 32 6.5-25 3.0-17 2 fam 11 15 13 28 sitian 11 15 11 20 3.0-10 antinin 16 4 20 2.0-12 1.0.9 1.0 1 sitan 11 10 8 18 1.0.6 antinin 10 3 13 sitan 11 10 3 13 antinin 10 3<!--</td--><td>rod 11 44 15 59 2.0.3 1 1 rrien 11 35 20 55 5.0.30 3.0.28 1 1 r 11 44 8 52 6.0.23 3.0.19 4 1 ny 11 42 9 51 1.0.3 2 2 aurice 11 42 4 46 1.0.1 2 9 2 aurice 11 42 4 46 1.0.1 2 1 dam 11 15 13 28 sistan 11 16 420 2.0-12 1.0.9 1.0 1 1 farwin 11 10 8 18 1.0.6 fi 10 3 13 </td><td>rod 11 44 15 59 2.0.3 3.0.28 1 1 rrien 11 44 8 52 6.0-23 3.0-19 4 1 1-0 ry 11 44 8 52 6.0-23 3.0-19 4 1 1-0 aurice 11 44 46 1.0.1 2 2 3 aurice 11 42 4 46 1.0.1 2 2 3 aurice 11 15 13 28 fam 11 15 11 26 35-10 1.0.5 <</td><td>rod 11 44 15 59 2.0.3 1 1 1 1 1 1 1 1 1 </td><td>rded 11 44 15 59 2.0.3 1 1 1 1 1 1 1 1 1 1 1 1 1 1 1 1 1 1 1 1 1 1 1 1 1 1 1 1 1 1 1 1 1 1 1 1 1 1 1 1 1 1 1 1 1 1 1 1 1 1 1 1 1 1 1 1 1 1 1 1 1 1 1 1 1 1 1 1 1 1 1 1 1 1 1 1 1 1 1 1 1 1 1 1 1 1 1 1 1 1 1 1 1 1 1 1<</td></td></td></tr>	rod 11 44 rrien 11 35 r 11 44 ny 11 44 ny 11 42 aurice 11 15 sitian 11 15 antonio 7 19 an 11 10 Arvin 11 10 Arvin 11 10 bas 9 14 Nana 11 10 bas 9 14 Hodari 8 4 von 11 2 von 11 2 2	rod 11 44 15 rrien 11 35 20 r 11 34 8 ny 11 44 8 ny 11 42 9 aurice 11 42 4 J, Noble 10 25 7 dam 11 15 13 istian 11 15 11 antonio 7 19 1 an 11 16 4 Marvin 11 10 8 h 9 15 1 ous 9 14 . nus 9 14 . ous 9 14 . ous 9 14 . ous 9 8 2 e, Shane 11 4 5 Hodari 8 4 . oton 11	rod 11 44 15 59 r 11 35 20 55 r 11 44 8 52 ny 11 42 9 51 aurice 11 42 4 46 aurice 11 42 4 46 aurice 11 42 4 46 aurice 11 15 13 28 stan 11 15 13 28 stan 11 15 13 28 stan 11 15 11 26 antonio 7 19 1 20 an 11 16 4 20 Marvin 11 10 8 18 h 9 15 1 16 pus 9 14 14 10 scese 10 6 5 11	rod 11 44 15 59 2.0.3 rrien 11 35 20 55 5.0.30 ry 11 44 8 52 6.0.23 ny 11 42 9 51 1.0.3 aurice 11 42 4 46 1.0.1 aurice 11 15 13 28 . dam 11 15 11 26 3.5-10 antonio 7 19 1 20 2.0-6 an 11 10 8 18 1.0-6 h 9 15 1 16 0.5-1 anon 11 10 3 13 . Reese 10 6 5 11 . ri 10 9 1	rod 11 44 15 59 2.0.3 rrien 11 35 20 55 5.0.30 3.0-28 r 11 44 8 52 6.0-23 3.0-19 ny 11 42 9 51 1.0.3 aurice 11 42 4 46 1.0.1 aurice 11 42 4 46 1.0.1 aurice 11 15 13 28 sitian 11 15 13 28 sitian 11 16 4 20 2.0-12 10.0-9 antonio 7 19 1 20 2.0-6 an 11 10 8 18 1.0-6 stan 11 10 8 10 1.0-5 nus 9 1 10 nus 9	rod 11 44 15 59 2.0.3 rrien 11 35 20 55 5.0.30 3.0.28 r 11 44 8 52 6.0.23 3.0.19 ny 11 42 9 51 1.0.3 1.0 aurice 11 42 4 46 1.0.1 1.2 u,Noble 10 25 7 32 6.5-25 3.0.17 dam 11 15 13 28 dam 11 15 11 26 3.5-10 1.0-5 atistan 11 15 11 20 2.0-6 atam 11 10 8 18 1.0-6 atam 11 10 3 13 <td>rod 11 44 15 59 2.0.3 1 rrien 11 35 20 55 5.0.30 3.0-28 r 11 44 8 52 6.0-23 3.0-19 4 ny 11 42 9 51 1.0.3 1-0 8 aurice 11 42 4 46 1.0.1 1-2 9 J, Noble 10 25 7 32 6.5-25 3.0-17 2 fam 11 15 13 28 sitian 11 15 11 20 3.0-10 antinin 16 4 20 2.0-12 1.0.9 1.0 1 sitan 11 10 8 18 1.0.6 antinin 10 3 13 sitan 11 10 3 13 antinin 10 3<!--</td--><td>rod 11 44 15 59 2.0.3 1 1 rrien 11 35 20 55 5.0.30 3.0.28 1 1 r 11 44 8 52 6.0.23 3.0.19 4 1 ny 11 42 9 51 1.0.3 2 2 aurice 11 42 4 46 1.0.1 2 9 2 aurice 11 42 4 46 1.0.1 2 1 dam 11 15 13 28 sistan 11 16 420 2.0-12 1.0.9 1.0 1 1 farwin 11 10 8 18 1.0.6 fi 10 3 13 </td><td>rod 11 44 15 59 2.0.3 3.0.28 1 1 rrien 11 44 8 52 6.0-23 3.0-19 4 1 1-0 ry 11 44 8 52 6.0-23 3.0-19 4 1 1-0 aurice 11 44 46 1.0.1 2 2 3 aurice 11 42 4 46 1.0.1 2 2 3 aurice 11 15 13 28 fam 11 15 11 26 35-10 1.0.5 <</td><td>rod 11 44 15 59 2.0.3 1 1 1 1 1 1 1 1 1 </td><td>rded 11 44 15 59 2.0.3 1 1 1 1 1 1 1 1 1 1 1 1 1 1 1 1 1 1 1 1 1 1 1 1 1 1 1 1 1 1 1 1 1 1 1 1 1 1 1 1 1 1 1 1 1 1 1 1 1 1 1 1 1 1 1 1 1 1 1 1 1 1 1 1 1 1 1 1 1 1 1 1 1 1 1 1 1 1 1 1 1 1 1 1 1 1 1 1 1 1 1 1 1 1 1 1<</td></td>	rod 11 44 15 59 2.0.3 1 rrien 11 35 20 55 5.0.30 3.0-28 r 11 44 8 52 6.0-23 3.0-19 4 ny 11 42 9 51 1.0.3 1-0 8 aurice 11 42 4 46 1.0.1 1-2 9 J, Noble 10 25 7 32 6.5-25 3.0-17 2 fam 11 15 13 28 sitian 11 15 11 20 3.0-10 antinin 16 4 20 2.0-12 1.0.9 1.0 1 sitan 11 10 8 18 1.0.6 antinin 10 3 13 sitan 11 10 3 13 antinin 10 3 </td <td>rod 11 44 15 59 2.0.3 1 1 rrien 11 35 20 55 5.0.30 3.0.28 1 1 r 11 44 8 52 6.0.23 3.0.19 4 1 ny 11 42 9 51 1.0.3 2 2 aurice 11 42 4 46 1.0.1 2 9 2 aurice 11 42 4 46 1.0.1 2 1 dam 11 15 13 28 sistan 11 16 420 2.0-12 1.0.9 1.0 1 1 farwin 11 10 8 18 1.0.6 fi 10 3 13 </td> <td>rod 11 44 15 59 2.0.3 3.0.28 1 1 rrien 11 44 8 52 6.0-23 3.0-19 4 1 1-0 ry 11 44 8 52 6.0-23 3.0-19 4 1 1-0 aurice 11 44 46 1.0.1 2 2 3 aurice 11 42 4 46 1.0.1 2 2 3 aurice 11 15 13 28 fam 11 15 11 26 35-10 1.0.5 <</td> <td>rod 11 44 15 59 2.0.3 1 1 1 1 1 1 1 1 1 </td> <td>rded 11 44 15 59 2.0.3 1 1 1 1 1 1 1 1 1 1 1 1 1 1 1 1 1 1 1 1 1 1 1 1 1 1 1 1 1 1 1 1 1 1 1 1 1 1 1 1 1 1 1 1 1 1 1 1 1 1 1 1 1 1 1 1 1 1 1 1 1 1 1 1 1 1 1 1 1 1 1 1 1 1 1 1 1 1 1 1 1 1 1 1 1 1 1 1 1 1 1 1 1 1 1 1<</td>	rod 11 44 15 59 2.0.3 1 1 rrien 11 35 20 55 5.0.30 3.0.28 1 1 r 11 44 8 52 6.0.23 3.0.19 4 1 ny 11 42 9 51 1.0.3 2 2 aurice 11 42 4 46 1.0.1 2 9 2 aurice 11 42 4 46 1.0.1 2 1 dam 11 15 13 28 sistan 11 16 420 2.0-12 1.0.9 1.0 1 1 farwin 11 10 8 18 1.0.6 fi 10 3 13	rod 11 44 15 59 2.0.3 3.0.28 1 1 rrien 11 44 8 52 6.0-23 3.0-19 4 1 1-0 ry 11 44 8 52 6.0-23 3.0-19 4 1 1-0 aurice 11 44 46 1.0.1 2 2 3 aurice 11 42 4 46 1.0.1 2 2 3 aurice 11 15 13 28 fam 11 15 11 26 35-10 1.0.5 <	rod 11 44 15 59 2.0.3 1 1 1 1 1 1 1 1 1	rded 11 44 15 59 2.0.3 1 1 1 1 1 1 1 1 1 1 1 1 1 1 1 1 1 1 1 1 1 1 1 1 1 1 1 1 1 1 1 1 1 1 1 1 1 1 1 1 1 1 1 1 1 1 1 1 1 1 1 1 1 1 1 1 1 1 1 1 1 1 1 1 1 1 1 1 1 1 1 1 1 1 1 1 1 1 1 1 1 1 1 1 1 1 1 1 1 1 1 1 1 1 1 1<
rod 11 44 rrien 11 35 r 11 44 ny 11 44 ny 11 42 aurice 11 15 sitian 11 15 antonio 7 19 an 11 10 Arvin 11 10 Arvin 11 10 bas 9 14 Nana 11 10 bas 9 14 Hodari 8 4 von 11 2 von 11 2 2	rod 11 44 15 rrien 11 35 20 r 11 34 8 ny 11 44 8 ny 11 42 9 aurice 11 42 4 J, Noble 10 25 7 dam 11 15 13 istian 11 15 11 antonio 7 19 1 an 11 16 4 Marvin 11 10 8 h 9 15 1 ous 9 14 . nus 9 14 . ous 9 14 . ous 9 14 . ous 9 8 2 e, Shane 11 4 5 Hodari 8 4 . oton 11	rod 11 44 15 59 r 11 35 20 55 r 11 44 8 52 ny 11 42 9 51 aurice 11 42 4 46 aurice 11 42 4 46 aurice 11 42 4 46 aurice 11 15 13 28 stan 11 15 13 28 stan 11 15 13 28 stan 11 15 11 26 antonio 7 19 1 20 an 11 16 4 20 Marvin 11 10 8 18 h 9 15 1 16 pus 9 14 14 10 scese 10 6 5 11	rod 11 44 15 59 2.0.3 rrien 11 35 20 55 5.0.30 ry 11 44 8 52 6.0.23 ny 11 42 9 51 1.0.3 aurice 11 42 4 46 1.0.1 aurice 11 15 13 28 . dam 11 15 11 26 3.5-10 antonio 7 19 1 20 2.0-6 an 11 10 8 18 1.0-6 h 9 15 1 16 0.5-1 anon 11 10 3 13 . Reese 10 6 5 11 . ri 10 9 1	rod 11 44 15 59 2.0.3 rrien 11 35 20 55 5.0.30 3.0-28 r 11 44 8 52 6.0-23 3.0-19 ny 11 42 9 51 1.0.3 aurice 11 42 4 46 1.0.1 aurice 11 42 4 46 1.0.1 aurice 11 15 13 28 sitian 11 15 13 28 sitian 11 16 4 20 2.0-12 10.0-9 antonio 7 19 1 20 2.0-6 an 11 10 8 18 1.0-6 stan 11 10 8 10 1.0-5 nus 9 1 10 nus 9	rod 11 44 15 59 2.0.3 rrien 11 35 20 55 5.0.30 3.0.28 r 11 44 8 52 6.0.23 3.0.19 ny 11 42 9 51 1.0.3 1.0 aurice 11 42 4 46 1.0.1 1.2 u,Noble 10 25 7 32 6.5-25 3.0.17 dam 11 15 13 28 dam 11 15 11 26 3.5-10 1.0-5 atistan 11 15 11 20 2.0-6 atam 11 10 8 18 1.0-6 atam 11 10 3 13 <td>rod 11 44 15 59 2.0.3 1 rrien 11 35 20 55 5.0.30 3.0-28 r 11 44 8 52 6.0-23 3.0-19 4 ny 11 42 9 51 1.0.3 1-0 8 aurice 11 42 4 46 1.0.1 1-2 9 J, Noble 10 25 7 32 6.5-25 3.0-17 2 fam 11 15 13 28 sitian 11 15 11 20 3.0-10 antinin 16 4 20 2.0-12 1.0.9 1.0 1 sitan 11 10 8 18 1.0.6 antinin 10 3 13 sitan 11 10 3 13 antinin 10 3<!--</td--><td>rod 11 44 15 59 2.0.3 1 1 rrien 11 35 20 55 5.0.30 3.0.28 1 1 r 11 44 8 52 6.0.23 3.0.19 4 1 ny 11 42 9 51 1.0.3 2 2 aurice 11 42 4 46 1.0.1 2 9 2 aurice 11 42 4 46 1.0.1 2 1 dam 11 15 13 28 sistan 11 16 420 2.0-12 1.0.9 1.0 1 1 farwin 11 10 8 18 1.0.6 fi 10 3 13 </td><td>rod 11 44 15 59 2.0.3 3.0.28 1 1 rrien 11 44 8 52 6.0-23 3.0-19 4 1 1-0 ry 11 44 8 52 6.0-23 3.0-19 4 1 1-0 aurice 11 44 46 1.0.1 2 2 3 aurice 11 42 4 46 1.0.1 2 2 3 aurice 11 15 13 28 fam 11 15 11 26 35-10 1.0.5 <</td><td>rod 11 44 15 59 2.0.3 1 1 1 1 1 1 1 1 1 </td><td>rded 11 44 15 59 2.0.3 1 1 1 1 1 1 1 1 1 1 1 1 1 1 1 1 1 1 1 1 1 1 1 1 1 1 1 1 1 1 1 1 1 1 1 1 1 1 1 1 1 1 1 1 1 1 1 1 1 1 1 1 1 1 1 1 1 1 1 1 1 1 1 1 1 1 1 1 1 1 1 1 1 1 1 1 1 1 1 1 1 1 1 1 1 1 1 1 1 1 1 1 1 1 1 1<</td></td>	rod 11 44 15 59 2.0.3 1 rrien 11 35 20 55 5.0.30 3.0-28 r 11 44 8 52 6.0-23 3.0-19 4 ny 11 42 9 51 1.0.3 1-0 8 aurice 11 42 4 46 1.0.1 1-2 9 J, Noble 10 25 7 32 6.5-25 3.0-17 2 fam 11 15 13 28 sitian 11 15 11 20 3.0-10 antinin 16 4 20 2.0-12 1.0.9 1.0 1 sitan 11 10 8 18 1.0.6 antinin 10 3 13 sitan 11 10 3 13 antinin 10 3 </td <td>rod 11 44 15 59 2.0.3 1 1 rrien 11 35 20 55 5.0.30 3.0.28 1 1 r 11 44 8 52 6.0.23 3.0.19 4 1 ny 11 42 9 51 1.0.3 2 2 aurice 11 42 4 46 1.0.1 2 9 2 aurice 11 42 4 46 1.0.1 2 1 dam 11 15 13 28 sistan 11 16 420 2.0-12 1.0.9 1.0 1 1 farwin 11 10 8 18 1.0.6 fi 10 3 13 </td> <td>rod 11 44 15 59 2.0.3 3.0.28 1 1 rrien 11 44 8 52 6.0-23 3.0-19 4 1 1-0 ry 11 44 8 52 6.0-23 3.0-19 4 1 1-0 aurice 11 44 46 1.0.1 2 2 3 aurice 11 42 4 46 1.0.1 2 2 3 aurice 11 15 13 28 fam 11 15 11 26 35-10 1.0.5 <</td> <td>rod 11 44 15 59 2.0.3 1 1 1 1 1 1 1 1 1 </td> <td>rded 11 44 15 59 2.0.3 1 1 1 1 1 1 1 1 1 1 1 1 1 1 1 1 1 1 1 1 1 1 1 1 1 1 1 1 1 1 1 1 1 1 1 1 1 1 1 1 1 1 1 1 1 1 1 1 1 1 1 1 1 1 1 1 1 1 1 1 1 1 1 1 1 1 1 1 1 1 1 1 1 1 1 1 1 1 1 1 1 1 1 1 1 1 1 1 1 1 1 1 1 1 1 1<</td>	rod 11 44 15 59 2.0.3 1 1 rrien 11 35 20 55 5.0.30 3.0.28 1 1 r 11 44 8 52 6.0.23 3.0.19 4 1 ny 11 42 9 51 1.0.3 2 2 aurice 11 42 4 46 1.0.1 2 9 2 aurice 11 42 4 46 1.0.1 2 1 dam 11 15 13 28 sistan 11 16 420 2.0-12 1.0.9 1.0 1 1 farwin 11 10 8 18 1.0.6 fi 10 3 13	rod 11 44 15 59 2.0.3 3.0.28 1 1 rrien 11 44 8 52 6.0-23 3.0-19 4 1 1-0 ry 11 44 8 52 6.0-23 3.0-19 4 1 1-0 aurice 11 44 46 1.0.1 2 2 3 aurice 11 42 4 46 1.0.1 2 2 3 aurice 11 15 13 28 fam 11 15 11 26 35-10 1.0.5 <	rod 11 44 15 59 2.0.3 1 1 1 1 1 1 1 1 1	rded 11 44 15 59 2.0.3 1 1 1 1 1 1 1 1 1 1 1 1 1 1 1 1 1 1 1 1 1 1 1 1 1 1 1 1 1 1 1 1 1 1 1 1 1 1 1 1 1 1 1 1 1 1 1 1 1 1 1 1 1 1 1 1 1 1 1 1 1 1 1 1 1 1 1 1 1 1 1 1 1 1 1 1 1 1 1 1 1 1 1 1 1 1 1 1 1 1 1 1 1 1 1 1<		

		SEA	ASON									CA	REER						
Rushing	gp	att	gain	loss	net	avg	td	lq	avg/g		gp	att	gain	loss	net	avg	td	lg	avg/g
Crawford, Justin	11	129	976	17	959	7.4	4	61	87.2		11	129	976	17	959	7.4	4	61	87.2
Shell III, Rushel	8	104	517	12	505	4.9	5	23	63.1		33	441	2088	87	2001	4.5	20	54	60.6
McKoy, Kennedy	11	71	476	11	465	6.5	3	44	42.3		11	71	476	11	465	6.5	3	44	42.3
Howard, Skyler	11	109	532	158	374	3.4	8	38	34.0		28	288	1430	414	1016	3.5	14	50	36.3
Pettaway, Martell	1	30	189	8	181	6.0	1	23			1	30	189	8	181	6.0	1		181.0
Wellman, Elijah	11	14	47	3	44	3.1	0	11	4.0		36	30	129	8	121	4.0	1	17	3.4
Gibson, Shelton	11	1	25	0		25.0	0	25	2.3		36	1	25	0	25	25.0	0	25	0.7
Durante, Jovon	11	3	24	9	15	5.0	0	20	1.4		23	3	24	9	15	5.0	0	20	0.7
Crest Jr., William	8	4	17	7	10	2.5	0	9	1.2		20	29	175	31	144	5.0	2	28	7.2
Orlosky, Tyler	11	1	0	2		-2.0	0	0	-0.2		48	1	0	2	-2	-2.0	0	0	0.0
TEAM	6	7	0	13		-1.9	0	0	-2.2										
Total	11	473	2803		2563	5.4	21	61	233.0										
Opponents	11	442	2111		1910		13	56	173.6										
Passing	gp	ef	fic com	np-att-in	t po	ct v	yds	td	lg avg/g		gp	effi	c com	o-att-int	pct	yds	td	lg	avg/g
Howard, Skyler	11	152.	89 220	-352-10				24	71 280.3		28	142.5		865-24	57.5	7057		71	252.0
Chugunov, Chris	3	25.	20 2	2-5-1	40.	0	15	0	11 5.0		3	25.2	0 2	-5-1	40.0	15	0	11	5.0
Total	11	151.		-357-1	1 62.	2 30	098	24	71 281.6										
Opponents	11	119.	79 232	-413-12	2 56.	2 28	824	15	75 256.7										
Receiving	gp	no.	yds	avg	td	lg	avg	/g			gp	no.	yds	avg	td	lg	avg/g		
Shorts Jr., Daikiel	11	55	815	14.8	4	53	74.				49	169	2184	12.9	13	53	44.6		
White, Ka'Raun	11	48	583	12.1	5	53	53.	.0			20	63	858	13.6	5	53	42.9		
Gibson, Shelton	11	40	927	23.2	8	71	84.	.3			36	81	1874	23.1	17	71	52.1		
Durante, Jovon	11	32	309	9.7	2	51	28.	.1			23	56	687	12.3	7	57	29.9		
Shell III, Rushel	8	11	94	8.5	0	28	11.				33	48	335	7.0	0	28	10.2		
Crawford, Justin	11	11	58	5.3	1	17	5.	.3			11	11	58	5.3	1	17	5.3		
Jennings, Gary	11	7	96	13.7	1	47	8.	.7			24	14	212	15.1	2	64	8.8		
McKoy, Kennedy	11	7	53	7.6	1	21	4.	.8			11	7	53	7.6	1	21	4.8		
Simms, Marcus	8	4	78	19.5	1	48	9.				8	4	78	19.5	1	48	9.8		
Mathis, Devonte	11	3	46	15.3	0	20	4.				37	16	175	10.9	0	20	4.7		
Wellman, Elijah	11	2	8	4.0	0	4	0.				36	11	35	3.2	3	10	1.0		
Pettaway, Martell	1	1	25	25.0	0	25	25.				1	1	25	25.0	0	25	25.0		
Wesco, Trevon	8	1	6	6.0	1	6	0.				8	1	6	6.0	1	6	0.8		
Total	11	222	3098	14.0	24	71	281.	.6											
Opponents	11	232	2824	12.2	15		256.												
Total Offense	g	plays	rush	pass	total	avg	/g			g	pla	ays i	rush	pass	total	avg/g			
Howard, Skyler	11	461	374	3083	3457	314	.3			28	11	53 1	016	7057	8073	288.3	-		
Crawford, Justin	11	129	959	0	959	87	.2			11	1	29	959	0	959	87.2	2		
Shell III, Rushel	8	104	505	0	505	63	.1			33	4	41 2	001	0	2001	60.6)		
McKoy, Kennedy	11	71	465	0	465	42	.3			11		71	465	0	465	42.3			
Pettaway, Martell	1	30	181	0	181	181	.0			1		30	181	0	181	181.0)		
Wellman, Elijah	11	14	44	0	44	4	.0			36		30	121	0	121	3.4			
Gibson, Shelton	11	1	25	0	25		.3			36		1	25	0	25	0.7			
Chugunov, Chris	3	5	0	15	15		.0			3		5	0	15	15	5.0			
Durante, Jovon	11	3	15	0	15		.4			23		3	15	0	15	0.7			
Crest Jr., William	8	4	10	0	10		.2			20			144	131	275	13.8			
Orlosky, Tyler	11	1	-2	0	-2					48		1	-2	0	-2	0.0			
TEAM	6	7	-13	0	-13														
Total	11	830	2563	3098	5661														
Opponents	11	855		2824	4734														

		SEA	SON									CAREI	ER						
				PAT									PA	Т					
Scoring		g	kick	rush	rcv	pass	dxp	saf	pts	td	fg	kick	rus	h ro	cv pa	ISS	dxp :	saf	pts
Molina, Mike	- 14	-19	46-46	-	-	-	-	-	88	-	14-19	48-48	-		-	-	-	-	90
Howard, Skyler	8	-	-	-	-	-	-	-	48	14	-	-	-		-	-	-	-	84
Gibson, Shelton	-	-	-	-	-	-	-	-	48	18	-	-	-		-	-	-	-	108
White, Ka'Raun	5	-	-	-	-	-	-	-	30	5	-	-	-		-	-	-	-	30
Crawford, Justin	5	-	-	-	-	-	-	-	30	5	-	-	-		-	-	-	-	30
Shell III, Rushel	5	-	-	-	-	-	-	-	30	20	-	-	-		-	-	-	-	120
McKoy, Kennedy	4	-	-	-	-	-	-	-	24	4	-	-	-		-	-	-	-	24
Shorts Jr., Daikiel	4	-	-	-	-	-	-	-	24	13	-	-	-		-	-	-	-	78
Durante, Jovon	2	-	-	-	-	-	-	-	12	7	-	-	-		-	-	-	-	42
Douglas, Rasul	1 .	-	-	-	-	-	-	-	6	1	-	-	-		-	-	-	-	6
Pettaway, Martell	1	-	-	-	-	-	-	-	6	1	-	-	-		-	-	-	-	6
Simms, Marcus	1 .	-	-	-	-	-	-	-	6	1	-	-	-		-	-	-	-	6
Jennings, Gary	1	-	-	-	-	-	-	-	6	2	-	-	-		-	-	-	-	12
Wesco, Trevon	1 .	-	-	-	-	-	-	-	6	1	-	-	-		-	-	-	-	6
Lambert, Josh	- 1	-2	-	-	-	-	-	-	3	-	69-92	133-13	5 -		-	-	-	-	340
Total	46 15		46-46	-	-	-	-	-	367										
Opponents	30 17		25-26	-	2	2-4	-	-	260										
Punt Returns	no.	yds	avg	td Ig						no.	yds	avg	td	lg					
Jennings, Gary	21	39	1.9	0 18	}					34	108	3.2	0	21					
Total	21	39	1.9	0 18	3														
Opponents	12	92	7.7	0 27															
Kick Returns	no.	yds	avg	td Ig	l					no.	yds	avg	td	lg					
Gibson,Shelton	25		22.6	0 51						49	1175	24.0	1	100					
Jennings, Gary	1		21.0	0 21						6	138	23.0	0	35					
Durante, Jovon	1		16.0	0 16)					15	332	22.1	0	43					
Total	27			0 51															
Opponents	45 ⁻	1040	23.1	1 97	'														
Interceptions	no.	yds	avg	td Ig						no.	yds	avg	td	lg					
Douglas, Rasul	8	101	12.6	1 54						9	101	11.2	1	54					
Fleming, Maurice	1	2		0 2	2					1	2	2.0	0	2					
Walters, Sean	1	0	0.0	0 0						1	0	0.0	0	0					
Benton, Al-Rasheed	1	13	13.0	0 13						1	13	13.0	0	13					
Tyler, Jeremy	1	0	0.0	0 0)					2	16	8.0	0	16					
Total	12	116	9.7	1 54	Ļ														
Opponents	11	185	16.8	1 80)														
Fumble Returns	no.	yds	avg	td Ig						 no.	yds	avg	td	lg					
Total	0	0	0.0	0 0															
Opponents	2	5	2.5	0 5	5														

C	E.	AS	\cap	N
J	ட/	73	v	1 1

CAREER

All Purpose	g	rush	rcv	pr	kr	ir	total	avg/g	g	rush	rcv	pr	kr	ir	total	avg/g
Gibson, Shelton	11	25	927	0	564	0	1516	137.8	36	25	1874	0	1175	0	3074	85.4
Crawford, Justin	11	959	58	0	0	0	1017	92.5	11	959	58	0	0	0	1017	92.5
Shorts Jr., Daikie	11	0	815	0	0	0	815	74.1	49	0	2184	0	0	0	2184	44.6
Shell III, Rushel	8	505	94	0	0	0	599	74.9	33	2001	335	3	61	0	2400	72.7
White, Ka'Raun	11	0	583	0	0	0	583	53.0	20	0	858	0	0	0	858	42.9
McKoy, Kennedy	11	465	53	0	0	0	518	47.1	11	465	53	0	0	0	518	47.1
Howard, Skyler	11	374	0	0	0	0	374	34.0	28	1016	0	0	0	0	1016	36.3
Durante, Jovon	11	15	309	0	16	0	340	30.9	23	15	687	14	332	0	1048	45.6
Pettaway, Martell	1	181	25	0	0	0	206	206.0	1	181	25	0	0	0	206	206.0
Jennings, Gary	11	0	96	39	21	0	156	14.2	24	0	212	108	138	0	458	19.1
Douglas, Rasul	11	0	0	0	0	101	101	9.2	22	0	0	0	0	101	101	4.6
Simms, Marcus	8	0	78	0	0	0	78	9.8	8	0	78	0	0	0	78	9.8
Wellman, Elijah	11	44	8	0	0	0	52	4.7	36	121	35	0	0	0	156	4.3
Mathis, Devonte	11	0	46	0	0	0	46	4.2	37	0	175	0	0	0	175	4.7
Benton, Al-Rashe	11	0	0	0	0	13	13	1.2	37	0	0	0	0	13	13	0.4
Crest Jr., William	8	10	0	0	0	0	10	1.2	20	144	29	0	0	0	173	8.6
Wesco, Trevon	8	0	6	0	0	0	6	0.8	8	0	6	0	0	0	6	0.8
Fleming, Maurice	11	0	0	0	0	2	2	0.2	11	0	0	0	0	2	2	0.2
Orlosky, Tyler	11	-2	0	0	0	0	-2	-0.2	48	-2	0	0	0	0	-2	0.0
TEAM	6	-13	0	0	0	0	-13	-2.2								
Total	11	2563	3098	39	601	116	6417	583.4								
Opponents	11	1910	2824	92	1040	185	6051	550.1								
Field Goals		а	itt good	l lon	g blk	d			att	good	long	blkd				
Molina, Mike			9 14			0			19	14	44	0				
Lambert, Josh			2 1	3	7	0			92	69	55	6				
Total		2	21 15	i 4	4	<u>0</u> 0										
Opponents			2 17			1										
Punting				no.	yds a	ivg lo	blk		no.	yds	avg lo	j blk				
Kinney, Billy				44 1		2.5 55			44		42.5 55	5 0				
Total						2.5 55										
Opponents					236 40											
Kickoffs		no.	yds av	/g tb	ob				no.	yds	avg th	o ob				
Molina, Mike		71 4	4094 57		4				79		58.3 24					
Lambert, Josh		1	42 42		0				3		42.7 (
Total		72	4136 57		4											
Opponents			3441 62		2											

SE/	ASON

CAREER

##	Defensive Leaders	gp	ua	а	total	tfl	sack	int p	bu	fr	ff	blk	gp	ua	а	total	tfl	sack	int p	bu	fr	ff blk
30	Arndt, Justin	11	49	22	71	7.0	3.0		1		1		46	66	32	98	7.0	3.0		1	1	2.
3D	Benton, Al-Rasheed	11	41	24	65	0.0		1		1			37	58	34	92	4.0		1		1	
13	Douglas, Rasul	11	43	17	60	3.0	1.0	8	7		1		22	49	19	68	3.0	1.0	9	8		2.
22	Harper, Jarrod	11	44	15	59	2.0			1				49	88	30	118	6.0	1.0		5	1	1 1
49	Howard, Darrien	11	35	20	55	5.0	3.0				1		36	54	27	81	8.5	4.0		1		1.
8D	White, Kyzir	11	44	8	52	6.0	3.0		4	1	2		11	44	8	52	6.0	3.0		4	1	2.
2D	Tyler, Jeremy	11	42	9	51	1.0		1	8		1		44	80	17	97	4.0		2	11	1	3.
1E	Long, David	11	31	19	50	3.5	2.0				1		11	31	19	50	3.5	2.0				1.
24	Fleming, Maurice	11	42	4	46	1.0		1	9	1	1		11	42	4	46	1.0		1	9	1	1.
97	Nwachukwu, Noble	10	25	7	32	6.5	3.0		2	1			45	87	31	118	28.5	14.5		7	1	2.
88	Shuler II, Adam	11	15	13	28	0.0					1		11	15	13	28	0.0					1.
95	Brown, Christian	11	15	11	26	3.5	1.0		2	2		1	51	61	33	94	10.0	3.0		3	2	1 1
27	Walters, Sean	11	16	4	20	2.0	1.0	1	1				41	35	7	42	3.0	2.0	1	1		
1D	Crawford, Antonio	7	19	1	20	2.0			5				7	19	1	20	2.0			5		
18	Gross Jr., Marvin	11	10	8	18	1.0					1		35	29	18	47	2.5					1.
19	Battle, Elijah	9	15	1	16	0.5			1				9	15	1	16	0.5			1		
1B	Avery, Toyous	9	14		14	1.0			3				9	14		14	1.0			3		
14	Kyeremeh, Nana	11	10	3	13	0.0			1	1			41	37	13	50	0.5		1	4	2	1.
46	Donahue, Reese	10	6	5	11	0.0							10	6	5	11	0.0					
7D	Sharif, Khairi	10	9	1	10	0.0				1			10	9	1	10	0.0				1	
5D	Preston, Xavier	9	8	2	10	1.0	1.0						31	19	11	30	4.0	1.0				
38	Commodore, Shane	11	4	5	9	0.0				1	1		17	5	7	12	0.0				1	1.
44	Christian II, Hodari	8	4		4	2.0							17	7		7	2.0					1.
92	Lewis, Jon	11	3	1	4	0.0							25	6	6	12	0.0					
53	McKivitz, Colton	11	2		2	0.0							11	2		2	0.0					
5	Durante, Jovon	11	2		2	0.0							23	2		2	0.0					
67	Shriner, Alec	5		2	2	0.0							5		2	2	0.0					
9D	Stewart, Jovanni	10	2		2	0.0							10	2		2	0.0					
28	Wellman, Elijah	11	1	1	2	0.0							36	1	1	2	0.0					
31	Sandwisch, Zach	1	1		1	0.0							1	1		1	0.0					
62	Bosch, Kyle	11	1		1	0.0							24	1		1	0.0					
56	Lingafelter, Grant	7	1		1	0.0							21	1		1	0.0					
52	Meadows, Nick	11	1		1	0.0							14	1		1	0.0					
45	Hensley, Adam	5	1		1	0.0							5	1		1	0.0					
12	Jennings, Gary	11	1		1	0.0							24	1		1	0.0					
40	Daniels, Mike	5	1		1	0.0							5	1		1	0.0					
4	McKoy, Kennedy	11		1	1	0.0							11		1	1	0.0					
2	White, Ka'Raun	11	1		1	0.0							20	1		1	0.0					
1	Gibson, Shelton	11	1		1	0.0							36	12	3	15	0.0					1.
48	Molina, Mike	11	1		1	0.0							16	2		2	0.0					
	Total	11	561	204	765	48	18		45	9	11	1										
	Opponents	11	558	196	754	63	19	11	26	9	6											

The Automated ScoreBook West Virginia Team Game-by-Game (as of Nov 27, 2016) All games

TEAM STATISTICS

			Rushin	g	1	1	Receivir	ng		Pas	sing			Kic	k Retu	urns		Pu	nt Retu	urns		tot
Date	Opponent	no.	yds	td	lg	no.	yds	td	lg	cmp-att-int	yds	td	lg	no.	yds	td	lg	no.	yds	td	lg	off
Sep 3	MISSOURI	48	241	2	29	23	253	0	29	23-37-2	253	0	29	2	64	0	34	4	7	0	8	494
Sep 10	YOUNGSTOWN STATE	46	235	0	22	20	389	5	57	20-33-1	389	5	57	2	38	0	21	2	17	0	18	624
Sep 24	vs BYU	35	149	3	21	31	332	1	51	31-40-1	332	1	51	6	119	0	36	0	0	0	0	481
Oct. 1	KANSAS STATE	35	124	1	21	24	298	1	52	24-41-1	298	1	52	3	56	0	19	3	-4	0	4	422
Oct 15	at Texas Tech	46	332	5	38	21	318	1	53	21-31-0	318	1	53	1	25	0	25	2	4	0	3	650
Oct 22	TCU	48	158	0	26	16	231	4	36	16-23-0	231	4	36	2	53	0	31	2	9	0	9	389
Oct 29	at Oklahoma State	41	209	1	20	24	212	1	20	24-39-2	212	1	20	1	27	0	27	2	1	0	2	421
Nov 5	KANSAS	47	341	3	44	17	264	3	40	17-28-0	264	3	40	2	81	0	51	2	2	0	8	605
Nov 12	at Texas	38	114	2	13	21	269	1	36	21-35-3	269	1	36	2	25	0	20	3	-3	0	1	383
Nov 19	OKLAHOMA	38	388	2	61	12	191	2	61	12-27-1	191	2	61	5	102	0	26	1	6	0	0	579
Nov 26	at Iowa State	51	272	2	38	13	341	5	71	13-23-0	341	5	71	1	11	0	11	0	0	0	0	613
		473	2563	21	61	222	3098	24	71	222-357-11	3098	24	71	27	601	0	51	21	39	0	18	5661
Opponent	Opponents			13	56	232	2824	15	75	232-413-12	2824	15	75	45	1040	1	97	12	92	0	27	4734

Games: 11 • Avg/rush: 5.4 • Avg/catch: 14.0 • Pass effic: 151.10 • KR avg: 22.3 • PR avg: 1.9 • All purpose avg/game: 583.4 • Total offense avg/gm: 514.6

			Ta	ckles		Sacks	Fun	nble	Pass I	Defens	e	blkd	PAT A	Attempt	s		off	
Date	Opponent	ua	а	total	tfl-yds	no-yds	ff	fr-yds	int-yds	qbh	brup	kick	kick	rush	rcv	saf	t/o	pts
Sep 3	MISSOURI	65	10	75	3.0-13	1.0-9	1	1-0	0-0	0	6	0	2-2	0	0	0	3	26
Sep 10	YOUNGSTOWN STATE	52	10	62	4.0-8	0.0-0	0	0-0	1-13	1	6	0	5-5	0	0	0	0	38
Sep 24	vs BYU	38	42	80	2.0-7	1.0-6	2	1-0	3-56	1	4	0	5-5	0	0	0	14	35
Oct. 1	KANSAS STATE	45	16	61	8.0-37	3.0-22	0	0-0	1-0	1	2	0	2-2	0	0	0	0	17
Oct 15	at Texas Tech	48	12	60	8.0-60	4.0-47	1	0-0	1-0	2	3	0	6-6	0	0	0	7	48
Oct 22	TCU	42	10	52	5.0-21	3.0-17	2	2-0	1-37	0	5	0	4-4	0	0	0	7	34
Oct 29	at Oklahoma State	49	14	63	4.0-9	1.0-5	0	0-0	0-0	0	1	0	2-2	0	0	0	0	20
Nov 5	KANSAS	53	10	63	1.0-1	0.0-0	0	0-0	2-0	1	1	0	6-6	0	0	0	0	48
Nov 12	at Texas	65	22	87	5.0-23	4.0-22	1	2-0	1-3	3	6	1	3-3	0	0	0	0	24
Nov 19	OKLAHOMA	59	18	77	3.0-6	0.0-0	1	0-0	1-0	0	1	0	4-4	0	0	0	7	28
Nov 26	at Iowa State	45	40	85	5.0-10	1.0-3	3	3-0	1-7	2	10	0	7-7	0	0	0	21	49
		561	204	765	48.0-195	18.0-131	11	9-0	12-116	11	45	1	46-46	0	0	0	59	367
Oppone	nts	558	196	754	63.0-234	19.0-143	6	9-5	11-185	14	26	0	25-26	0	2	0	68	260

					Pun	iting					Field	Goals	- 1		Ki	ckoffs		
Date	Opponent	no.	yds	avg	long	blkd	tb	fc	50+	i20	md-att	long	blkd	no.	yds	avg	tb	ob
Sep 3	MISSOURI	5	227	45.4	53	0	2	1	1	1	4-4	33	0	7	435	62.1	4	0
Sep 10	YOUNGSTOWN STATE	4	197	49.2	55	0	1	0	2	1	1-2	32	0	7	441	63.0	3	0
Sep 24	vs BYU	3	123	41.0	46	0	0	1	0	1	0-0	0	0	6	320	53.3	0	1
Oct. 1	KANSAS STATE	4	160	40.0	46	0	0	1	0	2	1-2	37	0	4	210	52.5	0	0
Oct 15	at Texas Tech	1	45	45.0	45	0	0	0	0	0	2-3	34	0	9	521	57.9	5	1
Oct 22	TCU	5	216	43.2	47	0	0	1	0	2	2-3	38	0	7	422	60.3	2	0
Oct 29	at Oklahoma State	3	136	45.3	49	0	1	1	0	0	2-3	36	0	5	313	62.6	2	1
Nov 5	KANSAS	3	128	42.7	47	0	0	3	0	1	2-3	39	0	9	537	59.7	3	0
Nov 12	at Texas	5	223	44.6	50	0	0	2	2	2	1-1	44	0	5	325	65.0	2	0
Nov 19	OKLAHOMA	5	200	40.0	47	0	0	4	0	0	0-0	0	0	5	223	44.6	0	1
Nov 26	at Iowa State	6	217	36.2	49	0	0	3	0	2	0-0	0	0	8	389	48.6	0	0
		44	1872	42.5	55	0	4	17	5	12	15-21	44	0	72	4136	57.4	21	4
Oppone	nts	55	2236	40.7	59	0	4	6	10	21	17-22	42	1	55	3441	62.6	26	2

The Automated ScoreBook West Virginia Opponent Game-by-Game (as of Nov 27, 2016) All games

OPPONENT STATISTICS

			Rushin	g	1	I	Receivir	ng		Pas	ssing			Kic	k Reti	urns		Pur	nt Retu	ırns		tot
Date	Opponent	no.	yds	td	lg	no.	yds	td	lg	cmp-att-int	yds	td	lg	no.	yds	td	lg	no.	yds	td	lg	off
Sep 3	MISSOURI	47	180	0	21	24	282	1	42	24-53-0	282	1	42	3	59	0	23	1	2	0	2	462
Sep 10	YOUNGSTOWN STATE	41	185	2	16	15	220	1	74	15-32-1	220	1	74	4	107	0	39	2	21	0	19	405
Sep 24	vs BYU	40	280	2	56	23	241	2	29	23-36-3	241	2	29	5	121	0	50	1	16	0	16	521
Oct. 1	KANSAS STATE	42 120 1 20 10 166			0	37	10-30-1	166	0	37	3	101	0	58	1	0	0	0	286			
Oct 15	at Texas Tech	27	34	0	10	32	345	2	44	32-50-1	345	2	44	3	73	0	46	1	19	0	19	379
Oct 22	TCU	29	152	0	18	18	148	1	27	18-31-1	148	1	27	5	111	0	30	2	2	0	1	300
Oct 29	at Oklahoma State	31	85	1	8	26	273	3	33	26-36-0	273	3	33	2	51	0	30	1	7	0	7	358
Nov 5	KANSAS	37	150	1	24	21	291	2	45	21-36-2	291	2	45	6	102	0	24	0	0	0	0	441
Nov 12	at Texas	50	218	1	32	31	318	1	32	31-50-1	318	1	32	3	64	0	24	1	0	0	0	536
Nov 19	OKLAHOMA	64	316	5	21	9	169	2	75	9-15-1	169	2	75	3	56	0	28	0	0	0	0	485
Nov 26	at Iowa State	34	190	0	46	23	371	0	67	23-44-1	371	0	67	8	195	1	97	2	25	0	27	561
				13	56	232	2824	15	75	232-413-12	2824	15	75	45	1040	1	97	12	92	0	27	4734
West Virg	Vest Virginia			21	61	222	3098	24	71	222-357-11	3098	24	71	27	601	0	51	21	39	0	18	5661

Games: 11 • Avg/rush: 4.3 • Avg/catch: 12.2 • Pass effic: 119.79 • KR avg: 23.1 • PR avg: 7.7 • All purpose avg/game: 550.1 • Total offense avg/gm: 430.4

			Та	ckles		Sacks	Fun	nble	Pass	Defens	e	blkd	PAT A	Attempt	s		off	
Date	Opponent	ua	а	total	tfl-yds	no-yds	ff	fr-yds	int-yds	qbh	brup	kick	kick	rush	rcv	saf	t/o	pts
Sep 3	MISSOURI	69	6	75	6.0-15	0.0-0	0	1-0	24	0	1	0	0-0	0	1	0	0	11
Sep 10	YOUNGSTOWN STATE	61	8	69	1.0-1	0.0-0	0	0-0	1-2	3	4	0	3-3	0	0	0	0	21
Sep 24	vs BYU	44	36	80	4.0-5	1.0-1	0	1-0	1-20	0	2	0	2-2	0	0	0	3	32
Oct. 1	KANSAS STATE	54	8	62	5.0-17	3.0-14	1	1-0	1-0	5	3	0	1-1	0	0	0	7	16
Oct 15	at Texas Tech	49	12	61	1.0-1	0.0-0	0	0-0	0-0	1	3	0	2-2	0	0	0	0	17
Oct 22	TCU	58	10	68	10.0-58	5.0-51	0	0-0	0-0	1	2	0	1-1	0	0	0	0	10
Oct 29	at Oklahoma State	46	28	74	5.0-39	4.0-38	1	1-5	2-85	1	4	0	4-4	0	0	0	17	37
Nov 5	KANSAS	50	14	64	8.0-28	1.0-8	2	1-0	0-0	0	2	0	3-3	0	0	0	7	21
Nov 12	at Texas	49	14	63	9.0-29	2.0-11	1	1-0	3-2	1	2	0	2-2	0	0	0	7	20
Nov 19	OKLAHOMA	40	18	58	4.0-12	1.0-8	1	3-0	1-80	0	2	0	6-7	0	1	0	27	56
Nov 26	at Iowa State	38	42	80	10.0-29	2.0-12	0	0-0	0-0	2	1	0	1-1	0	0	0	0	19
		558	196	754	63.0-234	19.0-143	6	9-5	11-185	14	26	0	25-26	0	2	0	68	260
West Vi	rginia	561	204	765	48.0-195	18.0-131	11	9-0	12-116	11	45	1	46-46	0	0	0	59	367

					Pun	iting					Field	Goals	- 1		Ki	ckoffs		
Date	Opponent	no.	yds	avg	long	blkd	tb	fc	50+	i20	md-att	long	blkd	no.	yds	avg	tb	ob
Sep 3	MISSOURI	8	314	39.2	50	0	0	0	1	3	1-3	24	0	2	122	61.0	0	0
Sep 10	YOUNGSTOWN STATE	8	356	44.5	59	0	3	0	3	3	0-0	0	0	4	257	64.2	2	0
Sep 24	vs BYU	2	70	35.0	42	0	0	0	0	1	2-2	25	0	6	376	62.7	0	0
Oct. 1	KANSAS STATE	5	207	41.4	50	0	0	1	1	0	3-4	37	0	5	289	57.8	1	1
Oct 15	at Texas Tech	4	146	36.5	57	0	0	0	1	2	1-1	42	0	4	260	65.0	3	0
Oct 22	TCU	6	239	39.8	49	0	0	1	0	2	1-1	30	0	3	190	63.3	1	0
Oct 29	at Oklahoma State	4	179	44.8	59	0	0	0	2	3	3-4	32	0	8	520	65.0	7	0
Nov 5	KANSAS	6	250	41.7	51	0	0	0	1	1	0-0	0	0	4	246	61.5	1	1
Nov 12	at Texas	4	175	43.8	51	0	0	0	1	1	2-3	27	1	5	299	59.8	3	0
Nov 19	OKLAHOMA	5	188	37.6	48	0	0	2	0	3	0-0	0	0	9	566	62.9	4	0
Nov 26	at Iowa State	3	112	37.3	44	0	1	2	0	2	4-4	40	0	5	316	63.2	4	0
		55	2236	40.7	59	0	4	6	10	21	17-22	42	1	55	3441	62.6	26	2
West Vi	rginia	44	1872	42.5	55	0	4	17	5	12	15-21	44	0	72	4136	57.4	21	4

The Automated ScoreBook West Virginia Red-Zone Results (as of Nov 27, 2016) All games

West Virginia Inside Opponent Red-Zone

				Times	Times	Total		Rush	Pass	FGs		Failed	to sco	re inside	RZ	
Date	Opponent		Score	In RZ	Scored	Pts	TDs	TDs	TDs	Made	FGA	Down	Int	Fumb	Half	Game
Sep 3, 2016	MISSOURI	W	26-11	5	5	19	1	1	0	4	0	0	0	0	0	0
Sep 10, 2016	YOUNGSTOWN STATE	W	38-21	3	2	10	1	0	1	1	1	0	0	0	0	0
Sep 24, 2016	vs BYU	W	35-32	5	4	28	4	3	1	0	0	0	0	1	0	0
Oct. 1, 2016	KANSAS STATE	W	17-16	5	3	17	2	1	1	1	1	0	0	1	0	0
Oct 15, 2016	at Texas Tech	W	48-17	8	8	48	6	5	1	2	0	0	0	0	0	0
Oct 22, 2016	TCU	W	34-10	5	5	27	3	0	3	2	0	0	0	0	0	0
Oct 29, 2016	at Oklahoma State	L	20-37	4	4	20	2	1	1	2	0	0	0	0	0	0
Nov 5, 2016	KANSAS	W	48-21	5	3	17	2	0	2	1	1	1	0	0	0	0
Nov 12, 2016	at Texas	W	24-20	3	2	14	2	2	0	0	0	0	0	1	0	0
Nov 19, 2016	OKLAHOMA	L	28-56	6	3	21	3	2	1	0	0	0	0	2	1	0
Nov 26, 2016	at Iowa State	W	49-19	3	3	21	3	2	1	0	0	0	0	0	0	0
	Totals			52	42	242	29	17	12	13	3	1	0	5	1	0

42 of 52 (80.8%)

Opponents Inside West Virginia Red-Zone

				Times	Times	Total		Rush	Pass	FGs		Failed	to sco	re inside	RZ	
Date	Opponent		Score	In RZ	Scored	Pts	TDs	TDs	TDs	Made	FGA	Down	Int	Fumb	Half	Game
Sep 3, 2016	MISSOURI	W	26-11	5	2	11	1	0	1	1	2	1	0	0	0	0
Sep 10, 2016	YOUNGSTOWN STATE	W	38-21	2	2	14	2	2	0	0	0	0	0	0	0	0
Sep 24, 2016	vs BYU	W	35-32	5	5	25	3	2	1	2	0	0	0	0	0	0
Oct. 1, 2016	KANSAS STATE	W	17-16	4	4	16	1	1	0	3	0	0	0	0	0	0
Oct 15, 2016	at Texas Tech	W	48-17	3	2	10	1	0	1	1	0	0	1	0	0	0
Oct 22, 2016	TCU	W	34-10	2	2	10	1	0	1	1	0	0	0	0	0	0
Oct 29, 2016	at Oklahoma State	L	20-37	7	7	37	4	1	3	3	0	0	0	0	0	0
Nov 5, 2016	KANSAS	W	48-21	3	2	14	2	1	1	0	0	0	1	0	0	0
Nov 12, 2016	at Texas	W	24-20	6	4	20	2	1	1	2	1	0	0	1	0	0
Nov 19, 2016	OKLAHOMA	L	28-56	6	6	42	6	5	1	0	0	0	0	0	0	0
Nov 26, 2016	at Iowa State	W	49-19	3	3	9	0	0	0	3	0	0	0	0	0	0
	Totals			46	39	208	23	13	10	16	3	1	2	1	0	0

39 of 46 (84.8%)

The Automated ScoreBook West Virginia By-Quarter Statistics (as of Nov 27, 2016) All games

3rd-Down Conversions

Date	Opponent		Score	Overa	all	1st O	tr	2nd C	0tr	3rd C	2tr	4th C	ltr	Overtin	ne
Sep 3, 2016	MISSOURI	W	26-11	6-16	37.5	2-4	50.0	1-5	20.0	3-5	60.0	0-2	0.0		
Sep 10, 2016	YOUNGSTOWN STATE	W	38-21	10-15	66.7	2-3	66.7	3-5	60.0	5-6	83.3	0-1	0.0		
Sep 24, 2016	vs BYU	W	35-32	6-12	50.0	2-3	66.7	1-2	50.0	1-2	50.0	2-5	40.0		
Oct. 1, 2016	KANSAS STATE	W	17-16	4-14	28.6	1-3	33.3	0-3	0.0	1-4	25.0	2-4	50.0		
Oct 15, 2016	at Texas Tech	W	48-17	7-13	53.8	2-5	40.0	3-4	75.0	1-2	50.0	1-2	50.0		
Oct 22, 2016	TCU	W	34-10	8-15	53.3	1-3	33.3	1-2	50.0	5-7	71.4	1-3	33.3		
Oct 29, 2016	at Oklahoma State	L	20-37	8-16	50.0	1-3	33.3	3-5	60.0	3-5	60.0	1-3	33.3		
Nov 5, 2016	KANSAS	W	48-21	5-13	38.5	1-4	25.0	2-3	66.7	2-2	100.0	0-4	0.0		
Nov 12, 2016	at Texas	W	24-20	8-15	53.3	3-4	75.0	1-3	33.3	3-4	75.0	1-4	25.0		
Nov 19, 2016	OKLAHOMA	L	28-56	5-13	38.5	0-3	0.0	1-2	50.0	2-5	40.0	2-3	66.7		
Nov 26, 2016	at Iowa State	W	49-19	3-10	30.0	1-4	25.0	1-3	33.3	0-1	0.0	1-2	50.0		
	West Virginia			70-152	46.1	16-39	41.0	17-37	45.9	26-43	60.5	11-33	33.3	0-0	0.0
	Opponents			76-181	42.0	16-43	37.2	21-50	42.0	17-42	40.5	22-46	47.8	0-0	0.0

4th-Down Conversions

Date	Opponent		Score	Over	all	1st C	2tr	2nd C	2tr	3rd C	2tr	4th C	2tr	Overtim	1e
Sep 3, 2016	MISSOURI	W	26-11	0-0	0.0	0-0	0.0	0-0	0.0	0-0	0.0	0-0	0.0		
Sep 10, 2016	YOUNGSTOWN STATE	W	38-21	0-0	0.0	0-0	0.0	0-0	0.0	0-0	0.0	0-0	0.0		
Sep 24, 2016	vs BYU	W	35-32	1-2	50.0	1-1	100.0	0-0	0.0	0-1	0.0	0-0	0.0		
Oct. 1, 2016	KANSAS STATE	W	17-16	2-3	66.7	0-1	0.0	0-0	0.0	2-2	100.0	0-0	0.0		
Oct 15, 2016	at Texas Tech	W	48-17	1-1	100.0	0-0	0.0	0-0	0.0	0-0	0.0	1-1	100.0		
Oct 22, 2016	TCU	W	34-10	0-0	0.0	0-0	0.0	0-0	0.0	0-0	0.0	0-0	0.0		
Oct 29, 2016	at Oklahoma State	L	20-37	0-0	0.0	0-0	0.0	0-0	0.0	0-0	0.0	0-0	0.0		
Nov 5, 2016	KANSAS	W	48-21	0-1	0.0	0-0	0.0	0-1	0.0	0-0	0.0	0-0	0.0		
Nov 12, 2016	at Texas	W	24-20	0-0	0.0	0-0	0.0	0-0	0.0	0-0	0.0	0-0	0.0		
Nov 19, 2016	OKLAHOMA	L	28-56	0-2	0.0	0-0	0.0	0-0	0.0	0-1	0.0	0-1	0.0		
Nov 26, 2016	at Iowa State	W	49-19	1-1	100.0	1-1	100.0	0-0	0.0	0-0	0.0	0-0	0.0		
	West Virginia			5-10	50.0	2-3	66.7	0-1	0.0	2-4	50.0	1-2	50.0	0-0	0.0
	Opponents			7-17	41.2	0-0	0.0	3-6	50.0	0-1	0.0	4-10	40.0	0-0	0.0

Time of Possession

Date	Opponent		Score	Overall	1st Qtr	2nd Qtr	3rd Qtr	4th Qtr	Overtime
Sep 3, 2016	MISSOURI	W	26-11	34:13	10:17	7:46	10:19	5:51	
Sep 10, 2016	YOUNGSTOWN STATE	W	38-21	28:11	5:28	7:54	7:56	6:53	
Sep 24, 2016	vs BYU	W	35-32	29:16	7:26	6:06	6:37	9:07	
Oct. 1, 2016	KANSAS STATE	W	17-16	26:18	7:22	4:59	7:32	6:25	
Oct 15, 2016	at Texas Tech	W	48-17	29:38	7:57	7:25	6:49	7:27	
Oct 22, 2016	TCU	W	34-10	33:40	4:12	7:31	13:46	8:11	
Oct 29, 2016	at Oklahoma State	L	20-37	30:09	7:43	8:09	7:16	7:01	
Nov 5, 2016	KANSAS	W	48-21	30:33	6:21	8:48	7:15	8:09	
Nov 12, 2016	at Texas	W	24-20	26:18	9:01	3:58	7:32	5:47	
Nov 19, 2016	OKLAHOMA	L	28-56	20:06	4:02	4:03	7:30	4:31	
Nov 26, 2016	at Iowa State	W	49-19	28:16	8:10	5:54	7:09	7:03	
	West Virginia		Total	316:38	77:59	72:33	89:41	76:25	0:00
			Avg.	28:47	7:05	6:35	8:09	6:56	0:00
	Opponents		Total	343:22	87:01	92:27	75:19	88:35	0:00
			Avg.	31:12	7:54	8:24	6:50	8:03	0:00

##	PLAYER	GP-GS	MU	YSU	BYU	KS	TTU	TCU	OSU	KU	UT	OU	ISU
23	Adams, Jordan	3/-	XXX			XXX				XXX			
30	Arndt, Justin	11/11	START										
1B	Avery, Toyous	9/-	XXX	XXX			XXX						
19	Battle, Elijah	9/3	XXX			XXX	START	START	START	XXX	XXX	XXX	XXX
3D	Benton, A	11/11	START										
62	Bosch, Kyle	11/11	START										
41	Brooks, Alex	1/-											XXX
95	Brown, C	11/11	START										
55	Cajuste, Yodny	1/1	START										
44	Christian, H	8/-	XXX	XXX	XXX		XXX			XXX	XXX	XXX	XXX
11	Chugunov, Chris	3/-	XXX							XXX			XXX
38	Commodore, S	11/-	XXX										
1D	Crawford, A.	7/3	START	START	START		XXX	XXX	XXX		XXX		
25	Crawford, J	11/3	START	XXX	XXX	XXX	XXX	XXX	XXX	START	XXX	XXX	START
16	Crest, William	8/-	XXX	XXX			XXX	XXX		XXX	XXX	XXX	XXX
40	Daniels, Mike	5/-	XXX					XXX	XXX	XXX			XXX
46	Donahue, Reese	10/-	XXX	XXX	XXX		XXX						
13	Douglas, Rasul	11/10	XXX	START									
89	Dowdy, Rob	8/-	XXX										
5	Durante, Jovon	11/6	XXX	START	START	START	START	XXX	START	XXX	START	XXX	XXX
47	Ferns, Michael	11/-	XXX										
24	Fleming, M	11/6	START	XXX	XXX	START	XXX	XXX	XXX	START	START	START	START
1	Gibson,Shelton	11/11	START										
18	Gross, Marvin	11/-	XXX										
22	Harper, Jarrod	11/11	START										
45	Hensley, Adam	5/-	XXX				XXX				XXX	XXX	XXX
49	Howard, Darrien	11/11	START										
3	Howard, Skyler	11/11	START										
12	Jennings, Gary	11/-	XXX										
79	Jones, Matt	1/-											XXX
15	Kinney, Billy	11/-	XXX										
14	Kyeremeh, Nana	11/-	XXX										
86	Lambert, Josh	1/-				XXX							
77	Lazard, Marcell	10/6	START	START	START	START	XXX	XXX		XXX	XXX	START	START
92	Lewis, Jon	11/-	XXX										
26	Lindsay, D	5/-							XXX	XXX	XXX	XXX	XXX
56	Lingafelter, G	7/-	XXX	XXX			XXX	XXX	XXX	XXX	XXX		
1E	Long, David	11/8	XXX	XXX	XXX	START							
82	Mathis, Devonte	11/-	XXX										
70	Matteo, Tony	11/9	START	XXX	XXX								
53	McKivitz, C	11/8	XXX	START	XXX	XXX	START						
4	McKoy, Kennedy	11/2	XXX	START	START	XXX							
52	Meadows, Nick	11/-	XXX										
48	Molina, Mike	11/-	XXX										
97	Nwachukwu, N	10/10	START		START	START							
65	Orlosky, Tyler	11/11	START										
57	Pankey, Adam	10/9		XXX	START								

##	PLAYER	GP-GS	MU	YSU	BYU	KS	TTU	TCU	OSU	KU	UT	OU	ISU
32	Pettaway, M	1/-											XXX
5D	Preston, Xavier	9/-		XXX									
85	Rogers, Ricky	2/-		XXX						XXX			
31	Sandwisch, Zach	1/-	XXX										
2E	Sharif, Khairi	10/-	XXX		XXX	XXX	XXX						
7	Shell, Rushel	8/7	START		XXX								
6	Shorts, Daikiel	11/11	START										
67	Shriner, Alec	5/-	XXX	XXX			XXX			XXX			XXX
88	Shuler II, Adam	11/1	XXX	START	XXX	XXX							
8	Simms, Marcus	8/-			XXX		XXX						
9	Smothers, S	1/-		XXX									
9D	Stewart, J	10/-		XXX									
74	Townes, S	3/-	XXX	XXX									XXX
2D	Tyler, Jeremy	11/11	START										
27	Walters, Sean	11/3	START	START	START	XXX							
28	Wellman, Elijah	11/4	XXX	XXX	XXX	XXX	XXX	START	XXX	START	XXX	START	START
81	Wesco, Trevon	8/-				XXX							
2	White, Ka'Raun	11/11	START										
8D	White, Kyzir	11/11	START										
37	Williams, Kevin	2/-						XXX		XXX			
87	Wolfley, Stone	1/-	XXX										

INDIVIDUAL GAME HIGHS

Rushes	30	Pettaway, Martell at Iowa State (Nov 26, 2016)
Yards Rushing	331	Crawford, Justin vs Oklahoma (Nov 19, 2016)
TD Rushes	2	Shell III, Rushel vs BYU (Sep 24, 2016)
	2	Shell III, Rushel at Texas Tech (Oct 15, 2016)
	2	Howard, Skyler at Texas Tech (Oct 15, 2016)
	2	Howard, Skyler vs Kansas (Nov 5, 2016)
	2	McKoy, Kennedy at Texas (Nov 12, 2016)
	2	Howard, Skyler vs Oklahoma (Nov 19, 2016)
Long Rush	61	Crawford, Justin vs Oklahoma (Nov 19, 2016)
Pass attempts	41	Howard, Skyler vs Kansas State (Oct. 1, 2016)
Pass completions	31	Howard, Skyler vs BYU (Sep 24, 2016)
Yards Passing	389	Howard, Skyler vs Youngstown State (Sep 10, 2016)
TD Passes	5	Howard, Skyler vs Youngstown State (Sep 10, 2016)
	5	Howard, Skyler at Iowa State (Nov 26, 2016)
Long Pass	71	Howard, Skyler at Iowa State (Nov 26, 2016)
Receptions	8	Shorts Jr., Daikiel vs Missouri (Sep 3, 2016)
	8	Shorts Jr., Daikiel at Oklahoma State (Oct 29, 2016)
Yards Receiving	171	Gibson, Shelton vs Youngstown State (Sep 10, 2016)
TD Receptions	2	Gibson, Shelton vs Youngstown State (Sep 10, 2016)
	2	Gibson, Shelton vs Kansas (Nov 5, 2016)
	2	Gibson, Shelton at Iowa State (Nov 26, 2016)
Long Reception	71	Gibson, Shelton at Iowa State (Nov 26, 2016)
Field Goals	4	Molina, Mike vs Missouri (Sep 3, 2016)
Long Field Goal	44	Molina, Mike at Texas (Nov 12, 2016)
Punts	6	Kinney, Billy at Iowa State (Nov 26, 2016)
Punting Avg	49.2	Kinney, Billy vs Youngstown State (Sep 10, 2016)
Long Punt	55	Kinney, Billy vs Youngstown State (Sep 10, 2016)
Punts inside 20	2	Kinney, Billy vs Kansas State (Oct. 1, 2016)
	2	Kinney, Billy vs TCU (Oct 22, 2016)
	2	Kinney, Billy at Texas (Nov 12, 2016)
	2	Kinney, Billy at Iowa State (Nov 26, 2016)
Long Punt Return	18	Jennings, Gary vs Youngstown State (Sep 10, 2016)
Long Kickoff Return	51	Gibson, Shelton vs Kansas (Nov 5, 2016)
Tackles	14	Benton, Al-Rasheed vs Oklahoma (Nov 19, 2016)
Sacks	2.0	White, Kyzir at Texas (Nov 12, 2016)
Tackles For Loss	2.0	Arndt, Justin vs Missouri (Sep 3, 2016)
	2.0	Howard, Darrien at Texas Tech (Oct 15, 2016)
	2.0	Nwachukwu, Noble vs TCU (Oct 22, 2016)
	2.0	White, Kyzir at Texas (Nov 12, 2016)
Interceptions	2	Douglas, Rasul vs Kansas (Nov 5, 2016)

TEAM GAME HIGHS

Rushes	51	at Iowa State (Nov 26, 2016)
Yards Rushing	388	vs Oklahoma (Nov 19, 2016)
Yards Per Rush	10.2	vs Oklahoma (Nov 19, 2016)
TD Rushes	5	at Texas Tech (Oct 15, 2016)
Pass attempts	41	vs Kansas State (Oct. 1, 2016)
Pass completions	31	vs BYU (Sep 24, 2016)
Yards Passing	389	vs Youngstown State (Sep 10, 2016)
Yards Per Pass	14.8	at Iowa State (Nov 26, 2016)
TD Passes	5	vs Youngstown State (Sep 10, 2016)
	5	at Iowa State (Nov 26, 2016)
Total Plays	85	vs Missouri (Sep 3, 2016)
Total Offense	650	at Texas Tech (Oct 15, 2016)
Yards Per Play	8.9	vs Oklahoma (Nov 19, 2016)
Points	49	at Iowa State (Nov 26, 2016)
Sacks By	4	at Texas Tech (Oct 15, 2016)
	4	at Texas (Nov 12, 2016)
First Downs	30	vs Youngstown State (Sep 10, 2016)
Penalties	9	at Texas Tech (Oct 15, 2016)
Penalty Yards	95	at Texas Tech (Oct 15, 2016)
Turnovers	4	at Texas (Nov 12, 2016)
	4	vs Oklahoma (Nov 19, 2016)
Interceptions By	3	vs BYU (Sep 24, 2016)
Punts	6	at Iowa State (Nov 26, 2016)
Punting Avg	49.2	vs Youngstown State (Sep 10, 2016)
Long Punt	55	vs Youngstown State (Sep 10, 2016)
Punts inside 20	2	vs Kansas State (Oct. 1, 2016)
	2	vs TCU (Oct 22, 2016)
	2	at Texas (Nov 12, 2016)
	2	at Iowa State (Nov 26, 2016)
Long Punt Return	18	vs Youngstown State (Sep 10, 2016)

OPPONENT INDIVIDUAL GAME HIGHS

Rushes	35	Foreman, D'Onta, at Texas (Nov 12, 2016)
Yards Rushing	169	WILLIAMS, Jamaa, vs BYU (Sep 24, 2016)
TD Rushes	2	WILLIAMS, Jamaa, vs BYU (Sep 24, 2016)
	2	Perine, Samaje, vs Oklahoma (Nov 19, 2016)
	2	Mayfield, Baker, vs Oklahoma (Nov 19, 2016)
Long Rush	56	WILLIAMS, Jamaa, vs BYU (Sep 24, 2016)
Pass attempts	51	Lock, Drew, vs Missouri (Sep 3, 2016)
Pass completions	31	Buechele, Shane, at Texas (Nov 12, 2016)
Yards Passing	371	Park, Jacob, at Iowa State (Nov 26, 2016)
TD Passes	3	Rudolph, Mason, at Oklahoma State (Oct 29, 2016)
Long Pass	75	Mayfield, Baker, vs Oklahoma (Nov 19, 2016)
Receptions	11	McCleskey, Jalen, at Oklahoma State (Oct 29, 2016)
Yards Receiving	136	Giles, Jonathan, at Texas Tech (Oct 15, 2016)
TD Receptions	2	Giles, Jonathan, at Texas Tech (Oct 15, 2016)
	2	Lacy, Chris, at Oklahoma State (Oct 29, 2016)
Long Reception	75	Westbrook, Dede, vs Oklahoma (Nov 19, 2016)
Field Goals	4	Netten, Cole, at Iowa State (Nov 26, 2016)
Long Field Goal	42	Hatfield, C., at Texas Tech (Oct 15, 2016)
Punts	8	Fatony, Corey, vs Missouri (Sep 3, 2016)
	8	Schuler, Mark, vs Youngstown State (Sep 10, 2016)
Punting Avg	44.8	Sinor, Zach, at Oklahoma State (Oct 29, 2016)
Long Punt	59	Schuler, Mark, vs Youngstown State (Sep 10, 2016)
	59	Sinor, Zach, at Oklahoma State (Oct 29, 2016)
Punts inside 20	3	Fatony, Corey, vs Missouri (Sep 3, 2016)
	3	Schuler, Mark, vs Youngstown State (Sep 10, 2016)
	3	Sinor, Zach, at Oklahoma State (Oct 29, 2016)
	3	Seibert, Austin, vs Oklahoma (Nov 19, 2016)
Long Punt Return	27	Ryen, Trever, at Iowa State (Nov 26, 2016)
Long Kickoff Return	97	Nwangwu, Kene, at Iowa State (Nov 26, 2016)
Tackles	14	WARNER, Fred, vs BYU (Sep 24, 2016)
	14	Lee, Elijah, vs Kansas State (Oct. 1, 2016)
Sacks	2.5	Taylor, Vincent, at Oklahoma State (Oct 29, 2016)
Tackles For Loss	3.0	Taylor, Vincent, at Oklahoma State (Oct 29, 2016)
	3.0	Roach, Malcolm, at Texas (Nov 12, 2016)
	3.0	Thomas, Jh., at Iowa State (Nov 26, 2016)
Interceptions	2	Haines, Dylan, at Texas (Nov 12, 2016)

OPPONENT TEAM GAME HIGHS

Duchas		
Rushes	64	vs Oklahoma (Nov 19, 2016)
Yards Rushing	316	vs Oklahoma (Nov 19, 2016)
Yards Per Rush	7.0	vs BYU (Sep 24, 2016)
TD Rushes	5	vs Oklahoma (Nov 19, 2016)
Pass attempts	53	vs Missouri (Sep 3, 2016)
Pass completions	32	at Texas Tech (Oct 15, 2016)
Yards Passing	371	at Iowa State (Nov 26, 2016)
Yards Per Pass	11.3	vs Oklahoma (Nov 19, 2016)
TD Passes	3	at Oklahoma State (Oct 29, 2016)
Total Plays	100	vs Missouri (Sep 3, 2016)
	100	at Texas (Nov 12, 2016)
Total Offense	561	at Iowa State (Nov 26, 2016)
Yards Per Play	7.2	at Iowa State (Nov 26, 2016)
Points	56	vs Oklahoma (Nov 19, 2016)
Sacks By	5	vs TCU (Oct 22, 2016)
First Downs	32	at Texas (Nov 12, 2016)
Penalties	10	at Texas Tech (Oct 15, 2016)
	10	vs TCU (Oct 22, 2016)
Penalty Yards	104	vs Kansas (Nov 5, 2016)
Turnovers	4	vs BYU (Sep 24, 2016)
	4	at Iowa State (Nov 26, 2016)
Interceptions By	3	at Texas (Nov 12, 2016)
Punts	8	vs Missouri (Sep 3, 2016)
	8	vs Youngstown State (Sep 10, 2016)
Punting Avg	44.8	at Oklahoma State (Oct 29, 2016)
Long Punt	59	vs Youngstown State (Sep 10, 2016)
	59	at Oklahoma State (Oct 29, 2016)
Punts inside 20	3	vs Missouri (Sep 3, 2016)
	3	vs Youngstown State (Sep 10, 2016)
	3	at Oklahoma State (Oct 29, 2016)
	3	vs Oklahoma (Nov 19, 2016)
Long Punt Return	27	at Iowa State (Nov 26, 2016)
0		· · · ·