

# FOOTBALL

WVU ATHLETIC COMMUNICATIONS PO Box 877 | Morgantown, WV 26507-0877 304.293.2821

VVVU Com

# ZOIS **GEORGIA SOUTHERN** September 5 FSA W/44-0 LIBERTY September 12 W/41-17 MARYLAND FS1 September 26 W/45-6 AT OKLAHOMA \* FS1 October 3 L/24-44 OKLAHOMA STATE \*@ 45PN 2 October 10 L/26-33 (OT) **AT BAYLOR** \* October 17 L/38-62 FOOTBALL AT TCU \* FS1 October 29 L/10-40 **TEXAS TECH** ★ ▲ F51 November 7 W/31-26 **TEXAS** \* November 14 W/38-20 AT KANSAS \* FSN November 21 W/49-0 **IOWA STATE \*** F51 November 28 W/30-6 AT KANSAS STATE \* F51 December 5 L/23-24 **MOTEL 6 CACTUS BOWL** vs. ARIZONA STATE :Sri January 2 | 10:15EST

THE SERIES WITH ARIZONA STATE

In Tempe .....

In Morgantown	0-0
At Neutral Site	
Holgorsen vs. Arizona StateFirs	st Meeting
Holgorsen vs. Graham	1-Ŏ
Graham vs. West Virginia	0-1
Graham vs. Holgorsen	0-1
5	

All-Time Series .....ASU leads 1-0

MOTEL 6 CACTUS BOWL // WEST VIRGINIA VS ARIZONA STATE

SATURDAY, JAN. 2, 2016 | 10:15 P.M. (ET) | CHASE FIELD (40,000) | PHOENIX, ARIZ.

#### WEST VIRGINIA 2015 Record...... 7-5, 4-5 Big 12 Head Coach ......Dana Holgorsen Alma Mater/Year.....lowa Wesleyan ('93)

# ARIZONA STATE

2015 Record	
Head Coach	Ťodd Graham
Alma Mater/Year	East Central ('87)
Record at ASU	
Overall Record	
	· · ·

....ASU leads 1-0



# KJDILLON

CONFERENCE

# **NOTES TO REMEMBER**

- ▶ Since 2000, WVU is 100-13 when scoring 30 or more points in a contest/51-4 when scoring 40 or more points in a game
- ▶ In the Dana Holgorsen era, WVU has produced 59 games with 300 or more yards of total offense, 44 games with 400 or more yards of total offense, 22 games with more than 500 yards and 10 with more than 600 yards
- ▶ In the Holgorsen era, WVU has scored 30 or more points in 43 games, 40 or more points in 22 games, 50 or more points in seven games and 60 or more points three times
- WVU is No. 2 nationally in passes intercepted (23) and turnovers gained (31), No. 11 in turnover margin and No. 13 in defensive three and-outs
- ▶ The Mountaineer defense is ranked No. 15 nationally in third-down defense, No. 21 in tackles for loss (7.3), No. 24 in pass efficiency defense
- WVU's offense is nationally ranked in rushing offense (16), total offense (28), first down offense (21), passing yards per completion (35) and scoring offense (41) and No. 9 in kickoff returns (25.6)

WendellSMALLWOOD

- ▶ WVU is 75-11 since 2002 when winning the turnover battle
- ▶ WVU's defense didn't give up a touchdown in three games this season and gave up fewer than 400 yards of total offense in eight games
- WVÚ pitched its first Big 12 shutout at Kansas; its second in 2015; the first time since 1996 the Mountaineers had two shutouts in the same year
- WVU has 23 INTs in 2015, No. 3 for most in a season: needs one to tie school record
- Skyler Howard is ranked No. 28 nationally in points responsible for, No. 29 in points repsonsible for per game, passing yards per completion and passing touchdowns and No. 35 in total offense
- ▶ Wendell Smallwood is No. 13 nationally in rushing yards, No. 14 in rushing yards per game, No. 17 in rushing yards per carry and No. 20 in all-purpose yards
- Shelton Gibson ranks No. 2 nationally in yards per reception, No. 28 in receiving touchdowns and ranks No. 10 in kickoff return touchdowns
- ▶ Nick O'Toole is No. 6 nationally in punting avg.
- Daryl Worley is No. 8 nationally in interceptions per game (6), No. 11 in passes defended with six interceptions and No. in 12 pass breakups.

🚹 WVUFootball



#HailWV

# The Last Time Against Arizona State

West Virginia 7 Arizona State 42

**TEMPE, Ariz. (November 17, 1979)** -- Arizona State, in the face of controversy, roared past West Virginia, 42-7, in the final game of the 1979 season for the Mountaineers.

After a brief first-quarter flurry by West Virginia, the game belonged to the Sun Devils as quarterback Mark Malone passed for 239 yards and two touchdowns and Robert Weathers and Gerald Riggs put on an outstanding running show. Weathers rushed for 137 yards, and Riggs had 75 yards and two touchdowns.

For the Mountaineers, the lone bright spot was the play of Robert Alexander, who gained 137 yards on 17 carries. He had a 60-yard burst to set up Dane Conwell's one-yard touchdown that gave the Mountaineers a short-lived 7-0 edge.

After falling behind, Arizona State wasted no time in running up a 28-7 halftime advantage. The touchdowns came on a one-yard run by Riggs, a six-yard effort by Weathers, a 15-yard pass from Malone to Weathers and a seven-yard pass from Malone to John Mistler.

The Sun Devils added additional scores in each of the remaining quarters as Riggs tallied an eightyard run and reserve quarterback Mike Pagel hit Ron Wetzel with a five-yard touchdown pass.

#### **Scoring Summary**

West Virginia	7	0	0	0	7	
Arizona State	14	14	7	7	42	

#### 1st

WVU - Conwell 1 run (Sinclair Kick)

ASU - Riggs 1 run (Peterson kick)

ASU - Weathers 6 run (Peterson kick)

#### 2nd

ASU - Weathers 15 pass from Malone (Peterson kick)

ASU - Mistler 7 pass from Malone (Peterson kick) 3rd

ASU - Riggs 8 run (Peterson kick)

4th ASU - Wetzel 5 pass from Pagel (Peterson kick)

#### Attendance: 68,573

	WVU	ASU
First Downs	18	31
Yards Rushing	52/217	46/270
Passing Yardage	61	280
Total Offense	76/278	81/550
Passes	6/24/2	20/35/0
Punts	5/40.2	1/45.0
Fumbles/Lost	2/0	0/0
Return Yardage	130	98
Penalties/Yards	2/14	4/39

#### Rushing

WVU: Alexander 17-137; Conwell 14-64; Beck 4-12; ASU: Weathers 19-130-1; Riggs 14-75-2 Passing

WVU: Luck 5-20-1-55-0; Banda 1-4-1-6 ASU: Malone 16-24-0-239-2; Pagel 4-11-0-41-1 Receiving

WVU: Miller 4-61, Raugh 1-6; Alexander 1(-6) ASU: Henry 4-69; Riggs 4-64; Mistler 5-62-1



Arizona State quarterback MarkMALONE attempts an option pitch during the 1979 game against WVU in Tempe, Ariz. Pictured for West Virginia are CalvinTURNER (99) and DelbertFOWLER (95)

#### **Stat Comparisons**

West Virginia	Opponents		Arizona State	Opponents
33.2	23.2	Scoring Offense	34.0	32.7
296	234	First Downs	282	242
235.2	163.5	Rushing Offense	185.2	124.8
228.1	222.7	Passing Offense	288.7	321.3
463.3	386.2	Total Offense	473.9	446.1
25.6	22.9	Kick Return Average	21.8	26.8
5.2	3.7	Punt Return Average	6.8	12.4
23-3.5	13-11.4	INT-Return Average	13-11.2	9-6.3
13-7	19-8	Fumbles/Lost	25-10	13-6
82-856	76-751	Penalties/Yards	54-473	70-609
40.3	38.6	Net Punting Avg.	39.4	38.4
18-25	19-22	Field Goal-Attempts	22-29	15-17
29:25	30:35	Time of Possession	31:32	28:28
75-191 (39%)	60-187 (32%)	3rd Down Conversion	89-212 (42%)	76-196 (39%)
9-19 (47%)	12-27 (44%)	4th Down Conversion	10-17 (59%)	11-19 (58%)
29-183	30-197	Sacks By-Yards	44-280	39-233
42-52 (81%)	33-38 (87%)	Red Zone Scoring	51-59 (86%)	37-42 (88%)
30-52 (58%)	19-38 (50%)	Red Zone TD	31-59 (53%)	26-42 (62%)

### The 2015 Mountaineer Roster

- The 2015 roster currently consists of 107 players from 16 different states and one from the District of Columbia (DaeJuan Funderburk).
- Leading the way is West Virginia (23), followed by Florida (20), Ohio (18), Pennsylvania (11), Texas (5), Georgia (5), New Jersey (5), Maryland (4), North Carolina (3), Virginia (3), Delaware (2), Mississippi (2), New York (2) California, Illinois and Tennessee.

### **Against The Pac-12**

- ▶ WVU is 2-11 all-time against the Pac-12 Conference. WVU is 0-1 vs. Arizona State, 1-2 against Cal, 1-1 vs. Colorado, 0-2 vs. Oregon, 0-2 vs. Oregon State, 0-1 against USC, 0-1 vs. Stanford and 0-1 vs. Utah.
- West Virginia last played a team from the current configuration of the Pac-12 back in the 2009 season, coming away with a 35-21 victory over Colorado in Morgantown.
   However, the Buffaloes were a member of the Big 12 back in 2009.
- You have to go back to Nov. 17, 1979, to find West Virginia's last contest against a team that was a Pac-12 member at the time of the game, which was a 42-7 loss at Arizona State.

### **On Grass**

Since 1980, West Virginia is 49-59 in games played on natural grass. The Mountaineers are 8-6 this decade and 7-4 under Holgorsen.

#### In Bowls

- West Virginia holds a 14-19 all-time record in bowl games, dating back to the 1922 East-West Game. The 2016 Motel 6 Cactus Bowl will be WVU's 34th bowl appearance.
- West Virginia went to a school-record 11 straight bowl games (2002-12) until the streak was snapped in 2013. The Motel 6 Cactus Bowl will mark West Virginia's second straight bowl appearance and fourth in five years under Dana Holgorsen.


## Against The Pac-12 In Bowl Games

West Virginia is 0-1 in bowl games against the current team configuration of the Pac-12 Conference, dropping a 32-6 decision to Utah in the 1964 Liberty Bowl. However, Utah was not part of the Pac-12 Conference when the game was played in Atlantic City.

#### **Bowl Games in Arizona**

This will be West Virginia's fourth bowl game in the state of Arizona, and the Mountaineers own a 1-2 bowl record in the Grand Canyon State. WVU dropped a 34-21 contest to Notre Dame in the 1989 Sunkist Fiesta Bowl and a 34-31 decision to Missouri in the 1998 Insight.com Bowl played in Tucson. West Virginia's win came in the 2008 Tostitos Fiesta Bowl at the University of Phoenix Stadium, with a 48-28 upset of No. 3 Oklahoma.





MarcBULGER

ShawnFOREMAN

#### Last Time in Cactus Bowl: Missouri 34, West Virginia 31

TEMPE, Ariz. (Dec. 26, 1998) - Bad luck and the rushing ability of Missouri guarterback Corby Jones were enough to stave off a furious second-half Mountaineer rally as the Tigers outlasted West Virginia 34-31 in the Insight.com Bowl.

The Insight.com Bowl was formerly known as the Cactus Bowl and has now moved to Phoenix, Ariz.

WVU moved the ball at will against a seemingly overmatched Mizzou defense early on in the ball game, but a blocked field goal and an interception, that went in and out of the normally sure-handed Shawn Foreman's clutches, led to two Tiger scores and a 14-0 lead that stunned the Mountaineers for the entire first half.

West Virginia managed to get a 28-yard field goal from Jay Taylor and headed into the locker room trailing the Tigers 24-3.

A re-focused Mountaineer squad took the field in the second half. The defenses traded blows to start the second half with neither team gaining an advantage.

From that point, West Virginia put on an explosive display of offensive football.

While the first half was a showcase for Missouri's Jones, the second half turned out to be the Marc Bulger show. The junior from Pittsburgh, Pennsylvania, set bowl and school records for passing yards in a game with 452.

Riding momentum from a Boo Sensabaugh blocked punt, Bulger hooked-up with David Saunders on a nine-yard touchdown strike to get the Mountaineers into the end zone for the first time in the contest.

Following Jones' third touchdown run of the game, Bulger's surgical precision carved up the Tiger defense to the tune of eight completions during the following WVU drive, including an eight-yard score to Khori lvy.

As well as West Virginia played in the third quarter, it was merely a sign of things to come. Bulger continued his hot hand during the Mountaineers' first possession of the fourth guarter by connecting with Amos Zereoue out of the backfield for a nine-yard touchdown.

Missouri then took advantage of two costly WVU penalties to get within range for an 18-yard field goal that would be the difference in the game.

Trailing by 10 points, Bulger once again marched West Virginia down the field and cut the Tiger lead to three after hitting Saunders on a one-yard scoring strike with a little more than two minutes remaining in the game.

However, Missouri recovered the attempted onside kick by Taylor and ran out the clock to hold on to a 34-31 decision.

West Virginia was led defensively by junior linebacker Barrett Green, who, despite suffering from injured ribs, registered a team-high 14 tackles. Senior Gary

Stills closed out his career with six tackles, including two TELs and one sack.

Bulger set school bowl records for yards passing (429), passes attempted (50), passes completed (34) and total offense (424).

Shawn Foreman set a school bowl record for yards receiving with 189 yards on 11 receptions, while Saunders tied the WVU record for touchdowns in a bowl game with two.

# No Stranaer to Bowl Games

▶ The 2015 Motel 6 Cactus Bowl marks the fourth bowl game that Dana Holgorsen has coached in as a head coach. However, he is not a stranger to bowl games, as the Cactus Bowl is the 15th bowl game in which he has coached - as an assisant or head coach, four at West Virginia, one at Oklahoma State, two at Houston and eight at Texas Tech. In the 14 bowl games in which Holgorsen coached in, his teams have posted an 8-6 record.

Year	School	Bowl Game/Opponent/Result
2015	West Virginia	Cactus/Arizona State
2014	West Virginia	Liberty Bowl/Texas A&M/L
2012	West Virginia	Pinstripe Bowl/Syracuse/L
2011	West Virginia	Orange Bowl/Clemson/W
2010	Oklahoma State	Alamo/Arizona/W
2009	Houston	Armed Forces/Air Force/L
2008	Houston	Armed Forces/Air Force/W
2007	Texas Tech	Gator Bowl/Virginia/W
2006	Texas Tech	Insight.com/Minnesota/W
2005	Texas Tech	Cotton/Alabama/L
2004	Texas Tech	Holiday/Cal/W
2003	Texas Tech	Houston/Navy/W
2002	Texas Tech	Tangerine/Clemson/W

# Scoring and Statistical Summary

			-	2		iotai
West Vi	irginia	0	3	14	14	31
Missou	ri	14	10	7	3	34
1st		Carlos Posey 70 Corby Jones 9 r			urn (Long l	kick)
2nd		Jay Taylor 28 fi		к)		
		Punt blocked th			afety	
2 1		Jones 2 run (K				1 • 1 \$
3rd		David Saunder Jones 11 run (		n Marc Bu	liger (Taylo	or KICK)
		Khori Ivy 8 pas		r (Taylor I	kick)	
4th		Amos Zereoue				
		Brian Long 18 fie		baiger (i	aylor kicky	
		Saunders 1 pas	-	er (Taylor	kick)	
		WVU	MO			
First Dov	wns	27	21			
Rushes/	Yards	26/39	53/197			
Passing	Yardage	452	130			
Passes		35/51/2	8/12/0			
Punts		2/51/25.5	5/163/32.6	5		
Fumbles	s/Lost	0/0	3/1			
Return Y	'ardage	73	184			
Penaltie	s/Yards	6/60	4/29			

32:19

WVU RUSHING: Zereoue 22-32; Greene 1-12; WVU PASSING: Bulger 34-50-4-429; WVU RECEIVING: Foreman 11-189; Saunders 8-95-2; Becht 6-87; WVU TACKLES (TFL/QS): Green 14 (2/1); Kayden 8, ; Stills 6 (2/1); WVU INTERCEPTIONS: None

MO RUSHING: West 31-125; Jones 18-51-3; MO PASSING: Jones 8-12-0-130; MO RECEIVING: Dausman 3-44; Wise 2-27; MO TACKLES (TFL/QS): Jones 10, Posey 7, Smith 5 (1/0), Mariott 5 (3/1); MO INTERCEPTIONS: Piersey, Jones

Attendance - 36,147

Time of Possession

27:41





# Salute to the 2015 Seniors

- > WVU's game against Arizona State in the Cactus Bowl marks the final game for the team's 20 seniors.
- This Mountaineer class has been an integral part of WVU's transition from the Big East to the Big 12 Conference and helped make WVU into a valuable member of one of the top leagues in the nation.
- This year's class: Darren Arndt (TE); Jared Barber (LB), Isaiah Bruce (LB), Terrell Chestnut (CB), Cody Clay (TE), John DePalma (LS), KJ Dillon (S), Karl Joseph (S), Eric Kinsey (DL); Nick Kwiatkoski (LB), Marquis Lucas (OL): Edward Muldrow III (LB), KJ Myers (WR), Nick O'Toole (P), Shaq Petteway (LB), Kyle Rose (DL), Rick Rumph III (CB), Jordan Thompson (WR), Stone Underwood (OL) and Dayron Wilson (S).

# **Comparing the Two Nationally**

	Scoring Offense Rushing Offense Scoring Defense Rushing Defense Passing Offense Total Offense Passes Had Intercepted Pass Defense Total Defense Kickoff Returns Punt Returns Net Punting Passing Efficiency Turnover Margin Interceptions Pass Eff. Defense First Down Defense Third Down Conv. Opponent Third Down Fourth Down Conv. Opponent Fourth Down Sacks By Sacks Against Tackles for Loss Tackles fo	WVU 41 16 39 61 61 28 95 63 55 9 101 14 75 11 2 49 70 15 80 35 37 91 21 85 87 75 18 95 2 59 87 92	ASU 37 51 97 19 22 23 36 126 102 50 81 26 52 65 37 103 33 57 44 67 38 99 1 118 4 122 10 30 111 125 66 102 49 100
--	---	---	--

# WVU's Record When Wearing ... (since 2001)

Blue Jersey - Gold Pants: 27-9 Blue Jersey - White Pants: 7-5 Blue Jersey - Blue Pants: 26-8 White Jersey - Gold Pants: 12-9 White Jersey - White Pants: 18-17 White Jersey - Blue Pants: 16-10 Gold Jersey - Blue Pants: 7-2 Gold Jersey - Gold Pants: 6-3 Gold Jersey - White Pants: 4-1 Gold Jersey - Gray Pants: 0-1 Gray Jersey - Gray Pants: 1-0 Nike Pro Combat Uniforms: 1-1



Al-RasheedBENTON

# True and Redshirt Freshman Players

- Three true freshmen have seen action for the Mountaineers in 2015: Jovon Durante (WR), Gary Jennings (WR) and David Sills (WR).
- Seven redshirt freshmen have seen action for WVU in 2015: Amanii Brown (OL), Yodny Cajuste (OL), William Crest Jr (QB), Jaleel Fields (DL), Jonathan Haynes (OL), Ricky Rogers and Donte Thomas-Williams (RB).

# **For Starters**

- In 2015, the Mountaineers have a total of 40 players with at least one game of starting experience.
- Tops on that list are redshirt senior linebacker Nick Kwiatkoski (36), redshirt senior defensive lineman Kyle Rose (32) and redshirt senior offensive lineman Marquis Lucas (29).

### **First-Time Players**

▶ There are 19 Mountaineers who have seen their first WVU action during the 2015 season: Kyle Bosch (OL), Amanii Brown (OL), Yodny Cajuste (OL), Shane Commodore (S), Rasul Douglas (CB), Jovon Durante (WR), Jaleel Fields (DL), Jonathan Haynes (OL), Larry Jefferson (DL), Gary Jennings (WR), Marcell Lazard (OL), C.J. Maduewesi (DL), Jacky Marcellus (RB), Ricky Rogers (WR), Khairi Shariff (CB), David Sills (WR), Donte Thomas-Williams (RB), Sylvester Townes (OL) and Ka'Raun White (WR).

### All-Academic Big 12 Team

Darren Arndt, John DePalma, Tyler Orlosky and Khairi Shariff were named to the Academic All Big 12 First Team. Skyler Howard, Grant Lingafelter and Nick O'Toole were named to the second team.

### **On Turf**

- ▶ Since 1980, West Virginia is 224-98-4 in games played on artificial turf surfaces. WVU was 57-29 on turf in the 1990s, 66-21 on turf in the 2000 decade and is 34-26 on turf in this decade.
- ▶ The Mountaineers are 28-24 on turf under Dana Holgorsen. West Virginia is 7-3 in 2015, was 6-6 in 2014, was 3-7 in 2013, 5-5 in 2012 and was 7-3 during the 2011 season.

## **First-Time Starters**

Thirteen Mountaineers have earned their first career start during the 2015 season: Al-Rasheed Benton (LB), Yodny Cajuste (OL), Kyle Bosch (OL), Jovon Durante (WR), Shelton Gibson (WR), Jarrod Harper (S), Marcell Lazard (OL), Devonte Mathis (WR), Rick Rumph (CB), David Sills (WR) Stone Underwood (OL), Elijah Wellman (RB) and Ka'Raun White (WR).

# **Overtime Games**

- The 33-26 overtime loss to Oklahoma State in 2015 marked the 14th overtime game in West Virginia history. The Mountaineers own a 6-8 record in overtime games.
- West Virginia played its first overtime game against Pitt in 1997, dropping a three-overtime thriller, 41-38.

#### **Overtime Games**

Oct. 10, 2015	Oklahoma State 33, WVU 26, OT
Nov. 30, 2013	lowa State 52, WVU 44, 30T
Nov. 9, 2013	Texas 47, WVU 40, OT
Nov. 2, 2013	WVU 30, TCU 27, OT
Nov. 3, 2012	TCU 39, WVU 38 20T
Oct. 29, 2010	UConn 16, WVU 13 OT
Sept. 10, 2010	WVU 24, Marshall 21 OT
Nov. 8, 2008	Cincinnati 26, WVU 23 OT
Sept. 18, 2008	Colorado 17, WVU 14 OT
Dec. 2, 2006	WVU 41, Rutgers 39, 30T
Oct. 15, 2005	WVU 46, Louisville 44, 30T
Sept. 18, 2004	WVU 19, Maryland 16 OT
Nov. 11, 2000	WVU 31, Rutgers 24, 20T
Nov. 28, 1997	Pitt 41, WVU 38, 30T

### **Against The Big 12**

▶ WVU is 24-25 all-time against current members of the Big 12 Conference. WVU is 2-2 vs. Baylor; 3-1 against lowa State; 4-1 against Kansas; 1-5 vs. Kansas State; 2-6 vs. Oklahoma; 4-3 vs. Oklahoma State; 3-2 vs. Texas; 2-3 vs. TCU and 3-2 vs. Texas Tech.

### **Non-Conference Play**

West Virginia faced three non-conference opponents in the 2015 season, finishing with a 3-0 record. WVU defeated Georgia Southern, 44-0, on Sept. 5, to open the season, won 41-17 against Liberty in week two and then defeated Maryland, 45-6, in the third game of the season.



# All-Time in Arizona

Counting the lone regular season game against Arizona State, in which the Sun Devils won a 42-7 home decision over the Mountaineers back in 1979, West Virginia stands at 1-3 in all games in the state of Arizona.

# **Program Ties**

- Arizona State football coach Todd Graham was a member of Rich Rodriguez's staff at West Virginia in 2001-02, serving as the linebackers coach in 2001 and co-DC in 2002
- WVU football coach Dana Holgorsen and Arizona State head coach Todd Graham have faced each other four times. However, this is only the second time they will play against each other with both serving as the head coach at their respective institution
- In Holgorsen's first year at WVU in 2011, his Mountaineers defeated Graham, who was in his first year as the head coach at Pitt
- When Holgorsen was offensive coordinator at Houston in 2008 and 2009, he faced Graham's Tulsa teams, winning both games. The two played each other for the third year when Holgorsen was the offensive coordinator at Oklahoma State in 2010 ... the Cowboys also won that game
- Current ASU defensive coordinator Keith Patterson and WVU defensive coorinator Tony Gibson were on Graham's staff at Pitt in 2011
- Patterson was on Holgorsen's staff at West Virginia in 2012 as co-defensive coordinator and then was promoted to defensive coordinator in 2013 ... he brought Gibson back to WVU to serve on the defensive staff in 2013 ... Gibson was promoted to DC at WV in 2014 when Patterson headed to ASU
- Patterson also was on Graham's Tulsa staff that faced Holgorsen, while he was at Houston and Oklahoma State.
- ASU Chris Thomsen was the OL coach at Texas Tech when it faced WVU in 2012
- ASU Co-Defensive Coordinator Chris Ball was the defensive backs coach at Pitt when it faced WVU in 2007
- ASU Defensive Line Coach Jackie Shipp was the defensive line coach at Oklahoma when it faced WVU in 2007 and 2012
- Shipp also was a linebacker at Oklahoma when WVU defeated the Sooners in Norman in 1982
- ASU Tight Ends/Recruiting Coordinator Chip Long was the wide receivers and QBs coach at Louisville in 2006 and 2007

# At Home

- The 2015 season marks WVU's 36th year of competition at Milan Puskar Stadium.
- WVU holds a 162-61-4 (.722) all-time mark at the facility, which opened in 1980.
- There were 55,182 fans in attendance for the season opener vs. Georgia Southern and 52,899 against Liberty. A sellout-crowd of 61,174 fans attended the Maryland game and a sellout crowd of 60,410 was in attendance for OSU. There were 54,932 for Texas Tech, 56,736 for Texas and 42,446 at the Iowa State game. The 2015 home average was 54,826.
- A total of 12,420,989 fans all time have watched a game a Mountaineer Field.

# **Fifth-Year Seniors**

Eight Mountaineers on the 2015 team have already earned their bachelor's degree and are attending graduate school this season: Jared Barber (LB), Isaiah Bruce (LB), Terrell Chestnut (CB), Skyler Howard (QB), Nick Kwiatkoski (LB), KJ Myers (WR), Jordan Thompson (WR) and Stone Underwood (OL).

# 2015 Fall Graduates

Nine Mountaineers on the 2015 team are in line to graduate when the regular season is finished: Darren Arndt (TE/FB), Cody Clay (TE FB), Karl Joseph (S), Marquis Lucas (OL), Tony Matteo (OL), Nick O'Toole (P), Shaq Petteway (LB), Kyle Rose (DL) and Dayron Wilson (CB).

# **Coaching Staff Assignment**

Here's a breakdown of the WVU coaching staff assignments for the 2015 season:

Damon Cogdell: Assistant DL (Field) Ron Crook: OL (Field) Joe DeForest: Safeties/ST (Field) Lonnie Galloway: WR (Field) Tony Gibson: DC/LB (Field) Brian Mitchell: CB (Press Box) Mark Scott (Press Box) Ja'Juan Seider: RB (Field) Bruce Tall: DL (Press Box)

# WVU vs. 2015 Slate

- West Virginia owns a 56-47-2 record against its 2015 opponents
- The Mountaineers have winning records over Georgia Southern, Iowa State, Kansas, Liberty, Maryland, Oklahoma State, Texas Tech and Texas and are even in their series with Baylor

# 2015 Opponent

Baylor	2-2
Georgia Southern	
lowa State	
Kansas	
Kansas State	1-5
Liberty	2-0
Maryland	
Oklahoma	2-6
Oklahoma State	5-3
TCU	2-3
Texas	3-2
Texas Tech	3-2

# 30 Is Enough

Dating back to 1980, the Mountaineers hold a 182-17-1 record when scoring 30 or more points in a game. During the 1990s, the Mountaineers were 42-4 when scoring 30 or more points in a contest and were 40-2-1 in the '80s when reaching that mark. WVU is 100-13 since 2000 when scoring 30 points or more in a contest.

# **Scoring 40 or more Points**

Under Dana Holgorsen, West Virginia is 18-4 when scoring 40 or more points. Since 2000, the Mountaineers are 51-4 when hitting the 40-point plateau, and WVU is 181-4 all-time when scoring at least 40 points in a game

# Looking at the Numbers

- The Mountaineer offense has seen action on 967 plays in 2015 and 885 by the defense.
- Of WVU's 967 offensive plays, Marquis Lucas has seen action on 928 plays, Skyler Howard has been used on 898 plays and Tyler Orlosky on 879 plays to lead; six players have registered more than 600 offensive plays and nine players has seen action on more than 500 plays.
- Of WVU's 885 defensive plays, two have seen action on more than 800 plays, five players were used on 700 or more plays, eight players recorded more than 600 plays and 11 were used on more than 500 plays.
- Dravon Askew-Henry leads the defense, seeing action on 867 plays, KJ Dillon on 830, Daryl Worley on 791 and Nick Kwiatkoski on 767.

# Average Per Down

- Here's a breakdown of how the 2015 West Virginia offense has operated on first, second, third and fourth down:
- On first down, the Mountaineers have run 438 plays and gained 2,726 yards for a 6.2 average. On second down, the Mountaineers have run 320 plays for 1,731 yards and a 5.4 average. On third down, the Mountaineers have run 190 plays for 1,006 yards and a 5.3 average gain. West Virginia has run 19 fourth down plays in 2015, gaining 97 yards for a 5.1 average on fourth down.
- WVU's touchdowns have come 22 times on first down (13 rushing/9 passing), 13 times on second down (6 rushing/7 passing), 10 times on third down (5 rushing/5 passing), and one touchdown on fourth down (1 rushing/0 passing).

# **Offensive Analysis**

Series Record

- Breaking down the West Virginia offensive numbers for the 2015 season shows that the Mountaineers have run a total of 967 plays, 589 coming on the ground and 378 through the air. The rushing game has totaled 2,823 yards for an average of 4.8 yards per carry and 25 touchdowns. The passing attack has totaled 2,737 yards, 21 touchdowns and an average of 13.4 yards per completion.
- Combine the two and the Mountaineers have turned in 5,560 yards of total offense, 46 touchdowns, an average of 5.7 yards per play, and an average of 33.2 points per game.
- Deeper analysis shows that the Mountaineer offense has gained 145 first downs by the run and 119 via the pass. On average, West Virginia has totaled 235.2 yards per game on the ground, 228.1 yards per game passing and 463.3 yards per game of total offense.

# **Against Ranked Teams**

- Beginning with a 27-0 loss to Fordham on Oct. 18, 1941, West Virginia has played 147 games against nationally ranked teams. Of those, 41have been Mountaineer victories.
- Since 2001, WVU has posted 19 victories over ranked teams.



# Scoring 20 or more in a quarter

- West Virginia scored 28 points in the first guarter at Kansas, marking the second time in 2015 in which WVU scored at least 20 points in a quarter.
- WVU has scored 20 or more points in a quarter 50 times since 2001 and has done it in two quarters of a game eight different times.

Game	Year	Points	Quarter
Kansas	2015	28	1st
Maryland	2015	21	1st
Texas A&M	2014	20	1st
Iowa State	2014	20	2nd
Towson	2014	21	2nd
Baylor	2013	21	4th
Georgia State	2013	21	4th
Kansas	2012	21	2nd
TCU	2012	21	2nd
Baylor	2012	21	3rd
Baylor	2012	21	2nd
James Madison	2012	21	1st
Marshall	2012	21	3rd
Marshall	2012	21	2nd
vs. Clemson	2011	35	2nd
Connecticut	2011	23	3rd
Bowling Green	2011	21	2nd
Norfolk State	2011	28	3rd
UNLV	2010	21	1st
Auburn	2009	21	1st
North Carolina	2008	21	1st
Louisville	2008	21	3rd
UConn	2008	21	3rd
UConn	2007	21	4th
UConn	2007	21	3rd
Miss. State	2007	28	1st
at Marshall	2007	21	3rd
at Marshall	2007	21	4th
W. Michigan	2007	21	3rd
vs. Ga. Tech	2006	21	3rd
Cincinnati	2006	21	2nd
Cincinnati	2006	21	3rd
Syracuse	2006	21	3rd
at Miss. State	2006	21	4th
Maryland	2006	21	1st
vs. Georgia	2005	21	1st
Pitt	2005	21	4th
UConn	2005	21	2nd
at Maryland	2005	24	4th
James Madison	2003	21	2nd
East Carolina	2004	28	2nd
Temple	2003	21	1st
at East Carolina	2003	20	2nd
at East Carolina	2003	21	3rd
at Temple	2002	21	1st
UT-Chattanooga	2002	21	2nd
UT-Chattanooga	2002	21	4th
Rutgers	2002	28	1st
Rutgers	2001	31	2nd
Kent State	2001	21	3rd



DaikielSHORTS

#### West Virginia OFFENSE

- West Virginia has won seven games in 2015, marking the 50th time in the program's history and 13th of the last 14 that WVU has won at least seven games
- Since 2000, West Virginia has won 100 games when scoring at least 30 points in a game
- Nine offensive players made the first start of their WVU career in 2015: Kyle Bosch (OL), Yodny Cajuste (OL), Jovon Durante (WR), Shelton Gibson (WR), Marcel Lazard (OL), Devonte Mathis (WR), Stone Underwood (OL), Elijah Wellman (FB) and Ka'Raun White (WR)
- Three true freshmen played their first game in a WVU uniform in 2015: Jovon Durante (WR), Gary Jennings (WR) and David Sills (WR)
- Six redshirt freshmen have seen their first offensive action in 2015: Amanii Brown (OL), Yodny Cajuste (OL), William Crest (QB) Jonathan Haynes (OL), Ricky Rogers (WR) and Donte Thomas-Williams (RB)
- In the Holgorsen era, WVU has thrown for 300 or more yards 31 times, 400 or more 10 times and 500 or more twice
- The top games for amount of plays during the Holgorsen era:
  - 108 Maryland (2014) 1. 98 - Oklaĥoma State (2015)
- 3. 96 - Maryland (2015)
- 96 Towson (2014)
- 94 Texas Tech (2014) 5.
- 91 Texas Tech (2012) 6. 91 - Oklahoma State (2012)
- 8. 90 - Texas (2014)
- 90 Oklahoma State (2013) 90 - TCU (2012)
- In the Holgorsen era, WVU has rushed for 200 or more yards 20 times, 300 or more six times and 400 or more twice
- The top games for total first downs in school history:
- 1. 37 Maryland (2015)
- 36 Washington & Lee (1923) 2
- 35 Syracuse (1993) 3.
- 34 Colorado State (1980) 4.
- 5. 33 - Maryland (2014)
- 33 Towson (2014)
- 33 Baylor (2014) 33 - Baylor (2012)
- The Mountaineers had 30 first downs at Kansas; the second time this year WVU has had 30 or more first downs in a game

Þ	The 18 rushing first downs at Kansas were
	the most since putting up 19 against
	Cincinnati in 2010

The 16 passing first downs against Maryland are the most since 18 at Maryland in 2014

TylerORLOSK)

- The eight first downs by penalty at Oklahoma were the most since having 10 against Baylor in 2014
- WVU is No. 16 nationally in rushing offense, No. 21 in first down offense, No. 28 in total offense, No. 35 in passing yards per completion and No. 41 in scoring offense
- When WVU has passed for 250 or more yards over the past 10 years, its record is 29-20 and 50-31 when passing for 200 or more yards

#### 300 or More Yards Passing (Last 10 years)

300 OF I	viore farus Passing (Last To year	5)			
656	Baylor (2012)	70-63/W			
511	Maryland (2014)	40-37/W			
469	Connecticut (2011)	43-16/W			
463	LSU (2011)	21-47/L			
448	James Madison (2012)	42-12/W			
431	Norfolk State (2011)	55-12/W			
410	Louisville (2011)	35-28/L			
407	Kansas (2012)	59-10/W			
407	Clemson (2011)	70-33/W			
401	Oklahoma State (2012)	55-34/L			
388	at Maryland (2011)	37-31/W			
376	Oklahoma (2014)	45-33/L			
372	at Cincinnati (2011)	24-21/W			
365	vs. Alabama (2014)	33-23/L			
359	Georgia Southern	44/0/W			
	Georgia State (2013)	41-7/W			
355	Towson (2014)	54-0/W			
356	Iowa State (2013)	44-52/L			
352	Rutgers (2010)	35-10/W			
346	Texas A&M (2014)	45-37/L			
338	Maryland (2012)	31-21/W			
338	at Syracuse (2011)	49-23/L			
334	East Carolina (2009)	35-20/W			
332	North Carolina (2008)	31-30/W			
323	Marshall (2012)	69-34/W			
322	Baylor (2014)	41-27/W			
320	Oklahoma (2012)	50-49/L			
316	Marshall (2010)	24-21/W (OT)			
313	Liberty (2015)	41-17/W			
310	Kansas State (2012)	26-20/L			
302	Kansas (2014)	33-14/W			
302	Auburn (2009)	30-41/L			
301	Texas Tech (2014)	37-34/W			
Bold = Holgorsen Era					
-					





#### SkylerHOWARD

## West Virginia OFFENSE

- Skyler Howard's 21 completions against Liberty and Maryland matched his career high, first set at Iowa State in 2014
- Against Texas, Howard completed 10-of-12 passes (83.3), his highest completion percentage as a starter
- Against Maryland, Howard completed 21-of-33 passes, 63.6 percent, marking his fourth highest completion percentage as a starter
- Howard threw for a career-high 359 yards against Georgia Southern
- His four TD passes at Baylor tied his career high and his two touchdowns against Texas marked his eighth game as the WVU starter with multiple touchdown passes
- Skyler Howard ranks No. 28 nationally in points repsonsible for, No. 29 in passing yards per completion and passing TDs, No. 32 in points responsible for per game, and No. 35 in total offense
- Howard has completed 28 passes of 20 yards or more, 17 of more than 30 yards, 12 of 40 or more and six of more than 50 yards; has seven completions of 50 yards or more, including five for touchdown in 2015

# 2015 Home and Away

▶ In the Big 12, Howard is No. 4 in points
responsible for and points responsible for per
game, No. 5 in total offense, passing yards per
game, passing yards, passing yards per
completion and passing yards per attempt
and passing TDs

- Howard attempted 179 passes in his WVU career before throwing his first interception against Maryland off of a tipped pass
- Howard completed a 60-yard pass to Shelton Gibson against Iowa State, marking his second-longest completion of the season and second-longest touchdown pass in 2015
- Howard completed a 70-yard touchdown pass to Shelton Gibson at Baylor, marking the longest pass he has completed in 2015
- Howard is WVU's third-leading rusher in 2015 with 479 yards on 149 carries
- Howard led all rushers with a career-high 129 yards and a touchdown at Kansas; averaged 14.3 yards per carry
- Howard had second longest run of the season, 42 yards, in the second guarter at Kansas; also had long runs 17 and 35 yards

Rushing Home (6-1)	<b>Att-Yds-Avg</b> 	<b>Avg/Gm</b>
Away (1-4)		
<b>Passing</b> Home (6-1) Away (1-4)	Comp-Att-Yds-TD-Int 	Avg/Gm 
<b>Total Offense</b> Home (6-1) Away (1-4)	<b>Rush-Pass-Total</b> 	<b>Avg/Gm</b> 473.7 448.8
Rush Defense Home (6-1)	Att-Yds-Avg 	<b>Avg/Gm</b>
<b>Pass Defense</b> Home (6-1)		<b>Avg/Gm</b> 
Away (1-4)		
Home (6-1) Away (1-4)		

## West Virginia SPECIAL TEAMS

- John DePalma (LS), Josh Lambert (K) and Nick O'Toole (P) lead the WVU special teams
- Josh Lambert was a Lou Groza Award finalist in 2014 and holds the NCAA record for most FGs made of 40 yards or more in a season (16)
- Lambert tied the NCAA season record in 2014 for most contests with multiple field goals made in a game (10) and tied the mark for most with three field goals made in a game (6)
- Lambert was the No. 2 kicker in the nation in scoring (135) in 2014
- Lambert had the most field goals made nationally in 2014 (30)
- Lambert finished No. 1 in the Big 12 and No. 1 nationally in field goals made per game in '14
- In 2015, Lambert is No. 7 in the conference and No. 90 nationally in field goal percentage
- Lambert is No. 1 in the Big 12 and No. 23 nationally in field goals made per game
- Lambert is No. 1 in Big 12 in total FGs made
- Lambert is No. 5 in Big 12 overall scoring and is No. 3 in Big 12 scoring by kickers
- Lambert has made 65 career field goals and is No. 2 on WVU's all-time list
- ▶ Punter Nick O'Toole ranks No. 1 in the Big 12 and No. 6 nationally in punting
- O'Toole's long punt of the year is 65 yards vs. Georgia Southern, with a 64-yarder vs. Kansas
- O'Toole's best punting average on the season is 53.0 yards vs. Kansas
- West Virginia ranks No. 2 in the conference and No. 14 nationally in net punting
- ▶ West Virginia ranks No. 7 in the conference and No. 95 nationally in kickoff return defense
- West Virginia ranks No. 2 in the Big 12 and No. 9 nationally in kickoff returns
- WVU's highest national ranking in special teams is No. 9 in kickoff returns, followed by No. 14 in net punting
- Highest Big 12 ranking is No. 2 in kickoff returns, and No. 2 in net punting
- ▶ WVU special teams converted a 4th-and-12 for a first down against Maryland, when Nick O'Toole rushed for 13 yards on a fake punt
- ▶ KJ Dillon, Shelton Gibson, Karl Joseph, Jovon Durante and Gary Jennings have recorded returns so far in 2015. Long is Gibson's 100 yard kickoff return for a touchdown at Baylor followed by his 53 yard kickoff return vs. lowa State. Next is Durante's 43-yard kickoff return vs. Baylor. Dillon has the long punt return on the season of 19 yards

# NCAA All-Time Leaders By Victories

leam	Years	Games	Kecord	Pct.
1. Michigan	136	1,289	923-330-36	.730
2. Notre Dame	127	1,239	888-310-42	.733
3. Texas	123	1,268	884-351-33	.710
<ol><li>Ohio State</li></ol>	126	1,253	880-320-53	.723
5. Nebraska	127	1,282	877-365-40	.699
6. Alabama	121	1,246	859-324-43	.706
7. Oklahoma	122	1,228	858-317-53	.720
8. Penn State	130	1,275	854-380-41	.685
9. Tennessee	119	1,237	817-367-53	.681
10.USC	124	1,196	810-330-54	.699
11. Georgia	123	1,250	784-413-54	.648
12.LSU	123	1,216	767-403-47	.650
13. Auburn	124	1,210	737-427-47	.628
14. West Virginia	123	1,251	726-480-45	.598
15. Syracuse	127	1,278	710-519-49	.574

# **On Network Television**

The ESPN telecast of the WVU-Arizona State game marks the 224th network television game for West Virginia. All-time WVU is 112-110-1 in nationally televised games.

#### Most Total Wins Over The Last 13 Years (2003-15)

Rk.	School	Wins
1.	Boise State	145
2. 3. 4. 5. 6. 7.	Oklahoma	136
3.	LSU	132
4.	USC	130
5.	Oregon	128
6.	Ohio State	127
	TCU	125
8.	Wisconsin	124
	Georgia	124
10.	Virginia Tech	120
11.	Florida	119
12.	Texas	118
13.	Clemson	117
14.	Auburn	114
	Utah	114
16.	Northern Illinois	113
17.	BYU	112
18.	West Virginia	111
19.	Missouri	109
	Nebraska	109

Best Winning Percentage Away From Home (Road or Neutral) Over The Last 13 Years (2003-15)

Rk.	School	W-L	Winning %
1.	USC	65-21	.756
2.	Boise State	64-21	.753
3.	Ohio State	47-16	.746
4.	Texas	60-23	.723
5.	TCU	59-24	.711
6.	LSU	53-24	.688
7.	Oregon	56-26	.683
8.	Oklahoma	55-27	.670
9.	Georgia	55-30	.647
10.	Florida	51-32	.614
11.	Navy	53-35	.602
12.	Virginia Tech	51-34	.600
13.	West Virginia	44-33	.571
14.	Auburn	38-32	.543
15.	Boston College	39-40	.494

# Best Home Winning Percentage Over The Last 13 Years (2003-15)

Rk.	School	Ŵ-L	Winning %
1.	Boise State	79-4	.952
2. 3.	Ohio State	84-9	.903
3.	Oklahoma	74-8	.902
4.	LSU	81-12	.871
5.	Wisconsin	77-12	.865
6.	Georgia	64-12	.842
7.	TCU	68-13	.840
8.	USC	67-14	.827
9.	Florida	69-18	.793
10.	Virginia Tech	64-18	.780
11.	West Virginia	65-20	.765
12.	lowa	59-19	.756
13.	Texas	60-22	.732
	Texas Tech	59-24	.711
15.	Troy	45-19	.703



Rushel**SHELL** 

#### **Offensive Notes Continued**

- Howard's 50-yard touchdown run at Oklahoma marked his career long, his first career rushing touchdown and WVU's second longest run of the season
- Howard has 48 rushes for five yards or more, 15 carries of 10 yards or more and five for more than 20 yards
- Howard's 21 touchdown passes are tied for No. 5 on WVU's single-season list. He needs three touchdown passes to tie him for No. 4
- Wendell Smallwood is averaging a team-high 120.6 yards per game rushing, 6.4 yards per carry and has a team-high nine rushing touchdowns
- Smallwood ran for 141 yards and a TD at Kansas State, giving him eight games this season with 100 or more rushing yards per game and 10 for his career
- Smallwood had streaks of three and four straight 100-yard rushing performances earlier in the season
- Smallwood now has 1,447 rushing yards in 2015, marking his first 1,000-yard rushing season, and the second WVU player under Holgorsen to run for 1,000 or more yards
- Smallwood tied his career-best two rushing touchdowns at Kansas; second multiple rushing touchdown game of his career
- ► Smallwood is ranked No. 3 in the Big 12 in rushing yards per carry and No. 17 nationally
- ► Smallwood is No. 9 in the Big 12 in rushing touchdowns and No. 14 nationally in rushing yards per game and No. 13 in rushing yards
- Smallwood ranks No. 3 in the Big 12 in all-purpose yards and No. 20 nationally
- Smallwood leads WVU in all-purpose yards per game with 1,602 total yards and is averaging 133.5 yards per game
- Smallwood's 1,447 rushing yards ranks No. 6 on WVU's single-season list; needs 16 to move into fifth place and 19 for fourth place
- Smallwood is No. 11 on the single-season all-purpose yards list with 1,602 yards; needs 12 to move into the school's Top 10
- Rushel Shell is WVU's second-leading rusher with 677 yards on 152 carries and eight TDs
- Shell had 108 yards at Kansas and two touchdowns, marking his second 100-yard rushing performance and multiple TD game in 2015 and third time in his career

Shell is No. 10 in the Big 12 rushing yards per game and No. 11 in rushing yards per carry

- Shell's two touchdowns at Kansas were his sixth and seventh, and his TD vs. Iowa State was the eighth in 2015 and 15th of his career
- WVU has spread the ball to 17 receivers this season with five of the receivers having 20 or more catches for the 12 games
- Gibson is ranked No. 2 nationally in yards per reception and No. 28 in receiving touchdowns
- Gibson's 70-yard touchdown at Baylor marked the longest pass reception of his career and WVU's longest of the season
- Gibson is No. 2 for WVU in all-purpose yardage, averaging 92.1 yards per game
- Gibson leads West Virginia in receiving yards, with 744 on 33 catches, averaging 22.5 yards per catch and a team-high eight touchdowns
- Eleven of Gibson's catches went for 25 or more yards and eight of the 32 were for TDs
- Gibson had a game- and career-high 148 yards on six catches and a TD vs. Iowa State
- Gibson had six catches for 118 yards and two touchdowns against Maryland, marking his first multiple touchdown game, his career high in catches and second 100-yard game
- Gibson is No. 5 in the Big 12 in receiving touchdowns and No. 9 in receiving yards
- Daikiel Shorts Jr. leads the team in receptions, with 39 catches for 431 yards and three TDs
- Jovon Durante finished with a game-high and season-high seven catches against Liberty
- Durante is fourth on the team in receiving yards (378) and fourth in receptions (24); No. 14 in the Big 12 in receiving touchdowns
- Durante's 53-yard touchdown reception vs. Texas was his second 50+ yard score of 2015
- Durante's 41-yard touchdown reception against Georgia Southern was his first career catch, making him the first player since Dante Campbell (2012) and KJ Myers (2012) to score a touchdown on his first career reception
- Receivers Jovon Durante and Shelton Gibson finished with 121 and 130 yards against Georgia Southern, respectively, marking the 21st time WVU has had double 100-yard receivers in a game
- That game for Durante and Gibson marked the first time in WVU history that two players finished with 100 or more receiving yards in their first career starts in the same game



ShaqPETTEWAY

# West Virginia DEFENSE

- Six defensive players have seen their first action at WVU in 2015; Rasul Douglas (CB), Jaleel Fields (DL), Larry Jefferson (DL), CJ Maduewesi (DL), Khairi Shariff (CB) and Shane Commodore (S)
- WVU has allowed only nine rushing TDs, tied for No. 6 nationally
- WVU is No. 2 nationally in interceptions (23), and in turnovers gained (31)
- WVU is No. 15 nationally in third down defense, holding its opponents to 32.1 percent (60/187) for the 2015 season
- WVU is No. 2 nationally in turnovers gained (31), surpassing the amount of turnovers gained during the entire 2014 season in just five games in 2015
- WVU is No. 11 in turnover margin, No. 21 in tackles for loss and No. 37 in sacks
- WVU has held its opponent to under 300 yards passing nine times in 2015 and 17 times in the past 25 games, including the last five straight
- WVU held its opponents under 100 yards rushing in four games, including the last three, six times under 150 yards and nine times under 200 yards
- ۲ WVU has held its opponents under 100 yards rushing eight times over the past two years
- West Virginia held seven opponents to under 32 percent on third down attempts
- ▶ WVU's defense has held its opponents to 29.9 percent (26/87) in third down conversions in the second half in 2015; 34.3 percent (34/99) in the first half
- During the past two seasons, WVU has held its opponent to under 35 percent on third down 20 times; under 30 percent 11 times
- The WVU defense forced Georgia Southern into three-and-outs on seven of 13 drives, Maryland on eight of 15 drives and Kansas in 12 of 17 drives.
- WVU's 88 tackles for loss in 2015 is the most tackles for loss in a season since posting 89 in 2007
- WVU has posted seven or more tackles for loss in eight of the 12 games in 2015, including a season-high 10 against Iowa State and Kansas State

- WVU's defense has forced two or more turnovers in eight games in 2015, three or more six games and four or more in four games
- WVU is No. 13 nationally in defensive three and outs, forcing opponents off the field in a three-and-out in 4.92 drives a game
- WVU has forced 15 turnovers over the past five games and turned those into 55 points
- WVU forced five turnovers against Texas, two interceptions and three fumble recoveries, scoring 24 points from the Longhorn miscues
- WVU has 23 interceptions in 2015, No. 3 on the single-season interception list; Needs one more to tie the 2000 and 1948 teams for the school record
- The defense held Georgia Southern to 29 passing yards, the fifth fewest passing yards allowed in school history
- 1. 0 Pitt (1981)
- 21 Ohio (1987) 2.
- 24 Penn State (1980) 3. 27 - Rutgers (2001) 4.
- 5. 29 Georgia Southern (2015)
- WVU has held its opponent to less than 400 yards of total offense 13 times in the past two years
- The WVU defense held its opponents to 325 or fewer yards of total offense in four games in 2015
- WVU is the eighth college football team since 2000 to have 13 or more interceptions in the first five games of a season (2015)
- The Mountaineers tied a school record, finishing with five interceptions against Maryland. WVU last had five INTs in a 28-20 win at Cincinnati in 1990.
- That marked the fifth time in school history that WVU had five interceptions in a game
- Nick Kwiatkoski leads WVU with 80 tackles and is tied for second with 10.0 TFLs
- Kwiatkoski is No. 16 in the Big 12 in tackles and tied for No. 17 in tackles for loss
- Shaq Petteway is the second-leading tackler for WVU with 58 and is third in sacks (3.5) and is fourth with 9.5 tackles for loss
- Jared Barber is third on the WVU defense with 57 tackles, tied for second with 10.0 tackles for loss, has 2.5 sacks and a fumble recovery

# WVU's Big 12 All-Conference Selections

# First Team

Nick Kwiatkoski - LB Daryl Worley - DB Nick O'Toole - P

Second Team Wendell Smallwood - RB Tyler Orlosky - OL KJ Dillon - DB

# **Honorable-Mention**

Nick Kwiatkoski - Defensive Player of the Year Jared Barber - LB Shelton Gibson - WR Karl Joseph - S Josh Lambert - K Noble Nwachukwu - DL Elijah Wellman - FB

- Barber is No. 14 in the Big 12 in tackles for loss
- Barber's 42-yard fumble return for a TD vs. Texas was WVU's first defensive score in 2015
- Dravon Askew-Henry is fourth on the WVU defense with 52 tackles and has an interception, has a TFL and four PBUs
- KJ Dillon is fifth on the WVU defense with 51 tackles, including 41 solo stops, is fifth with 7.5 tackles for loss and has eight pass breakups, two interceptions and a FF-
- Dillon is tied for No. 8 in the Big 12 in passes defended
- Noble Nwachukwu leads WVU in sacks (8.5) and tackles for loss (13.0); also has 42 tackles, including 32 solo stops and a forced fumble
- Nwachukwu is tied for second in the Big 12 in sacks and tied for No. 8 in tackles for loss; ranked No. 29 nationally in sacks
- Daryl Worley leads the Big 12 in passes defended (18) and is ranked No. 11 nationally
- Worley had a career-best three pass breakups at Baylor; leads WVU with 12 total
- Worley has had an interception in four of the past five games and has a team-leading six for the season, No. 2 in the Big 12 and No. 8 nationally
- Terrell Chestnut is second on team in passes defended (12) with three INTs and nine PBUs
- Chestnut finished with his third interception at Kansas and returned it 32 yards for a TD; WVU's second defensive score in 2015
- Chestnut is No. 4 in the Big 12 in passes defended (1.09) and is No. 7 in the Big 12 in interceptions (3)
- Senior safety Karl Joseph sustained a knee injury on Tues., Oct. 6, and is out for the year
- At the time of his injury, Joseph ranked No. 1 nationally in INT (5), No. 17 in passes defended and tied for No. 40 in FR (1)
- The six turnovers forced by WVU against Maryland were the most since the Mountaineers forced eight vs. Rutgers (2001)
- Josph's three INTs against Georgia Southern marked the third time in the modern era that a player finished with three interceptions in one quarter (Mike Slater at Kentucky, 1969 - 4th quarter and Jack Eastwood at Miami, 1973 - 4th quarter)





10. 409

11. 407

13. 401

14. 396

15. 390

16. 388

17. 380

18. 376 19. 372

20. 371

21. 365

1. 807 2. 778

3. 694

4. 674

5. 655

18. 604

365

407

Pitt

Pitt

Purdue

Miami Oklahoma

Maryland

Cincinnati

Alabama

**Mountaineer Top Total Offense** Baylor

Oklahoma

Maryland

Marshall

Georgia State

Washington & Lee

Rutgers Boston College

Kansas

Clemson

Oklahoma State

November 27, 1998

December 1, 2012

November 10, 2012 October 15, 1994

September 2, 1995

September 17, 2011 October 24, 1998 September 20, 2014

November 12, 2011

September 29, 2012

November 17, 2012

September 13, 2014

November 10, 1923

September 1, 2012 October 30, 1993 December 1, 2012 October 1, 2011 October 2, 1965 November 16, 2006 November 21, 2015 November 3, 2001 November 24, 2007

November 27, 1999

September 4, 2004

November 13, 1993

September 6, 2014

September 14, 2013

November 9, 1996

October 5, 1996

August 31, 2014

January 4, 2012

# West Virginia Top Offensive Performances

# Mountaineer Top Rushina Marks

6. 448

7. 431

9. 410

416 8.

IVIC	Juntani	eer top nusinnig mui	CA CA
1.	569	Washington & Lee	November 10, 1923
2.	536	East Carolina	September 28, 2002
3.	517	Connecticut	November 24, 2007
4.	478	East Carolina	September 4, 2004
5.	457	Syracuse	October 14, 2006
6.	458	Oklahoma	November 17, 2012
7.	451	Pitt	November 24, 2005
8.	446	Syracuse	October 30, 1993
	446	Rutgers	November 3, 2001
10.	437	Pitt	November 16, 2006
11.	427	Cincinnati	October 17, 1987
12.	426	Kansas	November 21, 2015
13	397	East Carolina	September 22, 2007
14.	394	Eastern Washington	September 9, 2006
15.	382	Georgia	January 2, 2006
16.	379	Washington & Lee	November 10, 1923
	379	East Carolina	November 7, 1992
18.	378	Pitt	September 29, 1990
19.	376	West Virginia Wesleyan	October 1, 1938
	376	Louisville	November 22, 2008
М	ountain	eer Top Passing Mar	ks
1.	656	Baylor	September 29, 2012
2.	511	Maryland	September 13, 2014
3.	469	UConn	October 8, 2011
4.	463	LSU	September 24, 2011
5.	452	Missouri	December 26, 1998

Louisville	November 22, 2008	6. 654	Syracuse	
		7. 647	Kansas	
eer Top Passing N	larks	8. 643	Bowling Green	
Baylor	September 29, 2012	9. 641	Pitt	
Maryland	September 13, 2014	641	Pitt	
UConn	October 8, 2011	11. 630	Kansas	
LSU	September 24, 2011	12. 627	Rutgers	
Missouri	December 26, 1998	13. 624	Connecticut	
James Madison	September 15, 2012	14. 623	Pitt	
Norfolk State	September 10, 2011	15. 621	East Carolina	
Pitt	September 28, 1968	16. 614	Temple	
Louisville	November 5, 2011	17. 606	Towson	

# **Charting Mountaineer Players of the Week**

<b>Game</b> Georgia Southern	<b>O-Champ</b> Skyler Howard	<b>D-Champ</b> Karl Joseph	<b>ST-Champ</b> Josh Lambert	O-Scout David Sills	D-Scout David Long	Big 12 Karl Joseph
Liberty		Al Rasheed-Benton		Deonte Glover	Adam Shuler	Ran Soseph
Maryland	Wendell Smallwood	Terrell Chestnut	Nick O'Toole	D.L. Knock	Antonio Crawford	ł
at Oklahoma	None	None	None	None	None	
Oklahoma State	None	None	None	None	None	
at Baylor	None	None	None	None	None	Shelton Gibson
at TCU	None	None	None	None	None	
Texas Tech	Wendell Smallwood	KJ Dillon	Sean Walters	Jacky Marcellus	David Long	
Texas	Elijah Wellman	Jared Barber	Nana Kyeremeh	Ricky Rogers	Xavier Pegues	
		Nick Kwiatkoski				
at Kansas	Rushel Shell	Terrell Chestnut	Nick O'Toole	Michael Ferns	Shea Campbell	
lowa State	Cody Clay	Shaq Petteway	Josh Lambert	Sanjai Bruno	Alec Shriner	
		Kyle Rose		-		
at Kansas State	None	None	None	None	None	Wendell
						Smallwood

# West Virginia Bests

Rushing Yards	569 vs. Washington & Lee 1923
Passing Yards	
Total Yards	
Total First Downs	
Low Rushing Yards All	30 vs. Florida 1981
Low Passing Yards All	0 vs. Pitt 1981
Low Total Yards Allowed	14 vs. Maryland 1919
Fewest First Downs All	0 vs. Maryland 1919
Longest TD run	
Longest Non-TD Run	
Longest TD Reception	
Longest Non-TD Reception	
Points (Game)	
Victory Margin	

# West Virginia Bests - 2010 Decade

2	
Rushing Yards	458 vs. Oklahoma '12
Passing Yards	
Total Yards	807 vs. Baylor'12
Total First Downs	
First Downs Rushing	
First Downs Passing	
Low Rushing Yards All	
Low Passing Yards All.	
Low Total Yards Allowed	
Fewest First Downs All	7 vs. Towson '14
Fewest 1st Downs Rushing All.	0 vs, Kansas St. '14
Fewest 1st Downs Passing All.	
Longest TD run	80 vs. Rutgers '11
Longest Non-TD Run	
Longest TD Reception	
Longest Non-TD Reception	
Points (Game)	
Points (Half)	49 vs. Clemson '11 (First Half)
Points (Qtr)	
Victory Margin	

# West Virginia Bests - Holgorsen Era

Rushing Yards	458 vs. Oklahoma '12
Passing Yards	
Total Yards	
Total First Downs	/
First Downs Rushing	· · · · · · · · · · · · · · · · · · ·
First Downs Passing	
Low Rushing Allowed	
Low Passing Yards Allowed	
Low Total Yards Allowed	
Fewest 1st Downs Allowed	
Fewest 1st Downs Rushing All	0 vs. Kansas St. '14
Fewest 1st Downs Passing All	
Longest TD run	
Longest Non-TD Run	
Longest TD Reception	
Longest Non-TD Reception	
Points (Game)	
Points (Half)	49 (First Half) vs. Clemson '11
Points (Qtr)	
Victory Margin	
, ,	

# 2015 Big 12 Standings

	Big 12	Pct.	Overall	Pct.
Oklahoma	8-1	.889	11-1	.917
Oklahoma State	7-2	.777	10-2	.833
TCU	7-2	.777	10-2	.833
Baylor	6-3	.667	9-3	.750
West Virginia	4-5	.444	7-5	.583
Texas Tech	4-5	.444	7-5	.583
Texas	4-5	.444	5-7	.417
Kansas State	3-6	.333	6-6	.500
lowa State	2-7	.222	3-9	.250
Kansas	0-9	.000	0-12	.000



JaredBARBER

TerrellCHESTNUT

# Special Teams/Defensive Touchdowns Since 2000

#### 2015

Terrell Chestnut 32 interception return at Kansas Jared Barber 42 fumble return vs. Texas Shelton Gibson 100 kickoff return at Baylor

#### 2014

KJ Dillon 35 interception return vs. Texas A&M Terrell Chestnut 35 fumble recovery vs. TCU Dravon Henry 52 interception return at Oklahoma State

Mario Alford 94 kickoff return vs. Kansas Mario Alford 100 kickoff return vs. Alabama

#### 2013

Karl Joseph 38 fumble return vs. Iowa State Karl Joseph 0 fumble return at Baylor Darwin Cook 32 interception return at Baylor Ishmael Banks 58 interception return vs. Oklahoma State

## 2012

Tavon Austin 76 punt return vs. TCU Tavon Austin 100 kickoff return vs. Kansas State Doug Rigg 51 fumble return vs. Maryland Isaiah Bruce 43 fumble return vs. Marshall

#### 2011

Darwin Cook 99 fumble return vs. Clemson Pat Miller 52 interception return at USF Tavon Austin 90 kickoff return at USF Julian Miller 0 fumble recovery at Cincinnati Terence Garvin 37 interception return at Maryland Tavon Austin 100 kickoff return vs. Marshall

#### 2009

Sidney Glover 24 interception return at Rutgers Tavon Austin 98 kickoff return vs. UConn

#### 2008

Mortty Ivy 29 interception return vs. Villanova

### 2007

Reed Williams 0 fumble recovery vs. UConn Eric Wicks 44 fumble return vs. Louisville Keilen Dykes 19 interception return vs. Syracuse

#### 2006

Vaughn Rivers 50 punt return vs. Mississippi State Darius Reynaud 96 kickoff return vs. Maryland

#### 2005

Jamille Addae 40 interception return vs. Pitt Thandi Smith 1 punt return vs. Rutgers Antonio Lewis 77 punt return vs. East Carolina Eric Wicks 31 interception return vs. Syracuse

#### 2004

Mike Lorello 21 interception return vs. Connecticut Eric Wicks 34 interception return vs. Virginia Tech Adam Lehnortt 21 fumble return vs. James Madison Adam Jones 76 punt return vs. East Carolina

#### 2003

Lance Frazier 64 punt return vs. Temple Adam Jones 47 fumble return vs. Temple Adam Jones 49 interception return vs. Boston College Adam Jones 87 kickoff return vs. BC Joe Hunter 0 punt return vs. UCF

#### 2002

Arthur Harrison 0 fumble recovery vs. East Carolina Angel Estrada 43 interception return vs. Rutgers

#### 2001

Shawn Terry 100 kickoff return vs. Maryland Shawn Hackett 10 fumble return vs. Rutgers Shawn Hackett 50 interception return vs. Rutgers

#### 2000

Grant Wiley 22 interception return vs. Boston College Shawn Hackett 41 interception return vs. Boston College

Grant Wiley 15 interception return vs. Idaho Ben Meighan 36 fumble return vs. VT Shawn Terry 100 kickoff return vs. Syracuse Bryant 49 interception return vs. Rutgers Jason Davis 0 fumble return vs. East Carolina Shawn Terry 89 kickoff return vs. Pitt Lance Frazier 32 interception return vs. Pitt Shawn Terry 99 kickoff return vs. Ole Miss

# Comparing the Two (Conference Statistics)

	WVU	ASU
Scoring Offence	(Big 12)	(Pac-12) 6
Scoring Offense	6 2	6
Rushing Offense	2	9
Scoring Defense	4	2
Rushing Defense	4 6	2
Passing Offense Total Offense	6	5
	6 7	э 3
Passes Had Intercepted Pass Defense	3	5 12
		8
Total Defense Kickoff Returns	2 2	8 7
	2 8	-
Punt Returns		8
Net Punting	2 6	3 7
Passing Efficiency	-	
Turnover Margin	T2	T8
Interceptions	1	6
Pass Eff. Defense	3	10
First Downs	5	9
First Down Defense	1	3
Third Down Conv.	8	5
Opponent Third Down	2	6
Fourth Down Conv.	6	5
Opponent Fourth Down	6	9
Sacks By	6	1
Sacks Against	5	T10
Tackles for Loss	3	1
Tackles for Loss Allowed	6	12
Penalties	9	2
Possession Time	5	3
Punt Return Defense	4	9
Kickoff Return Defense	6	5
Turnovers Gained	1	8
Fumbles Gained	8	8
Red Zone Offense	7	7
Red Zone Defense	8	8

# NFL Mountaineers

• There are 21 former Mountaineers on NFL rosters in 2015, playing for 14 different teams.



Shaq Riddick Ryan Mundy Kevin White Mario Alford Will Clarke Adam Jones Don Barclay Pat McAfee J.T. Thomas Geno Smith Najee Goode Terence Garvin Will Johnson Dreamius Smith Mark Glowinski **Bruce** Irvin Tavon Austin Stedman Bailey Charles Sims Keith Tandy Quinton Spain

Chicago Bears Cincinnati Bengals **Cincinnati Bengals** Cincinnati Bengals Green Bay Packers Indianapolis Colts New York Giants New York Jets Philadelpia Eagles **Pittsburgh Steelers** Pittsburgh Steelers San Diego Chargers Seattle Seahawks Seattle Seahawks St. Louis Rams St. Louis Rams Tampa Bay Buccaneers Tampa Bay Buccaneers Tennessee Titans

Arizona Cardinals


Chicago Bears

🚹 WVUFootball

@WVUFootball #HailWV

🞯 @MountaineerFootball 🛛 🖊 **1** 

# Mountaineer 250-Yard Passing Games



SkylerHOWARD

Зкујејно	WARD			
A/C/Yds	Name	Opponent	Date	1
45/51/656	Geno Smith	Baylor	9/29/2012	
37/49/511	Clint Trickett	Maryland	9/13/2014	
38/65/463	Geno Smith	LSU	9/24/2011	
27/45/450	Geno Smith	Connecticut	10/8/2011	
34/50/429	Marc Bulger	Missouri	12/26/98	
27/37/416	Mike Sherwood	Pitt	9/28/68	
34/39/411	Geno Smith	James Madison	9/15/2012	
31/44/410	Geno Smith	Louisville	11/5/2011	
26/37/409	Marc Bulger	Pitt	11/27/98	
23/24/407	Geno Smith	Kansas	12/1/2012	
32/43/407	Geno Smith	Clemson	1/4/2012	
16/39/396	Chad Johnston	Pitt	10/15/94	
22/35/390	Chad Johnston	Purdue	9/2/95	
36/49/388	Geno Smith	Maryland	9/17/2011	
32/43/380	Marc Bulger	Miami	10/24/98	
25/41/376	Clint Trickett	Oklahoma	9/20/2014	
29/43/372	Geno Smith	Cincinnati	11/12/2011	
20/34/371	Geno Smith	Norfolk State	9/10/2011	
29/45/365	Clint Trickett	Alabama	8/30/2014	
36/54/364	Geno Smith	Oklahoma State	11/10/2012	
34/48/360	Oliver Luck	Syracuse	11/21/81	
16/25/359	Skyler Howard	Georgia Southern	9/5/2015	
25/41/359	Ford Childress	Georgia State	9/14/2013	
21/37/356	Clint Trickett	Iowa State	11/30/2012	
24/36/354	Marc Bulger	Navy	10/3/98	
18/31/354	Chad Johnston	Boston College	10/5/96	
23/28/352	Geno Smith	Rutgers	12/4/2010	
25/40/353	Marc Bulger	Georgia Tech	12/29/97	
35/40/348	Clint Trickett	Towson	9/6/2014	

A/C/Yds Name 26/43/348 Marc Bulger 20/45/346 Skyler Howard 32/48/346 Marc Bulger Bernie Galiffa 21/37/341 30/43/338 Geno Smith 24/41/338 Geno Smith Jarrett Brown 24/31/334 16/21/334 Chad Johnston 32/26/332 Pat White 30/20/331 Marc Bulger 32/36/323 Geno Smith 23/35/322 **Clint Trickett** 17/37/321 Jeff Hostetler 20/35/320 Geno Smith Allen McCune 18/28/320 15/21/318 Brad Lewis 32/45/316 Geno Smith 20/25/314 Oliver Luck 18/37/314 Bernie Galiffa 20/28/312 Marc Bulger 24/50/309 **Clint Trickett** 21/34/309 Dan Kendra 23/41/308 Darren Studstill Mike Sherwood 20/33/306 **Clint Trickett** 20/35/302 **Clint Trickett** 28/44/301 13/19/298 Bernie Galiffa 15/21/297 **Major Harris** 15/18/296 Allen McCune 21/33/294 **Skyler Howard** 20/25/293 Marc Bulger 28/45/293 Dan Kendra Chad Johnston 17/25/291 12/20/290 **Brad Lewis** Brad Lewis 27/34/286 21/40/285 Skyler Howard 19/37/285 Jeff Hostetler 19/42/281 **Skyler Howard** 17/31/281 Bernie Galiffa 16/30/280 Kevin White 31/52/279 Brad Lewis 17/28/279 Jeff Hostetler 30/56/278 Geno Smith 17/28/274 Darren Studstill 18/29/273 Jeff Hostetler 14/25/271 **Rasheed Marshall** Jake Kelchner 15/19/270 12/20/269 Oliver Luck Geno Smith 25/35/268 19/29/268 Geno Smith **Clint Trickett** 25/41/267 11/18/267 Bernie Galiffa 29/16/266 Marc Bulger 17/27/265 Oliver Luck 21/26/263 **Skyler Howard** 32/54/260 Geno Smith Paul Millard 16/32/259 Scott McBrien 13/28/257 15/31/257 Marc Bulger 14/20/257 Marc Bulger 21/32/257 Oliver Luck 17/35/256 Dan Kendra 27/43/254 **Clint Trickett** 19/30/254 **Richard Longfellow** 21/36/253 Marc Bulger 13/31/252 Scott McBrien 12/23/250 Major Harris 19/37/250 Jeff Hostetler

Opponent Pitt Texas A&M Miami Penn State Maryland Syracuse East Carolina Rutaers North Carolina Pitt Marshall Baylor Oklahoma Oklahoma Pitt Mississippi Marshall Temple Pitt **Boston College Oklahoma State** Villanova Miami, Fla. East Carolina Kansas Texas Tech Virginia Boston College William & Mary Maryland Maryland Syracuse Missouri East Carolina Kent State Iowa State Maryland Kansas State Syracuse TCU Maryland Rutgers Texas Tech Temple Penn State Syracuse Maryland Colorado State Texas Maryland TCU Syracuse Temple Virginia Tech Liberty TCU Texas Pitt Syracuse Temple East Carolina **Boston College** Texas Tech Boston U. Tulsa Notre Dame Pitt Penn State

Date 11/28/97 12/29/2014 10/30/99 10/28/72 9/22/2012 10/21/2011 9/12/2009 11/4/95 12/27/2008 11/27/99 9/1/2012 10/18/2014 9/11/82 11/17/2012 10/2/65 12/28/2000 9/10/2010 11/8/80 11/4/72 11/21/98 9/28/2013 10/29/77 10/31/92 11/7/70 10/4/2014 10/11/2014 9/23/72 10/22/88 9/25/65 9/26/2015 9/19/98 11/25/75 10/1/94 11/18/2000 9/22/2001 11/29/2014 9/18/82 12/5/2015 11/20/71 12/31/84 9/29/2001 11/12/83 10/13/2012 11/13/93 10/22/83 11/22/2003 9/13/93 9/13/80 10/6/2012 9/18/2010 11/2/2013 11/18/72 10/23/99 10/17/81 9/12/2015 11/3/2012 11/9/2013 11/24/2000 11/7/98 10/10/98 10/31/81 10/16/76 10/19/2013 10/11/58 9/26/98 10/21/2000 9/30/89 10/23/82

# Mountaineer 100-Yard Receivers

Yards/Catches

23/	12	hes
23, 22, 22/	/3	
<b>21</b> 21	/3	
21,	/7	
19		

Yar

21	I	

Team/Year Clemson/2012

UCF/2003 Temple/1994 Maryland/2011

Georgia Southern/2015 Syracuse/2012

Name
Stedman Bailey
Stedman Bailey Kevin White
Mario Alford
Tavon Austin
Chris Henry
Pat Greene
Stedman Bailey Rahsaan Vanterpool
David Saunders
Calvin Phillips
Oscar Patrick
Shawn Foreman Tavon Austin
Zach Abraham
Tavon Austin
Antonio Brown
Stedman Bailey David Saunders
Chris Henry
Kevin White
Stedman Bailey
Mike Baker Shawn Foreman
Stedman Bailey
Antonio Brown
Shawn Foreman
Khori Ivy Shawn Foreman
Rahsaan Vanterpool
Willie Drewrey
Gary Mullen
Danny Buggs Lovett Purnell
David Saunders
Shelton Gibson
Rich Hollins Pich Hollins
Rich Hollins Reggie Rembert
Kevin White
Khori Ivy
Cedric Thomas Darrell Miller
Danny Buggs
Jerry Porter
Bob Dunlevy
Milt Clegg Jim Braxton
Terry Fairbanks
Mario Alford
Rahsaan Vanterpool James Jett
Darius Reynaud
Lovett Purnell
Reggie Rembert
Kevin White Kevin White
Kevin White
Chris Henry
Marshall Mills Mario Alford
Ivan McCartney
Shelton Gibson
Kevin White
Stedman Bailey Steve Slaton
Steve Slaton David Saunders
David Saunders
Ed Hill Cedric Thomas
Kevin White
Greg Dykes Jordan Thompson
Tavon Austin Shawn Foreman
Mike Baker
Danny Buggs
Bill Marker Jay Kearney
Cedric Thomas
Nate Stephens
Jerry Porter Kevin White

rds/Catches 303/13
225/14
215/13 215/8
215/14
209/6 205/12
205/12
205/9
191/8 190/5
190/5 190/10
189/11 187/11
180/6 179/13
179/13 179/6
178/7
178/11 176/4
176/4 173/10
173/13 172/8
164/6
159/11 156/6
158/9
155/7
153/10 152/9
152/6
152/7 151/6
149/8
149/8 <b>148/6</b>
148/6
148/8 145/5
143/9
142/9 142/7
141/8
140/6 139/3
139/5
139/8 138/5
138/4
136/7
135/6 135/5
134/9
134/3 134/5
132/16
132/8 132/6
132/5
132/7 131/11
131/6
<b>130/3</b> 130/7
130/7
130/6 130/9
130/6
130/9 130/7
129/7 128/5
128/5 <b>127/5</b>
126/9
126/7
126/8 126/7
126/5
125/3 125/3
125/5
124/4 123/13
123/13

Team/Year
Baylor/2012
Oklahoma State/2012
Maryland/2014
lowa State/2013
Baylor/2012
Syracuse/2003
Pitt/1997
Oklahoma/2012
Pitt/1994
Boston College/1996
Cal-Fullerton/1988
Penn State/1968
Missouri/1998
LSU/2011
Pitt/1994
Maryland/2012
East Carolina/2000
Connecticut/2011
Rutgers/1996
Rutgers/2003
Oklahoma/2014
James Madison/2012
Rutgers/1993
Rutgers/1996
Kansas/2012
Ole Miss/2000
Miami/1998
Temple/2000
Boston College/1997
Boston College/1996
TČU/1984
Virginia/1984
Illinois/1973
Purdue/1995
Rutgers/1995
Iowa State/2015
Virginia Tech/1981
Maryland/1981
Pitt/1989
Alabama/2014 Miami/1000
Miami/1999 Temple/1980
Virginia/1981
William & Mary/1972
Pitt/1999
William & Mary/1965
Syracuse/1964
East Carolina/1970
Boston U./1958
Oklahoma State/2014
Temple/1995
Cincinnati/1990
Marshall/2007
Rutgers/1995
Ball State/1989
Texas/2014
Baylor/2014
Kansas/2014
Boston College/2003
Virginia/1972
Maryland/2014
Connecticut/2011
Georgia Southern/2015
Baylor/2013
Syracuse/2011
Pitt/2006
North Carolina/1996
Purdue/1995
Miami/1992
Villanova/1977
Texas A&M/2014
South Carolina/1989
Kansas State/2015
Cincinnati/2011
East Carolina/1997
Maryland/1993
Penn State/1972
Penn State/1953
Missouri/1993
Colorado State/1980
William & Mary/1971
Georgia Tech/1997
Texas Tech/2014

Name
Tavon Austin
Chris Henry
Zach Abraham
Tavon Austin
Jovon Durante
Stedman Bailey
Tavon Austin
Ross Herron
Chris Henry
Shelton Gibson
Stedman Bailey
Chris Henry
Deb Dureleur
Bob Dunlevy
Travis Garvin
Phil Braxton
Antonio Brown
Stedman Bailey
Jock Sanders
Shawn Foreman
Rahsaan Vanterpool
Steve Lewis
Danny Buggs
Tom Yeater
J.D. Woods
Calvin Phillips
Tavon Austin
Stedman Bailey
Khori Ivy
David Saunders
John Talley
Oscar Patrick
Oscar Patrick
Stedman Bailey
Steve Lewis
Rahsaan Vanterpool
Ed Hill
Danny Buggs
Oscar Patrick
Tavon Austin
Darius Reynaud
David Saunders
Shawn Foreman
Rahsaan Vanterpool
Scott MacDonald
Scott MacDonald
Jordan Thompson
Devon Brown
Jay Kearney
Rich Hollins
Oscar Patrick
Oscar Patrick
Phil Braxton
Phil Braxton
Antonio Brown
Zach Abraham
Tavon Austin
Miquelle Henderson
Jay Kearney
Jay Kearney
Harvey Smith
Charles Becca
Miquelle Henderson
Anthony Becht
Devid Severalers
David Saunders
Randy Swinson
Stedman Bailey
Stedman Bailey
Jay Kearney
Réggie Rembert
John Talley
Dappy Buggs
Danny Buggs
Tavon Austin
James Jett
Tavon Austin
Mario Alford
Kevin White
Ivan McCartnev
David Saunders
lames lett
James Jett Tavon Austin
Rich Hollins
Rich Hollins
Rich Hollins Steve Lewis
Rich Hollins Steve Lewis Richard Rader
Rich Hollins Steve Lewis

**Brad Starks** 

de/Catchae
ds/Catches 123/12
123/5 122/3
122/11
<b>121/3</b> 121/8
121/6
121/7 119/4
<b>118/6</b> 118/8
118/8
118/4 117/3
117/3 116/8
115/8
115/12 115/5
115/10 115/5
115/5
115/3 114/13
114/4
113/11 113/8
113/6 113/7
113/4
113/7 113/5
112/4 112/7
111/3
111/4 111/4
111/7
111/4 110/5
110/6 110/12
110/8
110/5 109/6
109/4 109/5
109/4
109/5 109/5
108/2 108/4
108/10
107/7 106/7
106/5 106/4
106/5
106/4 106/3
105/8 105/5
105/8
105/7 104/9
104/6 104/3
104/5
104/7 103/8
102/10
102/5 102/10
101/7 101/10 101/10
101/8
101/5 101/3
101/11 101/3
101/5
101/3 100/5
100/4

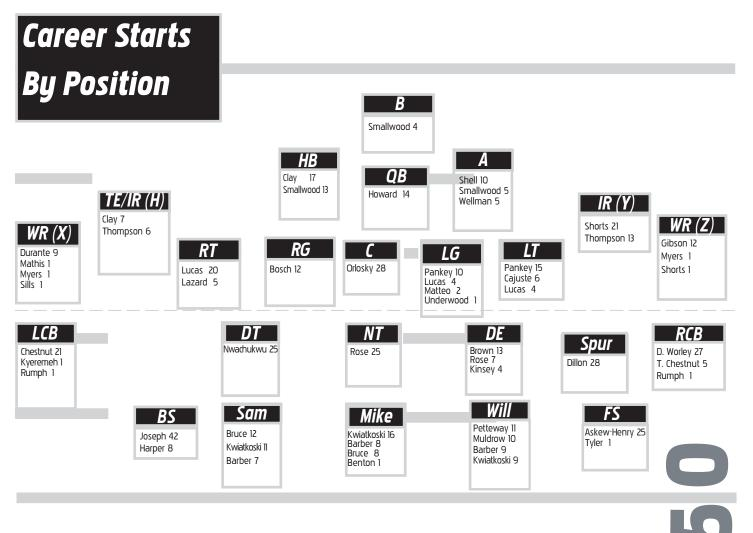
Rutgers/2010 Western Reserve/1950 Rutgers/2004 Maryland/2015 Louisville/2011 Boston College/2004 Syracuse/1965 Virginia Tech/2003 Pitt/2000 Kent State/2001 LSU/2011 Auburn/2009 Pitt/1998 Ball State/1994 California/1978 Pitt/1972 Oregon State/1962 Baylor/2012 Penn State/1988 James Madison/2012 Maryland/2011 Pitt/1998 Syracuse/1996 Syracuse/1987 Virginia Tech/1968 Penn State/1967 Bowling Green/2011 Colorado State/1978 Louisiana Tech/1994 Temple/1993 Boston College/1973 Villanova/1968 Kansas/2012 East Carolina/2006 Syracuse/1998 Georgia Tech/1997 Purdue/1996 N.C. State/1975 Texas Tech/2014 Norfolk State/2011 Penn State/1992 Maryland/1983 Richmond/1968 Villanova/1967 Pitt/2002 Virginia/2002 Maryland/2001 South Carolina/1994 Maryland/2010 Wisconsin/2002 Rutgers/1993 Boston College/1993 Syracuse/1985 Temple/1948 Cincinnati/2002 Boston College/1999 East Carolina/1996 Penn State/1977 Marshall/2012 Cincinnati/2011 Maryland/1993 Syracuse/1989 Syracuse/1986 , Temple/1974 Texas/2012 Maryland/1990 Pitt/2011 Oklahoma/2014 Towson/2014 Maryland/2011 Temple/1998 Louisiana Tech/1992 TCU/2012 Oklahoma/1982 Boston College/1976 Pitt/1965 Florida State/1982 UNLV/2010

# West Virginia Depth Chart

Career Games Pl	ayed	/Sta	arts		
	GP/GS	2015	2014	2013	2012
Cody Clay, r-Sr., TE/FB/WR	50/24	12/2	13/7	12/9	13/6
^Shaq Petteway, r-Sr., S/LB	50/11	12/10	13/1	0/0	13/0
Kyle Rose, r-Sr., DL	50/32	12/12	13/13	12/6	13/1
John DePalma, Sr., LS	49/0	11/0	13/0	12/0	13/0
Isaiah Bruce, r-Sr., LB	49/20	12/0	13/1	11/7	13/12
Jordan Thompson, Sr., WR	48/18	12/5	13/9	10/2	13/2
KJ Dillon, Sr., S	47/28	12/12	13/12	9/4	13/0
Nick Kwiatkowski, r-Sr., LB	47/36	12/12	13/13	10/10	12/1
KJ Myers, r-Sr., WR	45/2	12/0	12/0	12/2	9/0
Eric Kinsey, Sr., DL	44/4	12/0	9/0	10/3	13/1
*Jared Barber, r-Sr., LB	43/24	11/11	0/0	10/7	10/4
Karl Joseph, Sr., S	42/42	4/4	13/13	12/12	13/13
Rick Rumph, Sr., CB	42/2	11/2	13/0	9/0	9/0
Terrell Chestnut, r-Sr., CB	39/26	11/11	12/12	10/0	6/3
Christian Brown, r-Jr., DL	39/13	12/12	12/1	4/0	11/0
Jarrod Harper, r-Jr. S	37/8	12/8	13/0	12/0	
Nick O'Toole, Sr., P	37/0	12/0	13/0	12/0	
Daikiel Shorts, Jr., WR	37/23	12/11	13/4	12/9	
Wendell Smallwood, Jr., RB	37/21	12/11	13/9	12/1	
Josh Lambert, r-Jr., K	36/0	12/0	13/0	11/0	
Marquis Lucas, r-Sr., OL	36/29	12/12	13/13	10/4	1/0
Tyler Orlosky, r-Jr., OL	36/28	12/12	13/13	11/3	
Justin Arndt, r-Jr., LB	34/0	12/0	13/0	9/0	
Noble Nwachukwu, r-Jr., DL	34/25	12/12	13/13	9/0	
Daryl Worley, Jr., CB	34/27	12/11	11/11	11/5	
Adam Pankey, r-Jr., OL	32/24	11/11	13/13	8/0	
Jeremy Tyler, Jr., S	32/1	11/0	13/0	8/1	
Sean Walters, r-Jr., LB	29/0	11/0	6/0	12/0	
Nana Kyeremeh, r-Jr., CB	29/1	12/0	4/0	0/0	13/1
Devonte Mathis, r-Jr., WR	25/2	9/2	8/0	8/0	
Al-Rasheed Benton, r-So., LB	25/1	12/1	13/0		
Dravon Askew-Henry, So., S	25/25	12/12	13/13		
Edward Muldrow, Sr., LB	24/10	11/2	13/8		
Rushel Shell, r-Jr., RB	24/10	12/2	12/8		
Elijah Wellman, r-So., RB/TE/FB	24/5	12/5	12/0		
Shelton Gibson, r-So., WR	24/12	12/12	12/0		
Darrien Howard, Sr., DL	24/0	12/0	8/0	4/0	
Marvin Gross, r-So., LB	23/0	12/0	0/0	11/0	
Xavier Preston, So., LB	21/0	12/0	9/0		
Tony Matteo, r-Jr., OL	17/2	12/1	5/1		
Skyler Howard, Jr., QB	16/14	12/12	4/2		
Stone Underwood, r-Sr., OL	15/1	11/1	4/0		
Jon Lewis, r-So., DL	14/0	6/0	8/0		
Grant Lingafelter, r-So., OL	14/0	9/0	5/0		
Darren Arndt, r-Sr., DL	14/0	12/0	1/0	1/0	
Marcell Lazard, r-So., OL	14/5	12/5	2/0		
Kyle Bosch, r-So., OL	12/12	12/12			
Jovon Durante, Fr., WR	12/9	12/9			
Gary Jennings, Fr., WR	12/0	12/0			
Khairi Shariff, r-Jr., CB	12/0	12/0			
William Crest, Jr., r-Fr., QB	11/0	10/0	1/0		
Rasul Douglas, Jr., CB	10/0	10/0			
Hodari Christian, r-So., LB	9/0	7/0	2/0		
Larry Jefferson, Jr., DL	8/0	8/0			
Ka'Raun White, r-So., WR	8/1	8/1			
David Sills, Fr., WR	7/1	7/1			
Yodny Cajuste, r-Fr., OL	6/6	6/6			
Mike Molina, r-So., K	5/0	3/0	2/0		
Amanii Brown, r-Fr., OL	5/0	5/0			
Shane Commodore, r-So., S	5/0	5/0			
Jaleel Fields, r-Fr., DL	4/0	4/0			
Donte Thomas-Williams, r-Fr., RB	4/0	4/0			
Nick Meadows, r-So., LS	3/0	2/0	1/0		
Sylvester Townes, r-Jr., OL	3/0	3/0			
Jacky Marcellus, r-So., RB	3/0	3/0			
CJ Maduewesi, r-Fr., DL	2/0	2/0			
Ricky Rogers, r-Fr., WR	1/0	1/0			
*Includes 2011 for Jared Barber (					
^Includes 2011 for Shaq Pettewa	ay (13/0)				

~ ~								
Offense					~			
Position	<b>No.</b> 1	<b>Name</b> Shelton Gibson	<b>Ht.</b> 5-11	<b>Wt.</b> 192	<b>Cl.</b> r-So.	<b>GP</b> 24	<b>GS</b> 12	Hometown Cleveland, Ohio
WR (X)	12	Gary Jennings	6-1	206	Fr.	24 12	0	Stafford, Va.
LT	78	Marguis Lucas	6-4	315	r-Sr.	36	29	Miami, Fla.
	55	Yodny Cajuste	6-5	295	r-Fr.	6	6	Miami, Fla.
LG	57	Adam Pankey	6-5	312	r-Jr.	32	24	Hamilton, Ohio
6	58	Amanii Brown	6-5	292	r-Fr.	5	0	Morgantown, W.Va.
С	65 59	Tyler Orlosky Stone Underwood	6-4 6-4	296 298	r-Jr. r-Sr.	36 15	28 1	Cleveland, Ohio Brookhaven, Miss.
RG	*62	Kvle Bosch	6-4 6-5	298 310	r-So.	18	15	St. Charles, Ill.
no	70	Tony Matteo	6-4	294	r-Jr.	17	2	Clinton, Ohio
RT	77	Marcell Lazard	6-5	306	r-So.	14	5	Bloomfield, N.J.
	56	Grant Lingafelter	6-5	314	r-So.	14	0	Chagrin Falls, Ohio
IR (Y)	6	Daikiel Shorts Jr.	6-1	201	Jr.	37	23	Clayton, N.J
	10	Jordan Thompson	5-7	175	Sr.	48	18	Katy, Texas
WR (Z)	2 15	Ka'Raun White David Sills	6-1 6-3	198 202	r-So. Fr.	8 7	1 1	Macungie, Pa. Wilmington, Del.
	5	Jovon Durante	6-0	165	Fr.	12	9	Hollywood, Fla.
QB	3	Skyler Howard	6-0	206	Jr.	16	14	Fort Worth, Texas
-	16	William Crest Jr.	6-2	212	r-Fr.	11	0	Baltimore, Md.
TE/H	88	Cody Clay	6-4	262	r-Sr.	50	24	Alum Creek, W.Va.
	89	Darren Arndt	6-3	244	r-Sr.	14	0	Martinsburg, W.Va
RB	7 28	Rushel Shell Elijah Wellman	5-10 6-2	224 234	r-Jr. So.	24 24	10 5	Hopewell, Pa.
НВ	28 4	Wendell Smallwood	6-2 5-11	234	50. Jr.	24 37	21	Huntington, W.Va. Wilmington, Del.
ne	23	Jacky Marcellus	5-8	182	r-So.	3	0	Immokalee, Fla.
						-	-	
Defense	)							
Position	No.	Name	Ht.	Wt.	CI.	GP	GS	Hometown
DE	95	Christian Brown	6-2	290	r-Jr.	39	13	Fort Myers, Fla.
	45	Eric Kinsey	6-3	280	Sr.	44	4	Miami, Fla.
NT	93	Kyle Rose	6-4	295	r-Sr.	50	32	Centerville, Ohio
DE	49 97	Darrien Howard Noble Nwachukwu	6-1 6-2	300 271	Jr. r-Jr.	24 34	0 25	Dayton, Ohio Wylie, Texas
DL	31	Isaiah Bruce	6-1	238	r-Sr.	49	20	Jacksonville, Fla.
SAM	35	Nick Kwiatkoski	6-2	238	r-Sr.	47	36	Bethel Park, Pa.
	5	Xavier Preston	6-2	236	So.	21	0	Stuart, Fla.
MIKE	42	Jared Barber	6-0	232	r-Sr.	43	24	Mocksville, N.C.
	17	Al-Rasheed Benton	6-1	235	r-So.	25	1	Newark, N.J.
WILL	30 36	Justin Arndt Shaq Petteway	5-11 6-0	210 232	r-Jr. r-Sr.	34 50	0 11	Martinsburg, W.Va. Steubenville, Ohio
WILL	20	Edward Muldrow III	6-3	210	Sr.	24	10	Snellville, Ga.
	27	Sean Walters	6-2	226	r-Jr.	29	0	Hollywood, Fla.
СВ	7	Daryl Worley	6-1	202	Jr.	34	27	Philadelphia, Pa.
	3	Rick Rumph III	5-11	185	Sr.	42	2	Daytona Beach, Fla.
FS	6	Dravon Askew-Henry	5-11	202	So.	25	25	Aliquippa, Pa.
SPUR	10 9	Khairi Sharif KJ Dillon	5-8 6-1	182 209	r-Jr. Sr.	12 47	0 28	Houston, Texas Apopka, Fla.
SPUR	9 18	Marvin Gross	6-2	209	r-So.	23	28	Baltimore, Md.
BS	22	Jarrod Harper	6-1	211	r-Jr.	37	8	Frostburg, Md.
	24	Jeremy Tyler	5-11	206	Jr.	32	1	Lithonia, Ga.
CB	16	Terrell Chestnut	5-11	193	r-Sr.	39	26	Pottstown, Pa.
	14	Nana Kyeremeh	5-11	192	r-Jr.	29	1	Worthington, Ohio
Special <sup>*</sup>	Team	าร						
Position	No.	Name	Ht.	Wt.	CI.	GP	GS	Hometown
К	86	Josh Lambert	5-11	212	r-Jr.	36	0	Garland, Texas
Р	48	Mike Molina Nick O'Toole	5-8 6-3	176	r-So.	5	0	Hurricane, W.Va. Corona, Calif.
r	91 15	Billy Kinney	6-3 6-4	216 206	Sr. r-Fr.	37 0	0 0	Morgantown, W.Va.
LS	87	John DePalma	6-6	252	Sr.	49	õ	Cumming, Ga.
-	46	Nick Meadows	5-11	232	r-So.	3	Ő	Princeton, W.Va.
Н	91	Nick O'Toole	6-3	216	Sr.	36	0	Corona, Calif.
	15	Billy Kinney	6-4	206	r-Fr.	0	0	Morgantown, W.Va.
KO	91	Nick O'Toole	6-3	216	Sr.	37	0	Corona, Calif.
PR	48 9	Mike Molina KJ Dillon	5-8 6-1	176 209	r-So. Sr.	5 47	0 0	Hurricane, W.Va. Apopka, Fla.
EIV	9 12	Gary Jennings	6-1 6-1	209	Sr. Fr.	47 12	0	Stafford, Va.
KR	5	Jovon Durante	6-0	165	Fr.	12	0	Hollywood, Fla.
	12	Gary Jennings	6-1	206	Fr.	12	Ő	Stafford, Va.

\* - Bosch's Games Played/Started include Michigan numbers (6/3)



# 2015 Offense Game-By-Game Starters

Game	WR (X)	TE/IR (H)	IR (Y)	WR (Z)	LT	LG	С	RG	RT	HB	RB	QB	
Georgia Southern	Durante		Shorts	Gibson	Cajuste	Pankey	Orlosky	Bosch	Lucas	Smallwood	Shell	Howard	
Liberty	Durante	Thompson	Shorts	Gibson	Cajuste	Pankey	Orlosky	Bosch	Lucas	Smallwood		Howard	
Maryland	Mathis	Clay	Shorts	Gibson	Cajuste	Pankey	Orlosky	Bosch	Lucas	Smallwood		Howard	
Oklahoma	Durante	Thompson		Gibson	Cajuste	Pankey	Orlosky	Bosch	Lucas	Smallwood	Wellman	Howard	
Oklahoma State	Durante	Clay		Gibson	Cajuste	Pankey	Orlosky	Bosch	Lucas	Shell	Wellman	Howard	
Baylor	Durante		Shorts	Gibson	Cajuste	Pankey	Orlosky	Bosch	Lucas	Smallwood		Howard	
TCU	Durante	Thompson	Shorts	Gibson	Pankey	Matteo	Orlosky	Bosch	Lucas	Smallwood		Howard	
Texas Tech	Durante	Thompson	Shorts	Gibson	Lucas	Pankey	Orlosky	Bosch	Lazard	Smallwood		Howard	
Texas	White		Shorts	Gibson	Lucas	Pankey	Orlosky	Bosch	Lazard	Smallwood	Wellman	Howard	
Kansas	Durante		Shorts	Gibson	Lucas	Pankey	Orlosky	Bosch	Lazard	Smallwood	Wellman	Howard	
lowa State	Sills		Shorts	Gibson	Lucas	Underwood	Orlosky	Bosch	Lazard	Smallwood	Wellman	Howard	
Kansas State	Durante	Thompson	Shorts	Gibson	Lucas	Pankey	Orlosky	Bosch	Lazard	Smallwood		Howard	

# 2015 Defense Game-By-Game Starters

Game	DE	NT	DE	Sam	Mike	Will	Spur	CB	FS	BS	CB	
Georgia Southern	Brown	Rose	Nwachukwu	Kwiatksoki	Barber	Petteway	Dillon	Worley	Askew-Henry	Joseph	Chestnut	
Liberty	Brown	Rose	Nwachukwu	Kwiatkoski	Benton	Petteway	Dillon	Worley	Askew-Henry	Joseph	Chestnut	
Maryland	Brown	Rose	Nwachukwu	Kwiatkoski	Barber	Petteway	Dillon	Worley	Askew-Henry	Joseph	Chestnut	
Oklahoma	Brown	Rose	Nwachukwu	Kwiatkoski	Barber	Petteway	Dillon	Worley	Askew-Henry	Joseph	Chestnut	
Oklahoma State	Brown	Rose	Nwachukwu	Kwiatkoski	Barber	Petteway	Dillon	Worley	Askew-Henry	Harper	Chestnut	
Baylor	Brown	Rose	Nwachukwu	Kwiatkoski	Barber	Petteway	Dillon	Worley	Askew-Henry	Harper	Chestnut	
TCU	Brown	Rose	Nwachukwu	Kwiatkoski	Barber	Muldrow	Dillon	Worley	Askew-Henry	Harper	Chestnut	
Texas Tech	Brown	Rose	Nwachukwu	Kwiatkoski	Barber	Muldrow	Dillon	Worley	Askew-Henry	Harper	Rumph	
Texas	Brown	Rose	Nwachukwu	Kwiatkoski	Barber	Petteway	Dillon	Worley	Askew-Henry	Harper	Chestnut	
Kansas	Brown	Rose	Nwachukwu	Kwiatkoski	Barber	Petteway	Dillon	Worley	Askew-Henry	Harper	Chestnut	
lowa State	Brown	Rose	Nwachukwu	Kwiatkoski	Barber	Petteway	Dillon	Rumph	Askew-Henry	Harper	Chestnut	
Kansas State	Brown	Rose	Nwachukwu	Kwaitksoki	Barber	Petteway	Dillon	Worley	Askew-Henry	Harper	Chestnut	



# Record Under Holgorsen

overall	
playing at home	. 21-12
playing on the road playing at a neutral site	. 12-12 2-4
vs. ranked opponents	
in bowl games	1-2
in overtime	1-4
more than 7 days to preparein August	
in September	
in October	
in November	
in December	
in Januaryoutrushing opponent	
when rushing for 200 yards	2 <i>5                                </i>
when rushing for 300 yards	5-1
outrushed by opponent	. 12-21
outpassing opponent	
when passing for 300 yards when passing for 400 yards	
when passing for 500 yards	
when passing for 600 yards	1-0
outpassed by opponent	
when allowing 200 yards passing when allowing 250 yards passing	
when allowing 300+ yards passing	
more total offense than opponent	. 29-10
when having 400+ total offense	. 28-15
when having 500+ total offense	
when having 600+ total offense when having 700+ total offense	
when having 800+ total offense	
same total offense as opponent	1-0
less total offense than opponent	
when allowing 400+ total offense	
when allowing 500+ total offense committing fewer turnovers	
committing more turnovers	
turnovers are even	9-3
0-30:00 of time of possession	. 19-20
30:01-plus of time of possessionscoring first	
opponent scores first	
leading after the 1st quarter	
trailing after the 1st quarter	. 10-19
tied after the 1st quarter	
leading at halftime trailing at halftime	
tied at halftime	
leading after the 3rd quarter	27-5
trailing after the 3rd quarter	
tied after the 3rd quarter	
scoring 0-10 pointsscoring 11-20 points	
scoring 21-30 points	
scoring 31-40 points	. 31-10
scoring 41-plus points	17-3
opponent scores 0-10 points	
opponent scores 11-20 points opponent scores 21-30 points	
opponent scores 31-40 points	
opponent scores 41-plus points	2-13
individual 100-yard rusher	
opponent 100-yard rusher	
opponent less than 100-yards rushingindividual 1 100-yard receiver	
individual 2 100-yard receivers	9-2
individual 3 100-yard receivers	2-0
opponent 100-yard receiver	
individual 300-yard passerindividual 400-yard passer	

# West Virginia Head Coach Dana Holgorsen - Fifth Year



# Coachina Hiahlights

- <u>West Virginia</u> ▶ Has six wins over Top 25 opponents in his five-year tenure at WVU
- Had 12 players earn All-America honors
- Had 12 players drafted in four years at WVU, including seven taken in the top three rounds
- > Three first NFL round draft picks in the past four years, one of only 11 schools to accomplish that feat
  - Big 12 Conference's only school to have at least one first round draft pick each year in three of four years
- Four wide receivers drafted since 2012, most of any school in the country during that time
- Since becoming offensive coordinator at Texas Tech in 2005, his offenses have averaged an outstanding 37.4 points per game over that 11-year period
- His passing offenses and total offensive output have ranked in the Top 10 nationally all but two years during the 11-year span
- His former pupils have earned 10 national awards and also have 10 earn finalist honors
- Had eight quarterbacks pass for 4,000 or more yards and throw for 30 or more touchdowns in a season
- + Had 14 receivers finish with 1,000 or more yards in a season, including 10 of them finish with 90 or more receptions and 12 finish with double figure TD receptions in a season

#### <u>2015</u>

- > Fifth year as the head coach at West Virginia University; leading the Mountaineers into their fourth year of membership in the Big 12 Conference
- > Finished the regular season with a 7-5 overall record and a 4-5 mark in the Big 12 Conference, tying for No. 5 > Holgorsen's 35 wins puts him in sixth place on the all-time WVU coaching win list; needs eight more to move
- past Bobby Bowden into fifth place Led the Mountaineers to an appearance in the Motel 6 Cactus Bowl, Holgorsen's fourth bowl appearance in five years
- ▶ WVU had six players named to the coaches' All-Big 12 teams, including three on the first team
- > Led Mountaineers to a Top 25 national ranking for the fourth year, reaching as high as No. 21 in the Coaches' Poll
- > Wendell Smallwood becomes Holgorsen's second WVU running back and fourth overall to hit the 1,000-yard rushing pleateau (1,447)
- > WVU is ranked No. 11 nationally in turnover margin, No. 16 in rushing offense, No. 21 in first down offense, No. 28 in total offense, No. 35 in passing yards per completion and No. 41 in scoring offense

- Finished with a 7-6 overall record and a 5-4 record in Big 12 play, tying for fourth place, WVU's highest league finish in the Big 12
- Led the Mountaineers to a Liberty Bowl berth, his third bowl appearance in four seasons at WVU
   Four Mountaineers earned 28 All-America honors.
- > WVU had four players named to the coaches' All-Big 12 teams and five players selected to the Associated Press team
- Kevin White was a finalist for the Fred Biletnikoff Award and a semifinalist for the Maxwell Award. > White was No. 6 nationally in receptions per game, receiving yards, No. 8 in receiving yards per game and No. 19 in receiving touchdowns.
- > White was the third Mountaineer to finish with more than 100 receptions in a season and the eighth to have 1,000 or more receiving yards.
- ▶ White's 109 receptions were third most in the nation and his 1,447 yards were sixth most
- Three receivers have had seven straight 100-yard receiving performances since 2000, Michael Crabtree, Justin Blackmon and Kevin White, all three coached by Holgorsen.
- Kickoff returner Mario Alford was No. 8 nationally in kickoff return yards per game.
   Josh Lambert was a finalist for the Lou Groza Award, college football's top kicker

- Lambert finished No. 1 nationally in field goals per game and No. 8 in scoring
   Lambert set the NCAA record for most field goals made of 40 yards or more in a season (16) and tied the mark for games with the most multiple field goals (10). • Lambert's 30 field goals made in the season tied the school record for most made in a season and was the most
- made in the nation.
- Clint Trickett was a semifinalist for the Davey O'Brien Award
- Trickett was No. 6 in the nation in completions per game, No. 10 in passing yards per game, No. 11 in completion percentage, No. 21 in total offense, No. 22 in passing yards, No. 33 in passing efficiency and No. 54 in passing touchdowns.



# West Virginia Head Coach Dana Holgorsen - Fifth Year

<u>Year</u>	School	Position	Record
2015	West Virginia	Head Coach	7-5
<u>2014</u>	West Virginia	Head Coach	7-6
		Liberty Bowl	
2013	West Virginia	Head Coach	4-8
2012	West Virginia	Head Coach	7-6
	_	Pinstripe Bowl	
2011	West Virginia	Head Coach	10-3
	-	Big East Champions	
		Orange Bowl Champions	
2010	Oklahoma State	Offensive Coordinator/Quarterbacks	11-2
		Alamo Bowl Champions	
2009	Houston	Offensive Coordinator/Quarterbacks	10-4
		Armed Forces Bowl	
2008	Houston	Offensive Coordinator/Quarterbacks	8-5
		Armed Forces Bowl Champions	
2007	Texas Tech	Co-Offensive Coordinator/Inside Receivers	9-4
		Gator Bowl Champions	
2006	Texas Tech	Co-Offensive Coordinator/Inside Receivers	8-5
		Insight.com Bowl Champions	
2005	Texas Tech	Co-Offensive Coordinator/Inside Receivers	9-3
		Cotton Bowl	
2004	Texas Tech	Inside Receivers	8-4
		Holiday Bowl Champions	
2003	Texas Tech	Inside Receivers	8-5
		Houston Bowl Champions	
2002	Texas Tech	Inside Receivers '	9-5
		Tangerine Bowl Champions	
2001	Texas Tech	Inside Receivers	7-5
		Alamo Bowl	
2000	Texas Tech	Inside Receivers	7-6
		Galleryfurniture.com Bowl	
1999	Wingate	Quarterbacks/Wide Receivers	3-8
1998	Mississippi College	Quarterbacks/Wide Receivers /Special Teams	4-6
1997	Mississippi College	Quarterbacks/Wide Receivers /Special Teams	8-2
		American Southwest Conference Champions	
1996	Mississippi College	Quarterbacks/Wide Receivers /Special Teams	4-8
1995	Valdosta State	Quarterbacks/Wide Receivers /Special Teams	6-5
1994	Valdosta State	Quarterbacks/Wide Receivers /Special Teams	11-2
		NCAA II National Quarterfinalist	
1993	Valdosta State	Quarterbacks/Wide Receivers /Special Teams	8-3
		5-28 Overall - 35-28 (Fifth Season)	

Trickett was the third Mountaineer to finish with more than 3,000 yards passing in a season

Austin was the recipient of the Jet Award, the nation's top returner

Shaq Riddick was named the Big 12 Conference Defensive Newcomer of the Year

Defeated No. 4 Baylor for his sixth win over a Top 25 and first over a Top 10 team

▶ WVU was ranked in the Top 25 for three weeks, including as high as No. 20

#### 2013

Defeated No. 11 Oklahoma State for his fifth win over a Top 25 team at WVU

> Had six players earn All-Big 12 Conference honors, including Charles Sims who was a first-team selection Sims also was named the Big 12 Conference Newcomer of the Year

Sims and Will Clarke were drafted in the third round of the NFL Draft, giving him six players drafted in the Top three rounds

#### 2012

- Served as West Virginia's Campaign Chair for United Way, raising more than \$330,000, exceeding the goal
- Led football program into its first year of competition in the Big 12 Conference
- Guided West Virginia to a 7-6 overall record in 2012 and an appearance in the New Era Pinstripe Bowl

Earned national rankings in 10-of-16 weeks during the 2012 season in both the AP and USA Today Coaches' Polls, reaching as high as No. 4 in USA Today Coaches' Poll and No. 5 in the AP Poll Five Mountaineer players earned 25 All-America honors

- > Three Mountaineer players were drafted in the Top 3 rounds of the NFL Draft, including the No. 8 selection Tavon Austin
- Holgorsen has had a first-round NFL draft choice for two straight years, the only WVU coach to accomplish that
- Tavon Austin and Stedman Bailey were one of four sets of 1,000-yard receivers nationally
- > WVU was one of only two schools nationally to have a 4,000-yard passer and a pair of 1,000-yard receivers
- WVU was ranked No. 9 nationally in scoring offense and No. 10 in passing offense and total offense.
- Geno Smith led the nation in passing touchdowns (42)
- > Smith was one of only two quarterbacks to throw for more than 4,000 yards for two straight years
- Smith was one of five quarterbacks nationally to throw for 30 or more touchdowns in two straight years
- > Bailey led the nation in receiving touchdowns (25) and finished with the second highest amount in a season
- Austin was the only player nationally to finish with 100 or more receptions for two straight years
- Austin was the only player nationally to finish with more than 2,000 all-purpose yards for two straight years

Since 2005, Dana Holgorsen has been the mastermind behind some of the nation's most prolific offenses. Starting as the offensive coordinator at Texas Tech, then Houston and Oklahoma State, and now as the head coach at West Virginia, his offensive units are known for their ability to move the ball, pile up yardage and score a plethora of points.

points.		
4,000-Yard Passers		
Graham Harrell/Texas Tech	2007	5,706
Case Keenum/Houston	2009	5,671
Case Keenum/Houston	2008	5,020
Graham Harrell/Texas Tech Geno Smith/West Virginia	2006 2011	4,555 4,385
Brandon Weeden/Oklahoma State	2011	4,277
Cody Hodges/Texas Tech	2005	4,238
Geno Smith/West Virginia	2012	4,205
30+ Passing Touchdowns	2007	40
Graham Harrell/Texas Tech Case Keenum/Houston	2007 2009	48 44
Case Keenum/Houston	2009	44
Geno Smith/West Virginia	2012	42
Graham Harrell/Texas Tech	2006	38
Brandon Weeden/Oklahoma State	2010	34
Geno Smith/West Virginia	2011	31
Cody Hodges/Texas Tech	2005	31
1,000-Yard Rushers		
Kendall Hunter/Oklahoma State	2010	1,548
Wendell Smallwood/West Virginia	2015	1,447
Bryce Beall/Houston	2008	1,247
Charles Sims/West Virginia	2013	1,095
1,000-Yard Receivers		
Michael Crabtree/Texas Tech	2007	1,962
Justin Blackmon/Oklahoma State	2010	1,782
Stedman Bailey/West Virginia	2012	1,622
Kevin White, West Virginia Joe Filani/Texas Tech	2014 2006	1,447
Tavon Austin/West Virginia	2006	1,300 1,289
Stedman Bailey/West Virginia	2011	1,279
Danny Amendola/Texas Tech	2007	1,245
James Cleveland/Houston	2009	1,214
Tavon Austin/West Virginia	2011	1,186
Joe Filani/Texas Tech Tyrone Carrier/Houston	2005 2009	1,048 1,029
Tyrone Carrier/Houston	2009	1,025
Patrick Edwards/Houston	2009	1,021
90+ Receptions	2007	124
Michael Crabtree/Texas Tech Tavon Austin, West Virginia	2007 2012	134 114
Stedman Bailey/West Virginia	2012	114
Justin Blackmon/Oklahoma State	2010	111
Kevin White/West Virginia	2014	109
Danny Amendola/Texas Tech	2007	109
James Cleveland/Houston Tavon Austin/West Virginia	2009 2011	104 101
Tyrone Carrier/Houston	2009	91
Joe Filani/Texas Tech	2005	91
Double-Digit Receiving Touchdowns	2012	25
Stedman Bailey/West Virginia Michael Crabtree/Texas Tech	2012 2007	25 22
Justin Blackmon/Oklahoma State	2007	22
James Cleveland/Houston	2009	14
Joe Filani/Texas Tech	2006	13
Tavon Austin/West Virginia	2012	12
Stedman Bailey/West Virginia	2011	12
Mario Alford/West Virginia Mark Hafner/Houston	2014 2009	11 11
Robert Johnson/Texas Tech	2009	11
Kevin White/West Virginia	2014	10
Jarrett Hicks/Texas Tech	2005	10
Double Digit Bucking Touch do		
Double-Digit Rushing Touchdowns Taureen Henderson/Texas Tech	2005	17
Kendall Hunter/Oklahoma State	2005	16
Bryce Beall/Houston	2008	13
Shawne Alston/West Virginia	2011	12
Charles Sims/West Virginia	2013	11
Shannon Woods/Texas Tech	2006	10
1,800-Yard All-Purpose Yards		
Tavon Austin/West Virginia	2012	2,910
Tavon Austin/West Virginia	2011	2,574
Tyrone Carrier/Houston	2009	2,213
Michael Crabtree/Texas Tech Justin Blackmon/Oklahoma State	2007 2010	1,978 1,866
Tyrone Carrier/Houston	2010	1,800
Shannon Woods/Texas Tech	2006	1,808



#### **Offensive Output Under Holgorsen** (Continued)

# **Team Rankings**

2015 (West Virginia) Turnover Margin - No. 11 Rushing Offense - No. 16 First Down Offense - No. 21 Total Offense - No. 28 Passing Yards Per Completion - No. 35 Scoring Offense - No. 41

2014 (West Virginia) Passing Offense - No. 9 First Down Offense - No. 11 Total Offense - No. 12 Completion Percentage - No. 23

#### 2012 (West Virginia)

Passing Efficiency – No. 5 Scoring Offense - No. 9 Passing Offense - No. 10 Total Offense – No. 10 First Down Offense - No. 14

# 2011 (West Virginia)

Passing Offense - No. 6 Red Zone Offense – No. 11 Scoring Offense - No. 13 Total Offense – No. 15 Passing Efficiency - No. 19 First Down Offense - No. 27

#### 2010 (Oklahoma State)

Red Zone Offense - No. 1 Passing Offense – No. 2 Total Offense – No. 3 Scoring Offense – No. 3 First Down Offense - No. 4 Tackles for Loss Allowed - No. 6 Sacks Allowed - No. 7 Passing Efficiency - No. 12

## 2009 (Houston)

Passing Offense - No. 1 Total Offense – No. 1 Scoring Offense - No. 1 First Down Offense - No. 1 Tackles for Loss Allowed - No. 2 Third Down Efficiency - No. 3 Passing Efficiency – No. 7 Sacks Allowed – No. 24 Red Zone Offense - No. 28

#### 2008 (Houston)

Passing Offense – No. 2 Total Offense – No. 2 First Down Offense - No. 4 Passing Efficiency - No. 8 Scoring Offense – No. 10 Third Down Efficiency – No. 11

#### 2007 (Texas Tech)

Passing Offense - No. 1 Total Offense – No. 2 Passing Efficiency – No. 5 Scoring Offense – No. 7 Tackles for Loss Allowed – No. 12 Third Down Efficiency – No. 13 Sacks Allowed – No. 22

#### 2006 (Texas Tech)

Passing Offense – No. 3 Tackles for Loss Allowed – No. 3 Total Offense – No. 6 Scoring Offense - No. 13 Passing Efficiency – No. 23 Sacks Allowed – No. 24

# 2005 (Texas Tech)

Passing Offense - No. 1 Scoring Offense - No. 4 Total Offense – No. 6 Passing Efficiency – No. 14

# West Virginia Head Coach Dana Holgorsen - Fifth Year

- Austin was the only player in NCAA history to finish his career with more than 3,000 receiving yards and more than 1,000 yards rushing Austin was named the Big 12 Conference co-Special Teams Player of the Year
- Bailey was a finalist for the Fred Biletnikoff Award
- Smith was a finalist for the Johnny Unitas Golden Arm and Manning Awards

#### <u>2011</u>

- Named FWAA First-Year Head Coach of the Year
- Posted a 10-3 mark in his first season as head coach, only WVU coach to win 10 games in his first year
   Led West Virginia to Big East Championship and BCS win, first WVU coach to accomplish that feat
- Led West Virginia to Big East Championship and BCS win, first WVU coach to accomplish that feat
  Earned national rankings in 13-of-16 weeks of 2011 season in both the AP and USA Today Coaches Polls, reaching as high as No. 11 in the AP Poll and tied for No. 14 in the USA Today Coaches Poll
  Tied for fourth in wins among first-year head coaches nationally
  One of seven coaches to take his program to a BCS Bowl in his first year as a head coach, and only one of three (Larry Coker, 2001; Chris Peterson, 2007) to win the bowl game.
  Fourth WVU coach to make a bowl appearance and win in his first season (Bill Stewart, Dudley DeGroot, Martial Clara)
- Marshall Glenn)
- Three Mountaineer players earned seven All-America honors
- Three Mountaineer players earlied seven air-anerica nonors
   Three Mountaineer players drafted in the NFL Draft, including the No. 15 pick, Bruce Irvin
   WVU led the BIG EAST with 10 all-conference honorees and the Special Teams Player of the Year, Austin
- WVU finished No. 6 nationally in passing offense, No. 13 in scoring offense and No. 15 in total offense.
   The Mountaineer offense ranked No. 67 in total offense in 2010, the year before Holgorsen arrived, and he took
- it to No. 15 in 2011
- In 2011, Austin and Bailey were the fourth pair of 1,000-yard receivers nationally (Houston, USC, SMU).
   WVU was one of two schools nationally to have a 4,000-yard passer and two 1,000-yard receivers (Houston).
   Quarterback Geno Smith finished No. 5 nationally in passing yards per game, No. 8 in completions per game
- and total offense and No. 17 in passing efficiency. > Austin finished No. 1 nationally in all-purpose yardage (198.0), No. 6 in punt returns, No. 8 in receptions per
- game, No. 20 in kickoff returns and No. 23 in receiving yards per game.
- Bailey finished No. 13 nationally in receiving yards per game.

#### **Oklahoma State**

- In 2010, was named a finalist for the Frank Broyles Award, signifying the top assistant coach in college football and named the rivals.com national offensive coordinator of the year
   In 2010, the Cowboys led the nation in total offense during the regular season and finished No. 2 in passing

- In 2010, the Cowboys led the nation in total offense during the regular season and finished No. 2 in passing offense and No. 3 in total and scoring offense.
  OSU averaged 520.23 yards per game in total offense, including 345.9 passing yards and 44.23 points per game.
  The Cowboy offense ranked No. 61 nationally in total offense in 2009, the year before Holgorsen arrived, and he took it to the No. 1 spot in 2010.
  Quarterback Brandon Weeden became the first OSU passer to earn first team all-Big 12 honors. He was a finalist for the Manning Award, given to the top quarterback in the nation.
  Receiver Justin Blackmon was named the recipient of the 2010 Biletnikoff Award, given to the nation's top running back.
- running back.
- Weeden, Hunter and Blackmon became only the second trio in NCAA history to pass for at least 3,000 yards, run for more than 1,500 yards and finish with more than 1,500 yards receiving in the same season.

#### Houston

- ▶ In 2009, UH led the nation in total offense with 563 yards per game, scoring offense with 42.2 points per game, and passing offense with 433.7 yards per game.
- In 2008, his first year at Houston, the Cougars ranked second in
- the nation in passing offense (401.6) and total offense (562.77). UH scored 40.62 points per game to rank 10th nationally.
- Houston quarterback Case Keenum led the nation in total offense in 2008 and 2009, with 403.15 yards of total offense per game as a sophomore and 416.36 yards of offense as a junior.
- > Keenum ranked among the nation's top-10 passing efficiency leaders each of his two seasons under Holgorsen's watch.

#### Texas Tech

- During his tenure as offensive coordinator, the Red Raiders increased their offensive numbers from 324.8 yards
- Proving instead of the ratio of the ratio in the real ratio of the real ratio of the ra
- receptions per game and receiving yards per game. Crabtree won the Biletnikoff Award as America's top receiver in 2007
- In 2006, the Red Raiders ranked third nationally in passing offense and sixth in total offense. Harrell was third nationally in total offense with 344.38 yards per game.
- In 2005, Texas Tech led the nation in passing offense with 388.83 yards per game, was fourth in scoring offense at 39.42 points per game and was sixth in total offense with 495.83 yards per contest.
- > Quarterback Cody Hodges ranked second in the country with 369.08 yards per game.

#### Wingate

Coached Lucas Greene who led the team in scoring that season and went on to play in the NFL

#### Mississippi College

Mississippi College won the American Southwest Conference in its first season in the league and averaged 432.0 yards per game in 1997.

- <u>Valdosta State</u> Helped develop quarterback Chris Hatcher, who set an NCAA record, completing 74.7 percent of his passes on the Division II level in 1994. • Hatcher's 10,588 passing yards ranked third on the NCAA career list at the time.
- Hatcher currently ranks second in the NCAA record books in career touchdown passes (116) and third in single-season touchdown passes (50 in 1994) and was the NCAA passing champion in 1994.



# Top Game Performances ...

West 1 100-Yau Date 12/5 11/21 11/21 11/21 11/14 11/7 10/29 10/10 10/3 9/26	Virginia rd Rushers Opponent Kansas St. Kansas Kansas Kansas Texas Texas Texas Tech Texas Tech TCU Oklahoma S Oklahoma Maryland	Player W. Smallwood S. Howard W. Smallwood R. Shell W. Smallwood R. Shell W. Smallwood t. W. Smallwood W. Smallwood W. Smallwood W. Smallwood	<b>Att.</b> 25 9 18 14 24 24 24 29 19 22 22	Yards 141 129 115 108 165 163 111 113 147 111 147	Avg. 5.6 14.3 6.4 7.7 6.9 7.4 5.7 7.7 5.0 6.7	<b>TD</b> 1 1 2 2 0 1 2 0 1 0 1	Long 14 42 24 26 27 28 43 14 29 21 25
<b>100-Yau</b> <b>Date</b> 11/28 9/26 9/5 9/5	rd Receiver Opponent Iowa State Maryland GSU GSU	<b>S</b> <b>Player</b> Shelton Gibson Shelton Gibson Shelton Gibson Jovon Durante	<b>Rec.</b> 6 3 3	<b>Yards</b> 148 118 130 121	<b>Avg.</b> 24.7 19.7 43.3 40.3	<b>TD</b> 1 2 1 1	Long 60 41 57 57
<b>300-Ya</b> ı Date 9/5	r <b>d Passer Opponent</b> GSU	<b>Player</b> Skyler Howard	<b>Comp.</b> 16	<b>Att.</b> 25	<b>Yards</b> 359	<b>TD</b> 2	<b>Long</b> 57
	<b>ckles</b> Opponent Oklahoma	<b>Player</b> N. Kwiatkoski	Solo 2	Assist 9	Total 11	<b>TF</b> 1/	

# Opponent

100-1	ard Rusners	
Date	Opponent	

300-Yard Passer

DateOpponent11/14Texas11/7Texas Tech10/17Baylor9/26Maryland	Player	<b>Att.</b>	<b>Yards</b>	Avg.	<b>TD</b>	Long
	D. Foreman	18	147	8.2	1	65
	D. Washington	21	102	4.9	0	16
	Seth Russell	14	160	11.4	1	46
	Brandon Ross	15	130	8.7	0	55
Date Opponent	Player	Rec.	Yards	Avg.	TD	Long
12/5 Kansas St.	D. Burton	5	135	27.0	1	77
10/29 TCU	J. Doctson	11	183	16.6	2	45
10/17 Baylor	C. Coleman	10	199	19.9	3	50
10/3 Oklahoma	D. Westbrook	5	107	21.4	0	42

Date	Opponent	Player	Comp.	Att.	Yards	TD	Long
10/17	Baylor	S. Russell	20	33	380	5	52
10/3	Oklahoma	B. Mayfield	14	25	320	З	71

10+ Ta	10+ Tackles													
Date	Opponent	Player	Solo	Assist	Total	TFL	Sacks							
12/5	Kansas St.	C. Moore	16	1	17	4/18	2/14							
11/21	Kansas	Joe Dineen	16	0	16	1/1	Ο							
11/14	Texas	Mali Jefferson	6	5	11	0	Ο							
11/7	Texas Tech	Micah Avery	10	4	14	1/2	Ο							
11/7	Texas Tech	D'Vonta Hinton	6	6	12	1/2	0							
11/7	Texas Tech	Jah. Johnson	8	З	11	0	0							
11/7	Texas Tech	Keenon Ward	6	4	10	1/2	0							
10/29	TCU	Ty Summers	4	6	10	0	0							
10/10	Oklahoma St.	Tre Flowers	10	З	13	0.5/3	0							
10/10	Oklahoma St.	Jordan Burton	7	4	11	0.5/4	0							
10/10	Oklahoma St.	Chad Whitener	6	5	11	0	0							
10/10	Oklahoma St.	Jordan Sterns	7	З	10	0	0							
10/3	Oklahoma	E. Striker	8	4	12	3/18	2/17							
9/26	Maryland	Jermaine Carter	10	4	14	3/8	0							
9/26	Maryland	Jalen Brooks	9	1	10	1/2	0							
9/26	Maryland	A.J. Hendy	7	3	10	0	0							

# **Special Teams Tackles**

Player	Total	UA/A	ко	Р	GSU	LU	MD	ОК	OSU	BU	TCU	TT	тх	KS	ISU	KState
Sean Walters	9	7/2	8	1	0/0	2/0	1/0	1/0	0	1/1	0	2/0	0	1/0	0	0
Marvin Gross	9	6/3	9	0	3/0	1/0	Ō	Ō	0	1/0	0	Ō	1/0	Ō	0/1	1/1
Nana Kyeremeh	8	5/3	4	4	0	0	0	0	0	1/0	1/0	0	1/1	2/1	0	0/1
Justin Arndt	7	3/4	З	4	0/0	0/0	1/0	1/0	0/1	0	0	0	0	1/0	0/2	0/1
Ed Muldrow	7	7/0	7	0	0	0	0	0	0	0	0	1/0	1/0	3/0	1/0	1/0
Shelton Gibson	5	4/1	5	0	0	0	0	0	0	0	1/0	0	1/0	0	0/1	1/1
Rasul Douglas	З	1/2	2	1	0	0	0	0	0/1	0/1	0	0	0	1/0	0	0
Khairi Shariff	З	3/0	З	0	0	0	0	0	0	0	0	1/0	1/0	0	1/0	0
Al-Rasheed Benton	2	1/1	2	0	0/0	0/0	0/1	0	1/0	0	0	0	0	0	0	0
Hodari Christian	2	2/0	1	1	0/0	2/0	0	0	0	0	0	0	0	0	0	0
Rick Rumph	2	2/0	1	1	0/0	0/0	1/0	1/0	0	0	0	0	0	0	0	0
Dravon Askew-Henry	2	2/0	2	0	0/0	1/0	0	0	0	0	0	0	0	1/0	0	0
Jarrod Harper	1	1/0	1	0	1/0	0	0	0	0	0	0	0	0	0	0	0
Karl Joseph	1	0/1	1	0	0/0	0/0	0/1	0	0	0	0	0	0	0	0	0
Mike Molina	1	1/0	1	0	0/0	0/0	0/0	1/0	0	0	0	0	0	0	0	0
Nick O'Toole	1	1/0	1	0	0	0	0	0	0	0	0	1/0	0	0	0	0
Xavier Preston	1	1/0	0	1	0	0	0	0	0	0	0	0	0	0	1/0	0
Jeremy Tyler	1	1/0	1	0	1/0	0	0	0	0	0	0	0	0	0	0	0

**Bv** The Mountaineers ... 30 Rushing Attempts: 31 by Andrew Buie at Texas/Oct. 6, 2012 40 Rushing Attempts: 40 by Quincy Wilson vs. Rutgers/Oct. 11, 2003 100 Rushing Yards: 141 by Wendell Smallwood at Kansas State/Dec. 5, 2015 200 Rushing Yards: 344 by Tavon Austin vs. Oklahoma/Nov. 17, 2012 300 Rushing Yards: 344 by Tavon Austin vs. Oklahoma/Nov. 17, 2012 75-Yard Run (no touchdown): 79 by Noel Devine at Louisville/Nov. 22, 2008 75-Yard Touchdown Run: 76 by Charles Sims vs. Iowa State/Nov. 30, 2013 50-Yard Run (no touchdown): 52 by Wendell Smallwood at Baylor/Oct. 17, 2015 50-Yard Touchdown Run: 50 by Skyler Howard at Oklahoma/Oct. 3, 2015 2 Rushing Touchdowns: 2 by Wendell Smallwood and Rushel Shell at Kansas /Nov. 21, 2015 2 Rushing Touchdowns in Back-to-Back Games: 2 by Andrew Buie at Texas/ Oct. 6, 2012 and vs. Baylor/Sept. 29, 2012 3 Rushing Touchdowns: 3 by Charles Sims vs. Texas/Nov. 9, 2013 Double 100-Yard Rushers: 163 by Wendell Smallwood and 111 by Rushel Shell vs. Texas Tech/Nov. 7, 2015 Three 100-Yard Rushers: 129 by Skyler Howard, 115 by Wendell Smallwood and 108 by Rushel Shell at Kansas/Nov. 21, 2015 Double 200-Yard Rushers: by Pat White (220) and Steve Slaton (215) at Pitt/ Nov. 16, 2006 Two 100-Yard Rushers and Two 100-Yard Receivers: 123 by Wendell Smallwood and 110 by Rushel Shell and 123 by Kevin White and 109 by Jordan Thompson at Texas Tech/Oct. 11, 2014 30 Pass Completions: 36 by Clint Trickett at Texas/Nov. 8, 2014 20 Pass Completions: 21 by Skyler Howard vs. Maryland/Sept. 26, 2015 15 Pass Completions: 19 by Skyler Howard at Kansas State/Dec. 5, 2015 Consecutive Completions: 21 by Geno Smith vs. Kansas/Dec. 1, 2012 60 Pass Attempts: 65 by Geno Smith vs. LSU/Sept. 24, 2011 50 Pass Attempts: 50 by Clint Trickett vs. Oklahoma State/Sept. 28, 2013 40 Pass Attempts: 42 by Skyler Howard at Kansas State/Dec. 5, 2014 35 Pass Attempts: 42 by Skyler Howard at Kansas State/Dec. 5, 2014 30 Pass Attempts: 42 by Skyler Howard at Kansas State/Dec. 5, 2014 3 Touchdown Passes: 4 by Skyler Howard at Baylor/Oct. 17, 2015 4 Touchdown Passes: 4 by Skyler Howard at Baylor/Oct. 17, 2015 5 Touchdown Passes: 8 by Geno Smith vs. Baylor/Sept. 29, 2012 6 Touchdown Passes: 8 by Geno Smith vs. Baylor/Sept. 29, 2012 300 Yards Passing: 359 by Skyler Howard vs. Georgia Southern/Sept. 5, 2015 400 Yards Passing: 511 by Clint Trickett at Maryland/Sept. 13, 2014 500 Yards Passing: 511 by Clint Trickett at Maryland/Sept. 13, 2014 600 Yards Passing: 656 by Geno Smith vs. Baylor/Sept. 29, 2012 100 Yards Rushing and Passing: by Skyler Howard (129/133) at Kansas/ Nov. 21, 2015 200 Yards Rushing and Passing: by Pat White (220/204) at Pitt/Nov. 16, 2006 100 Yards Rushing and Receiving: by Steve Slaton (215/130) at Pitt/Nov. 16, 2006 300 Yards Total Offense: 330 by Skyler Howard at Baylor/Oct. 17, 2015 400 Yards Total Offense: 507 by Clint Trickett at Maryland/Sept. 13, 2014 500 Yards Total Offense: 507 by Clint Trickett at Maryland/Sept. 13, 2014 600 Yards Total Offense: 687 by Geno Smith vs. Baylor/Sept. 29, 2012 15 Receptions: 16 by Kevin White at Texas/Nov. 8, 2014 10 Receptions: 16 by Kevin White at Texas/Nov. 8, 2014 9 Receptions: 16 by Kevin White at Texas/Nov. 8, 2014 4 Touchdown Receptions: 4 by Stedman Bailey vs. Oklahoma/Nov. 17, 2012 3 Touchdown Receptions: 4 by Stedman Bailey vs. Oklahoma/Nov. 17, 2012 2 Touchdown Receptions: 2 by Shelton Gibson vs. Maryland/Sept. 26, 2015 Two Players with 2 Touchdown Receptions: 5 by Stedman Bailey and 2 by Tavon Austin vs. Baylor/Sept. 29, 2012 Double 100-Yard Receivers: 130 by Shelton Gibson and 121 by Jovon Durante vs. Georgia Southern/Sept. 5, 2015 Three 100-Yard Receivers: 303 by Stedman Bailey, 215 by Tavon Austin and 114 by J.D. Woods vs. Baylor/Sept. 29, 2012 100 Yards Receiving: 127 by Jordan Thompson at Kansas State/Dec. 5, 2015 150 Yards Receiving: 173 by Kevin White vs. Oklahoma/Sept. 20, 2014 200 Yards Receiving: 216 by Kevin White at Maryland/Sept. 13, 2014 75-Yard Touchdown Reception: 79 by Mario Alford from Clint Trickett at Oklahoma State/Oct. 25, 2014

50-Yard Touchdown Reception: 60 by Shelton Gibson from Skyler Howard vs. Iowa State /Nov. 28, 2015

MOUNTAINEER

FOOTBALL

20



DravonASKEW-HENRY



JeremyTYLER



50-Yard Reception (no touchdown): 50 by Jordan Thompson from Skyler Howard at Kansas State/Dec. 5, 2015

Rushing and Receiving Touchdown: by Charles Sims at TCU/Nov. 2, 2013 2 Rushing and 2 Receiving Touchdowns: by Steve Slaton at Pitt/Nov. 16, 2006 Kickoff Return For Touchdown: 100 yards by Shelton Gibson at Baylor/Oct. 17, 2015 Recovered an On-Sides Kick: Josh Lambert kicked the ball 11 yards, recovered by Jarrod Harper at Baylor/Oct. 17, 2015

Returned Opening Kick for a Touchdown: 98 yards by Tavon Austin vs. UConn/ Oct. 24, 2009

Punt Return For Touchdown: 76 yards by Tavon Austin vs. TCU/Nov. 3, 2012 Punt Blocked and Returned For Touchdown: 1 yard by Thandi Smith (blocked, picked up and returned) at Rutgers/Óct. 8, 2005

Punt Blocked: by Jarrod Harper at Maryland/Sept. 13, 2014

Punt Blocked For Touchdown: Blocked by Jerry White and recovered by

Joe Hunter vs. UCF/Nov. 1, 2003 **Punt Blocked For Safety:** by Jarrod Harper at Maryland/Sept. 13, 2014 **Interception Return For Touchdown:** 32 yards by Terrell Chestnut at Kansas /Nov. 21, 2015

Interception Return For Touchdown by a Defensive Lineman: 19 yards by

Keilen Dykes at Syracuse/Oct. 6, 2007 Two Interceptions Returned for Touchdown: by Shawn Hackett (41) and Grant Wiley (22) vs. Boston College/Sept. 2, 2000 50-Yard Field Goal: 51 by Josh Lambert at TCU/Oct. 29, 2015

Field Goal Blocked: by Kyle Rose vs. Kansas State/Nov. 20, 2014 Missed an Extra Point: by Josh Lambert at Kansas State/Oct. 26, 2013 Two Interceptions in a Game: 3 by Karl Joseph vs. Georgia Southern/Sept. 5, 2015 Three Interceptions in a Game: 3 by Karl Joseph vs. Georgia Southern/Sept. 5, 2015 Three Interceptions in a Quarter: 3 by Karl Joseph vs. Georgia Southern/Sept. 5, 2015 Four Interceptions in a Game: 4 by Mike Slater vs. Kentucky/Nov. 1, 1969 Intercepted Fumble Returned For Touchdown: no instance yet found Fumble Returned For Touchdown: 42 yards by Jared Barber vs. Texas/ Nov. 14, 2014

Fumble Recovered For Touchdown: 0 yards by Karl Joseph at Baylor/ Oct. 4, 2013

Two-Point Conversion By Rush: Tavon Austin at Iowa State/Nov. 23, 2012 Two-Point Conversion By Pass: Jock Sanders from Geno Smith at Marshall/ Sept. 10, 2010 Defensive Extra Point: Matt Taffoni interception return at Pitt/Oct. 15, 1994 Extra Point Blocked: by Rick Sherrod at Maryland/Sept. 29, 2001 Team Gained 300 Yards Rushing: 426 at Kansas/Nov. 21, 2015 Team Gained 300 Yards Rushing: 426 at Kansas/Nov. 21, 2015 Team Gained 400 Yards Rushing: 426 at Kansas/Nov. 21, 2015 Team Gained 500 Yards Rushing: 517 vs. Connecticut/Nov. 24, 2007 Team Failed To Gain 100 Yards Rushing: 28 vs. Alabama/Aug. 30, 2014 Team Failed To Gain 50 Yards Rushing: 28 vs. Alabama/Aug. 30, 2014 Team Gained 300 Yards Passing: 313 vs. Liberty/Sept. 12, 2015 Team Gained 400 Yards Passing: 511 at Maryland/Sept. 13, 2014 Team Gained 500 Yards Passing: 511 at Maryland/Sept. 13, 2014 Team Gained 500 Yards Passing: 62 vs. Maryland/Sept. 21, 2012 Team Gained 500 Yards Total Offense: 630 at Kansas/Nov. 21, 2015

Team Gained 600 Yards Total Offense: 630 at Kansas/Nov. 21, 2015 Team Gained 700 Yards Total Offense: 778 vs. Oklahoma/Nov. 17, 2012 Team Gained 800 Yards Total Offense: 807 vs. Baylor/Sept. 29, 2012 Team Failed To Gain 200 Yards Total Offense: 175 vs. Maryland/Sept. 21, 2013

Team Failed To Get A First Down: no instance yet found Team Failed To Get A Rushing First Down: vs. Texas Western/Nov. 25, 1950 Team Failed To Get A Passing First Down: vs. South Carolina/Dec. 30, 1969

Team Failed to Get A Passing First Down: Vs. South Carolina/Dec. 30, 1969 Team Failed to Get a Third Down Conversion: vs. Syracuse (0/10)/Dec. 29, 2012 Team Had Six Turnovers: two interceptions, four fumbles vs. Maryland/Sept. 21, 2013 Team Had Five Turnovers: three interceptions, two fumbles at Oklahoma/Oct. 3, 2015 Successful Fake Punt: 13-yard run by Nick O'Toole vs. Maryland/Sept. 26, 2015 Scored 70+ Points: 70 vs. Baylor/Sept. 29, 2012 Scored 60+ Points: 70 vs. Baylor/Sept. 29, 2012

Scored 50+ Points: 54 vs. Towson/Sept. 6, 2014 Scored 40+ Points: 49 at Kansas/Nov. 21, 2015

Scored 30+ Points: 30 vs. Iowa State/Nov. 28, 2015 Scored 40+ points in a Half: 42 at Kansas/Nov. 21, 2015

Scored 30+ points in a Half: 42 at Kansas/Nov. 21, 2015

Scored 30+ points in a Quarter: 35 vs. Clemson (2nd)/Jan. 4, 2012 Shutout Recorded: 49-0 at Kansas/Nov. 21, 2015

Forced Four Turnovers in a Game: 4 at Kansas/Nov. 21, 2015

Forced Five Turnovers in a Game: 5 vs. Texas/Nov. 14, 2015

Forced Six Turnovers in a Game: 6 vs. Maryland/Sept. 26, 2015

Forced Eight Turnovers in a Game: 8 vs. Rutgers/Nov. 3, 2001


Safety Scored: Kyle Rose tackled Mason Rudolph of Oklahoma State in the end zone /Oct. 10, 2015

Two Safeties Scored: at Syracuse/Sept. 25, 2000

Played An Overtime Game: L/26-33 (OT) vs. Oklahoma State/Oct. 10, 2015

Played back-to-back Overtime Games: L 47-40 (10T) vs. Texas/Nov. 9, 2013; Ŵ 30-27 (1OT) at TCU/Nov. 2, 2013

Won Game Without An Offensive TD: at Syracuse/Sept. 5, 2005 Won Game Without a Rushing TD: vs. Maryland/Sept. 22, 2012



**JoshLAMBERT** 





#HailWV

WVUFootball

#### Versus West Virginia ...

30 Rushing Attempts: 34 by Samaje Perine of Oklahoma/Sept. 20, 2014
100 Rushing Yards: 147 by D'Onta Foreman of Texas/Nov. 14, 2015
200 Rushing Yards: 242 by Samaje Perine of Oklahoma/Sept. 20, 2014
75-Yard Run: 75 by C.J. Brown of Maryland/Sept. 13, 2014
50-Yard Touchdown Run: 65 by D'Onta Foreman of Texas/Nov. 14, 2015
50-Yard Non-Touchdown Run: 55 by Brandon Ross of Maryland/Sept. 26, 2015
4 Rushing Touchdowns: 4 by Samaje Perine of Oklahoma/Sept. 20, 2014
3 Rushing Touchdowns: 3 by Johnathan Gray of Texas/Nov. 8, 2014
2 Players Rushing for 100 Yards: 126 by T.J. Yeldon and 113 by Derrick Henry of Alabama/Aug. 30, 2014
20 Pass Completions: 21 by Patrick Mahomes of Texas Tech/Nov. 7, 2015
30 Pass Attempts: 58 by Casey Pachall of TCU/Oct. 29, 2015
30 Pass Attempts: 34 by Joel Lanning of Iowa State/Nov. 28, 2015

**3 Touchdown Passes:** 3 by Patrick Mahomes of Texas Tech/Nov. 7, 2015 **4 Touchdown Passes:** 5 by Seth Russell of Baylor/Oct. 17, 2015

**5 Touchdown Passes:** 5 by Seth Russell of Baylor/Oct. 17, 2015

300 Yards Passing: 388 by Trevone Boykin of TCU/Oct. 29, 2015

**400 Yards Passing:** 400 by Jake Waters of Kansas State/Nov. 20, 2014 **500 Yards Passing:** 554 by Landry Jones of Oklahoma/Nov. 17, 2012 **100 Yards Rushing & 300 Yards Passing:** by Seth Russell of Baylor

- (160/380)/Oct. 17, 2015
- 100 Yards Rushing & 200 Yards Passing: by Seth Russell of Baylor (160/380)/Oct. 17, 2015
- 100 Yards Rushing & 100 Yards Passing: by Seth Russell of Baylor (160/380)/Oct. 17, 2015

300 Yards Total Offense: 472 by Trevone Boykin of TCU/Oct. 29, 2015
400 Yards Total Offense: 472 by Trevone Boykin of TCU/Oct. 29, 2015
500 Yards Total Offense: 540 by Seth Russell of Baylor/Oct. 17, 2015
10 Receptions: 11 by Josh Doctson of TCU/Oct. 29, 2015
2 Touchdown Receptions: 2 by Josh Doctson of TCU/Oct. 29, 2015
3 Touchdown Receptions: 3 by Corey Coleman of Baylor/Oct. 17, 2015
4 Touchdown Receptions: 4 by Kenny Stills of Oklahoma/Nov. 17, 2012
100 Yards Receiving: 183 by Josh Doctson of TCU/Oct. 29, 2015
150 Yards Receiving: 199 by Corey Coleman of Baylor/Oct. 17, 2015
200 Yards Receiving: 314 by Terrance Williams of Baylor/Sept. 29, 2012
Double 100-Yard Receivers: 112 by Curry Sexton and 111 by Tyler Lockett

of Kansas State/Oct. 26, 2013 50-Yard Touchdown Reception: 77 by Deante Burton of Kansas State/Dec. 5, 2015 75-Yard Touchdown Reception: 77 by Deante Burton of Kansas State/Dec. 5, 2015 50-Yard Reception (no touchdown): 50 by Corey Coleman of Baylor/Oct. 17, 2015 Rushing and Receiving Touchdown: 1 rushing & 1 receiving by Aaron

Wimberly of Iowa State/Nov. 29, 2014 Passing and Rushing Touchdown: by Kody Cook of Kansas State/Dec. 5, 2015

Passing and Receiving Touchdown: by Trevor Knight of Oklahoma/ Sept. 20, 2014

Kickoff Return For Touchdown: 97 yards Morgan Burns of Kansas State/Dec. 5, 2015 Opening Kickoff Return for Touchdown: 100 yards by Mardy Gilyard of Cincinnati/Nov. 8, 2008

Punt Return For Touchdown: 43 yards by Tyler Lockett of Kansas State/ Nov. 20, 2014

2 Players Return Punts For Touchdown: by DeJuan Tribble (41) and Will Blackmon (71) of Boston College/Nov. 13, 2004

Punt Blocked: blocked by Morgan Burns of Kansas State/Dec. 5, 2015

Punt Blocked/Recovered in End Zone For Touchdown: blocked by Alex Lewis and recovered in end zone by Kareem Timbers of Wisconsin/ Aug. 30, 2003

Punt Blocked/Returned For Touchdown: blocked by Marcus Gildersleeve and returned 17 yards by Ricky Hall of Virginia Tech/ Oct. 31, 1998

Interception Return For Touchdown: 28 yards by A.J. Hendy of Maryland/ Sept. 21, 2013

**50-Yard Field Goal:** 57 by Jaden Oberkrom of TCU/Oct. 29, 2014 **Field Goal Blocked:** by Brandon Stewart of Kansas/Nov. 21, 2015



AdamPANKEY



DarylworLEY

# 22 **MOUNTAINEER** FOOTBALL

Blocked Field Goal Returned For Touchdown: 82 yards by Andrew Johnson of Louisville/Nov. 5, 2011

Intercepted Fumble Returned For Touchdown: 75 yards by Tim Quense of Pitt/Oct. 1, 1983

Fumble Recovered/Returned For Touchdown: 41 yards by Jordan Thomas of Oklahoma/Oct. 3, 2015

Two-Point Conversion By Rush: by Davin Meggett of Maryland/ Sept. 17, 2011

Two-Point Conversion By Pass: by E.J. Bibbs from Grant Rohach of Iowa State/Nov. 30, 2013

Defensive Extra Point: has not yet occurred

Extra Point Blocked: by Travis Britz of Kansas State/Oct. 26, 2013 Punt Blocked For Safety: by Chris Nofoaiga of Idaho/Oct. 7, 2000 Team Gained 400 Yards Rushing: 468 by Baylor/Oct. 4, 2013 Team Gained 300 Yards Rushing: 304 by Baylor/Oct. 17, 2015 Team Gained 200 Yards Rushing: 304 by Baylor/Oct. 17, 2015 Team Failed To Gain 100 Yards Rushing: 98 at Kansas State/Dec. 5, 2015 Team Finished With Negative Rushing Yards: Minus-10 by Maryland/ Sept. 18, 2010

Team Gained 300 Yards Passing: 388 by TCU/Oct. 29, 2015 Team Gained 400 Yards Passing: 400 by Kansas State/Nov. 20, 2014 Team Failed To Gain 100 Yards Passing: 29 by Georgia Southern/Sept. 5, 2015 Team Failed To Gain 50 Yards Passing: 29 by Georgia Southern/Sept. 5, 2015 Team Gained 500 Yards Total Offense: 616 by TCU/Oct. 29, 2015 Team Gained 600 Yards Total Offense: 616 by TCU/Oct. 29, 2015 Team Gained 700 Yards Total Offense: 872 by Baylor/Oct. 5, 2013 Team Gained 800 Yards Total Offense: 872 by Baylor/Oct. 5, 2013 Team Failed To Gain 250 Yards Total Offense: 221 at Kansas/Nov. 21, 2015 Team Failed To Gain 200 Yards Total Offense: 176 by Kansas/Oct. 4, 2014 Team Failed To Gain 100 Yards Total Offense: 90 by Rutgers/ Oct. 12, 2002

Team Finished with 35 or more First Downs: 35 by TCU/Oct. 29, 2015 Team Finished with 30 or more First Downs: 35 by TCU/Oct. 29, 2015 Team Failed To Get A First Down: no instance yet found Team Failed To Get A Rushing First Down: by Western Michigan/

Sept. 7, 1996

Team Failed To Get A Passing First Down: by Pitt/Oct. 10, 1981

Successful Fake Punt: by Kirby Van Der Kamp of Iowa State/Nov. 30, 2012

**Team Scored 70+ Points:** 73 by Baylor/Oct. 5, 2013

Team Scored 60+ Points: 62 by Baylor/Oct. 17, 2015 Team Scored 50+ Points: 62 by Baylor/Oct. 17, 2015

Team Scored 30+ Points: 62 by Bdylof/Oct. 17, 201:

Team Scored 40+ Points: 40 by TCU/Oct. 29, 2015 Team Scored 30+ Points: 40 by TCU/Oct. 29, 2015

Shutout Recorded: 37-0 by Maryland/Sept. 21, 2013

Safety Scored: When WVU's Clint Trickett was sacked in the end zone by Texas' Cedric Reed/Nov. 8, 2014

Two Safeties Scored: When WVU's Geno Smith was tackled in the end zone by Syracuse's Cameron Lynch and Siriki Diabate, and when Smith was called for intentional grounding when he was being tackled by Brandon Sharpe/Dec. 29, 2012




IsaiahBRUCE



RickRUMPH III



# **MOUNTAINEER OFFENSE**



COCYCLAY Height: 6-4 | Weight: 262 | Class: Redshirt Senior Last School: George Washington | Hometown: Alum Creek, W.Va.

#### 2015 Notes

- Has played in 50 career games and started 24
- Second catch was a two-yard touchdown at Kansas, giving him two catches for two touchdowns
- First catch of 2015 was a six-yard touchdown at Baylor

#### 2015 Game-By-Game

Opponent	No.	Yards	Avg.	TD	Lg
Ga. Southern	0	0	0	0	0
Liberty	0	0	0	0	0
Marvland	0	0	0	0	0
Oklahoma	0	0	0	0	0
Oklahoma State	0	0	0	0	0
Bavlor	1	6	6.0	1	6
TCU	0	0	0	0	0
Texas Tech	0	0	0	0	0
Texas	0	0	0	0	0
Kansas	1	2	2.0	1	2
lowa State	0	0	0	0	0
Kansas State	0	0	0	0	0
Total	2	8	4.0	2	6

#### 2015 Single-Game Bests

Receptions	1 at Baylor; at Kansas
Receiving Yards	6 at Baylor
Receiving Touchdowns	1 at Baylor; at Kansas
Long Reception	6 at Baylor

### Career Bests

Receptions	
Receiving Touchdowns	
Long Reception	21 at Iowa State ('14)

#### **Clay's Receiving Statistics**

Year	Games	No.	Yards	Ava.	TD	Lona	
2015	12	2	8	4.0	2	6	
2014	13	7	65	9.3	0	21	
2013	12	9	73	8.1	1	12	
2012	13	2	29	14.5	0	19	
Totals	50	20	175	8.8	3	21	



# WilliamCREST JR. Height: 6-2 | Weight: 212 | Class: Redshirt Freshman

Last School: Dunbar | Hometown: Baltimore, Md.

#### 2015 Notes

- Played in one game in 2014 before sustaining seasonending shoulder injury
- Relieved Skyler Howard at Kansas and rushed for 56 yards on five carries, averaged 11.2 yards per carry; long of 26 yards
- Completed three passes for 71 yards at Kansas, including a career-best 45 yarder
- Finished with three carries for 15 yards against Oklahoma State with a long of six yards
- Relieved Skyler Howard against Maryland and rushed for a career-high 28 yards
- Went 6-for-6 against Liberty for 50 yards, including a career-long 23 connection with Jacky Marcellus
- Rushed four times for 24 yards and a touchdown against Georgia Southern

#### 2015 Game-By-Game

Opponent	Comp.	Att.	Int.	Pct.	Yards	TDs	Long
Ga. Southern	0	1	0	.000	0	0	0
Liberty	6	6	0	1.00	50	0	23
Maryland	2	4	0	.500	3	0	7
Oklahoma				DNP			
Oklahoma St.	0	2	0	.000	0	0	0
Baylor	0	2	0	.000	0	0	0
TCU	0	0	0	.000	0	0	0
Texas Tech	0	0	0	.000	0	0	0
Texas	0	0	0	.000	0	0	0
Kansas	3	10	1	.300	71	0	45
lowa State	0	0	0	.000	0	0	0
Kansas State				DNP			
Totals	11	25	0	440	124	0	45

#### 2015 Single-Game Bests

Rushing Yards	56 at Kansas
Rushing Attempts	5 vs. Liberty; at Kansas
Rushing Touchdowns	1 vs. Georgia Southern
Long Rush	
Passing Attempts	10 at Kansas
Passing Completions	6 vs. Liberty
Passing Yards	71 at Kansas
Passing Touchdowns	
Long Completion	45 at Kansas

#### Crest Jr.'s Passing Statistics

	11.5 1 455111	gotatisti						
Year	Games	C/A	Pct.	Yards	TD	Int.	Lona	
2015	10	11/25	.440	124	0	1	45	

Crest Jr.'s Rushing Statistics								
Year	Games	Att.	Yards	Ava.	TD	Long		
2015	10	20	125	53	1	28		

#### **Crest Jr's Receiving Statistics**

Year	Games	No.	Yards	Ava.	TD	Lona	
2015	10	3	20	6.7	0	8	



# Jovon DURANTE

Height: 6-0 | Weight: 165 | Class: Freshman Last School: Miramar | Hometown: Miami, Fla.

#### 2015 Notes

- Saw first collegiate action as true freshman against Georgia Southern
- Ranks No. 11 in the Big 12 in yards per reception and No. 14 in receiving touchdowns; also No. 11 in combined kick returns
- Had second-most productive day of season at Kansas State, catching four passes for 57 yards, including a 24-yard touchdown
- Returned a kickoff 19 yards vs. Iowa State
- Hauled in first TD catch since Oklahoma game with 53-yard grab against Texas; it was his second 50-yard score of the season
- Finished with 66 all-purpose yards against Texas Tech
   Season-best 122 kickoff return yards on six returns against
- Oklahoma state
- Had two catches for 21 yards with a long of 11 yards against Oklahoma State
- Jumped for a one-yard TD catch at Oklahoma; finished with a team-best four receptions
- Finished with two catches against Maryland
- Nabbed second career touchdown on 10-yard catch against Liberty; finished with a game-high seven receptions
- Finished with three catches for 121 yards and a touchdowns against Georgia Southern with a long of 57 yards
- First collegiate catch was a 41-yard touchdown
- Also finished with a 23-yard reception

#### 2015 Game-By-Game

Opponent	No.	Yards	Avg.	TD	La
Ga. Southern	3	121	40.3	1	57
Liberty	6	43	7.17	1	11
Maryland	2	18	9.0	0	15
Oklahoma	4	44	11.0	1	34
Oklahoma State	2	21	10.5	0	11
Baylor	0	0	0	0	0
TCU	1	10	10.0	0	10
Texas Tech	1	11	11.0	0	11
Texas	1	53	53.0	1	53
Kansas	0	0	0	0	0
lowa State	0	0	0	0	0
Kansas State	4	57	14.25	1	27
Totals	24	378	15.8	5	57

#### 2015 Single-Game Bests

Receptions	6 vs. Liberty
Receiving Yards	
Receiving Touchdowns	
Long Reception	

#### **Durante's Receiving Statistics**

Year	Games	No.	Yards	Ava.	TD	Lona	
2015	12	24	378	15.8	5	57	





# SheltonGIBSON

Height: 5-11 | Weight: 193 | Class: Redshirt Sophomore Last School: Cleveland Heights | Hometown: Cleveland, Ohio

### 2015 Notes

- Has played in 23 career games and started 11
   Ranks No. 2 in the NCAA, No. 1 in the Big 12, in yards per catch (22.55)
- Ranks No. 10 in the NCAA, No. 3 in the Big 12, in kickoff returns for TDs (1)
- Ranks No. 28 in the NCAA, No. 5 in Big 12, in receiving TDs (7)
- ▶ Ranks No. 9 in the Big 12 in receiving yards/game (62.0)
- Ranks No. 16 in the Big 12 in all-purpose yards/game (92.08)
- One catch for 11 yards at Kansas State
- ▶ Caught a career-high-tying six passes for a career-best and team-high 148 yards with a 60-yard touchdown grab against lowa State
- Also had a 53-yard kickoff return for 201 all-purpose yards vs. Iowa State
- Two catches for 36 yards, a touchdown and a long reception of 32 yards at TCU
- Had a career-long 70-yard touchdown reception at Baylor; score came on WVU's third play of the game and is WVU's longest play from scrimmage to date Finished with a game-high 277 all-purpose yards at Baylor
- Has six catches for more than 20 yards; 10 catches of 15
- yards or more; 12 receptions of 10 yards or more Second most receptions (5) against Oklahoma State with 84 yards and his fifth touchdown of the season
- Doubled his career touchdown numbers with two against
- Maryland; first Mountaineer to catch two TDs in one game since Mario Alford did so at Iowa State on Nov. 29, 2014 Finished with a career-high six catches vs. UMD
- Second touchdown of season was a long bomb, as he caught a 52-yard pass from Skyler Howard for team's first TD
- against Liberty; finished with a game-best 81 yards receiving Along with Jovon Durante (121), netted first career 100-yard receiving game vs. Georgia Southern
- Connected with Skyler Howard for a 26-yard touchdown against Georgia Southern for first career score; also caught a career-long 57-yard reception

#### 2015 Game-By-Game

Opponent	No.	Yards	Avg.	TD	La	
Ga. Southern	3	130	43.3	1	57	
Libertv	3	81	27.0	1	52	
Maryland	6	118	19.7	2	41	
Oklahoma	3	35	11.7	0	18	
Oklahoma State	5	84	16.8	1	48	
Bavlor	3	92	30.7	1	70	
TCU	2	36	18.0	1	32	
Texas Tech	0	0	0	0	0	
Texas	0	0	0	0	0	
Kansas	1	9	9.0	0	9	
lowa State	6	148	24.6	1	60	
Kansas State	1	11	11.0	0	11	
Totals	33	744	22.5	8	70	

#### 2015 Single-Game Bests

6 vs. Maryland, vs. Iowa State
2 vs. Maryland

#### **Career Bests**

Receptions	6 vs. Maryland ('15), vs. Iowa State ('15)
Receiving Yards	
Receiving Touchdowns	2 vs. Maryland ('15)
Long Reception	

#### Gibson's Receiving Statistics

Year	Games	No.	Yards	Avg.	TD	Long
2015	12	33	744	22.5	8	70
2014	12	4	60	15.0	0	47
Totals	24	37	804	21.7	8	70



# Skyler**HOWARD**

Height: 6-0 | Weight: 206 | Class: Junior Last School: Riverside CC | Hometown: Forth Worth, Texas

#### 2015 Notes

- Has played in 16 career games and started 14 Ranks No. 29 nationally, No. 5 in the Big 12, in passing yards per completion (13.54)
- Ranks No. 35 in the NCAA, No. 5 in the Big 12, in total offense (257.7)
- Also ranks No. 29 in NCAA, No. 5 in Big 12, in passing TDs (21) and No. 47 in NCAA, No. 5 in Big 12 in passing yards per game (217.8)
- Ranks No. 56 in the NCAA, No. 5 in the Big 12, in yards per pass attempt (7.42)
- Ranks No. 64 in the NCAA, No. 5 in the Big 12, in passing efficiency (130.1)
- Attempted a season-high 42 passes at Kansas State and finished with 281 yards passing and one touchdown, a 24 yard connection with Jovon Durante
- ▶ Was 12-26 for 202 yards with one 60-yard touchdown pass against lowa State
- Against the Cylcones, he ran for a team-high 73 yards, including a 32-yard touchdown
- Ran for a career-best 129 yards and a touchdown at Kansas; had a long run of 42 yards; also had 35- and 17-yard runs
- Completed 13-of-22 passes for 133 yards and a touchdown at Kansas; long of 20 yards
- Efficient in win vs. Texas, completing 10 of 12 passes and tossing two TDs, including a 53-yard beauty to Jovon Durante; also scored on a two-yard run late in the fourth quarter
- Finished with 176 yards of total offense in win over Texas Tech
- ▶ Ran for 40 yards on 10 carries, averaging 4.0 yards per carry at TCU
- Finished with four touchdown passes at Baylor, including a career-long scoring toss of 70 yards to Shelton Gibson > Threw a touchdown and ran for one against Oklahoma
- State Finished with 47 yards rushing with a long of 15 yards
- against Oklahoma State Earned first career rushing touchdown with 50-yard run on fourth-and-two in third quarter at Oklahoma; it was a
- career-long run and WVU's longest rush from scrimmage this vear Threw a career-high four TDs against Maryland; also
- completed a career-high 21 passes for second straight week
- Completed a career-high 21 passes against Liberty,
- including a string of 14 straight completions > Went 16-25 for a career-best 359 passing yards and threw two touchdowns against Georgia Southern in first career start at Milan Puskar Stadium
- Connected with Shelton Gibson and Jovon Durante on 57yard tosses against Georgia Southern

# 2015 Game-By-Game

Opponent	Comp.	Att.	Int.	Pct.	Yards	IDS	Long
Ga. Southern	16	25	0	.640	359	2	57
Liberty	21	26	0	.808	263	3	52
Maryland	21	33	1	.636	294	4	41
Oklahoma	17	32	3	.531	173	1	34
Oklahoma St.	18	35	1	.514	188	1	48
Baylor	18	37	1	.486	289	4	70
TCU	16	39	1	410	160	1	32
Texas Tech	12	23	2	.522	149	0	30
Texas	10	12	1	.833	122	2	53
Kansas	13	22	1	.591	133	1	20
lowa State	12	26	1	.462	202	1	60
Kansas State	19	42	0	.452	281	1	51
Totals	193	352	12	.548	2613	21	70

Ast Int Dat

#### 2015 Single-Game Bests

Rushing Yards	129 at Kansas
Rushing Attempts	
Rushing Touchdowns	
Long Rush	
Passing Attempts	
Passing Completions	
Passing Yards	
Passing Touchdowns	
Long Completion	

#### **Career Bests**

Rushing Yards	
Rushing Attempts	
Rushing Touchdowns	1 (6 times)
Long Rush	50 at Oklahoma ('15)
Passing Attempts	45 vs. Texas A&M ('14)
Passing Completions	
Passing Yards	
Passing Touchdowns	4 vs. Maryland ('15), at Baylor ('15)
Long Completion	

#### Howard's Passing Statistics

Year	Games	C/A	Pct.	Yards	TD	Int.	Lona
2015	12	193/352	.548	2613	21	12	70
2014	4	56/110	.509	829	8	0	53
Totals	16	249/462	.539	3442	29	12	70

#### Howard's Rushing Statistics

Year	Games	Att.	Yards	Ava.	TD	Lona
2015	12	149	479	3.2	6	50
2014	4	22	140	6.4	0	24
Totals	16	171	619	3.6	6	50



GaryJENNINGS Height: 6-1 | Weight: 206 | Class: Freshman Last School: Colonial Forge | Hometown: Stafford, Va.

#### 2015 Notes

#### ▶ Has played in 12 games

- Had a season-long 20-yard reception at Kansas
- Caught a career-high four receptions against Liberty

#### 2015 Game-By-Game


2015 Game-Dy-Game					
<u>Opponent</u>	No.	Yards	Avg.	TD	Lg
<u>Ga. Southern</u>	0	0	0	0	0
Libertv	4	28	7.0	0	11
Maryland	0	0	0	0	0
Oklahoma	0	0	0	0	0
Oklahoma State	0	0	0	0	0
Bavlor	0	0	0	0	0
TCU	0	0	0	0	0
Texas Tech	0	0	0	0	0
Texas	0	0	0	0	0
Kansas	1	20	20.0	0	20
lowa State	0	0	0	0	0
Kansas State	0	0	0	0	0
Totals	5	48	9.6	0	20

#### 2015 Single-Game Bests

Receptions	
Receiving Yards	
Receiving Touchdowns	
Long Reception	

#### Jennings' Receiving Statistics

Year	Games	No.	Yards	Ava.	TD	Lona	
2015	12	5	48	9.6	0	20	



# Devonte **MATHIS**

Height: 6-1 | Weight: 209 | Class: Redshirt Junior Last School: Miramar | Hometown: Miami, Fla.

#### 2015 Notes

- Has played in 25 career games
- Grabbed two catches for the third straight week with a pair of receptions at Oklahoma
- Caught two receptions against Liberty
- Finished with two catches for 20 yards against Maryland with a season-long reception of 13 yards

#### 2015 Game-By-Game

Opponent	No.	Yards	Ava.	TD	La
Ga. Southern	0	0	0	0	0
Liberty	2	4	2.0	0	3
Marvland	2	20	10.0	0	13
Oklahoma	2	23	11.5	0	14
Oklahoma State			DNP		
Bavlor	0	0	0	0	0
TCU			DNP		
Texas Tech			DNP		
Texas	0	0	0	0	0
Kansas	0	0	0	0	0
lowa State	0	0	0	0	0
Kansas State	0	0	0	0	0
Totals	6	47	7.8	0	14

#### 2015 Single-Game Bests


Receptions	
Receiving Yards	
Receiving Touchdowns	
Long Reception	

#### Mathis' Career Bests

Receptions	
Receiving Yards	
Receiving Touchdowns	
Long Reception	

#### **Mathis' Receiving Statistics**

Year	Games	No.	Yards	Ava.	TD	Long	
2015	9	6	47	7.8	0	14	
2014	8	0	0	0	0	0	
2013	8	7	82	11.7	0	19	
Totals	25	13	129	9.9	0	19	



# DaikielSHORTS JR. Height: 6-1 | Weight: 201 | Class: junior Last School: Eastern Christian | Hometown: Clayton, N.J.

#### 2015 Notes

- Has played in 37 career games and started 23
- Strong showing at Kansas State, catching a game- and season-high seven passes for 68 yards
- Finished with three catches for 36 yards at Kansas; long reception of 14 yards
- Connected with Howard on an eight-yard TD catch in the third quarter against Texas
- Caught second touchdown of season on a five-yard grab at Baylor
- Tied his season high with five catches against Oklahoma State with 41 yards and a long of 12 yards
- Had three catches for 33 yards, a touchdown and a long of 17 yards against Maryland
- Grabbed a season-high four catches against Liberty and finished second on the team with 78 yards receiving
- Finished third on the team with 55 receiving yards against Georgia Southern

#### 2015 Game-By-Game

Opponent	No.	Yards	Avg.	TD	La
Ga. Southern	3	55	18.3	0	26
Libertv	5	95	19.0	0	29
Maryland	3	33	11.0	1	17
Oklahoma	2	17	8.5	0	14
Oklahoma St.	5	41	8.2	0	12
Baylor	2	10	5.0	1	5
TCU	2	13	6.5	0	8
Texas Tech	1	18	18.0	0	18
Texas	4	33	8.25	1	16
Kansas	3	36	12.0	0	14
lowa State	2	12	6.0	0	9
Kansas State	7	68	9.71	0	13
Totals	39	431	11.1	3	29

#### 2015 Single-Game Bests

Receptions	7 at Kansas State
Receiving Yards	
Receiving Touchdowns	
Long Reception	

#### **Career Bests**

Receptions	
Receiving Yards	
Receiving Touchdowns	
Long Reception	

#### Shorts' Receiving Statistics

Year	Games	No.	Yards	Ava.	TD	Lona	
2015	12	39	431	11.1	3	29	
2014	13	24	346	14.4	2	29	
2013	12	45	495	11.0	2	38	
Totals	37	108	1272	11.8	7	38	





## Rushel SHELL Height: 5-10 | Weight: 224 | Class: Redshirt Junior Last School: Pitt | Hometown: Hopewell, Pa.

#### 2015 Notes

- Has played in 24 games and started 11
- Ranks No. 10 in the Big 12 in rushing yards (677); also ranks No. 10 in the league in rushing yards per game (56.4) and No. 11 in rushing yards per carry (4.45) and rushing TDs (8)
- Finished second on the team with 38 yards rushing at Kansas State
- Rushed for 41 yards against Iowa State, including a nine yard touchdown run
- Finished with 108 yards rushing at Kansas on 14 carries, averaging 7.7 yards a carry; two touchdowns, long of 26 yards
- Added 53 yards to WVU's run attack against Texas; finished second on the team with 56 all-purpose yards
- Career day against Texas Tech, rushing for two touchdowns and finishing with 111 yards on the ground, his first 100-yard rushing game of the season and the fourth of his career
- Also netted a season-long run of 43 yards against TTU
- Ran for 46 yards on 15 carries at Baylor
- Finished with 47 yards rushing against Oklahoma State with a long of eight yards; also had a 12-yard catch • Netted 72 yards on a season-high 20 carries at Oklahoma;
- day included a 5-yard TD run, WVU's first score of game
- Productive against Maryland, gaining a season-high 77 yards on 15 rushes, also a season high, and scored on a two-yard run
- Had 110 all-purpose yards against the Terps
- Also gained a season-high 33 yards on two catches against UMD
- Gained 42 yards on eight carries, including a six-yard score, against Georgia Southern

#### 2015 Game-By-Game

Opponent	Att.	Net.	Avg.	TD	Lg	Rec.	Yds.	TD
Ga. Southern	8	42	5.2	1	9	0	0	0
Liberty	11	27	2.5	0	5	1	11	0
Maryland	15	77	5.1	1	23	2	33	0
Oklahoma	20	72	3.6	1	15	0	0	0
Oklahoma St.	19	47	2.5	0	8	1	12	0
Bavlor	15	46	3.1	0	12	2	-2	0
TCU	7	14	2.0	0	8	2	23	0
Texas Tech	14	111	7.9	2	43	2	6	0
Texas	12	23	4.4	0	16	1	3	0
Kansas	14	108	7.7	2	26	1	4	0
lowa State	10	41	4.1	1	9	1	5	0
Kansas State	7	38	5.4	0	19	1	4	0
Totals	152	677	4.5	8	43	14	99	0

#### 2015 Single-Game Bests

Rushing Yards Rushing Attempts Rushing Touchdowns Long Rush Receptions	20 at Oklahoma 2 vs. Texas Tech; at Kansas 
Receiving Yards	
Receiving Touchdowns	
Long Reception	
Career Highs	146 at lows State ('14)
Rushing Yards	
Rushing Yards Rushing Attempts	
Rushing Yards Rushing Attempts Rushing Touchdowns	
Rushing Yards Rushing Attempts Rushing Touchdowns Long Rush	27 at Maryland ('14) 
Rushing Yards Rushing Attempts Rushing Touchdowns Long Rush Receptions	27 at Maryland ('14) 
Rushing Yards Rushing Attempts Rushing Touchdowns Long Rush	27 at Maryland ('14) 
Rushing Yards Rushing Attempts Rushing Touchdowns Long Rush Receptions	

#### **Shell's Rushing Statistics**

Year	Games	Att.	Yards	Ava.	TD	Lona	
2015	12	152	677	4.5	8	43	
2014	12	176	788	4.5	7	54	
Totals	24	328	1465	4.5	15	54	



# David SILL

Height: 6-3 | Weight: 202 | Class: Freshman Last School: Eastern Christian | Hometown: Wilmington, Del.

#### 2015 Notes

- Enrolled as a quarterback at WVU in January 2015
- Made his first career start and caught one pass for 10 yards vs. Iowa State
- Finished with three catches for 42 yards at TCU, averaging 14.0 yards per catch with a long of 28 yards
- Saw first action at receiver as a true freshman at Baylor
- Netted 64 yards and had a 35-yard touchdown catch at Baylor

#### 2015 Game-By-Game


Opponent	No.	Yards	Avg.	TD	La	
Ga. Southern			DNP		-	
Libertv			DNP			
Maryland			DNP			
Oklahoma			DNP			
Oklahoma St.			DNP			
Bavlor	2	64	32.0	1	35	
TCU	3	42	14.0	0	28	
Texas Tech	0	0	0	0	0	
Texas	0	0	0	0	0	
Kansas	0	0	0	0	0	
lowa State	1	10	10.0	0	10	
Kansas State	0	0	0	0	0	
Totals	6	116	19.3	1	35	

#### 2015 Single-Game Bests

Receptions	3 at TCU
Receiving Yards	
Receiving Touchdowns	1 at Baylor
Long Reception	35 at Baylor

#### Sills' Receiving Statistics

Year	Games	No.	Yards	Ava.	TD	Lona	
2015	7	6	116	19.3	1	35	



# WendellSMALLWOOD Height: 5-11 | Weight: 202 | Class: Junior

Last School: Eastern Christian | Hometown: Wilmington, Del.

#### 2015 Notes

- Has played in 37 games and started 21
- Ranks No. 13 in the nation, No. 2 in the Big 12, in rushing yards (1,447); also ranks No. 14 nationally, No. 2 in the Big 12 in rushing yards per game (120.6)
- Ranks No. 17 nationally, No. 3 in the Big 12, in rushing yards per carry (6.43)
- Ranks No. 68 nationally, No. 9 in Big 12, in rushing TDs (9)
- Ranks No. 20 nationally, No. 3 in the Big 12 in all-purpose yards per game (133.5) and is No. 13 in the Big 12 in total offense (120.6)
- Turned in streaks of three and four straight games of 100yard performances
- Big 12 Co-Offensive Player of the Week for his performance at Kansas State
- Netted eighth 100-yard rushing game of season at Kansas State, pacing the field with 141 yards on a season- and career-high 25 attempts
- Ran for a 14-yard touchdown against the Wildcats, his ninth rushing TD of the season
- Ran for 72 yards on 15 carries and caught one pass for a . season-long 15 yards vs. lowa State
- Registered 115 yards on 18 carries at Kansas, averaging 6.4 yards per carry; scored two touchdowns
- Also had a season-long 14-yard reception at Kansas
- Finished with a career-high 165 yards rushing on a career-best 24 carries in Texas win, pushing him past the 1,000-yard total for the season at WVU, his first career 1,000yard rushing season
- Is second player under coach Dana Holgorsen to rush for more than 1,000 yards in a season, and first since Charles Sims ran for 1,095 yards in 2013
- Has gained at least 100 yards rushing in six of last seven games
- Finished with a game-high 173 all-purpose yards, his ninth 100-yard plus all-purpose performance of the season
- Explosive in win over Texas Tech, netting a career-high 163 yards rushing on 22 carries
- Finished with his fourth 100-yard rushing performance at TCU, netting 113 yards on 20 carries
- Second most all-purpose yards in the game with 114
   Netted a career-long run of 52 yards at Baylor; finished with
- 101 all-purpose yards Tied his career-high 147 rushing yards against Oklahoma
- State on 19 carries, averaging 7.7 yards per carry and a touchdown > Ran for 147 yards against Oklahoma State, giving him his
- third-straight 100-yard rushing performance; first Mountaineer to net three straight 100+-yard games since Noel Devine openend the 2010 season with three straight
- Ran for 100+ yards for the second straight game with a team-best 111 yards at Oklahoma
- Gained a career-high 147 yards on 22 rushes against Maryland; also added a four-yard rushing TD
- Finished with a game-best 170 all-purpose yards vs. UMD
- Finished with a game-high 112 all-purpose yards against Liberty, including a game-high 88 yards rushing
- Single-game career best two touchdowns against Liberty, including a fumble recovery in the end zone
- Netted 119 all-purpose yards against Georgia Southern, including a game-best 96 yards rushing
- First touchdown of season came on 19-yard run against Georgia Southern

#### 2015 Game-By-Game

Opponent	Att.	Net.	Avg.	TD	La	Rec.	Yds.	TD
Ga. Southern	11	96	8.7	1	19	4	23	0
Liberty	15	88	5.9	2	14	4	24	0
Maryland	22	147	6.7	1	25	2	23	0
Oklahoma	22	111	5.0	0	21	3	8	0
<u>Oklahoma St.</u>	19	147	7.7	1	29	3	16	0
Baylor	12	89	7.4	0	52	2	12	0
TCU	20	113	5.7	0	14	1	1	0
Texas Tech	22	163	7.4	1	28	1	11	0
Texas	24	165	6.9	0	27	1	8	0
Kansas	18	115	6.4	2	24	1	14	0
lowa State	15	72	4.8	0	12	1	15	0
Kansas State	25	141	5.6	1	14	0	0	0
Totals	225	1447	6.4	9	52	23	155	0

### 2015 Single-Game Bests

Rushing Yards	
	2 vs. Liberty; at Kansas
Long Rush	
	4 vs. Georgia Southern; Libérty
Receiving Yards	
	· · · · · · · · · · · · · · · · · · ·

#### **Career Bests**


Rushing Yards	
Rushing Attempts	
Rushing Touchdowns	
Long Rush	
Receptions	
Receiving Yards	
Long Reception	

#### Smallwood's Rushing Statistics

Year	Games	Att.	Yards	Avg.	TD	Long	
2015	12	225	1447	6.4	9	52	
2014	13	148	722	4.9	2	35	
2013	12	39	221	5.7	1	38	
Totals	37	412	2390	5.8	12	52	

## Smallwood's Receiving Statistics

Year	Games	No.	Yards	Ava.	TD	Long	
2015	12	23	155	6.7	0	15	
2014	13	31	326	10.5	0	50	
2013	12	11	132	12.0	0	30	
Totals	37	65	613	9.5	0	50	



Last School: Katy | Hometown: Katy, Texas

#### 2015 Notes

- Has played in 48 games and started 19
- Ranks No. 12 in the Big 12 in yards per reception (15.32)
   Career day at Kansas State, catching five passes for a career-high 127 yards; day included a season-long reception
- of 51 yards
- Had one catch for 12 yards vs. Iowa State
- Leading receiver at Kansas with a season-best six catches for 68 yards; long of 20 yards
- Second on the team with two catches against Texas Tech
   Hauled in a season-long reception of 47 yards at Baylor, his
- only catch of the game Paced the team with a season-high 46 yards receiving at
- Oklahoma
- Netted 42 yards receiving against Maryland
- Averaged 10 yards per catch against Georgia Southern

#### 2015 Game-By-Game

Opponent	No.	Yards	Avg.	TD	Lg
Ga. Southern	3	30	10.0	0	14
Liberty	0	0	0	0	0
Maryland	3	42	14.0	0	17
Oklahoma	3	46	15.3	0	20
Oklahoma St.	1	11	11.0	0	11
Baylor	1	47	47.0	0	47
TCU	3	23	7.7	0	11
Texas Tech	2	23	11.5	0	14
Texas	0	0	0	0	0
Kansas	6	68	11.3	0	20
lowa State	1	12	12.0	0	12
Kansas State	5	127	25.4	0	51
Totals	28	429	15.3	0	51

#### 2015 Single-Game Bests

Receptions	6 at Kansas
Receiving Yards	
Receiving Touchdowns	
Long Reception	

#### **Career Highs**

Receptions	
Receiving Yards	
Receiving Touchdowns	1 vs. Towson ('14),
5	at Texas Tech ('14)
Long Reception	56 at Texas Tech ('14)

#### **Thompson's Receiving Statistics**

Year	Games	No.	Yards	Ava.	TD	Lona	
2015	12	28	429	15.3	0	51	
2014	13	49	598	12.2	2	56	
2013	10	23	178	7.7	0	17	
2012	13	13	85	6.5	0	15	
Totals	48	113	1290	11.4	2	56	





ElijahWELLMAN Height: 6-2 | Weight: 234 | Class: Redshirt Sophomore Last School: Spring Valley | Hometown: Huntington, W.Va.

#### 2015 Notes

- Has played in 24 career games and started five
- ▶ Had five rushes for 35 yards, including a long run of 14 yards, all career highs
- Season-high five carries at Kansas for 13 yards; season-long rush of eight yards
- ▶ Put WVU ahead for good against Texas with a one-yard run in the second quarter; TD was first career rushing score Started for the second straight game against Oklahoma State, finishing with one catch for three yards
- Earned first career start at Oklahoma
- > Opened the Mountaineers' scoring against Maryland with a seven-yard TD reception, his second score in as many games Made the most of one catch against Liberty, connecting with William Crest for a 4-yard touchdown

#### 2015 Game-By-Game

Opponent	Att.	Net.	Avg.	TD	Lg	Rec.	Yds.	TD
Ga. Southern	0	0	0	0	0	0	0	0
Liberty	0	0	0	0	0	1	4	1
Marvland	0	0	0	0	0	1	7	1
Oklahoma	0	0	0	0	0	0	0	0
Oklahoma St	0	0	0	0	0	1	3	0
Bavlor	0	0	0	0	0	0	0	0
TCU	0	0	0	0	0	1	5	0
Texas Tech	0	0	0	0	0	0	0	0
Texas	2	6	3.0	1	5	0	0	0
Kansas	5	13	2.6	0	8	0	0	0
lowa State	5	35	7.0	0	14	0	0	0
Kansas State	0	0	0	0	0	0	0	0
Totals	12	54	4.5	1	8	4	19	2

### 2015 Single-Game Bests

e
e
as
e
s)
d
d
d

#### **Career Highs**


Rushing Yards	
Rushing Attempts	5 at Kansas ('15), vs. Iowa State ('15)
Rushing Touchdowns	1 vs. Texas ('15)
Long Rush	14 vs. Iowa State ('15)
Receptions	
Receiving Yards	
Receiving Touchdowns	1 (3 times)
Long Reception	

#### Wellman's Rushing Statistics

Year	Games	Att.	Yards	Ava.	TD	Lona	
2015	12	12	54	4.5	1	14	
2014	12	2	4	2.0	0	2	
Totals	24	14	58	4.1	1	14	

#### Wellman's Receiving Statistics

Year	Games	No.	Yards	Ava.	TD	Lona
2015	12	4	19	4.7	2	7
2014	12	4	11	2.8	1	10
Totals	24	8	30	3.8	3	10



# Ka'RaunWHITE

Height: 6-1 | Weight: 198 | Class: Redshirt Sophomore Last School: Lackawanna College | Hometown: Macungie, Pa.

#### 2015 Notes

- Younger brother of former WVU All-American and Chicago Bear first round NFL Draft pick Kevin White Enrolled at WVU in 2015 summer
- Finished with a 14-yard catch at Kansas State
- Made first career start against Texas
- ▶ Tallied three catches for 25 yards against the Longhorns > Season-high and game-high five catches for 80 yards against Texas Tech
- Season-best catch of 30 yards against Texas Tech
- Finished with two catches for 40 yards at Baylor in his first career action at WVU

#### 2015 Game-By-Game

Opponent	No.	Yards	Ava.	TD	La
Ga. Southern			DNP		-
Liberty	0	0	0	0	0
Marvland	0	0	0	0	0
Oklahoma			DNP		
Oklahoma St.	0	0	0	0	0
Bavlor	2	40	20.0	0	25
тси	0	0	0	0	0
Texas Tech	5	80	16.0	0	30
Texas	3	25	8.3	0	18
Kansas			DNP		
lowa State			DNP		
Kansas State	1	14	14.0	0	14
Totals	11	159	14.5	0	30

#### 2015 Single-Game Bests

Receptions	5 vs. Texas Tech
Receiving Yards	80 vs. Texas Tech
Receiving Touchdowns	
Long Reception	

#### White's Receiving Statistics

Year	Games	No.	Yards	Avg.	TD	Long	
2015	8	11	159	14.5	0	30	

#### WVU'S MULTI 100-YARD RECEIVING GAMES 3 100-yard Season 2 Total 100-yard Receivers Receivers 2015 0 1 2014 n 3

2012	2	1	3
2011	3	1	4
1998	1	0	1
1997	1	0	1
1996	2	0	2
1995	2	0	2
1994	1	0	1
1993	2	0	2
1972	1	0	1

#### WVU'S MULTI 100-YARD RECEIVING GAMES

	LTI 100-YARD RECEIVING	
9/5/15	Georgia Southern	W/44-0
	Shelton Gibson (3/130/1)	
	Jovon Durante (3/121/1)	
10/11/14	at Texas Tech	W, 37-34
	Kevin White (13/123/1)	
	Jordan Thompson (6/109/1)	
9/20/14	Oklahoma	L, 33-45
	Kevin White (10/173/1)	
	Mario Alford (7/101/1)	
9/13/14	at Maryland	W, 40-37
	Kevin White (13/216/1)	
	Mario Alford (11/131/2)	W 50 10
12/1/12	Kansas	W, 59-10
	Stedman Bailey (11/159/2)	
0/20/12	Tavon Austin (4/110/0)	W 70 62
9/29/12	Baylor Stedman Bailey (13/303/5)	W, 70-63
	Tavon Austin (14/215/2)	
	J.D. Woods (13/114/1)	
9/15/12	James Madison	W, 42-12
<i>y</i> , 13, 12	Stedman Bailey (13/173/3)	W, 42-12
	Tavon Austin (11/113/1)	
11/12/11	at Cincinnati	W, 24-21
	Tavon Austin (9/126/0)	11, 24 21
	Stedman Bailey (6/104/1)	
10/8/11	Connecticut	W, 43-16
	Stedman Bailey (7/178/2)	,
	Ivan McCartney (6/131/0)	
9/24/11	LSU	L, 21-47
	Tavon Austin (11/187/0)	-,
	Stedman Bailey (8/115/1)	
9/17/11	at Maryland	W, 37-31
	Tavon Austin (11/122/0)	
	Stedman Bailey (8/113/1)	
	Ivan McCartney (8/101/0)	
11/27/98	at Pitt	W, 52-14
	Shawn Foreman (5/115/1)	
	Khori Ivy (6/113/2)	
12/29/97	Georgia Tech	L, 30-35
	Jerry Porter (4/124/2)	
	Shawn Foreman (12/110/0)	
11/9/96	at Rutgers	W, 55-14
	David Saunders (11/178/2)	
	Shawn Foreman (6/164/2)	
10/5/96	Boston College	W, 34-17
	David Saunders (8/191/1)	
	Rahsaan Vanterpool (9/152/1)	
11/4/95	Rutgers	W, 59-26
	David Saunders (8/149/2)	
	Lovett Purnell (3/134/2)	
9/2/95	Purdue	L, 24-26
	Lovett Purnell (8/149/0)	
10/15/04	David Saunders (6/130/0)	W 47 41
10/15/94	at Pitt Pabsaan Vantornool (0/205/2)	W, 47-41
	Rahsaan Vanterpool (9/205/2)	
11/6/02	Zach Abraham (6/180/2)	W 59-22
11/6/93	Rutgers Mike Baker (8/172/2)	W, 58-22
	Jay Kearney (4/106/0)	
9/18/93	at Maryland	W, 42-37
, 10, 23	Mike Baker (8/126/1)	, 42-57
	Jay Kearney (3/104/1)	
9/23/72	at Virginia	W, 48-10
	Marshall Mills (7/132/1)	.,
	Danny Buggs (3/113/2)	

🚹 WVUFootball

#HailWV



# MOUNTAINEER DEFENSE



DravonASKEW-HENR Height: 5-11 | Weight: 202 | Class: Sophomore Last School: Aliquippa | Hometown: Aliquippa, Pa.

## 2015 Notes

- Started all 13 games as a true freshman in 2014 and has 12 starts in 2015
- Posted four solo tackles at Kansas State
- Had four tackles and a pass breakup at Kansas
- Had four tackles and a pass breakup vs. Texas
- Recorded six tackles, one for a loss, vs. Texas Tech
- Had six tackles and a pass breakup at TCU
- Finished with four tackles, including three solo stops at Baylor
- Had a career-high-tying seven tackles vs. Oklahoma State
- Led the team with a career-best seven tackles vs. Liberty Had an interception with four tackles, three solo, and
- assisted on one tackle for loss vs. Georgia Southern

#### 2015 Game-By-Game

<u>Opponent</u>	UT/AT/TT	TFL	Sacks	FF	FR	Int	PBU	
Ga. Southern	3/1/4	0.5/1	0	0	0	1	0	
Liberty	6/1/7	0	0	0	0	0	0	
Maryland	1/0/1	0	0	0	0	0	0	
Oklahoma	2/1/3	0	0	0	0	0	0	
<u>Oklahoma St.</u>	4/3/7	0	0	0	0	0	0	
Bavlor	3/1/4	0	0	0	0	0	0	
TCU	5/1/6	0	0	0	0	0	1	
Texas Tech	5/1/6	0.5/1	0	0	0	0	1	
Texas	3/1/4	0	0	0	0	0	1	
Kansas	3/1/4	0	0	0	0	0	1	
lowa State	2/0/2	0	0	0	0	0	0	
Kansas State	4/0/4	0	0	0	0	0	0	
Totals	41/11/52	1/2	0	0	0	1	4	

#### 2015 Season-Game Bests

Unassisted Tackles	6 vs. Liberty
Assisted Tackles	
Total Tackles	
Tackles For Loss	0.5 vs. Georgia Southern, vs. Texas Tech
Sacks	
Forced Fumbles	
Fumble Recoveries	
Interceptions	1 vs. Georgia Southern
Pass Breakups	1 (4 times)
•	

#### **Career Highs**

Unassisted Tackles	
Assisted Tackles 3 vs. Alabama	('14), vs. Oklahoma State ('15)
Total Tackles7 vs. Liberty	('15), vs. Oklahoma State ('15)
Tackles For Loss	1 vs. Kansas State ('14)
Sacks	
Forced Fumbles	
Fumble Recoveries	
Interceptions	2 at Oklahoma State ('14)
Pass Breakups	1 (6 times)

#### Askew-Henry's Defensive Statistics

Year	GP .	T/A/TT	TFL	Sacks	INT	PB	FF	FR
2015	12	41/11/52	1/2	0	1	4	0	0
2014	13	36/9/45	1/3	0	2	2	0	0
Totals	25	77/20/97	2/5	0	3	6	0	0



# Jared BARBER

Height: 6-0 | Weight: 232 | Class: Redshirt Senior Last School: Davie | Hometown: Mocksville, N.C.

#### 2015 Notes

- Has played in 43 games and started 24
- Returned after missing the entire 2014 season with a knee injury suffered in 2013 against Texas
- Had a sack for a loss of seven yards, two tackles for loss and
- was second on the team with seven tackles at Kansas State
- Notched five tackles, one for a loss, vs. lowa State • Returned a fumble 42 yards for a touchdown and had six
- solo tackles vs. Texas
- Recorded a season-high-tying seven tackles vs. Texas Tech Had six tackles at TCU
- Had three tackles, including one for loss at Baylor
   Had a sack, three tackles for loss and seven total tackles, all season bests, vs. Oklahoma State
- Had six tackles and assisted on a sack at Oklahoma
- Had a team-high five tackles with a tackle for loss vs. Maryland
- Missed Liberty game after sustaining shoulder injury against Georgia Southern
- Had 1.5 tackles for loss of five yards and totalled three tackles vs. Georgia Southern

#### 2015 Game-Bv-Game

Opponent	UT/AT/TT	TFL	Sacks	FF	FR	Int	PBU	
Ga. Southern	2/1/3	1.5/5	0	0	0	0	0	
Liberty			DNP					_
Maryland	4/1/5	1/1	0	0	0	0	0	_
Oklahoma	1/5/6	0.5/2	0.5/2	0	0	0	0	_
Oklahoma St.	6/1/7	3/7	1.0/2	0	0	0	0	
Baylor	1/2/3	1/2	0	0	0	0	0	
TCU	3/3/6	0	0	0	0	0	0	_
Texas Tech	5/2/7	0	0	0	0	0	0	
Texas	6/0/6	0	0	0	1-42	0	0	
Kansas	1/1/2	0	0	0	0	0	0	
lowa State	4/1/5	1/1	0	0	0	0	0	
Kansas State	7/0/7	2/8	1/7	0	0	0	0	_
Totals	40/17/57	10/26	2.5/11	0	1-42	0	0	_

#### 2015 Season-Game Bests

Unassisted Tackles	7 at Kansas State
Assisted Tackles	
Total Tackles	7 (3 times)
Tackles For Loss	
Sacks	1.0 vs. Oklahoma State, at Kansas State
Forced Fumbles	
Fumble Recoveries	1 vs. Texas
Interceptions	
Pass Breakups	

#### Career Highs

8 at Baylor (13); vs. Texas ('13)
14 vs. Texas ('13)
3.0 vs. Oklahoma State ('15)
1 vs. Texas ('13)
1 (3 times)

#### **Barber's Defensive Statistics**

Year	GP	T/A/TT	TFL	Sacks	INT	PB	FF	FR
2015	11	40/17/57	10/26	2.5/11	0	0	0	1
2013	10	43/28/71	5/14	0	0	2	1	1
2012	10	18/16/34	2.5/13	1/9	0	1	0	1
2011	12	13/10/23	2/6	0	0	3	0	0
Totals	43	114/71/185	19.5/59	3.5/20	0	6	1	3



# AI-RasheedBENTC Height: 6-1 | Weight: 235 | Class: Redshirt Sophomore

Last School: Shabazz | Hometown: Newark, N.J.

#### 2015 Notes

- Has played in 25 career games with one start
- Had three tackles at TCU
- Had five tackles at Baylor
- ▶ Recorded three tackles with one TFL vs. Maryland
- Earned first start against Liberty
- Named WVU Defensive Player of the Game after finishing with seven tackles, including five solo and two TFLs
- Had two tackles, including one TFL vs. Georgia Southern

#### 2015 Game-Bv-Game

<b>Opponent</b>	UT/AT/TT	TFL	Sacks	FF	FR	Int	PBU	
Ga. Southern	2/0/2	1/3	0	0	0	0	0	
Liberty	5/2/7	2/4	0	0	0	0	0	
Maryland	2/1/3	1/1	0	0	0	0	0	
Oklahoma	0/0/0	0	0	0	0	0	0	
<u>Oklahoma St.</u>	1/0/1	0	0	0	0	0	0	
Baylor	4/1/5	0	0	0	0	0	0	
TCU	0/3/3	0	0	0	0	0	0	
Texas Tech	0/0/0	0	0	0	0	0	0	
Texas	0/0/0	0	0	0	0	0	0	
Kansas	0/0/0	0	0	0	0	0	0	
lowa State	0/0/0	0	0	0	0	0	0	
Kansas State	0/0/0	0	0	0	0	0	0	
Totals	14/7/21	4/8	0	0	0	0	0	

#### 2015 Season-Game Bests

Unassisted Tackles	5 vs. Liberty
Assisted Tackles	
Total Tackles	7 vs. Liberty
Tackles For Loss	
Sacks	
Forced Fumbles	
Fumble Recoveries	
Interceptions	
Pass Breakups	

#### **Career Highs**

Unassisted Tackles	
Assisted Tackles	
Total Tackles	7 vs. Liberty ('15)
Tackles For Loss	2.0 vs. Georgia Southern ('15)
Sacks	-
Forced Fumbles	
Fumble Recoveries	
Interceptions	
Pass Breakups	
-	

#### **Benton's Defensive Statistics**

Year	GP	T/A/TT	TFL	Sacks	INT	PB	FF FR
2015	12	14/7/21	4/8	0	0	0	0 0
2014	13	3/3/6	0	0	0	0	0 0
Totals	25	17/10/27	4/8	0	0	0	0 0





# **ChristianBROWN** Height: 6-2 | Weight: 290 | Class: Redshirt Junior

Last School: Bridgeton (NJ) | Hometown: Fort Myers, Fla.

# 2015 Notes

- Has played in 39 career games with 13 starts
- Had a tackle for loss with a season-high four solo tackles at Kansas State
- > Posted his second career sack for a loss of seven yards, assisted on a tackle for a loss and totaled a season-best five tackles vs. Iowa State
- Recorded his first career sack for a loss of eight yards with two total tackles at Kansas
- Had three tackles at TCU
- Finished with three tackles, including two solo at Baylor
- Recorded one tackle for loss vs. Liberty
- Had four tackles, three solo, vs. Georgia Southern

#### 2015 Game-By-Game

Opponent	UT/AT/TT	TFL	Sacks	FF	FR	Int	PBU	
Ga. Southern	3/1/4	0	0	0	0	0	0	
<u>Liberty</u>	2/0/2	1/2	0	0	0	0	0	
Maryland	2/0/2	0	0	0	0	0	0	
<u>Oklahoma</u>	0/0/0	0	0	0	0	0	0	
<u>Oklahoma St.</u>	1/1/2	0	0	0	0	0	0	
Baylor	2/1/3	0	0	0	0	0	0	
TCU	0/3/3	0	0	0	0	0	0	
Texas Tech	2/0/2	0	0	0	0	0	0	
Texas	1/0/1	0	0	0	0	0	0	
Kansas	2/0/2	1/8	1/8	0	0	0	0	
lowa State	3/2/5	1.5/7	1/7	0	0	0	0	
Kansas State	4/0/4	1/3	0	0	0	0	0	
Totals	22/8/30	4.5/20	2/15	0	0	0	0	

#### 2015 Season-Game Bests

Unassisted Tackles	4 at Kansas State
Assisted Tackles	3 at TCU
Total Tackles	5 vs. Iowa State
Tackles For Loss	1.5 vs. lowa State
Sacks	1.0 at Kansas, vs. Iowa State
Forced Fumbles	
Fumble Recoveries	
Interceptions	
Pass Breakups	

#### **Career Highs**

Unassisted Tackles	5 vs. Texas A&M ('14)
Assisted Tackles	
Total Tackles	
Tackles For Loss	
Sacks	1 at Kansas ('15), vs. Iowa State ('15)
Forced Fumbles	
Fumble Recoveries	
Interceptions	
	1 at Maryland ('14)

#### **Brown's Defensive Statistics**

Year	GP	T/A/TT	TFL	Sacks	INT	PB	FF FR
2015	12	22/8/30	4.5/20	2/15	0	0	0 0
2014	12	13/8/21	0	0	0	1	0 0
2013	4	1/2/3	0	0	0	0	0 0
2012	11	8/3/11	2/2	0	0	0	1 0
Totals	39	44/21/65	6.5/22	2/15	0	1	1 0



# Isaiah**BRUCE**

Height: 6-1 | Weight: 238 | Class: Redshirt Senior Last School: Providence | Hometown: Jackonsville, Fla.

### 2015 Notes

- Has played in 49 career games and started 20
- Had a season-best four solo tackles vs. Iowa State
- Assisted on season-best two tackles at Kansas
- Had a tackle for a loss of two yards vs. Texas
- Had a solo tackle vs. Texas Tech
- Recorded one solo tackle at Baylor ▶ Posted one tackle vs. Maryland

#### 2015 Game-By-Game

<u>Opponent</u>	UT/AT/TT	TFL	Sacks	FE	FR	Int	PBU	
Ga. Southern	0/0/0	0	0	0	0	0	0	
Liberty	0/0/0	0	0	0	0	0	0	
Maryland	1/0/1	0	0	0	0	0	0	
Oklahoma	0/0/0	0	0	0	0	0	0	
<u>Oklahoma St.</u>	0/0/0	0	0	0	0	0	0	
Baylor	1/0/1	0	0	0	0	0	0	
TCU	0/0/0	0	0	0	0	0	0	
Texas Tech	1/0/1	0	0	0	0	0	0	
Texas	1/0/1	1/2	0	0	0	0	0	
Kansas	0/2/2	0	0	0	0	0	0	
lowa State	4/0/4	0	0	0	0	0	0	
Kansas State	0/0/0	0	0	0	0	0	0	
Totals	8/2/10	1/2	0	0	0	0	0	

#### 2015 Season-Game Bests


Unassisted Tackles	4 vs. Iowa State
Assisted Tackles	2 at Kansas
Total Tackles	
Tackles For Loss	1 vs. Texas
Sacks	
Forced Fumbles	
Fumble Recoveries	
Interceptions	
Pass Breakups	

#### Career Highs

Unassisted Tackles	
Assisted Tackles	9 vs. Marshall ('12)
Total Tackles	
Tackles For Loss	
Sacks	0.5 vs. JMU ('12)
Forced Fumbles	
Fumble Recoveries	
Interceptions	1 vs. TCU ('12), Syracuse ('12)
Pass Breakups	

#### **Bruce's Defensive Statistics**

Year	GP	T/A/TT	TFL	Sacks	INT	PB	FF	FR
2015	12	8/2/10	1/2	0	0	0	0	0
2014	13	11/4/15	3.5/11	0	0	1	0	0
2013	11	26/17/43	5/18	0	0	0	3	2
2012	13	51/43/94	6.5/17	0.5/1	2/12	3	0	2
Totals	49	96/66/162	16/48	0.5/1	2/12	4	3	4



# Terrell**CHESTN** Height: 5-11 | Weight: 193 | Class: Redshirt Senior Last School: Pottsgrove | Hometown: Pottstown, Pa.

#### 2015 Notes

- Has played in 39 career games and started 25
- Ranks No. 7 in the Big 12 in interceptions per game (0.3) and is No. 8 in total interceptions (3)
- Notched a career-high-tying five solo tackles with a pass breakup at Kansas State
- Returned an interception 32 yards for a touchdown, forced a fumble and had two solo tackles at Kansas
- ▶ Had five tackles, four solo, vs. Texas
- Posted two solo tackles, before leaving game with shoulder
- injury at Baylor Had an interception, five pass break-ups and seven tackles,
- all career bests, vs. Oklahoma State
- Had an interception, forced a fumble and recorded two tackles with one TFL vs. Maryland
- Forced fumble against Maryland turned sure touchdown into touchback
- Posted three tackles and one pass breakup vs. Liberty
  - > Tied a career-high with five solo tackles vs. Ga. Southern

#### 2015 Game-By-Game

<b>Opponent</b>	UT/AT/TT	TFL	Sacks	FF	FR	Int	PBU	
Ga. Southern	5/0/5	0	0	0	0	0	0	
Libertv	2/1/3	0	0	0	0	0	1	
Maryland	2/0/2	1/2	0	1	0	1	0	
Oklahoma	1/0/1	0	0	0	0	0	0	
Oklahoma St.	5/2/7	0	0	0	0	1	5	
Bavlor	2/0/2	0	0	0	0	0	0	
TCU	2/0/2	0	0	0	0	0	0	
Texas Tech			DNP					
Texas	4/1/5	0	0	0	0	0	0	
Kansas	2/0/2	0	0	1	0	1	0	
lowa State	1/0/1	0	0	0	0	0	2	
Kansas State	5/0/5	0	0	0	0	0	1	
Totals	31/4/35	1/2	0	2	0	3	9	

#### 2015 Season-Game Bests

Unassisted Tackles	
Assisted Tackles	2 vs. Oklahoma State
Total Tackles	
Tackles For Loss	1 vs. Maryland
Sacks	
Forced Fumbles	1 vs. Maryland, at Kansas
Fumble Recoveries	
Interceptions	1 (3 times)
Pass Breakups	5 vs. Oklahoma State

#### Career Highs

Unassisted Tackles	5 (4 times)
Assisted Tackles	3 vs. Alabama ('14); at Maryland ('14)
Total Tackles	
Tackles For Loss	1 vs. Kansas ('12); vs. Maryland ('15)
Sacks	
Forced Fumbles	1 (4 times)
Fumble Recoveries	
Interceptions	
Pass Breakups	5 vs. Oklahoma State ('15)

#### **Chestnut's Defensive Statistics**

Year	GP	T/A/TT	TFL	Sacks	INT	PB	FF	FR
2015	11	31/4/35	1/2	0	3	9	2	0
2014	12	25/10/35	0	0	1	7	0	1
2013	10	7/3/10	0	0	0	0	1	0
2012	6	3/3/6	1/4	0	0	2	0	0
Totals	39	66/20/86	2/6	0	4	18	3	1





Height: 6-1 | Weight: 209 | Class: Senior Last School: Apopka | Hometown: Apopka, Fla.

#### 2015 Notes

- Has played in 47 career games and started 28
- Had three tackles and a pair of pass breakups at Kansas State
   Returned an interception 25 yards and had two tackles vs.
- Returned a lowa State
- Led the team with a career-best nine tackles, one for a loss, vs. Texas Tech
- Had a team-high seven solo tackles, two for loss, at TCU
- Had five solo tackles and a pass breakup at Baylor
- Had two tackles for loss and six tackles vs. Oklahoma State
- Recorded seven tackles and an exact seven tackles are seven tackles and an exact seven tackles are seven tackle
- up vs. Maryland
- Had four tackles, assisted on one tackle for loss and had one pass breakup vs. Georgia Southern

# 2015 Game-By-Game

Opponent	UT/AT/TT	TFL	Sacks	FF	FR	Int	PBU	
Ga. Southern	2/2/4	0.5/1	0	0	0	0	1	
Liberty	0/1/1	0	0	0	0	0	0	
Maryland	1/0/1	1/5	0	0	0	1	1	
Oklahoma	5/2/7	0	0	0	0	0	1	
Oklahoma St.	3/3/6	2/2	0	0	0	0	1	
Baylor	5/0/5	0	0	0	0	0	1	
TCU	7/0/7	2/6	0	0	0	0	0	
Texas Tech	8/1/9	1/1	0	0	0	0	0	
Texas	3/1/4	0	0	0	0	0	0	
Kansas	1/0/1	0	0	0	0	0	1	
lowa State	2/0/2	0	0	0	0	1	0	
Kansas State	3/0/3	0	0	0	0	0	2	
Totals	40/10/50	6.5/15	0	0	0	2	8	

#### 2015 Season-Game Bests

Unassisted Tackles	8 vs. Texas Tech
Assisted Tackles	3 vs. Oklahoma State
Total Tackles	9 vs. Texas Tech
Tackles For Loss	2 vs. Oklahoma State, at TCU
Sacks	
Forced Fumbles	
Fumble Recoveries	
Interceptions	1 vs. Maryland, vs. Iowa State
Pass Breakups	2 at Kansas State

#### **Career Highs**

Unassisted Tackles	8 vs. Texas Tech ('15)
Assisted Tackles	3 vs. JMU ('12), vs. Oklahoma State ('15)
Total Tackles	9 vs. Texas Tech ('15)
Tackles For Loss	
Sacks	
Forced Fumbles	
Fumble Recoveries	
Interceptions	
	2 (5 times)

#### **Dillon's Defensive Statistics**

Year	GP	T/A/TT	TFL	Sacks	INT	PB	FF	FR
2015	12	40/10/50	6.5/15	0	2	8	0	0
2014	13	43/19/62	7.5/18	0.5/4	3	7	0	0
2013	9	23/5/28	3/8	0	0	6	0	1
2012	13	14/6/20	0	0	0	0	1	0
Totals	47	120/40/160	17/41	05/4	5	21	1	1



# Jarrod**HARPER**

Height: 6-1 | Weight: 211 | Class: Redshirt Senior Last School: Mountain Ridge | Hometown: Frostburg, Md.

#### 2015 Notes

- ▶ Has played in 37 career games with eight starts
- ► Had a career-high-tying five solo tackles vs. Iowa State
- Recovered his first career fumble and had two solo tackles at Kansas
- Had three tackles vs. Texas
- Posted five tackles, his second-highest total of the season, with one for a loss of three yards vs. Texas Tech
- Recorded three tackles and two pass breakups at TCU
- Had three tackles, one for a loss of five yards at Baylor
- Made his first career start and had a career-best six tackles with two pass break-ups vs. Oklahoma State
- Had three tackles against Georgia Southern

## 2015 Game-By-Game

Opponent	UT/AT/TT	TFL	Sacks	FF	FR	Int	PBU	
Ga. Southern	2/1/3	1/2	0	0	0	0	0	
Liberty	0/0/0	0	0	0	0	0	0	
Maryland	1/0/1	0	0	0	0	0	0	
Oklahoma	0/0/0	0	0	0	0	0	0	
<u>Oklahoma St.</u>	5/1/6	0	0	0	0	0	2	
Baylor	2/1/3	1/5	0	0	0	0	0	
TCU	2/1/3	0	0	0	0	0	2	
Texas Tech	3/2/5	1/3	0	0	0	0	0	
Texas	2/1/3	0	0	0	0	0	0	
Kansas	2/0/2	0	0	0	1	0	0	
lowa State	5/0/5	0	0	0	0	0	0	
Kansas State	2/0/2	0	0	0	0	0	0	
Totals	26/7/33	3/10	0	0	1	0	4	

#### 2015 Season-Game Bests

Unassisted Tackles	5 vs. Oklahoma State, vs. Iowa State
Assisted Tackles	2 vs. Texas Tech
Total Tackles	6 vs. Oklahoma State
Tackles For Loss	1 (3 times)
Sacks	
Forced Fumbles	
Fumble Recoveries	1 at Kansas
Interceptions	
	2 vs. Oklahoma State, at TCU

#### **Career Highs**

careeringits	
Unassisted Tackles	5 vs. Oklahoma St. ('15), vs. Iowa St. ('15)
Assisted Tackles	
Total Tackles	6 vs. Oklahoma State ('15)
Tackles For Loss	
Sacks	1 vs. Towson ('14)
Forced Fumbles	1 at Kansas ('13)
Fumble Recoveries	1 at Kansas ('15)
Interceptions	
	2 vs. Oklahoma State ('15), at TCU ('15)

#### **Harper's Defensive Statistics**

Year	GP	T/A/TT	TFL	Sacks	INT	PB	FF FR
2015	12	26/7/33	3/10	0	0	4	0 1
2014	13	9/4/13	1/9	1/9	0	0	0 0
2013	12	6/4/10	0	0	0	0	1 0
Totals	37	41/15/56	4/19	1/9	0	4	1 1



# KarlJOSEPH Height: 5-11 | Weight: 200 | Class: Senior Last School: Edgewater | Hometown: Orlando, Fla.

#### 2015 Notes

- Sustained season-ending right knee injury on Oct. 6 in a non-contact drill during practice
- Started all 42 games of his career
- At the time of his injury, ranked No. 1 nationally with 1.3 interceptions per game, No. 27 nationally with one fumble recovered and was No. 23 in the NCAA, No. 1 in the Big 12 with 1.5 passes defended per game
- ▶ Had an interception and a sack with five tackles at Oklahoma
- Finished with four tackles, had an interception and one tackle for loss vs. Maryland
- Recorded three solo tackles against Liberty
- Named FWAA National Player of the Week for performance against Georgia Southern; also Jim Thorpe National and Big 12 Defensive Player of the Week
- Had a career-best three interceptions and led the team with eight tackles, seven solo vs. Georgia Southern
- First WVU player since 1994 to have three interceptions in a game and third all-time to have three in a quarter

#### 2015 Game-By-Game

<b>Opponent</b>	UT/AT/TT	TFL	Sacks	FF	FR	Int	PBU	_
Ga. Southern	7/1/8	0	0	0	1	3/0	0	_
Liberty	3/0/3	0	0	0	0	0	0	_
Maryland	2/2/4	1/1	0	0	0	1	0	_
Oklahoma	3/2/5	1/8	1/8	0	0	1/7	1	_
Oklahoma St.			DNP					
Bavlor			DNP					_
TCU			DNP					
Texas Tech			DNP					
Texas			DNP					_
Kansas			DNP					
lowa State			DNP					
Kansas State			DNP					_
Totals	15/5/20	2/9	1/8	0	1	5/7	1	

#### 2015 Season-Game Bests

Unassisted Tackles	
Assisted Tackles	
Total Tackles	
Tackles For Loss	1, vs. Maryland; at Oklahoma
Sacks	1 at Oklahoma
Forced Fumbles	
Fumble Recoveries	1 vs. Georgia Southern
Interceptions	3 vs. Georgia Southern
Pass Breakups	1 at Oklahoma

#### Career Highs

Assisted Tackles	7 vs. Alabama ('14)
Total Tackles	
Tackles For Loss	
Sacks	1 vs. Maryland ('12); at Oklahoma ('15)
Forced Fumbles	
Fumble Recoveries	
Interceptions	
Pass Breakups 2 vs. O	klahoma State ('13), at Iowa State ('14)

#### Joseph's Defensive Statistics

acks INT	T PB	FF	FR
1/8 5/7	7 1	0	1
0 0	1	3	0
0 1/1	14	2	4
1/12 2/2	26	3	1
.0/20 8/4	0 12	8	6
	1/8         5/7           0         0           0         1/1           1/12         2/2	1/8     5/7     1       0     0     1       0     1/11     4       1/12     2/22     6	initial         Initial         PR         FF           1/8         5/7         1         0           0         0         1         3           0         1/11         4         2           1/12         2/22         6         3           .0/20         8/40         12         8



# **EricKINSEY** Height: 6-3 | Weight: 280 | Class: Senior

Last School: Miami Northwestern | Hometown: Miami, Fla.

#### 2015 Notes

- Has played in 44 career games and started four
- Had a tackle for loss with two solo tackles, both tying career highs, at Kansas State
- Assisted on a sack for a loss of four yards vs. Iowa State
- Recorded a solo tackle at Kansas
- Had one tackle for loss with two total tackles at TCU Assisted on three tackles at Oklahoma
- Recorded three tackles and a pass breakup vs. Maryland
- Posted a career-best five tackles vs. Georgia Southern

#### 2015 Game-By-Game

Opponent	UT/AT/TT	TFL	Sacks	FF	FR	Int	PBU	
Ga. Southern	1/4/5	0.5/2	0	0	0	0	0	
Liberty	0/0/0	0	0	0	0	0	0	
Maryland	2/1/3	0	0	0	0	0	1	
Oklahoma	0/3/3	0	0	0	0	0	0	
<u>Oklahoma St.</u>	0/0/0	0	0	0	0	0	0	
Baylor	0/1/1	0	0	0	0	0	0	
TCU	1/1/2	1/1	0	0	0	0	0	
Texas Tech	0/0/0	0	0	0	0	0	0	
Texas	0/0/0	0	0	0	0	0	0	
Kansas	1/0/1	0	0	0	0	0	0	
lowa State	0/1/1	0.5/4	0.5/4	0	0	0	0	
Kansas State	2/0/2	1/1	0	0	0	0	0	
Totals	7/11/18	3/8	0.5/4	0	0	0	1	

#### 2015 Season-Game Bests

Unassisted Tackles	2 vs. Maryland, at Kansas State
Assisted Tackles	
Total Tackles	
Tackles For Loss	1 at TCU, at Kansas State
Sacks	0.5 vs. Iowa State
Forced Fumbles	
Fumble Recoveries	
Interceptions	

#### **Career Highs**

Unassisted Tackles	
Assisted Tackles	
Total Tackles	5 vs. Georgia Southern ('15)
Tackles For Loss	
Sacks	1 vs. Iowa State ('13)
Forced Fumbles	
Fumble Recoveries	
Interceptions	
	1 (4 times)

#### **Kinsev's Defensive Statistics**

Year	GP	T/A/TT	TFL	Sacks	INT	PB	FF F	<u>R_</u>
2015	12	7/11/18	3/8	0.5/4	0	1	0 (	)
2014	9	2/3/5	1/7	0	0	0	0 (	)
2013	10	8/7/15	3/8	1	0	1	0 (	)
2012	13	2/2/4	0	0	0	2	0 (	)
Totals	44	19/23/42	7/23	15/4	0	4	0 0	)



# Nick**KWIATKOSK** Height: 6-2 | Weight: 238 | Class: Redshirt Senior Last School: Bethel Park | Hometown: Bethel Park, Pa.

#### 2015 Notes

- Has played in 47 career games and started 36
- Leads the WVU defense in tackles with 80 tackles
- Was invited to play in the Senior Bowl Ranks No. 8 in the Big 12 in interceptions (3) and
- interceptions per game (0.3)
- Had an interception, a season-best two TFL, a sack and a team- and season-high eight solo tackles at Kansas State
- > Was second on the team with seven tackles and had two
- pass breakups vs. Iowa State Had a sack for a loss of 12 yards with three tackles at Kansas
- Had an interception, forced a fumble and led the team with nine tackles, one for a loss, vs. Texas Recorded seven tackles, tied for his second highest total of
- the season, and assisted on a tackle for loss vs. Texas Tech Had a team-high-tying seven tackles at TCU
- Had six tackles, including five solo and one for loss, at Baylor Had an interception and four tackles vs. Oklahoma State
- Had a sack, recovered a fumble and led the team with 11 tackles at Oklahoma
- Had four solo tackles, one for a loss, vs. Maryland > Posted seven tackles, five solo with one tackle for loss for four yards vs. Liberty
- Had seven tackles and 1.5 tackles for loss vs. Georgia Southern

#### 2015 Game-By-Game

Opponent	UT/AT/TT	TFL	Sacks	FF	FR	Int	PBU	_
Ga. Southern	5/2/7	1.5/7	0	0	0	0	0	_
Libertv	5/2/7	1/4	0	0	0	0	0	_
Marvland	4/0/4	1/1	0	0	0	0	0	_
Oklahoma	2/9/11	1/6	1/6	0	1	0	0	
Oklahoma St.	4/0/4	0	0	0	0	1	1	
Bavlor	5/1/6	1/1	0	0	0	0	0	_
TCU	6/1/7	0	0	0	0	0	0	
Texas Tech	4/3/7	0.5/0	0	0	0	0	1	
Texas	7/2/9	1/3	0	1	0	1	1	_
Kansas	2/1/3	1/12	1/12	0	0	0	0	
lowa State	5/2/7	0	0	0	0	0	2	
Kansas State	8/0/8	2/10	1/7	0	0	1	2	_
Totals	57/23/80	10/44	3/25	1	1	3	7	

#### 2015 Season-Game Bests

Lotio Scusoff Guille Scoto	
Unassisted Tackles	8 at Kansas State
Assisted Tackles	
Total Tackles	11 at Oklahoma
Tackles For Loss	2 at Kansas State
Sacks	1 (3 times)
Forced Fumbles	1 vs. Texas
Fumble Recoveries	1 at Oklahoma
Interceptions	1 (3 times)
	2 vs. Iowa State, at Kansas State

## **Career Highs**

Unassisted Tackles	
Assisted Tackles	
Total Tackles	
Tackles For Loss	
Sacks	
Forced Fumbles	1 (3 times)
Fumble Recoveries	1 at Kansas ('13), at Oklahoma
Interceptions	1 (6 times)
Pass Breakups	

#### Kwiatkoski's Defensive Statistics

Year	GP	T/A/TT	TFL	Sacks	INT	PB	FF	FR
2015	12	57/23/80	10/44	3/25	3	7	1	1
2014	13	71/32/103	11.5/25	0.5/1	0	4	0	0
2013	10	54/32/86	6.5/20	2/2	3	0	2	1
2012	12	17/11/28	0	0	0	3	0	0
Totals	47	199/98/297	28/89	5.5/28	6	14	3	2



Edward**MULDROW** Height: 6-3 | Weight: 210 | Class: Senior Last School: Copiah-Lincoln CC | Hometown: Snellville, Ga.

#### 2015 Notes

- Has played in 24 career games and started 10
- Had three solo tackles and a forced fumble vs. Iowa State
- Recorded a career-high-tying four tackles at Kansas, tied for second on the team
- Season and career-high six tackles against Texas Tech
- Finished with a sack for six yards against Texas Tech
  Four solo tackles at Baylor, including a sack for six yards
  Had three tackles at Oklahoma
- Finished with a tackle for loss for three yards against Liberty

#### 2015 Game-By-Game

<b>Opponent</b>	UT/AT/TT	TFL	Sacks	FF	FR	Int	PBU	
Ga. Southern			DNP					
Liberty	1/0/1	1/3	0	0	0	0	0	
Maryland	1/0/1	0	0	0	0	0	0	
Oklahoma	1/2/3	0	0	0	0	0	0	
<u>Oklahoma St.</u>	0/0/0	0	0	0	0	0	0	
Baylor	4/0/4	1/6	1/6	0	0	0	0	
TCU	2/1/3	0	0	0	0	0	0	
Texas Tech	3/3/6	1/6	1/6	0	0	0	0	
Texas	0/1/1	0	0	0	0	0	0	
Kansas	4/0/4	0	0	0	0	0	0	
lowa State	3/0/3	0	0	1	0	0	0	
Kansas State	1/0/1	0	0	0	0	0	0	
Totals	20/7/27	3/15	2/12	1	0	0	0	

#### 2015 Season-Game Bests

Loris season dame sests	
Unassisted Tackles	4 at Baylor, at Kansas
Assisted Tackles	
Total Tackles	6 vs. Texas Tech
Tackles For Loss	
Sacks	1 at Baylor; vs. Texas Tech
Forced Fumbles	
Fumble Recoveries	
Interceptions	
Pass Breakups	

#### Career Highs

Unassisted Tackles Assisted Tackles Total Tackles Tackles For Loss Sacks Sor Loss Forced Fumbles Fumble Recoveries Interceptions	
Interceptions Pass Breakups	

#### **Muldrow's Defensive Statistics**

Year	GP	T/A/TT	TFL	Sacks	INT	PB	FF	FR
2015	11	20/7/27	3/15	2/12	0	0	0	0
2014	13	23/7/30	4/10	1.5/6	0	2	0	0
Totals	24	43/14/57	7/25	3.5/18	0	2	0	0



NobleNWACHUKWU Height: 6-2 | Weight: 271 | Class: Redshirt Junior Last School: Wylie | Hometown: Wylie, Texas

#### 2015 Notes

- ▶ Has played in 34 career games and started 25
- Is No. 2 in the Big 12 and No. 29 nationally in sacks (0.71)
- Led the team with a career-high-tying three tackles for loss with a sack and six solo tackles at Kansas State
- Had a sack for a loss of eight yards, assisted on a tackle for a loss of a yard and had six total tackles vs. lowa State
- Posted a career-best three sacks with four tackles vs. Texas
   Recorded a sack for a loss of five yards and five tackles, his
- second highest total of the season, vs. Texas Tech Had a sack, two tackles for loss and seven total tackles at TCU
- Had a tackle for loss and three total tackles vs. Oklahoma St.
- Assisted on a sack and had four tackles at Oklahoma
- Posted three tackles and a pass breakup vs. Maryland
- Recorded three tackles vs. Liberty
- Had one sack for a loss of four yards and forced a fumble vs. Georgia Southern

#### 2015 Game-By-Game

Opponent	UT/AT/TT	TFL	Sacks	FF	FR	Int	PBU	
Ga. Southern	1/0/1	1/4	1/4	1	0	0	0	
Liberty	2/1/3	0	0	0	0	0	0	
Maryland	3/0/3	0	0	0	0	0	1	
Oklahoma	1/3/4	0.5/2	0.5/2	0	0	0	0	
<u>Oklahoma St.</u>	3/0/3	1/2	0	0	0	0	0	
Baylor	0/0/0	0	0	0	0	0	0	
TCU	4/3/7	2/8	1/7	0	0	0	0	
Texas Tech	4/1/5	1/5	1/5	0	0	0	0	
Texas	4/0/4	3/12	3/12	0	0	0	0	
Kansas	0/0/0	0	0	0	0	0	0	
lowa State	4/2/6	1.5/9	1/8	0	0	0	0	
Kansas State	6/0/6	3/10	1/8	0	0	0	0	
Totals	32/10/42	13/52	8.5/46	1	0	0	1	

#### 2015 Season-Game Bests

Unassisted Tackles Assisted Tackles	6 at Kansas State 
Total Tackles	
Tackles For Loss	
Sacks	
Forced Fumbles	1 vs. Georgia Southern
Fumble Recoveries	
Interceptions	
Pass Breakups	1 vs. Maryland
Career Bests	6 at Kansas State (*15)

Unassisted Tackles	6 at Kansas State ('15)
Assisted Tackles	
	7 at TCU ('15)
Tackles For Loss	vs. Texas ('15), at Kansas State ('15)
Sacks	
Forced Fumbles1 vs. lo	owa St. ('13), vs. Ga. Southern ('15)
Fumble Recoveries	
Interceptions	

#### Nwachukwu's Defensive Statistics

34

Year	GP	T/A/TT	TFL	Sacks	INT	PB	FF	FR
2015	12	32/10/42	13/52	8.5/46	0	1	1	0
2014	13	21/13/34	8/30	2/16	0	4	0	0
2013	9	4/1/5	1/8	1/8	0	0	1	0
Totals	34	57/24/82	22/90	11.5/70	0	5	2	0



# Shaq**PETTEWAY**

Height: 6-0 | Weight: 232 | Class: Redshirt Senior Last School: Steubenville | Hometown: Steubenville, Ohio

#### 2015 Notes

- Has played in 50 career games and has 12 starts
   Had a career-high-tying 1.5 sacks, a career-best 2.5 tackles
- for loss and eight tackles, all team highs, vs. lowa State > Was second on the team with a season-high-tying eight
- tackles, one for a loss, vs. Texas
- Posted three solo tackles, with one for a loss, vs. Texas Tech
  Pagerded two tackles, one for a loss at TCU
- Recorded two tackles, one for a loss, at TCU
  Lod the team with a career best eight sole tackles at Pavle
- Led the team with a career-best eight solo tackles at Baylor
   Had eight tackles with a pass breakup vs. Oklahoma State
- Had two tackles for loss, including a sack, with five tackles at Oklahoma
- Had one sack and three tackles vs. Maryland
- Had three tackles, all solo, vs. Liberty
- Had four tackles vs. Georgia Southern

#### 2015 Game-By-Game

<b>Opponent</b>	UT/AT/TT	TFL	Sacks	FF	FR	Int	PBU
Ga. Southern	2/2/4	0	0	0	0	0	0
Liberty	3/0/3	0	0	0	0	0	0
Maryland	2/1/3	1/7	1/7	0	0	0	0
Oklahoma	2/3/5	2/8	1/7	0	0	0	0
<u>Oklahoma St.</u>	6/2/8	0	0	0	0	0	1
Baylor	8/0/8	1/1	0	0	0	0	0
TCU	2/0/2	1/1	0	0	0	0	0
Texas Tech	3/0/3	1/2	0	0	0	0	0
Texas	5/3/8	1/1	0	0	0	0	0
Kansas	3/0/3	0	0	0	0	0	0
lowa State	6/2/8	2.5/9	1.5/7	0	0	0	0
Kansas State	3/0/3	0	0	0	0	0	0
Totals	45/13/58	9.5/29	3.5/21	0	0	0	1

#### 2015 Season-Game Bests

Unassisted Tackles	8 at Baylor
Assisted Tackles	3 at Oklahoma, vs. Texas
Total Tackles	8 (4 times)
Tackles For Loss	
Sacks	1.5 vs. lowa State
Forced Fumbles	
Fumble Recoveries	
Interceptions	
Pass Breakups	

#### Career Bests

career bests	
Unassisted Tackles	8 at Baylor ('15)
Assisted Tackles	5 at Iowa State ('14)
Total Tackles	10 vs. TCU ('12)
Tackles For Loss	2.5 vs. Iowa State ('15)
Sacks	1.5 vs. TCU ('12), vs. Iowa State ('15)
Forced Fumbles	
Fumble Recoveries	
Pass Breakups	2 vs. Oklahoma ('12)

#### **Petteway's Defensive Statistics**

Year	GP	T/A/TT	TFL	Sacks	INT	PB	FF	FR
2015	12	45/13/58	9.5/29	3.5/21	0	1	0	0
2014	13	32/7/39	4/10	1/4	0	1	0	0
2012	13	26/16/42	4.5/17	1.5/14	0	3	0	0
2011	12	5/3/8	0	0	0	0	0	0
Totals	50	108/39/147	18/56	6/39	0	5	0	0



# KyleROSE Height: 6-4 | Weight: 295 | Class: Redshirt Senior Last School: Centerville | Hometown: Centerville, Ohio

#### 2015 Notes

- Has played in 50 career games and started 32
- Posted a tackle for loss and four solo tackles at Kansas State
   Recorded a sack for a loss of 14 yards and had three solo tackles vs. lowa State
- Had a career-high two sacks and three total solo tackles at Kansas
- Posted three tackles vs. Texas
- Had four solo tackles vs. Texas Tech
- Finished with four tackles at TCU
- Recorded a sack and five tackles vs. Oklahoma State
- ▶ Had three tackles at Oklahoma
- Had six solo tackles vs. Liberty
- Posted six tackles, third on the team, vs. Georgia Southern

#### 2015 Game-By-Game

Opponent	UT/AT/TT	TFL	Sacks	FF	FR	Int	PBU	
<u>Ga. Southern</u>	3/3/6	0	0	0	0	0	0	
Liberty	6/0/6	0	0	0	0	0	0	
Maryland	1/0/1	0	0	0	0	0	0	
Oklahoma	2/1/3	0	0	0	0	0	0	
<u>Oklahoma St.</u>	5/0/5	1/5	1/5	0	0	0	0	
Baylor	1/0/1	0	0	0	0	0	0	
TCU	2/2/4	0	0	0	0	0	0	
Texas Tech	4/0/4	0	0	0	0	0	0	
Texas	2/1/3	0	0	0	0	0	0	
Kansas	3/0/3	2/9	2/9	0	0	0	0	
lowa State	3/0/3	1/14	1/14	0	0	0	0	
Kansas State	4/0/4	1/2	0	0	0	0	0	
Totals	36/7/43	5/30	4/28	0	0	0	0	

#### 2015 Season-Game Bests

Unassisted Tackles	6 vs. Liberty
Assisted Tackles	
Total Tackles	6 vs. Georgia Southern, vs. Liberty
Tackles For Loss	
Sacks	2 at Kansas
Forced Fumbles	
Fumble Recoveries	
Interceptions	
Pass Breakups	

#### Career Highs

Unassisted Tackles	6 vs. Liberty ('15)
Assisted Tackles	
Total Tackles	
Tackles For Loss	2 at Oklahoma ('13), at Kansas ('15)
Forced Fumbles	
Interceptions	

#### **Rose's Defensive Statistics**

Year	GP	T/A/TT	TFL	Sacks	INT	PB	FF FR
2015	12	36/7/43	5/30	4/28	0	0	0 0
2014	13	19/16/35	1/1	0	0	0	0 0
2013	12	29/20/49	8.5/31	1/7	0	1	0 1
2012	13	14/11/25	0	0	0	2	0 0
Totals	50	98/54/152	14.5/62	5/35	0	3	0 1



# Rick**RUMPH III**

Height: 5-11 | Weight: 185 | Class: Senior Last School: Mainland | Hometown: Daytona Beach, Fla.

#### 2015 Notes

- ▶ Has played in 41 career games with two starts
- Made his second career start and had a tackle vs. Iowa State
- Recorded a pair of solo tackles vs. Texas
- Made his first career start against Texas Tech and had a career-high-tying six tackles with his first tackle for loss
- Missed TCU game due to a death in his family
- Had two tackles vs. Oklahoma State
- Posted two tackles vs. Maryland
- Notched his first tackle of the year vs. Liberty

#### 2015 Game-By-Game

<u>Opponent</u>	UT/AT/TT	TFL	Sacks	FF	FR	Int	PBU	
Ga. Southern	0/0/0	0	0	0	0	0	0	
Liberty	1/0/1	0	0	0	0	0	0	
Maryland	1/1/2	0	0	0	0	0	0	
Oklahoma	1/0/1	0	0	0	0	0	0	
<u>Oklahoma St.</u>	2/0/2	0	0	0	0	0	0	
Baylor	0/1/1	0	0	0	0	0	0	
TCU			DNP					
Texas Tech	5/1/6	1/1	0	0	0	0	0	
Texas	2/0/2	0	0	0	0	0	0	
Kansas	1/0/1	0	0	0	0	0	0	
lowa State	1/0/1	0	0	0	0	0	0	
Kansas State	1/0/1	0	0	0	0	0	0	
Totals	15/3/18	1/1	0	0	0	0	0	

#### 2015 Season-Game Bests

Unassisted Tackles	5 vs. Texas Tech
Assisted Tackles	1 (3 times)
Total Tackles	
Tackles For Loss	1 vs. Texas Tech
Sacks	
Forced Fumbles	
Fumble Recoveries	
Interceptions	
Pass Breakups	

#### **Career Highs**

	6 vs. Baylor ('14) 3 at Oklahoma ('13)
	6 vs. Baylor ('14), vs. Texas Tech ('15)
Tackles For Loss	1 vs. Texas Tech ('15)
Sacks	
Forced Fumbles	1 at Texas Tech ('12)
Fumble Recoveries	
Interceptions	1 vs. Kansas State ('14)
Pass Breakups	

#### **Rumph's Defensive Statistics**

Year	GP	T/A/TT	TFL	Sacks	INT	PB	FF FR
2015	11	15/3/18	1/1	0	0	0	0 0
2014	13	17/5/22	0	0	1	0	0 0
2013	9	3/3/6	0	0	0	0	0 0
2012	9	6/3/9	0	0	0	0	0 1
Totals	41	40/14/54	1/1	0	1	0	0 1



# JeremyTYLER Height: 5-11 | Weight: 206 | Class: Junior

Height: 5-11 | Weight: 206 | Class: Junior Last School: Martin Luther King | Hometown: Lithonia, Ga.

#### 2015 Notes

- Has played in 31 career games and started one
- Had a season-high-tying three solo tackles at Kansas State
   Forced his second career fumble and recovered his first vs. lowa State
- Recorded a solo tackle and a pass breakup at Kansas
- Notched two solo tackles vs. Texas
- Missed the Texas Tech game due to a death in his family
- Had a pair of solo tackles at TCU
- ▶ Had three solo tackles at Baylor
- Recorded first career interception vs. Maryland and returned it 19 vards
- Had four tackles vs. Georgia Southern

#### 2015 Game-By-Game

 Opponent
 UT/AT/TT
 TFL
 Sacks
 FF
 FR
 Int
 PBU

 Ga. Southern
 3/1/4
 0
 0
 0
 0
 0
 0

 Liberty
 0/0/0
 0
 0
 0
 0
 0
 0

Liberty	0/0/0	0	0	0	0	0	0	
Maryland	0/0/0	0	0	0	0	1/19	0	
Oklahoma	0/0/0	0	0	0	0	0	0	
<u>Oklahoma St.</u>	0/0/0	0	0	0	0	0	0	
Baylor	3/0/3	0	0	0	0	0	0	
TCU	2/0/2	0	0	0	0	0	0	
Texas Tech			DNP					
Texas	2/0/2	0	0	0	0	0	0	
Kansas	1/0/1	0	0	0	0	0	1	
lowa State	1/0/1	0	0	1	1	0	0	
Kansas State	3/0/3	0	0	0	0	0	0	
Totals	15/1/16	0	0	1	1	1/19	1	

#### 2015 Season-Game Bests

Unassisted Tackles	3 (3 times)
Assisted Tackles	1 vs. Georgia Southern
Total Tackles	4 vs. Georgia Southern
Tackles For Loss	-
Sacks	
Forced Fumbles	1 vs. Iowa State
Fumble Recoveries	1 vs. Iowa State
Interceptions	1 vs. Maryland
Pass Breakups	1 at Kansas

#### **Career Highs**

Unassisted Tackles	
Assisted Tackles	
Total Tackles	
Tackles For Loss	2.5 vs. Iowa State ('13)
Sacks	
Forced Fumbles	l vs. Iowa State ('13), vs. Iowa State ('15)
Fumble Recoveries	1 vs. Iowa State ('15)
Interceptions	1 vs. Maryland ('15)
Pass Breakups	1 vs. Iowa State ('13), at Kansas ('15)

# Tyler's Defensive Statistics

I YICI S	Delell	sive statistic	3					
Year	GP	T/A/TT	TFL	Sacks	INT	PB	FF	FR
2015	11	15/1/16	0	0	1/19	1	1	1
2014	13	7/2/9	0	0	0	0	0	0
2013	8	12/5/17	3/8	0	0	1	1	0
Totals	32	34/8/42	3/8	0	1/19	2	2	1



# Dary WORLEY Height: 6-2 | Weight: 202 | Class: Junior

Height: 6-2 | Weight: 202 | Class: Junior Last School: William Penn Charter | Hometown: Philadelphia, Pa.

#### 2015 Notes

- Has played in 34 career games and started 27
- Ranks No. 11 nationally, No. 1 in the Big 12, in passes defended (1.5)
- Ranks No. 1 in the Big 12 and No. 5 nationally in total interceptions (5) and is No. 2 in the Big 12 and No. 8 nationally in interceptions per game (0.5)
- Recorded his sixth interception of the season and added four solo tackles and a pass breakup at Kansas State
- Had an interception, a tackle for loss and was second on the team with seven tackles vs. Iowa State
- Finished with two tackles at Kansas, along with his second career forced fumble
- Had is first career fumble recovery, an interception and was tied for second on the team with a season-best eight tackles vs. Texas
- Recorded an interception and was tied for second on the team with a season-best seven tackles vs. Texas Tech
- ▶ Had two tackles, one for loss, with a pair of PBU's at TCU
- ► Had a career-best three PBU's with four tackles at Baylor
- Had an interception with three tackles vs. Oklahoma State
   Forced a fumble and had five tackles at Oklahoma
- Had an interception and three tackles vs. Maryland
- Recorded three solo tackles and two PBU's vs. Liberty

# 2015 Game-By-Game

<b>Opponent</b>	UT/AT/TT	TFL	Sacks	FF	FR	Int	PBU	
Ga. Southern	1/0/1	0	0	0	0	0	1	
Liberty	3/0/3	0	0	0	0	0	2	
Marvland	3/0/3	0	0	0	0	1/0	0	
Oklahoma	4/1/5	0	0	1	0	0	0	
Oklahoma St.	3/0/3	0	0	0	0	1/0	1	
Bavlor	4/0/4	0	0	0	0	0	3	
TCU	2/0/2	1/3	0	0	0	0	2	
Texas Tech	6/1/7	0	0	0	0	1/0	0	
Texas	8/0/8	0	0	0	1/0	1/0	1	
Kansas	1/1/2	0	0	1	0	0	0	
lowa State	7/0/7	1/4	0	0	0	1/0	1	
Kansas State	4/0/4	0	0	0	0	1/0	1	
Totals	46/3/49	2/7	0	2	1	6/0	12	

#### 2015 Season-Game Bests

Unassisted Tackles	8 vs. Texas
Assisted Tackles	1 at Oklahoma, vs. Texas Tech
Total Tackles	8 vs. Texas
Tackles For Loss	1 at TCU, vs. lowa State
Sacks	
Forced Fumbles	1 at Oklahoma, at Kansas
Fumble Recoveries	1 vs. Texas
Interceptions	1 (6 times)
Pass Breakups	3 at Baylor

#### Career Bests

Unassisted Tackles	
Assisted Tackles	
Total Tackles	
Tackles For Loss	
Sacks	
Forced Fumbles	1 at Oklahoma ('15), at Kansas ('15)
Fumble Recoveries	
Interceptions	1 (10 times)

#### Worley's Defensive Statistics

	5 0 0 0	chistic statist						
Year	GP	T/A/TT	TFL	Sacks	INT	PB	FF	FR
2015	12	46/3/49	2/7	0	6/0	12	2	1
2014	11	44/8/52	4.5/13	0	3/13	4	0	0
2013	11	36/9/45	3/6	0	1/0	5	0	0
Totals	34	126/20/146	9.5/26	0	10/13	3 21	2	1



# MOUNTAINEER SPECIAL TEAMS



Josh**LAMBERT** Height: 5-11 | Weight: 212 | Class: Redshirt Junior Last School: Garland | Hometown: Garland, Texas

- Three-year starter at kicker
- > 2014 Lou Groza Award finalist
- Named 2014 All-American
- Holds the NCAA record for most FGs in a season of 40 yards or more (16), most games with multiple FGs (10) and most
- games with three or more FGs (6)
- Has made 65 career FGs and is No. 2 on WVU's all-time list
- No. 8 in the Big 12 and No. 70 nationally in FG percentage ▶ No. 1 in Big 12 and No. 23 nationally in FGs made per game
- No. 1 in the Big 12 in total field goals made
- No. 5 in Big 12 overall scoring and No. 3 in Big 12 scoring by kickers; Ranks No. 38 in overall scoring nationally Field goals of 45, 19 and 28 yards at Kansas State
- Field goals of 40, 30 and 34 yards in victory over Iowa State Hit for a 51-yard FG at TCU; his longest of the season and sixth 50-plus FG of his career
- One FG vs. Oklahoma State for 38 vards
- One FG at Oklahoma good from 23 yards
- One FG vs. Maryland for 48 yards
- In game two vs Liberty, connected on two field goals
- Started 2015 with three field goals and 14 total points
- against Ga. Southern

#### 2015 Game-By-Game

Opponent	FGM/A	Pct.	La	XP/A	Pts.	
Ga. Southern	3/3	1.000	32	5/5	14	
Liberty	2/3	.666	28	5/5	11	
Maryland	1/3	.333	48	6/6	9	
Oklahoma	1/1	1.000	23	3/3	6	
Oklahoma State	1/1	1.000	38	3/3	6	
Baylor	1/2	.500	25	5/5	8	
TCU	1/1	1.000	51	1/1	4	
Texas Tech	1/2	.500	39	4/4	7	
Texas	1/1	1.000	19	5/5	8	
Kansas	0/1	.000	0	7/7	7	
lowa State	3/3	1.000	40	3/3	12	
Kansas State	3/4	.750	45	2/2	11	
Totals	18/25	.720	51	49/49	103	

2015 FG SEQUENCE	West Virginia	
Georgia Southern	(26), (32), (22)	
Liberty	(28), (25), 54	
Maryland	51, (48), 44	
Oklahoma	(23)	
Oklahoma State	(38)	
Baylor	(25), 35	
TCU	(51)	
Texas Tech	35, (39)	
Texas	(19)	
Kansas	41	
Iowa State	(40), (30), (34)	
Kansas State	(45), 44, (19), (28)	
Numbers in (parentheses) indicate E	G was mado	

Numbers in (parentheses) indicate FG was made

#### Lambert's Field Goals

Year	FG/A	Pct.	1/29	30/39	40/49	50+	La	
2015	18/25	.720	9/9	5/7	3/6	1/3	51	
2014	30/39	.769	8/8	6/7	12/19	4/5	55	
2013	17/23	.739	6/6	5/6	5/6	1/5	50	
Totals	65/87	.747	23/23	16/20	20/31	6/13	55	

#### 2015 Single-Game Bests

Field Goals Made 3 vs. Ga. South	ern, Iowa St., Kansas St.
Field Goals Attempted	4 vs. Kansas St.
Field Goal Percentage (min2)1.000 vs	. Ga. Southern, Iowa St.
Longest Field Goal	51 vs. TCU
Extra Points Made	7 vs. Kansas
Extra Points Attempted	7 vs. Kansas

#### **Career Bests**

Field Goals Made	4 vs. Kansas ('14)
Field Goals Attempted	5 vs. OSU '13, Kansas ('14)
Field Goal Percentage (min 2)	1.000 (10 times)
Longest Field Goal	55 vs. Texas Tech ('14)
Extra Points Made	7 vs. Kansas ('15)
Extra Points Attempted	7 vs. Kansas ('15)
Consecutive Field Goals Made	
Consecutive Extra Points Made	108 (active from 2013-15)



# NickO'TOOLE

#### Height: 6-3 | Weight: 216 | Class: Senior Last School: Fullerton College | Hometown: Corona, Calif.

#### 2015 Notes

- Named Academic All-Big 12 Second Team
- Ranks No. 1 in Big 12 punting and No. 6 nationally Long punt on the year is 65 yards vs. Ga. Southern followed

- > 26 punts on the year of more than 50 yards
- > 24 punts on the year inside the opponents 20-yard line
- For his career, has 22 games placing multiple punts
- inside the opponents 20-yard line • For his career, has five games with at least four punts
- of 50 yards or more (latest K-State '15)
- For his career, has 19 games with at least two 50-yard punts > Nine punts for 426 yards at Kansas State, finishing with a 47.3 avg. Day included four punts of 50+ yards (53, 51, 51 and 51) and placed two inside the Wildcat 20-yard line
- Long punt of 53 yards vs. lowa State, finishing with two . punts of 50+ yards and two inside the Cyclone 20-yard line
- Great day punting at Kansas with five punts for 265 yards and an average of 53.0 yards per punt. Long punt went for 64 yards and had three punts of more than 50 yards
- Long punt of 51 yards vs. Texas. Finished with two punts of 50 yards or more and placed three punts inside the 20
- Avg. 45.6 yards at TCU on seven punts with two going for Four punts at Baylor for 190 yards and a 47.5 avg.
- Great day vs. Oklahoma State with eight punts for a 47.6 avg. Long punt went for 57 yards with three placed inside the 20
- Day against the Cowboys included punts of 49, 56, 50, 56, 46 and 57 yards and a season high kickoff avg. of 64.8 yards Strong day at Oklahoma averaging 46.6 yards per punt with a long of 60 yards. Four punts went for more than 50 yards and he placed two inside the Sooner 20-yard line
- Four punts vs. Maryland for an average of 45.2 yards, placing two punts inside the 20 with a long of 56 yards
- Converted a fake punt for 13 yards and a first down against Maryland on 4th-and-12
- Great day vs. Liberty with three punts for 149 yards, averaging 49.7 yards per kick with a long punt of 57 yards
- Game against Liberty included two punts downed inside the Flame three-yard line
- Four punts vs. Ga. Southern for 177 yards. Averaged 44.2 yards per punt and placed two punts inside the 20

#### 2015 Game-By-Game Punting

<u>Opponent</u>	Punts	Yds	Avg.	La	TB	FC	50+	1-20	
Ga. Southern	4	177	44.2	65	2	1	1	2	
Liberty	3	149	49.7	57	0	0	1	2	
Maryland	4	181	45.2	56	2	2	2	2	
Oklahoma	7	326	46.6	60	1	1	4	2	
Oklahoma State	8	381	47.6	57	2	5	4	3	
Baylor	4	190	47.5	54	0	3	1	1	
TCU	7	319	45.6	54	1	4	2	3	
Texas Tech	3	95	31.7	40	0	0	0	1	
Texas	6	240	40.0	51	0	0	2	3	
Kansas	5	265	53.0	64	2	0	3	1	
lowa State	5	219	43.8	53	2	1	2	2	
Kansas State	9	426	47.3	53	2	1	4	2	
Totals:	65	2,968	3 45.7	65	14	18	26	24	

#### 2015 Single-Game Bests

Most Punts	9 vs. Kansas State
Longest Punt	65 vs.Georgia Southern
Best Punting Average	53.0 vs. Kansas
Punts Inside the 20-Yard Line	
Punts of More Than 50-Yards	4 vs. OU and OSU, KSU
Most Kickoff Yards	
Best Kickoff Average	64.8 vs. Oklahoma State

#### **Career Bests**

Most Punts	9 vs. Kansas State ('15)
Longest Punt	
Best Punting Average	56.0 vs. Iowa State ('13)
Punts Inside the 20-Yard Line	5 vs. Oklahoma St. ('14)
Punts of More Than 50-Yards	
Most Kickoff Yards	473 vs. Kansas ('15)
Best Kickoff Average	64.8 vs. Oklahoma State ('15)

#### **O'Toole's Punting Statistics**

Year	Punts	Yards	Ava.	La	TB	FC	50+	I-20
2015	65	2.968	45.7	65	14	18	26	24
2014	57	2,383	41.8	59	2	21	11	24
2013	73	3.218	44.1	68	5	23	26	22
Totals	195	8,569	43.9	68	21	62	63	70

#### **O'Toole's Kickoff Statistics**

Year	Kickoffs	Yards	Ava.	ТВ
2015	66	4,114	62.3	17

by a 64-yarder at Kansas Best punting average on the year is 53.0 yards vs. Kansas Best kickoff average is 64.8 vs. Oklahoma State



GaryJENNINGS Height: 6-1 | Weight: 206 | Class: Freshman Last School: Colonial Forge | Hometown: Stafford, Va.

#### 2015 Notes

- One kickoff return at Kansas State for a season-long 35 yards
- > Season-high three kickoff returns at Baylor
- > Then season-high 28 yard kickoff return at Baylor
- Season-high three punt returns against Oklahoma State
- Season-long 15 yard punt return against Liberty

#### 2015 Game-By-Game Punt Return Statistics

Opponent	No.	Yards	Ava.	TD	La
Ga. Southern	0	0	0	0	0
Liberty	1	15	15.0	0	15
Marvland	1	8	8.0	0	8
Oklahoma	2	7	3.5	0	6
Oklahoma State	3	3	1.0	0	1
Bavlor	0	0	0	0	0
TCU	0	0	0	0	0
Texas Tech	1	1	1.0	0	1
Texas	0	0	0.0	0	0
Kansas	2	7	3.5	0	6
lowa State	1	1	1.0	0	1
Kansas State	1	6	6.0	0	6
Totals	12	48	4.0	0	15

#### 2015 Game-By-Game Kickoff Return Statistics

Opponent	No.	Yards	Ava.	TD	La	
Ga. Southern	0	0	0	0	Ō	
Libertv	0	0	0	0	0	
Marvland	0	0	0	0	0	
Oklahoma	1	18	18.0	0	18	
Oklahoma State	0	0	0	0	0	
Bavlor	3	64	22.0	0	28	
TCU	0	0	0.0	0	0	
Texas Tech	0	0	0.0	0	0	
Texas	0	0	0.0	0	0	
Kansas	0	0	0.0	0	0	
lowa State	0	0	0.0	0	0	
Kansas State	1	35	35.0	0	35	
Totals	5	117	23.4	0	35	

#### 2015 Single-Game Bests

Punt Returns	2 vs. Oklahoma State, Kansas
Return Yards	
Touchdowns	-
Long Return	
	3 at Baylor
Return Yards	64 at Baylor
Touchdowns	· · · · · · · · · · · · · · · · · · ·
	35 at Kansas State

#### Jennings' Punt Return Statistics

Year	No.	Yards	Ava.	TD	Lona	
2015	12	48	4.0	0	15	
Jennings' Kick Return Statistics						
Year	No.	Yards	Ava.	TD	Lona	

iear	110.	Tarus	Avu.		Long	
2015	5	117	23.4	0	35	



#### JOVONDURANTE Height: 6-0 | Weight: 165 | Class: Freshman Last School: Miramar | Hometown: Miami, Fla.

#### 2015 Notes

- Averages 22.6 on kickoff returns
- Long punt return of 11 yards at Kansas State
- One kickoff return for 19 yards vs. Iowa State
- One kickoff return at Kansas for 17 yards
- Two kickoff returns vs. Texas Tech for 55 yards with a long of 29. Also had a 26-yard kickoff return vs. Texas Tech
- One kickoff return at TCU for 18 yards
- Long return on the year of 43 yards at Baylor
- Season-high six kickoff returns against Oklahoma State
- Saw first collegiate action as true freshman against Georgia Southern

#### 2015 Game-By-Game Kickoff Return Statistics

<b>Opponent</b>	No.	Yards	Avg.	TD	La	
Ga. Southern	0	0	0	0	0	
Libertv	0	0	0	0	0	
Maryland	0	0	0	0	0	
Oklahoma	1	36	36.0	0	36	
Oklahoma State	6	122	20.3	0	30	
Bavlor	1	43	43.0	0	43	
TCU	1	18	18.0	0	18	
Texas Tech	2	55	27.5	0	29	
Texas	0	0	0.0	0	0	
Kansas	1	17	17.0	0	17	
lowa State	1	19	19.0	0	19	
Kansas State	1	6	6.0	0	6	
Totals	14	316	22.6	0	43	

#### 2015 Game-By-Game Punt Return Statistics

Opponent	No.	Yards	Ava.	TD	La
Ga. Southern	0	0	0.0	0	0
Liberty	0	0	0.0	0	0
Marvland	0	0	0.0	0	0
Oklahoma	0	0	0.0	0	0
Oklahoma State	0	0	0.0	0	0
Baylor	0	0	0.0	0	0
TCU	0	0	0.0	0	0
Texas Tech	0	0	0.0	0	0
Texas	0	0	0.0	0	0
Kansas	1	0	0.0	0	0
lowa State	0	0	0.0	0	0
Kansas State	2	14	7.0	0	11
Totals	3	14	47	0	11

#### 2015 Single-Game Bests

Lot of building to canno be build	
Kickoff Returns	6 vs. Oklahoma State
Return Yards	
Return Touchdowns	
Long Return	
Punt Returns	
Return Yards	
Return Touchdowns	0
Long Return	11 at Kansas State

#### **Durante's Kickoff Return Statistics**

Year	Kickoff Returns	Yards	Ava.	Long	_	
2015	13	310	23.8	43		
Durante's Punt Return Statistics						

Year	Punt Returns	Yards	Ava.	Lona	
2015	3	14	4.7	11	



#### SheltonGIBSON Height: 5-11 | Weight: 193 | Class: Redshirt Sophomore Last School: Cleveland Heights | Hometown: Cleveland, Ohio

#### 2015 Notes

- Two-year kickoff returner for WVU
- Tied for No. 10 nationally and tied for No. 3 in the Big 12 in kickoff return touchdowns (1)
- One kickoff return at Kansas State for 36 yards
- One kickoff return vs. Iowa State for 53 yards
- Had a 100-yard return for a touchdown at Baylor
- Ninth Mountaineer to have a 100-yard kickoff return
- Posted 277 all-purpose yards at Baylor, 14th best in WVU history

#### 2015 Game-By-Game Kickoff Return Statistics

Opponent	No.	Yards	Avg.	TD	La	
Ga. Southern	0	0	0	0	0	
Libertv	1	25	25.0	0	25	
Maryland	0	0	0	0	0	
Oklahoma	2	30	15.0	0	15	
Oklahoma State	1	32	32.0	0	32	
Baylor	5	185	37.0	1	100	
TCU	0	0	0.0	0	0	
Texas Tech	0	0	0.0	0	0	
Texas	0	0	0.0	0	0	
Kansas	0	0	0.0	0	0	
lowa State	1	53	53.0	0	53	
Kansas State	1	36	36.0	0	36	
Totals	11	361	32.8	1	100	

#### 2015 Single-Game Bests

Kickoff Returns	5 at Baylor
Return Yards	
Return Touchdowns	1 at Baylor
Long Return	

#### **Gibson's Career Bests**

Kickoff Returns	6 vs. Kansas State ('14)
Return Yards	
Return Touchdowns	1 at Baylor ('15)
Long Return	

#### **Gibson's Kickoff Return Statistics**

Year	Kickoff Returns	Yards	Ava.	Lona	
2015	11	361	32.8	100	
2014	13	250	19.2	42	
Totals	24	611	25.5	100	





SkylerHOWARD

Karl**JOSEPH** 

#### Game No. 1: West Virginia 44, Georgia Southern O

**MORGANTOWN, W.Va. (Sept 5, 2015)** - Led by its veteran defense, West Virginia opened the 2015 season with an impressive, 44-0, shutout of Georgia Southern and its option offense.

The Eagles did not complete a pass until late in the third quarter and were held to just two completions and 29 yards through the air. Leading the Mountaineer defensive performance was senior Karl Joseph with three interceptions and a forced fumble to go along with a game high eight tackles.

For its part, the Mountaineer offense connected on big plays throughout the night and eventually broke the game open in the second half.

The scoring started fairly early in the first quarter on the game's opening possession. Much had been made in the preseason of West Virginia's young and talented receiving corps and the season's first touchdown went to a true freshman.

Finishing off a nine-play, 87-yard drive was quarterback Skyler Howard's 41-yard bomb to Jovon Durante, marking the freshman's first career catch.

West Virginia has an All-American kicker and Lou Groza finalist in junior Josh Lambert, and the Mountaineers put his leg to work for the rest of the first half.

Lambert was called on to attempt his first field goal of the season at the 7:59 mark, and he converted from 26-yards out, ending the scoring in the opening quarter in favor of WVU, 10-0.

Lambert's kicking leg came in handy again in the second quarter as his 32-yard field goal ended a 66-yard scoring drive, before his 22-yarder closed a 65-yard drive and gave the Mountaineers a 16-0 advantage at the half.

While West Virginia chalked up 319 yards of total offense in the first half, the Eagles had just 89 total yards but still only trailed by two scores.

That soon changed in the second half, as the WVU offense erupted for 28 points and the first

half field goals turned in to second half touchdowns.

Joseph's second interception set up running back Rushel Shell's six-yard touchdown run at the 9:06 mark of the third.

Howard then threw his second touchdown pass in the game at the 4:19 mark, when he found Shelton Gibson for a 26-yard scoring strike and a 30-0 Mountaineer advantage.

Joseph's third interception in the quarter led to West Virginia's next score early in the fourth. Howard found receiver Daikiel Shorts for a 26-yard pass, setting up Wendell Smallwood's 19-yard scoring run on the very next play. The rushing score sealed an impressive 85-yard drive in just six plays, giving WVU a 37-0 lead.

The Mountaineers finished the game's scoring with 2:26 left, when backup quarterback William Crest Jr. marched the Mountaineers on a 10-play, 41-yard drive that ended with Crest's two-yard run.

Gibson and Durante both made their first starts for the Mountaineers and responded with 100yard receiving efforts. Gibson had three catches for 130 yards and a score, while Durante finished with three receptions for 121 yards and a touchdown. Ironically, both long receptions by the two receivers went for 57 yards.

Howard was solid with 16 completions for 359 yards, and Wendell Smallwood led the rushing effort with 96 yards and a score. In addition to the play of Joseph, a preseason All-American, the WVU defense got a strong performance out of senior linebacker Nick Kwiatkoski with seven tackles and two TFL

Final totals for West Virginia stood at 185 yards rushing and 359 passing for 544 yards of total offense on just 66 plays for an average of 8.4 yards per play.

With the win, West Virginia recorded back-toback shutouts in home openers and improved to 88-31-4 all-time in season openers and 31-4-1 in openers at Milan Puskar Stadium.

# Scoring and Statistical Summary

	1	2	3	4	F
Ga. Southern	0	0	0	0	0
Vest Virginia	10	6	14	14	44

1st	WVU - Jovon Durante 41 pass from Skyler Howard (Josh Lambert kick)
	WVU - Lambert 26 FG
2nd	WVU - Lambert 32 FG
	WVU - Lambert 22 FG
3rd	WVU - Rushel Shell 6 rush (Lambert kick)
	WVU - Shelton Gibson 26 pass from Howard (Lambert kick)
4th	WVU - Wendell Smallwood 19 rush (Lambert kick)
	WVU - William Crest 2 rush (Lambert kick)

	GSU	WVU
First Downs	14	21
Rushes/Yards	57/195	40/185
Passing Yardage	29	359
Passes	2/13/4	16/26/0
Punts	5/232/46.4	4/177/44.2
Fumbles/Lost	2/1	1/0
Return Yardage	96	0
Penalties/Yards	1/15	5/37
Time of Possession	34:07	25:53
Time of Possession	34:07	25:53

WVU RUSHING: Smallwood 11-96, Shell 8-42; WVU PASSING: Howard 16-25-0-359; WVU RECEIVING: Gibson 3-130, Durante 3-121; WVU TACKLES (TFL/QS): Joseph 8 , Kwiatkoski 7 (2/0) Rose 6; WVU INTERCEPTIONS: Joseph (3), Askew Henry (1).

GSU RUSHING: Breida 17-70, Upshaw 16-64; GSU PASSING: Upshaw 2-13-4-29; GSU RECEIVING: Keaton 1-17, Johnson 1-12; GSU TACKLES (TFL/QS): Dobson 7, Jones 6, Gallon 6 (1/1), Williams 6 (1/0); GSU INTERCEPTIONS: None.

Attendance - 55,182





\٨/

Fui Ret

Pe

Tin

Al-RasheedBENTON

Jovon DURANTE

#### Game No. 2: West Virginia 41, Liberty 17

**MORGANTOWN, W.Va. (Sept 12, 2015)** - West Virginia captured win No. 2 on the season with a 41-17 victory over Liberty at Milan Puskar Stadium.

The Mountaineers used a very efficient offense and solid defensive play to defeat the Flames. Efficiency came in the form of quarterback Skyler Howard who completed 21 passes on 26 attempts for 263 yards and three touchdowns.

Defensively, West Virginia shut out the Flames in the first half, giving the unit seven straight quarters of shutout football dating back to 2014. Punter Nick O'Toole also kept Liberty in poor field position for most of the game by pinning two punts inside the three-yard line and averaging almost 50 yards per punt.

The Mountaineer offense was able to march on the Flames in the first quarter with an 11-play and a 10-play drive that stalled in the red zone. Kicker Josh Lambert put the Mountaineers on the board at the 12:21 mark with a 28-yard field goal, followed by a 25-yarder at the 4:21 mark.

Leading 6-0 going in the second quarter, West Virginia finally turned drives into touchdowns to open up a 20-0 lead at the half.

Early in the second, Howard led the offense on a 71-yard drive that was highlighted by a 52-yard touchdown reception by receiver Shelton Gibson, upping the WVU advantage to 13-0.

Running back Wendell Smallwood closed out the scoring in the first half as he recovered his own fumble in the end zone for a West Virginia touchdown. Smallwood's run capped off an 11-play, 64-yard drive in 4:12. He gained four yards before fumbling and earned the additional yard by recovering the football in the end zone for the score.

West Virginia added another touchdown in the third quarter before the Liberty offense got on track and lit up its side of the board.

With 8:11 remaining in the third quarter, Howard again struck through the air with a 10-yard pass to Jovon Durante, putting the Mountaineers up 27-7.

Liberty came into the game with a highly touted offense and after missing three field goals in the first half, the Flames got on the board with 4:35 left in the guarter.

Quarterback Josh Woodrum ran the Fame offense well in the first half only to be kept off the board by the missed field goals. This time Woodrum connected on a seven-yard touchdown to Todd Macon, ending a 78-yard drive.

West Virginia answered the touchdown with one of its own with just 32 seconds left in the quarter. Howard tossed a four-yard pass to fullback Elijah Wellman for WVU's sixth score on the day.

Early in the fourth, Liberty kicker John Lunsford finally connected on a field goal by hitting a 49-yarder, putting the Flames deficit at 34-10. Woodrum then struck with the deep pass by connecting with Zac Parker on a 60-yard scoring strike to put the score at 34-17 in favor of WVU.

The Mountaineers ended the scoring with just 3:36 left on Smallwood's five-yard rush.

Aside from the efficiency of Howard, West Virginia got good offensive numbers from Smallwood with two scores and 88 yards rushing. Howard added 68 yards rushing to go along with his strong passing totals, and Gibson finished with 81 yards receiving, followed by Daikiel Shorts with 78 yards.

On defense, linebackers Nick Kwiatkoski and Al-Rasheed Benton along with defensive back Dravon Askew-Henry all totaled seven tackles.

For Liberty, Woodrum passed for 280 yards, Desmond Rice rushed for 37 and Dante' Shells had 71 yards receiving to pace the office. On the defensive side of the ball for the Flames, Nick Newman and Avery James combined for 19 tackles, three TFL and one sack

Final totals showed West Virginia with 172 yards rushing and 313 through the air for 485 yards of offense. Liberty rushed for 92 yards and passed for 280 to total 372 yards.

With the win, WVU moves to 16-0 all-time against FCS schools.

# Scoring and Statistical Summary

	1	2	3	4	F
berty	0	0	7		17
/est Virginia	6		14	7	41

1st	WVU -	Josh Lambert 2	8 FG	
	WVU -	Lambert 25 FG		
2nd	WVU -	Shelton Gibsor	n 52 pass from	Skyler Howard (Lambert kick)
	WVU - '	Wendell Smallv	vood 0 fumble	e recovery (Lambert kick)
3rd	WVU -	Jovon Durante	10 pass from	Howard (Lambert kick)
	LU - Ta	dd Macon 7 ru	sh (John Lunst	ford kick)
				oward (Lambert kick)
4th		Lunsford 49 FG		
				loodrum (Luncford kick)
				/oodrum (Lunsford kick)
	WVU -	Smallwood 5 ru	ish (Lambert k	(ICK)
		LU	WVU	
First Dov	vns	17	25	
Rushes/	Yards	28/92	45/172	
Passing	Yardage	280	313	
Passes		21/33/0	27/32/0	

nts	4/155/38.8	3/149/49.7	
mbles/Lost	1/0	1/0	
turn Yardage	109	61	
nalties/Yards	4/26	6/58	
ne of Possession	30:33	29:27	

WVU RUSHING: Smallwood 15-88, Howard 12-68; WVU PASSING: Howard 21-26-0-263; WVU RECEIVING: Durante 7-60, Shorts 4-78, Jennings 4-28, Smallwood 4-24; WVU TACKLES (TFL/QS): Henry 7, Kwiatkoski 7 (1/0), Benton 7 (2/0), WVU INTERCEPTIONS: None.

LU RUSHING: Rice 11-37, Macon 8-31; LU PASSING: Woodrum 21-32-0-280; LU RECEIVING: Shells 4-71, Peterson 4-64; LU TACKLES (TFL/QS): Newman 10 (1/0), James 9 (2/1); LU INTERCEPTIONS: None.

Attendance - 52,899



TerrellCHESTNU1

Wendell SMALLWOOD

#### Game No. 3: West Virginia 45, Maryland 6

**MORGANTOWN, W.Va. (Sept 26, 2015)** - No matter how you look at it, West Virginia turned in a dominating performance in game three of the 2015 season with a lopsided 45-6 victory over Maryland.

Pregame festivities included the induction of the 25th WVU Sports Hall of Fame class, which included football's Amos Zereoue, Ken Herock and Bobby Bowden, the 40th anniversary reunion of the 1975 Peach Bowl championship team and country music star Brad Paisley becoming only the second person in Milan Puskar Stadium history to sing "Take Me Home, Country Roads" live in a pregame performance.

However, none of the festivities provided a distraction to the Mountaineers, who were focused on the non-conference matchup between the Big 12 and Big Ten.

The Mountaineers started fast and never looked back. On WVU's opening possession, quarterback Skyler Howard found fullback Elijah Welman for a seven-yard touchdown, and the score would pave the way for a 21-point first quarter for WVU.

West Virginia started the game by scoring on four of its first five drives, with the lone non-scoring drive ending with a missed field goal.

The West Virginia defense came up with five interceptions in the game, which put the Mountaineers in great field position, and an efficient offense made the most of the turnovers.

WVU added to its seven-point advantage with a Wendell Smallwood four-yard rush, before closing the first quarter on Howard's 15-yard touchdown pass to receiver Shelton Gibson.

The first score of the second quarter was one of the prettiest deep scoring passes you will see as Howard hit Gibson in stride behind a Terp defender for a 41-yard touchdown strike and a 28-0 WVU advantage.

That pass ended a five-play, 80-yard drive, and while the Mountaineer defense kept the pressure on, the offense kept its foot on the gas pedal. By adding two more scores before the half, West Virginia took a 38-0 lead in the locker room. Tailback Rushel Shell scored on a two-yard rush, and kicker Josh Lambert added a 48-yard field goal as time expired.

WVU punter Nick O'Toole averaged 45.2 yards per punt with long punts of 56 and 54 yards to continue the poor field position for the Terps. O'Toole even managed to extend one WVU drive with a 13-yard fake punt on 4th-and-12. Relegated to a mostly running attack to kill the clock in the second half, West Virginia got its last score at the

10/100

23:26

12:48 mark of the fourth quarter, when Howard hit receiver Daikiel Shorts Jr., for a one-yard TD pass.

Maryland managed to get on the board with 11:45 remaining, when Daxx Garmen converted on a 46-yard scoring pass to receiver Jahrvis Davenport.

Smallwood had a big day rushing with 147 yards and one score. Shell contributed 77 yards rushing and more than 100 all-purpose yards. Howard once again was strong with 21 completions on 33 attempts for 294 yards and four touchdowns. Gibson hauled in six passes for 118 yards and two scores to lead all receivers.

On defense, the Mountaineers held the Terps to just 80 total yards in the first half, including only three passing yards. Leading the unit was Jared Barber with five tackles, while Karl Joseph, KJ Dillion, Terrell Chestnut, Daryl Worley and Jeremy Tyler all recorded interceptions. Chestnut even saved a score by running down Terp running back Brandon Ross and forcing a fumble at the oneyard line that resulted in a touchback.

Ross topped Maryland's offense with 130 yards rushing, and Antwaine Carter collected 14 tackles and three TFLs.

Final numbers showed WVU with a balanced 304 yards rushing and 297 passing for 601 total yards. Maryland finished with 173 on the ground and 153 passing for 326 total yards.

WVU now has won two straight in the series with the Terps and leads 28-22-2.

# Scoring and Statistical Summary

		1	2	3	4	F	
Marvlar	nd	0	0	0	6	6	
1st	WVU -	Elijah Wellman Wendell Small Shelton Gibsor	wood 4 rush	(Lamber	t kick)		kick)
2nd	WVU -	Gibson 41 pas Rushel Shell 2 i Lambert 48 FC	rush (Lamber		ert kick)		
4th		Daikiel Shorts Jahrvis Daven					ush failed)
		`UMD	WVU				
First Dov	wns	14	37				
Rushes/	Yards	29/173	59/304				
Passing	Yardage	153	297				
Passes		14/36/5	23/37/1				
Punts		7/273/39.0	4/181/45.2				
Fumbles	/Lost	1/1	2/1				
Return Y	ardage	81	64				

WVU RUSHING: Smallwood 22-147, Shell 15-77; WVU PASSING: Howard 21-33-0-294; WVU RECEIVING: Gibson 6-118, Thompson 3-42; WVU TACKLES (TFL/QS): Barber 5 (1/0), Kwiatkoski 4 (1/1), Joseph 4 (1/1); WVU INTERCEPTIONS: Joseph, Worley, Chestnut, Dillon, Tyler.

10/124

36.34

UMD RUSHING: Ross 15-130; UMD PASSING: Rowe 10-27-4-67; UMD RECEIVING: Edwards 3-33, Brown 3-26; UMD TACKLES (TFL/QS): Carter 14 (3/0), Brooks 10 (1/0), Hendy 10; UMD INTERCEPTIONS: Nixon.

Attendance - 61,174

Penalties/Yards

Time of Possession





NicklKWIATKOSKI

WendellSMALLWOOD

Game No. 4: No. 15/14 Oklahoma 44, No. 23/21 West Virginia 24

NORMAN, Okla. (Oct. 3, 2015) - No. 23/21 West Virginia suffered its first loss of the 2015 season with a 44-24 defeat at No. 15/14 Oklahoma in front of 83,384 fans at Gaylord Family-Oklahoma Memorial Stadium.

The Mountaineers could not overcome two fumbles and three interceptions, resulting in 13 points for the Sooners. While Oklahoma turned the ball over two times, WVU could only muster three points off those turnovers.

Both teams traded possessions to start the game, before the Sooners broke through on their second drive. Quarterback Baker Mayfield found Mark Andrews for a 17-yard touchdown pass to open the game's scoring at the 8:45 mark of the first quarter. Mayfield drove the Sooners 74 yards in just four plays for the score.

West Virginia answered at the beginning of the second quarter, when tailback Rushel Shell powered in from five yards away to tie the score at 7-7. Shell's rush finished an 86-yard drive for the Mountaineers.

The tie was short-lived as just 51 seconds later the Sooners took command once again; receiver Sterling Shepard hauled in a 28-yard pass from Mayfield to cap a 75-yard scoring drive.

The Sooners went on to score three more times in the quarter for a 24-7 lead at the half.

They increased their advantage to 17-7 on Austin Seibert's 40-yard field goal, before tailback Joe Mixon closed out first-half scoring with a 35-yard scamper, ending an 83-yard drive.

When the Sooners scored in the first half, they usually took advantage of the big play, finishing with 12 plays of 20 yards or more. First half scoring drives for OU consumed 74, 75 and 83 yards.

But the game was far from oover and WVU came out strong in the third quarter to pull with three at 27-24 with 0:58 seconds left in the third.

A Skyler Howard touchdown pass to freshman Jovon Durante at the 9:40 mark pulled the Mountaineers to within 10, at 24-14. Then West Virginia took advantage of a Sooner fumble and converted a 23-yard field goal by Josh Lambert to close the gap to 24-17 with 6:57 left in the third.

Oklahoma bounced back with a 25-yard Seibert field goal, before Howard shocked the Sooner faithful with a 50-yard touchdown run on 4thand-2, putting the score at 27-24 in favor of the Sooners with just 58 ticks left in the quarter.

As the Mountaineers gained the momentum and seemingly were on the verge of taking control of the game, Oklahoma struck a deadly blow just 45 seconds later, when Mayfield found Durron Neal down the left sideline for a 71-yard touchdown dagger and a 34-24 OU advantage heading into the fourth.

With West Virginia having to play catch-up, the Oklahoma defense unleashed a furious pass rush on the Mountaineers and turnovers aided the Sooners to 10 more points to end the scoring.

Jordan Evans picked up a Howard fumble and raced 41 yards for a touchdown, before Seibert closed out the scoring with a 44-field goal off of a WVU interception.

West Virginia had a strong day running the football as tailback Wendell Smallwood turned in his second straight 100-yard rushing performance with 111 yards on 22 carries. Backfield teammate Rushel Shell added 72 yards to the ground attack. Linebacker Nick Kwiatkoski was solid for the Mountaineer defense with 11 tackles and one sack for a loss of six yards.

Mayfield had a strong day for OU, finishing with 320 yards passing and three touchdowns. Dede Westbrook led the Sooner receivers with 107 yards on just five catches. For the second straight year, WVU could not handle OU's Eric Striker, as he finished with 13 tackles, three TFLs and two sacks. OU totaled seven sacks and 12 TFLs in the game.

Final numbers showed WVU with a solid running game of 196 yards to go along with 173 passing to total 369 yards. The Mountaineer defense held OU to just 107 yards rushing, but the Sooners struck for 320 yards passing to total 427 yards.

ig and	Stat	tisti	ical	Sum	imary
1	2	3	4	F	
0	7	17	0		
7	17	10	10	44	
Mark Andrews 1	7 pass from	Baker Ma	yfield (Aus	tin Seibert	kick)
- Rushel Shell 5	rush (Josh L	.ambert k	ick)		
Sterling Shepare	d 28 pass fro	om Mayfie	ld (Seibert	kick)	
		Skyler Ho	oward (Lan	nbert kick)	
	3				
				)	
Seibert 44 FG					
`WVU	OU				
27	16				
1/3	320				
	1 0	1       2	1     2     3	1       2       3       4	

 Punts
 7/326/46.6
 5/217/43.4

 Fumbles/Lost
 2/2
 1/1

 Return Yardage
 97
 203

 Penalties/Yards
 11/111
 12/134

 Time of Possession
 33:11
 26:49

WVU RUSHING: Smallwood 22-111, Shell 20-72; WVU PASSING: Howard 17-32-3-173; WVU RECEIVING: Durante 4-44, Thompson 3-46,, Gibson 3-35; WVU TACKLES (TFL/QS): Kwiatkoski 11 (1/1), Dillon 7, Barber 6 (1/1); WVU INTERCEPTIONS: Joseph.

OU RUSHING: Perine 16-65, Mixon 6-43; OU PASSING: Mayfield 14-25-1-320; OU RECEIVING: Westbrook 5-107, OU TACKLES (TFL/QS): Striker 11 (1/1), Evans 9 (2/1); OU INTERCEPTIONS: J. Thomas 2, A. Thomas .

Attendance - 84,384



Wendell SMALLWOOD

Jared BARBER

#### Game No. 5: No. 21/19 Oklahoma State 33, West Virginia 26 (OT)

MORGANTOWN, W.Va. (Oct. 10, 2015) -Despite a second half comeback that saw a 15-point deficit erased, West Virginia could not overcome four turnovers and lost a 33-26 overtime decision to No. 21/19 Oklahoma State at sold-out Milan Puskar Stadium.

The Mountaineers started slow, which enabled the Cowboys to build a 17-2 lead at the half. The first score in the game came at the 4:45 mark of the first quarter when defensive lineman Emmanuel Ogbah recovered a Skyler Howard fumble in the end zone for a 7-0 OSU advantage.

Tailback Rushel Shell's fumble set up Oklahoma State's next score at the 14:02 mark of the second quarter. The Cowboys took advantage of great field position and padded their lead on Rennie Childs' one-yard run.

A Wendell Smallwood fumble deep in Oklahoma State territory was actually beneficial to the Mountaineers. While the fumble ended a scoring threat, it backed the Cowboys so deep that WVU defensive lineman Kyle Rose's sack of OSU quarterback Mason Rudolph resulted in a safety and the first two points of the night for the Mountaineers.

First-half scoring ended at the 3:43 mark of the second quarter, when the Cowboys converted on their longest drive of the half (76 yards) with a 21-yard Ben Grogan field goal, giving them a 17-2 lead at the intermission.

West Virginia got the ball to start the second half, and the comeback was on. The opening possession of the third quarter resulted in West Virginia's first touchdown, as Smallwood rushed in from 29 yards out, putting the score at 17-9.

The Cowboys were not rattled and answered the scored at the 9:20 mark of the third, when backup QB J.W. Walsh hit Blake Jarwin in the back of the end zone for a four-yard scoring reception. After what turned out to be a key extra point miss, the Cowboys led 23-9 with plenty of time left.

West Virginia scored the next 10 points in the game, with the first seven coming on Howard's 48-yard bomb in stride to receiver Shelton Gibson

to put the final touch on a 75-yard drive.

Josh Lambert's 38-yard field goal to start the fourth quarter made it a 23-19 game, but the Cowboys seem poised to put the game away on Devante Averette's interception on the WVU 11-yard line. The Mountaineer defense held the Cowboys to a field goal, setting the stage for the offense to tie the game.

Howard led the Mountaineers on a 10-play, 68-yard drive that used a good mixture of the run and pass. It was Howard's three-yard rush with just 2:44 remaining that tied the game at 26-26, thanks to the OSU missed extra point back in the third quarter, and set the stage for overtime.

Oklahoma State started with the ball first and got down to the WVU two-yard line where the Cowboys faced a 4th-and-1. Head Coach Mike Gundy elected to go for a first down instead of kicking a field goal, and the run by Walsh not only resulted in a first down but a touchdown.

West Virginia's chance in overtime saw the Mountaineers get down to the OSU four-yard line, but the game ended when they could not convert on fourth down.

The Mountaineer running game was strong behind Smallwood, who rushed for 147 yards. Howard finished with 188 yards passing, and Gibson led all receivers with 84 yards. Shaq Petteway led the defensive effort with eight tackles.

Rudolph led the Oklahoma State rushers from his quarterback position with 48 yards in addition to 218 yards passing. David Glidden topped the Cowboy receiving effort with five catches for 50 yards, while Tre Flowers led the defense with 13 tackles.

Final numbers showed West Virginia with 255 yards on the ground and 188 through the air for 443 yards of total offense. The Oklahoma State running game struggled to 134 yards rushing and mixed with 228 yards passing left the Cowboys with 362 yards of total offense.

# Scoring and Statistical Summary

	1	2	3	4	OT	F
Oklahoma State	7	10	6	4	7	33
West Virginia	0	2	14	10	0	26

1st		OSU - Emmanuel Ogbah 0 fumble recovery (Ben Grogan kick)						
2nd	OSU -	OSU - Rennie Childs 1 rush (Grogan kick)						
	WVU -	Kyle Rose safet	у					
	OSU -	Grogan 21 FG						
3rd	WVU -	Wendell Smallv	vood 29 rush	(Josh Lambert kick)				
	OSU -	Blake Jarwin 4	pass from J.W.	Walsh (Grogan kick failed)				
				Skyler Howard (Lambert kick)				
4th		Lambert 38 FG						
		Grogan 22 FG						
		Howard 3 run (	l ambert kick)					
от								
OT	050 -	Walsh 2 rush (G	rogan kick)					
		OSU	WVU					
First Dov	vns	20	26					
Rushes/	Yards	38/134	61/255					
Passing \	Passing Yardage 228							
Passes	Passes 22/43/3							
Punts		8/359/44.9	8/381/47.6					
Fumbles	/Lost	1/0	5/3					
Return Y	ardage	44	157					
Donaltio	/Varde	7/55	11/107					

31.09

WVU RUSHING: Smallwood 19-147; WVU PASSING: Howard 18-35-1-188; WVU RECEIVING: Gibson 5-84, Shorts 5-41; WVU TACKLES (TFL/QS): Petteway 8, Barber 7 (3/0), Chestnut 7; WVU INTERCEPTIONS: Chestnut, Kwiatkoski, Worley.

OSU RUSHING: Rudolph 7-48, childs 10-34; OSU PASSING: Rudolph 20-40-3-218; OSU RECEIVING: Glidden 5-50, Jarwin 3-37; OSU TACKLES (TFL/QS): Flowers 13 (1/0), Burton 11 (1/0), Whitener 11, Sterns 10; OSU INTERCEPTIONS: Averette.

Attendance - 60,410

Time of Possession

28:51





DavidSILLS

DravonASKEW-HENRY

#### Game No. 6: No. 2/2 Baylor 62, West Virginia 38

WACO, TEXAS (Oct. 19, 2015) - Baylor used five touchdown passes from quarterback Seth Russell to defeat West Virginia, 62-38, in front of 45,370 at McLane Stadium.

The Bears threw six touchdown passes in all and posted 389 passing yards in the contest. Using both the quick strike offense and sustained drives, Baylor never trailed in handing West Virginia its third straight defeat.

However, the Mountaineers did match the Baylor offensive explosion in the first half, by tying the score and then pulling within three, before the half ended with a 10-point Baylor lead.

Baylor scored first on the opening possession with the quick strike, as the Bears went 80 yards in four plays and took a 7-0 lead on Russell's 16-yard scamper. The big play in the drive was Russell's 50-yard completion to receiver Corey Coleman.

The Mountaineers answered the score with a big play, when quarterback Skyler Howard connected with receiver Shelton Gibson for a 70-yard pass play to tie the game at 7-7.

Baylor added two more scores in the quarter, as Russell hit Coleman for a two-yard pass play to end a 73-yard drive. Kicker Chris Callahan then converted on a 36-yard field goal, giving the Bears a 17-7 advantage.

Early second quarter action saw the Mountaineers pull to within three at 17-14, when Howard connected with Cody Clay for a six-yard touchdown reception.

The Bears extended the lead back to 10, when Coleman caught his second touchdown pass in the game on a 11-yard reception from Russell at the 12:24 mark.

To close out the first half, both teams traded field goals. West Virginia's Josh Lambert converted on one from 25 yards with 4:55 left to end a 72-yard drive and cut the Baylor lead down to seven at 24-14.

But the gap was extended back to 10 points with 1:42 left as a 10-play, 56-yard drive ended with a 36-yard Callahan field goal, giving Baylor a 27-17 advantage at the half.

While West Virginia kept the game in striking distance in the first half, third quarter action saw Baylor outscore the Mountaineers 21-7 to break the game open.

Coleman's third touchdown catch was a 33-yarder from Russell, ending an 82-yard drive, while teammate Jay Lee added touchdown catches of 36 yards and 52 yards in the quarter, ending drives of 75 and 52 yards for the Bears.

West Virginia's score in the quarter came at the 7:15 mark, when Howard hit true freshman

David Sills for a 35-yard touchdown toss. Sills, listed on the roster as a quarterback, saw his first action and performed well as a receiver catching two passes for 64 yards.

Both teams added two touchdowns in the fourth quarter. Running back Shock Linwood scored for Baylor on an 11-yard run, and Trevor Clemmons-Valdez hauled in a nine-yard touchdown catch.

West Virginia's scores came on a five-yard pass from Howard to Daikiel Shorts and a pretty 100-yard kickoff return by Gibson.

On the day, Howard finished with a solid 289 yards passing and four touchdowns. Wendell Smallwood led the rushing effort with 89 yards, and Gibson's strong day included three catches for 92 yards, along with 185 yards in returns to total 277 all-purpose yards and two touchdowns. On the defensive side, linebacker Shaq Petteway led the way with eight tackles.

Russell led the Baylor attack with 380 yards passing and five touchdowns. Along with his rushing score, he accounted for six touchdowns in the game and added an impressive 160 rushing yards to total 540 yards of total offense. Coleman caught 199 of those passing yards and collected three scores.

The offensive showdown saw WVU with 471 yards of total offense on 83 plays, while Baylor collected 693 total yards on 84 plays.

With the win, Baylor evened the series with West Virginia at 2-2.

		1	2	3	4	F	nmar
West Viro	ginia	7	10	7	14	38	
Baylor							
1st	BU - Set	th Russell 16 ru	ısh (Chris Ca	llahan kio	:k)		
	WVU - S	Shelton Gibson	70 pass froi	n Skyler I	Howard (	Josh Laml	oert kick)
		rey Coleman 2	pass from R	ussell (Ca	illahan ki	ck)	
	BU - Ca	llahan 36 FG					
2nd	WVU - (	Cody Clay 6 pas	ss from How	ard (Lam	bert kick)	)	
	BU - Co	oleman 11 pass	from Russe	ll (Callaha	an kick)		
	WVU -	Lambert 25 FG					
	BU - Ca	llahan 36 FG					
3rd	BU - Co	oleman 33 pass	from Russe	ll (Callaha	an kick)		
	WVU - [	David Sills 35 p	ass from Ho	ward (Lar	nbert kic	k)	
		y Lee 36 pass fi					
		ee 52 pass from					
4th		ock Linwood 1					
		Daikiel Shorts 5					
		evor Clemons-\				ham (Calla	ihan kick)
	WVU - (	Gibson 100 kicl		.ambert l	kick)		
		WVU	BU				
First Down Rushes/Ya		22 44/182	34 50/304				
Passing Ya		289	30/304				
Passes	illuge	18/39/1	21/34/0				
Punts		4/190/47.5	2/84/42.0				
Fumbles/I	Lost	0/0	3/0				
Return Ya		292	167				
Penalties/	'Yards ossession	8/80	6/80 27:08				

WVU RUSHING: Smallwood 12-89; WVU PASSING: Howard 18-37-1-289; WVU RECEIVING: Gibson 3-92, Sills 2-64; WVU TACKLES (TFL/QS): Petteway 8 (1/0), Kwiatkoski 6 (1/0), Preston 6 (2/0); WVU INTERCEPTIONS: None.

BU RUSHING: Russell 14-160, Linwood 19-84; BU PASSING: Russell 20-33-0-380; BU RECEIVING: Coleman 10-199, Cannon 7-92; BU TACKLES (TFL/QS): Stewart 9, Young 9 (2/0), Blanchard 9; BU INTERCEPTIONS: Reid.

Attendance - 45,370



KJDILLON

Wendell SMALLWOOD

#### Game No. 7: No. 5/3 TCU 40, West Virginia 10

**FORT WORTH, TEXAS (Oct. 29, 2015)** - No. 5/3 TCU used 472 yards of total offense from senior quarterback Trevone Boykin to defeat West Virginia, 40-10, in a Thursday night encounter at Amon G. Carter Stadium.

Boykin completed 32 passes for 388 yards and three touchdowns, in addition to leading the Horned Frogs in rushing with 84 yards and one score.

Boykin was one half of the TCU dynamic duo, as receiver Josh Doctson continued to prove why he is one of the best receivers in the country. Doctson teamed with Boykin to be on the receiving end of 11 catches for 183 yards and two touchdowns, as the TCU offense was simply too much to handle on this pleasant fall night in Fort Worth.

TCU started the scoring with a 12-play, 91-yard drive that saw Doctson pull in a 17-yard touchdown pass from Boykin at the 8:46 mark of the first quarter.

The Horned Frogs added two more scores in the quarter to open up a 17-0 advantage. Boykin finished off an 81-yard drive with a two-yard rushing touchdown. The scoring run came after he had already turned in runs of 27 and 31 yards on the drive.

With 1:01 left in the quarter, kicker Jaden Oberkrom added a 20-yard field goal to close the scoring in the first 15 minutes of play.

West Virginia battled back early in the second quarter, when junior quarterback Skyler Howard found his favorite receiver, Shelton Gibson, for a 32-yard scoring toss.

The Mountaineers then closed the gap to just seven points at the 5:02 mark, when kicker Josh Lambert converted on a 51-yard field goal, putting the score at 17-10.

However, from that point on the scoring was all TCU. The Horned Frogs struck back with two more Oberkrom field goals to take a 23-10 lead at the half.

The kicker hit from 23 yards out with 1:05 left in the half, and then made good from 57 yards as time expired for the 13-point TCU advantage. The bad news for West Virginia was that TCU got the ball first in the third quarter and took advantage of a 29-yard Boykin run and a 21yard rush from tailback Aaron Green to set up a seven-yard touchdown pass from Boykin to Kyle Hicks. Before the home faithful got back in their seats to start the second half, the Horned Frogs had extended their lead to 30-10.

One more TCU score in the third quarter came at the 9:25 mark, when Boykin hooked up with Doctson again, this time for a nine-yard scoring toss to end an 82-yard drive in 2:11.

The final points came off the leg of Oberkrom with 14:05 left. He connected on his fourth field goal, this one from 43 yards, to give the Horned Frogs a 40-10 advantage.

Aside from the impressive play from Boykin and Doctson, Oberkrom added 16 points in the win, and Ty Summers topped the Horned Frogs defensive effort with 10 tackles.

The Mountaineers were hurt by several dropped passes and nine penalties for 114 yards, but did find a bright spot in the rushing of tailback Wendell Smallwood, who had 113 yards. Defenders KJ Dillon, Nick Kwiatkoski and Noble Nwachukwu added seven tackles each and combined for four TFLs and one sack. Punter Nick O'Toole was solid with a 45.6 punting average on seven punts with a long of 54 yards.

Final totals in the game saw West Virginia with 167 yards rushing and 160 passing for 327 yards of total offense. TCU totaled 228 yards on the ground and 388 through the air for 616 yards of offense. TCU ran 88 plays compared to West Virginia's 76, while the Horned Frogs averaged 7.0 yards per play compared to WVU's 4.3.

The loss was the fourth straight for the Mountaineers on the season, and TCU now leads the overall series between the two teams at 3-2.

		1	2	3	4	F	
West Virgir	nia	0	10	0	0	10	
TCU							
1st	TCU - Jo	sh Doctson 17	pass from	Trevone E	Boykin (Jac	len Oberkro	om kick)
	TCU - Bo	ykin 2 rush (O	berkrom ki	ick)			
	TCU - Ok	perkrom 20 FG	3				
2nd	WVU - S	helton Gibson	32 pass fro	om Skyler	Howard (J	osh Lambe	rt kick)
		ambert 51 FG					
		berkrom 23 F					
		perkrom 57 FC					
3rd		/le Hicks 7 pas		kin (Oherl	(rom kick)		
510		octson 9 pass f					
4th		berkrom 43 F					
401	100-0		J				
		WVU	TCU				
First Downs		21	35				
Rushes/Yard	ls	37/167	40/228				
Passing Yarc	lage	160	388				
Passes		16/39/1	32/48/0				
Punts		7/319/45.6	4/135/33	.8			
Fumbles/Lo		0/0	0/0				
Return Yarda		18	35				
Penalties/Ya	irds	9/114	9/100				

36:21

Scoring and Statistical Summary

WVU RUSHING: Smallwood 20-113; WVU PASSING: Howard 16-39-1-160; WVU RECEIVING: Sills 3-42, Thompson 3-23; WVU TACKLES (TFL/QS): Dillon 7 (2/0). Kwiatkoski 7, Nwachukwu 7 (2/1); WVU INTERCEPTIONS: None.

TCU RUSHING: Boykin 11-84, Green 15-67; TCU PASSING: Boykin 32-47-0-388; TCU RECEIVING: Doctson 11-183, Turpin 7-42, Listenbee 4-86; TCU TACKLES (TFL/QS): Summers 10, Johnson 9, Kindred 8; TCU INTERCEPTIONS: Howard.

Attendance - 45,947

Time of Possession

23:39





Wendell SMALLWOOD

#### Game No. 8: West Virginia 31, Texas Tech 26

MORGANTOWN, W.Va. (Nov. 7, 2015) - West Virginia broke a four-game losing streak with a 31-26 victory over Texas Tech at Milan Puskar Stadium.

Say what you want about West Virginia's air raid offense, but it was the running game that got it done for the Mountaineers in this victory.

The one-two punch of tailbacks Wendell Smallwood and Rushel Shell combined for 274 of West Virginia's 300 total rushing yards in leading the offensive attack. Smallwood gained 163 yards on 22 carries for a 7.4 average per rush, while Shell complemented the attack with 111 yards on 14 carries and a 7.9 yards per rush average.

Smallwood found the end zone once, while Shell scored twice as the two simply dominated the West Virginia offensive output.

In what was billed as a high-scoring, offensive game, turned out to be a medium output as the two offenses scored, but also struggled at times.

The Mountaineers started the scoring at the 9:45 mark of the first quarter, when Shell turned in a five-yard scoring run.

Before the guarter ended, the Red Raiders answered with a 66-yard drive capped by a 10yard touchdown pass from Patrick Mahomes to Jakeem Grant, sending the game into the second stanza tied at 7-7.

Once again, the teams traded touchdowns in the second quarter, and as the game continued, it was apparent that this was a Big 12 matchup of two evenly matched teams.

West Virginia regained the lead with 13:29 left in the half, as Smallwood found the end zone after a 16-yard run. The score put the exclamation point on a strong 91-yard drive by WVU that took 11 plays and 3:38 off the clock.

Texas Tech answered the score with just 35 ticks left, when Reginald Davis hauled in a 9-yard scoring pass from Mahomes.

However, instead of going in at the half tied at 14-14, West Virginia took advantage of a short squib kick by Texas Tech and made the Red Raiders pay.

Quarterback Skyler Howard hit receiver Ka'Raun White for 17 vards, and Shell followed with rushes of 17 and 14 yards to set up Josh Lambert's 39-yard field goal as time expired for a 17-14 Mountaineer lead at the half.

Texas Tech tied the game at the 8:36 mark of the third quarter on Clayton Hatfield's 34-yarder. The WVU defense was given a short field as Tech gained the ball off of an interception, but held the Red Raiders to a field goal.

Before the end of the third, Shell's five-yard

touchdown run ended a 65-yard drive and gave the Mountaineers a 24-17 advantage heading into the final quarter.

The Red Raiders closed the gap to 24-20 early in the fourth on Hatfield's second field goal, this one from 27-yards away. Tech gained the ball off a second WVU interception, but the Mountaineer defense came up big again and gave up only three points.

Leading 24-20, Howard drove the Mountaineers 59 yards and punched in their final score with a two-yard run to up the advantage to 31-20 with 11:28 left.

Texas Tech added a 17-yard touchdown pass from Mahomes to DeAndre Washington with 6:47 left, but the Tech never got the ball back.

Leading 31-26, West Virginia used the running game mixed with some key passes to hold the ball for the final 6:47 and gain its first Big 12 win of the season.

Aside from Smallwood and Shell, the WVU offense got 80 yards receiving from White, while KJ Dillon recorded nine tackles.

Washington rushed for 102 yards for Tech, and Micah Awe led the defense with 14 tackles.

Final numbers showed West Virginia with 449 yards of total offense to Tech's 378, as the Mountaineer defense did a solid job on the Red Raider high-powered offense.

With the win, WVU evened its mark against Tech at 2-2 in all-time Big 12 play.

# Scoring and Statistical Summary

	1	2	3	4	F
Texas Tech	7	7	3	9	26
West Virginia	7	10	7	7	31

1st	WVU -	Rushel Shell 5 r	ush (Josh Lan	hbert kick)
	TTU - J	lakeem Grant 10	) pass from Pa	trick Mahomes (Clayton Hatfield kick)
2nd	WVU -	Wendell Smallv	vood 16 rush	(Lambert kick)
	WVU -	<b>Reginald Davis</b>	9 pass from I	Mahomes (Hatfield kick)
	WVU -	- Lambert 39 FG		
3rd	TTU -	Hatfield 34 FG		
	WVU -	Shell 3 rush (La	mbert kick)	
4th	TTU -	Hatfield 27 FG		
	WVU -	Skyler Howard	2 rush (Lambe	ert kick)
	TTU - [	DeÁndre Washir	ngton 17 pass	from Mahomes (Mahomes rush failed)
		TTU	WVU	
First Do	owns	23	28	
Rushes/Yards 42/179		57/300		
Passing Yardage 199		199	149	
Passes		22/36/1	12/24/2	
Punts		4/175/43.8	3/95/31.7	
Fumble	s/Lost	0/0	0/0	

69 4/40

30:14

WVU RUSHING: Smallwood 22-163, Shell 14-111; WVU PASSING: Howard 12-23-2-149; WVU RECEIVING: White 5-80, Thompson 2-23; WVU TACKLES (TFL/QS): Dillon 9 (1/0), Worley 7, Barber 7, Kwiatkoski 7 (1/0); WVU INTERCEPTIONS: Worley.

TTU RUSHING: Washington 21-102, Mahomes 18-73; TTU PASSING: Mahomes 21-34-1-196; TTU RECEIVING: Washington 6-64, Sadler 3-25, Batson 2-33; TTU TACKLES (TFL/QS): Awe 14 (1/0), Hinton 12 (1/0), Johnson 11, Ward 10 (1/0); TTU INTERCEPTIONS: Fehoko, Nelson.

Attendance - 54,932

Return Yardage

Penalties/Yards

Time of Possession

8/75

29:46

45



JaredBARBER

#### WendellSMALLWOOD

Game No. 9: West Virginia 38, Texas 20

**MORGANTOWN, W.Va. (Nov. 14, 2015) -** West Virginia took advantage of five Texas turnovers to defeat the Longhorns, 38-20, in front of 56,736 fans at Milan Puskar Stadium.

A chilly, but sunny, November Saturday afternoon was the setting for this Big 12 contest that saw West Virginia score 24 points off of Longhorn miscues en route to the win.

A strong Mountaineer running game was paced by the play of tailback Wendell Smallwood. He rushed for 165 yards and averaged 6.9 yards per carry as he went over the 1,000-yard mark for the season.

In fact, the WVU running game was so effective that the Mountaineers only threw the ball 12 times. Quarterback Skyler Howard made the most of those by completing 10, with two going for touchdowns.

Texas struck first with 7:31 in the first quarter on a 31-yard field goal by kicker NickRose.

While the West Virginia offense seemed to be sputtering, it was the Mountaineer defense that kick started the day. Linebacker Jared Barber picked up D'onta Foreman fumble and returned it 42 yards for a 7-3 WVU advantage.

It didn't take long for Texas to answer as Foreman made up for the fumble with a 65-yard touchdown run on the next Longhorn play from scrimmage, putting the score at 10-7 heading to the second.

West Virginia regained the lead for good at the 8:17 mark of the second quarter, when Elijah Wellman's one-yard rush closed out a 56-yard drive and gave WVU a 14-10 advantage.

Late in the second quarter, Texas was marching on a 12-play, 53-yard drive, and reached the West Virginia 25-yard line, when linebacker Nick Kwiatkoski forced a fumble that Daryl Worley recovered to end the drive.

Instead of playing conservatively, the Mountaineers attacked. After three straight rushes from Smallwood gained 34 yards, Howard went to the air and hit Jovon Durante in stride for a 53-yard touchdown pass and a 21-10 lead at the half. Texas came out strong in the third quarter and took the opening possession 80 yards for a score in 6:21. Quarterback Jerrod Heard found Daje Johnson for a five-yard touchdown, cutting the deficit to 21-17 with 8:33 left in the guarter.

However, it was all West Virginia from that point on as the Mountaineers outscored the Longhorns 17-3 to close out the game. Texas did move the ball in the second half on the Mountaineer defense, but the bend but not break unit keep coming up with big plays and turnovers to keep the Longhorns off the scoreboard.

Howard found receiver Daikiel Shorts Jr., for an eight-yard touchdown pass in the third, before the Mountaineers recovered a fumble on the ensuing kickoff. A 19-yard Josh Lambert field goal gave the Mountaineers a 31-17 lead, before Rose answered with a 34-yarder for Texas at the 9:21 mark of the fourth.

West Virginia's Kwiatkowski intercepted a Heard pass on Texas' next possession, and Howard sealed the game with a two-yard scoring run. Kwiatkoski's big defensive day ended with nine tackles, one TFL, one forced fumble, one pass deflection and one interception.

Foreman led the Longhorns with 147 yards rushing, and Johnson caught four passes for 76 yards. Heard finished with 162 yards passing and one score. On defense, Texas got 11 tackles from Mali Jefferson.

Final numbers showed West Virginia with 257 yards rushing and 122 passing for 379 yards of offense. Texas had a better day on offense with 277 rushing and 162 passing for 439 total yards.

However, the only numbers that mattered were the final ones on the scoreboard. The win upped West Virginia's record to 5-4 on the season, and evened the Big 12 series record with Texas at 2-2.

# Scoring and Statistical Summary

	1	2	3	4	F
Texas	10			. 3	.20
West Virginia	7	.14		10	.38

1st	UT - N	ick Rose 31 FG						
	WVU -	Jared Barber 42	2 fumble recove	ery (Josh Lambert kick)				
	UT - D	'Onta 65 rush (R	Rose kick)	· · · · · · · · · · · · · · · · · · ·				
2nd		E;ijah Wellman		rt kick)				
2110				ikyler Howard (Lambert kick)				
21								
3rd				d Heard (Rose kick)				
				ward (Lambert kick)				
4th	WVU -	VVU - Lambert 19 FG						
	UT - Re	UT - Rose 34 FG						
	WVU -	Howard 2 rush	(Lambert kick)					
		UT	WVU					
First Do	wns	19	18					
Rushes/	Yards	54/277	51/257					
Passing	Yardage	162	122					
Passes		11/19/2	10/12/1					
Punts		4/175/43.8	6/240/40.0					
Fumbles	s/Lost	4/3	0/0					
Return \	/ardage	85	42					
Penaltie	s/Yards	7/55	5/48					

27:28

32:32

WVU RUSHING: Smallwood 24-165, Shell 12-53; WVU PASSING: Howard 10-12-1-122; WVU RECEIVING: Shorts 4-33, White 3-25; WVU TACKLES (TFL/QS): Kwiatkoski 9 (1/0), Worley 8, Petteway 8 (1/0); WVU INTERCEPTIONS: Kwiatkoski, Worley.

UT RUSHING: Foreman 18-147, Gray 14-56; UT PASSING: Heard 11-18-2-162; UT RECEIVING: Johnson 4-76, Burt 1-37; UT TACKLES (TFL/QS): Jefferson 11, Jinkens 8 (1/1); UT INTERCEPTIONS: Davis.

Attendance - 56,736

Time of Possession





SkylerHOWARD

#### Game No. 10: West Virginia 49, Kansas O

LAWRENCE, Kansas, (Nov. 21, 2015) - West Virginia turned in a strong performance on all three sides of the ball to defeat Kansas, 49-0, at Memorial Stadium.

The Mountaineers had three players go over 100 yards rushing for the first time since 1969 as the ground game racked up an impressive 426 yards.

Quarterback Skyler Howard was strong with his legs, leading the team with 129 yards rushing and a 14.3 average per carry. Tailback Wendell Smallwood recorded his fourth straight 100-yard rushing game with 115 yards, while backfield mate Rushel Shell added another 108 yards to the ground attack.

On defense, West Virginia recorded its second shutout of the season and held the Jayhawks to just 94 yards rushing in a dominating performance that included three interceptions, along with holding the Jayhawks to just 2-of-15 on third downs.

Punter Nick O'Toole showed why he is one of the nation's best punters, ranking No. 7 nationally, as he averaged 53 yards per punt into the strong winds of Lawrence. O'Toole had a long punt of 64 yards and totaled three punts of more than 50 yards.

By scoring 28 points in the first guarter and never looking back, West Virginia put the game out of reach from the onset.

On their second possession, the Mountaineers cashed in on a 63-yard drive with an eight-yard Shell carry for a 7-0 lead.

Two Kansas plays later, WVU's Terrell Chestnut intercepted a Ryan Willis pass and returned it 32 yards for the touchdown and a 14-0 West Virginia advantage.

After one of many defensive stops by WVU, Shell's 26-yard scamper put the finishing touches on a 76-yard drive with 7:33 left in the opening quarter, upping the West Virginia lead to 21-0.

Smallwood got in on the scoring action with 3:26 left, when he rushed in from 24-yards out, giving the Mountaineers a 28-0 lead.

Smallwood's run capped a 75-yard drive in eight plays as West Virginia scored on four of its first five possessions.

Along with Chestnut's 32-yard interception return, scoring drives for the Mountaineers in the first quarter tallied 63, 76 and 75 yards.

Second-quarter action saw the Mountaineers add two more scores to take a 42-0 lead at halftime. Howard threw his only touchdown pass in the game at the 10:05 mark, when he hit Cody Clay for a two-yard toss. It was

Clay's second catch of the season and second touchdown.

The final score of the half came from the legs of Howard. His previous runs and throws set up scores, but this time he took it himself, and his nine-yard scoring run with 5:37 left in the half closed out the scoring.

The second half provided the opportunity for the Mountaineer coaching staff to play several players and give the starters a break.

Howard only played one possession of the second half, and made the most of it by leading the offense on an 11-play, 72-yard drive in 4:03 that ended with Smallwood's second touchdown run.

From there, it was up to the WVU defense to preserve the shutout, and the unit turned in two more interceptions to end scoring threats and keep the Jayhawks off the board.

Jordan Thompson led the Mountaineer receivers with six catches for 68 yards, while Nana Kyeremeh topped the strong defensive effort with five tackles.

Kansas got 127 yards passing from quarterback Ryan Willis and 64 yards receiving from Tre' Parmalee. Joe Dineen was tremendous on defense for the Jayhawks with 16 solo tackles, one TFL and one pass deflection

West Virginia finished with 630 yards of total offense, while Kansas totaled 221 yards. The win made the Mountaineers bowl eligible for the fourth time in five years.

# Scoring and Statistical Summary

	1	2	3	4	F
West Virginia	28		7	0	49
Kansas	0	0	0	0	0

1st		WVU - Rushel Shell 8 rush (Josh Lambert kick) WVU - Terrell Chestnut 32 interception return (Lambert kick)						
		Shell 26 rush (L						
				Lambert kick)				
2nd		VVU - Wendell Smallwood 24 rush (Lambert kick) VVU - Cody Clay 2 pass from Skyler Howard (Lambert kick)						
	WVU -	Howard 9 rush	(Lambert kick	x)				
3rd	WVU - 1	Smallwood 1 ru	ush (Lambert k	kick)				
		WVU	KU					
First Do	wns	30	10					
Rushes/	Yards	55/426	29/94					
Passing	Yardage	204	127					
Daccor		16/22/2	12/28/2					

Passes	16/32/2	13/38/3
Punts	5/265/53.0	12/487/40.6
Fumbles/Lost	1/0	2/1
Return Yardage	60	176
Penalties/Yards	5/52	5/58
Time of Possession	31:10	28:50

WVU RUSHING: Howard 9-129, Smallwood 18-115, Shell 14-108; WVU PASSING: Howard 13-22-1-133; WVU RECEIVING: Thompson 6-68; WVU TACKLES (TFL/QS): Kyeremeh 5; WVU INTERCEPTIONS: Chestnut, Kyeremeh, Douglas.

KU RUSHING: Mann 4-49; KU PASSING: Willis 13-38-3-127; KU RECEIVING: Parmalee 5-64; KU TACKLES (TFL/QS): Dineen 16 (1/0); KU INTERCEPTIONS: Goodman, Glatczak.

Attendance - 21,415

47



SheltonGIBSON

#### Game 11: West Virginia 30, Iowa State 6

MORGANTOWN, W.Va. (Nov. 28, 2015) - West Virginia won its fourth straight game with a 30-6 decision over Iowa State at Milan Puskar Stadium.

The game marked the final home appearance for 20 Mountaineer seniors, who left the home turf one last time with a victory celebration and the singing of "Take Me Home, Country Roads".

The win also evened West Virginia's Big 12 record at 4-4, after starting the conference season at 0-4 and gave the Mountaineers their 50th football season with at least seven wins, including 13 of the last 14 campaigns.

A steady drizzle and an unseasonably warm day served as the backdrop for this Big 12 encounter that served as Iowa State Coach Paul Rhoads' last game with the Cyclones.

The Mountaineers were all business from the start and never trailed in the game, despite offensive struggles in the first half. West Virginia's defense kept the Cyclones at a distance, until the offense found its grove in the second half.

West Virginia's defensive day included five sacks, 10 tackles for loss, two interceptions, two forced fumbles and five pass deflections in recording its second straight game holding an opponent without a touchdown.

After KJ Dillon returned an interception 25 yards, quarterback Skyler Howard wasted no time in making the Cyclones pay for the turnover. On the first play of the drive, Howard hit receiver Shelton Gibson, who made some nifty moves in the open field on his way to scoring a 60-yard touchdown

West Virginia carried the 7-0 lead into the second quarter, when Iowa State got on the board with a 33-yard Cole Netten field goal. The scoring drive consumed 5:02 and set the tone for the game as Iowa State controlled the time of possession battle by nearly six minutes, but was kept out of the end zone.

Netten's early second quarter field goal was the first of four field goals in the stanza, two for each team.

West Virginia's Josh Lambert answered with a 40-vard field goal at the 12:56 mark, which was set up by a 53-yard kickoff return from Gibson. After a Daryl Worley interception in Cyclone territory, Lambert followed with a 30-yarder with 7:03 left in the half.

The timing of the field goal was important, because lowa State kept the ball for the remaining 7:03, converting two fake punts and moving 43 yards in 19 plays. As time expired, Netten added three more points to ISU's side of the scoreboard with a 49 yarder, putting the score at 13-6 in favor of WVU at the half.

WVU scored 17 unanswered points in the second half, with 10 coming in the third.

Lambert connected with his third field goal, at the 7:31 mark, from 34-yards out for a 16-6 Mountaineer advantage. Then, Howard got West Virginia back into the end zone with 3:38 left in the quarter on a 32-vard run.

Tailback Rushel Shell closed the scoring with 10:22 left on a nine-yard touchdown run after a defensive stand stopped the Cyclones deep in their own territory.

Howard led the Mountaineers in rushing from his quarterback position with 73 yards, followed by 72 from Wendell Smallwood. Howard passed for 202 yards, while Gibson totaled six catches for a career-high 148 yards and 201 all-purpose yards. The Mountaineer defense was led by Shaq Petteway's eight tackles, including 1.5 sacks and 2.5 TFLs.

Iowa State got 74 yards rushing from Mike Warren and 74 yards receiving from Allen Lazard to top its offensive numbers. Qujuan Floyd led the defense with six tackles, one interception and one pass deflection.

West Virginia passed for 202 and rushed for 213 to total 415 yards. Iowa State posted final numbers of 93 yards rushing and 191 passing for 284 total yards.

The win gave WVU a 3-1 series lead over Iowa State.

# Scoring and Statistical Summary

	1	2	3	4	F
lowa State	0	6	0	0	6
West Virginia	7	6	10	7	30

1st 2nd	ISU - Cole N WVU - Lambe WVU - Lambe	letten 33 FG ert 40 FG	pass from S	kyler Howard (Josh Lambert kick)		
3rd	WVU - Lamb WVU - Howa		mbert kick			
4th	WVU - Rushel Shell 9 rush (Lambert kick)					
		ISU	WVU			
First Downs		17	19			
Rushes/Yarc	is 4	1/93	45/213			
Passing Yard	lage	191	202			

Passes	19/39/2	12/26/1
Punts	7/312/44.6	5/219/43.8
Fumbles/Lost	3/1	0/0
Return Yardage	115	98
Penalties/Yards	4/30	5/45
Time of Possession	32:57	27:03

WVU RUSHING: Howard 13-73, Smallwood 15-72; WVU PASSING: Howard 12-26-1-202; WVU RECEIVING: Gibson 6-148; WVU TACKLES (TFL/QS): Petteway 8 (2.5/1.5), Worley 7 (1/0), Kwiatkoski 7; WVU INTERCEPTIONS: Dillon, Worley.

ISU RUSHING: Warren 19-74; ISU PASSING: Lanning 17-34-2-163; ISU RECEIVING: Bundrage 7-70, Lazard 5-74; ISU TACKLES (TFL/QS): Floyd 6, Peavy 6, Miles 6 (1/0), Northup 6 (1/0), Peters 6; ISU INTERCEPTIONS: Floyd.

Attendance - 42,446





NickKWIATKOSKI

Jordan**THOMPSON** 

Game 12: Kansas State 24, West Virginia 23

MANHATTAN, KAN. (Nov. 28, 2015) - Kansas State overcame deficits of 10 points at halftime and six points in the fourth quarter to defeat WVU, 24-23, at Bill Snyder Family Stadium.

West Virginia led for a good portion of the game, but the Wildcats were fighting to become bowl eligible and kept it close enough to squeeze out the victory in the final Big 12 game of the regular season.

After trading two possessions to start the game, West Virginia got on the board first with a 45-yard Josh Lambert field goal at the 2:48 mark.

Kansas State could not get anything going offensively, but took advantage of a WVU fumbled punt to start a drive at the Mountaineer 48-yard line.

The Wildcats moved 25 yards, before kicker Matt McCrane converted on a 40-yard field goal to tie the game at 3-3 with 11:06 left in the half.

After the teams traded punts twice, West Virginia scored the game's first touchdown with 2:36 left. Set up by a Daryl Worley interception, the Mountaineers moved the ball 47 yards in just five plays, as quarterback Skyler Howard connected with freshman receiver Jovon Durante for a 24-yard touchdown pass and a 10-3 West Virginia advantage.

After missing a 44-yard field goal on its next possession, West Virginia got one more chance to score before the half ended thanks to a stingy defensive unit that continued to force three-andouts on K-State.

With just 52 seconds left in the half, West Virginia moved the ball 61 yards and almost scored a touchdown, but running back Wendell Smallwood was stopped short of the end zone at the one-yard line. With time running out, Lambert made good on this field goal try from 19 yards out, giving the Mountaineers a 13-3 advantage at the half.

Kansas State started the second half quickly with a 67-yard kickoff return by Morgan Burns to the WVU 33-yard line. Quarterback Joe Hubener was hurt on K-State's first play from scrimmage, and the game changed from that moment. Receiver Kody Cook stepped in at quarterback and energized the Wildcats. He moved K-State 29 yards in four plays and scored on a one-yard plunge to close the gap to 13-10.

Kansas State took its first lead of the game on its next possession when Cook hit Deante Burton for a 77-yard touchdown pass on the first play of the drive, giving the Wildcats a 17-13 lead with 11:06 left in the third.

West Virginia regained the lead with 6:16 left in the quarter when Smallwood rushed in from 14

101

3/40

24:16

yards out. The Mountaineers padded their lead to 23-17 with 12:53 left to play on Lambert's 28-yard field goal, which was set up by a 51-yard pass completion from Howard to receiver Jordan Thompson.

After Lambert's field goal, special teams bit the Mountaineers to provide the game's final score. After having kickoff returns of 35 and 67 yards, Burns took the ensuing kickoff from Nick O'Toole 97 yards for a touchdown and a 24-23 Kansas State lead with 12:53 left to play.

The Wildcat defense came up big the rest of the game and stopped the Mountaineers on a crucial fourth-and-one play late in the fourth quarter that enabled them to run out the clock.

Smallwood rushed for an impressive 141 yards, while Thompson had 127 yards receiving. Linebacker Nick Kwiatkoski led the defense with eight solo tackles, one sack, 2 TFL and one interception.

Kansas State got 201 return yards from Burns and 135 yards receiving from Burton to spark its offense. Charmeachealle Moore had a strong night for the Wildcat defense with 17 tackles, two sacks and four TFL.

West Virginia controlled the final statistics with 166 yards rushing and 281 passing for 447 yards of total offense. Kansas State finished with 98 yards on the ground and 206 through the air for 304 total yards.

WVU finished the regular season at 7-5 overall and 4-5 in Big 12 play.

# Scoring and Statistical Summary

	1	2	3	4	F
West Virginia	3		7	3	23
Kansas State	0		14	7	24

19	+ \/	A/I I	Josh Lambert 4	IS EG		
		SU	Matt McCrane			
21		.vu	Jovon Durante 24 pass from Skyler Howard (Lambert kick)			
				24 pass 110111	Skylet Howard (Lattibert Kick)	
~		/VU	Lambert 19 FG			
3r		SU	Kody Cook 1 ru			
	K	SU			Cook (McCrane kick)	
	V	/VU	Wendell Smally	vood 14 rush	(Lambert kick)	
4t	:h V	/VU	Lambert 28 FG			
	К	SU	Morgan Burns 97 kickoff return (McCrane kick)			
			3			
			WVU	KSU		
Fi	rst Downs		22	15		
Rı	ushes/Yard	s	42/166	49/98		
Pa	assing Yard	age	281	206		
Pa	isses	2	19/42/0	10/31/		
Ρι	unts		10/454/45.4	11/466/42.4		
Fu	umbles/Los	st	1/1	0/0		

3/35

35:44

WVU RUSHING: Smallwood 25-141, Shell 7-38; WVU PASSING: Howard 19-42-0-281; WVU RECEIVING: Shorts 7-68, Thompson 5-127, Durante 4-57; WVU TACKLES (TFL/QS): Kwiatkoski 8 (2/1), Barber 7 (2/1), Nwachukwu 6 (3/1); WVU INTERCEPTIONS: Kwiatkoski, Worley.

KSU RUSHING: Jones 14-44, Cook 19-34; KSU PASSING: Hubener 6-19-2-85, Cook 4-12-0-121; KSU RECEIVING: Burton 5-135; KSU TACKLES (TFL/QS): Moore 17 (4/2), Jackson 9; KSU INTERCEPTIONS: None.

Attendance - 52,918

**Return Yardage** 

Penalties/Yards

Time of Possession



# West Virginia's 2015 Scoring Drives

Opponent P	-			Result
Ga. Southern		87	4:06	Durante 41 pass from Howard
<u>Ga. Southern</u>	5	60	1:00	Lambert 26 FG
<u>Ga. Southern</u>	5	66	1:02	Lambert 32 FG
<u>Ga. Southern</u>	7	65	2:24	Lambert 22 FG
Ga. Southern		28	0:49	Shell 6 rush
<u>Ga. Southern</u>	4	70	1:30	Gibson 26 pass from Howard
<u>Ga. Southern</u>	6	85	2:21	Smallwood 19 rush
<u>Ga. Southern</u>	10	41	5:21	Crest 2 rush
<u>Liberty</u>	11	64	2:39	Lambert 28 FG
Liberty	10	39	5:03	Lambert 25 FG
Liberty	4	71	1:15	Gibson 52 pass from Howard
	11	64	4:12	Smallwood 0 fumble recovery
Liberty	3	53	0:52	Durante 10 pass from Howard
Liberty	5	34	1:45	Wellman 4 pass from Howard
	12	75	4:59	Smallwood 5 rush
Maryland	7	61	2:32	Wellman 7 pass from Howard
Maryland	3	47	0:47	Smallwood 4 rush
Maryland	7	44	1:47	Gibson 15 pass from Howard
Maryland	5	80	1:38	Gibson 41 pass from Howard
Maryland	7	48	2:32	Shell 2 rush
	6	29	1:32	Lambert 48 FG
Maryland Maryland				
	<u>10</u>	51	3:40	Shorts 1 pass from Howard
Oklahoma	7	86	2:23	Shell 5 rush
	15		4:16	Durante 1 pass
Oklahoma	5	34	2:28	Lambert FG
Oklahoma	4	58	1:36	Howard 50 rush
<u>Oklahoma St.</u>		0	0:00	Rose safety
<u>Oklahoma St.</u>		61	2:09	Smallwood 29 rush
<u>Oklahoma St.</u>		75	1:25	Gibson 48 pass from Howard
<u>Oklahoma St.</u>		43	1:57	Lambert 38 FG
<u>Oklahoma St.</u>		68	2:45	Howard 3 rush
<u>Baylor</u>	3	81	1:17	Gibson 70 pass from Howard
<u>Baylor</u>	14	68	5:46	Clay 6 pass from Howard
Baylor	9	72	4:50	Lambert 25 FG
Baylor	6	72	2:30	Sills 35 pass from Howard
Bavlor	8	68	2:15	Shorts 5 pass from Howard
Baylor	0	100	0:00	Gibson 100 kickoff return
τςύ	5	53	1:16	Gibson 32 pass from Howard
TCU	8	54	2:56	Lambert 51 FG
Texas Tech	5	36	1:39	Shell 5 rush
	11	91	3:58	Smallwood 16 rush
Texas Tech	5	41	0:28	Lambert 39 FG
	10	65	3:56	Shell 3 rush
Texas Tech	8	59	3:21	Howard 2 rush
	0			
<u>Texas</u>		0	0:00	Barber 42 fumble return Wellman 1 rush
<u>Texas</u>	8	<u> </u>	2:51	
<u>Texas</u>	4	<u> </u>	0:48	Durante 53 pass from Howard
<u>Texas</u>	7	56	2:22	Shorts 8 pass from Howard
<u>Texas</u>	5	20	1:14	Lambert 19 FG
Texas	8	48	3:42	Howard 2 rush
Kansas	5	63	1:40	Shell 8 rush
Kansas	0	0	0:00	Chestnut 32 interception return

<b>1</b> /2 · · · · · ·	0	76	2.44	
Kansas	8	76	2:44	Shell 26 rush
Kansas	8	75	2:23	Smallwood 24 rush
<u>Kansas</u>	4	50	1:27	Clay 2 pass from Howard
<u>Kansas</u>	10	75	3:25	Howard 9 rush
<u>Kansas</u>	11	72	4:03	Smallwood 1 rush
lowa State	1	60	0:15	Gibson 60 pass from Howard
lowa State	7	25	1:49	Lambert 40 FG
lowa State	10	32	3:59	Lambert 30 FG
lowa State	6	63	1:25	Lambert 34 FG
lowa State	7	83	1:52	Howard 32 rush
lowa State	3	15	0:50	Shell 9 rush
<u>Kansas State</u>	8	35	2:48	Lambert 45 FG
<u>Kansas State</u>	5	47	1:31	Durante 24 pass from Howard
<u>Kansas State</u>	7	61	0:52	Lambert 19 FG
<u>Kansas State</u>	8	61	2:31	Smallwood 14 rush
<u>Kansas State</u>	8	69	2:13	Lambert 28 FG



# West Virginia Opponent's 2015 Scoring Drives

Opponent	Plays	Yds	Time	Result
Liberty	7	78	3:32	Macon 7 rush
Liberty	7	43	3:00	Lunsford 49 FG
Liberty	2	79	0:44	
Marvland	З	75		Davenport 46 pass from Garman
Oklahoma	4	74	1:00	Andrews 17 pass from Mavfield
Oklahoma	4	75	0:51	Shepard 28 pass from Mayfield
Oklahoma	7	18	3:13	Seibert 40 FG
Oklahoma	5	83	2:21	Mixon 35 rush
Oklahoma	4	7	2:04	Seibert 25 FG
Oklahoma	З	95	0:45	Neal 71 pass from Mavfield
Oklahoma	0	0	0:00	Evans 41 fumble recovery
Oklahoma	4	6	2:15	Seibert 44 FG
Oklahoma St.	Ο	Ο	0:00	Oabah O fumble recovery
<u>Oklahoma St.</u>	5	28	1:19	Childs 1 rush
<u>Oklahoma St.</u>	12	76	4:10	Grogan 21 FG
Oklahoma St.	9	86	2:37	Jarwin 4 pass from Walsh
Oklahoma St.	4	6	1:57	Grogan 22 FG
Oklahoma St.	6	25	OT	Walsh 2 rush
Bavlor	4	80	0:58	Russell 16 rush
Baylor	7	73	2:38	Coleman 2 pass from Russell
Bavlor	8	40	1:14	
Bavlor	6	89	1:36	Coleman 11 pass from Russell
Bavlor	10	56	3:13	Callahan 36 FG
Bavlor	8	82	2:50	Coleman 33 pass from Russell
Baylor	8	75		Lee 36 pass from Russell
Bavlor	1	52	0:09	
Bavlor	7	60	1:55	Linwood 11 rush
Baylor	8	46	3:14	Valdez-Clemons 9 pass from Stidham
TCU	12	91	4:34	•
TCU	6	81	2:12	
TCU	5	52	2:15	Oberkrom 20 FG
тси	12	65	3:50	Oberkrom 23 FG
тси	З	22	0:16	Oberkrom 57 FG
TCU	7	65	2:17	Hicks 7 pass from Bovkin
TCU	6	82	2:11	
тси	7	31	2:12	Oberkrom 43 FG
Texas Tech	10	66	1:39	Grant 10 pass from Mahomes
Texas Tech	8	38	2:15	Davis 9 pass from Mahomes
Texas Tech	10	30	2:23	34 FG
Texas Tech	7	7	2:33	Hatfield 27 FG
Texas Tech	13	81	4:36	Washington 17 pass from Mahomes
Texas	8	46	3:16	Rose 31 FG
Texas	1	65	0:09	Foreman 65 rush
Texas	15	80	6:21	Johnson 5 pass from Heard
Texas	5	21	1:14	Rose 34 FG
lowa State	10	43	5:02	Netten 33 FG
lowa State	19	43	7:03	Netten 49 FG
Kansas State	5	25	2:08	McCrane 40 FG
Kansas State	5	33	2:21	Cook 1 rush
Kansas State	1	77	0:12	Burton 77 pass from Cook
Kansas State	0	97	0:00	Burns 97 kickoff return
	<u> </u>		0.00	



	Lambert field goal (Oklahoma State)
36	Gibson kickoff return (Kansas State)
35	Jennings kickoff return (Kansas State)
34/FG	Lambert field goal (Iowa State)
32/FG	Lambert field goal (Ga. Southern)
32	Gibson kickoff return (Oklahoma State)
30	Durante kickoff return (Oklahoma State)
30/FG	Lambert field goal (Iowa State)
29	Durante kickoff return (Texas Tech)
28/FG	Lambert field goal (Liberty)
	Jennings kickoff return (Baylor)
28/FG	Lambert field goal (Kansas State)
26/FG	Lambert field goal (Ga. Southern)
	Durante kickoff return (Oklahoma State)
	Gibson kickoff return (Baylor)
	Durante kickoff return (Texas Tech)
25/FG	Lambert field goal (Liberty)
	Gibson kickoff return (Liberty)
	Dillon kickoff return (Maryland)
	Lambert field goal (Baylor)
	Durante kickoff return (Oklahoma State)
	Lambert field goal (Oklahoma)
	Lambert field goal (Ga. Southern)
	Gibson kickoff return (Baylor)
	Gibson kickoff return (Baylor)
	Gibson kickoff return (Oklahoma)
20	Jennings kickoff return (Baylor)

# West Virginia's 20-Yard Plays in 2015

# Offense

Untense	
70/TD	Gibson pass from Howard (Baylor
	Gibson pass from Howard (Iowa State)
57	Gibson pass from Howard (Ga. Southern)
	Durante pass from Howard (Ga. Southern)
	Durante pass from Howard (Texas)
52/TD	Gibson pass from Howard (Liberty)
52	Smallwood rush (Baylor)
	Gibson pass from Howard (lowa State)
	Thompson pass from Howard (Kansas State)
50/TD	Howard rush (Oklahoma)
	Gibson pass from Howard (Oklahoma State)
	Gibson pass from Howard (Ga. Southern)
47	Thompson pass from Howard (Baylor)
45	Rogers pass from Crest (Kansas)
43	Shell rush (Texas Tech)
42	Howard rush (Kansas)
	Durante pass from Howard (Ga. Southern)
41/TD	Gibson pass from Howard (Maryland)
	Thompson pass from Howard (Kansas State)
	Sills pass from Howard (Baylor)
	Howard rush (Kansas)
34	Howard rush (Liberty)
34	Durante pass from Howard (Oklahoma)
32	Gibson pass from Howard (Maryland)
	Gibson pass from Howard (TCU)
32/TD	Howard rush (lowa State)
	White pass from Howard (Texas Tech)
	Shorts pass from Howard (Liberty)
	Smallwood rush (Oklahoma State)
29	Sills pass from Howard (Baylor)
	Sills pass from Howard (TCU)
	Smallwood rush (Texas Tech)
28	Crrest rush (Kansas)
27	Smallwood rush (Texas)
26/TD	Gibson pass from Howard (Ga. Southern)
26	Shorts pass from Howard (Ga. Southern)
26/TD	Shell rush (Kansas)
25	Smallwood rush (Maryland)
	White pass from Howard (Baylor)
	Smallwood rush (Kansas)
24/TD	Durante pass from Howard (Kansas State)
	Durante pass from Howard (Ga. Southern)
	Marcellus pass from Crest (Liberty)
	Shell rush (Maryland)
22	Smallwood rush (Maryland)
	Smallwood rush (Oklahoma)
20	Shell rush (Kansas)
20	Thompson pass from Howard (Kansas)
	Jennings pass from Crest (Kansas)

42/TD	Barber fumble return (Texas)
32/TD	Chestnut interception return (Kansas)
25	Dillon interception return (lowa State)

# **Special Teams**

100/TD	Gibson kickoff return (Baylor)
	Gibson kickoff return (lowa State)
	Lambert field goal (TCU)
48/FG	Lambert field goal (Maryland)
45/FG	Lambert field goal (Kansas State)
	3
43	Durante kickoff return (Baylor)
43 <b>40/FG</b>	3



#### West Virginia Opponent's 20-Yard Plays in 2015

Unrense	
	Burton pass from Cook (Kansas State)
	Neal pass from Mayfield (Oklahoma)
65/TD	Foreman rush (Texas)
60/TD	Parker pass from Woodrum (Liberty)
	Ross rush (Maryland)
52/TD	Lee pass from Russell (Baylor)
	Coleman pass from Russell (Baylor)
	avenport pass from Garman (Maryland)
	Russell rush (Baylor)
	Doctson pass from Boykin (TCU)
42	Westbrook pass from Mayfield (Oklahoma)
	Listenbee pass from Boykin (TCU)
	Burt pass from Heard (Texas)
	Shells pass from Woodrum (Liberty)
	Ross rush (Maryland)
	Lee pass from Russell (Baylor)
36	Johnson pass from Heard (Texas)
35/TD	Mixon rush (Oklahoma)
34	Quick pass from Mayfield (Oklahoma)
	Coleman pass from Russell (Baylor)
	Stockton pass from Mahomes (Texas Tech)
	Childs pass from Rudolph (Oklahoma State)
	Russell rush (Baylor)
	Coleman pass from Russell (Baylor)
	Bluiett pass from Heard (Texas)
29	Rice rush (Liberty)
29	Boykin rush (TCU)
	Johnson rush (TCU)
29	Batson pass from Mahomes (Texas Tech)
29	Mann rush (Kansas)
	Shepard pass from Mayfield (Oklahoma)
	Johnson pass from Heard (Texas)
	Burton pass from Hubener (Kansas State)
	Boykin rush (TCU)
	Taylor pass from Willis (Kansas)
27	Dimel pass from Hubener (Kansas State)
24	Edwards pass from Rowe (Maryland)
	Quick pass from Mayfield (Oklahoma)
	Parmalee pass from Willis (Kansas)
	Lazard pass from Richardson (lowa State)
	Upshaw rush (Ga. Southern)
22	eman pass from Rudolph (Oklahoma State)
22Ate	aman pass from Rudolph (Oklanoma State)
	ngton pass from Rudolph (Oklahoma State)
	Cannon pass from Russell (Baylor)
22	Listenbee pass from Boykin (TCU)
22	Warren rush (Texas)
	Bundrage pass from Lanning (lowa State)
21	Peterson pass from Woodrum (Liberty)
21 Cli	dden pass from Rudolph (Oklahoma State)
	Green rush (TCU)
	Linwood rush (Baylor)
20	Stewart pass from Boykin (TCU)

Defense

Bololioo	
41/TD	Evans fumble recovery (Oklahoma)
38	J. Thomas interception return (Oklahoma
	A. Thomas interception return (Oklkahoma)
	J. Thomas interception return (Oklahoma)

**Special Teams** 

97/TD ......Burns kickoff return (Kansas State) 84..... Platt kickoff return (Baylor) 67.....Burns kickoff return (Kansas State) 57/FG .....Oberkrom field goal (TCU) 49/FG .....Lunsford field goal (Liberty) 49/FG .....Netten field goal (lowa State) 44/FG ..... Seibert field goal (Oklahoma) 43/FG .....Oberkrom field goal (TCU) 40/FG ...... Seibert field goal (Oklahoma) 40/FG ......McCrane field goal (Kansas State) 40.....Grant kickoff return (Texas Tech) 37.....Burns kickoff return (Kansas State) 36/FG ..... Callahan field goal (Baylor) 36/FG ..... Callahan field goal (Baylor) 34/FG .....Hatfield field goal (Texas Tech) 34/FG ..... Rose field goal (Texas) 33/FG .....Netten field goal (lowa State) 31.....Grant kickoff return (Texas Tech) 31/FG ...... Rose field goal (Texas) 30.....Schandler kickoff return (Kansas) 29.....Schandler kickoff return (Kansas) 28.....Turpin kickoff return (TCU) 27.....Keaton kickoff return (Ga. Southern) 27..... Shepard punt return (Oklahoma) 27.....Cannon kickoff return (Baylor) 27/FG ......Hatfield field goal (Texas Tech ) 26.....Cox kickoff return (Kansas) 25.....Abnar kickoff return (Liberty) 25.....King kickoff return (Liberty) 25/FG ..... Seibert field goal (Oklahoma) 25..... Platt kickoff return (Baylor) 25..... Wiltz kickoff return (lowa State) 23/FG .....Oberkrom field goal (TCU) 22/FG ..... Grogan field goal (Oklahoma State) 22.....King kickoff return (Liberty) 22.....Boyd kickoff return (Texas) 21.....Abnar kickoff return (Liberty) 21.....Grant kickoff return (Texas Tech) 21/FG ..... Grogan field goal (Oklahoma State) 21.....Cox kickoff return (Kansas) 21.....Bundrage kickoff return (lowa State) 20....Likely kickoff return(Maryland) 20.....Grant kickoff return (Texas Tech) 20.....Boyd kickoff return (Texas) 20.....Cox kickoff return (Kansas)



## 2015 Mountaineer ROSTER

No	Name	Pos.	Ht.	Wt.	CI.	Exp.	Hometown/High School/Previous College
1	Shelton Gibson	WR	5-11	192	r-So.	1vl	Cleveland, Ohio/Cleveland Heights
2	Ka'Raun White	WR	6-1	198	r-So.	JC	Macungie, Pa./Lackawanna College/Emmaus
3	Skyler Howard	QB	6-0	206	Jr.	1vl	Fort Worth, Texas/Brewer/Riverside City College
3	Rick Rumph III	CB	5-11	185	Sr.	3vl	Daytona Beach, Fla./Mainland
4	Antonio Crawford	CB	5-10	190	Sr.	TR	Tampa, Fla./H.B. Plant/Miami
4	Wendell Smallwood	RB	5-11	202	Jr.	2vl	Wilmington, Del./Eastern Christian
5	Jovon Durante	WR	6-0	165	Fr.	HS	Hollywood, Fla./Miramar
5	Xavier Preston	LB	6-2	236	So.	1vl	Stuart, Fla./Jensen Beach
6	Dravon Askew-Henry	S	5-11	202	So.	1vl	Aliquippa, Pa./Aliquippa
6	Daikiel Shorts Jr.	WR	6-1	201	Jr.	2vl	Clayton, N.J./Eastern Christian
7	Rushel Shell	RB	5-10	224	r-Jr.	1vl	Hopewell, Pa./Hopewell/Pitt
, 7	Daryl Worley	CB	6-1	202	Jr.	2vl	Philadelphia, Pa./William Penn Charter
8	Karl Joseph	S	5-11	200	Sr.	3vl	Orlando, Fla./Edgewater
8	Donte Thomas-Williams	RB	6-1	218	r-Fr.	SQ	Durham, N.C./Hillside
9	KJ Dillon	S	6-1	209	Sr.	3vl	Apopka, Fla./Apopka
9	James Whittaker	QB	5-10	195	Fr.	HS	Roswell, Ga./Roswell
10	Khairi Sharif	CB	5-8	182	r-Jr.	SQ	Houston, Texas/Bellaire/Cisco JC
10	Jordan Thompson	WR	5-7	175	Sr.	3vl	Katy, Texas/Katy
11	Chris Chugunov	QB	6-1	201	Fr.	HS	Skillman, N.J./Montgomery
12	Gary Jennings	WR	6-1	206	Fr.	HS	Stafford, Va./Colonial Forge
13	Rasul Douglas	CB	6-2	190	Jr.	JC	East Orange, N.J./ East Orange/Nassau CC
14	Nana Kyeremeh	CB	5-11	192	r-Jr.	1vl	Worthington, Ohio/Thomas Worthington
15	Billy Kinney	K/P	6-4	206	r-Fr.	SQ	Morgantown, W.Va./University
15	David Sills	QB	6-3	202	Fr.	HS	Wilmington, Del./Eastern Christian
16	Terrell Chestnut	CB	5-11	193	r-Sr.	3vl	Pottstown, Pa./Pottsgrove
16	William Crest Jr.	QB	6-2	212	r-Fr.	SQ	Baltimore, Md./Dunbar
17	Al-Rasheed Benton	LB	6-1	235	r-So.	1vl	Newark, N.J./Shabazz
18	Marvin Gross Jr.	LB	6-2	212	r-So.	1vl	Baltimore, Md./Dunbar
18	Austin Hensley	QB	6-1	200	r-Fr.	SQ	Hurricane, W.Va./Hurricane
19	KJ Myers	WR	6-2	197	r-Sr.	2vl	Jacksonville, Fla./First Coast
19	Brandan Rivers	S	6-0	187	r-Fr.	SQ	Hubbard, Ohio/Hubbard
20	D.L. Knock	WR	5-8	188	Fr.	HS	Springboro, Ohio/Springboro
20	Edward Muldrow III	LB	6-3	210	Sr.	1vl	Snellville, Ga./South Gwinnett/Copiah-Lincoln CC
22	Jarrod Harper	S	6-1	210	r-Jr.	2vl	Frostburg, Md./Mountain Ridge
22	Brady Watson	RB	5-7	198	Fr.	HS	Ridgeley, W.Va./Frankfort
23	Jordan Adams	CB	6-0	172	Fr.	HS	Reisterstown, Md./Franklin
23	Jacky Marcellus	RB	5-8	182	r-So.	SQ	Immokalee, Fla./Immokalee
24	Sanjai Bruno	RB	5-6	180	Fr.	HS	Miami, Fla./Miramar
24	Jeremy Tyler	S	5-11	206	Jr.	2vl	Lithonia, Ga./Martin Luther King
25	Mark Shaver	S	5-9	172	r-So.	TR	Huntington, W.Va./Huntington/Marshall
26	DaeJuan Funderburk	S	6-1	194	r-Fr.	SQ	Washington, D.C./Friendship Collegiate
27	Sean Walters	LB	6-2	226	r-Jr.	1vl	Hollywood, Fla./Hallandale
28	David Long	LB	5-11	228	Fr.	HS	Cincinnati, Ohio/Winton Woods
28	Elijah Wellman	RB	6-2	234	r-So.	1vl	Huntington, W.Va./Spring Valley
29	Deonte Glover	RB	5-10	206	Fr.	HS	Inwood, W.Va./Musselman
30	Justin Arndt	LB	5-11	210	r-Jr.	2vl	Martinsburg, W.Va./Martinsburg
31	Isaiah Bruce	LB	6-1	238	r-Sr.	3vl	Jacksonville, Fla./Providence
33	Deamonte Lindsay	S	6-2	190	Fr.	HS	Martinsburg, W.Va./Martinsburg
34	Chris Parry	WR	5-9	175	r-Fr.	SQ	Niles, Ohio/Niles
35	Nick Kwiatkoski	LB	6-2	238	r-Sr.	3vl	Bethel Park, Pa./Bethel Park
36	Shaq Petteway	LB	6-0	232	r-Sr.	3vl	Steubenville, Ohio/Steubenville
37	Kevin Williams	S	5-11	192	Fr.	HS	Pompano Beach, Fla./Blanche Ely
38	Shane Commodore	S	6-0	208	r-So.	SQ	Morgantown, W.Va./Morgantown
39	Brent Osborne	S	6-0	208	Fr.	HS	Beckley, W.Va./Woodrow Wilson
41	Alex Brooks	LB	5-11	230	r-So.	SQ	Cleveland, Ohio/Mayfield
42	Jared Barber	LB	6-0	230	r-Sr.	3vl	Mocksville, N.C./Davie
74	Jarea Darbei	LD	0-0	232	1-51.	541	

# 2015 Mountaineer ROSTER

	EO I S Iviountameer	HOOTEN					
No.	Name	Pos.	Ht.	Wt.	CI.	Exp.	Hometown/High School/Previous College
44	Hodari Christian	LB	6-0	229	r-So.	SQ	McKeesport, Pa./McKeesport
45	Eric Kinsey	DL	6-3	280	Sr.	3vl	Miami, Fla./Miami Northwestern
46	Ross Harvey	LB	5-8	218	Fr.	HS	Weston, W.Va./Lewis County
46	Nick Meadows	LS	5-11	232	r-So.	SQ	Williamstown, W.Va./Williamstown
47	Shae Campbell	S	5-11	209	Fr.	HS	Morgantown, W.Va./Morgantown
47	Michael Ferns	TE/FB	6-3	240	r-Fr.	TR	St. Clairsville, Ohio/Michigan
48	R.C. Brunstetter	LS	6-3	218	r-Fr.	TR	Mocksville, N.C./Davie
48	Mike Molina	K	5-8	176	r-So.	SQ	Hurricane, W.Va./Hurricane
49	Darrien Howard	DL	6-1	300	Jr.	2vl	Dayton, Ohio/Chaminade-Julienne
50	Troy Lilly	LB	6-0	211	Fr.	HS	Beckley, W.Va./Woodrow Wilson
	Max Chefren	LB	6-1	194	Fr.	HS	Parkersburg, W.Va./Parkersburg
53	Colton McKivitz	OL	6-6	293	Fr.	HS	Jacobsburg, Ohio/Union Local
53	Dayron Wilson	S	5-10	202	r-Sr.	SQ	Woodbridge, Va./Garfield/Lackawanna College
54	Jah'Shaun Seider	OL	6-2	298	Fr.	HS	Belle Glade, Fla./Glades Central
55	Yodny Cajuste	OL	6-5	295	r-Fr.	SQ	Miami, Fla./Miramar
56	Grant Lingafelter	OL	6-5	314	r-So.	SQ	Chagrin Falls, Ohio/Chagrin Falls
	Adam Pankey	OL	6-5	314	r-Jr.	2vl	Hamilton, Ohio/Hamilton
57	Adam Pankey Amanii Brown	OL	6-5 6-5		r-Jr. r-Fr.	SQ	
58	Stone Underwood	OL	6-3 6-4	292	r-Sr.	SQ SQ	Morgantown, W.Va./Morgantown Brookhaven, Miss./Brookhaven/Copiah-Lincoln CC
59				298			•
62	Kyle Bosch Tuler Orlealu	OL	6-5	310	r-So.	TR	St. Charles, III./St. Francis/Michigan
65	Tyler Orlosky	OL	6-4	296	r-Jr.	2vl	Cleveland, Ohio/St. Edward
	Alec Shriner	DL	6-4	298	Fr.	HS	Oviedo, Fla./Oviedo
68	Dontae Angus	OL	6-5	322	r-Fr.	SQ	Philadelphia, Pa./Martin Luther King
70	Tony Matteo	OL	6-4	294	r-Jr.	1vl	Clinton, Ohio/Manchester
71	Rob Dowdy	OL	6-4	280	Fr.	HS	Westerville, Ohio/Westerville South
72	Brendan Willis	OL	6-2	280	r-So.	SQ	Centreville, Va./Centreville
74	Sylvester Townes	OL	6-6	302	r-Jr.	SQ	Memphis, Tenn./Germantown/Coahoma CC
77	Marcell Lazard	OL	6-5	306	r-So.	SQ	Bloomfield, N.J./Bloomfield
78	Marquis Lucas	OL	6-4	315	r-Sr.	2vl	Miami, Fla./Miami Central
79	Matt Jones	OL	6-3	320	Fr.	HS	Hubbard, Ohio/Hubbard
82	Devonte Mathis	WR	6-1	209	r-Jr.	1vl	Miami, Fla./Miramar
83	Densel Barnes	WR	6-0	180	Fr.	HS	Ft. Drum, N.Y./Indian River
85	Ricky Rogers	WR	6-1	202	r-Fr.	SQ	Monroeville, Pa./Gateway
86	Josh Lambert	K	5-11	212	r-Jr.	2vl	Garland, Texas/Garland
86	Matt Vucelik	TE/FB	5-11	230	Fr.	HS	McMechen, W.Va./Bishop Donahue
87	John DePalma	LS	6-6	252	Sr.	3vl	Cumming, Ga./Pinecrest Academy
87	Stone Wolfley	TE/FB	6-4	245	Fr.	HS	Morgantown, W.Va./Morgantown
88	Cody Clay	TE/FB	6-4	262	r-Sr.	3vl	Alum Creek, W.Va./George Washington
88	Adam Shuler II	DL	6-4	269	Fr.	HS	Longwood, Fla./Lyman
89	Darren Arndt	TE/FB	6-3	244	r-Sr.	SQ	Martinsburg, W.Va./Martinsburg
89	D.J. Carozza	DL	5-11	295	r-So.	SQ	Parkersburg, W.Va./Parkersburg
90	Larry Jefferson	DL	6-5	228	Jr.	JC	College Park, Ga./Banneker/Itawamba CC
91	Nick O'Toole	Р	6-3	216	Sr.	2vl	Corona, Calif./Mater Dei/Fullerton College
92	Jon Lewis	DL	6-3	270	r-So.	SQ	Morgantown, W.Va./University
93	Kyle Rose	DL	6-4	295	r-Sr.	3vl	Centerville, Ohio/Centerville
94	C.J. Maduewesi	DL	6-9	240	r-Jr.	SQ	Bronx, N.Y./Chrisland
95	Christian Brown	DL	6-2	290	r-Jr.	2vl	Fort Myers, Fla./Bridgeton
96	Jaleel Fields	DL	6-1	286	r-Fr.	SQ	Aliquippa, Pa./Aliquippa
97	Noble Nwachukwu	DL	6-2	271	r-Jr.	2vl	Wylie, Texas/Wylie
98	John Groh	DL	6-3	235	Fr.	HS	Lebanon, Pa./Lebanon Catholic
99	Xavier Pegues	DL	6-2	286	Jr.	JC	Oxford, Miss./ Oxford/Itawamba CC
	-						



					Overall	Conference		
Date	Opponent		Score		Record	Record	Time	Attend
Sep 5, 2015	GEORGIA SOUTHERN	W	44-0		1- 0- 0	0- 0- 0	3:12	55182
Sep 12, 2015	LIBERTY	W	41-17		2- 0- 0	0- 0- 0	3:06	52899
Sep 26, 2015	MARYLAND	W	45-6		3- 0- 0	0- 0- 0	3:29	61174
* Oct 03, 2015	at #15 Oklahoma		24-44	L	3- 1- 0	0- 1- 0	3:43	84384
* Oct 10, 2015	#21 OKLAHOMA STATE	0	26-33	L	3-2-0	0-2-0	4:02	60410
* Oct 17, 2015	at #2 Baylor		38-62	L	3- 3- 0	0-3-0	3:46	45370
* Oct 29, 2015	at #3 TCU		10-40	L	3-4-0	0- 4- 0	3:34	45947
* Nov 07, 2015	TEXAS TECH	W	31-26		4-4-0	1- 4- 0	3:18	54932
* Nov 14, 2015	TEXAS	W	38-20		5-4-0	2- 4- 0	3:06	56736
* Nov 21, 2015	at Kansas	W	49-0		6-4-0	3- 4- 0	3:15	21415
* Nov 28, 2015	IOWA STATE	W	30-6		7-4-0	4-4-0	3:20	42446
* Dec 05, 2015	at Kansas State		23-24	L	7-5-0	4- 5- 0	3:39	52918

\* indicates conference game

			-FIRST I	DOWNS		RUSHING	GPASSING		TOTAL OFFENSE	Return	Turn-
Opponent	Score	Total	Rush	Pass	Pen	Number-Yards	Comp-Att-Int	Yards	Plays-Yards	Yards	Overs
		/	/	/	/	/	/	/	/	/	/
GEORGIA SOUTHERN	44-0	21/14	10/11	11/2	0/1	40-185 / 57-195	16-26- 0 / 2-13- 4	359/29	66-544 / 70-224	0/96	0/5
LIBERTY	41-17	25/17	9/2	15/12	1/3	45-172 / 28-92	27-32- 0 / 21-33- 0	313/280	77-485 / 61-372	61/109	0/0
MARYLAND	45-6	37/14	15/4	16/7	6/3	59-304 / 29-173	23-37- 1 / 14-36- 5	297/153	96-601 / 65-326	61/81	2/6
Oklahoma	24-44	27/16	10/3	9/11	8/2	53-196 / 33-107	17-32- 3 / 14-25- 1	173/320	85-369 / 58-427	97/203	5/2
OKLAHOMA STATE	26-33	26/20	14/5	9/11	3/4	61-255 / 38-134	18-37- 1 / 22-43- 3	188/228	98-443 / 81-362	157/44	4/3
Baylor	38-62	22/34	9/16	8/15	5/3	44-182 / 50-304	18-39- 1 / 21-34- 0	289/389	83-471 / 84-693	292/167	1/0
тси	10-40	21/35	10/12	7/18	4/5	37-167 / 40-228	16-39- 1 / 32-48- 0	160/388	76-327 / 88-616	18/35	1/0
TEXAS TECH	31-26	28/23	17/12	7/9	4/2	57-300 / 42-179	12-24- 2 / 22-36- 1	149/199	81-449 / 78-378	69/131	2/1
TEXAS	38-20	18/19	12/12	6/7	0/0	51-257 / 54-277	10-12- 1 / 11-19- 2	122/162	63-379 / 73-439	42/85	1/5
Kansas	49-0	30/10	18/5	11/3	1/2	55-426 / 30-82	16-32- 2 / 13-37- 3	204/127	87-630 / 67-209	60/176	2/4
IOWA STATE	30-6	19/17	13/6	6/10	0/1	45-213 / 41-93	12-26- 1 / 19-39- 2	202/191	71-415 / 80-284	98/115	1/3
Kansas State	23-24	22/15	8/6	14/7	0/2	42-166 / 49-98	19-42- 0 / 10-31- 2	281/206	84-447 / 80-304	101/202	1/2

Totals...... 399-278 296/234 145/94 119/112 32/28 589-2823/491-1962 204-378-13/201-394-23 2737/2672 967-5560/ 885-4634 1056/1444 20/31

Note: Game totals are displayed in the format TEAM/OPPONENT for each category

# The Automated ScoreBook West Virginia Overall Team Statistics (as of Dec 10, 2015) All games

Team Statistics	WVU	OPP
SCORING	399	278
Points Per Game	33.2	23.2
Points Off Turnovers	82	39
FIRST DOWNS	296	234
Rushing	145	94
Passing	119	112
Penalty	32	28
RUSHING YARDAGE	2823	1962
Yards gained rushing	3133	2266
Yards lost rushing	310	304
Rushing Attempts	589	491
Average Per Rush	4.8	4.0
Average Per Game	235.2	163.5
TDs Rushing	25	9
PASSING YARDAGE	2737	2672
Comp-Att-Int	204-378-13	201-394-23
Average Per Pass	7.2	6.8
Average Per Catch	13.4	13.3
Average Per Game	228.1	222.7
TDs Passing	220.1	20
TOTAL OFFENSE	5560	4634
Total Plays	967	885
Average Per Play	5.7	5.2
	463.3	
Average Per Game KICK RETURNS: #-Yards		386.2 52-1191
	32-820	
PUNT RETURNS: #-Yards	22-114	15-56
INT RETURNS: #-Yards	23-80	13-148
KICK RETURN AVERAGE	25.6	22.9
PUNT RETURN AVERAGE	5.2	3.7
	3.5	11.4
FUMBLES-LOST	13-7	19-8
PENALTIES-Yards	82-856	76-751
Average Per Game	71.3	62.6
PUNTS-Yards	66-2996	73-3070
Average Per Punt	45.4	42.1
Net punt average	40.3	38.6
KICKOFFS-Yards	75-4675	61-3811
Average Per Kick	62.3	62.5
Net kick average	39.8	38.0
TIME OF POSSESSION/Game	29:25	30:35
3RD-DOWN Conversions	75/190	60/187
3rd-Down Pct	39%	32%
4TH-DOWN Conversions	9/19	12/27
4th-Down Pct	47%	44%
SACKS BY-Yards	29-183	30-197
MISC YARDS	0	0
TOUCHDOWNS SCORED	49	32
FIELD GOALS-ATTEMPTS	18-25	19-22
ON-SIDE KICKS	1-1	0-0
RED-ZONE SCORES	(42-52) 81%	(33-38) 87%
RED-ZONE TOUCHDOWNS	(30-52) 58%	(19-38) 50%
PAT-ATTEMPTS	(49-49) 100%	(29-30) 97%
ATTENDANCE	383779	250034
Games/Avg Per Game	7/54826	5/50007
Neutral Site Games		0/0
Score by Quarters 1st 2nd 3rd 4th OT	r Total	

Score by Quarters	1st	2nd	3rd	4th	от	Total
West Virginia	96	120	104	79	0	399
Opponents	65	59	82	65	7	278

# The Automated ScoreBook West Virginia Overall Individual Statistics (as of Dec 10, 2015) All games

Rushing	gp	att	gain	loss	net	avg	td	lg	avg	/g
Smallwood, Wendell	12	225	1470	23	1447	6.4	9	52	120	.6
Shell, Rushel	12	152	708	31	677	4.5	8	43	56	.4
Howard, Skyler	12	149	689	210	479	3.2	6	50	39	.9
Crest, William	10	20	125	18	107	5.3	1	28	10	.7
Wellman, Elijah	12	12	59	5	54	4.5	1	14	4	.5
Thomas-Williams, D.	4	14	45	2	43	3.1	0	12	10	.8
Marcellus, Jacky	3	8	24	6	18	2.2	0	8	6	.0
O'Toole, Nick	12	1	13	0	13	13.0	0	13	1	.1
TEAM	12	8	0	15	-15	-1.9	0	0	-1	.2
Total	12	589	3133	310	2823	4.8	25	52	235	.2
Opponents	12	491	2266	304	1962	4.0	9	65	163	.5
Passing	gp		ic com				yds	td	lg	avg/g
Howard, Skyler	12	130.0		-352-1			513	21	70	217.8
Crest, William	10	77.6	6 11	1-25-1	44	.0	124	0	45	12.4
TEAM	12	0.0		)-1-0		.0	0	0	0	0.0
Total	12		25 204				737	21		228.1
Opponents	12	113.0	06 201	-394-2	3 51	.0 20	672	20	77	222.7
Receiving	gp	no.	yds	avg		lg	avg			
Shorts, Daikiel	12	39	431	11.1	3	29	35			
Gibson, Shelton	12	33	744	22.5		70	62			
Thompson, Jordan	12	28	429	15.3		51	35			
Durante, Jovon	12	24	378	15.8		57	31			
Smallwood, Wendell	12	23	155	6.7	0	15	12			
Shell, Rushel	12	14	99	7.1	0	17		.2		
White, Ka'Raun	8	11	159	14.5		30	19			
Sills, David	7	6	116	19.3		35	16			
Mathis, Devonte	9	6	47	7.8		14		.2		
Jennings, Gary	12	5	48	9.6		20	4	.0		
Wellman, Elijah	12	4	19	4.8		7		.6		
Crest, William	10	3	20	6.7		8		.0		
Rogers, Ricky	1	2	51	25.5	0	45	51	.0		
Clay, Cody	12	2	8	4.0	2	6	0	.7		
Marcellus, Jacky	3	1	23	23.0	0	23	7	.7		
Myers, KJ	12	1	7	7.0	0	7	0	.6		
Thomas-Williams, D.	4	1	7	7.0	0	7	1	.8		
Underwood, Stone	11	1	-4	-4.0		0	-0			
Total	12	204	2737	13.4		70	228	.1		
Opponents	12	201	2672	13.3	20	77	222	.7		

Punt Returns	no.	yds	avg	td	lg
Jennings, Gary	12	48	4.0	0	15
Dillon, KJ	7	52	7.4	0	19
Durante, Jovon	3	14	4.7	0	11
Total	22	114	5.2	0	19
Opponents	15	56	3.7	0	27
Interceptions	no.	yds	avg	td	lg
Worley, Daryl	6	0	0.0	0	0
Joseph, Karl	5	7	1.4	0	7
Chestnut, Terrell	3	32	10.7	1	32
Kwiatkoski, Nick	3	0	0.0	0	0
Dillon, KJ	2	25	12.5	0	25
Kyeremeh, Nana	1	0	0.0	0	0
Askew-Henry, Dravon	1	0	0.0	0	0
Douglas, Rasul	1	0	0.0	0	0
Tyler, Jeremy	1	16	16.0	0	16
Total	23	80	3.5	1	32
Opponents	13	148	11.4	0	38
Kick Returns	no.	yds	avg	td	lg
Durante, Jovon	14	316	22.6	0	43
Gibson, Shelton	11	361	32.8	1	100
Jennings, Gary	5	117	23.4	0	35
Dillon, KJ	2	26	13.0	0	25
Total	32	820	25.6	1	100
Opponents	52	1191	22.9	1	97
Fumble Returns	no.	yds	avg	td	lg
Barber, Jared	1	42	42.0	1	42
Total	1	42	42.0	1	42
Opponents	2	49	24.5	2	41

# The Automated ScoreBook West Virginia Overall Individual Statistics (as of Dec 10, 2015) All games

				PAT					
Scoring	td	fg	kick	rush	rcv	pass	dxp	saf	pts
Lambert, Josh	-	18-25	49-49	-	-	-	-	-	103
Smallwood, Wendell	9	-	-	-	-	-	-	-	54
Gibson, Shelton	9	-	-	-	-	-	-	-	54
Shell, Rushel	8	-	-	-	-	-	-	-	48
Howard, Skyler	6	-	-	-	-	-	-	-	36
Durante, Jovon	5	-	-	-	-	-	-	-	30
Wellman, Elijah	3	-	-	-	-	-	-	-	18
Shorts, Daikiel	3	-	-	-	-	-	-	-	18
Clay, Cody	2	-	-	-	-	-	-	-	12
Crest, William	1	-	-	-	-	-	-	-	6
Sills, David	1	-	-	-	-	-	-	-	6
Chestnut, Terrell	1	-	-	-	-	-	-	-	6
Barber, Jared	1	-	-	-	-	-	-	-	6
Rose, Kyle	-	-	-	-	-	-	-	1	2
Total	49	18-25	49-49	-	-	-	-	1	399
Opponents	32	19-22	29-30	0-2	-	-	-	-	278

Total Offense	g	plays	rush	pass	total	avg/g
Howard, Skyler	12	501	479	2613	3092	257.7
Smallwood, Wendell	12	225	1447	0	1447	120.6
Shell, Rushel	12	152	677	0	677	56.4
Crest, William	10	45	107	124	231	23.1
Wellman, Elijah	12	12	54	0	54	4.5
Thomas-Williams, D.	4	14	43	0	43	10.8
Marcellus, Jacky	3	8	18	0	18	6.0
O'Toole, Nick	12	1	13	0	13	1.1
TEAM	12	9	-15	0	-15	-1.2
Total	12	967	2823	2737	5560	463.3
Opponents	12	885	1962	2672	4634	386.2

Field Goals	fg pct. 01-19 2	0-29 30-39 40-49 50-99 lg blk	Punting	no. yds avg lg tb fc i20 50+ blk
Lambert, Josh	18-25 72.0 2-2	7-7 5-7 3-6 1-3 51 2	O'Toole, Nick	65 2968 45.7 65 14 18 24 26 1
			TEAM	<u>1 28 28.0 28 0 0 1 0 0</u>
FG Sequence	West Virginia	Opponents	Total	66 2996 45.4 65 14 18 25 26 1
Georgia Southern	(26),(32),(22)	-	Opponents	73 3070 42.1 62 7 12 18 13 0
Liberty	(28),(25),54	46,52,31,(49)		
Maryland	51,(48),44	-	Kickoffs	no. yds avg tb ob retn net ydln
Oklahoma	(23)	(40),(25),(44)	O'Toole, Nick	66 4114 62.3 17 3
Oklahoma State	(38)	(21),(22)	Molina, Mike	8 510 63.8 3 0
Baylor	(25),35	(36),(36)	Lambert, Josh	1 51 51.0 0 0
TCU	(51)	(20),(23),(57),(43)	Total	75 4675 62.3 20 3 22.9 39.8 25
Texas Tech	35,(39)	(34),(27)	Opponents	61 3811 62.5 27 2 25.6 38.0 27
Texas	(19)	(31),(34)		
Kansas	41	-		
Iowa State	(40),(30),(34)	(33),(49)		
Kansas State	(45),44,(19),(28)	(40)		

Punting	no.	yas	avg	Ig	ťD	IC	120	50+	DIK
O'Toole, Nick	65	2968	45.7	65	14	18	24	26	1
TEAM	1	28	28.0	28	0	0	1	0	0
Total	66	2996	45.4	65	14	18	25	26	1
Opponents	73	3070	42.1	62	7	12	18	13	0
Kickoffs	no.	yds	avg	tb	ob	retr	n r	net y	ydln
O'Toole, Nick	66	4114	62.3	17	3				
Molina, Mike	8	510	420	2	0				
	0	010	03.0	3	0				
Lambert, Josh	o 1	510	63.8 51.0	3 0	0				
	1	51		0	0	22.9	9 39	9.8	25
Lambert, Josh	1 75	51 4675	51.0	0 20	0 3	22.9 25.6			25 27

Numbers in (parentheses) indicate field goal was made.

# The Automated ScoreBook West Virginia Overall Individual Statistics (as of Dec 10, 2015) All games

All Purpose	g	rush	rcv	pr	kr	ir	total	avg/g
Smallwood, Wen	12	1447	155	0	0	0	1602	133.5
Gibson, Shelton	12	0	744	0	361	0	1105	92.1
Shell, Rushel	12	677	99	0	0	0	776	64.7
Durante, Jovon	12	0	378	14	316	0	708	59.0
Howard, Skyler	12	479	0	0	0	0	479	39.9
Shorts, Daikiel	12	0	431	0	0	0	431	35.9
Thompson, Jord	12	0	429	0	0	0	429	35.8
Jennings, Gary	12	0	48	48	117	0	213	17.8
White, Ka'Raun	8	0	159	0	0	0	159	19.9
Crest, William	10	107	20	0	0	0	127	12.7
Sills, David	7	0	116	0	0	0	116	16.6
Dillon, KJ	12	0	0	52	26	25	103	8.6
Wellman, Elijah	12	54	19	0	0	0	73	6.1
Rogers, Ricky	1	0	51	0	0	0	51	51.0
Thomas-William	4	43	7	0	0	0	50	12.5
Mathis, Devonte	9	0	47	0	0	0	47	5.2
Marcellus, Jacky	3	18	23	0	0	0	41	13.7
Chestnut, Terrell	11	0	0	0	0	32	32	2.9
Tyler, Jeremy	11	0	0	0	0	16	16	1.5
O'Toole, Nick	12	13	0	0	0	0	13	1.1
Clay, Cody	12	0	8	0	0	0	8	0.7
Myers, KJ	12	0	7	0	0	0	7	0.6
Joseph, Karl	4	0	0	0	0	7	7	1.8
Underwood, Sto	11	0	-4	0	0	0	-4	-0.4
TEAM	12	-15	0	0	0	0	-15	-1.2
Total	12	2823	2737	114	820	80	6574	547.8
Opponents	12	1962	2672	56	1191	148	6029	502.4

# The Automated ScoreBook West Virginia Overall Defensive Statistics (as of Dec 10, 2015) All games

				Та	ackles		Sacks	Pass d	lefense		Fumbles		blkd	
##	Defensive Leaders	gp	ua	а	tot	tfl/yds	no-yds	int-yds	brup	qbh	rcv-yds	ff	kick	saf
35	Kwiatkoski, Nick	12	57	23	80	10.0-44	3.0-25	3-0	7		1-0	1		
36	Petteway, Shaq	12	45	13	58	9.5-29	3.5-21		2	3				
42	Barber, Jared	11	40	17	57	10.0-26	2.5-11			3	1-42			
6D	Askew-Henry, Dravon	12	41	11	52	1.0-2		1-0	4					
9	Dillon, KJ	12	41	10	51	7.5-21		2-25	8	1		1		
7D	Worley, Daryl	12	46	3	49	2.0-7		6-0	12	1	1-0	2		
93	Rose, Kyle	12	36	7	43	5.0-30	4.0-28							1
97	Nwachukwu, Noble	12	32	10	42	13.0-52	8.5-46		1	6		1		
16	Chestnut, Terrell	11	31	4	35	1.0-2		3-32	9			2		
22	Harper, Jarrod	12	26	7	33	3.0-10			4	2	1-0			
95	Brown, Christian	12	22	8	30	4.5-20	2.0-15							
20	Muldrow, Edward	11	21	7	28	3.0-15	2.0-12			1		1		
17	Benton, Al-Rasheed	12	14	7	21	4.0-8								
8D	Joseph, Karl	4	15	5	20	2.0-9	1.0-8	5-7	1		1-0			
5D	Preston, Xavier	12	10	8	18	3.0-7				1				
45	Kinsey, Eric	12	7	11	18	3.0-8	0.5-4		1					
3D	Rumph, R.	11	15	3	18	1.0-1			2					
27	Walters, Sean	11	14	3	17	1.0-10	1.0-10							
24	Tyler, Jeremy	11	15	1	16			1-16	1		1-0	1		
14	Kyeremeh, Nana	12	12	4	16	0.5-1		1-0	1			1		
18	Gross, Marvin	12	10	5	15									
49	Howard, Darrien	12	12	3	15	3.0-12	1.0-3		1	1				
31	Bruce, Isaiah	12	8	2	10	1.0-2								
30	Arndt, Justin	12	4	5	9						1-0			
96	Fields, Jaleel	4	3	5	8									
13	Douglas, Rasul	10	5	2	7			1-0	1			1		
1	Gibson, Shelton	12	3	3	6									
2D	Shariff, Khairi	12	4	1	5									
92	Lewis, Jon	6	1	4	5									
38	Commodore, Shane	5	1	2	3									
44	Christian, Hodari	7	3		3							1		
90	Jefferson, Larry	8	1	1	2									
57	Pankey, Adam	11	2		2									
10	Thompson, Jordan	12	2		2									
3	Howard, Skyler	12		1	1									
48	Molina, Mike	3	1		1									
77	Lazard, Marcell	11	1		1									
91	O'Toole, Nick	12	1		1									
88	Clay, Cody	12	1		1									
41	Brooks, Alex	1	1		1									
55	Cajuste, Yodny	6	1		1									
ΤM	TEAM	12									1-0			
	Total	12	605	196	801	88-316	29-183	23-80	55	19	8-42	12		1
	Opponents	12	656	232	888	78-295	30-197	13-148	40	24	7-49	9	3	

		SEA	SON									CA	REER						
Rushing Smallwood, Wendell	<u>др</u> 12	<b>att</b> 225	gain 1470	loss 23	<u>net</u> 1447		t <mark>d Ig</mark> 9 52				<b>gp</b> 37	<u>att</u> 412	gain 2429	loss 39	net 2390	<b>avg</b> 5.8	td 12	<b>Ig</b> 52	<u>avg/g</u> 64.6
Shell, Rushel	12	152	708	31	677		8 43				24	328	1531	66	1465	4.5	15	54	61.0
Howard, Skyler	12	149	689	210	479		6 50				16	171	861	242	619	3.6	6	50	38.7
Crest, William	10	20	125	18	107		1 28				11	25	158	24	134	5.4	2	28	12.2
Wellman, Elijah	12	12	59	5	54	4.5	1 14	4	1.5		24	14	63	5	58	4.1	1	14	2.4
Thomas-Williams, D.	4	14	45	2	43	3.1	0 12	10	).8		4	14	45	2	43	3.1	0	12	10.8
Marcellus, Jacky	3	8	24	6	18		0 8		<b>b</b> .0		3	8	24	6	18	2.2	0	8	6.0
O'Toole, Nick	12	1	13	0	13		0 13		.1		37	1	13	0	13	13.0	0	13	0.4
TEAM	12	8	0	15			0 0		.2										
Total	12	589	3133		2823		5 52												
Opponents	12	491	2266	304	1962	4.0	9 65	163	3.5										
Passing	gp			p-att-int				lg			gp	effic		o-att-int	pct	yds		lg	avg/g
Howard, Skyler	12	130.0		-352-12				70			16	132.00		462-12	53.9	3442		70	215.1
Crest, William	10	77.6		1-25-1	44.			45	12.4		11	79.32	2 14	-29-1	48.3	131	0	45	11.9
TEAM	12	0.0		)-1-0	0.		0 0	0	0.0										
Total	12	126.2		-378-13				70											
Opponents	12	113.(	06 201	-394-23	51.	0 267	2 20	//	222.7										
Receiving	gp	no.	yds	avg	td		ivg/g				gp	no.	yds	avg	td	lg	avg/g		
Shorts, Daikiel	12	39	431	11.1	3		35.9				37	108	1272	11.8	7	38	34.4		
Gibson, Shelton	12	33	744	22.5	8		62.0				24	37	804	21.7	8	70	33.5		
Thompson, Jordan	12	28	429	15.3	0		35.8				48	113	1290	11.4	2	56	26.9		
Durante, Jovon	12	24	378	15.8	5		31.5				12	24	378	15.8	5	57	31.5		
Smallwood, Wendell	12	23	155	6.7	0		12.9				37	65	613	9.4	0	50	16.6		
Shell, Rushel	12	14	99	7.1	0	17	8.2				24	35	239	6.8	0	19	10.0		
White, Ka'Raun	8	11	159	14.5	0		19.9				8	11	159	14.5	0	30	19.9		
Sills, David	7 9	6 6	116 47	19.3 7.8	1 0	35 14	16.6 5.2				7 25	6 13	116 129	19.3 9.9	1 0	35 19	16.6 5.2		
Mathis, Devonte Jennings, Gary	12	5	47	7.0 9.6	0	20	5.Z 4.0				12	5	48	9.9	0	20	4.0		
Wellman, Elijah	12	4	19	4.8	2	7	4.0 1.6				24	8	30	3.8	3	10	1.2		
Crest, William	10	3	20	6.7	0	8	2.0				11	3	20	6.7	0	8	1.2		
Rogers, Ricky	1	2	51	25.5	0		51.0				1	2	51	25.5	0	45	51.0		
Clay, Cody	12	2	8	4.0	2	6	0.7				50	20	175	8.8	3	21	3.5		
Marcellus, Jacky	3	1	23	23.0	0	23	7.7				3	1	23	23.0	0	23	7.7		
Thomas-Williams, D.	4	1	7	7.0	0	7	1.8				4	1	7	7.0	0	7	1.8		
Myers, KJ	12	1	7	7.0	0	7	0.6				45	18	142	7.9	1	22	3.2		
Underwood, Stone	11	1	-4	-4.0	0	0	-0.4				15	1	-4	-4.0	0	0	-0.3		
Total	12	204	2737	13.4	21		28.1												
Opponents	12	201	2672	13.3	20	77 2	22.7												
Total Offense		plays	rush	pass		avg/g				g				pass	total	avg/g			
Howard, Skyler	12	501	479	2613	3092					16				3442	4061	253.8			
Smallwood, Wendell	12	225	1447	0	1447					37			390	0	2390	64.6			
Shell, Rushel	12	152	677	0	677	56.4				24			465	0	1465	61.0			
Crest, William	10	45	107	124	231	23.1				11			134	131	265	24.1			
Wellman, Elijah	12	12	54	0	54	4.5				24		14	58	0	58	2.4			
Thomas-Williams, D.	4	14	43	0	43	10.8				4		14	43	0	43	10.8			
Marcellus, Jacky	3	8	18 13	0	18 13	6.0				3 37		8 1	18 13	0	18 13	6.0			
O'Toole, Nick	12	1		0		1.1				31		I	13	0	13	0.4	ł		
TEAM Total	<u>12</u> 12	9 967	-15 2823	0 2737	-15 5560	-1.2 463.3													
Opponents	12	907 885	1962			403.3 386.2													
opponents	12	000	1702	2012	4034	JUU.Z													

SEASON
--------

#### CAREER

		1		PAT			I						P/	Δт					
Scoring	td	fg	kick	rush	rcv	pass	dxp	saf	pts	td	fg	kick	rus		cv	pass	dxp	saf	pts
Lambert, Josh		8-25	49-49	-	-	-	-	-	103	-	65-87	129-130			-	-		-	324
Smallwood, Wendell	9	-	-	-	-	-	-	-	54	12	-	-	-		-	-	-	-	72
Gibson, Shelton	9		-	-	-	-	-	-	54	9	-	-	-		-	-	-	-	54
Shell, Rushel	8		-	-	-	-	-	-	48	15	-	-	-		-	-	-	-	90
Howard, Skyler	6		-	-	-	-	-	-	36	6	-	-	-		-	-	-	-	36
Durante, Jovon	5	-	-	-	-	-	-	-	30	5	-	-	-		-	-	-	-	30
Shorts, Daikiel	3		-	-	-	-	-	-	18	7	-	-	-		-	-	-	-	42
Wellman, Elijah	3	-	-	-	-	-	-	-	18	4	-	-	-		-	-	-	-	24
Clay, Cody	2	-	-	-	-	-	-	-	12	3	-	-	-		-	-	-	-	18
Sills, David	1	-	-	-	-	-	-	-	6	1	-	-	-		-	-	-	-	6
Chestnut, Terrell	1	-	-	-	-	-	-	-	6	2	-	-	-		-	-	-	-	12
Crest, William	1	-	-	-	-	-	-	-	6	2	-	-	-		-	-	-	-	12
Barber, Jared	1	-	-	-	-	-	-	-	6	1	-	-	-		-	-	-	-	6
Rose, Kyle	-	-	-	-	-	-	-	1	2	-	-	-	-		-	-	-	1	2
Total	49 1	8-25	49-49	-	-	-	-	1	399										
Opponents	32 1	9-22	29-30	0-2	-	-	-	-	278										
Punt Returns	no.	yds		td Ig						no.	yds	avg	td	<b>lg</b> 15					
Jennings, Gary	12	48		0 15						12	48	4.0	0						
Dillon, KJ	7	52	7.4	0 19	)					7	52	7.4	0	19					
Durante, Jovon	3	14		0 11						3	14	4.7	0	11					
Total	22	114		0 19															
Opponents	15	56	3.7	0 27															
Kick Returns	no.	yds	avg	td Ig						no.	yds	avg	td	la					
Durante, Jovon	14	316		0 43						14	316	22.6	0	<u>lg</u> 43					
Gibson, Shelton	11		32.8	1 100						24	611	25.5	1	100					
Jennings, Gary	5		23.4	0 35						5	117	23.4	0	35					
Dillon, KJ	2	26		0 25						2	26	13.0	0	25					
Total	32	820		1 100	<u>,</u>					2	20	10.0	U	20					
Opponents	52		22.9	1 97															
oppononto	02		22.7	. ,,															
Interceptions	no.	yds		td Ig						no.	yds	avg	td	lg					
Worley, Daryl	6	0		0 0						10	50	5.0	0	37					
Joseph, Karl	5	7		0 7						9	40	4.4	0	22					
Kwiatkoski, Nick	3	0		0 0						6	13	2.2	0	8					
Chestnut, Terrell	3		10.7	1 32						4	32	8.0	1	32					
Dillon, KJ	2	25		0 25						5	60	12.0	1	35					
Douglas, Rasul	1	0		0 0	)					1	0	0.0	0	0					
Askew-Henry, Dravon	1	0	0.0	0 0	)					3	53	17.7	1	52					
Kyeremeh, Nana	1	0		0 0	)					1	0	0.0	0	0					
Tyler, Jeremy	1	16	16.0	0 16						1	16	16.0	0	16					
Total	23	80		1 32															
Opponents	13	148	11.4	0 38	3														
Fumble Returns	no	vde	21/0	td la						no	vdc	21/0	td	la.					
Barber, Jared	<u>no.</u> 1	yds //2	avg 42.0	td lg 1 42						<u>no.</u> 1	<u>yds</u> 42	avg 42.0	<u>td</u>	<u>lg</u> 42					
Total	1		42.0	1 42						I	42	42.0	I	42					
Opponents	2		42.0	2 41															
opponents	Z	49	24.0	∠ 41															

			SEAS	SON							CARE	EER					
All Purpose	g	rush	rcv	pr	kr	ir	total	avg/g	g	rush	rcv		pr	kr	ir	total	avg/g
Smallwood, Wen	12	1447	155	0	0	0	1602	133.5	37	2390	613		0	550	0	3553	96.0
Gibson, Shelton	12	0	744	0	361	0	1105	92.1	24	0	804		0	611	0	1415	59.0
Shell, Rushel	12	677	99	0	0	0	776	64.7	24	1465	239		3	61	0	1768	73.7
Durante, Jovon	12	0	378	14	316	0	708	59.0	12	0	378		14	316	0	708	59.0
Howard, Skyler	12	479	0	0	0	0	479	39.9	16	619	0		0	0	0	619	38.7
Shorts, Daikiel	12	0	431	0	0	0	431	35.9	37	0	1272		0	0	0	1272	34.4
Thompson, Jorda	12	0	429	0	0	0	429	35.8	48	47	1290		70	80	0	1487	31.0
Jennings, Gary	12	0	48	48	117	0	213	17.8	12	0	48		48	117	0	213	17.8
White, Ka'Raun	8	0	159	0	0	0	159	19.9	8	124	159		0	0	0	159	19.9
Crest, William	10	107	20	0	0	0	127	12.7	11	134	20		0	0	0	154	14.0
Sills, David	7	0	116	0	0	0	116	16.6 8.6	7 47	0	116		0 52	0	0	116	16.6
Dillon, KJ Wollmon, Elijoh	12 12	0 54	0 19	52 0	26 0	25	103 73	8.0 6.1	24	0	0			26 0	60 0	138 88	2.9
Wellman, Elijah			51			0	51	51.0		58	30 51		0			51	3.7
Rogers, Ricky Thomas-Williams	1	0 43	51	0 0	0 0	0 0	50	12.5	1	0 43	51 7		0 0	0 0	0 0	51 50	51.0 12.5
Mathis, Devonte	4 9	43	47	0	0	0	47	5.2	25	43	129		0	0	0	129	5.2
Marcellus, Jacky	3	18	23	0	0	0	47	13.7	20	18	23		0	0	0	41	5.z 13.7
Chestnut, Terrell	11	0	23	0	0	32	32	2.9	39	0	23		0	0	32	32	0.8
Tyler, Jeremy	11	0	0	0	0	16	16	1.5	39	0	C		0	0	16	32 16	0.8
O'Toole, Nick	12	13	0	0	0	0	13	1.5	32	13	C		0	0	0	13	0.3
Clay, Cody	12	0	8	0	0	0	8	0.7	50	4	175		0	0	0	179	3.6
Joseph, Karl	4	0	0	0	0	7	7	1.8	42	0	0		0	0	40	40	1.0
Myers, KJ	12	0	7	0	0	0	7	0.6	45	0	142		0	8	0	150	3.3
Underwood, Ston	11	0	-4	0	0	0	-4	-0.4	15	0	-4		0	0	0	-4	-0.3
TEAM	12	-15	0	0	0	0	-15	-1.2	10	0			0	0	Ū		0.0
Total	12	2823	2737	114	820	80	6574	547.8									
Opponents	12	1962	2672		1191	148		502.4									
Field Goals			att good	l lon	g blko	ł			att	good	long	J	blkd				
Lambert, Josh			25 18		1 2	2			87	65	55	)	6				
Total			25 18														
Opponents		2	22 19	9 5	7 (	)											
Punting				no	vdc a	vg la	ı blk		20	yds	ava	la	blk				
O'Toole, Nick				no. 65 2					<u>no.</u> 195	8569	avg 43.9	lg 68	<u>1</u>				
TEAM				1	28 28				195	0009	43.7	00	1				
Total				66 2			-										
Opponents					070 42												
Opponents				75 5	070 42	.1 02	. 0										
Kickoffs		no.		vg tb	ob				no.	yds	avg	tb	ob				
O'Toole, Nick		66	4114 62		3					4473	62.1	20	3				
Molina, Mike		8	510 63		0				8		63.8	3	0				
Lambert, Josh		1	51 51		0				1	51	51.0	0	0				
Total			4675 62		3												
Opponents		61	2011 62	5 27	2												

 Opponents
 61 3811 62.5
 27
 2

CAREER

##	Defensive Leaders	gp	ua	а	total	tfl	sack	int p	bu	fr	ff	blk	gp	ua	а	total	tfl	sack	int p	obu	fr	ff blk
35	Kwiatkoski, Nick	12	57	23	80	10.0	3.0	3	7	1	1		47	199	98	297	28.0	5.5	6	14	2	3.
36	Petteway, Shaq	12	45	13	58	9.5	3.5		2				50	108	39	147	18.0	6.0		7		
42	Barber, Jared	11	40	17	57	10.0	2.5			1			43	114	71	185	19.5	3.5		6	3	1.
6D	Askew-Henry, Dravon	12	41	11	52	1.0		1	4				25	77	20	97	2.0		3	6		
9	Dillon, KJ	12	41	10	51	7.5		2	8		1		47	121	40	161	18.0	0.5	5	21	1	2.
7D	Worley, Daryl	12	46	3	49	2.0		6	12	1	2		34	126	20	146	9.5		10	21	1	2.
93	Rose, Kyle	12	36	7	43	5.0	4.0						50	98	54	152	14.5	5.0		3	1	. 1
97	Nwachukwu, Noble	12	32	10		13.0	8.5		1		1		34	57	24	81	22.0	11.5		5		2.
16	Chestnut, Terrell	11	31	4	35	1.0		3	9		2		39	66	20	86	2.0		4	18	1	4.
22	Harper, Jarrod	12	26	7	33	3.0			4	1			37	41	15	56	4.0	1.0		4	1	1 1
95	Brown, Christian	12	22	8	30	4.5	2.0						39	44	21	65	6.5	2.0		1		1.
20	Muldrow, Edward	11	21	7	28	3.0	2.0				1		24	44	14	58	7.0	3.5		2		1.
17	Benton, Al-Rasheed	12	14	7	21	4.0							25	17	10	27	4.0					
8D	Joseph, Karl	4	15	5	20	2.0	1.0	5	1	1			42	209	75	284	16.5	2.0	9	14	6	8.
5D	Preston, Xavier	12	10	8	18	3.0							21	11	9	20	3.0					
3D	Rumph, R.	11	15	3	18	1.0			2				41	40	14	54	1.0		1	2	1	
45	Kinsey, Eric	12	7	11	18	3.0	0.5		1				44	19	23	42	7.0	1.5		4		
27	Walters, Sean	11	14	3	17	1.0	1.0						29	18	3	21	1.0	1.0				
24	Tyler, Jeremy	11	15	1	16	0.0		1	1	1	1		32	34	8	42	3.0		1	2	1	2.
14	Kyeremeh, Nana	12	12	4	16	0.5		1	1		1		29	24	9	33	0.5		1	3	1	1.
18	Gross, Marvin	12	10	5	15	0.0							23	19	10	29	1.5					
49	Howard, Darrien	12	12	3	15	3.0	1.0		1				24	18	7	25	3.5	1.0		1		
31	Bruce, Isaiah	12	8	2	10	1.0							49	96	66	162	16.0	0.5	2	4	4	3.
30	Arndt, Justin	12	4	5	9	0.0				1			34	16	10	26	0.0				1	1.
96	Fields, Jaleel	4	3	5	8	0.0							4	3	5	8	0.0					
13	Douglas, Rasul	10	5	2	7	0.0		1	1		1		10	5	2	7	0.0		1	1		1.
1	Gibson, Shelton	12	3	3	6	0.0							24	9	3	12	0.0					
92	Lewis, Jon	6	1	4	5	0.0							14	3	5	8	0.0					
2D	Shariff, Khairi	12	4	1	5	0.0							12	4	1	5	0.0					
44	Christian, Hodari	7	3		3	0.0					1		9	3		3	0.0					1.
38	Commodore, Shane	5	1	2	3	0.0							5	1	2	3	0.0					
10	Thompson, Jordan	12	2		2	0.0							48	6		6	0.0					
57	Pankey, Adam	11	2		2	0.0							32	2		2	0.0					
90	Jefferson, Larry	8	1	1	2	0.0							8	1	1	2	0.0					
77	Lazard, Marcell	11	1		1	0.0							13	1		1	0.0					
41	Brooks, Alex	1	1		1	0.0							1	1		1	0.0					
55	Cajuste, Yodny	6	1		1	0.0							6	1		1	0.0					
88	Clay, Cody	12	1		1	0.0							50	3		3	0.0					
3	Howard, Skyler	12		1	1	0.0							16		1	1	0.0					
48	Molina, Mike	3	1		1	0.0							5	1		1	0.0					
91	O'Toole, Nick	12	1		1	0.0							37	2		2	0.0					
TM	TEAM	12				0.0				1												
	Total	12	605	196	801	88	29		55	8	12											
	Opponents	12	656	232	888	78	30	13	40	7	9	3										

# The Automated ScoreBook West Virginia Team Game-by-Game (as of Dec 10, 2015) All games

## TEAM STATISTICS

			Rushin	g		I	Receivir	ng		Pas	sing			Kio	ck Retu	urns		Pu	nt Retu	ırns		tot
Date	Opponent	no.	yds	td	lg	no.	yds	td	lg	cmp-att-int	yds	td	lg	no.	yds	td	lg	no.	yds	td	lg	off
Sep 5	GEORGIA SOUTHERN	40	185	3	19	16	359	2	57	16-26-0	359	2	57	0	0	0	0	0	0	0	0	544
Sep 12	LIBERTY	45	172	2	34	27	313	3	52	27-32-0	313	3	52	1	25	0	25	3	36	0	19	485
Sep 26	MARYLAND	59	304	2	25	23	297	4	41	23-37-1	297	4	41	2	26	0	25	2	19	0	11	601
Oct 03	at Oklahoma	53 196 2 50 17 17 61 255 2 29 18 18						1	34	17-32-3	173	1	34	4	84	0	36	3	6	0	6	369
Oct 10	OKLAHOMA STATE	61 255 2 29 1					188	1	48	18-37-1	188	1	48	7	154	0	32	3	3	0	1	443
Oct 17	at Baylor	61         255         2         29         18           44         182         0         52         18         2						4	70	18-39-1	289	4	70	9	292	11	00	0	0	0	0	471
Oct 29	at TCU	37	167	0	14	16	160	1	32	16-39-1	160	1	32	1	18	0	18	0	0	0	0	327
Nov 07	TEXAS TECH	57	300	4	43	12	149	0	30	12-24-2	149	0	30	2	55	0	29	2	14	0	13	449
Nov 14	TEXAS	51	257	2	27	10	122	2	53	10-12-1	122	2	53	0	0	0	0	0	0	0	0	379
Nov 21	at Kansas	55	426	5	42	16	204	1	45	16-32-2	204	1	45	1	17	0	17	4	11	0	6	630
Nov 28	IOWA STATE	45	213	2	32	12	202	1	60	12-26-1	202	1	60	2	72	0	53	1	1	0	1	415
Dec 05	at Kansas State	42	166	1	19	19	281	1	51	19-42-0	281	1	51	3	77	0	36	4	24	0	11	447
West Virg	inia	589	2823	25	52	204	2737	21	70	204-378-13	2737	21	70	32	820	11	00	22	114	0	19	5560
0		491	1962	9	65	201	2672	20	77	201-394-23	2672	20	77	52	1191	1	97	15	56	0	27	4634

Games: 12 • Avg/rush: 4.8 • Avg/catch: 13.4 • Pass effic: 126.25 • KR avg: 25.6 • PR avg: 5.2 • All purpose avg/game: 547.8 • Total offense avg/gm: 463.3

		Та	ckles		Sacks	Fun	nble	Pass I	Defens	e	blkd	PAT A	Attempt	s		off	
Date Opponent	ua	а	total	tfl-yds	no-yds	ff	fr-yds	int-yds	qbh	brup	kick	kick	rush	rcv	saf	t/o	pts
Sep 5 GEORGIA SOUTHERN	49	26	75	9.0-32	1.0-4	2	1-0	4-0	1	2	0	5-5	0	0	0	14	44
Sep 12 LIBERTY	46	8	54	5.0-13	0.0-0	0	0-0	0-0	0	4	0	5-5	0	0	0	0	41
Sep 26 MARYLAND	41	8	49	9.0-31	3.0-20	1	1-0	5-16	2	3	0	6-6	0	0	0	10	45
Oct 03 at Oklahoma	33	34	67	6.0-30	4.0-25	1	1-0	1-7	2	2	0	3-3	0	0	0	3	24
Oct 10 OKLAHOMA STATE	50	16	66	7.0-16	2.0-7	0	0-0	3-0	5	11	0	3-3	0	0	1	0	26
Oct 17 at Baylor	56	16	72	7.0-18	1.0-6	1	0-0	0-0	3	4	0	5-5	0	0	0	0	38
Oct 29 at TCU	51	28	79	7.0-19	1.0-7	0	0-0	0-0	2	7	0	1-1	0	0	0	0	10
Nov 07 TEXAS TECH	58	16	74	7.0-19	2.0-11	0	0-0	1-0	2	2	0	4-4	0	0	0	0	31
Nov 14 TEXAS	58	12	70	6.0-18	3.0-12	2	3-42	2-0	0	3	0	5-5	0	0	0	24	38
Nov 21 at Kansas	44	14	58	5.0-33	4.0-29	2	1-0	3-32	2	6	0	7-7	0	0	0	14	49
Nov 28 IOWA STATE	58	14	72	10.0-53	5.0-40	3	1-0	2-25	0	5	0	3-3	0	0	0	10	30
Dec 05 at Kansas State	61	4	65	10.0-34	3.0-22	0	0-0	2-0	0	6	0	2-2	0	0	0	7	23
West Virginia	605	196	801	88.0-316	29.0-183	12	8-42	23-80	19	55	0	49-49	0	0	1	82	399
	656	232	888	78.0-295	30.0-197	9	7-49	13-148	24	40	3	29-30	0	0	0	39	278

					Pun	ting					Field	Goals	- 1		Ki	ckoffs		
Date Opponent		no.	yds	avg	long	blkd	tb	fc	50+	i20	md-att	long	blkd	no.	yds	avg	tb	ob
Sep 5 GEORGIA SOUTH	RN	4	177	44.2	65	0	2	1	1	2	3-3	32	0	9	578	64.2	4	0
Sep 12 LIBERTY		3	149	49.7	57	0	0	0	1	2	2-3	28	0	8	496	62.0	2	1
Sep 26 MARYLAND		4	181	45.2	56	0	2	2	2	2	1-3	48	1	7	447	63.9	3	0
Oct 03 at Oklahoma		7	326	46.6	60	0	1	1	4	2	1-1	23	0	5	312	62.4	2	1
Oct 10 OKLAHOMA STAT	-	8	381	47.6	57	0	2	5	4	3	1-1	38	0	5	324	64.8	3	0
Oct 17 at Baylor		4	190	47.5	54	0	0	3	1	1	1-2	25	0	6	372	62.0	1	0
Oct 29 at TCU		7	319	45.6	54	0	1	4	2	3	1-1	51	0	3	183	61.0	1	1
Nov 07 TEXAS TECH		3	95	31.7	40	0	0	0	0	1	1-2	39	0	5	314	62.8	0	0
Nov 14 TEXAS		6	240	40.0	51	0	0	0	2	3	1-1	19	0	7	414	59.1	1	0
Nov 21 at Kansas		5	265	53.0	64	0	2	0	3	1	0-1	0	1	8	473	59.1	0	0
Nov 28 IOWA STATE		5	219	43.8	53	0	2	1	2	2	3-3	40	0	7	449	64.1	2	0
Dec 05 at Kansas State		10	454	45.4	53	1	2	1	4	3	3-4	45	0	5	313	62.6	1	0
West Virginia		66	2996	45.4	65	1	14	18	26	25	18-25	51	2	75	4675	62.3	20	3
		73	3070	42.1	62	0	7	12	13	18	19-22	57	0	61	3811	62.5	27	2

# The Automated ScoreBook West Virginia Opponent Game-by-Game (as of Dec 10, 2015) All games

## **OPPONENT STATISTICS**

			Rushin	g	1	I	Receivir	ng		Pas	sing			Kio	k Retu	ırns		Pu	nt Retu	ırns		tot
Date	Opponent	no.	yds	td	lg	no.	yds	td	lg	cmp-att-int	yds	td	lg	no.	yds	td	lg	no.	yds	td	Ig	off
Sep 5	GEORGIA SOUTHERN	57	195	0	22	2	29	0	17	2-13-4	29	0	17	5	96	0	27	0	0	0	0	224
Sep 12	LIBERTY	28	92	1	29	21	280	1	60	21-33-0	280	1	60	5	106	0	25	1	3	0	3	372
Sep 26	MARYLAND	29	173	0	55	14	153	1	46	14-36-5	153	1	46	4	65	0	20	0	0	0	0	326
Oct 03	at Oklahoma	33	107	1	35	14	320	3	71	14-25-1	320	3	71	2	24	0	14	2	36	0	27	427
Oct 10	OKLAHOMA STATE	38	134	2	40	22	228	1	31	22-43-3	228	1	31	2	25	0	15	1	0	0	0	362
Oct 17	at Baylor	50	304	2	46	21	389	6	52	21-34-0	389	6	52	5	162	0	84	1	5	0	5	693
Oct 29	at TCU	40	228	1	29	32	388	3	45	32-48-0	388	3	45	1	28	0	28	1	3	0	3	616
Nov 07	TEXAS TECH	42	179	0	16	22	199	3	32	22-36-1	199	3	32	5	131	0	40	0	0	0	0	378
Nov 14	TEXAS	54	277	1	65	11	162	1	37	11-19-2	162	1	37	6	85	0	22	1	0	0	0	439
Nov 21	at Kansas	30	82	0	29	13	127	0	27	13-37-3	127	0	27	8	161	0	30	3	0	0	2	209
Nov 28	IOWA STATE	41	93	0	19	19	191	0	23	19-39-2	191	0	23	5	99	0	25	1	16	0	16	284
Dec 05	at Kansas State	49	98	1	9	10	206	1	77	10-31-2	206	1	77	4	209	1	97	4	-7	0	3	304
Opponent	S	491	1962	9	65	201	2672	20	77	201-394-23	2672	20	77	52	1191	1	97	15	56	0	27	4634
		589	2823	25	52	204	2737	21	70	204-378-13	2737	21	70	32	820	1	100	22	114	0	19	5560

Games: 12 • Avg/rush: 4.0 • Avg/catch: 13.3 • Pass effic: 113.06 • KR avg: 22.9 • PR avg: 3.7 • All purpose avg/game: 502.4 • Total offense avg/gm: 386.2

			Та	ckles	1	Sacks	Fun	nble	Pass I	Defens	e	blkd	PAT A	ttempt	s		off	
Date	Opponent	ua	а	total	tfl-yds	no-yds	ff	fr-yds	int-yds	qbh	brup	kick	kick	rush	rcv	saf	t/o	pts
Sep 5	GEORGIA SOUTHERN	42	16	58	4.0-27	2.0-24	1	0-0	0-0	0	1	0	0-0	0	0	0	0	0
Sep 12	LIBERTY	66	10	76	7.0-28	2.0-21	1	0-0	0-0	0	1	0	2-2	0	0	0	0	17
Sep 26	MARYLAND	70	20	90	8.0-40	3.0-28	2	1-0	1-16	2	3	1	0-0	0	0	0	0	6
Oct 03	at Oklahoma	60	26	86	12.0-68	7.0-56	2	2-49	3-94	1	3	0	5-5	0	0	0	13	44
Oct 10	OKLAHOMA STATE	67	32	99	8.0-23	3.0-8	3	3-0	1-19	1	6	0	3-4	0	0	0	17	33
Oct 17	at Baylor	57	18	75	10.0-21	2.0-5	0	0-0	1-0	10	4	0	8-8	0	0	0	0	62
Oct 29	at TCU	32	36	68	3.0-16	1.0-12	0	0-0	1-4	5	4	0	4-4	0	0	0	0	40
Nov 07	TEXAS TECH	53	26	79	7.0-19	3.0-12	0	0-0	2-0	2	1	0	2-2	0	0	0	6	26
Nov 14	TEXAS	45	20	65	5.0-10	2.0-5	0	0-0	1-0	0	0	0	2-2	0	0	0	0	20
Nov 21	at Kansas	63	8	71	2.0-3	0.0-0	0	0-0	2-15	2	3	1	0-0	0	0	0	0	0
Nov 28	IOWA STATE	45	16	61	5.0-12	1.0-4	0	0-0	1-0	1	4	0	0-0	0	0	0	0	6
Dec 05	at Kansas State	56	4	60	7.0-28	4.0-22	0	1-0	0-0	0	10	1	3-3	0	0	0	3	24
Oppone	nts	656	232	888	78.0-295	30.0-197	9	7-49	13-148	24	40	3	29-30	0	0	0	39	278
		605	196	801	88.0-316	29.0-183	12	8-42	23-80	19	55	0	49-49	0	0	1	82	399

					Pun	ting					Field	Goals	- 1		Ki	ckoffs		
Date	Opponent	no.	yds	avg	long	blkd	tb	fc	50+	i20	md-att	long	blkd	no.	yds	avg	tb	ob
Sep 5	GEORGIA SOUTHERN	5	232	46.4	55	0	1	0	1	1	0-0	0	0	1	65	65.0	1	0
Sep 12	LIBERTY	4	155	38.8	46	0	0	0	0	0	1-4	49	0	4	260	65.0	3	0
Sep 26	MARYLAND	7	273	39.0	46	0	1	0	0	1	0-0	0	0	2	114	57.0	0	0
Oct 03	at Oklahoma	5	217	43.4	58	0	0	1	2	3	3-3	44	0	9	568	63.1	5	0
Oct 10	OKLAHOMA STATE	8	359	44.9	52	0	1	0	3	3	2-2	22	0	7	430	61.4	0	0
Oct 17	at Baylor	2	84	42.0	44	0	0	0	0	1	2-2	36	0	11	689	62.6	2	0
Oct 29	at TCU	4	135	33.8	35	0	0	1	0	2	4-4	57	0	8	520	65.0	7	0
Nov 07	TEXAS TECH	4	175	43.8	49	0	0	1	0	2	2-2	34	0	6	359	59.8	2	2
Nov 14	TEXAS	4	175	43.8	54	0	1	2	2	0	2-2	34	0	5	325	65.0	5	0
Nov 21	at Kansas	12	487	40.6	50	0	0	2	1	0	0-0	0	0	1	60	60.0	0	0
Nov 28	IOWA STATE	7	312	44.6	52	0	1	4	2	3	2-2	49	0	2	127	63.5	0	0
Dec 05	at Kansas State	11	466	42.4	62	0	2	1	2	2	1-1	40	0	5	294	58.8	2	0
Opponer	nts	73	3070	42.1	62	0	7	12	13	18	19-22	57	0	61	3811	62.5	27	2
		66	2996	45.4	65	1	14	18	26	25	18-25	51	2	75	4675	62.3	20	3

# The Automated ScoreBook West Virginia Red-Zone Results (as of Dec 10, 2015) All games

# West Virginia Inside Opponent Red-Zone

				Times	Times	Total		Rush	Pass	FGs		Failed	to sco	re inside	RZ	
Date	Opponent		Score	In RZ	Scored	Pts	TDs	TDs	TDs	Made	FGA	Down	Int	Fumb	Half	Game
Sep 5, 2015	GEORGIA SOUTHERN	W	44-0	7	6	30	3	3	0	3	0	1	0	0	0	0
Sep 12, 2015	LIBERTY	W	41-17	6	6	34	4	2	2	2	0	0	0	0	0	0
Sep 26, 2015	MARYLAND	W	45-6	6	5	35	5	2	3	0	1	0	0	0	0	0
Oct 03, 2015	at Oklahoma	L	24-44	3	3	17	2	1	1	1	0	0	0	0	0	0
Oct 10, 2015	OKLAHOMA STATE	L	26-33	3	1	7	1	1	0	0	0	1	0	1	0	0
Oct 17, 2015	at Baylor	L	38-62	4	3	17	2	0	2	1	1	0	0	0	0	0
Oct 29, 2015	at TCU	L	10-40	2	0	0	0	0	0	0	0	1	1	0	0	0
Nov 07, 2015	TEXAS TECH	W	31-26	6	4	28	4	4	0	0	1	0	0	0	1	0
Nov 14, 2015	TEXAS	W	38-20	4	4	24	3	2	1	1	0	0	0	0	0	0
Nov 21, 2015	at Kansas	W	49-0	5	4	28	4	3	1	0	0	1	0	0	0	0
Nov 28, 2015	IOWA STATE	W	30-6	3	3	13	1	1	0	2	0	0	0	0	0	0
Dec 05, 2015	at Kansas State	L	23-24	3	3	13	1	1	0	2	0	0	0	0	0	0
	Totals			52	42	246	30	20	10	12	3	4	1	1	1	0
	42 of 52 (80.8%)															

# Opponents Inside West Virginia Red-Zone

				Times	Times	Total		Rush	Pass	FGs		Failed	to sco	re inside	RZ	
Date	Opponent		Score	In RZ	Scored	Pts	TDs	TDs	TDs	Made	FGA	Down	Int	Fumb	Half	Game
Sep 5, 2015	GEORGIA SOUTHERN	W	44-0	0	0	0	0	0	0	0	0	0	0	0	0	0
Sep 12, 2015	LIBERTY	W	41-17	2	1	7	1	1	0	0	1	0	0	0	0	0
Sep 26, 2015	MARYLAND	W	45-6	1	0	0	0	0	0	0	0	0	1	0	0	0
Oct 03, 2015	at Oklahoma	L	24-44	4	3	13	1	0	1	2	0	1	0	0	0	0
Oct 10, 2015	OKLAHOMA STATE	L	26-33	5	5	26	3	2	1	2	0	0	0	0	0	0
Oct 17, 2015	at Baylor	L	38-62	8	7	41	5	2	3	2	0	0	0	0	1	0
Oct 29, 2015	at TCU	L	10-40	6	6	34	4	1	3	2	0	0	0	0	0	0
Nov 07, 2015	TEXAS TECH	W	31-26	6	5	26	3	0	3	2	0	0	1	0	0	0
Nov 14, 2015	TEXAS	W	38-20	3	3	13	1	0	1	2	0	0	0	0	0	0
Nov 21, 2015	at Kansas	W	49-0	0	0	0	0	0	0	0	0	0	0	0	0	0
Nov 28, 2015	IOWA STATE	W	30-6	1	1	3	0	0	0	1	0	0	0	0	0	0
Dec 05, 2015	at Kansas State	L	23-24	2	2	10	1	1	0	1	0	0	0	0	0	0
	Totals			38	33	173	19	7	12	14	1	1	2	0	1	0
	33 of 38 (86.8%)															

# The Automated ScoreBook West Virginia By-Quarter Statistics (as of Dec 10, 2015) All games

#### 3rd-Down Conversions

Date	Opponent		Score	Overa	all	1st C	2tr	2nd (	Qtr	3rd (	Ωtr	4th C	)tr	Overtir	ne
Sep 5, 2015	GEORGIA SOUTHERN	W	44-0	3-12	25.0	1-3	33.3	0-5	0.0	0-1	0.0	2-3	66.7		
Sep 12, 2015	LIBERTY	W	41-17	8-13	61.5	2-4	50.0	1-1	100.0	1-3	33.3	4-5	80.0		
Sep 26, 2015	MARYLAND	W	45-6	9-16	56.2	2-2	100.0	2-4	50.0	2-5	40.0	3-5	60.0		
Oct 03, 2015	at Oklahoma	L	24-44	8-20	40.0	3-6	50.0	3-6	50.0	2-6	33.3	0-2	0.0		
Oct 10, 2015	OKLAHOMA STATE	L	26-33	6-20	30.0	1-4	25.0	2-5	40.0	1-4	25.0	2-5	40.0	0-2	0.0
Oct 17, 2015	at Baylor	L	38-62	6-17	35.3	2-5	40.0	1-4	25.0	2-4	50.0	1-4	25.0		
Oct 29, 2015	at TCU	L	10-40	4-17	23.5	0-3	0.0	2-5	40.0	1-5	20.0	1-4	25.0		
Nov 07, 2015	TEXAS TECH	W	31-26	9-14	64.3	2-4	50.0	2-4	50.0	1-1	100.0	4-5	80.0		
Nov 14, 2015	TEXAS	W	38-20	4-13	30.8	1-5	20.0	0-0	0.0	2-4	50.0	1-4	25.0		
Nov 21, 2015	at Kansas	W	49-0	5-12	41.7	1-2	50.0	2-4	50.0	2-4	50.0	0-2	0.0		
Nov 28, 2015	IOWA STATE	W	30-6	7-16	43.8	1-3	33.3	3-5	60.0	0-3	0.0	3-5	60.0		
Dec 05, 2015	at Kansas State	L	23-24	6-20	30.0	1-5	20.0	2-5	40.0	2-5	40.0	1-5	20.0		
	West Virginia			75-190	39.5	17-46	37.0	20-48	41.7	16-45	35.6	22-49	44.9	0-2	0.0
	Opponents			60-187	32.1	16-48	33.3	18-51	35.3	13-46	28.3	13-41	31.7	0-1	0.0

#### 4th-Down Conversions

Date	Opponent		Score	Over	all	1st C	2tr	2nd (	Qtr	3rd (	2tr	4th C	2tr	Overt	ime
Sep 5, 2015	GEORGIA SOUTHERN	W	44-0	1-2	50.0	0-1	0.0	0-0	0.0	0-0	0.0	1-1	100.0		
Sep 12, 2015	LIBERTY	W	41-17	0-0	0.0	0-0	0.0	0-0	0.0	0-0	0.0	0-0	0.0		
Sep 26, 2015	MARYLAND	W	45-6	1-1	100.0	0-0	0.0	0-0	0.0	1-1	100.0	0-0	0.0		
Oct 03, 2015	at Oklahoma	L	24-44	2-2	100.0	0-0	0.0	0-0	0.0	2-2	100.0	0-0	0.0		
Oct 10, 2015	OKLAHOMA STATE	L	26-33	3-4	75.0	0-0	0.0	1-1	100.0	1-1	100.0	0-0	0.0	1-2	50.0
Oct 17, 2015	at Baylor	L	38-62	1-4	25.0	1-1	100.0	0-0	0.0	0-1	0.0	0-2	0.0		
Oct 29, 2015	at TCU	L	10-40	1-3	33.3	0-1	0.0	0-0	0.0	0-1	0.0	1-1	100.0		
Nov 07, 2015	TEXAS TECH	W	31-26	0-0	0.0	0-0	0.0	0-0	0.0	0-0	0.0	0-0	0.0		
Nov 14, 2015	TEXAS	W	38-20	0-0	0.0	0-0	0.0	0-0	0.0	0-0	0.0	0-0	0.0		
Nov 21, 2015	at Kansas	W	49-0	0-1	0.0	0-0	0.0	0-0	0.0	0-1	0.0	0-0	0.0		
Nov 28, 2015	IOWA STATE	W	30-6	0-1	0.0	0-1	0.0	0-0	0.0	0-0	0.0	0-0	0.0		
Dec 05, 2015	at Kansas State	L	23-24	0-1	0.0	0-0	0.0	0-0	0.0	0-0	0.0	0-1	0.0		
	West Virginia			9-19	47.4	1-4	25.0	1-1	100.0	4-7	57.1	2-5	40.0	1-2	50.0
	Opponents			12-27	44.4	1-3	33.3	4-6	66.7	3-8	37.5	3-9	33.3	1-1	100.0

#### Time of Possession

Date	Opponent		Score	Overall	1st Qtr	2nd Qtr	3rd Qtr	4th Qtr	Overtime
Sep 5, 2015	GEORGIA SOUTHERN	W	44-0	25:53	6:57	6:47	4:50	7:19	
Sep 12, 2015	LIBERTY	W	41-17	29:27	7:42	6:00	5:41	10:04	
Sep 26, 2015	MARYLAND	W	45-6	36:34	7:53	9:21	9:31	9:49	
Oct 03, 2015	at Oklahoma	L	24-44	33:11	9:11	7:49	9:38	6:33	
Oct 10, 2015	OKLAHOMA STATE	L	26-33	31:09	5:58	8:23	8:57	7:51	0:00
Oct 17, 2015	at Baylor	L	38-62	32:52	9:13	8:21	10:25	4:53	
Oct 29, 2015	at TCU	L	10-40	23:39	5:59	5:43	5:56	6:01	
Nov 07, 2015	TEXAS TECH	W	31-26	30:14	7:35	6:38	5:46	10:15	
Nov 14, 2015	TEXAS	W	38-20	27:28	8:19	3:49	5:49	9:31	
Nov 21, 2015	at Kansas	W	49-0	31:10	9:47	9:01	8:12	4:10	
Nov 28, 2015	IOWA STATE	W	30-6	27:03	5:02	5:58	6:01	10:02	
Dec 05, 2015	at Kansas State	L	23-24	24:16	7:45	6:00	5:27	5:04	
	West Virginia		Total	352:56	91:21	83:50	86:13	91:32	0:00
			Avg.	29:24	7:36	6:59	7:11	7:37	0:00
	Opponents		Total	367:04	88:39	96:10	93:47	88:28	0:00
			Avg.	30:35	7:23	8:00	7:48	7:22	0:00

##	PLAYER	GP-GS	GS	LIBERTY	UMD	OU	OSU	BU	TCU	TTU	UT	KU	ISU	KS
89	Arndt, Darren	12/-	XXX	XXX	XXX	XXX	XXX	XXX	XXX	XXX	XXX	XXX	XXX	ХХХ
30	Arndt, Justin	12/-	XXX	XXX	XXX	XXX	XXX	XXX	XXX	XXX	XXX	XXX	XXX	ХХХ
6D	Askew-Henry, D.	12/12	START	START	START	START	START	START	START	START	START	START	START	STAR
42	Barber, Jared	11/11	START		START	START	START	START	START	START	START	START	START	STAR
17	Benton, A.	12/1	XXX	START	XXX	XXX	XXX	XXX	XXX	XXX	XXX	XXX	XXX	ХХХ
62	Bosch, Kyle	12/12	START	START	START	START	START	START	START	START	START	START	START	STAR
41	Brooks, Alex	1/-										XXX		
58	Brown, Amanii	5/-	XXX	XXX	XXX				XXX			XXX		
95	Brown, C.	12/12	START	START	START	START	START	START	START	START	START	START	START	STAR
31	Bruce, Isaiah	12/-	XXX	XXX	XXX	XXX	XXX	XXX	XXX	XXX	XXX	XXX	XXX	ХХХ
55	Cajuste, Yodny	6/6	START	START	START	START	START	START						
16	Chestnut, T.	11/11	START	START	START	START	START	START	START		START	START	START	STAR
44	Christian, H.	7/-	XXX	XXX					XXX	XXX		XXX	XXX	ХХХ
88	Clay, Cody	12/2	XXX	XXX	START	XXX	START	XXX	XXX	XXX	XXX	XXX	XXX	ХХХ
38	Commodore, S.	5/-	XXX	XXX	XXX				XXX			XXX		
1B	Crest, William	10/-	XXX	XXX	XXX		XXX	XXX	XXX	XXX	XXX	XXX	XXX	
81	Davis, Vernon	1/-	XXX											
87	DePalma, John	11/-	XXX		XXX	XXX	XXX	XXX	XXX	XXX	XXX	XXX	XXX	XXX
9	Dillon, KJ	12/12	START	START	START	START	START	START	START	START	START	START	START	STAR
13	Douglas, Rasul	10/-			XXX	XXX	XXX	XXX	XXX	XXX	XXX	XXX	XXX	XXX
5	Durante, Jovon	12/9	START	START	XXX	START	START	START	START	START	XXX	START	XXX	STAR
96	Fields, Jaleel	4/-	XXX		XXX				XXX			XXX		0171
1	Gibson, Shelton	12/12	START	START	START	START	START	START	START	START	START	START	START	STAR
18	Gross, Marvin	12/-	XXX	XXX	XXX	XXX	XXX	XXX	XXX	XXX	XXX	XXX	XXX	XXX
22	Harper, Jarrod	12/8	XXX	XXX	XXX	XXX	START	START	START	START	START	START	START	STAR
66	Haynes, Jonatha	5/-			XXX	XXX	XXX	XXX	XXX		Onarti	0174111		0174
49	Howard, Darrien	12/-	XXX	XXX	XXX	XXX	XXX	XXX	XXX	XXX	XXX	XXX	XXX	 XXX
3	Howard, Skyler	12/12	START	START	START	START	START	START	START	START	START	START	START	STAR
90	Jefferson, L.	8/-	XXX	XXX	XXX	XXX	XXX	XXX	XXX				XXX	0174
12	Jennings, Gary	12/-	XXX	XXX	XXX	XXX	XXX	XXX	XXX	XXX	XXX	XXX	XXX	XXX
8D	Joseph, Karl	4/4	START	START	START	START								700
45	Kinsey, E.	12/-	XXX	XXX	XXX	XXX	XXX	XXX	XXX	XXX	XXX	XXX	XXX	XXX
35	Kwiatkoski, N.	12/12	START	START	START	START	START	START	START	START	START	START	START	STAR
14	Kyeremeh, Nana	12/-	XXX	XXX	XXX	XXX	XXX	XXX	XXX	XXX	XXX	XXX	XXX	XXX
86	Lambert, Josh	12/-	XXX	XXX	XXX	XXX	XXX	XXX	XXX	XXX	XXX	XXX	XXX	XXX
77	Lazard, Marcell	11/5	XXX	XXX	XXX	XXX	XXX	XXX		START	START	START	START	STAR
92	Lewis, Jon	6/-	XXX		XXX		XXX	XXX	XXX			XXX		
56	Lingafelter, G.	9/-	XXX	XXX	XXX	XXX	XXX	XXX	XXX			XXX	XXX	
78	Lucas, Marguis	12/12	START	START	START	START	START	START	START	START	START	START	START	 STAR
94	Maduewesi, C.J.	2/-	XXX		XXX				31/1(1				517411	
23	Marcellus, J.	3/-		XXX	XXX							XXX		
82	Mathis, Devonte	9/2	XXX	XXX	START	XXX		START		XXX		XXX	XXX	 ХХХ
70	Matteo, Tony	12/1	XXX	XXX	XXX	XXX	XXX	XXX	START	XXX	 XXX	XXX	XXX	XXX
46	Meadows, Nick	2/-		XXX	XXX				JIAN					
40 48	Molina, Mike	3/-	 XXX	XXX		 XXX								
48 20	,	3/-		XXX	XXX	XXX	 VVV	 VVV	START	 STADT	XXX	XXX	XXX	 XXX
20 19	Muldrow, Edward	11/2	 XXX	XXX XXX		XXX	XXX	XXX		START			XXX	XXX XXX
17	Myers, KJ	12/-	~~~	~~~	XXX	~~~	XXX	XXX	XXX	XXX	XXX	XXX	~~~	~~/

##	PLAYER	GP-GS	GS	LIBERTY	UMD	OU	OSU	BU	TCU	TTU	UT	KU	ISU	KS
97	Nwachukwu, N.	12/12	START	START	START	START	START	START	START	START	START	START	START	STAR
91	O'Toole, Nick	12/-	XXX	XXX	XXX	XXX	XXX	XXX	XXX	XXX	XXX	XXX	XXX	XXX
65	Orlosky, Tyler	12/12	START	START	START	START	START	START	START	START	START	START	START	STAR
57	Pankey, Adam	11/11	START	START	START	START	START	START	START	START	START	START		STAR
36	Petteway, Shaq	12/10	START	START	START	START	START	START	XXX	XXX	START	START	START	STAR
5D	Preston, Xavier	12/-	XXX	XXX	XXX	XXX	XXX	XXX	XXX	XXX	XXX	XXX	XXX	XXX
85	Rogers, Ricky	1/-										XXX		
93	Rose, Kyle	12/12	START	START	START	START	START	START	START	START	START	START	START	STAR
3D	Rumph, R.	11/2	XXX	XXX	XXX	XXX	XXX	XXX		START	XXX	XXX	START	XXX
2D	Shariff, Khairi	12/-	XXX	XXX	XXX	XXX	XXX	XXX	XXX	XXX	XXX	XXX	XXX	XXX
7	Shell, Rushel	12/2	START	XXX	XXX	XXX	START	XXX	XXX	XXX	XXX	XXX	XXX	XXX
6	Shorts, Daikiel	12/10	START	START	START	XXX	XXX	START	START	START	START	START	START	STAR
1C	Sills, David	7/1						XXX	XXX	XXX	XXX	XXX	START	XXX
4	Smallwood, W.	12/11	START	START	START	START	XXX	START	START	START	START	START	START	STAR
8	Thomas-Williams	4/-	XXX	XXX	XXX			XXX						
10	Thompson, J.	12/5	XXX	START	XXX	START	XXX	XXX	START	START	XXX	XXX	XXX	STAR
74	Townes, S.	3/-	XXX	XXX								XXX		
24	Tyler, Jeremy	11/-	XXX	XXX	XXX	XXX	XXX	XXX	XXX		XXX	XXX	XXX	XXX
59	Underwood, S.	11/1	XXX	XXX	XXX	XXX	XXX	XXX	XXX		XXX	XXX	START	XXX
27	Walters, Sean	11/-	XXX	XXX	XXX	XXX	XXX	XXX	XXX	XXX	XXX	XXX	XXX	
28	Wellman, Elijah	12/5	XXX	XXX	XXX	START	START	XXX	XXX	XXX	START	START	START	XXX
2	White, Ka'Raun	8/1		XXX	XXX		XXX	XXX	XXX	XXX	START			XXX
7D	Worley, Daryl	12/11	START	START	START	START	START	START	START	START	START	START	XXX	STAR

# INDIVIDUAL GAME HIGHS

Rushes	25	Smallwood, Wendell at Kansas State (Dec 05, 2015)
Yards Rushing	165	Smallwood, Wendell vs Texas (Nov 14, 2015)
TD Rushes	2	Smallwood, Wendell vs Liberty (Sep 12, 2015)
	2	Shell, Rushel vs Texas Tech (Nov 07, 2015)
	2	Smallwood, Wendell at Kansas (Nov 21, 2015)
	2	Shell, Rushel at Kansas (Nov 21, 2015)
Long Rush	52	Smallwood, Wendell at Baylor (Oct 17, 2015)
Pass attempts	42	Howard, Skyler at Kansas State (Dec 05, 2015)
Pass completions	21	Howard, Skyler vs Liberty (Sep 12, 2015)
	21	Howard, Skyler vs Maryland (Sep 26, 2015)
Yards Passing	359	Howard, Skyler vs Georgia Southern (Sep 5, 2015)
TD Passes	4	Howard, Skyler vs Maryland (Sep 26, 2015)
	4	Howard, Skyler at Baylor (Oct 17, 2015)
Long Pass	70	Howard, Skyler at Baylor (Oct 17, 2015)
Receptions	7	Shorts, Daikiel at Kansas State (Dec 05, 2015)
Yards Receiving	148	Gibson, Shelton vs Iowa State (Nov 28, 2015)
TD Receptions	2	Gibson, Shelton vs Maryland (Sep 26, 2015)
Long Reception	70	Gibson, Shelton at Baylor (Oct 17, 2015)
Field Goals	3	Lambert, Josh vs Georgia Southern (Sep 5, 2015)
	3	Lambert, Josh vs Iowa State (Nov 28, 2015)
	3	Lambert, Josh at Kansas State (Dec 05, 2015)
Long Field Goal	51	Lambert, Josh at TCU (Oct 29, 2015)
Punts	9	O'Toole, Nick at Kansas State (Dec 05, 2015)
Punting Avg	53.0	O'Toole, Nick at Kansas (Nov 21, 2015)
Long Punt	65	O'Toole, Nick vs Georgia Southern (Sep 5, 2015)
Punts inside 20	3	O'Toole, Nick vs Oklahoma State (Oct 10, 2015)
	3	O'Toole, Nick at TCU (Oct 29, 2015)
	3	O'Toole, Nick vs Texas (Nov 14, 2015)
Long Punt Return	19	Dillon, KJ vs Liberty (Sep 12, 2015)
Long Kickoff Return	100	Gibson, Shelton at Baylor (Oct 17, 2015)
Tackles	11	Kwiatkoski, Nick at Oklahoma (Oct 03, 2015)
Sacks	3.0	Nwachukwu, Noble vs Texas (Nov 14, 2015)
Tackles For Loss	3.0	Barber, Jared vs Oklahoma State (Oct 10, 2015)
	3.0	Nwachukwu, Noble vs Texas (Nov 14, 2015)
	3.0	Nwachukwu, Noble at Kansas State (Dec 05, 2015)
Interceptions	3	Joseph, Karl vs Georgia Southern (Sep 5, 2015)

## TEAM GAME HIGHS

Rushes	61	vs Oklahoma State (Oct 10, 2015)
Yards Rushing	426	at Kansas (Nov 21, 2015)
Yards Per Rush	7.7	at Kansas (Nov 21, 2015)
TD Rushes	5	at Kansas (Nov 21, 2015)
Pass attempts	42	at Kansas State (Dec 05, 2015)
Pass completions	27	vs Liberty (Sep 12, 2015)
Yards Passing	359	vs Georgia Southern (Sep 5, 2015)
Yards Per Pass	13.8	vs Georgia Southern (Sep 5, 2015)
TD Passes	4	vs Maryland (Sep 26, 2015)
	4	at Baylor (Oct 17, 2015)
Total Plays	98	vs Oklahoma State (Oct 10, 2015)
Total Offense	630	at Kansas (Nov 21, 2015)
Yards Per Play	8.2	vs Georgia Southern (Sep 5, 2015)
Points	49	at Kansas (Nov 21, 2015)
Sacks By	5	vs Iowa State (Nov 28, 2015)
First Downs	37	vs Maryland (Sep 26, 2015)
Penalties	11	at Oklahoma (Oct 03, 2015)
	11	vs Oklahoma State (Oct 10, 2015)
Penalty Yards	124	vs Maryland (Sep 26, 2015)
Turnovers	5	at Oklahoma (Oct 03, 2015)
Interceptions By	5	vs Maryland (Sep 26, 2015)
Punts	10	at Kansas State (Dec 05, 2015)
Punting Avg	53.0	at Kansas (Nov 21, 2015)
Long Punt	65	vs Georgia Southern (Sep 5, 2015)
Punts inside 20	3	vs Oklahoma State (Oct 10, 2015)
	3	at TCU (Oct 29, 2015)
	3	vs Texas (Nov 14, 2015)
	3	at Kansas State (Dec 05, 2015)
Long Punt Return	19	vs Liberty (Sep 12, 2015)

## OPPONENT INDIVIDUAL GAME HIGHS

Rushes	21	Washington, De., vs Texas Tech (Nov 07, 2015)
Yards Rushing	160	Russell,Seth, at Baylor (Oct 17, 2015)
TD Rushes	1	MACON, T., vs Liberty (Sep 12, 2015)
	1	Mixon, Joe, at Oklahoma (Oct 03, 2015)
	1	Childs, Rennie, vs Oklahoma State (Oct 10, 2015)
	1	Walsh, J.W., vs Oklahoma State (Oct 10, 2015)
	1	Russell,Seth, at Baylor (Oct 17, 2015)
	1	Linwood,Shock, at Baylor (Oct 17, 2015)
	1	Boykin, Trevone, at TCU (Oct 29, 2015)
	1	Foreman, D'Onta, vs Texas (Nov 14, 2015)
	1	Cook, Kody, at Kansas State (Dec 05, 2015)
Long Rush	65	Foreman, D'Onta, vs Texas (Nov 14, 2015)
Pass attempts	47	Boykin, Trevone, at TCU (Oct 29, 2015)
Pass completions	32	Boykin, Trevone, at TCU (Oct 29, 2015)
Yards Passing	388	Boykin, Trevone, at TCU (Oct 29, 2015)
TD Passes	5	Russell, Seth, at Baylor (Oct 17, 2015)
Long Pass	77	Cook, Kody, at Kansas State (Dec 05, 2015)
Receptions	11	Doctson, Josh, at TCU (Oct 29, 2015)
Yards Receiving	199	Coleman,Corey, at Baylor (Oct 17, 2015)
TD Receptions	3	Coleman,Corey, at Baylor (Oct 17, 2015)
Long Reception	77	Burton, Deante, at Kansas State (Dec 05, 2015)
Field Goals	4	Oberkrom, Jaden, at TCU (Oct 29, 2015)
Long Field Goal	57	Oberkrom, Jaden, at TCU (Oct 29, 2015)
Punts	12	Wyman,Matthew, at Kansas (Nov 21, 2015)
Punting Avg	49.0	R. Nowicki, vs Georgia Southern (Sep 5, 2015)
Long Punt	62	Walsh, Nick, at Kansas State (Dec 05, 2015)
Punts inside 20	3	Seibert, Austin, at Oklahoma (Oct 03, 2015)
	3	Sinor, Zach, vs Oklahoma State (Oct 10, 2015)
	3	Downing, Colin, vs Iowa State (Nov 28, 2015)
Long Punt Return	27	Shepard, S., at Oklahoma (Oct 03, 2015)
Long Kickoff Return	97	Burns, Morgan, at Kansas State (Dec 05, 2015)
Tackles	17	Moore, C., at Kansas State (Dec 05, 2015)
Sacks	2.0	Striker, Eric, at Oklahoma (Oct 03, 2015)
	2.0	Moore, C., at Kansas State (Dec 05, 2015)
Tackles For Loss	4.0	Moore, C., at Kansas State (Dec 05, 2015)
Interceptions	2	Thomas, Jordan, at Oklahoma (Oct 03, 2015)

### **OPPONENT TEAM GAME HIGHS**

Rushes	57	vs Georgia Southern (Sep 5, 2015)
Yards Rushing	304	at Baylor (Oct 17, 2015)
Yards Per Rush	6.1	at Baylor (Oct 17, 2015)
TD Rushes	2	vs Oklahoma State (Oct 10, 2015)
	2	at Baylor (Oct 17, 2015)
Pass attempts	48	at TCU (Oct 29, 2015)
Pass completions	32	at TCU (Oct 29, 2015)
Yards Passing	389	at Baylor (Oct 17, 2015)
Yards Per Pass	12.8	at Oklahoma (Oct 03, 2015)
TD Passes	6	at Baylor (Oct 17, 2015)
Total Plays	88	at TCU (Oct 29, 2015)
Total Offense	693	at Baylor (Oct 17, 2015)
Yards Per Play	8.2	at Baylor (Oct 17, 2015)
Points	62	at Baylor (Oct 17, 2015)
Sacks By	7	at Oklahoma (Oct 03, 2015)
First Downs	35	at TCU (Oct 29, 2015)
Penalties	12	at Oklahoma (Oct 03, 2015)
Penalty Yards	134	at Oklahoma (Oct 03, 2015)
Turnovers	6	vs Maryland (Sep 26, 2015)
Interceptions By	3	at Oklahoma (Oct 03, 2015)
Punts	12	at Kansas (Nov 21, 2015)
Punting Avg	46.4	vs Georgia Southern (Sep 5, 2015)
Long Punt	62	at Kansas State (Dec 05, 2015)
Punts inside 20	3	at Oklahoma (Oct 03, 2015)
	3	vs Oklahoma State (Oct 10, 2015)
	3	vs Iowa State (Nov 28, 2015)
Long Punt Return	27	at Oklahoma (Oct 03, 2015)